# ARIZONA CARDINALS 2022 MEDIA GUIDE





### **2022 SEASON SCHEDULE**

**PRESEASON** 



Aug. 12 4:30 PM



Aug. 21 5:00 PM



Aug. 27 4:00 PM

REGULAR SEASON



**Sep. 11** 1:25 PM



Nov. 13 2:25 PM\*



Sep. 18 1:25 PM



Nov. 21 6:15 PM+





Sep. 25 1:25 PM



Nov. 27 2:05 PM\*





Oct. 2 1:05 PM



BYE WEEK





Oct. 9 1:25 PM\*





Dec. 12 6:15 PM+





Oct. 16 1:05 PM\*





Dec. 18 2:05 PM\*





Oct. 20 5:15 PM# 16 VE



Dec. 25 6:20 PM ◆

**8** AT



Oct. 30 10:00 AM\* K K



Jan. 1 11:00 AM\*

9





Nov. 6 2:05 PM\* 18



Jan. 8 TBD\*

HOME AWAY

All Times MST (AZ) | \*Subject To Flexible Scheduling Decisions #Prime Video; + ESPN; ◆ NBC

**SEAT GEEK** 

### TABLE OF CONTENTS



### TABLE OF CONTENTS

CARDINALS STAFF	
Directory, Cardinals Staff	2
Bidwill, Michael J. (Bio)	
Keim, Steve (Bio)	6-7
Kingsbury, Kliff (Bio)	8-10
Coaches, Assistant (Bios)	
Personnel/Scouting Staff (Bios)	38-48
Athletic Training/Equipment/Video (Bios)	
Staff Photos	51-53
THE PLAYERS	
Player Bios, 2022	55-168
·	
2021 SEASON REVIEW	
Final Statistics, 2021	
Defensive Statistics/Summaries 2021	
Starting Lineups, 2021	
Game-By-Game Offense/Defense, 2021	
Game Summaries, 2021	
Player Participation, 2021	
Miscellaneous Stats, 2021	202-203
RECORDS	
Rushing Yards, Single-Game Bests	205-206
Passing Yards, Single-Game Bests	206-207
Receiving Yards, Single-Game Bests	207
Sacks, Single-Game Bests	207
Longest Runs	207-208
Longest Pass Plays	208
Longest Punts	208
Longest Punt Returns	208-209
Longest Kickoff Returns	209
Longest Interception Returns	209
Longest Fumble Returns	209

RECORDS	
100-Yard Rushing Games	209-210
100-Yard Receiving Games	
300-Yard Passing Games	214-215
Scoring, Individual Records	215-216
Rushing, Individual Records	217
Passing, Individual Records	218-219
Receiving, Individual Records	219
Combined Yardage, Individual Records	220
Interceptions, Individual Records	220
Sacks, Individual Records	
Punting, Individual Records	221
Punt Returns, Individual Records	222
Kickoff Returns, Individual Records	
Fumbles, Individual Records	
Longevity, Individual Records	
Biggest Comebacks, Team Records	
Scoring, Team Records	
First Downs, Team Records	
Total Yards, Team Records	
Rushing, Team Records	
Passing, Team Records	
Interceptions, Team Records	
Penalties, Team Records	
Punting, Team Records	
Punt Returns, Team Records	
Kickoff Returns, Team Records	
Fumbles, Team Records	
Miscellaneous, Team Records	
Cardinals In The Playoffs	
Postseason Records, Individual	
Postseason Records, Team	
Playoff Game Summaries (1988-present)	234-239

HISTORY History of Franchise
All-time Roster, Alpha/Numerical246-261
Retired Jerseys
Annual Results
All-time Results/Stats, Year-By-Year264-325
Preseason Results, All-Time326-329
Team-By-Team Results
Statistical Leaders, Year-By-Year
Turnover Differentials, Year-By-Year 341
Shutouts (Cardinals And Opponents)342
Two-Point Conversions, All-Time
Defensive/Special Teams Touchdowns, All-Time344-345
Quarterback Information, All-Time
Prime Time Games/Thanksgiving Games
Hottest/Coldest Games
Head Coaches, All-Time349
Assistant Coaches, All-Time349-350
Ring Of Honor Inductees351-353
Pro Bowl Information354-355
Player Of The Week Selections
Overtime Games
Postseason Awards
First-Round Choices, All-Time
Draft History, All-Time361-367
MISCELLANEOUS
About State Farm Stadium369-375
State Farm Stadium Seating/Parking376-377
Cardinals Charities
Cardinals In The Community
Broadcasting Information380-381
Cheerleaders/Big Red382
Cardinals Media Relations Contacts





#### CARDINALS DIRECTORY

EXECUTIVE STAFF	ATHLETIC TRAINING/MEDICAL	MARKETING
Michael J. BidwillOwner	Tom Reed	Lisa Manning Senior Vice President, Marketing Tim Beach Senior Director, Game Entertainment and Special Events
Steve Keim	Jeff Herndon Assistant Athletic Trainer	IIM BeachSenior Director, Game Entertainment and Special Events
Greg Lee	Chad Cook	Bill ClarkSenior Director, Consumer Insights Orlando AvilaDirector, Marketing and Broadcast Services
David KoeningerGeneral Counsel	Derek GarrisDirector of Rehabilitation/Physical Therapist	Angela Baker
Shaun MayoChief People Officer	Dano Norceide Assistant Athletic Trainer/Physical Therapist	Rachel Reves Manager, Consumer Insights
Melissa Gaspard Executive Assistant/Paralegal	Brett Fischer Physical Therapist Consultant	Rachel Reyes
Brittany Neuheisel Assistant to the President	Dr. Wayne Kuhl Internal Medicine Physician	Nick Erikson Coordinator, Fan Development and Loyalty Stephanie Samuel Coordinator, Marketing Communication
•	Dr. Gary Waslewski	Stephanie Samuel Coordinator, Marketing Communication
COACHING STAFF	Dr. Jeff Nebelsieck	Isaiah MossCoordinator, Game Entertainment & Special Events
Kliff Kingsbury Head Coach	Dr. Cory Buschman Team Physician (Internist)	Jody Gilbert Email Marketing Analyst
Jeff Rodgers Asst. Head Coach/Special Teams Coordinator	Dr. Doug Freedburg Team Physician (Orthopedist)	Anthony SinnottCRM Analyst
Shawn Jefferson Associate Head CoachWide Receivers	Dr. Sheldon Martin Team Physician (Orthopedist)	CONTENT
Vance Joseph Defensive Coordinator	Dr. Charles Peterson	Tim DeLaney Vice President, Digital Content and Creative
Sean KuglerRun Game Coordinator/Offensive Line	Dr. Marc StricklandSports Psychologist/Team Clinician	Darren Urban Director, Editorial Content/Senior Writer
Cameron Turner	Dr. Sophia Murphy Mental Health Clinician	Jim Omohundro Senior Manager/Producer, Broadcasting
Spencer WhippleCo-Pass Game Coordinator	Dr. Randall Porter Team Neurosurgeon	Zach FletcherSenior Manager, Content and Creative
Kenny BellChief of Staff/Offensive Assistant	Dr. William Shultz	Mike Chavez Director, Creative Services Graysen Choy Manager, Content Production
Mike BercoviciOffensive Assistant	Dr. Curtis Maynard	Emma Tani Manager, Content Production
Ronald Booker Defensive Assistant	Dr. Andrew Chavkin	Emma Tani. Manager, Digital Content Daniel Adams Manager, Creative Content Jacob Ortiz Producer, Broadcast and Digital Content
Charlie Bullen Outside Linebackers	Dr. Jeoffrey Drobot	Jacob OrtizProducer. Broadcast and Digital Content
Matt Burke Defensive Line		Sam HoudnProducer/Editor
Bill DavisLinebackers	Dr. Michael Zacher	Kevin WangVideo Content/Producer
Devin Fitzsimmons Assistant Special Teams	Dr. Christopher Yeung Orthopedic Spine Specialist Dr. Gopi Cherukuri Team Cardiologist	Kevin WangVideo Content/Producer Paul CalvisiReporter/Host, Broadcasting
Rob GrossoDefensive Quality Control	Di. Gopi Cherukuriearri Cardiologist	Craig Grialou Digital Content Coordinator
Steve HeidenTight Ends	EQUIPMENT	Dani Sureck
Rusty McKinney Defensive Assistant	Jeff Schwimmer Equipment Manager	Kyle Dorony
Buddy MorrisStrength and Conditioning	Kirk MuranakaAsst. Equipment Manager	Caitlyn Epes. Team Photographer Patrick Smith. Coordinator, Digital Platforms Kevin Parrish, Jr. Digitial Coordinator/Staff Writer
Brian NatkinAssistant Offensive Line	Marcus Lukes	Kevin Parrish, Jr. Digitial Coordinator/Staff Writer
Mark Naylor Assistant Strength and Conditioning	Pat Coleman	Chad BurnsCreative Illustrator
Marcus Robertson Defensive Backs		Ethan Hajas Graphic Designer
James Saxon	VIDEO	Rolando CantuManager, International Business Ventures
Connor Senger Bill Bidwill Fellowship/Quarterbacks	Jeff WalloVideo Director	Quentin McCorvey
Don ShumpertOffensive Assistant	Craig Norgren Assistant Video Director	Dave PaschRadio Play-by-Play Announcer
Greg WilliamsCornerbacks	Spencer MissioreckFootball Video Coordinator	Ron WolfleyRadio Play-by-Play Analyst Luis Hernandez Spanish Radio Play-by-Play Announcer/Producer
	Shelby MeyerVideo Assistant	Luis nemanuez spanish kadio Play-by-Play Announcer/Producer
PLAYER PERSONNEL	COMMUNITY RELATIONS	BUSINESS DEVELOPMENT
Quentin HarrisVice President, Player Personnel		Steve Ryan Senior Vice President, Business Development Mike Iaquinta Vice President, Business Development Scott Coleman Vice President, Partner Service & Activation
Adrian WilsonVice President, Pro Personnel	Horace Raymond Director, Community Relations	Mike laquintaVice President, Business Development
Matt Harriss Director, Football Administration	Adam RichmanCommunity Relations/Alumni Program Coordinator	Scott ColemanVice President, Partner Service & Activation
Dru Grigson	Estelle Moreno	John Misch Senior Manager, Business Development Todd Santino Manager, Business Development Andrew Buettner Manager, Business Development
Glen Fox	Kylie Miniefield Coordinator, Community Relations	Andrew Ruettner Manager Rusiness Development
Josh Scobey Director, College Scouting	FINANCE	All tile W blettrier Mahager, Bushiess Development Elizabeth Yeast Director, Partner Service & Activation Michelle Speer Manager, Partner Service & Activation Taylor Homes Coordinator, Partner Service and Activation Katelyn Stys Coordinator, Business Development Parker Shulman Coordinator, Partner Service and Activation Brennan Earl Coordinator, Partner Service and Activation
Ryan Gold Assistant Director, College Scouting	Christine Harms Senior Director, Finance	Michelle SpeerManager, Partner Service & Activation
Terry McDonoughSenior Personnel Executive	Kara PrimackDirector, Finance Database Development & Analytics	Taylor Homes Coordinator, Partner Service and Activation
John Mansini National Court	Christine HimmelwrightDirector, Financial Planning & Analysis	Katelyn StysCoordinator, Business Development
John ManciniNational Scout	Emilee Reese	Bronnan Farl Coordinator, Partner Service and Activation
Chris CulmerWestern Regional Scout	Melissa Anderson Senior Manager, Alumni Benefits	
Luke PalkoEastern Regional Scout	Eugene FedorinovSenior Manager, Finance Database &	BOX OFFICE
Zac CantyCentral Regional Scout		Steve Bomar Vice President, Ticketing
Alfonza KnightArea Scout	Budget Analysis Thedra DunbarSenior Accountant	Al Vallette Director, Box Office
Keegan LeyrerArea Scout	Tish ClaySenior Accountant	Lara WroblewskiTicketing Manager, Stadium Events Matthew GregoryTicket Sales Representative
Darius VinnettArea Scout	Tiffany HaydenManager, Accounts Payable	legish Lung Event Ticketing Supervisor
Alex VallesArea Scout	Tiffany HaydenManager, Accounts Payable Paula WeberSenior Accouts Receivable Coordinator	leremy Leslie Ticket Services Representative
Andrew Caskin Pro Scout	Carol BenjaminPayroll and Benefits Manager	Isaiah Luna Event Ticketing Supervisor Jeremy Leslie Ticket Services Representative Camryn Mayhew Ticket Services Representative
Zach DevlinScout	Raini ChandPayroll and Benefits Coordinator	Dawn Milyapara licket Services Representative
Chad JenkinsScout	Marie Miller Administrive Assistant/Receptionist	MacKenzie SanfordBox Office Coordinator Isaac Goold Ticket Service Representative
Andrew Ford Scouting Assistant	INFORMATION TECHNOLOGY	isaac Goold licket Service Representative
Stephen Wise		TICKET SALES AND SERVICE
	Mark Feller	Ron Campbell
FOOTBALL OPERATIONS	James NovySenior Server Manager Shannon MorrisetteCybersecurity and Network Manager	Cari Belanger-Maas . Sr. Director, Premium Services & Guest Relations
Matt CaraccioloVice President, Football Operations & Facilities	Matthew Montes Manager, Football Technology	Kelvin Long
Josh Marriner Director, Player Engagement	Teresa LeStadium Technology Coordinator	Cassidy Hammel
Evan Lodder Sports Science Coordinator	Nathan Lee	Rio Mata Guest Services Coordinator
Charlie Adkins Manager, Football Analytics & Research	Chris Schade Stadium Support Technician	Cari Belanger-Maas Sr. Director, Premium Services & Guest Relations Kelvin Long
Dan O'BrienManager, Football Operations	Chris Schade	Matthew Schaper Manager, Ticket Sales
Taylor Mogel-Simpson Manager, Nutrition Services/		Douglas DeprestAccount Executive, Hicket Sales  Ryan Harris Account Executive Ticket Sales
Corporate Dietitian	MEDIA RELATIONS	Logan Johnson
Troy RandalPerformance Chef	Mark DaltonSenior Vice President, Media Relations	Jeff OrensteinAccount Executive, Ticket Sales
	Chris MelvinSenior Director, Media Relations	Tyler Derbes
Tara WestonLead Team Chef	Mike HelmSenior Manager, Media Relations	Ashiey Dodd Account Executive, Group Sales
Nathaniel Richards	Jeffrey Sanders Manager, Corporate Communications	Jeff Orenstein Account Executive, Ticket Sales Jeff Orenstein Account Executive, Ticket Sales Tyler Derbes. Account Executive, Ticket Sales Ashley Dodd Account Executive, Group Sales Erin N. Niemeyer Account Executive, Group Sales Heber Valenzuela Account Executive, Ticket Sales Marlon Thomas. Account Executive, Ticket Sales Dann Dannes. Account Executive, Ticket Sales
Daisang SisorTeam Chef	Imani Suber Media Relations Coordinator	Marlon ThomasAccount Executive, Ticket Sales
Andre Croskey		Ryan Reynoso
Alexandra Grossano	OPERATIONS AND MAINTENANCE	SECURITY
Noah Valles	Lacey Probst	Patrick Foster
Jermaine Cunningham Porter	Andrew Levy	Kristi Johnson Director, Security
Malik MaidenPorter	Sergio Jacobo Director, Facility Operations	Michael Duran Facility Security Manager
Miguel GarciaDishwasher	Kali UrbinaCoordinator, Stadium Operations	, , ,
Ethan Bjorkman Dishwasher	Adam JonesLead Turf Manager	PEOPLE OPERATIONS
Carter TamblynDirector, Football Systems	Tim JohnstonLead Turf Manager	Tina Givens Director, People Operations
Heather Goldade	Fred WallaceAssistant Turf Manager	Etta Washington Manager, Talent Acquisition Rebecca Childress Coordinator, People Operations
Joe Andruzzi Football Analytics Assistant	Jose Silva Maintenance Technician	Jessica Nunez
300 / Marazzi		

# MICHAEL J. BIDWILL OWNER



#### **NOTECARDS**

- After 13 seasons (2007-19) as team president, Bidwill became owner following the passing of his father, Bill, in 2019. Michael continues a tradition of Bidwill ownership of the Cardinals that dates back to his grandfather, Hall of Famer Charles Bidwill in 1933.
- Since taking over as team president in 2007, Bidwill's leadership has transformed the Cardinals both on and off the field. Of the franchise's seven all-time postseason wins, five have come during Michael's tenure leading the organization. Arizona has played in 10 postseason contests over the last 15 seasons, after having appeared in just seven total playoff games prior.
- Arizona has appeared in the NFC Championship Game twice since 2008 including a victory in the 2008 conference title game that led to the franchise's first-ever Super Bowl appearance (Super Bowl XLIII).
- With an 11-6 record in 2021, the Cardinals reached 11+ wins in a season for the sixth time in franchise history. Three of those six 11-win campaigns have come in Bidwill's 15 seasons leading the team: 13 in 2015, 11 in 2014, 11 in 2021.
- Among Bidwill's most substantial accomplishments with the Cardinals is the creation of State Farm Stadium. The world-class venue has proved a critical turning point for the franchise, an economic engine for the state of Arizona, and a crucial resource in the battle against the COVID-19 pandemic.
- At the conclusion of the upcoming 2022 season, State Farm Stadium will host Super Bowl LVII the third Super Bowl held at the venue since it opened in 2006. State Farm Stadium also hosted Super Bowls XLII (following 2007 season) and XLIX (following 2014 season).
- In addition to his role in helping Arizona land three Super Bowls, Michael was also instrumental in getting the 2015 Pro Bowl moved to State Farm Stadium; played a week before Super Bowl XLIX, the two events combined to deliver a record economic impact of \$720 million to the region.
- Since State Farm Stadium opened in 2006 the Cardinals have sold out 154 games at the venue (which is every non-pandemic game played there).
- State Farm Stadium served as a critical site during the COVID-19 pandemic in 2020. The venue hosted three blood drives at the beginning of the outbreak and in 2021 it became one of the first, and most successful, mass vaccination site in the nation. Between January and April, more than 800,000 COVID-19 vaccines were administered at State Farm Stadium, which accounted for nearly 20% of the total doses administered in Arizona during that period.
- Through Bidwill's leadership, the Cardinals have taken a lead role in a host of initiatives to assist those impacted by the pandemic. The team made a \$1 million foundation donation to Arizona Coronavirus Relief Fund and also joined with State Farm to donate one million meals to local food banks. To support local businesses, the team donated \$100,000 to non-profit Local First Arizona and also set up the Cards Carryout initiative to promote local restaurants in the state.
- He oversaw the team's appearance in the ground-breaking Amazon Original series All or Nothing: A Season with the Arizona Cardinals. Produced by NFL Films, the eight-episode series was awarded the Sports Emmy for Outstanding Serialized Sports Documentary in May of 2017.
- During the 2022 season, the Cardinals will make their first-ever appearance on Hard Knocks, television's most acclaimed sports reality franchise. Arizona will be the second team to be featured on Hard Knocks In Season, which will document the second half of the Cardinals season in real time.
- In June of 2022, in partnership with Arizona Governor Doug Ducey and State Farm, Bidwill spearheaded the first-ever "Civics Matters Arizona" trip to Washington D.C. The once-in-a-lifetime opportunity saw 241 high school students mostly from Title I schools and 30 of their teachers fly to the nation's capital on the Cardinals team plane to meet elected officials, visit historic landmarks and learn first-hand how government works, with the hope of inspiring them to make a difference in their communities.
- In January of 2018, Michael was one of five owners named to the NFL's Player-Owner Committee focused on social and racial justice initiatives. In December of 2014, Commissioner Roger Goodell tapped Bidwill to chair the league's Conduct Committee. The committee reviews the league's Personal Conduct Policy at least annually and recommends appropriate changes with advice from outside experts.
- In January of 2016, the National Football Foundation (NFF) and College Hall of Fame inducted Bidwill and Governor Doug Ducey into the NFF Leadership Hall of Fame.

Michael Bidwill practiced law for six years as a federal prosecutor but in 1996 returned to the team for which he had once been a ball boy. He represents his family's third generation of franchise leadership, following in the footsteps of grandfather Charles - a Pro Football Hall of Famer who purchased the team in 1933 - and his dad Bill, who handled day-to-day operations for decades.

CARDINALS LEADERSHIP: After initially serving as Vice President/General Counsel, Michael took over as team president in 2007 and his leadership has transformed the franchise. Since '07, the Cardinals have posted five double-digit win seasons (none in previous 20 years), including a franchise-record 13 victories in 2015. Of the Cardinals' seven postseason wins, five have come during Bidwill's tenure leading the franchise. In 2021,

#### **ALL STAFF**

Arizona posted an 11-6 record on its way to its fifth postseason berth under Michael's leadership. It marked the third time (13 in 2015; 11 in 2014) during Bidwill's tenure that the Cardinals won 11+ games in a season. The franchise had won 11+ games in a season just three times prior and had not done so since 1975.

The Cardinals success under Bidwill has greatly elevated the team's popularity both locally and nationally. Michael oversaw the team's appearance in the groundbreaking Amazon Original series All or Nothing: A Season with the Arizona Cardinals, which chronicled the 2015 Cardinals season from the NFL Draft through the NFC Championship game. Produced by NFL Films, the eightepisode series was awarded the Sports Emmy for Outstanding Serialized Sports Documentary in May of 2017. In February of 2018, the Cardinals launched Cardinals Flight Plan, a first-of-itskind documentary series available on Facebook Watch and YouTube that takes fans behind the scenes for an inside look at the team's offseason. The first four seasons of Flight Plan (2018-21) garnered over 18 million views between Facebook and YouTube. The fifth installment documented the Cardinals recent offseason as the team gears up for the 2022 campaign.

During the 2022 season, the Cardinals will make their first-ever appearance on HBO's "Hard Knocks", television's most acclaimed sports reality franchise which has earned 18 Emmy Awards. Arizona will be the second team (Indianapolis in 2021) to be featured on "Hard Knocks In Season", which will document the second half of the Cardinals upcoming season in real time.

IF YOU BUILD IT: Among Michael's most significant accomplishments with the Cardinals was leading the effort that led to the creation of State Farm Stadium. The venue has been an integral factor in the transformation of the Cardinals and a catalyst for the franchise's success. Prior to the COVID-19 pandemic in 2020 that impacted sporting venues around the world, the team had sold out all 144 games played since the opening of the iconic stadium that has welcomed millions of Cardinals fans. With fans back in attendance last season, Arizona sold out all 10 games (regular season and preseason) at the venue.

State Farm Stadium has also given Arizona the opportunity to host three Super Bowls in a 15-year span, some-thing that would have been impossible previously. After hosting Super Bowl XLII in 2008, the stadium staged Super Bowl XLIX in 2015 and host Super Bowl LVII on February 12, 2023. Super Bowl XLIX and surrounding events delivered an economic impact of \$720 million, the highest for any Super Bowl on record and the largest for any special event in the state of Arizona.

In addition to those Super Bowls, State Farm Stadium also hosted the second-ever College Football Playoff (CFP) National Championship Game in January of 2015 as well as the NCAA's Men's Basketball Final Four in April of 2017. The Final Four was the first since 1995 held west of Texas and capped an unprecedented run of major sporting events at the stadium. That grand slam (Super Bowl XLIX, 2015 Pro Bowl, CFP Championship, and Final Four) poured \$1.3 billion into the Valley's economy according to a study completed by the Seidman Research Institute, W.P. Carey School of Business at Arizona State University.

By the time it hosts Super Bowl LVII next February, State Farm Stadium will have undergone \$150 million in improvements including parking infrastructure, a new outdoor dining and entertainment venue, state-of-the-art wi-fi, video boards, sound system upgrades and club-area enhancements since it staged Super Bowl XLIX.

Another project undertaken by Bidwill was the \$15 million expansion and renovation of the Dignity Health Arizona Cardinals

Training Center in Tempe. A three-phase project over two-plus years, it added more than 92,000 square feet to the team's headquarters. Among the upgrades and expansions were a standalone 78,000 square foot indoor practice bubble, a new full-service kitchen and dining area, an expanded weight room and new player rehab and cardio area that more than doubled the size of the previous weight room, expanded and newly redesigned locker room for players and coaches, an updated athletic training room and doctor's examination room and additional meeting rooms.



CONTRIBUTIONS TO ARIZONA AND GREATER PHOENIX: In addition to his prominent role with the Cardinals, Bidwill has established himself as one of the most influential leaders in the greater Phoenix business community where he has been a strong advocate for economic growth and development. He served as Chairman of the Greater Phoenix Leadership (GPL), an organization composed of the region's top business and civic leaders. From 2008-10, Bidwill served back-to-back terms as Chairman of the Greater Phoenix Economic Council (GPEC). He is also on the five-person Executive Committee of the Arizona Commerce Authority's Board of Directors which the ACA says "unites some of the state's most powerful, proactive officials with its globally recognized leaders of business."

In June of 2022, in partnership with Arizona Governor Doug Ducey and State Farm, Bidwill spearheaded the first-ever "Civics Matters Arizona" trip which sent 241 Arizona students mostly from Title I schools and 30 of their teachers on a once-in-alifetime trip to Washington, D.C. aboard the Cardinals team plane. The students - who represented 46 Arizona schools, 20 school districts, 11 cities and four counties - were all selected after submitting 500-word essays about community and civic involvement, young people who have made a difference, or how to build a "more perfect union." While in D.C., the group met elected officials, visited historic landmarks and learned firsthand how government works. "These young women and men have demonstrated the potential to be future leaders of our community and our nation," said Bidwill of the initiative. "Supporting this effort is consistent with the priority our team and our league place on issues of social justice as well as diversity, equity and inclusion. Through this experience, we are hopeful that these students learn more about the process of government and the role they can play in affecting positive change."

Under Bidwill's leadership, the Cardinals took a lead role in a number of initiatives to assist those in Arizona who have been impacted by the COVID-19 outbreak. In March, the Cardinals made a \$1 million founding donation to the Arizona Coronavirus Relief Fund and shortly thereafter, the team organized three major blood drives at State Farm Stadium to meet the dire need



to replenish the Valley's dwindling blood supply. In early April of 2020, at the height of the outbreak when demand for assistance from food banks in Arizona more than doubled, the Cardinals joined State Farm to provide one million meals to five local food banks.

To assist local businesses during the crisis, the Cardinals made a \$100,000 donation to Local First Arizona, Arizona's Coronavirus Micro Grant Fund and also helped promote local restaurants through the Cards Carryout initiative. Through the Cards Carryout program, Cardinals players and staff joined fans in helping promote independent, locally-owned restaurants hit hard by the coronavirus crisis while also recognizing those working on the front lines of the pandemic.



HONORS: In January of 2019, Michael received the Paul Tagliabue Award from the Fritz Pollard Alliance for demonstrating integrity and leadership in the area of career development for minorities and advocating for diversity. In May of 2019, the Arizona Lodging and Tourism Association named Bidwill its Honoree of the Year for his efforts to unify the tourism industry by convening industry leadership throughout the state to advance economic development and increase visitation.

In September of 2018, Bidwill was chosen as the Grand Marshal of the Desert Financial Fiesta Bowl parade. In being selected for the honor, Bidwill joined a notable list of Grand Marshals, which includes Diamondbacks Hall of Fame pitcher Randy Johnson, former Cardinals QB and Hall of Famer Kurt Warner and former Suns/Diamondbacks owner Jerry Colangelo.

In November of 2017, Bidwill returned to St. Louis where he was honored at the prestigious Musial Awards after stepping up to fund the city's high school football awards when the previous sponsor pulled out. In January of 2016, Bidwill and Arizona Governor Doug Ducey were inducted into the National Football Foundation (NFF) Hall of Fame for their roles in helping shape the economic future of the state. In March of 2016, Bidwill was chosen to serve as the Grand Marshal of the 33rd annual St. Patrick's Day parade, one of the most popular and longest running such events in Phoenix.

In May of 2015, Michael was presented with the esteemed Vision Award from the Greater Phoenix Convention & Visitors Bureau, an honor bestowed just three times previously: Phoenix mayors Skip Rimsza and Phil Gordon plus former Suns and Diamondbacks owner Jerry Colangelo.

Bidwill received the 2014 Transformational Leader Award from the Arizona Chamber of Commerce & Industry. In November of 2013, he received the "West Valley Regional Advancement Award" from Western Maricopa Coalition, which cited continued positive impact in that community. Bidwill was selected by the Phoenix Business Journal as one of its 25 "Most Admired CEO's" in 2010.

**NFL LEADERSHIP:** Within the National Football League, Michael's considerable influence is illustrated by his presence on 10 different league committees, the most of any owner. This appointments were made by two different NFL Commissioners, first by Paul Tagliabue and subsequently by Roger Goodell.

The full list of league committees that Bidwill serves is as follows:

- Management Council Executive Committee
- Business Ventures Committee
- Diversity, Equity & Inclusion Committee
- Compensation Committee
- Health & Safety Advisory Committee
- Security & Fan Behavior (Chairman)
- Conduct Committee (Chairman)
- Legislative Committee
- NFL Foundation
- Social Justice Working Group

BACKGROUND: Bidwill earned a Bachelor of Science degree in Finance from St. Louis University in 1987 and in 1990 earned a law degree from Catholic University of America in Washington, D.C. In May of 2015 – 25 years after his own graduation from the school – Michael delivered the commencement address at Catholic University's School of Law and was also awarded an honorary Doctorate of Humane Letters.

A flying enthusiast and licensed pilot, Bidwill regularly flies himself to road games as well as other team and league business. And in 2020, the Cardinals became the second NFL franchise with its own aircraft following the team's purchase of a Boeing 777-200ER wide body jet.

Michael is a member of the board for the Pat Tillman Foundation, which carries on the legacy of the former Cardinals safety killed in Afghanistan in 2004. Bidwill has also previously served as a member of the Air Force Chief of Staff Civic Leader Program whose membership "comprises respected community leaders (who) provide ideas and feedback to advise the secretary of the Air Force, the Air Force chief of staff and Air Force senior leaders."

## STEVE KEIM GENERAL MANAGER

**COLLEGE:** North Carolina State **HOMETOWN:** Harrisburg, PA

**YEARS NFL/CARDINALS: 25/24** 



#### **NOTECARDS**

- After 14 seasons working within the Cardinals personnel department, Keim was elevated to GM on January 8, 2013.
- of the six seasons in franchise history in which Arizona won 11+ games, three have come during Keim's nine seasons (2013-21) as GM. The 2021 season (11-6 record) marked the fourth time in his tenure the Cardinals have won 10+ games. That includes the 2015 season when Arizona won a franchise record 13 games and earned its first-ever postseason bye.
- 2015 season when Arizona won a franchise record 13 games and earned its first-ever postseason bye.

  In Keim's time as GM, Arizona has established franchise records for wins in a season (13 in 2015), points in a season (489 in 2015), led the NFL in total offense for the first time in team history (#1 in 2015) and led the NFL in sacks for the second time ever (48.0 in 2016). Arizona won a franchise single-single record eight road games in 2021 and in 2014 the team won seven home games in a season for the first time since 1925.
- Arizona has featured a top-10 defense four times and a top-10 offense four times dating back to Keim's first season as GM. The Cardinals had a top-10 defense in three consecutive seasons (2015-17) for the first time since the 1970 merger.
- The trades negotiated by Keim include: QB Carson Palmer (2013), LB Chandler Jones (2016), WR DeAndre Hopkins (2020), OL Rodney Hudson (2021), TE Zach Ertz (2021) and WR Marquise Brown (2022). Palmer, Jones and Hopkins all earned All-Pro and Pro Bowl honors with the Cardinals.
- Selected QB Kyler Murray with the #1 overall pick in the 2019 NFL Draft. Murray was named the 2019 NFL Offensive Rookie of the Year and followed up with Pro Bowl selections in each of the last two years (2020-21), becoming the first QB in team history to earn multiple Pro Bowls in his first three seasons.
- Of the Cardinals five Pro Bowlers in 2021, three were drafted by Keim: Murray, S Budda Baker and OL D.J. Humphries. It was Baker's fourth Pro Bowl selection, Murray's second and Humphries' first. Two other Keim draft picks (CB Byron Murphy Jr. and LB Markus Golden) were named Pro Bowl alternates in 2021.
- Among the players acquired by Keim in 2021 were four RB James Conner, WR A.J. Green, TE Zach Ertz and K Matt Prater who combined for 281 points, 24 TDs, 30 FGs, 47 PATs and 2,549 total yards during the regular season. Conner was also selected to the Pro Bowl in 2021.
- Named Sporting News 2014 NFL Executive of the Year and earned back-to-back NFL Executive of the Year honors from Pro Football Talk (2013-14). The acquisition of WR DeAndre Hopkins in 2020 received the Alpha Award for "Best Sports Transaction of the Year" from the MIT Sloan Sports Analytics Conference.

Steve Keim was promoted to General Manager on January 8, 2013 after 14 seasons in the Cardinals organization. With the team experiencing unprecedented success during his time as GM, Keim earned contract extensions in February of 2015, February of 2018 and March of 2022.

Since Keim took over as GM in 2013, he has been named the 2014 Sporting News NFL Executive of the Year in a vote of NFL coaches and team executives and earned back-to-back NFL Executive of the Year honors from the editors of Pro Football Talk (2013-14). The trade he orchestrated in 2020 to acquire All-Pro WR DeAndre Hopkins received the Alpha Award for "Best Sports Transaction of the Year" from the MIT Sloan Sports Analytics Conference.

The team's put together by Keim have been some of the most successful in franchise history. During his time as GM, Arizona has posted four seasons with at least 10 wins, three seasons of at least 11 wins and a 2015 campaign that saw the franchise post a team-record 13 wins while earning the team's first-ever postseason bye. The Cardinals also established team records for total offense, points scored and total TDs during the '15 season.

The first five seasons of Keim's tenure (2013-17) saw the Cardinals post more wins (50) than in any other five-year stretch in team history.

Arizona and New England were the only teams in the NFL that

ranked in the top-10 on both offense and defense in 2015 and 2016. In 2015, the Cardinals finished the season with the NFL's #1 ranked offense for the first time ever. Arizona's #2 ranked defense in 2016 was the team's highest dating back to the 1970 merger. The Cardinals defense ranked #6 overall in 2017, marking the first time since the 1970 merger that Arizona has posted a top-10 defense in three consecutive seasons

Arizona had the NFL's 8th ranked offense in 2021 after finishing with the 6th ranked offense in 2020. It marked just the second time (2015-16) since relocating to Arizona in 1988 that the Cardinals had a top-10 offense in back-to-back seasons.

Arizona ranked 10th in the NFL with 2,076 rushing yards and 3rd in the NFL with 23 rushing TDs in 2021. It marked the third consecutive season (2019-21) the Cardinals ranked in the top-10 in both categories. Dating back to 2019, the Cardinals are one of just five teams (Baltimore, Tennessee, San Francisco, New England) with 6,000+ rushing yards and 60+ rushing TDs.

Despite 20 different players combining to miss 100 games on the defensive side of the ball in 2020, Arizona ended the year ranked in the top-10 in sacks (#4), tackles for loss (#4), rushing TDs allowed (#7), offensive TDs allowed (#8), yards allowed/play (#8) and pass defense (#10). Last season, the defense ranked in the top-10 in offensive points allowed (#8), takeaways (#7), fumble recoveries (#1) and rushing TDs allowed (#3).



The 49-year old Keim originally joined Arizona in May, 1999 as a college scout in the east. He was promoted to Director of College Scouting in 2006, Director of Player Personnel in 2008 and then was promoted to Vice President, Player Personnel in May, 2012.

In his tenure with the team, Keim and the Cardinals have been commended for their successful draft classes, especially in recent years. Pro Bowlers Kyler Murray, Budda Baker, D.J. Humphries, Larry Fitzgerald and Patrick Peterson, were acquired through those drafts, as were standouts such as CB Byron Murphy Jr., LB Markus Golden, DL Zach Allen and LB Isaiah Simmons. Keim used the 2019 NFL Supplemental Draft to acquire S Jalen Thompson, who had a breakout season in 2021 as one of just five players in the NFL with 100+ tackles, 3+ INTs and 5+ passes defensed.

With the #1 overall pick in the 2019 NFL Draft, Keim landed the most electrifying talent in the class in Heisman Trophy winning QB Kyler Murray. After a record-breaking season where he set numerous franchise rookie records, Murray was selected as the NFL Offensive Rookie of the Year. In 2020, Murray was named a team captain and earned his first career Pro Bowl selection, becoming the youngest QB in franchise history (23) to be named to the Pro Bowl. He was again selected to the Pro Bowl in 2021, becoming the first QB in franchise history named to multiple Pro Bowls in his first three seasons.

Arizona's 2020 NFL Draft class featured first-round selection LB Isaiah Simmons (8th overall), who was named to the PFWA All-Rookie Team in 2020 before following up with a 2021 campaign in which he joined Colts All-Pro LB Darius Leonard as the only NFL players with 100+ tackles, 4+ forced fumbles and 7+ passes defensed.

Keim has worked tirelessly to build the Cardinals roster. During his first five seasons as GM (2013-17), he made 1,062 total roster moves and the team posted a 49-30-1 regular season record during that span. Keim has had particular success in building the roster is through free agency and trades. During each of his first three offseasons as GM, Keim signed a free agent who went on to make the Pro Bowl that season (Mike Iupati, Antonio Cromartie, John Abraham). The Cardinals were the only team in the NFL to accomplish such a feat. Arizona made the most high profile free agent signing of the 2021 offseason when the team acquired five-time first-team All-Pro DL J.J. Watt. Watt highlighted a 2021 free agency class that also included Pro Bowlers WR A.J. Green, RB James Conner and K Matt Prater. Those signing paid huge dividends last season, as Conner scored 18 TDs (15 rushing) on his way to a Pro Bowl selection, Prater finished second in franchise history in points scored in a season (137) and Green led the team with a 15.7-yard receiving average.

Other free agent signings under Keim include: OLs Justin Pugh, Kelvin Beachum, Mike Iupati and J.R. Sweezy, CBs Antonio Cromartie and Robert Alford, DLs Corey Peters and Jordan Phillips and LBs John Abraham and Dwight Freeney.

Keim has made his biggest splash executing trades. The 2022 highlight was the acquisition of WR Marquise "Hollywood" Brown from the Baltimore Ravens during the first round of the NFL Draft. Arizona sent its '22 first round pick (#23) to the Ravens in exchange for one of the league's premiere young big-play threats who had 91 receptions for 1,008 yards last season.

In 2021, the Cardinals acquired three-time Pro Bowl OL Rodney Hudson from the Raiders during the free agency period and then swung a trade for Pro Bowl TE Zach Ertz in mid-October. Arizona turned in a 9-3 record in Hudson's 12 starts last season while Ertz – in just 11 games – tied the franchise single-season record for receptions by a TE (56).

In 2020, Arizona made national headlines when the team acquired All-Pro WR DeAndre Hopkins from the Houston Texans. Hopkins would go on to establish a franchise single-season record for receptions (115) in 2020 before leading the team in TD catches (8) in just 10 games played last season. During the 2019 season, Keim made a trade with Miami to acquire RB Kenyan Drake, who went on to rush for 1,598 yards and 18 TDs in just 23 games with the Cardinals. In 2016, Keim executed a high-profile trade for Pro Bowl LB Chandler Jones, who was selected to two Pro Bowls, was twice named All-Pro, led the NFL in sacks in 2017, set a franchise single-season sack record (19.0) in 2019 and became the franchise all-time career sack leader (71.5) in 2021. QB Carson Palmer, who had a 38-21-1 record as a starter in Arizona and was placed in the team's Ring of Honor in 2019, was acquired by Keim in a trade with the Oakland Raiders in 2013.

Keim attended Red Land High School near Harrisburg, PA and earned a bachelor's degree in Communications from North Carolina State in 1995. A two-time all-Atlantic Coast Conference selection as a guard at N.C. State, Keim started 36 consecutive games at left guard for the Wolfpack. He was named the offensive freshman of the year in 1991 and was the ACC Player of the Week following the team's victory over Maryland in November 1994. During a standout senior season where he was also a captain, Keim was named the N.C. State offensive line MVP and won the Jim Ritcher Award for the highest graded offensive lineman in addition to being named third team All-American from Gameplan magazine.

Keim had a brief stint in pro football as a free agent with the Miami Dolphins (1996) and Edmonton Eskimos (1997) of the Canadian Football League before returning to coach at N.C. State.

He served as assistant strength and conditioning coach at his alma mater for two years, assisted the recruiting coordinator with evaluations, and served as a liaison to NFL personnel wishing to scout Wolfpack football players.

Keim resides in Chandler, AZ and has a daughter, Sloane, and three sons: Carson, Brady and Warner.

# KLIFF KINGSBURY HEAD COACH

**COLLEGE:** Texas Tech **HOMETOWN:** New Braunfels, TX

YEARS NFL/CARDINALS: 7/4
DOB: August 9, 1979



#### **NOTECARDS**

- Became an NFL head coach when hired by the Cardinals on January 8, 2019. Kingsbury came to Arizona after spending six seasons (2013-18) as the head coach at his alma mater, Texas Tech.
- Since joining the team in 2019, has helped the Cardinals increase their win total by multiple games in each of his first three seasons.
- After inheriting a team that in 2018, the year prior to his arrival had the NFL's worst record and league's 32nd ranked offense, Kingsbury guide Arizona to a playoff berth, 11 wins and a top-10 offense in 2021. The Cardinals ranked in the top-10 in in total offense, passing offense and rushing offense last season.
- Arizona had the NFL's 8th ranked offense in 2021 after finishing with the 6th ranked offense in 2020. It marked just the second time (2015-16) since relocating to Arizona in 1988 that the Cardinals had a top-10 offense in back-to-back seasons.
- The Cardinals offense has ranked top-10 in total offense, offensive TDs, rushing yards/game and rushing TDs in each of the last two seasons (2020-21).
- Arizona finished the 2021 regular season with 6,352 total net yards, the second-highest total in franchise history. The Cardinals had 4,276 net passing yards and 2,076 rushing yards in 2021, marking just the second time in franchise history (1984) that Arizona had 4,000+ net passing yards and 2,000+ rushing yards in a season.
- Under Kingsbury (2019-21), the Cardinals have posted 400+ yards in a game 20 times, which ranks 5th in the NFL. During that same span, Arizona has posted 400+ yards and 30+ points in a game 14 times, tied for the 4th most in the NFL.
- Arizona ranked 10th in the NFL with 2,076 rushing yards and 3rd in the NFL with 23 rushing TDs in 2021. It marked the third consecutive season (2019-21) the Cardinals ranked in the top-10 in both categories. Dating back to 2019, the Cardinals are one of just five teams (Baltimore, Tennessee, San Francisco, New England) with 6,000+ rushing yards and 60+ rushing TDs.
- The Cardinals have rushed for 2,000+ yards and 20+ TDs in each of the last two seasons, marking just the second time in franchise history (1948-49) the team accomplished the feat.
- Arizona led the NFL with an 8-1 record on the road in 2021, setting a new franchise record for road wins in a season. The Cardinals became only the third team in NFL history to win seven consecutive road games by 10+ points.
- The Cardinals have committed just 54 turnovers in three seasons under Kingsbury. In that span, only Green Bay (37), New Orleans (43) and Seattle (51) have fewer. Arizona's 15 turnovers and four fumbles lost in 2021 were both the fewest in a season in franchise history.
- Recognized as one of the profession's brightest and most-innovative offensive minds, Kingsbury has built a reputation for his work with QBs. Under Kingsbury's tutelage, Arizona QB Kyler Murray the #1 overall pick in the 2019 NFL Draft was named AP NFL Offensive Rookie of the Year in 2019 and has been named to the Pro Bowl each of the last two years (2020-21).
- Among the QBs Kingsbury mentored in the college ranks were first-round selections Patrick Mahomes (2018 NFL MVP and Super Bowl LIV MVP), Baker Mayfield and Johnny Manziel as well as Case Keenum, Davis Webb and Nic Shimonek. Under Kingsbury's guidance, Mahomes (2016) and Keenum (2009, '11) both led the nation in passing.
- As the head coach at Texas Tech, Kingsbury served as the play-caller for one of the college football's most explosive and productive offenses. The Red Raiders featured a passing attack that ranked in the top-10 in the country in all six seasons of his tenure.
- In eight seasons (2011-18) as a head coach/offensive coordinator at the college level, a Kingsbury-led offense never finished outside the top-20 in the nation in total offense and never finished outside the top-15 in passing offense.
- Kingsbury also coached at Texas A&M (2012) and at the University of Houston (2008-11) where he began his coaching career.
- At both Houston (2011) and Texas Tech (2016), Kingsbury's offenses led the nation in total offense and passing offense.

Kliff Kingsbury was named Arizona's head coach on January 8, 2019. The 43-year old Kingsbury joined the Cardinals after spending six seasons (2013-18) as the head coach at his alma mater, Texas Tech. The New Braunfels, TX native is a 14-year coaching veteran who spent three seasons (2003-05) in the NFL as a player.

ARIZONA: In his first three seasons with the Cardinals, Kingsbury helped lead a turnaround that resulted in the team increasing its win total by multiple games each year. In 2018, the year prior to his arrival, Arizona had an NFL-low three wins. In three years under Kingsbury, the Cardinals have posted five (2019), eight (2020) and 11 (2021) wins.

In 2021, the Cardinals posted an 11-6 record and secured their first playoff berth since 2015. Kingsbury became just the fifth head coach in franchise history to lead to team to 11-or-more wins. Arizona had another banner season offensively, ranking in the top-10 in the NFL in total offense (8th), offensive points per game (10th), TDs scored (t-8th), passing offense (10th), and rushing offense (10th). Arizona, Buffalo and Dallas were the only teams in the NFL to rank in the top-10 in total offense, rushing offense and passing offense in '21.

The Cardinals finished the 2021 regular season with 4,276 net passing yards and 2,076 rushing yards, marking just the second time in franchise history (1984) the team had 4,000+ passing yards and 2,000+ rushing yards in a season.



Arizona had the NFL's 8th ranked offense in 2021 after finishing with the 6th ranked offense in 2020. It marked just the second time (2015-16) since relocating to Arizona in 1988 that the Cards had a top-10 offense in back-to-back seasons. The Cardinals offense has ranked in the top-10 in total offense, offensive TDs, rushing yards/game and rushing TDs in each of the last two seasons.

The Cardinals rushing attack continued to be one of the NFL's best under Kingsbury. Arizona finished 10th in the NFL with 2,076 rushing yards and 3rd in the NFL with 23 rushing TDs in 2021. It was the third straight season (2019-20) the Cardinals ranked in the top-10 in both categories. In three years under Kingsbury, the Cardinals have rushed for 6,303 yards and 63 TDs, making them one of just five teams in the NFL (Ravens, 49ers, Titans and Patriots) with 6,000+ rushing yards and 60+ rushing TDs in that span.

Despite putting up big numbers, the Cardinals offense has also been one of the league's best at protecting the ball. Arizona has committed just 54 turnovers the last three seasons, with only Green Bay (37), New Orleans (43) and Seattle (51) having fewer. The Cardinals 15 total turnovers and four fumbles lost in 2021 were both the fewest in a single-season in franchise history. Just twice in team annals have the Cardinals gone at least seven games without a turnover in a single season, and both have come during Kingsbury's tenure (2019, 2021).

In 2020, Arizona finished top-10 in total offense (#6), rushing yards/game (#7), rushing TDs (#4) and offensive TDs (#10) while compiling 6,153 total net yards. In his first season in 2019, Kingsbury helped Arizona boast a 60.4% increase in points scored and a 91.7% increase in the total number of scoring drives compared to 2018.

Under Kingsbury's guidance, QB Kyler Murray continues his ascent as one of the game's top signal-callers. The 2019 Offensive Rookie of the Year, Murray has been named to the Pro Bowl each of the last two seasons (2020-21), joining Aaron Rodgers, Patrick Mahomes and Russell Wilson as the only QBs to accomplish the feat. The first player in league history to have 70+ passing TDs and 20+ rushing TDs in his first three NFL seasons, Murray established a franchise single-season record with a 69.2 completion percentage last season. He also posted a 100.6 passer rating to join Carson Palmer (104.6 in 2015) as the only QBs in team history to finish a season with a passer rating of 100+.

**TEXAS TECH:** Kingsbury spent six seasons as the head coach at Texas Tech where he called plays for the Red Raiders high-powered offense that annually ranked among the top units in the country.

The Red Raiders featured a passing attack that ranked in the top-10 in the country in all six seasons of Kingsbury's tenure, ranked in the top-20 nationally for total offense in all six seasons and finished in the top-25 in scoring five times. In 2016, Texas Tech led the nation in total offense (566.6 ypg), passing offense (463.0 ypg) and ranked fifth in scoring offense (43.7 ppg).

Under Kingsbury, Texas Tech averaged at least 30 points per game, 470 total yards per game and 300 passing yards per game in all six seasons. The Red Raiders averaged over 500 yards of offense in four seasons and over 450 passing yards twice. In 24 games against ranked opponents, the Red Raiders offense averaged 502 yards per game.

Kingsbury's star pupil at Texas Tech was QB Patrick Mahomes, who was selected 10th overall in the 2017 NFL Draft and earned 2018 NFL MVP Honors and Super Bowl LIV MVP honors in his first four seasons in league. Mahomes helped rewrite the history books during his tenure with the Red Raiders, eclipsing the 5,000-yard mark as a junior in 2016 to become just the third quarterback ever to record 5,000+ yards of total offense in back-to-back seasons. He was selected as the 2016 Sammy Baugh Award winner after leading the country in passing yards (5,052) while throwing for 41 TDs and rushing for 285 yards and 12 TDs. Mahomes became the second of Kingsbury's quarterbacks to lead the nation in passing yards, joining former Houston QB Case Keenum (2009, '11).

As a sophomore in 2015, Mahomes became the youngest quarterback in NCAA history to amass 5,000 yards of total offense (4,653 passing yards; 456 rushing yards) and accounted for 46 TDs (36 passing, 10 rushing). Texas Tech finished #2 in the nation in total offense (579.5 ypg), passing offense (388.2 ypg) and scoring (45.1 ppg). The Red Raiders were one of just two schools nationally to score 25 or more points in every game that season.

In 2015, the Red Raiders featured a 4,000-yard passer, 1,000-yard receiver and a 1,000-yard rusher for the first time in school history. WR Jakeem Grant had 1,268 receiving yards to set the school career receiving yardage record (3,164 yards), breaking the previous mark held by two-time Biletnikoff Award winner Michael Crabtree. Grant also broke the school single-season record for all-purpose yards (2,353) and career kick return TDs (4). RB DeAndre Washington had back-to-back 1,000-yard rushing seasons (2014-15), becoming the first Red Raider since Doak Walker award winner Byron Hanspard (1995-96) to accomplish that feat.

In his first year at Texas Tech in 2013, Kingsbury's offense finished 2nd nationally in passing offense (392.8 ypg) and 8th in total offense (510.7 ypg) and beat #16 Arizona State in the Holiday Bowl. He became just the second coach in program history to win a bowl game in his first season. Kingsbury had 12 players named to either the All-Big 12 first or second team as well as three All-America selections during his tenure at Texas Tech. He also helped eight players get selected in the NFL Draft.

**QUARTERBACK SUCCESS:** In addition to helping guide Kyler Murray to a record-breaking start to his NFL career, Kingsbury tutored six future NFL QBs at the college level, including first-round selections Patrick Mahomes (Chiefs), Baker Mayfield (Browns) and Johnny Manziel (Browns) as well as Case Keenum, Davis Webb and Nic Shimonek.

Under Kingsbury's guidance, Mahomes (2016) and Keenum (2009, '11) both led the nation in passing. Mahomes (2015-16) and Keenum (2008-08, '11) are two of the five quarterbacks (Lamar Jackson, Deshaun Watson, Graham Harrell) in FBS history to record 5,000+ yards of offense twice in a career. Keenum finished his college career by throwing for 5,631 yards and 48 TDs on 428-of-604 attempts in 2011.

During his lone season at Texas A&M (2012), Kingsbury mentored Johnny Manziel, who became the first freshman ever to win the Heisman Trophy after throwing for 3,706 yards and rushing for 21 TDs.

**OTHER COACHING CAREER:** Kingsbury began his coaching career at the University of Houston as the offensive quality control coach (2008-09) prior to being elevated to QBs coach (2010) and co-offensive coordinator in 2011.

With Kingsbury serving as co-offensive coordinator in 2011, Houston led the nation in total offense (599.1 ypg), passing offense (450.1 ypg) and scoring (49.3 ppg). Keenum was selected as the Sammy Baugh Award winner as the nation's top quarterback and finished seventh in Heisman Trophy voting.

### **ALL STAFF**

Kingsbury spent the 2012 season at Texas A&M as offensive coordinator/quarterbacks coach. Texas A&M finished third nationally in total offense (558.5 ypg) with an attack that ranked 13th nationally in rushing (242.1 ypg) and 14th in passing (316.5 ypg). The Aggies beat #1 Alabama on the road and #11 Oklahoma in the Cotton Bowl. In his only two seasons as an offensive coordinator (2011-Houston; 2012-Texas A&M), Kingsbury was named Offensive Coordinator of the Year both years by FootballScoop.com. Following his tenure as head coach at Texas Tech, Kingsbury was hired as the offensive coordinator/quarterbacks coach at USC prior joining the Cardinals.

**PLAYING CAREER:** Kingsbury had a prolific career as a quarterback at Texas Tech (1999-2002), playing his last three seasons under Mike Leach where he set 39 school records, 16 Big 12 marks and 17 NCAA records during his collegiate career while throwing for 12,423 yards and 95 TDs. As a senior in 2002, he was awarded the Sammy Baugh Trophy as the nation's top college QB and was also named the Associated Press Big 12 Offensive Player of the Year while finishing 9th in Heisman Trophy voting. At Texas Tech, Kingsbury recorded more than 12,000 passing yards and total offense, including over 1,000 completions, making him just the third player in NCAA history to accomplish all three feats.

He was drafted in the sixth round (201st overall) of the NFL Draft by New England in 2003 and spent his rookie season on the Patriots injured reserve list before spending the 2004 season on the Saints practice squad. Kingsbury played in one game with the Jets in 2005 and completed one of two passes for 17 yards. He played with the Cologne Centurions of NFL Europe in 2006 before attending training camp with the Bills that summer. Kingsbury finished his playing career in the CFL by playing with the Montreal Alouettes and Winnipeg Blue Bombers in 2007.

**PERSONAL:** Kingsbury grew up and played high school football under his father, Tim, at New Braunfels (TX) High School where he threw for over 3,000 yards and 34 TDs as a senior in 1997 to lead the Unicorns to the Class 5A Division II state semifinals just one year after finishing 4-8. New Braunfels finished Kingsbury's senior season with a 13-2 record, which included six come from behind wins. In 2018, Kingsbury was inducted into the Texas High School Football Hall of Fame.

While at Texas Tech, Kingsbury was one of 14 collegiate football players to receive a post-graduate scholarship from the National Football Foundation and Hall of Fame. He was also awarded with Academic All-America Player of the Year honors in 2002, the highest academic honor for a player in Texas Tech history. Kingsbury earned a bachelor's degree in Management from Texas Tech in 2001.

KLIFF KINGSBURY COACHING BREAKDOWN			
Year	School/Team	Position	
2008-09	University of Houston	Offensive Quality Control	
2010	University of Houston	Quarterbacks	
2011	University of Houston	Co-Offensive Coordinator/Quarterbacks	
2012	Texas A&M	Offensive Coordinator/Quarterbacks	
2013-18	Texas Tech	Head Coach	
2019-	ARIZONA CARDINALS	HEAD COACH	
		NFL PLAYING CAREER	
Year	School/Team	Position	
2003	New England Patriots	Quarterback	
2004	New Orleans Saints	Quarterback	
2005	New York Jets	Quarterback	

#### A REMARKABLE TURNAROUND IN THE DESERT

When he took over in Arizona in 2019, head coach Kliff Kingsbury inherited a team with the league's worst record and one of the NFL's least-productive offenses.

The Cardinals had an NFL-low three wins and were ranked last in nearly every offensive category in 2018. In 2021, Arizona secured a playoff spot, posted 11 wins in the regular season and ranked in the top-10 in total offense, passing offense and rushing offense.

#### **UPPING THE WIN TOTAL**

Arizona increased its win total by at least two games in each of the first three seasons under head coach Kliff Kingsbury:

3 in 2018 the year before his arrival 5 in 2019 (+2) 8 in 2020 (+3) 11 in 2021 (+3)



A look at the Cardinals offense in 2018 - the year prior to Kingsbury's arrival - compared to where it ranked in 2021.

Cardinals Offensive Rankings	2018 (Final)	2021 (Final)
Statistic	Rnk (Total)	Rnk (Total)
Games w/30+ Points	32 <sup>nd</sup> (0)	t-2 <sup>nd</sup> (9)
Rushing TDs	t-27 <sup>th</sup> (9)	t-3 <sup>rd</sup> (23)
Fewest Turnovers	27 <sup>th</sup> (28)	4 <sup>th</sup> (15)
Games w/ 400+ Yds & 30+ Pts	t-30 <sup>th</sup> (0)	t-5 <sup>th</sup> (5)
Games w/4+ TDs	t-29 <sup>th</sup> (1)	t-5 <sup>th</sup> (8)
Scoring Efficiency	32 <sup>nd</sup> (19.3)	6 <sup>th</sup> (44.7)
Games w/ 25+ Points	t-31 <sup>st</sup> (1)	t-6 <sup>th</sup> (10)
Big Plays (25+ Yards)	30 <sup>th</sup> (23)	t-6 <sup>th</sup> (44)
Wins	32 <sup>nd</sup> (3)	t-7 <sup>th</sup> (11)
Big Plays Passing (25+ Yards)	30 <sup>th</sup> (20)	8 <sup>th</sup> (39)
Total Yards/Game	32 <sup>nd</sup> (241.6)	8 <sup>th</sup> (373.6)
First Downs/Game	32 <sup>nd</sup> (239)	8 <sup>th</sup> (21.6)
Touchdowns	31 <sup>st</sup> (27)	t-8 <sup>th</sup> (52)
Scoring Drives	32 <sup>nd</sup> (36)	t-8 <sup>th</sup> (80)
Passing Yards/Game	32 <sup>nd</sup> (157.7)	10 <sup>th</sup> (251.5)
Rushing Yards/Game	32 <sup>nd</sup> (83.9)	10 <sup>th</sup> (122.1)
Offensive Points Scored	32 <sup>nd</sup> (203)	10 <sup>th</sup> (435)

### JEFF RODGER

ASSISTANT HEAD COACH/SPECIAL TEAMS COORDINATOR

**COLLEGE:** North Texas **HOMETOWN:** Austin, TX YEARS NFL/CARDINALS: 19/5



#### **NOTECARDS**

- Hired as Cardinals special teams coordinator in 2018 after working in the same capacity for three seasons (2015-17) with the Chicago Bears. Added the title of assistant head coach in 2019.
- Has 21 years of coaching experience, including 18 seasons coaching special teams in the NFL with Arizona (2018-21), Chicago
- (2015-17), Denver (2011-14), Carolina (2009-10) and San Francisco (2003-07).

  Last season K Matt Prater had 137 points, the second-highest total in franchise history and tied for the fourth-highest total in the NFL. P Andy Lee ranked third in the NFL and established a franchise single-season record with a 49.0-yard punting average. Since joining the Cardinals in 2017, Lee's 47.6-yard average is the best in the NFL.
- In 2020, LB Zeke Turner blocked two punts, hauled in his first career reception on a fake punt and tied for the team lead with 15 special teams tackles. In 2019, Lee ranked 2nd in the NFL with a 47.8-yard punting average and LB Dennis Gardeck was selected as a Pro Bowl alternate.
- The Cardinals ranked 5th in the NFL in special teams in 2018 after the team finished 30th in 2017. Lee led the NFL with a 48.6yard punting average and Turner led the NFL with 13 solo special teams tackles in 2018.
- Denver returned six kicks for TDs during Rodgers tenure in Denver (2011-14), tied for the second most in the NFL in that span. In 2012, Trindon Holliday became the first player in NFL history to record multiple return TDs in a playoff game when he scored on a 90-yard punt return and a 104-yard kickoff return in a 38-35 double-overtime loss to the Ravens.
- In Denver, Prater was named to the Pro Bowl in 2013 after setting franchise records in field goal percentage (96.2%; 25-of-26) and points scored (150). Prater's 64-yard field goal in 2013 is the longest in NFL history. In 2014, Connor Barth's 93.8 field-goal percentage (15-of-16) was the second-highest in team history.

Jeff Rodgers is in his fifth season with the Cardinals and fourth as the team's assistant head coach/special teams coordinator. He came to Arizona in January, 2018 as the team's special teams coordinator and added the title of assistant head coach in 2019. Rodgers is in his 19th NFL season after previously coaching special teams with Chicago (2015-17), Denver (2011-14), Carolina (2009-10) and San Francisco (2003-07).

Last season with Arizona, both K Matt Prater and P Andy Lee posted record-breaking seasons. Prater finished the 2021 campaign with 137 points, the second-highest total in franchise history and tied for the fourth-highest total in the NFL. He also converted on a team-record and career-high seven FGs of 50+ yards, including a franchise record 62-yarder in just his second game with the Cardinals. Lee finished third in the NFL and established a franchise single-season record with a 49.0-yard punting average in 2021. Since joining the Cardinals in 2017, Lee's 47.6-yard average is the best in the NFL.

In 2020, the Cardinals special teams unit featured three players who all entered the NFL as undrafted rookies in 2018: LB Dennis Gardeck, WR Trent Sherfield and LB Zeke Turner. Gardeck served as a special teams captain for the first time in 2020 while Turner tied for the team lead with 15 special teams tackles to go along with two blocked punts and a reception on a fake punt. Sherfield had a career-high 10 special teams tackles and two fumble recoveries that season.

K Zane Gonzalez set career highs and ranked 4th in the NFL in 2019 in both total points (127) and made FGs (31). His 31 FGs are the third-most in team history while his 127 points are tied for the fourth-best single-season total in franchise history. Lee finished 2nd in the NFL with a 47.8-yard punting average, the second consecutive season working with Rodgers that he finished in the top-two in the NFL in punting average.

In 2018, Arizona's special teams developed into one of the league's best. The Cardinals finished the season with the NFL's #5 ranked unit after finishing #30 in 2017. Lee led the NFL and established a then Cardinals single-season record (since broken) with a 48.6-yard punting average. Turner led the NFL with 13 solo special teams tackles while Gardeck led all NFL rookies with 388 special teams snaps. In the Cardinals season finale at Seattle, Gardeck had a deflected punt and recovered a Cameron Malveaux blocked punt in the end zone for a touchdown. It was Arizona's first blocked punt for a touchdown since 2008.

While working with Chicago, the Bears had three special teams TDs in 2017 (two punt return, one fake punt), tied with the Rams for the most in the NFL. Rookie PR Tarik Cohen averaged 9.4 yards per punt return in 2017 (9th in the NFL) and had a 61-yard return for a TD while KR Deonte Thompson ranked 2nd in the NFL in 2016 in kickoff return yards (804). P Pat O'Donnell allowed just 22 punt returns in 2016, tied for the third fewest in the NFL among punters who appeared in 16 games.

Prior to working in Chicago, Rodgers spent four seasons as the special teams coordinator with the Broncos. During his time in Denver, the Broncos ranked 10th in the NFL in gross punting average (45.6 yards per punt) and 11th in net punting average (39.6 yards per punt). Denver's six total kick return TDs (four punt/two kickoff) were tied for the second most in the NFL during Rodgers tenure.

Prater, who kicked with the Broncos under Rodgers, was named to the Pro Bowl following the 2013 season after setting franchise records in FG percentage (96.2%, 25-of-26) and points scored (150). His 64-yard field goal on December 8, 2013 remains the longest FG in NFL history. In 2014, K Connor Barth's 93.8 field goal percentage (15-of-16) was the second-highest season total in Broncos history.

### **ALL STAFF**



In Rodgers' second season in Denver in 2012, the Broncos special teams allowed the 2nd-lowest punt return average (6.2 ypr) and the 7th-lowest kickoff return average (22.1 ypr) in the NFL. During the Divisional Playoffs that season, Trindon Holliday became the first player in NFL history to record a punt return TD (90 yards) and kickoff return TD (104 yards) in a postseason game. In 2011, Denver ranked 3rd in the NFL in punt return average (12.7 ypr) and one of just three teams in the league with multiple punt return TDs: Arizona (4), Denver (2), Chicago (2). P Britton Colquitt set single-season franchise records for gross (47.4) and net punting (40.2) averages and broke his own team record the following year with a 42.1-yard net average.

Rodgers began his coaching career at the University of Arizona in 2001, spending two seasons as a graduate assistant working with the secondary and linebackers under head coach John Mackovic. He entered the NFL coaching ranks with San Francisco in 2003 as a special teams quality control coach for two seasons before being elevated to assistant special teams coach (2005-07). During his five seasons with the 49ers, LS Brian Jennings (2004) and current Cardinals P Andy Lee (2007) both earned Pro Bowl selections. Lee set an NFL single-season record with 42 punts inside the 20-yard line (since broken) and ranked 2nd in the NFL with a 41.0 net punting average in 2007. After leaving the 49ers, Rodgers served as the special teams coordinator for one season at Kansas State in 2008.

Following Kansas State, Rodgers spent two seasons in Carolina, first as the Panthers special teams assistant (2009) before serving as special teams coordinator in 2010.

Rodgers played linebacker at North Texas (1996-2000) where he earned a degree in Business, specializing in Entrepreneurship and Strategic Management. A St. Paul, MN native, Rodgers attended Westlake (Austin, TX) High School. His brother, Jay, is the run game coordinator/defensive line coach with the Los Angeles Chargers.

JEFF RODGERS COACHING BREAKDOWN		
Year	School/Team	Position
2001-02	University of Arizona	Graduate Assistant
2003-04	San Francisco 49ers	Special Teams Quality Control
2005-07	San Francisco 49ers	Assistant Special Teams
2008	Kansas State	Special Teams Coordinator
2009	Carolina Panthers	Special Teams Assistant
2010	Carolina Panthers	Special Teams Coordinator
2011-14	Denver Broncos	Special Teams Coordinator
2015-17	Chicago Bears	Special Teams Coordinator
2018	ARIZONA CARDINALS	SPECIAL TEAMS COORDINATOR
2019-	ARIZONA CARDINALS	ASSISTANT HEAD COACH/SPECIAL TEAMS COORDINATOR

### SHAWN JEFFER

**ASSOCIATE HEAD COACH/WIDE RECEIVERS** 

**COLLEGE:** Central Florida

**HOMETOWN:** Jacksonville, FL

YEARS NFL/CARDINALS: 31/2

**DOB:** February 22, 1969



#### **NOTECARDS**

- Hired as Cardinals wide receivers coach in 2021, Jefferson added the title of associate head coach in 2022.
- Has coached in the NFL the past 17 seasons after playing wide receiver in the league for 13 years.
   Previously spent two seasons (2019-20) with the New York Jets as the team's assistant head coach offense/wide receivers.
- While coaching the Lions, tutored WR Calvin Johnson, who was selected to the Pro Football Hall of Fame in 2021. Johnson set the NFL single-season record with 1,964 receiving yards in 2012.
- Son, Van, is a wide receiver with the Los Angeles Rams after entering the league as a second-round selection in the 2020 NFL Draft.

Shawn Jefferson is in his second season with the Cardinals and first as the team's associate head coach/wide receivers after being promoted on 5/10/22. He originally joined the Cardinals as the team's wide receivers coach on 1/25/21.

Jefferson has coached in the NFL the past 17 seasons after playing wide receiver in the league for 13 years. He joined the Cardinals staff in 2021 after spending the previous two seasons with the New York Jets as assistant head coach offense/wide receivers. Jefferson has also coached with Miami (2016-18), Tennessee (2013-15) and Detroit (2005-12) in his career.

With Arizona last season, the Cardinals had 4,276 net passing yards, averaging 251.5 yards per game which was the 10th best in the NFL and also scored 435 points, which was the 10th most in the league. WR DeAndre Hopkins had a team-leading eight receiving TDs despite missing seven games due to injury while WR Christian Kirk established career highs in receptions (77) and receiving yards (982).

In 2019, the Jets were just one of seven teams in the league to have a pair of players (WRs Robby Anderson and Jamison Crowder) each post 50+ receptions, 700+ yards and at least five TDs. Crowder set a career high with 78 receptions and led the team with six TD receptions that season.

Prior to joining the Jets, Jefferson spent three seasons coaching wide receivers in Miami, adding the title of assistant head coach offense in 2018. With the Dolphins, he helped WR Jarvis Landry earn Pro Bowl honors in each of those three years (2016-18) while catching 287 passes over that period of time. Dolphins wide receivers had 52 TDs in that span, tied for 6th most in the NFL while also accounting for 70.8% of the team's receptions, the second-highest percentage in the league.

Jefferson spent three seasons (2013-15) with the Titans as WR Kendall Wright finished 7th in the league with 94 receptions in 2013 and posted his first 1,000-yard season (1,079) in just his second year in the league. WRs Nate Washington (2013-14) and Justin Hunter (2013-14) each averaged at least 16.0 yards per catch during Jefferson's tenure in Tennessee.

Prior to Tennessee, Jefferson spent eight seasons on the Lions staff, beginning as a coaching assistant in 2005 and moving up to wide receivers coach where he served from 2008-12. During his time with the Lions, Jefferson tutored WR Calvin Johnson,

who was selected to the Pro Football Hall of Fame in 2021. Johnson set the NFL single-season record with 1,964 receiving yards in 2012. During the five seasons with Jefferson as his position coach, Johnson was selected to three Pro Bowls (2010-12), led the NFL in receiving yardage twice (2011-12), had four 1,000-yard seasons (2008; 2010-12) and caught 50 TDs. He had season averages of 88 receptions for 1,416 yards (16.1 average) and 10 touchdowns in five years with Jefferson as his position coach.

Jefferson got into coaching after a 13-year playing career with the Chargers (1991-95), Patriots (1996-99), Falcons (2000-02) and Lions (2003). After entering the league with the Oilers as a ninth-round selection in the 1991 NFL Draft out of the University of Central Florida, Jefferson appeared in 195 games (130 starts) and had 470 receptions for 7,023 yards and 29 TDs. He also played in 12 postseason games, including Super Bowl XXIX and Super Bowl XXXI.

A native of Jacksonville, FL, Jefferson played receiver for three years (1988-90) collegiately at the University of Central Florida. He and his wife, Marla, have two daughters, Paige and Faith and a son, Van, who was selected by the Rams in the second round of the 2020 NFL Draft out of the University of Florida.

	SHAWN JEF	FERSON COACHING BREAKDOWN
Year	School/Team	Position
2005	Detroit Lions	Coaching Assistant
2006	Detroit Lions	Offensive Assistant
2007	Detroit Lions	Asst. Wide Receivers
2008-12	Detroit Lions	Wide Receivers
2013-15	Tennessee Titans	Wide Receivers
2016-17	Miami Dolphins	Wide Receivers
2018	Miami Dolphins	Asst. Head Coach/Offense
2019-20	New York Jets	Asst. Head Coach Offense/Wide Receivers
2021-	ARIZONA CARDINALS	WIDE RECEIVERS
		NFL PLAYING CAREER
Year	School/Team	Position
1991-95	San Diego Chargers	Wide Receiver
1996-99	New England Patriots	Wide Receiver
2000-02	Atlanta Falcons	Wide Receiver
2003	Detroit Lions	Wide Receiver

# VANCE JOSEPH DEFENSIVE COORDINATOR

COLLEGE: Colorado
HOMETOWN: Marrero, LA

**YEARS NFL/CARDINALS: 18/4** 

**DOB:** September 20, 1972



#### **NOTECARDS**

- Hired as Cardinals defensive coordinator on 1/11/19 after two seasons (2017-18) as the head coach of the Denver Broncos.
- Joseph has 15 years of NFL coaching experience on the defensive side of the ball, including working as the defensive coordinator with the Cardinals (2019-21), Dolphins (2016) and as the interim coordinator with the Texans in 2013.
- In three seasons under Joseph, Arizona ranks 6th in the NFL in sacks (129.0), 4th in tackles for loss (255) and 6th in QB hits (284).
- Joseph was selected to participate in the inaugural NFL Coach and Front Office Accelerator program in May of 2022 at the NFL's spring meeting in Atlanta.
- Last season the Cardinals defense ranked in the top-10 in offensive points allowed (#8), takeaways (#7), fumble recoveries (#1) and rushing TDs allowed (#3). S Budda Baker was selected to his third consecutive Pro Bowl at safety and was a 2nd team All-Pro.
- Despite suffering heavy losses on the defensive side of the ball in 2020 including 20 different players missing a combined 100 games the Cardinals defense ranked in the top-10 in sacks, red zone percentage, total pass defense, offensive TDs allowed and tackles for loss.
- In his first season with the Cardinals in 2019, LB Chandler Jones was named first-team All-Pro and was a Pro Bowl selection after setting a franchise record with 19.0 sacks (2nd in NFL) to go along with eight forced fumbles (tied for 1st in NFL) and seven strip-sacks (1st in NFL) on his way to earning runner-up for NFL Defensive Player of the Year honors.
- With the Broncos in 2017, Dénver had the NFL's #3 ranked défense and joined Minnesota as the only teams in the NFL to rank in the top-five in both run defense and pass defense. The Broncos ranked #5 in run defense in '17 after finishing the previous year ranked #28 in that category.
- In 2018, the Broncos defense ranked in the top-10 in the NFL in INTs (17), takeaways (28) and sacks (44). Rookie LB Bradley Chubb Denver's first-round selection in the 2018 NFL Draft led all NFL rookies with 12.0 sacks that season. Pro Bowl LB Von Miller had 14.5 sacks, tied for fourth in the NFL in 2018. Denver was one of three teams (Seattle, Kansas City) to have two players record double digit sacks in 2018.
- Joseph's teams have ranked in the top-10 in INTs in four of the past eight seasons.
- Four different defensive backs earned a combined five Pro Bowl selections Johnathan Joseph (2), Reggie Nelson (1), Adam Jones (1) and Walt Harris (1) during Joseph's time coaching defensive backs in Cincinnati, Houston and San Francisco.

Vance Joseph joined the Cardinals as defensive coordinator on 1/11/19 after two seasons (2017-18) as head coach of the Denver Broncos. He is a 23-year coaching veteran, including 17 seasons in the NFL with San Francisco (2005-10), Houston (2011-13), Cincinnati (2014-15), Miami (2016), Denver (2017-18) and Arizona (2019-21). Joseph has 15 years of coaching experience on the defensive side of the ball in the NFL, including working as defensive coordinator with Miami in 2016. In a stretch from 2011-16, which spanned jobs in Houston, Cincinnati and Miami, Joseph's teams made the postseason five times in six seasons.

Last year the Cardinals defense ranked in the top-10 in offensive points allowed (#8), takeaways (#7), fumble recoveries (#1) and rushing TDs allowed (#3). S Budda Baker was selected to his fourth Pro Bowl (third consecutive at safety) and was named 2nd team All-Pro after having 98 tackles and a career-high three INTs. LB Chandler Jones was selected to the Pro Bowl for the fourth time in his career after becoming the franchise all-time sacks leader (67.0) and finishing the season with 10.5 sacks, his fifth season as a member of the Cardinals with 10+ sacks. He tied the franchise single-game record (Haason Reddick) with 5.0 sacks in a win at the Titans. Jones (10.5) and LB Markus Golden (11.0 sacks) each had double digit sacks in 2021, marking just the fourth time in team history that the Cardinals had multiple players with 10+ sacks in a season.

In its second season under Joseph in 2020, Arizona's defense despite suffering heavy losses due to injury – ended the year ranked in the top-10 in sacks (#4), tackles for loss (#4), rushing TDs allowed (#7), offensive TDs allowed (#8), yards allowed/play (#8) and pass defense (#10). The Cardinals defense also finished ranked 13th overall in total yards allowed despite 20 different players combining to miss 100 total games, including captains LB Chandler Jones and DL Corey Peters.

Arizona's strength on defense in 2020 came in pressuring the quarterback, despite the loss of Jones. The Cardinals tied for fourth in the NFL in both sacks (48.0) and tackles for loss (88) while ranking 7th with 100 QB pressures. LB Haason Reddick posted a career year 12.5 sacks, 15 tackles for loss and six forced fumbles. Third-year special teams standout LB Dennis Gardeck – a former undrafted rookie who had not played a defensive snap in his first two NFL seasons – recorded 7.0 sacks, seven tackles for loss and 10 QB hits in just 93 defensive snaps. Baker also had career year, earning his second consecutive Pro Bowl selection and first-team All-Pro honors.

In his first season with the Cardinals in 2019, Joseph led a defense that featured Jones who was named first-team All-Pro and was selected to the Pro Bowl after setting a franchise record with 19.0 sacks, while also posting career-highs in forced fumbles (8) and strip-sacks (7). Jones' 19 sacks ranked second in the NFL while he tied for the league lead in forced fumbles and



led the NFL in strip-sacks. He was the runner up for the NFL Defensive Player of the Year in addition to being named the NFC Defensive Player of the Year by the NFL Committee of 101. Fellow LB Jordan Hicks started all 16 games and led the team with a career-high 150 tackles, the third-most in the NFL, while Baker was selected to his first Pro Bowl as a safety after leading the NFL with 104 solo tackles.

With Denver in 2018, Joseph helped a Broncos defense that ranked in the top-10 in INTs (17), takeaways (28) and sacks (44) in 2018. Pro Bowl LB Von Miller had 14.5 sacks, tied for fourth in the NFL in 2018 while first-round draft pick LB Bradley Chubb led all NFL rookies with 12.0 sacks and CB Chris Harris, Jr. was selected to his fourth Pro Bowl. Denver was one of three teams (Seattle, Kansas City) to have two players record double digit sacks in 2018.

In 2017, Joseph helped Denver's defense rank #3 in the NFL (290.0 ypg) and featured Pro Bowlers CB Aqib Talib and Miller. The Broncos joined the Vikings as the only teams in the NFL in 2017 to rank in the top-five in both run defense and pass defense. The Broncos finished #4 in pass defense and #5 in run defense in '17 after finishing the 2016 season ranked #28 in run defense.

As defensive coordinator with Miami in 2016, Joseph helped the Dolphins reach the postseason for the first time in eight years and had two players (Ndamukong Suh & Cameron Wake) selected to the Pro Bowl. Miami ranked #4 in third down defense (36.2%) and forced the sixth-most negative plays (107) in the NFL. The Dolphins won nine of their final 11 regular season games, forcing 21 takeaways in that span.

Prior to Miami, Joseph coached defensive backs for two seasons (2014-15) with Cincinnati, helping the Bengals to back-to-back postseason appearances. During his two seasons with Cincinnati, the Bengals led the NFL with 41 INTs. Cincinnati was the only team to post more INTs than TDs allowed (36) during that two-year stretch while holding opposing QBs to the lowest combined passer rating (77.4) in the NFL. In 2015, CB Adam Jones and S Reggie Nelson were each selected to the Pro Bowl and the Bengals won the AFC North after tying a team record with 12 regular season wins. Joseph's secondary allowed the fewest passing plays of 25+ yards (22) in the AFC that season.

The Bengals ranked #3 in the NFL in INTs in both 2014 (20) and 2015 (21) and Cincinnati recorded more INTs on defense (20) than TD passes allowed (18) during the '14 campaign. Four different defensive backs had multiple INTs in 2014 as the Bengals ranked #6 in the league in yards per pass attempt (6.6).

Coaching defensive backs for three seasons (2011-13) in Houston, Joseph helped the Texans rank among the top-seven defenses each year. His secondary contributed to the team allowing the third-fewest passing yards per game (203.5) during that three-year span, helping Houston to its first two division titles (2011-12) in team history. CB Johnathan Joseph was selected to two Pro Bowls (2011-12) and was named second-team All-Pro in 2011.

In his first season as defensive backs coach with Houston, the Texans defense went from being ranked #32 in passing yards allowed in 2010 to #3 in 2011. Houston also allowed an NFL-low

51.9 completion percentage that year and finished second in yards per pass attempt (6.2) while five different defensive backs had multiple INTs. In 2012, Houston led the NFL with 118 passes defensed and set a team record with three INT returns for TDs while setting a franchise record with 12 regular season wins. Houston had the #3 ranked pass defense in 2013 and allowed the second-fewest passing first downs (158) in the NFL. Joseph assumed defensive play-calling duties the last three games after defensive coordinator Wade Phillips was named interim head coach.

Joseph got his start in the NFL with San Francisco where he served as assistant defensive backs coach in 2005 before being promoted to defensive backs coach (2006-10). During Joseph's first season as defensive backs coach, CB Walt Harris earned the first Pro Bowl selection in his 11-year career after posting a career-high eight INTs.

CB Nate Clements was the co-winner of the 49ers team MVP award in 2007 after leading San Francisco with four INTs, 14 passes defensed and three forced fumbles. In 2008, the 49ers secondary gave up the fewest 20+ yard pass plays (41) in the NFC while ranking #3 in the conference in red zone defense (48.1%). San Francisco finished 2009 with the #4 scoring defense (17.6 ppg) and had 33 takeaways, the fifth-most in the NFL that season.

Joseph began his coaching career in 2000 at his alma mater, the University of Colorado, as a graduate assistant for two seasons, helping the Buffaloes to a Big 12 Championship and Fiesta Bowl appearance in 2001. He was then named the defensive backs coach at Wyoming in the spring of 2002 before returning to Colorado to serve in the same role with the Buffaloes for two seasons (2002-03). He spent the 2004 season coaching defensive backs at Bowling Green, helping the Falcons to a 9-3 record, a top-25 ranking and a victory in the GMAC Bowl.

Joseph appeared in 30 games at Colorado (1990-94), playing quarterback, running back and on special teams, and was a member of the Buffaloes 1990 National Championship team. He served as a backup to All-American QBs Darian Hagan and Kordell Stewart and completed 34-of-61 passes for 454 yards and four TDs to go along with 50 carries for 237 yards and one TD in his college career.

He converted to cornerback in the NFL and signed with the Jets as an undrafted rookie free agent in 1995. As a rookie, Joseph played in 13 games (six starts) and had 21 tackles (17 solo), two INTs and five passes defensed. He played in four games with the Colts in 1996 before spending the preseason with Denver in 1997.

A native of Marrero, LA, Joseph attended Archbishop Shaw High School where he led his team to a 37-6 record in three seasons as the starting quarterback and won the 4A state championship as a sophomore. He earned USA Today honorable mention All-American honors as a senior and also lettered all four seasons in basketball.

Joseph and his wife, Holly, have a daughter, Nataly, and a son, Stone. His older brother, Mickey, a former quarterback at the University of Nebraska (1988-91), is currently the wide receivers coach at LSU.

	<b>\</b>
7.3	l
	 _

	VANCE JOSEP	PH COACHING BREAKDOWN
Year	School/Team	Position
2000-01	University of Colorado	Graduate Assistant
2002-03	University of Colorado	Defensive Backs
2004	Bowling Green University	Defensive Backs
2005	San Francisco 49ers	Assistant Defensive Backs
2006-10	San Francisco 49ers	Defensive Backs
2011-13	Houston Texans	Defensive Backs
2014-15	Cincinnati Bengals	Defensive Backs
2016	Miami Dolphins	Defensive Coordinator
2017-18	Denver Broncos	Head Coach
2019-	ARIZONA CARDINALS	DEFENSIVE COORDINATOR
	NFL	PLAYING CAREER
Year	School/Team	Position
1995	New York Jets	Cornerback
1996	Indianapolis Colts	Cornerback

### SEAN KUG

### RUN GAME COORDINATOR/OFFENSIVE LINE

**COLLEGE:** Texas-El Paso

**HOMETOWN:** Lockport, NY

**/EARS NFL/CARDINALS: 16/4** 

**DOB:** August 9, 1966



#### **NOTECARDS**

- Hired as Cardinals offensive line coach in 2019, Kugler added the title of run game coordinator in 2021.
- In three seasons under Kugler (2019-21) the Cardinals offensive line has protected QB Kyler Murray who earned NFL Rookie of the Year honors in 2019 and Pro Bowl honors in 2020 and 2021 - while also paving the way for one of the league's top rushing attacks. The league's 32nd ranked run game the year prior to Kugler arrival, Arizona has rushed for 6,303 yards and 63 TDs over the last three seasons, making them one of just five teams in the NFL to have rushed for 6,000+ yards and 60+ TDs during that
- Last season, the Cardinals had 4,276 net passing yards and 2,076 rushing yards, marking just the second time in franchise history (1984) that Arizona had 4,000+ net passing yards and 2,000+ rushing yards in a season. Arizona's 2,076 rushing yards ranked 10th in the NFL and they finished third in the NFL with 23 rushing TDs.
- In 2020, the Cardinals rushed for 2,237 yards and 22 TDs on 479 carries (4.7 avg.). Arizona's 6,153 total net yards were the 3rd most in franchise history and its 410 points the 5th most in team history. The offensive line led the way as the Cardinals finished top-10 in the NFL in total offense (#6), rushing yards/game (#7), rushing TDs (#4) and offensive TDs (#10).
   In his first season with the Cardinals in 2019, Kugler helped Arizona rank 10th in rushing yards per game (124.4) and 2nd in
- rushing average (5.03). The 5.03-yard team rushing average established a new franchise single-season record.
- Under Kugler's guidance, Cardinals OL D.J. Humphries was selected to his first Pro Bowl last year. Pittsburgh's Maurkice Pouncey (3) and Buffalo's Jason Peters (2) combined for five Pro Bowl selections while Kugler was coaching them.
- A 32-year coaching veteran, Kugler spent five seasons (2013-17) as the head coach at his alma mater, UTEP. His time in the NFL includes tenures with Denver (2018), Pittsburgh (2010-12), Buffalo (2007-09) and Detroit (2001-05).

Sean Kugler (KOOG-ler) is in his fourth season with the Cardinals and second as the team's run game coordinator/offensive line coach. He came to Arizona as the team's offensive line coach on 1/13/19 and was promoted to run game coordinator/offensive line on 1/25/21. A 32-year coaching veteran, Kugler has spent 15 seasons as an assistant in the NFL having previously coached with Detroit (2001-05), Buffalo (2007-09), Pittsburgh (2010-12) and Denver (2018) prior to joining the Cardinals in 2019.

Serving under head coach Kliff Kingsbury, Kugler has played a pivotal role in the Cardinals offensive turnaround in the last three years (2019-21). Last season, Arizona's 2,076 rushing yards ranked 10th in the NFL and they finished 3rd in the NFL with 23 rushing TDs. It was the third consecutive season the Cardinals

ranked in the top-10 in both categories. RB James Conner was selected to the Pro Bowl after totaling 18 TDs (15 rushing, 3 receiving), the second-most in franchise history in a singleseason. His 15 rushing TDs tied for second in the NFL and were the second-highest total in team history. The Cardinals had 6,352 total net yards, the second highest total in franchise history (2015).

In 2020, Arizona finished top-10 in total offense (#6), rushing yards/game (#7), rushing TDs (#4) and offensive TDs (#10) while compiling 6,153 total net yards, the third most in team history.

In addition to protecting QB Kyler Murray, the Cardinals offensive line under Kugler has led the way for one of the NFL's top rushing attacks the past three years. The NFL's 32nd ranked run game in 2018, the Cardinals had the 10th ranked run game in 2019, the 7th ranked rushing attack in 2020 and 10th last year. In the last three seasons, Arizona has rushed for 6,303 yards and 63 TDs, joining Baltimore, Tennessee, San Francisco and New England as the only five teams in the NFL to have rushed for 6,000+ yards and 60+ TDs during that span.

The Cardinals ran for 2,000+ yards and 20+ TDs in each of the past two seasons (2,076 yards/23 TDs in 2021; 2,237 yards/22 TDs in 2020), marking just the second time in franchise history (1948-49) that feat was accomplished.

In his first season with the Cardinals in 2019, Kugler helped Arizona's offense go from #32 overall in scoring in 2018 to #16 while going from #32 overall in scoring drives in 2018 to number #9. After finishing the 2018 season ranked #32 in the NFL in rushing yards per game and rushing average, Arizona ranked #10 in rushing yards per game (124.4) and #2 in rushing average (5.03) in 2019. The Cardinals 5.03-yard team rushing average established a new franchise single-season record. Murray earned NFL Offensive Rookie of the Year honors and became just the second rookie quarterback in NFL history with at least 3,500 passing yards and 500 rushing yards in a season.

With Denver in 2018, Kugler's offensive line helped undrafted rookie RB Phillip Lindsay rush for 1,034 yards on his way to becoming the NFL's first offensive undrafted rookie to make the Pro Bowl. Lindsay's 1,034 rushing yards were the second most in NFL history for an undrafted rookie. Denver's offensive line allowed just 34 sacks in 2018 after allowing 52 in 2017, the year prior to Kugler's arrival.

Kugler coached the Steelers offensive line for three seasons (2010-12) as they averaged more than 350 yards per game and made the postseason twice in that span. Pittsburgh's offensive line helped RB Rashard Mendenhall (1,273 yards) go over 1,000 rushing yards in 2010 as the Steelers advanced to Super Bowl XLV. C Maurkice Pouncey made his first three Pro Bowls (2010-12) under Kugler in addition to being named an All-Pro selection each season.

Prior to working in Denver in 2018, Kugler was the head coach for his alma mater, the University of Texas-El Paso for five seasons (2013-17). He coached two All-Americans, RB Aaron Jones and G Will Hernandez (now with the Cardinals), and nine first or second-team All-Conference USA selections. Jones ranked second in the nation in rushing (1,773 yards) in 2016 and set a

school career-record with 4,114 rushing yards while Hernandez was named an All-American twice (2016-17). Kugler led the Miners to the New Mexico Bowl in 2014 and his team achieved a perfect APR academic score of 1,000 and had the highest GPA and graduation rates in school history.

He tutored a Bills offensive line that blocked for a 1,000-yard rusher each season he was in Buffalo (Marshawn Lynch 2007-08; Fred Jackson 2009). Under Kugler, T Jason Peters made his first two career Pro Bowls (2007-08), and in 2007 the Bills set a team record by giving up only 26 sacks.

Kugler spent one season at Boise State (2006) as assistant head coach/offensive line and helped the Broncos to a 13-0 record and the school's first-ever BCS Bowl game berth in a win over Oklahoma at the Fiesta Bowl at State Farm Stadium. He coached All-WAC and Denver first-round selection OL Ryan Clady and helped RB Ian Johnson lead the nation with 25 rushing TDs and finish second in rushing yards (1,755). Prior to Boise State, Kugler spent five seasons with the Lions as tight ends coach (2001-03) while adding offensive line responsibilities between 2004-05. Lions running backs James Stewart (2002) and Kevin Jones (2004) each rushed for over 1,000 yards during Kugler's tenure.

Following three seasons (1990-92) coaching high school football in Florida while completing a bachelor's degree in Education from the University of South Florida, Kugler returned to UTEP and worked for eight seasons with the offensive line (1995-2000), tight ends/assistant strength and conditioning (1994) and graduate assistant/defensive line (1993). UTEP won the WAC championship in 2000 and played in the Humanitarian Bowl vs. Boise State that season.

Kugler played on the offensive line at UTEP where his position coach with the Miners was current Chiefs head coach Andy Reid. He signed with Pittsburgh as an undrafted rookie free agent in 1989 and played one season with the Sacramento Surge of the World League of American Football (1991) before starting his coaching career. A Lockport, NY native, Kugler is married to his wife, Monica, and has two sons, Robert and Patrick, and a daughter, Kali, in addition to a stepson, Javier. Robert (Purdue) and Patrick (Michigan) each played collegiately at center. Patrick is currently the offensive line coach at the University of Maine, Robert is an assistant offensive line coach with the Carolina Panthers and Kali is a student at Pratt Institute.

Year	School/Team	LER COACHING BREAKDOWN Position
1990-91	Tech H.S.	Offensive Line/Defensive Line
1992	Gaither H.S.	Offensive Line/Strength & Conditioning
1993	University of Texas-El Paso	Graduate Assistant/Defensive Line
1994	University of Texas-El Paso	Tights Ends/Asst. Strength & Conditioning
1995-2000	University of Texas-El Paso	Offensive Line
2001-03	Detroit Lions	Tight Ends
2004-05	Detroit Lions	Offensive Line/Tight Ends
2006	Boise State	Assistant Head Coach/Offensive Line
2007	Buffalo Bills	Assistant Offensive Line
2008-09	Buffalo Bills	Offensive Line
2010-12	Pittsburgh Steelers	Offensive Line
2013-17	University of Texas-El Paso	Head Coach
2018	Denver Broncos	Offensive Line-Guards/Centers
2019-20	ARIZONA CARDINALS	OFFENSIVE LINE
2021-	ARIZONA CARDINALS	RUN GAME COORDINATOR/OFFENSIVE LINE

### CAM TURNER

#### CO-PASS GAME COORDINATOR/QUARTERBACKS

**COLLEGE:** The Citadel **HOMETOWN:** Libertyville, IL

**YEARS NFL/CARDINALS: 10/5** 

**DOB:** July 29, 1987



#### **NOTECARDS**

- In his fifth season coaching with the Cardinals, Turner originally joined the staff as an offensive assistant in 2018 and was elevated to assistant quarterbacks coach in 2019. Promoted to quarterbacks coach in 2021 and added the title of co-pass game coordinator in 2022.
- Coached QB Kyler Murray the past three seasons and helped him to back-to-back Pro Bowl selections (2020-21) and get named the 2019 AP NFL Offensive Rookie of the Year.
- Murray is one of four QBs to have been named to the Pro Bowl each of the last two seasons (2020-21) joining Aaron Rodgers, Patrick Mahomes and Russell Wilson.
- Last season, Murray set a franchise record with a 69.2 completion percentage while becoming the first player in NFL history with 70+ passing TDs and 20+ rushing TDs in his first three seasons.
- Prior to joining the Cardinals, coached three seasons (2015-17) with the Carolina Panthers.
- His father, Ron, is a former college head coach at San Jose State and Illinois who also worked in the NFL as an offensive assistant with Chicago, Indianapolis, Tampa Bay and Carolina.

Cam Turner is in his fifth season with the Cardinals and first as co-pass game coordinator/quarterbacks after being promoted on 5/10/22. He added the title of co-pass game coordinator in May after being elevated to quarterbacks coach on 1/25/21. Turner originally joined the Cardinals on 2/14/18 and spent his first season with the team as an offensive assistant before adding the title of assistant quarterbacks coach in 2019. He came to Arizona after spending three years (2015-17) coaching with the Carolina Panthers.

Last season, QB Kyler Murray earned his second consecutive Pro Bowl selection after setting a franchise record with a 69.2 completion percentage while becoming the first player in NFL history with 70+ passing TDs and 20+ rushing TDs in his first three seasons. Murray also became the first player in NFL history with 3,500+ passing yards and 400+ rushing yards in each of his first three seasons while finishing 2021 with a 100.6 passer rating, the second best mark in franchise history and the eighth best in the NFL in 2021.

Arizona had 4,276 net passing yards and 2,076 rushing yards last year, marking just the second time in franchise history (1984) that the Cardinals had 4,000+ net passing yards and 2,000+ rushing yards in a season. The Cardinals had 6,352 total net yards, the second highest total in franchise history (2015) and finished with the 10th ranked passing offense in the league (251.5 ypg).

In 2020, Murray was selected to his first Pro Bowl, becoming the youngest QB (23) in team history to be named to the Pro Bowl. Murray started all 16 games for the second consecutive year and set a then franchise record with a 67.2 completion percentage while throwing for 3,971 yards, 26 TDs and a 94.3 passer rating. He also set team QB records with 819 rushing yards and 11 TDs. Murray joined Cam Newton (2015) as the only players in NFL history with 25+ passing TDs and 10+ rushing TDs in a season. He had both a passing TD and rushing TD in nine games, including an NFL record five consecutive games. Arizona had 6,153 net yards, the third most in franchise history and scored 410 points, the fifth most in team history.

In his rookie season, Murray was named the 2019 AP NFL Offensive Rookie of the Year. The former Heisman Trophy winner set franchise rookie records for wins by QB (5), passing yards (3,722), TD passes (20), completions (349), attempts (542), 300-yard games (5) and games with multiple TD passes (8). He became just the sixth quarterback in NFL history, and second rookie, with at least 3,500 passing yards and 500 rushing yards in a season.

A former wide receiver and quarterback at The Citadel, Turner came to Arizona after working with the Panthers. He joined the Carolina coaching staff in 2015 and spent his first two seasons assisting wide receivers before serving as the assistant quarterbacks coach in 2017.

In 2017, Panthers QB Cam Newton had 28 total TDs (22 passing, six rushing), increasing his career total to 212 TDs through of the end of that season, the third-most in NFL history through a quarterback's first seven seasons. In 2016, Turner helped WR Kelvin Benjamin to a team-leading seven TD receptions while playing in all 16 games in his return to action after suffering a season-ending knee injury in 2015.

In his first season with Carolina in 2015, Turner worked with a group that helped the Panthers advance to Super Bowl 50, setting team records with an NFL-leading 500 points and 59 TDs and gaining a team-record 357 first downs. Despite losing Benjamin in training camp, Carolina had 35 receiving TDs, tied for third most in the NFL and an increase of 12 from 2014. WR Ted Ginn, Jr. scored a career-high 10 TDs, becoming the first Panthers wide receiver with double-digit TDs since Steve Smith had 12 in 2005. Second-round draft choice WR Devin Funchess emerged to score five TDs, the second most by a rookie in franchise history.

Prior to Carolina, Turner spent two seasons (2013-14) as the quarterbacks and wide receivers coach at Florida International. He worked for two seasons (2011-12) with the Minnesota Vikings as the assistant to head coach Leslie Frazier.

Turner began his coaching career at his alma mater, The Citadel,

working with the team's wide receivers and special teams in 2010. He played quarterback and wide receiver at The Citadel (2006-09). After redshirting as a freshman, Turner played quarterback the next two years before suffering a shoulder injury and moving to wide receiver for his senior season.

His father, Ron, is a football coaching veteran who served as the head coach of San Jose State and the University of Illinois in addition to working in the NFL with Chicago, Indianapolis, Tampa Bay and Carolina. His brother, Morgan, is currently the tight ends coach at Stanford.

Turner graduated from The Citadel with a degree in Business Administration. He and his wife, Janie, have three daughters, Charliejane, Luella, and Livie.

CAM TURNER COACHING BREAKDOWN		
Year	School/Team	Position
2010	The Citadel	Wide Receivers/Special Teams
2011-12	Minnesota Vikings	Assistant to the Head Coach
2013-14	Florida International	Quarterbacks/Wide Receivers
2015-16	Carolina Panthers	Assistant Wide Receivers
2017	Carolina Panthers	Assistant Quarterbacks
2018	ARIZONA CARDINALS	OFFENSIVE ASSISTANT
2019-20	ARIZONA CARDINALS	OFFENSIVE ASST./ASST. QUARTERBACKS
2021	ARIZONA CARDINALS	QUARTERBACKS '
2022-	ARIZONA CARDINALS	CO-PASS GAME COORDINATOR/QUARTERBACKS

### SPENCER WHIPPLE CO-PASS GAME COORDINATOR

**COLLEGE:** University of Miami **HOMETOWN:** Gibsonia, PA

YEARS NFL/CARDINALS: 4/4
DOB: March 18, 1989



#### **NOTECARDS**

- In his fourth season coaching with the Cardinals, Whipple originally joined the staff as an offensive quality control coach in 2019 and was elevated to assistant wide receivers coach in 2020. Promoted to co-pass game coordinator in 2022.
- Has coached WR DeAndre Hopkins who in 2020 was selected to his fifth career Pro Bowl and received second-team All-Pro honors after having a franchise record 115 receptions (2nd in the NFL) for 1,407 yards (3rd in the NFL) and six TDs. He also tied for second in the league with seven 100-yard receiving games that season.
- During the team's Week 6 victory at Cleveland in 2021, Whipple called plays in collaboration with the offensive coaching staff due to head coach Kliff Kingsbury missing the game because of COVID-19.
- Prior to joining the Cardinals in 2019, Whipple spent seven years coaching at the collegiate level. He coached the final five seasons (2014-18) at the University of Massachusetts where he served as the passing game coordinator/quarterbacks coach in 2018
- His dad, Mark, is currently the offensive coordinator at the University of Nebraska after working in the same role at the University of Pittsburgh the past three years. Mark previously served two stints as the head coach at UMass and also worked in the NFL as an offensive assistant coach with Pittsburgh, Philadelphia and Cleveland.

Spencer Whipple is in his fourth season with the Cardinals and first as co-pass game coordinator after getting promoted on 5/10/22. He originally joined the Cardinals as an offensive quality control coach on 2/6/19 and spent last season as the team's assistant wide receivers coach after his elevation on 2/5/20.

Last year, Arizona's offense had 4,276 net passing yards and 2,076 rushing yards, marking just the second time in franchise history (1984) that the Cardinals had 4,000+ net passing yards and 2,000+ rushing yards in a season. The Cardinals had 6,352 total net yards, the second highest total in franchise history (2015) and finished with the 10th ranked passing offense in the league (251.5 ypg).

In his first season with Arizona in 2020, WR DeAndre Hopkins was selected to his fifth career Pro Bowl and received second-team All-Pro honors after having a franchise record 115 receptions (2nd in the NFL) for 1,407 yards (3rd in the NFL) and six TDs. Arizona's 6,153 total net yards were the 3rd most in team history while its 410 points were the 5th most in franchise history.

Prior to joining the Cardinals in 2019, Whipple spent seven years coaching at the collegiate level. He coached the final five seasons (2014-18) at the University of Massachusetts where he served as the passing game coordinator/quarterbacks coach in 2018. Whipple joined the UMass staff in 2014 as tight ends coach before working the following three seasons (2015-17) as passing game coordinator/wide receivers coach.

#### **ALL STAFF**



In 2018, UMass WR Andy Isabella was a Biletnikoff Award finalist after leading the FBS in the regular season with 1,698 receiving yards. He finished second in the nation with 102 receptions and fifth in the country with 13 TD receptions. Isabella was a consensus first-team All-American and finished with the most receiving yards in school history (3,526).

Whipple also tutored WR Tajae Sharpe, who was drafted by the Titans in the fifth round of the 2016 NFL Draft. In 2015, Sharpe set a single-season reception record (111) to go along with a school career record for total receptions (277). He was a two-time first-team All-MAC selection at UMass.

Prior to working at UMass, Whipple served as a defensive graduate assistant and video assistant at the University of Pittsburgh from 2012-13. He played collegiately for three

seasons (2009-11) at the University of Miami (FL) as the team's holder and backup quarterback. During his senior season in 2011, Whipple received the Mariutto Family Scholar-Athlete award. He began his college career as a walk-on at the University of Pittsburgh (2007) and spent one season at UMass (2008).

His father, Mark, is currently the offensive coordinator at the University of Nebraska after working in the same position the past three seasons at the University of Pittsburgh (2019-21). He previously served two stints as the head coach at UMass and also worked in the NFL as an offensive assistant coach with Pittsburgh, Philadelphia and Cleveland. In addition, Mark was an assistant coach with the Arizona Wranglers of the USFL in 1984.

Whipple earned a bachelor's degree in Sociology from the University of Miami in 2012.

SPENCER WHIPPLE COACHING BREAKDOWN			
Year	School/Team	Position	
2012-13	University of Pittsburgh	Defensive Graduate Assistant/Video Assistant	
2014	University of Massachusetts	Tight Ends	
2015-17	University of Massachusetts	Passing Game Coordinator/Wide Receivers	
2018	University of Massachusetts	Passing Game Coordinator/Quarterbacks	
2019	ARIZONA CARDINALS	OFFENSIVE QUALITY CONTROL	
2020-21	ARIZONA CARDINALS	ASSISTANT WIDE RECEIVERS	
2022-	ARIZONA CARDINALS	CO-PASS GAME COORDINATOR	

### KENNY BELL

### **CHIEF OF STAFF/OFFENSIVE ASSISTANT**

**COLLEGE:** University of Houston **HOMETOWN:** Houston, TX

YEARS NFL/CARDINALS: 4/4
DOB: September 30, 1988



Kenny Bell enters his fourth season with the Cardinals and first as chief of staff/offensive assistant after he was promoted on 5/10/22. He spent the previous three seasons as assistant to the head coach after he was hired in February, 2019.

In his role, Bell works directly with head coach Kliff Kingsbury in organizing the day-to-day operations of the players and coaches while also working with the offensive coaching staff.

He came to the Cardinals in 2019 after spending six years (2013-18) as the chief of staff at Texas Tech, where he also worked with Kingsbury. Bell and Kingsbury have worked together the past 14 years, spending time at Texas Tech (2013-18), Texas A&M (2012) and the University of Houston (2009-11).

While at Texas Tech, Bell was responsible for all non-coaching activities of the Red Raiders football program. He oversaw

football operations, recruiting, personnel, academics and served as the football liaison to the university administration.

Prior to his time in Lubbock, Bell served as the Director of Recruiting at Texas A&M, managing all day-to-day recruiting operations and coordinating the off-campus recruiting efforts of the coaching staff.

Bell's career began at the University of Houston in 2009 as an operations assistant. In 2011, he served as an offensive quality control coach and helped Houston to a 13-1 record and as they led the NCAA in passing offense, total offense and scoring offense.

A native of Deer Park, TX, Bell graduated with a bachelor's degree in Accounting from the University of Houston. Bell and his wife, Candace, have two daughters, Sloane and Brynn.

	KENNY BELL COACHING BREAKDOWN			
Year	School/Team	Position		
2009-11	University of Houston	Offensive Quality Control		
2012	Texas A&M University	Director of Recruiting		
2013-18	Texas Tech	Chief of Staff		
2019-21	ARIZONA CARDINALS	ASSISTANT TO THE HEAD COACH		
2022-	ARIZONA CARDINALS	CHIEF OF STAFF/OFFENSIVE ASSISTANT		

# MIKE BERCOVICION OFFENSIVE ASSISTANT

**COLLEGE:** Arizona State **HOMETOWN:** Calabasas, CA

YEARS NFL/CARDINALS: 5/3



Former Cardinals and Arizona State quarterback Mike Bercovici is in his third season on Arizona's staff and first as an offensive assistant after he was promoted on 5/10/22. Bercovici spent the past two years with the Cardinals as a coaching assistant after originally joining the team in February, 2020. He assists with Cardinals tight ends.

Bercovici joined the Cardinals staff after beginning his coaching career in 2019 at his alma mater, Arizona State, as an offensive graduate assistant working with Sun Devil quarterbacks. At ASU, Bercovici tutored true freshman quarterback Jayden Daniels, who passed for 2,943 yards and 17 TDs while only throwing two INTs.

After playing four years (2012-15) at Arizona State, Bercovici entered the NFL as an undrafted rookie free agent in 2016 and was on the practice squads of the Chargers (2016-17) and Cardinals (2017) before playing with the San Diego Fleet of the Alliance of American Football in 2019.

As a player at ASU, Bercovici threw for 5,333 yards, 42 TDs and 13 INTs on 438 completions while adding 418 rushing yards in 41 career games (16 starts). He finished his college career with a 137.9 passer efficiency rating and accounted for 48 total TDs. His 30 TD passes in 2015 are tied for the most in a single season in school history and his three games of 5+ TDs are tied for the

second most in ASU single-season history. Bercovici was a member of the team's leadership council in four consecutive seasons, was a team captain as a senior and was selected as the Danny White team Offensive MVP in 2015.

Bercovici earned two degrees from Arizona State, a bachelor of science degree in Business Management in 2014 and a master's degree in Sports Law and Business in 2015. He was named to the Pac-12 All-Academic team three times and was selected as the 2015 Pac-12 Football Scholar Athlete of the Year.

In 2016, Bercovici was selected as the recipient of the Bill Kajikawa Award, given to a gradating male and female Sun Devil student athlete who demonstrated academic excellence, athletic accomplishment, leadership and service in the community. He was also awarded the Pac-12 Tom Hansen Conference Medal, presented to male and female athletes at each Pac-12 school who exhibited the greatest combination of performance and achievement in scholarship, athletics and leadership.

Bercovici attended Taft High School (Los Angeles, CA) and threw for 3,755 yards and 37 TDs as a senior in 2010. He and his wife, Jaylee, live in Chandler, AZ.

	BERCOVICI'S FOOTBALL CAREER		
Year	School/Team	Position	
2019	Arizona State University	Offensive Graduate Assistant/QBs	
2022-	ARIZONA CARDINALS	OFFENSIVE ASSISTANT	

# RONALD BOOKER DEFENSIVE ASSISTANT

COLLEGE: Rhodes College
HOMETOWN: Memphis, TN

YEARS NFL/CARDINALS: 2/2 DOB: June 10, 1992



Ronald Booker is in his second season with the Cardinals after being hired as a defensive assistant in August, 2021. Booker worked with Arizona as a Bill Walsh Coaching Fellow during the previous two training camps (2020-21) prior to being hired fulltime.

He joined the Cardinals after spending two seasons as an offensive graduate assistant at the University of Pittsburgh where he worked with the team's wide receivers. During his time

with the Panthers, Booker helped tutor freshman All-American Jordan Addison as well as All-ACC performer Maurice Ffrench. In 2019, Ffrench had 96 catches, eclipsing Pitt's single-season receptions record previously held by Larry Fitzgerald (92 catches in 13 games in 2003).

Prior to his tenure at Pitt, Booker spent five seasons (2014-18) at his alma mater, Rhodes College, where he served as a safeties coach, defensive backs coach, wide receivers coach, special

teams coordinator and strength and conditioning director. He also led the football program's social media and video initiatives. Under Booker's tutelage, WR Josh Lucas established single-season program records for receptions (76) and receiving yards (1,199) in 2017.

A standout defensive back and special teams ace, Booker was a

key member of the Lynx's 2013 Southern Athletic Association (SAA) championship team. He was also part of the 2009 TSSAA Class 6A state championship football team at White Station (Memphis, TN) High School.

He earned his bachelor's degree in Commerce and Business from Rhodes in 2014.

BOOKER'S FOOTBALL CAREER			
Year	School/Team	Position	
2014	Rhodes College	Safeties	
2015-16	Rhodes College	Defensive Backs	
2017	Rhodes College	Wide Receivers	
2018	Rhodes College	Special Teams Coordinator	
2019-20	University of Pittsburgh	Offensive Graduate Assistant	
2021-	ARIZONA CARDINALS	DEFENSIVE ASSISTANT	

## CHARLIE BULLEN OUTSIDE LINEBACKERS

COLLEGE: lowa
HOMETOWN: Palatine, IL

YEARS NFL/CARDINALS: 11/4
DOB: September 28, 1984



Charlie Bullen is in his fourth season with Arizona and third as the team's outside linebackers coach after being promoted on 2/5/20. He originally joined the Cardinals staff as assistant linebackers coach on 2/6/19.

Over the last two seasons, the Cardinals are tied for 5th in the NFL with 89 total sacks. Of those, 50 came via the OLB position. During that same span, three different Cardinals OLBs (Markus Golden, Chandler Jones and Haason Reddick) posted 10+ sacks.

With the Cardinals last season, LB Chandler Jones was selected to the Pro Bowl for the fourth time in his career after becoming the franchise all-time sacks leader (67.0) and finishing the season with 10.5 sacks, his fifth season as a member of the Cardinals with 10+ sacks. He tied the franchise single-game record (Haason Reddick) with 5.0 sacks in a win at the Titans. Jones (10.5) and LB Markus Golden (11.0 sacks) each had double digit sacks in 2021. It marked just the fourth time in franchise history that the Cardinals had multiple players with 10+ sacks in a season. Arizona also finished last season ranked in the top-10 (#8) in offensive points allowed, #1 in fumble recoveries and #3 in rushing TDs allowed.

In 2020, LB Haason Reddick had a career-high and team leading 12.5 sacks, 15 tackles for loss, 16 QB hits, and six forced fumbles. He was the only player in the NFL in 2020 that ranked in the top-5 in sacks (#4), tackles for loss (#3) and forced fumbles (#2). Over a three-game span (games 13-15) in 2020, Reddick set a team record with 7.5 sacks and six forced fumbles, becoming the first NFL player in the past 21 years to post those numbers. Arizona had an NFL-high 18 players who recorded at least 1.0 sack in 2020 and an NFL-leading 12 players who had 2.0+ sacks, finishing the season with 48.0 sacks, the fourth-most in the league.

Jones was named first-team All-Pro in 2019 and was selected to the Pro Bowl after setting a franchise record with 19.0 sacks to go along with a career-high eight forced fumbles and seven strip-sacks. His 19.0 sacks ranked 2nd in the NFL while he tied for the league lead in forced fumbles and led the NFL in strip-sacks. Jones finished 2nd in voting for the NFL Defensive Player of the Year.

Prior to joining the Cardinals, Bullen spent seven seasons with Miami, including the last three seasons (2016-18) as the Dolphins assistant linebackers coach. He originally joined the Dolphins in 2012 as a defensive assistant before being promoted to assistant defensive line coach in 2013 where he coached for three seasons (2013-15). He worked under Cardinals defensive coordinator Vance Joseph, who held the same post in Miami during the 2016 season.

Dolphins LB Kiko Alonso totaled 100+ tackles in each of Bullen's three seasons (2016-18) working with the linebackers. In 2018, Alonso led the team and tied for 10th in the NFL with a careerhigh 125 tackles, the most by a Dolphins LB since Karlos Dansby in 2012. He was the only NFL player with at least 100 tackles, three INTs and three forced fumbles in 2018. Alonso had 115 tackles in both 2016 and 2017, which ranked ninth and eighth, respectively, in the AFC in those two seasons.

During his first season as assistant linebackers coach in 2016, Miami won nine of its last 11 games to clinch its first playoff birth since 2008. The Dolphins defense held opponents to a 36.2% third down conversion rate in 2016, which ranked 4th in the NFL, and forced 21 turnovers in the final 11 games, the league's fourth most in that span. Alonso was a key contributor to that run, scoring a go-ahead TD on an INT return with 1:01 to play in Week 10 at San Diego. He also became the first Dolphins linebacker since at least 1993 with an INT and fumble recovery in a game.

As a defensive line assistant for three seasons, DEs Cameron Wake (27.0) and Olivier Vernon (25.5) ranked 10th and tied for



12th, respectively, for the most sacks in the NFL from 2013-15. No other NFL team had multiple players in the top-20 in sacks during that stretch. Wake was selected to the Pro Bowl in back-to-back seasons (2013-14) while working with Bullen. In 2015, Wake had 7.0 sacks in seven games – including four in Week 6 at Tennessee – during an injury-shortened season, joining Julius Peppers as the only NFL players with at least seven sacks in each of the previous six seasons (2010-15). Vernon (7.5), Wake (7.0) and Ndamukong Suh (6.0) were one of just four NFL trios of teammates with at least six sacks each in ⊠15.

The defensive line totaled 30.5 of Miami's 39 sacks in 2014, including a team-high 11.5 from Wake. The Dolphins defensive line had 34 of Miami's 42 sacks in 2013, including a team-high 11.5 by Vernon and 8.5 from Wake. It was the first time in franchise history that the Dolphins had at least 40 sacks in three consecutive seasons (2011-13).

During Bullen's first season in Miami, the Dolphins ranked 7th in the NFL and 3rd in the AFC in scoring defense (19.8 ppg) and its red zone defense (opponents scored TDs on just 42.6 percent of their red zone possessions) led the league. Bullen worked primarily with the defensive line, which featured two Pro Bowlers in Randy Starks and Wake, who led the team with a career-high 15 sacks, the fourth most in the NFL that season and sixth highest single-season total in team history.

Prior to working with the Dolphins, Bullen coached for three seasons (2009-11) as a graduate assistant working with defensive backs at his alma mater, the University of Iowa. He also served as a student assistant for two seasons (2007-08), working with Iowa's quarterbacks while working on his bachelor's degree. In 2006, he served as a volunteer assistant at Iowa City High School working with the team's quarterbacks.

Before attending Iowa, Bullen played quarterback at Harper (IL) College and St. Norbert (WI) College. He earned a bachelor's degree from Iowa in Finance in 2008 and a master's degree in Sports Management in 2011. He and his wife, Megan, have three daughters, Elle, Berkley and Nellie.

CHARLIE BULLEN COACHING BREAKDOWN			
Year	School/Team	Position	
2007-08	University of Iowa	Student Assistant	
2009-11	University of Iowa	Graduate Assistant	
2012	Miami Dolphins	Defensive Assistant	
2013-15	Miami Dolphins	Assistant Defensive Line	
2016-18	Miami Dolphins	Assistant Linebackers	
2019	ARIZONA CARDINALS	ASSISTANT LINEBACKERS	
2020-	ARIZONA CARDINALS	OUTSIDE LINEBACKERS	

## MATT BURKE DEFENSIVE LINE

COLLEGE: Dartmouth
HOMETOWN: Hudson, MA

YEARS NFL/CARDINALS: 19/1 DOB: March 25, 1976



Matt Burke joined the Cardinals as the team's defensive line coach on 5/10/22. He is in his 19th year in the NFL and came to Arizona after working with the New York Jets during the 2021 season.

Burke joined the Jets last year after spending two seasons (2019-20) with the Eagles, first as a defensive assistant in 2019 and then as run game coordinator/defensive line coach in 2020. While in Philadelphia, Burke led a defensive line that forced the highest percentage of opponent three-and-out drives in the NFL, ranked third in rushing defense (90.1 ypg) and fourth in third-down defense (34.2%). In 2020, the Eagles ranked 3rd in the NFL in sacks (49), including 40 from the defensive line which featured Pro Bowlers DT Fletcher Cox and DE Brandon Graham.

Prior to working with Philadelphia, Burke spent three seasons with the Miami, first as the Dolphins linebackers coach in 2016 and defensive coordinator for two years (2017-18). In his first season as Miami's defensive coordinator in 2017, the Dolphins improved from 20th to 16th in total defense and also elevated from 30th to 14th in rushing defense. He helped guide CB Xavien Howard to his first Pro Bowl selection after he tied for the

NFL lead with a career-high seven interceptions in 2018.

While coaching linebackers in 2016, Miami LB Kiko Alonso led the team and finished ninth in the AFC with 115 tackles (69 solo). Under Burke's tutelage, Alonso also became the first Dolphins linebacker since 1993 to intercept a pass and recover a fumble in the same game. With Burke overseeing the linebackers, the Dolphins won six consecutive games to bounce back from a 1-4 start. In Miami's final 11 games, the team went 9-2 thanks in large part to its opportunistic defense. Burke helped the team generate 21 turnovers during those 11 games, tied for fourth in the NFL during that span.

Prior to Miami, Burke spent seven seasons coaching linebackers for Cincinnati (2014-15) and Detroit (2009-13). He also spent five years with the Titans, where he served as an administrative assistant (2004-05) and defensive assistant/quality control coach (2006-08).

In 2015, the Bengals had the second-best scoring defense (17.4 points per game) in the NFL and Cincinnati's defense forced 28 turnovers, tied for sixth in the league. LB Vincent Rey registered

### **ALL STAFF**

the two most productive seasons of his career under Burke. In 2015, Rey had 95 tackles (62 solo) while adding one sack, one INT and five passes defensed. In 2014, Rey totaled a team-high 121 tackles (61 solo) and five passes defensed on the season. Following the return of MLB Rey Maualuga from an injury that sidelined him for the first half the 2014 season, Cincinnati surrendered just 82.0 rushing yards per contest in the final seven games, the second-best mark in the NFL.

Burke came to Cincinnati from the Lions, where he spent five seasons. In 2013, he helped lead a Lions defense that ranked sixth in the NFL against the run. LB DeAndre Levy tied for second in the NFL in INTs (6), becoming only the third linebacker in Lions history with six-plus INTs in a single season and the first since 1958. Detroit held opponents to a 30.3% conversion rate on third down (lowest in the league) and was second in red zone TD percentage (38.1) in 2013. Detroit's defense went 37 straight quarters without allowing a rushing TD, breaking a club record dating back to 1934. The Lions became the first NFL team since 1933 to allow 62 or fewer rushing yards in six consecutive games, all without allowing a rushing TD. In 2011, Detroit won 10 games and earned a playoff berth for the first time since

He spent five years with the Titans as an administrative assistant and defensive assistant. Burke worked primarily with the linebackers in 2008 when the Titans posted a 13-3 mark, the best record in the NFL. Prior to working in the NFL, Burke also spent time coaching at Harvard (2003), Boston College (2002-03) and Bridgton Academy (1998-99) in Maine.

A native of Hudson, MA, Burke played safety at Dartmouth. He was part of the school's undefeated Ivy League championship team in 1996.

BURKE'S FOOTBALL CAREER		
Year	School/Team	Position
1998-99	Bridgton Academy	Secondary
2000-02	Boston College	Graduate Assistant
2003	Harvard	Assistant Secondary/Cornerbacks
2004-05	Tennessee Titans	Administrative Assistant
2006-08	Tennessee Titans	Defensive Assistant/Quality Control
2009-13	Detroit Lions	Linebackers
2014-15	Cincinnati Bengals	Linebackers
2016	Miami Dolphins	Linebackers
2017-18	Miami Dolphins	Defensive Coordinator
2019	Philadelphia Eagles	Defensive Assistant
2020	Philadelphia Eagles	Run Game Coordinator/Defensive Line
2021	New York Jets	Director of Game Management
2022-	ARIZONA CARDINALS	DEFENSIVE LINE

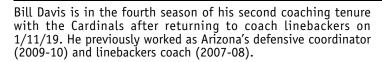
### LDAVI **LINEBACKERS**

**COLLEGE:** Cincinnati

HOMETOWN: Youngstown, OH

**YEARS NFL/CARDINALS: 28/8** 

**DOB:** November 5, 1965



Davis has 27 years of coaching experience in the NFL, including seven seasons as a defensive coordinator with Arizona, Philadelphia and San Francisco. Prior to re-joining the Cardinals, he spent two seasons (2017-18) as linebackers coach at Ohio State after working as an analyst in 2016. While at Ohio State, Davis helped the Buckeyes to Big Ten championships in 2017 and 2018, a Rose Bowl victory over Washington after the 2018 season and a spot in the college football playoff following the 2017 season. All nine of the linebackers Davis coached at Ohio State during his two-year tenure made it to the NFL.

He has worked with nine (Arizona, Pittsburgh, Carolina, Cleveland, Green Bay, Atlanta, New York Giants, San Francisco, Philadelphia) NFL teams during his coaching career and helped 12 different players combine for 17 Pro Bowl selections.

Last year, Arizona's defense ranked in the top-10 (#8) in offensive points allowed, #1 in fumble recoveries and #3 in rushing TDs allowed. LB Jordan Hicks had 116 tackles and 4.0 sacks, becoming one of just two players in the NFL with 100+ tackles and 4.0+ sacks (Eric Kendricks) last season. It was his third consecutive 100-tackle campaign.

In 2020, the Cardinals had an NFL-high 18 players who recorded at least 1.0 sack and an NFL-leading 12 players who had 2.0+ sacks, finishing the season with 48.0 sacks, the fourth-most in the league. After finishing third in the NFL with a career-high 150 tackles in 2019, Hicks tied for the team lead with 119 stops. Fellow LB De'Vondre Campbell posted 99 tackles, and both Hicks and Campbell added a pair of sacks.

Prior to his tenure at Ohio State, Davis spent three years as the defensive coordinator with the Eagles (2013-15). With Philadelphia in 2014, he helped the Eagles defense tie for 2nd in the NFL in sacks (49), rank 5th in rush yards per attempt and tie for 6th in takeaways (28), including an NFL-high 23 forced fumbles. In 2015, DT Fletcher Cox and S Malcolm Jenkins were both selected to the Pro Bowl while LB Connor Barwin was selected in 2014.

Davis spent two seasons (2011-12) as the linebackers coach with Cleveland, his second stint with the Browns after working as the assistant linebackers coach in 1999. Davis went to Cleveland following four seasons with the Cardinals, including his final two years as Arizona's defensive coordinator. He came to Arizona as linebackers coach in 2007 and was part of the Cardinals Super Bowl XLIII team in 2008 before being elevated to defensive coordinator in 2009.

In his first year as defensive coordinator with the Cardinals in 2009, Davis' unit allowed 325 points, the fifth-lowest total for the franchise since the NFL went to a 16-game schedule in 1978. The Cardinals also had 21 INTs during the regular season, the team's highest total since intercepting 23 passes in 1994. Arizona's defense finished 6th in the NFL with 43 sacks, the third-highest total (59 in 1983, 55 in 1984) for the team since sacks became an official stat in 1982. S Adrian Wilson, DT Darnell Dockett, S Antrel Rolle and CB Dominique Rodgers-Cromartie were all selected to the Pro Bowl that season.

In his two seasons as linebackers coach for the Cardinals (2007-08), LBs Karlos Dansby and Gerald Hayes both eclipsed 100 tackles each year, with Dansby leading the team in 2007 (117 tackles) and setting a new career-high in 2008 (128 tackles). Hayes' 107 tackles in 2008 marked the third season that he recorded over 100 tackles during his career. During Davis' first season in Arizona, LB Calvin Pace had more than 100 tackles for the first time in his career (106) while also collecting 6.5 sacks to finish second on the team.

Davis' first tenure in Arizona followed two seasons as the 49ers defensive coordinator (2006-07). In 2006, CB Walt Harris was selected to his first Pro Bowl after tying CB Charles Woodson for the NFC lead with eight INTs, including one returned for a TD.

Harris also led San Francisco with five forced fumbles and two fumble recoveries. LB Brandon Moore had a breakout season with a team, posting a career-high 114 tackles (67 solos) and leading the team with 6.5 sacks.

Prior to the 49ers, Davis spent one season (2004) as linebackers coach for the New York Giants. Before that, he spent three seasons as Atlanta's linebackers coach and helped LB Keith Brooking earn three consecutive Pro Bowl selections.

After beginning his coaching career as a graduate assistant at Michigan State, Davis joined the NFL in 1992 as a defensive assistant with the Pittsburgh Steelers under Hall of Fame head coach Bill Cowher. With a playing and coaching career primarily on the offensive side of the ball, Davis worked for three seasons with the Steelers. As a defensive assistant, Davis sat in meeting rooms with a list of former head coaches including Cowher, Dom Capers, Marvin Lewis and Dick LeBeau.

Following Pittsburgh, Davis spent four seasons (1995-98) as the outside linebackers coach with the Carolina Panthers under Capers. In 1996, LBs Kevin Greene and Lamar Lathon finished first and second in the NFL in sacks with 14.5 and 13.5, respectively. Each made the Pro Bowl and the second-year Panthers advanced to the NFC Championship Game. After four years in Carolina, Davis spent one year in Cleveland (1999) and the 2000 season with Green Bay as a defensive assistant/defensive line.

Davis gained valuable experience as a ball boy under Dick Vermeil (Philadelphia) and Don Shula (Miami) while his father, Bill, Sr., served 13 years in the NFL, including six years as Cleveland's VP of Player Personnel.

A native of Youngstown, OH, Davis was a college QB and WR at the University of Cincinnati from 1985-88. He also spent time in training camp as a wide receiver with the Miami Dolphins. He earned a bachelor's degree from Cincinnati in 1989 and a master's degree from Michigan State in 1991.

Davis and his wife, Sherry, have four daughters, Monica, Brooke and twins Grace and Ava, and a son, Billy.

Year	School/Team	Position
1991	Michigan State University	Graduate Assistant
1992-94	Pittsburgh Steelers	Defensive Assistant
1995-98	Carolina Panthers	Outside Linebackers
1999	Cleveland Browns	Defensive Assistant/Linebackers
2000	Green Bay Packers	Defensive Assistant/Defensive Line
2001-03	Atlanta Falcons	Linebackers
2004	New York Giants	Linebackers
2005-06	San Francisco 49ers	Defensive Coordinator
2007-08	ARIZONA CARDINALS	LINEBACKERS
2009-10	ARIZONA CARDINALS	DEFENSIVE COORDINATOR
2011-12	Cleveland Browns	Linebackers
2013-15	Philadelphia Eagles	Defensive Coordinator
2016	Ohio State University	Analyst
2017-18	Ohio State University	Linebackers
2019-	ARIZONA CARDINALS	LINEBACKERS

# DEVIN FITZSIMMONS ASSISTANT SPECIAL TEAMS

COLLEGE: Bucknell
HOMETOWN: Folsom, LA

YEARS NFL/CARDINALS: 8/2
DOB: October 18, 1982



Devin Fitzsimmons is in his second season with the Cardinals and eighth in the NFL after being hired as an assistant special teams coach on 2/12/21. Fitzsimmons came to Arizona from Vanderbilt where he worked as the Commodores special teams coordinator and tight ends coach for two seasons (2019-20).

Last season with Arizona, both K Matt Prater and P Andy Lee posted record-breaking seasons. Prater finished the 2021 campaign with 137 points, the second-highest total in franchise history and tied for the fourth-highest total in the NFL. He also converted on a team-record and career-high seven FGs of 50+yards, including a franchise record 62-yarder in just his second game with the Cardinals. Lee finished third in the NFL and established a franchise single-season record with a 49.0-yard punting average in 2021.

Fitzsimmons has also worked in the NFL with Detroit as an assistant special teams coach between 2014-18 after getting his start in the league with Indianapolis as an offensive quality control coach in 2011. During his five seasons with the Lions, Prater, then with Detroit, converted 86.3% of his kicks (132-of-153) and was selected to the Pro Bowl in 2016 while P Sam Martin averaged at least 43 yards per punt each year during Fitzsimmons tenure, including a high average of 48.5 yards per kick in 2016.

With Detroit in 2018, the Lions kickoff coverage unit tied for second in the league, holding opponents to an average start at the 22.4-yard line yard while LS Don Muhlbach was selected to the 2019 Pro Bowl. Return man Jamal Agnew earned first-team All-Pro recognition in 2017 after finishing the season with a league leading 15.4-yard punt return average while also pacing

the NFL with two punts returned for touchdowns.

Prater scored 130 points for the Lions in 2017 after connecting on 30 field goals, including seven from 50+ yards. He became just the second player in Lions history (Jason Hanson) to score 130+ points in a season and the first player in team history to connect on 30+ field goals in back-to-back seasons. In 2015, Fitzsimmons also worked as the Lions tight ends coach for the final eight games. In that span, Eric Ebron, Brandon Pettigrew and Tim Wright combined for 32 receptions for 316 yards and four touchdowns. Also that season, Lions DB Don Carey led the NFL with 14 solo tackles on special teams.

Prior to joining the Lions, Fitzsimmons was the special teams coordinator and tight ends coach at Delaware in 2013. The Blue Hens ranked second in the nation in net punting average (41.4) and ninth in blocked kicks (six) that season. PR Rob Jones and TE Nick Boyle both earned all-conference honors and P Eric Enderson was named an All-American by The Sporting News.

Following his playing days at Bucknell, Fitzsimmons started his coaching career at Shaw University in 2005. He served as the wide receivers coach at his alma mater, Bucknell, in 2006 before working on the collegiate level at Kansas State (2007-08), Virginia (2009), Richmond (2010) and Rutgers (2012).

A Folsom, LA native, Fitzsimmons played quarterback and wide receiver at Bucknell and earned a bachelor's degree in History in 2005. Fitzsimmons and his wife, Katie have a son, Liam, and daughter, Nora.

	DEVIN FITZSIMMONS COACHING BREAKDOWN		
Year	School/Team	Position	
2005	Shaw University	Quarterbacks	
2006	Bucknell	Assistant Wide Receivers	
2007	Kansas State	Graduate Assistant	
2008	Kansas State	Coordinator of Football Operations	
2009	Virginia	Graduate Assistant	
2010	Richmond	Tight Ends	
2011	Indianapolis Colts	Offensive Quality Control	
2012	Rutgers	Offensive Assistant	
2013	Delaware	Special Teams Coordinator/Tight Ends	
2014	Detroit Lions	Assistant Special Teams	
2015-18	Detroit Lions	Tight Ends	
2019-20	Vanderbilt	Special Teams Coordinator/Tight Ends	
2021-	ARIZONA CARDINALS	ASSISTANT SPECIAL TEAMS	



# ROB GROSSO DEFENSIVE QUALITY CONTROL

**COLLEGE:** John Carroll University **HOMETOWN:** Lackawanna, NY

**YEARS NFL/CARDINALS: 5/4 DOB:** September 22, 1993



Rob Grosso is in his fourth season as a defensive quality control coach after joining the Cardinals staff on 2/6/19. He assists with Arizona's defensive backs.

Last season, Arizona's defense ranked in the top-10 in offensive points allowed (#8), takeaways (#7), fumble recoveries (#1) and rushing TDs allowed (#3).

Grosso came to Arizona in 2019 after working as the assistant to the head coach under Vance Joseph in Denver in 2018. With the Broncos, Grosso also assisted with the team's outside linebackers and special teams. He was elevated to that position after previously serving as an operations intern with the Broncos during the 2017 season.

A former wide receiver at John Carroll University (2011-13), Grosso worked with the Arizona Rattlers of the Indoor Football League during the 2017 season as a coaching/player personnel intern. With the Rattlers, Grosso assisted with the defensive line, running backs and special teams.

Grosso got his start in the NFL with Denver for two years (2015-16) as a training camp operations intern before working as a volunteer assistant scout with the Saskatchewan Rough Riders (2016-17) and as a scout for Sports Info Solutions in 2016. He helped with John Carroll's wide receivers for two seasons as a student coaching/recruiting assistant following his playing days.

A native of Lackawanna, NY, Grosso received a bachelor's degree in Business Administration and Management from John Carroll in 2015. He attended Bishop Timon-St. Jude High School in Buffalo where he played football and lacrosse.

ROB GROSSO COACHING BREAKDOWN			
Year	School/Team	Position	
2014-15	John Carroll University	Student Assistant	
2017	Arizona Rattlers (IFL)	Coach/Player Personnel Intern	
2018	Denver Broncos	Assistant to the Head Coach	
2019-	ARIZONA CARDINALS	DEFENSIVE QUALITY CONTROL	

# STEVE HEIDEN TIGHT ENDS

**COLLEGE:** South Dakota State **HOMETOWN:** Rushford, MN

YEARS NFL/CARDINALS: 21/10

**DOB:** September 21, 1976



Long-time NFL tight end Steve Heiden is in his 10th season on Arizona's coaching staff and fourth as tight ends coach after being promoted in 2019. One of the longest-tenured assistant coaches in team history, Heiden previously worked as the Cardinals assistant offensive line coach (2018) and spent five years (2013-17) as an assistant special teams/assistant tight ends coach following his hiring on 2/5/13.

After being acquired in a trade last season and only playing in 11 games, TE Zach Ertz caught 56 passes for 574 yards and three TDs, tying the single-season record for receptions by a tight end and also becoming the first Cardinals tight end since 2003 with 500+ receiving yards in a season. Fellow TE Maxx Williams was also off to the best statistical season of his career prior to a season-ending knee injury. In just five games played, Williams

totaled 16 receptions for 193 yards and a TD. The Cardinals had 4,276 net passing yards and 2,076 rushing yards last year, marking just the second time in franchise history (1984) that Arizona had 4,000+ net passing yards and 2,000+ rushing yards in a season. Arizona's 2,076 rushing yards ranked 10th in the NFL and they finished third in the NFL with 23 rushing TDs.

Heiden helped Arizona finish top-10 in total offense (#6), rushing yards/game (#7), rushing TDs (#4) and offensive TDs (#10) in 2020 while collecting 6,153 total net yards, the third most in franchise history. The Cardinals scored 410 points, the fifth-most in team history. TE Dan Arnold caught 31 passes for 438 yards and four TDs, becoming the first Cardinals tight end to have 400+ receiving yards and 4+ TDs in a season since 1988.

### ALL STAFF

In 2019, the Cardinals offense finished #16 in scoring after it was #32 overall in 2018 and went from #32 overall in scoring drives in 2018 to #9. After finishing the 2018 season ranked #32 in the NFL in rushing yards per game and rushing average, Arizona ranked #10 in rushing yards per game (124.4) and #2 in rushing average (5.03) in 2019. The Cardinals 5.03-yard team rushing average established a new franchise single-season record.

In 2017, while assisting Cardinals tight ends, undrafted rookie TE Ricky Seals-Jones became just the third rookie tight end in franchise history with at least three TD catches in a season. His three TD catches ranked fourth among rookie tight ends that season.

Arizona finished the 2016 season with 418 points, the fourthbest total in team history, while having the 9th ranked offense in the NFL. It was the second straight season the Cardinals had a top-10 offense. RB David Johnson set franchise records and led the NFL with 2,118 scrimmage yards (1,239 rushing, 879 receiving) and 20 TDs, including a team-record 16 rushing TDs.

The Cardinals had the top ranked offense in 2015 in the NFL for the first time in team history and established single-season records for points (489), TDs (59), TD passes (35), total net yards (6,533), first downs (373) and first downs passing (237).

After playing in the NFL for 11 seasons (1999-2009), Heiden

entered the coaching ranks in 2012 as tight ends coach at Concordia University in St. Paul, MN. A third-round selection (69th overall) of the Chargers in the 1999 NFL Draft out of South Dakota State, Heiden spent three years in San Diego (1999-2001) before being traded to Cleveland where he played eight seasons with the Browns (2002-09). Over his NFL career, Heiden played 148 games with 83 starts and totaled 201 receptions for 1,689 yards and 14 TDs.

In 2004, Heiden set a career high with five TD receptions, which included a franchise-record-tying three TDs in one game (@ Cincinnati, 11/28/04). He enjoyed his most productive season statistically in 2005 when he started 13 games and had 43 catches for 401 yards.

A native of Rushford, MN, Heiden played college football at South Dakota State and totaled 112 receptions for 1,499 yards and eight TDs. He earned first-team All-North Central Intercollegiate Athletic Conference honors as a senior in 1998 and was voted second-team All-American by The Sports Network. He is one of only 29 players in school history to be selected in the NFL Draft.

Heiden and his wife, Jessica, have two daughters, Madison and Presley, and a son, Walker.

STEVE HEIDEN COACHING BREAKDOWN			
Year	School/Team	Position	
2012	Concordia University	Tight Ends	
2013-17	ARIZONA CARDINALS	ASST. SPECIAL TEAMS/ASST. TIGHT ENDS	
2018	ARIZONA CARDINALS	ASSISTANT OFFENSIVÉ LINE	
2019-	ARIZONA CARDINALS	TIGHT ENDS	
		NFL PLAYING CAREER	
Year	School/Team	Position	
1999-2001	San Diego Chargers	Tight End	
2002-09	Cleveland Browns	Tight End	

## RUSTY MCKINNEY DEFENSIVE ASSISTANT

**COLLEGE:** Towson

**HOMETOWN:** Fairfax County, VA

YEARS NFL/CARDINALS: 9/4

**DOB:** October 17, 1980



Rusty McKinney is in his fourth season with the Cardinals as a defensive assistant after joining the staff on 2/12/19. His primary role is assisting with the team's defensive line.

McKinney came to Arizona after spending three seasons as a defensive quality control coach with Miami where he worked under Cardinals defensive coordinator Vance Joseph who held the same position with the Dolphins in 2016.

Last season, Arizona's defense ranked in the top-10 in offensive points allowed (#8), takeaways (#7), fumble recoveries (#1) and rushing TDs allowed (#3).

In 2020, the Cardinals had an NFL-high 18 players who recorded at least 1.0 sack in 2020 and an NFL-leading 12 players who had 2.0+ sacks as the team finished 4th in the NFL in both sacks (48.0) and tackles for loss (88). Among the 18 players recording at least 1.0 sack last season were seven members of the defensive line, including four who posted multiple sacks.

During McKinney's tenure in Miami, LB Kiko Alonso totaled 100+ tackles in three consecutive seasons (2016-18) and in 2018 he led the team and tied for 10th in the NFL with a career-high 125 tackles, the most by a Dolphins linebacker since Karlos Dansby in 2012. Alonso was the only NFL player with at least 100 tackles, three INTs and three forced fumbles in 2018.

In 2016, Miami won nine of its last 11 games to clinch its first playoff birth since 2008. The Dolphins defense held opponents to a 36.2 percentage third down conversion rate in 2016, which ranked 4th in the NFL, and forced 21 turnovers in its final 11 games, the league's fourth most in that span. DE Cameron Wake and DT Ndamukong Suh were both selected to the Pro Bowl.

McKinney started in the NFL with Cleveland as a coaching intern for two seasons (2014-15). Prior to working with the Browns, he coached for five seasons (2009-13) at Bentley University. He spent his first four seasons as the Falcons special teams coordinator and linebackers coach and was elevated to defensive coordinator in 2013. McKinney started his coaching career in 2008 at Saint Anselm (NH) College as the team's outside

linebackers coach.

He was a four-year letterman as a linebacker at Towson (1998-2001) and was the recipient of the Doc Minnegan Award as the team's MVP in 2001. McKinney served as a team captain as a senior and was a second-team All-Patriot League selection in his final two seasons (2000-01).

McKinney earned a bachelor's degree from Towson in Business Administration in 2002 and an associate's degree in Culinary Arts from Johnson and Wales in 2004.

	RUSTY MCKINNEY COACHING BREAKDOWN			
Year	School/Team	Position		
2008	Saint Anselm	Outside Linebackers		
2009-12	Bentley University	Special Teams Coordinator/Linebackers		
2013	Bentley University	Defensive Coordinator/Linebackers		
2014-15	Cleveland Browns	Coaching Intern		
2016-18	Miami Dolphins	Defensive Quality Control		
2019-	ARIZONA CARDINALS	DEFENSIVE ASSISTANT		

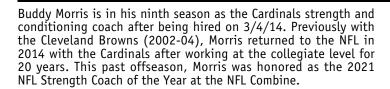
## BUDDY MORRIS STRENGTH AND CONDITIONING

**COLLEGE:** Pittsburgh

**HOMETOWN:** South Park, PA

YEARS NFL/CARDINALS: 12/9

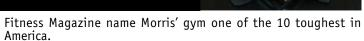
**DOB:** September 29, 1957



A native of South Park, PA, Morris has an extensive background in strength and conditioning dating back to his first job at his alma mater, the University of Pittsburgh, where he began his career in 1980 in the first of his three stints with the Panthers. He worked with the Panthers from 1980-89 and aided in the development of future Pro Football Hall of Famers Dan Marino, Rickey Jackson, Chris Doleman and Russ Grimm. During that period, Morris worked with 13 first round NFL draft picks and 15 first-team All-Americans.

Morris specializes in workouts that focus on conditioning, the biomobility, biodynamics and bioenergetic development.

After working as the wellness director for the Horizon Hospital System in Sharon, PA (1989-97), Morris returned to Pittsburgh from 1997-2001. During his second tenure at Pitt, the Panthers made three bowl appearances: the 1997 Liberty Bowl, the 2000 Insight.com Bowl and the 2001 Tangerine Bowl. Morris also developed the moniker for the Panthers strength and conditioning program, "The Pitt Iron Works." In 2009, Muscle &




Morris then joined Butch Davis and the Cleveland Browns for three seasons before working at the University of Buffalo in 2006 as its Director of Sports Performance. After one season in Buffalo, he went back for his third stint at Pittsburgh under head coach Dave Wannstedt from 2007-10. The Panthers made the 2008 Sun Bowl and the 2009 Meineke Car Care Bowl during that period.

Following his third stop at Pitt, Morris and his family opened a private gym in Buffalo called the New York Sports Center where he worked with athletes at all levels through personal training, group fitness classes and injury rehabilitation.

Morris worked with Roger Kingdom, a 1984 and 1988 Olympic gold medalist in 110-meter hurdles, and also helped develop Pro Football Hall of Fame RB Curtis Martin and Pro Bowl G Ruben Brown while they were at Pittsburgh.

He graduated from Pittsburgh in 1980 after lettering for four years (1977-80) in track and field. Morris is married to Monica and has two daughters, Kara and Claire, and two stepsons, Fred and Troy. Morris welcomed a grandson Cameron James Balawjder in August of 2021.



BUDDY MORRIS COACHING BREAKDOWN			
Year	School/Team	Position	
1980-89	University of Pittsburgh	Strength and Conditioning	
1997-2001	University of Pittsburgh	Strength and Conditioning	
2002-04	Cleveland Browns	Strength and Conditioning	
2006	University of Buffalo	Director of Sports Performance	
2007-10	University of Pittsburgh	Strength and Conditioning	
2014-	ARIZONA CARDINALS	STRENGTH AND CONDITIONING	

# BRIAN NATKIN ASSISTANT OFFENSIVE LINE

COLLEGE: Texas-El Paso
HOMETOWN: San Antonio, TX

YEARS NFL/CARDINALS: 4/4 DOB: January 3, 1978



Brian Natkin is in his fourth season on Arizona's staff after joining the Cardinals as assistant offensive line coach on 1/13/19. He came to the Cardinals after 15 seasons coaching at the collegiate level.

Last season, Arizona's 2,076 rushing yards ranked 10th in the NFL and they finished 3rd in the NFL with 23 rushing TDs. It was the third consecutive season the Cardinals ranked in the top-10 in both categories. In 2020, Arizona's offensive line helped the team finish top-10 in total offense (#6), rushing yards/game (#7), rushing TDs (#4) and offensive TDs (#10) while compiling 6,153 total net yards, the third most in team history.

In the last three seasons, Arizona has rushed for 6,303 yards and 63 TDs, joining Baltimore, Tennessee, San Francisco and New England as the only five teams in the NFL to have rushed for 6,000+ yards and 60+ TDs during that span. The Cardinals ran for 2,000+ yards and 20+ TDs in each of the past two seasons (2,076 yards/23 TDs in 2021; 2,237 yards/22 TDs in 2020), marking just the second time in franchise history (1948-49) that feat was accomplished.

In his first season with the Cardinals, Natkin helped Arizona's offense finish 10th in rushing yards per game (124.4) and 2nd in rushing average (5.03) in 2019 after finishing the 2018 season ranked #32 in the NFL in rushing yards per game and rushing average. The Cardinals 5.03-yard team rushing average in 2019 established a new franchise single-season record.

A consensus All-American tight end as a player at the University of Texas-El Paso, Natkin spent the 2018 season as run-game coordinator/offensive line coach at Hutchinson (KS) Community College. He was named the offensive line coach at Stephen F. Austin prior to joining the Cardinals.

Natkin worked for six seasons (2012-17) at his alma mater, UTEP, before coaching at Hutchinson CC. During his six seasons at UTEP, he served as offensive coordinator/wide receivers/tight ends coach (2017), special teams coordinator/tight ends coach (2014-16), tight ends/recruiting coordinator (2013) and offensive line coach (2012).

During his tenure at UTEP, Natkin helped coach two players to the NFL in TE Eric Tomlinson and OL Cedric Lang. Tomlinson finished his college career with 53 receptions for 464 yards and two TDs and was a three-time All-Conference USA honorable mention selection as well as being on the conference honor roll. Lang spent four years on UTEP's basketball team before transitioning to football as a senior.

In 2016, Natkin helped TE Hayden Plinke become the first UTEP tight end to earn first-team all-conference honors since 2000. He finished the season with 38 receptions for 456 yards and eight TDs and was named to the John Mackey Award Watch List. P Alan Luna was an All-Conference USA honorable mention selection and was on the Ray Guy watch list after punting 62 times for 2,542 yards (41.0 avg.) while K Jay Mattox led the team with 68 points, connecting on 15-of-19 field goals and 23-of-24 PATs, earning All-Conference USA honorable mention honors.

Prior to returning to UTEP, Natkin spent five years (2007-11) as the co-offensive coordinator and offensive line coach at Midwestern State University. He was part of a staff that led the Mustangs to a 41-15 record, which included a 2009 Lone Star Conference title. Natkin mentored three All-Americans, including G Amini Silatolu who was a second-round selection of the Carolina Panthers in 2012. In 2011, the Mustangs led the nation in total offense (531.9 ypg) and scoring (48.6 ppg) while ranking second in rushing (323.5 ypg).

Natkin spent one season (2006) at Northern Colorado as offensive line coach after beginning his coaching career as a graduate assistant at UTEP (2004-05) working with the Miners offense.

As a tight end at UTEP, Natkin was a consensus All-American selection in 2000 after leading all tight ends nationally with 64 catches for 787 yards. He is one of two consensus All-American selections in school history, finishing his collegiate career with 172 receptions for 1,934 yards and was a three-time first-team All-WAC honoree (1998-2000). Natkin played three games with the Tennessee Titans in 2001 and also spent training camp with the St. Louis Rams in 2003. He was inducted into the Miners Athletic Hall of Fame in 2016 and was named to UTEP's Centennial Football Team.

A San Antonio, TX native, Natkin graduated from UTEP with a bachelor's degree in Criminal Justice in 2003. He has twins, a son, Brock, and daughter, Lauren.

BRIAN NATKIN COACHING BREAKDOWN					
Year	School/Team	Position			
2004-05	University of Texas-El Paso	Graduate Assistant			
2006	Northern Colorado	Offensive Line			
2007-11	Midwestern State	Co-Offensive Coordinator/Offensive Line			
2012	University of Texas-El Paso	Offensive Line			
2013	University of Texas-El Paso	Tight Ends/Recruiting Coordinator			
2014-16	University of Texas-El Paso	Tight Ends/Recruiting Coordinator			
2017	University of Texas-El Paso	Offensive Coordinator/WRs/TEs			
2018	Hutchinson CC	Run-Game Coordinator/Offensive Line			
2019-	ARIZONA CARDINALS	ASSISTANT OFFENSIVE LINE			
	NFI	L PLAYING CAREER			
Year	School/Team	Position			
2001	Tennessee Titans	Tight End			

### MARK **NAYLOR**

#### **ASSISTANT STRENGTH AND CONDITIONING**

**COLLEGE:** Missouri Southern State **HOMETOWN:** Broken Arrow, OK

YEARS NFL/CARDINALS: 4/3 DOB: November 14, 1980



Mark Naylor is in his third season with the Cardinals as an assistant strength and conditioning coach after joining the team on 2/5/2020.

Naylor came to the Cardinals in 2020 after working the previous two seasons (2018-19) as the director of football performance at Eastern Kentucky University. He coached at Eastern Kentucky following seven seasons as the assistant strength and conditioning coach at the University of Michigan. Working under head coaches Brady Hoke and Jim Harbaugh at Michigan, Naylor served as a liaison between the athletic medicine and strength and conditioning staffs, collaborating with rehabilitation programs while also creating individualized nutrition plans for the players.

Prior to working at Michigan, Naylor served as the director of strength and conditioning at Ball State for two seasons (2009-10). He directed the year-long planning and implementation of the team's strength and conditioning program while also overseeing the team's training table and nutrition program. It was Naylor's second stint at Ball State after

previously working as a graduate assistant for the Cardinals from 2004-05.

Naylor got his start in the NFL as a training camp assistant with Tampa Bay's strength and conditioning staff in 2001 before working as a strength and conditioning assistant with Baltimore (2006-07). He served as a strength and conditioning assistant at his alma mater, Missouri Southern State, in 2003 after working as a strength and conditioning intern at Michigan State earlier that year.

He graduated from Missouri Southern State with a bachelor's degree in Exercise Science and Wellness in 2003 and earned a master's degree in Higher Education Sports Administration from Ball State in 2006. Naylor is a certified strength and conditioning specialist by the National Strength and Conditioning Association. He and his wife, Melissa, have two sons, Matthew and Mason, and a daughter, Macy.

MARK NAYLOR COACHING BREAKDOWN				
Year	School/Team	Position		
2003	Missouri Southern State	Strength and Conditioning Assistant		
2004-05	Ball State	Graduate Assistant		
2009-10	Ball State	Director of Football Strength and Conditioning		
2011-17	University of Michigan	Assistant Strength and Conditioning		
2018-19	Eastern Kentucky University	Director of Football Sports Performance		
2020-	ARIZONA CARDINALS	ASSISTANT STRENGTH AND CONDITIONING		

# MARCUS ROBERTSON DEFENSIVE BACKS

**COLLEGE:** lowa State **HOMETOWN:** Pasadena, CA

YEARS NFL/CARDINALS: 32/4

**DOB:** October 2, 1969



Former NFL defensive back Marcus Robertson is in his fourth season as Arizona's defensive backs coach after joining the Cardinals staff on 2/6/19. He came to Arizona from Denver where he spent two seasons (2017-18) in the same role with the Broncos.

Robertson has spent the last 31 seasons in the NFL as a player, coach and administrator and has coached defensive backs for the past 14 seasons with Tennessee (2007-11), Detroit (2012-13), Oakland (2014-16), Denver (2017-18) and Arizona (2019-21).

Last season, S Budda Baker was named to his third consecutive Pro Bowl at safety and was a second-team All-Pro selection after recording 98 tackles, 2.0 sacks, six tackles for loss, a career-high three INTs, three QB hits, seven passes defensed and a forced fumble. Fellow S Jalen Thompson set career-highs in tackles (120), solo tackles (78), INTs (three), passes defensed (seven) and tackles for loss (three). CB Byron Murphy Jr. also posted a career year in 2021, tallying four INTs (one returned for a TD) and 12 passes defensed, making him one of just four players in the NFL last season with 4+ INTs and 12+ passes defensed.

In 2020, Baker was a first-team All-Pro selection and was named to the Pro Bowl after tying for the team lead with 118 tackles while also collecting seven tackles for loss, 2.0 sacks, two interceptions, six passes defensed and a forced fumble. The Cardinals finished that season with the #10 pass defense in the NFL. In his first season with the Cardinals in 2019, Robertson helped Baker get selected to his first Pro Bowl as a position player after starting all 16 games when he totaled 147 tackles, including a league-leading 104 solo tackles.

Robertson helped the 2018 Broncos tie for 5th in the NFL in INTs (17) after Denver ranked 4th in the NFL in pass defense (200.6 ypg) and 2nd in third down defense (31.5%) in 2017. CB Aqib Talib earned his fifth consecutive Pro Bowl selection in 2017 and CB Chris Harris was selected to his fourth career Pro Bowl in 2018 after Harris collected three INTs and a sack. CB Bradley Roby led the Broncos in 2017 with a career-high 17 passes defensed, and Denver's secondary had all 10 of the team's INTs that season.

Prior to joining the Broncos, Robertson spent two seasons (2015-16) as the Raiders defensive backs coach after working as the assistant defensive backs coach in Oakland in 2014. During

his two seasons as defensive backs coach, the Raiders ranked 8th in the NFL with 30 INTs and 6th in the league with 163 passes defensed, while Hall of Fame safety Charles Woodson (2015) along with Reggie Nelson (2016) were each selected to the Pro Bowl. Woodson's five INTs in 2015 were the most in NFL history by a player in his 18th season or later.

Robertson served as Detroit's secondary coach in 2013 after

being promoted from assistant secondary coach in 2012. The Lions finished 9th in the league with 88 passes defensed and held opponents to a 59.1 completion percentage in 2013. He began his coaching career with the Titans as assistant secondary coach for two seasons (2007-08) before being promoted to secondary coach from 2009-11. In 2008, the Titans had three first-time Pro Bowl selections (CB Cortland Finnegan, S Chris Hope, S Michael Griffin) while Tennessee defensive backs had 19 INTs that season to rank second in the NFL. As secondary coach, the Titans ranked second in the NFL in average passing

yards per completion (10.6) between 2009-11. In 2009,

Tennessee finished 8th in the NFL in INTs (20) while ranking

second in the league with four INTs returned for TDs.

Robertson played in the NFL for 12 years with the Houston Oilers/Tennessee Titans (1991-00) and the Seattle Seahawks (2001-02) after entering the league with Houston as a fourthround selection (102nd overall) in the 1991 NFL Draft out of Iowa State. Robertson was a first-team All-Pro selection at free safety in 1993 and 1997. He finished his career by appearing in 162 regular season games (144 starts), collecting 24 INTs, 72 passes defensed, 11 fumble recoveries, nine forced fumbles and 795 tackles (638 solo). Following his playing days, Robertson

spent four seasons (2003-06) as the Titans director of player

development before starting his coaching career. He and his staff won the Winston and Shell Award in 2006 for their innovation and commitment to player development in the NFL.

During his four seasons at Iowa State as a cornerback, Robertson totaled 257 tackles, six INTs and nine forced fumbles. He was inducted into the Iowa State Athletic Hall of Fame in 2008. Robertson earned a bachelor's degree in Management and Organizational Development from Bethel University in 2012. He and his wife, Holly, have two daughters, Morgan and Milan, and a son, Marcus Andrew.

MARCUS ROBERTSON COACHING BREAKDOWN					
Year	School/Team	Position			
2007-08	Tennessee Titans	Assistant Secondary			
2009-11	Tennessee Titans	Secondary			
2012	Detroit Lions	Assistant Secondary			
2013	Detroit Lions	Secondary			
2014	Oakland Raiders	Assistant Defensive Backs			
2015-16	Oakland Raiders	Defensive Backs			
2017-18	Denver Broncos	Defensive Backs			
2019-	ARIZONA CARDINALS	DEFENSIVE BACKS			
NFL PLAYING CAREER					
Year	School/Team	Position			
1991 <b>\'\'</b> 2000	Houston Oilers/Tennessee Titans	Defensive Back			
2001-02	Seattle Seahawks	Defensive Back			

## JAMES SAXON RUNNING BACKS

**COLLEGE:** San Jose State **HOMETOWN:** Burton, SC

YEARS NFL/CARDINALS: 23/4
DOB: March 23, 1966



Veteran running backs coach James Saxon is in his fourth season with the Cardinals after he was hired on 2/6/19.

Saxon has 22 seasons of experience as a running backs coach (2000-19) in the NFL after an eight-year playing career with the Chiefs (1988-91), Dolphins (1992-94) and Eagles (1995). In 22 years as an assistant coach, his running backs have earned 16 Pro Bowl selections and rushed for 1,000 yards in a season 11 times. Saxon has been a part of five different franchises that have posted nine total postseason appearances during his career.

Last season, RB James Conner RB was selected to the Pro Bowl after totaling 18 TDs (15 rushing, 3 receiving), the second-most in franchise history in a single-season. His 15 rushing TDs tied for second in the NFL and were the second-highest total in team history. Arizona's 2,076 rushing yards ranked 10th in the NFL and they finished 3rd in the NFL with 23 rushing TDs. It was the third consecutive season the Cardinals ranked in the top-10 in both categories.

The Cardinals ran for 2,000+ yards and 20+ TDs in each of the past two seasons (2,076 yards/23 TDs in 2021; 2,237 yards/22 TDs in 2020), marking just the second time in franchise history (1948-49) that feat was accomplished.

Arizona's 22 rushing TDs in 2020 were the fourth most in the league while they finished with the NFL's 7th ranked rushing attack, averaging 139.8 rushing yards per game. RB Kenyan Drake had over 1,000 yards from scrimmage, including a team high 955 rushing yards to go along with 10 rushing TDs. In addition, fellow RB Chase Edmonds posted a career year, setting career highs for rushing attempts (97), rushing yards (448), receptions (53), receiving yards (402), receiving TDs (4) and total TDs (5).

In his first season with the Cardinals in 2019, Saxon helped Arizona's offense go from #32 overall in scoring in 2018 to #16 while going from #32 overall in scoring drives in 2018 to #9.

After finishing the 2018 season ranked #32 in the NFL in rushing yards per game and rushing average, Arizona ranked #10 in rushing yards per game (124.4) and #2 in rushing average (5.03) in 2019. The Cardinals 5.03-yard team rushing average established a new franchise single-season record.

Saxon came to the Cardinals after coaching Pittsburgh's running backs for five seasons (2014-18). In 2018, Conner was selected to the Pro Bowl after gaining 1,470 scrimmage yards (sixth most by an NFL RB), including 973 rushing yards while only playing in 13 games. He also had 12 rushing TDs, which tied for third in the league.

Under Saxon's guidance, RB Le'Veon Bell earned three Pro Bowl selections (2014, '16-17), was named first-team All-Pro twice (2014, '17) and became the fastest player in NFL history to reach 5,000 rushing and 2,500 receiving yards in a career (59 games). He tied Eric Dickerson for the fewest games (59) in NFL history to reach 7,500 yards from scrimmage. Bell finished the 2017 season third among all NFL players in rushing yards (1,291) and second in yards from scrimmage (1,946) while scoring 11 TDs. Steelers FB Roosevelt Nix was selected to the Pro Bowl in 2017 after paving the way for Bell's production in addition to having a rushing and receiving TD.

Bell led the NFL in scrimmage yards per game (157.0) in 2016 and set the team's single-game rushing record in the regular season (236 at Buffalo) and in the postseason (170 at Kansas City) that year. He became the fastest player in NFL history to reach 3,000 rushing yards and 1,500 receiving yards (38 games). Bell got to 4,000 rushing yards in his 47th game, the second fewest games in team history to reach 4,000 rushing yards.

In 2014, Bell set Steelers single-season records in yards from scrimmage (2,215), first downs (114) and receiving yards by a running back (854). He became the first player in the NFL to total at least 200 yards from scrimmage in three straight games. Bell's 1,361 rushing yards led the AFC and he became just the

### ALL STAFF

second player in NFL history to record at least 1,350 rushing yards and 850 receiving yards in a single season (Marshall Faulk-1999). He had 830 yards from scrimmage between Weeks 11-14, tying him for the fourth-most yards from scrimmage in NFL history in a four-game span.

Saxon also tutored RB DeAngelo Williams during his tenure with the Steelers. In 2015, Williams had 1,274 yards from scrimmage and tied for the NFL lead with 11 TDs. He was the only player in the AFC to have 1,000+ scrimmage yards and at least 10 rushing TDs that season.

Prior to working in Pittsburgh, Saxon coached running backs in Minnesota for three seasons (2011-13), including RB Adrian Peterson's NFL MVP and Offensive Player of the Year campaign in 2012 when he posted the second-highest single-season rushing total (2,097 yards) in league history. Peterson had the most rushing yards in the month of December in NFL history (861) that season to go along with a team record 10 games of 100+rushing yards. FB Jerome Felton was a second-team All-Pro selection and was named to the Pro Bowl in 2012.

Saxon coached running backs in Miami for three seasons (2008-10) and helped RB Ronnie Brown get selected to the Pro Bowl in 2008. In 2009, Miami had the NFL's fourth-ranked rushing attack (139.4 ypg) and RB Ricky Williams led the team with 1,121 rushing yards.

Returning to the team that drafted him, Saxon spent seven seasons (2001-07) coaching running backs with the Chiefs and helped lead a trio of RBs – Priest Holmes, Larry Johnson and

Tony Richardson – to seven Pro Bowls and five 1,000-yard seasons. Holmes and Johnson totaled five 1,000-yard rushing seasons between them and rank first and second, respectively, in team history in career yardage. Johnson set a team record with 1,789 rushing yards in 2006 and Holmes set a Chiefs single-season record, which at the time was also an NFL record, with 27 rushing TDs in 2003. Holmes rushed for 100+ yards in a game 24 times while working with Saxon.

He entered the NFL coaching ranks serving as running backs coach with the Bills in 2000 after starting his coaching career as the running backs coach at Rutgers (1997-98) and as a volunteer assistant at Menlo College (1999).

Saxon played eight seasons as a running back in the NFL with the Chiefs, Dolphins and Eagles after entering the league with

Kansas City as a sixth-round selection (139<sup>th</sup> overall) in the 1988 NFL Draft out of San Jose State. In his career, Saxon played in 111 regular season games and totaled 214 touches for 1,048 yards. He also appeared in eight postseason contests.

He began his college playing career at American River Junior College (1984-85) before transferring to San Jose State (1986-87). Saxon totaled 609 rushing yards and nine TDs on 118 carries to go along with 78 receptions for 732 yards and four TDs with the Spartans.

Saxon is married to Elizabeth and has a son, Devin, and a step-daughter, Matti. Devin played quarterback at Harvard.

JAMES SAXON COACHING BREAKDOWN						
Year	School/Team	Position				
1997-98	Rutgers University	Running Backs				
1999	Menlo College	Assistant Coach				
2000	Buffalo Bills	Running Backs				
2001-07	Kansas City Chiefs	Running Backs				
2008-10	Miami Dolphins	Running Backs				
2011-13	Minnesota Vikings	Running Backs				
2014-18	Pittsburgh Steelers	Running Backs				
2019-	ARIZONA CARDINALS	RUNNING BACKS				
	NFL	PLAYING CAREER				
Year	School/Team	Position				
1988-91	Kansas City Chiefs	Fullback				
1992-94	Miami Dolphins	Fullback				
1995	Philadelphia Eagles	Fullback				

# CONNOR SENGER BILL BIDWILL FELLOWSHIP/QBS

COLLEGE: UW-Oshkosh
HOMETOWN: West Allis, WI

YEARS NFL/CARDINALS: 1/1 DOB: December 15, 1994



Connor Senger is in his first season with the Cardinals as the Bill Bidwill Fellowship/QBs coach after joining Arizona's staff on 3/30/22.

The Cardinals established the Bill Bidwill Coaching Fellowship prior to the 2015 season. It is designed to increase diversity and create additional opportunities to gain coaching experience at the highest level. Senger is the program's fifth participant and follows Jordan Hogan (2020-21), Don Shumpert (2019), Terry Allen (2017-18) and Levon Kirkland (2015-16). He assists with Cardinals quarterbacks.

Senger came to the Cardinals after working as an offensive quality control coordinator the past two seasons (2020-21) at North Dakota State, including in 2021 when the Bison won the FCS National Championship. While at NDSU, Senger assisted with opponent breakdowns while helping to run quarterback meetings and overall quarterback development. He also worked with Bison special teams, assisted with the play calling process and contributed to recruiting.

Prior to coming to the Cardinals, Senger was working as the offensive coordinator/quarterbacks coach at Central Washington where he was hired in February of 2022.

Senger served as the quarterbacks coach at Carroll University in Wisconsin in 2018 and worked as the running backs coach for Wisconsin-Whitewater in 2019. The Warhawks were the Division III national runner-up during Senger's one year at the school.

A former collegiate quarterback at the University of Wisconsin (2013-14), Senger played his final two seasons at Wisconsin-Oshkosh before beginning his coaching career at the school as the team's quarterbacks coach in 2017. He was a part of two conference championships at UW-Oshkosh as both a player and a coach and helped quarterback Brett Kasper win the 2017 Gagliardi Trophy as the top player in Division III in 2017.

While at Wisconsin, Senger was named the team's Offensive Scout Team Player of the Year in each of his two seasons at the school. Prior to walking on at Wisconsin, Senger was a three-year captain at Pius XI (Milwaukee, WI) High School and threw for 4,564 passing yards and 37 TDs while also running for 2,190 yards with 39 TDs in his career.

He earned his bachelor's degree from UW-Oshkosh in Political Science.

	CONNOR SE	NGER'S COACHING BREAKDOWN
Year	School/Team	Position
2017	UW-0shkosh	Quarterbacks
2018-19	Carroll University	Quarterbacks
2019	Wisconsin-Whitewater	Running Backs
2020-21	North Dakota State	Offensive Quality Control
2022-	ARIZONA CARDINALS	BILL BIDWILL FELLOWSHIP/QBS

#### BILL BIDWILL COACHING FELLOWSHIP

Prior to the 2015 season, the Cardinals established the Bill Bidwill Coaching Fellowship, a program to increase diversity and provide more opportunities to gain coaching experience at the highest level.

Since then, the program has had five participants – Levon Kirkland (2015-16), Terry Allen (2017-18), Don Shumpert (2019), Jordan Hogan (2020-21) and Connor Senger, who joined the team in 2022. A former collegiate quarterback at Wisconsin and Wisconsin-Oshosh, Senger came to the Cardinals after spending two seasons (2020-21) as the offensive quality control coach at North Dakota State.

Bill Bidwill, who passed away last October, was at the forefront in providing opportunities to individuals regardless of race or gender. In 2010, he was honored with the Fritz Pollard Alliance's Paul "Tank" Younger Award for promoting diversity in the NFL. In 1978, Adele Harris became the first African American female executive in the NFL when she was hired as the Cardinals director of community relations.



In 1981, Bidwill hired attorney Bob Wallace, making him the first African American to handle contract negotiations for an NFL club. In 2004, the Cardinals became the first NFL team to have an African American general manager/head coach duo in Graves and Dennis Green.

# DON SHUMPERT OFFENSIVE ASSISTANT

COLLEGE: Iowa
HOMETOWN: St. Louis, MO

YEARS NFL/CARDINALS: 5/4
DOB: January 8, 1992



Don Shumpert is in his fourth season with the Cardinals and third as an offensive assistant after being promoted on 2/5/20. He originally joined Arizona's staff on 2/12/19 as part of the Bill Bidwill Coaching Fellowship. After previously working with Cardinals running backs, Shumpert now assists with Arizona's wide receivers.

Last season, RB James Conner RB was selected to the Pro Bowl after totaling 18 TDs (15 rushing, 3 receiving), the second-most in franchise history in a single-season. His 15 rushing TDs tied for second in the NFL and were the second-highest total in team history. Arizona's 2,076 rushing yards ranked 10th in the NFL and they finished 3rd in the NFL with 23 rushing TDs. It was the third consecutive season the Cardinals ranked in the top-10 in both categories.

The Cardinals ran for 2,000+ yards and 20+ TDs in each of the past two seasons (2,076 yards/23 TDs in 2021; 2,237 yards/22 TDs in 2020), marking just the second time in franchise history (1948-49) that feat was accomplished. Arizona's 22 rushing TDs in 2020 were the fourth most in the league while they finished with the NFL's #7 ranked rushing attack, averaging 139.8 rushing yards per game. RB Kenyan Drake had over 1,000 yards from scrimmage, including a team high 955 rushing yards to go along with 10 rushing TDs. In addition, fellow RB Chase Edmonds set career highs for rushing attempts (97), rushing yards (448), receptions (53), receiving yards (402), receiving TDs (4) and total TDs (5).

In 2019, Drake had three 100-yard performances and scored seven TDs in the final three games of the season after being acquired in a trade from Miami. He ran for a career-high four TDs against Cleveland, the second most rushing TDs in a game in team history and the first Cardinals player to run for at least four TDs in a game since 1993.

The Cardinals established the Bill Bidwill Coaching Fellowship prior to the 2015 season. It was created to increase diversity and provide more opportunities to gain coaching experience at the highest level. He was the program's third participant, following Levon Kirkland (2015-16) and Terry Allen (2017-18). Shumpert joined the Cardinals after spending the 2018 season with the

New York Giants as an offensive assistant. He began his NFL coaching career in 2017 with the Los Angeles Rams as a participant of the Bill Walsh Fellowship.

A former wide receiver who attended rookie mini-camp with Chicago and Kansas City, Shumpert worked as a graduate assistant at his alma mater, the University of Iowa, for two seasons (2016-17), assisting wide receivers and special teams. The Hawkeyes went 8-5 in both 2016 and 2017 and participated in the 2017 Outback Bowl and the 2018 Pinstripe Bowl.

He played four seasons at Iowa (2010-13) and finished his career with 21 receptions for 211 yards in addition to collecting 11 tackles on special teams. As a senior in 2013, Shumpert had 15 receptions for 182 yards while helping Iowa to an 8-5 record and an appearance in the 2014 Outback Bowl. Shumpert earned academic All-Big Ten honors in both 2012 and 2013 and was recognized with the Next Man In Award for offense as a senior in 2013. The Hawkeyes won 27 games during his four-year career and played in four consecutive bowl games.

Following his playing days, Shumpert served as an assistant coach at his former high school, Hazelwood East (St. Louis, MO), in 2015. He coached wide receivers and assisted with special teams, helping the Spartans advance to the state playoffs. Shumpert coached All-State WR Rajai Perkins, who earned a scholarship to Murray State University.

Shumpert was a two-year letterman at Hazelwood East while playing both wide receiver and defensive back. As a senior, Shumpert earned first-team All-State honors after being named second-team as a junior. A team captain and MVP as a senior, Shumpert had 45 receptions for 736 yards and eight TDs on offense and 79 tackles on defense after helping Hazelwood East win the state championship as a junior in 2008. He also earned All-State honors in track and was a two-year letterman in basketball. Shumpert earned a bachelor's degree in Sports Management from Iowa in 2014.

	DON SHUN	IPERT COACHING BREAKDOWN
Year	School/Team	Position
2016-17	University of Iowa	Graduate Assistant
2018	New York Giants	Assistant to the Coaching Staff-Offense
2019	ARIZONA CARDINALS	BILL BIDWILL FELLOWSHIP/RBs
2020-	ARIZONA CARDINALS	OFFENSIVE ASSISTANT

# GREG WILLIAMS CORNERBACKS

**COLLEGE:** North Carolina **HOMETOWN:** Bolingbrook, IL

YEARS NFL/CARDINALS: 14/4
DOB: March 12, 1976



Greg Williams is in his fourth season as cornerbacks coach after joining the Cardinals staff on 2/6/19. He came to Arizona after spending the 2018 season coaching defensive backs with the Broncos. Williams has 18 years of coaching experience, including 13 seasons in the NFL.

Last year, Arizona's defense ranked in the top-10 in offensive points allowed (#8), takeaways (#7), fumble recoveries (#1) and rushing TDs allowed (#3).

In 2020, the Cardinals finished with the NFL's 10th ranked pass defense as CBs Patrick Peterson and Dre Kirkpatrick combined for six INTs. Peterson's three INTs that season marked his highest total since 2016 (3) while Kirkpatrick's three INTs tied a career high and surpassed his INT total from his previous three seasons (2017-19) combined. Second-year CB Byron Murphy Jr. tied Peterson for the team high with eight passes defensed, while adding his first two career sacks and first two career fumble recoveries.

In his first season with the Cardinals in 2019, Williams mentored Murphy, who started all 16 games and was among the rookie leaders in snaps played and passes defensed. With Denver in 2018, Williams helped the Broncos tie for 5th in the NFL in INTS (17) and CB Chris Harris was selected to his fourth Pro Bowl after recording three INTs and a sack.

Prior to joining the Broncos, Williams spent two seasons (2016-17) as the defensive backs coach with the Colts after seven seasons with the Chargers as assistant linebackers coach (2009-12) and assistant secondary coach (2013-15). During his two seasons with Indianapolis, Colts defensive backs accounted for 19 INTs and 102 passes defensed despite having 16 different players start at least one game.

While coaching with San Diego, Williams helped S Eric Weddle get selected to two Pro Bowls (2013-14) and the Chargers ranked 4th in the league in pass defense (214.2 ypg) in 2014.

Williams began his coaching career at Arizona State as an intern in 2003 and worked as an assistant coach at the College of DuPage for two seasons (2004-05). He then worked two years (2006-07) as Arkansas Tech's defensive backs coach and recruiting coordinator before spending the 2008 season at the University of Pittsburgh as a graduate assistant.

A former wide receiver and defensive back at the University of North Carolina (1994-97), Williams spent time in training camp with the Bears and Giants while also playing two seasons (1999-2000) with the Amsterdam Admirals of NFL Europe, one year with the San Francisco Demons of the XFL (2001) and five years in the Arena Football League with the Indiana Firebirds (2001-03) and Chicago Rush (2004-05). He was given All-Europe honors following the 1999 season with the Admirals after leading the league with six INTs.

He entered the NFL with Chicago as an undrafted rookie free agent in 1998. Williams finished his collegiate career by being named the Tar Heels Most Improved Defensive Player after his senior season when he started nine games and had 83 tackles, two INTs and eight passes defensed. He transitioned from wide receiver to strong safety as a junior in 1996.

Williams was a first-team USA Today, Parade and SuperPrep All-American selection as a senior at Bolingbrook (IL) High School in 1993. He was a unanimous All-State selection and was named the Player of the Year in the state of Illinois by Gatorade, the Chicago Sun-Times and the Chicago Tribune. In addition, he was an all-conference selection in 1992 and 1993 on both offense as a quarterback and defense as a defensive back in high school.

	GREG WILLIAMS	COACHING BREAKDOWN
Year	School/Team	Position
2004-05	College of DuPage	Assistant Coach
2006-07	Arkansas Tech	Defensive Backs/Recruiting Coordinator
2008	University of Pittsburgh	Secondary/Graduate Assistant
2009-12	San Diego Chargers	Assistant Linebackers
2013-15	San Diego Chargers	Assistant Secondary
2016-17	Indianapolis Colts	Defensive Backs
2018	Denver Broncos	Defensive Backs
2019-	ARIZONA CARDINALS	CORNERBACKS
	NFL PL	AYING CAREER
Year	School/Team	Position
1998	Chicago Bears	Defensive Back
1999	New York Giants	Defensive Back
1999-2000	Amsterdam Admirals (NFL Europe)	Defensive Back

## QUENTIN HARRIS

### **VICE PRESIDENT, PLAYER PERSONNEL**

**COLLEGE:** Syracuse

**HOMETOWN:** Wilkes-Barre, PA

**YEARS NFL/CARDINALS: 20/19** 



Former Cardinals safety Quentin Harris begins his 15th season in Arizona's scouting department and second as Vice President, Player Personnel after being promoted in February, 2021. Prior to his promotion, Harris spent two years (2019-20) as Director, Player Personnel after working as the team's Director, Pro Scouting for six seasons (2013-18).

In his current role with the Cardinals, Harris works alongside GM Steve Keim, managing both the college and pro personnel departments. His duties include evaluating the top college prospects nationally as well as the organization and implementation of the draft process. Harris oversees the pro personnel department which includes player acquisition, evaluation and assisting with player contract negotiations.

This past offseason, Harris was selected to participate in the inaugural NFL Coach and Front Office Accelerator program that took place at the league's spring meeting in Atlanta. The program, part of the NFL's commitment to diversity, equity and inclusion, provided prospects direct networking opportunities and exposure to club owners to help prepare them for future positions.

A free safety for four seasons with the Cardinals (2002-05), Harris began his scouting career after finishing his NFL playing career with the Denver Broncos in 2007. He joined the Cardinals in 2008 as a pro scout and was elevated to Assistant Pro Personnel Director in 2010.

Harris was signed by the Cardinals as an undrafted rookie free agent in 2002 out of Syracuse and appeared in 54 games (six starts) over four seasons. He led the Cardinals in special teams tackles for two consecutive seasons (19 in 2004, 24 in 2005) before signing as a free agent with the New York Giants in 2006. After being waived by the Giants following training camp, Harris signed with the Broncos later that season and appeared in six games.

He finished his NFL career with 50 tackles (42 solo), a sack, an interception, five passes defensed, a forced fumble, a fumble recovery and 58 special teams tackles in 60 career games (six starts).

Harris was a four-year starter at free safety for Syracuse where he finished his Orange career with 327 tackles (183 solo), four forced fumbles, four fumble recoveries and 10 interceptions in 42 career games. Harris left Syracuse ninth in school history for career INTs while also being chosen as an honorable mention All-American, first-team All-Big East conference selection and a second-team choice from the conference's coaches as a senior in 2001.

Harris was an honorable mention All-America selection at Wyoming Seminary Upper School in Kingston, PA and received a bachelor's degree in Information Studies from Syracuse in 2001. He and his wife Tara have a daughter, Aliyah, and two sons, Amani and Elijah.

# ADRIAN WILSON VICE PRESIDENT, PRO PERSONNEL

**COLLEGE:** N.C. State

**HOMETOWN:** High Point, NC

**YEARS NFL/CARDINALS: 21/20** 



Former Cardinals All-Pro safety Adrian Wilson is in his eighth season with Arizona's scouting department and second as Vice President, Pro Personnel after being promoted in February, 2021. Prior to his promotion, he worked for two years (2019-20) as the team's Director, Pro Scouting.

In his current role, Wilson supervises the pro scouting staff and oversees all pro player evaluation, the advance scouting process, free agency and the daily monitoring of player transactional movement in all professional leagues. Wilson also assists with college scouting, including evaluations for all juniors and cross-checking top draft prospects.

He joined the Cardinals staff following his retirement from the NFL in 2015 and spent four seasons (2015-18) assisting both the pro and college scouting departments. Wilson became the 15th member of the Cardinals Ring of Honor when he was inducted during the 2015 season.

This past offseason, Wilson was selected to represent the Cardinals at the NFL-Stanford League of Leaders executive education program. A partnership between the NFL and Stanford Graduate School of Business, the program's objective is to accelerate the leadership development of the NFL's senior-level talent.

Prior to being hired full-time, Wilson worked with the Cardinals as part of the Nunn-Wooten Scouting Fellowship. Created in January of 2015, the Nunn-Wooten Scouting Fellowship is designed to educate former players interested in a career in professional scouting.

Wilson spent 12 seasons (2001-12) playing with the Cardinals after joining the team as a third-round selection (64th overall) in the 2001 NFL Draft out of N.C. State. A five-time Pro Bowl selection (2006, 2008-11) and three-time All-Pro selection (2006, 2008-09), he finished his NFL career with 987 tackles (716 solo), 25.5 sacks, 27 INTs, 106 passes defensed, 15 forced fumbles, eight fumble recoveries and four TDs in 181 regular season games (162 starts). Wilson and Hall of Famer Larry Wilson (1962-63, '65-70) are the only two safeties in team history selected to five or more Pro Bowls. He was inducted into the Arizona Sports Hall of Fame in October of 2016.

A five-time team captain (2007, 2009-12), Wilson is one of just six players in NFL history (Ronde Barber, Brian Dawkins, Rodney Harrison, Ray Lewis, William Thomas) with at least 25 sacks and 25 INTs in their career. His 181 games played rank as the seventh-highest total in team history and the second most among Cardinals defenders behind only Hall of Fame defensive back Roger Wehrli (193). Wilson's 27 INTs are sixth in team history, his 25.5 sacks rank 13th on the Cardinals all-time list and his 508 interception return yards rank fifth. His four NFC

Defensive Player of the Week selections are tied for the most in team history.

Since sacks became an official statistic in 1982, Wilson's 25.5 career sacks rank as the fourth-best total in league history among defensive backs and his eight sacks in 2005 were the most in a single season in NFL history by a defensive back.

Wilson was a two-year starter at North Carolina State (1999-2000) where he recorded 254 total tackles (144 solo) and 11 stops behind the line of scrimmage in 33 games for the Wolfpack. He also added three INTs and 11 pass deflections in 23 career starts before entering the NFL Draft following his junior season.

He garnered All-Guilford County honors from the Greensboro News and Record at T.W. Andrews (High Point, NC) High School, where in June of 2010, he had his prep jersey number (9) retired. Wilson played free safety and split end as a senior, helping his team to a berth in the playoffs. He also played basketball and ran track in high school and was an honorable mention All-American in basketball in 1998 and was also a Dream Team All-America selection. Wilson majored in Parks, Recreation, and Tourism Management.

### MATT CARACCIOLO

**VICE PRESIDENT, FOOTBALL OPERATIONS & FACILITIES** 

COLLEGE: Ithaca College
HOMETOWN: Oceanside, NY

**YEARS NFL/CARDINALS: 20/11** 



Matt Caracciolo enters his 11th season with the Cardinals and third as Vice President, Football Operations & Facilities after he was promoted in May, 2020. He spent three years (2017-19) as the team's Director, Football Operations after originally joining the Cardinals in June, 2012 as Football Operations Coordinator.

Caracciolo came to the Cardinals after spending seven seasons with the New England Patriots, including his final two years (2010-11) as Director of Football Operations. With the Patriots, he managed day-to-day operations, including training camp, home and road game operations and team travel. He also worked with the NFL as the team's point of contact for all football logistical efforts surrounding their trips to Super Bowl XLII and XLVI in addition to their game in London in 2009.

Caracciolo's responsibilities with the Cardinals include managing day-to-day football operations, the team's training facility, minicamp operations, training camp, budgets, football rules compliance and also directing the team's travel.

Caracciolo joined the Patriots in 2005 as a football operations assistant after spending the 2003 and 2004 seasons with the Miami Dolphins as a scouting intern. He previously served as an administrative graduate assistant at Syracuse (2001-03) while earning a master's degree in Higher Education.

The Oceanside, NY native played two seasons at Ithaca College where he also received a degree in Sports Information and Communications in 2001. His brother, Pete, is the Director of Operations with the Las Vegas Raiders.

Caracciolo, his wife, Kelly, and sons, Luca and Nico, reside in Scottsdale, AZ.

## MATT HARRISS

### **DIRECTOR, FOOTBALL ADMINISTRATION**

**COLLEGE:** Lafayette College **HOMETOWN:** Bronxville, NY

**YEARS NFL/CARDINALS: 22/4** 



Matt Harriss is in his fourth season with Arizona as Director, Football Administration after joining the team in February, 2019.

With the Cardinals, Harriss works alongside GM Steve Keim on player contract negotiations as well as strategic planning and management of the team's salary cap and compliance with the NFL Collective Bargaining Agreement. He also serves as the Cardinals liaison to the NFL Management Council and works with the team's scouting and coaching staffs on statistical projects and in-depth analysis.

Harris joined the Cardinals in 2019 from the Detroit Lions where he spent three seasons (2016-18) as Vice President of Football Administration. He worked with the Lions after spending 10 seasons with the New York Giants football operations department.

Harriss was a member of the Giants front office that led the franchise to two Super Bowl championships (Super Bowl XLII and Super Bowl XLVI). In his first season with the Giants in 2006, Harriss assisted former GM Ernie Accorsi who was in his final season with the team. After that first season, Harriss assisted the Giants with salary cap management, CBA compliance and contract negotiations. He finished his tenure with the Giants as

the team's Director of Football Operations.

Prior to working with the Giants, Harriss spent five seasons (2001-05) in the league office. He started with the NFL in 2001 as an intern in the football operations department and then transitioned into a player personnel analyst with the NFL Management Council. With the Management Council, Harriss worked on salary cap and free agency management, annual NFL Draft eligibility, as well as being versed on the CBA and all personnel rules to work with all 32 NFL teams. He also worked with the NFL's officiating department as an instant replay booth communicator during games in his final three seasons at the league office.

Harris currently serves as a member of the NFL's Club Services Committee which consists of club representatives addressing changes throughout in the league in technology, application development, and quality control concerning the salary cap, players contracts and the CBA.

The Bronxville, NY native graduated from Lafayette College with a bachelor's degree in History in 2001. Harriss and his wife Melissa, have two sons, Luke and Trent.

# DRU GRIGSON DIRECTOR, PLAYER PERSONNEL

COLLEGE: Northern Iowa
HOMETOWN: Highland, IN

**YEARS NFL/CARDINALS: 15/15** 



Dru Grigson is in his 15th season with the Cardinals and second as Director, Player Personnel after being promoted in February, 2021. He previously spent two seasons (2019-20) as Assistant Director, Player Personnel after six seasons (2013-18) as the Director, College Scouting.

Grigson joined the team as an area scout in June, 2008 and was promoted to a regional scout in 2010 in charge of scouting the Eastern half of the country and served in that role for three seasons (2010-12). He scouted the Central and Southeast regions during his first season with Arizona and the Midwest and Eastern areas in his second season. Prior to joining the Cardinals, Grigson spent the 2007 season with the Montreal Alouettes (CFL) as a scout.

A Highland, IN native, Grigson played linebacker and defensive end at New Mexico State (1997-99) before transferring to the

University of Northern Iowa in 2000. He finished his collegiate career at William Penn University in 2002 and recorded 54 tackles, 11 tackles for loss, two sacks, one forced fumble and two pass deflections.

Grigson signed as a rookie free agent with the Minnesota Vikings in 2003 and attended training camp with the Ottawa Renegades of the CFL in 2004.

Prior to joining the Alouettes in 2007, he was a volunteer scout for the Philadelphia Eagles in 2005-06 and worked with his brother, Ryan, the former Director of Player Personnel for the Eagles and GM of the Indianapolis Colts. Ryan is now a senior football advisor for the Minnesota Vikings.

Grigson is a certified strength and conditioning coach and before he began his NFL career, trained college prospects prior to the combine. He also assisted the Northwestern University speed and strength program in 2004. Grigson graduated from Northern Iowa with a bachelor's degree in 2002. He and his wife, Jennifer, have a daughter, Mia and two sons, Kaz and Reno.

## JOSH SCOBEY DIRECTOR, COLLEGE SCOUTING

COLLEGE: Kansas State
HOMETOWN: Oklahoma City, OK

**YEARS NFL/CARDINALS: 17/14** 



Former Cardinals running back Josh Scobey is in his 11th season in the team's scouting department and first as Director, College Scouting following his promotion in June, 2022. In his current role, Scobey is responsible for compiling evaluations of all collegiate players for the NFL Draft as well as managing the college scouting staff.

Scobey spent the past three years (2019-21) as the team's Western Regional Scout after being promoted in May, 2019. Prior to that, he worked five seasons (2014-18) as an area scout in the west after being elevated to that position in May, 2014. He previously worked with the Cardinals as a pro scout in 2013 and as a scouting assistant in 2012 after starting as an intern with Arizona in 2010.

A sixth-round pick (185th overall) of the Cardinals in the 2002 NFL Draft, Scobey played in 62 games over six seasons in the NFL. After spending the 2002 season on injured reserve with a thumb injury, he led the NFL in kickoff returns in 2003 with 73 for 1,684 yards and a TD. He was claimed off waivers by Seattle in 2005 and totaled 1,326 yards on 59 kickoffs and was named a captain in Super Bowl XL in his first season with the Seahawks.

He played in three games with the Buffalo Bills in 2007 before finishing his career by returning to the Seahawks for four games that same season.

For his career, Scobey had 189 kickoff returns for 4,160 yards (22.4-yard avg.), 27 carries for 89 yards and 19 receptions for 200 yards.

Scobey was a two-time All-Big 12 selection at Kansas State after a standout junior college career at Northeastern Oklahoma A&M. In two seasons at Kansas State, he set an all-time school record with 31 rushing TDs and ranked in the top 10 in program history with nine 100-yard rushing games, 1,981 rushing yards, and 186 points scored. He also set a single-season school record with 1,263 rushing yards on 240 carries as a senior in 2001.

He was an honorable mention All-American selection by USA Today at Del City High School in Oklahoma City, OK where he set a single-season rushing record with 1,819 yards and 21 TDs in 1997. Scobey graduated from Kansas State with a bachelor's degree in Social Science.

# GLEN FOX DIRECTOR, PRO PERSONNEL

**COLLEGE:** South Dakota State **HOMETOWN:** Cedar Rapids, IA

**YEARS NFL/CARDINALS: 10/10** 



Glen Fox is in his 10th season with the Cardinals and first as Director, Pro Personnel after he was promoted in June, 2022. He spent the past eight years (2014-21) as a Pro Scout after originally joining the Cardinals as a scouting assistant in 2013.

Fox came to the Cardinals after a playing career that featured stops in the UFL and AFL. Following a four-year collegiate career as a wide receiver at South Dakota State, he participated in rookie minicamp with the Packers in 2010. He then played in the Arena Football League with the Arizona Rattlers (2011) and Orlando Predators (2012) while also playing in the United Football League with the Omaha Nighthawks and Sacramento Mountain Lions (2011-12).

At South Dakota State, Fox finished his career third all-time in receptions and sixth all-time in receiving yards. He was a team captain as a senior and was a two-time All-Missouri Valley Conference performer during his junior and senior campaigns. After ranking second in receiving TDs (10), third in receptions per game (5.5) and fourth in receiving yards per game (66.0), Fox's 66 receptions as a junior were the fourth most in a season by a Jackrabbit player. During his senior season, Fox had 62 receptions for 787 yards and four TDs. He also played in three games as a member of the SDSU men's basketball team during the 2005-06 season.

A Cedar Rapids, IA native, Fox received his bachelor's degree in Business Economics in 2010. He and his wife, Lauren, reside in Gilbert, AZ.

## RYAN GOLD

### **ASSISTANT DIRECTOR, COLLEGE SCOUTING**

COLLEGE: Massachusetts
HOMETOWN: Westwood, MA

YEARS NFL/CARDINALS: 9/9



Ryan Gold is in his ninth season with the Cardinals and first as the Assistant Director, College Scouting following his promotion in June, 2022. He spent the past four seasons (2018-21) as a College Scouting Coordinator after he was elevated to that role in May, 2018.

He originally joined the Cardinals in June, 2014 and worked for three years as a scouting assistant before being promoted to a scout in May, 2017 where Gold assisted both the pro and college scouting departments for one year. In that position, Gold evaluated both current NFL players in addition to draft-eligible players nationally.

In Gold's current role, he assists with the day-to-day operation and organization of the college scouting department including evaluating all collegiate players for the NFL Draft, managing college player data and coordinating pre-draft events. He also serves as a liaison to the National Football Scouting service.

He came to Arizona after working for three seasons (2011-13) at

his alma mater, the University of Massachusetts, as the assistant offensive line coach. With the Minuteman Gold also assisted in recruiting, film breakdown, opponent scouting and helped with the program's transition to the FBS level. He began his coaching career at UMass for two seasons (2009-10) as an offensive undergraduate assistant.

While in college at UMass, Gold interned for two seasons with the New England Patriots in their marketing and operations department. Prior to college, Gold was the captain of his football and baseball teams at Westwood (MA) High School where he won back-to-back state championships in football.

Gold earned his bachelor's degree in Sport Management in 2011 from Massachusetts and earned his master's degree in Higher Education from UMass in 2014. He and his wife, Jennifer, and daughters, Ava and Gianna, reside in Scottsdale, AZ.

# TERRY MCDONOUGH SENIOR PERSONNEL EXECUTIVE

**COLLEGE:** Massachusetts **HOMETOWN:** Boston, MA

42

YEARS NFL/CARDINALS: 31/10



Terry McDonough is in his 31st year in the NFL and 10th with the Cardinals after joining the team in 2013. McDonough came to the Cardinals after spending 10 years with the Jacksonville Jaguars, including his last four seasons as the team's Director, Player Personnel.

McDonough spent five seasons (2014-18) as the team's Vice President, Player Personnel after one year as the team's Eastern Regional Scout prior to transitioning to his current role.

He joined the Jaguars in 2003 and was promoted to Director, Player Personnel in January, 2009 when he scouted the top collegiate players in the nation as well as the top free agent prospects.

A Boston, MA native, McDonough began his NFL scouting career as an intern with San Francisco in 1989, when the team went 14-2 en route to a Super Bowl XXIV title. Following his graduation from Massachusetts with a degree in Sports

Management, he was named player personnel director of the Barcelona Dragons of the World League in 1990. While with the Dragons (1990-92), McDonough handled a variety of personnel assignments, serving as the team's West Coast scout and helping each team prepare for the WFL draft. The 1991 Barcelona team finished with a 9-3 record and appeared in the World Bowl. The following season, the Dragons captured the European championship.

In 1992, McDonough was hired the Cleveland Browns as a Southeast area scout, and he moved to Baltimore with the franchise in 1996. With the Ravens, McDonough served as the Eastern college supervisor for three years under the direction of General Manager Ozzie Newsome. During McDonough's tenure with the Ravens, the team won Super Bowl XXXV.

He is the son of the late Will McDonough, the long-time sports reporter and columnist for The Boston Globe who also worked at CBS Sports and NBC Sports. He is also the brother of Sean



McDonough, a play-by-play announcer on ESPN and the former voice of Monday Night Football as well as Ryan McDonough, the former general manager of the Phoenix Suns.

McDonough and his wife, Lynette have three children, daughter, Caroline, and sons, Patrick and Brendan. Patrick currently works in the scouting department of the Baltimore Ravens and Brendan was a 2019 second-round selection of the Vancouver Whitecaps in Major League Soccer after starring collegiately at Georgetown.

# JOHN MANCINI NATIONAL SCOUT

**COLLEGE:** SUNY-Plattsburgh **HOMETOWN:** Long Island, NY

YEARS NFL/CARDINALS: 28/10



John Mancini is in his 10th season with the Cardinals and first as a National Scout following his promotion in June, 2022. In his new role, Mancini helps to compile evaluations of college players across the county for the NFL Draft.

Mancini worked as the team's Midwestern Regional Scout in 2021 following eight seasons (2013-20) as an area scout in the Midwest after joining Arizona's scouting department in May, 2013. Now in his 28th year in the NFL, Mancini previously spent 18 seasons with the Rams, including the final 16 years in the team's personnel department.

Following the 2021 NFL Draft, Mancini was the recipient of the team's inaugural "Rod Graves College Scouting Award," created in honor of the former Cardinals GM and given to the team's top

scout based off of three years of analytics and draft grade accuracy.

Mancini spent 10 years as a college scout with the Rams before serving as Director of College Scouting from 2009-12. He joined the Rams in their inaugural season in St. Louis in 1995, beginning his career in the ticket office before moving into merchandise and then as a scouting assistant in 1997. During his Rams tenure, Mancini worked on both pro and college sides of player personnel.

A Long Island, NY native, Mancini is a graduate of the State University of New York at Plattsburgh with a degree in Business Management. Mancini and his wife, Theresa, have a son, Dominic, and daughters, Avarie and Brooklyn.

# ZAC CANTY CENTRAL REGIONAL SCOUT

COLLEGE: Cornell
HOMETOWN: Naperville, IL

YEARS NFL/CARDINALS: 13/11



Zac Canty is in his 11th season with the Cardinals and first as the team's Central Regional Scout after he was promoted in June, 2022. His primary area of responsibility is cross checking player evaluations in the central region of the country.

Canty originally joined the team's scouting department in May, 2012 as the team's representative with the National Football Scouting service after spending two seasons (2010-11) with Chicago as a pro personnel assistant. He was promoted to an area scout in May, 2014 with the responsibility of scouting the Northeast region of the country and has spent the past eight years in that role.

He began his scouting career with the Bears in 2010, assisting both the pro and college scouting departments. In his first season, the Bears won the NFC North and reached the NFC Championship game.

Canty played wide receiver at Cornell University (2005-08) and was a three-year starter for the Big Red where he finished his career with 141 receptions for 1,442 yards and seven TDs. Canty had his best season as a senior when he collected a career-high 51 receptions for 496 yards and a TD.

He helped Naperville North (IL) High School to a league title and a 10-1 record as a senior after earning Sun News Player of the Year honors following his junior season. He was also named honorable mention All-State from the Chicago Tribune as a junior.

Canty graduated from Cornell in the spring of 2009 with a BS in Applied Economics and Management. He and his wife, Alexis, live in St. Louis with their son, Brooks and daughter, Ellie.



# CHRIS CULMER WESTERN REGIONAL SCOUT

**COLLEGE:** Washington State **HOMETOWN:** West Richland, WA

**YEARS NFL/CARDINALS: 23/14** 



Chris Culmer is in his 23rd season in the NFL and 14th with the Cardinals after originally joining the team in June, 2009. His primary area of responsibility with the Cardinals is cross checking player evaluations for the western region of the country.

He spent five years as an area scout (2009-13), worked as a regional scout for five seasons (2014-18) and served as Director, College Scouting before transitioning to his current role.

Prior to coming to Arizona, Culmer spent nine seasons with Seattle (2000-08), first as a scouting assistant and then as a Pro Scout. While in Seattle, the Seahawks went to the playoffs five times, including four consecutive NFC West Division titles and appeared in Super Bowl XL. As a Pro Scout, Culmer was

responsible for the advance scouting of Seahawks opponents while also evaluating players in all professional leagues. In addition, Culmer assisted in evaluating and ranking the nation's top collegiate prospects for the draft.

A West Richland, WA native, Culmer received his bachelor's degree in Business Administration from Washington State University in 1998 and earned a master's degree in Sport Management from the University of Massachusetts in 2000.

Culmer and his wife, Kristina, reside in Chandler, AZ with their son, Mason, and daughter, Mackenzie.

# LUKE PALKO EASTERN REGIONAL SCOUT

**COLLEGE:** Saint Francis (PA) **HOMETOWN:** Imperial, PA

**YEARS NFL/CARDINALS: 16/14** 



Luke Palko is in his 14th season with Arizona and 16th in the NFL after joining the Cardinals scouting department in June, 2009. He was promoted to Eastern Regional Scout in May, 2014 after working the previous five seasons (2009-13) as an area scout in the Central and Southeast regions of the country. In his current role, Palko is responsible for cross checking player evaluations for the Eastern region of the country.

Brother of former Cardinals, Steelers and Chiefs quarterback Tyler Palko, Luke came to the Cardinals after interning with the Pittsburgh Steelers player personnel department for two seasons (2007-08).

An Imperial, PA native, Palko was a wide receiver at Saint Francis (PA) where he finished his collegiate career as the second leading receiver in school and conference history with 225 receptions for 2,020 yards and 18 TDs. He set the school's single-season record with 85 receptions for 812 yards and seven TDs as a junior in 2005. He also served as the team's punter as a junior and senior.

The West Allegheny High School graduate became just the thirdstudent athlete in Saint Francis history to earn ESPN the Magazine First-Team Academic All-American honors in 2005. He was also named the Northeast Conference's Football ScholarAthlete of the Year in 2006 and earned a spot on the Division I-AA Athletic Director's Association Academic All-Star Team and the conference academic honor roll twice. In addition, Palko was one of 17 collegiate football players selected as a 2006 National Football Foundation & College Hall of Fame National Scholar-Athlete. As part of the honor, Palko was awarded an \$18,000 post-graduate scholarship and was also a finalist for the William V. Campbell trophy.

Palko's father, Bob, has coached high school and college football for over 30 years and this past February, he was named the 2021 Don Shula NFL High School Coach of the Year. Bob coaches at Mount Lebanon High School and last season led the Blue Devils to their first ever state championship while also being named the Pennsylvania Football Writers Coach of the Year. In his career, he has compiled nine W.P.I.A.L. championships, the class AAA state title in 2001 and was named the Pittsburgh Post-Gazette's High School Coach of the Year in 2012.

Palko graduated from Saint Francis with a bachelor's degree in Accounting in 2007 and resides in Pittsburgh, PA with his wife, Megan and sons, Otto and Arlo.

## ALFONZA KNIGHT AREA SCOUT

**COLLEGE:** Sewanee University HOMETOWN: Nashville, TN

YEARS NFL/CARDINALS: 9/9



Alfonza Knight is in his ninth season with the Cardinals and fifth as the team's scout in the Southeast region of the country.

He joined the team's scouting department in June, 2014. After working as a scouting assistant for three years, Knight was promoted in May, 2017 to the Cardinals representative with the National Football Scouting service before being elevated to his current position in May, 2018

Knight began his career as an intern with the equipment staff of the Tennessee Titans in 2012 before working for two years with the Senior Bowl (2013-14) where he helped create the preseason watch list of college seniors and evaluated potential invitees to the annual college all-star game in Mobile, AL. He played safety collegiately at Sewanee: The University of the South, where he was a two-time first-team All-Southern Collegiate Athletic Conference selection (2010-11), including as a senior in 2011 where he 68 tackles, two sacks and two INTs. As a junior in 2010, he finished the season ranked second in the SCAC in tackles per game (10.1) and tackles (101) while also collecting four tackles for loss, three passes defensed and two INTs. Knight was also a second-team All-SCAC selection in 2009.

Knight graduated with a bachelor's degree in Anthropology in 2012. He and his girlfriend, Yarenis and two kids, Nazir and Nuraiya, live in Nashville, TN.

## KEEGAN LEYRER AREA SCOUT

**COLLEGE:** Tennessee **HOMETOWN:** Nashville, TN

**YEARS NFL/CARDINALS: 7/4** 



Keegan Leyrer is in his seventh season in the NFL and fourth season with the Cardinals scouting department as an area scout after joining the team in May, 2019. His primary area of responsibility with the Cardinals is scouting the Western region of the country.

He joined the Cardinals from Cleveland where he spent three

seasons in the Browns scouting department, including one season (2017) as a college scouting assistant and two seasons as a scouting assistant (2015-16).

Leyrer graduated from the University of Tennessee with a bachelor's degree in Business Marketing in 2015. While working on his degree, he served as a student recruiting assistant with the football team.

## ALEX **VALLES**

### **AREA SCOUT**

**COLLEGE:** Georgetown

**HOMETOWN:** Danvers, MA

**YEARS NFL/CARDINALS: 2/2** 



Alex Valles enters his second season with the Cardinals and first as an area scout after being promoted in June, 2022. His primary area of responsibility with the Cardinals is scouting the Northeast region of the country.

Valles originally joined the team in June, 2021 as a scouting assistant. Prior to coming to the Cardinals, he spent two seasons with Wake Forest as a recruiting intern and then a defensive recruiting/player personnel assistant. Valles worked the 2019 season as a wide receivers coach with Endicott College and worked as a volunteer recruiting assistant with Boston College at the same time.

He played football collegiately at Georgetown, rushing for 776 yards and five TDs on 193 carries and caught 41 passes for 205 yards in 37 career games. As a junior, Valles led the team with 462 rushing yards and three TDs. He was also selected to the Patriot League Academic Honor Roll as a freshman and sophomore.

Valles graduated from Georgetown with a bachelor's degree in Psychology in 2018 and earned a master's degree in Sports Administration from Boston College in 2020.

# DARIUS VINNETT AREA SCOUT

COLLEGE: Arkansas

**HOMETOWN:** St. Rose, LA

**YEARS NFL/CARDINALS: 12/10** 



Darius Vinnett is in his 10th season with the Cardinals after joining the team's scouting department in May, 2013. He started with Arizona as a scouting assistant and spent three years (2014-16) as the Cardinals representative with the National Football Scouting service before being promoted to an area scout in May, 2017. He is currently responsible for scouting the near East region of the country.

Vinnett played 22 games at cornerback during his career at the University of Arkansas and helped the Razorbacks win the 2006 SEC West title and play in the Capital One Bowl. Prior to playing at Arkansas, Vinnett played two seasons at West Hill College (CA) earning All-Valley Conference in each season. As a sophomore, he had 56 tackles, one interception and 15 passes defensed. He also honored in 2002 as a Junior College Academic All-American.

Following college, Vinnett signed with the St. Louis Rams as an undrafted rookie free agent in 2007 and played in eight games and had 13 tackles as a rookie before spending time on the Rams and Falcons practice squads in 2008. He also spent part of the 2009 offseason with the Falcons.

Vinnett played with the Florida Tuskers (2009-10) of the United Football League before they became the Virginia Destroyers (2011-12), appearing in all three league title games and winning the UFL Championship in 2011.

Vinnett graduated with a bachelor's degree in Sociology in 2006.

# ANDREW CASKIN PRO SCOUT

**COLLEGE:** William & Mary **HOMETOWN:** Rockville, MD

**YEARS NFL/CARDINALS: 4/4** 



Andrew Caskin enters his fourth season with the Cardinals and second as a Pro Scout following his promotion in February, 2021. He originally joined the team in May, 2019 as a scouting assistant and spent two years (2019-20) in that role.

Caskin attended William & Mary where he was a three-time all-conference tight end and a semifinalist for the 2017 Campbell Trophy given to the college football player with the best combination of academics, community service and on field performance. He served as a team captain as a senior and totaled 86 receptions for 868 yards and seven touchdowns in 43 career games.

Following his collegiate playing career, Caskin participated in rookie minicamp with the Cardinals in 2018 and was later drafted by the Atlanta Legends of the Alliance of American Football.

A Rockville, MD native, Caskin graduated with a degree in Marketing in January, 2019 and worked for Carpe Datum LCC as a marketing intern from 2018-19.

## ZACH DEVLINAREA SCOUT

**COLLEGE:** Bryant

**HOMETOWN:** Mount Sinai, NY

YEARS NFL/CARDINALS: 6/6



Zach Devlin enters his sixth season with the Cardinals and second as an area scout after getting promoted in May, 2021. His primary area of responsibility with the Cardinals is scouting the Midwest region of the country.

Devlin originally joined the team's scouting department in June, 2017. After working as a scouting assistant in 2017, he was promoted in May, 2018 and spent the past three years (2018-20) as the Cardinals representative with the National Football Scouting service.

He played collegiately at Bryant University where he served as a long snapper for the Bulldogs. Due to injury, he spent the 2014 season as a student-coach, part-time equipment manager and film assistant. In that role, Devlin contributed to the weekly

game plan and scouted opponents' defensive personnel.

His father, Mike, played seven seasons (1993-99) in the NFL, including his final four years in Arizona, where he began his coaching career as an offensive quality control (2000) and assistant offensive line (2001-03) coach with the Cardinals. He is currently the assistant offensive line coach with the Baltimore Ravens. Devlin's grandfather, John, coached linebackers for the Houston Oilers from 1984-85.

Devlin graduated from Bryant with a bachelor's degree in Business Administration Management in 2017.

## CHAD JENKINS SCOUT

**COLLEGE:** Alabama State **HOMETOWN:** New Orleans, LA

YEARS NFL/CARDINALS: 5/5



Chad Jenkins enters his fifth season with the Cardinals scouting department and second as the team's representative with the National Football Scouting service following his promotion in May, 2021. He originally joined the Cardinals in June, 2018 as a scouting assistant and spent three years (2018-20) in that role.

Prior to joining the Cardinals, he spent one season (2017) with Tennessee State as a quality control/tight ends coach. Jenkins earned a bachelor's degree in Business Management from Alabama State University, a master's degree in Sports and Fitness Management from Troy University and a master's degree in Liberal Arts from Tulane University.

Jenkins remained at Alabama State following graduation to serve

as an offensive quality control coach for the Hornets (2009-11) and also spent training camp in 2010 with the Jacksonville Jaguars as an operations intern. For the next five years, Jenkins held various titles at Tulane including defensive/special teams quality control (2011), offensive graduate assistant/running backs and tight ends coach (2012), defensive line and linebackers coach/special teams graduate assistant (2012-15) and assistant director of player personnel (2015).

He also served as an assistant football coach and taught history at St. Augustine High School in his hometown of New Orleans,

## EVAN LODDER SPORTS SCIENCE COORDINATOR

COLLEGE: West Virginia
HOMETOWN: Riverdale, NJ

**YEARS NFL/CARDINALS: 5/5** 



Evan Lodder is in his fifth year as the Cardinals sports science coordinator after joining the team in February, 2018. He came to the Cardinals after spending three years (2015-17) at Mississippi State, including his final two years as a graduate assistant with the Bulldogs strength and conditioning staff.

Lodder started at Mississippi State in 2015 as an intern working with the school's football, track and field and tennis teams prior to serving as a graduate assistant with the same teams from 2016-17.

Prior to Mississippi State, Lodder interned at the West Virginia

University Human Performance Lab and at Pro Performance RX in Morgantown, WV. He worked with athletes at all levels to design and implement strength, speed, flexibility and conditioning programs.

Lodder graduated from West Virginia with a bachelor's degree in Exercise Physiology in 2013 and earned his Master's degree in Food Science, Nutrition and Health Promotion from Mississippi State in 2017. He is accredited as a Certified Strength and Conditioning Specialist (CSCS) and a Strength and Conditioning Coach Certified (SCCC).

# TOM REED HEAD ATHLETIC TRAINER

**COLLEGE:** Kentucky **HOMETOWN:** Louisville, KY

**YEARS NFL/CARDINALS: 24/15** 



Tom Reed is in his 24th year in the NFL and 15th season as the Cardinals head athletic trainer after being hired to the position in June, 2008. Reed came to the Cardinals after working nine seasons (1999-2007) as an assistant athletic trainer with the Atlanta Falcons.

Over the past two years (2020-21), Reed took on the additional duty of leading the team's efforts in dealing with the COVID-19 pandemic while serving as the Infection Control Officer.

Born in Madison, WI and raised in Louisville, KY, Reed began his full-time athletic training career as an assistant athletic trainer at Miami (OH) University from 1996-99 working with football, men's basketball, soccer, and track and field before joining the Falcons for the 1999 season.

Reed played football at the University of Louisville (1988-89) before transferring to the University of Kentucky where he finished his degree in Exercise Science and Kinesiology in 1994. He did post-baccalaureate work in facilities management while working as a rehabilitation coordinator with the football team during his time at Kentucky. While studying Exercise Physiology in graduate school at Miami (OH) in 1995-96, Reed also served as a rehabilitation and therapeutic modalities instructor at Miami's

athletic training curriculum program.

The 52-year old Reed completed summer internships with the Falcons in 1994 and 1995 and was a Professional Football Athletic Trainers Society (PFATS) scholarship winner in 1994. Reed was also the recipient of the 1997 American Red Cross CPR "Lifesaver of the Year" award and the 2015 Arizona Athletic Trainer's Association's Presidents Award Winner. He is an active member of the Professional Football Athletic Trainer's Society (PFATS) and is on the PFATS Executive Committee as the NFC Head Athletic Trainer representative.

He is also an active member of the National Athletic Trainer's Association (NATA) and the Arizona Athletic Trainer's Association (AzATA). Reed also currently sits on the Arizona Interscholastic Association's (AIA) Sports Medicine Advisory Committee and is a founding board member of the Arizona Athletic Trainers Initiative Fund.

Reed and his wife, Nicole, reside in Tempe, AZ with their sons, Jackson and Jameson.

## JEFF SCHWIMMER EQUIPMENT MANAGER

**COLLEGE: IUPUI** 

**HOMETOWN:** Speedway, IN

**YEARS NFL/CARDINALS: 11/10** 



Jeff Schwimmer is in his 10th season with the Cardinals equipment department and his first year as the team's equipment manager after being promoted in April, 2022. He spent the previous nine years as an assistant after joining the Cardinals in 2013.

His responsibilities include the purchase and maintenance of all team equipment and sideline apparel, outfitting players, coaches, and other football staff for practices and games. Schwimmer also coordinates the transport of all team gear for training camp, home and away games.

Prior to working with the Cardinals, Schwimmer spent six seasons with the Indianapolis Colts, including working as the assistant to head coach Chuck Pagano in 2012. He also spent five years as an intern in the Colts equipment department.

Schwimmer was born in Speedway, IN and attended Indiana University-Purdue University Indianapolis (IUPUI). He and his wife, Alicia, have two children—sons Maxwell and Paxton and live in Gilbert, AZ.

## JEFF WALLO VIDEO DIRECTOR

**COLLEGE:** Ohio State

**HOMETOWN:** Youngstown, OH

**YEARS NFL/CARDINALS: 21/11** 



Jeff Wallo is in his 11th season with the Cardinals and sixth as video director after being promoted in January, 2017. He originally joined the Cardinals as the team's assistant video director in 2012 and served in that role for five seasons.

Prior to joining the Cardinals, Wallo served as the video coordinator at the University of Pittsburgh for two seasons (2009-10). He got his start in the NFL with the Cleveland Browns, first as an intern and then as a video assistant in 2000. Wallo then worked as the assistant video director for the Browns

from 2001-09.

A Youngstown, OH native, Wallo started his video career at his alma mater, Ohio State, as a student assistant for two seasons prior to receiving a bachelor's degree in Education in 1998.

Wallo and his wife, Rashel, have a son, Jackson, and a daughter Brooklyn.

### BILL BIDWILL TO BE INDUCTED INTO CARDINALS RING OF HONOR

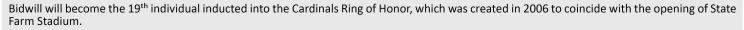
The Cardinals will induct former owner **Bill Bidwill** into the team's Ring of Honor during a ceremony that will take place at halftime of the team's regular season opener against the Kansas City Chiefs on September 11.

Bidwill, who passed away in October of 2019 at the age of 88, had a life-long association with the Cardinals which spanned eight decades. After his father, Hall of Fame owner Charles W. Bidwill, Sr. purchased the team, Bill worked as a ball boy when he was a child. Upon graduating from Georgetown University and serving proudly in the United States Navy, Bidwill took on a full-time role with the Cardinals in 1960.

While well-known for his understated nature and a preference for staying out of the spotlight, "Mr. B" was recognized often for his contributions and accomplishments as Cardinals owner. In 2017, he was enshrined in the Arizona Sports Hall of Fame which honors those who have made significant contributions to the state's athletics community. In 2010, Bidwill was inducted into the Sports Faith Hall of Fame in Lake Forest, IL. At its December 2010 commencement exercises, Northern Arizona University awarded Bidwill an honorary doctor of humane letters degree for "his contributions to the university, his community and his profession."

During his time as owner, Bidwill was also at the forefront of diversity in employment practices, which was evidenced by the hiring of the NFL's first African American female executive (Adele Harris), first African female executive (Adele Harris), first

ican contract negotiator (Bob Wallace) and first African American head coach/GM tandem (Dennis Green and Rod Graves). In 2015, the team established the Bill Bidwill Coaching Fellowship to increase diversity and provide opportunities to gain NFL coaching experience. At the 2010 annual NFL Combine in Indianapolis, Bidwill was honored with the Paul "Tank" Younger Award from the Fritz Pollard Alliance, whose purpose is to promote diversity and equality of job opportunity in the NFL.





#### **CARDINALS RING OF HONOR MEMBERS**

Criticality	LO MINO OF HONOR WILLIAMS	
<u>Member</u>	<u>Position</u>	Year Inducted
Charles W. Bidwill, Sr.	Owner	2006
Jimmy Conzelman	Coach	2006
Dan Dierdorf	Tackle	2006
John "Paddy" Driscoll	Halfback	2006
Marshall Goldberg	Halfback/Defensive Back	2006
WR Roy Green	Wide Receiver	2016
Jim Hart	Quarterback	2017
Dick "Night Train" Lane	Defensive Back	2006
Ollie Matson	Halfback	2006
Ernie Nevers	Halfback	2006
Carson Palmer	Quarterback	2019
Pat Tillman	Safety	2006
Charley Trippi	Halfback	2006
Kurt Warner	Quarterback	2014
Roger Wehrli	Cornerback	2007
Aeneas Williams	Cornerback	2008
Adrian Wilson	Safety	2015
Larry Wilson	Safety	2006

### **FRONT OFFICE**





Charlie Adkins Manager, Football Analytics and Research



Melissa Anderson Senior Manager, Alumni Benefits



Joe Andruzzi Football Analytics Assistant



Orlando Avila
Director, Marketing and
Broadcast Services



Angie Baker Director, Cardinals Cheerleaders



Tim Beach Senior Director, Game Entertainment and Special Events



Cari Belanger-Maas Senior Director, Premium Services and Guest Relations



Carol Benjamin Payroll and Benefits Manager



Big Red Team Mascot



Ethan Bjorkman Dishwasher



Steve Bomar Vice President, Ticketing



Andrew Buettner Manager, Business Development



Chad Burns Creative Illustrator



Paul Calvisi Reporter/Host, Broadcasting



Ron Campbell Vice President, Ticket Sales



Rolando Cantu Manager, International Business Ventures



Mike Chavez
Director, Creative Services



Rebecca Childress Coordinator, People Operations



Graysen Choy Manager, Content Production



Bill Clark Senior Director, Consumer Insights



Pat Coleman Asst. Equipment Manager



Scott Coleman Vice President, Partner Service and Activation



Chad Cook Assistant Athletic Trainer



Andre Croskey Culinary Assistant



Mark Dalton Senior Vice President, Media Relations



Tim DeLaney Vice President, Digital Content and Creative



Tyler Derbes Account Executive, Ticket Sales



Ashley Dodd Account Executive, Group Sales



Kyle Dorony Videographer/Editor



Thedra Dunbar Senior Accountant



Michael Duran Training Facility Security Manager



Brennan Earl Coordinator, Partner Service and Activation



Caitlyn Epes Team Photographer



Nick Erikson Coordinator, Fan Development and Loyalty



Eugene Fedorinov Senior Manager, Finance Database & Budget Analysis



Mark Feller Vice President, Technology



Brett Fischer
Physical Therapist
Consultant



Andrew Ford Scouting Assistant



Patrick Foster Vice President, Security



Miguel Garcia Dishwasher



Derek Garris
Director of Rehabilitation/
Physical Therapist



Melissa Gaspard Executive Assistant/Paralegal



Tina Givens
Director, People
Operations



Heather Goldade Systems Developer



Isaac Goold Ticket Services Representative



Craig Grialou Digital Content Coordinator



Alexandra Grossano Nutrition Assistant



Cassidy Hammel Loft Services Coordinator

### **FRONT OFFICE**





Christine Harms
Senior Director,
Finance



Ryan Harris Account Executive, Ticket Sales



Tiffany Hayden Manager, Accounts Payable



Mike Helm Senior Manager, Media Relations



Luis Hernandez Spanish Radio Play-by-Play Announcer



Jeff Herndon Assistant Athletic Trainer



hristine Himmelwright Director, Financial Planning & Analysis



Taylor Homes Coordinator, Partner Service and Activation



Sam Hough Producer/Editor



Mike laquinta Vice President, Business Development



Sergio Jacobo Director, Facility Operations



Kristi Johnson Director, Security



Logan Johnson Account Executive, Ticket Sales



Tim Johnston Lead Turf Manager



Adam Jones Lead Turf Manager



Jocelyn Jones Media Relations Assistant



David Koeninger General Counsel



Teresa Le Stadium Technology Coordinator



Greg Lee Chief Financial Officer



Nathan Lee Stadium Support Technician



Jeremy Leslie Ticket Service Representative



Andy Levy Director, Turf



Marcus Lukes Assistant Equipment Manager



Isaiah Luna Even Ticketing Supervisor



Porter



Senior Vice President, Marketing



Josh Marriner Director, Player Engagement



Shaun Mayo Chief People Officer



Quentin McCorvey Social Media Specialist



Chris Melvin Senior Director, Media Relations



Shelby Meyer Video Assistant



Marie Miller Administrative Assistant/ Receptionist



Kylie Miniefield Coordinator, Community Relations



John Misch Senior Manager, Business Development



Spencer Missioreck Football Video Coordinator



Dawn Miyabara Ticket Services Representative



Taylor Mogel-Simpson Manager, Nutrition Services/ Corporate Dietitian



Matthew Montes Manager, Football Technology



Estelle Moreno Administrative Assistant



Shannon Morrisette
Cybersecurity and
Network Manager



Kirk Muranaka Assistant Equipment Manager



Brittany Neuheisel Assistant to the President



Erin Nimeyer Account Executive, Group Sales



Dano Norceide Assistant Athletic Trainer/ Physical Therapist



Craig Norgren
Assistant Video
Director



Senior Server Manager



Dan O'Brien Manager, Football Operations



Stadium Network Administrator

### **FRONT OFFICE**





Jim Omohundro Senior Manager/Producer, Broadcasting



Jeff Orenstein Account Executive, Ticket Sales



Jacob Ortiz Producer, Broadcast and Digital Content



Kevin Parrish Jr. Digital Coordinator, Staff Writer



Dave Pasch Radio Play-by-Play Announcer



Kara Primack Director, Flnance Database Development & Analytics



Lacey Probst
Director,
Stadium Operations



Troy Randal Performance Chef



Horace Raymond Director, Community Relations



Emilee Reese Assistant Controller



Ryan Reynoso Account Executive, Ticket Sales



Nathaniel Richards Team Chef



Adam Richman Community Relations/ Alumni Program Coordinator



Javier Rodriguez Manager, International Marketing



Steve Ryan Senior Vice President, Business Development



Stephanie Samuel Coordinator, Marketing Communications



Jeffrey Sanders Manager, Corporate Communications



MacKenzie Sanford Box Office Coordinator



Todd Santino Manager, Business Development



Matthew Schaper Manager, Ticket Sales



Parker Shulman Coordinator, Partner Service and Activation



Jose Silva Maintenance Technician



Anthony Sinnot Dai: CRM Analyst Te



Daisang Sisor Team Chef



Patrick Smith Coordinator, Digital Platforms



Michelle Speer Manager, Partner Service and Activation



Katelyn Stys Coordinator, Business Development



Imani Suber Media Relations Coordinator



Dani Sureck Reporter/Producer



Carter Tamblyn Director, Football Systems



Marlon Thomas Account Executive, Ticket Sales



Darren Urban Director, Editorial Content/Senior Writer



Kali Urbina Coordinator, Stadium Operations



Heber Valenzuela Account Executive, Ticket Sales



Noah Valles Prep Cook



Elizabeth Vernon Premium Services Coordinator



Fred Wallace Assistant Turf Manager



Etta Washington Manager, Talent Acquisition



Paula Weber Senior Accounts Receivable Coordinator



Tara Weston Lead Team Chef



Marcus White Manager, Premium and Guest Services



Ron Wolfley Radio Play-by-Play Analyst



Ticketing Manager,
Special Events



Elizabeth Yeast
Director, Partner Service &
Activation



# ZACH ALLEN 94 | DEFENSIVE LINEMAN | 6-5 | 285

**COLLEGE:** Boston College

**HOW ACQUIRED: D3-19** 

**YEARS NFL/CARDINALS: 4/4** 

**HOMETOWN:** New Canaan, CT

**DOB:** August 20, 1997



### **NOTECARDS**

- Selected by the Cardinals in the third round (65th overall) of the 2019 NFL Draft, Allen totaled 91 tackles, 11 tackles for loss, 6.0 sacks, 23 QB hits and seven passes defensed in 32 games (22 starts) during his first three seasons.
- Posted a career year in 2021, appearing in 15 games (14 starts) and establishing career bests in tackles (48), solo tackles (30), sacks (4.0), QB hits (14), passes defensed (4) and fumble recoveries (3). His three fumble recoveries tied for the lead among all NFL defenders last season.
- Scored his first career TD in Week 18 vs. Seattle last season, recovering a Russell Wilson fumble and returning it 16 yards for a TD on the second play from scrimmage.

### **PRO CAREER:**

Selected by the Cardinals in the third round (65th overall) of the 2019 NFL Draft, Allen appeared in 32 games (22 starts) during his first three seasons.

**2021:** Saw action in 15 games (14 starts) and set career-best marks in tackles (48), solo tackles (30), sacks (4.0), QB hits (14) and passes defensed (4); also recorded his first career INT and registered a career-high three fumble recoveries, one of which he returned for a TD ... started at DT for a defense that held the NFL's two-time leading rusher Derrick Henry to 58 yards on 17 attempts (3.4 avg.) @ Ten (9/12) ... registered two tackles (both solo) and a fumble recovery on the final play from scrimmage @ Jax (9/26) ... recorded five tackles (four solo), 1.0 sack, two tackles for loss and one QB hit including a fourth down stop in the fourth quarter to force a 49ers turnover on downs vs. SF (10/10) ... in his return from the Reserve/COVID-19 list, registered six tackles (two solo), 1.0 sack and one QB hit including a goal line stand on third down late in the fourth quarter vs. GB (10/28) ... tallied five tackles (four solo) with one tackle for loss, one QB hit and added a fumble recovery vs. Car (11/14) ... registered five tackles (three solo), one QB hit and one pass defensed for a defense that held the Seahawks to just 13 points @ Sea (11/21) ... tallied four tackles, 1.0 sack, one INT and one pass defensed @ Chi (12/5); his INT led to a Cardinals TD on the ensuing offensive possession ... registered four tackles (three solo), 1.0 sack, one tackle for loss and two QB hits vs. LAR (12/13) ... recorded three tackles (two solo), two QB hits and recovered a Russell Wilson fumble returning it 16 yards for the first score of the game and his first career TD vs. Sea (1/9/22) ... made four tackles (one solo) in his playoff debut @ LÁR (1/17/22).

### **COLLEGE:**

Appeared in 50 games in four seasons and totaled 199 tackles, 40.5 tackles for loss, 18.5 sacks, 16 passes defensed, four fumble recoveries, two INTs and two blocked kicks ... over his final two seasons, had 161 tackles, 30.5 tackles for loss, 12.5 sacks, 12 passes defensed, two INTs and two fumble recoveries ... started

all 12 games he played and totaled 61 tackles, a career-high 6.5 sacks, 15 tackles for loss, an INT and a career-high eight passes defensed as a senior in 2018 ... earned All-ACC second-team, Pro Football Focus second-team All-America and New England Football Writers All-New England Team honors ... started 13 games, led BC with 6.0 sacks, ranked 10th in school single-season history with 15.5 tackles for loss and finished the year as one of two defensive linemen with 100+ tackles nationally during his junior season in 2017 ... recipient of the 79th annual George 'Bulger' Lowe Award (New England's Heisman Trophy and one of America's oldest college football awards) and was an All-ACC honorable mention selection ... had 36 tackles, 10 tackles for loss, 6.0 sacks, four pass breakups, three QB hurries and two fumble recoveries in 13 games (one start) as a sophomore in 2016 ... played all 12 games as a freshman in 2015.

#### **PERSONAL:**

Named the 2014 Connecticut Gatorade Player of the Year as a senior at New Canaan (CT) High School ... earned the NFF National High School Scholar-Athlete Award for the Northeast Region ... a three-year starter for the Rams, winning two state titles in 2013-14 ... named a captain as a senior ... set the school record for career sacks with 33.0, the single-season record with 13.5 in 2014 and tied the single-game record with 4.0 on Thanksgiving in 2014 ... named New Haven Register's Player of the Year, CHSCA Player of the Year and MSG Connecticut Varsity Player of the Year ... member of the Walter Camp All-Connecticut High School Team and was a finalist for Player of the Year ... member of the USA Today All-USA Connecticut team ... had 102 tackles, 18 tackles for loss, two INTs, seven forced fumbles, one fumble recovery, 12 passes defensed and scored one defensive TD in his senior season ... added three TD receptions as a TE with seven catches for 75 yards ... also played basketball, earning All-FCIAC honorable mention ... National Football Foundation Scholar-Athlete, member of the National Honor Society and four-year high honor roll student ... Finance major in the Carroll School of Management and was the recipient of the Cecilia B. and Richard J. Canning Athletic Scholarship

						- 1	<b>ALLI</b>	EN C	ARI	EER :	STA	TS								
			- 1				TA	CKLES				1	INTERC	EPTIC	ONS			FUM	IBLES	
DATE	TEAM	GP	GS	TK	S	Α	TFL	YDS	SK	YDS	QBH	NO	YDS	LG	TD	PD	FF	FR	TD	YDS
2019	Cardinals	4	1	8	7	1	1	5	0.0	0.0	3	0	0	0	0	0	0	0	0	0
2020	Cardinals	13	7	35	20	15	5	23	2.0	18.0	6	0	0	0	0	3	0	0	0	0
2021	Cardinals	15	14	48	30	18	5	27	4.0	16.0	14	1	25	25	0	4	0	3	1	26
NFL TO	OTALS	32	22	91	57	34	11	55	6.0	34.0	23	1	25	25	0	7	0	3	1	26

						AL	LEN	I PO	STS	EAS	ON S	STAT	S							
			- 1				TA	ACKLES				I	INTERC	EPTIC	NS					
DATE	TEAM	GP	GS	TK	S	Α	TFL	YDS	SK	YDS	QBH	NO	YDS	LG	TD	PD	FF	FR	TD	YDS
2021	Cardinals	1	1	4	1	3	0	0	0.0	0.0	0	0	0	0	0	0	0	0	0	0
NFL TO	OTALS	1	1	4	1	3	0	0	0.0	0.0	0	0	0	0	0	0	0	0	0	0

#### SINGLE-GAME HIGHS: DEFENSIVE

Total Tackles 11 vs. Philadelphia Eagles, Dec 20, 2020
Solo Tackles 6 vs. Philadelphia Eagles, Dec 20, 2020
Sacks 1.0 vs. Los Angeles Rams, Dec 13, 2021

...5 more at 1.0.

Passes Defensed 1 at Dallas Cowboys, Jan 02, 2022

...6 more at 1.

Fumble Recoveries 1 vs. Seattle Seahawks, Jan 09, 2022

...2 more at 1.

**Tackles For Loss** 

Interceptions
Interception Long Return
Longest Opponent⊠s Fumble

Return

2 vs. San Francisco 49ers, Oct 10,

2021

1 at Chicago Bears, Dec 05, 2021 25 at Chicago Bears, Dec 05, 2021 16 vs. Seattle Seahawks, Jan 09,

2022

### SINGLE-GAME HIGHS - POSTSEASON: DEFENSIVE

Total Tackles 4 at Los Angeles Rams, Jan 17, 2022 Solo Tackles 1 at Los Angeles Rams, Jan 17, 2022

### CARDINALS RETURN TO MEXICO CITY TO FACE 49ERS IN 2022

In May, it was announced that the Cardinals will play the San Francisco 49ers at Estadio Azteca in Mexico City on ESPN's Monday Night Football in a Week 11 matchup on Monday, November 21 at 6:15 PM (Arizona time).

This will be a rematch of the 2005 Cardinals-49ers game at Estadio Azteca which was the NFL's first regular season game held outside the United States. The Cards earned a 31-14 win over the 49ers in that game in front of a then-record crowd of 103,467.

The Cardinals have a long history with international games and have participated in many global "firsts" for the league:

- The franchise played in the first NFL regular season game held outside the United States when they defeated the San Francisco 49ers 31-14 at Estadio Azteca in Mexico City on October 2, 2005.
- The team also played the first NFL game outside of North America on August 16, 1976 against the San Diego Chargers in Tokyo's Korakuen Stadium. The Cardinals won, 20-10.
- The first American football contest played on British soil was a tilt between the Cardinals and Minnesota Vikings in London's Wembley Stadium on August 6, 1983.

### **COMPLETE LIST OF CARDINALS INTERNATIONAL GAMES**

<u>Date</u>	Opponent	Location	Result
August 5, 1959	Toronto Argonauts	Exhibition Stadium (Toronto)	W, 55-26
August 2, 1961	Toronto Argonauts	Exhibition Stadium (Toronto)	W, 36-7
August 16, 1976	San Diego Chargers	Korakuen Stadium (Tokyo)	W, 20-10
August 6, 1983	Minnesota Vikings	Wembley Stadium (London)	L, 10-28
October 2, 2005	San Francisco 49ers	Estadio Azteca (Mexico City)	W, 31-14
October 22, 2017	Los Angeles Rams	Twickenham Stadium (London)	L, 0-33

### STEPHEN ANDERSON

89 | TIGHT END | 6-3 | 230

**COLLEGE:** California

**HOW ACQUIRED: UFA-22 (LAC)** 

**YEARS NFL/CARDINALS: 5/1** 

**HOMETOWN:** San Jose, CA

**DOB:** January 30, 1993



### **PRO CAREER:**

Originally signed by Houston as an undrafted rookie free agent on 5/6/16. Waived on 9/1/18. Signed to New England's practice squad on 9/6/18. Signed to the Patriots active roster on 1/8/19. Released on 8/31/19. Re-signed to the Patriots practice squad on 9/1/19 and released on 9/9/19. Signed to the Chargers practice squad on 9/11/19. Elevated to the active roster on 10/1/19. Released on 10/12/19 and re-signed to the Chargers practice squad on 10/15/19. Signed a future contract with the Chargers on 12/31/19. Re-signed with the Chargers on 3/22/21. Signed a one-year contract with Arizona on 4/4/22.

**2021:** Appeared in all 17 games (four starts) totaling 16 receptions for 165 yards (10.3 avg.) and one TD ... recorded two tackles on special teams @ Was (9/12) ... started and had two catches for nine yards as Justin Herbert tied the NFL record for most 300-yard performances through a player's first two seasons (10) vs. Dal (9/19) ... made the second-longest catch of his career (34 yards) vs. LV (10/4) ... had a season-high four catches for 39 yards and a TD @ Phi (11/7) ... hauled in two catches for 34 yards including a 27-yard grab in the fourth quarter @ Hou (12/26).

### COLLEGE:

Appeared in 37 games (25 starts) in four seasons (2012-15) for the Golden Bears ... ended his career with 101 receptions for 1,260 yards (12.5 avg.) and seven TDs ... earned honorable mention All-Pac-12 honors as a junior and senior ... named Cal's Ken Cotton Award winner as the team's most courageous player in each of his final two seasons ... had his best season as a junior, finishing with 46 catches for 661 yards (14.4 avg.) and five TDs ... registered the best game of his career in 2014, recording 117 yards on nine receptions (13.0 avg.) ... redshirted the 2011 season.

#### PERSONAL:

Nickname is 'DBOP'... his aunt, Shawna, ran track at California and his father, Stephen Sr., walked on and played one season with the Golden Bears football team ... grew up with Byron and Cameron Marshall, brothers who both played RB in college and professionally ... played youth basketball against Denver Nuggets F Aaron Gordon, having to guard the eventual All-American in games ... played youth football against Raiders WR Davante Adams ... totaled 83 receptions for 1,340 yards (16.2 avg.) and 14 TDs as a senior at Piedmont Hills (San Jose, CA) High School ... led the team to an 11-2 record and a Central Coast Section title ... had three games with double-digit catches and posted a career-high 205 yards on eight catches (25.6 avg.) including a 95-yard TD reception ... added a pair of TDs on punt returns as a senior ... recorded 121 tackles, five passes defensed and one forced fumble on defense ... blocked a field goal on special teams ... four-year letterman in football and basketball and one year in track & field ... plans on utilizing his degree after his playing career by pursuing work as a physical therapist or doctor ... earned a degree in Public Health.

				1	ANDER	SON C	AREE	R STA	TS				
					REC	EIVING				RU:	SHING		
DATE	TEAM	GP	GS	NO.	YDS.	AVG.	LG	TD	NO.	YDS.	AVG.	LG	TD
2016	Texans	13	0	11	93	8.5	14	1	0	0	0.0	0	0
2017	Texans	15	5	25	342	13.7	42	1	0	0	0.0	0	0
2019	Chargers	1	0	0	0	0.0	0	0	0	0	0.0	0	0
2020	Chargers	16	3	8	106	13.3	23	0	0	0	0.0	0	0
2021	Chargers	17	4	16	165	10.3	34	1	0	0	0.0	0	0
NFL TO	OTALS	62	12	60	<b>70</b> 6	11.8	42	3	0	0	0.0	0	0

				ANI	DERSO	N POST	rseas	SON S	TATS				
					REC	EIVING				RU:	SHING		
DATE	TEAM	GP	GS	NO.	YDS.	AVG.	LG	TD	NO.	YDS.	AVG.	LG	TD
2016	Texans	2	0	0	0	0.0	0	0	0	0	0.0	0	0
NFL TO	OTALS	2	0	0	0	0.0	0	0	0	0	0.0	0	0



### SINGLE-GAME HIGHS: RECEIVING

Receptions 5 at Tennessee Titans, Dec 03, 2017
Receiving Yards 79 at Tennessee Titans, Dec 03, 2017
Receiving Average 17.3 at Kansas City Chiefs, Jan 03, 2021

**Longest Reception** 42 vs. Kansas City Chiefs, Oct 08, 2017 **Receiving TDs** 1 at Philadelphia Eagles, Nov 07, 2021

...2 more at 1.

Most TDs 1 at Philadelphia Eagles, Nov 07, 2021

...2 more at 1.

### SINGLE-GAME HIGHS - POSTSEASON: OFFENSIVE

**Special Teams Tackles** 

1 at New England Patriots, Jan 14, 2017 ...1 more at 1.

## ANDRE BACCELLIA

### 82 WIDE RECEIVER | 5-10 | 175

**COLLEGE:** Washington

**HOW ACQUIRED: FA-21** 

YEARS NFL/CARDINALS: 1/1

**HOMETOWN:** Thousand Oaks, CA

**DOB:** January 7, 1997



### **PRO CAREER:**

Originally signed with Kansas City as an undrafted rookie free agent on 4/26/20. Released on 8/19/20 and signed with the Patriots on 8/29/20. Released on 9/5/20 and signed with the Cardinals on 4/15/21. Released on 8/31/21 and signed to the Cardinals practice squad on 9/1/21. Signed a future contract with Arizona for the 2022 season on 1/19/22.

**2021:** Spent the season on the Cardinals practice squad.

#### **COLLEGE:**

Played 48 games in four seasons (2016-19) at Washington where he totaled 107 receptions for 1,183 yards and five TDs ... added 10 carries for 119 yards and a TD ... played in four bowl games with the Huskies -- Las Vegas Bowl (2019), Rose Bowl (2018), Fiesta Bowl (2017) and Chick-fil-A Peach Bowl (2016) – setting a UW bowl-game record with 12 receptions for 109 yards in the Rose Bowl vs. Ohio State ... appeared in 11 games and had 29 catches for 314 yards and a career-high four TDs as a senior in

2019 ... earned the Husky coaches' offensive player of the game with career-high eight receptions in the Pac-12 Championship Game vs. Utah ... set career highs with 55 receptions and 584 receiving yards in 14 games (five starts) as a junior in 2018 ... saw action in eight games and tallied 16 catches for 187 yards during his sophomore season in 2017 ... played in 14 games during his redshirt freshman season in 2016.

#### **PERSONAL:**

Last name pronounced "buh-CHELL-ee" ... attended Westlake (Thousand Oaks, CA) High School where he earned PrepStar All-Region recognition with 18 receptions for 392 yards and five TDs as a senior while missing time due to injury ... helped the Warriors to an 8-3 record, the Marmonte League title and a trip to the CIF Southern Section Pac-5 playoffs ... caught 46 passes for 954 yards and 11 TDs as a junior ... also competed as a sprinter on the track and field team ... took third place with a 10.77-second 100-meter dash in the Ventura County Championships as a senior ... majored in sociology.

## BUDDA **BAKER**

3 | SAFETY | 5-10 | 195

**COLLEGE:** Washington

**HOW ACQUIRED: D2-17** 

**YEARS NFL/CARDINALS: 6/6** 

**HOMETOWN:** Bellevue, WA

**DOB:** January 10, 1996





### PRO BOWL SELECTION: 2017, 2019, 2020, 2021

### **NOTECARDS**

- Selected by the Cardinals in the second round (36th overall) of the 2017 NFL Draft out of Washington and appeared in 78 games (68 starts) during his first five seasons with Arizona.
- Voted a team captain for the second consecutive year and earned his fourth Pro Bowl (third consecutive at safety) berth in 2021 becoming just the fourth player in Cardinals franchise history to receive at least four Pro Bowl nods in his first five NFL seasons. Earned second-team All-Pro honors and was named to the All-NFC team from the PFWA as he set career-best marks in INTs (three) and passes defensed (seven).
- Named à team captain, earned first-team All-Pro honors and selected to his third Pro Bowl (second consecutive at safety) in 2020 joining CB Patrick Peterson (4) as the only players in Cardinals history to earn at least three Pro Bowl selections before their 25th birthday. Matched a team high and tied for the NFL lead among DBs with 118 tackles while adding seven tackles for loss, 2.0 sacks, three QB hits, two INTs, six passes defensed and a forced fumble.
- Earned his second Pro Bowl nod (first as a safety) in 2019 becoming the first player in franchise history selected to the Pro Bowl as a special teamer and as a position player. Started all 16 games and led all NFL DBs with a career-high 147 tackles (including a league-high 104 solo tackles) and posted seven tackles for loss, six passes defensed, six QB hits, a half-sack, a forced fumble and a fumble recovery.
- In 2018, appeared in 14 games (13 starts) and totaled 107 tackles, eight tackles for loss, 2.0 sacks, three QB pressures, four QB hits, two passes defensed, a forced fumble and two fumble recoveries (one returned 36 yards for his first career TD); one of just three NFL safeties with 100+ tackles, 2.0+ sacks and 8+ tackles for loss in 2018, according to league statistics.
- Named first-team All-Pro and was voted to the Pro Bowl for his work on special teams as a rookie in 2017 after he led the Cardinals and ranked third in the NFL with 16 special teams tackles. One of just four rookies named to the Pro Bowl in 2017 and became just the fifth Cardinals rookie since the 1970 merger to be named to the Pro Bowl.
- became just the fifth Cardinals rookie since the 1970 merger to be named to the Pro Bowl.

  Became the fourth player in Cardinals history to be voted "NFC Defensive Player" of the Month (October, 2020) with 31 tackles, 2.0 sacks, two INTs (90 return yards), three tackles for loss, three QB hits, two passes defensed and a forced fumble in three games.
- Named "NFC Defensive Player of the Week" (Week 6, 2020) after posting seven tackles, a sack, his first career INT, a tackle for loss, two QB hits, a pass defensed and a forced fumble on Monday Night Football against the Cowboys.
- During a remarkable prep career at Bellevue High School, won five team state titles (three in football, two in track & field) and eight individual state titles in track & field. In football, he played on three consecutive 14-0 teams that won three consecutive 3A state championships.
- Given first name is Bishard. Nicknamed "Budda" by his mother and aunt when he was a child and the name stuck.

#### PRO CAREER:

The Cardinals acquired Baker in the second round (36th overall) of the 2017 NFL Draft after trading up nine spots (from 45th to 36th) to acquire the University of Washington product. Agreed to terms on a four-year extension on 8/25/20 that will keep him under contract with the Cardinals through the 2024 season.

**2021:** Named a team captain for the second consecutive season ... earned second-team All-Pro recognition, named to the All-NFC team from the PFWA and selected to his fourth Pro Bowl (third consecutive at safety), becoming just the third player in franchise history named to the Pro Bowl as a safety at least three times ... selected as the Cardinals Art Rooney Sportsmanship Award nominee ... set career-best marks in INTs (three) and passes defensed (seven) and totaled 98 tackles (63 solo), 2.0 sacks, six tackles for loss and one fumble recovery while starting in all 17 contests ... recorded eight tackles (five solo) and added one pass defensed for a defense that held Tennessee to 248 yards of offense (the second-lowest total in the NFL in Week 1) @ Ten (9/12) ... played every defensive snap and tallied eight tackles (seven solo) with two tackles for loss vs. Min (9/19) ...

tallied eight tackles (five solo) and one fumble recovery for a defense that led the NFL in forced fumbles (nine) and fumble recoveries (five) through Week 4 @ LAR (10/3) ... recorded six tackles (five solo), one INT and one pass defensed vs. SF (10/10); his INT in Week 5 was the third of his career, all three coming in a 16-game stretch ... registered seven tackles (two solo), one INT and one pass defensed for a defense that held the NFL's 10th-ranked rushing offense to just 39 yards on 11 carries @ SF (11/7) ... registered six tackles (four solo), one INT and one pass defensed for a defense whose +112 point differential on the road leads the NFL this season through Week 13 @ Chi (12/5); his INT led to a Cardinals TD on the ensuing offensive possession ... led the team with 13 tackles (seven solo) and added one sack, two tackles for loss, two QB hits and one pass defensed vs. Ind (12/25) ... tallied three solo tackles, one sack, one tackle for loss, one QB hit and two passes defensed for a defense that held the Cowboys rushing attack to just 45 total yards from scrimmage @ Dal (1/2/22) ... made four tackles (two solo) in his playoff debut @ LAR (1/17/22).

### **COLLEGE:**

In three seasons at Washington, Baker started all 40 games he appeared in and totaled 200 tackles, 13.5 tackles for loss, 4.0 sacks, five INTs, 24 passes defended and three forced fumbles ... a consensus NCAA All-American in 2016, was also a two-time first-team All-Pac-12 selection ... declared for the draft following his junior season ... started all 14 games and led the Huskies with 71 total tackles and 10 tackles for loss, while adding a career-high three sacks with two INTs, eight passes defensed and a forced fumble as a junior in 2016 ... named first-team All-American by the Sporting News, Sports Illustrated, Football Writers and FOX Sports ... earned second-team All-American honors from the Associated Press, Football Coaches, CBS Sports and USA Today ... semi-finalist for the Bednarik Award (nation's top defensive player) and Jim Thorpe Award (nation's top defensive back) ... also named second-team Academic All-Pac-12 ... in Washington's College Football Playoff semifinal matchup vs. Alabama had six tackles, a sack, a tackle for loss and a pass defensed ... named first-team All-Pac-12 after starting all 12 games he appeared in and recorded 49 tackles, two INTs, 1.5 tackles for loss and a career-high nine passes defensed as a sophomore in 2015 ... named honorable mention Academic All-Pac-12 ... as a true freshman in '14, started all 14 games at safety and earned honorable mention All-Pac-12 honors after he recorded a career-high 80 tackles, a sack, an INT, seven passes defensed and two forced fumbles ... named freshman All-American by scout.com ... co-winner of the UW's Travis Spring Most Outstanding Freshman award ... notched first-career INT (a one-handed, circus catch) vs. Oklahoma State in the Cactus Bowl.

#### **PERSONAL**

Played safety, running back and was a return specialist on three straight 14-0 teams at Bellevue (WA) High School ... won three consecutive 3A state championships ... Associated Press and Seattle Times State Player of the Year in 2013 and the 2013-14 Seattle Times Male Athlete of the Year (all sports) ... also firstteam All-State at both DB and all-purpose and was the 3A state Player of the Year ... MaxPreps All-America first-team selection as a senior ... rushed for 101 yards and a score as Bellevue cruised to its sixth straight title with a 52-20 win over Eastside Catholic in the 2013 state title game ... earned MaxPreps Junior All-America first-team honors in 2012 ... scored on a 61-yard run and a 71-yard punt return in the 2012 state championship game ... named to MaxPreps Sophomore All-America second-team in 2011 ... scored on an 89-yard kickoff return in Belleuve's 2011 state title victory over O'Dea ... also an outstanding sprinter on the track team ... as a senior, led Bellevue to the state title, winning the 100 meters, the 200 meters and the 4x100 relay ... won the 3A state title in the 100 meters (10.77), the 4x100 relay (41.63) and the 4x400 relay (3:20.12) while taking third in the long jump (22-08.25) as a junior in 2013, when Bellevue won the team title ... won the 4x100 and the 4x400 and took fourth in the long jump and fifth in the 200 as a sophomore in 2012.

							BA	KEF	? C.	ARE	ER	ST	ATS	;											
							TAC	KLES				IN	ITERC	EPTI	ONS	;		FUM	BLE	s		:	ST		
DATE	TEAM	GP	GS	TK	S	Α	TFL	YDS	SK	YDS	QBH	NO	YDS	LG	TD	PD	FF	FR	TD	YDS	TK	S	Α	FF	FR
2017	Cardinals	16	7	61	47	14	3	9	1.0	7.0	2	0	0	0	0	6	2	1	0	0	16	13	3	0	0
2018	Cardinals	14	13	107	84	23	8	23	2.0	28.0	4	0	0	0	0	2	1	2	1	34	5	1	4	0	0
2019	Cardinals	16	16	156	111	45	7	9	0.5	4.0	2	0	0	0	0	6	1	1	0	0	0	0	0	0	0
2020	Cardinals	15	15	118	90	28	7	38	2.0	23.0	3	2	90	90	0	6	1	0	0	0	0	0	0	0	0
2021	Cardinals	17	17	98	63	35	6	13	2.0	5.0	3	3	101	77	0	7	0	1	0	5	0	0	0	0	0
NFL TC	OTALS										14	5	191	90	0	27	5	5	1	39	21	14	7	0	0

							BA	KE	R P	os	TSE	AS	ON	ST	ΆΤ	S											
							T.	ACKLI	ES			IN	ITERC	EPTI	ONS			FUIV	IBLE:	S				MI	SC		
DATE	TEAM	GP	GS	TK	S	Α	TFL	YDS	SK	YDS	QBH	NO	YDS	LG	TD	PD	FF	FR	TD	YDS	TK	S	Α	FR	S	Α	
2021	Cardinals	1	1	4	2	2	0	0	0.0	0.0	0	0	0	0	0	0	0	0	0	0	0	0	0	0	0	0	0
NFL TO	OTALS	1	1	4	2	2	0	0	0.0	0.0	0	0	0	0	0	0	0	0	0	0	0	0	0	0	0	0	

#### SINGLE-GAME HIGHS: DEFENSIVE

**Total Tackles** 15 at San Francisco 49ers, Sep 13, 2020 Tackles For Loss 2 vs. Indianapolis Colts, Dec 25, 2021 Solo Tackles 12 at San Francisco 49ers, Nov 17, 2019 ...4 more at 2. ...1 more at 12. Interceptions 1 at Chicago Bears, Dec 05, 2021 1.0 at Dallas Cowboys, Jan 02, 2022 ...4 more at 1. Sacks ...5 more at 1.0. Interception Long Return 90 vs. Seattle Seahawks, Oct 25, 2020 Passes Defensed 3 vs. San Francisco 49ers, Oct 31, 2019 **Special Teams Tackles** 3 at San Francisco 49ers, Nov 05, 2017 **Forced Fumbles** 2 at Houston Texans, Nov 19, 2017 ...1 more at 3. Fumble Recoveries 1 at Los Angeles Rams, Oct 03, 2021 **Longest Opponent** Fumble Return 36 at Minnesota Vikings, Oct 14, 2018

### SINGLE-GAME HIGHS - POSTSEASON: DEFENSIVE

**Total Tackles** 4 at Los Angeles Rams, Jan 17, 2022 **Solo Tackles** 2 at Los Angeles Rams, Jan 17, 2022 **Additional Statistics:** TDs: Fumble Recovery: 36 yards at Minnesota Vikings, Oct 14, 2018

...4 more at 1.

## KELVIN BEACH

**OFFENSIVE LINEMAN** 308

COLLEGE: SMU

**HOW ACQUIRED: FA-20** 

/EARS NFL/CARDINALS: 11/3

**HOMETOWN:** Mexia, TX

**DOB:** June 8, 1989



### **NOTECARDS**

- Originally selected by Pittsburgh in the seventh round (248th overall) of the 2012 NFL Draft, has started 130-of-135 games played with the Steelers (2012-15), Jaguars (2016), Jets (2017-19) and Cardinals (2020-21) during his NFL career.
   His 130 starts have come at left tackle (94), right tackle (35) and tight end (1). Of his 32 starts with Arizona (including postseason), 31 have come at right tackle and one at left tackle.
- In 2021, started all 15 regular season games he appeared in and also started the team's Wild Card matchup (15 starts at RT; 1 start at LT). Part of an offense that ranked in the NFL's top 10 for passing yards (4,619), rushing yards (2,076) and rushing TDs (23). Also helped Cardinals offense post the second-most total net yards (6,352) and score the second-most points (449) in franchise history last season.
- Selected as the Arizona Cardinals/Walter Payton NFL Man of the Year in 2021 after previously being named the New York Jets/Walter Payton NFL Man of the Year in 2018. An NFL Community MVP winner each year between 2016-19 and the 2018 United Way Hometown Hero, Beachum currently serves as a task force member for the Players Coalition.

### PRO CAREER:

Selected by Pittsburgh in the seventh round (248th overall) of the 2012 NFL Draft. Signed a one-year contract with Jacksonville as an unrestricted free agent on 3/16/16. Signed a three-year contract with the Jets as an unrestricted free agent on 3/11/17. Signed a one-year contract with Arizona on 7/17/20. Agreed to terms with the Cardinals on a two-year contract on 3/16/21.

**2021:** Started all 15 games he was active for including 14 at RT and one at LT ... anchored an offense that ranked in the NFL's top 10 for passing yards (4,619), rushing yards (2,076) and rushing TDs (23) ... helped Arizona gain the second-most total net yards (6,352) and score the second-most points (449) in franchise history in 2021 ... selected as the Arizona Cardinals/Walter Payton NFL Man of the Year ... protected Kyler Murray who threw for a career-high four passing TDs @ Ten (9/12) ... inactive (ribs) @ Jax (9/26) and @ LAR (10/3) ... started at RT and played every offensive snap in his return from injury vs. SF (10/10) ... part of a unit that protected Murray who completed 20-of-30 pass attempts (66.7%) for 229 yards, a career-high-tying four TDs, no INTs and a 129.0 passer rating (third highest in his career) @ Cle (10/17) ... started at RT and played every snap for an offense whose +108 scoring differential leads the NFC and ranks third in the NFL through Week 11 @ Sea (11/21) ... started at RT and played every snap for an offense who became just the fifth team in NFL history to go at least five straight games without a turnover @ Chi (12/5) ... started at LT and played every snap for an offense that led the Cardinals to a franchise single-season record eighth road win in 2021 @ Dal (1/2/22) ... played every offensive snap in his Cardinals playoff debut @ LAR (1/17/22).

### **COLLEGE:**

Started all 52 games at left tackle in four seasons at SMU and earned first-team Conference USA honors following his junior campaign ... as a senior in 2011, was selected to the Lombardi Award and Outland Award watch lists and was named to the Conference USA All-Academic Team ... served as a student representative to the SMU Board of Trustees ... was on SMU President R. Gerald Turner's Commission on Substance Abuse, the Student Affairs Leadership Council, the SMU Athletic Council and the Apple Committee (a drug awareness group for studentathletes) ... presented the Commencement address to fellow 2012 graduates of Annette Caldwell Simmons School of Education and Human Development ... started all 12 games during his senior season, blocking for an offense that ranked third in the league in passing ... served as SMU's Student-Athlete Advisory Committee (SAAC) President ... as a junior in 2010, started all 14 games and was named first-team Conference USA after blocking for an offense that totaled a school-record 3,861 passing yards and added 1,943 yards on the ground ... as a sophomore in 2009, started all 13 games and blocked for an SMU offense that passed for a then school-record 3,666 yards, scored a schoolrecord 380 points and rolled up a school-record 5,093 yards of total offense ... one of 12 student-athletes to receive the fall C-USA Spirit of Service Award ... named to Dave Campbell's Texas Football's All-Texas Team ... as a freshman in 2008, started all 12 games at left tackle and blocked for an offense that threw for a school record-tying 29 TDs and ranked 17th in the nation in passing offense ... redshirted in 2007.

### **PERSONAL:**

Attended Mexia (TX) High School where he was named first-team All-District 19-3A as a senior and second-team all-district as a junior ... also a Super Cen-Tex player and All-Academic pick ... allowed only one sack in 2006 as a senior in 2016 ... also starred on the basketball team, where he averaged a double-double in his hoops career ... earned undergraduate degree in Economics and a master's in Liberal Studies ... in February 2016, Beachum visited Honduras with partner organization, World Vision; in 2015, World Vision pioneered the Entrepreneurship and Employment with Technology program which gives children a boost with technology skills and new ways of thinking, using STEM education to ensure vulnerable children in the capital city of Tegucigalpa, Honduras are equipped with the skills that will unlock their future.

### CARDINALS IN THE COMMUNITY

Offensive lineman Kelvin Beachum is in his third season with the Cardinals after previously playing in New York, Jacksonville and Pittsburgh. One common theme for Beachum throughout his NFL career has been the impact he has made in each community where he lived. That is in addition to the contributions he has made in his home state of Texas as well.

He is a two-time Walter Payton NFL Man of the Year nominee after he was honored by the Cardinals in 2021 following his first selection with the Jets in 2018. He was also the first, four-time NFLPA Community MVP winner (2016-19) and the 2018 United Way Hometown Hero. Beachum currently serves as a task force member for the Players Coalition.


His main area of focus within the Players Coalition is the education pillar with the mission to bridge the technology and resource gap in low-income communities and to help provide access to equitable, educational opportunities for youth in underresourced schools. Closing the "digital divide" is of particular significance to Beachum and was the topic of an NFL.com op-ed that he penned in which he expressed concern for children of color and students within underserved communities lacking access to the Internet and technology. During the 2021 season, he donated over 40 laptops and tablets to Arizona schools to address those concerns and help bridge that divide. In October of 2021, he announced the NFL's Player Coalition's donation of \$50,000 to help install new internet access points for 25 school campuses in the Ector County Independent School District in West Texas, and in 2020, he made a \$15,000 donation through Donors Choose to fund 34 projects across Arizona school districts to support STEAM education resources, diverse books for classroom libraries and clean water access.

Providing access to clean water has long been an important cause to Beachum, who donated \$10,000 to the United Way of Newark to provide 100,000 water bottles to residents in need following the Newark Water Crisis in 2019. During a November game at MetLife stadium, he organized a 1 for 1 match challenge. For every water bottle sold, one would be donated to the United Way of Greater Newark. The initiative generated a donation of 26,000 water bottles to families with compromised water. This past offseason in honor of World Water Day, Beachum pledged his commitment to help fund the drilling of two wells in Uganda as a means to bring critical resources to communities struggling as water scarcity stretches across Africa.

Beachum is also passionate about ending hunger and addressing food insecurity. A monthly volunteer at the United Food Bank, Beacham hosted an event in May with teammates D.J. Humphries, Dennis Gardeck, Antoine Wesley, Justin Murray and Eric Smith where he partnered with Safeway/Albertsons to pack meals and donate 200,000 meals to the location in Mesa. Beachum hosted a holiday food distribution last season with Gardeck that served 200 Arizona families prior to Thanksgiving.

Working as Ambassador at Large for the Central Texas Food Bank, Beachum created a monthly mobile food pantry to feed families in his hometown of Mexia, and in 2017, helped raise \$100,000 while matching that contribution. In 2019 he hosted a large scale, drive thru food distribution in Mexia in partnership with HEB and the Central Texas Food Bank that fed over 3000 families. Beachum has contributed his time and financial resources to the Houston Food Bank, Pittsburgh Food Bank, Feeding Northeast Florida Food Bank and the Food Bank of New York City (Harlem) in addition to his current work with the United Food Bank in Arizona.

Beachum celebrated World Food Day 2018 with a fan match initiative that raised \$75,000 for several food banks, which helped serve more than 327,000 meals. In 2015, he also partnered with the Bread for the World organization with the goal of ending hunger in the U.S. and around the world by lobbying Congress to improve summer food programs for school children and pass the Global Food Security Act in 2016.



In 2016, Beachum created "Kelvin Konnects," a STEAM initiative and program designed to increase minority access to careers within the Science, Technology, Engineering, Arts and Mathematics disciplines. As part of that program, "Kelvin Konnects" adopted the Barack Obama Male Leadership Academy in Dallas. This adoption included hosting a speaker series with industry leaders, local and federal elected officials, providing STEAM programming and curriculum support, funding field trips and college visits, and providing teacher development opportunities.

Beachum hosted a free, annual football camp for 500 youth in Mexia, Texas for six consecutive years. Throughout the camp's duration, he welcomed over 50 current and former NFL athletes to help lead position drills and coach camp participants on the game of football. The camp also provides each child with a backpack full of school supplies.

In 2020, the Beachum family hosted a food and Christmas tree donation for 100 families at Sirrine Elementary School in Chandler, AZ through a partnership with Lowe's and the United Food Bank. In 2021, he partnered with World Vision to provide 500 backpacks filled with school supplies to Sun Valley Academy in Phoenix.

In his capacity as a professional speaker, Beachum has delivered keynote addresses at the IT Senior Management Forum Conference, Walsh Hunger Summit at the Pro Football Hall of Fame in Canton and Texas Project Lead the Way Summit. He has also contributed to numerous speaker series and panels on topics such as leadership, diversity and inclusion, web3 and crypto, and technology. He currently sits on two Executive Boards at his alma mater, Southern Methodist University (SMU), where he champions diversity within admissions, pioneers inclusion efforts on campus and supports programming, recruitment and mentorship efforts for students and alumni.

				BEACHUM CAREER STATS	
DATE	TEAM	GP	GS		
2012	Steelers	7	5		
2013	Steelers	15	12		
2014	Steelers	16	16		
2015	Steelers	6	6		
2016	Jaguars	15	15		
2017	Jets	16	16		
2018	Jets	16	16		
2019	Jets	13	13		
2020	Cardinals	16	16		
2021	Cardinals	15	15		
NFL TO	TALS	135	130		

BEACHUM POSTSEASON STATS											
DATE	TEAM	GP	GS								
2014	Steelers	1	1								
2021	Cardinals	1	1								
NEL TO	OTALS	2	2								

## ENO BENJAMIN

### 26 | RUNNING BACK | 5-9 | 207

**COLLEGE:** Arizona State

**HOW ACQUIRED: D7-20** 

YEARS NFL/CARDINALS: 2/2

**HOMETOWN:** Wylie, TX

**DOB:** April 13, 1999



### **PRO CAREER:**

Selected by the Cardinals in the seventh round (222nd overall) of the 2020 NFL Draft out of Arizona State. Selected in nearly the same spot as the last ASU player drafted by the Cardinals: S Pat Tillman (seventh round, 226th overall) in 1998.

**2021:** Saw action in nine games totaling 118 rushing yards on 34 carries including his first career TD and added 42 receiving yards on six catches out of the backfield ... inactive Games 1-4, 6, 8, 14 ... DNP Game 15 ... recorded a special teams tackle in his NFL debut vs. SF (10/10) ... registered the first offensive statistics of his career with two rushes for seven yards vs. Hou (10/24) ... tallied his first career TD and totaled 39 yards on nine carries for an offense that put up 400+ yards and 30+ points for an NFL-best fifth time through Week 9 @ SF (11/7) ... recorded 15 yards on six rushing attempts and registered his first career reception for five yards as part of an offense whose +108 scoring differential leads the NFC and ranks third in the NFL through Week 11 @ Sea (11/21) ... in his best performance of the season, garnered 31 rushing yards on seven attempts and caught four passes out of the backfield for 25 yards vs. Sea (1/9/22) ... tallied 26 yards on two receptions out of the backfield and added eight rushing yards in his playoff debut @ LAR (1/17/22).

### **COLLEGE:**

Played 35 games (25 starts) in three season (2017-19) at ASU and totaled 2,867 rushing yards and 27 TDs while adding 82 receptions for 625 yards and four TDs ... his 2,867 career rushing yards rank seventh on the school's all-time rushing list ... also added 119 yards on six kickoff returns and returned a blocked punt nine yards for a TD ... became the 20th Sun Devil in program history to reach 2,000 career rushing yards and just the fifth three-year player to do so ... also joined the 3,000 allpurpose-yards club at ASU ... had 15 career games with 100+ rushing yards (fourth in program history), 18 career games with 100+ all-purpose yards and 18 games with at least one TD ... named an offensive captain as a junior and rushed for 1,083 yards and 10 TDs on 253 carries (4.3 avg.) in 12 games (all starts) in 2019 ... added a career-high 42 receptions for a career-high 347 yards and two TDs ... ranked fourth in the Pac-12 with 10 rushing TDs, fifth with 12 total TDs and fourth with 119.2 all-purpose yards per game ... in a record-breaking sophomore campaign, earned third-team All-American honors (AP) and first-team All-Pac-12 recognition after rushing for a school single-season record 1,642 yards and 16 TDs on a schoolrecord 300 attempts (5.5 avg.) in 2018 ... added 35 receptions for 263 yards and two TDs ... surpassed the previous school single-season rushing record of 1,565 yards set by Woody Green

## **PLAYERS**

in 1972 ... his nine games with 100+ rushing yards also set a new ASU single-season record ... his rushing yards and rushing TDs led the Pac-12 while his rushing total ranked fifth nationally ... first ASU RB to finish in the top-10 nationally in singleseason rushing yards ... his 146.5 all-purpose yards per game ranked ninth nationally and second in the Pac-12 ... took home the Wilford "Whizzer" White Outstanding Running Back Award and Frank Kush Team MVP honors ... appeared in 10 games as a reserve RB and kickoff return specialist as a true freshman.

### PERSONAL:

All-American who totaled 7,546 rushing yards and scored 111

total TDs at Wylie (TX) East High School ... ranked as the No. 71 overall prospect, No. 5 RB prospect in the country and No. 9 prospect in the state of Texas by Rivals.com ... selected to play in on the West roster in the Army All-American Bowl following a senior year (2016) in which he was named 5A state Offensive Player of the Year ... rushed for 2,604 yards and 32 TDs in his final season at Wylie East ... had 2,652 rushing yards to go along with 232 receiving yards and 43 total TDs in a first-team All-State campaign as a junior in 2015 ... tallied 1,724 rushing yards and 25 rushing TDs as a sophomore in his first season as the featured back ... Wylie is located just 12.5 miles from Allen, TX, the hometown of Cardinals 2019 No. 1 overall pick QB Kyler Murray.

	BENJAMIN CAREER STATS												
RUSHING RECEIVING													
DATE	TEAM	GP	GS	NO.	YDS.	AVG.	LG	TD	NO.	YDS.	AVG.	LG	TD
2021	Cardinals	9	0	34	118	3.5	21t	1	6	42	7.0	12	0
NFL TO	OTALS	9	0	34	118	3.5	21T	1	6	42	7.0	12	0

	BENJAMIN POSTSEASON STATS												
RUSHING RECEIVING													
DATE	TEAM	GP	GS	NO.	YDS.	AVG.	LG	TD	NO.	YDS.	AVG.	LG	TD
2021	Cardinals	1	0	4	8	2.0	5	0	2	26	13.0	13	0
NFL TO	NFL TOTALS 1 0 4 8 2.0 5 0									26	13.0	13	0

	BENJAMIN CAREER STATS												
			KICKOFF	RETURNS		PUNT RETURNS							
DATE	TEAM	RET.	YDS.	AVG.	LG	TD	NO.	FC	YDS.	AVG.	LG	TD	
2021	Cardinals	7	162	23.1	29	0	0	0	0	0.0	0	0	
NFL TO	OTALS	7	162	23.1	0	0	0	0	0.0	0	0		

### SINGLE-GAME HIGHS: OFFENSIVE

**Rush Attempts Rushing Yards** Rushing Average **Longest Runs Rushing TDs** Receptions **Receiving Yards Receiving Average** 6.3 vs. Seattle Seahawks, Jan 09, 2022

9 at San Francisco 49ers, Nov 07, 2021 39 at San Francisco 49ers, Nov 07, 2021 4.4 vs. Seattle Seahawks, Jan 09, 2022 21t at San Francisco 49ers, Nov 07, 2021 1 at San Francisco 49ers, Nov 07, 2021 4 vs. Seattle Seahawks, Jan 09, 2022 25 vs. Seattle Seahawks, Jan 09, 2022

**Longest Reception** 12 at Chicago Bears, Dec 05, 2021 **All-Purpose Yards** 105 at San Francisco 49ers, Nov 07, 2021 **Kickoff Returns** 3 at San Francisco 49ers, Nov 07, 2021 Kickoff Return Yards 66 at San Francisco 49ers, Nov 07, 2021 Longest Kickoff Return 29 at San Francisco 49ers, Nov 07, 2021 Kickoff Return Average 22.0 at San Francisco 49ers, Nov 07, 2021 Special Teams Tackles 1 vs. San Francisco 49ers, Oct 10, 2021 **Most TDs** 1 at San Francisco 49ers, Nov 07, 2021

#### SINGLE-GAME HIGHS - POSTSEASON: OFFENSIVE

**Rush Attempts Rushing Yards Longest Runs** Receptions

4 at Los Angeles Rams, Jan 17, 2022 8 at Los Angeles Rams, Jan 17, 2022 5 at Los Angeles Rams, Jan 17, 2022 2 at Los Angeles Rams, Jan 17, 2022 **Receiving Yards** 26 at Los Angeles Rams, Jan 17, 2022 **Longest Reception** 

13 at Los Angeles Rams, Jan 17, 2022

...1 more at 13.

All-Purpose Yards 34 at Los Angeles Rams, Jan 17, 2022

## VICTOR BOL

WIDE RECEIVER

**COLLEGE:** Oregon State

**HOW ACQUIRED: FA-22** 

YEARS NFL/CARDINALS: 3/1

HOMETOWN: Rancho Cucamonga, CA

**DOB:** April 4, 1995



### **PRO CAREER:**

Originally entered the NFL with San Francisco as a rookie free agent on 5/4/17. Released by the Niners on 10/30/18 and signed to the practice squad on 11/1/18. Signed to the Bills active roster on 12/18/18 and was released by the Bills on 8/31/19. Signed to the Lions practice squad on 12/3/19 and signed a futures contract with Detroit on 12/30/19. Released by Detroit on 9/5/20 and re-signed to the practice squad on 9/6/20. Released on 9/9/20 and re-signed to the practice squad on 10/13/20. Signed with the Lions before being released on 8/30/21. Most recently played in the USFL where he was named to the All-USFL team as both a WR and special teamer with the Birmingham Stallions in 2022. Led the league with 1,209 allpurpose yards during the regular season (618 kick return yards, 415 receiving yards on 42 catches, 176 punt return yards) and was named the MVP of the 2022 USFL Championship Game.

Appeared in 46 games (36 starts) in four seasons (2013-16) at Oregon State, registering 170 receptions for 1,863 yards and seven TDs while adding 95 rushing attempts for 727 yards and three TDs ... as a returner, recorded 108 kickoff returns for 2,420 yards and three TDs to go along with 19 punt returns for 186 yards and a TD ... his 2,420 career kickoff returns yards established a school record while his 5,196 all-purpose yard rank third in OSU history ... left the program ranked sixth all-time with 170 career receptions, ninth with 1,863 receiving yards and ninth with six 100-yard receiving performances ... as a senior captain in 2016, appeared in all 12 games (11 starts) and led the team in receptions (46) and receiving yards (542) while adding 28 rushing attempts for 329 yards and two TDs ... also had 27 kickoff returns for 642 yards and a TD ... started all 12 games as a junior in 2015 and earned Pac-12 All-Conference Honorable Mention honors after leading the team in receptions (46) for the second straight season ... finished the season with 46 catches for 461 yards and three TDs, 36 carries for 185 yards, 23 kickoff returns for 580 yards and a TD and one punt return for a 78-yard TD ... as a sophomore in 2014, started all 11 games played and led the team with career highs in receptions (72) and receiving yards (798) ... ran the 60-meter sprint during indoor track season ... as a freshman in 2013, played 13 games (two starts) and had 58 kickoff returns for 1,198 yards and a TD.

### **PERSONAL:**

Attended Los Osos (Rancho Cucamonga, CA) High School where he was named All-CIF Southern Section Inland Division and allleague as a utility player (receiving and running back) after accounting for 1,236 yards and 13 TDs as a senior in 2012 ... named team MVP and also earned All-San Bernardino County and PrepStar All-West Region honors as a receiver and was invited to participate in the Offense vs. Defense All-America Bowl and the B2G All-West Coast Games ... named the football team's scholar athlete of the year with a 3.60 cumulative GPA ... among the best hurdlers in track & field in the state of California as a twotime Baseline League 300-meter hurdle champion and school record holder in the event (37.82) ... graduated with a degree in Public Health with an option in Health Management and Policy.

			В	OLDEN	JR. C	AREE	R STA	TS				
			KICKOFF	RETURNS					PUNT RETU	JRNS		
DATE	TEAM	RET.	YDS.	AVG.	LG	TD	NO.	FC	YDS.	AVG.	LG	TD
2017	49ers	19	396	20.8	34	0	4	1	23	5.8	16	0
2018	49ers	0	0	0.0	0	0	0	0	0	0.0	0	0
				Went fro	m <b>San Fr</b>	ancisco to	o <b>Buffalo</b>					
2018	Bills	5	116	23.2	28	0	0	0	0	0.0	0	0
2018	TOTAL	5	116	23.2	28	0	0	0	0	0.0	0	0
NFL TO	OTALS	24	512	21.3	34	0	4	1	23	5.8	16	0

### SINGLE-GAME HIGHS: OFFENSIVE

All-Purpose Yards **Kickoff Returns Kickoff Return Yards** 

76 at Arizona Cardinals, Oct 01, 2017 4 at Indianapolis Colts, Oct 08, 2017 76 at Arizona Cardinals, Oct 01, 2017 Longest Kickoff Return 34 at Seattle Seahawks, Sep 17, 2017

**Punt Return Yards Longest Punt Return Punt Returns** 

23 vs. New York Giants, Nov 12, 2017 16 vs. New York Giants, Nov 12, 2017 2 vs. New York Giants, Nov 12, 2017 Kickoff Return Average 25.3 at Arizona Cardinals, Oct 01, 2017

### AARON BREWER

46 LONG SNAPPER | 6-5 | 232

**COLLEGE:** San Diego State

**HOW ACQUIRED: FA-16** 

**YEARS NFL/CARDINALS: 11/7** 

**HOMETOWN:** Fullerton, CA

**DOB:** July 5, 1990



### **NOTECARDS**

- Originally entered the league as a rookie free agent with Denver in 2012 and has spent the last six seasons (2016-21) in Arizona. Re-signed (four-year contract) with the Cardinals as a free agent prior to the 2018 season.
- Appeared in 147 regular season games during his first nine NFL seasons, including 83 games with the Cardinals. Has also played in nine career postseason games.
- Served as the long snapper on Matt Prater's then-NFL-record 64-yard FG vs. Tennessee on 12/8/13 and on Prater's Cardinals-franchise-record 62-yard FG vs. Minnesota on 9/19/21.
- Member of Broncos team that won Super Bowl 50 following the 2015 season.

### **PRO CAREER:**

Originally signed by Denver as a rookie free agent on 4/29/12. Signed a contract extension with Broncos on 3/5/15. Released on 3/8/16 and signed with Chicago on 3/16/16. Released on 9/5/16 and signed with Cardinals on 9/28/16. Re-signed a four-year contract with the Cardinals on 3/7/18. Re-signed a one-year contract with Arizona on 3/17/22.

**2021:** Saw action in all 14 regular season games he was active ... snapped to P Andy Lee who ranked third in the NFL and first in team history with a 49.0-yard gross punting average and K Matt Prater who set the franchise record for longest FG (62 yards) ... missed Games 10-12 due to a forearm injury ... snapped on Prater's franchise-record 62-yard FG as time expired in the first half vs. Min (9/19) ... snapped on all three of Prater's made FGs, including a 55-yarder, and all four of his made PATs @ LAR (10/3) ... helped Prater convert all four PATs and all three FGs including a 51-yarder to extend Arizona's lead to 20-0 in the second quarter @ Cle (10/17) ... placed on injured reserve (forearm) on 11/11, designated to return on 12/9 and activated on 12/13 ... in his first game back from injured reserve, snapped on all three of Prater's made FGs, two of which extended his record for most FGs of 50+ yards (65) in NFL history vs. LAR (12/13) ... snapped on all five (4 FGs, 1 PAT) of Prater's attempts and added a solo tackle on special teams @ Dal (1/2/22);

Prater's 53-yarder shortly before halftime extended his existing NFL record of most career FGs of 50+ yards (66) and set a new franchise single-season record with seven FGs of 50+ yards in 2021; Brewer's solo tackle was his first since Week 7 of 2019 ... recorded a solo tackle on punt coverage and snapped on all six (3 FGs, 3 PATs) of Prater's made attempts vs. Sea (1/9/22) ... snapped on Prater's 55-yard FG, all of Andy Lee's five punts and recorded a special teams tackle in his Cardinals playoff debut @ LAR (1/17/22).

### **COLLEGE:**

Appeared in all 50 games in four years ... four-time All-Mountain West Conference selection ... had 15 career special teams tackles, including six as a senior in 2011 ... part of special teams unit that converted 160-of-170 PATs and 41-of-66 FGAs ... contributed to punt team that averaged 42.4 yards on 250 punts.

### **PERSONAL:**

Attended Troy (Fullerton, CA) High School where he was an all-conference LB as a senior and served as the team's long snapper ... rated as the No. 3 long snapper in the nation by chrissailerkicking.com after his senior season ... also was a member of the track and field team ... married his wife, Nicole, during the 2018 offseason ... majored in Finance.

	BREWER CAREER STATS											
DATE	TEAM	GP	GS	тк	S	A	FF	FR				
2012	Broncos	16	0	3	3	0	0	0				
2013	Broncos	16	0	2	2	0	0	0				
2014	Broncos	16	О	3	3	0	0	0				
2015	Broncos	16	0	0	0	0	0	0				
2016	Cardinals	13	0	2	2	0	0	0				
2017	Cardinals	8	0	2	2	0	0	0				
2018	Cardinals	16	0	1	1	0	0	0				
2019	Cardinals	16	0	2	1	1	0	0				
2020	Cardinals	16	0	0	0	0	0	1				
2021	Cardinals	14	0	2	2	0	0	0				
NFL TO	OTALS	147	0	17	16	1	0	1				

	BREWER POSTSEASON STATS											
DATE	TEAM	GP	GS	тк	S	A	FF	FR				
2012	Broncos	1	0	0	0	0	0	0				
2013	Broncos	3	0	0	0	0	0	0				
2014	Broncos	1	0	0	0	0	0	0				
2015	Broncos	3	0	1	1	0	0	0				
2021	Cardinals	1	0	1	0	1	0	0				
NFL TO	OTALS	9	0	2	1	1	0	0				

### SINGLE-GAME HIGHS: DEFENSIVE

Special Teams Tackles 1 vs. Seattle Seahawks, Jan 09, 2022

Special Teams Fumble Recoveries 1 vs. Washington Football Team, Sep 20, 2020

...16 more at 1.

### SINGLE-GAME HIGHS - POSTSEASON: DEFENSIVE

**Special Teams Tackles** 

1 at Los Angeles Rams, Jan 17, 2022

...1 more at 1.

### CARDINALS PRIMARY HOME STADIUMS

Since the NFL was founded in 1920, the following venues have served as the primary site for Cardinals home games:

1920-1921 Normal Park, Chicago *	1959Soldier Field, Chicago
1922-1925 Comiskey Park, Chicago	1960-1965Busch Stadium, St. Louis ***
1926-1928 Normal Park, Chicago *	1966-1987Busch Memorial Stadium, St. Louis
1929-1930 Comiskey Park, Chicago	1988-2005Sun Devil Stadium, Tempe
1931-1938 Wrigley Field, Chicago	2006State Farm Stadium, Glendale ****
1939-1958 Comiskey Park Chicago **	

<sup>\*</sup> Normal Park was also known as Normal Field

<sup>\*\*</sup> In 1944, the Cardinals and Steelers merged during WWII and home games were split between Comiskey Park and Pittsburgh's Forbes Field

<sup>\*\*\*</sup> Busch Stadium was known as Sportsman's Park from 1909-1952; Cardinals moved to the newly-opened Busch Memorial Stadium in 1966

<sup>\*\*\*\*</sup> State Farm Stadium was known as University of Phoenix Stadium from 2006-17

## MARQUISE BRO WIDE RECEIVER

**COLLEGE:** Oklahoma

HOW ACQUIRED: TR-22 (Bal)

/EARS NFL/CARDINALS: 4/1

HOMETOWN: Hollywood, FL

**DOB:** June 4, 1997



### **NOTECARDS**

- Acquired by the Cardinals during the first round of the 2022 NFL Draft when Arizona sent the #23 overall pick to Baltimore. Originally entered the NFL as the Ravens first-round (25th overall) pick in the 2019 NFL Draft.
- In three NFL seasons (2019-21), has appeared in 46 games (41 starts) during the regular season and totaled 195 receptions for 2,361 yards and 21 TDs. Has also played in three postseason games (two starts) and totaled 18 receptions for 322 yards.
- In 2021, established career highs with 91 receptions for 1,008 yards while starting all 16 games played.
- Since entering the league in 2019, his 11 TDs of 20+ yards are tied for third in the NFL and his seven TDs of 40+ yards rank seventh. Among WRs taken in the 2019 NFL Draft, Brown's 21 TDs trail only DK Metcalf (29) and A.J. Brown (24).
- In Arizona, reunites with former college teammate QB Kyler Murray. The pair played together with the Sooners for two seasons (2017-18), including in 2018 when Brown had 75 receptions for 1,318 yards and 10 TDs. That season, Brown led the nation in receptions of 40+ yards (11), 50+ yards (7) and 60+ yards (4) and Murray won the Heisman Trophy.Bottom of Form
- Making his NFL debut on 9/8/19 at Miami, totaled four receptions for 147 yards, including TD catches of 47 and 83 yards. He became the first player in NFL history to have multiple TD catches of 40+ yards in his career debut.

  A native of Hollywood, FL, Brown earned the nickname "Hollywood" during his time at the University of Oklahoma.

### PRO CAREER:

Originally entered the NFL as the Baltimore Ravens first-round (25th overall) pick in the 2019 NFL Draft out of Oklahoma. Appeared in 46 games (41 starts) during the regular season in three years (2019-21) with the Ravens. Acquired by the Cardinals during the first round of the 2022 NFL Draft on 4/28/22, when Arizona sent its first-round pick (#23) to Baltimore in exchange for Brown and the Ravens third-round pick (100th overall).

**2021:** Started all 16 games he appeared in and producing career highs in catches (91) and receiving yards (1,008), while adding 6 TD receptions ... helped Baltimore produce the league's sixth-ranked overall offense (378.8 ypg) ... joined TE Mark Andrews (1,361) to form the franchise's second tandem to produce 1,000 receiving yards in a season (1996: Michael Jackson – 1,201 & Derrick Alexander – 1,099) ... recorded six receptions for 69 yards and a TD, adding one carry for 5 yards in the season-opener @ LV (9/13); became one of three players (joining WRs Louis Lipps and Tyreek Hill) since the 1970 NFL merger to notch at least 300 receiving yards and three TD catches over his first three NFL Kickoff Weekends ... posted a game-high 113 receiving yards and a TD on six catches, marking the third 100-yard output of his career, in a 36-35 win vs. KC (9/19); his 42-yard TD reception in the third guarter capped a 4play, 75-yard drive to pull Baltimore within 4 points of KC; marked his fourth-straight game with a TD and eighth receiving score in games dating back to 2020 ... registered four receptions for a team-high 91 yards and a TD in the 23-7 win @ Den (10/3); his diving 49-yard TD grab gave the Ravens their first lead of the game, which they never relinquished; it also marked his then-ninth-career receiving TD of 20+ yards ... recorded nine receptions for 125 yards and two TDs in a 31-25 win vs. Ind (10/11); first score came on a 43-yard strike for Baltimore's first TD of the game, while his second was a game-winning 5-yarder in OT; joined TE Mark Andrews to form the first tandem in Ravens franchise history with 100 receiving yards and two TD grabs, respectively, in the same game ... totaled five catches for 80 yards and a TD, including a spectacular 39-yard score in the back of the end zone on the Ravens' opening series of the second half vs. Cin (10/24); his 6 receiving TDs in 2021 tied (Michael

Jackson – 1996) for the most by a Raven through the first seven games of a season ... produced a game-high nine receptions for 116 yards, marking his third 100-yard game this season and fifth of his career, in the 34-31 OT win vs. Min (11/7); had seven catches for 103 yards and four first downs in the second half/OT ... recorded a team-high eight receptions for 51 yards in the 16-10 win vs. Cle (11/28); established new single-season personal bests in receptions (60) and receiving yards (770) in the contest ... recorded a career-high 10 catches for 43 yards vs. GB (12/19), teaming with TE Mark Andrews (also 10 receptions) to become the first duo in Ravens franchise history with doubledigit catches in the same game; it also marked his seventhstraight game producing at least five catches ... posted three catches for 27 yards vs. Pit (1/9/22), eclipsing 1,000 receiving yards (1,008) on the season.

#### COLLEGE:

In two season (2017-18) at Oklahoma, registered 132 catches for 2,413 yards and 17 TDs, averaging 89.4 receiving yards per game and 18.3 yards per catch ... playing alongside QB Kyler Murray in 2018, named first-team All-American (AP, ESPN, Sports Illustrated), first-team All-Big 12 and was a Biletnikoff Award semifinalist after catching 75 passes for 1,318 yards and 10 TDs in 14 games (13 starts) ... ranked 14th nationally with 94.1 receiving yards per game and his 1,318 receiving yards ranked as fourth-most in school single-season history ... tied for the national lead in receptions of 40+ yards (11), 50+ yards (7) and 60+ yards (4) ... posted 100+ receiving yards in six games ... paired with CeeDee Lamb to give OU its first duo to each record 1,000+ receiving yards in a season ... in his first season at OU in 2017, earned All-Big 12 Honorable Mention honors after playing in 13 games (8 starts) and totaling 57 receptions for 1,095 yards and seven TDs ... averaged 19.2 yards per catch to rank 18th nationally ... posted team highs of eight catches and 114 yards while scoring a TD vs. Georgia in the CFP Semifinal at Rose Bowl (1/1/18) ... prior to transferring to Oklahoma, played one year (2016) at College of the Canyons (Santa Clarita, CA) where he totaled 50 receptions for 754 yards and 10 TDs ... also returned 13 kickoffs for 402 yards and a TD and returned nine punts for 182 yards and a TD.



### PERSONAL:

Attended Chaminade-Madonna (Hollywood, FL) High School where he starred in both football and track & field ... did not receive a college scholarship coming out of high school so he decided to attend College of the Canyons, working at Six Flags Amusement Park to help pay for school (operated the "Full

Throttle" ride) ... played Pop Warner football in Florida with future NFL teammate Lamar Jackson ... in July of 2021, was awarded a "Key to the City" of Hollywood, FL ... received the nickname "Hollywood" after announcer Gus Johnson coined the name while calling an Oklahoma game in 2017 ... cousin of WR Antonio Brown ... majored in Human Relations at Oklahoma.

	BROWN CAREER STATS												
					RUSHING								
DATE	TEAM	GP	GS	NO.	YDS.	AVG.	LG	TD	NO.	YDS.	AVG.	LG	TD
2019	Ravens	14	11	46	584	12.7	83t	7	0	0	0.0	0	0
2020	Ravens	16	14	58	769	13.3	70t	8	1	1	1.0	1	0
2021	Ravens	16	16	91	1,008	11.1	49t	6	1	5	5.0	5	0
NFL TC	NFL TOTALS 46 41 195 2,361 12.1 83T 21									6	3.0	5	0

	BROWN POSTSEASON STATS												
RECEIVING RUSHING													
DATE	TEAM	GP	GS	NO.	YDS.	AVG.	LG	TD	NO.	YDS.	AVG.	LG	TD
2019	Ravens	1	1	7	126	18.0	38	0	0	0	0.0	0	0
2020	Ravens	2	1	11	196	17.8	30	0	2	19	9.5	15	0
NFL TO	NFL TOTALS 3 2 18 322 17.9 38								2	19	9.5	15	0

				BROW	N CAI	REER	STATS	1					
			KICKOFF	RETURNS		PUNT RETURNS							
DATE	TEAM	RET.	YDS.	AVG.	LG	TD	NO.	FC	YDS.	AVG.	LG	TD	
2019	Ravens	0	0	0.0	0	0	0	0	0	0.0	0	0	
2020	Ravens	1	30	30.0	30	0	0	0	0	0.0	0	0	
2021	Ravens	0	0	0.0	0	0	0	0	0	0.0	0	0	
NFL TC	TALS	1	30	30.0	30	0	0	0	0	0.0	0	0	

### SINGLE-GAME HIGHS: OFFENSIVE

1 at Las Vegas Raiders, Sep 13, 2021 **Rush Attempts** 

...1 more at 1.

**Rushing Yards** 5 at Las Vegas Raiders, Sep 13, 2021 Longest Runs 5 at Las Vegas Raiders, Sep 13, 2021 Receptions 10 vs. Green Bay Packers, Dec 19, 2021 **Receiving Yards** 147 at Miami Dolphins, Sep 08, 2019 Receiving Average 36.8 at Miami Dolphins, Sep 08, 2019 Longest Reception 83t at Miami Dolphins, Sep 08, 2019

**Receiving TDs** 

All-Purpose Yards **Kickoff Returns Kickoff Return Yards** Most TDs

2 vs. Indianapolis Colts, Oct 11, 2021 ...3 more at 2.

147 at Miami Dolphins, Sep 08, 2019 1 vs. Cincinnati Bengals, Oct 11, 2020 30 vs. Cincinnati Bengals, Oct 11, 2020 Longest Kickoff Return 30 vs. Cincinnati Bengals, Oct 11, 2020 2 vs. Indianapolis Colts, Oct 11, 2021 ...3 more at 2.

Miscellaneous Tackles 1 at Detroit Lions, Sep 26, 2021 ...2 more at 1.

### SINGLE-GAME HIGHS - POSTSEASON: OFFENSIVE

**Rush Attempts Rushing Yards Longest Runs** Receptions

2 at Tennessee Titans, Jan 10, 2021 19 at Tennessee Titans, Jan 10, 2021 15 at Tennessee Titans, Jan 10, 2021 7 at Tennessee Titans, Jan 10, 2021 ...1 more at 7.

**Receiving Yards** Receiving Average **Longest Reception** All-Purpose Yards

126 vs. Tennessee Titans, Jan 11, 2020 21.8 at Buffalo Bills, Jan 16, 2021 38 vs. Tennessee Titans, Jan 11, 2020 128 at Tennessee Titans, Jan 10, 2021

## ZAVEN COLLINS

### 25 LINEBACKER 6-4 260

**COLLEGE:** Tulsa

**HOW ACQUIRED: D1-21** 

**YEARS NFL/CARDINALS: 2/2** 

**HOMETOWN:** Hominy, OK

**DOB:** May 19, 1999



### **NOTECARDS**

- Selected by the Cardinals in the first round (16th overall) of the 2021 NFL Draft out of Tulsa. Was the second LB taken in the '21 draft (Micah Parsons, 12th to Cowboys) and the fourth defender selected.
- Appeared in every contest and made six starts during his rookie campaign in 2021 on his way to 25 tackles (13 solo), one tackle for loss and three passes defensed.

### **PRO CAREER:**

Selected by the Cardinals in the first round (16th overall) of the 2021 NFL Draft.

2021: Played in all 17 games (six starts) as a rookie and recorded 25 tackles (13 solo), a tackle for loss and three passes defensed on defense while adding a solo tackle on special teams ... started and notched a tackle in his NFL debut @ Ten (9/12) ... tallied a solo tackle and two passes defensed including à third down breakup to force a Viking's punt leading to a Cardinals TD on the next drive vs. Min (9/19) ... recorded four tackles, including a fourth down stop in the first quarter to force a 49ers turnover on downs vs. SF (10/10) ... recorded four tackles (two solo) for a defense that held the Texans to just 42 rushing yards and shut them out in the second half vs. Hou (10/24) ... posted two tackles (one solo) and one pass defensed for a defense that held the Cowboys rushing attack to just 45 total yards from scrimmage @ Dal (1/2/22) ... recorded a tackle on defense and a solo tackle on special teams in his playoff debut @ LAR (1/17/22).

#### **COLLEGE:**

Three-year letterwinner at Tulsa where he was named the 2020 National Defensive Player of the Year after winning the Bronko Nagurski Trophy and the Chuck Bednarik Award ... played in 32 career games (30 starts) and had 236 career tackles, 29 tackles for loss, 7.5 sacks, eight passes defensed, five INTs (two returned for TDs), three forced fumbles and three fumble recoveries ... also had two career blocked kicks (FG, PAT) ... started all eight games in a shortened season and was named the recipient of the Bronko Nagurski Trophy, the Chuck Bednarik Award and the Lombardi Award as a junior in 2020 ... named the CFB on FOX Defensive Player of the Year and finished as the runner-up for the Butkus Award, given to the nation's top linebacker ... first-team All-American selection by the Associated Press, FWAA, AFCA, The Sporting News, Walter Camp Foundation, USA Today, CBS Sports, Pro Football Focus, The Athletic and Phil Steele Magazine ... named the unanimous AAC Defensive Player of the Year as well as earning unanimous first-team all-AAC honors ... was named National Defensive Player of the Week three times and the AAC Defensive Player of the Week four times ... totaled 54 tackles, 11.5 tackles for loss, 4.0 sacks, four INTs for 152 return yards and two TDs, two passes defensed, one forced fumble, one fumble recovery and one safety ... ranked second in the nation in INT return yards behind only Mississippi State CB Emmanuel Forbes (183) ... started all 12 games and earned second-team all-conference honors totaling a career-high 97 tackles, 2.0 sacks, three passes defensed, one fumble recovery and one blocked PAT as a sophomore in 2019 ... played all 12 games and started the final 10 contests at LB in 2018, beginning a streak of 30 consecutive starts to end his Tulsa career ... named to the (FWAA) and USA Today Freshman All-America teams after recording 85 tackles, 9.5 tackles for loss, 1.5 sacks, three QB hurries, three passes defensed, one forced fumble, one fumble recovery, one INT and one blocked FG ... redshirted as a true freshman in 2017.

### **PERSONAL:**

Attended Hominy (OK) High School where he played quarterback, linebacker and safety and was also the school's valedictorian with a 4.0 GPA ... a four-year starter on both offense and defense, he led Hominy to the Class A state title as a senior ... posted a 41-12 record in his four seasons, including a 14-0 mark as a senior ... put up 4,084 rushing yards and 54 TDs, and passed for another 3,056 yards and 32 TDs as a QB during his career ... as a senior in 2016, earned first-team All-State honors as a DB and was ranked #24 on The Oklahoman's Super 30 ... named to the OCA Class A East all-star team ... rushed for 1,520 yards and 27 TDs and completed 83-of-143 passes for 1,600 yards and 23 TDs ... also totaled 91 tackles, three INTs and a fumble recovery on defense in leading the team to a state title ... rushed 204 times for 1,594 yards and 25 TDs as a junior QB, while completing 54-of-124 passes for 826 yards and nine TDs ... collected 69 tackles and four INTs ... also played baseball, basketball and participated in the shot-put and relays in track and field at Hominy ... before every game, dating back to high school, Collins receives a good luck text from his mom, Haley; every text ends the same: \( \mathbb{M} \)Stay your path" ... as a five-year old, inspired by the 2004 Summer Olympics, took up gymnastics, competing in the floor routine, high-bars and still rings ... majored in Exercise and Sports Science/Pre-Med.



						C	OLL	_IN	s c	ARE	EER	≀ ST	ΆΊ	rs												
						TA	CKLE	S			IN	ITERC	EPTI	ONS	6	ı	FUN	1BLE	s			ST			MIS	SC
DATE TEAM	GP	GS	TK	S	Α	TFL	YDS	SK	YDS	QBH	NO	YDS	LG	TD	PD	FF	FR	TD	YDS	TK	S	Α	FF	FR	S	Α
2021 Cardinals	17	6	25	13	12	1	1	0.0	0.0	0	0	0	0	0	3	0	0	0	0	1	1	0	0	0	0	0
NFL TOTALS	17	6	25	13	12	1	1	0.0	0.0	0	0	0	0	0	3	0	0	0	0	1	1	0	0	0	0	0

						(	CO	LLII	NS	PO:	STS	EA!	102	<b>1</b> S	TA	TS	;										
							T.	ACKLI	ES			IN	ITERC	EPT	IONS			FUN	IBLE:	S			ST			MI	SC
DATE	TEAM	GP	GS	TK	S	Α	TFL	YDS	SK	YDS	QBH	NO	YDS	LG	TD	PD	FF	FR	TD	YDS	TK	S	Α	FF	FR	S	Α
2021	Cardinals	1	1	1	0	1	0	0	0.0	0.0	0	0	0	0	0	0	0	0	0	0	1	1	0	0	0	0	0
NFL TO	TALS	1	1	1	0	1	0	0	0.0	0.0	0	0	0	0	0	0	0	0	0	0	1	1	0	0	0	0	0

#### SINGLE-GAME HIGHS: DEFENSIVE

**Total Tackles** 4 vs. Houston Texans, Oct 24, 2021

**Passes Defensed** Tackles For Loss ...1 more at 4.

Solo Tackles 2 vs. Carolina Panthers, Nov 14, 2021

...4 more at 2.

SINGLE-GAME HIGHS - POSTSEASON: DEFENSIVE

**Total Tackles** 1 at Los Angeles Rams, Jan 17, 2022 Special Teams Tackles 1 at Los Angeles Rams, Jan 17, 2022

#### PFWA ARIZONA CHAPTER RECOGNIZES MURRAY AND HICKS IN 2021

In 2021, Arizona Cardinals QB Kyler Murray and LB Jordan Hicks were honored by the Arizona Chapter of the Pro Football Writers of America. Murray received the Lloyd Herberg MVP Award for his outstanding performance this year and Hicks earned the Steve Schoenfeld Good Guy Award for his cooperation and insight in dealing with the media.

The MVP award was named after Lloyd Herberg, former Cardinals beat writer for the Arizona Republic. Herberg covered the Cardinals from 1988, when the team moved to Arizona, until his death in May of 1994. Herberg fought a courageous battle with cancer. The good guy award is named after another former Arizona Republic writer. Schoenfeld covered the Cardinals and the NFL for the Republic from 1988 to 2000. A former national president of the PFWA, Schoenfeld was killed by hit-and-run driver in October of 2000.

#### **LLOYD HERBERG MVP AWARD WINNERS**

2021 - Kyler Murray 2020 - DeAndre Hopkins 2019 - Kyler Murray 2018 - Chandler Jones 2017 - Chandler Jones 2016 - David Johnson 2015 - Carson Palmer 2014 - Jared Veldheer 2013 - Karlos Dansby 2012 - Daryl Washington 2011 - Calais Campbell 2010 - Kerry Rhodes 2009 - Darnell Dockett 2008 - Kurt Warner 2007 - Larry Fitzgeradl 2006 - Adrian Wilson 2005 - Anguan Boldin 2004 - Bertrand Berry 2003 - Anguan Boldin 2002 - L.J. Shelton

#### STEVE SCHOENFELD GOOD GUY AWARD WINNERS

2 vs. Minnesota Vikings, Sep 19, 2021

1 at Cleveland Browns, Oct 17, 2021

2021 - Jordan Hicks 2020 - D.J. Humphries 2019 - Justin Pugh 2018 - Corey Peters 2017 - Frostee Rucker 2016 - Kevin Minter 2015 - Tyrann Mathieu 2014 - Larry Foote 2013 - Lyle Sendlein 2012 - Paris Lenon 2011 - Larry Fitzgerald 2010 - Tim Hightower 2009 - Kurt Warner 2008 - Rod Hood 2007 - Calvin Pace 2006 - Obafemi Ayanbadejo 2005 - Kurt Warner 2004 - James Darling 2003 - Marcus Bell 2002 - Pete Kendall 2001 - Frank Sanders

2001 - Kwamie Lassiter

### JAMES CONNER

### 6 | RUNNING BACK | 6-1 | 233

**COLLEGE:** Pittsburgh

**HOW ACQUIRED: UFA-21 (Pit)** 

YEARS NFL/CARDINALS: 6/2

**HOMETOWN:** Erie, PA

**DOB:** May 5, 1995





#### PRO BOWL SELECTION: 2018, 2021

#### **NOTECARDS**

- Signed a one-year contract with the Cardinals on 4/13/21 as an unrestricted free agent following four seasons (2017-20) with Pittsburgh. Re-signed with Arizona in March of 2022, agreeing to a three-year contract.
- A two-time Pro Bowl (2018, '21), two-time Player of the Week (Week 8 of 2018; Week 8 of 2019) and one-time Player of the Month (October of 2018) selection.
- Earned Pro Bowl honors for the second time in his career during his inaugural season with Arizona in 2021, becoming just the fifth Cardinals RB to receive Pro Bowl honors during his first season with the team: Ollie Matson (1952), Johnny Roland (1966), Ottis Anderson (1979) and Johnny Johnson (1990).
- Played in 15 games (6 starts) during the regular season in 2021 and finished the year with 752 yards and 15 rushing on 202 rushing attempts while adding 37 receptions for 375 yards and three TDs. Also scored the Cardinals lone TD in the Wild Card matchup.
- His 18 total TDs marked the second-highest single-season total in Cardinals history and ranked third in the NFL in 2021. His 15 rushing TDs also represented the second-highest single-season total in team annals and ranked second in the NFL last season.
- All 18 of his TDs during the 2021 regular season came in his final 13 games played. Had six games with multiple TDs last season, joining RB David Johnson (8 in 2016) as the only players in franchise history to have at least six such performances in a single season.
- Had at least one TD (rushing or receiving) in seven consecutive games (Games 7-13) in 2021, tied for the longest streak in franchise history. Included in that stretch was a streak of five straight games with a rushing TD, tying the longest such streak in team history.
- In Arizona, has reunited with RBs coach James Saxon who was his position coach in Pittsburgh between 2017-18. Saxon has been Conner's position coach during both of his Pro Bowl seasons.
- Earned his first career Pro Bowl selection with the Steelers in 2018, when he rushed for 12 TDs (third in the NFL) and 973 yards while catching 55 passes for 497 yards a TD in just 13 games.
- With the Steelers, appeared in 50 games (33 starts) and ran for 2,302 yards and 22 TDs on 532 carries (4.3-yard avg.) along with 124 receptions for 963 yards and four TDs.
- After tearing his MCL during the first game of his junior year at the University of Pittsburgh (2015), attended rehab and began experiencing excessive fatigue and other symptoms, leading doctors to perform a chest x-ray that revealed Hodgkin's Lymphoma. He endured 12 rounds of chemotherapy and completed his last chemo appointment on May 9, 2016. On May 23, 2016, he announced that he was cancer free.

#### PRO CAREER:

Selected by Pittsburgh in the third round (105<sup>th</sup> overall) of the 2017 NFL Draft and spent his first four seasons with the Steelers. Signed a one-year contract with the Cardinals as an unrestricted free agent on 4/13/21. Re-signed with Arizona on a three-year contract through the 2024 season on 3/14/22.

**2021:** Named to his second career Pro Bowl and first with the Cardinals after ranking third in the NFL with 18 total TDs and tied for second with 15 rushing TDs; both marks were the second-best of their respective statistic in franchise single season history ... totaled 752 yards and 15 TDs on 202 carries and added 375 yards and three TDs on 37 receptions out of the backfield in 15 games ... gained a team-high 43 rushing yards on 11 attempts and had two rushing TDs for his first points as a Cardinal @ Jax (9/26) ... rushed for 50 yards and two TDs on 18 carries and added 16 receiving yards on two receptions @ LAR (10/3); combined with his two-TD performance in Week 3, had four rushing TDs in a two-game stretch, setting a career high through the first four games of a season; marked the third time in his career posting back-to-back games with multiple TDs and his first time since Games 5-7 of the 2018 season; became the

third Cardinals player in the last 22 years to have multiple rushing TDs in back-to-back games ... ran for 29 yards and one TD on a team-high 10 carries while adding an eight yard reception out of the backfield vs. SF (10/10); marked his most rushing TDs (five) in a three game stretch since having six in Games 5-7 during his Pro Bowl season in 2018 ... ran for 64 yards on 10 attempts (6.4 avg.) and recorded the team's only rushing TD vs. Hou (10/24) ... totaled 22 yards and two TDs on just five rushing attempts vs. Green Bay (10/28) ... rushed for 96 yards and two TDs on 21 carries (4.6 avg.) while adding 77 yards and a TD on five receptions @ SF (11/7); joined Dallas RB Ezekiel Elliott (@ Pit 11/13/16) as the only players in the last six seasons (2016-21) to have: 95+ yards and 2+ TDs rushing & 75+ yards and 1+ TD receiving in a single game; his 11 total TDs through Week 9 leads the NFL; only five players in franchise history had more rushing TDs in an entire season than Conner has through nine games; Conner is just the third player in franchise history with 10+ rushing TDs in the first nine games of a season; joins Tim Hightower (10 in 2008) and Ernie Nevers (10 in 1929) as the only players in Cardinals history to have 10+ rushing TDs in their first season with the team ... led the team in carries (10) and rushing yards (39) for one TD and added three receptions for 25 yards through the air vs. Car (11/14); his 12

total TDs and 11 rushing TDs both lead the NFL through Week 10 ... led the team with 62 rushing yards on 21 attempts with one TD and added five receptions for 37 yards as part of an offense whose +108 scoring differential leads the NFC and ranks third in the NFL through Week 11 @ Sea (11/21); it was his fifth consecutive game with at least one rushing TD, tying the franchise record; Conner's TD was also his 12th rushing TD of the season, tying his career high (12 in 2018); only two players in franchise history had more rushing TDs in an entire season than Conner has through 11 games in 2021; he now has 13 total TDs (12 rushing, 1 receiving), tying his career high (also had 13 in 2018 - 12 rushing, 1 receiving); only five players in franchise history have more TDs in a single season; Conner's 13 total TDs and 12 rushing TDs both rank second in the NFL through Week 11 ... led the team in rushing yards (75 on 20 attempts) and receiving yards (36 on two receptions) and added a receiving TD for an offense who became just the fifth team in NFL history to go at least five straight games without a turnover @ Chi (12/5); on the season, Conner's 14 TDs (12 rushing, two receiving) represent a new career high; only four players in franchise history had more TDs in a season than Conner has in 2021; his 14 total TDs are tied for third-highest in the NFL through Week 13 ... scored both Arizona TDs on 13 carries for 31 yards and set career-bests in receptions (nine) and receiving yards (94) vs. LAR (12/13); with his two TD performance, Conner has registered a TD in seven consecutive games which ties the franchise record set by John David Crow (1959-60) ... inactive (heel) vs. Ind (12/25) and @ Dal (1/2/22) ... in his return from injury, led the team with 52 yards and one TD on 15 rushing attempts and added 41 yards and one TD on six receptions vs. Sea (1/9/22); including his Week 18 performance, Conner recorded a career-high 15 rushing TDs this season; in franchise history only David Johnson (16 in 2016) had more rushing TDs in a single season; his 18 total TDs on the year is the second-most in franchise history (David Johnson totaled 20 TDs in 2016) ... recorded Arizona's only TD on a red zone rush attempt in his

Cardinals playoff debut @ LAR (1/17/22).

#### **COLLEGE:**

Played in 39 games in four seasons at Pitt (2013-16), and left ranked second in school history in rushing yards (3,733), total TDs (56) and rushing TDs (52), trailing only Tony Dorsett in all three ... set ACC records for career rushing TDs and total TDs ... returned to action in 2016 after enduring a season-ending knee injury in 2015, as he was later diagnosed with Hodgkin's lymphoma ... in 2016, named 1st-team All-ACC and earned the Disney Sports Spirit Award, the FWAA Courage Award, the Brian Piccolo Award and the Maxwell Club Thomas Brookshier Spirit Award ... ran for 1,092 yards and 16 TDs and added 21 receptions for 302 yards and four TDs in 13 games ... as a junior in 2015, played in one game and had 77 yards and two TDs on eight carries before suffering a knee injury ... as a sophomore in 2014, set career highs for carries (298), rushing yards (1,765) and rushing TDs (26) in 13 games ... his 26 rushing TDs, 26 total TDs and 156 points all set school single-season records while his 26 rushing TDs also represented an ACC record ... named 1stteam All-ACC and earned ACC Player of the Year honors ... also named a first-team All-American by the American Football Coaches Association becoming the first Pitt RB to garner firstteam accolades in 27 years (Craig "Ironhead" Heyward in 1987) ... as a freshman in 2013, ran for 799 yards and eight TDs on 146 carries in 12 games.

#### **PERSONAL:**

Attended Erie McDowell (Erie, PA) High School where he played RB and saw action on defense ... led the school to the quarterfinals of the PIAA Class AAAA playoffs his senior season after rushing for 1,680 yards and 21 TDs ... as a senior, set a school single-season record with 164 points, including 26 TDs ... also set school records for sacks in a season (12.0 as a senior) and in a career (17.0) ... majored in Administration of Justice.

#### CARDINALS IN THE COMMUNITY

James Conner began his journey in Arizona in 2021 after spending eight years in the city of Pittsburgh as a Pittsburgh Panther and Pittsburgh Steeler. A published author, Conner's moving story as a cancer survivor has inspired many and created a significant impact in the community.

One of the people inspired by Conner was Carrie Richards, a collaborative practice nurse who became close with Conner while he was undergoing treatment at UPMC Hillman Cancer Center in Pittsburgh. In 2019, Richards was diagnosed with Hodgkin's lymphoma the same form of cancer Conner was treated for in 2016. In June of 2022, Conner returned to his hometown to present Richards with the 2022 James Conner Courage Award at the 7th annual Dr. Stanley Marks Blood-Cancer Research Foundation Dinner. After Conner was declared cancer free in 2016, Dr. Marks renamed his annual courage award in honor of the former Pitt star.

Last year during training camp with the Cardinals, Conner participated in a zoom meeting with the NFL Flag Football girls team and shared his advice and experience as a professional athlete.

In January of 2021, Conner teamed up with USAA and the Air Force Sergeants Association to award Command Chief Master Sergeant Louis Boykin with a trip to Miami to watch Super Bowl LIV. Conner then met Boykin and other military members in the USAA Salute to Service Lounge during Super Bowl Weekend.

In November of 2020, he donated 200 turkeys to the Second Harvest Food Bank of Northwestern Pennsylvania in his hometown of Erie, PA. He also partnered with Steelers teammates Cameron Heyward, Maurkice Pouncey and JuJu Smith-Schuster to provide local agencies with turkeys and Thanksgiving meals, serving more than 950 families in Pittsburgh, Erie and Long Beach, CA.

In honor of World Cancer Day, Conner visited patients at UMPC Hillman Cancer Center in February of 2020. His goal was a simple one, to encourage and bring hope to patients battling cancer.

In October of 2019, as a frequent participant in the Make-A-Wish Foundation, Conner surprised Andre Jenkins, a 19-year-old undergoing treatment for leukemia with tickets to the Steelers Monday Night Football game.

That same month, Conner was a recipient of the 2019 Ed Block Courage Award, an award voted on by teammates and given to a player who has shown courage either coming back from an injury or a life-altering situation.

					CONN	ER CAI	REER	STAT	ſS				
					RUS	HING				REC	EIVING		
DATE	TEAM	GP	GS	NO.	YDS.	AVG.	LG	TD	NO.	YDS.	AVG.	LG	TD
2017	Steelers	14	0	32	144	4.5	23	0	0	0	0.0	0	0
2018	Steelers	13	12	215	973	4.5	30	12	55	497	9.0	29	1
2019	Steelers	10	10	116	464	4.0	25	4	34	251	7.4	26t	3
2020	Steelers	13	11	169	721	4.3	59	6	35	215	6.1	18	0
2021	Cardinals	15	6	202	752	3.7	35	15	37	375	10.1	45t	3
NFL TO	OTALS	65	39	734	3,054	4.2	59	37	161	1,338	8.3	45T	7

				C	ONNER	POSTS	SEASC	ON ST	ATS				
					RU:	SHING				REC	EIVING		
DATE	TEAM	GP	GS	NO.	YDS.	AVG.	LG	TD	NO.	YDS.	AVG.	LG	TD
2020	Steelers	1	1	11	37	3.4	9	1	5	30	6.0	9	0
2021	Cardinals	1	0	4	19	4.8	11	1	1	5	5.0	5	0
NFL TO	TALS	2	1	15	56	3.7	11	2	6	35	5.8	9	0

#### SINGLE-GAME HIGHS: OFFENSIVE

**Rush Attempts Rushing Yards Longest Runs Rushing TDs** 

31 at Cleveland Browns, Sep 09, 2018 146 vs. Cleveland Browns, Oct 28, 2018 Rushing Average 6.9 at Jacksonville Jaquars, Nov 22, 2020 59 vs. Denver Broncos, Sep 20, 2020 2 vs. Los Angeles Rams, Dec 13, 2021 ...9 more at 2.

Receptions **Receiving Yards**  9 vs. Los Angeles Rams, Dec 13, 2021 94 vs. Los Angeles Rams, Dec 13, 2021 **Receiving Average Longest Reception Receiving TDs** 

**All-Purpose Yards** Most TDs

Miscellaneous Tackles 1 at Detroit Lions, Dec 19, 2021

18.8 vs. Atlanta Falcons, Oct 07, 2018 45t at San Francisco 49ers, Nov 07, 2021 1 vs. Seattle Seahawks, Jan 09, 2022

212 vs. Cleveland Browns, Oct 28, 2018 3 at San Francisco 49ers, Nov 07, 2021

...4 more at 1.

...6 more at 1.

#### SINGLE-GAME HIGHS - POSTSEASON: OFFENSIVE

**Rush Attempts Rushing Yards** Rushing Average **Longest Runs Rushing TDs** 

11 vs. Cleveland Browns, Jan 10, 2021 37 vs. Cleveland Browns, Jan 10, 2021 3.4 vs. Cleveland Browns, Jan 10, 2021 11 at Los Angeles Rams, Jan 17, 2022 1 at Los Angeles Rams, Jan 17, 2022 ...1 more at 1.

Receptions 5 vs. Cleveland Browns, Jan 10, 2021 **Receiving Yards Receiving Average Longest Reception** All-Purpose Yards Most TDs

30 vs. Cleveland Browns, Jan 10, 2021 6.0 vs. Cleveland Browns, Jan 10, 2021 9 vs. Cleveland Browns, Jan 10, 2021 67 vs. Cleveland Browns, Jan 10, 2021 1 at Los Angeles Rams, Jan 17, 2022 ...1 more at 1.

### TAEDA

#### SAFETY 6-1 201

**COLLEGE:** Virginia Tech

**HOMETOWN:** Warner Robins, GA

**DOB:** October 8, 1998

**HOW ACQUIRED: FA-22** 



### **ROOKIE**





COLLEGE:
Played his final year in college at Virginia Tech (2021) after spending his first three seasons (2017-19) at Vanderbilt ... opted out of the 2020 season due to Covid-19 concerns ... appeared in 46 collegiate games and accumulated 181 total tackles (121 solo), 9.5 tackles for loss, four INTs, seven passes defensed, 1.5 sacks and two forced fumbles ... as a senior at Virginia Tech in 2021, appeared in all 13 games (10 starts) and ranked fifth on the team with 73 tackles, adding four tackles for loss, a pass defensed and a forced fumble ... during his three seasons (2017-19) at Vanderbilt, appeared in 35 games and tallied 108 tackles (74 solo), 5.5 tackles for loss, three INTs, three passes defensed and 1.5 sacks ... started nine games at safety as a junior in 2019, collecting 57 tackles (35 solo) with three INTs

and a forced fumble ... played 13 games (eight starts) and had 45 tackles (35 solo) with 5.5 tackles for loss as a sophomore in 2018 ... appeared in 11 games and was one of five true freshman to see action in 2017.

#### **PERSONAL:**

Attended Northside (Warner Robins, GA) High School where he lettered in football and soccer ... finished his prep career with more than 200 tackles, 13 INTs and 20 passed defensed ... helped lead the football team to the 5A state title as a sophomore in 2014 ... was an All-State performer in soccer ... has two brothers (Brandon and Darious) who both played in the Canadian Football League ... earned a degree in Sociology at Vanderbilt.

#### CARDINALS PLAYER AND COACH BIRTHDAYS

#### **JANUARY**

- 3 Brian Natkin
- 4 Josh Miles
- 7 Andre Baccellia
- 8 Don Shumpert
- 10 Budda Baker
- 12 Jeff Rodgers
- 15 Jesse Luketa
- 18 Byron Murphy Jr.
- 24 Antonio Hamilton
- 30 Stephen Anderson
- **FEBRUARY**

#### 9 Mike Bercovici

- 11 Deionte Thompson
- 14 Marquis Hayes
- 22 Shawn Jefferson

#### **MARCH**

- 3 Marco Wilson
- 10 Charles Washington
- 12 Greg Williams
- 13 Markus Golden
- 18 Spencer Whipple
- 22 J.J. Watt
- 23 James Saxon
- 25 Matt Burke
- 27 Darrell Baker Jr.
- 28 Sean Harlow

#### **APRIL**

- 3 Josh Jackson
- 12 Maxx Williams
- 13 Eno Benjamin

- 15 Darrel Williams
- 19 Justin Murray
- 25 Chandler Wooten
- 26 James Wiggins

#### MAY

- 5 James Conner
- 5 Michael Dogbe
- 19 Zaven Collins
- 29 Greg Dortch

#### JUNE

- 4 Marquise Brown
- 5 Danny Isidora
- 6 DeAndre Hopkins
- 6 Manny Jones
- 8 Kelvin Beachum
- 9 Rondale Moore
- 9 Ezekiel Turner
- 10 Ronald Booker
- 21 Josh Jones
- 21 Greg Long
- 24 Devon Kennard

#### JULY

- 1 Cameron Thomas
- 5 Aaron Brewer
- 12 Rodnev Hudson
- 12 Mviai Sanders
- 13 Lecitus Smith
- 16 Jace Whittaker
- 18 Jalen Thompson
- 24 Bernhard Seikovits
- 26 Isaiah Simmons

- 27 Ben Niemann 29 Cameron Turner
- 31 A.J. Green

#### **AUGUST**

- 7 Kyler Murray
- 9 Dennis Gardeck
- 9 Kliff Kingsbury
- 9 Sean Kugler
- 10 Matt Prater
- 11 Andy Lee
- 15 Justin Pugh
- 20 Zach Allen
- 20 Nick Vigil
- 21 Koda Martin
- 23 Leki Fotu
- 23 Trace McSorley
- 27 Rashard Lawrence

#### **SEPTEMBER**

- 2 Will Hernandez
- 5 Colt McCoy
- 12 Jonathan Ledbetter
- 20 Vance Joseph
- 21 Steve Heiden
- 22 Rob Grosso
- 28 Charlie Bullen
- 29 Buddy Morris
- 30 Kennv Bell
- 30 Jonathan Ward

#### **OCTOBER**

2 Marcus Robertson 7 JaVonta Payton

- 8 Tae Daley
- 9 Jontre Kirklin
- 17 Rusty McKinney
- 18 Devin Fitzsimmons
- 22 Antoine Wesley
- 26 Keaontay Ingram
- 26 Christian Matthew

#### **NOVEMBER**

- 2 Chris Pierce Jr.
- 5 Bill Davis
- 6 Rashaad Coward
- 10 Zach Ertz
- 14 Jarrett Guarantano
- 16 Victor Dimukeje
- 18 Andy Isabella
- 22 Trey McBride

#### **DECEMBER**

- 11 Joe Walker
- 15 Connor Senger

28 D.J. Humphries

- 16 Tanner Vallejo
- 28 Cody Ford
- \*Italics indicates coach

### VICTOR DIMUKEJE

52 LINEBACKER | 6-2 | 262

**COLLEGE:** Duke

**HOW ACQUIRED: D6a-21** 

YEARS NFL/CARDINALS: 2/2

**HOMETOWN:** Baltimore, MD

**DOB:** November 18, 1999



#### **NOTECARDS**

- Selected by Arizona with their first pick of the sixth round (210th overall) of the 2021 NFL Draft out of Duke, becoming the second Blue Devil selected by the Cardinals in the last 56 years and the first since LB Melvin Parker in the 15th round (371st overall) in 1973.
- As a rookie in 2021, appeared in 14 regular season games with the Cardinals, appearing on both defense and special teams.
- Started all 49 games played during his four-year career at Duke (2017-20), earning All-ACC accolades during his junior and senior campaigns on his way to being named a semifinalist for the 2020 Lott IMPACT Trophy.
- Moved to the United States with his family at age 8 from his native Lagos, Nigeria.

#### **PRO CAREER:**

Selected by Arizona with their first pick of the sixth round (210th overall) of the 2021 NFL Draft out of Duke.

**2021:** Appeared in 14 games recording one tackle and one QB hit on defense with three solo tackles on special teams saw action on special teams during his NFL debut @ Ten (9/12) and vs. Min (9/19) ... inactive @ Jax (9/26), @ LAR (10/3) and vs. SF (10/10) ... tallied a special teams tackle on kickoff coverage @ Cle (10/17) ... registered one tackle and one QB hit for a defense that held the Cowboys rushing attack to just 45 total yards from scrimmage @ Dal (1/2/22).

#### **COLLEGE:**

A two-time All-ACC selection (2019-20), started all 49 games he played and totaled 166 tackles, 36.0 tackles for loss, 21.5 sacks (second most in program history), 28 QB pressures, one INT, five forced fumbles and three fumble recoveries in four seasons (2017-20) at Duke ... earned honorable mention All-ACC accolades and was named a semifinalist for the Lott IMPACT Trophy, awarded to the college defensive player who makes the biggest impact for his team on and off the field as a senior in 2020 ... recorded 44 tackles, 11.5 tackles for loss (ninth in the ACC), 7.5 sacks (third), five QB pressures, two forced fumbles and one fumble recovery in 11 games (all starts) ... named second-team All-ACC and earned the team's Mike McGee Award as Duke's top defensive lineman as a junior in 2019 ... started all 12 games and totaled 41 tackles, 9.5 tackles for loss, a team-

high 8.5 sacks (tied for fourth in the ACC), 10 QB pressures and one forced fumble ... tallied the highest single-season sack total by a Blue Devil since 2002, which ranked fifth all-time in program history ... started all 13 games and recorded 41 tackles, 7.5 tackles for loss, 3.5 sacks, nine QB pressures, two forced fumbles and one fumble recovery for the ACC's fourth-ranked pass defense as a sophomore in 2018 ... received the Mike McGee Award as the team's top defensive lineman after leading the Blue Devils in both tackles for loss and sacks ... received first-team Freshman All-American accolades from ESPN, becoming the 12th first-team Freshman All-American pick in program history in 2017 ... started all 13 games and totaled 40 tackles, 7.5 tackles for loss (led all ACC freshman), 2.0 sacks, four QB pressures, one fumble recovery and a pass defensed for the conference's third-ranked scoring defense.

#### **PERSONAL:**

Last name is pronounced "dee-moo-KAY-gee" ... prepped at the Boys' Latin School of Maryland (Baltimore, MD) ... earned USA Today American Family Insurance All-USA Maryland Football second-team honors and Baltimore Sun All-Metro first-team accolades with 72 tackles, 21 tackles for loss, 10.5 sacks and two forced fumbles as a senior in 2016 ... selected to play for Team Baltimore in the Crab Bowl following his senior season and was named a 2016 Under Armour ELITE 100 postseason selection ... earned All-Maryland Interscholastic Athletic Association B Conference recognition with 42 tackles, 8.5 tackles for loss, 7.0 sacks and two fumble recoveries as a junior in 2015 ... graduated in December, 2020 with a degree in Evolutionary Anthropology.

							MIC	UKI	IJΕ	CA	REE	ER S	ST/	\TS	5											
							TACKI	.ES			IN	ITERC	EPT	ONS			FUIV	IBLE	S			ST		ľ	MI	SC
DATE	TEAM	GP	GS	TK	S	A TF	L YDS	SK	YDS	QBH	NO	YDS	LG	TD	PD	FF	FR	TD	YDS	TK	S	Α	FF	FR	S	Α
2021	Cardinals	14	0	1	0	1 (	) (	0.0	0.0	1	0	0	0	0	0	0	0	0	0	3	3	0	0	0	0	0
NFL TO	TALS	14	0	1	0	1 (	) (	0.0	0.0	1	0	0	0	0	0	0	0	0	0	3	3	0	0	0	0	0

SINGLE-GAME HIGHS: DEFENSIVE

**Total Tackles** 1 at Dallas Cowboys, Jan 02, 2022

Special Teams Tackles 1 vs. Green Bay Packers, Oct 28, 2021 ...1 more at 1.

# MICHAEL DOGBE 91 | DEFENSIVE LINEMAN | 6-3 | 280

**COLLEGE:** Temple

**HOW ACQUIRED: D7b-19** 

**YEARS NFL/CARDINALS: 4/4** 

**HOMETOWN:** Morris Plains, NJ

**DOB:** May 5, 1996



#### **PRO CAREER:**

Selected by Arizona with its second pick in the seventh round (249th overall) of the 2019 NFL Draft. Released on 9/8/20 and signed to the Cardinals practice squad on 9/9/20. Signed to a future contact with the Cardinals on 1/5/21. Signed a one-year contract with Arizona on 3/14/22.

**2021:** Appeared in 16 games (one start) and tallied careerhighs in tackles (27), solo tackles (14) and QB hits (two) including his first fumble recovery; also made 1.0 sack and one tackle for loss ... registered three tackles, a sack, one tackle for loss and one QB hit for a defense that held the NFL's two-time leading rusher Derrick Henry to 58 yards on 17 attempts (3.4 avg.) @ Ten (9/12) ... recovered a Baker Mayfield fumble which led to a Cardinals scoring drive @ Cle (10/17) ... registered three tackles (two solo) and one QB hit that forced an errant Texans pass on third down to force a punt vs. Hou (10/24) ... registered one solo tackle for a defense that held the Cowboys rushing attack to just 45 total yards from scrimmage @ Dal (1/2/22) ... made his playoff debut @ LAR (1/17/22).

#### **COLLEGE:**

Played 54 games and recorded 158 tackles, 19.5 tackles for loss,

8.5 sacks and five forced fumbles ... totaled 72 tackles, 12.5 tackles for loss, a team-high 7.0 sacks and three forced fumbles after being awarded a coveted single-digit jersey, given to the nine toughest players on the team, as a senior in 2018 ... had 26 tackles in 12 games (all starts) as a junior in 2017 ... started nine games and had 43 tackles, 1.5 sacks, five tackles for loss and one forced fumble as a sophomore in 2016 ... posted 14 tackles and one forced fumble in 11 games as a redshirt freshman in 2015 ... redshirted his true freshman campaign after appearing in four games on defense and special teams in 2014.

#### **PERSONAL:**

Attended Parsippany Hills (Morris Plains, NJ) High School where he was named the Newark Star Ledger Player of the Year at DE ... led team to a 9-3 record including a trip to the NJSIAA North II, Group Three Final ... as a senior, collected 145 tackles (45 solo), 18 tackles for loss and 22.0 sacks ... a three-year letterwinner, finished his high school career with 245 tackles (74 solo), 30.0 sacks, three forced fumbles and one blocked punt ... part of the Japan 8 (8 Temple players who traveled to Japan in the spring for a week of football clinics) ... received his undergraduate degree in Strategic Communications and is currently pursuing his masters in Entrepreneurship & Innovation Management.

						C	OG	BE C	CAR	EER	STA	TS								
							TA	CKLES					NTERC	EPTIC	ONS			FUM	BLES	
DATE	TEAM	GP	GS	TK	S	Α	TFL	YDS	SK	YDS	QBH	NO	YDS	LG	TD	PD	FF	FR	TD	YDS
2019	Cardinals	8	0	5	4	1	1	3	0.0	0.0	1	0	0	0	0	0	0	0	0	0
2020	Cardinals	3	0	1	1	0	1	3	1.0	3.0	1	0	0	0	0	0	0	0	0	0
2021	Cardinals	16	1	27	14	13	1	10	1.0	10.0	2	0	0	0	0	0	0	1	0	0
NFL TO	OTALS	27	1	33	19	14	3	16	2.0	13.0	4	0	0	0	0	0	0	1	0	0

						DC	GBI	E PO	STS	EAS	ON:	STA	ΓS							
							TA	ACKLES				1	INTERC	EPTIC	NS			FUM	BLES	
DATE	TEAM	GP	GS	TK	S	Α	TFL	YDS	SK	YDS	QBH	NO	YDS	LG	TD	PD	FF	FR	TD	YDS
2021	Cardinals	1	0	0	0	0	0	0	0.0	0.0	0	0	0	0	0	0	0	0	0	0
NFL TO	OTALS	1	0	0	0	0	0	0	0.0	0.0	0	0	0	0	0	0	0	0	0	0

#### SINGLE-GAME HIGHS: DEFENSIVE

Total Tackles
Solo Tackles
Sacks

6 vs. Green Bay Packers, Oct 28, 2021 3 at Tennessee Titans, Sep 12, 2021 1.0 at Tennessee Titans, Sep 12, 2021

Fumble Recoveries
Tackles For Loss

1 at Cleveland Browns, Oct 17, 2021 1 at Tennessee Titans, Sep 12, 2021 ...2 more at 1.

...1 more at 1.0.

### GREG DORTCH

### 83 | WIDE RECEIVER | 5-7 | 175

**COLLEGE:** Wake Forest

**HOW ACQUIRED: FA-21** 

YEARS NFL/CARDINALS: 3/2

**HOMETOWN:** Richmond, VA

**DOB:** May 29, 1998



#### **PRO CAREER:**

Originally signed with the Jets as an undrafted rookie free agent on 5/10/19. Released on 9/1/19 and signed to the practice squad on 9/2/19. Signed to the Carolina active roster on 10/16/19. Released on 11/11/19 and signed to the practice squad on 11/13/19. Elevated to the Panthers active roster on 12/6/19 and released on 12/10/19. Signed to the Rams practice squad on 12/12/19 and released on 7/25/20. Signed with the Atlanta practice squad on 12/28/20 and released on 6/17/21. Signed a one-year contract with Arizona on 8/3/21. Released on 8/31/21 and signed to the practice squad on 9/1/21. Elevated to the active roster on 11/6/21, 11/13/21 and 12/25/21.

**2021:** Appeared in three games (two starts) totaling three receptions for 15 yards adding one rush for 24 yards ... saw action on special teams in his Cardinals debut vs. Ind (12/25) ... registered one catch for 10 yards and one rush for 24 yards in his first NFL start @ Dal (1/2/22) ... made two receptions for five yards in the start vs. Sea (1/9/22).

#### COLLEGE

Three-year WR who finished his college career ranked ninth in Wake Forest history in receptions (142), 13th in receiving yards (1,800) and eighth in TD receptions (17) ... tallied 19 total TDs in 20 games played ... tied the school record and ACC record for

punt return TDs in a game (2) ... set the school record in consecutive 200-yard all-purpose games (four) and total TD receptions in a game (4) ... as a sophomore in 2018, named first team All-American punt returner by Pro Football Focus, first team All-American return specialist by Sports Illustrated, first team All-American punt returner by Football Writers Association of America, first team All-ACC at both all-purpose back and as a return specialist and ESPN All-ACC team ... finished the season with 89 receptions for 1,078 yards and eight TDs ... as a freshman in 2017, posted 53 receptions for 722 yards and nine touchdownTDs in eight games ... named second team All-ACC as an all-purpose back and honorable mention as a return specialist ... redshirted during the 2016 season.

#### **PERSONAL**

Named Virginia 5-A Player of the Year in 2015 and was named All-Metro Richmond, first team All-Region 5-A South at both wide receiver and kick returner and 5-A South Region and Conference 12 Player of the Year in 2014 ... honored as the ACC's 2018 recipient of the Brian Piccolo Award given to the ACC football player who has overcome a serious injury or illness ... after his small intestine was punctured from landing on a pylon while scoring a TD against Louisville in 2017, he went on to contribute two more TDs in the 41-34 win before being rushed to the hospital for surgery.

					DORT	CH CA	REER	STAT	S				
					REC	EIVING				RU	SHING		
DATE	TEAM	GP	GS	NO.	YDS.	AVG.	LG	TD	NO.	YDS.	AVG.	LG	TD
2019	Panthers	2	0	0	0	0.0	0	0	0	0	0.0	0	0
2021	Cardinals	5	2	3	15	5.0	10	0	1	24	24.0	24	0
NFL TC	TALS	7	2	3	15	5.0	10	0	1	24	24.0	24	0

				DORTO	H CA	REER	STATS	;				
			KICKOFF	RETURNS					PUNT RETU	JRNS		
DATE	TEAM	RET.	YDS.	AVG.	LG	TD	NO.	FC	YDS.	AVG.	LG	TD
2019	Panthers	5	119	23.8	32	0	4	1	28	7.0	11	0
2021	Cardinals	4	79	19.8	31	0	3	0	24	8.0	17	0
NFL TO	OTALS	9	198	22.0	32	0	7	1	52	7.4	17	0

#### SINGLE-GAME HIGHS: RECEIVING

Receptions 2 vs. Seattle Seahawks, Jan 09, 2022
Receiving Yards 10 at Dallas Cowboys, Jan 02, 2022

Longest Reception 10 at

10 at Dallas Cowboys, Jan 02, 2022

### ZACH ERTZ 86 | TIGHT END | 6-5 | 250

**COLLEGE:** Stanford

**HOW ACQUIRED: TR-21 (Phi)** 

**YEARS NFL/CARDINALS: 10/2** 

**HOMETOWN:** Danville, CA

**DOB:** November 10, 1990



#### **NOTECARDS**

- Selected by Philadelphia in the second round (35th overall) of the 2013 NFL Draft and acquired by the Cardinals in a trade during the 2021 season; Arizona traded a 2022 5th round pick and CB Tay Gowan to the Eagles for Ertz.
- Among TEs dating back to his first year in the NFL in 2013, ranks 2nd in receptions (635), 2nd in receiving yards (6,841), 4th in touchdown receptions (41), and 4th in 100-yard receiving games (12).
- His 635 receptions rank 9th in NFL history among TEs and represent the fourth-highest total in league history by a TE in his first nine seasons behind only Travis Kelce (704), Jason Witten (696) and Tony Gonzalez (648). In NFL history, the only TEs to reach 600 receptions in fewer games than Ertz (128) were Kelce (110) and Witten (125).
- Set the NFL single-season record for receptions by a TE with 116 catches in 2018, surpassing the mark of Jason Witten (110 in 2012). His 116 catches that season set an Eagles single-season franchise record and were the second most in the NFL, trailing only Michael Thomas (125).
- The 2021 season marked Ertz's sixth with 70+ receptions. He joined Tony Gonzalez (14), Jason Witten (9), Travis Kelce (7) and Antonio Gates (6) as the only TEs in NFL history with at least six seasons of 70+ receptions.
- The 2021 season was Ertz's seventh with 700 receiving yards. He joined Tony Gonzalez (14), Jason Witten (12), Antonio Gates (10), Shannon Sharpe (9) and Travis Kelce (8) as the only TEs in NFL history with at least seven seasons of 700+ receiving yards.
- În Week 11 of the 2021 season at Seattle, recorded eight receptions for 88 yards and two TDs. It marked just the second time in franchise history a TE had 8+ receptions, 80+ receiving yards and 2+ TD receptions in a game: Jackie Smith (9 for 212 yards and 2 TDs) on 10/13/63 vs. Pittsburgh.
- Playing his first game with the Cardinals in Week 7 vs. Houston last season, Ertz caught three passes for 66 yards, including a career-long 47-yard TD reception. Combined with his five-yard TD catch in Week 6 in his final game with Philadelphia, Ertz became the first player in NFL history to have a TD reception in back-to-back games in a season for two different teams.
- Caught the game-winning touchdown in Super Bowl LII that gave the Eagles a 38-33 lead with just over two minutes left in regulation.
- Ertz's wife, Julie, is a Mesa, AZ native who attended Dobson High School from 2006-2010 before going on to global soccer stardom. She is a member of the U.S. Women's National Team and currently plays for Angel City FC of the National Women's Soccer League.

#### **PRO CAREER:**

Originally selected by Philadelphia in the second round (35th overall) of the 2013 NFL Draft. Re-signed with the Eagles to a five-year extension through the 2021 season on 1/25/16. Acquired by the Cardinals in exchange for Tay Gowan and Arizona's fifth-round selection in the 2022 NFL Draft on 10/15/21. Re-signed with Arizona on a three-year contract through the 2024 season on 3/13/22.

2021: Appeared in 11 games (all starts) with Arizona following a Week 6 trade with Philadelphia ... had 18 receptions for 189 yards and one TD in six games (three starts) for the Eagles ... recorded a single-season franchise record-tying 56 receptions for 574 yards and three TDs with the Cardinals ... named a 2022 NFLPA Alan Page Community (APC) Award finalist which recognized Ertz for going above and beyond to perform community service in his team city and/or hometown ... caught four passes for 53 yards, three first downs and a TD @ Dal (9/27) ... gained 29 yards and scored a TD on four receptions vs. TB (10/14) ... joined Arizona in a Week 6 trade (10/15) ... tallied three receptions for 66 yards (22 avg.) and one TD in his Cardinals debut vs. Hou (10/24); his 47-yard TD reception was the longest of his career; coupled with his Week 5 performance with the Eagles, Ertz became the first player in NFL history to register a TD in consecutive games for two different teams ... led the team in receiving yards (88) and total TDs (two) on eight receptions for an offense whose +108 scoring differential leads the NFC and ranks third in the NFL through Week 11 @ Sea

(11/21); his performance marks just the second time in franchise history a TE had 8+ receptions, 80+ receiving yards and 2+ TD receptions in a single game; Ertz's two TD receptions in Week 11 tied his career high and was his seventh career game with multiple TD catches ... tallied the most receptions on the team (seven) for 41 yards @ Dal (1/2/22); following his Week 17 performance, Ertz now leads all active NFL players with 77 career receptions against the Cowboys; his 77 receptions are the most ever by a TE against Dallas; his 35 total receptions at AT&T Stadium is tied with former Giants WR Hakeem Nicks for the most ever by a Cowboys opponent ... led the team in yards (84) and receptions (seven) (12.0 avg.) vs. Sea (1/9/22); with his Week 18 performance, tied the Cardinals single-season franchise record for catches by a TE (56) in just 11 games ... tallied 21 yards on three receptions in his Cardinals playoff debut @ LAR (1/17/22).

#### **COLLEGE:**

Played 38 games in three seasons (2010-12) at Stanford, posting 112 receptions for 1,434 yards and 15 TDs ... in his final season, was named a unanimous All-American with first-team honors from the American Football Coaches Association, Associated Press, Sporting News and Walter Camp Football Foundation ... led the team and all FBS TEs in receiving yards (898) and total receptions (69), both school records for a TE ... named one of three finalists for the John Mackey Award honoring the most outstanding FBS TE ... named All-Pac-12 first-team as well as a Pac-12 All-Academic honorable mention ... received the team's Outstanding Senior Award, along with Alex Debniak ... in his

junior year campaign, caught four passes for 38 yards and a TD against Oklahoma State in the Fiesta Bowl at State Farm Stadium (1/2/12) ... as a sophomore, caught his first career TD in the season opener against Sacramento State on a five-yard reception.

#### **PERSONAL**

Attended Monte Vista (CA) High School where he was a first-team all-state selection as a senior after catching 56 passes for 756 yards and 14 TDs ... listed as the fourth-best TE prospect in the nation by Scout.com, seventh by both CSTV/Tom Lemming and SuperPrep Magazine and 10th by Rivals.com ... three-year

varsity letterwinner ... first-team all-state selection by Scout.com ... two-time All-Northern California first team pick by NorCalPreps.com ... first-team All-Metro selection by the San Francisco Chronicle ... two-time Contra Costa Times All-East Bay selection ... first-team All-East Bay Athletic League choice as a senior ... 2008 Cal-Hi Sports North Coast Section Scholar Athlete of the Year ... also lettered in basketball ... wife, Julie, is a Mesa, AZ native and attended Dobson High School ... in 2018, the couple launched the Ertz Family Foundation which focuses on providing opportunities for youth to learn the value of exercise, nutrition, leadership, work ethic, accountability and teamwork.

#### **CARDINALS IN THE COMMUNITY**

Tight end Zach Ertz is in his second season with the Cardinals after spending the first nine years of his career with Philadelphia. Since entering the league in 2013, Ertz has made it his mission to give back to the communities in which he has lived and nothing has made that more clear than the creation of the Ertz Family Foundation, established in 2018.

Since Ertz and his wife, Julie, began dating while in college together at Stanford, the pair dreamed of one day creating a foundation that could help people in need. In the spring of 2018, Ertz took a trip to Haiti with his Eagles teammates and it opened his eyes to the plight of the less fortunate and served as a catalyst to launch the family foundation. The mission of the Ertz Family Foundation is to empower others by sharing faith, learning through sports, and advancing education to build supportive communities.

Last year in his first season with the Cardinals, Ertz was named the Week 9 NFLPA MVP after partnering with Arizona food banks to create the "Score More n Feed More" campaign where local food banks received 5,000 meals for every touchdown the team scored through the conclusion of the season. Ertz finished the season donating over 140,000 meals to those in need. In December, he partnered with the Boys and Girls Club of the Valley and took 15 kids on a shopping spree at Dick's Sporting Goods to help celebrate the holiday season.

A cornerstone program of Ertz's foundation was the creation of the House of Hope project. In partnership with Grace Peace Community Fellowship in Philadelphia, the House of Hope was the renovation of a building adjacent to the church with the goal to provide youth a safe place to receive career support, Wi-Fi access, healthy food options, employment support, and financial literacy. The Ertz Family foundation launched a \$900,000 campaign fundraiser to support the required renovations, general operating costs and future programming expenses. Zach and Julie Ertz pledged \$100,000 to fund the Youth Leadership Development Center that is located in the House of Hope.

In March of 2020, Ertz donated \$100,000 to the Philabundance food bank to help those in need during in height of the COVID-19 pandemic. Eagles teammate Jason Kelce also contributed \$25,000 to the cause. Earlier that offseason, the foundation hosted the Paint with the Pros event, a virtual painting session led by former Eagles All-Pro Tra Thomas. Participants took part virtually, using pre-purchased painting canvases and supplies provided by the foundation.

The foundation's first Ertz Par-Tee Golf Tournament and Reception was held in July of 2019. The event raised more than \$400,000 for sports, education, and family enrichment programs. As a part of the "Fund-a-need" campaign, the Ertz's matched every donation made to help total over \$400,000 in proceeds that supported their charity partner, College Is Real. The mission of College is Real is to help students become the first in their families to attend and graduate from college and provides grants to select Philadelphia-area charities offering educational services.

In 2018, the foundation hosted the City of Love Event and Auction Fundraiser. The fundraiser launched the Ertz Family Foundation's City of Love Fund, a grant-making program intended to support local Philadelphia and surrounding area charities that serve youth sports, education and family.



The Ertz Family Foundation officially launched in Pleasanton, CA in July of 2018. The inaugural event was a dinner and silent auction with nearly 200 guests which included family, teammates, and friends from around the sports world.

For more information about the Ertz Family Foundation, visit www.ertzfamilyfoundation.org.



					ERTZ	Z CARE	ER ST	ATS					
					RECI	EIVING				RU:	SHING		
DATE	TEAM	GP	GS	NO.	YDS.	AVG.	LG	TD	NO.	YDS.	AVG.	LG	TD
2013	Eagles	16	3	36	469	13.0	38	4	0	0	0.0	0	0
2014	Eagles	16	5	58	702	12.1	35t	3	0	0	0.0	0	0
2015	Eagles	15	7	75	853	11.4	60	2	0	0	0.0	0	0
2016	Eagles	14	12	78	816	10.5	30	4	0	0	0.0	0	0
2017	Eagles	14	13	74	824	11.1	53	8	0	0	0.0	0	0
2018	Eagles	16	16	116	1,163	10.0	34	8	0	0	0.0	0	0
2019	Eagles	15	15	88	916	10.4	30	6	0	0	0.0	0	0
2020	Eagles	11	11	36	335	9.3	42	1	0	0	0.0	0	0
2021	Eagles	6	3	18	189	10.5	28	2	0	0	0.0	0	0
					Went fr	om <b>Philade</b>	<b>Iphia</b> to <b>A</b>	Arizona					
2021	Cardinals	11	11	56	574	10.3	47t	3	1	4	4.0	4	0
2021	TOTAL	17	14	74	763	10.3	47t	5	1	4	4.0	4	0
NFL TO	OTALS	134	96	635	6,841	10.8	60	41	1	4	4.0	4	0

					ERTZ P	OSTSE	ASON	STA	TS				
					REC	EIVING				RU	SHING		
DATE	TEAM	GP	GS	NO.	YDS.	AVG.	LG	TD	NO.	YDS.	AVG.	LG	TD
2013	Eagles	1	0	3	22	7.3	15	1	0	0	0.0	0	0
2017	Eagles	3	2	18	192	10.7	36	1	0	0	0.0	0	0
2018	Eagles	2	2	10	102	10.2	17	0	0	0	0.0	0	0
2019	Eagles	1	1	2	44	22.0	32	0	0	0	0.0	0	0
2021	Cardinals	1	1	3	21	7.0	12	0	0	0	0.0	0	0
NFL TO	OTALS	8	6	36	381	10.6	36	2	0	0	0.0	0	0

#### SINGLE-GAME HIGHS: OFFENSIVE

1 vs. Houston Texans, Oct 24, 2021 **Rush Attempts Rushing Yards** 4 vs. Houston Texans, Oct 24, 2021 Longest Runs 4 vs. Houston Texans, Oct 24, 2021 Receptions 15 at Washington Redskins, Dec 20, 2014 **Receiving Yards** 152 at New York Giants, Jan 03, 2016 Receiving Average 25.7 vs. Jacksonville Jaquars, Sep 07, 2014 Longest Reception 60 at New York Giants, Jan 03, 2016

**Receiving TDs** 2 at Seattle Seahawks, Nov 21, 2021

...6 more at 2.

**All-Purpose Yards** 161 at New York Giants, Jan 03, 2016 **Kickoff Returns** 1 at Cincinnati Bengals, Dec 04, 2016

...2 more at 1.

**Kickoff Return Yards** 9 at New York Giants, Jan 03, 2016 Longest Kickoff Return 9 at New York Giants, Jan 03, 2016 **Most TDs** 2 at Seattle Seahawks, Nov 21, 2021

...6 more at 2.

Miscellaneous Tackles 1 vs. Washington Football Team, Jan 03, 2021 ...11 more at 1.

#### SINGLE-GAME HIGHS - POSTSEASON: RECEIVING

Receptions **Receiving Yards** 

8 vs. Minnesota Vikings, Jan 21, 2018 93 vs. Minnesota Vikings, Jan 21, 2018 **Receiving Average** 11.6 vs. Minnesota Vikings, Jan 21, 2018 Longest Reception 36 vs. Minnesota Vikings, Jan 21, 2018

Receiving TDs 1 at New England Patriots, Feb 04, 2018

...1 more at 1.

**All-Purpose Yards** 93 vs. Minnesota Vikings, Jan 21, 2018 Most TDs 1 at New England Patriots, Feb 04, 2018

...1 more at 1.

Miscellaneous Tackles 1 at New Orleans Saints, Jan 13, 2019

### CODY FORD

### 72 OFFENSIVE LINEMAN 6-3 329

**COLLEGE:** Oklahoma

**HOW ACQUIRED: TR-22 (Buf)** 

**YEARS NFL/CARDINALS: 4/1** 

**HOMETOWN:** Pineville, LA

**DOB:** December 28, 1996



#### **NOTECARDS**

- Selected by the Bills in the second round (38th overall) of the 2019 NFL Draft out of Oklahoma where he was teammates with Cardinals QB Kyler Murray and WR Marquise Brown. All three former Sooners were taken in the first two rounds (Murray #1 overall; Brown #25 overall; Ford #38 overall) of the 2019 NFL Draft.
- In his first three NFL seasons, has appeared in 38 games with 29 starts. Of his 29 starts, 24 have come at RG and five at LG.

#### PRO CAREER:

Originally selected by Buffalo in the second round (38th overall) of the 2019 NFL Draft out of Oklahoma, Ford played in 38 games (29 starts) in three seasons with the Bills. Acquired by the Cardinals on 8/22/22 in exchange for Arizona's fifth-round pick in the 2023 NFL Draft.

**2021:** Appeared in 15 games (seven starts) during the regular season while also seeing action in both postseason contests ... all seven starts came at RG ... part of a Bills offense that ranked 5th in the NFL in total offense (381.8 ypg), 6th in rushing offense (129.9 ypg) and 9th in passing offense (252.0 ypg), joining the Cowboys and Cardinals as the only teams to rank in the top-10 in all three categories ... helped Buffalo make the playoffs for the third consecutive season ... played on an Oline that surrendered just 27 sacks on the season, which ranked second in the NFL behind only Tampa Bay (23) ... started the first three games at RG and also logged starts @ Jax (11/7), vs. Ind (11/21), @ NO (11/25) and vs. Car (12/19) ... saw action at both RG and on special teams in the postseason.

#### COLLEGE

Spent four seasons (2015-18) at Oklahoma where he started 21of-29 games played, including starting in 16 games over his final two seasons ... in back-to-back seasons (2017-18) protected QBs who went on to win the Heisman Trophy and be selected #1 overall in the NFL Draft (Baker Mayfield & Kyler Murray) ... it marked the first time in history QBs from the same school won the Heisman in back-to-back seasons ... first-team All-Big 12 selection and 2018 3rd-team All-America selection ... as a junior in 2018, started all 14 games while playing with Murray and WR Marquise Brown; that season the Sooners earned a Big 12 title and earned their second-ever CFP bid ... helped Murray win the Heisman Trophy while Brown led the nation in receptions of 40+, 50+ and 60+ yards ... earned 3rd-team All-American and 1stteam All-Big 12 honors ... as a sophomore in 2017, played in 12 games and helped Mayfield win the Heisman Trophy while taking home Academic All-Big 12 honors ... as a freshman in 2016, started the first three games at LG before suffering a seasonending leg injury ... redshirted as a freshman in 2015 while earning Oklahoma Scout Team Offensive Player of the Year honors.

#### **PERSONAL:**

Attended Pineville (LA) High School where he was named a four-star recruit and the #22 offensive guard in the country by Rivals.com ... earned first-team All-State honors as a senior in 2014 while also starring in basketball and track and field ... as a senior, won the shot put at the District 2-5A Track and Field Championships ... earned a degree in Criminology.

				FORD CAREER STATS
DATE	TEAM	GP	GS	
2019	Bills	16	15	
2020	Bills	7	7	
2021	Bills	15	7	
NFL TO	TALS	38	29	

				FORD POSTSEASON STATS
DATE	TEAM	GP	GS	
2019	Bills	1	1	
2021	Bills	2	0	
NFL TC	TALS	3	1	

# **LEKI FOTU**95 | DEFENSIVE LINEMAN | 6-5 | 335

**COLLEGE:** Utah

**HOW ACQUIRED: D4a-20** 

**YEARS NFL/CARDINALS: 3/3** 

**HOMETOWN:** West Valley City, UT

**DOB:** August 23, 1998



#### **NOTECARDS**

- Selected by the Cardinals with their first pick of the fourth round (114th overall) in the 2020 NFL Draft out of Utah, becoming the first Utes player drafted by the team in 25 years.
- In his first two season in Arizona, appeared in 28 games (three starts) during the regular season and totaled 30 tackles, a sack, six tackles for loss, three passes defensed, three QB hits and a forced fumble.
- A star rugby player growing up, Fotu played on the USA Rugby Boys High School All-American team and trained with the London Wasps rugby team in 2013.
- His family hails from the island of Tonga.

#### **PRO CAREER:**

Selected by the Cardinals with their first pick of the fourth round (114th overall) in the 2020 NFL Draft and played 28 games (three starts) in two seasons.

**2021:** Saw action in all 17 games including the first three starts of his career ... totaled 19 tackles (eight solo), two tackles for loss, three passes defensed and one forced fumble ... registered one tackle and one pass defensed for a defense that held the NFL's two-time leading rusher Derrick Henry to just 58 rushing yards on 17 attempts (3.4 avg.) @ Ten (9/12); lined up on offense alongside J.J. Watt in the "Megawatt" package on Kyler Murray's two-yard TD run ... notched a career-high two passes defensed for a defense that shutout the 49ers in the first half vs. SF (10/10) ... started at DE for a unit that held the NFL's #1 ranked rushing attack (187.6 ypg) to just 73 yards and no TDs on 19 carries (3.8 avg.) @ Cle (10/17) ... recorded a single-game career-high five tackles (two solo) in his third career start vs. Ind (12/25) ... tallied one tackle and one QB hit in his playoff debut @ LAR (1/17/22).

#### **COLLEGE:**

All-American and two-time first-team All-Pac 12 selection appeared in 45 games (28 starts) in four seasons with the Utes ... totaled 85 tackles, 18 tackles for loss, 4.5 sacks, three passes defensed, two forced fumbles, one fumble recovery and one blocked kick ... named a team captain, earned second-team All-American honors from Walter Camp, FWAA and Phil Steele and third-team honors from the AP as a senior in 2019 ... also earned

first-team All-Pac-12 accolades ... started all 13 games he played and finished with 29 tackles, 1.5 sacks, nine tackles for loss, two passes defensed and one forced fumble ... started 13 of 14 games played and earned first-team All-Pac-12 honors after setting career highs in tackles (33) and sacks (3.0) while adding 5.5 tackles for loss as a junior in 2018 ... played in all 13 games (two starts) and totaled 22 tackles, 3.5 tackles for loss, one pass defensed, one forced fumble and one fumble recovery during his sophomore season ... appeared in five games as a true freshman.

#### **PERSONAL:**

Name pronounced "LECK-ee FOH-too" ... prepped at San Leandro (CA) High School before moving to Utah where he attended Herriman (Riverton, UT) High School ... as a senior at Herriman in 2015, earned Deseret News 5A MVP and first-team All-State honors ... also named 2015 Salt Lake Tribune first-team All-State and earned a spot on the All-Salt Lake Tribune Team ... 2015 Region 4 Defensive MVP ... had 10 tackles in win over Lone Peak in the 2015 Utah 5A state championship game ... caught a 24yard TD pass and helped Herriman's defense hold Sky View to minus 22 rushing yards in the 2015 state semifinal game ... did not play football as a junior in 2014 ... in 2013, attended San Leandro HS (CA) where he played football, rugby and basketball ... played on the USA Rugby Boys High School All-American team and trained with the London Wasps rugby team in 2013 ... has three brothers who have played college football - older brothers Joe (Illinois) and Anthony (Arizona) and younger brother David (Snow College) ... earned his bachelor's degree in Human Development and Family Studies in the spring of 2020.

								FO	ΓU	CA	REE	R S	STA	TS													
							TA	CKLE	S			IN	TERC	EPT	IONS	;	ı	FUIV	IBLE	s			ST			MI	SC
DATE	TEAM	GP	GS	TK	S	Α	TFL	YDS	SK	YDS	QBH	NO	YDS	LG	TD	PD	FF	FR	TD	YDS	TK	S	Α	FF	FR	S	Α
2020	Cardinals	11	0	11	6	5	4	13	1.0	8.0	3	0	0	0	0	0	0	0	0	0	0	0	0	0	0	0	0
2021	Cardinals	17	3	19	8	11	2	0	0.0	0.0	0	0	0	0	0	3	1	0	0	0	0	0	0	0	0	0	0
NFL TO	OTALS	28	3	30	14	16	6	13	1.0	8.0	3	0	0	0	0	3	1	0	0	0	0	0	0	0	0	0	0

							F	ΟΤι	J P	OST	SE	ASC	NC:	ST	AT:	S											
							T.	ACKLE	ES			IN	ITERC	EPT	ONS	5	ı	-UN	1BLE	S			ST			MIS	SC
DATE	TEAM	GP	GS	TK	S	Α	TFL	YDS	SK	YDS	QBH	NO	YDS	LG	TD	PD	FF	FR	TD	YDS	TK	S	Α	FF	FR	S	Α
2021	Cardinals	1	0	1	0	1	0	0	0.0	0.0	1	0	0	0	0	0	0	0	0	0	0	0	0	0	0	0	0
NFL TO	TALS	1	0	1	0	1	0	0	0.0	0.0	1	0	0	0	0	0	0	0	0	0	0	0	0	0	0	0	0

#### SINGLE-GAME HIGHS: DEFENSIVE

**Total Tackles** 5 vs. Indianapolis Colts, Dec 25, 2021 **Solo Tackles** 2 vs. Indianapolis Colts, Dec 25, 2021

...2 more at 2.

1.0 vs. Philadelphia Eagles, Dec 20, 2020

Passes Defensed 2 Forced Fumbles 1 :

**Tackles For Loss** 

2 vs. San Francisco 49ers, Oct 10, 2021 1 at Detroit Lions, Dec 19, 2021

2 vs. Los Angeles Rams, Dec 06, 2020

SINGLE-GAME HIGHS - POSTSEASON: DEFENSIVE

Total Tackles 1 at Los Angeles Rams, Jan 17, 2022

### DENNIS GARDECK

### 45 | LINEBACKER | 6-0 | 232

**COLLEGE:** Sioux Falls

Sacks

**HOW ACQUIRED: FA-18** 

**YEARS NFL/CARDINALS: 5/5** 

**HOMETOWN:** Lake in the Hills, IL

**DOB:** August 9, 1994



#### **NOTECARDS**

- A former undrafted free agent out of Sioux Falls (2018), is a two-time team captain and 2019 Pro Bowl alternate who signed a three-year contract this offseason.
- In his first four seasons (2018-21) with the Cardinals, has appeared in 58 games (three starts) and totaled 25 tackles, 7.0 sacks, 14 QB hits, eight tackles for loss and a fumble recovery on defense while adding 40 tackles, three punt deflections, a fumble recovery on a fake punt and a TD on a blocked punt on special teams.
   Named a team captain for the second-straight year and played in 14 games (first three career starts) during the regular season,
- Named a team captain for the second-straight year and played in 14 games (first three career starts) during the regular season, totaling 14 tackles, a tackle for loss, four QB hits and a fumble recovery on defense in 2021. Also finished the year with a teambest 13 special teams tackles.
- Named a team captain for the first time in his career 2020. After not playing a snap on defense in his first two seasons with the Cardinals, earned a spot in the rotation in '20 and responded with 7.0 sacks, seven tackles for loss and 10 QB hits in just 93 defensive snaps played. He set a new franchise single-season record for the most sacks by a player who entered the league undrafted.
- Named a Pro Bowl alternate on special teams in 2019 after posting a team-high 10 tackles and a fumble recovery.
- Finished the 2018 season with eight special teams tackles and scored his first career TD in the season finale at Seattle when he recovered a blocked punt in the end zone. It was his first TD since his senior year at Crystal Lake South (IL) High School when he returned a fumble 80 yards for a TD.
- The Cardinals 2019 Salute to Service nominee, Gardeck has done more community work through the team that last three seasons than any other player. Most recently, he represented the Cardinals at the Guardian Games to benefit the Special Olympics.

#### **PRO CAREER:**

Signed by the Cardinals as an undrafted rookie free agent on 4/30/18 and played 44 games during his first three NFL seasons. Signed a one-year tender as a restricted free agent to remain with the Cardinals on 4/15/21. Re-signed a three-year contract with Arizona on 3/14/22.

**2021:** Named a team captain for the second consecutive season and appeared in 14 games including his first three career starts ... totaled 14 tackles (11 solo), one tackle for loss, four QB hits and one fumble recovery on defense and added a team-best 13 tackles (seven solo) on special teams coverage ... placed on injured reserve (hand) on 9/11, designated for return on 9/29 and activated on 10/2 ... tallied two tackles (both solo) for a

defense that held the Texans to just 42 rushing yards and shut them out in the second half vs. Hou (10/24); he also added a tackle on special teams ... registered two tackles and added a tackle for loss on third down to force a Packers punt in the second quarter vs. Green Bay (10/28) ... tallied two tackles (one solo) on special teams and added a solo tackle for a defense that held the NFL's 10th-ranked rushing offense to just 39 yards on 11 carries @ SF (11/7) ... registered two solo tackles on special teams and saw action on defense for a unit that held the Seahawks to just 13 points and has allowed 20 or fewer points an NFL-leading eight games through Week 11 @ Sea (11/21) ... registered a tackle on special teams and had three solo tackles for a defense whose +112 point differential on the road leads the NFL this season through Week 13 @ Chi (12/5); downed an Andy Lee punt at the Chicago two-yard line resulting

in a Cardinals INT on the ensuing defensive series ... tallied one solo tackle, one QB hit and one fumble recovery on defense and added three tackles (two solo) on special teams @ Dal (1/2/22) ... registered a solo tackle on kickoff coverage in his playoff debut @ LAR (1/17/22).

#### **COLLEGE:**

Recorded 345 tackles, 32 sacks, 57.5 tackles for loss, nine forced fumbles, two fumble recoveries and one INT in three seasons at West Virginia State and one at Sioux Falls ... played three seasons at WVSU before transferring to Sioux Falls in 2017 as a graduate transfer ... named to five Division II All-America teams as a senior in 2017 after leading the Cougars with 14 sacks, 75 tackles and 21 tackles for loss to go along with two forced fumbles and one fumble recovery ... selected as a finalist for the Cliff Harris Award (Small College Defensive Player of the Year) and nominated for the Harlon Hill Trophy as the DII Player of the Year in 2017, while earning first-team All-NSIC and NSIC Defensive Newcomer of the Year honors ... as a junior at West

Virginia State in 2016, named second-team All-Mountain East after collecting 111 tackles, three sacks, four forced fumbles and seven tackles for loss ... named first-team All-Mountain East as a sophomore in 2015 after posting 102 tackles, 22.5 tackles for loss, eight passes defensed, three forced fumbles, an INT and a fumble recovery.

#### **PERSONAL:**

Attended Crystal Lake (IL) South High School where he earned All-Fox Valley Conference and All-Area honors as a senior linebacker ... also earned second-team all-conference honors as a defenseman in lacrosse ... earned his degree from West Virginia State and is currently studying for a Masters of Business Administration degree.

#### CARDINALS IN THE COMMUNITY

Cardinals linebacker Dennis Gardeck is a special teams standout, earning Pro Bowl alternate honors in 2019 and serving as a team captain in 2021. With all of his success on the field, he has been just as active in the Valley community, rarely missing an opportunity to participate in school trips, kids camps and hospital visits. His improbable path to the NFL brought him to Arizona in 2018, and since then, he has supported his community with the same passion he brings to the field.

In May, Gardeck along with teammate Devon Kennard held a youth football camp sponsored by Nike at Kennard's former high school (Desert Vista) in Phoenix. Gardeck and Kennard served as team captains and worked with 150 kids ages 7-17 at the camp. They were joined by other Cardinals teammates including J.J. Watt and Zach Ertz.

This past April, Gardeck participated in the team's second annual girls football camp held at State Farm Stadium. The camp presented the opportunity for 125 girls aged 6-12 to learn the basics of flag football in a fun and exciting environment. Gardeck, Big Red, Cardinals Cheerleaders and alumni players led the camp and oversaw football drills.

Earlier in the offseason, Gardeck ran the Cardinals station at the Guardian Games, an event held in conjunction with Special Olympics of Arizona. The concept of the games is to develop a closer relationship between the Special Olympics, law enforcement and Arizona business in a fun format.

In recognition of Women's History Month in March, Gardeck and the Cardinals highlighted local women-owned business through their community spotlight program and provided lunch to each business.



Last November, Gardeck joined teammate Kelvin Beachum in a Thanksgiving event to donate and distribute food to the United Food Banks of Arizona. That same month, Gardeck participated in zoom celebrations with Phoenix Children's Hospital patients who had November birthdays, the third straight year he took part in that program. During training camp, Gardeck also participated in a zoom meeting with NFL Flag Football participants to share his advice and experience as a professional athlete.

During the 2021 offseason, Gardeck hosted a book club in Arizona with students from the Fowler and Madison school districts. As part of the book club, Gardeck conducted Zoom events to discuss the various books with the students.

In March of 2021, Gardeck participated in the virtual "Read Across America Campaign" with Arizona schools. The presentation involved nearly 750,000 students between the ages of 4-11 in more than 1,800 Arizona elementary schools. Gardeck along with head coach Kliff Kingsbury and other teammates read books by beloved children's author Dr. Suess. The annual nationwide campaign, aimed to promote literacy among children, coincided with what would have been Dr. Seuss' 117th birthday.

In January of 2021, Gardeck participated in a drive-by birthday party held for a patient at Phoenix Children's Hospital. In November, he hosted a virtual birthday party for patients at PCH and provided Cardinals gear for the participants.

In December of 2018 and 2019, Gardeck delivered stuffed toy dogs to children in the pediatric units throughout Phoenix Children's Hospital as part of the team's annual "Paw Express" event to help spread holiday cheer. He has also participated in team's "Feed the Hungry" program at the Phoenix Rescue Mission, joining team owner Michael Bidwill and Cardinals teammates to serve Thanksgiving dinner to the less fortunate.

Another pillar of Gardeck's giving back is his consistent support and appreciation for military veterans. During the 2019 offseason, he took part in "Operation Sleep," a military appreciation event hosted by Cardinals Charities and Brooklyn Bedding at MANA (Marines, Army, Navy and Air Force) House in Phoenix. He and team representatives delivered 76 beds to the residents of MANA House, a peer-support organization that helps rebuild the lives of military veterans affected by homelessness.

He joined teammates and Cardinals Cheerleaders to host and honor eight active servicewomen with a day of relaxation and dinner provided by Ocean 44 as part of the USO Salute to Service Dinner in December of 2019. Later that month, Gardeck and teammates joined Cardinals Cheerleaders and team mascot Big Red for the Pro vs. GI Joe program at the team's facility. In conjunction with the Joint Forces Initiative, the program had players and military personnel, home and abroad, playing video games and communicating through a webcam on Xbox Live.

Gardeck joined Nicole Bidwill, Big Red, Cardinals Cheerleaders and teammates in December of 2018 for the team's annual "Light the House" party hosted by the Cardinals Women's Club to help spread holiday cheer at the Ronald McDonald House. In November of 2019, he returned to the Ronald McDonald House with Big Red and Cardinals Cheerleaders for a "Feed the Families" event hosted by the Cardinals Women's Club.

He joined several teammates to show off their culinary skills during "A Night Out with the Arizona Cardinals" at Sakana Sushi & Grill in Phoenix, an annual event that honors cancer survivors. As part of the NFL's "My Cause, My Cleats" campaign, Gardeck's customized cleats supported the American Cancer Society for two seasons (2018-19) and Phoenix Children's Hospital in 2020.

He has been a regular participant in the team's "Milk and Cookies" program, visiting elementary schools throughout the Valley to promote literacy by reading to children. He also takes part in team kids camps, helping to promote the NFL's "Play 60" campaign to encourage kids get at least 60 minutes of exercise every day.

							GA	ARD	EC	K C	ARE	ER	ST	AT	S										
	18 Cardinals 16 0 0 0 0 0 0 0.0 0.0 0 0 0 0 0 0 0 0 0																	FUN	IBLE:	s			ST		
DATE	TEAM	GP	GS	TK	S	Α	TFL	YDS	SK	YDS	QBH	NO	YDS	LG	TD	PD	FF	FR	TD	YDS	TK	S	Α	FF	FR
2018	Cardinals	16	0	0	0	0	0	0	0.0	0.0	0	0	0	0	0	0	0	0	0	0	8	5	3	0	0
2019	Cardinals	14	0	2	1	1	0	0	0.0	0.0	0	0	0	0	0	0	0	1	0	0	10	9	1	0	0
2020	Cardinals	14	0	9	9	0	7	41	7.0	41.0	10	0	0	0	0	0	0	1	0	0	7	5	2	0	0
2021	Cardinals	14	3	14	11	3	1	2	0.0	0.0	4	0	0	0	0	0	0	1	0	0	13	7	6	0	0
NFL TC	TALS	58	3	25	21	4	8	43	7.0	41.0	14	0	0	0	0	0	0	3	0	0	38	26	12	0	0

						G	ARI	DEC	K F	POS	TSE	AS	ON	ST	AT:	5									
				T		II	NTERC	EPTI	ONS			FUN	IBLES	6			ST								
DATE	TEAM	GP	GS	TK	S	Α	TFL	YDS	SK	YDS	QBH	NO	YDS	LG	TD	PD	FF	FR	TD	YDS	TK	S	Α	FF	FR
2021	Cardinals	1	0	0	0	0	0	0	0.0	0.0	0	0	0	0	0	0	0	0	0	0	1	1	0	0	0
NFL TO	TALS	1	0	0	0	0	0	0	0.0	0.0	0	0	0	0	0	0	0	0	0	0	1	1	0	0	0

#### SINGLE-GAME HIGHS: DEFENSIVE

Total Tackles	3 at Detroit Lions, Dec 19, 2021	Fumble Recoveries	1 at Dallas Cow	/boys, Jan 02, 2022
---------------	----------------------------------	-------------------	-----------------	---------------------

...2 more at 3. ...2 more at 1.

Solo Tackles 3 at Chicago Bears, Dec 05, 2021 Tackles For Loss 2 vs. Philadelphia Eagles, Dec 20, 2020

...1 more at 3. ...2 more at 2.

Sacks 2.0 vs. Philadelphia Eagles, Dec 20, 2020 Special Teams Tackles 3 at Dallas Cowboys, Jan 02, 2022

...2 more at 2.0. ...1 more at 3.

#### SINGLE-GAME HIGHS - POSTSEASON: DEFENSIVE

Special Teams Tackles 1 at Los Angeles Rams, Jan 17, 2022

Additional Special Teams Statistics: TD: Recovered blocked punt in endzone at Seattle, Dec 30, 2018

### MARKUS GOLDEN

44 LINEBACKER | 6-3 | 260

**COLLEGE:** Missouri

**HOW ACQUIRED:** TR-20 (NYG)

**YEARS NFL/CARDINALS: 8/7** 

**HOMETOWN:** St. Louis, MO

**DOB:** March 13, 1991



#### **NOTECARDS**

- Selected by the Cardinals in the second round (58th overall) of the 2015 NFL Draft out of Missouri. Returned to Arizona in a trade from the Giants in Week 7 of the 2020 season.
- In seven NFL seasons, has appeared in 94 games (54 starts) and totaled 275 tackles, 44.5 sacks, 110 QB hits, 55 tackles for loss, an INT, seven passes defensed, 11 forced fumbles and four fumble recoveries (one returned for a TD) with the Cardinals (2015-18, 20-21) and Giants (2019-20).
- Recorded 48 tackles, 11.0 sacks, 10 tackles for loss, 19 QB hits, 4 forced fumbles (3 strip-sacks) and two fumble recoveries in 2021. He joined NFL Defensive Player of the Year T.J. Watt as the only players in the NFL with 10+ sacks, 4+ forced fumbles and 2+ fumble recoveries last season.
- Had 2.0+ sacks in a game three times in 2021. He had four such games in his first six NFL seasons combined (2015-20).
- The 2021 season was Golden's third with 10+ sacks and his second as a member of the Cardinals (12.5 in 2016). Dating back to 2016, only Pro Bowl pass rushers Chandler Jones (5), Myles Garrett (4), Joey Bosa (4), Cameron Jordan (4) and T.J. Watt (4) have more seasons with 10+ sacks.
- There have been just four seasons in Cardinals history in which multiple players recorded 10+ sacks. Golden and Chandler Jones (2016 and 2021) accounted for two of those seasons.
- Set single-season career highs in tackles (72) and QB hits (27) while leading the Giants with 10.0 sacks during his first season with New York in 2019.
- Had career highs with 12.5 sacks (tied for third in the NFL), 16 tackles for loss and four forced fumbles during breakout campaign with the Cardinals in 2016.

#### PRO CAREER:

Selected by the Cardinals in the second round (58th overall) of the 2015 NFL Draft and played 46 games (24 starts) for Arizona before signing with the Giants as an unrestricted free agent on 3/15/19. Played 23 games (17 starts) for the Giants before being traded to the Cardinals in exchange for a sixth-round pick in the 2021 NFL Draft on 10/23/20. Agreed to terms with the Cardinals on a two-year contract on 3/15/21.

**2021:** Saw action in 16 games (five starts) and led the team with 11.0 sacks while adding 48 tackles (33 solo), 10 tackles for loss, 19 QB hits, four forced fumbles and two fumble recoveries ... tied for 11th in the NFL in sacks, tied for seventh in forced fumbles and tied for eighth in fumble recoveries ... tallied one tackle, one pass defensed and one fumble recovery leading to a Cardinals TD on the ensuing drive @ Ten (9/12) ... recorded three tackles (two solo) and added 1.0 sack and one forced fumble for a defense that held the Vikings to just three second half points vs. Min (9/19) ... recorded two tackles, 1.0 sack, a tackle for loss and two QB hits @ Jax (9/26) ... tallied two tackles (both solo), one QB hit and a forced fumble for a defense that led the NFL in forced fumbles (9) and fumble recoveries (five) through Week 4 @ LAR (10/3) ... turned in five tackles, 2.0 sacks, two QB hits, a tackle for loss and a forced fumble @ Cle (10/17); joined Steelers LB T.J. Watt as the only NFL players with at least 4.0 sacks and three forced fumbles through six games ... registered three tackles (two solo), 2.0 sacks, one tackle for loss, three QB hits, one forced fumble and one fumble recovery for a defense that held the Texans to just 42 rushing yards and shut them out in the second half vs. Hou (10/24); his fumble and own recovery resulted in an Arizona TD on the ensuing drive; coupled with his two-sack performance in Week 6, Golden has recorded multiple sacks in back-to-back games for the first time since 2016; he is the only player in the NFL with at least 6.0 sacks and four forced fumbles through Week 7 ... totaled five tackles (two solo) and two QB hits vs. Green Bay (10/28); two of his tackles came on third down stops on back-to-back drives in the first quarter, both forcing a Packers punt ... registered five tackles (three solo), 3.0 sacks, three tackles for loss and three QB hits for a defense that held the NFL's 10th-ranked rushing offense to just 39 yards on 11 carries @ SF (11/7); his three-sack performance is a single-game career high; Golden's Week 9 performance marks the third time in the last four games he has recorded at least 2.0 sacks; his 9.0 sacks through Week 9 is tied for the fifth-most in franchise history through the first nine games of a season; Golden's three games with 2.0+ sacks in 2021 are the most in a single season in his career ... made three solo tackles and added one sack, two tackles for loss and one QB hit for a defense that held the Seahawks to just 13 points and has allowed 20 or fewer points an NFL-leading eight games through Week 11 @ Sea (11/21); following his Week 11 performance, Golden now has 10.0 sacks in 2021 which is his third career season and second as a member of the Cardinals with 10.0+ sacks; only five times in franchise history has a player had more sacks in the first 11 games of a season ... registered eight tackles (all solo), 1.0 sack, two tackles for loss and two QB hits @ Det (12/19) ... made three tackles (two solo), 1.0 sack, one tackle for loss and one QB hit in his and Arizona's first playoff berth since the 2015 season @ LAR (1/17/22).

#### **COLLEGE:**

In three seasons at Missouri, appeared in 39 games (13 starts) and registered 143 tackles, 33 tackles for loss, 16.5 sacks, five forced fumbles, five fumble recoveries and an INT ... returned a fumble recovery 30 yards for a TD (2014) and his only career interception 70 yards for a TD (2013) ... voted a team co-captain by his teammates as a senior in 2014 ... started 13 games and earned second-team All-SEC honors at DE from the league's coaches and was an Associated Press honorable mention All-SEC

selection as well ... totaled 78 tackles, 20 tackles for loss, 10.0 sacks and a team-high 12 QB hurries ... also forced three fumbles and recovered three more ... ranked ninth in the nation in tackles for loss and was 20th nationally in sacks ... had a career performance in his final college game, earning MVP honors at the Citrus Bowl with a game-high 10 tackles, four tackles for loss, a forced fumble and 1.5 sacks ... switched to DE as a junior after beginning college career at LB and was arguably MU's most productive DE in 2013 despite playing only about 40 percent of the snaps ... led the team's DEs with 55 tackles on the year, adding 13 tackles for loss and 6.5 sacks with eight passes defensed ... appeared in all 12 games in 2012, playing primarily on special teams in his first season with Missouri after transferring from Hutchinson Junior College ... totaled 10 tackles and forced a fumble ... was a key performer on various special teams units and helped clear the way for return man Marcus Murphy on each of his record-setting three punt return TDs on

the season ... redshirted in 2011 to focus on academics ... had 90 tackles, 26 for loss, 10.0 sacks, five forced fumbles and a pair of INTs as a freshman at Hutchinson JC in 2010.

#### **PERSONAL:**

Record-setting RB and LB at Affton (St. Louis, MO) High School ... as a senior, ran for a record 2,264 yards and 30 TDs while collecting 108 tackles and 10.0 sacks ... posted a school-record 168 tackles and 16.0 sacks as a junior, while rushing for 1,139 vards and 16 TDs ... was a team captain each of his final two vears ... Arizona entered the second round of the 2015 NFL Draft with the 55th overall pick but traded it to Baltimore and acquired an extra fifth-round choice (158th overall) before selecting Golden ... in May of 2015, his high school number (2) was retired ... hosted his fourth annual free youth football camp in his hometown of St. Louis in June of 2019.

						GC	DLD	EN (	CAR	EER S	TAT	S								
			П	NTERC	EPTIC	ONS			FUM	BLES										
DATE	TEAM	GP	GS	TK	S	Α	TFL	YDS	SK	YDS	QBH	NO	YDS	LG	TD	PD	FF	FR	TD	YDS
2015	Cardinals	15	6	30	20	10	4	11	4.0	29.0	12	0	0	0	0	0	2	0	0	0
2016	Cardinals	16	3	51	41	10	16	93	12.5	96.5	22	0	0	0	0	1	4	1	0	20
2017	Cardinals	4	4	11	11	0	1	8	0.0	0.0	4	0	0	0	0	0	0	0	0	0
2018	Cardinals	11	11	30	25	5	5	14	2.5	17.0	6	0	0	0	0	2	0	0	0	0
2019	Giants	16	16	72	37	35	13	60	10.0	71.5	27	0	0	0	0	0	0	1	1	42
2020	Giants	7	1	10	4	6	2	10	1.5	8.5	6	0	0	0	0	1	0	0	0	0
						١	Went 1	from <b>N</b>	.Y. Gia	nts to Aı	rizona									
2020	Cardinals	9	8	23	13	10	4	32	3.0	25.0	14	1	1	1	0	2	1	1	0	30
2020	TOTAL	16	9	33	17	16	6	42	4.5	33.5	20	1	1	1	0	3	1	1	0	30
2021	Cardinals	16	5	48	33	15	10	57	11.0	50.0	19	0	0	0	0	1	4	2	0	0
NFL TC	OTALS	94	54	275	184	91	55	285	44.5	297.5	110	1	1	1	0	7	11	5	1	92

					(	GO	LDE	N PC	ST:	SEAS	SON	STA	TS							
							TA	ACKLES				ı	NTERC	EPTIC	NS			FUM	BLES	
DATE	TEAM	GP	GS	TK	S	Α	TFL	YDS	SK	YDS	QBH	NO	YDS	LG	TD	PD	FF	FR	TD	YDS
2015	Cardinals	2	2	10	4	6	1	1	0.0	0.0	1	0	0	0	0	0	0	0	0	0
2021	Cardinals	1	0	3	2	1	1	7	1.0	7.0	1	0	0	0	0	0	0	0	0	0
NFL TO	OTALS	3	2	13	6	7	2	8	1.0	7.0	2	0	0	0	0	0	0	0	0	0

#### SINGLE-GAME HIGHS: DEFENSIVE

Interceptions

**Special Teams Tackles** 

**Total Tackles** 10 at San Francisco 49ers, Oct 06, 2016 Solo Tackles 8 at Detroit Lions, Dec 19, 2021

Sacks 3.0 at San Francisco 49ers, Nov 07, 2021 **Passes Defensed** 1 at Tennessee Titans, Sep 12, 2021

...6 more at 1.

Forced Fumbles 1 vs. Houston Texans, Oct 24, 2021

...10 more at 1.

Fumble Recoveries 1 vs. Houston Texans, Oct 24, 2021

...4 more at 1.

**Tackles For Loss** 3 at San Francisco 49ers, Nov 07, 2021

...2 more at 3.

1 at New England Patriots, Nov 29, 2020 Interception Long Return 1 at New England Patriots, Nov 29, 2020

1 vs. St. Louis Rams, Oct 04, 2015

Longest Opponent⊠s Fumble Return 42 at New England Patriots, Oct 10, 2019

#### SINGLE-GAME HIGHS - POSTSEASON: DEFENSIVE

**Total Tackles** 7 at Carolina Panthers, Jan 24, 2016 Solo Tackles

2 at Los Angeles Rams, Jan 17, 2022

...2 more at 2.

Sacks

1.0 at Los Angeles Rams, Jan 17, 2022 Tackles For Loss 1 at Los Angeles Rams, Jan 17, 2022

...1 more at 1.



### A.J. GREEN

### 18 | WIDE RECEIVER | 6-4 | 210


**COLLEGE:** Georgia

**HOW ACQUIRED: UFA-21 (Cin)** 

YEARS NFL/CARDINALS: 12/2

**HOMETOWN:** Summerville, SC

**DOB:** July 31, 1988





**PRO BOWL SELECTION:** 2011, 2012, 2013, 2014, 2015, 2016, 2017

#### **NOTECARDS**

- Selected by Cincinnati in the first round (4th overall) of the 2011 NFL Draft and spent 10 seasons (2011-20) with the Bengals before signing a one-year contract with Arizona on 3/19/21. Re-signed with the Cardinals on 4/14/22.
- A seven-time Pro Bowl selection (2011-17) and two-time 2nd-team All-Pro designee (2012-13), has appeared in 143 games (134 starts) during the regular season and totaled 703 receptions for 10,278 yards and 68 TDs since entered the league in 2011. He also has 35 games with 100+ receiving yards and six 1,000-yard receiving seasons.
- Became the first wide receiver and 10th player at any position in NFL history to begin his career with at least seven consecutive Pro Bowl selections.
- Joins teammate WR DeAndre Hopkins and Buccaneers WR Julio Jones as the only active players with 700+ receptions and 10,000+ receiving yards in their career.
- In 2021, playing in his 11th NFL season at the age of 33 years old, Green's 15.7-yard receiving average was the second-highest of his career (averaged 16.3 yards per catch as a rookie in 2011 at 23 years old).
- Last season with the Cardinals, Green led or tied for the team lead in receptions three times and in receiving yards five times.
- Green's 11 receptions of 25+ yards last season tied Christian Kirk for the team lead.
- Since entering the league in 2011, Green ranks 4th in the NFL in receiving yards, 7th in TD receptions, 7th in receptions, 4th in 100-yard receiving games (35) and 6th in receiving yards per game (71.9).
- The 2021 season was Green's eighth with 800+ receiving yards, tied with Hopkins, Mike Evans, Travis Kelce and Julio Jones for the most among active players in the NFL.
- Green (6) joins Hopkins (6), Travis Kelce (6), Brandin Cooks (6), Julio Jones (7) and Mike Evans as the only active players with at least six seasons of 1,000+ receiving yards dating back to 2011.
- Has 10 games of 150+ receiving yards and five career games of 180+ receiving yards.
- Has ranked in the top-10 in the NFL in receptions twice (2012-13), receiving yards three times (2012-13, 2015), receiving touchdowns four times (2012-13, 2015, 2017) and receiving yards per game four times (2012-13, 2015-16).
- of Green's 68 career touchdown receptions, 18 have covered at least 40 yards (including one last season) and 13 have gone for 50+ yards. His 13 touchdown catches of 50+ yards trail only DeSean Jackson (21) for the most in the NFL dating back to 2011.

#### PRO CAREER:

Selected by Cincinnati in first round (4th overall) of 2011 NFL Draft out of Georgia and spent 10 seasons (2011-20) with the Bengals. Signed a four-year contract extension with Bengals on 9/11/15. Received the franchise tag from Cincinnati on 3/16/20 before signing a one-year tender on 7/17/20. Signed a one-year contract with the Cardinals on 3/19/21 as an unrestricted free agent. Signed a one-year contract with Arizona on 4/14/22.

**2021:** Saw action in 16 games (nine starts) and led the team averaging 15.7 yards per catch on 54 receptions for 848 yards and three TDs; Green's 15.7-yard receiving average was the second highest of his career and ranked fifth in the NFL ... recorded two receptions for 25 yards in his Cardinals debut @ Ten (9/12); his first reception extended the Cardinals drive leading to a 34-yard FG ... registered three receptions for 44 yards (14.7 avg.) and scored his first TD as a Cardinal vs. Min (9/19); capped an eight-play, 75-yard scoring drive with a nineyard scoring grab to regain the lead in the third quarter ... hauled in five receptions for a team-high 112 yards (22.4 avg.) @ Jax (9/26); marked his first 100-yard game as a Cardinal and the 34th 100-yard performance of his career ... registered five receptions for 67 yards (13.4 avg.) and a TD @ LAR (10/3); marked his second-consecutive game in which he led or tied for the team lead in receiving yards (112 in Week 3); his 248 receiving yards and 16.5-yard receiving average both led the team through Week 4; his TD catch was the 67th of his career; dating back to his rookie season in 2011 only three players have more TD receptions ... had five receptions for a team-high 79 yards and a TD @ Cle (10/17); marked the third time in a fourgame stretch that Green led or tied for the team lead in receiving yards ... placed on the Reserve/COVID-19 list on 11/3; activated on 11/11 ... tallied 78 yards on four receptions (19.5 avg.) for an offense whose +108 scoring differential leads the NFC and ranks third in the NFL through Week 11 @ Sea (11/21); Green's longest completion of the game came in the second quarter on a 31-yard reception on third down leading to a Cardinal's TD on the drive ... led the team with 102 yards receiving on seven catches (14.6 avg.) vs. LAR (12/13) ... hauled in three receptions for 74 yards (24.7 avg.) as part of an offense that led the Cardinals to a franchise single-season record eighth road win in 2021 @ Dal (1/2/22); among NFL players with at least 50 catches through Week 17, Green's 16.5 receiving average ranks third in the NFL ... made his Cardinals playoff debut @ LAR (1/17/22).

#### **COLLEGE:**

Played three seasons (2008-10) at Georgia where he hauled in 166 receptions for 2,619 yards and 23 TDs in just 32 games ... ended his career with the third-most receptions (166) and third-most receiving yards (2619) in program history, while his 23 TD catches ranked second in school history ... named to Georgia's Team of the Decade ... had seven total 100-yard games and had four outings with multiple TD catches in just nine games during

### **PLAYERS**



his junior year in 2010; led the team with a career-high 57 receptions for 848 yards and a career-high nine TD receptions ... led the SEC in receiving TDs for the second time (2008) and also ranked 5th in receptions and 7th in receiving yards ... had three 100-yard performances and three outings with multiple TD catches ... as a sophomore in 2009, totaled 53 receptions for 808 yards and six TDs in 10 games on his way to first-team All-SEC honors ... had a standout freshman campaign in 2008, appearing in 13 games and catching 56 passes for a career-high 963 yards and eight TDs ... named SEC Freshman of the Year by the conference coaches and earned first-team All-SEC honors from the AP ... set school freshman records for receptions, receiving yards and TD receptions ... led the SEC in TD catches (8) and receiving yards (963) and finished fifth in receptions (56).

#### **PERSONAL:**

Full name is Adriel Jeremiah Green ... attended Summerville (SC) High School where he was a four-time All-State selection by the AP ... widely considered one of the top high school recruits in

the country for the Class of 2008, he was ranked #1 overall by Sports Illustrated ... his 5,373 career receiving yards rank second all-time in the records of the National Federation of High Schools, while his 279 receptions rank fourth ... following a junior year in 2006 in which he posted 75 receptions for 1,422 yard and 16 TDs, was the only junior in the country nominated to the 2006 USA Today All-American first team ... also earned a spot of the Rivals.com Junior All-America team ... as a sophomore in 2005, totaled 60 catches for 1,203 yards and 14 TDs ... as a freshman in 2004, totaled 57 receptions for 1,217 yards and eight TDs ... in June of 2006 was profiled by Sports Illustrated as part of its "Where Will They Be" feature that documented athletes with a potential future in professional sports ... also lettered in basketball and track ... member of the Summerville basketball team that won the 2007-08 state championship in his senior year, defeating Spartanburg High School in a game dedicated to Summerville assistant coach Captain Louis Mulkey, a firefighter who was among eight firefighters who passed away in a fire in June of 2007 ... is an expert juggler ... has two sons, Easton and Gunnar, with his wife, Miranda ... majored in Housing at Georgia.

					GREEI	N CARE	EER ST	TATS					
					RECE	IVING				RUS	SHING		
DATE	TEAM	GP	GS	NO.	YDS.	AVG.	LG	TD	NO.	YDS.	AVG.	LG	TD
2011	Bengals	15	15	65	1,057	16.3	58	7	5	53	10.6	22	0
2012	Bengals	16	16	97	1,350	13.9	73t	11	4	38	9.5	20	0
2013	Bengals	16	16	98	1,426	14.6	82t	11	0	0	0.0	0	0
2014	Bengals	13	13	69	1,041	15.1	81t	6	2	2	1.0	5	0
2015	Bengals	16	16	86	1,297	15.1	80t	10	0	0	0.0	0	0
2016	Bengals	10	10	66	964	14.6	54t	4	0	0	0.0	0	0
2017	Bengals	16	16	75	1,078	14.4	77t	8	0	0	0.0	0	0
2018	Bengals	9	9	46	694	15.1	38t	6	0	0	0.0	0	0
2020	Bengals	16	14	47	523	11.1	33	2	0	0	0.0	0	0
2021	Cardinals	16	9	54	848	15.7	42	3	0	0	0.0	0	0
NFL TO	OTALS	143	134	703	10,278	14.6	82T	68	11	93	8.5	22	0

				G	REEN	POSTS	EASO	N STA	TS				
					REC	EIVING				RU	SHING		
DATE	TEAM	GP	GS	NO.	YDS.	AVG.	LG	TD	NO.	YDS.	AVG.	LG	TD
2011	Bengals	1	1	5	47	9.4	21	0	0	0	0.0	0	0
2012	Bengals	1	1	5	80	16.0	45	0	0	0	0.0	0	0
2013	Bengals	1	1	3	34	11.3	14	0	0	0	0.0	0	0
2015	Bengals	1	1	5	71	14.2	25t	1	0	0	0.0	0	0
2021	Cardinals	1	1	0	0	0.0	0	0	0	0	0.0	0	0
NFL TO	TALS	5	5	18	232	12.9	45	1	0	0	0.0	0	0



#### SINGLE-GAME HIGHS: OFFENSIVE

**Rush Attempts** 2 vs. Oakland Raiders, Nov 25, 2012

...1 more at 2.

**Rushing Yards Longest Runs** Receptions

25 vs. Arizona Cardinals, Dec 24, 2011 22 vs. Arizona Cardinals, Dec 24, 2011 12 at New York Jets, Sep 11, 2016

...1 more at 12.

**Receiving Yards** Receiving Average 38.3 vs. New York Jets, Oct 27, 2013

227 at Baltimore Ravens, Sep 27, 2015

**Longest Reception Receiving TDs All-Purpose Yards Most TDs** 

82t at Detroit Lions, Oct 20, 2013 3 vs. Baltimore Ravens, Sep 13, 2018 227 at Baltimore Ravens, Sep 27, 2015 3 vs. Baltimore Ravens, Sep 13, 2018 Miscellaneous Tackles 1 at Jacksonville Jaquars, Sep 26, 2021

...10 more at 1.

#### SINGLE-GAME HIGHS - POSTSEASON: RECEIVING

Receptions 5 vs. Pittsburgh Steelers, Jan 09, 2016

...2 more at 5.

**Receiving Yards** Receiving Average Longest Reception

80 at Houston Texans, Jan 05, 2013 16.0 at Houston Texans, Jan 05, 2013 45 at Houston Texans, Jan 05, 2013

**Receiving TDs** Most TDs

1 vs. Pittsburgh Steelers, Jan 09, 2016 All-Purpose Yards 80 at Houston Texans, Jan 05, 2013 1 vs. Pittsburgh Steelers, Jan 09, 2016

## **JARRETT**

### **QUARTERBACK**

**COLLEGE:** Washington State

**HOMETOWN:** Lodi, NJ

**DOB:** November 14, 1997

**HOW ACQUIRED: FA-22** 



**ROOKIE** 



Attended Washington State for his final season of college after spending his first four seasons at Tennessee ... due to a knee injury, only appeared in two games with the Cougars, throwing for 304 yards with one TD ... played in 41 games (32 starts) at Tennessee and threw for 6,174 yards with 38 TDs and 17 INTs with five rushing TDs ... had three career 300-yard games and 13 multi-TD contests ... finished sixth in school history with 38 TD passes and seventh in passing yards (6,174), completions (494) and total offense (6,122) ... threw for 1,112 yards and six TDs with four INTs in seven games during the 2020 season ... played in all 13 games in 2019, throwing for 2,158 yards with 16 TDs and six INTs ... joined Peyton Manning and Tyler Bray as the only Volunteer quarterbacks to throw for 400 or more yards in a game at Missouri (11/23/19) ... started all 12 games as a redshirt sophomore, completing 153 of 246 passes for 1,907

yards and 12 TDs with just three INTs ... shattered the school record for consecutive pass attempts without an INT by tossing 166 straight passes without a pick ... threw for 328 yards and two TDs at Auburn (10/23/18) and earned SEC Offensive Player of the Week honors ... appeared in nine games and threw for 997 vards with four TDs and two INTs as a redshirt freshman in 2017.

#### **PERSONAL:**

Last name pronounced "gare-in-TAN-no" ... attended Bergen Catholic (Oradell, NJ) High School ... threw for 3,028 yards and 28 TDs and also rushed for 523 yards with 12 TDs in his high school career ... named All-County first team and was a 2016 Under Armour All-American as a senior ... his father, James, was a star wide receiver at Rutgers (1989-92) before playing in the CFL and was later named to the Rutgers Hall of Fame ... earned his bachelor's degree in Psychology at Tennessee.

# ANTONIO HAMILTON

### 33 | CORNERBACK | 6-0 | 195


COLLEGE: South Carolina State

**HOW ACQUIRED: FA-21** 

**YEARS NFL/CARDINALS: 7/2** 

**HOMETOWN:** Johnston, SC

**DOB:** January 24, 1993



#### **PRO CAREER:**

Signed by the Raiders as an undrafted rookie free agent on 5/10/16 and was waived on 9/1/18. Claimed by the Giants on 9/2/18 and re-signed on 3/15/19. Signed by Kansas City on 3/21/20. Signed with Tampa Bay on 5/17/21 and was released on 8/30/21. Signed to Arizona's practice squad on 9/3/21. Signed to the Cardinals active roster from the team's practice squad on 9/29/21. Re-signed a one-year contract with Arizona on 4/26/22.

**2021:** Played in 15 games (two starts) in his most prolific season, setting career-best marks in tackles and solo tackles on both defense (25 tackles, 21 solo) and special teams (eight tackles, six solo) while adding one tackle for loss and three passes defensed ... made his Cardinals debut @ Ten (9/12) after being elevated from the practice squad ... notched four tackles for a defense that held the Vikings to just three second half points vs. Min (9/19) after being elevated from the practice squad ... saw action on special teams and appeared on defense where he recorded a solo tackle and pass defensed to force a Rams punt @ LAR (10/3) ... in his first start since Week 17 of the 2019 season, recorded six tackles (four solo) for a defense that shutout the 49ers in the first half vs. SF (10/10) ... recorded a single-game career-best two tackles on special teams vs. Hou (10/24) ... tallied one solo tackle on special teams and one solo tackle for a defense whose +112 point differential on the road leads the NFL this season through Week 13 @ Chi (12/5) ... recorded seven tackles (six solo) and one pass defensed vs. Ind (12/25); the seven tackles represent his most in a single game since 2017 ... led the team in solo tackles (five) and added one pass defensed vs. Sea (1/9/22) ... made one solo tackle on punt coverage in his Cardinals playoff debut @ LAR (1/17/22).

#### COLLEGE:

Played in 33 games in three seasons at South Carolina State ... totaled 73 tackles (66 solo), one sack, nine tackles for loss, four INTs and nine passes defensed ... returned 33 kickoffs for 818 yards (24.8 avg.) and two TDs ... returned 23 punts for 498 yards (21.6 avg.) and two TDs ... named second-team preseason All-MEAC as a return specialist as a senior ... ranked second in the MEAC with 22 kickoff returns for 503 yards (22.9 avg.) and one TD ... led the nation in kickoff return yards ... earned All-MEAC honors as a return specialist as a junior ... led the nation (I-AA) with 15 punt returns for 384 yards (25.6 avg.) and two TDs ... named MEAC Special Teams Player of the Week three times.

#### **PERSONAL:**

Attended Strom Thurmond (Johnston, SC) High School where he lettered in both football and basketball ... hosts the Camp Hamilton Youth Football Camp for youth football athletes as well as cheerleaders and dancers in Johnston, SC ... founded the non-profit organization A.L.I.T.E. Foundation, LLC (At Least I Try Everyday) in 2016 focusing on serving the youth in small, underprivileged communities ... the foundation awards an annual \$2,000 scholarship to a select Strom Thurmond High School senior.

							HA	IMA	LT	NC	CA	REE	ER S	ST/	AT:	S											
							TA	CKLE	S			IN	TERC	EPTI	ONS	5	F	·UN	IBLE:	S		;	ST			MIS	SC
DATE	TEAM	GP	GS	TK	S	Α	TFL	YDS	SK	YDS	QBH	NO	YDS	LG	TD	PD	FF	FR	TD	YDS	TK	S	Α	FF	FR	S	Α
2016	Raiders	4	0	3	3	0	0	0	0.0	0.0	0	0	0	0	0	0	0	0	0	0	1	0	1	0	0	0	0
2017	Raiders	8	0	9	9	0	0	0	0.0	0.0	0	0	0	0	0	0	0	0	0	0	2	2	0	0	0	0	0
2018	Giants	13	0	0	0	0	0	0	0.0	0.0	0	0	0	0	0	0	0	0	0	0	6	5	1	0	0	0	0
2019	Giants	16	2	12	8	4	0	0	0.0	0.0	0	0	0	0	0	4	0	0	0	0	5	4	1	0	0	0	0
2020	Chiefs	16	0	7	6	1	0	0	0.0	0.0	1	0	0	0	0	1	0	0	0	0	5	3	2	0	0	0	0
2021	Cardinals	17	2	29	25	4	1	4	0.0	0.0	0	0	0	0	0	4	0	0	0	0	9	6	3	0	1	0	0
NFL TO	OTALS	74	4	60	51	9	1	4	0.0	0.0	1	0	0	0	0	9	0	0	0	0	28	20	8	0	1	0	0

						Н	AM	IILT	<u> </u>	I PC	DST:	SEA	ASO	N:	ST	ΑT	S										
							T.	ACKLE	S			IN	ITERC	EPT	ONS	;	ı	-UM	IBLE:	s			ST		-	MIS	SC
DATE	TEAM	GP	GS	TK	S	Α	TFL	YDS	SK	YDS	QBH	NO	YDS	LG	TD	PD	FF	FR	TD	YDS	TK	S	Α	FF	FR	S	Α
2020	Chiefs	3	0	0	0	0	0	0	0.0	0.0	0	0	0	0	0	0	0	0	0	0	1	1	0	0	0	0	0
2021	Cardinals	1	0	0	0	0	0	0	0.0	0.0	0	0	0	0	0	0	0	0	0	0	1	1	0	0	0	0	0
NFL TO	OTALS	4	0	0	0	0	0	0	0.0	0.0	0	0	0	0	0	0	0	0	0	0	2	2	0	0	0	0	0



#### SINGLE-GAME HIGHS: DEFENSIVE

Total Tackles 8 at Los Angeles Chargers, Dec 31, 2017
Solo Tackles 8 at Los Angeles Chargers, Dec 31, 2017
Passes Defensed 4 vs. Philadelphia Eagles, Dec 29, 2019

Tackles For Loss1 vs. Los Angeles Rams, Dec 13, 2021Special Teams Tackles2 vs. Houston Texans, Oct 24, 2021Special Teams Fumble Recoveries 1 at Jacksonville Jaguars, Sep 26, 2021

#### SINGLE-GAME HIGHS - POSTSEASON: DEFENSIVE

**Special Teams Tackles** 

1 at Los Angeles Rams, Jan 17, 2022 ... 1 more at 1.

### SEAN HARLOW

### 64 OFFENSIVE LINEMAN | 6-4 | 303

**COLLEGE:** Oregon State

**HOW ACQUIRED: FA-21** 

**YEARS NFL/CARDINALS: 2/2** 

**HOMETOWN:** San Clemente, CA

**DOB:** March 28, 1995



#### **PRO CAREER:**

Selected by Atlanta in the fourth round (136th overall) of the 2017 NFL Draft. Released on 9/1/18 and signed to the Colts practice squad on 9/10/18. Released on 10/18/18 and signed to the Falcons practice squad on 10/23/18. Signed a future contact with the Falcons on 12/31/18. Released on 8/31/19 and signed to Atlanta's practice squad on 9/1/19. Elevated to the Falcons active roster from the team's practice squad on 11/9/19. Was released on 11/23/19 and re-signed to Atlanta's practice squad on 11/25/19. Elevated to the Falcons active roster from the team's practice squad on 12/20/19. Released on 9/5/20 and signed to Atlanta's practice squad on 9/6/20. Signed a future contact with the Cardinals on 1/6/21. Released on 8/31/21 and signed to the Cardinals practice squad on 9/1/21. Signed to the Cardinals active roster from the team's practice squad on 9/25/21.

**2021:** Appeared in 15 games including his first five career starts ... made his Cardinals debut at LG @ Jax (9/26); pressed into action due to injury for a Cardinals offense that totaled 252 total yards, 14 first downs, two rushing TDs, 209 passing yards in the second half while not allowing a sack in the final two quarters against the Jaguars ... made his first NFL start at center vs. Green Bay (10/28) ... replaced an injured OL Justin Pugh at LG and an injured LS Aaron Brewer on punt coverage @ SF

(11/7) ... started at LG and played every snap @ Sea (11/21) ... started at LG and played every snap for an offense who became just the fifth team in NFL history to go at least five straight games without a turnover @ Chi (12/5) ... made his playoff debut @ LAR (1/17/22).

#### **COLLEGE:**

Started 37 games at Oregon State ... appeared in nine games and earned second-team All Pac-12 honors and served as team captain as a senior in 2016 ... helped the Beavers set a single-season record with 5.2 yards per carry ... started all seven games he played in prior to suffering a season-ending leg injury as a junior ... started all 12 games as a sophomore in 2015 and started the final nine games of his freshman season.

#### **PERSONAL:**

Attended San Clemente (CA) High School where he earned All-CIF, all-county and All-South Coast League honors as a junior and senior ... earned CalHI Sports first team All-State honors and was ranked No. 46 on the national offensive tackle list by ESPN and 247 Sports ... also played in the Semper Fidelis All-America Bowl and earned PrepStar All-West Region honors ... father, Pat, was selected 11th overall by the New England Patriots in the 1991 NFL Draft and played eight seasons in the NFL with New England and Oakland.

				HARLOW CAREER STATS
DATE	TEAM	GP	GS	
2019	Falcons	1	0	
2021	Cardinals	15	5	
NFL TC	TALS	16	5	

				HARLOW POSTSEASON STATS
DATE	TEAM	GP	GS	
2021	Cardinals	1	0	
NFL TO	TALS	1	0	



# MARQUIS HAYES

### 78 OFFENSIVE LINEMAN 6-5 318

**COLLEGE:** Oklahoma

**HOMETOWN:** St. Louis, MO

**DOB:** February 14, 1999

**ROUND 7** 257th Overall





#### **NOTECARDS**

- Selected by the Cardinals with their third pick in the seventh round (257th overall) of the 2022 NFL Draft out of Oklahoma. He became the 40th player the Cardinals have drafted from the University of Oklahoma, the most of any school since the NFL Draft began back in 1936.
- During his first two seasons in Oklahoma (2017-18), was a teammate of Cardinals QB Kyler Murray and WR Marquise Brown. Following a redshirt freshman season in 2017, Hayes' first college action came at guard during the 2018 season the year Murray won the Heisman Trophy with Brown at receiver.

#### **COLLEGE:**

Played in 40 games and started his final 37 contests played at left guard for the Sooners between 2019-21 ... second-team All-Big 12 selection as a senior in 2021 and earned Academic All-Big 12 first-team honors during both his junior and senior seasons ... college teammate of QB Kyler Murray and WR Marquise Brown ... team finished ranked top-10 in the country in each of the four seasons he saw action, compiling a 44-8 record during that span.

**2021:** Started all 13 games at LG and earned second-team All-Big 12 honors for an Oklahoma team that posted an 11-2 record and finished the year as the #10 ranked team in the country ... Sooners piled up 451.5 total yards per game while scoring 62 total TDs ... helped lead the way as RB Kennedy Brooks rushed for 1,253 yards and 13 TDs while averaging 6.3 yards per attempt ... helped protect QBs Caleb Williams and Spencer Rattler as they combined for 3,395 passing yards and 32 TDs ... also earned Academic All-Big 12 first-team honors for the second consecutive season.

**2020:** Started all 11 games at LG as the Sooners finished with a 9-2 record and #6 ranking in the final AP polls ... allowed just two sacks on 416 pass-blocking plays according to ProFootballFocus.com ... team averaged nearly 500 total yards a game (494.7) and 58 total TDs on the year ... wrapped up the season with a dominant performance when he recorded the second-best run-blocking grade of career (79.8) and allowed zero sacks, hurries, hits or pressures in passing game vs. No. 10 Florida in a Cotton Bowl victory.

**2019:** Started all 13 games he appeared in during his first full season as a starter and helped the Sooners to their fifth consecutive Big 12 title and a spot in the College Football Playoff ... team finished with a 12-2 record and ranked #7 in the country in final AP polls ... protected QB Jalen Hurts who finished second in the conference in both passing yards (3,851) and rushing yards (1,298) while leading the conference with 53 total TDs and finishing second in voting for the Heisman Trophy ... led the way as both Hurts (1,298) and RB Kennedy Brooks (1,011) rushed for over 1,000 yards ... helped offense average 537.8 total yards per game while scoring 76 total TDs.

**2018:** Played in his first three career games – vs. Kansas (11/17), Kansas State (10/27) and Florida Atlantic (9/1) – at guard while protecting future NFL teammate QB Kyler Murray.

**2017:** Redshirted as a true freshman.

#### **PERSONAL:**

Attended Pattonville (St. Louis, MO) High School where he was ranked as a four-star recruit, the top-ranked player in the state of Missouri and the No. 134 overall player in the country by Rivals ... earned second-team All-State, All-Conference Lineman of the Year and first-team all-district and all-conference as a senior ... majored in Human Relations.

### WILL HERNANDEZ

76 | GUARD | 6-3 | 332

**COLLEGE: UTEP** 

**HOW ACQUIRED: UFA-22 (NYG)** 

**YEARS NFL/CARDINALS: 5/1** 

**HOMETOWN:** Las Vegas, NV

**DOB:** September 2, 1995



#### **NOTECARDS**

- Selected by the New York Giants in the second round (34th overall) of the 2018 NFL Draft out of UTEP and played in 62 games (56 starts) in four seasons with the team before signing with the Cardinals on 3/28/22 as a free agent.
- In Arizona, reunites with Cardinals run game coordinator/offensive line coach Sean Kugler, who was his head coach at UTEP.
- Hernandez's parents, Robert Hernandez and Angelica Lemus, immigrated to the U.S. from Mexico prior to his birth. His grandparents hail from Mexico City, where the Cardinals will face the 49ers on Monday Night Football on November 21.

#### **PRO CAREER:**

Originally selected by the Giants in the second round (34th overall) of the 2018 NFL Draft. Placed on the Reserve/COVID-19 list on 10/29/20 and reinstated on 11/10/20. Signed a one-year contract with Arizona on 3/28/22.

**2021:** Started all 17 games at right guard, playing all offensive snaps in all but one contest ... contributed to an offensive unit that rushed for over 100 yards in weeks 2-3, 7, 9, 14, 15 and 17 ... part of an offensive line that did not allow any sacks in @ NO (10/3) and @ Dal (10/10).

#### **COLLEGE:**

Started all 49 games he played in during his collegiate career at left guard ... named to the AP All-American second team in both 2016 and 2017, becoming the first UTEP player to receive backto-back AP All-American honors ... the first UTEP offensive lineman to be named to an All-American team and first Miner at any position to earn AP All-America recognition since 2006 ... one of six Miners in school history to be selected as an AP All-American ... the first UTEP offensive lineman since 2009 to be named to the All-Conference USA first team ... he was the first UTEP offensive lineman ever to be selected first-team allconference in consecutive seasons and the first Miner at any position to earn back-to-back first-team honors since 2006-07 ... in Hernandez's four seasons, the Miners allowed 1.47 sacks per game, including one or no sacks in 27 games and zero sacks in 12 contests ... UTEP ranked first in 2014 and 2015 in Conference USA in least sacks allowed ... as a senior in 2017, Hernandez started all 12 games at left guard ... he was named to AP All-American second team for the second year in a row ... earned All-Conference USA first-team honors ... in 2016, started all 12 games at left guard ... honored as an AP All-American second

team selection ... named Conference USA first team (first UTEP offensive lineman since 2009 to earn first-team honors) ... played on an offensive line that paved the way for Aaron Jones to rush for a school-record 1,773 yards while Jones also became UTEP's all-time leading rusher ... in 2015, started all 12 games at left guard ... earned All-Conference USA honorable mention ... played on an offensive line unit that led C-USA in sacks allowed (12) ... as a redshirt freshman in 2014, started all 13 games at left guard ... named to the Conference USA All-Freshman team ... Hernandez played on an offensive line that surrendered only 13 sacks (ranked first in C-USA and eighth nationally) ... redshirted in 2013.

#### **PERSONAL:**

Three-year varsity letterman as a guard, defensive tackle and kicker at Chaparral (Las Vegas, NV) High School ... selected allconference on both offense and defense ... as a senior, he registered 42 tackles, 8.0 sacks, one INT, five forced fumbles and two fumble recoveries ... also competed on the wrestling and track and field teams, throwing the shot put and discus ... partnered with the mayor's office of East Orange, NJ during the 2020 season to support the public schools and families in need through the Team of Teams initiative ... represented the El Paso Victim's Education Fund, which supports his alma mater, UTEP, during the NFL's annual My Cause My Cleats NFL initiative ... father, Robert, was a professional soccer player in Mexico ... almost quit the game of football following his sophomore year of high school after his family hit financial difficulties; they lost their house and were forced to move into a tool shed in his uncle's back yard, where they lived for two years; spent most of his time helping his father with his contracting business, before his high school coaches convinced him he could make a living playing football.

				HERNANDEZ CAREER STATS
DATE	TEAM	GP	GS	
2018	Giants	16	16	
2019	Giants	16	16	
2020	Giants	13	7	
2021	Giants	17	17	
NFL TC	OTALS	62	56	

### DEANDRE HOPK

### **WIDE RECEIVER**

**COLLEGE:** Clemson

HOW ACQUIRED: TR-20 (Hou)

EARS NFL/CARDINALS: 10/3

**HOMETOWN:** Central, SC

**DOB:** June 6, 1992





#### **PRO BOWL SELECTION: 2015, 2017, 2018, 2019, 2020**

#### NOTECARDS

- Five-time Pro Bowl (2015; 2017-20) and four-time All-Pro selection. Named 1st-team All-Pro in three straight seasons (2017-19) and 2nd-team All-Pro in 2020 in his first season with Arizona.
- Has surpassed 100 receptions four times in his career, has six seasons of 1,000+ receiving yards, three seasons with 10+ TDs and has posted 100+ receiving yards in a game 37 times in the regular season.
- One of four players in NFL history (Torry Holt, Marvin Harrison, Antonio Brown) to record 750+ receptions, 10,500+ receiving yards and 65+ TDs in his first nine seasons.
- Since entering the NFL in 2013, ranks first in receptions (789), second in receiving yards (10,581) and fourth in TD receptions (68).
- Dating back to 2017, his 6,094 receiving yards and 325 receiving 1st downs rank third in the NFL. In that same span, he ranks third with 711 total targets, fourth with 472 receptions and fourth with 45 TD receptions.
- Has finished a season ranked in the NFL's top-3 in receptions four times (2020, 2019, 2018, 2015) and receiving yards three times (2020, 2018, 2015).
- Has at least one reception in all 136 career games played during the regular season. That represented the longest active streak among NFL players at the end of the 2021 season. In the Super Bowl era, only Marvin Harrison (190), Keyshawn Johnson (167) and Marshall Faulk (158) had longer streaks to open their career than Hopkins' active streak of 136 games.
- His 789 career receptions are the most in NFL history by a player prior to his 30th birthday (turned 30 on June 6, 2022). That also represents the fifth-best total in NFL history in a player's first nine seasons behind only Marvin Harrison (845), Antonio Brown (837), Torry Holt (797) and Julio Jones (797).
- Has three game-winning TD receptions in two seasons with Arizona (2020-21), including a 43-yard ⊠Hail Murray⊠ game-winner vs. Buffalo in Week 10 of 2020 that won the 2021 ESPY for 🛭 Best Play. 🗵
- Named a Cardinals team captain for the first time in 2021. Despite only playing in 10 contests, led the offense with eight receiving TDs on 42 receptions for 572 yards.
- Including postseason, missed four times as many games in 2021 (8) as he had in his entire career entering the season (2). Tied for second in the NFL in receptions (115) and 100-yard games (seven) while ranking third in receiving yards (1,407) during his first season with the Cardinals in 2020. His 115 receptions set a new franchise single-season record.
- In the 2020 finale against the Rams, surpassed 10,000 career receiving yards. At 28 years, 211 days old he became the youngest player in NFL history to reach 10,000 career receiving yards.
- In his Cardinals debut (Week 1 @ SF in '20), established a franchise record for the most receptions in a season-opener with a career-high 14 catches for 151 yards.
- Was the only NFL player to have 100+ receptions every season between 2018-20.
- Has been top-20 on the NFL Network Top 100 Players in four of the last five seasons and earned his highest-ever rating (#8) in
- Only active NFL player with at least 100 receptions, 1,500 receiving yards and 11 TD receptions in multiple seasons (2015, '18).
- In 2019, had 104 receptions for 1,165 yards and seven TDs while being named to the Pro Bowl for the third consecutive year and being named 1st-team All-Pro for the third straight season.

Selected by Houston in the first round (27th overall) of the 2013 NFL Draft. Signed a five-year contract extension with the Texans on 9/1/17. Traded to the Cardinals along with a 2020 fourthround (131st overall) pick in exchange for RB David Johnson, a 2020 second-round (40th overall) and a 2021 fourth-round pick on 3/20/20. Signed an extension on 9/8/20 that keeps him under contract with the Cardinals through the 2024 season.

**2021:** Named a Cardinals team captain for the first time ... started all 10 games he was active for and recorded a team-high eight TD receptions on 42 catches for 572 yards; placed on injured reserve (knee) in Week 15 ... led the team with 83 receiving yards on six receptions (13.8 avg.) and added two TDs, marking his 11th-career multiple-TD game and first with the Cardinals @ Ten (9/12) ... grabbed four passes for 54 yards (13.5 avg.) and one TD vs. Min (9/19); recorded a receiving TD in the first two games to open the season for the first time since 2016 and his three TD catches this year mark the highest total of his career through the first two games of a season ... totalled 67 yards on four receptions (16.8 avg.) with a long of 25 yards @ LAR (10/3) ... tallied team highs in receptions (nine) and yards (87) and added a TD vs. SF (10/10); reached 770 receptions for his career, the most in NFL history prior to a player's 30th birthday (he will not turn 30 until 6/6/22); on the Cardinals final TD drive, he registered two receptions on back-to-back plays to give Arizona a 17-7 lead; with the Cardinals leading 17-10 and facing a 2nd-n-8 with 3:25 left, he hauled in an 11yard reception for a first down to seal the game ... caught three passes for 55 yards and two TDs @ Cle (10/17); matched his previous season's TD total (six) and trailed only two players in

franchise history for the most TD catches through the first six games of a season ... totaled a team-high seven receptions for 53 yards (7.6 avg.) and one TD vs. Hou (10/24) ... led the team with 66 receiving yards on just two receptions (33.0 avg.) vs. Green Bay (10/28) ... inactive (hamstring) @ SF (11/7), vs. Car (11/14) and @ Sea (11/21) ... in his return from injury, caught two passes for 32 yards and one TD for an offense who became just the fifth team in NFL history to go at least five straight games without a turnover @ Chi (12/5) ... placed on injured reserve (knee) on 12/18.

#### **COLLEGE:**

Played three seasons (2010-12) at Clemson where he appeared in 39 games (32 starts) and totaled 206 receptions for 3,020 yards (14.7 avg) and 27 TDs ... also added 32 yards on a pair of kickoff returns and 82 yards on 12 punt returns (6.8 avg) to amass 3,134 all-purpose yards, an average of 80.4 yards per game ... left Clemson ranked first in school history in receiving yards, first in receiving TDs, first in 100-yard receiving games (12) and second in receptions ... became the second player in ACC history to total at least 50 receptions as both a freshman and sophomore ... had at least one reception in each of his last 36 games, tied for a school record ... only player school history with multiple 100yard receiving performances in bowl games (105 vs. South Florida in the 2010 Meineke Car Care Bowl; 107 vs. West Virginia in the 2012 Orange Bowl; 191 yards vs. LSU in the 2012 Chick-fil-A Bowl), as he tallied 32 receptions for 403 yards and three TDs in three postseason appearances ... his 3,020 receiving yards are the 11th-highest total by an ACC player and second in Clemson history behind only Sammy Watkins and his 27 TD catches tied Herman Moore of Virginia (1988-90) and Sammy Watkins (2011-13) for ninth on the ACC all-time record chart ... joined the Clemson basketball team following the Meineke Car Care Bowl during his freshman year and played seven games for the Tigers that season.

#### PERSONAL:

Attended D.W. Daniel (Central, SC) High School where he had 57 receptions for 1,266 yards and 18 TDs on offense and 28 INTs (including five returned for TDs) during his prep career ... also returned 11 punts for 289 yards and three TDs, along with two kickoff returns for 119 yards and one TD as a senior ... rated the 12th-best WR in the nation and the state's eighth-best overall prospect by Rivals.com and was the 14th-ranked CB by Scout.com ... Super Prep's sixth-ranked athlete in the state, he received All-State first-team honors from the Charlotte Observer and The State, adding All-Southern honors from the Orlando Sentinel ... finalist for state's "Mr. Football" accolade, he was twice named All-State (defense) by the AP ... participated in the Offense-Defense All American game and the Shrine Bowl ... two-time Seneca Daily Journal Player of the Year and Anderson Independent Player of the Year choice, in addition to receiving Class AAA All-State honors from the High School Sports Report as a junior and senior ... added co-region player of the year recognition as a senior and was a three-time all-region pick ... led D.W. Daniel High to a 37-4 record during his career ... also a four-year starter for the school's basketball team, he earned All-State honors three times and tallied more than 1,300 points, 400 rebounds, 600 assists and 200 steals in his prep career ... led the basketball team to a state title as a senior, the school's first title since 1967 ... his uncle, the late Terry Smith, had 162 receptions as a Clemson Tiger from 1990-93 ... majored in Community Recreation, Sport and Camp Management.

#### **CARDINALS IN THE COMMUNITY**

Since entering the NFL in 2013, wide receiver DeAndre Hopkins has served as a tireless advocate for those in need and has participated in a host of events to support local communities – from his hometown in Central, SC to Houston, TX and now in the Valley.

With a passion for youth health and wellness, Hopkins started his inaugural NFL FLAG Football League in 2021, a program that teaches the fundamentals of football through a focused approach to development. The league offers elementary and middle-school boys and girls training tips from Hopkins, access to playing facilities, along with Cardinals and NFL gear and apparel. The league started in December of 2021 and took part throughout the Valley.

In May of 2021, Hopkins announced the creation of "DeAndre's HOP BOX," a cereal that was sold online and in local Fry's grocery stores in Arizona. The proceeds from the cereal went towards Hopkins' nonprofit SM000TH (Speaking Mentally, Outwardly Opening Opportunities Toward Healing) Foundation, which assists survivors of domestic violence.

In January of 2021, Hopkins toured Luke Air Force base in support of the United States Air Force. He received an up-close look at the fighter jets, tried on an 80-pound explosion-proof suit and received an inside look at the technological projects at the base.

In March of 2020 – just a week after being acquired by the Cardinals – Hopkins announced a \$150,000 donation to the Arizona Coronavirus Relief Fund, which was established to provide financial support to multiple organizations dealing with the impact of COVID-19. Money raised by Arizona Relief Fund helped purchase personal protective equipment for medical personnel working with the coronavirus patients; support non-profits that aid the most vulnerable such as food banks, homeless shelters and domestic violence facilities; and provide technology for disadvantaged students needed for online learning.



Having experienced firsthand its devastating effects while growing up in South Carolina, Hopkins has used his platform as an NFL star to serve as an advocate for the victims of domestic violence.

Much of Hopkins advocacy is done through the SM000TH Foundation, established by his mother, Sabrina Greenlee, in 2013. Left blind by a 2002 incident of domestic violence, Greenlee started SM000TH to assist survivors of domestic violence. In addition to providing financial assistance to the foundation, Hopkins also spends time meeting with women his mother mentors and speaking to high school students about his past experiences.

### **PLAYERS**



During his time in Houston, Hopkins was a consistent presence at community events with the Texans, making visits to the Texas Children's Hospital to deliver teddy bears, joining teammate J.J. Watt for the J.J. Watt Charity Softball Classic, taking part in the Texans Champions of Youth Dinner at Steak 48, hosting numerous visits with children through the Make-A-Wish Foundation and working closely with the Boys & Girls Club.

In January of 2019, Hopkins donated his \$29,000 game check from the Texans Wild Card matchup to the family of Jazmine Barnes, a seven-year-old girl who was killed in a drive-by shooting in Houston. Hopkins donation covered the funeral costs and helped bring the perpetrator to justice. In August of that year, Hopkins purchased new football helmets and chinstraps for all the kids playing for youth football teams in Central, SC.

Hopkins joined former Texans teammate Andre Johnson in 2018 to host a special holiday evening for the Madge Bush Transitional Living Center. The pair handed out gifts, interacted with fans and hosted dinner at the Living Center, a charity that provides housing for up to 24 months to sufferers of homelessness or domestic violence, with a focus on single mothers and their children.

Pairing his on-field performance with his charitable giving in 2016, Hopkins donated \$1,000 for every TD scored during the month of October to AVDA-Aid, a charity that assists the victims of domestic violence.

In 2015, Hopkins teamed up with former Daniel (SC) High School and Clemson University teammate Jarvis Jenkins to host the DeAndre Hopkins & Jarvis Jenkins Football Camp. Free for children ages 6-18, the event was held in Central, SC and featured football drills and team-building activities. That was the first in a series of summer camps hosted by Hopkins during his time in the NFL.

In 2014, Hopkins took part in the Texans Care initiative, serving as the spokesman for the Houston Food Bank and Souper Bowl of Caring. Through the initiative, he raised awareness for hunger relief through volunteer activities and nutrition education. Hopkins also visited the Food Bank to meet with children and families and spoke at events to raise awareness for the issue.

For more information on the SM000TH Foundation, please visit www.smooothinc.org/

					HOPKI	NS CAF	REER S	STAT	S				
					REC	EIVING				RU	SHING		
DATE	TEAM	GP	GS	NO.	YDS.	AVG.	LG	TD	NO.	YDS.	AVG.	LG	TD
2013	Texans	16	16	52	802	15.4	66	2	0	0	0.0	0	0
2014	Texans	16	16	76	1,210	15.9	76t	6	0	0	0.0	0	0
2015	Texans	16	16	111	1,521	13.7	61t	11	0	0	0.0	0	0
2016	Texans	16	16	78	954	12.2	51	4	0	0	0.0	0	0
2017	Texans	15	15	96	1,378	14.4	72t	13	0	0	0.0	0	0
2018	Texans	16	16	115	1,572	13.7	49t	11	1	-7	-7.0	-7	0
2019	Texans	15	15	104	1,165	11.2	43t	7	2	18	9.0	12	0
2020	Cardinals	16	16	115	1,407	12.2	60	6	1	1	1.0	1	0
2021	Cardinals	10	10	42	572	13.6	55	8	0	0	0.0	0	0
NFL TO	OTALS	136	136	789	10,581	13.4	76T	68	4	12	3.0	12	0

				НС	PKINS	POSTS	SEASC	ON ST	ATS				
					REC	EIVING				RU:	SHING		
DATE	TEAM	GP	GS	NO.	YDS.	AVG.	LG	TD	NO.	YDS.	AVG.	LG	TD
2015	Texans	1	1	6	69	11.5	17	0	0	0	0.0	0	0
2016	Texans	2	2	11	132	12.0	38	1	0	0	0.0	0	0
2018	Texans	1	1	5	37	7.4	13	0	0	0	0.0	0	0
2019	Texans	2	2	15	208	13.9	41	0	0	0	0.0	0	0
NFL TC	TALS	6	6	37	446	12.1	41	1	0	0	0.0	0	0



#### SINGLE-GAME HIGHS: OFFENSIVE

**Rush Attempts** 1 vs. Philadelphia Eagles, Dec 20, 2020

...3 more at 1.

**Rushing Yards** 12 vs. Denver Broncos, Dec 08, 2019 **Longest Runs** 12 vs. Denver Broncos, Dec 08, 2019 Receptions 14 at San Francisco 49ers, Sep 13, 2020 **Receiving Yards** 238 vs. Tennessee Titans, Nov 30, 2014

**Receiving Average** 28.0 at Seattle Seahawks, Oct 29, 2017

**Longest Reception** 76t vs. Washington Redskins, Sep 07, 2014 Receiving TDs 3 vs. Kansas City Chiefs, Oct 08, 2017 **All-Purpose Yards** 238 vs. Tennessee Titans, Nov 30, 2014 **Most TDs** 3 vs. Kansas City Chiefs, Oct 08, 2017 Miscellaneous Tackles 2 vs. Tennessee Titans, Oct 02, 2016

#### SINGLE-GAME HIGHS - POSTSEASON: RECEIVING

Receptions **Receiving Yards** Receiving Average

9 at Kansas City Chiefs, Jan 12, 2020 118 at Kansas City Chiefs, Jan 12, 2020 15.0 vs. Buffalo Bills, Jan 04, 2020 **Longest Reception** 41 vs. Buffalo Bills, Jan 04, 2020

Receiving TDs All-Purpose Yards Most TDs

1 vs. Oakland Raiders, Jan 07, 2017 118 at Kansas City Chiefs, Jan 12, 2020 1 vs. Oakland Raiders, Jan 07, 2017 Miscellaneous Tackles 1 at New England Patriots, Jan 14, 2017

...1 more at 1.

### RODNEY HUDSON OFFENSIVE LINEMAN

**COLLEGE:** Florida State

HOW ACQUIRED: TR-21 (LV)

**EARS NFL/CARDINALS: 12/2** 

**HOMETOWN:** Mobile, AL

**DOB:** July 12, 1989





**PRO BOWL SELECTION: 2016, 2017, 2019** 

#### **NOTECARDS**

- A three-time Pro Bowler (2016-17, '19) and 2019 second-team All-Pro selection at center.
- Has started 139-of-159 games played in his career with the Chiefs (2011-14), Raiders (2015-20) and Cardinals (2021). Has started all 120 games over the last eight seasons (2014-21).
- Acquired by the Cardinals in a trade with the Las Vegas Raiders on 3/17/21. Started all 12 regular season games he appeared in last season, with the team posting a 9-3 record in those matchups.
- In his first season with the Cardinals in 2021, anchored an offense that ranked in the NFL's top 10 for passing yards (4,619), rushing yards (2,076) and rushing TDs (23). Helped Arizona gain the second-most total net yards (6,352) and score the secondmost points (449) in franchise history in 2021.
- According to Pro Football Focus, Hudson allowed just one sack, zero QB hits and just four QB pressures in 798 play-blocking snaps with the Cardinals in 2021. That statistic site had him ranked as the top center in the NFL heading into last season.

Selected by Kansas City in the second round (55th overall) of the 2011 NFL Draft and played his first four seasons (2011-14) with the Chiefs. Signed a five-year contract with the Raiders on 3/11/15 as an unrestricted free agent. Signed a three-year extension with Las Vegas on 8/30/19. Acquired by the Cardinals in a trade with Las Vegas on 3/17/21 that saw Arizona send its third-round pick in the 2021 NFL Draft to the Raiders. Signed a three-year contract with Arizona on 4/6/21.

**2021:** Named a team captain in his first season with the team and started all 12 games he appeared in anchoring an offense that ranked in the NFL's top 10 for passing yards (4,619), rushing yards (2,076) and rushing TDs (23) ... helped Arizona gain the second-most total net yards (6,352) and score the second-most points (449) in franchise history in 2021 ... spent Games 6-8 on injured reserve (ribs/shoulder) and Games 14-15 on the Reserve/COVID-19 list ... started and protected Kyler Murray who threw for a career-high four passing TDs @ Ten (9/12) ... part of an offense that put up 400+ yards and 30+ points in the second straight game vs. Min (9/19) ... played every snap for an offense that recorded a franchise-best 400+

yards and 30+ points in each of the first three games this season @ Jax (9/26) ... part of an offensive unit that led the NFL in points scored (140) through Week 4 @ LAR (10/3) ... earned the start at center and left the game with an injury (ribs) in the third quarter and did not return vs. SF (10/10) ... played every snap for an offense that put up 400+ yards and 30+ points for an NFL-best fifth time through Week 9 @ SF (11/7) ... started at center and played every snap for an offense whose +108 scoring differential leads the NFC and ranks third in the NFL through Week 11 @ Sea (11/21) ... started at center and played every snap for an offense who became just the fifth team in NFL history to go at least five straight games without a turnover @ Chi (12/5) ... started at center and played every snap for an offense that led the Cardinals to a franchise single-season record eighth road win in 2021 @ Dal (1/2/22) ... played every offensive snap in his Cardinals playoff debut @ LAR (1/17/22).

#### **COLLEGE:**

Started 50-of-53 games played in four years (2007-10) at Florida State, including starts in 48 straight contests ... éarned All-Atlantic Coast Conference honors all four years ... played both guard and center ... set the conference career record for being

### **PLAYERS**



named ACC Player of the Week nine times ... became the 11th player in league history to win the Jacobs Blocking Award twice in a career (2009-10), awarded annually to the player voted the most outstanding blocker in the ACC by a poll of head coaches and defensive coordinators ... became the Seminoles' first unanimous first-team All-American since Alex Barron in 2004 ... started all 14 games at left guard as a senior in 2010, paving the way for an offense that averaged 381.3 total yards, 171.4 rushing yards and 209.9 passing yards per game ... only member of the Seminoles O-line to not allow a sack ... earned ACC Offensive Lineman of the Week three times and was the only Olineman in the conference to receive votes for ACC Player of the Year honors ... earned first-team All-ACC accolades for the third straight year, becoming the seventh player in history to earn All-ACC honors all four years ... finalist for the Outland Trophy as the best interior lineman in college football ... started all 13 games as a junior in 2009 and did not allow a quarterback sack or pressure in 715 offensive snaps ... led the way for an offense that averaged 149.5 rushing yards, 271.9 passing yards and 421.4 yards of total offense per game ... named ACC Offensive Lineman of the Week twice ... became the fifth member of the Seminoles to win the Jacobs Blocking Award ... selected firstteam All-ACC for the second straight year ... earned first-team All-American honors from the NFL Draft Report and the Football

Writers Association and second-team All-American honors from the Associated Press ... started all 13 games at left guard as a sophomore in 2008 ... named ACC Offensive Lineman of the week three times ... chosen first-team Sophomore All-American by the NFL Draft Report and was selected to the All-ACC First Team ... named Florida State's sophomore class academic award winner ... saw action in 13 games (10 starts) as a true freshman in 2007 ... played at both left guard and left tackle ... named a consensus first-team Freshman All-American selection and received second-team All-ACC honors.

#### **PERSONAL:**

Attended Ben C. Rain (Mobile, AL) High School where he was a two-way lineman ... earned first-team All-State honors as a junior and senior ... recorded 47 pancake blocks as an offensive lineman and 55 tackles as a nose guard as a senior ... for six consecutive years, participated in the Raiders annual Thanksgiving meal drive with the offensive line, an event in which Raiders' O-line provided local families in need with all the food needed to make a complete Thanksgiving dinner ... inducted into the Senior Bowl Hall of Fame in 2019 ... majored in Recreation and Leisure and also earned a MBA in Business during the 2019 offseason.

DATE	TEAM	GP	GS
2011	Chiefs	16	1
2012	Chiefs	3	3
2013	Chiefs	16	15
2014	Chiefs	16	16
2015	Raiders	13	13
2016	Raiders	16	16
2017	Raiders	16	16
2018	Raiders	16	16
2019	Raiders		15
2020	Raiders	16	16
2021	Cardinals	12	12
NFL TO	TALS	155	139

				HUDSON POSTSEASON STATS
DATE	TEAM	GP	GS	
2013	Chiefs	1	1	
2016	Raiders	1	1	
2021	Cardinals	1	1	
NFL TO	TALS	3	3	

# D.J. HUMPHRIES

### 74 OFFENSIVE LINEMAN 6-5 307

**COLLEGE:** Florida

**HOW ACQUIRED: D1-15** 

**YEARS NFL/CARDINALS: 7/7** 

**HOMETOWN:** Charlotte, NC

**DOB:** December 28, 1993





### **PRO BOWL SELECTION: 2021**

#### **NOTECARDS**

- Cardinals first-round selection (24th overall) in the 2015 NFL Draft, has started all 75 games played in his first seven seasons in Arizona. Made his first 10 career starts at RT before moving to LT full time prior to the 2017 season.
- Named to his first career Pro Bowl in 2021, becoming just the 23rd offensive lineman and eighth offensive tackle in franchise history to earn Pro Bowl recognition. Also became the first O-Lineman to represent the Cardinals in the Pro Bowl since Mike Iupati in 2015 and the first tacke since Lomas Brown in 1996.
- Started all 16 games he appeared in at LT during the 2021 season, anchoring an offense that ranked in the NFL's top 10 for passing yards (4,619), rushing yards (2,076) and rushing TDs (23). Helped Arizona gain the second-most total net yards (6,352) and score the second-most points (449) in franchise history in 2021.
- Started all 16 games at LT in 2020 for the NFL's sixth-ranked offense and seventh-ranked rushing attack, helping Arizona gain the third-most total net yards (6,153) and score the fifth-most points (410) in franchise history.
- Started all 16 games at LT in 2019 for the NFL's 10th-ranked rushing offense (1,990 yards) that averaged a single-season franchise-record 5.03 yards per carry (second in the NFL) in 2019.
- In 2021, Humphries and his wife, Briyana, launched his foundation The Pee Wee's House Foundation named in honor of D.J.'s grandmother. Humphries' grandmother was named Elizabeth Ann Means, but her nickname was Pee Wee.

#### PRO CAREER:

Selected by the Cardinals in the first round (24th overall) of the 2015 NFL Draft, Humphries started 75 games – 65 at LT and 10 at RT – in his first six NFL seasons. Signed a three-year contract with Arizona on 2/18/20.

**2021:** Named a team captain for the second consecutive season and started all 16 games he appeared in on the way to his first career Pro Bowl ... anchored an offense that ranked in the NFL's top 10 for passing yards (4,619), rushing yards (2,076) and rushing TDs (23) ... helped Arizona gain the second-most total net yards (6,352) and score the second-most points (449) in franchise history in 2021 ... started at LT for a Cardinals offensive line that protected Kyler Murray who threw for a careerhigh four passing TDs @ Ten (9/12) ... started at LT for an offense that put up 400+ yards and 30+ points in the second straight game vs. Min (9/19) ... played every snap for the only offense in the NFL to record 30+ points in each of the first three games this season @ Jax (9/26) ... part of an offensive unit that led the NFL in points scored (140) through Week 4 @ LAR (10/3) ... part of an O-line that protected Murray who completed 20-of-30 pass attempts (66.7%) for 229 yards, a career-hightying four TDs, no INTs and a 129.0 passer rating (third highest in his career) @ Cle (10/17) ... played every snap for an offense that put up 400+ yards and 30+ points for an NFL-best fifth time through Week 9 @ SF (11/7) ... started at LT and played every snap for an offense whose +108 scoring differential leads the NFC and ranks third in the NFL through Week 11 @ Sea (11/21) ... started at LT and played every snap for an offense who became just the fifth team in NFL history to go at least five straight games without a turnover @ Chi (12/5) ... made his postseason debut @ LAR (1/17/22).

#### COLLEGE:

Appeared in 29 games (19 starts) at LT before declaring for the NFL Draft following his junior season ... started all 10 games in which he appeared at LT in 2014, missing two games due to injury ... Gators rushed for 100+ yards in all 10 games he played, including four games with 200+ yards and a season-best 418 yards on the ground vs. Georgia ... Florida also posted 20 rushing TDs in his 10 games ... helped the offense accumulate 655 net yards and seven TDs in a 65-0 victory over Eastern Michigan in the season opener ... part of an offensive line that allowed one sack or fewer in six of 10 games he started, including four games with no sacks ... played in seven games as a sophomore, starting the first six at LT, before a knee injury ended his season ... in the six games he started, the Gators averaged 178.5 rushing yards per game, compared to 113.0 rushing yards per game in the six games he did not start ... team averaged more than 100 fewer net yards per game in the games he did not start (367.8 ypg vs. 265.5 ypg) ... appeared in all 12 games (three starts) as a true freshman on his way to being named to the SEC Coaches All-Freshman team and a Sporting News Freshman All-American ... enrolled in January of 2012.

#### **PERSONAL:**

Attended Mallard Creek (Charlotte, NC) High School where he was named a first-team high school All-American by USA Today, ESPN, Rivals.com, MaxPreps and Sports Illustrated ... started all four seasons and did not allow a sack over the final three years of his prep career ... led Mallard Creek to a 13-1 record and berth in the NCHSAA Class 4AA State Semifinals ... named an AP All-State first-team selection ... selected to participate in the 2012 U.S. Army All-America Bowl ... serves as a spokesperson for the NFL's Fuel Up To Play 60 program partnering with the Dairy Council of Arizona ... grew up in Union, SC ... married his wife, Briyana, during the 2020 offseason ... has a son, Dash, and a daughter, Nova.

#### CARDINALS IN THE COMMUNITY

Following a year in 2020 in which he signed a contract extension and had a career-best season, Cardinals Pro Bowl tackle D.J. Humphries decided to honor his grandmother, Elizabeth Ann Means, by creating a foundation in her name in January of 2021. Known fondly as "Pee Wee," Humphries established "Pee Wee's House Foundation" in her name to help honor the woman who raised him.

The mission of the foundation is to invest and revive the next generation of youth living in Humphries hometown of Union, SC. The foundation focuses on the importance of holistic nutrition, helping kids choose the best possible career path and teaching financial literacy and money management. The key words to describe the purpose of the foundation are Educate, Empower and Evolve.

Humphries and the foundation have held multiple events in Union to help promote their fresh food initiative by delivering boxes of fresh produce to families throughout the community in need.

In May of 2022, Humphries continued his fight against hunger and partnered with teammate Kelvin Beachum to donate 200,000 meals to the United Food Bank in Mesa. Along with Safeway/Albertsons, the players along with teammates Dennis Gardeck, Antoine Wesley, Justin Murray and Eric Smith packed meals for families in need.

Last July, the foundation hosted a Back to School Carnival that featured a backpack and supply distribution to local students in Union. The free event also included activities like bounce houses, face painting, balloon animals and a rock climbing wall.

				HUMPHRIES CAREER STATS
DATE	TEAM	GP	GS	
2016	Cardinals	13	13	
2017	Cardinals	5	5	
2018	Cardinals	9	9	
2019	Cardinals	16	16	
2020	Cardinals	16	16	
2021	Cardinals	16	16	
NFL TO	TALS	75	75	

				HUMPHRIES POSTSEASON STATS
DATE	TEAM	GP	GS	
-,,,,		<u> </u>		
2021	Cardinals	1	1	
NFL TO	TALS	1	1	

#### KATELYN CLAW NAMED INAUGURAL RECIPIENT OF ADELE HARRIS SCHOLARSHIP

In May of 2021, the Cardinals announced the creation of the "*Adele Harris Scholarship*" to commemorate the 50<sup>th</sup> anniversary of Harris becoming the first African American female to hold a front office position in the NFL.

In September, **Katelyn Claw** was announced as the inaugural recipient of the award. Claw – a graduate of Monument Valley (Kayenta, AZ) High School in the Navajo Nation – served as manager for the Mustangs football team and plans to pursue a career in sports marketing. A multi-sport athlete and daughter of a high school football coach, she is enrolled in the sports administration program at Fort Lewis College.

"This scholarship serves two main purposes," said Cardinals owner Michael Bidwill. "It recognizes the valuable role that Adele played within our organization for more than a quarter of a century and also connects her to future generations who aspire to follow in her footsteps. We are grateful for the opportunity to do both of those things."

Harris spent 26 years in a variety of public and community relations roles within the Cardinals organization before retiring in 2001. A Chicago native, she was raised in St. Louis and joined the Cardinals in 1971 as an assistant in the PR department. She left the club to pursue a degree in business management and returned in 1978 as a publicity assistant.

By 1980, Harris became Director of Community Relations and was instrumental in the team's civic efforts when it relocated to Arizona in 1988. She played a key role in the formation of Cardinals Charities, which was launched in 1990 as a vehicle to support programs designed to improve the quality of life and enhance opportunities for children, women and minorities in Arizona. Adele passed away in 2007 at the age of 65.

The \$10,000 "Adele Harris Scholarship" will be awarded annually to assist a graduating high school student in the state of Arizona who is pursuing a career in sports.



### KEAONTAY INGRAM

**30 RUNNING BACK | 6-0 | 221** 

**COLLEGE: USC** 

**HOMETOWN:** Carthage, TX

**DOB:** October 26, 1999

ROUND 6
201st Overall





#### **NOTECARDS**

Drafted by the Cardinals with their first selection in the sixth round (201st overall) of the 2022 NFL Draft out of USC.

■ Ingram (Carthage HS) and QB Kyler Murray (Allen HS) were both star prep football players in the state of Texas. Murray led Allen HS to three straight state titles while Ingram led Carthage to two consecutive state championships. All five of those title games were held at AT&T Stadium in Dallas. Together, Murray and Ingram posted a 7-0 record while playing at AT&T Stadium during their high school careers.

#### **COLLEGE:**

In four seasons (42 games) at Texas (2018-20) and USC (2021), rushed for 2,722 yards and 16 TDs on 495 carries (5.5 avg.) and added 671 yards and six TDs on 89 receptions ... rushed for 100+ yards in a game eight times and had 12 games with 100+ total scrimmage yards ... averaged at least 5.0 yards per carry in three of his four college seasons, including two years averaging at least 5.8 yards per attempt ... two-time member of the Big 12 Commissioner's Honor Roll (spring 2019, spring 2020).

**2021:** Made an immediate impact as USC's rushing leader in his first season with the Trojans, appearing in 10 games (seven starts) ... earned honorable mention All-Pac 12 honors and was the recipient of the team's Jack Oakie "Rise and Shine" Award ... rushed for a team-high 911 yards on 156 carries (5.8 avg) with five TDs and caught 22 passes for 156 yards (7.1 avg) ... had three 100-yard rushing games and five outings with 100+scrimmage yards ... ran for a career-high 204 yards (the most by a Trojan since Aca'Cedric Ware's 205 vs. Oregon State in 2018) on 27 carries while also catching two passes for 18 yards against Arizona to earn Pac-12 Offensive Player of the Week honors and Earl Campbell Tyler Rose Award Player of the Week honorable mention.

**2020:** Played in six games (three starts) in his final season at Texas, carrying the ball 53 times for 250 yards and a TD ... also caught 11 passes for 103 yards and a TD ... earned first-team Academic All-Big 12 honors.

**2019:** Started all 13 games he appeared in and rushed for 853 yards and six TDs on 144 carries (5.9 avg.) ... also caught 29 passes for 242 yards and three TDs ... rushed for 100+ yards in a game four times, making him one of just seven Longhorns since 2000 to accomplish the feat ... averaged at least 5.0 yards per

rush attempt in eight games, including six outings averaging at least 7.0 yards per attempt ... had three games with multiple TDs and had seven games with at least one TD.

**2018:** Played in 13 games (two starts) as a true freshman and carried the ball 142 times for 708 yards and three TDs ... added 27 receptions for 170 yards and two TDs ... made his career debut at Maryland, rushing six times for 37 yards and a TD to become the first Longhorn true freshman to score a rushing TD in a season opener since 2005 ... had nine carries for 25 yards and added three catches for 24 yards in a 28-21 win over Georgia in the Allstate Sugar Bowl.

#### **PERSONAL:**

As a standout at Carthage (TX) High School, was one of the most highly-sought after recruits in the country after rushing for more than 5,000 yards and a school record 76 TDs ... led Carthage to a 29-2 record and back-to-back State 4A Division I titles in 2016-17, earning championship game honors as a junior in 2016 ... a 2017 All-American, USA Today All-USA Texas pick and was a finalist for Mr. Texas Football High School Player of the Year as a senior after rushing for 2,327 yards and 37 TDs on 238 carries (9.8 avg) while leading Carthage to a 16-0 record and a State 4A Division 1 title ... also added 284 yards and two TDs receiving ... as a junior in 2016, was named All-State and the Texas Sports Writers Association 4A Co-Offensive Player of the Year after rushing for 2,244 yards and 32 TDs on 320 carries (7.0 avg) on the way to a state title ... also caught 47 passes for 492 yards with four TDs ... was also a member of the basketball and track teams ... grew up with nine siblings and played high school football with a number of siblings and cousins; played with his brother, Kelvontay Dixon, and cousins Dwaylon, Darrian and Rayvon Ingram: Kelvontay is a WR at Texas ... Non-Governmental Organizations and Social Change major at USC.

## ANDY ISABELLA

### 17 | WIDE RECEIVER | 5-9 | 188

**COLLEGE:** Massachusetts

**HOW ACQUIRED: D2b-19** 

**YEARS NFL/CARDINALS: 4/4** 

**HOMETOWN:** Mayfield, OH

**DOB:** November 18, 1996



#### **NOTECARDS**

- Second of the Cardinals second-round picks (62nd overall) in the 2019 NFL Draft out of Massachusetts, Isbella became the first UMass player ever drafted by the Cardinals. Just the second player in Cardinals history to come from UMass, joining Marcel Shipp (2001-07).
- Scored his first NFL TD on an 88-yard pass from Kyler Murray vs. San Francisco on Thursday Night Football in Week 9 of the 2019 season. It was the seventh-longest offensive TD in Cardinals history and the third-longest rookie-to-rookie TD play in team annals.
- Named a Biletnikoff Award Finalist and consensus first-team All-American in 2018 after leading the FBS with a single-season program-record 1,698 receiving yards, which were 288 more than the second-ranked player. Ranked second in the country with 102 receptions and tied for fifth with 13 TD catches.

#### **PRO CAREER:**

Selected by Arizona with its second pick in the second round (62nd overall) of the 2019 NFL Draft, Isabella played 36 games (three starts) during his first three seasons.

**2021:** Saw action in eight games and garnered 13 yards on one reception while adding two tackles (one solo) on special teams coverage ... DNP Games 1, 13 ... inactive Games 3-4, 6-8, 10, 12 ... recorded a special teams tackle in the fourth quarter vs. Min (9/19) ... saw action on offense and registered a solo special teams tackle on punt coverage @ SF (11/7) ... registered his first reception of the season for 13 yards @ Det (12/19).

#### **COLLEGE:**

Had 231 catches for a program-record 3,526 yards and 30 TDs in 44 games at UMass ... added 40 rushing attempts for 342 yards and two TDs, 23 kickoff returns for 443 yards and nine punt returns for 77 yards ... had 12 games with 100+ receiving yards, including three against top-25 opponents – 219 against No. 5 Georgia, 174 against No. 21 USF and 158 agsinst No. 21 Mississippi State ... named a Biletnikoff Award Finalist and consensus first-team All-American after posting an FBS-leading and single-season school-record 1,698 receiving yards and 13 TDs (tied for fifth in the nation) on 102 catches (second) as a senior in 2018 ... ranked second among FBS WRs with 152.7 all-purpose

yards per game ... totaled a single-game program-record 303 receiving yards and two TDs on nine receptions vs. Liberty, becoming the first FBS player with at least 300 yards on fewer than 10 catches ... capped his college career with a prolific output vs. No. 5 Georgia, gaining 219 yards and scoring two TDs on 15 receptions, the most by an opposing player in the history of Sanford Stadium (1929-present); his 219 receiving yards are the second-most all-time ... led the Minutemen in all receiving categories with 65 receptions for 1,020 yards and 10 TDs in 12 games (all starts) as a junior in 2017, earning second-team All-ECAC and first-team All-Independent (Phil Steele) honors ... one of just 10 FBS players with three or more 65+ yard TDs ... recorded 62 receptions for 801 yards and seven TDs in 12 games (10 starts) as a sophomore in 2016, receiving first-team All-Independent honors (Phil Steele) ... returned 17 kickoffs for 315 yards, caught two passes for seven yards and carried the ball three times for 28 yards in 10 games (one start) as a true freshman in 2015.

#### PERSONAL:

Prepped at Mayfield (OH) High School where he was a standout athlete on the track and the football field ... clocked the nation's fastest 60-meter time (6.72 second) as a senior in 2015 ... beat current Browns CB Denzel Ward for the 100-meter state title with a personal-best 10.51-second mark ... received just two Division I scholarship offers from Air Force and Massachusetts ... majored in Mechanical Engineering.

					ISABE	LLA CA	REER	STAT	S				
					REC	EIVING				RUS	SHING		
DATE	TEAM	GP	GS	NO.	YDS.	AVG.	LG	TD	NO.	YDS.	AVG.	LG	TD
2019	Cardinals	15	1	9	189	21.0	88t	1	4	15	3.8	6	0
2020	Cardinals	13	2	21	224	10.7	54	2	1	-6	-6.0	-6	0
2021	Cardinals	8	0	1	13	13.0	13	0	0	0	0.0	0	0
NFL TC	OTALS	36	3	31	426	13.7	88T	3	5	9	1.8	6	0

#### **ISABELLA CAREER STATS KICKOFF RETURNS PUNT RETURNS** YDS. DATE TEAM RET. YDS. AVG. LG TD NO. FC AVG. LG TD 5 0 0 0 2019 Cardinals 105 21.0 32 0 0 0.0 0 2020 Cardinals 2 30 15.0 15 0 1 4 1 1.0 1 0 0 Cardinals 1 0 n 0 n 0 2021 31 31.0 31 0.0 **NFL TOTALS** 8 0 4 1 1 0 166 20.8 32 1.0

#### SINGLE-GAME HIGHS: OFFENSIVE

Rush Attempts 2 at Cincinnati Bengals, Oct 06, 2019
Rushing Yards 11 at Cincinnati Bengals, Oct 06, 2019
Longest Runs 6 at Cincinnati Bengals, Oct 06, 2019
4 at New England Patriots, Nov 29, 2020

...1 more at 4.

Receiving Yards 88 vs. San Francisco 49ers, Oct 31, 2019
Receiving Average 26.0 at Tampa Bay Buccaneers, Nov 10, 2019
Longest Reception 88t vs. San Francisco 49ers, Oct 31, 2019

Receiving TDs 2 vs. Detroit Lions, Sep 27, 2020

All-Purpose Yards 88 vs. San Francisco 49ers, Oct 31, 2019

Kickoff Returns 4 vs. Detroit Lions, Sep 08, 2019

**Kickoff Return Yards** 86 vs. Detroit Lions, Sep 08, 2019 **Longest Kickoff Return** 32 vs. Detroit Lions, Sep 08, 2019

Fair Catches2 vs. Washington Football Team, Sep 20, 2020Punt Return Yards1 vs. Washington Football Team, Sep 20, 2020Longest Punt Return1 vs. Washington Football Team, Sep 20, 2020Punt Returns1 vs. Washington Football Team, Sep 20, 2020

Kickoff Return Average 21.5 vs. Detroit Lions, Sep 08, 2019

Special Teams Tackles 2 vs. Seattle Seahawks, Sep 29, 2019

Most TDs 2 vs. Detroit Lions, Sep 27, 2020

Miscellaneous Tackles 1 vs. Seattle Seahawks, Oct 25, 2020

### DANNY ISIDORA

### 63 OFFENSIVE LINEMAN | 6-3 | 306

**COLLEGE:** Miami

**HOW ACQUIRED: FA-21** 

YEARS NFL/CARDINALS: 6/2

**HOMETOWN:** Miami, FL

**DOB:** June 5, 1994



#### **PRO CAREER:**

Selected in the fifth round (180th overall) of the 2017 NFL Draft by Minnesota. Traded to Miami in exchange for a 2020 seventh-round pick on 8/30/19. Released on 9/5/20 and signed to the Chiefs practice squad on 9/8/20. Signed to the Steelers active roster and placed on the Exempt/Commissioner's Permission List on 12/15/20. Reinstated on 12/21/20. Declared a free agent on 3/17/21. Signed with the Texans on 8/2/21 and was released on 8/31/21. Signed to the Falcons practice squad on 9/15/21 and was released on 9/17/21. Signed to the Cardinals practice squad on 9/29/21. Elevated to the active roster on 10/9/21, 10/16/21, 10/23/21, 10/28/21 and 11/9/21. Signed a future contract with Arizona for the 2022 season on 1/19/22.

**2021:** Saw action as a reserve lineman and on special teams in games 5-8 & 10 for the Cardinals after being elevated from the practice squad.

#### COLLEGE

Started all 13 games at RG as a senior, extending his streak of consecutive games started to 39 to end his career at Miami ... earned second-team All-ACC recognition from coaches and third-

team honors from the Atlantic Coast Sports Media Association (ACSMA) ... helped the offense average 425.9 yards per game in 2016 ... earned All-ACC honorable mention by the coaches in 2015 after helping lead his team to #29 national ranking in passing offense (277.4 yards) as a junior while the offensive line was eighth nationally in fewest tackles for loss allowed (4.31 per game) ... helped the Hurricanes tie for the third-fewest sacks allowed of any team in ACC (15) in 2015 ... started all 13 games at RG for the first time as a sophomore in 2014, playing a prominent role on the offensive line for a unit that averaged 431.0 yards of total offense ... sidelined for 10 games during his redshirt freshman season in 2013 ... redshirted as a true freshman.

#### **PERSONAL:**

Last name pronounced "izz-uh-DORA" ... a four-star recruit out of Cypress Bay (Weston, FL) High School ... ranked as the #13 offensive guard prospect and #39 overall prospect in Florida according to ESPN ... ranked as the #14 offensive guard prospect and #53 overall prospect in Florida according to Rivals as well as #51 offensive guard prospect on Scout ... majored in Criminology.



#### **ISIDORA CAREER STATS**

DATE         TEAM         GP         GS           2017         Vikings         7         1           2018         Vikings         14         2           2019         Dolphins         3         3           2020         Chiefs         1         0           Went from Kansas City to Pittsburgh           2020         Steelers         1         0           2020         TOTAL         2         0
2017       Vikings       7       1         2018       Vikings       14       2         2019       Dolphins       3       3         2020       Chiefs       1       0         Went from Kansas City to Pittsburgh         2020       Steelers       1       0
2018       Vikings       14       2         2019       Dolphins       3       3         2020       Chiefs       1       0         Went from Kansas City to Pittsburgh         2020       Steelers       1       0
2019       Dolphins       3       3         2020       Chiefs       1       0         Went from Kansas City to Pittsburgh         2020       Steelers       1       0
2020 Chiefs 1 0 Went from Kansas City to Pittsburgh 2020 Steelers 1 0
Went from <b>Kansas City</b> to <b>Pittsburgh</b> 2020 Steelers 1 0
2020 Steelers 1 0
2020 TOTAL 2 0
2021 Cardinals 5 0
NFL TOTALS 31 6

### JOSH **JACKSON**

36 | CORNERBACK | 6-0 | 196

**COLLEGE:** lowa

**HOW ACQUIRED:** FA-22

YEARS NFL/CARDINALS: 5/1

**HOMETOWN:** Houston, TX

**DOB:** April 3, 1996



#### **PRO CAREER:**

Selected by the Packers in the second round (45th overall) of the 2018 NFL Draft and played his first three seasons (2018-20) with Green Bay. Traded to the New York Giants on 8/17/21 and was released on 10/26/21. Signed to the Chiefs practice squad on 10/29/21 and was elevated to the active roster on 12/11/21. Returned to the practice squad on 12/13/21 and was elevated to the active roster again on 12/25/21. Signed a one-year deal with the Cardinals on 6/16/21.

**2021:** Appeared in two games with the Chiefs and recorded two tackles ... after starting season on the Giants roster, was released and signed to KC's practice squad on 10/29 ... after being elevated the active roster the day prior, made his Chiefs debut vs. LV (12/12) and finished with one tackle ... saw action vs. Pit (12/26) and posted two tackles on defense and one on special teams.

#### COLLEGE

Played in 39 games (14 starts) in three seasons (2015-17) at Iowa, registering 66 tackles (52 solo), 32 passes defensed, eight INTs, a forced fumble and 168 INT return yards with two TDs ... as a junior in 2017, was named a permanent team captain on defense and was a consensus first-team All-American and first-team All-Big Ten selection after leading the nation, and tying the school single-season record, with eight INTs (two of which were returned for TDs) ... also named the Big Ten Conference Tatum-Woodson Defensive Back of the Year, was a recipient of the Jack Tatum Award, and was one of three finalists for the Jim Thorpe Award ... one of four recipients of the Hayden Fry Award,

given to team members who show exemplary leadership and dedication throughout the year ... in 13 games, totaled 48 tackles, led the nation with 26 passes defensed and ranked second in the country with 168 INT return yards ... his eight INTs tied the school record first set by Nile Kinnick in 1939 and was matched by Lou King in 1981 and Desmond King in 2015 ... had two INTs at Wisconsin (11/11) and returned both for TDs (43 and 52 yards), becoming the first player in conference history with two INT return TDs in a Big Ten game ... as a sophomore in 2016, played 12 games (one start) at CB and recorded 10 tackles, a tackle for a loss and four passes defensed ... saw action in all 14 games as a redshirt freshman in 2015, recording eight tackles and two passes defensed ... part of a Hawkeye team that opened the season 12-0 for the first time in school history ... it was the fifth time in school history that Iowa completed an undefeated regular season and the first time since 1922 (1899, 8-0-1; 1900, 8-0-1; 1921, 7-0; 1922, 7-0) ... after spending the spring as a WR, moved back to corner before the season.

#### **PERSONAL:**

Attended Lake Dallas (Corinth, TX) High School where he starred on the football team as well as earning four letters in basketball and three in track & field ... in football, was a team captain as a senior while playing both WR and DB, recording 24 receptions for 485 yards and nine TDs ... helped school reach the second round of the state playoffs as a junior ... also qualified for the state track meet in the triple-jump as a junior ... father, Paul, was a pitcher and attended spring training with the Los Angeles Dodgers ... his dad's cousin, Rodney Milburn, won the gold medal in the 110-meter hurdles in the 1972 Olympics ... sister, Sophia, ran track at Drake University ... majored in Sports Management.

#### **JACKSON CAREER STATS TACKLES INTERCEPTIONS FUMBLES** ST **MISC** DATE TEAM GP GS TK S A TFL YDS SK YDS QBH NO YDS LG TD PD FF FR TD YDS TK S A FF FR S A 10 59 37 22 1 0.0 0.0 0 0 0 0 0 13 0 0 0 4 4 0 0 0 2018 **Packers** 16 1 2019 0.0 0 0 0 0 0 **Packers** 14 0 4 2 0.0 0 0 0 0 0 5 5 0 0 0 0 5 0 0 0 0 2 2020 **Packers** 12 24 21 1 0.0 0.0 0 0 0 0 2 0 2 0 0 0 0 2021 Chiefs 2 0 3 1 2 0 0.0 0.0 0 0 0 0 0 0 0 0 0 1 0 1 0 0 0 0 0 0 **NFL TOTALS** 15 90 61 29 2 0.0 0.0 0 15 0 0 12 9 3 0 1 0

						J	AC	KS	NC	РО	STS	EA	102	1 5	ST/	AT:	S										
							T	ACKLE	ES			IN	ITERC	EPTI	IONS			FUN	1BLE	S			ST		1	MI	SC
DATE	TEAM	GP	GS	TK	S	Α .	TFL	YDS	SK	YDS	QBH	NO	YDS	LG	TD	PD	FF	FR	TD	YDS	TK	S	Α	FF	FR	S	Α
2019	Packers	1	0	0	0	0	0	0	0.0	0.0	0	0	0	0	0	0	0	0	0	0	1	1	0	0	0	0	0
NFL TO	TALS	1	0	0	0	0	0	0	0.0	0.0	0	0	0	0	0	0	0	0	0	0	1	1	0	0	0	0	0

### SINGLE-GAME HIGHS: DEFENSIVE

9 at Minnesota Vikings, Nov 25, 2018 **Total Tackles** Solo Tackles 7 at Minnesota Vikings, Nov 25, 2018 Passes Defensed

2 vs. Atlanta Falcons, Dec 09, 2018

...3 more at 2.

Tackles For Loss 1 at Houston Texans, Oct 25, 2020

...1 more at 1.

**Special Teams Tackles** 2 at San Francisco 49ers, Nov 24, 2019

Special Teams Fumble Recoveries 1 at Chicago Bears, Dec 16, 2018

### SINGLE-GAME HIGHS - POSTSEASON: DEFENSIVE

**Special Teams Tackles** 

1 at San Francisco 49ers, Jan 19, 2020

### OFFENSIVE LINEMAN

**COLLEGE:** Houston

**HOW ACQUIRED: D3-20** 

YEARS NFL/CARDINALS: 3/3

**HOMETOWN:** Richmond, TX

**DOB:** June 21, 1997



### **NOTECARDS**

- Drafted by Arizona in the third round (72nd overall) of the 2020 NFL Draft out of the University of Houston, Jones appeared in 30 games (12 starts) in his first two seasons with the Cardinals.
- In 2021, saw action in all 17 regular season contests (12 starts) while helping the offense finish in the NFL's top 10 for passing yards (4,619), rushing yards (2,076) and rushing TDs (23). Helped Arizona gain the second-most total net yards (6,352) and score the second-most points (449) in franchise history in 2021.

Drafted by Arizona in the third round (72nd overall) of the 2020 NFL Draft out of the University of Houston.

**2021:** Appeared in all 17 games, including his first 12 career starts ... made his first career start at RG for an offensive line that protected Kyler Murray who threw for a career-high four passing TDs @ Ten (9/12) ... started at RG for an offense that put up 400+ yards and 30+ points in the second straight game vs. Min (9/19) ... started at RT for the only offense in the NFL to score 30+ points in each of the first three games of the season @ Jax (9/26) ... started at RG for a unit that protected Murray who completed 20-of-30 pass attempts (66.7%) for 229 yards, a career-high-tying four TDs, no INTs and a 129.0 passer rating

(third highest in his career) @ Cle (10/17) ... replaced an injured OL Max Garcia at RG for an offense that put up 400+ yards and 30+ points for an NFL-best fifth time through Week 9 @ SF (11/7) ... started at RT and played every snap for an offense that led the Cardinals to a franchise single-season record eighth road win in 2021 @ Dal (1/2/22) ... made his postseason debut @ LAR (1/17/22).

### **COLLEGE:**

Four-year (2016-19) starter where he started all 45 games he appeared in at LT for the Cougars ... in his final three seasons, allowed just 18 pressures while playing 1,282 pass-blocking snaps during that span ... started all nine games he appeared in at LT and was named an American Athletic All-Conference

### PLAYERS

selection as a senior in 2019 ... allowed just one sack, no QB hits and three QB hurries on the year ... ProFootballFocus.com gave him a 93.2 grade for the year, the highest grade ever given to a collegiate offensive tackle ... started 13 games at LT for a line that didn't allow a sack in five separate games in 2018 ... started all 10 games he appeared in at LT as a sophomore in 2017 ... helped Houston to 25 rushing TDs and 2,002 yards on the ground ... as a freshman, was the only offensive linemen to start and play in all 13 games, holding down the LT spot ... led the team with 931 snaps on the offensive line ... also led the unit with 38 knockdown blocks while grading out at 81% ... redshirted as a

true freshman.

### **PERSONAL:**

Attended George Bush (Richmond, TX) High School where he was a two-time all-district selection and was named one of the top-100 players in the state by ESPN, Scout.com, Rivals.com and the Houston Chronicle ... named the No. 11 tackle in the state by Scout.com ... also a member of the Bush High basketball program, helping the team to the region finals while playing alongside current Charlotte Hornets small forward Kelly Oubre, Jr. ... majored in Kinesiology Fitness and Sport.

				JONES CAREER STATS
DATE	TEAM	GP	GS	
2020	Cardinals	13	0	
2021	Cardinals	17	12	
NFL TO	OTALS	30	12	

				JONES POSTSEASON STATS
DATE	TEAM	GP	GS	
2021	Cardinals	1	0	
NFL TC	TALS	1	0	

### MANNY JONES

### 75 | DEFENSIVE LINEMAN | 6-4 | 290

**COLLEGE:** Colorado State

**HOMETOWN:** Cartersville, GA

**DOB:** June 6, 1999

**HOW ACQUIRED: UDFA-22** 







#### COLLEGE:

Finished his career with 181 tackles (85 solo), 13.5 sacks, 33 tackles for loss, one interception, two forced fumbles and one fumble recovery in 49 career games over five seasons ... as a senior in 2021, started all 12 games and had 45 tackles, 2.5 sacks, six tackles for loss and one fumble recovery ... during a shortened 2020 season, Jones started all four games for the Rams and earned honorable mention All-Mountain West Conference honors ... in 2019, he set career-highs with 54 tackles and 5.0 sacks, including a three-sack performance at Wyoming ... appeared in 10 contests (eight starts) and made 34 tackles (16 solo) on the season and ranked second on the team

with 7.5 tackles for loss ... as a true freshman in 2017, played in all 12 games and made one start, recording 35 tackles, six tackles for loss and 2.0 sacks ... had a career-high seven tackles vs. Boise State (11/11).

### **PERSONAL:**

Named the 2016 Georgia Region 7A Co-Defensive Player of the Year at Woodland (Cartersville, GA) High School ... earned 2016 All-State first-team honors ... helped the Wolfpack to a 10-3 record in 2016, advancing to the Georgia 5A state quarterfinals. ... mother, Marilyn, played basketball in college ... majored in Nursing.

## DEVON KENNARD

42 | LINEBACKER | 6-3 | 256

**COLLEGE: USC** 

**HOW ACQUIRED: FA-20** 

**YEARS NFL/CARDINALS: 9/3** 

**HOMETOWN: Phoenix, AZ** 

**DOB:** June 24, 1991



### **NOTECARDS**

- A Phoenix native, was selected by the New York Giants in the fifth round (174<sup>th</sup> overall) of the 2014 NFL Draft out of USC. Returned to his home state when he signed a three-year contract with the Cardinals on 3/19/20 as a free agent.
- In his first eight NFL seasons (2014-21) with the Giants (2014-17), Lions (2018-19) and Cardinals (2020-21), recorded 345 tackles, 53 tackles for loss, 26.5 sacks, 62 QB hits, four forced fumbles and six fumble recoveries in 111 games (72 starts). Signed a three-year contract with Arizona on 3/19/20.
- In two seasons with Arizona, has appeared in 28 games (seven starts) and totaled 43 tackles, 12 tackles for loss, 3.0 sacks, 11 QB hits, two passes defensed and a fumble recovery.
- Became the first LB in Lions history to record at least 40 tackles and 5.0 sacks in multiple seasons (46/7.0 in 2018 and 58/7.0 in 2019).
- Son of former Cardinals offensive lineman Derek Kennard Sr. who also played for the Los Angeles Express of the USFL in addition to the Saints and Cowboys, helping Dallas win Super Bowl XXX at Sun Devil Stadium in Tempe, AZ. Became the third father-son duo to play for the Cardinals, joining the Butlers (Kevin and Drew) and the Metcalfs (Terry and Eric).

### **PRO CAREER:**

Selected by the Giants in the fifth round (174th overall) of the 2014 NFL Draft. Signed a three-year contract with the Lions on 3/15/18 and was released on 3/17/20. Signed a three-year contract with the Cardinals on 3/19/20.

2021: Saw action in 15 games (three starts) and totaled 24 tackles (15 solo), seven tackles for loss, two QB hits, two passes defensed and one fumble recovery ... registered one QB hit for a defense that held Tennessee to 248 yards of offense (the secondlowest total in the NFL in Week 1) @ Ten (9/12) ... recorded three tackles (two solo) and one tackle for loss for a defense that held the Jaguars to six points on six second half possessions @ Jax (9/26) ... registered a solo tackle on a fourth quarter goalline stand stopping Rams QB Matthew Stafford at the Arizona 1yard line on third down @ LAR (10/3) ... totaled four tackles, one tackle for loss and one fumble recovery for a defense that held the NFL's sixth-ranked scoring offense (28.4 ppg) to just 14 points @ Cle (10/17); recovered a Baker Mayfield fumble at the Cardinals 46-yard line which led to an Arizona scoring drive on the next possession ... recorded two tackles (both solo) and one pass defensed for a defense that held the Texans to just 42 rushing yards and shut them out in the second-half vs. Hou (10/24) ... registered a tackle and added a pass defensed that came on a fourth down goal-line stand late in the fourth guarter to force a Packers turnover on downs vs. Green Bay (10/28) ... registered three tackles (two solo) and two tackles for loss vs. Ind (12/25) ... made a solo tackle in his Cardinals playoff debut @ LÀR (1/17/22).

### **COLLEGE:**

Played 51 games (32 starts), totaling 195 tackles, 13.0 sacks, eight passes defensed and one INT ... earned second-team All-Pac-12 honors and voted USC's Most Inspirational Player after totaling 60 tackles, 13.5 tackles for loss, 9.0 sacks, four passes defensed and a fumble recovery in 14 games as a senior in 2013 ... won the 2013 Trojan Way Leadership Award and was named a finalist for the 2013 Lott Impact Trophy, presented annually to

the college football defensive IMPACT player of the year ... underwent surgery to repair an injured chest muscle that sidelined him for the entire 2012 campaign ... had a career-high 72 tackles, seven tackles for loss, 2.0 sacks, an INT and two passes defensed in 13 games as a sophomore in 2010.

### **PERSONAL:**

First name pronounced "duh-VONN" ... highly decorated prep athlete at Desert Vista (Phoenix, AZ) High School where he earned Super Prep All-America, Prep Star All-America, USA TODAY second-team All-USA, ESPN 150, Super Prep Elite 50, Prep Star Dream Team and Sporting News Top 100 accolades ... suffered a season-ending knee injury three games into his senior season in 2008 ... earned first-team All-American honors and led the Thunder to an appearance in the 2007 Arizona state 5-A championship game with 111 tackles and 24.0 sacks as a junior ... received all-region recognition with 81 tackles and 7.0 sacks as a sophomore in 2006 ... father, Derek Sr., was an All-American offensive lineman at Nevada before playing two years in the USFL with the Los Angeles Express (1984-85) and 11 years in the NFL with the Cardinals (1986-90), Saints (1991-93) and Cowboys (1994-96); Derek Sr. was part of the 1995 Dallas Cowboys that won Super Bowl XXX at Sun Devil Stadium in Tempe, AZ ... brother, Derek Jr., was a four-year (2000-03) letterman at Nevada ... earned two degrees from USC - a bachelor's in Communication in 2012 and a master's in Communication Management in 2013.

### CARDINALS IN THE COMMUNITY

Arizona native and Desert Vista High School product Devon Kennard joined the Cardinals during the 2020 offseason to continue his NFL career in his hometown of Phoenix. Since entering the league with the Giants as a fifth-round pick in 2014, he has been known for both his on-field performance and community service. He came to the Cardinals from the Lions where he was selected as Detroit's 2019 Walter Payton NFL Man of The Year.

In May, Kennard along with teammate Dennis Gardeck held a youth football camp sponsored by Nike at his former high school (Desert Vista) in Phoenix. Kennard and Gardeck served as team captains and worked with 150 kids ages 7-17 at the camp. They were joined by other Cardinals teammates including J.J. Watt and Zach Ertz.

This past April, Kennard kicked off financial literacy month by teaching a financial education program to teenagers at ICAN Chandler. The program WorldofMoney.org is a leading provider of financial education to underserved youth. ICAN is a free, family-centered youth service in the East Valley providing a full compilation of programs proven effective in equipping youth to achieve personal and academic success by tackling substance abuse, gang involvement and juvenile delinquency.



In recognition of Women's History Month, Kennard and the Cardinals highlighted local women-owned business through their community spotlight program and provided each business with lunch.

In Arizona, Kennard has built on his commitment to student development through the Devon Kennard Scholarship Fund that awards students transitioning to college with scholarships to advance their education. Originally established in 2019 during his time in Detroit, Kennard established the scholarship fund through the Midnight Gold Program, which helps underserved youth transition from high school to college and professional

Kennard joined the Arizona chapter of the NFL's Fuel Up To Play 60 program upon arriving in the Valley in 2020. As part of the campaign, Kennard has participated in several youth camps to help educate kids on the importance of maintaining healthy eating habits and establishing a positive lifestyle. He originally joined the Fuel Up To Play 60 program when he was with the Lions in 2019.

For the second consecutive December, Kennard partnered with ICAN Chandler and Target to surprise after-school students with \$500 gift cards, books, school supplies and snacks. ICAN selected 10 students with the most success in the classroom and Kennard surprised the kids in person and spent time getting to know each recipient.

In June of 2021, Kennard established his "Reading With DK" campaign in Arizona. The program focuses on motivating kids to pick up a book throughout summer break. Originally established during the 2017 offseason while a member of the Lions, Kennard selects a book and engages children with discussion and questions on his social media accounts. Everybody who participates in the Reading With DK challenge are entered to win autographed gear from Kennard.

He also partnered with Arizona PBS for an eight-part series and nationwide campaign in which Kennard – among other notable figures – encourage people to read by discussing books that have inspired and shaped them.

In February of 2021, Kennard and his father, Derek Kennard Sr., who played five seasons (1986-90) for the Cardinals, participated in a virtual event, "The Power of Mentoring," that was hosted by Big Brothers Big Sisters of Central Arizona in honor of Black History Month.

In May of 2020, as part of the Cardinals Carryout campaign to support local restaurants during the COVID-19 pandemic, Kennard gave back to frontline workers by personally delivering meals to four fire departments in the Valley.

Kennard spent the majority of the 2019 offseason in Phoenix, where he volunteered at the first-annual "Hogs and Dawgs" Lineman Academy. The camp provided high school student athletes from Arizona the opportunity to receive offensive and defensive line coaching from Kennard and his father Derek.

Following the 2018 season, Kennard was instrumental in launching Lions Inspire Change, the team's player-driven social justice initiative. Along with his teammates, Kennard participated in Talk It Up Thursday, an event hosted by the Detroit Police Department and the Men of Courage organization that featured a panel of Lions players and male students to discuss social resiliency and how to succeed.

During his time with the Giants, Kennard was an active volunteer and generous donor for New City Kids, an after-school program for low-income youth who get the chance to explore academics and music in a creative environment. Kennard helped mentor children through the challenges of urban life while developing their skills in the classroom and extracurricular talents. In 2017, he also teamed up with We Are DREAM and visited local New York schools to help kids recognize their potential and realize their dreams.

While attending USC, Kennard began his philanthropic efforts by volunteering to feed the homeless and visiting cancer patients at the children's hospital in LA. In 2012, Kennard and 12 of his USC teammates traveled to Haiti to build homes for families devastated by earthquakes.

A skilled public speaker, Kennard has also delivered keynote addresses at several events on a variety of topics including athletics, work ethic, networking, faith and education. For more information on Kennard's community work, visit <a href="https://www.devonkennard.com">www.devonkennard.com</a>.

						KI	ENI	NAF	RD (	CARI	EER	ST	AT:	S											
							TA	CKLES	6			IN	TERC	EPT	ONS	5		FUM	IBLE	S			ST		
DATE	TEAM	GP	GS	TK	S	Α	TFL	YDS	SK	YDS	QBH	NO	YDS	LG	TD	PD	FF	FR	TD	YDS	TK	S	Α	FF	FR
2014	Giants	12	6	43	36	7	10	40	4.5	31.5	5	0	0	0	0	1	2	0	0	0	0	0	0	0	0
2015	Giants	9	9	56	36	20	2	4	0.0	0.0	5	1	0	0	0	4	0	0	0	0	2	1	1	0	0
2016	Giants	16	9	58	38	20	4	16	1.0	8.0	5	0	0	0	0	1	1	1	0	0	3	2	1	0	0
2017	Giants	15	11	41	24	17	7	28	4.0	24.0	7	0	0	0	0	2	0	1	0	0	0	0	0	0	0
2018	Lions	15	15	46	30	16	9	68	7.0	67.0	14	0	0	0	0	0	0	1	0	0	0	0	0	0	0
2019	Lions	16	15	58	45	13	9	44	7.0	39.0	15	0	0	0	0	0	1	2	1	13	0	0	0	0	0
2020	Cardinals	13	4	19	15	4	5	21	3.0	20.0	9	0	0	0	0	0	0	0	0	0	0	0	0	0	0
2021	Cardinals	15	3	24	15	9	7	12	0.0	0.0	2	0	0	0	0	2	0	1	0	0	0	0	0	0	0
NFL TO	OTALS	111	72	345	239	106	53	233	26.5	189.5	62	1	0	0	0	10	4	6	1	13	5	3	2	0	0

						KI	ENI	NAR	D F	POS	TSE	AS	ON	ST	AT:	S									
							T	ACKLE	S			II	NTERC	EPTI	ONS			FUIV	IBLES	6			ST		
DATE	TEAM	GP	GS	TK	S	Α	TFL	YDS	SK	YDS	QBH	NO	YDS	LG	TD	PD	FF	FR	TD	YDS	TK	S	Α	FF	FR
2016	Giants	1	0	1	0	1	0	0	0.0	0.0	0	0	0	0	0	0	0	0	0	0	1	1	0	0	0
2021	Cardinals	1	0	1	1	0	0	0	0.0	0.0	0	0	0	0	0	0	0	0	0	0	0	0	0	0	0
NFL TC	TALS	2	0	2	1	1	0	0	0.0	0.0	0	0	0	0	0	0	0	0	0	0	1	1	0	0	0

### SINGLE-GAME HIGHS: DEFENSIVE

**Total Tackles** 10 at Washington Redskins, Nov 29, 2015 **Solo Tackles** 7 vs. Dallas Cowboys, Oct 25, 2015

...3 more at 7.

Sacks 3.0 at Arizona Cardinals, Sep 08, 2019

Passes Defensed 2 at Buffalo Bills, Oct 04, 2015

Forced Fumbles 1 at Washington Redskins, Nov 24, 2019

...3 more at 1.

Fumble Recoveries 1 at Cleveland Browns, Oct 17, 2021

...5 more at 1.

Tackles For Loss 3 at Arizona Cardinals, Sep 08, 2019

...1 more at 3.

**Interceptions** 1 at Buffalo Bills, Oct 04, 2015

**Special Teams Tackles** 2 at Green Bay Packers, Oct 09, 2016

**Longest Opponent⊠s Fumble Return** 13 vs. New York Giants, Oct 27, 2019

### SINGLE-GAME HIGHS - POSTSEASON: DEFENSIVE

Total Tackles 1 at Los Angeles Rams, Jan 17, 2022

...1 more at 1.

Solo Tackles 1 at Los Angeles Rams, Jan 17, 2022

Special Teams Tackles 1 at Green Bay Packers, Jan 08, 2017

# JONTRE KIRKLIN

31 | WIDE RECEIVER | 6-0 | 18*4* 

COLLEGE: LSU

**HOMETOWN:** Lutcher, LA

**DOB:** October 9, 1998

**HOW ACQUIRED: UDFA-22** 



ROOKIE





### **COLLEGE:**

Played 57 games (three starts) over five seasons (2017-21) with the Tigers as a wide receiver, quarterback and defensive back ... finished his collegiate career with 20 receptions for 313 yards and three TDs and added 13 carries for 67 yards ... also threw for 138 yards and three TDs on 7-of-11 (63.6%) passing ... during his super senior season in 2021, played in nine games, including starting at quarterback in LSU's matchup against Kansas State in the Texas Bowl ... also added 10 tackles on defense and had three kick returns for 38 yards ... played wide receiver in eight games, hauling in four passes for 49 yards ... as a senior in 2020, played 10 games (two starts) and set career highs in receptions (13), receiving yards (184) and TD receptions (3) ... part of LSU's National Championship squad as a junior in 2019 when he played 14 games ... as a sophomore in 2018, played on offense (WR), defense (DB) and excelled on special teams ... saw

action in 12 games on special teams and defense as a true freshman in 2017.

### **PERSONAL:**

A standout QB at Lutcher (LA) High School where he helped lead the Bulldogs to consecutive Class 3A state championships (2015-16) as a junior and senior ... accumulated over 5,000 passing yards and added 1,700 rushing during his sophomore and junior seasons, accounting for 92 total TDs during that span ... finished his prep career with 147 TDs, over 7,500 passing yards and 3,000 rushing yards ... voted to the 2016 All-State Class 3A Offensive Team by the Louisiana Sports Writers Association ... finalist for the Warrick Dunn Award, recognizing productivity on the field while displaying high-character, unselfishness and sportsmanship ... earned a degree in Sports Administration in May of 2022.

# RASHARD LAWRENCE

90 | DEFENSIVE LINEMAN | 6-2 | 308

**COLLEGE: LSU** 

**HOW ACQUIRED: D4b-20** 

YEARS NFL/CARDINALS: 3/3

**HOMETOWN:** Monroe, LA

**DOB:** August 27, 1998



### **NOTECARDS**

- Selected by the Cardinals with their second pick of the fourth round (131st overall) of the 2020 NFL Draft out of LSU and appeared in 20 games (eight starts) in his first two seasons with Arizona.
- Three-time permanent team captain at LSU (2017-19), including LSU's National Championship team in 2019.
- Played the best game of his college career at State Farm Stadium. In LSU's Fiesta Bowl win over UCF in January of 2019, he earned Fiesta Bowl Defensive MVP honors after totaling five tackles, four tackles for loss and 2.0 sacks.

### PRO CAREER:

Selected by the Cardinals with their second pick of the fourth round (131st overall) of the 2020 NFL Draft, appeared in 20 games (eight starts) in his first two seasons.

**2021:** Appeared in 11 games (seven starts) and recorded 11 tackles (six solo) ... started and tallied one tackle for a defense that held the NFL's two-time leading rusher Derrick Henry to 58 yards on 17 attempts (3.4 avg.) @ Ten (9/12) ... recorded a solo tackle for a defense that held the Vikings to just three secondhalf points vs. Min (9/19) ... placed on injured reserve (calf) on 11/6, designated for return on 11/29 and activated on 12/13 ... tallied four tackles (two solo) @ Det (12/19) ... registered a solo tackle in his playoff debut @ LAR (1/17/22).

### COLLEGE:

A three-time (2017-19) permanent team captain for the Tigers, where he played 44 games (34 starts) in four years ... registered 120 tackles, 21 tackles for loss, 9.0 sacks, seven passes defensed, a forced fumble and a fumble recovery ... 2019 second-team All-SEC selection and named to the SEC Academic Honor Roll in both 2017 and 2018 ... a team captain and second-team All-SEC selection, started 11 of 12 games he appeared in for the National Championship squad in 2019 ... recorded 28 tackles, six tackles for loss and 2.5 sacks ... had three tackles and a tackle for loss in the 42-25 win over Clemson in CFP National Championship Game ... named a permanent team captain for the second consecutive season and started all 13 games in 2018 ... finished the year with career highs in tackles (54), tackles for loss (10.5), sacks (4.0) and added three passes defensed ... capped the season with a dominating performance

in the 40-32 win over UCF in the Fiesta Bowl at State Farm Stadium when he had five tackles, four tackles for loss and a pair of sacks, earning Defensive Player of the Game honors ... named a permanent team captain as a sophomore and started all 10 games he appeared in ... finished season with 32 tackles, 3.5 tackles for loss and 1.5 sacks ... played in nine games as a true freshman and totaled six tackles and a sack ... recorded his first-career sack against Heisman Trophy winner Lamar Jackson vs. Louisville in the Citrus Bowl.

#### **PERSONAL:**

One of the top defenders in high school football as a senior at Neville (Monroe, LA) High School, was rated the nation's No. 21

ranked player according to Scout and the No. 1 player in Louisiana per ESPN ... selected to the 2015 Max Preps first-team defense ... earned an invitation to the 2016 Under Armour Game ... helped lead Neville to back-to-back 4A state titles in 2014 and 2015 ... had three sacks in Neville's 28-27 win over Warren East in 2014 state title game ... propelled Neville to a 14-0 record in 2015 after going 14-1 in 2014 ... finished his senior year with 91 tackles, 15 tackles for loss and 8.0 sacks ... uncle is former LSU standout Oliver Lawrence, who played linebacker for the Tigers from 1985-89 and finished his career with 180 tackles, 14 tackles for loss and 16 sacks and was a member of LSU's 1986 and 1988 SEC title teams ... father, Ronald, was a star QB at Carroll High who played two seasons at Louisiana-Monroe with his twin brother, Donald, before transferring to Grambling.

						LA	WR	ENC	E C	AREI	ER S	TAT	S							
	TACKLES INTERCEPTIONS FUMBLES ATE TEAM GP GS TK S A TFL YDS SK YDS QBH NO YDS LG TD PD FF FR TD YDS																			
DATE	TEAM	GP	GS	TK	S	Α	TFL	YDS	SK	YDS	QBH	NO	YDS	LG	TD	PD	FF	FR	TD	YDS
2020	Cardinals	9	1	9	7	2	1	0	0.0	0.0	0	0	0	0	0	0	0	0	0	0
2021	Cardinals	11	7	11	6	5	0	0	0.0	0.0	0	0	0	0	0	0	0	0	0	0
NFL TO	TALS	20	8	20	13	7	1	0	0.0	0.0	0	0	0	0	0	0	0	0	0	0

					LA	W	REN	ICE F	POS	TSE	ASO	N ST	ATS							
							TA	ACKLES				I	INTERC	EPTIC	NS			FUM	BLES	
DATE	TACKLES INTERCEPTIONS FUMBLES OATE TEAM GP GS TK S A TFL YDS SK YDS QBH NO YDS LG TD PD FF FR TD YDS															YDS				
2021	Cardinals	1	1	1	1	0	0	0	0.0	0.0	0	0	0	0	0	0	0	0	0	0
NFL TO	TALS	1	1	1	1	0	0	0	0.0	0.0	0	0	0	0	0	0	0	0	0	0

### SINGLE-GAME HIGHS: DEFENSIVE

Total Tackles
Solo Tackles

4 at Detroit Lions, Dec 19, 2021

2 at Detroit Lions, Dec 19, 2021

...3 more at 2.

SINGLE-GAME HIGHS - POSTSEASON: DEFENSIVE

Total Tackles 1 at Los Angeles Rams, Jan 17, 2022 Solo Tackles 1 at Los Angeles Rams, Jan 17, 2022

### CARDINALS PARTICIPATE IN SUMMER DAY OF SERVICE

In July, Cardinals players, team mascot Big Red, Cardinals Cheerleaders and front office staff participated in the team's Summer Day of Service event. The initiative focused on serving the homeless community with events taking place at St. Vincent de Paul Shelter, House of Refuge and Save the Family.

Cardinals linebacker Dennis Gardeck and Nicole Bidwill lent a hand at the City of Phoenix and St. Vincent de Paul's newest shelter (2739 E Washington Street, Phoenix) during their lunch service. The group from the Cardinals helped serve lunch and spent time with individuals staying at the shelter. The Society of St. Vincent de Paul is a non-profit organization focused on providing individualized care, nourishment and resources to those most in need.

Cardinals Cheerleaders handed out fully loaded backpacks filled with supplies to children at House of Refuge (6935 E Williams Field Rd, Mesa) to help create excitement before the beginning of the school year. House of Refuge is located on 20 acres in Southeast Mesa with over 80 homes that are rented to families expe-

45

Tackles For Loss 1 vs. San Francisco 49ers, Dec 26, 2020

riencing homelessness.

Additionally, team members spent their morning painting and cleaning a two-bedroom apartment at Save the Family's Mesa Housing. Save the Family provides more than 190 units of affordable housing in Maricopa County for homeless and impoverished families.

# JONATHAN LEDBETTER

93 DEFENSIVE LINEMAN 6-4 282

**COLLEGE:** Georgia

**HOW ACQUIRED: FA-21** 

**YEARS NFL/CARDINALS: 1/1** 

**HOMETOWN:** Tucker, GA

DOB: September 12, 1997



### PRO CAREER:

Originally signed with Miami as an undrafted rookie free agent on 5/9/19. Released on 8/31/21. Signed with Arizona's practice squad on 9/3/21. Elevated to the Cardinals active roster as a COVID-19 replacement on 10/17/21 and reverted to the practice squad on 10/18/21. Signed a future contract with Arizona for the 2022 season on 2/9/22.

**2021:** Saw action in one contest making his Cardinals debut in Week 6 ... appeared on both defense and special teams @ Cle (10/17) after being elevated to the active roster on the day of the game.

### **COLLEGE:**

Appeared in 43 games over four seasons at Georgia, tallying 122 tackles (42 solo), 14.5 tackles for loss, 4.5 sacks and two forced fumbles ... as a senior in 2018, started 13 of 14 games as one of four permanent team captains ... earned 2018 coaches All-SEC second-team honors ... had a career-high 10 tackles @ LSU

(10/13) ... started 11 of 15 contests and registered 38 tackles (18 solo), 5.5 tackles for loss, 2.5 sacks and nine QB hits as a junior in 2017 ... matched a career-high with six tackles (three solo), one tackle for loss, 1.0 sack and one QB hit in the 2018 Rose Bowl ... as a sophomore in 2016, made four starts in seven games and totaled 24 tackles, 2.5 tackles for loss and 1.0 sack ... made his first collegiate start and had six tackles and one tackle for loss vs. Florida (10/29) ... as a true freshman in 2015, played in seven games and had four tackles (two solo).

### **PERSONAL:**

Attended Tucker (GA) High School where he was named an ESPN.com four-star prospect, the #62 player nationally, the #10 DT nationally and the #9 player in the state ... led school to a 10-3 record during his senior season, including two wins in the 6A state playoffs ... invited to the 2015 Under Armour All-America Game ... brother of former Georgia TE Joseph Ledbetter ... recipient of the Jeff & Stacy Rothenberger Family Football Scholarship ... earned his degree in Sport Management.

							LE	DB	ET.	TER	CA	RE	ER	ST	ΑT	S											
	TACKLES INTERCEPTIONS FUMBLES ST MISCORIE TEAM GP GS TK S A TFL YDS SK YDS QBH NO YDS LG TD PD FF FR TD YDS TK S A FF FR S															SC											
DATE	TEAM	GP	GS	TK	S	Α	TFL	YDS	SK	YDS	QBH	NO	YDS	LG	TD	PD	FF	FR	TD	YDS	TK	S	Α	FF	FR	S	Α
2019	Dolphins	1	1	4	1	3	0	0	0.5	0.5	1	0	0	0	0	0	0	0	0	0	0	0	0	0	0	0	0
2021	Cardinals	1	0	0	0	0	0	0	0.0	0.0	0	0	0	0	0	0	0	0	0	0	0	0	0	0	0	0	0
NFL TO	TALS	2	1	4	1	3	0	0	0.5	0.5	1	0	0	0	0	0	0	0	0	0	0	0	0	0	0	0	0

SINGLE-GAME HIGHS: DEFENSIVE

**Total Tackles** 4 vs. Baltimore Ravens, Sep 08, 2019 **Solo Tackles** 1 vs. Baltimore Ravens, Sep 08, 2019 Sacks 0.5 vs. Baltimore Ravens, Sep 08, 2019

### ANDY

### PUNTER 185

**COLLEGE:** Pittsburgh

**HOW ACQUIRED:** FA-17

EARS NFL/CARDINALS: 19/6

**HOMETOWN:** Westminster, SC

**DOB:** August 11, 1982





### PRO BOWL SELECTION: 2007, 2009, 2011

### **NOTECARDS**

- Three-time Pro Bowl (2007, 2009, 2011) and four-time All-Pro (2007, 2009, 2011-12) selection appeared in 280 games during his first 18 NFL seasons with the 49ers (2004-14), Browns (2015), Panthers (2016) and Cardinals (2017-21).
- Among active players, only Tom Brady (22) has played more seasons in the NFL than Lee.
- Ranks eighth in NFL history in career punting average (46.6) and fourth in punts inside the 20-yard line (458). Has finished in the top 10 in the NFL in punting average in 15 of his 18 NFL seasons. That includes ranking 7th (2017), 1st (2018), 2nd (2019) and 3rd (2021) in his five seasons with the Cardinals.
- Has led the NFL in punting average twice (2011; 2018) and owns the franchise single-season record for punting average for both the Cardinals (49.0 yards in 2021) and 49ers (50.9 yards in 2011).
- Since joining the Cardinals in 2017, his 47.6-yard punting average is the highest in the NFL.
- His five seasons in Arizona have resulted in the four highest single-season punting averages in franchise history. In 2021, Lee ranked third in the NFL and set a franchise single-season record with a 49.0 punting average, surpassing the mark he set in 2018 when he led the NFL with an average of 48.6 yards per punt.

### PRO CAREER:

Selected by San Francisco in the sixth round (188th overall) of the 2004 NFL Draft. Re-signed with the 49ers on 3/9/07 (six-year contract) and 5/23/12 (six-year extension). Traded to Cleveland for a 2017 seventh-round pick on 6/6/15. Traded to Carolina for a 2018 fourth-round draft pick on 8/29/16. Released by the Panthers on 9/2/17. Signed a two-year contract with the Cardinals on 9/4/17 and a two-year contract extension on 6/14/18. Re-signed with the Cardinals on a one-year contract on 3/22/21. Signed a one-year contract with Arizona on 3/17/22.

**2021:** Ranked third in the NFL and established a franchise single-season record with a 49.0-yard punt average (51 punts for 2,501 yards) ... registered four punts for 221 total yards (55.3 avg.) and downed two inside the Vikings 20-yard line including one at the two-yard line vs. Min (9/19) ... averaged 55.3 yards on three punts and downed one inside the Packers 20-yard line vs. GB (10/28) ... averaged 48.5 yards on four punts including two downed inside the Panthers 20-yard line vs. Car (11/14) ... downed one punt inside the Cowboys 20-yard line and held on all five (4 FGs, 1 PAT) of K Matt Prater's attempts @ Dal (1/2/22); Prater's 53-yarder shortly before halftime extended his existing NFL record of most career FGs of 50+ yards (66) and set a new franchise single-season record with seven FGs of 50+ yards

in 2021 ... averaged 48.2 yards on five punts in his Cardinals playoff debut @ LAR (1/17/22).

### COLLEGE:

Played 47 games during his four-year (2000-03) career, becoming the first player to win the Big East Conference Special Teams Player of the Year twice ... two-time (2002-03) All-Big East honoree finished his career with a 42.4-yard gross average with 61 inside the 20-yard line on 244 punts, 28 touchbacks, long of 73 yards and three blocks ... ranked first in school history with 244 punts and second with 10,354 punting yards ... set singleseason program records with 77 punts and 3,399 yards in 2003.

### **PERSONAL:**

Attended West Oak (Westminster, SC) High School and majored in Economics with a History minor at Pittsburgh ... earned a master's degree in Business Administration from North Carolina ... he and his wife, Rachel, have two sons, Ryan and Adam ... wore #8 after joining the Browns in honor of his late daughter, Madelyn ... given a key to the city for Westminster, SC on July 12, 2008, which was declared "Andy Lee Day" ... first NFL game ever attended was as a player in 2004 during his rookie season.

### CARDINALS IN THE COMMUNITY

Andy Lee and his wife, Rachel, tragically lost their infant daughter, Madelyn, just eight days after she was born in 2015, and while Madelyn's life was brief, her impact has been immense.

To honor their daughter's memory, the Lee's established Madelyn's Fund, a non-profit designed to support NICU (Neonatal Intensive Care Unit) families through the process, including those who experience the trauma of losing a child. The average NICU daily cost is \$3,500 per infant, so for many, the grief is compounded by financial stress.

Each year, Madelyn's fund hosts a celebrity golf tournament in Charlotte and a Pink Bow Gala to raise money for NICU patients and their families. Lee also has worn custom-designed cleats in support of Madelyn's Fund as part of the NFL's My Cause, My Cleats campaign.

					LEE C	AREER	STAT	ΓS					
						OPP.		NET					
DATE	TEAM	GP	NO.	YDS.	AVG.	RET.	YDS.	YDS.	AVG.	ТВ	IN20	LG	ВК
2004	49ers	16	96	3,990	41.6	51	445	3,385	35.3	8	25	81	0
2005	49ers	16	107	4,447	41.6	62	471	3,916	36.3	3	15	58	1
2006	49ers	16	81	3,625	44.8	35	462	2,983	36.8	9	22	66	0
2007	49ers	16	105	4,968	47.3	53	402	4,306	41.0	13	42	74	0
2008	49ers	16	66	3,155	47.8	39	364	2,611	39.0	9	13	82	1
2009	49ers	16	99	4,711	47.6	56	495	4,056	41.0	8	30	64	0
2010	49ers	16	91	4,203	46.2	52	483	3,480	38.2	12	34	64	0
2011	49ers	16	78	3,970	50.9	37	315	3,475	44.0	9	28	68	1
2012	49ers	16	67	3,226	48.1	28	249	2,897	43.2	4	36	66	0
2013	49ers	16	79	3,804	48.2	36	330	3,294	41.7	9	27	62	0
2014	49ers	16	72	3,369	46.8	33	336	2,893	39.6	7	28	71	1
2015	Browns	16	70	3,270	46.7	33	381	2,809	40.1	4	25	67	0
2016	Panthers	9	36	1,769	49.1	15	236	1,453	40.4	4	18	76	0
2017	Cardinals	16	88	4,159	47.3	39	506	3,493	39.7	8	29	63	0
2018	Cardinals	16	94	4,568	48.6	42	420	4,008	42.6	7	32	64	0
2019	Cardinals	15	61	2,913	47.8	31	278	2,555	41.2	4	21	64	1
2020	Cardinals	16	58	2,600	44.8	22	201	2,299	39.6	5	21	61	0
2021	Cardinals	16	51	2,501	49.0	30	265	2,136	41.9	5	12	62	0
NFL TO	OTALS	280	1,399	65,248	46.6	694	6,639	56,049	39.9	128	458	82	5

				LE	E POS	TSEAS	ON ST	TATS					
DATE	TEAM	GP	NO.	YDS.	AVG.	OPP. RET.	YDS.	NET YDS.	AVG.	ТВ	IN20	LG	ВК
2011	49ers	2	18	851	47.3	9	84	747	41.5	1	7	63	0
2012	49ers	3	9	443	49.2	7	34	369	41.0	2	3	62	0
2013	49ers	3	9	373	41.4	5	37	316	35.1	1	2	52	0
2021	Cardinals	1	5	241	48.2	2	19	222	44.4	0	0	54	0
NFL TO	OTALS	9	41	1,908	46.5	23	174	1,654	40.3	4	12	63	0

### SINGLE-GAME HIGHS: PUNTER

**Punts Gross Punting Avg Net Punting Yards** 

10 vs. Seattle Seahawks, Sep 30, 2007 **Gross Punting Yards** 543 vs. Seattle Seahawks, Sep 30, 2007 63.0 at Denver Broncos, Sep 08, 2016 441 vs. Seattle Seahawks, Sep 30, 2007

**Net Punting Avg** 54.2 vs. Seattle Seahawks, Sep 11, 2011 **Longest Punt** 82 vs. New England Patriots, Oct 05, 2008 Inside the 20 6 at Houston Texans, Nov 19, 2017 Special Teams Tackles 2 vs. Miami Dolphins, Nov 28, 2004

### SINGLE-GAME HIGHS - POSTSEASON: PUNTER

**Punts Gross Punting Avg Net Punting Yards** 

10 vs. New York Giants, Jan 22, 2012 **Gross Punting Yards** 455 vs. New York Giants, Jan 22, 2012 53.0 vs. Baltimore Ravens, Feb 03, 2013 400 vs. New York Giants, Jan 22, 2012

Net Punting Avg **Longest Punt** Inside the 20 **Pass Attempts** 

48.3 at Atlanta Falcons, Jan 20, 2013 63 vs. New Orleans Saints, Jan 14, 2012 4 vs. New Orleans Saints, Jan 14, 2012 1 at Carolina Panthers, Jan 12, 2014

### JESSE LUKETA

### 43 LINEBACKER 6-3 253

**COLLEGE:** Penn State

**HOMETOWN:** Ottawa, Ontario

**DOB:** January 15, 1999

ROUND 7 256th Overall





### **NOTECARDS**

- Selected by Arizona with the team's second pick in the seventh round (256th overall) of the 2022 NFL Draft out of Penn State. He became the 15th Nittany Lions player ever drafted by the Cardinals and was part of Penn State's largest draft class (eight players selected) in 26 years.
- Grew up in Ottawa, Ontario the capital city of Canada and at an early age developed a love of American football. He had to beg his mother to allow him to play as a kid. At the age of 10, began sending letters to schools and agents across the United States expressing his desire to play football at the highest levels.

#### **COLLEGE**

Played four seasons (2018-21) at Penn State where he appeared in 46 games (18 starts) and totaled 151 tackles, a half-sack, seven tackles for loss, an INT (returned for a TD), eight passes defensed and a fumble recovery.

**2021:** Appeared in 12 games (eight starts) as a senior and earned third-team All-Big Ten honors from the media and honorable mention by the coaches ... finished the year with a career 61 tackles (27 solo) to go along with 8.5 tackles for loss, a half-sack, an INT (returned for a TD) and two passes defensed ... posted his first career INT – and TD – when he picked off a pass in the third quarter and returned it 16 yards for a score vs. Ball State (9/11) ... had at least five tackles in seven games.

**2020:** Played in nine games (eight starts) as a junior and was named a team captain ... finished the season ranked second on the team with 59 tackles (31 solo) to go along with 2.5 tackles for loss, a fumble recovery and two passes defensed ... posted at least seven tackles in a game six times, including in five of his final six games played ... had a breakout game @ Rutgers (12/5) when he recorded a career-high 10 tackles, a tackle for loss and his first career fumble recovery.

2019: Appeared in 13 games and made his first two career

starts ... finished the year with 24 tackles and four passes defensed.

**2018:** Played in 12 games as a true freshman and recorded seven tackles ... one of 16 true freshman to make their college debut for the Nittany Lions ... saw his first action on special teams in the season-opener vs. Appalachian State and made his first tackle on defense the following week @ Pittsburgh.

#### **PERSONAL:**

Last name pronounced "loo-KETT-uh" ... developed into one of the top recruits in the state of Pennsylvania while attending Mercyhurst Prep (Erie, PA) High School where he was a Pennsylvania Football News 3A Defensive Player of the Year (2017), two-time first-team All-Pennsylvania selection (2016-17) and was named first-team USA Today All-USA Pennsylvania Team (2017) ... three-time letterman, three-time team captain and two-time team MVP ... helped the Lakers to a 10-1 record and a runner-up finish in the District 10 Class AAA Championship game as a senior after totaling 69 tackles, four INTs and two fumble recoveries ... had 88 tackles, 9.0 sacks, 15 tackles for loss, five INTs (two returned for TDs), and three fumble recoveries as a junior ... also lettered in basketball as a junior ... has two brothers: Joe Betu and Gino, and four sisters: Leslie, Laura, Sandrine and Guylaine ... majored in Criminology.

# KODA MARTIN 60 OFFENSIVE LINEMAN | 6-6 | 304

**COLLEGE:** Syracuse

**HOW ACQUIRED: FA-20** 

YEARS NFL/CARDINALS: 1/1

**HOMETOWN:** Manvel, TX

**DOB:** August 21, 1995



### **PRO CAREER:**

Originally signed by the Los Angeles Chargers as a rookie free agent on 5/10/19 and was waived/injured on 6/28/19. Placed on injured reserve on 7/1/19. Signed a one-year contract with the Cardinals on 8/4/20. Released on 9/5/20 and signed to the Cardinals practice squad on 9/6/20. Signed a future contact with the Cardinals on 1/5/21. Released on 8/31/21 and signed to the Cardinals practice squad on 9/1/21. Signed to the Cardinals active roster from the team's practice squad on 9/25/21. Released on 10/4/21 and signed to the Cardinals practice squad on 10/6/21. Released from the practice squad on 11/2/21 and re-signed to Arizona's practice squad on 11/9/21. Signed a future contract with Arizona for the 2022 season on 1/19/22.

**2021:** Appeared in his first two career games ... made his NFL debut @ Jax (9/26); part of an offensive line that did not allow a sack on 20 pass attempts in the second half ... saw action @ LAR (10/3).

#### **COLLEGE:**

Played his final college season at Syracuse in 2018 as a graduate transfer from Texas A&M after playing three seasons (2015-17) with the Aggies ... appeared in 47 career games at Syracuse and Texas A&M with 29 starts ... in his lone season with the Orange, started all 13 games at RT and played a team-high 1,111 total

snaps, earning third-team All-Atlantic Coast Conference honors ... blocked for an offense that ranked 11th in the nation in scoring (40.2 ppg) ... as a junior at Texas A&M in 2017, played in 13 games with 12 starts at LT, blocking for an offense that posted 406.8 yards per game ... played all 13 games in 2016 with the Aggies, starting three as a tackle and one at TE ... redshirted as a freshman in 2014.

#### **PERSONAL:**

Two-time all-district selection and was twice a member of the Houston Chronicle All-Greater Houston Team at Manvel (TX) High School ... earned second-team Class 5A All-State honors as a senior after posting 72 tackles, 9.0 sacks, seven forced fumbles and 12 tackles for loss at DE ... as a junior, earned all-district honors on defense and offense and was second-team All-State on defense ... lettered three years in football, two in power-lifting and three in track & field ... married his wife, Jazzmin, in 2017; Jazzmin was an All-American volleyball player at Texas A&M and is the daughter of Syracuse head coach Dino Babers ... father, Kirk, is a senior analyst for the Syracuse football program and played TE at UTEP ... mother, Caren, played volleyball at UTEP ... younger brother, Kason, plays QB at North Texas and his adopted brother, London Harris, is an LB at Texas State ... sister, Cory Jo, played volleyball at Mary Hardin-Baylor ... earned a degree in Sports Conditioning from Texas A&M and studied Instructional Design, Development and Evaluation at Syracuse.

# MARTIN CAREER STATS DATE TEAM GP GS 2021 Cardinals 2 0 NFL TOTALS 2 0

## CHRISTIAN MATTHEW

35 | CORNERBACK | 6-2 | 195

**COLLEGE:** Valdosta State

**HOMETOWN:** Columbus, GA

**DOB:** October 26, 1996

ROUND 7
244th Overall





### **NOTECARDS**

- Selected by Arizona with their first pick in the seventh round (244th overall) of the 2022 NFL Draft out of Valdosta State. He became the sixth Valdosta State player ever selected in the NFL Draft and the first Blazers player ever drafted by the Cardinals. Became the first player drafted by Arizona from a Division II school since the team selected S Marqui Christian out of Midwestern State in the fifth round (167th overall) in 2016.
- An Honor Roll student at Georgia Southern, Matthew went on to earn his degree in Public Administration at Samford.
- NFL career almost never happened. After coaching changes, eligibility issues and COVID-19 forced him to bounce from college to college, Matthew who has a background in management and logisitics was offered a manager's position at a Walmart in Georgia. He was very close to accepting the position before his family and girlfriend convinced him to continue chasing his NFL dream.

### **COLLEGE:**

After originally attending Georgia Southern and Samford, transferred to Valdosta State for the 2021 season ... played in 42 games during his college career, collecting 85 tackles, a half-sack, two INTs, 15 passes defensed and a blocked kick ... among the national leaders in passes defensed in his lone season at Valdosta State, helping lead the team to the Division II National Championship game.

**2021:** In his lone season at Valdosta State as a graduate transfer, helped lead VSU to a 12-2 record, its third-straight Gulf South Conference title and an appearance in the Division II National Championship game ... played in all 14 games and finished the season with 37 total tackles (26 solo), a half-sack, an INT, 15 passes defensed and one blocked kick ... finished second in the GSC – and 33rd nationally – in passes defensed per game (1.1) ... had a season-high six tackles in the national semifinal victory over Colorado School of Mines ... helped lead a defense that was second in the Gulf South Conference in INTs (9), while the Blazers were second in the league in scoring defense (22.7 ppg) ... team finished 23rd nationally and tops in the GSC in passing efficiency defense (110.74), while ranking third in the GSC in total defense (348.4 ypg).

**2020:** Sat out the season due to COVID-19 concerns.

**2019:** Appeared in 11 games with Samford and finished with

the year with 23 tackles, two tackles for loss and four passes defensed.

**2018:** In his first season at Samford, appeared in eight games and totaled seven tackles ... mainly saw action on special teams.

**2017:** Did not see game action but made the Honor Roll at Georgia Southern.

**2016:** Saw action in nine games (one start) and recorded 19 tackles, an INT and three passes defensed for the Eagles ... recorded his first career INT and had a season-high five tackles against Arkansas State ... earned a spot on the Honor Roll in the spring.

**2015:** Redshirted as a true freshman at Georgia Southern.

### **PERSONAL:**

Attended Chattahoochee County (Columbus, GA) High School where he excelled on both sides of the ball ... named second-team All-State and first-team All-Bi-City as a senior after totaling 29 catches for 629 yards, along with 64 tackles and four INTs on defense ... named the Chattahoochee High School Offensive Player of the Year as a sophomore in 2012 ... graduated from Samford with a degree in Public Administration.

### TREY MCBRIDE

85 | TIGHT END | 6-4 | 246

**COLLEGE:** Colorado State

**HOMETOWN:** Fort Morgan, CO

**DOB:** November 22, 1999

ROUND 2 55th Overall





### **NOTECARDS**

- Selected by the Cardinals in the second round (55th overall) of the 2022 NFL Draft out of Colorado State, McBride was the first tight end chosen in this year's draft and the only tight end selected in the first two rounds.
- Winner of the 2021 John Mackey Award as the nation's top tight end and earned unanimous first-team All-America honors, becoming the first Colorado State player ever to earn that honor. Also named the Mountain West 2021-22 Male Athlete of the Year.
- As a senior in 2021, posted one of the best seasons by a tight end in FBS history after finishing with 90 receptions for 1,121 yards. His 1,121 receiving yards were the fifth-most by a tight end in FBS history.
- A four-time all-conference selection, two-time All-State pick and two-time team MVP in football at Fort Morgan (CO) High School, also set the school record for points in basketball and school records for home runs and RBIs in baseball.

### **COLLEGE:**

In four seasons (2018-21) at Colorado State, McBride was a twotime All-American and three-time All-Mountain West Conference selection who appeared in 40 games (32 starts) and had 164 receptions for 2,100 yards and 10 TDs ... 2021 John Mackey Award winner who established school career and single-season records for receptions, receiving yards and 100-yard receiving performances (8) by a tight end ... two-time team captain (2020-21).

**2021:** Turned in one of the greatest seasons by an offensive player in school history and one of the best by a TE in FBS history ... earned Mountain West 2021-22 Male Athlete of the Year honors ... named the John Mackey Award winner, the second top individual honor in program history, joining Greg Myers (Thorpe Award-1995) ... named a team captain for the second consecutive season ... became the first unanimous firstteam All-American selection in program history ... named the Mountain West Offensive Player of the Year by ProFootballFocus.com ... started all 12 games and led all FBS TES in receptions (90), yards (1,121) and yards per game (93.4) ... established school single-season records in both categories for TEs ... his 1,121 receiving yards were the fifth-most in a single season in FBS history by a TE and the most in Mountain West Conference history ... final play of his career was a 69-yard TD run vs. Nevada on a fake punt ... posted six 100-yard receiving games, tied for second-most by any player in school history and the most ever by a TE.

**2020:** Named one of two team captains and started all four games on his way to earning second-team All-Mountain West honors ... led the team in receptions (22), receiving yards (330), TD receptions (4) and total points (24) ... became the first TE to lead the Rams in receiving yardage since Keli McGregor (1984) ...

first TE to ever lead the team in scoring ... had TD receptions of 38, 29, 21 and 20 yards ... averaged a career-high 15.0 yards per reception ... opened the COVID-shortened season by posting 220 yards and three TDs in the first two games.

**2019:** As a sophomore stared 11-of-12 games played and earned first-team All-Mountain West honors after totaling 45 receptions for 560 yards and four TDs ... had at least three receptions in eight games, including four outings with at least five catches ... posted his first career 100-yard game after totaling nine receptions for 101 yards and a TD in the season finale vs. Boise State ... hauled in the longest TD reception of his college career with a 69-yard catch at Fresno State.

**2018:** Played in all 12 games (five starts) as a true freshman and caught seven passes for 89 yards (12.7) and a TD ... TD came at Florida on a 48-yard reception, his longest of the season ... earned Academic All-Mountain West Conference honors and was named first-team Academic All-Colorado by the Colorado Chapter of the National Football Foundation.

### **PERSONAL:**

Attended Fort Morgan (CO) High School where he had 89 receptions for 1,737 yards and 23 TDs as a TE ... also had 361 rushing yards and three TDs, 310 tackles (60 for loss) with 14 sacks, seven INTs and six blocked punts ... earned first-team 3A All-State honors as both a junior and senior ... earned all-conference honors all four years ... named team MVP in 2017 and 2018 ... also played basketball and baseball, setting school records for most career points in basketball and most home runs and RBIs in baseball ... brother, Toby, was a defensive lineman at CSU and the two played together during all four of Trey's seasons (2018-21) with the team ... named a 2017 National Football Foundation Colorado Chapter Scholar-Athlete.

# COLT MCCOY 12 QUARTERBACK 6-1 212

**COLLEGE:** Texas

**HOW ACQUIRED: UFA-21 (NYG)** 

**YEARS NFL/CARDINALS: 13/2** 

**HOMETOWN:** Hobbs, NM

DOB: September 5, 1986



### **NOTECARDS**

- Originally drafted by the Cleveland Browns in the third round (85<sup>th</sup> overall) of the 2010 NFL Draft, is entering his 13th NFL season in 2022. Signed a one-year contract with the Cardinals on 3/30/21 as an unrestricted free agent and signed again with Arizona on 3/14/22, agreeing to a two-year contract.
- Remains the only active QB from the 2010 draft class.
- Has played with Cleveland (2010-12), San Francisco (2013), Washington (2014-19), the NY Giants (2020) and Cardinals (2021) in his NFL career, playing in 52 games (33 starts) and completing 674-of-1,088 pass attempts (61.9%) for 7,195 yards and 33 TDs with 546 yard and two TDs on 161 carries.
- During his first season in Arizona in 2021, he appeared in eight games (three starts) during the regular season and also saw action in the Wild Card matchup. He completed 74-of-99 pass attempts (74.7%) for 740 yards, three TDs, one INT and a 101.4 pass rating during the regular season.
- Making three consecutive starts (Games 9-11) in place of the injured Kyler Murray, led the Cardinals to a 2-1 record. He had as many wins as a starting QB in 2021 (2) as he had in his previous nine seasons (2012-20) combined (2).
- In victories over the 49ers (Week 9) and Seahawks (Week 11) last season, he completed 57-of-70 pass attempts (81.4%) for 577 yards, 3 TDs and a 115.3 passer rating. He also posted two of the top-10 single-game completion percentages in franchise history. His 84.6 completion percentage (22-of-26) at San Francisco is the second-highest single-game total in team annals.
- Had one of the best games of his career in leading the Cardinals to the victory at Seattle in Week 11, completing 35-of-44 pass attempts (79.5%) for 328 yards, 2 TDs, 0 INTs and a 112.9 passer rating. His 79.5 completion percentage was the highest in team history by a player with 40+ pass attempts.

### **PRO CAREER:**

Selected by Cleveland in the third round (85th overall) of the 2010 NFL Draft. After three seasons with the Browns, was traded to San Francisco on 4/1/13. Signed a one-year contract with Washington as a free agent on 4/3/14. Signed another one-year deal with Washington on 3/19/15 before signing a three-year deal on 3/9/16. Signed a one-year extension with Washington on 7/26/18. Signed a one-year contract with the Giants on 3/26/20 as an unrestricted free agent. Signed a one-year contract with Arizona on 3/30/21. Re-signed a two-year contract with Arizona on 3/14/22.

**2021:** Appeared in eight games and went 2-1 as a starter in relief of Kyler Murray ... completed 74-of-99 pass attempts (74.7%) for 740 yards and three TDs adding 37 rushing yards on 22 attempts ... set top career and franchise marks in completion percentage during his campaign as a starter ... DNP Weeks 1-3, 5, 8, 13-14, 17-18 ... saw limited action in Week 4 @ LAR (10/03) ... knelt down on the Cardinals final possession to run out the clock @ Cle (10/17) and vs. Hou (10/24) ... in his first start as a Cardinal, completed 22-of-26 pass attempts (84.6%) for 249 yards, one TD and a passer rating of 119.4 for an offense that put up 400+ yards and 30+ points for an NFL-best fifth time through Week 9 @ SF (11/7); his 84.6 completion percentage is the highest of his career in a game he started and finished and represents the second-best single-game total in franchise history ... completed 35-of-44 passes (79.5%) for 328 yards and two TDs and added 18 yards on six rushing attempts for an offense whose +108 scoring differential leads the NFC and ranks third in the NFL through Week 11 @ Sea (11/21); through Week 11 of the 2021 season, he is the only NFL quarterback (including Seahawk QBs) to win a start in Seattle in each of the last two regular seasons (2020-21); his 79.5 completion percentage in Week 11 ranks 10th all-time in franchise single-game completion percentage (min. 20 attempts) and is the highest in team history by a player with 40+ pass attempts ... completed six-of-nine passes for 56 yards in relief of Kyler Murray @ Det (12/19) ... relieved Kyler Murray and made his Cardinals playoff debut @ LAR (1/17/22).

#### **COLLEGE:**

Starred at Texas for four years (2006-09), earning 45 victories in 53 career starts to finish as the winningest QB in NCAA history at the time ... completed 1,157-of-1,645 pass attempts (70.3%) for 13,253 yards and 112 TDs ... added 447 carries for 1,571 yards and 20 TDs ... left Texas as the first QB in college history to win at least 10 games in each of his four seasons ... owned 47 school records following his senior season ... his 13,253 passing yards ranked sixth and his 112 passing TDs ranked seventh in NCAA history ... as a senior in 2009, received the Maxwell Award, Davey O'Brien Award and Johnny Unitas Golden Arm Award, while also being named the Big-12 Player of the Year ... completed 332-of-470 pass attempts (70.6%) for 3,521 yards and 27 TDs ... as a junior in 2008, completed a school-record 332 completions on 433 attempts, setting an NCAA season record with a 76.67 completion percentage ... threw for a career-high 3,859 yards and 34 TDs ... as a sophomore in 2007, completed 276-of-424 pass attempts (65.1%) for 3,303 yards, 22 TDs and a passer rating of 139.2 ... as a freshman in 2006, named Big 12 Offensive Freshman of the Year and earned all-conference second-team honors after completing 217-of-318 pass attempts (68.2%) for 2,570 yards and 29 TDs.

### **PERSONAL:**

Attended Jim Ned (Tuscola, TX) High School where his father, Brad, was head coach of the football team ... two-time AP 2A Offensive MVP and first-team All-State pick ... finished his prep career as the all-time leading passer in Texas 2A history and 6th across all size classifications in state history ... completed 536-of-849 pass attempts for 9,344 yard and 116 TDs ... four-year

starter in basketball and an All-State selection as a junior ... three-time regional qualifier in track, including the mile relay and 110M hurdles ... grandfather, Burl McCoy, is a member of the Abilene Christian University Sports Hall of Fame for his exploits both as an athlete and as the former women's basketball coach ... Brother, Case, also played QB at Texas ... born in Hobbs, N.M. ... along with his wife, Rachel, the couple have three children; Rachel is a former middle-distance track and field athlete for Baylor University ... for the last 12 years has hosted the Colt McCoy Pro Football Camp, which welcomes children of members of the military and underprivileged youth ... graduated from with a degree in Sports Management.

						MCC	OY C	ARE	ER	STA	ATS								
								PASSI	NG							RU:	SHING		
DATE	TEAM	GP	GS	ATT.	CMP.	PCT.	YDS	AVG.	TD	INT.	LG	SK	LST	RATE	NO.	YDS.	AVG.	LG	TD
2010	Browns	8	8	222	135	60.8	1,576	7.1	6	9	47	23	132	74.5	28	136	4.9	18	1
2011	Browns	13	13	463	265	57.2	2,733	5.9	14	11	56	32	173	74.6	61	212	3.5	20	0
2012	Browns	3	0	17	9	52.9	79	4.6	1	0	21	4	25	85.2	4	15	3.8	15	0
2013	49ers	4	0	1	1	100.0	13	13.0	0	0	13	0	0	118.8	6	-6	-1.0	0	0
2014	Redskins	5	4	128	91	71.1	1,057	8.3	4	3	70t	17	117	96.4	16	66	4.1	20	1
2015	Redskins	2	0	11	7	63.6	128	11.6	1	0	71t	1	13	133.9	3	-3	-1.0	0	0
2017	Redskins	1	0	0	0	0.0	0	0.0	0	0	0	0	0	0.0	0	0	0.0	0	0
2018	Redskins	3	2	54	34	63.0	372	6.9	3	3	53t	6	36	78.6	10	63	6.3	15	0
2019	Redskins	1	1	27	18	66.7	122	4.5	0	1	22	6	44	61.0	2	14	7.0	9	0
2020	Giants	4	2	66	40	60.6	375	5.7	1	1	35	5	24	75.0	9	12	1.3	4	0
2021	Cardinals	8	3	99	74	74.7	740	7.5	3	1	50	6	40	101.4	22	37	1.7	11	0
TOTAL	S	52	33	1,088	674	61.9	7,195	6.6	33	29	71T	100	604	80.3	161	546	3.4	20	2

					MC	COY	PO	STSE	AS	ON	ST	<b>ATS</b>	5						
	PASSING RUSHING  ATE TEAM GP GS ATT. CMP. PCT. YDS AVG. TD INT. LG SK LST RATE NO. YDS. AVG. LG																		
DATE	TEAM	GP	GS	ATT.	CMP.	PCT.	YDS	AVG.	TD	INT.	LG	SK	LST	RATE	NO.	YDS.	AVG.	LG	TD
2021	Cardinals	1	0	0	0	0.0	0	0.0	0	0	0	0	0	0.0	0	0	0.0	0	0
TOTAL	S	1	0	0	0	0.0	0	0.0	0	0	0	0	0	0.0	0	0	0.0	0	0

### SINGLE-GAME HIGHS: QUARTERBACK

Pass Attempts
<b>Pass Completions</b>
Yards Passing
TD Passes
Long Passes

61 vs. Tennessee Titans, Oct 02, 2011 40 vs. Tennessee Titans, Oct 02, 2011 392 at Indianapolis Colts, Nov 30, 2014 3 at Indianapolis Colts, Nov 30, 2014 71t at Dallas Cowboys, Jan 03, 2016 Completion Percentage 84.6 at San Francisco 49ers, Nov 07, 2021

Passer Rating **Rush Attempts** Rushing Yards Rushing Average **Longest Runs** 

**Rushing TDs** 

132.6 at Cincinnati Bengals, Dec 19, 2010 9 vs. Seattle Seahawks, Oct 23, 2011 39 at Jacksonville Jaguars, Nov 21, 2010 3.8 at San Francisco 49ers, Oct 30, 2011 20 at New York Giants, Dec 14, 2014 ...1 more at 20.

1 at Dallas Cowboys, Oct 27, 2014

...1 more at 1.

### TRACE MCSORLEY

### 19 | QUARTERBACK | 6-0 | 202

**COLLEGE:** Penn State

**HOW ACQUIRED: FA-21** 

**YEARS NFL/CARDINALS: 2/1** 

**HOMETOWN:** Ashburn, VA

**DOB:** August 23, 1995



### **PRO CAREER:**

Selected by the Ravens in the sixth round (197th overall) of the 2019 NFL Draft. Released by Baltimore on 8/31/21. Signed to the Ravens practice squad on 9/1/21. Elevated to the Baltimore active roster on 11/20/21. Signed to the Ravens practice squad on 11/22/21. Signed to the Cardinals practice squad on 11/23/21.

**2021:** Elevated to the Ravens active roster from the team's practice squad on 11/20 ... DNP @ Chi (11/22) ... signed with Arizona on 11/23 ... inactive Games 13-15, 17 ... DNP @ Dal (1/2/22).

### **COLLEGE:**

Established Penn State career records for wins (31), completions (720), passing yards (9,899), passing TDs (77), total offense (11,596), rushing yards by a QB (1,697), rushing TDs by a QB (30), TDs responsible for (107), consecutive games with a TD pass (34), 300-yard games (10) and 200-yard games (28) ... only Penn`State QB and 14th in Big Ten history to throw for more than 9,000 career yards; only QB in Penn State history with more than 50 TD passes; only Penn State QB to produce multiple 80yard completions in a career; only Penn State QB with multiple 3,000-yard passing seasons in a career ... one of seven QBs in Big Ten history to have back-to-back 3,000-yard passing seasons ... owns the top two spots in Nittany Lions history for passing TDs in a season, ranking first with 29 in 2016 and second with 28 in 2017 ... joined QB Michael Robinson (2005: 2,350 passing, 806 rushing) as the only Penn State players with 2,000 passing and 700 rushing yards in a season ... became the first Penn State player and 11th in Big Ten history to eclipse the 10,000-yard mark in total offense ... set the Penn State QBs career rushing record with 1,697 career rushing yards, breaking the record previously held by Robinson (1,637; 2002-05) ... finished his career ranked 21st in rushing yards in program history (1,697) ... one of two Penn State QBs with more than 1,000 rushing yards, joining Michael Robinson ... finished his career with 30 rushing TDs, tied for fifth all time at Penn State ... earned second-team All-Big Ten by the AP (2017-18) and was a finalist for the Campbell Trophy, which honors the country's best football scholar-athlete (2018) ... was also a Johnny Unitas Golden Arm Award finalist (2017-18), a Maxwell Award semifinalist (2018), a Manning Award finalist (2017) and a Davey O'Brien Award semifinalist (2017) ... was a four-time Academic All-Big Ten selection (2015-18).

### **PERSONAL:**

A rare four-year starter at QB at Briar Woods (Ashburn, VA) High School, helping his team to four Virginia State Championship games, winning three of them (2010-12) ... led the Falcons to a 55-5 record, totaling more than 12,000 yards of offense and 150 TDs in his career ... served as team captain as a junior and senior ... as a DB, made nearly 100 tackles and 9 INTs during his HS career ... named Virginia Class 5A first-team All-State, All-Northern Region and All-Potomac District at QB and DB ... also lettered in basketball and lacrosse ... graduated with an accounting degree ... is also working on a second degree in journalism ... father, Rick, played football at the University of Richmond, and an uncle, Jeff McSorley, played football at Marshall.

	MCSORLEY CAREER STATS																		
								PASS	ING							RU:	SHING		
DATE	TEAM	GP	GS	ATT.	CMP.	PCT.	YDS	AVG.	TD	INT.	LG	SK	LST	RATE	NO.	YDS.	AVG.	LG	TD
2019	Ravens	1	0	0	0	0.0	0	0.0	0	0	0	0	0	0.0	1	1	1.0	1	0
2020	Ravens	2	0	10	3	30.0	90	9.0	1	0	70t	0	0	97.9	5	17	3.4	9	0
TOTAL	S	3	0	10	3	30.0	90	9.0	1	0	70T	0	0	97.9	6	18	3.0	9	0

### SINGLE-GAME HIGHS: QUARTERBACK

Pass Attempts
Pass Completions
Yards Passing
TD Passes

6 at Pittsburgh Steelers, Dec 02, 2020 2 at Pittsburgh Steelers, Dec 02, 2020 77 at Pittsburgh Steelers, Dec 02, 2020 1 at Pittsburgh Steelers, Dec 02, 2020 Long Passes Rush Attempts Rushing Yards Longest Runs 70t at Pittsburgh Steelers, Dec 02, 2020 3 at Pittsburgh Steelers, Dec 02, 2020 16 at Pittsburgh Steelers, Dec 02, 2020 9 at Pittsburgh Steelers, Dec 02, 2020

### JOSH **OFFENSIVE LINEMAN 6-5 325**

**COLLEGE:** Morgan State

**HOW ACQUIRED: D7a-19** 

YEARS NFL/CARDINALS: 3/3

**HOMETOWN:** Baltimore, MD

**DOB:** January 4, 1996



### **PRO CAREER:**

Selected by the Cardinals with their first pick in the seventh round (248th overall) of the 2019 NFL Draft, Miles played seven games during his first two seasons.

**2021:** Saw action in 10 games ... inactive Games 1-2, 13, 17 ... placed on injured reserve (ankle) on 9/25, designated to return on 10/13 and activated from the injured reserve/designated for return list on 10/16 ... saw action on offense and special teams @ Cle (10/17).

### **COLLEGE:**

Three-year starter played 31 games (29 starts) ... started all 11 games at LT and allowed just one sack as a senior in 2018, earning third-team All-Mid-Eastern Athletic Conference honors ... helped the Bears compile 3,250 yards of total offense, including 1,812 yards on the ground ... received an invite to the East-West Shrine game, becoming the first player in program history to play in the all-star contest ... did not play the 2017 season ... started all 11 games at LT and blocked for an offense that gained 3,089 total yards (1,319 rushing and 1,770 passing) during his junior campaign in 2016 ... played nine games (seven starts) for a Bears offense that gained 3,292 yards of total offense, including 1,392 rushing yards as a sophomore in 2015 ... part of a unit that allowed the third-fewest sacks in the MEAC ... provided offensive line depth as a true freshman.

### PERSONAL:

Two-sport athlete at Western Tech (Baltimore, MD) High School where he was a two-time (2012-13) all-division selection in football and played center for the Wolverines basketball team ... served as a team captain in the Baltimore City vs. County All-Star Game.

### MILES CAREER STATS

DATE	TEAM	GP	GS
2019	Cardinals	7	0
2021	Cardinals	10	0
NFL TO	TALS	17	0

### PAT TILLMAN JERSEY PRESENTATION HELD AT STATE FARM STADIUM

In November of 2021, the Cardinals - along with the Pat Tillman Foundation and United Service Organizations (USO) - hosted a ceremony to present Cardinals Legend and U.S. Army Ranger Pat Tillman's jersey prior to their Week 10 matchup vs. the Carolina Panthers at State Farm Stadium.

The jersey was donated to the USO by the NFL and was proudly displayed at the Pat Tillman Memorial USO center at Bagram Airfield, Afghanistan from 2005-21. With the closing of the airfield, the USO transferred the jersey to the Pat Tillman Foundation in Arizona.

Cardinals owner and Pat Tillman Foundation board member Michael Bidwill was on the field for the presentation with several members of the Pat Tillman Foundation. Two of the most recent Tillman Scholars, U.S. Army veteran HyeJung Park (2020) and U.S. Marine Corps veteran Michael Hall (2021), were also recognized during the ceremony.

Pat Tillman was selected by the Cardinals in the seventh round (226th overall) of the 1998 NFL Draft out of Arizona State. He defied odds to become a three-year starting safety and set a franchise single-season record with 224 tackles in 2000. Following the 9/11 terrorist attacks, Tillman turned down a three-year contract and left the Cardinals prior to the 2002 season to

enlist in the U.S. Army with his brother, Kevin. He was killed in action on April 22, 2004 in Afghanistan. His jersey #40 became the fifth retired number in team history, and he was inducted into the Cardinals Ring of Honor in 2006.

The Pat Tillman Foundation identifies remarkable veterans and military spouses as the next generation of leaders and helps them scale their impact as they enter their next chapter of service beyond self through academic scholarships, lifelong leadership development, and a global community of



peers and supporters.

### RONDALE MOORE

### 4 | WIDE RECEIVER | 5-7 | 181

**COLLEGE:** Purdue

**HOW ACQUIRED: D2-21** 

**YEARS NFL/CARDINALS: 2/2** 

**HOMETOWN:** New Albany, IN

**DOB:** June 9, 2000



### **NOTECARDS**

- Selected by the Cardinals in the second round (49th overall) of the 2021 NFL Draft out of Purdue, becoming the first Purdue player drafted by the Cardinals since 1973.
- In his 2021 rookie campaign, posted 54 receptions for 435 yards and a TD while adding 76 yards on 18 rushing attempts, 171 yards on 21 punt returns and 291 yards on 13 kickoff returns. Ranked sixth among all NFL rookies in all-purpose yards (973) and seventh among rookies in receiving yards (435).
- In just his second NFL game, hauled in seven receptions for 114 yards against the Minnesota Vikings (Week 2), including a 77-yard TD reception in the second quarter. The TD grab was the Cardinals longest offensive play of the season.
- In Week 11 at Seattle last season, established a franchise single-game rookie record with 11 receptions against the Seahawks.
- Despite playing football and navigating the COVID pandemic, Moore earned a degree in Business from Purdue in 2 1/2 years. He took 12 hours in summer school when he first arrived at Purdue as a 17-year old and went on to average 21 hours a semester while majoring in Selling and Sales Management. In order to reach his goal of graduating in that time, he took 27 hours (nine classes) during the 2020 fall semester and went on to graduate with a 3.5 GPA.

### PRO CAREER:

Selected by the Cardinals in the second round (49th overall) in the 2021 NFL Draft out of Purdue.

2021: Played in 14 games (seven starts) and posted 54 receptions for 435 yards and a TD while adding 76 yards on 18 rushing attempts, 171 yards on 21 punt returns and 291 yards on 13 kickoff returns ... ranked sixth among all NFL rookies in allpurpose yards (973) and seventh among rookies in receiving yards (435) ... had four receptions for 68 yards, two punt returns for 24 yards and a 22-yard kickoff return in his NFL debut @ Ten (9/12) ... recorded seven receptions for a team-leading 114 yards (16.3 avg.) including a 77-yard TD catch in the second quarter for his first NFL score vs. Min (9/19); added 19 punt return yards and 21 kickoff return yards to total 268 all-purpose yards through two games, ranking fifth among all NFL players and leading all rookies; in Cardinals history, only Anguan Boldin (279) had more receiving yards in his first two career games ... tallied 59 yards on five receptions (11.8 avg.) and added 38 rushing yards on three attempts (12.7 avg.) vs. SF (10/10) ... recorded a career-best and team-high 11 receptions for 51 yards @ Sea (11/21), establishing a franchise single-game record for receptions by a rookie ... in his return from injury, totaled 32 receiving yards on five catches in his playoff debut @ LAR (1/17/22).

### **COLLEGE:**

In three seasons (2018-20) at Purdue, appeared in 20 games and recorded 178 receptions for 1,915 yards and 14 TDs ... also rushed for 248 yards and three TDs on 30 carries, returned 42 kickoffs for 813 yards and 17 punts for 118 yards ... averaged 8.9 receptions and 95.8 receiving yards per game during his college career ... after initially opting out due to the COVID pandemic, returned and started all three games he appeared in, totaling 35 receptions for 270 yards in 2020 ... also added 32 rushing yards and a TD on six carries ... started all four games in an injury-shortened sophomore campaign in 2019, totaling 29 receptions for 387 yards and two TDs before a hamstring injury forced him to miss the remainder of the year ... also added 151

yards on nine kickoff returns and 36 yards on five punt returns ... as a true freshman, started 10 of 13 games played and totaled 114 receptions for 1,258 yards and 12 TDs while adding 213 yards and two TDs on 21 rushing attempts ... also returned 13 kickoffs for 662 yards and 12 punts for 82 yards ... led the FBS in receptions ... recipient of the Paul Hornung Award as the nation's most versatile player, also became the first true freshman to earn consensus All-American honors in Big Ten history ... named first-team All-American (AP, FWAA, ESPN, SI.com, CBS Sports) and first-team Freshman All-American (AP) ... Big Ten Wide Réceiver of the Year and Freshman of the Year ... first-team All-Big-Ten (wide receiver and special teams) ... broke school records for all-purpose yards in a season (2,215) and the most 100-yard receiving games (7) in a season ... in his college debut vs. Northwestern (8/30/18), broke the school record for all-purpose yards (313) in a collegiate debut: 11 receptions for 109 yards and a TD, two carries for 79 yards and a TD and five kickoff returns for 125 yards ... became just the third player in Big Ten history with 100+ receptions in a season.

### **PERSONAL:**

Attended Trinity (Louisville, KY) High School where he was named the 2017 Gatorade Kentucky Player of the Year and was the Paul Hornung Award recipient (top high school player in Kentucky) as a senior ... helped lead Trinity to a 15-0 record and Kentucky Class 6A state championship as a senior, as the team finished 9th in the final 2017 USA Today Super 25 ... had a school-record 104 receptions for 1,461 yards and 16 TDs, ran for 537 yards and seven TDs and also returned two punts for TDs ... selected to play in the U.S. Army All-American Bowl and was named first-team All-State by the Louisville Courier-Journal ... as a junior in 2016, appeared in just four games but totaled 20 receptions for 464 yards and nine TDs as part of the Shamrocks 2016 Kentucky Class 6A state championship team ... transferred to Trinity from New Albany (IN) High School where he won a 2016 4A Indiana State basketball championship alongside childhood friend Romeo Langford, who was drafted by the Boston Celtics in the first round (14th overall) of the 2019 NBA Draft ... earned a degree in Selling and Sales Management, graduating with a 3.5 GPA.

	MOORE CAREER STATS													
	RECEIVING RUSHING													
DATE	TEAM	GP	GS	NO.	YDS.	AVG.	LG	TD	NO.	YDS.	AVG.	LG	TD	
2021	Cardinals	14	7	54	435	8.1	77t	1	18	76	4.2	26	0	
NFL TOTALS 14 7 54 435 8.1 77T 1										76	4.2	26	0	

	MOORE POSTSEASON STATS													
	RECEIVING RUSHING													
DATE	DATE TEAM GP GS NO. YDS. AVG. LG TD NO. YDS. AVG. LG TI													
2021	Cardinals	1	0	5	32	6.4	11	0	0	0	0.0	0	0	
NFL TOTALS 1 0 5 32 6.4 11 0 0 0 0.0 0											0			

	MOORE CAREER STATS													
	KICKOFF RETURNS PUNT RETURNS													
DATE	TEAM	RET.	YDS.	NO.	FC	YDS.	AVG.	LG	TD					
2021	Cardinals	13	291	22.4	32	0	21	10	171	8.1	27	0		
NFL TOTALS 13 291 22.4 32 0 21 10 171 8.1 27											0			

	MOORE POSTSEASON STATS												
	KICKOFF RETURNS PUNT RETURNS												
DATE	TEAM	RET.	YDS.	AVG.	LG	TD	NO.	FC	YDS.	AVG.	LG	TD	
2021	Cardinals	1	15	15.0	15	0	0	0	0	0.0	0	0	
NFL TOTALS 1 15 15.0 15 0 0 0 0.0 0											0		

### SINGLE-GAME HIGHS: OFFENSIVE

Rush Attempts	3 at Chicago Bears, Dec 05, 20212 more at 3.	All-Purpose Yards Kickoff Return Yards	154 vs. Minnesota Vikings, Sep 19, 2021 71 at Chicago Bears, Dec 05, 2021
Rushing Yards	38 vs. San Francisco 49ers, Oct 10, 2021	Longest Kickoff Return	32 at Chicago Bears, Dec 05, 2021
Longest Runs	26 vs. San Francisco 49ers, Oct 10, 2021	Punt Return Yards	27 vs. Houston Texans, Oct 24, 2021
Receptions	11 at Seattle Seahawks, Nov 21, 2021		1 more at 27.
Receiving Yards	114 vs. Minnesota Vikings, Sep 19, 2021	Longest Punt Return	27 at Jacksonville Jaguars, Sep 26, 2021
<b>Receiving Average</b>	17.0 at Tennessee Titans, Sep 12, 2021	Punt Return Average	6.3 vs. Minnesota Vikings, Sep 19, 2021
<b>Longest Reception</b>	77t vs. Minnesota Vikings, Sep 19, 2021	Kickoff Return Average	23.7 at Chicago Bears, Dec 05, 2021
Receiving TDs	1 vs. Minnesota Vikings, Sep 19, 2021		

### SINGLE-GAME HIGHS - POSTSEASON: OFFENSIVE

**Receptions Receiving Yards Receiving Average Longest Reception** 

5 at Los Angeles Rams, Jan 17, 2022 32 at Los Angeles Rams, Jan 17, 2022 6.4 at Los Angeles Rams, Jan 17, 2022 11 at Los Angeles Rams, Jan 17, 2022 ...1 more at 11.

All-Purpose Yards **Kickoff Returns Kickoff Return Yards** 

47 at Los Angeles Rams, Jan 17, 2022 1 at Los Angeles Rams, Jan 17, 2022 15 at Los Angeles Rams, Jan 17, 2022 Longest Kickoff Return 15 at Los Angeles Rams, Jan 17, 2022

## BYRON MURPHY JR.

### 7 | CORNERBACK | 5-11 | 190

**COLLEGE:** Washington

**HOW ACQUIRED: D2a-19** 

**YEARS NFL/CARDINALS: 4/4** 

**HOMETOWN:** Scottsdale, AZ

**DOB: January 18, 1998** 



### **NOTECARDS**

- Selected by the Cardinals in the second round (33rd overall) of the 2019 NFL Draft out of Washington, where he was a college teammate of All-Pro S Budda Baker.
- Led the Cardinals in passes defensed twice (2019, 2021) in his first three NFL seasons.
- Had a career year in 2021, totaling 64 tackles, a team-high four INTs (one returned for a TD), a team-high 12 passes defensed, a half-sack, a forced fumble and a fumble recovery. A Pro Bowl alternate, he was one of just 11 players in the NFL with 4+ INTs and 12+ passes defensed last season.
- Named "NFC Defensive Player of the Week" for his performance against Jacksonville in Week 3 when he recorded two INTs, returning one 29 yards for a TD to give Arizona a 24-19 lead in the third quarter.
- One of four rookie defenders to start all 16 games and played the fifth most defensive snaps (1,104) among NFL rookies in 2019. Joined QB Kyler Murray to form the league's only duo of first-year teammates to start all 16 games on opposite sides of the ball.
- Led the Cardinals with 10 passes defensed in 2019, which tied for third among NFL rookies and ranked third in franchise history by a first-year player.
- Named the Arizona Cardinals High School Player of the Year in 2015 following his senior year at Saguaro HS.

### **PRO CAREER:**

Selected with the Cardinals first pick in the second round (33rd overall) of the 2019 NFL Draft, Murphy played 47 games (39 starts) during his first three seasons.

**2021:** Started all 16 games he appeared in and led the team in INTs (four) and passes defensed (12) along with 64 tackles (49 solo), one forced fumble, one fumble recovery and one TD ... registered four tackles (all solo) and three passes defensed for a defense that held Tennessee to 248 yards of offense (the secondlowest total in the NFL in Week 1) @ Ten (9/12); his first quarter pass breakup forced a Tennessee punt leading to a Cardinals FG on the next drive ... played every defensive snap and registered four tackles, two INTs (one returned for a TD) and two passes defensed @ Jax (9/26); recorded the first multi-INT game of his career and scored his first career TD; earned NFC Defensive Player of the Week honors for his performance against the Jaguars ... registered three tackles (all solo), one INT and one pass defensed @ LAR (10/3); including his two INTs in Week 3, marks the first time in his career posting INTs in back-to-back games ... played every snap and recorded four tackles (one solo) and one forced fumble for a defense that held the NFL's 10th-ranked rushing offense to just 39 yards on 11 carries @ SF (11/7); his forced fumble led to a Cardinals TD on the ensuing offensive possession ... collected four tackles (three solo) and added a 48-yard punt return vs. Ind (12/25); his punt return was the longest for the Cardinals this season ... tallied a season-high seven solo tackles through Week 17 and added a pass defensed for a defense that held the Cowboys rushing attack to just 45 total yards from scrimmage @ Dal (1/2/22) ... played every defensive snap and totaled five tackles (four solo) in his playoff debut @ LAR (1/17/22).

### **COLLEGE:**

Started all 20 games he played in his final two seasons (2017-18) with the Huskies and totaled 74 tackles, seven INTs

(one returned for a TD), 27 passes defensed, seven tackles for loss, a sack and two forced fumbles ... recorded 58 tackles, four INTs (one returned for a TD), four tackles for loss, 17 passes defensed and a forced fumble in 14 games (all starts), earning first-team All-American and first-team All-Pac 12 honors as a junior ... named the MVP of the Pac-12 Championship Game when he scored the game's only TD on a 66-yard INT return; also had another INT in the win over the Utes ... started all six games he played – the first three and the final three – missing seven games due to injury ... had two INTs in his debut against Rutgers and recorded an INT in the end zone during the Fiesta Bowl at State Farm Stadium ... won the Mark Drennan Defensive Scout Squad MVP while redshirting as a true freshman season.

### **PERSONAL:**

After two seasons at Marcos de Niza (Tempe, AZ) High School, played his final two prep seasons (2014-15) at Saguaro (Scottsdale, AZ) High School ... named to the Arizona Republic's Àll-Decade Team ... as a senior in 2015, earned Arizona Division II Player of the Year and All-Arizona first-team from the Arizona Republic and was named to the MaxPreps.com Medium-Sized Schools All-America first-team and All-America (all levels) second team as a WR ... one of four finalists for the Lockheed Martin Air Defender of the Year (top DB in the nation) ... rated the No. 1 prospect in Arizona by the Arizona Republić ... helped lead the Sabercats to a 12-2 overall record and the Division II state championship as a senior ... caught 88 passes for 1,733 yards and 21 TDs in addition to seven INTs and 52 total tackles ... invited to play in the U.S. Army All-American Bowl and had an INT in the game ... as a junior in 2014, had 65 receptions for 1,348 yards and 13 TDs, as well as 53 tackles and seven INTs, earning All-Arizona honors at WR ... along with Christian Kirk, helped lead the Sabercats to a 14-0 mark and the Division III state title as a junior ... at Marcos de Niza, was a teammate of former ASU star WR N'Keal Harry, who was taken one pick ahead of Murphy in the 2019 NFL Draft (32nd overall) ... also a standout on the basketball team ... has one son, Malakai.

	MURPHY JR. CAREER STATS																			
	TACKLES INTERCEPTIONS FUMBLES																			
DATE	TEAM	GP	GS	TK	S	Α	TFL	YDS	SK	YDS	QBH	NO	YDS	LG	TD	PD	FF	FR	TD	YDS
2019	Cardinals	16	16	78	66	12	3	15	0.0	0.0	0	1	0	0	0	10	0	0	0	0
2020	Cardinals	15	7	51	40	11	3	18	2.0	10.0	2	0	0	0	0	8	0	2	0	3
2021	Cardinals	16	16	64	49	15	0	0	0.5	0.5	1	4	49	29t	1	12	1	1	0	0
NFL TO	TALS	47	39	193	155	38	6	33	2.5	10.5	3	5	49	29T	1	30	1	3	0	3

	MURPHY JR. POSTSEASON STATS																			
	TACKLES INTERCEPTIONS FUMBLES																			
DATE	TEAM	GP	GS	TK	S	Α	TFL	YDS	SK	YDS	QBH	NO	YDS	LG	TD	PD	FF	FR	TD	YDS
2021	Cardinals	1	1	5	4	1	0	0	0.0	0.0	0	0	0	0	0	0	0	0	0	0
NFL TO	NFL TOTALS 1 1 5 4 1 0 0 0.0 0.0 0 0 0 0 0 0 0 0 0 0																			

#### SINGLE-GAME HIGHS: DEFENSIVE

**Total Tackles** 9 at Cincinnati Bengals, Oct 06, 2019 Solo Tackles 8 at Cincinnati Bengals, Oct 06, 2019 Sacks

1.0 vs. Philadelphia Eagles, Dec 20, 2020

...1 more at 1.0.

Passes Defensed 3 at Tennessee Titans, Sep 12, 2021

...1 more at 3.

Forced Fumbles 1 at San Francisco 49ers, Nov 07, 2021 **Fumble Recoveries** 1 at Detroit Lions, Dec 19, 2021

**Tackles For Loss** 1 vs. Philadelphia Eagles, Dec 20, 2020

...5 more at 1.

...2 more at 1.

**Interceptions** 2 at Jacksonville Jaguars, Sep 26, 2021 **Interception Long Return** 36 at Jacksonville Jaquars, Sep 26, 2021

**Longest Opponent**⊠s Fumble Return 3 at Dallas Cowboys, Oct 19, 2020

SINGLE-GAME HIGHS - POSTSEASON: DEFENSIVE

**Total Tackles** 5 at Los Angeles Rams, Jan 17, 2022 **Solo Tackles** 4 at Los Angeles Rams, Jan 17, 2022

# OFFENSIVE LINEMAN

**COLLEGE:** Cincinnati

HOW ACQUIRED: WV-19 (Oak)

YEARS NFL/CARDINALS: 4/4

**HOMETOWN:** Cincinnati, OH

**DOB:** April 19, 1993



### **NOTECARDS**

- Entered the NFL as an undrafted rookie free agent in 2016 with Denver out of the University of Cincinnati and played 32 games (20 starts) during his first six NFL seasons with the Raiders (2018) and Cardinals (2019-21).
  Played 13 games (seven starts) in 2020 for the NFL's sixth-ranked offense and seventh-ranked rushing attack, helping Arizona
- gain the third-most total net yards (6,153) and score the fifth-most points (410) in franchise history.
- Played 14 games (12 starts) for the NFL's 10th-ranked rushing offense (1,990 yards) in 2019 that averaged a single-season franchise-record 5.03 yards per carry (second in the NFL).

### **PRO CAREER:**

Entered the NFL as an undrafted rookie free agent with Denver in 2016. Released by the Broncos in final roster cuts on 9/3/16 and signed to the team's practice squad on 9/4/16. Re-signed a future contract with the Broncos on 1/2/17 and was waived by Denver in final roster cuts on 9/2/17. Signed to Tampa Bay's practice squad on 9/6/17 and was released on 11/21/17. Signed to the Saints practice squad on 12/4/17 before being signed to Cincinnati's active roster on 12/20/17. Released by the Bengals in final roster cuts on 9/1/18 and was claimed by the Raiders off waivers on 9/2/18. Released by Oakland on 8/31/19 and claimed off waivers by Arizona on 9/1/19. Signed a one-year exclusive rights tender with the Cardinals on 4/2/20. Signed a two-year extension on 10/2/20.

**2021:** Saw action in three games (one start) before being placed on injured reserve (back) in Week 5 ... part of an O-line that protected Kyler Murray who threw for a career-high four passing TDs @ Ten (9/12) ... part of an offense that put up 400+ yards and 30+ points in the second straight game vs. Min (9/19) vs. Min (9/19) ... started at RG for the only offense in the NFL to score 30+ points in each of the first three games this

season @ Jax (9/26); left the game (back) in the second half ... placed on injured reserve (back) on 10/8 and designated for return on 11/4.

### **COLLEGE:**

Spent five seasons (2011-15) at the University of Cincinnati, including a redshirt year in 2011 ... appeared in 33 games (25 starts) ... as a senior in 2016, started all 13 games and helped the Bearcats rank fifth nationally in total offense (559.4 yards per game) and fourth in passing offense (373.1 yards per game) ... started 12 of 13 games played as a junior in 2014 and was part of an offense which tallied the second highest yardage total (5,982) in school history ... Bearcats ranked in the top five in

the American Athletic Conference in scoring offense (2/35.4), passing offense (2/300.2), rushing offense (4/157.6) and total offense (2/457.8) in '14 and the 0-Line surrendered just 16 sacks that year ... played in six games as a sophomore in 2013 and one game as a freshman in 2012 ... redshirted in 2011.

### **PERSONAL:**

Attended Sycamore (Cincinnati, OH) High School where he was a two-year starter and first-team All-Great Miami Conference selection ... named a 2010 Football All-Star by the Cincinnati Enquirer ... also lettered in track and field, earning first-team All-GMC honors in shot put and discus ... cousin, Rico Murray, played DB with Cincinnati (2009-11) ... majored in Criminal Justice.

MURRAY CAREER STATS								
DATE	TEAM	GP	GS					
2018	Raiders	2	0					
2019	Cardinals	14	12					
2020	Cardinals	13	7					
2021	Cardinals	3	1					
NFL TO	TALS	32	20					

### CARDINALS PLAYER OF THE MONTH & ROOKIE OF THE MONTH SELECTIONS

The Cardinals have had 13 NFC Player of the Month selections since the award began in 1986. The most recent selection was S **Budda Baker** as Defensive Player of the Month in October 2020. He had 31 tackles, 2.0 sacks, two interceptions (90 return yards), three tackles for loss, three quarterback hits, two passes defensed and a forced fumble in three games played – all Arizona victories.

Month, Year	Player (Award)	Month, Year	Player (Award)
October, 1988	QB Neil Lomax (Offensive)	December, 2014	CB Justin Bethel (Special Teams)
November, 1996	QB Boomer Esiason (Offensive)	November, 2015	S Tyrann Mathieu (Defensive)
November, 2001	S Kwamie Lassiter (Defensive)	October, 2016	RB David Johnson (Offensive)
October, 2005	K Neil Rackers (Special Teams)	December, 2017	LB Chandler Jones (Defensive)
December, 2005	K Neil Rackers (Special Teams)	October, 2019	K Zane Gonzalez (Special Teams)
November, 2011	CB Patrick Peterson (Special Teams)	December, 2019	LB Chandler Jones (Defensive)
,	, ,	October, 2020	S Budda Baker (Defensive)

In addition, six different Cardinals have been named NFL Rookie of the Month a total of seven times.

Month, Year	Player (Award)	Month, Year	Player (Award)
September, 1996	DE Simeon Rice (Defensive)	December, 2008	CB Dominique Rodgers-Cromartie
November, 1997	QB Jake Plummer (Offensive)		(Defensive)
September, 2003	WR Anguan Boldin (Offensive)	October, 2013	S Tyrann Mathieu (Defensive)
November, 2003	WR Anquan Boldin (Offensive)	Dec., 2015/Jan. 2016	RB David Johnson (Offensive)

### MURR

### **QUARTERBACK 5-10** 207


**COLLEGE:** Oklahoma

**HOW ACQUIRED: D1-19** 

/EARS NFL/CARDINALS: 4/4

**HOMETOWN:** Allen, TX

**DOB:** August 7, 1997





### PRO BOWL SELECTION: 2020, 2021

### **NOTECARDS**

- Selected #1 overall by the Cardinals in the 2019 NFL Draft, earned NFL Rookie of the Year honors (2019), was twice named a team captain (2020-21) and was named to the Pro Bowl twice (2020-21) in his first three seasons.
- In July of 2022, signed a contract extension that will keep him with the Cardinals through the end of the 2028 season.
- Became the first QB in franchise history to be named to the Pro Bowl twice in his first three seasons and joined Patrick Mahomes, Aaron Rodgers and Russell Wilson as the only NFL QBs named to the Pro Bowl each of the last two seasons (2020-21).
- Ìn 46 career games, has completed 1,057-of-1,581 pass attempts (66.9%) for 11,480 yards and 70 TDs while rushing for 1,786 vards and 20 TDs on 314 carries (5.7 avg.).
- Became the first player in NFL history with 70+ passing TDs and 20+ rushing TDs in his first three seasons.
- His 66.86 completion percentage is the best in NFL history in a player's first three seasons (min. 1,000 pass attempts). His 1,057 completions are the second-most in NFL history in a player's first three seasons behind only Andrew Luck (1,062).
- Only player in NFL history with 3,500+ passing yards and 400+ rushing in each of his first three seasons. Joined Cam Newton
- (2011-13) as the only players in NFL history with 11,000+ passing yards and 1,500+ rushing yards in his first three seasons. Became the fourth-youngest player in NFL history (24 years, 120 days) to reach 10,000 career passing yards. Named to his second consecutive Pro Bowl in 2021 after completing 333-of-481 pass attempts (69.2%) for 3,787 yards, 24 TDs, 10 INTs and a 100.6 passer rating. He also rushed for 423 yards and five TDs.
- His 69.3 completion percentage in 2021 established a franchise single-season record and ranked second in the NFL. His 100.6 pass rating was the second-highest single-season total in franchise history (Carson Palmer, 104.5 in 2015) and ranked eighth in the NFL last season.
- Tied Kurt Warner (5 in 2009) for the most games with a passer rating of 120.0+ in a single season in 2021. In franchise history,
- only Neil Lomax (10 in 108 games) has more such outings in a career than Murray has in his first 46 career games (9). Has been named NFC "Offensive Player of the Week" five times, tying Kurt Warner for the most in franchise history. In 2020 became the first player in team history to earn the honor three times in a single season.
- Owns the franchise career record for rushing TDs by a QB (20). Established a single-season franchise record for rushing TDs (11) and rushing yards (819) by a QB in 2020.
- In 2020, set an NFL record for the most games (9) with a passing and rushing TD in a single season and became the first player in NFL history with both a passing and rushing TD in five consecutive games (Games 5-9). Has 13 such performances in 46 career games, surpassing Jim Hart (11 in 199 games) for the most in franchise history.
- Joins Peyton Manning (2) and Aaron Rodgers (2) as the only players in NFL history with multiple games of 400+ passing yards, 3+ passing TDs and 1+ rushing TD.
- In Week 7 of the 2020 season vs. Seattle, became the first player in NFL history to throw for 350+ yards and 3+ TDs while also rushing for 50+ yards and a TD in a single game.
- In 2019, became just the 6th different QB in NFL history with 3,500+ passing yards and 500+ rushing yards in a season and just the second rookie (Cam Newton, 2011).
- A first-team All-American as a junior in 2018 at Oklahoma, won the Heisman Trophy, was named the Associated Press Player of the Year and earned Davey O'Brien Quarterback of the Year, Manning Award and Earl Campbell Tyler Rose Award honors.

### **PRO CAREER:**

Selected by the Cardinals with the No. 1 overall pick in the 2019 NFL Draft, Murray was named the 2019 AP NFL Offensive Rookie of the Year and voted to the Pro Bowl in consecutive seasons (2020-21).

**2021:** Named a team captain for the second consecutive season ... selected to his second career Pro Bowl, becoming just the third Cardinals QB to receive multiple Pro Bowl nods – Jim Hart (4) and Neil Lomax (2) – and the first to do so in back-toback seasons since Hart went to four straight (1974-77) ... named the Lloyd Herberg team MVP by the local PFWA chapter for the second time (2019) ... became the first player in NFL history to record 70+ passing TDs and 20+ rushing TDs in his first three seasons ... started all 14 games he was active for and set career-best marks in completion percentage (69.2) and passer rating (100.6) completing 333-of-481 passes for 3,787 yards and 24 TDs while adding 423 rushing yards and five TDs on 88 attempts; his 69.2% completion rate set the franchise record, beating the mark of 67.2% previously set by Murray in 2020 ... set the franchise record with 13 career games recording both a passing and a rushing TD ... completed 21-of-32 passes (65.6%) for 289 yards and a career-high four passing TDs while adding a rushing TD @ Ten (9/12); became only the sixth player in NFL history to record four passing TDs and one rushing TD in a season opener ... recorded his second career 400-yard passing game completing 29-of-36 passes (80.6%) with three TDs while rushing for 31 yards and a TD on five carries (6.2 avg.) vs. Min (9/19); became the first player in NFL history with at least three passing



TDs and a rushing TD in each of the first two games of the season; marked his 12th career game with both a passing and a rushing TD surpassing Jim Hart (11) for the most such performances in franchise history; joined Peyton Manning (2) and Aaron Rodgers (2) as the only players in NFL history to record 400+ passing yards, 3+ passing TDs and 1+ rushing TD in two games; earned his fifth career NFC Offensive Player of the Week honor for his performance against the Vikings ... completed 28-of-34 passes (82.4%) for 316 yards while adding 19 rushing yards @ Jax (9/26); his 82.4 completion percentage was a career high and combined with his 80.6 completion percentage in Week 2, became the first QB in franchise history to have a completion percentage of 80.0+ in consecutive games ... completed 24-of-32 passes (75.0%) for 268 yards and two TDs and added 39 rushing yards @ LAR (10/3); with his performance in Week 4, Murray became the first QB in franchise history to post a completion percentage of 75.0%+ in three straight games (80.6% in Week 2 and 82.4% in Week 3) ... completed 20-of-30 pass attempts (66.7%) for 229 yards, a career-high-tying four TDs, no INTs and a 129.0 passer rating @ Cle (10/17); marked just the ninth time in franchise history - and just the second time in the last 15 years - that a player threw for 4+ TDs with no INTs in a game, becoming the first Cardinals player to do so since Hall of Famer Kurt Warner in 2009 ... completed 20-of-28 passes (71.4%) for 261 yards and three TDs for passer rating of 121.3 vs. Hou (10/24); his active streak of four straight games with a passer rating of 100+ is the longest of his career ... in his return from injury, completed 11-of-15 passes (73.3%) for 123 yards, two TDs and a passer rating of 136.9 while rushing for a season-high 59 yards (through Week 13) and two TDs on 10 carries @ Chi (12/5); reached 60+ passing TDs and 20+ rushing TDs faster than any player in NFL history (41 games); became the fourth youngest player in NFL history to reach 10,000 career passing yards; became the fourth player in franchise history at any position to record 20+ rushing TDs in their first three NFL seasons; tied the franchise record (Kurt Warner, 5 in 2009) for the most games with a passer rating of 120.0+ in a single season ... completed 27-of-43 passes (62.8%) for 245 yards and one TD and led the team with 74 rushing yards on four attempts (18.5 avg.) vs. Ind (12/25); recorded a career-long 57-yard rushing attempt which was the second-longest rush by a QB in franchise history and was the longest recorded rush by a QB in the NFL this season ... completed 26-of-38 passes (68.4%) for 263 yards, two TDs and a passer rating of 105.5 while adding 44 rushing yards on nine attempts @ Dal (1/2/22); with the win, Murray improved to 9-0 all-time at AT&T Stadium (including 8-0 as a starter) dating back to his sophomore year at Allen (TX) High School in 2012; with his performance, Murray surpassed 11,000 career passing yards; reached 11,240 passing yards and 1,751 rushing yards in his career to join Cam Newton (2011-13) as the only players in NFL history with 11,000+ passing yards and 1,500+ rushing yards in his first three seasons ... completed 28-of-39 pass attempts (71.8 avg.) for 240 yards and one TD and added 35 yards on five rushing attempts vs. Sea (1/9/22); with his performance, Murray eclipsed 400 rushing yards for the season and became the first player in NFL history to top 3,500 passing yards and 400 rushing yards in each of his first three seasons.

#### COLLEGE:

Played 29 games (17 starts) at Oklahoma (2017-18) and Texas A&M (2015), completing 350-of-519 passes (67.4%) for 5,406 yards, 50 TDs and 14 INTs ... also rushed for 1,478 yards and 13 TDs on 207 carries (7.1 avg.) ... threw for 300+ yards in 10 games, including one game with 432 yards ... named OU's seventh Heisman Trophy winner and won the Davey O'Brien Quarterback of the Year Award, Manning Award and Earl Campbell Tyler Rose Award following the 2018 season ... named 2018 AP Player of the Year, first-team All-American, Big 12 Offensive Player of the Year and Big 12 Male Athlete of the Year ... also voted Most Outstanding Player of the Big 12 Championship ...

named Big 12 Offensive Player of the Week a league-record five times ... completed 260-of-377 passes for 4,361 yards, 42 TDs and seven INTs in 14 games (13 starts), adding 1,001 yards and 11 TDs on the ground ... became the first FBS player to average at least 300.0 passing yards (311.5) and 70.0 rushing yards (71.5) per game for a full season ... became the second player in FBS history (Deshaun Watson in 2015) to record at least 4,000 passing yards and 1,000 rushing yards in a season ... led the nation in total yards (school-record 5,362), points responsible for (324; tied), yards per completion (16.8) and yards per pass attempt (single-season FBS record of 11.6) ... set school and Big 12 records throwing at least three TDs in eight consecutive games ... had at least 300 passing and 65 rushing yards in a game seven times (most nationally since at least 1996) ... led Big 12 league play in total offense at 409.3 yards per game (second was 335.1), passing efficiency rating with a 208.2 mark (second was 176.7) and total TDs with 37 (next most was 31) ... became first QB to ever rush for 100 yards against a Nick Sabancoached Alabama defense ... finished 17-of-21 for 432 yards, six TDs, no INTs and and a 348.0 passing efficiency rating (Big 12 record and the highest in the FBS since at least 1996) in OU's 66-33 win over Baylor (9/29/18) ... played seven games (one start) while backing up Heisman Trophy winner and No. 1 overall pick in the 2018 NFL Draft, Baker Mayfield during the 2017 season... completed 85.7% of his passes (18-of-21) and threw three TDs without an INT ... sat out the 2016 season after transferring to Oklahoma from Texas A&M ... played eight games (three starts) in his lone season with the Aggies, totaling 1,021 yards of total offense (686 passing and 335 rushing).

### **PERSONAL:**

Attended Allen (TX) High School where he ranked as one of most accomplished Texas high school players ever after leading Allen to three straight state titles while never losing a game as a starting QB (43-0) ... had 14,515 total yards (10,386 passing; 4,129 rushing) and 186 total TDs (117 passing, 69 rushing) ... named the 'Best Texas High School Football Player of All-Time' in a fan poll by Texas High School Football magazine ... as a senior in 2014, earned National Player of the Year honors from Gatorade, Parade and USA Today after completing 278-of-433 pass attempts (64.2%) for 4,713 yards and 54 TDs while rushing for 1,485 yards and 25 TDs ... named Mr. Texas Football Player of the Year in 2014 by Dave Campbell's Texas Football magazine ... completed 207-of-325 passes (63.7%) for 3,669 yards and 46 TDs as a junior while adding another 1,274 yards and 19 scores on ground ... rushed for 1,370 yards and 25 TDs as a sophomore while passing for 2,004 yards and 17 TDs ... also starred on Allen's baseball team and was first player ever selected to play in Under Armour All-American games for both football and baseball ... an outfielder on the Oklahoma baseball team, started 50 of his 51 games for the Sooners in 2018 and hit .296 with 10 home runs, 13 doubles, 47 RBI, 46 runs and 10 stolen bases ... father, Kevin, lettered at Texas A&M from 1983-86 and finished career holding virtually every season and career passing record ... Kevin was also inducted into Texas A&M Athletic Hall of Fame in 1999 and the Cotton Bowl Hall of Fame in 2012 ... Human Relations major ... when the Cardinals selected him the #1 overall pick in the 2019 NFL Draft, Murray became the first Asian-American ever selected #1 overall; Murray is one quarter Korean; his father is African American and his mother, Missy, is half Korean; Kyler's maternal grandmother is from South Korea ... an avid gamer, in 2021 Murray became a member of the FaZe Clan, one of the largest esports gaming organizations in the world; members of the FaZe Clan - which included Kyler - were featured on the cover of Sports Illustrated in 2021 ... also has a passion for playing chess, a game he picked up in fourth grade; was a member of the chess club at Degan Elementary School in Lewisville, TX and in fifth grade, in just his second year playing, Murray became the Degan Elementary chess champion.

### CARDINALS IN THE COMMUNITY

Not one to seek recognition for his work in the community, Cardinals Pro Bowl quarterback Kyler Murray has given back and supported those in need both in Arizona and in his home of Texas during his time in the NFL.

This past offseason, Murray took part in a community event and a \$10,000 check presentation to the Arizona Educational Foundation on behalf of Kretschmar, Albertsons and Safeway while also visiting the Boys & Girls Clubs of the Valley for a kids skill camp and another \$10,000 check presentation. The money for the Boys & Girls Clubs of the Valley is helping that organization provide a safe, positive, and fun environment for kids during their time away from school.

In February of 2021, Murray donated 60,000 meals to the North Texas Food Bank after that region's devastating winter storm that caused widespread power outages that resulted in residents not having heat or running water.

During the 2020 season, Murray made a special connection with 12-year old Hector Nahle. Nahle, a youth quarterback from Mexico, was in the middle of being treated for cancer when the pair connected over Instagram with Murray sending a special message that included an autographed game jersey along with the promise to fly Hector and his family to Texas following his recovery.

Murray also served as an active participant during the COVID-19 pandemic of 2020. With schools closing due to the outbreak, he pledged \$25,000 to GENYOUth's COVID-19 Emergency School Nutrition Fund in April of 2020. He also participated in the NFL's Drafta-Thon along with country music star Blake Shelton and NFL Network host Rich Eisen to raise money for the fund. His generous contributions helped combat hunger by feeding children who depend on school meals, which were able to continue for thousands of students during the pandemic.



In January of 2020, Murray participated in the Twitch Rivals Streamer Bowl along with other NFL players. He finished second in the event and was awarded \$80,000 for the charity of his choice – the Colon Cancer Coalition. Murray also joined Chase Edmonds and Christian Kirk for Twitch Stream Aid 2020 to raise money for charity and support COVID-19 relief efforts in March of 2021.

					N	1UR	RAY (	CARI	EEF	R ST	AT:	S							
								PASSII	NG							RUS	HING		
DATE	TEAM	GP	GS	ATT.	CMP.	PCT.	YDS	AVG.	TD	INT.	LG	SK	LST	RATE	NO.	YDS.	AVG.	LG	TD
2019	Cardinals	16	16	542	349	64.4	3,722	6.9	20	12	88t	48	309	87.4	93	544	5.8	35	4
2020	Cardinals	16	16	558	375	67.2	3,971	7.1	26	12	80t	27	176	94.3	133	819	6.2	48	11
2021	Cardinals	14	14	481	333	69.2	3,787	7.9	24	10	77t	31	286	100.6	88	423	4.8	57	5
TOTAL	TOTALS 46 46		1,581	1,057	66.9	11,480	7.3	70	34	88T	106	771	93.9	314	1,786	5.7	57	20	

					MUI	RRA'	Y PC	STS	EA!	SON	ST	AT	S						
								PASSI	NG							RU:	SHING		
DATE	TEAM	GP	GS	ATT.	CMP.	PCT.	YDS	AVG.	TD	INT.	LG	SK	LST	RATE	NO.	YDS.	AVG.	LG	TD
2021	Cardinals	1	1	34	19	55.9	137	4.0	0	2	23	2	15	40.9	2	6	3.0	7	0
TOTAL	S	1	1	34	19	55.9	137	4.0	0	2	23	2	15	40.9	2	6	3.0	7	0

### SINGLE-GAME HIGHS: QUARTERBACK

Pass Attempts
Pass Completions
Yards Passing
TD Passes

54 vs. Detroit Lions, Sep 08, 2019 34 vs. Seattle Seahawks, Oct 25, 2020 406 vs. Philadelphia Eagles, Dec 20, 2020 4 at Cleveland Browns, Oct 17, 2021

...1 more at 4.

**Long Passes** 88t vs. San Francisco 49ers, Oct 31, 2019 **Completion Percentage** 82.4 at Jacksonville Jaquars, Sep 26, 2021

Passer Rating Rush Attempts Rushing Yards Rushing Average Longest Runs Rushing TDs 150.5 vs. Miami Dolphins, Nov 08, 2020 14 vs. Seattle Seahawks, Oct 25, 2020 106 vs. Miami Dolphins, Nov 08, 2020 9.6 vs. Miami Dolphins, Nov 08, 2020 57 vs. Indianapolis Colts, Dec 25, 2021 2 at Chicago Bears, Dec 05, 2021 ...2 more at 2.

# BEN NIEMANN

56 | LINEBACKER | 6-2 | 235

**COLLEGE:** lowa

**HOW ACQUIRED: FA-22** 

**YEARS NFL/CARDINALS: 5/1** 

**DOB:** July 27, 1995



### **NOTECARDS**

- Entered the NFL as an undrafted rookie free agent with Kansas City in 2018 and appeared in 62 games (12 starts) in his first four seasons with the Chiefs. Also appeared in 11 postseason games with Kansas City and was a member of the Super Bowl LIV championship team.
- In four seasons with Kansas City, had 153 tackles (100 solo), 2.0 sacks, six tackles for loss, one forced fumble, four fumble recoveries and 13 special teams tackles during the regular season. Also added 22 tackles and a QB hit in the postseason.
- Brother, Nick, was drafted by the Chargers in the sixth round (185th overall) of the 2021 NFL Draft and played in all 17 games as a rookie LB last season.

### **PRO CAREER:**

Signed with Kansas City as a rookie free agent in 2018. Played 62 games in four seasons (2018-21) with the Chiefs before signing a one-year deal with Arizona on 6/16/22.

**2021:** Appeared in all 17 regular season games (five starts) and had a career-high 52 tackles (36 solo) to go along with 1.0 sack, two fumble recoveries, two tackles for loss and five special teams tackles ... also had four tackles on defense and a special teams tackle in three postseason contests ... made his first-ever start in a season-opener vs. Cle (9/12) and totaled three tackles and a fumble recovery; with KC trailing 22-17 in the third quarter, recovered a Nick Chubb fumble at the Chiefs 47-yard line; Chiefs kicked a FG on the ensuing possession ... tied his career high with his fifth start of the season and totaled four tackles, his second career sack and a tackle for loss @ Ten (10/24); took down Ryan Tannehill for a nine-yard loss late in the second quarter ... registered a season-high nine tackles (six solo), a fumble recovery and a tackle for loss in a 34-28 OT victory @ LAC (12/16) on TNF; made a critical play in the fourth quarter when he recovered a fumble on a 3rd-n-1 play from the KC 1-yard line to halt a Chargers scoring opportunity ... totaled three tackles in the Wild Card victory vs. Pit (1/16/22) ... had a tackle on defense and on special teams in the AFC Championship Game vs. Cin (1/30/22).

### **COLLEGE:**

Appeared in 49 games in four seasons (2014-17) at Iowa where he totaled 199 tackles, 16 tackles for loss, 4.0 sacks, two INTs, 11 passes defensed, two forced fumbles and a fumble recovery ... as a senior in 2017, started in all 13 games and collected 80 tackles (45 solo) with six tackles for loss and a sack, adding an INT, two forced fumbles and one fumble recovery ... as a junior in 2016, started all 13 games and recorded 69 tackles (37 solo) and totaled three tackles for loss, an INT and four passes defensed ... appeared in a career-high 14 games as a sophomore in 2015 and totaled 45 tackles and two passes defensed ... named Academic All-Big Ten (2016-17) honorable mention by league coaches and media (2017) ... one of three true freshmen to see to action in 2014.

#### **PERSONAL:**

Attended Sycamore (IL) High School where he earned three letters at wide receiver and strong safety ... garnered first team all-state, all-conference and all-area honors as a senior when he finished with 78 tackles on defense while adding 45 receptions for 1,050 yards and 15 TDs as a receiver ... also had two punt-return TDs ... two-year letterman in basketball, earning all-conference honors.

							NIE	MA	NN.	I CA	ARE	ER	ST	ΑT	S												
					TACKLES			IN	TERC	EPT	ION:	5		FUIV	IBLE	S			ST		- 1	MIS	SC				
DATE	TEAM	GP	GS	TK	S	Α	TFL	YDS	SK	YDS	QBH	NO	YDS	LG	TD	PD	FF	FR	TD	YDS	TK	S	Α	FF	FR	S	Α
2018	Chiefs	14	1	8	5	3	0	0	0.0	0.0	0	0	0	0	0	0	0	0	0	0	2	2	0	0	0	0	0
2019	Chiefs	16	1	50	30	20	1	4	0.0	0.0	1	0	0	0	0	1	0	0	0	0	5	4	1	0	1	0	0
2020	Chiefs	15	5	43	29	14	3	9	1.0	8.0	3	0	0	0	0	0	1	2	0	0	1	0	1	0	0	0	0
2021	Chiefs	17	5	52	36	16	2	9	1.0	9.0	1	0	0	0	0	1	0	2	0	0	5	3	2	0	0	0	0
NFL TC	TALS	62	12	153	100	53	6	22	2.0	17.0	5	0	0	0	0	2	1	4	0	0	13	9	4	0	1	0	0

						N	IEM	AN	N F	POS	TSE	EAS	ON	l S	TA	ΓS											
						TACKLES					IN	TERC	EPT	IONS			FUM	BLE	S			ST			MIS	SC	
DATE	TEAM	GP	GS	TK	S	Α	TFL	YDS	SK	YDS	QBH	NO	YDS	LG	TD	PD	FF	FR	TD	YDS	TK	S	Α	FF	FR	S	Α
2018	Chiefs	2	0	0	0	0	0	0	0.0	0.0	0	0	0	0	0	0	0	0	0	0	2	1	1	0	0	0	0
2019	Chiefs	3	0	6	3	3	0	0	0.0	0.0	1	0	0	0	0	0	0	0	0	0	1	1	0	0	0	0	0
2020	Chiefs	3	0	12	6	6	0	0	0.0	0.0	0	0	0	0	0	0	0	0	0	0	0	0	0	0	0	0	0
2021	Chiefs	3	0	4	3	1	0	0	0.0	0.0	0	0	0	0	0	0	0	0	0	0	1	0	1	0	0	0	0
NFL TC	NFL TOTALS 11				12	10	0	0	0.0	0.0	1	0	0	0	0	0	0	0	0	0	4	2	2	0	0	0	0

### SINGLE-GAME HIGHS: DEFENSIVE

**Total Tackles** 10 vs. Indianapolis Colts, Oct 06, 2019 Solo Tackles 6 vs. Pittsburgh Steelers, Dec 26, 2021

...2 more at 6.

Sacks 1.0 at Tennessee Titans, Oct 24, 2021

...1 more at 1.0.

Passes Defensed 1 vs. Denver Broncos, Dec 05, 2021

...1 more at 1.

Forced Fumbles 1 vs. Atlanta Falcons, Dec 27, 2020 **Fumble Recoveries** 1 at Los Angeles Chargers, Dec 16, 2021

...3 more at 1.

**Tackles For Loss** 1 at Los Angeles Chargers, Dec 16, 2021

...5 more at 1.

Special Teams Tackles 2 vs. Las Vegas Raiders, Dec 12, 2021

...1 more at 2.

Special Teams Fumble Recoveries 1 at Detroit Lions, Sep 29, 2019

### SINGLE-GAME HIGHS - POSTSEASON: DEFENSIVE

Total Tackles 9 at Tampa Bay Buccaneers, Feb 07, 2021 Special Teams Tackles 2 vs. New England Patriots, Jan 20, 2019 Solo Tackles 4 at Tampa Bay Buccaneers, Feb 07, 2021

## JAVONTA PA

### **WIDE RECEIVER**

**COLLEGE:** Tennessee

HOMETOWN: Nashville, TN

**DOB:** October 7, 1998

HOW ACQUIRED: UDFA-22





**COLLEGE:**Played his final three years of college at Mississippi State (2019-20) and Tennessee (2021) after spending two seasons (2017-18) at Northwest (MS) Community College ... in his three seasons with Mississippi State and Tennessee, appeared in 35 games (17 starts) and totaled 46 receptions for 785 yards (17.1 avg.) and seven TDs ... also added two carries for nine yards and returned 10 kickoffs for 203 yards ... was a special teams standout at Mississippi State, recording a team-high 20 special teams tackles in two seasons ... had 15 receptions of 15+ yards with the Volunteers and Bulldogs ... as a fifth-year senior in 2021 with Tennessee, served as one the top big-play WRs in the SEC, leading the conference with a 22.9-yard average ... started 12-of-13 games played for the Volunteers, finishing third on the team with 413 receiving yards and six TD catches ... finished second in the SEC and third in the FBS with two receptions of 70+ yards ... in his two seasons (2019-20) at Mississippi State, appeared in 22 games (five starts) and 28 receptions for 372

yards and a TD while also returning 10 kickoffs for 203 yards ... as a junior in 2019, led the Bulldogs in yards per reception (16.3) and special teams tackles (15) ... in two seasons (2017-18) at Northwest Community College, appeared in 21 games (19 starts) and totaled 67 receptions for 840 yards and 11

### **PERSONAL:**

Attended Hillsboro (Nashville, TN) High School where he earned first-team All-State honors and was named team's offensive MVP after logging 24 receptions for 452 yards and seven TDs as a WR and 484 yards and six TDs on 63 carries as a RB ... selected to the East vs. West Tennessee All-Star Classic following his senior season ... also lettered in track and field, helping Hillsboro to the Tennessee Secondary School Athletic Association title in the 4x100-meter and 4x200-meter relay events in his senior year ... is the oldest of 12 siblings ... earned his undergraduate degree in Communications from Mississippi State in 2020.

# CHRIS PIERCE JR.

49 | TIGHT END | 6-3 | <u>230</u>

**COLLEGE:** Vanderbilt

**HOMETOWN:** Smithfield, VA

**DOB:** November 2, 1998

**HOW ACQUIRED: UDFA-22** 



ROOKIE





### **COLLEGE:**

Appeared in 55 games (37 starts) in five seasons (2017-21) as a wide receiver at Vanderbilt and finished with 109 receptions for 1,398 yards (12.8 yard avg.) and nine TDs ... had three 100-yard receiving performances ... over his final two seasons (2020-21), registered 82 receptions for 1,025 yards and seven TDs ... as a fifth-year senior in 2021, started all 12 games and set a career high with 57 receptions for 654 yards and two TDs ... recorded two 100-yard receiving performances (103 vs. Connecticut and 113 at Mississippi) ... as a senior in 2020, started eight of nine games played and finished with 25 receptions for 371 yards and a team-high five TDs ... led the team with 30 total points, scoring a TD in four consecutive games ... appeared in all 12 games as a junior in 2019, totaling 14 receptions for 244 yards, including a career-long 75-yard TD @ Purdue ... started eight of

13 games played as a sophomore in 2018, catching 13 passes for 128 yards and a TD ... one of six true freshman to see action in 2017, playing six games and recording four tackles on special teams.

### **PERSONAL:**

Prepped at Smithfield (VA) High School where he was a four-year starter and two-time team captain in football ... earned all-region honors and was named the team's Offensive MVP as a senior in 2016 after totaling 43 receptions for 709 yards and 11 TDs ... named all-region as a junior in 2015 after catching 45 passes for 776 yards and 13 TDs ... also lettered in basketball, twice earning all-region honors ... one of his favorite hobbies is boxing ... majored in Sociology.

### MATT PRATER

5 | KICKER | 5-10 | 201

**COLLEGE:** Central Florida

**HOW ACQUIRED: UFA-21 (Det)** 

**YEARS NFL/CARDINALS: 16/2** 

**HOMETOWN:** Estero, FL

**DOB:** August 10, 1984





### PRO BOWL SELECTION: 2013, 2016

### **NOTECARDS**

- Two-time Pro Bowl selection (2013; 2016) joined the Cardinals in 2021 after 14 seasons with the Lions (2014-20), Broncos (2007-13) and Falcons (2007).
- Made 321-of-386 FG attempts (83.2%) and 491-of-503 PATs (97.6%) in his first 203 career games after entering the league as an undrafted rookie free agent with Detroit in 2006.
- Ranks third among active NFL players with 1,591 career points, trailing only kickers Robbie Gould (1,830) and Mason Crosby (1,806). Became just the 24th player in NFL history and just the third active player to reach 1,500+ career points.
- Holds NFL records for most career FGs of 50+ yards (66), consecutive made FGs of 50+ yards (14) and consecutive FGs conversions of 55+ yards (seven). Previously held the league record for the longest FG made (64 yards).
   Has made 66-of-89 FG attempts from 50+ yards and his 74.2% success rate is the second-highest in NFL history trailing only
- Has made 66-of-89 FG attempts from 50+ yards and his 74.2% success rate is the second-highest in NFL history trailing only Stephen Gostkowski (74.4%). His six career FGs of 59+ yards are the most in NFL history as are his eight seasons with at least five made FGs of 50+ yards.
- Holds the franchise record for longest FG with Arizona (62 yards), Denver (64) and Detroit (59, twice). Also holds the Arizona franchise single-season record with seven FGs of 50+ yards.
- Has connected on all 16 game-winning FG attempts with two minutes or less remaining in the fourth quarter and OT (11-of-11 in regulation and 5-of-5 in OT). Most recent game-winner came with Detroit when he connected on a 59-yarder as time expired to give the Lions a 30-27 victory vs. Washington in Week 10 of the 2020 season.
- Named Special Teams Player of the Month four times and Special Teams Player of the Week 14 times, trailing only Adam Vinatieri (19) for the most "Special Teams Player of the Week" awards in NFL history by a kicker. Named NFC Special Teams Player of the Week twice in 2020 (Weeks 3 and 10) and twice in 2021 (Weeks 6 and 17).
- Spent three seasons (2011-13) in Denver with Cardinals Assistant Head Coach/Special Teams Coordinator Jeff Rodgers and five seasons (2014-18) in Detroit with Cardinals Assistant Special Teams coach Devin Fitzsimmons.

### **PLAYERS**

### PRO CAREER:

Originally signed with Detroit as an undrafted rookie free agent 5/4/06. Released on 8/28/06 and signed to a future contact with the Dolphins on 1/4/07. Released on 8/27/07 and signed with Atlanta on 8/30/07. Released on 9/18/07 and signed to Miami's practice squad on 11/14/07. Signed to the Broncos active roster from the Dolphins practice squad on 12/19/07. Resigned with Denver as an exclusive rights free agent on 3/9/10. Received the Broncos franchise tag on 5/5/12 and signed the one-year franchise tag on 7/2/12. Released 10/3/14 and signed with the Lions on 10/7/14. Re-signed with the Lions on 3/6/15. Agreed to terms with the Cardinals on a two-year contract on 3/17/21.

**2021:** In his first season with the Cardinals, kicked in all 17 contests and connected on 30-of-37 (81.1%) FGs and 47-of-49 (95.9%) PATs setting the franchise record for longest FG (62 yards) and most FGs of 50+ yards in a single season (seven) ... Prater's 137 points represents the second-best single-season total in franchise history behind only Neil Rackers (140 in 2005); his 137 points also tied for fourth in the NFL ... surpassed 1,500 career points in 2021, becoming the third active player to reach the milestone ... earned NFC Special Teams Player of the Week honors twice (Weeks 6 and 17) ... converted on all five PATs and added a 34-yard FG in his Cardinals debut @ Ten (9/12) ... connected on the longest FG in franchise history with a 62yarder as time expired in the first half to take the lead vs. Min (9/19); added a 27-yard FG and hit on all four PATs ... was a perfect three-for-three on FG attempts including a 55-yard FG @ LAR (10/3); extended his NFL record of FGs from 50+ yards to 61 ... scored a season-high 13 points, converting on all four PATs and all three FGs @ Cle (10/17); became just the 24th player in NFL history (and the third active player) to reach 1,500+ career points; extended his NFL record for made 50+ yard FGs to 62 after converting on a 51-yard FG in the second quarter; earned NFC Special Team Player of the Week for his performance against the Browns ... extended his NFL record for most career FGs of 50+ yards to 63 after connecting on a 53-yard FG @ Sea (11/21) ... converted on all three FGs and both PATs vs. LAR (12/13); after converting on two FGs for 53 yards, Prater made it eight seasons with at least five made FGs of 50+ yards, extending his NFL record ... connected on all five attempts (4 FGs, 1 PAT) for season-best-tying 13 points @ Dal (1/2/22); Prater's 53-yarder shortly before halftime extended his existing NFL record of most career FGs of 50+ yards (66) and set a new franchise single-season record with seven FGs of 50+ yards in 2021; named NFC Special Teams Player of the Week for his performance against the Cowboys ... converted on his only FG attempt of 55 yards in his Cardinals playoff debut @ LAR (1/17/22).

### **COLLEGE:**

Played 46 games at Central Florida, finishing his career tied for first in school history in FGs made (50) and ranked fourth in scoring (258 points) ... converted 50-of-74 (67.6%) career FG attempts with a long of 53-yards ... made 17-of-26 (65.4) FG attempts as a senior with a long of 49-yards.

### **PERSONAL:**

Attended Estero (FL) High School where he was named second-team all-state, first-team all-Conference and All-Southwest Florida as a senior ... connected on 56-of-58 PATs and made 14 FGs while placing 84% of his kickoffs into the end zone for the Wildcats ... born in Mayfield Heights, OH ... majored in Psychology.

				PRA <sup>°</sup>	TER CA	REER	STATS				
DATE	TEAM	GP	FGM	FGA	PCT.	LG	XP	XPA	PCT.	BLK	PTS
2007	Falcons	2	1	4	25.0	45	1	1	100.0	0	4
				W	ent from <b>At</b> l	lanta to D	enver				
2007	Broncos	2	0	0	0.0	0	0	0	0.0	0	0
2007	TOTAL	4	1	4	25.0	45	1	1	100.0	0	4
2008	Broncos	16	25	34	73.5	56	39	40	97.5	0	114
2009	Broncos	16	30	35	85.7	51	32	32	100.0	0	122
2010	Broncos	12	16	18	88.9	59	28	29	96.6	0	76
2011	Broncos	16	19	25	76.0	59	30	30	100.0	1	87
2012	Broncos	16	26	32	81.3	53	55	55	100.0	0	133
2013	Broncos	16	25	26	96.2	64	75	75	100.0	0	150
2014	Lions	11	21	26	80.8	52	21	21	100.0	2	84
2015	Lions	16	22	24	91.7	59	36	39	92.3	0	102
2016	Lions	16	31	36	86.1	58	31	33	93.9	0	124
2017	Lions	16	30	35	85.7	58	40	41	97.6	0	130
2018	Lions	16	28	32	87.5	54	30	30	100.0	0	114
2019	Lions	16	26	31	83.9	56	35	36	97.2	1	113
2020	Lions	16	21	28	75.0	59	38	41	92.7	0	101
2021	Cardinals	17	30	37	81.1	62	47	49	95.9	0	137
NFL TC	OTALS	220	351	423	83.0	64	538	552	97.5	4	1,591



				PRATER	POSTS	EASO	N STAT	'S			
DATE	TEAM	GP	FGM	FGA	PCT.	LG	XP	XPA	PCT.	BLK	PTS
2011	Broncos	2	4	4	100.0	41	3	3	100.0	0	15
2012	Broncos	1	0	1	0.0	0	5	5	100.0	0	5
2013	Broncos	3	5	6	83.3	54	5	5	100.0	0	20
2014	Lions	1	2	2	100.0	39	2	2	100.0	0	8
2016	Lions	1	2	2	100.0	53	0	0	0.0	0	6
2021	Cardinals	1	1	1	100.0	55	0	0	0.0	0	3
NFL TO	OTALS	9	14	16	87.5	55	15	15	100.0	0	57

				PRAT	ER CA	REER ST	ATS				
DATE	TEAM	1-19	PCT.	20-29	PCT.	30-39	PCT.	40-49	PCT.	50+	PCT.
2007	Falcons	0-0	0.0	0-1	0.0	0-0	0.0	1-3	33.3	0-0	0.0
				We	nt from <b>Atl</b>	anta to Denv	er				
2007	Broncos	0-0	0.0	0-0	0.0	0-0	0.0	0-0	0.0	0-0	0.0
2007	TOTAL	0-0	0.0	0-1	0.0	0-0	0.0	1-3	33.3	0-0	0.0
2008	Broncos	0-0	0.0	7-8	87.5	8-9	88.9	5-11	45.5	5-6	83.3
2009	Broncos	0-0	0.0	14-14	100.0	6-8	75.0	8-10	80.0	2-3	66.7
2010	Broncos	0-0	0.0	3-3	100.0	7-7	100.0	4-5	80.0	2-3	66.7
2011	Broncos	0-0	0.0	5-6	83.3	8-8	100.0	3-7	42.9	3-4	75.0
2012	Broncos	1-1	100.0	7-7	100.0	10-11	90.9	5-9	55.6	3-4	75.0
2013	Broncos	2-2	100.0	4-4	100.0	5-5	100.0	8-8	100.0	6-7	85.7
2014	Lions	0-0	0.0	8-8	100.0	4-5	80.0	6-8	75.0	3-5	60.0
2015	Lions	0-0	0.0	3-3	100.0	8-9	88.9	6-6	100.0	5-6	83.3
2016	Lions	0-0	0.0	10-10	100.0	4-5	80.0	10-14	71.4	7-7	100.0
2017	Lions	2-2	100.0	4-4	100.0	10-10	100.0	7-8	87.5	7-11	63.6
2018	Lions	0-0	0.0	8-8	100.0	12-12	100.0	5-7	71.4	3-5	60.0
2019	Lions	0-0	0.0	11-11	100.0	2-3	66.7	6-9	66.7	7-8	87.5
2020	Lions	0-0	0.0	4-4	100.0	7-7	100.0	4-7	57.1	6-10	60.0
2021	Cardinals	0-0	0.0	11-11	100.0	9-11	81.8	3-5	60.0	7-10	70.0
NFL TO	OTALS	5-5	100.0	99-102	97.1	100-110	90.9	81-117	69.2	66-89	74.2

### SINGLE-GAME HIGHS: KICKER

Field Goals Made 5 at Green Bay Packers, Oct 14, 2019 ...2 more at 5.

5 at Green Bay Packers, Oct 14, 2019 **Field Goal Attempts** ...3 more at 5.

**Longest Field Goal Made** 64 vs. Tennessee Titans, Dec 08, 2013 Longest Field Goals Attempt 68 at Jacksonville Jaguars, Sep 26, 2021

**PATs Made** 7 vs. Philadelphia Eagles, Sep 29, 2013 ...2 more at 7.

**PAT Attempts** 7 vs. Philadelphia Eagles, Sep 29, 2013

...2 more at 7.

16 at Green Bay Packers, Oct 14, 2019 **Points** 

...1 more at 16.

2 at Baltimore Ravens, Dec 16, 2012 **Special Teams Tackles** Kickoff Average 71.0 at Oakland Raiders, Sep 27, 2009

...1 more at 71.0.

Extra Point Attempt Percentage 100.0 at Tennessee Titans, Sep 12, 2021

...18 more at 100.0.

Field Goal Percentage 100.0 at Dallas Cowboys, Jan 02, 2022

...12 more at 100.0.

### SINGLE-GAME HIGHS - POSTSEASON: KICKER

Field Goals Made 4 vs. New England Patriots, Jan 19, 2014 **Field Goal Attempts** 4 vs. New England Patriots, Jan 19, 2014 Longest Field Goal Made 55 at Los Angeles Rams, Jan 17, 2022 Longest Field Goals Attempt 52 vs. Baltimore Ravens, Jan 12, 2013 **PATs Made** 5 vs. Baltimore Ravens, Jan 12, 2013

**PAT Attempts Points** Kickoff Average 5 vs. Baltimore Ravens, Jan 12, 2013 14 vs. New England Patriots, Jan 19, 2014 65.0 vs. New England Patriots, Jan 19, 2014

...2 more at 65.0.

Extra Point Attempt Percentage 100.0 vs. Baltimore Ravens, Jan 12, 2013 Field Goal Percentage 100.0 vs. New England Patriots, Jan 19, 2014

# JUSTIN PUGH 67 | OFFENSIVE LINEMAN | 6-5 | 311

**COLLEGE:** Syracuse

**HOW ACQUIRED:** UFA-18 (NYG)

**YEARS NFL/CARDINALS: 10/5** 

**HOMETOWN:** Holland, PA

**DOB:** August 15, 1990



### **NOTECARDS**

- The New York Giants first round pick (19th overall) in the 2013 NFL Draft out of Syracuse, spent five seasons (2013-17) with the Giants before signing a five-year contract with the Cardinals as an unrestricted free agent on 3/17/18.
- Started 114 of 115 games played during his first nine NFL seasons at left guard (68), right tackle (38), right guard (7) and left tackle (1) for the Giants and Cardinals.
- Has started 51-of-52 games played in four seasons (2018-21) with the Cardinals. Those 51 starts have come at LG (42), RG (7) and RT (2)
- Started 13 games at LG in 2021 for an offense that ranked in the NFL's top 10 for passing yards (4,619), rushing yards (2,076) and rushing TDs (23) and helped Arizona gain the second-most total net yards (6,352) and score the second-most points (449) in franchise history.
- Started 15 games at LG in 2020 for the NFL's sixth-ranked offense and seventh-ranked rushing attack, helping Arizona gain the third-most total net yards (6,153) and score the fifth-most points (410) in franchise history.
- Started all 16 games (14 at LG; 2 at RT) in 2019 for the NFL's 10th-ranked rushing offense (1,990 yards) that averaged a single-season franchise-record 5.03 yards per carry (second in the NFL).

### PRO CAREER:

Originally drafted by the New York Giants in the first round (19th overall) of the 2013 NFL Draft, Pugh signed a five-year contract with the Cardinals as an unrestricted free agent on 3/17/18. Started 114 of 115 games played during his first nine NFL seasons at left guard (68), right tackle (38), right guard (7) and left tackle (1) for the Giants (2013-17) and Cardinals (2018-21).

**2021:** Started 13 games at LG for an offense that ranked in the NFL's top 10 for passing yards (4,619), rushing yards (2,076) and rushing TDs (23) and helped Arizona gain the second-most total net yards (6,352) and score the second-most points (449) in franchise history ... helped lead the way as RB James Conner earned Pro Bowl honors after posting 18 total TDs, including 15 rushing TDs ... started at LG for an offensive line that protected Kyler Murray who threw for a career-high four passing TDs @ Ten (9/12) ... part of an offense that put up 400+ yards and 30+ points in the second straight game vs. Min (9/19) vs. Min (9/19) ... started for the only offense in the NFL to score 30+ points in each of the first three games of the season @ Jax (9/26); left the game (back) in the second half ... played every offensive snap for a unit that protected Murray who completed 20-of-30 pass attempts (66.7%) for 229 yards, a career-high-tying four TDs, no INTs and a 129.0 passer rating (third highest in his career) @ Cle (10/17) ... started at LG for an offense that put up 400+ yards and 30+ points for an NFL-best fifth time through Week 9 @ SF (11/7) ... inactive (calf) vs. Car (11/14), @ Sea (11/21) and @ Chi (12/5) ... started at LG and played every snap for an offense that led the Cardinals to a franchise single-season record eighth road win in 2021 @ Dal (1/2/22) ... played every offensive snap in his Cardinals playoff debut @ LAR (1/17/22).

#### COLLEGE:

After redshirting in 2009, started all 34 games in which he played at left tackle over his final three seasons ... blocked for a 1,000-yard rusher in each of his three seasons as a starter ...

credited with 40 TD-resulting blocks and 288 knockdowns during his career ... as a junior in 2012, missed the first four games while recovering from offseason left shoulder surgery, but became Syracuse's first offensive lineman to earn All-American honors (third-team by The NFL Draft Report) since center John Flannery in 1990 ... also named All-Big East Conference for the third consecutive year, including the second time as a first-team choice ... started the final nine games at LT as a junior, recording 13 TD-resulting blocks for a running attack that scored 21 times and averaged 187.0 yards per game ... registered 102 knockdowns, marking the first time an Orange lineman recorded back-to-back seasons of 100+ knockdowns ... helped the team set school single-season records for completions (295), TD passes (26), passing yards (3,757) and total offense (6,188 yards) which led the Big East and was tied for 17th in the FBS with an average of 476.0 yards per game ... protected fellow Giants draft choice Ryan Nassib, who threw for 3,749 yards and 26 TDs ... as a sophomore in 2011, started all 12 games at LT and earned All-Big East first-team honors ... started all 13 games at LT as a redshirt freshman in 2010 and was named second-team All-Big East.

### **PERSONAL:**

Starred at Council Rock South (Holland, PA) High School where he earned the Maxwell Award as a senior, an award presented to the Top 50 high school scholar-athletes in the tri-state area (Pennsylvania, New Jersey and Delaware) ... added all-area and all-suburban league first-team honors as a junior and senior in addition to being named second-team all-area and All-State as a defensive lineman by the Pennsylvania Football News during the 2008 season ... earlier in his prep career, he was a second-team all-area choice as a sophomore tackle ... as a senior was named his team's MVP and Defensive Player of the Year while serving as team captain in 2008 ... selected to play for Pennsylvania in the 2009 Big 33 All-Star Classic ... graduated in December of 2012 with a degree in Finance from the Martin J. Whitman School of Management.



### CARDINALS IN THE COMMUNITY

Since entering the league with the Giants in the first round of the 2013 NFL Draft, offensive lineman Justin Pugh has used his platform to become a positive influence in the community and he has stayed busy in the Arizona community since coming to town in 2018.

In 2020, Pugh was named the Cardinals USAA Salute to Service nominee. The award is given to a player who provides year-round effort to honor, empower and connect with the nation's service members, veterans and their families. As the brother of an active duty United State Air Force service member, supporting the military and first responders has always been close to Pugh's heart. Pugh partnered with Merging Vets and Players, a program designed to address the challenge of transitioning from the battlefield to home by creating an environment where veterans and athletes can share their strength and experience.

Pugh not only donated to the organization but honored them by wearing MVP themed shoes as a part of the NFL's "My Cause, My Cleats" campaign for the fourth consecutive season in 2020. His involvement with the military continued when he joined Cardinals teammates to visit Luke Air Force base as part of the NFL's Salute to Service month in November of 2018. The group from the Cardinals got an up-close look at F-35s and F-16s from the 61st Fight Squadron and visited various personnel stationed on the base.

In the middle of the COVID-19 pandemic in 2020, Pugh served as an ambassador for an initiative involving State Farm and the Arizona Cardinals donating one million meals spread among five local food banks in the Valley:

- Mary's Food Bank
- Vincent DePaul
- United Food Bank
- Phoenix Rescue Mission
- Midwest Food Bank

In 2019, Pugh hosted his second annual holiday party for 100 local youth for a private, advance screening of Spies in Disguise. The group of kids came from Heart for the City AZ, a Phoenix-based nonprofit that works with underprivileged youth to provide wholistic academic, physical, mental and professional programming. In addition to the screening, Pugh provided concessions and surprised the kids with holiday gifts.

During the 2017 NFL Draft, Pugh visited Joint Base McGuire-Dix-Lakehurst in New Jersey to thank members of the military for their service, host a youth football event for their kids and announce the Giants fifth-round pick on television with his brother Michael, who was stationed at the base.

Pugh has also participated in a Pro vs. GI Joe event where players competed in video games against military veterans through the Wounded Warrior Project which works to provide services and programs for wounded service members. On the 15th anniversary of 9/11, Pugh honored first responders by joining firefighters from Engine 34 Ladder 21 for a BBQ dinner at their firehouse in Hell's Kitchen.

Beyond the causes, campaigns and charitable organizations with which Pugh is associated, he hasn't missed the opportunity to impact lives through simple kindness.

While living in Jersey City, he befriended his elderly neighbor, Bill, who had lost his wife, suffered a back injury and fallen behind on his rent. The two developed a special bond, and Pugh's financial assistance prevented Bill from being evicted from his home of more than 30 years. Despite moving to Arizona, Pugh continues to speak with Bill and his son.

Since 2015 he has hosted the annual Pugh Crew Summer Kickoff, a free football camp in his hometown of Bucks County, PA. The camp allows 250 local boys and girls the opportunity to receive instruction from Pugh, other NFL and college players and professional coaches while also developing teambuilding skills, learning how to set goals and building confidence.

During his time in New York, Pugh served as the national spokesperson for Shriners Hospitals for Children and their Game Day for LOVE campaign which supports the life-saving and life-changing care to kids in need of specialized medical care. As part of the campaign, Pugh hosted a viewing party, featuring a raffle and silent auction, in New York City when his alma mater, Syracuse, took on Clemson in 2014. In Week 17 the 2014 season, Pugh hosted three Shriners patients at the Giants home game against the Eagles. The patients and their families were treated to a VIP tour of the stadium and received pregame field passes. Pugh also supported Shriners on the gameshow "Who Wants to be a Millionaire" during their charity week in 2015 and won \$10,000 for the organization, in addition to a \$10,000 check from Pugh directly.



**NFL TOTALS** 

	PUGH CAREER STATS									
DATE	TEAM	GP	GS							
2013	Giants	16	16							
2014	Giants	14	14							
2015	Giants	14	14							
2016	Giants	11	11							
2017	Giants	8	8							
2018	Cardinals	7	7							
2019	Cardinals	16	16							
2020	Cardinals	15	15							
2021	Cardinals	14	13							

				PUGH POSTSEASON STATS
DATE	TEAM	GP	GS	
2016	Giants	1	1	
2021	Cardinals	1	1	
NFL TO	NFL TOTALS		2	

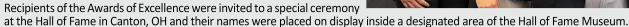
### FORMER CARDINALS HEAD ATHLETIC TRAINER HONORED BY PRO FOOTBALL HALL OF FAME

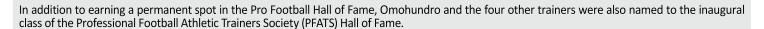
In June of 2022, former Cardinals head athletic trainer John Omohundro was honored by the Pro Football Hall of Fame in Canton, OH as a member of the inaugural "Award of Excellence" Class of 2022.

115 114

The "Award of Excellence" is part of the Hall's effort to recognize outstanding contributions from members of four groups vital to the game's success on the field and behind the scenes. The honor goes to individuals who have spent their football careers as assistant coaches, athletic trainers, equipment managers and public relations personnel.

Each of the four groups developed its own selection committee and criteria for the award. Those committees each chose five members for the inaugural Class of 2022. The other four athletic trainers joining Omohundro in the inaugural Award of Excellence class were George Anderson (Raiders), Otho Davis (Eagles), Jerry Rhea (Falcons) and Frank Zamberletti (Vikings). The five combined had over 150 years as professional athletic trainers in the NFL.





Prior to his retirement in the Spring of 2009, Omohundro spent 42 years with the Cardinals organization, including the last 37 years as the team's head athletic trainer. Including preseason, regular season and postseason, Omohundro worked 838 games over the course of his Cardinals' employment with his final contest being Super Bowl XLIII in February of 2009.

He joined the Cardinals in 1967 after spending six years in the U.S. Army Reserve as a senior medical specialist. A graduate of the University of Wyoming, Omohundro is a member of the Missouri Sports Hall of Fame.

Omohundro was honored with the Fain-Cain Memorial award during the 2008 offseason by the NFL Teams Physician's Society, presented to someone who best reflects the virtues of a certified athletic trainer and displays the highest level of professionalism. The Cardinals' training staff was also named staff of the year in 1993 by PFATS.



### MYJAI **SANDERS**

41 LINEBACKER | 6-5 | 248


**COLLEGE:** Cincinnati

**HOMETOWN:** Jacksonville, FL

**DOB:** July 12, 1998

ROUND 3 100th Overall





### **NOTECARDS**

- Selected by Arizona with their second pick of the third round (100th overall) of the 2022 NFL Draft out of Cincinnati. He became just the sixth Bearcat player ever drafted by Arizona, and just the second defensive player.
- One of nine Bearcats players selected in the 2022 NFL Draft, making it the largest draft class in the school's history.
- A two-time first-team American Athletic Conference selection (2020-21), Sanders finished the 2021 season with 62 total pressures, which led the AAC.
- In 2020, was a semifinalist for the Bednarik Award as the best defensive player in college football. He finished that season with 31 tackles, 10.5 tackles for loss, 7.0 sacks and five passes defensed in just 10 games.

### **COLLEGE:**

Played four seasons (2018-21) at Cincinnati where he appeared in 48 games and totaled 119 tackles, 24.5 tackles for loss, 13.5 sacks, 12 passes defensed, a forced fumble and a fumble recovery ... his four seasons with the Bearcats represented the most successful four-year span in school history, as the team posted a 44-7 record ... two-time first-team All-AAC selection.

**2021:** Earned first-team All-AAC honors for the second-straight season, totaling 34 tackles, 6.5 tackles for loss, 2.5 sacks and five passes defensed despite facing consistent double teams each week ... played a significant role as Cincinnati won a school record 13 games, finished the season as the country's #4 team and made its first-ever appearance in the College Football Playoff ... helped the Bearcats defense rank No. 1 nationally in pass efficiency allowed (100.47), fourth in opponent completions (53.5 percent), third in interceptions (18), fifth in TD passes allowed (10) and third in passing yards allowed (168.3).

**2020:** One of the anchors for a front seven which led the AAC in rushing, scoring, pass efficiency and total defense ... named a semifinalist for the 2020 Bednarik Award and was rated by Pro Football Focus as one of the top edge defenders in the FBS ... recorded a team-best 10.5 tackles for a loss and 7.0 sacks

on his way to first-team All-AAC honors ... also added 31 tackles and five passes defensed ... key member of a defense which ranked in the NCAA top-15 in five categories, including tied for No. 3 in both interceptions (16) and team passing efficiency defense (101.26).

**2019:** Started all 14 games at defensive end and totaled 36 tackles, 7.0 tackles for a loss and 4.0 sacks ... also ranked second on the team with eight QB hurries while adding two passes defensed, a forced fumble and fumble recovery.

**2018:** Played in 10 games as a true freshman and finished the season with seven tackles.

#### **PERSONAL:**

First name is pronounced "MY-jay" ... attended Raines (Jacksonville, FL) High School for three years before transferring to Camden County (Kingsland, GA) High School for his senior season ... as a senior at Camden in 2017, was named All-Region 1-7A first team as a defensive lineman after totaling 39 tackles, 3.0 sacks, an INT (returned for a TD) and seven QB hurries ... played three years at Raines and was tabbed as an All-Gateway Conference selection in 2016 after totaling 40 tackles, five tackles for loss and 3.0 sacks in just nine games.

# BERNHARD SEIKOVITS

80 | TIGHT END | 6-5 | 262

**COLLEGE:** No College

**HOW ACQUIRED: FA-21** 

**YEARS NFL/CARDINALS: 1/1** 

**HOMETOWN:** Vienna, Austria

**DOB:** July 24, 1997



### **PRO CAREER:**

Originally signed with Arizona as part of the NFL's International Player Pathway Program on 5/13/21. Spent his rookie season on Arizona's practice squad. Signed a future contract with ARizoan for the 2022 season on 1/19/22.

### **COLLEGE CAREER:**

Allocated to the Cardinals in May of 2021 as part of the NFL's International Player Pathway Program ... currently serves as a captain for the Austrian men's national team ... also played for his hometown club, the Dacia Vienna Vikings, where in 2020 he put up 262 yards and four TDs as a TE in the team's three-game playoff series ... in 2019, playing TE and WR, he was the leading receiver on a Vikings team that made it to the Austrian Championship game, collecting 864 receiving yards and eight TDs ... named the team's Offensive MVP in 2018 after leading the Vikings in receptions and receiving yards in just his second

season as a WR ... in 2017, led the team to the 2017 Austrian Bowl title and was named the AFL Rookie of the Year ... had four receptions for 133 yards and three TDs in the '17 title game, while also kicking a FG and five PATs; totaled 26 of the Vikings' 45 points in the win ... previously won two European Championships as a quarterback for the U19 national team ... selected for the Austrian U-19 national team at the age of 16.

### **PERSONAL:**

Name pronounced "BURN-hard / SIKE-oh-vitts" ... was one of 11 players selected for the NFL's International Player Pathway Program in 2020, but was not among the final four to be allocated to a team ... picked up the sport of football at the age of nine at the advice of a friend and began playing for the Vienna Vikings Youth Football League when he was 10 years old ... prior to joining the Cardinals, spent months training at the IMG Sports Academy in Bradenton, FL; marked his first and only visit to the United States prior to coming to Arizona.

### CARDINALS HONOR 2021 ARIZONA HIGH SCHOOL AWARD WINNERS

In December of 2021, the Cardinals announced the following awards from the team recognizing the 2021 season of Arizona high school football:

Quarterback **Angel Flores** from Casa Grande High School was named the "Cardinals High School Player of the Year." Flores led the Cougars to the 4A State Championship and finished the year completing 149-of-195 passes for 2,671 yards and 26 touchdowns. He also ran for 1,292 yards and 19 touchdowns this season.

Quarterback **Nicco Marchiol** from Hamilton High School was named the "Cardinals Offensive High School Player of the Year." Marchiol finished the year completing 203-of-273 passes for 2,690 yards and 37 touchdowns.

Defensive end **Russell Davis II** from Hamilton High School was named the "Cardinals High School Defensive Player of the Year." Davis II finished the year with 87 tackles (48 solo), 17.5 sacks (third in the state), 28.5 tackles for loss and two interceptions. His dad, Russell Davis, played six years with the Cardinals (2000-05) and appeared in 79 games.

Kicker/Punter **Grady Gross** from Horizon High School was named the "Cardinals High School Special Teams Player of the Year." Gross averaged 45.7 yards on 40 punts, including 15 inside the 20-yard line. He averaged 69.7 yards on 99 kickoffs and totaled 104 points on the year.

Head Coach **Jake Barro** from Casa Grande High School was named "Cardinals High School Coach of the Year." Barro led Casa Grande to its first ever 4A State Championship and finished with a perfect 14-0 record this season.

Each player winner received a customized jersey and glass trophy while Head Coach Jake Barro was honored with \$2,000 to support his football program and a trophy to commemorate the award.

The awards were selected by a local sports panel consisting of Cardinals defensive lineman Corey Peters, 12 News sports anchor Cameron Cox, former high school football coach Kelly Epley, former 12 News sports anchor Bruce Cooper, high school broadcaster Michael Carotenuto, and Arizona Republic/azcentral.com high school writer Richard Obert.

A list of all the Cardinals High School Coach and Player of the Week winners from this season is below:

### 2021 Coach of the Week Winners

Week 1: Andy Litten, Horizon HS Week 2: Eric Lauer, Mountain Pointe HS Week 3: Mike Zdebski, Hamilton HS Week 4: Brent Barnes, Chaparral HS Week 5: Jeremy Hathcock, Blue Ridge HS Week 6: Jessica Slaughter, Gila Ridge HS Week 7: Phillip Steward, Marana HS

Week 8: Chris McDonald, Basha HS Week 9: Mike Peterson, Red Mountain HS

Week 10: Nate Gill, Sierra Linda HS

### 2021 Player of the Week Winners

Week 1: QB E.J. Warner, Brophy College Prep Week 2: RB R.J. Keeton, Casa Grande HS Week 3: WR/FS Tad Lynch, Coolidge HS

Week 4: QB/K Jordan Legg, Dobson HS Week 5: QB Gage Baker, Paradise Honors HS Week 6: QB Richard Stallworth, Yuma Catholic HS

Week 7: QB Adryan Lara, Desert Edge HS Week 8: WR Javen Jacobs, Saguaro HS Week 9: QB Mack Molander, Eastmark HS

Week 10: RB Elijio Ledesma, Gilbert Christian HS

# ISAIAH SIMMONS

9 LINEBACKER | 6-4 | 238

**COLLEGE:** Clemson

**HOW ACQUIRED: D1-20** 

**YEARS NFL/CARDINALS: 3/3** 

**HOMETOWN:** Olathe, KS

**DOB:** July 26, 1998



#### **NOTECARDS**

- Selected by the Cardinals in the first round (8th overall) of the 2020 NFL Draft out of Clemson and has appeared in all 33 games (24 starts) in his first two seasons. Has totaled 159 tackles, eight tackles for loss, 3.5 sacks, seven QB hits, two INTs, nine passes defensed, five forced fumbles and a fumble recovery in his career.
- Started all 17 games in 2021 and finished the year with 102 tackles, four tackles for loss, 1.5 sacks, four QB hits, four forced fumbles, an INT and seven passes defensed.
- Was one of only two NFL players (LB Darius Leonard) to record 100+ tackles, 4+ forced fumbles and 7+ passes defensed in 2021 and became the first Cardinals player since 1988 to have 100+ tackles and 4+ forced fumbles in a season.
- Earned PFWA All-Rookie team honors with 47 tackles, four tackles for loss, 2.0 sacks, an INT, two passes defensed, one forced fumble and one fumble recovery in 16 games (seven starts) in 2020.
- In 2019, in just his second season as a linebacker at Clémson after switching from safety, earned unanimous first-team All-American honors and was named the Butkus Award winner as the nation's top linebacker.
- At the 2020 NFL Combine, ran a 4.39 40-yard dash, tied for the seventh-best time among all prospects at any position.

#### **PRO CAREER:**

Selected by the Cardinals in the first round (8th overall) of the 2020 NFL Draft, Simmons has played 33 games (24 starts) in two seasons, earning PFWA All-Rookie team recognition in 2020.

2021: Started all 17 games and recorded 102 tackles (68 solo), 1.5 sacks, four tackles for loss, four QB hits, one INT, seven passes defensed and four forced fumbles on defense while adding four tackles (three solo) on special teams coverage ... was one of only two NFL players to record 100+ tackles, 4+ forced fumbles and 7+ passes defensed in 2021 ... started the season opener and totaled a team-high nine tackles (seven solo), two passes defensed and an INT @ Ten (9/12); forced a punt in the first quarter on a solo tackle which led to a Cardinals TD on the ensuing drive ... tied for a team high with eight tackles (six solo) while adding a forced fumble vs. Min (9/19); has led or tied for the team high in tackles each of the first two games ... tallied six tackles (two solo) and a forced fumble for a defense that recorded four turnovers @ Jax (9/26) ... registered seven tackles (four solo) for a defense that has allowed 20 or fewer points in its third game (an NFL-high through Week 4) @ LAR (10/3) ... tallied three tackles (two solo), 0.5 sacks, one QB hit and one pass defensed vs. SF (10/10); Simmons combined with Tanner Vallejo to stop 49ers QB Trey Lance on a second quarter goal line stand to force a San Francisco turnover on downs ... played every snap and recorded six tackles (five solo) and one tackle for loss for a defensive unit that held the NFL's #1 ranked rushing attack (187.6 ypg) to just 73 yards and no TDs on 19 carries (3.8 avq.) @ Cle (10/17); Simmons also added a tackle on special teams ... led the team with seven tackles (four solo) and added one tackle for loss for a defense that held the Texans to just 42 rushing yards and shut them out in the second half vs. Hou (10/24) ... played every snap and recorded six tackles (all solo) and one forced fumble for a defense that held the NFL's 10th-ranked rushing offense to just 39 yards on 11 carries @ SF (11/7); his forced fumble led to a Cardinals score on the ensuing offensive possession ... played every snap and registered six tackles (two solo), 1.0 sack, one tackle for loss and one QB hit for a defense that held the Seahawks to just 13 points and has allowed 20 or fewer points an NFL-leading eight games through Week 11 @ Sea (11/21); his sack forced a Seattle punt and led to the first Cardinals TD on the ensuing offensive possession ... tallied four tackles (two solo), one QB hit and one pass defensed for a defense whose +112 point differential on the road leads the NFL this season through Week 13 @ Chi (12/5); also added a solo tackle on special teams ... recorded six solo tackles and one pass defensed @ Det (12/19) ... led the team with nine tackles (seven solo) and one forced fumble for a defense that held the Cowboys rushing attack to just 45 total yards from scrimmage @ Dal (1/2/22); Simmons also added a solo tackle on special teams coverage ... registered two tackles (one solo) in his playoff debut @ LAR (1/17/22).

#### **COLLEGE:**

In three seasons at Clemson (2017-19), appeared in 44 games and totaled 241 tackles, 28 tackles for loss, 10.0 sacks, four INTs (one returned for a TD), 22 passes defensed, five forced fumbles and a fumble recovery ... in his two seasons at LB (2018-19), started 29 of 30 games played and totaled 196 tackles, 25 tackles for loss, 9.0 sacks, four INTs (one returned for a TD), 16 passes defensed, four forced fumbles and a fumble recovery ... as a junior in 2019, in just his second season playing the position, was honored with the Butkus Award as the nation's top linebacker, becoming the first Clemson player ever to win the award ... became just the sixth unanimous All-American in school history, joining Terry Kinard (1982), Gaines Adams (2006), C.J. Spiller (2009), Da'Quan Bowers (2010) and Christian Wilkins (2018) ... ACC Defensive Player of the Year and first-team All-ACC selection ... finalist for the Nagurski Trophy, the Bednarik Award and the Lott IMPACT Trophy ... posted a teamhigh 107 tackles, 16.0 for loss, 8.0 sacks, 10 passes defensed, three INTs (returned for 42 yards), a forced fumble and a fumble recovery in 818 snaps over 15 games (all starts) ... finished the year as the first FBS player since Khalil Mack in 2013 to record at least 100 tackles, 16 tackles for loss, eight sacks and multiple INTs in a season ... voted as a permanent team captain ... led Clemson with 11 tackles and a career-high 3.5 tackles for loss including 2.0 sacks at Syracuse, earning ACC Linebacker of the Week, Lott IMPACT Trophy Player of the Week and Walter Camp Defensive Player of the Week, and sharing team Defensive Player of the Week honors ... credited with nine tackles and an INT vs. No. 22 Virginia in the ACC Championship Game, sharing team

Defensive Player of the Game honors ... played at State Farm Stadium and posted four tackles and an INT vs. No. 2 Ohio State in the Fiesta Bowl ... had 10 tackles (two for loss), three pass breakups and a sack vs. No. 1 LSU in the National Championship Game ... started 14-of-15 games played in his first year at LB in 2018 after switching from safety ... posted a team-high 97 tackles, 9.5 for loss, six passes defensed, a career-high three forced fumbles, a sack and his first career INT (which he returned for a TD) ... also had a team-high 11 special teams tackles prior to bowl season ... appeared in 14 games and had 45 tackles, three tackles for loss, a sack, six passes defensed and a forced fumble in 2017 ... redshirted as a freshman ... participated in the long jump with the Clemson track & field team in the spring.

Attended Olathe (KS) North High School where he earned first-

team All-State honors on both sides of the ball (DB and WR) as a senior in 2015, despite it being just his first year playing offense ... totaled 92 tackles on defense and had 29 receptions for 994 yards and 13 TDs, an average of 34.3 yards per reception ... added 23 carries for 148 yards and two TDs ... also had a 98-yard kickoff return TD on his only return of the year and a fumble return for a score ... also an outstanding track performer, he was state champion in the long jump in 2014 and 2015 with a career best of 23-8 ... brother, Victor Jr., played DB and LB at Kansas from 2011-14 and earned a minicamp invite from the Seahawks after graduating; father, Victor Sr., was also a collegiate track athlete ... teamed up with the Cardinals and Bose to donate 60,000 meals to the Harvest Compassion Center for its facilities in Phoenix, Maryvale and Chandler during the COVID-19 pandemic ... earned a Sports Communications degree in December, 2019.

						S	IMI	10M	٧S	CAF	REE	R S	TAT	ſS											
							TAC	KLES				IN	ITERC	EPT	ONS		ı	FUN	IBLE:	S			ST		
DATE	TEAM	GP	GS	TK	S	Α	TFL	YDS	SK	YDS	QBH	NO	YDS	LG	TD	PD	FF	FR	TD	YDS	TK	S	A	FF	FR
2020	Cardinals	16	7	46	37	9	4	20	2.0	15.0	3	1	12	12	0	2	1	1	0	0	8	6	2	0	0
2021	Cardinals	17	17	102	68	34	4	11	1.5	6.0	4	1	0	0	0	7	4	0	0	0	4	3	1	0	0
NFL TO	OTALS	33	24	148	105	43	8	31	3.5	21.0	7	2	12	12	0	9	5	1	0	0	12	9	3	0	0

						SI	IMM	10N	IS F	POS	TSE	ASC	NC:	ST,	ATS	5									
							T	ACKLE	S			IN	NTERC	EPTI	ONS			FUM	BLES	6			ST		
DATE	TEAM	GP	GS	TK	S	Α	TFL	YDS	SK	YDS	QBH	NO	YDS	LG	TD	PD	FF	FR	TD	YDS	TK	S	Α	FF	FR
2021	Cardinals	1	0	2	1	1	0	0	0.0	0.0	0	0	0	0	0	0	0	0	0	0	0	0	0	0	0
NFL TO	TALS	1	0	2	1	1	0	0	0.0	0.0	0	0	0	0	0	0	0	0	0	0	0	0	0	0	0

#### SINGLE-GAME HIGHS: DEFENSIVE

**Fumble Recoveries** 

**Tackles For Loss** 

Interceptions

Total Tackles	10 at Seattle Seahawks, Nov 19, 2020
Solo Tackles	9 at Seattle Seahawks, Nov 19, 2020
Sacks	1.0 at Seattle Seahawks, Nov 21, 2021

...2 more at 1.0.

**Passes Defensed** 2 at Tennessee Titans, Sep 12, 2021 **Forced Fumbles** 1 at Dallas Cowboys, Jan 02, 2022 ...4 more at 1.

**Special Teams Tackles** 

2 at Seattle Seahawks, Nov 19, 2020 1 at Tennessee Titans, Sep 12, 2021 ...1 more at 1. Interception Long Return 12 vs. Seattle Seahawks, Oct 25, 2020

1 vs. San Francisco 49ers, Dec 26, 2020

1 at Dallas Cowboys, Jan 02, 2022 ...11 more at 1.

#### SINGLE-GAME HIGHS - POSTSEASON: DEFENSIVE

**Total Tackles** 2 at Los Angeles Rams, Jan 17, 2022 1 at Los Angeles Rams, Jan 17, 2022 Solo Tackles

# LECITUS **SMITH**54 | OFFENSIVE LINEMAN | 6-3 | 314

**COLLEGE:** Virginia Tech

**HOMETOWN:** Fitzgerald, GA

**DOB:** July 13, 1998

ROUND 6 215th Overall





#### **NOTECARDS**

- Selected by the Cardinals with their second pick in the sixth round (215th overall) of the 2022 NFL Draft out of Virginia Tech.
- A highly-recruited tight end coming out of high school, Smith switched to the offensive line and went on to appear in 45 games at quard and left tackle.
- Is passionate about cooking and started a cooking show on YouTube with his girlfriend, Heaven.

#### COLLEGE:

A high school tight end, made the transition to O-line at Virginia Tech ... following a redshirt season in 2017, played in 45 games (38 starts) over the next four seasons (2018-21) ... made 37 starts at LG and one at LT ... started his final 37 games played ... two-time All-ACC selection (2019-20).

**2021:** Started every game for the third consecutive season, running his streak to 37 consecutive starts to finish his college career ... made 11 starts, including 10 at LG and his first-ever start at LT.

**2020:** Started all 11 games LG and earned Honorable Mention All-ACC honors ... served as a key cog in an offensive front that helped the Hokies lead the ACC in rushing (240.1 ypg) and cleared the way for 27 rushing TDs ... the team's 5.58 yards per carry rushing average set a school single-season record ... part of an O-line that helped spring RB Khalil Herbert for 1,182 rushing yards ... key member of the PFF College National Team of the Week after the Hokies piled up 495 yards of total offense, 260 rushing yards and four rushing scores @ UNC (10/10).

**2019:** In his first full season as a starter, started all 12 games played at LG ... helped Tech average 185.2 rushing yards per game and compile 16 TDs while averaging 4.5 yards per rush attempt ... VT finished the year with 4,701 total yards, averaging 361.6 yards per contest ... helped RB Raheem Blackshear (782) and QB Braxton Burmeister (719) both rush for over 700 yards on the season.

**2018:** Played in 11 games with four starts ... saw his first extended playing time at LG vs. Notre Dame (10/6) before registering his first career start at LG the following week @ North Carolina (10/13).

#### **PERSONAL:**

First name pronounced "luh-SEET-us" ... before he was a 300-pound college offensive lineman was a highly-recruited tight end coming out of Fitzgerald (GA) High School where he was a three-time GHSA all-region pick who earned first-team All-State honors from the Atlanta Journal-Constitution in 2015 ... earned a degree in Consumer Studies in 2021.

#### ARIZONA AND DAYLIGHT SAVING TIME

Every year people across the country turn their clocks ahead in the spring and back in the fall, except in Arizona.

Although Arizona stays on standard time throughout the year, never changing its clock forward or back, the time change, or lack thereof, does affect the Cardinals local kickoff times during the season.

In 2022, daylight saving time was observed on the second Sunday in March (March 13) and ends on the first Sunday in November (November 6). When daylight saving time is in effect, Arizona is three hours behind the east coast, making a 4:00 p.m. kickoff in New York a 1:00 p.m. kickoff in Arizona. However, when daylight saving time ends, Arizona is only two hours behind the east coast, making a 4:00 p.m. kickoff in New York a 2:00 p.m. kickoff in Arizona.



In 1967, the Uniform Time Act was instituted, putting the entire country on daylight saving time. After one year, states could opt out, and Arizona went back to standard time and stayed there. Residents and lawmakers of Arizona knew there was an abundance of sunshine and did not see the need to move their clocks ahead in order to save any. The only other state that does not observe Daylight Saving Time is Hawaii.

In May of 2022, the U.S. Senate passed legislation to make daylight savings permanent starting in 2023, ending the twice-annual changing of clocks. The measure needs to be passed through Congress and be signed into law by the President in order for it to take effect.

# CAMERON THOMAS

97 | LINEBACKER | 6-4 | <u>267</u>

**COLLEGE:** San Diego State

**HOMETOWN:** Carlsbad, CA

**DOB:** July 1, 2000

**ROUND 3** 87th Overall





#### **NOTECARDS**

- Selected by Arizona with their first pick of the third round (87th overall) of the 2022 NFL Draft out of San Diego State. He became the first Aztec player drafted in the first three rounds by the Cardinals since the team selected TE Rob Awalt in the third round (62nd overall) in 1987.
- As a junior in 2021, was named a semifinalist for the Bednarik Award after starting all 14 games and totaling 71 tackles, 20.5 tackles for loss, 11.5 sacks and 21 QB hurries. His 20.5 tackles for loss tied the Mountain West Conference single-season record and his 11.5 sacks led the league.
- According to ProFootballFocus.com, in 2021 Thomas led all FBS edge defenders with 77 total pressures.
- Johnson and his brother, Zachary, both starred at San Diego State and were both selected in the 2022 NFL Draft. Zachary was taken by Chicago in the sixth round (186th overall).

#### **COLLEGE:**

In three seasons (2019-21), Thomas was a three-time first-team All-Mountain West Conference selection and All-American honoree who played 36 games (34) starts and totaled 155 tackles, 21.0 sacks, 39.0 tackles for loss, three passes defensed and a forced fumble ... joined Kabeer Gbaja-Biamila (1997-99) as the only Aztec defensive linemen in their Division I era (since 1969) to be named first-team all-conference three times ... finished his Aztec career ranked third in program history in sacks (21.0) and 10th in tackles for loss (39.0) ... in his final 17 games (three in 2020 and 14 in 2021), totaled 98 tackles (48 solo), 28.0 tackles for loss, 14 sacks and 26 QB hurries.

**2021:** Earned All-American accolades from 11 different publications, was a semifinalist for the Bednarik Award and named the Mountain West Defensive Player of the Year after starting all 14 games and totaling 71 tackles, 20.5 tackles for loss, 11.5 sacks and 21 QB hurries ... became the first Aztec player ever named a semifinalist for the Bednarik Award and the third SDSU player named MW Defensive Player of the Year (Kirk Morrison & Damontae Kazee) ... according to ProFootballFocus.com, led all FBS edge defenders with 77 total pressures, including 4+ pressures in 13-of-14 games played ... had a sack in nine consecutive games (Weeks 4-13) ... his 11.5 sacks were sixth in school single-season history, while his 20.5 tackles for loss were seventh ... led the Mountain West in sacks (11.5) and was second in tackles for loss (20.5), third in sacks per game (0.82) and fourth in tackles for loss per game (1.46) ... his 71 tackles were the fifth most in the country among defensive linemen ... named the SDSU Defensive Player of the Week four times and the Mountain West Conference Defensive Player of the Week once.

2020: Earned first-team All-Mountain West Conference

honors for the second consecutive season after starting all eight games and totaling 35 tackles, 9.5 tackles for loss, 4.0 sacks and 14 QB hurries ... ranked second in the FBS in QB pressures (37) among interior D-Linemen according to Pro Football Focus ... tied for fourth in the Mountain West in both tackle for loss yards (48) and tackles for loss (9.5), and seventh in sack yards (34) ... over his final three games, totaled 27 tackles, 7.5 tackles for loss and 2.5 sacks ... switched from DT to DE after the first four games ... had a memorable performance at Colorado (11/8) en route to making the ProFootballFocus National Team of the Week, collecting a career-high 14 tackles (11 solo), a sack, three tackles for loss and four QB hurries.

**2019:** The only freshman in the conference to earn first-team All-Mountain West Conference honors after starting 12-of-13 games at DT and totaling 49 tackles, 9.0 tackles for loss, 5.5 sacks, two passes defensed and 13 QB hurries ... along with teammate Myles Cheatum, two d-linemen landed on the all-conference first-team for the first time since 1974 ... named Defensive Lineman of the Year and the co-Outstanding Freshman (WR Jesse Matthews) at the team's postseason banquet ... named to the Pro Football Focus Mountain West Team of the Week four times ... earned second-team Freshman All-America honors from The Athletic.

**2018:** Played in one game during his redshirt season.

#### **PERSONAL:**

Attended Carlsbad (CA) High School where he recorded 88 tackles in his final two seasons to go along with five tackles for loss, 9.5 sacks, a pass defensed and a fumble recovery ... also played TE, totaling 22 receptions for 294 yards and four TDs ... majored in Social Science.



# DEIONTE THOMPSON

### 22 | SAFETY | 6-1 | 195

**COLLEGE:** Alabama

**HOW ACQUIRED: D5-19** 

**YEARS NFL/CARDINALS: 4/4** 

**HOMETOWN:** Orange, TX

**DOB:** February 11, 1997



#### **PRO CAREER:**

Selected by the Cardinals in the fifth round (139th overall) of the 2019 NFL Draft, Thompson played 41 games (six starts) during his first three seasons.

**2021:** Saw action in every game for the first time in his career making five tackles (three solo) on defense and adding three tackles (two solo) on special teams coverage ... recorded a season-best three tackles (two solo) through Week 7 vs. Hou (10/24) ... made a special teams tackle @ Sea (11/21) ... registered a tackle on defense @ Det (12/19) ... recorded a solo special teams tackle @ Dal (1/2/22) ... made three tackles (two solo) in his playoff debut @ LAR (1/17/22).

#### **COLLEGE:**

Played 43 games (17 starts) and totaled 113 tackles, 4.5 tackles for loss, three INTs, 10 passes defensed, four forced fumbles and a fumble recovery ... consensus first-team All-American and first-team All-SEC honoree with 79 tackles, 3.5 tackles for loss, six

passes defensed, two INTs, one fumble recovery and a team-high four forced fumbles in 15 games (all starts) as a junior in 2018 ... also named a semifinalist for the Bednarik Award, presented annually to the nation's top defensive player ... played all 14 games (two starts), recording 25 tackles, one tackle for loss, a pass breakup and one INT as a sophomore in 2017 ... played 14 games and matched a team high with eight tackles on kickoff coverage during his redshirt freshman campaign in 2016 ... redshirted as a true freshman.

#### **PERSONAL:**

Attended West Orange (TX) Stark High School where he developed into one of the top safety prospects in the nation ... participated in the Under Armour All-America Game and Nike's 'The Opening' ... a consensus four-star prospect, he was a two-way impact player ... had five INTs with 120 return yards and two TDs as a senior ... at receiver, caught 37 passes for 692 yards and four TDs ... honorable mention All-State as a junior ... finished his prep career with 15 INTs.

						Ţ	НС	MP	so	N C	ARE	ER	ST	AT:	S										
							TA	CKLES	5			IN	ITERC	EPTI	ONS		ı	FUM	BLES	6			ST		
DATE	TEAM	GP	GS	TK	S	Α	TFL	YDS	SK	YDS	QBH	NO	YDS	LG	TD	PD	FF	FR	TD	YDS	TK	S	Α	FF	FR
2019	Cardinals	11	2	21	15	6	0	0	0.0	0.0	1	0	0	0	0	0	0	0	0	0	0	0	0	0	0
2020	Cardinals	13	4	23	16	7	0	0	0.0	0.0	1	0	0	0	0	3	0	0	0	0	4	2	2	0	0
2021	Cardinals	17	0	5	3	2	0	0	0.0	0.0	0	0	0	0	0	0	0	0	0	0	3	2	1	0	0
NFL TO	OTALS	41	6	49	34	15	0	0	0.0	0.0	2	0	0	0	0	3	0	0	0	0	7	4	3	0	0

					•	ΤН	OM	IPS(	NC	PO:	STS	EAS	ON	ST	'A1	S									
							T.	ACKLE	S			II	NTERC	EPTI	ONS			FUIV	IBLES	6			ST		
DATE	TEAM	GP	GS	TK	S	Α	TFL	YDS	SK	YDS	QBH	NO	YDS	LG	TD	PD	FF	FR	TD	YDS	TK	S	Α	FF	FR
2021	Cardinals	1	0	3	2	1	0	0	0.0	0.0	0	0	0	0	0	0	0	0	0	0	0	0	0	0	0
NFL TC	TALS	1	0	3	2	1	0	0	0.0	0.0	0	0	0	0	0	0	0	0	0	0	0	0	0	0	0

#### SINGLE-GAME HIGHS: DEFENSIVE

**Total Tackles** 9 at Carolina Panthers, Oct 04, 2020 **Solo Tackles** 4 at Carolina Panthers, Oct 04, 2020 Passes Defensed

1 vs. San Francisco 49ers, Dec 26, 2020

...2 more at 1.

Special Teams Tackles 1 at Dallas Cowboys, Jan 02, 2022

...6 more at 1.

SINGLE-GAME HIGHS - POSTSEASON: DEFENSIVE

Total Tackles 3 at Los Angeles Rams, Jan 17, 2022 Solo Tackles 2 at Los Angeles Rams, Jan 17, 2022

# JALEN **THOMPSON**

34 | SAFETY | 5-11 | 190

**COLLEGE:** Washington State

**HOW ACQUIRED: SD5-19** 

**YEARS NFL/CARDINALS: 4/4** 

**HOMETOWN:** Downey, CA

**DOB:** July 18, 1998



#### **NOTECARDS**

- Selected by the Cardinals in the fifth round of the 2019 NFL Supplemental Draft, joins Chiefs WR Josh Gordon as the NFL's only active players who were taken in the Supplemental Draft.
- In three seasons (2019-21) with Arizona, has appeared in 37 games (25 starts) and totaled 197 tackles, four INTs, 11 passes defensed, three tackles for loss and three QB hits.
- Had a breakout season in 2021, establishing career highs in tackles (120), solo tackles (78), INTs (3), passes defensed (7) and tackles for loss (3). He was one of just five players and three DBs in the NFL with 100+ tackles, 3+ INTs and 5+ passes defensed during the regular season.
- His 120 tackles in 2021 were a team high and also marked the second-highest total in the NFL among defensive backs behind only Pittsburgh S Minkah Fitzpatrick (124).
- After posting just one INT in his first 29 career games, totaled three picks in the final eight games of the 2021 campaign.

#### **PRO CAREER:**

Selected in the fifth round of the 2019 NFL Supplemental Draft, Thompson played 37 games with 25 starts during his first three seasons.

2021: Played all 17 games (12 starts) and led the team with 120 tackles (78 solo) while adding three tackles for loss, two QB hits, three INTs and seven passes defensed, all career bests ... started and registered two tackles for a defense that held Tennessee to 248 yards of offense (the second-lowest total in the NFL in Week 1) @ Ten (9/12) ... tied for a team high with eight tackles (six solo) and added one QB hit for a defense that held the Vikings to just three second-half points vs. Min (9/19) ... recorded seven tackles (four solo) and one tackle for loss for a defense that held the Jaquars to six points on six second half possessions @ Jax (9/26) ... played every snap and registered a team-high and career-high 10 tackles (five solo) and one pass defensed for a unit that allowed 20 or fewer points in its third game (an NFL-high through Week 4) @ LAR (10/3) ... registered six tackles (all solo) for a defense that shutout the 49ers in the first half vs. SF (10/10) ... tallied six tackles (five solo) for a defense that held the NFL's sixth-ranked scoring offense (28.4 ppq) to just 14 points @ Cle (10/17) ... totaled five tackles (four solo) including a third-down stop in the second quarter to force a Texans punt vs. Hou (10/24) ... tied a career-high with 10 tackles (a mark that was set in Week 4 this season) and added a pass defensed vs. Green Bay (10/28) ... totaled six tackles (three solo) for a defense that held the NFL's 10th-ranked rushing offense to just 39 yards on 11 carries @ SF (11/7) ... totaled nine tackles (five solo) including one tackle for loss with one interception and one pass defensed vs. Car (11/14) ... made six tackles (five solo) and added a pass defensed for a defense that held the Seahawks to just 13 points and has allowed 20 or fewer points an NFL-leading eight games through Week 11 @ Sea (11/21) ... recorded 10 tackles (seven solo) and an INT for a defénsé whose +112 point differential on the road leads the NFL this season through Week 13 @ Chi (12/5); through 12 games this season, Thompson has established career highs in tackles (85), solo tackles (57), INTs (two), passes defensed (five) and tackles for loss (two); he is also one of just five DBs in the NFL with 80+ tackles and 2+ INTs in 2021 ... led the team with nine tackles (five solo) vs. LAR (12/13) ... led the team with 10

tackles (seven solo) @ Det (12/19) ... tallied six tackles (three solo) and one QB hit for a defense that held the Cowboys rushing attack to just 45 total yards from scrimmage @ Dal (1/2/22) ... tied for the team lead with six tackles (four solo) and added two passes defensed while collecting one INT that led to a Cardinals TD on the ensuing offensive possession vs. Sea (1/9/22) ... led the team with 12 tackles (six solo) in his playoff debut @ LAR (1/17/22).

#### **COLLEGE:**

Totaled 191 tackles, 11.5 tackles for loss, six INTs, 23 passes defensed, two forced fumbles and five fumble recoveries in 39 games (all starts) in three seasons (2016-18) at Washington State ... earned Áll-Pac-12 Conference honorable mention and named to the Bednarik Award Watch List as a junior in 2018 ... started all 13 games for the third consecutive season and totaled 67 tackles, three tackles for loss, two INTs, a career-high 10 passes defensed, a forced fumble and a fumble recovery ... received first-team (AP) and second-team (coaches) All-Pac-12 Conference accolades after setting career highs with 73 tackles (team high), 5.5 tackles for loss, four INTs and three fumble recoveries in 13 games (all starts) ... tied for third in the Pac-12 with four INTs and tied for the conference lead with three fumble recoveries ... named a true freshman All-American by ESPN.com and received honorable mention Freshman All-American recognition by Campus Insiders ... started all 13 games and posted 51 tackles, three tackles for loss, a team-high seven passes defensed, a forced fumble and a fumble recovery.

#### **PERSONAL:**

Played football at Downey (CA) High School (2014-15) and La Serna (Whittier, CA) High School (2012-13) ... earned All-CIF Southern Section, All-San Gabriel Valley League and Long Beach Press-Telegram All-Area Dream Team honors after intercepting five passes and averaging 20.2 yards per catch as a senior for the Vikings ... garnered All-CIF and All-League accolades after recording 57 tackles and one INT as a junior in 2014 ... also caught 22 passes for 450 yards and four TDs ... received All-San Gabriel Valley League honorable mention and helped LSHS to a 11-3 record and a CIF Championship as a sophomore in 2013.

#### **THOMPSON CAREER STATS TACKLES** INTERCEPTIONS **FUMBLES** ST DATE TEAM GP GS TK S A TFL YDS SK YDS QBH NO YDS LG TD PD FR TD YDS TK S Α FF 3 9 0 0 0 2019 Cardinals 15 63 45 18 0 0 0 0.0 1 1 18 18 0 5 3 0 0 0 0 0 2020 Cardinals 4 19 16 0 0.0 0.0 1 0 0 0 0 0 0 12 2 0 2021 Cardinals 17 120 78 42 3 4 0.0 0.0 49 33 0 0 0 0 1 **NFL TOTALS** 37 25 202 139 63 3 4 0.0 0.0 3 0 11 0 0 24 3 2 67 33 1

					_	<u> TH</u>	OM	IPS	NC	PO:	STS	EAS	ON	ST	AT	S									
							T	ACKLE	S			II	NTERC	EPTI	ONS			FUM	IBLES	;			ST		
DATE	TEAM	GP	GS	TK	S	Α	TFL	YDS	SK	YDS	QBH	NO	YDS	LG	TD	PD	FF	FR	TD	YDS	TK	S	Α	FF	FR
2021	Cardinals	1	1	12	6	6	0	0	0.0	0.0	0	0	0	0	0	0	0	0	0	0	0	0	0	0	0
NFL TC	OTALS	1	1	12	6	6	0	0	0.0	0.0	0	0	0	0	0	0	0	0	0	0	0	0	0	0	0

#### SINGLE-GAME HIGHS: DEFENSIVE

**Total Tackles** 10 at Detroit Lions, Dec 19, 2021

...3 more at 10.

**Solo Tackles** 7 at Detroit Lions, Dec 19, 2021

...3 more at 7.

Passes Defensed2 vs. Seattle Seahawks, Jan 09, 2022Fumble Recoveries1 vs. Cleveland Browns, Dec 15, 2019Tackles For Loss1 vs. Indianapolis Colts, Dec 25, 2021

...2 more at 1.

Interceptions

Interception Long Return
Special Teams Tackles

1 vs. Seattle Seahawks, Jan 09, 2022

...3 more at 1.

33 vs. Seattle Seahawks, Jan 09, 2022 1 vs. Indianapolis Colts, Dec 25, 2021

...2 more at 1.

Longest Opponent⊠s Fumble Return 24 vs. Cleveland Browns, Dec 15, 2019

#### SINGLE-GAME HIGHS - POSTSEASON: DEFENSIVE

Total Tackles 12 at Los Angeles Rams, Jan 17, 2022 Solo Tackles 6 at Los Angeles Rams, Jan 17, 2022

# EZEKIEL TURNER

## 47 | LINEBACKER | 6-2 | 214

**COLLEGE:** Washington

**HOW ACQUIRED: FA-18** 

YEARS NFL/CARDINALS: 5/5

**HOMETOWN:** Pasadena, MD

**DOB:** June 9, 1996



#### **NOTECARDS**

- Signed by the Cardinals as a rookie free agent out of Washington in 2018, has appeared in 49 games in four seasons with Arizona.
- Led the NFL with 13 solo special teams tackles as a rookie in 2018 and finished the year with 22 total special teams tackles. Named to the PFWA All-Rookie team as a special teamer and earned Special Teams Player of the Month honors in September by ProFootballFocus.com.

#### **PRO CAREER:**

Signed by Arizona as an undrafted rookie free agent on 4/30/18, Turner has 43 special teams tackles in 44 games (one start) in three seasons with the Cardinals. Signed a one-year tender as a restricted free agent to remain with the Cardinals on 4/19/21. Declared a free agent on 3/16/22. Re-signed a one-year contract with Arizona on 3/18/22.

**2021:** Appeared in five games registering two solo tackles on defense and two tackles (one solo) on special teams before being placed on injured reserve (shoudler) in Week 6 ... recorded a solo

special teams tackle @ Jax (9/26) ... saw action on special teams and recorded a solo tackle for a defense that allowed 20 or fewer points in its third game (an NFL-high through Week 4) @ LAR (10/3) ... tallied a solo tackle on both defense and special teams vs. SF (10/10) ... placed on injured reserve (shoulder) on 10/13, designated for return on 12/29 and activated on 1/17/22.

#### COLLEGE:

Played 38 games and recorded 100 tackles, 3.5 tackles for loss, two INTs, a forced fumble and four passes defensed ... named

the Huskies Special Teams Player of the Week four different times in his career ... as a senior in 2017, had 55 tackles, an INT and two passes defensed while playing all 13 games ... selected as the co-winner of the Special Teams MVP award following the 2016 season after collecting 23 tackles (18 solo), 2.5 tackles for loss and one forced fumble ... in 2014, spent his freshman season at Pierce Junior College in Los Angeles ... played seven games and collected 35 tackles, a fumble recovery and an INT ...

ranked the No. 4 junior college safety recruit in the country by ESPN.

#### **PERSONAL:**

Attended Glen Burnie (MD) High School where he was named to the PrepStar All-Atlantic Region team and earned 2013 Big School All-State honorable mention honors as a senior ... also played lacrosse at Glen Burnie.

							T	UR	NE	R C	ARE	ER	STA	ATS	5										
							T	ACKLE	S			IN	ITERC	EPTI	ONS			FUM	IBLES	6			ST		
DATE	TEAM	GP	GS	TK	S	Α	TFL	YDS	SK	YDS	QBH	NO	YDS	LG	TD	PD	FF	FR	TD	YDS	TK	S	Α	FF	FR
2018	Cardinals	16	1	1	1	0	0	0	0.0	0.0	0	0	0	0	0	0	0	0	0	0	21	16	5	0	0
2019	Cardinals	12	0	0	0	0	0	0	0.0	0.0	0	0	0	0	0	0	0	0	0	0	7	6	1	0	0
2020	Cardinals	16	0	1	1	0	0	0	0.0	0.0	0	0	0	0	0	0	0	0	0	0	13	3	10	0	0
2021	Cardinals	5	0	2	2	0	0	0	0.0	0.0	0	0	0	0	0	0	0	0	0	0	2	1	1	0	0
NFL TC	TALS	49	1	4	4	0	0	0	0.0	0.0	0	0	0	0	0	0	0	0	0	0	43	26	17	0	0

						Т	UR	NEF	R P	OST	SEA	ASC	N S	TA	TS										
							T	ACKLE	S			II	NTERC	EPTI	ONS			FUN	IBLES	<b>,</b>			ST		
DATE	TEAM	GP	GS	TK	S	Α	TFL	YDS	SK	YDS	QBH	NO	YDS	LG	TD	PD	FF	FR	TD	YDS	TK	S	Α	FF	FR
2021	Cardinals	1	0	0	0	0	0	0	0.0	0.0	0	0	0	0	0	0	0	0	0	0	0	0	0	0	0
NFL TO	TALS	1	0	0	0	0	0	0	0.0	0.0	0	0	0	0	0	0	0	0	0	0	0	0	0	0	0

#### SINGLE-GAME HIGHS: DEFENSIVE

**Total Tackles** 1 vs. San Francisco 49ers, Oct 10, 2021

Solo Tackles 1 vs. San Francisco 49ers, Oct 10, 2021

...3 more at 1.

## ...3 more at 1.

# TANNER VALLEJO 51 LINEBACKER | 6-1 | 230


**COLLEGE:** Boise State

**HOW ACQUIRED: FA-19** 

YEARS NFL/CARDINALS: 6/4

**HOMETOWN:** Penn Valley, CA

**DOB:** December 16, 1994



#### **PRO CAREER:**

Entered the NFL as a sixth round (195th overall) selection by Buffalo in the 2017 NFL Draft. Released on 9/1/18 and claimed off waivers by the Browns on 9/2/18. Released on 2/4/19 and claimed off waivers by the Cardinals on 2/5/19. Released on 9/1/19 and claimed off waivers by Washington on 9/2/19. Released on 11/16/19 and signed to the Cardinals practice squad on 11/20/19. Elevated to Arizona's active roster from the team's practice squad on 12/4/19. Re-signed with the Cardinals on a two-year contract on 3/17/21.

**2021:** Saw action in 10 contests (two starts) while making 11 tackles (seven solo), 0.5 sacks, one tackle for loss, one QB hit and one pass defensed on defense with one tackle on special teams ... recorded one defensive tackle and saw action on special

teams @ Ten (9/12) ... appeared on defense and special teams @ LAR (10/3); his coverage of Rams TE Tyler Higbee on a fourth quarter goal-line stand resulted in an incomplete pass and turnover on downs ... recorded two tackles, 0.5 sacks and one QB hit vs. SF (10/10); combined with Isaiah Simmons to stop 49ers QB Trey Lance on a second quarter goal line stand to force a San Francisco turnover on downs ... in his first start since 2018, registered three solo tackles, one tackle for loss, one pass defensed and added a tackle on special teams @ SF (11/7) ... placed on injured reserve (knee) on 11/20, designated for return on 12/29 and actived on 1/1/22 ... made a solo tackle on defense in his return from injury @ Dal (1/2/22) ... recorded a season-high seven tackles (three solo), two tackles for loss and added a solo tackle on special teams in his Cardinals playoff debut @ LAR (1/17/22).

Special Teams Tackles 4 at Los Angeles Rams, Sep 16, 2018



#### **COLLEGE:**

Three-time All-Mountain West selection played 42 games in four years (2013-16) ... had his best collegiate season and received second-team All-Mountain West accolades with 100 tackles as a sophomore in 2014 ... named Fiesta Bowl Defensive MVP at State Farm Stadium in Boise State's win over #10 Arizona, leading the Broncos with 14 tackles and 1.5 sacks.

#### **PERSONAL:**

Last name pronounced "vuh-LAY-ho" ... two-sport letterman (football and baseball) at Nevada Union (Grass Valley, CA) High School ... two-time (2011-12) Sierra Foothill League Defensive MVP ... second-team All-State, first-team All-SFL, first-team All-Sac-Joaquin Section, all-metro and MaxPreps All-American with 129 tackles, 2.0 sacks, an INT, three forces fumbles and three fumble recoveries as a senior ... had 158 tackles, 2.0 sacks, an INT, six forced fumbles and one fumble recovery as a junior.

							V۸	LLE	JC	CA	RE	ER	STA	TS											
							TA	CKLES	5			II	NTERC	EPTI	ONS			FUN	1BLES	5			ST		
DATE	TEAM	GP	GS	TK	S	Α	TFL	YDS	SK	YDS	QBH	NO	YDS	LG	TD	PD	FF	FR	TD	YDS	TK	S	Α	FF	FR
2017	Bills	15	0	0	0	0	0	0	0.0	0.0	0	0	0	0	0	0	0	0	0	0	5	3	2	0	0
2018	Browns	13	1	20	13	7	1	2	0.0	0.0	0	0	0	0	0	0	0	0	0	0	7	6	1	1	0
2019	Redskins	9	0	0	0	0	0	0	0.0	0.0	0	0	0	0	0	0	0	0	0	0	1	1	0	0	0
							١	Nent f	from	Wash	ingto	n to A	Arizon	а											
2019	Cardinals	2	0	7	5	2	2	5	1.0	0.0	1	0	0	0	0	0	1	0	0	0	0	0	0	0	0
2019	TOTAL	11	0	7	5	2	2	5	1.0	0.0	1	0	0	0	0	0	1	0	0	0	1	1	0	0	0
2020	Cardinals	16	0	16	12	4	0	0	1.0	0.0	2	0	0	0	0	0	0	0	0	0	10	6	4	0	0
2021	Cardinals	10	2	11	7	4	1	1	0.5	0.0	1	0	0	0	0	1	0	0	0	0	1	0	1	0	0
NFL TO	OTALS	65	3	54	37	17	4	8	2.5	0.0	4	0	0	0	0	1	1	0	0	0	24	16	8	1	0

						V	AL	LEJ	O P	OS'	ΓSΕ	ASC	N S	STA	ATS	5									
							T	ACKLE	S			II	NTERC	EPTI	ONS			FUIV	IBLES	6			ST		
DATE	TEAM	GP	GS	TK	S	Α	TFL	YDS	SK	YDS	QBH	NO	YDS	LG	TD	PD	FF	FR	TD	YDS	TK	S	Α	FF	FR
2017	Bills	1	0	0	0	0	0	0	0.0	0.0	0	0	0	0	0	0	0	0	0	0	1	1	0	0	0
2021	Cardinals	1	0	7	3	4	2	2	0.0	0.0	0	0	0	0	0	0	0	0	0	0	1	1	0	0	0
NFL TOTALS 2				7	3	4	2	2	0.0	0.0	0	0	0	0	0	0	0	0	0	0	2	2	0	0	0

#### SINGLE-GAME HIGHS: DEFENSIVE

Total Tackles

12 at Los Angeles Rams, Jan 03, 2021

Solo Tackles

9 at Los Angeles Rams, Jan 03, 2021

Tackles For Loss

1 at San Francisco 49ers, Nov 07, 2021

...3 more at 1.0.

Special Teams Tackles

3 vs. Pittsburgh Steelers, Dec 08, 2019

1 at San Francisco 49ers, Nov 07, 2021

...3 more at 1.

Passes Defensed 1 at San Francisco 49ers, Nov 07, 2021 Special Teams Forced Fumbles 1 at Houston Texans, Dec 02, 2018

#### SINGLE-GAME HIGHS - POSTSEASON: DEFENSIVE

Total Tackles7 at Los Angeles Rams, Jan 17, 2022Tackles For Loss2 at Los Angeles Rams, Jan 17, 2022Solo Tackles3 at Los Angeles Rams, Jan 17, 2022Special Teams Tackles1 at Los Angeles Rams, Jan 17, 2022...1 more at 1.

# LINEBACKER 6-2 | 235

**COLLEGE:** Utah State

**HOW ACQUIRED: UFA-22 (Min)** 

YEARS NFL/CARDINALS: 7/1

**HOMETOWN:** Plain City, UT

**DOB:** August 20, 1993



#### **PRO CAREER:**

Selected by Cincinnati in the third round (87th overall) of the 2016 NFL Draft. Signed a one-year contract with the Chargers on 3/24/20. Signed a one-year contract with Minnesota on 4/6/21. Signed a one-year contract with Arizona on 3/22/22.

**2021:** Appeared in 16 games (12 starts) and totaled 83 tackles (44 solo) including four tackles for loss, 1.0 sack, three QB hits and added one INT returned for a TD ... intercepted Kyler Murray for his first career TD @ AZ (9/19) ... tallied eight tackles (four solo) @ SF (11/28) ... played every defensive snap and had the second-most tackles (15) of his career @ Det (12/5) ... placed on the Reserve/COVID-19 list on 12/30 and missed one game.

#### **COLLEGE:**

Started 30 of his 40 career games at Utah State and helped the Aggies to the Mountain West Conference title in 2013 ... team won the Poinsettia Bowl (2013) and New Mexico Bowl (2014) during his time ... earned First-Team All-MWC honors his sophomore and junior seasons ... appeared at RB during his final two seasons ... started at both RB and LB in a contest against BYU and led the team in rushing yards (57) and tackles (nine).

#### **PERSONAL:**

Earned three letters in football at Fremont (Plain City, UT) High School ... was a standout at RB and SS during his varsity tenure ... teammates with his brother, Zach, at Utah State from 2013-15.

							V	IGII	L C	AR	EER	≀ S⊺	ΓΑΤ	S												
							TAC	KLES				IN	ITERC	EPTI	ONS	6	F	UME	BLES		9	ST			MIS	SC
DATE	TEAM	GP	GS	TK	S	Α	TFL	YDS	SK	YDS	QBH	NO	YDS	LG	TD	PD	FF	FR T	D YDS	TK	S	Α	FF I	FR	S	Α
2016	Bengals	16	0	14	11	3	0	0	0.0	0.0	0	0	0	0	0	1	0	0	0 0	7	4	3	0	0	0	0
2017	Bengals	11	11	77	43	34	4	19	1.0	7.0	2	1	0	0	0	5	0	0	0 0	2	2	0	0	0	0	0
2018	Bengals	11	10	84	62	22	5	16	0.0	0.0	1	0	0	0	0	3	0	1	0 0	0	0	0	0	0	0	0
2019	Bengals	16	16	111	60	51	3	8	1.0	0.0	4	1	34	34	0	5	1	2	0 13	0	0	0	0	0	0	0
2020	Chargers	15	2	42	26	16	3	10	2.0	3.0	0	0	0	0	0	1	1	2	0 44	8	3	5	0	0	0	0
2021	Vikings	16	12	83	44	39	4	21	1.0	12.0	3	1	38	38t	1	1	0	0	0 0	2	1	1	0	0	0	0
NFL TC	TALS	85	51	411	246	165	19	74	5.0	22.0	10	3	72	38T	1	16	2	5	0 57	19	10	9	0	0	0	0

#### SINGLE-GAME HIGHS: DEFENSIVE

**Total Tackles** Solo Tackles Sacks

17 at Pittsburgh Steelers, Dec 30, 2018 12 at Pittsburgh Steelers, Dec 30, 2018 1.0 at Cincinnati Bengals, Sep 12, 2021

...4 more at 1.0.

**Passes Defensed Forced Fumbles** 

2 at Cleveland Browns, Dec 08, 2019

...1 more at 1.

1 at Buffalo Bills, Nov 29, 2020

Fumble Recoveries 1 at Miami Dolphins, Nov 15, 2020

4 more at 1

**Tackles For Loss** Interceptions

Interception Long Return Special Teams Tackles

3 at Cleveland Browns, Oct 01, 2017 1 at Arizona Cardinals, Sep 19, 2021

...2 more at 1.

38 at Arizona Cardinals, Sep 19, 2021 2 at New Orleans Saints, Oct 12, 2020

Longest Opponent⊠s Fumble Return 44 at Miami Dolphins, Nov 15, 2020

LINEBACKER

**COLLEGE:** Oregon

**HOW ACQUIRED: FA-21** 

YEARS NFL/CARDINALS: 6/4

**HOMETOWN:** Palos Verdes, CA

**DOB:** December 11, 1992



#### **PRO CAREER:**

Selected by Philadelphia in the seventh round (251st overall) of the 2016 NFL Draft. Released by the Eagles on 9/2/18 and was signed to the team's practice squad on 9/4/18. Signed by the Cardinals off the Eagles practice squad on 9/19/18. Signed with the 49ers on 3/23/20. Released on 9/5/20 and signed to San Francisco's active roster on 9/6/21. Signed with Washington on 5/19/21 and was released on 8/31/21. Signed to Arizona's practice squad on 10/13/21 and was elevated to the active roster as a COVID-19 replacement on 11/9/21 and 12/7/21. Signed to the Cardinals active roster from the team's practice squad on 12/21/21. Released on 1/11/22 and re-signed to the practice squad on 1/13/22. Signed a future contract with Arizona for the 2022 season on 1/19/22.

**2021:** Signed with Arizona in Week 6; tallied five tackles (two solo) and one tackle for loss on defense and added two solo tackles on special teams in four games played ... notched one tackle on defense and another on special teams in his season debut @ Cle (10/17) after being elevated to the active roster as a COVID-19 replacement ... posted a special teams tackle vs. Hou (10/24) after being elevated to the active roster as a COVID-19 replacement ... tallied five tackles (two solo) and one tackle for loss vs. Ind (12/25); Walker's five total tackles were his highest in a single game since the 2019 season ... registered a solo tackle on special teams @ Dal (1/2/22) and vs. Sea (1/9/22).

Three-year starter totaled 205 tackles, 17 tackles for loss and five sacks in 40 career games (21 starts) ... led the Ducks with 87 tackles and two fumble recoveries (one returned for a TD) in 12 games (all starts) as a senior in 2015 ... earned honorable mention all-conference recognition and the Dudley Clarke Memorial Award as the team's most improved player after collecting 81 tackles and returning a fumble recovery 100 yards for a TD as a junior in 2014 ... transferred to Oregon after one year at L.A. Harbor College where he had 102 tackles, 12 tackles for loss, one fumble recovery and an INT in 2012.

#### **PERSONAL:**

Two-time All-Bay League standout at Palos Verdes (CA) High School, where he led the Sea Kings in tackles and played fullback as a senior ... majored in General Social Science.

							W	ALK	ŒR	CA	RE	ER :	STA	TS											
							TA	CKLES	5			IN	NTERC	EPTI	ONS			FUM	BLES	6			ST		
DATE	TEAM	GP	GS	TK	S	Α	TFL	YDS	SK	YDS	QBH	NO	YDS	LG	TD	PD	FF	FR	TD	YDS	TK	S	Α	FF	FR
2017	Eagles	12	3	10	6	4	0	0	0.0	0.0	0	0	0	0	0	1	0	0	0	0	2	2	0	0	0
2018	Cardinals	14	0	0	0	0	0	0	0.0	0.0	0	0	0	0	0	0	0	0	0	0	8	7	1	0	0
2019	Cardinals	16	11	61	37	24	5	6	0.0	0.0	1	0	0	0	0	0	1	0	0	0	7	5	2	0	0
2020	49ers	12	0	2	2	0	0	0	0.0	0.0	0	0	0	0	0	0	0	0	0	0	4	3	1	0	0
2021	Cardinals	12	0	7	3	4	1	0	0.0	0.0	0	0	0	0	0	0	0	0	0	0	5	5	0	0	0
NFL TC	OTALS	66	14	80	48	32	6	6	0.0	0.0	1	0	0	0	0	1	1	0	0	0	26	22	4	0	0

#### SINGLE-GAME HIGHS: DEFENSIVE

**Total Tackles** Solo Tackles

11 at Los Angeles Rams, Dec 29, 2019 7 at Los Angeles Rams, Dec 29, 2019 Passes Defensed 1 vs. San Francisco 49ers, Oct 29, 2017

**Forced Fumbles Tackles For Loss**  1 vs. Cleveland Browns, Dec 15, 2019 1 vs. Indianapolis Colts, Dec 25, 2021

...5 more at 1.

Special Teams Tackles 2 at New England Patriots, Oct 25, 2020

...1 more at 2.

# JONATHAN W

RUNNING BACK | 6-0 | 202

**COLLEGE:** Central Michigan

**HOW ACQUIRED: FA-20** 

YEARS NFL/CARDINALS: 3/3

**HOMETOWN:** Kankakee, IL **DOB:** September 30, 1997



#### **PRO CAREER:**

Originally signed with the Cardinals as an undrafted rookie free agent on 4/27/20. Released on 9/5/20 and signed to the Cardinals practice squad on 9/6/20. Signed to the Cardinals active roster from the practice squad on 10/6/20. Signed a oneyear exclusive rights free agent tender with Arizona on 4/11/22.

**2021:** Saw action in 13 games contributing 33 yards on nine carries and adding 34 yards on three receptions out of the backfield; made six tackles (four solo) and recorded one forced fumble on special teams coverage ... recorded a special teams tackle @ LAR (10/3), vs. SF (10/10) and vs. Hou (10/24) ... registered his first NFL rushing statistics garnering 14 yards on four attempts @ Cle (10/17); also saw action on special teams ... inactive (concussion) @ SF (11/7), vs. Car (11/14) and @ Sea (11/21) ... placed on the Reserve/COVID-19 list on 11/30; activated on 12/9 ... caught a 23-yard pass from S Chris Banjo on a fake punt to extend an Arizona drive that ended in the first TD of the game @ Dal (1/2/22); the catch marked Ward's third career reception and his longest career play.

#### **COLLEGE:**

Rushed for 2,539 yards and 28 TDs on 473 carries (5.4 avg.) in 42 games at Central Michigan ... also caught 98 passes for 909 yards and four TDs ... ran for more than 1,000 yards twice in his career ... as a team captain in 2019, started all 12 games and ran for a career-high 1,108 yards and 15 TDs and earned thirdteam All-MAC honors ... in 2018 as a junior, appeared in nine games (six starts) and had 212 rushing yards on 76 carries ... appeared in 12 games (eight starts) and rushed for 1,019 yards and 10 TDs on 178 carries in 2017 as a sophomore ... selected second-team All-MAC and led the team in rushing yards, attempts and TDs ... in 2016 as a freshman, appeared in eight games and had 200 rushing yards and two TDs on 36 carries.

#### PERSONAL:

Two-sport athlete at Bishop McNamara (Kankakee, IL) High School competing in football and track ... as a three-year starter, set school career records with 83 TDs and 5,689 rushing yards and single-season records with 2,400 rushing yards and 36 TDs ... earned All-State honors and led the team to a 13-1 finish and Class 3A state title as a senior.

					WAF	RD CAR	EER S	STATS							
	RUSHING RECEIVING  ATE TEAM GP GS NO. YDS. AVG. LG TD NO. YDS. AVG. LG TE														
DATE	TEAM	GP	GS	NO.	NO.	YDS.	AVG.	LG	TD						
2020	Cardinals	14	0	0	0	0.0	0	0	1	11	11.0	<b>11</b> t	1		
2021	Cardinals	13	0	9	33	3.7	7	0	3	34	11.3	23	0		
NFL TO	TALS	27	0	9	33	3.7	7	0	4	45	11.3	23	1		

#### SINGLE-GAME HIGHS: OFFENSIVE

**Rush Attempts Rushing Yards Longest Runs** 

4 at Cleveland Browns, Oct 17, 2021 14 at Cleveland Browns, Oct 17, 2021 7 vs. Houston Texans, Oct 24, 2021

...1 more at 7.

Receptions 1 vs. Seattle Seahawks, Jan 09, 2022

...3 more at 1.

**Receiving Yards** Longest Reception Receiving TDs

23 at Dallas Cowboys, Jan 02, 2022 23 at Dallas Cowboys, Jan 02, 2022 1 at Los Angeles Rams, Jan 03, 2021 **All-Purpose Yards Kickoff Returns Kickoff Return Yards** Most TDs

26 at Dallas Cowboys, Jan 02, 2022 1 vs. Indianapolis Colts, Dec 25, 2021 16 vs. Indianapolis Colts, Dec 25, 2021 Longest Kickoff Return 16 vs. Indianapolis Colts, Dec 25, 2021 Special Teams Tackles 2 vs. Green Bay Packers, Oct 28, 2021 1 at Los Angeles Rams, Jan 03, 2021



# CHARLES WASHINGTON

28 | SAFETY | 5-10 | 192

**COLLEGE:** Fresno State

**HOW ACQUIRED: WV-19 (Det)** 

**YEARS NFL/CARDINALS: 6/4** 

**HOMETOWN:** Inglewood, CA

**DOB:** March 10, 1993



#### **PRO CAREER:**

Signed with Detroit as an undrafted rookie free agent on 5/6/16. Released on 9/3/16 and signed to Lions practice squad on 9/4/16. Released on 10/12/16 and re-signed to Lions practice squad on 10/17/16. Signed a future contract with Detroit on 1/9/17 and re-signed with the Lions on 4/15/19. Released on 8/31/19 and claimed off waivers by Arizona on 9/1/19. Signed a one-year deals with the Cardinals on 3/24/20, 3/25/21 and 5/2/22.

**2021:** Appeared in seven games and recorded four tackles (three solo) on special teams coverage ... saw action on defense and special teams @ Ten (9/12) ... notched a solo tackle on special teams vs. Min (9/19) ... saw action on special teams @ Jax (9/26); left the game (hamstring) in the first half ... placed on injured reserve (hamstring) on 9/29, designated for return on 12/9 and activated on 12/18 ... registered a solo tackle on special teams in his return from IR @ Det (12/19) ... made a

solo tackle on special teams coverage @ Dal (1/2/22).

#### **COLLEGE:**

Totaled 198 tackles, 14.5 tackles for loss, four sacks, three INTs, 17 passes defensed, a forced fumble and a fumble recovery in 51 games (38 starts) ... started 34 consecutive games between his sophomore and senior seasons before missing a contest due to injury ... converted to SS from CB during his senior campaign ... posted 40 tackles, one for loss, a sack and six passes defensed as a senior in 2015 ... set career highs with 78 tackles, two INTs and nine passes defensed in 14 games (all starts) as a junior.

#### **PERSONAL:**

Attended Crespi Carmelite (Los Angeles, CA) High School where he tallied 86 tackles, five INTs and four TDs as a senior in 2010 ... also rushed for 123 yards on seven carries ... helped lead the Celts to an 8-4 record as the league's defensive MVP ... majored in Criminology Corrections.

						٧	VA:	11H2	۷G:	TON	I CA	RE	ER :	STA	<b>4T</b> \$	5									
							T.	ACKLE	S			IN	ITERC	EPTI	ONS			FUN	IBLES	6			ST		
DATE	TEAM	GP	GS	TK	S	Α	TFL	YDS	SK	YDS	QBH	NO	YDS	LG	TD	PD	FF	FR	TD	YDS	TK	S	Α	FF	FR
2017	Lions	16	0	7	6	1	1	3	0.0	0.0	0	0	0	0	0	0	0	0	0	0	7	5	2	0	0
2018	Lions	13	0	0	0	0	0	0	0.0	0.0	0	0	0	0	0	0	0	0	0	0	6	5	1	0	0
2019	Cardinals	12	0	0	0	0	0	0	0.0	0.0	0	0	0	0	0	0	0	0	0	0	7	6	1	0	0
2020	Cardinals	15	0	3	2	1	0	0	0.0	0.0	0	0	0	0	0	1	0	0	0	0	9	5	4	1	0
2021	Cardinals	7	0	0	0	0	0	0	0.0	0.0	0	0	0	0	0	0	0	0	0	0	4	3	1	0	0
NFL TO	OTALS	63	0	10	8	2	1	3	0.0	0.0	0	0	0	0	0	1	0	0	0	0	33	24	9	1	0

					W	<b>'</b> A!	SHI	NG	101	N PC	DST	SEA	SO	N S	STA	\TS	;								
							T	ACKLE	S			II	NTERC	EPTI	ONS			FUM	IBLES	6			ST		
DATE	TEAM	GP	GS	TK	S	Α	TFL	YDS	SK	YDS	QBH	NO	YDS	LG	TD	PD	FF	FR	TD	YDS	TK	S	Α	FF	FR
2021	Cardinals	1	0	0	0	0	0	0	0.0	0.0	0	0	0	0	0	0	0	0	0	0	0	0	0	0	0
NFL TO	OTALS	1	0	0	0	0	0	0	0.0	0.0	0	0	0	0	0	0	0	0	0	0	0	0	0	0	0

#### SINGLE-GAME HIGHS: DEFENSIVE

**Total Tackles** 3 at Carolina Panthers, Oct 04, 2020

...1 more at 3.

Solo Tackles 2 at Carolina Panthers, Oct 04, 2020

...3 more at 2.

Passes Defensed 1 at Carolina Panthers, Oct 04, 2020

Tackles For Loss1 at New Orleans Saints, Oct 15, 2017Special Teams Tackles3 vs. Los Angeles Rams, Dec 06, 2020Special Teams Forced Fumbles1 vs. Los Angeles Rams, Dec 06, 2020

## **DEFENSIVE LINEMAN 6-5 288**

**COLLEGE:** Wisconsin

**HOW ACQUIRED: FA-21** 

/EARS NFL/CARDINALS: 12/2

**HOMETOWN:** Pewaukee, WI

**DOB:** March 22, 1989





#### **PRO BOWL SELECTION: 2012, 2013, 2014, 2015, 2018**

#### NOTECARDS

- After spending his first 10 seasons with the Texans who selected him in the first round (11th overall) in the 2011 NFL Draft signed a two-year contract with the Cardinals on 3/2/21 as a free agent.
- A five-time 1st-team All-Pro and five-time Pro Bowl selection, was also named the 2017 Walter Payton NFL Man of the Year.
   Has been named NFL Defensive Player of the Year three times (2012, '14-15), tied with Rams DT Aaron Donald and Giants LB Lawrence Taylor for the most in NFL history.
- Along with his brother, T.J. (2021), became the first set of siblings ever to take home NFL Defensive Player of the Year honors.
- In the last 10 years (2012-21), an NFL player has recorded 20.0+ sacks in a season just five times. The Watt brothers J.J. in 2012 (20.5); 2014 (20.5) and T.J. in 2021 (22.5) – have accounted for three of those campaigns.

  Led the NFL in sacks with 20.5 in 2012 and 17.5 in 2015 and finished second in the league with 20.5 in 2014 and 16.0 in 2018.
- Is the only player in NFL history to have multiple seasons of 20.0 or more sacks (2012, '14) and joins Hall of Famer Reggie
- White as the only players in NFL history to post three or more seasons with at least 17.5 sacks (2012, '14-15).

  In 135 career games, has totaled 102.0 sacks, 26 forced fumbles, 16 fumble recoveries, 292 QB hits, 177 tackles for loss, 547 tackles (419 solo), two INTs. Also has 6.0 sacks, 10 tackles for loss, 6 passes defensed and an INT in eight playoff contests.
- Only 10 players in NFL history had more sacks in their first 135 career games than Watt (102.0).
- His 177 tackles for loss, 292 QB hits, 48 games with multiple tackles for loss and 26 games with 2.0+ sacks lead the NFL since he entered the league in 2011.
- Since entering the NFL in 2011, only Von Miller (115.5), Chandler Jones (107.5) and Cameron Jordan (107.0) have more sacks
- Ranks sixth in NFL history (min. 75 games played) in sacks per game (.756), trailing only brother T.J. Watt (.935), Reggie White (.853), DeMarcus Ware (.778), Chandler Jones (.773) and Aaron Donald (.772).
- Among active NFL defensive linemen, only Seattle's Carlos Dunlap (69) has more career passes defensed than Watt (63).
- In the 16 years (2006-21) Pro Football Reference has tracked QB hits, owns the NFL's four highest single-season totals: 51 in 2014, 50 in 2015, 46 in 2013 and 43 in 2012.
- Has scored seven TDs in his career (6 regular season, 1 postseason): Three career receiving TDs, three INT return TDs and a fumble return TD.
- Owns the Texans franchise record for the most career sacks with 101.0.
- After suffering a would-be season-ending shoulder injury in Week 7 of the 2021 season, returned for the team's first playoff berth since 2015, recording three tackles (one solo) and one tackle for loss in the effort.
- In 2020 while starting all 16 games for the seventh time in 10 seasons, Watt became just the fourth player in NFL history to record at least 100.0 career sacks in his first 120 games (Reggie White, Bruce Smith, DeMarcus Ware).
- His six AFC Defensive Player of the Month awards are tied for the most by any defensive player in NFL history (Bruce Smith) while his seven AFC Defensive Player of the Week awards rank second (Aaron Donald - 8) among any active player in the league. Wife, Kealia, plays for the Chicago Red Stars of the NWSL and his brothers, Derek (FB) and T.J. (LB), play for the Pittsburgh
- Steelers.

#### **PRO CAREER:**

Originally entered the league as a first-round (11th overall) selection by the Houston Texans in the 2011 NFL Draft. Signed a six-year contract extension with Houston on 9/2/14. Released by Houston on 2/12/21 and signed a two-year contract with the Cardinals on 3/2/21.

2021: Named a team captain in his first season in Arizona ... after suffering a would-be season-ending shoulder injury in Week 7, Watt returned for the team's first playoff berth since 2015 ... tallied two tackles (both solo), one tackle for loss and a QB hit for a defense that held the NFL's two-time leading rusher Derrick Henry to 58 yards on 17 attempts (3.4 avg.) (9/12); lined up on offense alongside Leki Fotu in the MMegawatt⊠ package on Kyler Murray's two-yard TD run ... registered two tackles (both solo) for a defense that held the Vikings to just three second-half points vs. Min (9/19) ... tallied two tackles (one solo) and one tackle for loss for a defense that held the Jaquars to six points on six second half possessions @ Jax (9/26) ... recorded one tackle and two QB hits for a defense that allowed 20 or fewer points in its third game (an NFL-high through Week 4) @ LAR (10/3) ... registered three tackles (all solo), one pass defensed and tallied season highs through Week 5 in tackles for loss (two) and QB hits (four) vs. SF (10/10); his pass defense came late in the fourth quarter on a fourth-and-four to force a 49ers turnover on downs (the Cardinals would score the game-clinching TD on the ensuing possession) ... tallied a season-high five tackles (one solo) through Week 6 and added one sack, two QB hits, one pass defensed and one forced fumble for a defense that held the NFL's #1 ranked rushing attack (187.6 ypg) to just 73 yards and no TDs on 19 carries (3.8 avg.) @ Cle (10/17); his sack and forced fumble came late in the third quarter with Arizona holding

a 23-14 lead and Cleveland at the AZ 45-yard line, leading to a Cardinals TD on the ensuing offensive possession; the sack was Watt's first of Browns QB Baker Mayfield, who became the 41st different QB Watt has sacked in his career; the sack brought Watt's career total to 102.0 through 134 career games (only seven players in NFL history have had more sacks through their first 134 games); among active NFL players, only Denver LB Von Miller (110.5) has more total sacks; Watt's 102.0 sacks is tied with Cardinals LB Chandler Jones for second-best in the NFL among active players ... recorded one solo tackle and one tackle for loss for a defense that held the Texans to just 42 rushing yards and shut them out in the second-half vs. Hou (10/24) ... inactive (shoulder) vs. Green Bay (10/28) ... placed on injured reserve (shoulder) on 11/6, designated to return on 1/7/22 and activated on 1/17/22 ... in his first action since Week 7, registered three tackles (one solo) and one tackle for loss in his Cardinals playoff debut @ LAR (1/17/22); Watt's three tackles marked his best postseason performance since the 2012 Divisional Playoffs.

#### **COLLEGE:**

Played two seasons (2009-10) at the University of Wisconsin after transferring from Central Michigan where he spent the 2007 campaign ... redshirted at Wisconsin in 2008 following the transfer ... started all 26 games he appeared in for the Badgers at strongside DE, recording 106 tackles (74 solo) with 11.5 sacks for a loss of 75 yards, 36.5 tackles for loss and 28 QB pressures ... recovered five fumbles (one at Central Michigan) and caused four others, blocked four kicks and deflected 13 passes in his college career ... as a junior in 2010, was named an All-America first-team selection by The NFL Draft Report, earning second-team honors from the Associated Press and Sports Illustrated and was a consensus All-Big Ten Conference first-team choice ... recipient of the Lott IMPACT Trophy and was also named Lott IMPACT Player of the Week for his performance vs. Ohio State ... started all 13 games in 2010 at strongside defensive end,

finishing second on the team with 62 total tackles while leading the Badgers with 7.0 sacks, finishing third nationally with 21.0 tackles for loss ... blocked three kicks and deflected eight passes and intercepted another for a 15-yard return ... named an All-American and second-team All-Big Ten Conference selection by The NFL Draft Report as a sophomore in 2009, earning All-Big Ten honorable mention from the league's coaches and media and was also chosen Academic All-Big Ten.

#### **PERSONAL:**

Full name is Justin James Watt ... attended Pewaukee (WI) High School where he earned first-team All-State, all-conference, allarea and all-county honors as a senior in 2006 when he played tight end and defensive end ... also earned Woodland Conference Player of the Year recognition and was named team MVP that season ... four-year letterman in football while also lettering in basketball, baseball and track and field ... competed in the shot put as a senior, earning first-team All-State honors after capturing the state title at the 2007 WIAA Division II Championship where he set a school record with a throw of 58 feet, 11.5 inches ... grew up playing hockey and played for travel teams that went to Canada and Germany for tournaments ... raised more than \$37 million for Hurricane Harvey relief efforts in Houston following the devastating floods ... founded and serves on the board of directors of the Justin J. Watt Foundation, which provides support to after-school athletic programs around the country ... served as the Grand Marshal of the 2012 Houston Livestock Show and Rodeo and Art Car Parades ... wife, Kealia, plays for the Chicago Red Starts of the National Women's Soccer League (NWSL) ... brothers, Derek (fullback) and T.J. (linebacker) play for the Pittsburgh Steelers ... received an honorary doctorate from the Baylor College of Medicine in May of 2018 for his work in the Houston community ... Life Sciences Communication major at Wisconsin where he earned Academic All-Big 10 Conference honors.

#### CARDINALS IN THE COMMUNITY

J.J. Watt's personal motto – "Dream Big, Work Hard" – serves as the mission that drives the All-Pro's charitable work in communities throughout the United States. Key among those efforts is supporting under-funded after-school and youth sports programs, to which Watt attributes much of his success.

In addition to his foundation's extensive work, the 2017 NFL Walter Payton NFL Man of the Year award winner is well-known for supporting worthy causes such as food banks, children's hospitals, women's shelters and, most notably, Hurricane Harvey relief.

#### **Justin J Watt Foundation**

While still a student-athlete at the University of Wisconsin in 2010, Watt established the Justin J Watt Foundation to provide after-school opportunities to underserved children. Using athletics as a conduit for development, students learn the value of accountability, teamwork, leadership, work ethic and perseverance in a safe and supervised environment with their peers.

The foundation has donated more than \$6.5 million to after-school athletics programs in 38 states and D.C., including eight schools in Arizona – Arizona City Elementary, ASU Prep Academy, Cactus Canyon Junior High, Canon Elementary, Cheatham Elementary, Paseo Pointe Middle School, Pensar Academy and Santa Fe Elementary.

The J.J. Watt Softball Charity Classic, the foundation's flagship event, has raised more than \$4 million in just six games. Most recently held at Houston's Minute Maid Park in 2019, the event pitted Texans offensive players against its defenders.

# WHER S UP

#### **Hurricane Harvey Relief**

While the Texans were on the road for a preseason game in 2017, Hurricane Harvey made landfall in Houston. As the storm wreaked havoc and destruction began to mount, Watt announced a fundraising campaign in a social media video that he posted from a Dallas hotel room.

He set an ambitious goal of \$200,000 and pledged to match the first \$100,000, but within 19 days, more than 200,000 individuals collectively donated \$37 million to the cause, making it the largest crowd-sourced fundraiser in history. Contributions continued, and the final tally reached \$41.6 million, which significantly benefited a large variety of relief efforts throughout the months following the storm.

In the year after Hurricane Harvey, Watt's fundraising supported:

- The cleanup, repair and rebuilding of more than 600 homes.
- The recovery and rebuilding of more than 420 childcare centers and after-school programs, serving more than 16,000 children.
- The distribution of more than 26 million meals to those impacted.
- Physical and mental health services to more than 6,500 individuals.
- The distribution of medicine to more than 10,000 patients.

#### **Other Notable Community Efforts**

- Pat Tillman Foundation: A long-time fan of Cardinals legend Pat Tillman, Watt had already begun collaborating with the Pat Tillman Foundation before signing with Arizona, and prior to the annual Pat's Run in 2021, Watt held a meet-and-greet with a lucky participant via Zoom. In May, Watt honored Tillman with the JJ IV Valor, his signature shoe from Reebok, which he began designing before he signed with the Cardinals. Reebok pledged \$10 to the Pat Tillman Foundation for each pair of shoes sold up to \$10,000, and Watt announced he would donate all his personal proceeds to the Pat Tillman Foundation.
- Make-A-Wish: Watt has become a frequent participant in the Make-A-Wish program, helping grant more than a dozen wishes throughout his career.
- Houston Food Bank: Watt and his wife, Kealia, donated \$350,000 to the Houston Food Bank in March of 2020 to assist relief efforts during the COVID-19 pandemic.
- Hospital Visits: Throughout his NFL career, Watt has been a regular visitor to children's hospitals in Texas and his home state of Wisconsin. In 2012, he delivered Christmas gifts and caroled with kids at Texas Children's Hospital, and in 2015, he returned dressed as Batman to surprise the young patients. After a 2018 shooting at Santa Fe (TX) High School, Watt met with victims at Clear Lake Regional Medical Center, and after delivering the commencement address at the University of Wisconsin in 2019, he visited children at a hospital in Madison, WI.
- Mission of the Yahweh: In December of 2019, the Watt couple delivered iPads, robes, slippers and dinner to Mission of Yahweh, a faith-based shelter that empowers, enriches and restores the lives of homeless women and children while providing outreach services to low-income communities.

#### **RECOGNITION FOR WATT'S COMMUNITY EFFORTS**

#### Walter Payton NFL Man of the Year

Watt was honored with the 2017 Walter Payton NFL Man of the Year award, the only league award that recognizes a player's off-the-field community service as well as his playing excellence.

#### SI Sportsperson of the Year

Watt joined Astros second baseman Jos Altuve as co-winners of the 2017 SI Sportsperson of the Year for uplifting the city of Houston after immense devastation caused by Hurricane Harvey. The award is given annually to the athlete or team whose performance that year most embodies the spirit of sportsmanship and achievement.

#### Honorary Doctorate from the Baylor College of Medicine

In February of 2018, Watt received a Doctor of Humanities in Medicine degree from the Baylor College of Medicine for his role in organizing relief efforts in the wake of Hurricane Harvey.

#### Big Ten Dungy-Thompson Humanitarian Award

The former Wisconsin Badger earned the 2019 Big Ten Dungy-Thompson Humanitarian Award, which recognizes Big Ten students who have achieved humanitarian success following their academic and athletic careers at a Big Ten university.

#### Spirit of Bull Community Award

In 2014, Watt received the Spirit of the Bull Community Award, given annually to a Houston Texans player in recognition of his work in the community.

#### NFLPA Byron ⊠Whizzer⊠ White Community MVP Finalist

Watt was recognized as a finalist for the 2018 Byron 'Whizzer' White Community MVP award, given annually by the NFLPA to a player who goes above and beyond to perform community service in their team cities and hometowns.

						W	/AT	T C	AREE	R ST	ATS									
							TA	CKLES				ı	NTERO	EPTIC	ONS			FUM	IBLES	
DATE	TEAM	GP	GS	TK	S	Α	TFL	YDS	SK	YDS	QBH	NO	YDS	LG	TD	PD	FF	FR	TD	YDS
2011	Texans	16	16	56	49	7	13	4	5.5	47.5	19	0	0	0	0	4	0	2	0	2
2012	Texans	16	16	81	69	12	39	14	20.5	138.5	43	0	0	0	0	16	4	2	0	7
2013	Texans	16	16	80	65	15	22	83	10.5	70.5	46	0	0	0	0	7	4	2	0	0
2014	Texans	16	16	78	59	19	29	139	20.5	140.0	51	1	80	80t	1	10	4	5	1	59
2015	Texans	16	16	76	57	19	29	126	17.5	117.5	50	0	0	0	0	8	3	1	0	0
2016	Texans	3	3	8	1	7	1	4	1.5	5.0	5	0	0	0	0	0	0	1	0	0
2017	Texans	5	5	15	11	4	3	11	0.0	0.0	5	0	0	0	0	2	0	0	0	0
2018	Texans	16	16	61	47	14	18	104	16.0	119.0	25	0	0	0	0	4	7	0	0	0
2019	Texans	8	8	24	15	9	4	25	4.0	34.5	21	0	0	0	0	3	1	2	0	0
2020	Texans	16	16	52	36	16	14	40	5.0	41.0	17	1	19	19t	1	7	2	1	0	0
2021	Cardinals	7	7	16	10	6	5	7	1.0	1.0	10	0	0	0	0	2	1	0	0	0
NFL TO	TALS	135	135	547	419	128	177	557	102.0	714.5	292	2	99	80T	2	63	26	16	1	68

						WA	TT	POS	TSE	EASC	N S	TAT	S							
							TA	CKLES					INTERC	EPTIO	NS			FUM	IBLES	
DATE	TEAM	GP	GS	TK	S	Α	TFL	YDS	SK	YDS	QBH	NO	YDS	LG	TD	PD	FF	FR	TD	YDS
2011	Texans	2	2	14	11	3	4	0	3.5	29.0	4	1	29	29t	1	1	0	0	0	0
2012	Texans	2	2	9	6	3	3	0	1.5	13.5	3	0	0	0	0	2	0	0	0	0
2015	Texans	1	1	1	0	1	0	0	0.0	0.0	0	0	0	0	0	0	0	0	0	0
2018	Texans	1	1	2	2	0	1	2	0.0	0.0	1	0	0	0	0	2	0	0	0	0
2019	Texans	2	0	2	1	1	1	8	1.0	8.0	2	0	0	0	0	1	0	0	0	0
2021	Cardinals	1	0	3	1	2	1	4	0.0	0.0	0	0	0	0	0	0	0	0	0	0
NFL TO	OTALS	9	6	31	21	10	10	14	6.0	50.5	10	1	29	29T	1	6	0	0	0	0

#### SINGLE-GAME HIGHS: DEFENSIVE

Total Tackles 10 vs. Indianapolis Colts, Dec 16, 2012
Solo Tackles 10 vs. Indianapolis Colts, Dec 16, 2012
Sacks 3.0 vs. New York Giants, Sep 23, 2018

...5 more at 3.0.

Passes Defensed 3 vs. New England Patriots, Nov 22, 2020

...4 more at 3.

Forced Fumbles 2 at Indianapolis Colts, Sep 30, 2018

...1 more at 2.

Fumble Recoveries 2 at Arizona Cardinals, Nov 10, 2013

**Tackles For Loss** 6 vs. Kansas City Chiefs, Sep 13, 2015

...1 more at 6.

**Interceptions** 1 at Detroit Lions, Nov 26, 2020

...1 more at 1.

**Interception Long Return** 80 vs. Buffalo Bills, Sep 28, 2014

Safeties 1 vs. Jacksonville Jaguars, Dec 28, 2014

**Longest Opponent⊠s Fumble Return** 45 vs. Indianapolis Colts, Oct 09, 2014

#### SINGLE-GAME HIGHS - POSTSEASON: DEFENSIVE

Total Tackles
Solo Tackles
Sacks

Sacks Passes Defensed 12 at Baltimore Ravens, Jan 15, 2012 9 at Baltimore Ravens, Jan 15, 2012 2.5 at Baltimore Ravens, Jan 15, 2012 2 vs. Indianapolis Colts, Jan 05, 2019 ...1 more at 2.

Tackles For Loss3 at Baltimore Ravens, Jan 15, 2012Interceptions1 vs. Cincinnati Bengals, Jan 07, 2012Interception Long Return29 vs. Cincinnati Bengals, Jan 07, 2012

#### ANTOINE **WIDE RECEIVER** 206

**COLLEGE:** Texas Tech

**HOW ACQUIRED: FA-21** 

YEARS NFL/CARDINALS: 2/2

HOMETOWN: Cibolo, TX

**DOB:** October 22, 1997



#### **PRO CAREER**

Originally signed with Baltimore as an undrafted rookie free agent on 5/3/19. Released on 8/31/19 and signed to the Ravens practice squad on 9/1/19. Signed a future contract with Baltimore on 1/12/20. Signed a one-year contract with the Cardinals on 5/21/21. Re-signed a one-year contract with Arizona on 3/9/22.

2021: Played in 15 games (five starts) recording 19 receptions for 208 yards and three TDs ... placed on the Reserve/COVID-19 list on 9/11 and was activated on 9/21 ... saw action on offense and special teams in his Cardinals debut @ Jax (9/26), @ LAR (10/3) and vs. SF (10/10) ... recorded his first career catch on a seven-yard reception vs. Green Bay (10/28) ... made his first career NFL start and recorded career highs in receptions (three) and yards (62) (20.7 avg.) for an offense that put up 400+ yards and 30+ points for an NFL-best fifth time through Week 9 @ SF (11/7); two of his catches were receiving first downs and all three came on TD drives ... caught four passes for 44 yards (11.0 avg.) as part of an offense whose +108 scoring differential leads the NFC and ranks third in the NFL through Week 11 @ Sea (11/21) ... registered three receptions for 19 yards @ Det (12/19) ... caught two passes for 29 yards including his first career TD reception vs. Ind (12/25) ... in his first NFL game in his home state of Texas, scored both of the

Cardinals TDs on four receptions for 30 yards @ Dal (1/2/22).

#### **COLLEGE:**

Played 29 games (12 starts) for the Red Raiders while Cardinals Head Coach Kliff Kingsbury led the program, registering 98 catches for 1,547 yards and nine TDs ... named first-team All-American (FWAA) and first-team All-Big 12 (AP) after leading the team with 88 receptions for 1,410 yards (third most in school single-season history) and nine TDs as a junior in 2018 ... had at least 100 yards in six of 12 games while also leading all power five WRs and tying for second in the FBS with four games of at least 150 yards ... had a team-high 23 plays of 25+ yards, six of which went for TDs ... set the program's single-game record with 261 receiving yards in a win vs. Houston ... saw action on offense or special teams in all 13 games as a sophomore in 2017, totaling 10 catches for 137 yards ... appeared in four games during his true freshman season.

#### **PERSONAL:**

Prepped at Cibolo Steele (TX) High School where he was a twotime all-district selection ... totaled 1,192 yards and 15 TDs on 74 receptions (16.1 avg.) during his two-year, 24-game varsity career ... helped lead the Knights to a 14-1 record, District 25-6A title with a 6-0 mark and a No. 10 state ranking in 2015 ... majored in Electronic Media and Communications.

					WESL	EY CAF	REER	STAT	S						
	RECEIVING RUSHING														
DATE	TEAM	GP	GS	NO.	YDS.	AVG.	LG	TD	NO.	YDS.	AVG.	LG	TD		
2021	Cardinals	15	5	19	208	10.9	33	3	0	0	0.0	0	0		
NFL TO	OTALS	15	5	19	208	10.9	33	3	0	0	0.0	0	0		

				W	ESLEY	POSTS	EASC	ON ST	ATS						
	RECEIVING RUSHING														
DATE	TEAM	GP	GS	NO.	YDS.	AVG.	LG	TD	NO.	YDS.	AVG.	LG	TD		
2021	Cardinals	1	1	0	0	0.0	0	0	0	0	0.0	0	0		
NFL TO	OTALS	1	1	0	0	0.0	0	0	0	0	0.0	0	0		

#### SINGLE-GAME HIGHS: RECEIVING

Receptions 4 at Dallas Cowboys, Jan 02, 2022

...1 more at 4.

**Receiving Yards** 62 at San Francisco 49ers, Nov 07, 2021 Receiving Average 20.7 at San Francisco 49ers, Nov 07, 2021 Longest Reception 33 at San Francisco 49ers, Nov 07, 2021

Receiving TDs **Most TDs** 

2 at Dallas Cowboys, Jan 02, 2022 All-Purpose Yards 62 at San Francisco 49ers, Nov 07, 2021 2 at Dallas Cowboys, Jan 02, 2022

# JACE WHITTAKER

39 | CORNERBACK | 5-11 | 185

**COLLEGE:** Arizona

**HOW ACQUIRED: FA-20** 

YEARS NFL/CARDINALS: 2/2

**HOMETOWN:** Oceanside, CA

**DOB:** July 16, 1995



#### **PRO CAREER:**

Signed with the Cardinals as an undrafted rookie free agent on 4/27/20. Released on 9/5/20 and signed to the Cardinals practice squad on 9/6/20. Elevated to the Cardinals active roster from the practice squad four times as a rookie. Signed a future contract with the Cardinals on 1/5/21. Released on 8/31/21 and signed to the Cardinals practice squad on 9/1/21. Elevated to the Cardinals active roster from the practice squad three times in 2021. Signed a future contract with Arizona for the 2022 season on 1/19/22.

**2021:** Saw action in two contests after being elevated from the practice squad ... had three tackles (two solo) and one QB hit in the Week 5 victory vs. SF (10/10) ... appeared on defense and special teams @ Dal (1/2/22).

#### **COLLEGE:**

Played 49 games (32 starts) and totaled 159 tackles, six tackles for loss, a sack, seven INTs and 41 passes defensed ... recorded a career-high 55 tackles, two tackles for loss, a sack, three INTs and nine passes defensed in 12 games (all starts) as a senior in

2019 ... played one game and received a medical redshirt during the 2018 season ... started all 13 games and tallied 46 tackles, two tackles for loss, three INTs (returned one for a TD) and a career-high 16 passes defensed as a junior in 2017 ... played all 12 games and started the final seven contests, posting 35 tackles, his first career INT and a team-high 12 passes defensed as a sophomore in 2016 ... appeared in 11 contests (three starts) and had 23 tackles and four passes defensed as a freshman in 2015.

#### **PERSONAL:**

Attended Oceanside (CA) High School where he was named the team's Defensive Player of the Year and earned first-team all-conference accolades as a senior ... played all three phases (WR, DB and KR), helping lead the 10-3 Pirates to an appearance in the 2013 CIF San Diego Section Championship ... member of the 2012 CIF San Diego Section Championship team as a junior ... father, Jerry, played in the Chicago White Sox organization after winning the 1994 College World Series at Oklahoma ... donated \$2,500 to needy families and teachers at Gililland Middle School in Tempe, accounting for 40 family-sized meals before Thanksgiving in 2020 .... majored in Educational Leadership.

							WH	IITT	ΑK	ER	CAR	REE	R ST	ΓΑ	ΓS										
							T	ACKLE	S			IN	ITERC	EPTI	ONS			FUIV	IBLES	6			ST		
DATE	TEAM	GP	GS	TK	S	Α	TFL	YDS	SK	YDS	QBH	NO	YDS	LG	TD	PD	FF	FR	TD	YDS	TK	S	Α	FF	FR
2020	Cardinals	4	0	2	2	0	0	0	0.0	0.0	0	0	0	0	0	0	0	0	0	0	2	2	0	0	0
2021	Cardinals	2	0	3	2	1	0	0	0.0	0.0	1	0	0	0	0	0	0	0	0	0	0	0	0	0	0
NFL TC	TALS	6	0	5	4	1	0	0	0.0	0.0	1	0	0	0	0	0	0	0	0	0	2	2	0	0	0

#### SINGLE-GAME HIGHS: DEFENSIVE

Total Tackles
Solo Tackles

3 vs. San Francisco 49ers, Oct 10, 2021

2 vs. San Francisco 49ers, Oct 10, 2021

...1 more at 2.

**Special Teams Tackles** 2 vs. Buffalo Bills, Nov 15, 2020

# JAMES WIGGINS

<u>38 | SAFETY | 5-11 | 209</u>

**COLLEGE:** Cincinnati

**HOW ACQUIRED: D7a-21** 

YEARS NFL/CARDINALS: 2/2

**HOMETOWN:** Miami, FL

**DOB:** April 26, 1997



#### **NOTECARDS**

■ Named a second-team All-American by the Associated Press and was a semifinalist for the Jim Thorpe Award in 2020 after helping lead a Cincinnati defense which led the AAC and ranked in the top-15 in the NCAA in rush defense, pass efficiency, scoring and total defense.

#### **PRO CAREER:**

Selected by the Cardinals with their first pick of the seventh round (243rd overall) in the 2021 NFL Draft out of Cincinnati. Released on 8/31/21 and signed to the Cardinals practice squad on 9/1/21. Signed to Arizona's active roster from the team's practice squad on 10/13/21. Placed on injured reserve on 12/4/21.

**2021:** Played in three games as a rookie ... saw action on special teams in his NFL debut @ Cle (10/17) ... recorded his first career tackle on special teams vs. Hou (10/24) ... inactive (knee) @ SF (11/7), vs. Car (11/14) and @ Sea (11/21) ... placed on injured reserve (knee) on 12/4.

#### **COLLEGE:**

Played 32 career games at Cincinnati (2016-20), collecting 87 tackles, five INTs (1 returned for a TD), 16 passes defensed and two forced fumbles ... two-time All-AAC selection and was a 2020 second-team All-American selection by the Associated Press ... in the final 22 games he appeared in at UC, team posted a 20-2 record, including an 9-0 mark in 2020 ... earned invite to the 2021 Reese's Senior Bowl ... returned from injury and started all nine games he appeared in as a senior in 2020 ... Cincinnati went 9-0 in his nine starts (DNP in Peach Bowl vs. Georgia) and finished the year with a #9 ranking in the final AP poll ... earned first-team All-American honors from The Athletic, second-team All-American honors from the Associated Press and added first-team All-AAC honors ... semifinalist for the Jim Thorpe Award ... helped lead a defense which led the AAC and ranked in the top-15 in the NCAA in rushing, pass efficiency, scoring and total

defense ... finished the year with 32 tackles, seven passes defensed, a sack, an INT and a forced fumble ... semifinalist for the 2020 Mayo Clinic Comeback Player of the Year Award ... gave up only 11 catches for 84 yards on 32 targets, an average of 2.63 yards per target which ranked second in the nation ... suffered an ACL injury in practice two days prior to the season opener and missed his entire junior campaign ... in his first year as a starter in 2018, earned second-team All-AAC honors after setting career highs in tackles (54), INTs (4), INT return yards (83), passes defensed (9) to go along with a forced fumble in 13 games as he helped lead Cincinnati to an 11-2 record and #24 ranking the final AP poll ... had multiple tackles in 12 of 13 games played ... scored his first college TD on an 86-yard INT return in OT @ SMU (10/27), giving Cincinnati its first OT win in 10 years; marked the fourth-longest INT return TD in school history ... played in 10 games on special teams and as a reserve safety, recording one tackle as a sophomore ... redshirted as a true freshman.

#### **PERSONAL:**

Attended South Dade (FL) High School where he was starred at both WR and CB ... ranked the #13 cornerback in the state of Florida by Scout.com following a prep career in which he totaled 190 tackles and six INTs ... earned first-team All-Dade County honors by the Miami Herald and was third-team All-State in Class 8A by the Associated Press as a senior ... also competed in track and field, participating in the 100-meter dash, the high-jump and long-jump ... chose to attend UC over offers from Miami (FL), Louisville, Illinois, Purdue, Temple, USF and UCF ... named fellow former South Dade standout Antrel Rolle as someone he models his game after; Rolle was the Cardinals first round pick (8th overall) in the 2005 NFL Draft.

							\	NIG	GII	NS (	CAF	REE	R S	TΑ	TS												
							T.	ACKLI	ES			IN	ITERC	EPT	IONS	;	1	FUIV	IBLE	S			ST			MIS	SC
DATE	TEAM	GP	GS	TK	S	Α	TFL	YDS	SK	YDS	QBH	NO	YDS	LG	TD	PD	FF	FR	TD	YDS	TK	S	Α	FF	FR	S	Α
2021	Cardinals	3	0	0	0	0	0	0	0.0	0.0	0	0	0	0	0	0	0	0	0	0	0	0	0	0	0	0	0
NFL TO	OTALS	3	0	0	0	0	0	0	0.0	0.0	0	0	0	0	0	0	0	0	0	0	0	0	0	0	0	0	0

# DARREL WILLIAMS 24 RUNNING BACK 5-11 21

COLLEGE: LSU

**HOW ACQUIRED: FA-22** 

**ROUND -1:** Oth Overall

**HOMETOWN:** Marrero, La.

**DOB:** April 15, 1995



#### **NOTECARDS**

- Originally entered the NFL as a rookie free agent with the Kansas City Chiefs in 2018 out of LSU. Spent his first four seasons (2018-21) with the Chiefs before signing with Arizona on 5/31/22 as a free agent.
- Appeared in 51 games (seven starts) with Kansas City during the regular season and rushed for 912 yards and 10 TDs on 237 carries while adding 83 receptions for 762 yards and four TDs. Also appeared in seven postseason games (one start) and had 148 yards and two TDs on 32 carries and seven receptions for 35 yards.
- Coming off his best season in 2021 when he established career highs in rushing attempts (144), rushing yards (558), rushing TDs (6), receptions (47), receiving yards (452), receiving TDs (20), total scrimmage yards (1,010) and total TDs (8).
- One of seven of just seven players in the NFL last season with 500+ rushing yards and 400+ receiving yards (Najee Harris, Austin Ekeler, Alvin Kamara, Leonard Fournette, Cordarrelle Patterson, D'Andre Swift).

#### **PRO CAREER:**

Signed by Kansas City as an undrafted rookie free agent on 5/5/18 and played 51 games (seven starts) during his first four seasons. Signed a one-year extension to remain with the Chiefs on 3/16/21. Signed a one-year contract with Arizona on 5/31/22 as a free agent.

**2021:** Played in all 17 games (seven starts) during the regular season and established career highs in rushing attempts (144), rushing yards (558), rushing TDs (6), receptions (47), receiving yards (452), receiving TDs (20), total scrimmage yards (1,010) and total TDs (8) ... after posting 10+ rushing attempts in a game just three times in his first three seasons, had double-digit rushing attempts in seven outings in '21 ... had at least 40 yards rushing in all seven games in which he had double-digit carries, after surpassing 40 rushing yards just twice in his first three seasons ... surpassed 100+ scrimmage yards in a game three times and had two multi-TD performances ... had a career-high 21 rushing attempts for 62 yards and two TDs @ Was (10/17) ... caught nine passes for a career-high 101 yards and a TD and ran 11 times for 43 yards @ LV (11/14); marked his first career 100-yard performance (rushing or receiving) and joined

Kareem Hunt (105 vs. NE on 10/14/18) as the only Chiefs RBs in five years to have 100+ receiving yards in a game ... ran for a career-high 88 yards on 14 carries and two TDs @ Cin (1/2/22) ... appeared in the AFC Wild Card vs. Pit (1/16/22) and the AFC Championship game vs. Cin (1/30/22).

#### COLLEGE:

Played four seasons at LSU (2014-17) where he rushed for 1,651 yards and 19 TDs with 38 receptions for 462 yards ... became first player in school history to record 100+ yards rushing and receiving in the same game vs. Ole Miss (10/17) in 2017 ... had three games with 100+ rushing yards in his collegiate career ... named one of LSU's two recipients of the Charles McClendon MVP award along with LB Devin White in 2017 ... played in the 2018 Senior Bowl.

#### **PERSONAL:**

Attended John Ehret (Marrero, LA) High School ... led his school to the 2013 district title as a senior, running for a school record 2,201 yards and 32 TDs ... started at quarterback as a junior and ran for more than 1,000 yards and scored 27 TDs ... member of the Baton Rouge Advocate Second Dozen.

					WILLIA	AMS CA	REER	STAT	ΓS				
					RU	SHING				REC	EIVING		
DATE	TEAM	GP	GS	NO.	YDS.	AVG.	LG	TD	NO.	YDS.	AVG.	LG	TD
2018	Chiefs	6	0	13	44	3.4	8	0	3	27	9.0	11t	1
2019	Chiefs	12	0	41	141	3.4	41	3	15	167	11.1	52	1
2020	Chiefs	16	0	39	169	4.3	13t	1	18	116	6.4	15	0
2021	Chiefs	17	7	144	558	3.9	21	6	47	452	9.6	38t	2
NFL TO	OTALS	51	7	237	912	3.8	41	10	83	762	9.2	52	4

				WI	LLIAM:	SPOST	SEAS	ON S	IAIS				
					RU:	SHING				REC	EIVING		
DATE	TEAM	GP	GS	NO.	YDS.	AVG.	LG	TD	NO.	YDS.	AVG.	LG	TD
2018	Chiefs	2	0	3	9	3.0	6t	1	0	0	0.0	0	0
2020	Chiefs	3	1	28	135	4.8	16	1	7	35	5.0	9	0
2021	Chiefs	2	0	1	4	4.0	4	0	0	0	0.0	0	0
NFL TO	TALS	7	1	32	148	4.6	16	2	7	35	5.0	9	0

#### SINGLE-GAME HIGHS: OFFENSIVE

**Rush Attempts** 21 at Washington Football Team, Oct 17, 2021 **Rushing Yards** 88 at Cincinnati Bengals, Jan 02, 2022 Rushing Average 6.9 vs. Baltimore Ravens, Sep 22, 2019 **Longest Runs** 41 vs. Baltimore Ravens, Sep 22, 2019 **Rushing TDs** 2 at Cincinnati Bengals, Jan 02, 2022

...2 more at 2.

Receptions 9 at Las Vegas Raiders, Nov 14, 2021 **Receiving Yards** Receiving Average Longest Reception **Receiving TDs** 

All-Purpose Yards **Most TDs** 

101 at Las Vegas Raiders, Nov 14, 2021 20.0 vs. Denver Broncos, Dec 05, 2021 52 vs. Houston Texans, Oct 13, 2019 1 vs. Las Vegas Raiders, Dec 12, 2021 ...3 more at 1.

144 at Las Vegas Raiders, Nov 14, 2021 2 at Cincinnati Bengals, Jan 02, 2022

...2 more at 2.

#### SINGLE-GAME HIGHS - POSTSEASON: OFFENSIVE

**Rush Attempts** 13 vs. Buffalo Bills, Jan 24, 2021

...1 more at 13.

**Rushing Yards** 78 vs. Cleveland Browns, Jan 17, 2021 Rushing Average 6.0 vs. Cleveland Browns, Jan 17, 2021 **Longest Runs** 16 vs. Cleveland Browns, Jan 17, 2021 Rushing TDs 1 vs. Buffalo Bills, Jan 24, 2021

...1 more at 1.

Receptions 4 vs. Cleveland Browns, Jan 17, 2021 **Receiving Yards Receiving Average Longest Reception** 

All-Purpose Yards Special Teams Tackles 1 vs. New England Patriots, Jan 20, 2019

Most TDs

16 vs. Cleveland Browns, Jan 17, 2021 4.0 vs. Cleveland Browns, Jan 17, 2021 9 at Tampa Bay Buccaneers, Feb 07, 2021

...2 more at 9.

94 vs. Cleveland Browns, Jan 17, 2021

...1 more at 1.

1 vs. Buffalo Bills, Jan 24, 2021

...1 more at 1.

#### CARDINALS PARTNER WITH HUMANE SOCIETY FOR DOGGIE DRAFT

In an effort to promote pet adoptions, the Arizona Cardinals and the Arizona Humane Society partnered to bring fans the first-ever "Arizona Cardinals Doggie Draft" to coincide with the 2022 NFL Draft. The special online event ran from Monday, April 25 through Sunday, May 1.

Throughout NFL Draft week, the Cardinals featured seven of Arizona Humane Society's longest residents who were looking for a family. Each dog had its own special draft card on the team's Pup Prospect page that included a brief bio, age, gender and the size of the adoptable doggie draftee. A new dog was featured daily, varying in age and breed.

As part of this unique adoption event, some dogs featured on the

Pup Prospect page had their adoption fees waived. All adoptable pets at the Arizona Humane Society also came spayed/neutered, microchipped, were up to date on vaccines and had a free VCA Animal Hospital wellness exam.

To help kick off the week-long event, the Arizona Humane Society hosted a Gridiron Scrimmage on Monday that featured adoptable dogs including the Bird(Dog) Gang of Budda Barker, J.J. Wagg, DeAndre Pupkins and Violet.



# MAXX WILLIAMS

87 | TIGHT END | 6-4 | 252

**COLLEGE:** Minnesota

**HOW ACQUIRED: UFA-19 (Bal)** 

**YEARS NFL/CARDINALS: 8/4** 

**HOMETOWN:** Waconia, MN

**DOB:** April 12, 1994



#### **NOTECARDS**

- Selected by Baltimore in the second round (55th overall) of the 2015 NFL Draft, Williams joined the Cardinals as a free agent in 2019 and appeared in 30 games (23) in his first three seasons (2019-21) with Arizona.
- Totaled 102 receptions for 994 yards and six TDs in 72 games (44 starts) during his first seven NFL seasons with the Ravens (2015-18) and Cardinals (2019-21).
- Started each game he was active for in 2021 for an offense that ranked in the NFL's top 10 for passing yards (4,619), rushing yards (2,076) and rushing TDs (23). Helped Arizona gain the second-most total net yards (6,352) and score the second-most points (449) in franchise history in 2021. After suffering a season-ending injury, created the ☑To The Maxx☑ game MVP award in Week 11 highlighting his teammates' on-field success.
- Helped the NFL's sixth-ranked offense and seventh-ranked rushing attack gain the third-most total net yards (6,153) and score the fifth-most points (410) in franchise history in 2020.
- Part of the NFL's 10th-ranked rushing offense (1,990 yards) in 2019 that averaged a single-season franchise-record 5.03 yards per carry (second in the NFL).

#### **PRO CAREER:**

Originally selected by Baltimore in the second round (55th overall) of the 2015 NFL Draft. Signed a one-year contract with the Cardinals on 5/3/19 and signed a two-year extension on 11/16/19 that has kept him with the Cardinals through the 2021 season. Re-signed a one-year contract with Arizona on 3/16/22.

**2021:** Started all five games he was active for and recorded 16 receptions for 193 yards and one TD before being placed on injured reserve (knee) in Week 6 ... started for an offense that gained 416 total yards, converted 22 first downs and scored five TDs in the season opener @ Ten (9/12) ... recorded career highs in receptions (seven) and receiving yards (94) vs. Min (9/19); his 94 receiving yards is the most by a Cardinals TE since Rob Awalt (105) vs. Dal (11/12/89) ... hauled in three receptions for 19 yards (6.3 avg.) including a first down conversion on a Cardinals scoring drive @ Jax (9/26) ... caught five passes for 66 yards (13.2 avg.) and a TD @ LAR (10/3); in Weeks 2-4, posted receiving yardage totals (94 yards in Week 2 and 66 yards in Week 4) that exceed his career high from his first 68 games (53 yards @ Cin on 1/3/16 with Bal) ... notched a 14-yard reception late in the first half to bring the Cardinals offense into 49er territory vs. SF (10/10); was injured on the play (knee) and did not return ... placed on injured reserve (knee) on 10/13.

#### **COLLEGE:**

Played 25 games (17 starts) in two seasons (2013-14), posting 61 receptions for 986 yards and 13 TDs (10th in school history) ... earned multiple first-team and second-team All-American,

first-team All-Big Ten and Kwalick Clark Big Ten TE of the Year honors in 2014 ... received the College Football Performance Awards Tight End Trophy and was tabbed a John Mackey Award finalist after posting team highs in catches (36), receiving yards (569) and receiving TDs (eight) as a senior ... his 569 receiving yards and eight TDs that season set single-season school records by a TE ... declared for the NFL Draft following his redshirt sophomore season ... led the Gophers in receiving yards (417) and tied for the team lead in receptions (25) and receiving TDs (five) as a freshman in 2013 ... redshirted in 2012.

#### **PERSONAL:**

Attended Waconia (MN) High School where he threw for 784 yards and eight TDs and rushed for 902 yards and 13 TDs on 120 carries as a senior QB in 2011 ... also had 80 tackles and two INTs on defense that year ... played in Semper Fidelis All-American Bowl as a punter following his senior year, but also saw action at tight end, catching a TD pass in the game ... earned All-State honors from the AP and Minnesota Vikings ... father, Brian, lettered at Minnesota from 1986-88 and was then drafted by and played for the New York Giants (O-line) from 1989-99 ... grandfather, Bob, was an All-American QB at Notre Dame who was selected #2 overall by the Bears in the 1951 draft and played three seasons (1951-52 and 1955) for Chicago; Bob was inducted into the College Football Hall of Fame in 1988 ... mother, Rochelle, played volleyball at Minnesota from 1984-87 and received the Big Ten Medal of Honor in 1988 ... uncle, Ron, played football for the Gophers and played two seasons of professional football for Barcelona in the World League of American Football.

					WILLIA	AMS CA	REER	STAT	rs				
					REC	EIVING				RU:	SHING		
DATE	TEAM	GP	GS	NO.	YDS.	AVG.	LG	TD	NO.	YDS.	AVG.	LG	TD
2015	Ravens	14	7	32	268	8.4	28	1	0	0	0.0	0	0
2016	Ravens	4	0	0	0	0.0	0	0	0	0	0.0	0	0
2017	Ravens	11	8	15	86	5.7	17	1	2	6	3.0	4	0
2018	Ravens	13	6	16	143	8.9	25	1	3	8	2.7	7	0
2019	Cardinals	16	10	15	202	13.5	28	1	0	0	0.0	0	0
2020	Cardinals	9	8	8	102	12.8	42	1	0	0	0.0	0	0
2021	Cardinals	5	5	16	193	12.1	34	1	0	0	0.0	0	0
NFL TO	TALS	72	44	102	994	9.7	42	6	5	14	2.8	7	0

				WI	LLIAM:	S POST	SEAS	ON ST	ΓATS				
					REC	EIVING				RUS	SHING		
DATE	TEAM	GP	GS	NO.	YDS.	AVG.	LG	TD	NO.	YDS.	AVG.	LG	TD
2018	Ravens	1	1	1	8	8.0	8	0	0	0	0.0	0	0
NFL TO	TALS	1	1	1	8	8.0	8	0	0	0	0.0	0	0

#### SINGLE-GAME HIGHS: RECEIVING

Receptions 7 vs. Minnesota Vikings, Sep 19, 2021
Receiving Yards 94 vs. Minnesota Vikings, Sep 19, 2021
Receiving Average 14.7 vs. Cincinnati Bengals, Sep 27, 2015

**Longest Reception** 42 vs. Philadelphia Eagles, Dec 20, 2020 **Receiving TDs** 1 at Los Angeles Rams, Oct 03, 2021

...5 more at 1.

Most TDs 1 at Los Angeles Rams, Oct 03, 2021

...5 more at 1.

#### SINGLE-GAME HIGHS - POSTSEASON: RECEIVING

Receptions 1 vs. Los Angeles Chargers, Jan 06, 2019
Receiving Yards 8 vs. Los Angeles Chargers, Jan 06, 2019
Longest Reception 8 vs. Los Angeles Chargers, Jan 06, 2019

Miscellaneous Tackles 1 vs. Los Angeles Chargers, Jan 06, 2019

Miscellaneous Tackles 1 vs. Los Angeles Chargers, Jan 06, 2019

#### CARDINALS TO BE FEATURED IN SECOND INSTALLMENT OF HARD KNOCKS IN SEASON

In May it was announced that the second half of the Cardinals upcoming 2022 season will be featured on television's most acclaimed sports reality franchise HARD KNOCKS, which last year expanded its programming platform with the introduction of a multi-episode, in-season edition. HBO Sports and NFL Films will team up to bring fans *HARD KNOCKS IN SEASON: THE ARIZONA CARDINALS* this fall for an all-access primetime docuseries on the franchise.

The 18-time Emmy-winning weekly series will deliver its signature all access coverage to document Arizona in-season and in real time, following the Cardinals as the team navigates the challenges of an NFL season and battles to return to the post-season. The series will be available on HBO and to stream on HBO Max during the 2022 NFL season beginning in November.

HARD KNOCKS IN SEASON debuted last fall with the engaging and eventful drama of the Indianapolis Colts' 2021 regular season journey.



"Last season Hard Knocks made an unprecedented leap, documenting an NFL regular season in real time for the first time ever with the Indianapolis Colts," said Keith Cossrow, NFL Films Vice President and Senior Coordinating Producer. "It was a vivid and illuminating look at the life of an NFL team. This season, we are eager to build on that success and go even further with one of the most exciting teams in the NFL. We can't wait to get to work in Arizona, and we thank Michael Bidwill, Steve Keim, Coach Kingsbury and the entire Cardinals organization for this opportunity."

This will mark the Cardinals first appearance as part of the Hard Knocks franchise, which originally launched in 2001.

# MARCO WILSON 20 CORNERBACK 6-0 191

**COLLEGE:** Florida

**HOW ACQUIRED: D4-21** 

**YEARS NFL/CARDINALS: 2/2** 

**HOMETOWN:** Fort Lauderdale, FL

**DOB:** March 3, 1999



#### **NOTECARDS**

- Selected by the Cardinals in the fourth round (136th overall) of the 2021 NFL Draft out of Florida. Arizona entered the draft with the 160th overall selection in the fifth round and traded up 24 spots to select Wilson.
- Became just the second Florida player selected by the Arizona in the last 22 years OL D.J. Humphries (24th overall in the 2015 NFL Draft) and the 11th Gator ever drafted by the Cardinals.
- In his rookie campaign, started 13 of the 14 games he was active for registering 48 tackles (40 solo), one tackle for loss, four passes defensed and two forced fumbles.
- Started all but one of the 36 games he played in for the Gators and was part of three consecutive bowl teams 2018 Peach Bowl, 2019 Orange Bowl and 2020 Cotton Bowl including back-to-back 10-win squads during the 2018-19 campaigns.
- Trained in Arizona with former high school teammate and fellow 2021 NFL Draft pick Patrick Surtain II. The two were coached by their fathers at American Heritage High School in Plantation, FL, a program that regularly produces Division I cornerbacks. Wilson, Surtain II and Jaguars second-round pick CB Tyson Campbell played together for the Patriots and won a pair of state titles (2014 and '16).

#### **PRO CAREER:**

Selected by the Cardinals in the fourth round (136th overall) of the 2021 NFL Draft out of Florida.

2021: Played in 14 games (13 starts) during his rookie campaign and recorded 48 tackles (40 solo), one tackle for loss, four passes defensed and two forced fumbles ... started in his NFL debut and notched three tackles for a defense that held Tennessee to 248 yards of offense (the second-lowest total in the NFL in Week 1) @ Ten (9/12) ... saw action on special teams and notched one defensive tackle before leaving the game due to injury vs. Min (9/19) ... started and registered six tackles (all solo), one forced fumble and one pass defensed to force a Jaguars punt leading to a Cardinals score on the next drive @ Jax (9/26) ... tallied eight tackles (six solo) for a defense that allowed 20 or fewer points in its third game (an NFL-high through Week 4) @ LAR (10/3) ... inactive (ribs) vs. SF (10/10) ... registered five tackles (all solo) and one pass defensed for a defense that held the NFL's sixth-ranked scoring offense (28.4 ppg) to just 14 points @ Cle (10/17) ... totaled five tackles (all solo) for a defense that held the Texans to just 42 rushing yards and shut them out in the second half vs. Hou (10/24) ... recorded three solo tackles and added a forced fumble vs. Green Bay (10/28) ... tallied four tackles (one solo) for a defense that held the NFL's 10th-ranked rushing offense to just 39 yards on 11 carries @ SF (11/7) ... registered a solo tackle and two passes defensed for a defense that held the Seahawks to just 13 points and has allowed 20 or fewer points an NFL-leading eight games through Week 11 @ Sea (11/21) ... made three solo tackles for a defense whose +112 point differential on the road leads the NFL this season through Week 13 @ Chi (12/5) ... inactive (shoulder) Weeks 17-18 ... in his return from injury, registered a tackle in his playoff debut @ LAR (1/17/22).

#### COLLEGE:

Wilson played 36 games (35 starts) in four seasons (2017-20) for the Gators, totaling three INTs, 20 passes defensed and 103 tackles ... started all 11 games during his true freshman campaign and returned from a knee injury that ended his sophomore season to start 22 of his final 23 games at Florida ... played 10 games (nine starts) and recorded 33 tackles, four passes defensed and his first-career fumble recovery as a senior in 2020 ... helped lead the #13-ranked Gators to an appearance in the SEC Championship Game and a bid to the Cotton Bowl ... returned from a season-ending knee injury the previous year to start all 13 games in 2019 ... set career highs with 36 tackles and three INTs (second most on the team), while adding 2.5 tackles for loss and five passes defensed ... helped lead the 11-2 Gators to a #6 ranking in the final AP poll and an Orange Bowl victory over Virginia ... named preseason third-team All-SEC and appeared in two games before suffering a season-ending knee injury in Week 2 against Kentucky ... started all 11 games as a true freshman, joining Joe Haden (2007), Janoris Jenkins (2008) and Marcus Roberson (2011) as the only players in program history to start at CB in a season opener ... named to the coaches Freshman All-SEC team ... had 34 tackles and a teamhigh 10 passes defensed, the most by a Florida true freshman since Vernon Hargreaves (11 in 2013).

#### **PERSONAL:**

Prepped at American Heritage (Plantation, FL) High School where he helped lead the Patriots to FHSAA 5A state titles in 2014 and 2016 ... earned USA Today All-American recognition with 20 tackles and three INTs (one returned for a TD) as a senior in 2016 ... also named a first-team DB on the 2016 5A All-Broward team and participated in the 2016 New Jersey regionals of 'The Opening', making the cut for the finals in Beaverton, Oregon ... sat out his junior season while recovering from a knee injury ... also ran track, claiming a 2A state championship as a junior ... brother, Quincy, also played CB at Florida and was drafted in the second round (46th overall) of the 2017 NFL Draft by Indianapolis ... father, Chad, played at the University of Miami from 1992-94 with Ray Lewis, Warren Sapp and Dwayne ⊠The Rock Johnson ... Chad owns All Eyes DB camp, a South Floridabased organization that coaches and trains defensive backs and linebackers ... coached in high school by Patrick Surtain Sr., father of fellow 2021 NFL Draft pick and former high school teammate Patrick Surtain II.

							٧	VIL:	SO	N C	ARI	EEF	≀ ST	Α	ΓS												
							TA	CKLE	S			IN	ITERC	EPT	IONS	;	ı	FUIV	IBLE:	s			ST			MIS	SC
DATE	TEAM	GP	GS	TK	S	Α	TFL	YDS	SK	YDS	QBH	NO	YDS	LG	TD	PD	FF	FR	TD	YDS	TK	S	Α	FF	FR	S	Α
2021	Cardinals	14	13	48	40	8	1	1	0.0	0.0	0	0	0	0	0	4	2	0	0	0	0	0	0	0	0	0	0
NFL TO	OTALS	14	13	48	40	8	1	1	0.0	0.0	0	0	0	0	0	4	2	0	0	0	0	0	0	0	0	0	0

						,	WI	LSC	N	POS	STSI	EAS	108	I S	TΑ	TS											
							T.	ACKLI	ES			IN	ITERC	EPT	IONS	;		FUN	IBLE:	S			ST			MIS	SC
DATE	TEAM	GP	GS	TK	S	Α	TFL	YDS	SK	YDS	QBH	NO	YDS	LG	TD	PD	FF	FR	TD	YDS	TK	S	Α	FF	FR	S	Α
2021	Cardinals	1	1	1	0	1	0	0	0.0	0.0	0	0	0	0	0	0	0	0	0	0	0	0	0	0	0	0	0
NFL TO	TALS	1	1	1	0	1	0	0	0.0	0.0	0	0	0	0	0	0	0	0	0	0	0	0	0	0	0	0	0

#### SINGLE-GAME HIGHS: DEFENSIVE

**Total Tackles** 8 at Los Angeles Rams, Oct 03, 2021 Solo Tackles

6 at Los Angeles Rams, Oct 03, 2021

...1 more at 6.

**Passes Defensed** 2 at Seattle Seahawks, Nov 21, 2021 **Forced Fumbles** 1 vs. Green Bay Packers, Oct 28, 2021

...1 more at 1.

**Tackles For Loss** 1 vs. Los Angeles Rams, Dec 13, 2021

SINGLE-GAME HIGHS - POSTSEASON: DEFENSIVE

**Total Tackles** 

1 at Los Angeles Rams, Jan 17, 2022

# **CHANDLER** LINEBACKER

**COLLEGE:** Auburn

HOMETOWN: Acworth, GA

**DOB:** April 25, 1999

**HOW ACQUIRED: UDFA-22** 





Played in 43 career games and recorded 140 tackles (80 solo), 9.5 tackles for loss, two INTs, five passes defensed and a fumble recovery ... opted out of the 2020 season due to COVID-19 concerns ... as a senior in 2021, was named a team captain and appeared in 13 games, finishing tied for the team lead in tackles (95) while adding five tackles for loss, an INT and four passes defensed ... member of the SEC academic honor roll ... as a junior in 2019, appeared in 13 games and finished with 27 tackles, 4.5 tackles for loss and an INT ... saw action in nine games as a reserve LB and totaled 10 tackles as a sophomore in 2018 ... played in eight games as a backup LB as a true freshman in 2017 and finished the year with eight tackles.

#### **PERSONAL:**

Attended North Cobb (Kennesaw, GA) High School where he had 124 tackles and 15 tackles for loss as a senior in 2016 ... named Class 7A All-State and earned regional Defensive Player of the Year honors as a senior ... selected to play in the Under Armour All-American Game and received the 2019 Hard-Fighting Soldier award from the Fellowship of Christian Athletes ... member of Auburn's task force on inclusion and race relations and the NFF Hampshire Honor Society ... earned his bachelor's degree from the College of Liberal Arts and is working towards a master's degree in the College of Education.





# **2021 FINAL STATISTICS**

WON 11, LOST 6 09/12 W	,	20.12		at Ta					7 216
09/12 W 09/19 W		38-13 34-33			nnessee				7,216 1,264
,				Minn					
03/20		31-19			ksonville				8,012
10/03 W 10/10 W		37-20			Rams rancisco				0,003
,		17-10							2,716
10/17 W 10/24 W		37-14 31-5			veland				7,431
10/24 W		21-24		Houst					0,297 3,696
11/07 W		31-17		Greer	n Francisco				9,012
11/07 W		10-34		Carol					2,400
11/21 W		23-13		at Sea					8,833
12/05 W		33-22		at Ch					0,803
12/13 L		23-30		L.A. R	-				3,999
12/19 L		12-30		at De					5,211
12/15 L		16-22			napolis				3,900
01/02 W		25-22		at Da					3,459
01/09 L		30-38		Seatt					3,858
,			021 TEA						-,
							ARI	(	OPP.
FIRST DOWNS							367		336
Rushing							127		109
Passing							214		192
Penalty							26		35
Third Down-Made						100/			/207
Third Down Efficie							.2%		3.2%
Fourth Down-Ma							/29		4/30
Fourth Down Effic	ciency						.6%		5.7%
TOTAL NET YARDS							352		,597
Avg. Per Game							73.6		29.2
Total Plays						1,	126	1	,028
Avg. Per Play						_	5.6		5.4
NET YARDS RUSHING							076		,952
Avg. Per Game							22.1	1	14.8
Total Rushes							496		426
Avg. Per Rush							4.2 276	•	4.6
NET YARDS PASSING Avg. Per Game							<b>276</b> 51.5		<b>,645</b> 14.4
Sacked/Yards Los	t					39/			/227
Gross Yards	L						619		,872
Attempts/Comple	ations					591/			/367
Pct. of Completio							.2%		5.4%
Had Intercepted						,,	11	0.	13
PUNTS/AVERAGE						52/4		58/	46.8
Net Punting Avera	age						11.8		42.0
PUNT RETURN/AVG.	Ū					26/	9.2	30	/8.8
KICKOFF RETURN/AVG.						29/2			21.1
INTERCEPTION RETURN/AV	G.					13/1	9.0	11/	20.7
PENALTIES/YARDS						114/		100/	
FUMBLES/BALL LOST						3	0/4	28	3/14
TOUCHDOWNS							52		42
Rushing							23		10
Passing							27		30
Returns							2		2
EXTRA POINTS/ATTEMPTS						47	/49	35	5/39
TWO POINT CONVERSION/A	ATT.						0/3		3/3
FIELD GOALS/ATTEMPTS  AVG. TIME OF POSSESSION							/37		3/28 8:44
SCORE BY PERIODS		01		Q2	02		l:16	OT	o. <del>44</del> P1
TEAM		<b>Q1</b> 106		23	Q3 128	<b>Q</b> 4		0	44
OPPONENTS		60		33	87	86		0	36
SCORING	TD	RU	PA	RT	K-PAT	FG	2PT	S	P
M. Prater	0	0	0	0	47/49	30/37	0	0	13
J. Conner	18	15	3	0	0/0	0/0	0	0	10
D. Hopkins	8	0	8	0	0/0	0/0	0	0	4
C. Kirk	5	0	5	0	0/0	0/0	0	0	3
K. Murray	5	5	0	0	0/0	0/0	0	0	3
	3	0	3	0	0/0	0/0	0	0	1
	3	0	3	0	0/0	0/0	0	0	1
A. Green	3	0	3	0	0/0	0/0	0	0	1
A. Green A. Wesley	2	2	0	0	0/0	0/0	0	0	1
A. Green A. Wesley C. Edmonds		0	0	1	0/0	0/0	0	0	
A. Green A. Wesley C. Edmonds Z. Allen	1		0	0	0/0	0/0	0	0	
A. Green A. Wesley C. Edmonds Z. Allen E. Benjamin	1 1	1				0.10	0		
A. Green A. Wesley C. Edmonds Z. Allen E. Benjamin R. Moore	1 1 1	1 0	1	0	0/0	0/0		0	
Z. Ertz A. Green A. Wesley C. Edmonds Z. Allen E. Benjamin R. Moore B. Murphy Jr.	1 1 1	1 0 0	1 0	1	0/0	0/0	0	0	
A. Green A. Wesley C. Edmonds Z. Allen E. Benjamin R. Moore B. Murphy Jr. M. Williams	1 1 1 1	1 0 0 0	1 0 1	1 0	0/0 0/0	0/0 0/0	0 0	0 0	
A. Green A. Wesley C. Edmonds Z. Allen E. Benjamin R. Moore B. Murphy Jr.	1 1 1	1 0 0	1 0	1	0/0	0/0	0	0	44

RUSHING	NO.		YDS	AVG		LONG		TD
J. Conner	202		752 502	3.7		35		15
C. Edmonds K. Murray	116 88		592 423	5.1 4.8		54 57		2 5
E. Benjamin	34		118	3.5		21t		1
R. Moore	18		76	4.2		26		0
C. McCoy	22		37	1.7		11		0
J. Ward	9		33 24	3.7		7 24		0
G. Dortch C. Kirk	1 1		24 11	24.0 11.0		24 11		0
C. Streveler	3		6	2.0		4		0
Z. Ertz	1		4	4.0		4		0
A. Lee	1		0	0.0		0		0
TEAM	496		2,076	4.2		57		23
OPPONENTS	426		1,952	4.6		62t		10
RECEIVING		NO.	YDS		VG	LONG		TD
C. Kirk A. Green		77 54	982 848		2.0 5.0	50 42		5 3
Z. Ertz		56	574		0.0	47t		3
D. Hopkins		42	572		3.0	55		8
R. Moore		54	435		.0	77t		1
C. Edmonds		43	311		.0	36		0
J. Conner		37 19	375 208		0.0	45t		3
A. Wesley M. Williams		19	193		0.0 2.0	33 34		3 1
E. Benjamin		6	42		.0	12		0
D. Harris		3	10		.0	7		0
J. Ward		3	34		1.0	23		0
D. Daniels		1	0		.0	0		0
G. Dortch		3 1	15 13		.0 3.0	10 13		0
A. Isabella TEAM		415	4,612		1.1	77		0 <b>27</b>
OPPONENTS		367	3,872		0.6	64		30
INTERCEPTIONS	NO.		YDS	AVG		LONG		TD
B. Murphy Jr.	4		49	12.3		29t		1
B. Baker	3		101	33.7		77		0
J. Thompson	3		49	16.3		33		0
Z. Allen	1 1		25 23	25.0		25 23		0
R. Alford I. Simmons	1		0	23.0 0.0		0		0
TEAM	13		247	19.0		77		1
OPPONENTS	12		260	21.7		50		1
FUMBLES	FUM		LST	FF		REC		TD
R. Moore	3		1	0		0		0
C. McCoy	4		1	0		3		0
C. Edmonds	1		1	0		1		0
A. Lee K. Murray	3 13		1 0	0		2 13		0
C. Streveler	1		0	0		0		0
A. Hamilton	0		0	0		1		0
R. Hudson	2		0	0		0		0
C. Kirk	0		0	0		1		0
E. Benjamin M. Garcia	0 1		0 0	0		1 0		0
J. Conner	2		0	0		1		0
TEAM	30		4	0		23		0
OPPONENTS	28		14	0		7		0
PUNTING	NO.	YDS	AVG	NET	ТВ	IN	LG	В
A. Lee	51	2,501	49.0	41.9	5	12	62	0
R. Winslow	1	39	39.0	39.0	0	0	39	0
TEAM OPPONENTS	52 58	2,540 2,714		41.8 42.0	5 2	12 25	62 69	0
		-,,						
PUNT RETURNS R. Moore	RET 21		FC 10	YDS 171	8.1	LON 27	G	<b>TD</b> 0
B. Murphy Jr.	1		0	48	48.0	48		0
G. Dortch	3		0	24	8.0	17		0
C. Kirk	1		6	-5	-5.0	0		0
TEAM	26		16	238	9.2	48		0
OPPONENTS	30		8	265	8.8	27		0
KICKOFF RETURNS	NO.		YDS	AVG		LONG		TD
R. Moore	13 7		291 162	22.4 23.1		32 29		0
E. Benjamin	4		79	19.8		31		0
G Dortch	-		31	31.0		31		0
G. Dortch A. Isabella	1					14		0
G. Dortch A. Isabella D. Harris	1 2		26	13.0		14		U
A. Isabella D. Harris J. Ward	2 1		16	16.0		16		0
A. Isabella D. Harris J. Ward D. Daniels	2 1 1		16 6	16.0 6.0		16 6		0
A. Isabella D. Harris J. Ward D. Daniels TEAM	2 1 1 29		16 6 <b>611</b>	16.0 6.0 <b>21.1</b>		16 6 <b>32</b>		0 0 <b>0</b>
A. Isabella D. Harris J. Ward D. Daniels TEAM OPPONENTS	2 1 1 29 20		16 6 <b>611</b> <b>421</b>	16.0 6.0 <b>21.1</b> <b>21.1</b>		16 6 32 35		0 0 0 0
A. Isabella D. Harris J. Ward D. Daniels TEAM OPPONENTS FIELD GOALS	2 1 1 29 20 1-19		16 6 <b>611</b> <b>421</b> <b>20-29</b>	16.0 6.0 <b>21.1</b> <b>21.1</b> <b>30-39</b>		16 6 32 35 40-49		0 0 0 0 50+
A. Isabella D. Harris J. Ward D. Daniels TEAM OPPONENTS FIELD GOALS M. Prater	2 1 1 29 20		16 6 <b>611</b> <b>421</b>	16.0 6.0 <b>21.1</b> <b>21.1</b>		16 6 32 35		0 0 0 0 50+ 7/10
A. Isabella D. Harris J. Ward D. Daniels TEAM OPPONENTS FIELD GOALS	2 1 1 29 20 1-19 0/0		16 6 611 421 20-29 11/11	16.0 6.0 <b>21.1</b> <b>21.1</b> <b>30-39</b> 9/11		16 6 32 35 40-49 3/5		0 0 0 0 50+

2-Pt Conv: TM 0-3, OPP 3-3

SACKS: M. Golden 11.0, C. Jones 10.5, Z. Allen 4.0, J. Hicks 4.0, J. Phillips 3.0, B. Baker 2.0, I. Simmons 1.5, M. Dogbe 1.0, J. Mauro 1.0, J. Watt 1.0, B. Murphy Jr. 0.5, T. Vallejo 0.5, TM 40.0, OPP 39.0 FUM/LOST: K. Murray 13/0, C. McCoy 4/1, A. Lee 3/1, R. Moore 3/1, R. Hudson 2/0, J. Conner 2/0, C. Edmonds 1/1, C. Streveler 1/0, M. Garcia 1/0, TM 30/4, OPP 28/14

PASSING	ATT	CMP	YDS	CMP%	YDS/ATT	TD	TD%	INT	INT%	LONG	SACK	LOST	RATING
K. Murray	481	333	3,787	69.2	7.9	24	5.0	10	2.1	77t	31	286	100.6
C. McCoy	99	74	740	74.7	7.5	3	3.0	1	1.0	50	6	40	101.4
C. Streveler	9	6	36	66.7	4.0	0	0.0	0	0.0	17	2	17	74.3
C. Banjo	1	1	23	100.0	23.0	0	0.0	0	0.0	23	0	0	118.8
C. Kirk	1	1	33	100.0	33.0	0	0.0	0	0.0	33	0	0	118.8
A. Lee	1	0	0	0.0	0.0	0	0.0	0	0.0	00	0	0	39.6
TEAM	592	415	4,619	70.1	7.8	27	4.6	11	1.9	77t	39.0	343	100.5
OPPONENTS	561	367	3,872	65.4	6.9	30	5.3	13	2.3	64t	41.0	227	93.5

# 2021 FINAL STATISTICS (POSTSEASON)



WON 0, LOST 1		NICC:	M:14 C-	ud Dlav-	" Cama					RUSHING C. Edmond	•		NO. 8	YDS 28	AV0 3.5		LONG 10		
01/17 L		11-34	wiid Ca	ard Playo	.A. Rams			70	,625	J. Conner	5		4	28 19	5.5 4.8		11		
01/1/								70	,023	E. Benjami	2		4	8	2.0		5		
		20	21 TEA	M STATIS	STICS					K. Murray			2	6	3.0		7		
							ARI	OP		TEAM			18	61	3.4		11		
FIRST DOWNS							14		16	OPPONEN'	rs		38	140	3.7		35		
Rushing							6		4										-
Passing							7		11	RECEIVING			TAR	NO.	YDS	AVG	LON		
Penalty	/a						1		1	C. Kirk			11 6	6 5	51 32	8.0	23		
Third Down-Made							0/9	6/1		R. Moore			4	3	32 21	6.0 7.0	11 12		
Third Down Efficie							0.0%	46.2		Z. Ertz			3	2	21		2		
Fourth Down-Mad Fourth Down Effic							1/2 50.0%	0, 0.0		D. Daniels			3	0	0	1.0 0.0	0		
TOTAL NET YARDS	iericy					-	183	37		A. Green			2	2	26	13.0	13		
										E. Benjami	n		2	1	5	5.0	5		
Avg. Per Game							183.0 54	375	.0 57	J. Conner			2	0	0	0.0	0		
Total Plays							3.4		.6	A. Wesley	_		1	0	0	0.0	0		
Avg. Per Play NET YARDS RUSHING							5.4 <b>61</b>	14		C. Edmond TEAM	\$		34	19	137	7.2	23		
Avg. Per Game							61.0	140					18	14	242	17.3	41		
Total Rushes							18		.0 38	OPPONEN'	15		10	14	242	17.3	41		
Avg. Per Rush							3.4		.7	INTERCEPT	IONS		NO.	YDS	AVO		LONG		
NET YARDS PASSING							3.4 122	23		OPPONEN <sup>*</sup>	ΓS		2	3	1.5		3		
Avg. Per Game							122.0	235		FUMBLES			FUM	LST	FF		REC		
Sacked/Yards Lost							2/15	255		C. Kirk			1	0	0		1		
Gross Yards							137	24		TEAM			1	0	0		1		
Attempts/Comple	tions						34/19	18/1											
Pct. of Completion							55.9%	77.8		PUNTING		NO			NET	TB	IN	LG	
Had Intercepted	1						2		70 O	A. Lee		5			44.4	0	0	54	
PUNTS/AVERAGE						-	/48.2	5/39		TEAM		5			44.4	0	0	54	
Net Punting Avera	<b>70</b>					,	44.4	39		OPPONEN'	ΓS	5	5 19	98 39.6	39.6	0	5	45	
PUNT RETURN/AVG.	ge						1/0.0	2/9		PUNT RETU	JRNS		RET	FC	YDS	AVG	LON	NG .	
KICKOFF RETURN/AVG.							/15.0	2/14		C. Kirk			1	1	0	0.0	0		
INTERCEPTION RETURN/AVG							0/0.0	2/14		TEAM			1	1	0	0.0	0		
PENALTIES/YARDS							7/50	6/4		OPPONEN'	ΓS		2	3	19	9.5	11		
FUMBLES/BALL LOST							1/0	0/-		KICKOLL B	TUDNIC			VDC	****		1000		
TOUCHDOWNS							1/0		4	KICKOFF R	ETURNS		NO. 1	YDS 15	AV0 15.0		LONG 15		
Rushing							1		1	R. Moore			1	15	15.0		15		
Passing							0		2	TEAM									
Returns							0		1	OPPONEN'	15		2	28	14.0	,	21		
EXTRA POINTS/ATTEMPTS							0/0	4,		FIELD GOA	LS		1-19	20-29	30-3	9	40-49		
TWO POINT CONVERSION/A	тт						1/1	0,		M. Prater			0/0	0/0	0/0		0/0		
FIELD GOALS/ATTEMPTS							1/1	2,		TEAM			0/0	0/0	0/0		0/0		1
AVG. TIME OF POSSESSION							24:14	35:4		OPPONEN'	ΓS		0/0	0/0	1/1		1/1		(
										2-Pt Conv	A. Wesley 1	TM 1-1 C	DPP ∩-∩						
SCORE BY PERIODS		Q1		Q2	Q3		(4	ОТ	PTS	21100114.	A. Westey 2	., 1 1, 0							
TEAM		0		0	8		3	0	11										
OPPONENTS		7		14	7		6	0	34										
CORING	TD	RU	PA	RT	K-PAT	FG	2PT	S	PTS										
. Conner	1	1	0	0	0/0	0/0	0	0	6										
M. Prater	0	0	0	0	0/0	1/1	0	0	3										
A. Wesley	0	0	0	0	0/0	0/0	1	0	2										
ГЕАМ	1	1	0	0	0/0	1/1	1	0	11										
OPPONENTS	4	1	2	1	4/4	2/2	0	0	34										
ACKS: M. Golden 1.0, TM 1.0	0, <b>OPP</b>	2.0 <b>FUM/</b>	LOST:	C. Kirk 1/	0, <b>TM</b> 1/0, <b>0</b>	<b>)PP</b> 0/0													
PASSING		АТ	т	СМР	YDS		CMP%		YDS/ATT	TD	TD%	INT	INT%	LON	G SA	ck	LOST	RAT	ING
K. Murray		34		19	137		55.9		4.0	0	0.0	2	5.9	23			15	40	
TEAM		34		19	137		55.9		4.0	0	0.0	2	5.9	23			15	40	
		18		14	242		77.8		13.4	2	11.1	0	0.0	41			7		5.8



## 2021 DEFENSIVE STATISTICS

POS.	PLAYER	TKL.	AST.	сомв	TFL	SACKS/SK. YDS.	QH	FR	FF	INT./YDS.	PD
S	J. Thompson	78	42	120	3	0.0/0.0	2	0	0	3/49	7
LB	J. Hicks	75	41	116	7	4.0/38.0	5	2	1	0/0	5
LB	I. Simmons	68	34	102	4	1.5/6.0	4	0	4	1/0	7
S	B. Baker	63	35	98	6	2.0/5.0	3	1	0	3/101	7
СВ	B. Murphy Jr.	49	15	64	0	0.5/0.5	1	1	1	4/49	12
СВ	M. Wilson	40	8	48	1	0.0/0.0	0	0	2	0/0	4
LB	M. Golden	33	15	48	10	11.0/50.0	19	2	4	0/0	1
DL	Z. Allen	30	18	48	5	4.0/16.0	14	3	0	1/25	4
LB	C. Jones	31	10	41	12	10.5/79.5	26	1	6	0/0	4
СВ	R. Alford	30	7	37	1	0.0/0.0	0	0	0	1/23	4
СВ	A. Hamilton	25	4	29	1	0.0/0.0	0	0	0	0/0	4
DL	M. Dogbe	14	13	27	1	1.0/10.0	2	1	0	0/0	0
LB	Z. Collins	13	12	25	1	0.0/0.0	0	0	0	0/0	3
LB	D. Kennard	15	9	24	7	0.0/0.0	2	1	0	0/0	2
DL	C. Peters	10	14	24	3	0.0/0.0	0	1	0	0/0	1
DL	J. Phillips	14	8	22	3	3.0/20.0	4	0	0	0/0	2
DL	L. Fotu	8	11	19	2	0.0/0.0	0	0	1	0/0	3
DL	J. Watt	10	6	16	5	1.0/1.0	10	0	1	0/0	2
LB	D. Gardeck	11	3	14	1	0.0/0.0	4	1	0	0/0	0
LB	T. Vallejo	7	4	11	1	0.5/0.0	1	0	0	0/0	1
DL	R. Lawrence	6	5	11	0	0.0/0.0	0	0	0	0/0	0
	K. Peterson	6	2	8	0	0.0/0.0	0	0	0	0/0	0
LB	J. Walker	3	4	7	1	0.0/0.0	0	0	0	0/0	0
S	D. Thompson	3	2	5	0	0.0/0.0	0	0	0	0/0	0
СВ	B. Borders	3	0	3	0	0.0/0.0	0	0	0	0/0	0
	J. Whittaker	2	1	3	0	0.0/0.0	1	0	0	0/0	0
DL	Z. Kerr	1	2	3	0	0.0/0.0	0	0	0	0/0	0
	J. Mauro	1	2	3	1	1.0/1.0	1	0	0	0/0	0
LB	E. Turner	2	0	2	0	0.0/0.0	0	0	0	0/0	0
LB	K. Fitts	1	0	1	0	0.0/0.0	1	0	0	0/0	0
S	C. Banjo	0	1	1	0	0.0/0.0	0	0	0	0/0	0
LB	V. Dimukeje	0	1	1	0	0.0/0.0	1	0	0	0/0	0
	TOTALS	652	329	981	<b>76</b>	40.0/227.0	101	14	20	13/247	73

POS.	PLAYER	TKL.	AST.	COMB.
LB	D. Gardeck	7	6	13
СВ	A. Hamilton	6	3	9
TE	D. Harris	5	4	9
S	C. Banjo	5	1	6
RB	J. Ward	4	2	6
TE	D. Daniels	3	3	6
LB	J. Walker	5	0	5
LB	I. Simmons	3	1	4
S	C. Washington	3	1	4
LB	V. Dimukeje	3	0	3
S	D. Thompson	2	1	3
LS	A. Brewer	2	0	2
WR	A. Isabella	1	1	2
S	J. Thompson	1	1	2
LB	E. Turner	1	1	2
	T. Whitehead	0	2	2
LB	Z. Collins	1	0	1
WR	G. Dortch	1	0	1
RB	E. Benjamin	0	1	1
LB	K. Fitts	0	1	1
LB	T. Vallejo	0	1	1
	TOTALS	53	30	83

#### **DEFENSIVE SCORES**

(:35) T.Lawrence pass short right intended for J.Hollister INTERCEPTED by B.Murphy at JAX 29. B.Murphy for 29 yards. Play was a handoff to JAX 24-C.Hyde who then tossed back to JAX 16-T.Lawrence for the pass which was intercepted. @ JAX (09/26/21)

(14:55) (Shotgun) R.Wilson sacked at SEA 16 for -9 yards (C.Jones). FUMBLES (C.Jones) [C.Jones], RECOVERED by ARZ-Z.Allen at SEA 16. Z.Allen for 16 yards. vs. SEA (01/09/22)

Safety (0)

INT (1)

FR (1)

FR (0)

SPECIAL TEAMS BIG PLAYS

# 2021 DEFENSIVE STATS (POSTSEASON)



POS.	PLAYER	TKL.	AST.	COMB	TFL	SACKS/SK. YDS.	QH	FR	FF	INT./YDS.	PD
S	Thompson, Jalen	6	6	12	0	0.0/0.0	0	0	0	0/0	0
LB	Jones, Chandler	6	3	9	2	0.0/0.0	0	0	0	0/0	0
LB	Hicks, Jordan	2	6	8	0	0.0/0.0	0	0	0	0/0	0
LB	Vallejo, Tanner	3	4	7	2	0.0/0.0	0	0	0	0/0	0
СВ	Murphy Jr., Byron	4	1	5	0	0.0/0.0	0	0	0	0/0	0
S	Baker, Budda	2	2	4	0	0.0/0.0	0	0	0	0/0	0
DL	Allen, Zach	1	3	4	0	0.0/0.0	0	0	0	0/0	0
LB	Golden, Markus	2	1	3	1	1.0/7.0	1	0	0	0/0	0
	Peterson, Kevin	2	1	3	0	0.0/0.0	0	0	0	0/0	0
S	Thompson, Deionte	2	1	3	0	0.0/0.0	0	0	0	0/0	0
	Watt, J.J.	1	2	3	1	0.0/0.0	0	0	0	0/0	0
DL	Peters, Corey	2	0	2	1	0.0/0.0	1	0	0	0/0	0
LB	Simmons, Isaiah	1	1	2	0	0.0/0.0	0	0	0	0/0	0
LB	Kennard, Devon	1	0	1	0	0.0/0.0	0	0	0	0/0	0
DL	Lawrence, Rashard	1	0	1	0	0.0/0.0	0	0	0	0/0	0
LB	Collins, Zaven	0	1	1	0	0.0/0.0	0	0	0	0/0	0
DL	Fotu, Leki	0	1	1	0	0.0/0.0	1	0	0	0/0	0
СВ	Wilson, Marco	0	1	1	0	0.0/0.0	0	0	0	0/0	0
	TOTALS	36	34	70	7	1.0/7.0	3	0	0	0/0	0

POS.	PLAYER	TKL.	AST.	COMB.	
LB	Collins, Zaven	1	0	1	INT (0)
LB	Gardeck, Dennis	1	0	1	FR (0)
СВ	Hamilton, Antonio	1	0	1	Safety (0)
LB	Vallejo, Tanner	1	0	1	
LS	Brewer, Aaron	0	1	1	FR (0)
	TOTALS	4	1	5	

**DEFENSIVE SCORES** 

**SPECIAL TEAMS BIG PLAYS** 



# 2021 DEFENSIVE SUMMARIES

#### SEPTEMBER 12, 2021 CARDINALS @ TENNESSEE TITANS W 38-13

TOP TACKLE	RS	SACKS		INTS		FORCED F	UMBLES	RECOVERED FU	<b>JMBLES</b>
PLAYER	NO.	PLAYER	NO.	PLAYER	NO.	PLAYER	NO.	PLAYER	NO.
I. Simmons	9	C. Jones	5.0	I. Simmons	1	C. Jones	2	M. Golden	1
B. Baker	8	M. Dogbe	1.0					C. Peters	1
C. Jones	6								
J. Hicks	4								
B. Murphy Jr.	4								

#### SEPTEMBER 19, 2021 CARDINALS VS. MINNESOTA VIKINGS W 34-33

TOP TACKLE	RS	SACKS		INT	'S	FORCED FU	MBLES	RECOVERED I	FUMBLES
PLAYER	NO.	PLAYER	NO.	PLAYER	NO.	PLAYER	NO.	PLAYER	NO.
B. Baker	8	M. Golden	1.0			M. Golden	1		
I. Simmons	8					I. Simmons	1		
J. Thompson	8								
J. Hicks	6								
R. Alford	5								

#### SEPTEMBER 26, 2021 CARDINALS @ JACKSONVILLE JAGUARS W 31-19

TOP TACKLERS		SACKS		INTS		FORCED FU	MBLES	RECOVERED	<b>FUMBLES</b>
PLAYER	NO.	PLAYER	NO.	PLAYER	NO.	PLAYER	NO.	PLAYER	NO.
J. Hicks	12	M. Golden	1.0	B. Murphy Jr.	2	J. Hicks	1	Z. Allen	1
J. Thompson	7	J. Hicks	1.0			I. Simmons	1	C. Jones	1
B. Baker	6					M. Wilson	1		
I. Simmons	6								
M. Wilson	6								

#### OCTOBER 3, 2021 CARDINALS @ LOS ANGELES RAMS W 37-20

TOP TACKLERS			SACKS		INTS		FORCED FUI	MBLES	RECOVERED	FUMBLES
PLAYER	NO.	PLAYER	NC	Э.	PLAYER	NO.	PLAYER	NO.	PLAYER	NO.
J. Thompson	10				B. Murphy Jr.	1	M. Golden	1	B. Baker	1
B. Baker	8									
J. Hicks	8									
M. Wilson	8									
I. Simmons	7									

#### OCTOBER 10, 2021 CARDINALS VS. SAN FRANCISCO 49ERS W 17-10

TOP TACKLERS		SACKS			INTS	FORCED FU	JMBLES	RECOVERE	FUMBLES
PLAYER	NO.	PLAYER	NO.	PLAYER	NO.	PLAYER	NO.	PLAYER	NO.
B. Baker	6	Z. Allen	1.0	B. Baker	1				
A. Hamilton	6	I. Simmons	0.5						
J. Hicks	6	T. Vallejo	0.5						
J. Thompson	6								
Z. Allen	5								

#### OCTOBER 17, 2021 CARDINALS @ CLEVELAND BROWNS W 37-14

TOP TACKLERS		SACKS		INT	S	FORCED FU	MBLES	RECOVERED F	UMBLES
PLAYER	NO.	PLAYER	NO.	PLAYER	NO.	PLAYER	NO.	PLAYER	NO.
J. Hicks	6	M. Golden	2.0	R. Alford	1	M. Golden	1	M. Dogbe	1
B. Murphy Jr.	6	J. Hicks	2.0			J. Watt	1	D. Kennard	1
I. Simmons	6	J. Watt	1.0						
J. Thompson	6								
M. Golden	5								

# **2021 DEFENSIVE SUMMARIES**



#### OCTOBER 24, 2021 CARDINALS VS. HOUSTON TEXANS W 31-5

TOP TACKLE	RS	SACKS		IN.	TS	FORCED FU	MBLES	RECOVERED F	UMBLES
PLAYER	NO.	PLAYER	NO.	PLAYER	NO.	PLAYER	NO.	PLAYER	NO.
I. Simmons	7	M. Golden	2.0			M. Golden	1	M. Golden	1
J. Thompson	5								
M. Wilson	5								
Z. Collins	4								
B. Murphy Jr.	4								

# OCTOBER 28, 2021 CARDINALS VS. GREEN BAY PACKERS L 24-21

TOP TACKLERS	S		SACKS		INTS	FORCED FU	IMBLES	RECOVERED	FUMBLES
PLAYER	NO.	PLAYER	NO	PLAYER	NO.	PLAYER	NO.	PLAYER	NO.
J. Hicks	12	Z. Allen	1.0			M. Wilson	1		
J. Thompson	10								
B. Baker	7								
Z. Allen	6								
M. Dogbe	6								

#### NOVEMBER 7, 2021 CARDINALS @ SAN FRANCISCO 49ERS W 31-17

TOP TACKLERS		SACKS		INTS		FORCED FUMBLES		RECOVERED FUMBLES	
PLAYER	NO.	PLAYER	NO.	PLAYER	NO.	PLAYER	NO.	PLAYER	NO.
J. Hicks	8	M. Golden	3.0	B. Baker	1	B. Murphy Jr.	1	J. Hicks	2
B. Baker	7	C. Jones	1.0			I. Simmons	1		
I. Simmons	6	J. Phillips	1.0						
J. Thompson	6								
M. Golden	5								

#### NOVEMBER 14, 2021 CARDINALS VS. CAROLINA PANTHERS L 34-10

TOP TACKLERS		9	SACKS	INTS		FORCED FU	JMBLES	RECOVERED FUMBLE	
PLAYER	NO.	PLAYER	NO	PLAYER	NO.	PLAYER	NO.	PLAYER	NO.
J. Hicks	10			J. Thompson	1			Z. Allen	1
J. Thompson	9								
I. Simmons	8								
Z. Allen	5								
B. Baker	5								

#### NOVEMBER 21, 2021 CARDINALS @ SEATTLE SEAHAWKS W 23-13

TOP TACKLERS		SACKS		INTS		FORCED FU	JMBLES	RECOVERED	FUMBLES
PLAYER	NO.	PLAYER	NO.	PLAYER	NO.	PLAYER	NO.	PLAYER	NO.
J. Hicks	8	C. Jones	2.0			C. Jones	1		
I. Simmons	6	M. Golden	1.0						
J. Thompson	6	I. Simmons	1.0						
Z. Allen	5								
B. Baker	4								

#### DECEMBER 5, 2021 CARDINALS @ CHICAGO BEARS W 33-22

TOP TACKLERS		SACKS		INTS		FORCED FU	UMBLES	RECOVERED F	FUMBLES
PLAYER	NO.	PLAYER	NO.	PLAYER	NO.	PLAYER	NO.	PLAYER	NO.
J. Hicks	12	Z. Allen	1.0	Z. Allen	1				
J. Thompson	10	J. Hicks	1.0	B. Baker	1				
B. Baker	6	C. Jones	0.5	B. Murphy Jr.	1				
B. Murphy Jr.	6	B. Murphy Jr.	0.5	J. Thompson	1				
C. Jones	5								



# 2021 DEFENSIVE SUMMARIES

#### DECEMBER 13, 2021 CARDINALS VS. LOS ANGELES RAMS L 30-23

TOP TACKLE	RS	S	ACKS	INT	s	FORCED F	UMBLES	RECOVERED	FUMBLES
PLAYER	NO.	PLAYER	NO.	PLAYER	NO.	PLAYER	NO.	PLAYER	NO.
J. Thompson	9	Z. Allen	1.0			C. Jones	1		
R. Alford	7	C. Jones	1.0						
J. Hicks	7	J. Phillips	1.0						
B. Baker	5								
J. Phillips	5								

#### DECEMBER 19, 2021 CARDINALS @ DETROIT LIONS L 30-12

TOP TACKLERS		SACKS		INT	S	FORCED F	UMBLES	RECOVERED FUMBLES		
PLAYER	NO.	PLAYER	NO.	PLAYER	NO.	PLAYER	NO.	PLAYER	NO.	
J. Thompson	10	M. Golden	1.0			L. Fotu	1	B. Murphy Jr.	1	
M. Golden	8	J. Phillips	1.0							
C. Jones	6									
I. Simmons	6									
B. Baker	5									

#### DECEMBER 25, 2021 CARDINALS VS. INDIANAPOLIS COLTS L 22-16

TOP TACKLERS			SACKS		INTS	FORCED FU	JMBLES	RECOVERED FUMBLES		
PLAYER	NO.	PLAYER	NO.	PLAYER	NO.	PLAYER	NO.	PLAYER	NO.	
B. Baker	13	B. Baker	1.0							
A. Hamilton	7	J. Mauro	1.0							
L. Fotu	5									
J. Walker	5									
Z. Allen	4									

#### JANUARY 2, 2022 CARDINALS @ DALLAS COWBOYS W 25-22

TOP TACKLERS		SA	ACKS	INT	ΓS	FORCED FU	MBLES	RECOVERED FUMBLES		
PLAYER	NO.	PLAYER	NO.	PLAYER	NO.	PLAYER	NO.	PLAYER	NO.	
I. Simmons	9	B. Baker	1.0			C. Jones	1	D. Gardeck	1	
B. Murphy Jr.	7					I. Simmons	1			
K. Peterson	7									
J. Thompson	6									
B. Baker	3									

#### JANUARY 9, 2022 CARDINALS VS. SEATTLE SEAHAWKS L 38-30

TOP TACKLERS		S	ACKS	INTS		FORCED FI	JMBLES	RECOVERED FUMBLES		
PLAYER	NO.	PLAYER	NO.	PLAYER	NO.	PLAYER	NO.	PLAYER	NO.	
J. Thompson	6	C. Jones	1.0	J. Thompson	1	C. Jones	1	Z. Allen	1	
A. Hamilton	5									
J. Hicks	5									
I. Simmons	5									
C. Peters	4									

#### JANUARY 17, 2022 CARDINALS @ LOS ANGELES RAMS L 34-11

TOP TACKLERS		SACKS		INTS	6	FORCED FL	JMBLES	RECOVERED FUMBLES		
PLAYER	NO.	PLAYER	NO.	PLAYER	NO.	PLAYER	NO.	PLAYER	NO.	
J. Thompson	12	M. Golden	1.0							
C. Jones	9									
J. Hicks	8									
T. Vallejo	7									
B. Murphy Jr.	5									

# **2021 STARTING LINEUPS**



#### OFFENSE

DATE	OPPONENT	WR	LT	LG	С	RG	RT	TE	QB	RB
9/12	at Tennessee	D. Hopkins/ R. Moore	D. Humphries	J. Pugh	R. Hudson	J. Jones	K. Beachum	M. Williams/ D. Harris	K. Murray C	. Edmonds
9/19	Minnesota	D. Hopkins/ C. Kirk/ R. Moor	re D. Humphries	J. Pugh	R. Hudson	J. Jones	K. Beachum	M. Williams	K. Murray C	. Edmonds
9/26	at Jacksonville	D. Hopkins/ A. Green	D. Humphries	J. Pugh	R. Hudson	J. Murray	J. Jones	M. Williams/ D. Daniels	K. Murray C	. Edmonds
10/3	at L.A. Rams	D. Hopkins/ C. Kirk/ A. Gree	n D. Humphries	J. Pugh	R. Hudson	M. Garcia	J. Jones	M. Williams	K. Murray C	. Edmonds
10/10	San Francisco	D. Hopkins/ C. Kirk/ A. Gree	n D. Humphries	J. Pugh	R. Hudson	J. Jones	K. Beachum	M. Williams	K. Murray C	. Edmonds
10/17	at Cleveland	D. Hopkins/ C. Kirk/ A. Gree	n D. Humphries	J. Pugh	M. Garcia	J. Jones	K. Beachum	D. Daniels	K. Murray C	. Edmonds
10/24	Houston	D. Hopkins/ A. Green	D. Humphries	J. Pugh	M. Garcia	J. Jones	K. Beachum	Z. Ertz/ D. Harris	K. Murray C	. Edmonds
10/28	Green Bay	D. Hopkins/ C. Kirk/ A. Gree	n D. Humphries	J. Pugh	S. Harlow	J. Jones	K. Beachum	Z. Ertz	K. Murray C	. Edmonds
11/7	at San Francisco	A. Wesley/ R. Moore/ C. Kir	k D. Humphries	J. Pugh	R. Hudson	M. Garcia	K. Beachum	Z. Ertz	C. McCoy C	. Edmonds
11/14	Carolina	C. Kirk/ R. Moore/ A. Wesle	y D. Humphries	S. Harlov	v R. Hudson	J. Jones	K. Beachum	Z. Ertz	C. McCoy	J. Conner
11/21	at Seattle	C. Kirk/ R. Moore	D. Humphries	S. Harlov	v R. Hudson	M. Garcia	K. Beachum	Z. Ertz/ D. Daniels	C. McCoy	J. Conner
12/5	at Chicago	D. Hopkins/ R. Moore	D. Humphries	S. Harlov	v R. Hudson	M. Garcia	K. Beachum	Z. Ertz/ D. Harris	K. Murray	J. Conner
12/13	L.A. Rams	D. Hopkins/ C. Kirk/ R. Moor	re D. Humphries	S. Harlov	v R. Hudson	M. Garcia	K. Beachum	Z. Ertz	K. Murray	J. Conner
12/19	at Detroit	C. Kirk/ A. Green/ A. Wesle	y D. Humphries	J. Pugh	M. Garcia	J. Jones	K. Beachum	Z. Ertz	K. Murray	J. Conner
12/25	Indianapolis	A. Green/ A. Wesley	D. Humphries	J. Pugh	M. Garcia	J. Jones	K. Beachum	Z. Ertz/ D. Harris	K. Murray C	. Edmonds
1/2	at Dallas	G. Dortch	K. Beachum	J. Pugh	R. Hudson	M. Garcia	J. Jones	Z. Ertz/ D. Daniels/ D. Wells	K. Murray C	. Edmonds
1/9	Seattle	A. Green/ C. Kirk/ G. Dortcl	h D. Humphries	J. Pugh	R. Hudson	M. Garcia	K. Beachum	Z. Ertz	K. Murray	J. Conner

#### DEFENSE

DATE	OPPONENT	DE	NT	DT	DL	OLB	ILB	LB	СВ	S
9/12	at Tennessee	J. Watt	R. Lawrence	Z. Allen		C. Jones	I. Simmons/ Z. Colli	ns J. Hicks	B. Murphy Jr./ M. Wilson	B. Baker/ J. Thompson
9/19	Minnesota	J. Watt/ Z. Allen		C. Peters		C. Jones	I. Simmons	J. Hicks	R. Alford/ B. Murphy Jr./ M. Wilson	B. Baker/ J. Thompson
9/26	at Jacksonville	J. Watt/ Z. Allen	R. Lawrence			C. Jones	I. Simmons/ Z. Colli	ns J. Hicks	B. Murphy Jr./ M. Wilson	B. Baker/ J. Thompson
10/3	at L.A. Rams	J. Watt	R. Lawrence			C. Jones/ M. Golden	I. Simmons	J. Hicks	B. Murphy Jr./ M. Wilson/ R. Alford	B. Baker/ J. Thompson
10/10	San Francisco	J. Watt/ Z. Allen		C. Peters/ R. Lawrence		C. Jones	I. Simmons/ Z. Colli	ns J. Hicks	R. Alford/ A. Hamilton	B. Baker
10/17	at Cleveland	J. Watt/ M. Dogbe		L. Fotu/ R. Lawrence		M. Golden	I. Simmons/ Z. Colli	ns J. Hicks	B. Murphy Jr./ M. Wilson	B. Baker
10/24	Houston	J. Watt		L. Fotu/ J. Phillips		M. Golden	I. Simmons/ Z. Colli	ns J. Hicks	B. Murphy Jr./ M. Wilson	B. Baker/ J. Thompson
10/28	Green Bay	Z. Allen		J. Phillips		C. Jones/ M. Golden	I. Simmons	J. Hicks	B. Murphy Jr./ M. Wilson/ R. Alford	B. Baker/ J. Thompson
11/7	at San Francisco	J. Phillips	C. Peters	Z. Allen	J. Mauro	C. Jones	I. Simmons/ T. Valle	ejo J. Hicks	B. Murphy Jr./ M. Wilson	B. Baker
11/14	Carolina	J. Phillips	C. Peters	Z. Allen		C. Jones	I. Simmons/ T. Valle	ejo J. Hicks	B. Murphy Jr./ M. Wilson	B. Baker/ J. Thompson
11/21	at Seattle	J. Phillips	C. Peters	Z. Allen		C. Jones/ M. Golden	I. Simmons	J. Hicks	B. Murphy Jr./ M. Wilson	B. Baker/ J. Thompson
12/5	at Chicago	J. Phillips	C. Peters	Z. Allen		C. Jones/ D. Gardeck/	I. Simmons	J. Hicks	B. Murphy Jr.	B. Baker/ J. Thompson
						D. Kennard				
12/13	L.A. Rams	J. Phillips	C. Peters	Z. Allen		C. Jones	I. Simmons	J. Hicks	B. Murphy Jr./ M. Wilson/ R. Alford	B. Baker/ J. Thompson
12/19	at Detroit	J. Phillips	C. Peters	Z. Allen		C. Jones/ D. Gardeck/	I. Simmons	J. Hicks	B. Murphy Jr./ M. Wilson	B. Baker
						D. Kennard				
12/25	Indianapolis		C. Peters	Z. Allen/ L. Fotu		C. Jones	I. Simmons	J. Hicks	B. Murphy Jr./ M. Wilson/ A. Hamilton	B. Baker/ J. Thompson
1/2	at Dallas		C. Peters	Z. Allen/ R. Lawrence		C. Jones	I. Simmons/ Z. Colli	ns J. Hicks	B. Murphy Jr./ K. Peterson	B. Baker/ J. Thompson
1/9	Seattle		C. Peters	Z. Allen/ R. Lawrence		C. Jones/ D. Gardeck/	I. Simmons	J. Hicks	B. Murphy Jr./ K. Peterson	B. Baker
						D. Kennard				

#### OFFENSE

DATE	OPPONENT	WR	LT LG C		С	RG	RT	TE	QB	RB
1/17	at L.A. Rams	A. Green/ A. Wesley	D. Humphries	J. Pugh	R. Hudson	M. Garcia	K. Beachum	Z. Ertz/ D. Daniels	K. Murray	C. Edmonds

#### DEFENSE

DATE	OPPONENT	DE	NT	DT	DL OLB		ILB	LB	СВ	S
1/17	at L.A. Rams		C. Peters	R. Lawrence/ Z. Allen		C. Jones	Z. Collins	J. Hicks	M. Wilson/ B. Murphy Jr./ K. Peterson	J. Thompson/ B. Baker



# 2021 GAME-BY-GAME OFFENSE

2021 REGULAR SEASON CARDINALS GAME-BY-GAME OFFENSE																		
	09/12	09/19		-	10/10	10/17	10/24	10/28	-		11/21	-			12/25	01/02	01/09	
	@ TEN	VS.	@	@ LAD	vs. SF	@ CLE	VS.	VS.	@ SF	VS.	@ CEA	@	VS.	@ DET	VS.	@	VS.	Totala
FIRST DOWNS	TEN	MIN	JAX	LAR	3F	CLE	HOU	GB	3F	CAR	SEA	CHI	LAR	DET	IND	DAL	SEA	Totals
Total	22	21	23	27	20	24	24	22	22	11	29	14	22	23	20	23	20	367
Rushing	7	5	8	15	8	8	7	7	9	3	6	7	5	6	8	9	9	127
Passing	13	16	14	11	11	11	15	12	11	6	21	6	17	16	12	12	10	214
Penalty	2	0	1	1	1	5	2	3	2	2	2	1	0	1	0	2	1	26
THIRD DOWNS																		
Attempts	13	9	9	13	10	15	12	10	15	13	14	11	15	15	13	16	18	221
Converted	7	3	1	8	3	8	6	4	7	4	7	5	8	7	6	7	9	100
Percentage	53.8%	33.3%	11.1%	61.5%	30.0%	53.3%	50.0%	40.0%	46.7%	30.8%	50.0%	45.5%	53.3%	46.7%	46.2%	43.8%	50.0%	45.2%
FOURTH DOWNS	0	4	2	•	0	4	4	2	2	2	4	2		2	2	2	2	20
Attempts	0 0	1 1	2 2	0 0	0 0	1 1	1 1	2 2	2 1	3 0	1 1	2 1	4 2	3 1	3 1	2 2	2 1	29 17
Converted	0	_	2 3100.0%	-	-		100.0%		_	-								
Percentage TOT. OFFENSE	Ū	100.070	100.070		, ,	100.070	100.070	100.07	30.070	0.070	100.070	30.070	30.070	33.370	133.370	100.07	30.070	30.070
Net Yards	416	474	407	465	304	352	397	334	437	169	413	257	447	398	378	399	305	6,352
Plays	67	60	64	75	60	69	69	55	68	53	79	51	75	73	64	72		1,126
Avg./Play	6.2	7.9	6.4	6.2	5.1	5.1	5.8	6.1	6.4	3.2	5.2	5.0	6.0	5.5	5.9	5.5	4.2	5.6
RUSHING																		
Net Yards	136	103	91	216	94	144	172	74	163	65	95	137	103	105	133	127		2,076
Rush. Att.	33	21	30	40	27	37	37	20	39	20	33	35	22	21	21	32	28	496
Avg./Att.	4.1	4.9	3.0	5.4	3.5	3.9	4.6	3.7	4.2	3.3	2.9	3.9	4.7	5.0	6.3	4.0	4.2	4.2
PASSING																		
Net Yards	280	371	316	249	210	208	225	260	274	104	318	120	344	293	245	272	187	4,276
Attempts	32	36	34	32	31	30	28	33	27	29	44	15	49	50	43	39	39	591
Completions	21 1	29 2	28 1	24 0	22 0	20 0	20 1	22 2	23 0	17 1	35 0	11 0	32 2	29 1	27 0	27 0	28 0	415 11
Intercepted Gross Yards	289	400	316	268	239	229	261	274	282	143	328	123	383	313	245	286	240	4,619
Sacked	2.0	3.0	0.0	3.0	2.0	2.0	4.0	2.0	2.0	4.0	2.0	1.0	4.0	2.0	0.0	1.0	5.0	39.0
Yards Lost	9	29	0	19	29	21	36	14	8	39	10	3	39	20	0	14	53	343
ADVANCES																		
Rushes	33	21	30	40	27	37	37	20	39	20	33	35	22	21	21	32	28	496
Completions	21	29	28	24	22	20	20	22	23	17	35	11	32	29	27	27	28	415
Totals	54	50	58	64	49	57	57	42	62	37	68	46	54	50	48	59	56	911
Total Drives	12	12	11	10	10	10	12	8	11	12	10	10	11	11	10	10	10	180
PENALTIES	0	_	_	_	_	_	_	_	•		_	•	_	_	4.4	_	_	444
Number	8 59	5 40	7 58	7 63	6 62	5 45	7 54	7 59	9 84	4 58	3 32	8 63	7 54	7 83	11 85	7 45	6 46	114 990
Yards	59	40	58	63	62	45	54	59	84	58	32	63	54	83	85	45	46	990
FUMBLES Number	1	1	1	1	4	4	1	2	1	2	4	2	1	1	2	0	2	30
Number Lost	0	0	0	0	1	0	0	1	0	1	0	0	0	0	0	0	1	4
PUNTING	Ū		, ,		_		Ū			-		Ū						•
Yards	144	221	253	88	205	101	199	166	207	194	165	99	52	132	39	121	154	2,540
Punts	3	4	5	2	4	2	4	3	4	4	4	2	1	3	1	3	3	52
Net Avg.	41.3	50.0	44.6	42.0	44.8	36.0	37.0	51.3	38.3	43.0	34.0	45.5	52.0	36.0	39.0	35.3	44.7	41.8
Gross Avg.	48.0	55.3	50.6	44.0	51.3	50.5	49.8	55.3	51.8	48.5	41.3	49.5	52.0	44.0	39.0	40.3	51.3	48.8
SCORING																		
Points	38	34	31	37	17	37	31	21	31	10	23	33	23	12	16	25	30	449
Q1	10	7	7	7	7	7	0	7	14	0	7	14	3	0	6	3	7	106
Q2	14 14	17 7	0 17	17 10	3 0	16 7	17 7	0 7	3 14	0 3	6 3	7 3	10 0	0 6	0 7	10 9	3 14	123 128
Q3 Q4	0	3	7	3	7	7	7	7	0	3 7	3 7	9	10	6	3	3	6	92
OT	0	0	Ó	0	Ó	ó	ó	ó	0	0	0	0	0	0	0	0	0	0
TD Rushing	1	1	3	2	1	0	1	3	3	1	1	2	2	0	1	0	1	23
TD Passing	4	3	0	2	1	4	3	0	1	0	2	2	0	1	1	2	1	27
TD KO Returns	0	0	0	0	0	0	0	0	0	0	0	0	0	0	0	0	0	0
TD Punt Returns	0	0	0	0	0	0	0	0	0	0	0	0	0	0	0	0	0	0
TD Sp. Teams	0	0	0	0	0	0	0	0	0	0	0	0	0	0	0	0	0	0
TD Def. Returns	0	0	1	0	0	0	0	0	0	0	0	0	0	0	0	0	1	2
FG Attempts FG Made	2 1	2 2	2 1	3 3	2 1	3 3	1 1	0 0	1 1	1 1	3 1	2 2	3 3	2 2	3 1	4 4	3 3	37 30
Safety	0	0	0	0	0	0	0	0	0	0	0	0	0	0	0	0	0	0
2-Pt Attempts	0	0	0	0	0	0	0	0	0	0	0	1	0	1	0	1	0	3
2-Pt Made	0	0	0	0	0	0	0	0	0	0	0	0	0	0	0	0	0	0
Time of Possession	33:21	31:52	32:54	35:10	28:06	34:39	34:03	22:25	36:47	22:18	40:22	25:15	30:56	28:08	24:31	34:42	35:48	31:15

# 2021 GAME-BY-GAME OFFENSE (POSTSEASON)



### 2021 POSTSEASON CARDINALS GAME-BY-GAME OFFENSE

2021 POSTSEASON CARDINALS GAME-BY-GAME OFFENSE									
	01/17								
	@ LAR	Totals							
FIRST DOWNS	LAIN	Totals							
Total	14	14							
Rushing	6	6							
Passing	7	7							
Penalty	1	1							
THIRD DOWNS	0	0							
Attempts	9 0	9 0							
Converted Percentage	0.0%	0.0%							
FOURTH DOWNS	0.070	0.0%							
Attempts	2	2							
Converted	1	1							
Percentage	50.0%	50.0%							
TOT. OFFENSE									
Net Yards	183	183							
Plays	54	54							
Avg./Play	3.4	3.4							
RUSHING	24	~							
Net Yards	61	61 18							
Rush. Att.	18 3.4	18 3.4							
Avg./Att.	J. <del>4</del>	3.7							
PASSING Net Yards	122	122							
Attempts	34	34							
Completions	19	19							
Intercepted	2	2							
Gross Yards	137	137							
Sacked	2.0	2.0							
Yards Lost	15	15							
ADVANCES	10	10							
Rushes	18 19	18 19							
Completions Totals	37	37							
Total Drives	12	12							
PENALTIES									
Number	7	7							
Yards	50	50							
FUMBLES									
Number	1	1							
Lost	0	0							
PUNTING									
Yards	241	241							
Punts	5 44.4	5 44.4							
Net Avg. Gross Avg.	44.4	44.4 48.2							
SCORING	70.2	TOIL							
Points	11	11							
Q1	0	0							
Q2	0	0							
Q3	8	8							
Q4	3	3							
OT TD Bushins	0 1	0 1							
TD Rushing TD Passing	0	0							
TD KO Returns	0	0							
TD Punt Returns	0	Ō							
TD Sp. Teams	0	0							
TD Def. Returns	0	0							
FG Attempts	1	1							
FG Made	1	1							
Safety	0 1	0 1							
2-Pt Attempts 2-Pt Made	1	1							
Time of Possession	24:14	24:14							
01 1 0330331011	<del>=</del> :: <del>=</del> :								



# 2021 GAME-BY-GAME DEFENSE

			<b>2021</b> R	EGUL/	AR SEA	SON C	ARDIN	ALS GA	AME-B	Y-GAN	1E DEF	ENSE						
	-	09/19	09/26	10/03				10/28	•		-	12/05	12/13	12/19	12/25	01/02	01/09	
	@ TEN	vs. MIN	@ JAX	@ LAR	vs. SF	@ CLE	vs. HOU	vs. GB	@ SF	vs. CAR	@ SEA	@ CHI	vs. LAR	@ DET	vs. IND	@ DAL	VS. SFA	Totals
FIRST DOWNS	1214	IVIIIV	37 (7)	L/ (()	J.	CLL	1100	GD	31	C/ III	JL/	Citi	L/ \\\	DEI	1110	DITE	JL/	Totals
Total	17	22	20	24	19	16	8	24	22	24	16	26	18	22	20	19	19	336
Rushing	5	11	9	8	7	4	0	11	2	13	6	8	4	5	5	2	9	109
Passing	12 0	10 1	10 1	13 3	9 3	11 1	6 2	10 3	17 3	10 1	9 1	14 4	12 2	13 4	11 4	15 2	10 0	192 35
Penalty	U	1	1	3	3	1	2	3	3	1	1	4	2	4	4	2	U	33
THIRD DOWNS Attempts	14	10	11	11	11	10	13	14	10	15	10	15	12	13	15	11	12	207
Converted	5	2	2	6	3	3	2	6	4	7	2	6	6	6	8	3	8	79
Percentage	35.7%	20.0%	18.2%	54.5%	27.3%	30.0%	15.4%	42.9%	40.0%	46.7%	20.0%	40.0%	50.0%	46.2%	53.3%	27.3%	66.7%	38.2%
FOURTH DOWNS																		
Attempts	3	0 0	1	1	5	4	2	4	0	0 0	1 0	4 4	0	1	1	3	0	30
Converted	1 33.3%	_	1 100.0%	0 0 0%	1 20.0%	1 25.0%	0 0.0%	2 50.0%	0	0	-	4 100.0%	0	100.0%	0 . n n%	3 100.0%	0	14 46.7%
Percentage TOT. OFFENSE	33.370		100.070	0.070	20.070	25.070	0.070	30.070			0.070	100.070		100.070	0.070	100.070	, 0	40.770
Net Yards	248	419	361	401	338	290	160	335	337	341	266	329	356	338	346	301	431	5,597
Plays	64	60	66	64	59	55	49	72	56	70	49	71	54	62	63	57	57	1,028
Avg./Play	3.9	7.0	5.5	6.3	5.7	5.3	3.3	4.7	6.0	4.9	5.4	4.6	6.6	5.5	5.5	5.3	7.6	5.4
RUSHING	0.0	477	450	131	450	70	40	151	20	100	0.0	112	00	430	136	4-	202	1.053
Net Yards Rush. Att.	86 22	177 27	159 29	121 23	152 28	73 19	42 15	151 34	39 11	166 37	86 19	112 27	89 21	126 34	126 33	45 17	202 30	1,952 426
Avg./Att.	3.9	6.6	5.5	5.3	5.4	3.8	2.8	34 4.4	3.5	4.5	4.5	4.1	4.2	3.7	3.8	2.6	6.7	4.6
PASSING	3.5			0														
Net Yards	162	242	202	280	186	217	118	184	298	175	180	217	267	212	220	256	229	3,645
Attempts	36	32	34	41	29	31	32	37	40	33	26	41	30	26	28	39	26	561
Completions	22	22	22	26	15	20	23	22 0	28	25	14	26	23	21	18	25	15	367
Intercepted Gross Yards	1 218	0 244	2 219	1 280	1 192	1 240	0 135	184	1 326	1 175	0 207	4 229	0 287	0 216	0 225	0 257	1 238	13 3,872
Sacked	6.0	1.0	3.0	0.0	2.0	5.0	2.0	1.0	5.0	0.0	4.0	3.0	3.0	2.0	2.0	1.0	1.0	41.0
Yards Lost	56	2	17	0	6	23	17	0	28	0	27	12	20	4	5	1	9	227
ADVANCES																		
Rushes	22	27	29	23	28	19	15	34	11	37	19	27	21	34	33	17	30	426
Completions	22 44	22 49	22 51	26 49	15 43	20 39	23 38	22 56	28 39	25 62	14 33	26 53	23 44	21 55	18 51	25 42	15 45	367 793
Totals Total Drives	12	11	12	10	9	10	12	10	11	12	10	10	9	10	10	9	11	178
PENALTIES																		
Number	7	3	4	5	7	9	8	7	3	9	2	6	5	6	5	10	4	100
Yards	57	16	40	36	60	88	80	60	35	115	17	45	40	49	40	88	30	896
FUMBLES	•	_			•	_		_	_	•	•	•			•	•		20
Number	2 2	2	4 2	1 1	0 0	2 2	1 1	2	2 2	2 1	2 0	2 0	1 0	1 1	0 0	3 1	1 1	28 14
Lost PUNTING		U	2		U			U			U	U	U		U			14
Yards	151	231	289	37	97	106	344	154	163	153	257	91	120	133	115	195	78	2,714
Punts	3	5	6	1	2	2	7	3	4	3	5	2	3	3	3	4	2	58
Net Avg.	42.3	42.4	43.7	37.0	42.5	49.0	42.4	46.7	40.3	43.0	43.4	45.5	40.0	38.3	22.3	50.0	39.0	42.0
Gross Avg.	50.3	46.2	48.2	37.0	48.5	53.0	49.1	51.3	40.8	51.0	51.4	45.5	40.0	44.3	38.3	48.8	39.0	46.8
SCORING Points	13	33	19	20	10	14	5	24	17	34	13	22	30	30	22	22	38	366
Points Q1	0	33 14	0	10	0	0	2	0	0	34 17	0	0	0	30	7	0	36 7	60
Q2	6	9	13	3	0	14	3	10	7	6	6	7	13	14	5	7	10	133
Q3	7	7	6	0	7	0	0	7	7	8	0	7	14	7	3	0	7	87
Q4	0	3	0	7	3	0	0	7	3	3	7	8	3	6	7	15	14	86
OT TD Rushing	0 1	0 0	0 1	0 0	0 1	0 0	0 0	0 1	0 0	0 2	0 1	0 1	0 0	0 0	0 0	0 0	0 2	0 10
TD Rushing TD Passing	1	3	1	2	0	2	0	2	2	1	0	2	3	3	2	3	3	30
TD KO Returns	0	0	0	0	0	0	0	0	0	0	0	0	0	0	0	0	0	0
TD Punt Returns	0	0	0	0	0	0	0	0	0	0	0	0	0	0	0	0	0	0
TD Sp. Teams	0 0	0	1 0	0 0	0 0	0 0	0 0	0	0	0 0	0 0	0 0	0 0	0 0	0 0	0 0	0 0	1 1
TD Def. Returns FG Attempts	1	1 3	0	3	1	0	1	1	1	4	2	0	3	3	3	1	1	28
FG Made	0	2	0	2	1	0	1	1	1	4	2	0	3	3	2	0	1	23
Safety	0	0	0	0	0	0	1	0	0	0	0	0	0	0	1	0	0	2
2-Pt Attempts	0	0	0	0	0	0	0	0	0	1	0	1	0	0	0	1	0	3
2-Pt Made	26·30	28.U8	0 27:06	0 24:50	0 21·5 <i>/</i> 1	0 25·21	0 25:57	0 27·25	0	1 27·42	0 10·38	1 21·15	0 20·04	0 21.52	0 35·20	1 25·19	0 24·12	3 28·44
Time of Possession	20.39	∠0.∪8	27.00	<b>4.50</b>	31.34	۷۵.۷۱	۷۵.۵/	37.33	∠3.13	37.42	13.38	54.45	∠3.04	31.52	33.29	23.18	<b>4.1</b> 2	20.44

# 2021 GAME-BY-GAME DEFENSE (POSTSEASON)



### 2021 POSTSEASON CARDINALS GAME-BY-GAME DEFENSE


2021 POSTSEASON CARDINALS GAME-BY-GAME DEFENSE									
	01/17								
	@ LAR	Totals							
FIRST DOWNS	LAK	lotais							
Total	16	16							
Rushing	4	4							
Passing	11	11							
Penalty	1	1							
THIRD DOWNS									
Attempts	13	13							
Converted	6	6							
Percentage	46.2%	46.2%							
FOURTH DOWNS	0								
Attempts	0 0	0 0							
Converted	0	0							
Percentage	0	· ·							
TOT. OFFENSE Net Yards	375	375							
Plays	57	57							
Avg./Play	6.6	6.6							
RUSHING									
Net Yards	140	140							
Rush. Att.	38	38							
Avg./Att.	3.7	3.7							
PASSING									
Net Yards	235	235							
Attempts	18	18							
Completions	14 0	14 0							
Intercepted Gross Yards	242	242							
Sacked	1.0	1.0							
Yards Lost	7	7							
ADVANCES									
Rushes	38	38							
Completions	14	14							
Totals	52	52							
Total Drives	10	10							
PENALTIES		_							
Number	6	6							
Yards	48	48							
FUMBLES	0	0							
Number	0 0	0							
Lost	U	0							
PUNTING	198	198							
Yards Punts	5	5							
Net Avg.	39.6	39.6							
Gross Avg.	39.6	39.6							
SCORING									
Points	34	34							
Q1	7	7							
Q2	14	14							
Q3	7	7							
Q4	6 0	6 0							
OT TD Rushing	0 1	1							
TD Passing	2	2							
TD KO Returns	0	0							
TD Punt Returns	0	0							
TD Sp. Teams	0	0							
TD Def. Returns	1	1							
FG Attempts	2	2							
FG Made	2	2							
Safety	0 0	0 0							
2-Pt Attempts 2-Pt Made	0	0							
Time of Possession	35:46	35:46							
1111E OL 1 033E331011	33.40	55.10							





# WEEK 1 Arizona Cardinals 38, Tennessee Titans 13

67,216 Nissan Stadium Sep 12, 2021





Recap
The Cardinals opened the 2021 regular season on the road against the defending AFC South champion Titans, a formidable foe whose offense featured the league's reigning Offensive Player of the Year in RB Derrick Henry and receiving weapons like future Hall of Famer Julio Jones and Pro Bowler A.J. Brown. Arizona responded by delivering its most complete and decisive victory in recent memory. The Cards led 17-0 early and 24-6 at intermission en route to a 38-13 win. There were many stars but the two brightest were LB Chandler Jones and QB Kyler Murray. The monster effort by Jones saw him tie the club's single-game record with 5.0 sacks, 2 of which forced fumbles that led to Cardinal touchdowns. Murray's scintillating play included a career-best 4 touchdown passes and another on the ground; WRS DeAndre Hopkins and Christian Kirk each delivered a pair of highlight-reel scoring grabs. The defensive effort against the league's #2 overall offense of 2020 was stellar, particular in containing Henry who was held to just 58 yards on 17 carries. He was limited to two yards or fewer on 10 of his 17 rush attempts and was stopped for zero or negative yards on six carries.

The game began in a manner that would set the tone for the afternoon. After AZ forced a 3-n-out by the Titans on the game-opening drive, Murray and Hopkins connected on a 38-yard pass on the game's first play. That was followed by a 21-yard A.J. Green catch and a 34-yard Matt Prater FG. Two plays later, Jones bulldozed QB Ryan Tannehill forcing a fumble that DL Corey Peters recovered and took into the end zone but replay ruled him down at the 1. Three plays later on 3rd-n-goal at the 6, Murray extended the play by retreating in the pocket before lofting it to the back of the end zone; there a leaping Hopkins snagged the ball from the air before expertly tapping both feet in bounds. The lead grew from 10 to 17 early in the 2nd when Murray and Hopkins teamed to end a 9-play, 70-yard drive with another TD; this time Hopkins caught a crossing pass, stuck his foot in the ground and wheeled around into the end zone. The Titans got on the scoreboard for the first time on the next drive. With a 1st-n-goal at the 1, they tried two unsuccessful Henry runs before Tannehill scrambled up the middle for a TD but the ensuing PAT try failed. With the lead trimmed to 17-6, the Cards took over at their own 25 with 6:50 left in the first half. Two plays later, they faced a 3rd-n-10 and the specter of turning it back to TEN. But the next play was classic Kyler; after scrambling some 40+ yards in the backfield to elude defenders, he found rookie WR Rondale Moore on an 18-yard completion to extend the drive. Two plays later on 3rd-n-6 he hit Kirk for 22 to the 19. The exclamation point came when the Cards lined up in a MegaWatt package signaling a power run from the 2 but Murray kept it around the right end and ran untouched into the end zone.

The second half began with the Cards up 24-6 but on its 3rd play, Murray was INT'd by S Kevin Byard who returned it to the AZ 32. Two plays later Tannehill hit A.J. Brown on a 13-yard TD pass and it was 24-13 just 2:05 into the 3rd quarter. But AZ failed to surrender momentum; on the next play Murray hit Moore on a short screen that the rookie took 29 yards to the TEN 46. On 3rd-n-3 from the 26, Murray drifted back in the pocket before lofting a pass that fell like a teardrop into the waiting hands of a racing kirk; that over-the-shoulder TD catch made it 31-13. The next two TEN drives ended in AZ takeways – an INT of a tipped Tannehill pass by LB Isaiah Simmons and Jones' 5th sack that caused a fumble LB Markus Golden recovered at the TEN 33. Four plays later, Kirk wrestled in a Murray pass just inside the pylon for a TD that provided the game's final score.

SC				

						SC	ORING	DRIVES								
TEAM	QTR	TIME	SCORING PL												ARI	TEN
Cardinals	1	09:22	M.Prater 34 y												3	0
Cardinals	1	08:11	D.Hopkins 5												10	0
Cardinals	2	10:59	D.Hopkins 17	yd. pass fro	m K.Murray	(M.Pra	ater kick) (	(9-70, 4:32)							17	0
Titans	2	06:50	R.Tannehill 1	yd. run (kid	k failed, wl	) (11-7	75, 4:09)								17	6
Cardinals	2	01:44	K.Murray 2 y												24	6
Titans	3	12:55						k) (2-32, 0:47)							24	13
Cardinals	3	10:40	C.Kirk 26 yd.	pass from K	.Murray (M.	Prater I	kick) (6-75	5, 2:15)							31	13
Cardinals	3	03:06	C.Kirk 11 yd.	pass from K	.Murray (M.	Prater I	kick) (4-33	3, 2:12)							38	13
		ARIZONA	CARDIN	ALS					TENNE	ESSE	E TITA	NS				
PASSING		ATT	CP YDS S	SK/YD TD	LG IN	IT	RTG	PASSING	ATT	CP	YDS	SK/YD	TD	LG	INT	RTG
Kyler Murray			21 289	2/9 4			21.0	Ryan Tannehill	35	21	212	6/56	1	39	1	74.9
TOTAL			21 289	2/9 4			21.0	Matthias Farley	1	1	6	0/0	0	6	0	91.7
				-,				TOTAL	36	22	218	6/56	ĭ	39	ĭ	75.9
RUSHING		AT	T YDS	AVG	i LG		TD	RUSHING		ATT	YDS		AVG		LG	TD
Chase Edmonds		1					0	Derrick Henry		17	58		3.4		19	0
James Conner		1					0	Ryan Tannehill		2	17		8.5		16	1
Kyler Murray			5 20				1	Jeremy McNichols		2	9		4.5		8	0
TOTAL		3					1	Mekhi Sargent		1	2		2.0		2	0
101712		3		70.2			-	TOTAL		22	86		3.9		19	1
													5.5			-
RECEIVING		NO	YDS	AVG	LG	i	TD	RECEIVING		NO	YDS	;	AVG		LG	TD
DeAndre Hopkins		6	83	13.8	38	3	2	Chester Rogers		4	62	2	15.5		39	0
Christian Kirk		5	70	14.0	261	t	2	A.J. Brown		4	49	)	12.3		19	i
Rondale Moore		4	68	17.0	29	)	0	Julio Jones		3	29	)	9.7		10	0
Chase Edmonds		4	43	10.8	36	j	0	Jeremy McNichols		3	24		8.0		9	0
A.J. Green		2	25	12.5	21		0	Anthony Firkser		3	19	)	6.3		11	Ō
TOTAL		21	. 289	13.8	38	3	4	Derrick Henry		3	19	)	6.3		8	0
								Nick Westbrook-Ikhine		1	10	)	10.0		10	0
								Amani Hooker		1	6	j	6.0		6	0
								TOTAL		22	218	}	9.9		39	1
TOP DEFENSE		тот	SOLO	AST S	CK YI	os	INT	TOP DEFENSE	TO	т	SOLO	AST	SCH	(	YDS	INT
Isaiah Simmons		9	7			.0	1	Jackrabbit Jenkins		8	8	0	0.0		0.0	0
Budda Baker		8	5			.0	0	Jayon Brown		7	5	2	0.0		0.0	0
Chandler Jones		6	6		5.0 46		0	Rashaan Evans		6	6	0	0.0		0.0	0
				-	_		-									-
FIELD GOALS		ı	GM/FGA	PERCEI			ULTS	FIELD GOALS		FGM	I/FGA	F	PERCENT		RI	SULTS
Matt Prater			1-2	50		34G, 4	43WL	Michael Badgley			0-1		0.0			46WL
TOTAL			1-2	50	.0			TOTAL			0-1		0.0	1		

Team Statistics	Cardinals	Titans
First Downs	22	17
3rd-Down Eff. (Made/Att/Pct)	7/13/54%	5/14/36%
4th-Down Eff. (Made/Att/Pct)	0/0/0%	1/3/33%
Total Net Yards	416	248
Total Plays	67	64
Yards Per Play	6.2	3.9
Rushes/Net Yards	33/136	22/86
Net Passing	280	162
Pass Attempts/Completions	32/21	36/22
Had Intercepted	1	1
Sacked/Yards Lost	2/9	6/56
Punts/Average	3/48.0	3/50.3
Penalties/Yards	8/59	7/57
Fumbles/Lost	1/0	2/2
Possession Time	33:21	26:39



ARI

0



TIME

14:16

SCORING PLAY

## WEEK 2

Minnesota Vikings 33, Arizona Cardinals 34 📕 State Farm Stadium 📕 Sep 19, 2021



Minnesota Vikings	. 14	9	7	3	_	33
Arizona Cardinals	7	17	7	3	_	34

TFAM

Vikings

Recap
In their 2021 regular season home opener, the Cards improved to 2-0 with a thrilling, roller-coaster ride of a win over Minnesota. The game featured 67 total points, 893 combined net yards of offense and 8 lead changes. In the end, it was decided on a potential lead change that wasn't. With Arizona clinging to a 34-33, Vikings K Greg Joseph lined up for a 37-yard game-winning FG try with :02 left but pushed it wide right as time expired. QB Kyler Murray passed for 400 yards and 3 TDs and added another on the ground. Rookie WR Rondale Moore had 7 catches for 114 yards with a 77-yard TD while TE Maxx Williams had 7 catches for 94 yards, both career bests.

The offensive fireworks began on the game's 2nd offensive play when QB Kirk Cousins found open WR KJ Osborn for a 64-yard TD connection. Later in the first, the Cards tied it when DeAndre Hopkins' 13-yard TD from Murray capped a 9-play, 73-yard drive. The Vikings went back up on the ensuing series - a 9-play, 75-yarder - when Cousins hit WR Adam Thielen in the middle of the end zone with a 7-yard strike. Midway thru the 2nd, Cousins and WR Justin Jefferson hooked up on a 14-yard scoring pass that made it 20-7 after the PAT kick failed. Arizona then went 75 yards in 10 plays on a drive that was jump-started by a Williams catch off a double-ricochet; it ended on Murray's 12-yard ID run that made it 20-14 with 3:15 to go in the half. Another huge play on that drive was a 19-yard completion to Christian Kirk on 3rd-n-16 from the MIN 32. On the first play after the 2:00 warning, DL Corey Peters stuffed RB Dalvin Cook on 3rd-n-1 at the MIN 34 forcing a punt, after which the Cards took over at their own 23. On the very next snap, Murray scrambled to his left before spotting a wide open Moore near the sideline and hit him with a 77-yard ID pass that put AZ up 21-20 with 1:33 to play. With 21 left, Josephi's 52-yard FG put Minnesota back up. Then with 1:16 to go before halftime, AZ took over at its own 34. After a first Moore catch picked up 4 yards, another gained 18 to the MIN 44 with one tick on the clock. That set-up Matt Prater's 62-yard FG that set a franchise record and put AZ up 24-23 at intermission.

On the 2nd snap of the 3rd quarter, Vikings LB Nick Vigil stepped in front of a Murray pass and returned it 38 yards for a TD that put MIN up 30-24. Murray then went 4-for-4 on the ensuing 75-yard drive and ended it with a 9-yard TD pass to WR AJ Green to reclaim the lead for AZ at 31-30. Early in the 4th, Joseph gave MIN the lead back with his second 52-yard F6 of the game. With 6:12 to play in the game and down 2, AZ faced a 4th-n-5 at the MIN 41 and went for it. In the face of a heavy rush, Murray hung in and lofted a pass down the middle that Kirk correlled for a 52-yard gain to the 6. That led to a 27-yard F6 from Prater that made it 34-33 with 4:25 left. After the teams traded punts, MIN took over at its own 23 with 2:09 remaining. Cousins moved them to the 19 in 8 plays to set-up the 37-yard try by Joseph that drifted right on the game's final play.

#### **SCORING DRIVES**

K.Osborn 64 yd. pass from K.Cousins (G.Joseph kick) (2-75, 0:44)

Vikings Cardinals Vikings Vikings Cardinals Cardinals Vikings Cardinals Vikings Cardinals Vikings Cardinals Vikings Cardinals Vikings Cardinals	1 1 2 2 2 2 2 2 2 2 3 3 4 4	14:10 05:49 00:24 08:56 03:15 01:33 00:21 00:00 14:00 09:11 14:12 04:25	D. A. J. K. R. G. M. N. A.	Hopkins 1 Thielen 7 Jefferson Murray 12 Moore 77 Joseph 52 Prater 62 Vigil 38 y	5 yd. pass yd. pass 14 yd. p yd. run yd. pass yd. Fiel yd. Fiel d. intero d. pass	ass from s from bass fro (M.Pr. s from ld Goal d Goal ceptior from K ld Goa	m K.Mu K.Cous om K.Co ater ki K.Murr (8-41 (3-22, or return Murra (10-3	urray (Mins (G.Cousins (G.Cousins (G.Cousins (M.Pay (M.Pay (G.Josy (M.Pray (M.	.Prater kick) Joseph kick) kick failed, 75, 5:41) rater kick) ( seph kick) ster kick) (8	,							7 7 14 20 20 20 23 23 30 30 30 33 33	0 7 7 7 14 21 21 24 24 31 31 34
		MINNE	SOT	A VIKII	NGS						ARIZO	NA C	ARDI	NALS				
PASSING		ATT	CP		SK/YD	TD	LG	INT	RTG	PASSING	ATT	CP	YDS	SK/YD	TD	LG	INT	RTG
Kirk Cousins		32	22	244	1/2	3	64t	0	122.4	Kyler Murray	36	29	400	3/29	3	77t	2	117.6
TOTAL		32	22	244	1/2	3	64T	0	122.4	TOTAL	36	29	400	3/29	3	77T	2	117.6
RUSHING			ATT	YD	S	AVG		LG	TD	RUSHING		ATT	Υ	DS	AVG		LG	TD
Dalvin Cook			22	13		6.0		16	0	Chase Edmonds		8		46	5.8		14	0
Kirk Cousins			2	3!		17.5		29	Ö	Kyler Murray		5		31	6.2		12t	ĭ
Alexander Mattison			3	1		3.7		6	0	James Conner		8		26	3.3		9	0
TOTAL			27	17	7	6.6		29	ŏ	TOTAL		21		03	4.9		14	ĭ
														_				
RECEIVING			NO	YDS		AVG		LG	TD	RECEIVING		NO.	YE		AVG		LG	TD
Justin Jefferson			6	65		10.8		14t	1	Rondale Moore		7	11		16.3		77t	1
Adam Thielen			6	39		6.5		15	1	Maxx Williams		/		14	13.4		34	0
K.J. Osborn			5	91		18.2		64t	1	Chase Edmonds		5		29	5.8		13	0
Dalvin Cook			2	17		8.5		14	0	DeAndre Hopkins		4		54	13.5		16	1
Tyler Conklin			2	15 17		7.5		9 17	0	Christian Kirk		3		5 4	21.7 14.7		35 29	0
Alexander Mattison TOTAL			1 22	244		17.0 11.1		64T	0 3	A.J. Green TOTAL		29	40		13.8		77T	1 3
IUIAL			22	244		11.1		041	3	IUIAL		29	40	U	13.8		//1	3
TOP DEFENSE		T0	Т	SOLO	AST	S	CK	YDS	INT	TOP DEFENSE	TO	TC	S0L0	AST	S	CK	YDS	INT
Eric Kendricks		1	1	9	2		0.0	0.0	0	Budda Baker		8	7	1		0.0	0.0	0
Harrison Smith			9	8	1		0.0	0.0	0	Jalen Thompson		8	7	1		0.0	0.0	0
Nick Vigil			8	4	4	(	0.0	0.0	1	Isaiah Simmons		8	6	2		0.0	0.0	0
FIELD GOALS			FGM/	FGA	PERC	ENT			RESULTS	FIELD GOALS		FGI	M/FGA		PERCE	NT		RESULTS
Greg Joseph				2-3		56.7			G, 37WR	Matt Prater			2-2		100			52G, 27G
TOTAL				2-3		6.0		-, 52	-,	TOTAL			2-2		100			.,
-				-	-					-			_					

Team Statistics	Vikings	Cardinals
First Downs	22	21
3rd-Down Eff. (Made/Att/Pct)	2/10/20%	3/9/33%
4th-Down Eff. (Made/Att/Pct)	0/0/0%	1/1/100%
Total Net Yards	419	474
Total Plays	60	60
Yards Per Play	7.0	7.9
Rushes/Net Yards	27/177	21/103
Net Passing	242	371
Pass Attempts/Completions	32/22	36/29
Had Intercepted	0	2
Sacked/Yards Lost	1/2	3/29
Punts/Average	5/46.2	4/55.3
Penalties/Yards	3/16	5/40
Fumbles/Lost	2/0	1/0
Possession Time	28:08	31:52





# WEEK 3

Arizona Cardinals 31, Jacksonville Jaguars 19 58,012 TIAA Bank Field Sep 26, 2021



Arizona Cardinals	7	0	17	7 —	31
Jacksonville Jaquars	0	13	6	0 —	19

Recap

The Cardinals improved to 3-0 for the first time since 2015 with a 31-19 victory at Jacksonville. The win not only required a gritty 2nd half comeback but also great resilience to shake off a disastrous sequence at the end of the first half. After the Jags led 19-10 late in the 3rd quarter, Arizona scored 21 unanswered thanks to the efficiency of QB Kyler Murray and the opportunism of a defense that forced 3 of its 4 takeaways in the game's final 15.5 minutes. CB Byron Murphy accounted for half of them with a pair of pivotal interceptions, the 2nd of which he returned for a T0 late in the 3rd that gave AZ a lead it would never relinquish. Murray finished with 316 passing yards and completed a career-best 82.4% of his passes (28-34) to become the first player in franchise history to eclipse 80% in consecutive games. A pair of Cardinal wide receivers – AJ Green (5-112) and Christian Kirk (7-104) – eclipsed 100 receiving yards while RB James Conner scored on two TD runs that capped lengthy drives.

Midway thru the opening quarter, WR Rondale Moore's 27-yard punt return set AZ up at its own 44 and Murray's passing (4-4, 49 yards) moved the Cards to the 1; from there the QB kept it around the left end and ran it in for a TD that made it 7-0. Later in the first, Jacksonville advanced to the AZ 17, but QB Trevor Lawrence's pass attempt was deflected and intercepted by Murphy to end the threat. Late in the 2nd quarter, Lawrence moved the Jags 74 yards in 9 plays and capped the drive with a 12-yard TD pass to WR D.J. Chark in the back corner of the end zone. The TD tied the game at 7 with 0:21 left, but that was enough time for AZ to move to midfield with 2 seconds remaining. K Matt Prater - who previously set the NFL record with a 64-yard foad the week before made a 62-yarder in a similar situation - was brought on for a 68-yard try. It came up short and WR Jamal Agnew caught it 9 yards deep in the end zone before weaving 109 yards for a TD that put the Jags up 13-7 after the PAT failed.

The opening drive of the 3rd quarter saw the Cards enter Jax territory, but Murray's pass down the deep middle was INT'd by SS Andrew Wingard. A 34-yard Prater FG midway through the quarter pulled AZ to within 3 at 13-10 but the Jags would not go quietly. They answered with an 8-play, 75-yard drive that consisted entirely of runs and RB James Robinson's 4-yard TD made it 19-10 after K Josh Lambo again missed the PAT. The next drive saw Murray completions to Kirk gain 18 and 33 yards and set-up Conner's 4-yard TD run that trimmed the Jags lead to 2 with 1:21 left in the third. Two plays later the Jags ran a flea-flicker on 2nd-n-6 from their own 25. DL J.J. Watt was not fooled and pressured Lawrence who threw off his back foot toward the sideline. Murrphy proke on the ball, stepped in front of TE Jacob Hollster at the 29 and raced down the sideline into the end zone for his first NFL touchdown. The score put the Cards up 24-19 with :24 left in the third and they would never look back. After a Jags' 3-n-out, Murray again moved the Cardinals by completing all 5 of his pass attempts, the biggest of which was a 36-yard catch by Green on 3rd-n-9 that moved it to the 15. Three plays later they faced a 4th-n-1 at the 6 with 8:17 to go and leading by just 5. They boldly went for it and Murray's 2-yard run around the right end extended a drive that Conner capped two plays later with a 1-yard TD. The next two Jaguar drives ended with Lawrence sacks/lost fumbles, first when LB Chandler Jones fell on a loose ball and then when LB Jordan Hicks caused a fumble recovered by DL Zach Allen.

TEAM	QTR	TIME		SCORING I	PLAY												ARI	JAX
Cardinals	1	06:42		K.Murray 1	yd. ru	n (M.Pr	ater k	ick) (7-	-56, 3:22)								7	0
Jaguars	2	00:21		D.Chark 12	yd. pa	ss from	T.Lav	vrence	(J.Lambo I	rick) (9-74, 3:01)							7	7
Jaquars	2	00:00		J.Agnew 1	09 yd.	field go	al ret	urn (ki	ck failed, v	vl)							7	13
Cardinals	3	07:38		M.Prater 3	4 yd. Fi	ield Goa	al (12-	-68, 4:4	47)								10	13
Jaguars	3	03:33		J.Robinsor	ı 4 yd.	run (ki	ck fail	ed, wr)	(8-75, 4:0	95)							10	19
Cardinals	3	01:21		J.Conner 4	yd. ru	n (M.Pr	ater k	ick) (5-	75, 2:12)	•							17	19
Cardinals	3	00:24		B.Murphy	29 yd. i	interce	otion :	retúrn (	(M.Prater k	ick)							24	19
Cardinals	4	06:49	,	J.Conner 1	yď. ru	n (M.Pr	ater k	ick) (1	ì-65, 6:52)								31	19
ARIZONA CARDINALS JACKSONVILLE JAGUARS																		
PASSING		ATT	CP	YDS	SK/YD	TD	LG	INT	RTG	PASSING	AT	г ср	YDS	SK/YD	TD	LG	INT	RTG
Kyler Murray		34	28	316	0/0	0	36	1	93.1	Trevor Lawrence	3	22		3/17	1	25	2	68.1
TOTAL		34	28	316	0/0	Ö	36	1	93.1	TOTAL	34			3/17	1	25	2	68.1
RUSHING		Δ	ΛTT	YDS		AVG		LG	TD	RUSHING		ATT	YD	S	AVG		LG	TD
James Conner			11	43		3.9		11	2	James Robinson		15	8		5.9		21	1
Chase Edmonds			11	26		2.4		7	0	Carlos Hyde		8	4		5.5		18	0
Kyler Murray			7	19		2.7		9	1	Trevor Lawrence		6	2		4.5		10	0
Rondale Moore			1	3		3.0		3	0	TOTAL		29	15		5.5		21	1
TOTAL			30	91		3.0		11	3	101712				-	3.3			-
RECEIVING		N	10	YDS		AVG		LG	TD	RECEIVING		NO	YD:		AVG		LG	TD
Christian Kirk			7	104		14.9		33	0	Marvin Jones Jr.		6	6		10.3		14	0
Chase Edmonds			7	49		7.0		12	0	James Robinson		6	4		7.7		13	0
A.J. Green			5	112		22.4		36	0	Laviska Shenault Jr.		4	48	3	12.0		20	0
DeAndre Hopkins			3	21		7.0		8	0	DJ Chark Jr.		3	49	9	16.3		25	1
Maxx Williams			3	19		6.3		7	0	Jacob Hollister		2	1	5	7.5		9	0
Rondale Moore			2	1		0.5		3	0	Luke Farrell		1	-		-1.0		-1	0
James Conner			1	10		10.0		10	0	TOTAL		22	219	9	10.0		25	1
TOTAL		2	28	316		11.3		36	0									
TOP DEFENSE		тот		S0L0	AST	SCI	<	YDS	INT	TOP DEFENSE		тот	SOLO	AST	SCI	<	YDS	INT
Jordan Hicks		12		7	5	1.0	)	11.0	0	Myles Jack		10	6	4	0.	0	0.0	0
Jalen Thompson		7		4	3	0.0	)	0.0	0	Damien Wilson		9	6	3	0.	0	0.0	0
Marco Wilson		6		6	0	0.0	)	0.0	0	Tyson Campbell		8	6	2	0.	0	0.0	0
FIELD GOALS			FGM	/FGA	P	ERCEN	Т	R	RESULTS	FIELD GOALS		FG	M/FGA	F	PERCEN'	г	R	ESULTS
Matt Prater				1-2		50.0			68) 34G				ld Goals					
TOTAL				1-2		50.0		`	,									
-							-											

Team Statistics	Cardinals	Jaguars
First Downs	23	20
3rd-Down Eff. (Made/Att/Pct)	1/9/11%	2/11/18%
4th-Down Eff. (Made/Att/Pct)	2/2/100%	1/1/100%
Total Net Yards	407	361
Total Plays	64	66
Yards Per Play	6.4	5.5
Rushes/Net Yards	30/91	29/159
Net Passing	316	202
Pass Attempts/Completions	34/28	34/22
Had Intercepted	1	2
Sacked/Yards Lost	0/0	3/17
Punts/Average	5/50.6	6/48.2
Penalties/Yards	7/58	4/40
Fumbles/Lost	1/0	4/2
Possession Time	32:54	27:06



LAR

0 7



TIME

11:18

SCORING PLAY

M.Gay 42 yd. Field Goal (9-52, 3:42)

# WEEK 4 Arizona Cardinals 37, Los Angeles Rams 20 70,003 SoFi Stadium Oct 3, 2021



Arizona Cardinals 7	17	10	3 <b>—</b>	37
Los Angeles Rams 10	3	0	7 —	20

TFAM

Rams

Recap
Meeting at SoFi Stadium with matching 3-0 records, the Cardinals hoped to reverse recent history against the Rams, who had won 8 straight in the series. They did just that thanks to a dominating overall effort. QB Kyler Murray was again sensational and completed 24-of-32 passes (75%) for 268 yards and 2 TDs (0 IMTs) while the ground game was led by RBs Chase Edmonds (12-120) and James Conner (2 rushing TDs). The defense forced two turnovers that led to AZ touchdowns and kept in check a high-flying LA offense that had been averaging 31.6 points/game. It all added up to a 37-20 win that gave the Cardinals a 4-0 record for the first time since 2012 and 8th time in team history.

The Rams opened the game with a 42-yard FG on the opening drive which was followed by a 3-n-out from AZ. But on the second play of LA's ensuing drive, QB Matthew Stafford threw it deep down the middle where CB Byron Murphy Jr. picked it off at the AZ 13. The Cards moved to the LA 41 and faced a 3rd-n-6 from there when Murray launched a pass down the seem to WR A.J. Green who hauled it in for a 41-yard TD. The Rams responded and reclaimed the lead with a 9-play, 75-yard drive that Stafford ended on his 14-yard soring pass to WR Van Jefferson. But Murray answered by completing all 7 of his pass attempts on the next deed on his 14-yard Stafford ended on his 14-

Prater's 55-yarder capped the opening drive of the third quarter and made it 27-13. It remained that way when Gay missed from 46 yards out on the next drive. Late in the third, a 64-yard, 9-play drive ended with another 1-yard Conner run; the biggest play was a well-executed screen to Maxx Williams that picked up 25 yards to the 8. The next LA drive reached the AZ 1 but the Cards defense stuffed Stafford on a 3rd down sneak and LB Tanner Vallejo knocked down a 4th down pass in the flat to turn it over on downs. Backed up at their own goal-line but leading 34-13 with 12:05 to go, the Cardinals needed to run the ball. They did exactly that – 11 straight times, in fact. The biggest run came on 3rd-n-7 from the AZ 4 when Edmonds ripped off a 54-yard jaunt to the LA 42. The drive – which covered 94 yards and more importantly chewed 8:27 off the clock – ended with Prater's 23-yard FG that made it 37-13. A late Stafford-to-WR Robert Woods TD pass (14 yards) provided the final margin of victory.

Kams Cardinals Rams Cardinals Cardinals Rams Cardinals Cardinals Cardinals	1 1 2 2 2 2 2 3	11:18 05:50 00:52 10:44 08:44 03:22 00:04 10:15	A V M J. M	.Jefferso	1 yd. pa n 14 yd. s 14 yd. 1 yd. rur yd. Fielo 23 yd. Fi	ss from pass fr pass fr (M.Prad Goal ( eld Goal	K.Murrom M.S om K.M ater kic 9-48, 3 l (17-7	ay (M.I Stafford Iurray ( k) (5-2 I:19) 0, 3:18	d (M.Gay ki M.Prater ki 1, 1:51)	(6-87, 3:07) ck) (9-75, 4:58) ck) (11-75, 5:08)							0 7 7 14 21 21 24 27	3 10 10 10 10 13 13
Cardinals Cardinals	3 4 4	01:14 03:38 01:14	J. M	.Conner 1 I.Prater 2	1 yd. rur 23 yd. Fi	n (M.Pra eld Goa	atèr kic l (12-9	k) (9-6 4, 8:27	4, 5:09) ')	(9-75, 2:24)							34 37 37	13 13 20
Rams	4	ARIZO			,	ass from	ı M.Sta	mora (i	M.Gay KICK	(9-75, 2:24)	LOS A	NGEI	LES RAI	MS			37	20
PASSING		ATT	CP	YDS	SK/YD	TD	LG	INT	RTG	PASSING	ATT	CP	YDS	SK/YD	TD	LG	INT	RTG
Kyler Murray		32	24	268	3/19	2	41t	0	120.3	Matthew Stafford	41	26	280	0/0	2	35	1	89.5
TOTAL		32	24	268	3/19	2	41T	0	120.3	TOTAL	41	26	280	0/0	2	35	1	89.5
RUSHING			ATT	YD		AVG		LG	TD	RUSHING		ATT	YDS		AVG		LG	TD
Chase Edmonds			12	12		10.0		54	0	Darrell Henderson Jr.		14	89		6.4		15	0
James Conner			18		0	2.8		10	2	Matthew Stafford		6	21		3.5		8	0
Kyler Murray			6		39	6.5		18	0	Sony Michel		3	11		3.7		9	0
Rondale Moore			2		9	4.5		10	0	TOTAL		23	121		5.3		15	0
Colt McCoy			2 40	21	-2	-1.0 <b>5.4</b>		-1 54	0 <b>2</b>									
TOTAL			40	21	.0	5.4		54	2									
RECEIVING			NO	YDS	5	AVG		LG	TD	RECEIVING		NO	YDS		AVG		LG	TD
A.J. Green			5	67	7	13.4		41t	1	Van Jefferson		6	90		15.0		22	1
Maxx Williams			5	66		13.2		25	1	Cooper Kupp		5	64		12.8		35	0
DeAndre Hopkins			4	67		16.8		25	0	Darrell Henderson Jr.		5	27		5.4		13	0
Chase Edmonds			4	19		4.8		9	0	Robert Woods		4	48		12.0		18	1
Rondale Moore			3	28		9.3		16	0	Tyler Higbee		4	36		9.0		18	0
James Conner			2	16		8.0		9	0	Johnny Mundt		1	9		9.0		9	0
Christian Kirk			1			5.0		5	0	DeSean Jackson		1	6		6.0		6	0
TOTAL			24	268	3	11.2		41T	2	TOTAL		26	280		10.8		35	2
TOP DEFENSE		TO		SOL0	AST		CK	YDS	INT	TOP DEFENSE	TO		S0L0	AST	SCK		YDS	INT
Jalen Thompson		1	10	5	5		0.0	0.0	0	Taylor Rapp		2	6	6	0.0		0.0	0
Jordan Hicks			8	6	2		0.0	0.0	0	Sebastian Joseph-Day		8 7	7	1	1.0		3.0	0
Marco Wilson			8	6	2	(	0.0	0.0	0	Jordan Fuller		/	5	2	0.0		0.0	0
FIELD GOALS			FGM/	FGA	PEF	RCENT		F	RESULTS	FIELD GOALS		FGM/F	GA	PERCE	NT		RE	SULTS
Matt Prater			,	3-3		100.0		23G, 5	5G, 23G	Matt Gay		,	2-3	6	5.7	4	2G, 22G	, 46WR
TOTAL				3-3	:	100.0				TOTAL			2-3	66	5.0			

Team Statistics	Cardinals	Rams
First Downs	27	24
3rd-Down Eff. (Made/Att/Pct)	8/13/62%	6/11/55%
4th-Down Eff. (Made/Att/Pct)	0/0/0%	0/1/0%
Total Net Yards	465	401
Total Plays	75	64
Yards Per Play	6.2	6.3
Rushes/Net Yards	40/216	23/121
Net Passing	249	280
Pass Attempts/Completions	32/24	41/26
Had Intercepted	0	1
Sacked/Yards Lost	3/19	0/0
Punts/Average	2/44.0	1/37.0
Penalties/Yards	7/63	5/36
Fumbles/Lost	1/0	1/1
Possession Time	35:10	24:50





## WEEK 5

San Francisco 49ers 10, Arizona Cardinals 17 62,716 State Farm Stadium Oct 10, 2021



ARI

San Francisco 49ers	0	0	7	3 <b>—</b>	10
Arizona Cardinals	7	3	0	7 —	17

### Recap

TEAM

The Cardinals remained the NFL's only undefeated team and improved to 5-0 for the first time since 1974 (5th time ever) with a 17-10 division win over the 49ers at State Farm Stadium. While the offense's gaudy numbers generated most of the attention in the season's first four games, Arizona's defense was clearly the difference in this one. That unit held San Fran scoreless for nearly three quarters and stopped the Niners four times on 4th down throughout the game, including a pivotal goal-line play on 4th-n-1 in the second varter. As usual when these two teams meet, it was a physical affair and the 49ers were within 3 late before WR DeAndre Hopkins made a series of game-changing plays to secure the victory. He also made history when his first catch of the afternoon gave him the most receptions ever by an NFL player before the age of 30.

San Fran rookie QB Trey Lance made his first career start and on the game-opening drive he marched the 49ers into AZ territory before All-Pro safety Budda Baker's interception halted the threat. Cards QB Kyler Murray then led an 8-play, 66-yard drive completing 3-of-3 passes for 28 yards before rookie WR Rondale Moore's 26-yard run took it to the 1. RB James Conner punched it in from there to put AZ up 7-0. The next San Fran series saw the Niners reach the AZ 34 where they faced a 4th-n-2; they went for it but rookie LB Zaven Collins stopped a Lance run to turn it over on downs. The next 49ers possession was a long one as they moved 93 yards in 12 plays before facing a 4th-n-goal at the 1. On what would be the play of the game, Lance scrambled to his right and angled toward goal-line with a full head of steam; he was met first by LB Isaiah Simmons and then by LB Tanner Vallejo and the collision kept him short of the end zone. On the ensuing series, Moore made an amazing, toe-tapping catch along the Cardinals sideline for a 33-yard gain; that led to a 21-yard Matt Prater FG that gave AZ a 10-0 lead it took into halftime.

The third quarter was scoreless until the 1:42 mark when WR Deebo Samuel's 13-yard TD run put the 49ers on the board and pulled them to within 3 at 10-7. On their next possession, San Fran reached the AZ 48, again faced a 4th-n-1, again went for it, and again was turned away. With Lance in shotgun, FB Kyle Juszczyk went in motion and stepped behind the center; he took the snap and tried to sneak it for the first down but DL Zach Allen stuffed him for no gain. Two plays later, though, AZ turned it back on a fumble by RB Chase Edmonds near midfield. Trailing by just 3, the Niners took over at their own 46 with 8:39 to go. Once again, the Cardinals defense rose to the occasion on 4th down. This time it was 4th-n-4 at the AZ 48 when Lance's sas downfield was knocked down at the line by DL JJ Watt. Four plays later from the SF 39, Murray rolled to his left and to his lef

Cardinals Cardinals 49ers Cardinals 49ers	1 2 3 4 4	09:02 05:27 01:42 05:13 04:12	7 2 3	M.Prater D.Samue	· 21 yd. el 13 yd ns 9 yd.	Field ( run (3 pass f	ioal (1 I.Slye I rom K.	4-96´, Š cick) (6 Murray	-59, 3:28) (M.Prater l	rick) (5-52, 2:36)							0 0 7 7 10	7 10 10 17 17
	S	AN FRA	ANC	ISCO 49	ERS						ARIZO	NA C	ARDII	NALS				
PASSING		ATT	CP	YDS	SK/YD	TD	LG	INT	RTG	PASSING	ATT	CP	YDS	SK/YD	TD	LG	INT	RTG
Trey Lance		29	15	192	2/6	0	26	1	58.4	Kyler Murray	31	22	239	2/29	1	33	0	104.1
TOTAL		29	15	192	2/6	0	26	1	58.4	TOTAL	31	22	239	2/29	1	33	0	104.1
RUSHING			ATT	YDS		AVG		LG	TD	RUSHING		ATT	YI	S	AVG		LG	TD
Trey Lance			16	89		5.6		15	0	Rondale Moore		3		38	12.7		26	0
Elijah Mitchell			9	43		4.8		14	0	James Conner		10		29	2.9		8	1
Deebo Samuel			1	13		13.0		13t	1	Chase Edmonds		6		15	2.5		5	0
Trey Sermon			1	7		7.0		7	0	Christian Kirk		1		11	11.0		11	0
Kyle Juszczyk			1	0		0.0		0	0	Kyler Murray		7		1	0.1		10	0
TOTAL			28	152		5.4		15	1	TOTAL		27	ç	14	3.5		26	1
RECEIVING			NO	YDS		AVG		LG	TD	RECEIVING		NO	YD		AVG		LG	TD
Deebo Samuel			3	58		19.3		26	0	DeAndre Hopkins		6		7	14.5		30	1
Kyle Juszczyk			3	35		11.7		18	0	Rondale Moore		5		9	11.8		33	0
Brandon Aiyuk			2	32		16.0		26	0	Christian Kirk		5		9	7.8		9	0
Ross Dwelley			2	25		12.5		13	0	Chase Edmonds		3		9	6.3		10	0
Elijah Mitchell			2	19		9.5		14	0	Maxx Williams		1		4	14.0		14	0
Mohamed Sanu			2	19		9.5		13	0	A.J. Green		1		3	13.0		13	0
Charlie Woerner			1	4		4.0		4	0	James Conner		1		8	8.0		8	0
TOTAL			15	192		12.8		26	0	TOTAL		22	23	9	10.9		33	1
TOP DEFENSE		TO	Т	S0L0	AST	SC	K	YDS	INT	TOP DEFENSE	TO	T	SOLO	AST	S	CK	YDS	INT
Fred Warner			9	7	2	0.	0	0.0	0	Jalen Thompson		6	6	0	C	0.0	0.0	0
Jaquiski Tartt			7	3	4	0.		0.0	0	Budda Baker		6	5	1	C	0.0	0.0	1
Jimmie Ward			7	3	4	0.	0	0.0	0	Antonio Hamilton		6	4	2	C	0.0	0.0	0
FIELD GOALS Joey Slye TOTAL			FGI	M/FGA 1-1 1-1	P	100. 100.	0	R	ESULTS 47G	FIELD GOALS Matt Prater TOTAL		FGM	/FGA 1-2 1-2	P	50.0 50.0	)		<b>RESULTS</b> G, 61WR

Team Statistics	49ers	Cardinals
First Downs	19	20
3rd-Down Eff. (Made/Att/Pct)	3/11/27%	3/10/30%
4th-Down Eff. (Made/Att/Pct)	1/5/20%	0/0/0%
Total Net Yards	338	304
Total Plays	59	60
Yards Per Play	5.7	5.1
Rushes/Net Yards	28/152	27/94
Net Passing	186	210
Pass Attempts/Completions	29/15	31/22
Had Intercepted	1	0
Sacked/Yards Lost	2/6	2/29
Punts/Average	2/48.5	4/51.3
Penalties/Yards	7/60	6/62
Fumbles/Lost	0/0	4/1
Possession Time	31:54	28:06



CLE



# WEEK 6

# Arizona Cardinals 37, Cleveland Browns 14 67,431 FirstEnergy Stadium Oct 17, 2021



<b>Arizona Cardinals</b>	 7	16	7	7	_	37
<b>Cleveland Browns</b>	 0	14	0	0	_	14

### Recap

TEAM

In the days leading up to their Week 6 showdown vs. the Browns in Cleveland, the Cards were dealt a series of unprecedented and daunting challenges. The team was already without TE Maxx Williams and All-Pro center Rodney Hudson due to injuries suffered in the previous week's game. A series of positive COVID tests then forced several others to miss the game including Pro Bowl pass rusher Chandler Jones and defensive linemen Zach Allen and Corey Peters, not to mention head coach Kliff Kingsbury and QBs coach Cam Turner.

Despite that adversity, the rest of the staff and players banded together and delivered a dominant effort to take down the Browns. Despite missing its play-caller and starting center, the Arizona offense scored on all five of its 1st half possessions to take an early lead and never looked back. The Cards ultimately earned a 37-14 win that upped the team's record to 6-0 – the franchise's best since 1974. The offense was led by QB Kyler Murray, who matched a career-best with four TD passes, including 2 to WR DeAndre Hopkins. Against a Cleveland offense that had been averaging 28.4 points per game, the AZ defense pitched a 2nd half shut-out and sacked QB Baker Mayfield 5 times; LBs Markus Golden and Jordan Hicks each had a pair of sacks while DL J.J. Watt recorded his first as a Cardinal and it also caused a pivotal turmover.

Arizona opened the scoring on its first offensive series. A RB Chase Edmonds run not only converted a 3rd-n-6 but gained 40 yards to the CLE 30. On a subsequent 3rd-n-7, Christian Kirk hauled in a 15-yard reception to the 12 but after an errant snap, the Cards faced a 3rd-n-19 at the 21. Murray bought time in the pocket before firing a strike to Kirk at the left side of the end zone to make it 7-0. The Browns then marched into AZ territory and decided to go for it on 4th-n-3 at the AZ 13; Hicks shot through the middle and sacked Mayfield to turn it over on downs. The Cards then moved 78 yards in 11 plays on a drive aided by 2 pass interference calls against CB Denzel Ward covering Hopkins and a pair of personal fouls by D1 Malik Jackson. They hit yagdit on 3rd-n-goal at the 13 when Murray found Hopkins near the 10 and the WR juked 3 defenders not use to the end zone. Two snaps later, Golden sacked Mayfield causing a fumble that DL Michael Dogbe recovered at the CLE 18 and K Matt Prater's subsequent 36-yard FG put AZ up 17-0. On the 3rd play of the ensuing drive, CB Robert Alford intercepted Mayfield and that takeaway also led to a Prater FG, this one a 51-yarder that made it 20-0. With 5:06 to go in the half, the Browns made it 20-7 when WR Donovan People-Jones ended an 8-play, 75-yard drive with his 11-yard TD catch. A 33-yard Hopkins catch on the next possession was instrumental in setting up another Prater FG and that 33-yard kick made it 23-7 with 43 seconds left before intermission. That was enough time for Cleveland to deliver a gut punch; with :03 left and at his own 43, Mayfield heaved a Hail Mary pass and Peoples-Jones came down with it in the end zone to make it 23-14.

But any chance that the Browns had of carrying that momentum in the 2nd half was quickly extinguished by the AZ defense. Cleveland's first series was a 3-n-out that included sacks by both Golden and Hicks. The next one ended when Watt took down Mayfield and forced a fumble that LB Devon Kennard recovered at the AZ 46. After 2 incompletions, a WR AJ Green catch picked up 34 yards on 3rd-n-10 and Murray would end the drive when he found Hopkins all alone in the back of the end zone for a 9-yard TD. Trailing 30-14, the forward to the AZ 7 with 12:12 left and went for it on 4th-n-4 from there. It again failed, this time when Alford broke up a pass intended for WR Odell Beckham Jr. The Cardinals then moved 79 yards – 40 of which came via 6 RB James Conner runs – before a 14-yard Murray-to-Green TD provided the game's final score.

### **SCORING DRIVES**

Cardinals Cardinals Cardinals Cardinals Browns Cardinals Browns Cardinals Cardinals	1 2 2 2 2 2 2 2 2 2 2 3 4	08:34 14:49 13:02 09:24 05:06 00:43 00:00 02:56 04:48	C.Kir D.Ho M.Pra M.Pra D.Pea M.Pra D.Pea D.Ho	ater 36 yd. ater 51 yd. oples-Jone ater 33 yd. oples-Jone pkins 9 yd	ass from d. pass . Field ( es 11 yd . Field ( es 57 yd l. pass f	from K Goal (4- Goal (4- L. pass Goal (12 L. pass From K.	Murra -0, 0:5 5, 2: from E 2-56, 4 from E Murray	ay (M.Pi 61) 07) 3.Mayfie 4:23) 3.Mayfie 7 (M.Pra	rater kick) eld (C.McLa eld (C.McLa ter kick) (	4, 5:00) (11-78, 4:41) aughlin kick) (8-75, 4:18) aughlin kick) (5-75, 0:43) 8-54, 3:30) 1-93, 7:18)							7 14 17 20 20 23 23 30 37	0 0 0 0 7 7 14 14
		ARIZO	NA C	ARDIN	ALS						CLEVE	LAND	BRO	WNS				
PASSING Kyler Murray TOTAL		30 30	20 20	YDS : 229 229	2/21 2/21 2/21	TD 4 4	34 34	INT 0 0	RTG 129.0 129.0	PASSING Baker Mayfield Case Keenum TOTAL	ATT 28 3 31	19 1	YDS 234 6 240	5/23 0/0 5/23	<b>TD</b> 2 0 2	<b>LG</b> 57t 6 <b>57T</b>	INT 1 0 1	RTG 102.4 42.4 96.2
RUSHING James Conner Chase Edmonds Jonathan Ward Rondale Moore Kyler Murray Colt McCoy TOTAL			ATT 16 4 4 3 7 3 7	YDS 71 46 14 10 6 -3		AVG 4.4 11.5 3.5 3.3 0.9 -1.0 3.9		LG 16 40 7 5 4 -1	TD 0 0 0 0 0 0 0 0 0 0 0 0	RUSHING Kareem Hunt Baker Mayfield D'Ernest Johnson Anthony Schwartz TOTAL		ATT 14 3 1 1 19		0S 566 8 2 -3 73	4.7 2.7 2.0 -3.0 3.8		LG 17 4 2 -3 17	TD 0 0 0 0
RECEIVING A.J. Green Christian Kirk DeAndre Hopkins Rondale Moore Chase Edmonds James Conner TOTAL			NO 5 5 3 3 3 1 20	YDS 79 75 55 16 4 0 229		AVG 15.8 15.0 18.3 5.3 1.3 0.0 11.5		LG 34 21t 33 10 5 0 34	1 1 2 0 0 0 4	RECEIVING Odell Beckham Jr. Donovan Peoples-Jones Kareem Hunt Demetric Felton Jr. Anthony Schwartz D'Ernest Johnson David Njoku Johnny Stanton IV Austin Hooper TOTAL		NO 5 4 3 2 2 1 1 1 1 20		9 1 2 4 1 7 6 6	AVG 15.8 25.3 4.0 7.0 5.5 7.0 6.0 4.0 12.0		LG 25 57t 5 10 6 7 6 6 4 57T	TD 0 2 0 0 0 0 0 0 0 0 2 2
TOP DEFENSE Byron Murphy Jr. Isaiah Simmons Jalen Thompson		TO	0 <b>T</b> 6 6 6	<b>SOLO</b> 5 5 5 5	AST 1 1 1	0. 0. 0.	.0	YDS 0.0 0.0 0.0	INT 0 0 0	<b>TOP DEFENSE</b> Anthony Walker Jr. Jeremiah Owusu-Koramoah Troy Hill	Т	<b>OT</b> 9 8 7	<b>SOLO</b> 6 5 6	<b>AST</b> 3 3 1	0. 0. 0.	.0	YDS 0.0 0.0 0.0	INT 0 0 0
FIELD GOALS Matt Prater TOTAL			FGM/	FGA 3-3 3-3	1	00.0 00.0			RESULTS 1G, 33G	FIELD GOALS		<b>FGM</b> No Field	<b>1/FGA</b> I Goals	ı	PERCEN'	Т	RI	ESULTS
		First Di 3rd-Do 4th-Do Total N Total P Yards F	wn Eff. (N wn Eff. (N let Yards	Made/Att/Pct) Made/Att/Pct)				1/1	24 15/53% 1/100% 352 69 5.1 37/144	Browns 16 3/10/30% 1/4/25% 290 55 5.3 19/73								

30/20

2/21

31/20

5/23

Rushes/Net Yards
Net Passing
Pass Attempts/Completions
Had Intercepted
Sacked/Yards Lost
Punts/Average
Penalties/Yards
Fumbles/Lost





# WEEK 7

# Houston Texans 5, Arizona Cardinals 31 60,297 State Farm Stadium Oct 24, 2021



Houston Texans ...... 2 Arizona Cardinals ...... 0

Recap
The Cardinals remained the NFL's only unbeaten team and improved to 7-0 for just the 2nd time in franchise history (1974) with a 31-5 home victory over the Houston Texans. The defense was exceptional, allowing a season-low 3.3 yards per play, no touchdowns and surrendering just 5 points. LB Markus Golden led that effort with 2.0 sacks and a forced fumble. After a one-week absence due to COVID, head coach Kliff Kingsbury was cleared to return the morning of the game. TE Zach Ertz – acquired via trade 9 days earlier – made his Cardinals debut and finished with 3 catches for 66 yards and a TD. Two of the best Texans ever – WR DeAndre Hopkins & DL JJ Watt – played against their old team for the first time. Hopkins had a game-high 7 catches for 53 yards and a TD while Watt was part of a defense that allowed Houston's offense no deeper than the AZ 35. QB Kyler Murray continued his torrid pace, completing 71.4% of his passes for 261 yards, 3 TDs and a passer rating of 121.3.

The visitors took an early 5-0 lead thanks to a safety and field goal in a 3-minute stretch late in the first quarter before Arizona scored 31 unanswered. With 3:06 to go in the first quarter, a Texans punt backed the Cards up to their own 2. On the first play thereafter, Murray kept it on a designed run. Officials missed an apparent facemask foul on LB Jacob Martin who kept Murray in the end zone for a safety. Houston then took over at its own 40 after the free kick and moved 25 yards before K Aximi Fairbainin's 53-yard FG on the first play of the second quarter made it 5-0. The next series saw the Cards offense reach the Holl 24 and on 4th-n-3 from there, Kingsbury chose to go for it. Murray moved the chains with a 14-yard completion to WR Christian Kirk and ultimately ended the drive with a 1-yard TD toss to Hopkins. The ensuing Texans possession reached the AZ 43 before Golden ended it with his sack, forced fumble and fumble recovery near midfield. The Cards sond caced a 3rd-n-23 from the Holl 45 when Murray launched a 41-yard strike down the right sideline to WR A.J. Green at the 4. Two plays later Murray hit Kirk with a 5-yard TD pass that made it 14-5 with 2:45 to go in the half. K Matt Prater's 31-yard FG in the closing seconds of the quarter made it 17-5 at intermission.

After the Texans opened the third quarter with a 3-n-out, Murray would lead another long TD drive. This time he completed 5-of-5 passes for 85 yards, the last of which was a 47-yard catch-and-run by Ertz. It was the TE's longest career touchdown and made him the first player in NFL history with TD receptions in consecutive weeks of a season for different teams. The next series saw Murray's streak of attempts without an INT end at 134 on a pick by S Lonnie Johnson but the defense responded with another 3-n-out. Early in the fourth, the Cards provided the game's final points when RB James Conner capped a 7-play, 63-yard drive with his 18-yard scoring run. That TD took it to 31-5 and made it the first game in NFL history decided by that score.

TEAM Texans Texans Cardinals Cardinals Cardinals Cardinals Cardinals	QTR 1 2 2 2 2 2 2 3 4	TIME 02:58 14:55 09:01 02:45 00:05 07:58 10:22	       	K.Fairbairn D.Hopkins C.Kirk 5 yd M.Prater 3	ackled i 153 yd. 1 yd. pa 1. pass f 1 yd. Fi 1 d. pass	Field G ass from rom K.I eld Goa from K	ioal (5 m K.M Murray il (8-6 i.Murra	y J.Mari -25, 3:0 urray (M (M.Pra 1, 1:32) ıy (M.Pr	in for a Sa 13) .Prater kic ter kick) (6 ater kick) (	k) (14-75, 5:54)							HOU 2 5 5 5 5 5 5	ARI 0 0 7 14 17 24 31
				TEXA							ARIZO							
PASSING Davis Mills TOTAL		ATT 32 32	23 23	YDS 135 135	2/17 2/17 2/17	<b>TD</b> 0 <b>0</b>	LG 22 22	INT 0 0	79.6 <b>79.6</b>	PASSING Kyler Murray TOTAL	ATT 28 28	20 20	YDS 261 261	5K/YD 4/36 4/36	<b>TD</b> 3 <b>3</b>	<b>LG</b> 47t <b>47T</b>	INT 1 1	RTG 121.3 121.3
RUSHING David Johnson Mark Ingram II Phillip Lindsay TOTAL			ATT 7 6 2 15	YDS 25 9 8 42		3.6 1.5 4.0 2.8		LG 13 4 4 13	TD 0 0 0 0	RUSHING Chase Edmonds James Conner Kyler Murray Eno Benjamin Jonathan Ward Zach Ertz Colt McCoy		ATT 15 10 6 2 1 1 2 37	1	31 54 10 7 7 4	5.4 6.4 1.7 3.5 7.0 4.0 -0.5 <b>4.6</b>		LG 16 18t 7 8 7 4 0 18T	TD 0 1 0 0 0 0 0
RECEIVING David Johnson Brandin Cooks Mark Ingram II Danny Amendola Pharaoh Brown Nico Collins Jordan Akins TOTAL			NO 5 5 3 3 2 2 2 2 3	YDS 27 21 18 17 11 28 13 135		5.4 4.2 6.0 5.7 3.7 14.0 6.5 5.9		LG 10 18 10 10 5 22 8 22	TD 0 0 0 0 0 0 0 0 0 0 0 0 0 0 0 0 0 0 0	RECEIVING DeAndre Hopkins Christian Kirk Zach Ertz A.J. Green Rondale Moore Chase Edmonds TOTAL		NO 7 4 3 3 2 1 20	YD 5 5 6 6 1 26	3 0 6 6 7 9	7.6 12.5 22.0 22.0 8.5 9.0 13.1		LG 15 19 47t 41 16 9 47T	TD 1 1 1 0 0 3
TOP DEFENSE Lonnie Johnson Jr. Christian Kirksey Justin Reid		<b>T01</b> 9 8 7	9 3	<b>SOLO</b> 6 4 4	<b>AST</b> 3 4 3	SC 0. 0. 0.	.0	YDS 0.0 0.0 0.0	INT 1 0 0	TOP DEFENSE Isaiah Simmons Marco Wilson Jalen Thompson		7 5 5	<b>SOLO</b> 4 5 4	<b>AST</b> 3 0 1	(	0.0 0.0 0.0	YDS 0.0 0.0 0.0	INT 0 0 0
FIELD GOALS Ka'imi Fairbairn TOTAL			FGM	/FGA 1-1 1-1	P	100.	0	R	ESULTS 53G	FIELD GOALS Matt Prater TOTAL		FGN	M/FGA 1-1 1-1		PERCE 100 100	0.0	F	RESULTS 31G

Team Statistics	Texans	Cardinals
First Downs	8	24
3rd-Down Eff. (Made/Att/Pct)	2/13/15%	6/12/50%
4th-Down Eff. (Made/Att/Pct)	0/2/0%	1/1/100%
Total Net Yards	160	397
Total Plays	49	69
Yards Per Play	3.3	5.8
Rushes/Net Yards	15/42	37/172
Net Passing	118	225
Pass Attempts/Completions	32/23	28/20
Had Intercepted	. 0	1
Sacked/Yards Lost	2/17	4/36
Punts/Average	7/49.1	4/49.8
Penalties/Yards	8/80	7/54
Fumbles/Lost	1/1	1/0
Possession Time	25:57	34:03



ARI



## **WEEK 8**

Green Bay Packers 24, Arizona Cardinals 21 63,696 State Farm Stadium Oct 28, 2021



Green Bay Packers	0	10	7	7	_	24
Arizona Cardinals	7	0	7	7	_	21

TEAM

Cardinals

Recap
On a Thursday night at State Farm Stadium, the Cardinals suffered defeat for the first time after starting the season 7-0 and it came in heartbreaking fashion. With 4:46 to go and leading by 3, the Packers had a 1st-n-goal at the AZ 1-yard line before the AZ defense rose to the occasion and forced them to turn it over on downs. QB Kyler Murray and the Cards offense then moved 94 yards in 11 plays and were at the GB 5 with :15 left. However on 2nd-n-goal from there, a miscommunication between Murray and WR A.J. Green resulted in CB Rasul Douglas' end zone INT that sealed the 24-21 decision and moved the Packers to 7-1 on the season. Green Bay enjoyed a time of possession advantage of over 12 minutes and also benefitted from a 3-0 edge in turnovers, each of which was costly for the Cards.

The game's first big play came from Arizona's offense on its 2nd possession. On 3rd-n-9 from his own 38, Murray connected with WR DeAndre Hopkins on a deep ball down the left sideline that he took into the end zone. However, officials flagged Hopkins for a rare facemask infraction and it resulted in a completion to the GB 21 rather than a TD. That would have to wait until four plays later when RB Chase Edmonds – lined up in Wildcat – took a direct snap and ran for an 11-yard score that made it 7-0. Green Bay answered with a long drive both in terms of plays (14) and time (8:23) and RB Aaron Jones capped it with his game-tying 2-yard TD run early in the 2nd quarter. Later in that quarter, a mishandled punt by WR Rondale Moore gave Green Bay possession at the AZ 3. However the Cardinals defense surrendered zero yards on the next 3 plays and K Mason Crosby's 21-yard FG gave the Packers a 10-7 lead they took into halftime.

On the 3rd play of the 3rd quarter, Green Bay S Henry Black INI'd a Murray pass that deflected off Moore's hand and the Packers offense again benefitted from a short field, this time taking over at the AZ 14. QB Aaron Rodgers converted a 4th-n-3 from the 7 with a 5-yard completion and then put Green Bay up 17-7 with a 2-yard ID toss to WR Randall Cobb. The Cardinals needed to answer, and they did on the next drive as Murray completed 8-of-10 passes for 72 yards. Big plays included his 7-yarder to WR Antoine Wesley 4th-n-4 at the AZ 47 that kept the drive alive, an 11-yarder to Hopkins and a 12-yard catch by IE Zach Ertz that took it to the 2. One play later, RB James Conner punched it in to trim GB's lead to 17-14. The Packers came right back with a 12-play, 91-yard drive and Cobb's 6-yard ID reception on the first play of the 4th quarter made it a 10-point game again. The Cards again narrowed it to 3 thanks to an 11-play, 75-yard drive that Conner ended with his 2nd rushing ID of the game, this one from 9 yards out. Leading 24-21, the Packers took over at their own 25 with 10:45 to go. With 4:46 left, they had advanced to the AZ 3 when a pass interference penalty gave them a 1st-n-goal at the 1. On the next play, Jones was a awarded a rushing ID but replay reversed it. Ultimately GB went for it on 4th-n-goal from the 1 and LB Devon Kennard knocked down Rodgers' attempt to give his offense the ball back. AZ took over at its own 1 with 3:23 to play and down 3. A 23-yard completion to Green converted a 3rd-n-10 and was followed by a 29-yard WR Christian Kirk catch to GB's 47. A 22-yard Chase Edmonds reception moved the Cards to the 18 and 3 plays later they were at the 5 before Douglas' takeaway ended it.

#### **SCORING DRIVES**

SCORING PLAY

C.Edmonds 11 yd. run (M.Prater kick) (7-63, 3:43)

06:17

Packers 2 Packers 2 Packers 3 Cardinals 3 Packers 4 Cardinals 4	12:54 06:24 11:37 06:22 14:56 10:45	J.Conner 2	1 yd. Field d. pass fro yd. run (M d. pass fro	Goal (4 m Aa.R 1.Prater m Aa.R	4-0, 0:19) odgers (M kick) (12 odgers (M	.Crosby kic -81, 5:15) .Crosby kic	k) (5-14, 2:16) k) (12-91, 6:26)						7 10 17 17 24 24	7 7 7 14 14 21
PASSING	GREEN BA			ΓD L	G INT	RTG	PASSING	ARIZON	NA C	ARDIN YDS	SK/YD	TD	LG INT	RTG
Aaron Rodgers TOTAL	37 27 37 27	2 184	1/0 1/0	2 3	3 0	90.4 90.4	Kyler Murray TOTAL	33 33	22 22	274 274	2/14 2/14	0	55 2 <b>55 2</b>	67.0 <b>67.0</b>
RUSHING AJ Dillon	ATT	<b>YDS</b> 78		/G	<b>LG</b> 12	TD	RUSHING Chase Edmonds		ATT	YD9		<b>AVG</b> 4.3	<b>LG</b> 11t	TD
AJ Dillon Aaron Jones	16 15	78 59		.9 .9	16	0 1	James Conner		5	22		4.4	9t	1 2
Amari Rodgers	13	11	11		11	0	Kyler Murray		6	21		3.5	9	0
Aaron Rodgers	2	3		.5	4	0	Rondale Moore		2	1		0.5	2	0
TOTAL	34	151	4	.4	16	1	TOTAL		20	74	+	3.7	11T	3
RECEIVING	NO	YDS	A۱		LG	TD	RECEIVING		NO	YDS		AVG	LG	TD
Aaron Jones	7	51	7		19	0	A.J. Green		5	50		10.0	23	0
Juwann Winfree Robert Tonyan	4	30 49	7 16		12 33	0	Christian Kirk Zach Ertz		4	46 42		11.5 10.5	29 20	0
Randall Cobb	3	49 15		.o	33 7	2	Chase Edmonds		4	39		13.0	20	0
Josiah Deguara	2	20	10		12	0	Rondale Moore		3	24		8.0	9	0
Eguanimeous St. Brown	2	12		.0	7	0	DeAndre Hopkins		2	66		33.0	55	0
Amari Rodgers	1	7	7	.0	7	Ō	Antoine Wesley		1	7		7.0	7	0
TOTAL	22	184	8	.4	33	2	TOTAL		22	274	+	12.5	55	0
TOP DEFENSE	TOT	SOLO	AST	SCK	YDS	INT	TOP DEFENSE	TO		S0L0	AST	SCK		INT
Rasul Douglas	9	9	0	0.0	0.0	1	Jordan Hicks	1		7	5	0.0	0.0	0
De'Vondre Campbell	7	4	3	1.0	4.0	0	Jalen Thompson	1		4	6	0.0	0.0	0
Eric Stokes	6	5	1	0.0	0.0	0	Budda Baker		7	6	1	0.0	0.0	0
FIELD GOALS Mason Crosby TOTAL	FC	GM/FGA 1-1 1-1	1	00.0 00.0	R	ESULTS 21G	FIELD GOALS	N	<b>FGM</b> o Field	/FGA Goals	P	ERCENT	1	RESULTS

Team Statistics	Packers	Cardinals
First Downs	24	22
3rd-Down Eff. (Made/Att/Pct)	6/14/43%	4/10/40%
4th-Down Eff. (Made/Att/Pct)	2/4/50%	2/2/100%
Total Net Yards	335	334
Total Plays	72	55
Yards Per Play	4.7	6.1
Rushes/Net Yards	34/151	20/74
Net Passing	184	260
Pass Attempts/Completions	37/22	33/22
Had Intercepted	0	2
Sacked/Yards Lost	1/0	2/14
Punts/Average	3/51.3	3/55.3
Penalties/Yards	7/60	7/59
Fumbles/Lost	2/0	2/1
Possession Time	37:35	22:25



SCORING PLAY

J.Conner 13 yd. run (M.Prater kick) (9-57, 4:21)



1

06:08

# WEEK 9

Arizona Cardinals 31, San Francisco 49ers 17 59,012 Levi's Stadium Nov 7, 2021



ARI SF

0

Arizona Cardinals	14	3	14	o —	31
San Francisco 49ers	. 0	7	7	3 —	17

Cardinals

Recap

A depleted Cardinals team headed to San Francisco for a Week 9 divisional showdown vs. the 49ers. Arizona was missing its MVP-candidate QB Kyler Murray (ankle) and All-Pro WR DeAndre Hopkins (hamstring) as well as starting WR A.J. Green and three assistants due to COVID. Then on the 1st offensive play of the afternoon, the Cards lost starting RB Chase Edmonds with an ankle injury. Despite all that, they would post a decisive 31-17 road with thanks to an amazing team effort. With back-up QB Colt McCoy under center, the Cards would score on five straight possessions (TD, TD, FG, TD, TD) to build a 31-7 lead. McCoy completed a career-high 84.7% of his 26 passes – the 2nd-best single-game performance in team history – for 249 yards with a TD and no turnovers. RB James Conner gained 173 yards from scrimmage (96 rushing 8.77 receiving) and his 3 TDs (2 rushing/1 receiving) gave him an NFL-best 11 Tor the season. LB Markus Golden notched a career-best 3.0 sacks while LB Chandler Jones became the franchise's all-time leader in career sacks thanks to his takedown of QB Jimmy Garoppolo. AZ enjoyed a 3-0 advantage in takeaways and 13:35 edge in time of possession while out-rushing San Fran 163 yards to 39. The win improved AZ to 8-1, matching the best record in franchise history thru 9 games.

The afternoon's opening series was halted when Golden's 3rd down sack of Garoppolo forced a San Fran punt. The next 49ers possession ended when CB Byron Murphy Jr. tracked down TE George Kittle after a catch and forced a fumble that LB Jordan Hicks recovered at the AZ 43. Nine plays later, Conner capped the 57-yard drive with a 13-yard run around the right side of the line. After a Niners 3-n-out, AZ took over at its own 20. The Cards soon faced a 3rd-n-18 at the 12 when Conner snared a McCoy pass at the line of scrimmage and picked up 21 yards. On the next set of downs, it was 3rd-n-9 and McCoy was sacked but a personal foul extended it. On the next snap, WR Christian Kirk got the ball on a reverse and fired a 33-yard strike that WR Antoine Wesley hauled in at the 1. Conner made it 14-0 with a TD run on the next play. San Fran responded by driving deep to AZ territory when WR Brandon Aiyuk picked up 18 to the 12 but at the end of the play, LB Isaiah Simmons forced a fumble and Hicks again pounced on it at the 7. McCoy then connected with Kirk on a 50-yard completion from the AZ 9 to the SF 41. That drive appeared to reach its conclusion when the Cardinals lost 2 yards on a 3rd-18 at the SF 19 but unsportsmanlike conduct fouls between downs by both teams resulted in an AZ first down. That ultimately led to K Matt Prater's 26-yard FG that made it 17-0 with 4:02 to play in the half. San Fran then went on a 9-play, 75-yard drive that ended with a Kittle TD catch (6 yards), making it 17-7 at halftime.

The 49ers hoped to carry momentum into the 2nd half as AZ's offense started with the ball. But a 25-yard McCoy completion to Wesley on the first play from scrimmage moved it to the SF 47 and a play later Conner again struck. This time he took a screen pass and raced through the open field for a career-long catch of 45 yards and a TD. After a quick 3-n-out, AZ took over at its own 29. On the first play Conner rushed 35 yards to the SF 36 and 4 McCoy completions and a sneak on 4th-n-1 helped move it to the 21. From there, RB Eno Benjamin scored his 1st NFL TD when he bowled over CB Dre Kirkpatrick near the line of scrimmage and continued on to the end zone. That score made it 31-7 midway thru the third. Aliyuks TD catch on the next drive and a Robbie Gould FG midway thru the 4th closed it to 31-17 but the Niners would get no closer. With 3:03 to go, S Budda Baker intercepted Garoppolo to effectively secure the victory and a season sweep over the 49ers.

Cardinals	1	00:39	J	.Conner 1	yd. rui	ı (M.Pra	ater ki	ick) (8-8	30, 3:59)								14	
Cardinals	2	04:02	N	M.Prater 26 yd. Field Goal (14-85, 8:23)										17	0			
49ers	2	00:16	(	Kittle 6	vď. pas:	s from 3	J.Ĝaro	poolo (	R.Gould kic	k) (9-75, 3:46)							17	7
Cardinals	3	13:33								) (3-72, 1:27)							24	. 7
Cardinals	3	08:05							(7-71, 3:4)								31	. 7
49ers	3	04:56								ck) (6-75, 3:09)							31	14
49ers	4	08:23		R.Gould 26						, (5 . 5 , 5 . 5 . 7							31	17
150.5					•	ota ooa	. (,	3, 2.3 .,										
				<u>ARDIN</u>							SAN FR							
PASSING		ATT	CP		SK/YD	TD	LG	INT	RTG	PASSING	ATT	CP	YDS	SK/YD	TD	LG	INT	RTG
Colt McCoy		26	22	249	2/8	1	50	0	119.4	Jimmy Garoppolo	40	28	326	5/28	2	32	1	100.6
Christian Kirk		1	1	33	0/0	0	33	0	118.8	TOTAL	40	28	326	5/28	2	32	1	100.6
TOTAL		27	23	282	2/8	1	50	0	122.5									
RUSHING			ATT	YDS		AVG		LG	TD	RUSHING		ATT	YD	S	AVG		LG	TD
James Conner			21	96		4.6		35	2	Elijah Mitchell		8	3	6	4.5		14	0
Eno Benjamin			9	39		4.3		21t	1	Jimmy Garoppolo		1		3	3.0		3	Õ
Colt McCov			7	23		3.3		8	0	JaMycal Hasty		1		2	2.0		2	0
Chase Edmonds			1	3		3.0		3	0	Brandon Aiyuk		1		2	-2.0		-2	0
Chris Streveler			1	2		2.0		2	0	TOTAL		11		9	3.5		14	ő
TOTAL			39	163		4.2		35	š									Ů
RECEIVING			NO	YDS		AVG		LG	TD	RECEIVING		NO	YD	s	AVG		LG	TD
Christian Kirk			6	91		15.2		50		George Kittle		6	10		16.8		29	1
James Conner				77		15.4		45t	0 1	Brandon Aiyuk		6	8		14.8		22	1
Rondale Moore			5	25		5.0		45L 9	=	Deebo Samuel		0	6		12.6		32	
Antoine Wesley			3	62		20.7		33	0	Elijah Mitchell		5	4		8.6		12	0
Zach Ertz			3	27		9.0		33 17	0	JaMycal Hasty		2	1		3.7		5	0
Darrell Daniels			1			0.0			0	Kyle Juszczyk		2	1		7.0		10	0
TOTAL			23	0 <b>282</b>		12.3		0 <b>50</b>	0 1	Mohamed Sanu		1		4 5	5.0		5	0
IUIAL			23	202		12.3		50	1	TOTAL		28	32		11.6		32	0 2
TOP DEFENSE		TC		SOLO	AST	SC		YDS	INT	TOP DEFENSE	TO		SOLO	AST		CK	YDS	INT
Jordan Hicks			8	5	3	0		0.0	0	Fred Warner		.3	5	8		.0	0.0	0
Budda Baker			7	2	5	0		0.0	1	Arik Armstead		.0	2	8		.0	4.0	0
Isaiah Simmons			6	6	0	0	.0	0.0	0	Azeez Al-Shaair		9	4	5	0	.0	0.0	0
FIELD GOALS			FGM	/FGA		PERCEN	IT	F	RESULTS	FIELD GOALS		FGM	1/FGA		PERCEN	IT	F	RESULTS
Matt Prater				1-1		100.	.0		26G	Robbie Gould			1-1		100	.0		26G
TOTAL				1-1		100.	0			TOTAL			1-1		100.	.0		

Cardinals	49ers
22	22
7/15/47%	4/10/40%
1/2/50%	0/0/0%
437	337
68	56
6.4	6.0
39/163	11/39
274	298
27/23	40/28
0	1
2/8	5/28
4/51.8	4/40.8
9/84	3/35
1/0	2/2
36:47	23:13
	22 7/15/47% 1/2/50% 437 68 6.4 39/163 274 27/23 0 2/8 4/51.8 9/84 1/0



ARI



TIME

QTR

SCORING PLAY

# WEEK 10

Carolina Panthers 34, Arizona Cardinals 10 62,400 State Farm Stadium Nov 14, 2021



Carolina Panthers 17	6	8	3	_	34
Arizona Cardinals 0	0	3	7	_	10

TFAM

Recap
The 8-1 Cardinals hosted Carolina and the NFL's #2 defense missing two of their biggest offensive weapons. For the 2nd straight game, QB Kyler Murray (ankle) and WR DeAndre Hopkins (hamstring) were out with injuries. The Panthers were also without their #1 QB as Sam Darnold was placed on IR during the week with a shoulder injury. Back-up PJ Walker made the start for a Carolina offense that was also bolstered by the Thursday signing of former QB Cam Newton. Both of them played key roles for the Panthers offense as did RB Christian McCaffrey, who had 23 touches for 161 yards from scrimmage (95 rushing and 66 receiving). Carolina took advantage of early Arizona turnovers, led 23-0 at halftime, and ultimately improved to 5-5 with a 34-10 win.

On the game's third play, the Cards faced a 3rd-n-5 at their own 32 when former Cardinal Haason Reddick got to QB Colt McCoy and forced a fumble that DE Morgan Fox recovered at the AZ 15. Five plays later on 2nd-n-goal from the 2, Newton entered the game for the first time and ran it off the right side for a TD. On the ensuing drive, the Cardinals faced a 4th-and-1 at their own 42 and went for it. For just the 2nd time all season, AZ did not convert on 4th down as McCoy's sneak was stopped short. The Panthers took over at the AZ 41 and 4 plays later again faced a goal to go from the 2. Again, Newton entered and this time tossed a short TD pass to WR Robby Anderson that put Carolina up 14-0. The AZ offense marched to the Carolina 31 on the next drive but CB Donte Jackson made a diving INT that set the Panthers up at their own 34. That led to a 44-yard Zane Gonzalez FG that put Carolina up 17-0 with a minute to go in the first quarter. He added another from 48 yards away early in the 2nd quarter to extend the lead to 20-0. The Cardinals could not capitalize on a 2nd quarter INT from S Jalen Thompson and Gonzalez's 3rd FG of the half – this one from 49 yards as the 2nd quarter expired – made it 23-0 at intermission.

AZ's defense forced a 3-n-out to start the 2nd half and the offense then crossed midfield for the first time on the next drive thanks to consecutive completions of 19 and 21 yards to TE Zach Ertz and RB James Conner, respectively. Matt Prater's 47-yard FG made it 23-3 but the Panthers answered quickly, A 33-yard pass interference penalty moved it the to 20 and RB Chuba Hubbard ran it in from 5 yards out to make it 31-3. McCoy was injured on the next drive (chest) and #3 0B Chris Streveler guided AZ the rest of the way. With 9:19 to play, Cards RB James Conner scored on an 11-yard run to cap an 11-play, 71-yard drive. That made it 31-10 and was Conner's 11th rushing TD of the year. Arizona would not threaten further and a 27-yard Gonzalez FG with 3:36 left provided the game's final points.

Panthers Panthers Panthers	1 1 1	11:12 08:39 01:00	R.Anderso Z.Gonzale	2 yd. run ( on 2 yd. pa: ez 44 yd. Fi	ss from eld Goal	C.Newton (9-40, 5	:25)	) z kick) (4-41, 1:12)							7 14 17	0 0 0	
Panthers	2	09:40		ez 48 yd. Fi											20	0	
Panthers	2	00:00		ez 49 yd. Fi											23	0	
Cardinals	3	10:02			yd. Field Goal (7-46, 2:45)									23	3		
Panthers	3	05:34					hall pass) (8								31	3	
Cardinals	4	09:19					11-71, 4:33)	)							31	10	
Panthers	4	03:26	Z.Gonzale	ez 27 yd. Fi	eld Goal	(10-36,	5:53)								34	10	
		CAROLINA	A PANTH	IERS					ARIZO	NA C	ARDIN	ALS					
PASSING		ATT C	P YDS	SK/YD '	TD LO	INT	RTG	PASSING	ATT	CP	YDS	SK/YD	TD	LG	INT	RTG	
PJ Walker		29 2	22 167	0/0	0 17	1	74.9	Colt McCov	20	11	107	2/22	0	21	1	49.4	
Cam Newton		4	3 8	0/0	1 8	3 0	116.7	Chris Streveler	9	6	36	2/17	0	17	0	74.3	
TOTAL		33 2	25 175	0/0	1 17	' 1	84.8	TOTAL	29	17	143	4/39	Ö	21	1	57.1	
RUSHING		ATT	YD9	S A'	VG	LG	TD	RUSHING		ATT	YDS		AVG		LG	TD	
Christian McCaffrey		13	95	5 7	7.3	15	0	James Conner		10	39		3.9	1	11t	1	
Chuba Hubbard		9	27	7 3	3.0	16	i	Eno Benjamin		6	22		3.7		9	0	
Ameer Abdullah		9	) 24	4 2	2.7	15	0	Chris Streveler		2	4		2.0		4	0	
Cam Newton		3	3 14	4 4	4.7	8	1	Rondale Moore		1	1		1.0		1	0	
PJ Walker		3	3 6	6 2	2.0	5	0	Colt McCov		1	-1		-1.0		-1	0	
TOTAL		37	166	6 4	.5	16	2	TOTAL		20	65		3.3	1	l1T	1	
RECEIVING		NO	YDS	5 A\	VG	LG	TD	RECEIVING		NO	YDS	;	AVG		LG	TD	
Christian McCaffrey		10			5.6	15	0	Christian Kirk		7	58		8.3		20	0	
Robbie Anderson		4	37	7 9	0.3	17	ĭ	Zach Ertz		4	46		11.5		19	Ö	
Ameer Abdullah		4	27		5.8	11	0	James Conner		3	25		8.3		21	0	
DJ Moore		4	24		5.0	10	Ö	Rondale Moore		2	10	1	5.0		7	Ö	
Brandon Zylstra		2	18		0.0	10	Ö	A.J. Green		1	4		4.0		4	0	
Tommy Tremble		1	3	3	3.0	3	Ö	TOTAL		17	143		8.4		21	ő	
TOTAL		25	175	5 7	.0	17	1										
TOP DEFENSE		тот	SOLO	AST	SCK	YDS	INT	TOP DEFENSE	TO	T	SOLO	AST	SCK		YDS	INT	
Shag Thompson		7	4	3	1.0	8.0	0	Jordan Hicks		10	8	2	0.0		0.0	0	
Myles Hartsfield		5	2	3	0.0	0.0	0	Jalen Thompson	•	9	5	4	0.0		0.0	1	
Jeremy Chinn		4	4	0	0.0	0.0	0	Isaiah Simmons		8	4	4	0.0		0.0	0	
FIELD GOALS		FGM,	, -	PERCENT			RESULTS	FIELD GOALS		FGM	/FGA	Р	ERCENT		RE	SULTS	
Zane Gonzalez			4-4	100.0	44	G, 48G, 4	·9G, 27G	Matt Prater			1-1		100.0			47G	
TOTAL			4-4	100.0				TOTAL			1-1		100.0				

Team Statistics	<b>Panthers</b>	Cardinals
First Downs	24	11
3rd-Down Eff. (Made/Att/Pct)	7/15/47%	4/13/31%
4th-Down Eff. (Made/Att/Pct)	0/0/0%	0/3/0%
Total Net Yards	341	169
Total Plays	70	53
Yards Per Play	4.9	3.2
Rushes/Net Yards	37/166	20/65
Net Passing	175	104
Pass Attempts/Completions	33/25	29/17
Had Intercepted	1	1
Sacked/Yards Lost	0/0	4/39
Punts/Average	3/51.0	4/48.5
Penalties/Yards	9/115	4/58
Fumbles/Lost	2/1	2/1
Possession Time	37:42	22:18



SCORING PLAY



# WEEK 11 Arizona Cardinals 23, Seattle Seahawks 13 68,833 Lumen Field Nov 21, 2021



SEA

<b>Arizona Cardinals</b>	 7	6	3	7 <b>—</b>	23
<b>Seattle Seahawks</b>	 0	6	0	7 —	13

Recap

TEAM

Heading to Seattle for a Week 11 showdown against the Seahawks, the Cardinals were without key offensive weapons Kyler Murray and DeAndre Hopkins for the third straight week. But behind another superb performance from #2 QB Colt McCoy and a stellar defensive performance that held Seattle to 13 total points, Arizona emerged with a 10-point victory. With it, the Cards re-claimed the NFL's best record at 9-2 and improved to 6-0 on the road in 2021. They enjoyed decisive advantages in total yards (413-266), net passing yards (318-180) and time of possession (40:22 to 19:38). McCoy completed 35-of-44 passes for 328 yards with 2 TDs. Both scoring tosses were to TE Zach Ertz who had 8 catches for 88 yards while RB James Conner scored a rushing TD for the 5th straight game with his 12th of the year. LB Chandler Jones recorded 2 of the defense's 4 sacks of Russell Wilson to give him 12.5 in just 6 career games at Lumen Field.

On the game-opening series, consecutive sacks by Jones and LB Isaiah Simmons forced a Seahawks punt after which the AZ offense began at the SEA 18. From there, the Cards moved 82 yards in 16 plays and chewed 9:27 off the 1st quarter clock. McCoy converted 3 first downs and was 7-for-8 passing for 53 yards, capping the drive with a 1-yard shovel pass to Ertz. Midway thru the 2nd, the Seahawks advanced inside the AZ 10 but had to settle for a 27-yard Jason Myers FG that made it 7-3. McCoy and the Cards then launched another lengthy 1D drive, this time going 92 yards in 13 plays and again ended it on an Ertz 1D. This one was a 2-yard toss from McCoy who was 6-for-7 on the series for 68 yards. Down 13-3 (after the missed PAT), Seattle again advanced into AZ territory thanks largely to a 36-yard Wilson completion to WT Tyler Lockett. The drive would reach the 9 but no further and Myers' 27-yard FG made it 13-6 with 2:40 to go in the half. McCoy moved AZ 54 yards in 9 plays to the SEA 21 but Matt Prater's 39-yard try as the half expired was wide to the left.

Prater soon had another chance on the opening drive of the 3rd quarter and put AZ up 16-6 with his 53-yard FG. The Cards quickly got the ball back after a 3-n-out before Seattle appeared to make a momentum-grabbing play. CB Sidney Jones picked off a 3rd down pass and returned it to the AZ 11 but a replay review ruled the would-be INT hit the ground. After the clubs exchanged punts on the next four series, McCoy marched the Cards into the red zone but they came away empty when Prater's try from 36 was wide left and the AZ lead remained at 10. On the next snap, Wilson and Lockett connected on a 48-yard completion to the AZ 26. Three plays later, RB DecJay Dallas punched it in from 2 yards out and the Seahawks were within a field goal at 16-13 with 7:05 to go. To the chagrin of the Seahawks and the hostile Lumen Field crowd, McCoy again moved the Cards. Facing a 3rd-n-9 at He SEA 39, he scrambled out of trouble to find Etrz for a 20-yard pick-up to the 19. On the next snap, McCoy again and 11 on a designed OB run up the middle and then appeared to hit WR Christian Kirk in the right side of the end zone for a 4-yard TD. However, replay again intervened to reverse the on-field ruling and the Cards faced a 3rd-n-goal at the 4 with 2:27 to go. S Jamal Adams then interfered with Ertz to give AZ a fresh set of downs. On the next play, Conner sealed the game with his 1-yard TD that made it 23-13 with 2:20 left.

Cardinals Seahawks Cardinals Seahawks Cardinals Seahawks Cardinals	1 2 2 2 3 4 4	08 01 01 12 07	:47 :23 :52 :05 :57 :05 :20	J.Myer Z.Ertz J.Myer M.Prat D.Dalla	s 27 yd. 2 yd. pa s 27 yd. er 53 yd. is 2 yd.	. Field ass fron . Field d. Field run (J.	Goal n C.M Goal Goal .Myer	(7-36, 2 cCoy (ki (7-68, 0 (5-25, s kick) (	:05) ck failed, v :47)								7 7 13 13 16 16 23	0 3 3 6 6 13
	AF	RIZO	NA C	ARDIN.	ALS						SEATT	LE SI	ΕΑΗΑ\	NKS				
PASSING		ATT	CP		SK/YD	TD	LG	INT	RTG	PASSING	ATT	CP	YDS	SK/YD	TD	LG	INT	RTG
Colt McCoy		44	35	328	2/10	2	31	0	112.9	Russell Wilson	26	14	207	4/27	0	48	0	80.1
TOTAL		44	35	328	2/10	2	31	0	112.9	TOTAL	26	14	207	4/27	0	48	0	80.1
RUSHING			ATT	YDS		AVG		LG	TD	RUSHING		ATT	YD	S	AVG		LG	TD
James Conner			21	62		3.0		8	1	Alex Collins		10	3		3.6		11	0
Colt McCoy			6	18		3.0		11	0	DeeJay Dallas		4	2	5	6.3		15	1
Eno Benjamin			6	15		2.5		5	0	Rashaad Penny		2	1	9	9.5		18	0
TOTAL			33	95		2.9		11	1	Travis Homer		1		4	4.0		4	0
										Russell Wilson		2		2	1.0		2	0
										TOTAL		19	8	6	4.5		18	1
RECEIVING			NO	YDS		AVG		LG	TD	RECEIVING		NO	YDS	5	AVG		LG	TD
Rondale Moore			11	51		4.6		11	0	Tyler Lockett		4	115	5	28.8		48	0
Zach Ertz			8	88		11.0		25	2	DK Metcalf		4	31	l	7.8		14	0
James Conner			5	37		7.4		17	0	Gerald Everett		3	37	7	12.3		16	0
A.J. Green			4	78		19.5		31	0	Will Dissly		1	16	5	16.0		16	0
Antoine Wesley			4	44		11.0		20	0	Colby Parkinson		1	6		6.0		6	0
Christian Kirk			2	25		12.5		14	0	DeeJay Dallas		1	2		2.0		2	0
Eno Benjamin			1	5		5.0		5	0	TOTAL		14	207	7	14.8		48	0
TOTAL			35	328		9.4		31	2									
TOP DEFENSE		TO	T	SOLO	AST	SC	K	YDS	INT	TOP DEFENSE	TO	т	SOLO	AST	SCI	(	YDS	INT
Jordan Hicks			8	4	4	0.	.0	0.0	0	Jordyn Brooks	1	5	11	4	0.0	)	0.0	0
Jalen Thompson			6	5	1	0.	.0	0.0	0	Bobby Wagner	1	3	5	8	0.0	)	0.0	0
Isaiah Simmons			6	2	4	1.	.0	6.0	0	Sidney Jones IV	1	1	9	2	0.0	)	0.0	0
FIELD GOALS Matt Prater TOTAL				GA 1-3 1-3	PERCE 33 33	3.3	3		RESULTS G, 36WL	FIELD GOALS Jason Myers TOTAL		FGM	/FGA 2-2 2-2	F	100.0 100.0			SULTS G, 27G

Team Statistics	Cardinals	Seahawks
First Downs	29	16
3rd-Down Eff. (Made/Att/Pct)	7/14/50%	2/10/20%
4th-Down Eff. (Made/Att/Pct)	1/1/100%	0/1/0%
Total Net Yards	413	266
Total Plays	79	49
Yards Per Play	5.2	5.4
Rushes/Net Yards	33/95	19/86
Net Passing	318	180
Pass Attempts/Completions	44/35	26/14
Had Intercepted	0	0
Sacked/Yards Lost	2/10	4/27
Punts/Average	4/41.3	5/51.4
Penalties/Yards	3/32	2/17
Fumbles/Lost	4/0	2/0
Possession Time	40:22	19:38



CHI



TIME

SCORING PLAY

# **WEEK 12** Arizona Cardinals 33, Chicago Bears 22 60,803 Soldier Field Dec 5, 2021



Arizona Cardinals	14	7	3	9 —	33
Chicago Bears	. 0	7	7	8 —	22

Recap

TEAM

The Cardinals returned from the bye week to face the Bears on a cold, rainy and windy Sunday afternoon at Soldier Field. Already in possession of the NFL's best record at 9-2, Arizona was bolstered by the return of two offensive stars – QB Kyler Murray and WR DeAndre Hopkins – each of whom missed the previous three games with injuries. While both clearly made their presence felt, the Cardinals defense significantly aided the effort with four INTs off QB Andy Dalton that each led to scores (3 TDs and 1 FG for 23 points). And and Murray accounted for four total TDs (two passing and two rushing) in leading the Cards to a 33-22 win, their 10th victory of the year. It also improved their road record to 7-0 in 2021 and each was by 10+ points; the Cards joined the 1968 Cowboys as the only teams in NFL history to accomplish that.

On the game's third play from scrimmage, Arizona created its first takeaway when Dalton's 3rd-n-6 pass deflected off WR Jakeem Grant into the hands of Cards S Jalen Thompson, who returned the INT 6 yards to the CHI 28. The Cardinals soon faced a 4th-n-2 at the 20 and decided to go for it. And Murray went for all of it, lofting a pass down the right sideline that Hopkins gathered at the front pylon and somehow managed to tap both feet in bounds. Down 7-0, the Bears moved to the AZ 20 in 9 plays but on 3rd-n-6 from there, TE Cole Kmet could not get a handle on Dalton's pass and the ball bounced in the air. S Budda Baker snatched it and returned the pick 77 yards to the CHI 15. On 3rd-n-goal from the 9, Murray scrambled around the right side for a TD that put AZ up 14-0 with 1:39 to go in the opening guarter. The Bears next drive saw them convert a 4th-n-8 from the AZ 27 with an 11-yard completion to Grant and RB David Montgomery eventually punched it in from a yard out to make it 14-7. The Cards then moved 74 yards in 7 plays on a drive that was dominated by RB James Conner. After rushing 3 times for 31 yards, on 3rd-n-2 from the CHI 23 he stabbed a Murray pass with his left hand near the line of scrimmage, transferred it to his right and raced down the sideline for a TD that gave AZ a 21-7 lead it would take into halffime.

The lead increase to 24-7 on the opening drive of the 3rd guarter thanks to a 33-yard Matt Prater FG that capped a 9-play, 51-yard drive. Chicago trimmed it to 24-14 on its next drive when Montgomery scored again, this time from 2 yards out after a lengthy drive that covered 73 yards in 13 plays and consumed 7:02. P Andy Lee's 58-yard punt pinned the Bears at their own 2 to start the next drive. AZ forced a punt thanks to LB Jordan Hicks' 2nd sack of the day but a roughing the punter call gave the Bears a fresh set of downs. On the next play though, LB Chandler Jones pressured Dalton and deflected a pass that CB Byron Murphy Jr. picked off and returned to the Chicago 12. Murray ran for 9 yards on 1st down and then raced around the right end for 3 yards to claim his 2nd rushing TD of the afternoon. With 2:45 to go, an 8-yard Dalton-to-Grant TD pass and successful two-point conversion provided the game's final points.

Murray reached a host of milestones on the day, including becoming the 4th youngest QB in NFL history to eclipse 10,000 career passing yards. His 2 rushing TDs gave him 20 in his career and made him the fastest player in NFL history (41 games) to have 20+ rushing and 60+ passing TDs.

		G			

Cardinals Cardinals Bears Cardinals Cardinals Bears Cardinals Bears Cardinals Cardinals	1 1 2 2 3 3 4 4 4	10:55 01:39 08:50 05:40 09:52 02:49 08:31 06:23 02:45	K.M D.M J.Co M.P J.Gr M.P K.M	urray 9 yd. ontgomery onner 23 yd rater 33 yd raham 1 yd rater 25 yd urray 3 yd.	run (I 1 yd. d. pass d. Field l. pass d. Field run (I	M.Prate run (C from I Goal ( from A Goal ( pass fa	er kick) .Santo: K.Murra (9-51, Dalto (6-21, iled) (1	(Š-15, s kick) ay (M.Pi 5:08) n (C.Sai 3:05) 2-12, 0:	2:12) (13-77, 7:49 rater kick) ( ntos kick) (1								7 14 14 21 24 24 27 33 33	0 0 7 7 7 7 14 14 14 14 22
		ARIZO	NA C	ARDIN	ALS						CHIC	CAGO	BEAF	RS				
PASSING Kyler Murray TOTAL		ATT 15 15	CP 11 11	YDS S 123 123	1/3 1/3	TD 2 2	23t 23T	INT 0 0	136.9 136.9	PASSING Andy Dalton TOTAL	ATT 41 41	26 26	YDS 229 229	3/12 3/12	TD 2 2	LG 34 34	INT 4 4	<b>RTG</b> 54.9 <b>54.9</b>
RUSHING			ATT	YDS		AVG		LG	TD	RUSHING		ATT	YD	S	AVG		LG	TD
James Conner			20	75		3.8		21	0	David Montgomery		21	9		4.3		24	1
Kyler Murray			10	59		5.9		14	2	Khalil Herbert		4	1		4.0		7	0
Rondale Moore			3	2		0.7		7	0	Andy Dalton		2		6	3.0		6	0
Eno Benjamin			2	1		0.5		1	0	TOTAL		27	11	2	4.1		24	1
TOTAL			35	137		3.9		21	2									
RECEIVING			NO	YDS		AVG		LG	TD	RECEIVING		NO	YD:	5	AVG		LG	TD
James Conner			2	36		18.0		23t	1	David Montgomery		8	51	1	6.4		12	0
DeAndre Hopkins			2	32		16.0		20t	1	Jakeem Grant Sr.		5	62	2	12.4		34	1
Demetrius Harris			2	7		3.5		7	0	Darnell Mooney		5	2		5.4		12	0
A.J. Green			1	14		14.0		14	0	Cole Kmet		3	4:		13.7		24	0
Eno Benjamin			1	12		12.0		12	0	Damiere Byrd		3	30		12.0		19	0
Zach Ertz			1	10		10.0		10	0	Khalil Herbert		1	1:		11.0		11	0
Rondale Moore Christian Kirk			1	8 4		8.0 4.0		8 4	0	Jimmy Graham <b>TOTAL</b>		26	229		1.0 8.8		1t 34	1 2
TOTAL			11	123		11.2		23T	0 2	TOTAL		20	22:	,	0.0		34	2
101712				123				-5.	-									
TOP DEFENSE		TO	T	S0L0	AST	S	CK	YDS	INT	TOP DEFENSE	TC	T	S0L0	AST	SCI	K	YDS	INT
Jordan Hicks		1		8	4		.0	11.0	0	Roquan Smith		8	4	4	0.		0.0	0
Jalen Thompson		1		7	3		.0	0.0	1	Artie Burns		5	5	0	0.		0.0	0
Budda Baker			6	4	2	0	.0	0.0	1	Eddie Jackson		5	4	1	0.	)	0.0	0
FIELD GOALS Matt Prater TOTAL			FGM	I/FGA 2-2 2-2	I	PERCEN 100 100	.0		RESULTS 33G, 25G	FIELD GOALS	N		I/FGA I Goals	F	PERCEN'	Γ	RE	ESULTS

Team Statistics	Cardinals	Bears
First Downs	14	26
3rd-Down Eff. (Made/Att/Pct)	5/11/45%	6/15/40%
4th-Down Eff. (Made/Att/Pct)	1/2/50%	4/4/100%
Total Net Yards	257	329
Total Plays	51	71
Yards Per Play	5.0	4.6
Rushes/Net Yards	35/137	27/112
Net Passing	120	217
Pass Attempts/Completions	15/11	41/26
Had Intercepted	0	4
Sacked/Yards Lost	1/3	3/12
Punts/Average	2/49.5	2/45.5
Penalties/Yards	8/63	6/45
Fumbles/Lost	2/0	2/0
Possession Time	25:15	34:45





TTME

10:58

SCORING PLAY

M.Prater 53 yd. Field Goal (10-40, 4:02)

T. . . . Ct. L'. L'. .

# **WEEK 13**

Los Angeles Rams 30, Arizona Cardinals 23 63,999 State Farm Stadium Dec 13, 2021



ARI

Los Angeles Rams	0	13	14	3	_	30
Arizona Cardinals	3	10	0	10	_	23

TEAM

Cardinals

Recap

In a week 14 Monday night match-up at State Farm Stadium, the 10-2 Cardinals had a chance to clinch a playoff berth when they hosted the 8-4 Rams. But it was the undermanned visitors who left town with a 30-23 win after capitalizing on two Arizona turnovers as well as a pair of key 4th down stops. The Cards fought til the end, recovering an on-side kick to gain one final possession but the comeback came up short. Arizona RB James Conner was exceptional gaining 125 total yards (31 rushing, 94 receiving) and rushing for 2 TDs to give him 14 for the year. WR A.J. Green caught 7 passes for 102 yards and QB Kyler Murray led AZ with 61 rushing yards.

Arizona got the ball first and took a 3-0 lead when K Matt Prater's 53-yard FG capped a 10-play, 40-yard drive. After an LA 3-n-out, the Cards again marched deep into Rams territory. But on 2nd-n-goal from the 4, DT Aaron Donald tipped Murray's pass at the line and LB Ernest Jones intercepted it at the 1. His 31-yard return set the Rams up at their own 32. From there they moved 68 yards in 10 plays and 0B Matthew Stafford ended the drive with a 2-yard TD pass to WR Odell Beckham Jr. on 3rd and goal that gave LA a 7-3 lead. It increased to 10-3 on the next Rams possession thanks to a 55-yard Matt Gay FG. The ensuing series saw the Cards again move deep downfield and they ultimately went for it on 4th-n-goal at the 1. RB James Conner punched it in to tie the game at 10 with 3:18 to go in the half. The biggest play of the next drive was a 40-yard Stafford-to-Beckham completion to the AZ 24. It set up Gay's 35-yard FG that made it 13-10 with 0:35 left until halftime. Murray then got the Cards in position for their own FG thanks to 3 runs for 36 yards and Prater tied it as the half expired on his second 53-yard FG of the game.

The opening minutes of the 3rd quarter would prove to be a key critical juncture in the game. On the 3rd play from scrimmage, Stafford connected deep down the field with WR Van Jefferson for a 52-yard TD that made it 20-13. Then two plays later, Murray attempted to loft a pass to TE Zach Erfz but LB Leonard Floyd leapt, batted it in the air and INT'd it to set the Rams up at the AZ 19. They cashed in on the takeaway when Stafford found WR Cooper Kupp for a 4-yard TD that made it 27-13. The ensuing drive saw AZ advance to the LA 14; on 4th-n-2 from there they went for it but came up empty when WR DeAndre Hopkins could not come down with a Murray pass. A DL Zach Allen 3rd down sack of Stafford ended the next LA drive and when the Cards to the ball back they made it count. Murray marched them 73 yards in 6 plays and Conner's 2nd rushing TD of the night – an 8-yard run on a direct snap – made it 27-20 with 13:38 left. Stafford completions of 18 yards to Beckham and 44 yards to Cupp set up a 33-yard FG that put LA back up 10 with 7:20 remaining. Two minutes later, AZ was at the LA 37 and faced a 4th-n-1 but Conner was stopped for no gain and the Cards turned it back to the Rams with 5:17 left. With 2:44 to play, the Cards would get it back at their own 13 following an LA punt. Prater's 49-yard FG with :37 to go left AZ down 7 and in need of an onside kick recovery. They got it when LB Zaven Collins came away with the ball to set the Cards up at their own 48 with :34 on the clock. But penalties and a sack ultimately extinguished the comeback hopes and the Cards ended the game 7 points short.

#### **SCORING DRIVES**

Cardinals Rams Cardinals Rams Cardinals Rams Cardinals Rams Cardinals Rams Cardinals	1 2 2 2 2 2 2 2 3 3 4 4 4	10:58 12:53 07:23 03:18 00:35 00:00 13:36 09:45 13:38 07:20 00:37	M.Gay 55 y J.Conner 1 M.Gay 35 y M.Prater 53 V.Jefferson	2 yd. pa d. Field ( yd. run ( d. Field ( yd. Field 52 yd. p d. pass fr yd. run ( d. Field (	ss from loal (8-2 M.Prate loal (7-2 d Goal ( ass fron om M.St M.Prate loal (10	M.Stafford 34, 2:54) r kick) (9- 53, 2:43) 5-40, 0:35 n M.Staffor afford (M. r kick) (6- 60, 6:18)	(M.Gay kick 75, 4:05) ) d (M.Gay ki Gay kick) (7 73, 3:07)	ck) (10-68, 5:57) ck) (3-75, 1:24) -19, 3:19)							0 7 10 10 13 13 20 27 27 30 30	3 3 10 10 13 13 13 20 20 23
			SELES RA						ARIZO	NA C						
PASSING						.G INT	RTG	PASSING	ATT	CP	YDS	SK/YD	TD	LG	INT	RTG
Matthew Stafford			23 287	3/20		2t 0	139.2	Kyler Murray	49	32	383	4/39	0	47	2	72.1
TOTAL		30 2	23 287	3/20	3 5	2T 0	139.2	TOTAL	49	32	383	4/39	0	47	2	72.1
RUSHING		AT	T YDS		AVG	LG	TD	RUSHING		ATT	YD	c	AVG		LG	TD
Sony Michel		2			4.0	19	0	Kyler Murray		7	6		8.7		17	0
Van Jefferson			1 10		10.0	10	0	James Conner		13	3		2.4		13	2
TOTAL		2			4.2	19	0	Rondale Moore		2	1		5.5		6	0
IUIAL		2	1 09		4.2	19	U	TOTAL		22	10		4.7		17	2
								IOIAL		22	10.	3	4.7		17	2
RECEIVING		NO	YDS	F	VG	LG	TD	RECEIVING		NO	YDS	5	AVG		LG	TD
Cooper Kupp		13	123		9.5	44	1	James Conner		9	94		10.4		18	0
Odell Beckham		6	77	1	2.8	40	1	A.J. Green		7	102	-	14.6		36	0
Van Jefferson		2	58	2	9.0	52t	1	DeAndre Hopkins		5	54	į.	10.8		15	0
Kendall Blanton		2		1	4.5	23	0	Zach Ertz		5	42	-	8.4		14	0
TOTAL		23	287	1	2.5	52T	3	Christian Kirk		3	86	5	28.7		47	0
								Rondale Moore		3	5	5	1.7		7	0
								TOTAL		32	383	3	12.0		47	0
TOP DEFENSE		тот	SOLO	AST	SCK	YDS	INT	TOP DEFENSE	T	ОТ	SOLO	AST	SCI	,	YDS	INT
Leonard Floyd		8	5	3	0.0	0.0	1	Jalen Thompson	,,	9	5	4	0.0		0.0	0
Ernest Jones		7	5	2	0.0	0.0	1	Jordan Hicks		7	6	1	0.0		0.0	0
Darious Williams		6	6	0	0.0	0.0	0	Robert Alford		7	5	2	0.0		0.0	0
Darious Wittianis		Ū	O	U	0.0	0.0	U	Robert Atlora		,	,	_	0.0	,	0.0	U
FIELD GOALS		FG	M/FGA	PERCE	NT		RESULTS	FIELD GOALS		FGM/	/FGA	PERO	CENT		R <sup>r</sup>	ESULTS
Matt Gay			3-3		0.0		35G, 33G	Matt Prater		- 7	3-3		00.0		53G, 53	
TOTAL			3-3	10				TOTAL			3-3	10	00.0		,	

leam Statistics	Rams	Cardinals
First Downs	18	22
3rd-Down Eff. (Made/Att/Pct)	6/12/50%	8/15/53%
4th-Down Eff. (Made/Att/Pct)	0/0/0%	2/4/50%
Total Net Yards	356	447
Total Plays	54	75
Yards Per Play	6.6	6.0
Rushes/Net Yards	21/89	22/103
Net Passing	267	344
Pass Attempts/Completions	30/23	49/32
Had Intercepted	0	2
Sacked/Yards Lost	3/20	4/39
Punts/Average	3/40.0	1/52.0
Penalties/Yards	5/40	7/54
Fumbles/Lost	1/0	1/0
Possession Time	29:04	30:56

C---1--1-



DET



QTR

TTMF

06:10

SCORING PLAY

R.Patterson 37 yd. Field Goal (15-63, 8:50)

# WEEK 14 Arizona Cardinals 12, Detroit Lions 30 45,211 Ford Field Dec 19, 2021



Arizona Cardinals	0	0	6	6	_	12
Detroit Lions	3	14	7	6	_	30

### Recap

TFAM

Lions

Playing on a short week following a Monday night game vs. the Rams, the Cardinals went to Detroit in Week 15 with a perfect 7-0 road record on the season and a chance to clinch a playoff berth. They returned to AZ with a 30-12 loss after falling behind the Lions early and not being able to find a rhythm. Detroit – which was led by RB Craig Reynolds' 112 rushing yards and QB Jared Goff's 3 passing TDs – led 17-0 at halftime and kept the Cardinals out of the end zone until the 4th quarter.

The Lions started their afternoon by taking the opening kickoff and embarking upon a 15-play, 63-yard drive that consumed 8:50 of the first quarter; it ended on a 37-yard Riley Patterson FG. Detroit's on-side attempt on the kickoff that followed was recovered by LB Joe Walker and the Cards offense took over in Lions territory. While they could not capitalize on the field position, the ensuing punt pinned the Lions at their own 7. But Detroit responded by marching to the AZ 37 by the end of the first quarter and struck big on the first play of the second. Goff eluded an AZ blitzer before finding WR Amon-Ra St. Brown deep down the left side for a 37-yard TD that made it 10-0. Midway thru the 2nd the Cards reached the DET 44 but a 3rd down sack ended that drive. Just before halftime, they had their deepest penetration of the game to that point and reached the DET 6 but incomplete passes on 3rd and 4th downs turned it over at the 2:00 warning. The Lions then moved to the AZ 22 in 8 plays, aided by two roughing the passer penalties. With 0:19 left, Goff found WR Josh Reynolds down the middle and the TD connection that put the Lions up 17-0 at halftime.

The Cards got on the board on the opening series of the 2nd half when a heavy dose of runs from RBs Chase Edmonds (3 for 30) and James Conner (3 for 24) helped set up K Matt Prater's 29-yard FG. On the next series, DT Leki Fotu forced a fumble by RB Godwin Igwebuike and CB Byron Murphy Jr. recovered at the AZ 44. However, 2 plays later CB Amani Oruwariye made a diving INT along the sideline and returned it 50 yards to the AZ 6. On the next snap, Goff hit FB Jason Cabinda for a 6-yard TD pass that made it 24-3. The following AZ drive covered 72 yards in 11 Jays and Prater's 29-yard FG made it 24-6 with just under 4 minutes to go in the third. But Detroit answered early in the 44th with Patterson's 47-yard FG that increased the lead to 27-6. With 4:40 remaining, Murray ended a 12-play, 87-yard fd drive with his 26-yard TD completion to WR Christian Kirk. Now down 27-12 after an incompletion on the 2-point try, AZ attempted an onside kick but was unsuccessful. After the Lions recovery, Patterson's 45-yard FG provided the day's final points in the 30-12 contest.

Lions Lions Cardinals Lions Cardinals Lions Cardinals Lions Cardinals	2 2 3 3 3 4 4 4	14:53 00:19 11:22 08:10 03:54 13:15 04:40 02:46	J.Rey M.Pra J.Cal M.Pra R.Pa C.Kir	ynolds 22 ater 29 yo oinda 6 yo ater 29 yo tterson 47	yd. pa d. Field d. pass d. Field 7 yd. Fi pass fro	ss from Goal (9 from J. Goal (1 eld Goa om K.Mu	J.Goff 9-64, 3 Goff (1 11-72, al (10-4 urray (1	(Ř.Pat :38) R.Patte 4:16) 46, 5:3 pass fa	eterson kick erson kick) 9) iled) (12-8								0 0 3 3 6 6 12 12	10 17 17 24 24 27 27
		ARIZON	A CA	RDINA	LS						DET	ROI	T LION	IS				
PASSING Kyler Murray Colt McCoy TOTAL		ATT 41 9 <b>50</b>	CP 23 6 29		2/20 0/0 2/20	TD 1 0 1	LG 27 13 27	INT 1 0 1	<b>RTG</b> 72.9 83.6 <b>74.8</b>	PASSING Jared Goff TOTAL	ATT 26 26	CP 21 21	YDS 216 216	SK/YD 2/4 2/4	TD 3 3	LG 37t <b>37T</b>	INT 0 0	RTG 139.7 139.7
RUSHING Chase Edmonds James Conner Jonathan Ward Kyler Murray Colt McCoy Rondale Moore TOTAL			6 8 1 4 1 1 21	YDS 53 39 6 3 1 105		8.8 4.9 6.0 0.8 3.0 1.0 <b>5.0</b>		LG 23 22 6 4 3 1	TD 0 0 0 0 0 0	RUSHING Craig Reynolds Jermar Jefferson Amon-Ra St. Brown Godwin Igwebuike TOTAL		26 5 1 2 34	YI 11	12 9 5 0	4.3 1.8 5.0 0.0 3.7		LG 27 6 5 0 27	TD 0 0 0 0 0
RECEIVING Christian Kirk Zach Ertz A.J. Green Antoine Wesley Rondale Moore James Conner Andy Isabella Jonathan Ward			10 9 6 4 3 3 2 1	YDS 94 74 64 19 9 31 13 9		AVG 10.4 12.3 16.0 6.3 3.0 15.5 13.0 9.0 10.8	2	26t 20 27 7 10 16 13 9	1 0 0 0 0 0 0 0 0	RECEIVING Amon-Ra St. Brown Josh Reynolds Kalif Raymond Godwin Igwebuike Shane Zylstra Jason Cabinda Craig Reynolds TOTAL		NO 8 6 2 2 1 1 1 21		) 3 ) 1 5 5	AVG 11.3 11.3 10.0 5.5 16.0 6.0 5.0 10.3		LG 37t 22t 15 13 16 6t 5	TD 1 1 0 0 1 1 3
TOP DEFENSE Jalen Thompson Markus Golden Isaiah Simmons FIELD GOALS		<b>TOT</b> 10 8 6		7 8 6	AST 3 0 0 P	SCH 0.0 1.0 0.0	) ) )	YDS 0.0 0.0 0.0 RI	INT 0 0 0	TOP DEFENSE Charles Harris A.J. Parker Dean Marlowe FIELD GOALS	<b>TC</b> 1	T .2 6 5 FGM/	SOLO 7 6 4	AST 5 0 1 PER	1	.5 .0	YDS 16.0 0.0 0.0	INT 0 0 0
Matt Prater TOTAL			,	2-2 <b>2-2</b>		100.0 100.0			)G, 29G	Riley Patterson TOTAL		,	3-3 <b>3-3</b>	1	0.00		37G, 4	7G, 45G

Team Statistics	Cardinals	Lions
First Downs	23	22
3rd-Down Eff. (Made/Att/Pct)	7/15/47%	6/13/46%
4th-Down Eff. (Made/Att/Pct)	1/3/33%	1/1/100%
Total Net Yards	398	338
Total Plays	73	62
Yards Per Play	5.5	5.5
Rushes/Net Yards	21/105	34/126
Net Passing	293	212
Pass Attempts/Completions	50/29	26/21
Had Intercepted	1	0
Sacked/Yards Lost	2/20	2/4
Punts/Average	3/44.0	3/44.3
Penalties/Yards	7/83	6/49
Fumbles/Lost	1/0	1/1
Possession Time	28:08	31:52





06:11

# **WEEK 15**

Indianapolis Colts 22, Arizona Cardinals 16 63,900 State Farm Stadium Dec 25, 2021



ARI

Indianapolis Colts	7	5	3	7 <b>—</b>	22
Arizona Cardinals	6	0	7	3 <b>—</b>	16

TEAM

Colts

Recap
On a Christmas Saturday night at State Farm Stadium, the Cardinals hosted one of NFL's hottest teams in a nationally-televised tilt. The Indianapolis Colts had won 4 of their last 5 and 7 of their last 9 while the Cards had dropped two straight. In the end, it was the visitors who made more big plays and fewer mistakes to claim the 22-16 win. While the loss kept them from clinching a playoff berth, the Cardinals gained postseason entry the next day thanks to a Vikings loss to the Rams.

The Cards received the night's opening kickoff and QB Kyler Murray completed 5 straight passes to help them move from their own 20 to the Indy 33. However, they came away empty when K Matt Prater's 51-yard try from there was just wide. On the next play, RB Jonathan Taylor ran 43 yards to the AZ 16. Five plays later on 3rd-n-goal from the 1, QB Carson Wentz found WR T.Y. Hilton in the back of the end zone to give the Colts a 7-0 lead. Arizona started the ensuing drive at its own 10 but they would go 90 yards in 7 plays, the biggest of which came on a spectacular Murray run. It covered 57 yards to the IND 2 and set up RB Chase Edmonds' 2-yard TD that made it 7-6 after the PAT was missed. Early in the 2nd quarter, Indy came up short in attempting in attempting lead when K Michael Badgley's 53-yard FG try descended shy of the cross bar. The Cards then advanced to the IND 34 and went for it on 4th-n-6 from there. Murray appeared to connect with TE Zach Ertz on a 17-yard completion to the 17 but the call was reversed after a Colts challenge. IB Chandler Jones seemed to end Indy's next drive with a strip sack and recovery but the play was wiped out by an illegal contact penalty. That possession ultimately ended in a punt, after which AZ took over at its own 8. On 3rd-n-7 from the 11, Murray had to track down an errant he and zone and was flagged for intentional grounding. The resulting safety made it 9-6 with 4:20 to go in the half and Indy got the ball back after the free kick. Three straight WR Michael Pittman catches covered 12, 14 and 7 yards and helped Indy move into position for a 41-yard Badgley FG that made it 12-6 at intermission.

A sack by Cards S Budda Baker ended the Colts first drive of the 2nd half leading to a punt on which AZ executed some skillful deception. While returner Christian Kirk drifted to the left side of the field and drew the coverage that way, the punt actually went to the other side where CB Byron Murphy fielded it and raced 48 yards to the Indy 41. After Edmonds picked up 11 yards on a screen pass and a Murray run gained 7, WR Antoine Wesley hauled in a Murray pass down the left sideline for his first career TD, a 24-yarder that put AZ up 13-12. On the next series, Indy had a 3rd-n-5 at the AZ 35 but Baker tackled Taylor for a 1-yard loss and the Colts went for it on 4th-n-4. The Wentz pass fell incomplete and the Cards offense took over at its own 36. Indy got the ball back after a 3-n-out and soon faced a 3rd-n-4 at its own 31; this time Wentz connected with TE Mo Allie-Cox for a 37-yard catch-n-run to the AZ 32. That led to a 37-yard Badgley FG that put Indy back up 15-13 with 103 left in the 3rd. Arizona then drove to the Indy 23 and had a chance to reclaim the lead but he part of the right upright. Completions of 20 yards to Pittman and 31 to Hilton moved Indy deep into AZ territory where they ultimately faced a 3rd-n-9 at the 14. On that play, Wentz Found WR Dezmon Patmon in the back of the end zone to give Indy a 22-13 lead with 6:37 to play. Arizona made a 28-yarder with :28 left to trim the deficit to 6 but were not able to recover the ensuing onside kick and the Colts won by that margin.

#### **SCORING DRIVES**

T.Hilton 1 yd. pass from C.Wentz (M.Badgley kick) (6-59, 3:29)

Cardinals	1	03:03							191ey Kick) 1-90, 3:08)	(6-59, 3:29)							7	6
Colts	2	04:20							ne for a Saf	ety							9	6
Colts	2	00:01		Badgley 4						ety							12	6
Cardinals	3	10:53								(3-42, 1:22)							12	13
Colts	3	00:03		Badgley :						(3-42, 1.22)							15	13
Colts	4	06:37								k) (7-69, 4:30)							22	13
Cardinals	4	00:37		Prater 28						K) (7-09, 4:30)							22	16
Calulliais	7	00.42	141.1	rialei 20	yu. He	iu doai	(10-0	1, 3.34)	,								LL	10
		INDIAN	NAPO	LIS C	OLTS						ARIZO	NA C	ARDIN	IALS				
PASSING		ATT	CP	YDS	SK/YD	TD	LG	INT	RTG	PASSING	ATT	CP	YDS	SK/YD	TD	LG	INT	RTG
Carson Wentz		28	18	225	2/5	2	39	0	112.9	Kyler Murray	43	27	245	0/0	1	33	0	85.9
TOTAL		28	18	225	2/5	2	39	0	112.9	TOTAL	43	27	245	0/0	1	33	0	85.9
RUSHING			ATT	YD	ıc	AVG		LG	TD	RUSHING		ATT	YD	c	AVG		LG	TD
Jonathan Taylor			27	10		4.0		43		Kyler Murray		4		4	18.5		57	0
Nyheim Hines			3	10		3.7		43 5	0	Chase Edmonds		16		6	3.5		11	1
Carson Wentz			2		4	2.0		5	0	Jonathan Ward		10		3	3.0		3	
Michael Pittman Jr			1		3	3.0		3	0	TOTAL		21	13		6.3		57	0 1
TOTAL	•		33	12		3.8		43	0	IUIAL		21	13	3	0.5		5/	1
IUIAL			33	12	0	3.8		43	0									
RECEIVING			NO	YDS	5	AVG		LG	TD	RECEIVING		NO	YD	5	AVG		LG	TD
Michael Pittman Jr	r.		8	82	2	10.3		20	0	Chase Edmonds		8	7	1	8.9		16	0
T.Y. Hilton			4	51	1	12.8		39	1	Zach Ertz		8	5	4	6.8		11	0
Mo Alie-Cox			2	42	2	21.0		37	0	Christian Kirk		7	48	3	6.9		14	0
Ashton Dulin			1	23	3	23.0		23	0	Antoine Wesley		2	2	9	14.5	2	24t	1
Dezmon Patmon			1	14	4	14.0		14t	1	A.J. Green		1	3:	3	33.0		33	0
Nyheim Hines			1	7	7	7.0		7	0	Demetrius Harris		1		3	3.0		3	0
Kylen Granson			1	(	5	6.0		6	0	TOTAL		27	24!	5	9.1		33	1
TÖTAL			18	225	5	12.5		39	2									
TOP DEFENSE		TO	)T	SOLO	AST	c c	CK	YDS	INT	TOP DEFENSE	то	т	SOLO	AST	SCK		YDS	INT
E.J. Speed		- 10					.0			Budda Baker			30L0 7		1.0		4.0	
			9	8	1			0.0	0		1		-	6				0
George Odum			8	7 5	1		.0	0.0	0	Antonio Hamilton		7	6	1	0.0		0.0	0
Bobby Okereke			8	5	3	0	.0	0.0	0	Leki Fotu		5	2	3	0.0		0.0	0
FIELD GOALS			FGM/F	GA	PER	CENT			RESULTS	FIELD GOALS		FGM/F	GA	PERCE	NT		RE	SULTS
Michael Badgley				2-3		66.7			41G, 37G	Matt Prater			l-3	33		511	VL, 41R	
TOTAL				2-3		66.0			,	TOTAL			-3	33		,	. ,	-,
												_	-					

Team Statistics	Colts	Cardinals
First Downs	20	20
3rd-Down Eff. (Made/Att/Pct)	8/15/53%	6/13/46%
4th-Down Eff. (Made/Att/Pct)	0/1/0%	1/3/33%
Total Net Yards	346	378
Total Plays	63	64
Yards Per Play	5.5	5.9
Rushes/Net Yards	33/126	21/133
Net Passing	220	245
Pass Attempts/Completions	28/18	43/27
Had Intercepted	.0	.0
Sacked/Yards Lost	2/5	0/0
Punts/Average	3/38.3	1/39.0
Penalties/Yards	5/40	11/85
Fumbles/Lost	0/0	2/0
Possession Time	35:29	24:31



DAL



SCORING PLAY

M.Prater 24 yd. Field Goal (9-78, 3:12)

07:46

# WEEK 16 Arizona Cardinals 25, Dallas Cowboys 22 93,459 AT&T Stadium Jan 2, 2022



Arizona Cardinals	3	10	9	3	_	25
Dallas Cowboys	0	7	0	15	_	22

### Recap

TEAM

Cardinals

The Cardinals went to Dallas in the penultimate game of the regular season to face one of the NFL's hottest teams. The 11-4 Cowboys had won 4 straight and were coming off a 56-14 division-clinching win over Washington. They featured the NFL's #1 offense in terms of yards and points per game and a defense that led the league in takeaways. On top of that, the Cardinals were without 6 starters – 3 on each side of the ball – while looking to snap a 3-game losing streak. Behind an inspired performance in all 3 phases – as well as some strategic sleight of hand – the Cards emerged with a 25-22 victory that gave them a franchise record 8th road win and improved their overall record to 11-5. Led by QB Kyler Murray – who upped his lifetime mark as a starter at AT&T Stadium to 8-0 – the Cardinals offense scored on 5 of its first 6 drives and played turnover-free football. The AZ defense surrendered points on just 1 of Dallas' first 6 possessions and held the Cowboys to 45 rushing yards, including 16 for All-Pro RB Ezekiel Elliott.

After forcing a Dallas punt to begin the game, Arizona opened the scoring on its first series when a 42-yard WR A.J. Green catch down the left sideline helped set-up a 24-yard K Matt Prater FG. Dallas had a chance to even things up on the ensuing drive but K Greg Zuerlein's 43-yard FG try missed to the left. Early in the 2nd, the Cards faced a 4th-n-2 at their own 36 and lined up to punt. But S Chris Banjo took the direct snap and lofted a pass down the middle to 3rd-string RB Jonathan Ward who executed the NFL's catch of the season. Leaving his feet and reaching around the Dallas defender who interfered with him, Ward pinned the ball with one hand against the DB's helmet and somehow controlled it for a 23-yard gain to the DAL 41. The long drive would ultimately reach the 1-yard line where AZ went for it on 4th down. Murray faked a handoff and ran to his left before flipping it to WR Antoine Wesley for a TD. With 1:25 to go in the half, Dallas trimmed the deficit to 17-when QB Dak Prescott's 21-yard TD pass to WR Michael Gallup capped an 11-play, 77-yard drive. After the kickoff, AZ took over at its own 25 with 3 timeouts and 85 seconds until halftime. Murray moved the Cards 40 yards into position for a 53-yard Prater FG that made it 13-7 at intermission.

Murray opened the 2nd half by going 7-for-7 passing for 77 yards, the biggest throw of which was a 43-yard WR Christian Kirk connection to the DAL 23. On 3rd-n-6 from the 19, Murray again went the way of Wesley who made a leaping catch inside the left pylon for his 2nd TD of the day. After a Dallas 3-n-out, the Cards again moved inside the Cowboys 10 and faced a 4th-n-5 at the 8. While Prater came out, most of the regular offense – including Murray – stayed on the field and lined up to run a play. The subterfuge forced Dallas to use its 1st time out of the 2nd half – something that would prove critical later in the game – and after it Prater hit the 26-yarder to make it 22-7 with 4:01 to go in the 3rd. Later in the quarter, the Cowboys would take over at the AZ 31 after a Cardinals punt and Prescott capitalized on the fortuitous field position by getting Dallas into the end zone with his 2-yard toss to WR Cedrick Wilson. With 10:30 to go, the Cowboys again had the ball and down by 8 when a scrambling Prescott was tracked down by LB Isaiah Simmons who forced a fumble that LB Dennis Gardeck recovered at the DAL45. Praters' 4th FG of the game – this one from 38 yards – put AZ up 11 with 8:32 to go. Dallas answered by moving 75 yards in 8 plays and Prescott's 2-yard TD to WR Amari Cooper and subsequent 2-point oversion made it a 3-point game with 4:42 to play. Arizona needed its offense to deliver a sustained drive and it did just that. After Murray gained 15 yards on a designed run, he threw for 11 to IE Zach Ertz and RB Chase Edmonds ran for 11 in between which Dallas used its final 2 timeouts to stop the clock, On 1st-n-10 at the DAL 35 with 2:51 to go, Edmonds pricked up 6 before going down in bounds and may have fumble defore doing so. However, the on-field official ruled him down and the timeout-less Cowboys had no ability to challenge. The next play saw Murray run for 9 yards to the other side of the 2-minute warning and the Cards could kneel down after that.

Cardinals Cowboys Cardinals Cardinals Cardinals Cowboys Cardinals Cowboys	2 2 2 3 3 4 4 4	05:27 01:25 00:03 09:39 04:01 13:49 08:32 04:42	M.G M.P A.W M.P C.W	allup 21 rater 53 esley 19 rater 26 ilson 2 y rater 38	yd. pass yd. Field yd. pass yd. Field d. pass f yd. Field	from D Goal ( from k Goal ( rom D. Goal (	).Pres 10-40 (.Muri 9-49, Presco 5-24,	cott (G.7 1, 1:25) ray (pass 4:44) ott (G.Z. 1:58)	Zuerlein ki s failed) (8 uerlein kicl	(15-91, 8:25) ck) (11-77, 4:02) 8-75, 5:21) c) (8-31, 2:52) Wilson pass) (8-75, 3:50)							10 10 13 19 22 22 25 25	0 7 7 7 7 13 14 22
		ARIZON	NA C	ARDI	NALS						DALL	AS C	OWB	OYS				
PASSING Kyler Murray Chris Banjo TOTAL		38 1 39	CP 26 1 27	YDS 263 23 286	5K/YD 1/14 0/0 1/14	<b>TD</b> 2 0 2	43 23 43	INT 0 0 0	RTG 105.5 118.8 107.4	PASSING Dak Prescott Cedrick Wilson TOTAL	ATT 38 1 39	CP 24 1 25	YDS 226 31 257	5K/YD 1/1 0/0 1/1	<b>TD</b> 3 0 3	26 31 <b>31</b>	INT 0 0 0	RTG 105.8 118.8 108.6
RUSHING Chase Edmonds Kyler Murray Greg Dortch Eno Benjamin Jonathan Ward TOTAL			18 9 1 2 2 32	2	3 4 24 3 3	2.9 4.9 24.0 1.5 1.5		LG 14 15 24 2 2	TD 0 0 0 0 0	RUSHING Dak Prescott Ezekiel Elliott Tony Pollard TOTAL		ATT 5 9 3 17	1	9 6 9 9 5	4.0 1.8 3.0 2.6		LG 12 6 5 12	TD 0 0 0 0
RECEIVING Zach Ertz Christian Kirk Chase Edmonds Antoine Wesley A.J. Green Jonathan Ward Greg Dortch TOTAL			NO 7 6 5 4 3 1 1 27	YD: 4 79 29 30 74 2: 10 286	1 9 9 0 4 3 0	AVG 5.9 13.2 5.8 7.5 24.7 23.0 10.0 10.6		LG 11 43 17 19t 42 23 10 43	TD 0 0 0 2 0 0 0 0 0 2 2 0 0 0 2 2	RECEIVING Dalton Schultz Cedrick Wilson CeeDee Lamb Tony Pollard Michael Gallup Amari Cooper Ezekiel Elliott TOTAL		NO 6 6 3 3 3 1 25	YD: 5- 3: 5- 4- 3: 1: 1- 25:	4 5 1 9 6 8 4	9.0 5.8 17.0 16.3 12.0 6.0 14.0 10.3		LG 14 11 26 31 21t 9 14 31	TD 0 1 0 0 1 1 1 0 3
<b>TOP DEFENSE</b> Isaiah Simmons Byron Murphy Jr. Kevin Peterson			<b>T</b> 9 7 7	<b>SOLO</b> 7 7 5	AST 2 0 2	0	.0 .0 .0	YDS 0.0 0.0 0.0	INT 0 0 0	TOP DEFENSE Leighton Vander Esch Jayron Kearse Donovan Wilson	<b>T</b> (	OT 1.0 6 6	<b>SOLO</b> 9 5 3	AST 1 1 3	0	.0 .0 .0	YDS 0.0 0.0 0.0	INT 0 0 0
FIELD GOALS Matt Prater TOTAL		F	GM/FG 4- 4-	-4	PERCEN 100. 100.	.0	240		RESULTS 26G, 38G	FIELD GOALS Greg Zuerlein TOTAL		FGM	0-1 0-1	ı	PERCEN 0. 0.	.0	F	RESULTS 43WL

Team Statistics	Cardinals	Cowboys
First Downs	23	19
3rd-Down Eff. (Made/Att/Pct)	7/16/44%	3/11/27%
4th-Down Eff. (Made/Att/Pct)	2/2/100%	3/3/100%
Total Net Yards	399	301
Total Plays	72	57
Yards Per Play	5.5	5.3
Rushes/Net Yards	32/127	17/45
Net Passing	272	256
Pass Attempts/Completions	39/27	39/25
Had Intercepted	0	0
Sacked/Yards Lost	1/14	1/1
Punts/Average	3/40.3	4/48.8
Penalties/Yards	7/45	10/88
Fumbles/Lost	0/0	3/1
Possession Time	34:42	25:18



TIME

14:48

SCORING PLAY

Z.Allen 16 yd. fumble return (M.Prater kick)



# **WEEK 17**

# Seattle Seahawks 38, Arizona Cardinals 30 63,858 State Farm Stadium Jan 9, 2022



ARI

0 7

Seattle Seahawks ...... 7 Arizona Cardinals ...... 7

TFAM

Cardinals

Recap
Playing a Week 18 regular season game for the first time, Arizona hosted Seattle with a chance to claim the NFC West crown with a win and Rams loss to the 49ers. While the latter occurred, the Cards could not take care of the former as OB Russell Wilson threw three TD passes and RB Rashaad Penny ran for one to give the visitors a 38-30 win. RB James Conner returned to the lineup and scored a pair of TDs – a 20-yard catch as well as his 15th rushing TD of the year. It was a back-and-forth affair with multiple lead changes but Seattle outscored the Cards 21-6 over the final 17 minutes to earn the victory.

The first score of the game came 12 seconds into it on the second play from scrimmage. LB Chandler Jones sacked Wilson from behind forcing a fumble that DT Zach Allen scooped up and returned 16 yards for his first TD since high school. The Seahawks answered almost as quickly when Wilson and WR Tyler Lockett connected on a 43-yard TD completion less than two-and-a-half minutes later to tie the game. Midway through the opening quarter the Cards offense took over at its own 11 and embarked upon the longest drive of the season in terms of plays (19) and time (10:41). It ended with K Matt Prater's 41-yard FG that made it 10-7 with 11:44 to go in the second quarter. The Seahawks responded with their own long drive – this one 10 plays and 75 yards – and Wilson ended it with another TD pass to Lockett (5 yards). With 1:21 to play in the half, Seattle increased its lead to 17-10 via a 38-yard K Jason Myers FG.

The Cards got the ball first after intermission and made it count. QB Kyler Murray completed all 5 of his pass attempts including a 35-yarder to WR Christian Kirk, a 14-yarder to TE Zach Ertz and finally with a short pass to Conner that he took 20 yards for a game-tying TD. Soon thereafter the Seahawks faced a 3rd-n-7 from their own 28 when S Jalen Thompson INT'd a Wilson pass and returned it 33 yards to the 1. That led to a 1-yard Conner run that put AZ back on top by 7 with 9:25 to go in the third. After trading punts, the Seahawks tied the game again later in the quarter with a 5-play, 72-yard TD drive. A 29-yard Penny run took it to the AZ 25 and on the next play Wilson hit WR Freddie Swain down the left sideline for a TD. On the final play of the quarter, the Cards were lined up to punt it back to Seattle from deep in their own territory but P Andy Lee lost the handle on it and the Seahawks took over at the AZ 10. On 3rd-n-goal from the 4, Wilson ran it in on a scramble to put Seattle back up 31-24 with 13:15 remaining. The ensuing AZ drive reached deep into Seattle territory but the Cards had to settle for a 30-yard Prater FG that narrowed it to 31-27 with 6:14 to go. But on the 3rd play of the Seattle drive that followed, Penny raced 62 yards for a 10 that increased the lead to 11 with 4:34 remaining. After a Prater FG with 1:13 left trimmed it to 38-30, the Cards needed an on-side kick recovery to stay alive. They didn't get it and Seattle secured the victory after a series of kneel downs.

Cardinals Seahawks Seahawks Seahawks Cardinals Cardinals Seahawks Seahawks Seahawks Cardinals Seahawks Cardinals	1 2 2 2 2 3 3 3 4 4 4 4	12:26 11:44 07:41 01:21 11:02 09:25 01:57 13:15 06:14 04:34 01:13	T.Lockett M.Prater T.Lockett J.Myers 3 J.Conner J.Conner F.Swain 2 R.Wilson M.Prater R.Penny	2 43 yd. 41 yd. 5 yd. 7 38 yd. F 20 yd. 1 yd. r 25 yd. r 4 yd. r 30 yd. 62 yd.	pass from Field Good pass from (M.P. pass from (J.M. Field Good pass from (J.M. pass from (J.M	oal (19-66,1 m R.Wilson al (11-52, 2 om K.Murray 'rater kick) m R.Wilson yers kick) ( oal (14-67,	n (J.Myers k 10:41) (J.Myers kid 1:19) y (M.Prater k (2-1, 0:37) (J.Myers kid 3-10, 1:45) 7:01) (3-75, 1:40)	ick) (5-75, 2:22) sk) (10-75, 4:03) sick) (6-77, 3:58) sk) (5-72, 2:38)								0 7 7 14 17 17 17 24 31 31 38	7 7 10 10 10 17 24 24 24 27 27
	S	EATTLE	SEAHAW	/KS					ARI	ZON	IA C	ARDIN	ALS				
PASSING		ATT CF		K/YD	TD	LG INT	RTG	PASSING		ATT	CP	YDS	SK/YD	TD	LG	INT	RTG
Russell Wilson		26 15		1/9	3	43t 1		Kyler Murray		39	28	240	5/53	1	35	0	96.1
TOTAL		26 15	238	1/9	3	43T 1	110.7	TOTAL		39	28	240	5/53	1	35	0	96.1
RUSHING		ATT	YDS		AVG	LG	TD	RUSHING			ATT	YD	s	AVG		LG	TD
Rashaad Penny		23	190		8.3	62t	1	James Conner			15	5		3.5		19	1
Russell Wilson		4	5		1.3	4t	1	Kyler Murray			5	3	5	7.0		11	0
Travis Homer		1	4		4.0	4	0	Eno Benjamin			7	3	1	4.4		10	0
Tyler Lockett		1	2		2.0	2	0	Andy Lee			1		0	0.0		0	0
DeeJay Dallas		1	1		1.0	1	0	TOTAL			28	118	8	4.2		19	1
TOTAL		30	202		6.7	62T	2										
RECEIVING		NO	YDS		AVG	LG	TD	RECEIVING			NO	YDS		AVG		LG	TD
Tyler Lockett		5	98		19.6	43t	2	Zach Ertz			7	84		12.0		19	0
DK Metcalf		5	58		11.6	31	0	James Conner			6	41		6.8		20t	1
Colby Parkinson		2	14		7.0	12	0	Eno Benjamin			4	25		6.3		10	0
Freddie Swain		1	25		25.0	25t	1	A.J. Green			4	23		5.8		9	0
Travis Homer		1	23		23.0	23	0	Christian Kirk			2	43		21.5		35	0
Gerald Everett TOTAL		1 15	20 <b>238</b>		20.0	20 <b>43T</b>	0 3	Antoine Wesley			2	17		8.5		9	0
IUIAL		15	238		15.9	451	3	Greg Dortch Jonathan Ward			2 1	5 2		2.5 2.0		4 2	0
								TOTAL			28	240		8.6		35	0 1
TOP DEFENSE		тот	SOL0	AST	SC	K YDS	INT	TOP DEFENSE		TO	Т	S0L0	AST	SCI	K	YDS	INT
Jordyn Brooks		20	15	5	0.	0.0	0	Jalen Thompson		(	6	4	2	0.0	0	0.0	1
Cody Barton		11	7	4	0.		0	Antonio Hamilton		!	5	5	0	0.0		0.0	0
Josh Jones		10	6	4	0.	0.0	0	Isaiah Simmons		!	5	4	1	0.0	0	0.0	0
FIELD GOALS		F	GM/FGA		PERCEN	Т	RESULTS	FIELD GOALS			FGM/	FGA	PER	CENT		R	ESULTS
Jason Myers			1-1		100.	0	38G	Matt Prater			,	3-3	1	0.00		41G, 30	
TOTAL			1-1		100.0	0		TOTAL				3-3	1	0.00			

Team Statistics	Seahawks	Cardinals
First Downs	19	20
3rd-Down Eff. (Made/Att/Pct)	8/12/67%	9/18/50%
4th-Down Eff. (Made/Att/Pct)	0/0/0%	1/2/50%
Total Net Yards	431	305
Total Plays	57	72
Yards Per Play	7.6	4.2
Rushes/Net Yards	30/202	28/118
Net Passing	229	187
Pass Attempts/Completions	26/15	39/28
Had Intercepted	1	0
Sacked/Yards Lost	1/9	5/53
Punts/Average	2/39.0	3/51.3
Penalties/Yards	4/30	6/46
Fumbles/Lost	1/1	2/1
Possession Time	24:12	35:48





OTR

1

TTMF

03:50

# NFC WILD CARD PLAYOFF GAME Arizona Cardinals 11, Los Angeles Rams 34

70,625 SoFi Stadium Jan 17, 2022



Arizona Cardinals	0	0	8	3 -	_	11
Los Angeles Rams	7	14	7	6	_	34

Recap

TFAM

Rams

Back in the postseason for the first time since 2015, the 11-6 Cardinals earned a Wild Card berth and traveled to Los Angeles to take on the division champion Rams (12-5). The teams split the regular season series with the road team winning each and were now facing off in the NFL's first-ever Monday night Wild Card contest. Arizona entered the game bolstered by its historic road success in 2021 (8-1 during the regular season) as well as by team captain DL J.J. Watt, whose inspiring comeback saw him return to action following a devastating shoulder injury that kept him out of the final 10 regular season games.

Unlike the regular season, however, this Rams-Cards match-up was dominated by the home team. LA's defense forced 3-n-outs on the first 4 Arizona possessions and in that time its offense found the end zone twice. A defensive score made it 21-0 midway through the 2nd and the Rams ultimately advanced on the strength of a 34-11 victory.

On its second drive of the night, LA produced the game's first points after a 10-play, 52-yard drive that ended on a 4-yard TD pass from Matthew Stafford to WR Odell Beckham Jr. The Rams stretched their lead to 14-0 on their next possession and it was another Stafford-to-Beckham connection that set up the TD. Facing a 3rd-n-2 at the AZ 33, Stafford hit Beckham for a 31-yard gain down the left sideline to the AZ 2. Two snaps later Stafford scored on a UB sneak. On the next Rams possession, Arizona's defense forced a punt that was downed at the AZ 1. A play later, it appeared the Cards had their first big gain of the evening when QB Kyler Murray threw a 22-yard strike to WR A.J. Green down the right sideline. However, following a lengthy review the play surled an incompletion, a reversal that proved costly. On the very next play Murray was under heavy pressure in his own EZ and flipped an underhand pass that CB David Long grabbed at the AZ 3 and took to the end zone to give the Rams a 21-0 lead that they took into intermission.

On the opening possession of the 3rd quarter, the Rams drove 75 yards on 8 plays, converting a pair of 3rd down attempts before Stafford connected with WR Cooper Kupp on a 7-yard TD to give LA a 28-0 lead. AZ's best drive of the evening came on the next possession, as Murray went 5-for-5 passing while directing a 12-play, 75-yard drive. After converting on 4th-n-4 from the AZ 44 with a 7-yard run, Murray hit WR Christian Kirk for a 23-yard gain to LA 14. Following a Rams penalty, RB James Conner ran it in from 2 yards out and Murray connected with WR Antoine Wesley on the 2-point try to make it 28-8 late in the 3rd quarter. But that was a close as the Cardinals would get. The Rams answered by going 50 yards in 7 plays, setting up a 37-yard FG by Matt Gay. Down 31-8, AZ looked poised for another TD when Murray connected with Kirk for a 16-yard play to the LAR 11 on 4th-n-10 but a holding penalty wiped out the gain. K Matt Prater then kicked a 55-yard FG – the longest in franchise postseason history – to make it 31-11 with just over 10 minutes remaining. LA was able to put the game away on its next possession, eating 5:52 off the clock with a 9-play drive that provided the game's final points on Gay's 46-yard FG.

### **SCORING DRIVES**

O.Beckham 4 yd. pass from M.Stafford (M.Gay kick) (10-52, 6:05)

SCORING PLAY

Rams Rams Rams Cardinals Rams Cardinals Rams	2 3 3 4 4	11:58 07:59 10:36 04:11 14:55 10:13 04:21		yd. inte yd. pass 2 yd. ru yd. Fiel 55 yd. F	rception from M. n (K.Muri d Goal (7 ield Goal	returr Staffo ray-A.' '-50, 4 (10-3	n (M.Gay rd (M.Ga Wesley   i:16) 8, 4:42)	v kick) ay kick) (8 pass) (12-7								0 0 0 8 8 11 11	14 21 28 28 31 31 31
Kailis			,	,	u doat (9	-01, 5	1.52)					. = . = .	MC				34
	A		A CARDI									LES RA					
PASSING		ATT	CP YDS	SK/Y		LG	INT	RTG	PASSING	ATT	CP		SK/YD	TD	LG	INT	RTG
Kyler Murray		34	19 137	2/1		23	2	40.9	Matthew Stafford	17	13	202	1/7	2	41	0	154.5
TOTAL		34	19 137	2/1	5 0	23	2	40.9	Odell Beckham	1	1	40	0/0	0	40	0	118.8
									TOTAL	18	14	242	1/7	2	41	0	155.8
RUSHING		A <sup>·</sup>	тт ү	os	AVG		LG	TD	RUSHING		ATT	YDS	;	AVG		LG	TD
Chase Edmonds			8	28	3.5		10	0	Sony Michel		13	58	3	4.5		35	0
James Conner			4	19	4.8		11	ĭ	Cam Akers		17	55	,	3.2		15	Ö
Eno Benjamin			4	8	2.0		5	0	Matthew Stafford		6	22	2	3.7		10	ĭ
Kyler Murray			2	6	3.0		7	Ö	Jake Funk		2	5		2.5		8	0
TOTAL		1		51	3.4		11	ĭ	TOTAL		38	140	)	3.7		35	ĭ
				-				_									_
RECEIVING		N	0 Y	)S	AVG		LG	TD	RECEIVING		NO	YDS		AVG		LG	TD
Christian Kirk				51	8.5		23	0	Cooper Kupp		5	61		12.2		29	1
Rondale Moore			5	32	6.4		11	0	Odell Beckham		4	54		13.5		31	1
Zach Ertz			3	21	7.0		12	0	Tyler Higbee		3	46		15.3		22	0
Eno Benjamin			2	26	13.0		13	0	Van Jefferson		1	41		41.0		41	0
Darrell Daniels			2	2	1.0		2	0	Cam Akers		1	40		40.0		40	Ō
James Conner			1	5	5.0		5	0	TOTAL		14	242		17.3		41	ž
TOTAL		1	9 1	7	7.2		23	Ŏ									
TOP DEFENSE		тот	SOLO	AST	. sc	ĸ	YDS	INT	TOP DEFENSE	TO	)T	SOLO	AST	so	·k	YDS	INT
Jalen Thompson		12	6	73			0.0		A'Shawn Robinson		7	3	4		.0	0.0	
Chandler Jones		9	6	3			0.0	0	Von Miller		6				.0	8.0	0
				-				0			5	6	0 1				0
Jordan Hicks		8	2	t	0.	.0	0.0	0	Terrell Burgess		5	4	1	0	.0	0.0	0
FIELD GOALS			FGM/FGA		PERCEN	Т	R	ESULTS	FIELD GOALS		FGN	4/FGA	F	PERCEN	Т	F	RESULTS
Matt Prater			1-1		100.		-	55G	Matt Gay			2-2	-	100.			7G, 46G
TOTAL			1-1		100.				TOTAL			2-2		100.		-	,
						-									-		

Team Statistics	Cardinals	Rams
First Downs	14	16
3rd-Down Eff. (Made/Att/Pct)	0/9/0%	6/13/46%
4th-Down Eff. (Made/Att/Pct)	1/2/50%	0/0/0%
Total Net Yards	183	375
Total Plays	54	57
Yards Per Play	3.4	6.6
Rushes/Net Yards	18/61	38/140
Net Passing	122	235
Pass Attempts/Completions	34/19	18/14
Had Intercepted	2	0
Sacked/Yards Lost	2/15	1/7
Punts/Average	5/48.2	5/39.6
Penalties/Yards	7/50	6/48
Fumbles/Lost	1/0	0/0
Possession Time	24:14	35:46



# **2021 PLAYER PARTICIPATION**

					2021	REGIII AR	SEASON	ΔΡΙΖΟΝΔ	CARDINA	IS DI AVE	R PARTICI	ΡΑΤΙΩΝ								
	1	2	3	4	5	6	7	8	9	10	11	12	13	14	15	16	17		2021	
PLAYERS	@ TEN 9/12	MIN 9/19	@ JAX 9/26	@ LAR 10/3	SF 10/10	@ CLE 10/17	HOU 10/24	GB 10/28	@ SF 11/7	11/14	@ SEA 11/21	@ CHI 12/5	LAR 12/13	@ DET 12/19	IND 12/25	@ DAL 1/2	SEA 1/9	GP	GS D	NP IN
Robert Alford	P	СВ	Р	СВ	СВ	P	P	СВ	Р	Р	P	Р	CB	IR	İR	İR	IR	13		0 0
Zach Allen	DT	DE	DE	P	DE	R/C19	R/C19	DE	DT	DT	DT	DT	DT	DT	DT	DT	DT	15		0 0
Andre Baccellia Budda Baker	<i>PS</i> <b>S</b>	PS <b>S</b>	PS <b>S</b>	PS <b>S</b>	PS <b>S</b>	PS <b>S</b>	PS <b>S</b>	<i>PS</i> <b>S</b>	PS <b>S</b>	PS <b>S</b>	PS <b>S</b>	PS <b>S</b>	PS <b>S</b>	PS <b>S</b>	PS <b>S</b>	PS <b>S</b>	PS <b>S</b>	0 17		0 0 0 0
Chris Banjo	PS	P	P	P	P	P	P	P	P	P	P	P	P	P	P	P	P	16	1,	0 0
Luq Barcoo	IA	IA	IA	-	PS	-	-	-	-	-	-	-	-	-	-	-	-	0		0 3
Kelvin Beachum	RT	RT IA	IAJ IA	IAJ	RT	RT	RT	RT	RT	RT P	RT P	RT P	RT	RT	RT DNP	LT P	RT P	15		0 2
Eno Benjamin Breon Borders	IA -	IA -	IA -	IA -	P -	IA -	Р -	IA -	Р -	Р -	Р -	Р -	Р -	IA IA	IA	R/C19	P P	9 1		1 7 0 2
Bashaud Breeland	-	-	-	-	-	-	-	-	-	-	-	-	-	-	-	-	PS	Ō		0 0
Aaron Brewer	P	Р	Р	Р	Р	Р	Р	Р	Р	IR	IR	IR	Р	Р	Р	Р	Р	14		0 0
Beau Brinkley	-	-	-	-	-	-	-	-	-	Р	-	-	-	-	-	- PS	- PS	1 0	-	0 0 0 0
Nate Brooks Shaq Calhoun	-	-	-	PS	-	-	-	-	-	-	-			-	-	-	-	0		0 0
Ron'Dell Carter	PS	PS	PS	PS	PS	PS	PS	PS	PS	PS	PS	PS	PS	PS	-	-	-	0		0 0
Zaven Collins	ILB	Р	ILB	Р	ILB	ILB	ILB	Р	P	Р	Р	Р	Р	Р	P	ILB	Р	17		0 0
James Conner Jack Crawford	P <i>IR</i>	P IR	P IR	P IR	P IR	P IR	P IR	P IR	P IR	RB IR	RB IR	RB IR	RB IR	RB IR	IAJ IR	IAJ IR	RB IR	15 0	•	0 <u>2</u> 0 0
Darrell Daniels	P	P	TE	P	R/C19	TE	IAJ	P	P	P	TE	P	P	P	P	TE	P	15		0 1
Matt Dickerson	-	-	-	-	-	-	-	-	PS	PS	-	-	-	-	-	PS	PS	0		0 0
Victor Dimukeje	P	P	IA DC	IA D (C10	IA DC	Р	Р	Р	Р	Р	Р	Р	Р	Р	Р	Р	Р	14	-	0 3
Josh Doctson Michael Dogbe	PS P	<i>PS</i> P	<i>PS</i> P	<i>R/C19</i> P	PS IA	DE	- P	- P	- P	- P	- P	- P	- P	- P	- P	- P	- Р	0 16		0 0 0 1
Greg Dortch	PS	PS	PS	PS	PS	PS	PS	PS	P	P	PS	PS	PS	PS	P	WR	WR	5	_	0 0
Quinton Dunbar	-			PS						-	-	-	-	-				0	0	0 0
Chase Edmonds	RB	RB	RB	RB	RB	RB	RB TE	RB TE	RB TE	IR TE	IR TE	IR TE	IR TE	P <b>TE</b>	RB TE	RB TE	IAJ <b>TE</b>	12 11		0 1 0 0
Zach Ertz Tavien Feaster	-	-	-	-	PS	PS	PS PS	-	PS	P	P	P	PS PS	PS	PS	PS	PS PS	3		0 0
Kylie Fitts	Р	Р	Р	Р	P	Р	IR	IR	IR	İR	IR	IR	IR	IR	IR	IR	IR	6	0	0 0
Leki Fotu	P	P	P	P	P	DT	DT	P	P	P	P	P	P	P	DT	P	P	17		0 0
Max Garcia Dennis Gardeck	P <i>IR</i>	P IR	P IR	RG P	P P	C P	<b>C</b> P	<i>IAJ</i> P	<b>RG</b> P	<i>IAJ</i> P	<b>RG</b> P	RG OLB	RG P	C OLB	C P	RG P	RG OLB	15 14		0 2 0 0
Markus Golden	P P	P	P	OLB	P	OLB	OLB	OLB	P	P	OLB	P	P	P	P P	R/C19	P	16		0 0
Tay Gowan	İA	iA	iA	IA	IA	-	-	-	-	-	-	-	-	-	-	-	-	0	0	0 5
A.J. Green	Р	P	WR	WR	WR	WR	WR	WR PS	R/C19 PS	P PS	P PS	P PS	P PS	WR PS	WR PS	P PS	WR PS	16 0		0 0
Javon Hagan Nate Hall		-	-	-	-	-	-	<i>PS</i>	<i>PS</i>	<i>PS</i>	<i>PS</i>	<i>P</i> S	PS PS	-	PS PS	PS PS	PS PS	0		0 0
Antonio Hamilton	Р	Р	Р	Р	СВ	Р	Р	Р	Р	Р	Р	Р	P	Р	СВ	P	P	17		0 0
Sean Harlow	PS	PS	P	P	P	P	P	С	Р	LG	LG	LG	LG	Р	Р	P	P	15		0 0
Demetrius Harris	TE	P	Р	Р	Р	Р	TE	Р	R/C19 PS	<u>Р</u>	P P	TE DNP	DNP	P P	TE DNP	IAJ DNP	<i>IAJ</i>	14		0 2 4 0
Marcus Henry Jordan Hicks	LB	LB	LB	LB	LB	LB	LB	LB	LB	LB	LB	LB	LB	LB	LB	LB	LB	4 17		0 0
Lavert Hill	-	-	-	-	-	-	-	PS	-	-	-	-	-	-	-	-	-	0		0 0
DeAndre Hopkins	WR	WR	WR	WR	WR	WR	WR	WR	IAJ	IAJ	IAJ	WR	WR	IR	IR	IR	IR	10		0 3
Rodney Hudson D.J. Humphries	C LT	C LT	C LT	C LT	C LT	IR LT	IR LT	IR LT	C LT	C LT	C LT	C LT	C LT	R/C19 <b>LT</b>	R/C19 <b>LT</b>	C R/C19	C LT	12 16		0 0
Andy Isabella	DNP	P	IA	IA.	P	IA	IA	IA	Р.	IA.	P	IA	DNP	P	P	P	P	8		2 7
Danny Isidora	-	-	-	PS	Р	Р	P	P	PS	P	PS	PS	PS	PS	PS	PS	PS	5		0 0
Zack Johnson	OLB	- OLB	- OLB	PS <b>OLB</b>	PS <b>OLB</b>	PS R/C19	PS R/C19	DNP <b>OLB</b>	- OLB	- OLB	- OLB	- OLB	- OLB	- OLB	- OLB	- OLB	OLB	0 15		1 0 0 0
Chandler Jones Josh Jones	RG	RG	RT	RT	RG	RG	RG	RG	P	RG	P	P	P	RG	RG	RT	P	17		0 0
Devon Kennard	P	IAJ	Р	P	Р	Р	Р	Р	P	Р	P	OLB	P	OLB	Р	R/C19	OLB	15		0 1
Zach Kerr		-	-			-	-			P	P	P	IAJ	IAJ	IAJ	IA	R/C19	3	-	0 4
Christian Kirk Rashard Lawrence	Р <b>NT</b>	WR P	Р <b>NT</b>	WR NT	WR NT	WR DT	P <i>IAJ</i>	WR IAJ	WR IR	WR IR	WR IR	P IR	WR P	<b>WR</b> P	P P	Р <b>DT</b>	WR DT	17 11		0 0 0 2
Jeremiah Ledbetter	-	-	-	-	-	-	-	-	PS	PS	PS	-	-	-	-	-	-	0		0 0
Jonathan Ledbetter	PS	PS	PS	PS	PS	Р	PS	PS	PS	PS	PS	PS	PS	PS	PS	PS	PS	1	-	0 0
Andy Lee Greg Mabin	Р	Р	Р	Р	P PS	P PS	Р	Р	Р	Р	Р	Р	Р	Р	R/C19	Р	Р	16 0	-	0 0 0 0
Koda Martin	PS	PS	P	P	PS	PS	PS	PS	-	PS	PS	PS	PS	PS	PS	PS	PS	2		0 0
Josh Mauro	-	-	-	-	-	-	Р	Р	DL	PS	PS	PS	PS	PS	Р	Р	PS	5	1	0 0
Colt McCoy	DNP	DNP	DNP	P	DNP	Р	Р	DNP	QB	QB	QB	DNP	DNP	P	Р	DNP	DNP	8		9 0
Matt McCrane Trace McSorley	-	PS -	-	-	-	-	-	-		-	-	-	IA	IA	IA	- DNP	IA	0 0		0 0 1 4
Michal Menet	-	-	-	PS	-	-	-	-	-	-	-	-	-	-	-	-	-	0		0 0
Josh Miles	IA	IA	IR	IR	IR	Р	Р	Р	Р	Р	Р	Р	IA	Р	Р	Р	IA	10		0 4
Rondale Moore	WR	WR	P	P	P	P	P	P	WR	WR	WR	WR	WR	P	IAJ CB	IAJ CB	IAJ CB	14	•	0 3 0 1
Byron Murphy Jr. Justin Murray	<b>СВ</b> Р	<b>CB</b> P	CB RG	CB IAJ	IAJ IR	CB IR	CB IR	CB IR	CB IR	CB IR	CB IR	CB IR	CB IR	CB IR	CB IR	CB IR	CB IR	16 3		0 1 0 1
Kyler Murray	QB	QB	QB	QB	QB	QB	QB	QB	IAJ	IAJ	IAJ	QB	QB	QB	QB	QB	QB	14		0 3
Corey Peters	Р	DT	Р	Р	DT	R/C19	R/C19	R/C19	NT	NT	NT	NT	NT	NT	NT	NT	NT	14		0 0
Kevin Peterson Jordan Phillips	- IR	IR	- IR	- IR	IR	<i>PS</i> P	PS <b>DT</b>	PS <b>DT</b>	<i>IA</i> <b>DE</b>	PS <b>DE</b>	PS <b>DE</b>	PS <b>DE</b>	PS <b>DE</b>	Р <b>DE</b>	P <i>IAJ</i>	CB IAJ	CB IAJ	4 9	_	0 1 0 3
Matt Prater	P	P	P	P	P	P	P	P	P	P	P	P	P	P	P	P	P	17		0 0
Justin Pugh	LG	LG	LG	LG	LG	LG	LG	LG	LG	IAJ	IAJ	IAJ	Р	LG	LG	LG	LG	14	13	0 3
Bernhard Seikovits	IPP	IPP	IPP	IPP	IPP	IPP	IPP	IPP	IPP	IPP	IPP	IPP	IPP	IPP	IPP	IPP	IPP	0		0 0
Isaiah Simmons Eric Smith	ILB PS	ILB PS	ILB PS	ILB P	ILB PS	ILB PS	ILB PS	ILB PS	ILB PS	ILB PS	ILB PS	ILB PS	ILB PS	ILB PS	ILB PS	ILB PS	ILB PS	17 1		0 0 0 0
Ito Smith	-	-	-		-	-	-	-	-	-	-	-	-	-	-	PS	-	0		0 0
Chris Streveler	IA	IA	IA	IA	IA	IA	IA	IA	Р	P	DNP	-	-	-	-	-	-	2		1 8
Deionte Thompson	P <b>S</b>	P <b>S</b>	P <b>S</b>	P <b>S</b>	P P	P P	P <b>S</b>	P <b>S</b>	P P	P <b>S</b>	P <b>S</b>	P <b>S</b>	P <b>S</b>	P P	P <b>S</b>	P <b>S</b>	P P	17 17		0 0 0 0
Jalen Thompson Ross Travis	<b>s</b> PS	<b>S</b> PS	<b>S</b> PS	<b>s</b> PS	P	P P	S P	<b>S</b> PS	-	- -	- -	-	-	-	- -	-	-	3		0 0
Ezekiel Turner	P	P	Р	P	P	İR	IR	IR	IR	IR	IR	IR	IR	IR	IR	IR	IR	5	0	0 0
Tanner Vallejo	P	Р	Р	P	Р	IAJ	P	P	ILB	ILB	IR P	IR	IR	IR .	IR .	P	R/C19	10		0 1
Joe Walker Jonathan Ward	- P	- Р	- P	- P	- P	P P	P P	P P	P <i>IAJ</i>	P <i>IAJ</i>	P <i>IAJ</i>	P <i>R/C19</i>	P P	P P	P P	P P	P P	12 13		0 0 0 3
Charles Washington	P	P	P	IR	IR	IR	IR	IR	IR.	IR.	IR	IR	IR	P	P	P	P	7		0 0
J.J. Watt	DE	DE	DE	DE	DE	DE	DE	IAJ	IR	IR	IR	IR	IR	İR	IR	IR	İR	7	7	0 1
David Wells	- 0/010	- 0/010	-	-	- D	-	PS	PS	P	IR	IR NAID	IR .	IR D	IR NAP	PS	TE	P	3		0 0
Antoine Wesley Tahir Whitehead	R/C19 -	R/C19 -	P -	P -	P -	P -	P -	P -	WR PS	WR PS	WR P	P P	P PS	WR PS	WR PS	P PS	P P	15 3		0 0 0 0
Jace Whittaker	PS	PS	PS	PS	P	PS	PS	PS	PS PS	PS PS	PS PS	IA	PS PS	PS PS	PS PS	P3 P	PS	2		0 1
James Wiggins	PS	PS	PS	PS	PS	P	P	P	IAJ	IAJ	IAJ	IR	IR	IR	IR	IR	IR	3	0	0 3
Mazzi Wilkins	-		PS		-	-	-	-	-	-	-	-	-	-	-	-	-	0		0 0
Maxx Williams Marco Wilson	TE CB	TE CB	TE CB	TE CB	TE IAJ	IR CB	IR CB	IR CB	IR CB	IR CB	IR CB	<i>IR</i> P	IR CB	IR CB	IR CB	IR IAJ	IR IAJ	5 14		0 0 0 3
Ryan Winslow	-	-	-	-	-	-	-	-	-	-	-		-	-	P	-	-	1		0 0
Brian Winters	P	P	-	-	-	-	-	-	-	-	-	-	-	-	-	-	-	2		0 0
LEGEND:																				

LEGEND

Position=Started, P=Played, DNP=Did Not Play, IA=On Inactive List, IAJ=Inactive/Injured, PS=Practice Squad, IR=Injured Reserve, R/C19=Reserve/COVID-19, IPP=International Player Pathway/PS Exemption, -=With Other Team/Not on Roster

# 2021 PLAYER PARTICIPATION (POSTSEASON)



		2021 POSTSEASON ARIZONA (	CARDINALS PLAYER PARTICIPATION		
	1		202	21	
PLAYERS	@ LAR 1/17	GP	GS	DNP	IN
Robert Alford	IR	0	0	0	0
Zach Allen	DT	1	1	0	0
Andre Baccellia	PS	0	0	0	0
Budda Baker	S	1	1	0	0
Chris Banjo	P PT	1	0	0	0
Kelvin Beachum Eno Benjamin	<b>RT</b> P	1	1 0	0 0	0 0
Bashaud Breeland	PS	0	0	0	0
Aaron Brewer	P	1	0	0	0
Nate Brooks	PS	0	0	0	0
Zaven Collins	ILB	1	1	0	0
James Conner	P	1	0	0	0
Jack Crawford	IR	0	0	0	0
Darrell Daniels Victor Dimukeje	<b>TE</b> <i>IA</i>	1	1	0 0	0 1
Michael Dogbe	P	1	0	0	0
Greg Dortch	DNP	0	0	1	0
Chase Edmonds	RB	1	1	0	0
Alex Ellis	PS	0	0	0	0
Zach Ertz	TE	1	1	0	0
Tavien Feaster	PS	0	0	0	0
Kylie Fitts	IR .	0	0	0	0
Leki Fotu	Р <b>RG</b>	1	0	0 0	0 0
Max Garcia Dennis Gardeck	<b>KG</b> P	1	0	0	0
Markus Golden		1	0	0	0
A.J. Green	wr.	1	1	0	0
Javon Hagan	PS	0	0	0	0
Antonio Hamilton	P	1	0	0	0
Sean Harlow	P	1	0	0	0
Demetrius Harris	P	1	0	0	0
Marcus Henry	DNP	0	0	1	0
Jordan Hicks	LB IR	1	1	0 0	0 0
DeAndre Hopkins Rodney Hudson	C C	1	1	0	0
D.J. Humphries	LT	1	1	0	0
Andy Isabella	IA	0	0	0	1
Danny Isidora	PS	0	0	0	0
Chandler Jones	OLB	1	1	0	0
Josh Jones	P	1	0	0	0
Devon Kennard	P	1	0	0	0
Zach Kerr Christian Kirk	<i>IA</i> P	0	0	0 0	1 0
Rashard Lawrence	NT	1	1	0	0
Jonathan Ledbetter	PS	0	0	0	0
Andy Lee	P	1	0	0	0
Koda Martin	PS	0	0	0	0
Josh Mauro	PS	0	0	0	0
Colt McCoy	P	1	0	0	0
Trace McSorley	IA IA	0	0	0	1
Josh Miles Rondale Moore	<i>IA</i> P	0 1	0	0 0	1 0
Byron Murphy Jr.	CB	1	1	0	0
Justin Murray	IR	0	0	0	0
Kyler Murray	QB	1	1	0	0
Corey Peters	NT	1	1	0	0
Kevin Peterson	СВ	1	1	0	0
Jordan Phillips	IAJ	0	0	0	1 0
Matt Prater Justin Pugh	Р <b>LG</b>	1 1	0 1	0 0	0
Bernhard Seikovits	IPP	0	0	0	0
Isaiah Simmons	 P	1	0	0	0
Eric Smith	PS	0	0	0	0
Deionte Thompson	P	1	0	0	0
Jalen Thompson	S	1	1	0	0
Ezekiel Turner	P	1	0	0	0
Tanner Vallejo	P	1	0	0	0
Joe Walker	PS IAJ	0	0	0	0
Jonathan Ward Charles Washington	<i>IA</i> J P	0 1	0	0 0	1 0
J.J. Watt	P	1	0	0	0
David Wells	PS	0	0	0	0
Antoine Wesley	WR	1	1	0	0
Jace Whittaker	PS	0	0	0	0
James Wiggins	IR	0	0	0	0
Maxx Williams	IR	0	0	0	0
Marco Wilson	СВ	1	1	0	0
LEGEND:					

#### LEGEND

Position-Started, P=Played, IA=On Inactive List, IAJ=Inactive/Injured, DNP=Did Not Play, PS=Practice Squad, IR=Injured Reserve, IPP=International Player Pathway/PS Exemption, -=With Other Team/Not on Roster



# **2021 MISCELLANEOUS STATS**

Seaso	n Record	11-6	At Home	3-5	When won coin toss	10-4
		mes 4-2	On the Road		When lost coin toss	1-2
		nes 1-0	Outdoors	7-3	When scored first	8-3
		mes 2-2	Indoors	4-3	When opp. scores first	3-3
In NF	C South Ga	mes 0-1	On Natural Gras		In overtime games	0-0
		3-0		When Cards out	t-rushed opponent	8-2
In Oct	ober	4-1		When Cards out	t-passed opponent	7-4
		2-1		\A/l=:1====:i===	della de la mana de della manada	- A
		1-3			hite jersey/white pants	
III Jaii	iuai y	1-1			hite jersey/red pantsed jersey/white pants	
\//ith_r	oof open at	t State Farm Stadium	0_3	While wearing re	ed jersey/write parits ed jersey/red pants	0-2
		at State Farm Stadiu		While wearing h	lack jersey/white-black pants	1-1
v v i ci i i	oor olooca	at Otato i aimi Otaala	··· <u>············</u>	willie wearing b	idok jerocy/write black parto	
When	Yielding 20	Points or Less	8-0	When Tied at Ha	alftime	0-1
When	Scoring 20	Points or More	10-3	When Led at the	e End of 3 <sup>rd</sup> Quarter	11-(
When	Led at Hal	ftime	10-0	When Trailed at	the End of 3 <sup>rd</sup> Quarter	0-5
		Halftime			e End of 3 <sup>rd</sup> Quarter	
		ıd a 100-yd rusher		When Arizona h	ad a 300-yard passer	3-1
When	opp. had a	100-yd rusher	1-3	When opponent	had a 300-yard passer	1-0
		nd a 100-yd receiver		When Arizona w	on turnover margin	7-1
When	opp. had a	100-yd receiver	3-1	When opponent	won turnover margin	1-2
			2021 Booth	Initiated Review	IS.	
Date	Opp	Explanation	2021 2001	i iiiitiatea reviev	.5	Result
	@ TEN		broke the plane ru	uling for ARZ DL Co	orey Peters-(Short of goal line)	Reverse
	vs. MIN				'igil-(Moore ran out of bounds)	Reverse
	@ CLE				ert Alford-(Out of bounds)	Reverse
	vs. HOU	Reviewed the fumble				Reverse
	vs. GB				ron Jones-(Short of goal line)	Reversed
	vs. CAR @ SEA	Reviewed the runner			thristian McCaffrey-(Short of goal line)	Reversed Reversed
11-21	@ SEA	Reviewed the foucho				Reverse
12-5	@ CHI				avid Montgomery-(Short of goal line)	Reverse
			'	3	3 , ( 3 ,	
	_		21 Arizona Insta	nt Replay Challe	nges (0-2)	
Date 11.7	<b>Opp</b> @ SF	Explanation Challenged the short	of the goal line rul	ling for ADZ WD A	ataina Maalay	Result Upheld
11-7 12-25	மு SF vs. IND	Challenged the pass				Upheld
12-20	VS. IIVD	Orialicinged the pass	completion railing	ioi iivo ito ivyliciii		Opricia
		202	1 Opponent Inst	ant Replay Chall	enges (4-1)	
<u>Date</u>		Explanation				Result
	vs. SF				Z RB Chase Edmonds-(Fumble)	Reverse
	vs. GB	Challenged the kick				Reverse
	@ SF @ SEA	Challenged the first of			zczyk-(Completed pass)	Reversed
	ws.IND				er ertz-(Incomplete pass)	Upheld Reversed
12-23	VS. IIND	Challeriged the pass	completion ruling	IOI AINZ I L Zacii L	.rtz-(incomplete pass)	Neverse
			2021 Overtim	e Scoring Plays	(0-0)	
Date	Орр	Play			- ·	
			2021 Arizona Γ	Defensive Toucho	downs	
Date	Орр	Play	EVE I ALIZUIIA L	JOIOTION TOUCH		
9-26	@ JAX	CB Byron Murphy Jr.	29-yard intercepti	on return for a touc	chdown	
1-9	vs. SEA	DL Zach Allen 16-ya				

# **2021 MISCELLANEOUS STATS**



### 2021 Arizona Return Touchdowns

Date Opp	Play	

## **Arizona Two-Point Conversion Attempts (0-3)**

Date Opp	Play
12-5 @ CHI	Pass attempt from P Andy Lee is incomplete
12-19 @ DET	Pass attempt from QB Kyler Murray to WR A.J. Green is incomplete
1-2 @ DAL	Pass attempt from QB Kyler Murray to TE Zach Ertz is incomplete

# Arizona Onside Kick Attempts/Recoveries (1-3)

Date	Орр	Play
11-14	vs. CAR	K Matt Prater onside kick is recovered by CAR S Sean Chandler
12-13	vs. LAR	K Matt Prater onside kick is recovered by ARZ LB Zaven Collins
12-25	vs. IND	K Matt Prater onside kick is recovered by IND WR Michael Pittman
1-9	vs. SEA	K Matt Prater onside kick is recovered by SEA LB Jordyn Brooks



### **SINGLE-GAME BESTS**

### **RUSHING YARDS**

- 228 .. Beanie Wells at St. Louis, Nov. 27, 2011 (27 carries)
- 214 .. LeShon Johnson at New Orleans, Sept. 22, 1996 (21 carries)
- 203 ...John David Crow vs. Pittsburgh, Dec. 18, 1960 (24 carries)
- 193 ..Ottis Anderson vs. Dallas, Sept. 2, 1979 (21 carries)
- 187 .. David Johnson at Philadelphia, Dec. 20, 2015 (29 carries)
- 182 .. Wayne Morris at Minnesota, Nov. 6, 1977 (27 carries)
- 179 .. Stump Mitchell vs. Philadelphia, Dec. 17, 1985 (22 carries)
- 177 ..Ottis Anderson vs. Buffalo, Nov. 15, 1981 (27 carries)
- 176 .. Bill Triplett at N.Y. Giants, Oct. 31, 1965 (23 carries)
- 174 .. Adrian Murrell at Philadelphia, Dec. 13, 1998 (32 carries)
- 173 .. Thomas Jones at Seattle, Sept. 15, 2002 (24 carries)
- 168 .. Ottis Anderson at N.Y. Giants, Nov. 11, 1980 (31 carries)
- 166 .. Kenyan Drake at Seattle, Dec. 22, 2019 (24 carries)
- 165 .. Marcel Shipp vs. San Francisco, Oct. 26, 2003 (35 carries)
- 164 ..Kenyan Drake at Dallas, Oct. 19, 2020 (20 carries)
- 164 .. Ottis Anderson vs. Minnesota, Nov. 4, 1979 (25 carries)
- 163 .. Ollie Matson vs. Washington, Nov. 21, 1954 (8 carries)
- 162 .. Willis Crenshaw at N.Y. Giants, Dec. 8, 1968 (28 carries)
- 160 .. Ronald Moore vs. Philadelphia, Nov. 7, 1993 (36 carries)
- 159 .. Adrian Peterson at San Francisco, Nov. 5, 2017 (37 carries)
  Ollie Matson vs. Pittsburgh, Nov. 25, 1956 (16 carries)

  Elmer Angsman vs. Philadelphia, Dec. 28, 1947 (10 carries)\*
- 158 .. Stump Mitchell vs. New Orleans, Dec. 8, 1985 (28 carries)
- 157 ..David Johnson at San Francisco, Oct. 6, 2016 (27 carries) John David Crow at Washington, Nov. 20, 1960 (17 carries)
- 156 ...Johnny Johnson vs. N.Y. Giants, Dec. 12, 1992 (36 carries)
  Ottis Anderson vs. Philadelphia, Dec. 18, 1983 (23 carries)
- 155 ..Ollie Matson vs. Washington, Oct. 20, 1957 (13 carries)
- 154 .. Andre Ellington vs. Atlanta, Oct. 27, 2013 (15 carries)
- 151 ..Ottis Anderson vs. Philadelphia, Sept. 28, 1980 (27 carries) 148 ..Tim Hightower vs. Denver, Dec. 12, 2010 (18 carries) Stump Mitchell vs. Houston, Oct. 27, 1985 (21 carries)
- 147 ..Jim Otis at Chicago, Dec. 14, 1975 (33 carries)
- 146 ..Johnny Johnson at Indianapolis, Dec. 20, 1992 (28 carries) MacArthur Lane vs. Washington, Sept. 27, 1970 (28 carries) Elmer Angsman vs. Green Bay, Oct. 10, 1948
- 145 ...Adrian Murrell vs. Philadelphia, Sept. 20, 1998 (22 carries) Stump Mitchell at Philadelphia, Dec. 5, 1982 (25 carries) Charley Trippi at Chicago Bears, Dec. 16, 1951
- 144 .. Ollie Matson vs. Cleveland, Sept. 30, 1956 (20 carries)
- 143 ...John David Crow vs. Dallas, Oct. 23, 1960 (24 carries)
- 141 .. Marcel Shipp vs. Cincinnati, Nov. 2, 2003 (29 carries)
- 140 ..Ottis Anderson vs. N.Y. Giants, Dec. 9, 1979 (29 carries) Jim Otis at Seattle, Sept. 12, 1976 (27 carries) Bobby Joe Conrad vs. Washington, Sept. 27, 1957 (11 carries)
- 138 .. Beanie Wells vs. N.Y. Giants, Oct. 2, 2011 (27 carries) 137 .. Kenyan Drake vs. Cleveland, Dec. 15, 2019 (22 carries) David Johnson vs. Oakland, Nov. 18, 2018 (25 carries)
- 136 .. Anthony Thompson vs. New England, Nov. 25, 1990 (28 carries)
  Ottis Anderson at New England, Dec. 2, 1984 (30 carries)
  Ottis Anderson vs. Minnesota, Oct. 30, 1983 (24 carries)
  Joe Childress at Philadelphia, Sept. 22, 1963 (29 carries)
  John David Crow at Washington, Nov. 20, 1960 (15 carries)
- 135 ...Marcel Shipp vs. Oakland, Nov. 24, 2002 (16 carries)
  Ronald Moore vs. N.Y. Giants, Dec. 26, 1993 (23 carries)
  Prentice Gautt at Philadelphia, Oct. 1, 1961 (15 carries)
- 134 .. Adrian Peterson vs. Tampa Bay, Oct. 15, 2017 (26 carries) John David Crow at Philadelphia, Oct. 9, 1960 (16 carries)
- 133 .. Michael Pittman vs. Detroit, Nov. 14, 1999 (23 carries) Ottis Anderson at Philadelphia, Sept. 25, 1983 (29 carries) Terry Metcalf at Philadelphia, Sept. 1, 1973 (16 carries)
- 132 ...MacArthur Lane vs. New Orleans, Oct. 11, 1970 (16 carries)
- 130 ..Ottis Anderson vs. Seattle, Nov. 13, 1983 (29 carries)
  Ottis Anderson at Baltimore, Nov. 22, 1981 (29 carries)
  Donny Anderson vs. N.Y. Giants, Oct. 28, 1973 (18 carries)
  Johnny Roland at Washington, Nov. 5, 1967 (25 carries)
  Ollie Matson vs. Pittsburgh, Nov. 5, 1955 (13 carries)
  Charley Trippi vs. Washington, Sept. 26, 1949
- 129 ..Stump Mitchell vs. Washington, Dec. 21, 1985 (12 carries) Ottis Anderson vs. San Francisco, Dec. 2, 1979 (27 carries)
- 128 .. Edgerrin James vs. Seattle, Sept. 16, 2007 (24 carries) Cid Edwards vs. Pittsburgh, Nov. 30, 1969 (13 carries) Bill Thornton at Philadelphia, Nov. 22, 1964 (12 carries)
- 127 ..LaRod Stephens-Howling at Atlanta, Nov. 18, 2012 (22 carries) Emmitt Smith vs. New Orleans, Oct. 3, 2004 (21 carries)
- 126 ..Chase Edmonds at N.Y. Giants, Oct. 20, 2019 (27 carries) Ronald Moore vs. L.A. Rams, Dec. 5, 1993 (29 carries)

- Stump Mitchell at Tampa Bay, Oct. 12, 1986 (20 carries) Ottis Anderson at New Orleans, Oct. 5, 1980 (22 carries) George Grosvenor vs. Chicago Bears, Nov. 29, 1936
- 125 ..MacArthur Lane at Philadelphia, Oct. 18, 1970 (15 carries) Charley Trippi vs. N.Y. Giants, Oct. 30, 1949 (18 carries)
- 124 .. Johnny Roland vs. N.Y. Giants, Sept. 17, 1967 (21 carries)
- 123 ..Stump Mitchell vs. San Francisco, Sept. 18, 1983 (8 carries) Wayne Morris at Washington, Nov. 19, 1978 (36 carries) John Griqas at Detroit, Nov. 12, 1944 (25 carries)
- 122 ...Chris Johnson vs. Baltimore, Oct. 26, 2015 (18 carries)
  Garrison Hearst at N.Y. Giants, Oct. 8, 1995 (23 carries), OT
  Ottis Anderson at Atlanta, Nov. 28, 1982 (20 carries)
  Ottis Anderson at Washington, Nov. 1, 1981 (18 carries)
  Ottis Anderson vs. Washington, Dec. 21, 1980 (22 carries)
  Johnny Roland at Minnesota, Oct. 8, 1967 (17 carries)
- 121 ..Garrison Hearst at Detroit, Sept. 17, 1995 (22 carries)
  Donny Anderson vs. N.Y. Giants, Nov. 11, 1972 (22 carries)
- 120 ..Chase Edmonds at L.A. Rams, Oct. 3, 2021 (12 carries) Johnny Johnson vs. Dallas, Oct. 14, 1990 (19 carries)
- 119 ..Ottis Anderson at Indianapolis, Sept. 16, 1984 (23 carries) Ottis Anderson at L.A Raiders, Dec. 11, 1983 (24 carries) Terry Metcalf vs. Washington, Dec. 10, 1977 (19 carries) Jim Otis at New York Giants, Dec. 12, 1976 (28 carries)
- 118 .. Ronald Moore at Washington, Oct. 15, 1995 (28 carries) John David Crow vs. Dallas, Dec. 9, 1962 (18 carries)
- 117 .. Pat Harder vs. New York Yanks, Nov. 13, 1949 (13 carries) John Grigas vs. Detroit, Nov. 5, 1944 (30 carries)
- 116 ...Jim Otis vs. Philadelphia, Oct. 19, 1975 (23 carries) Johnny Roland at N.Y. Giants, Nov. 28, 1971 (24 carries) Elmer Angsman vs. Detroit, Oct. 23, 1949
- 115 ..Tim Hightower at Atlanta, Sept. 19, 2010 (11 carries) Edgerrin James vs. Seattle, Dec. 10, 2006 (26 carries) Edgerrin James at St. Louis, Dec. 3, 2006 (26 carries) Jim Otis at Philadelphia, Nov. 7, 1976 (27 carries) Ollie Matson at Pittsburgh, Nov. 28, 1954 (10 carries)
- 114 .. Edgerrin James vs. Cleveland, Dec. 2, 2007 (24 carries) 113 .. David Johnson vs. Seattle, Oct. 23, 2016 (33 carries)
- Ottis Anderson vs. Seattle, Oct. 23, 2016 (33 carnes)

  Ottis Anderson vs. San Diego, Nov. 20, 1983 (28 carries)

  Terry Metcalf at Seattle, Sept. 12, 1976 (16 carries)
- 112 ..Ottis Anderson at Philadelphia, Nov. 18, 1979 (17 carries)
  Jerry Latin at Detroit, Dec. 21, 1975 (15 carries)
  Pat Harder vs. Chicago Bears, Dec. 1, 1946 (12 carries)
- 111 .. David Johnson vs. N.Y. Jets, Oct. 17, 2016 (22 carries)
  Ottis Anderson at N.Y. Giants, Nov. 18, 1984 (24 carries)
  Derrick McAdoo at San Francisco, Oct. 18, 1987 (23 carries)
  Stump Mitchell vs. N.Y. Giants, Dec. 13, 1987 (26 carries)
- 110 .. Kenyan Drake vs. San Francisco, Oct. 31, 2019 (15 carries) Chris Johnson vs. San Francisco, Sept. 27, 2015 (22 carries) Beanie Wells at Detroit, Dec. 20, 2009 (17 carri es) Tim Hightower at St. Louis, Nov. 22, 2009 (14 carries) Stump Mitchell at Cincinnati, Sept. 4, 1988 (22 carries) Stump Mitchell at Tampa Bay, Sept. 18, 1988 (18 carries) Earl Ferrell vs. Cleveland, Oct. 23, 1988 (18 carries) Earl Ferrell at Dallas, Oct. 30, 1988 (19 carries) Ottis Anderson at Dallas, Oct. 7, 1984 (25 carries) Ottis Anderson vs. N.Y. Giants, Dec. 26, 1982 (30 carries)
- 109 ...Chris Johnson at Cleveland, Nov. 1, 2015 (30 carries)
  Tim Hightower at St. Louis, Nov. 2, 2008 (22 carries)
  Stump Mitchell vs. Miami, Sept. 30, 1984 (20 carries)
  Ottis Anderson vs. Washington, Dec. 12, 1982 (15 carries)
  Ottis Anderson at Houston, Oct. 7, 1979 (16 carries)
  Ottis Anderson at N.Y. Giants, Sept. 9, 1979 (31 carries)
  Jim Otis vs. San Francisco, Oct. 31, 1976 (23 carries)
  Jim Otis vs Washington, Nov. 16, 1975 (23 carries)
  Terry Metcalf vs. N.Y. Giants, Oct. 5, 1975 (15 carries)
  Johnny Roland at Washington, Oct. 23, 1966 (20 carries)
  Earl Ferrell vs. Washington, Sept. 25, 1988 (19 carries)
- 108 ..Johnny Johnson at N.Y. Giants, Oct. 21, 1990 (30 carries) Stump Mitchell vs. N.Y. Giants, Oct. 24, 1983 (24 carries) Dave Mann vs. Chicago, Nov. 27, 1955 (10 carries)
- 107 .. Michael Pittman vs. Cleveland, Oct. 8, 2000 (16 carries) Adrian Murrell vs. Washington, Nov. 8, 1998 (23 carries) Ottis Anderson vs. Kansas City, Nov. 23, 1980 (16 carries) Jim Otis vs. Baltimore, Dec. 4, 1976 (29 carries)
- 106 .. Kyler Murray vs. Miami, Nov. 11, 2020 (11 carries) Emmitt Smith vs. Seattle, Oct. 24, 2004 (26 carries) Ottis Anderson at Kansas City, Oct. 2, 1983 (21 carries) Johnny Roland vs. New Orleans, Dec. 3, 1967 (21 carries)

# **RECORDS**

- 105 .. Edgerrin James at San Francisco, Dec. 24, 2006 (29 carries) Ottis Anderson at Washington, Nov. 11, 1979 (25 carries) Ottis Anderson at Dallas, Oct. 21, 1979 (20 carries) Donny Anderson at Cincinnati, Oct. 25, 1973 (18 carries)
- 104 ..LaRod Stephens-Howling at Minnesota, Oct. 21, 2012 (20 carries) Ottis Anderson vs. Green Bay, Sept. 29, 1985 (20 carries) Charley Trippi vs. Boston, Oct. 24, 1948 (9 carries)
- 103 .. David Johnson at Minnesota, Nov. 20, 2016 (22 carries) Chris Johnson at Detroit, Oct. 11, 2015 (11 carries) Garrison Hearst vs. Minnesota, Nov. 12, 1995 (18 carries), OT Johnny Johnson vs. Green Bay, Nov. 18, 1990 (15 carries) Charley Trippi vs. Detroit, Nov. 7, 1948 (10 carries)
- 102 .. Edgerrin James vs. St. Louis, Dec. 30, 2007 (24 carries)
  Johnny Johnson vs. San Francisco, Nov. 1, 1992 (26 carries)
  Ottis Anderson at Philadelphia, Dec. 20, 1981 (19 carries)
  Wayne Morris at New Orleans, Oct. 5, 1980 (22 carries)
  Donny Anderson vs. Chicago, Oct. 29, 1972 (18 carries)
  Bill Triplett vs. Cleveland, Dec. 1, 1963 (16 carries)
- 101 ..Jim Otis vs. N.Y. Giants, Oct. 5, 1975 (20 carries)
  Stump Mitchell vs. Washington, Dec. 6, 1987 (20 carries)
  Stump Mitchell at Tampa Bay, Dec. 20, 1987 (23 carries)
- 100 .. Kenyan Drake vs. Buffalo, Nov. 15, 2020 (16 carries)
  Kerwynn Williams vs. Kansas City, Dec. 7, 2014 (19 carries)
  Edgerrin James vs. Seattle, Dec. 28, 2008 (14 carries)
  Edgerrin James at San Francisco, Sept. 7, 2008 (26 carries)
  Ottis Anderson at Dallas, Nov. 16, 1980 (31 carries)
  Terry Metcalf at Atlanta, Dec. 9, 1973 (18 carries)
  John Grigas at Washington, Oct. 29, 1944 (30 carries)
  George Grosvenor vs. Green Bay, Dec. 6, 1936 (35 carries)
  Doug Russell vs. Chicago Bears, Dec. 1, 1935

### **PASSING YARDS**

- 522 .. Boomer Esiason at Washington, Nov. 10, 1996 (35-59), OT
- 484 .. Kurt Warner vs. San Francisco, Nov. 25, 2007 (34-48), OT
- 472 ..Kurt Warner at N.Y. Jets, Sept. 28, 2008 (40-57)
- 468 .. Neil Lomax at Washington, Dec. 16, 1984 (37-46)
- 465 .. Jake Plummer vs. Dallas, Nov. 15, 1998 (31-56)
- 457 ..Neil Lomax at San Diego, Sept. 20, 1987 (32–61)
- 431 .. Steve Beuerlein at Seattle, Dec. 19, 1993 (34-53), OT
- 428 .. Charley Johnson vs. Pittsburgh, Oct. 13, 1963 (21-42)
- 421 ..Carson Palmer at Pittsburgh, Oct. 18, 2015 (29-45)
- 419 .. Carson Palmer at Jacksonville, Nov. 17, 2013 (30-42)
- 413 .. Dave Krieg vs. Atlanta, Nov. 26, 1995 (27-43), OT 407 .. Carson Palmer vs. San Francisco, Dec. 29, 2013 (28-49)
- 406 ...Kyler Murray vs. Philadelphia, Dec. 20, 2020 (27-36)
- 405 ...Matt Leinart at Minnesota, Nov. 26, 2006 (31–51)+
- 405 ...Matt Leinart at Minnesota, Nov. 26, 2006 (31–51)+ 400 ...Kyler Murray vs. Minnesota, Sept. 19, 2021 (29-36)
- 398 ..Josh McCown vs. Carolina, Oct. 9, 2005 (29-46)
- 396 .. Jake Plummer vs. Green Bay, Jan. 2, 2000 (35-57)
- 395 ..Kurt Warner at Seattle, Nov. 16, 2008 (32–44)
- 394 ..Jake Plummer vs. New Orleans, Dec. 20, 1998 (32–44) 390 ..Neil Lomax at Philadelphia, Dec. 7, 1986 (30–48), OT
- 388 .. Jake Plummer at N.Y. Giants, Nov. 16, 1997 (22–33)
- Neil Lomax vs. Dallas, Nov. 11, 1984 (27–52)
- 386 ..Charley Johnson vs. Philadelphia, Dec. 16, 1962 (17–32)
- 385 ...Josh McCown vs. San Francisco, Oct. 2, 2005 (32–46), (Mexico City)
  Neil Lomax at Green Bay, Jan. 8, 1983 (32–51)\*
- 384 .. Neil Lomax vs. Philadelphia, Dec. 11, 1988 (29-50)
- 383 .. Kyler Murray vs. L.A. Rams, Dec. 13, 2021 (32-49) Chris Chandler at Dallas, Sept. 20, 1992 (28-43) Charley Johnson at Philadelphia, Sept. 19, 1965 (20-43)
- 381 ..Kurt Warner at Carolina, Oct. 26, 2008 (35–49) Timm Rosenbach vs. N.Y. Giants, Dec. 23, 1990 (23–41)
- 380 .. Kyler Murray at N.Y. Jets, Oct. 11, 2020 (27-37)
- 379 .. Kurt Warner vs. Green Bay, Jan. 10, 2010 (29–33)\*
- 377 .. Kurt Warner vs. Pittsburgh, Feb. 1, 2009 (31–43)\* (SB XLIII)
- 376 .. Carson Palmer vs. San Francisco, Nov. 13, 2016 (30-49)
- 374 ..Carson Palmer at Cleveland, Nov. 1, 2015 (23-38) Charley Johnson vs. New Orleans, Nov. 2, 1969 (20-37)
- 371 ...Charley Johnson vs. Philadelphia, Dec. 13, 1964 (28–49)
- 369 ..Kurt Warner vs. Atlanta, Dec. 23, 2007 (35–52), OT Neil Lomax at Atlanta, Nov. 29, 1987 (25–42)
- 367 .. Boomer Esiason vs. Philadelphia, Nov. 24, 1996 (24-43)
- 366 .. Kent Graham vs. St. Louis, Sept. 27, 1996 (37–58) 0T 365 .. Charley Johnson at N.Y. Giants, Nov. 4, 1962 (26–41)
- 363 ..Carson Palmer at Carolina, Oct. 30, 2016 (35-46)
  Carson Palmer at Seattle. Nov. 15, 2015 (29-47)
- 361 ..Kurt Warner vs. Miami, Sept. 14, 2008 (19–24) Neil Lomax vs. Washington, Oct. 21, 1984 (20–38)
- 360 ..Kyler Murray vs. Seattle, Oct. 25, 2020 (34-48)
- 359 ..Kurt Warner at Detroit, Nov. 13, 2005 (29-45)

- 358 .. Jeff Blake at Detroit, Sept. 7, 2003 (28-46)
- 357 .. Carson Palmer vs. San Francisco, Oct. 1, 2017 (33-51) OT
- 356 ..Carson Palmer at St. Louis, Dec. 6, 2015 (26-40) Kurt Warner at San Diego, Dec. 31, 2006 (22–32)
- 354 ..Kurt Warner at San Francisco, Dec. 4, 2005 (29–45) Neil Lomax at Dallas, Oct. 7, 1984 (19–29)
- 353 ..Neil Lomax vs. N.Y. Giants, Nov. 13, 1988 (23–35) Jim Hart vs. Minnesota, Nov. 11, 1974 (28–42)
- Jim Hart vs. Pittsburgh, Nov. 10, 1968 (17–40) 352 ..Carson Palmer vs. St. Louis, Oct. 4, 2015 (29-46)
- 351 ..Kurt Warner vs. N.Y. Giants, Nov. 23, 2008 (35–52)
- 349 ..Kyler Murray at Baltimore, Sept. 15, 2019 (25-40) Carson Palmer vs. Green Bay, Jan. 16, 2016 (25-41)\*
- 346 ..Jim Hart vs. Dallas, Oct. 17, 1976 (22-33)
- 344 ..Jim Hart vs. Atlanta, Nov. 9, 1980 (25-43)
- 343 ..Kurt Warner at St. Louis, Nov. 2, 2008 (22–33) Shaun King at Carolina, Nov. 21, 2004 (28–52)
- 342 ..Carson Palmer vs. Seattle, Oct. 23, 2016 (29-49) Neil Lomax at L.A. Rams, Oct. 2, 1988 (28–43)
- 341 .. Neil Lomax vs. L.A. Rams, Nov. 4, 1984 (34–52)
- 340 ..Kyler Murray vs. Atlanta, Oct. 13, 2019 (27-37) Kurt Warner vs. Seattle, Nov. 15, 2009 (29-38)
- 339 ...Kent Graham at Tampa Bay, Sept. 28, 1997 (31–52)
- 337 ...Kurt Warner vs. Seattle, Dec. 9, 2007 (28–46)
- Jake Plummer vs. Washington, Dec. 7, 1997 (19–38) 334 ..Kurt Warner vs. Seattle, Nov. 6, 2005 (29–48)
- Jake Plummer vs. Detroit, Nov. 18, 2001 (21–33)
  Steve Beuerlein at San Francisco, Oct. 24, 1993 (26–50)
  Jim Hart vs. Philadelphia, Dec. 17, 1972 (19–30)
- 333 ..Jim Hart vs. Atlanta, Dec. 17, 1978 (22-40)
- 332 ..Carson Palmer at Indianapolis, Sept. 17, 2017 (16-13) OT Kurt Warner vs. Indianapolis, Sept. 27, 2009 (30-52) Neil Lomax at Washington, Oct. 16, 1988 (26-44)
- 329 ...Carson Palmer vs. Philadelphia, Oct. 26, 2014 (20-42) Jim Hart at Cincinnati, Nov. 25, 1979 (23–38)
- 328 ..Colt McCoy at Seattle, Nov. 21, 2021 (35-44)
- Kurt Warner vs. San Francisco, Nov. 10, 2008 (32–42) 327 ..Carson Palmer at St. Louis, Sept. 8, 2013 (26-40)
- Kurt Warner vs. St. Louis, Sept. 18, 2005 (29–42) 325 ..Kyler Murray at L.A. Rams, Dec. 29, 2019 (26-42)
- Carson Palmer vs. Dallas, Sept. 25, 2019 (20-42)
- 324 ..Kyler Murray at Tampa Bay, Nov. 10, 2019 (27-44) Kevin Kolb vs. Miami, Sept. 30, 2012 (29-48) Dave Krieg at Dallas, Sept. 24, 1995 (24–33) Jim Hart at L.A. Rams. Nov. 14, 1976 (20–33)
- 323 ..Neil Lomax vs. San Francisco, Nov. 6, 1988 (25–41)
- 322 ..Derek Anderson vs. Seattle, Nov. 14, 2010 (23-45) Jim Hart vs. N.Y. Giants, Sept. 7, 1980 (18–31)
- 320 ..Buddy Humphrey vs. N.Y. Giants, Nov. 21, 1965 (22–39) Paul Christman vs. Detroit, Sept. 28, 1947
- 319 .. Neil Lomax at Dallas, Nov. 28, 1985 (28-43)
- 318 ..Carson Palmer vs. New Orleans, Dec. 18, 2016 (28-40) Jake Plummer at N.Y. Giants, Sept. 3, 2000 (28-49)
- 317 .. Carson Palmer vs. Cincinnati, Nov. 22, 2015 (20-31) Jay Schroeder at Atlanta, Dec. 24, 1995 (26-42) Jim Hart vs. Green Bay, Oct. 30, 1967 (16-29)
- 316 .. Kyler Murray at Jacksonville, Sept. 26, 2021 (28-34)
- Ryan Lindley at San Francisco, Dec. 28, 2014 (23-39) 315 ..John Skelton at Philadelphia, Nov. 13, 2011 (21-40)
- Kurt Warner vs. Jacksonville, Nov. 27, 2005 (29–46) Charley Johnson vs. Philadelphia, Dec. 8, 1963 (14–29)
- 314 .. Carson Palmer vs. Indianapolis, Nov. 24, 2013 (26-37)
   Neil Lomax vs. Dallas, Dec. 27, 1987 (28-54)
   Neil Lomax vs. Tampa Bay, Nov. 8, 1987 (25-36)
   Jim Hart at Dallas, Sept. 28, 1975 (15-32)
- 313 .. John Skelton vs. Cleveland, Dec. 18, 2011 (28-46) Kurt Warner vs. St. Louis, Dec. 27, 2009 (24-38) Jim Hart vs. Detroit, Oct. 1, 1967 (19-27)
- 312 ..Ryan Lindley vs. St. Louis, Nov. 25, 2012 (31-52)
- Tom Tupa vs. New England, Sept. 29, 1991 (17–28) 311 ..Carson Palmer vs. San Francisco, Sept. 27, 2015 (20-32)
- 310 ...Carson Palmer vs. Minnesota, Dec. 10, 2015 (25-35)
- Charley Johnson at Cleveland, Sept. 26, 1965 (11–19)
- 309 ..Kevin Kolb vs. Carolina, Sept. 11, 2011 (18-27)
- 308 .. Kyler Murray vs. Detroit, Sept. 8, 2019 (29-54), OT Dave Krieg vs. Kansas City, Oct. 1, 1995 (25-41) Neil Lomax vs. Miami, Sept. 30, 1984 (22-37)
- 307 ..Carson Palmer vs. New Orleans, Sept. 13, 2015 (19-32) Josh McCown vs. San Francisco, Dec. 12, 2004 (26-44) Jeff Blake at Pittsburgh, Nov. 9, 2003 (23-43)



- 306 .. Drew Stanton vs. Detroit, Nov. 16, 2014 (21-32) John Skelton at Green Bay, Nov. 4, 2012 (23-46) Jim Hart vs. Washington, Sept. 23, 1979 (24-43) Charley Johnson at Cleveland, Oct. 26, 1969 (15-30) Charley Johnson at N.Y. Giants, Nov. 1, 1964 (15-29) Pat Coffey vs. Chicago Bears, 1937
- 305 .. Dave Krieg at N.Y. Giants, Oct. 8, 1995 (23-38), OT Jim Hart at Washington, Nov. 1, 1981 (24-39)
- 304 .. Carson Palmer vs. Tampa Bay, Sept. 18, 2016 (17-30) Carson Palmer vs. San Diego, Sept. 8, 2014 (24-37)
- 302 .. Carson Palmer at Philadelphia, Dec. 1, 2013 (24-41) Kurt Warner vs. Houston, Oct. 11, 2009 (26-38) Charley Johnson vs. Dallas, Dec. 9, 1962 (13-27)
- 301 .. Kurt Warner vs. San Fransico, Sept. 10, 2006 (23-37) Timm Rosenbach vs. Philadelphia, Dec. 29, 1990 (19-31) Charley Johnson vs. Pittsburgh, Oct. 13, 1963 (21-42)
- 300 .. Carson Palmer vs. Washington, Dec. 4, 2016 (30-46) Kurt Warner vs. St. Louis, Dec. 30, 2007 (23-39) Neil Lomax vs. N.Y. Giants, Dec. 9, 1984 (23-33)

### RECEIVING YARDS

- 256 .. Sonny Randle at N.Y. Giants, Nov. 4, 1962 (16 rec., TD)
- 217 .. Anguan Boldin at Detroit, Sept. 7, 2003 (10 rec., 2 TD)
- 212 .. Jackie Smith vs. Pittsburgh, Oct. 13, 1963 (9 rec., 2 TD) 198 .. Sonny Randle at Cleveland, Sept. 26, 1965 (7 rec., 3 TD)
- 197 ...John Gilliam at Pittsburgh, Oct. 6, 1969 (10 rec., TD)
- 196 .. John Brown at Pittsburgh, Oct. 18, 2015 (10 rec.)
- Roy Green at Washington, Dec. 16, 1984 (8 rec., 2 TD) 193 .. Michael Floyd at Jacksonville, Nov. 17, 2013 (6 rec., TD)
- 192 .. John Gilliam at Cleveland, Oct. 26, 1969 (4 rec., 3 TD)
- 190 .. Frank Sanders vs. Dallas, Nov. 15, 1998 (11 rec., TD)
- 189 .. Roy Green at Dallas, Oct. 7, 1984 (8 rec., 2 TD) 188 .. Rob Moore vs. Pittsburgh, Nov. 30, 1997 (8 rec.)
- Frank Sanders at N.Y. Giants, Nov. 16, 1997 (9 rec., TD)
- 187 .. Mel Gray at N.Y. Giants, Oct. 25, 1975 (7 rec., 2 TD)
- 186 .. Anguan Boldin at Seattle, Nov. 16, 2008 (13 rec.)
- 184 .. David Boston at Cincinnati, Dec. 3, 2000 (9 rec., 2 TD) 183 .. Roy Green at Indianapolis, Sept. 16, 1984 (8 rec., 2 TD)
- Dave Stief vs. Atlanta, Dec. 17, 1978 (9 rec., TD) 181 .. Anquan Boldin at Baltimore, Sept. 23, 2007 (14 rec., 2 TD)
- 176 .. Roy Green vs. N.Y. Giants, Nov. 13, 1988 (9 rec., TD) Larry Fitzgerald vs. Green Bay, Jan. 16, 2016 (8 rec., TD)\*
- 175 .. Taz Anderson vs. Philadelphia, Dec. 16, 1962 (8 rec.)
- 172 .. Larry Fitzgerald at Minnesota, Nov. 26, 2006 (11 rec.) Larry Centers vs. Dallas, Dec. 25, 1995 (12 rec.)
- 171 .. Larry Fitzgerald vs. St. Louis, Dec. 30, 2007 (11 rec., 2 TD)
- 170 .. Roy Green vs. Dallas, Sept. 19, 1982 (10 rec., TD)
- 169 .. DeAndre Hopkins vs. Philadelphia, Dec. 20, 2020 (9 rec., TD)

- 167 .. Gus Tinsley vs. Cleveland, Nov. 27, 1938 (6 rec., TD)
- 166 .. Michael Floyd at San Francisco, Dec. 30, 2012 (8 rec., TD) Larry Fitzgerald at Carolina, Jan. 10, 2009 (8 rec., TD)\* Roy Green at Seattle, Sept. 17, 1989 (8 rec., 3 TD) Ernie Jones vs. Philadelphia, Dec. 10, 1988 (6 rec., TD) Roy Green vs. Chicago, Oct. 14, 1984 (6 rec.) John Gilliam vs. Philadelphia, Nov. 21, 1971 (6 rec.)
- 165 .. Bob Shaw vs. Baltimore, Oct. 2, 1950 (8 rec., 5 TD)
- 164 .. Dave Williams vs. New Orleans, Nov. 2, 1969 (8 rec., 4 TD)
- 163 .. Roy Green vs. Washington, Oct. 21, 1984 (6 rec., 2 TD) Don Stonesifer vs. Washington, Nov. 21, 1954
- 162 .. Anquan Boldin vs. Atlanta, Dec. 23, 2007 (13 rec., 2 TD), OT Anguan Boldin vs. Carolina, Oct. 9, 2005 (10 rec., TD) Woodley Lewis at Philadelphia, Dec. 15, 1957 (6 rec., 3 TD)
- 161 .. Billy Stacy vs. N.Y. Giants, Oct. 8, 1961 (3 rec., TD) Ollie Matson at Pittsburgh, Nov. 28, 1954 (5 rec., TD)
- 160 .. Larry Fitzgerald vs. Philadelphia, Oct. 26, 2014 (7 rec., TD) Mal Kutner vs. Detroit, Sept. 28, 1947 (7 rec., TD)

#### **SACKS**

- 5.0...Chandler Jones at Tennessee, Sept. 12, 2021 Haason Reddick at N.Y. Giants, Dec. 13, 2020
- 4.5...Curtis Greer vs. Philadelphia, Dec. 18, 1983
- 4.0...Chandler Jones at Seattle, Dec. 22, 2019
- 4.0...Chandler Jones at N.Y. Giants, Oct. 20, 2019 4.0...Bertrand Berry vs. N.Y. Giants, Nov. 14, 2004
- 3.0...Dwight Freeney vs. Green Bay, Dec. 27, 2015
- 3.0...Calais Campbell at Seattle, Nov. 23, 2014
- 3.0...John Abraham vs. St. Louis, Dec. 8, 2013
- 3.0...John Abraham vs. Houston, Nov. 10, 2013
- 3.0...Darnell Dockett at New Orleans, Sept. 22, 2013
- 3.0...Darnell Dockett at Tennessee, Nov. 29, 2009
- 3.0...Darnell Dockett vs. Pittsburgh, Feb. 1, 2009\* (SB XLIII)^
- 3.0...Bertrand Berry at Oakland, Oct. 22, 2006
- 3.0...Adrian Wilson at St. Louis, Nov. 20, 2005
- 3.0...Simeon Rice at Philadelphia, Nov. 19, 2000
- 3.0...Ken Harvey at Washington, Sept. 12, 1993
- 3.0...Ken Harvey at Dallas, Nov. 3, 1991
- 3.0...Ken Harvey at Atlanta, Dec. 9 ,1990
- 3.0...Freddie Joe Nunn at Dallas, Oct. 30, 1988
- 3.0...Freddie Joe Nunn at Tampa Bay, Dec. 20, 1987 3.0...Curtis Greer vs. Dallas, Sept. 13, 1987
- 3.0...Al Baker vs. Philadelphia, Dec. 18, 1983
- 3.0...E.J. Junior at N.Y. Giants, Dec. 4, 1983
- 3.0...David Galloway vs. Seattle, Nov. 13, 1983
- 3.0...Curtis Greer vs. Dallas, Sept. 11, 1983
- \*Plavoff Game +NFL rookie record \*Super Bowl record

### **LONGEST PLAYS**

### **LONGEST RUNS**

- 83 ... John David Crow vs. Washington, Oct. 4, 1958 (TD)
- 82 ... Elmer Angsman vs. Detroit, Oct. 23, 1949 (TD)
- 80 ... Kenyan Drake at Seattle, Dec. 22, 2019 (TD) Andre Ellington vs. Atlanta, Oct. 27, 2013 (TD) Tim Hightower at Atlanta, Sept. 19, 2010 (TD) Paddy Driscoll vs. Kansas City, Oct. 18, 1925 (TD)
- 79 ...Ollie Matson vs. Pittsburgh, Nov. 25, 1956 Ollie Matson vs. Washington, Nov. 21, 1954
- 78...Charles Belden vs. Frankford, Oct. 25, 1930 (TD)
- 76 ... Ottis Anderson vs. Dallas, Sept. 2, 1979 (TD)
- 75 ...Ottis Anderson at Philadelphia, Nov. 18, 1979 Terry Metcalf at Washington, Sept. 22, 1974 (TD) MacArthur Lane at Philadelphia, Oct. 18, 1970 Ollie Matson vs. Pittsburgh, Nov. 28, 1954 Mickey McDonald vs. Minneapolis, Oct. 13, 1929 (TD)
- 74...Adrian Murrell at Dallas, Jan. 2, 1999# MacArthur Lane vs. New Orleans, Oct. 11, 1970 (TD)
- 72 ... Elmer Angsman vs. Green Bay, Oct. 10, 1948 (TD)
- 71...Beanie Wells at St. Louis, Nov. 27, 2011 Pat Harder vs. N.Y. Giants, Oct. 17, 1948 (TD)
- 70...Tim Hightower at New Orleans, Jan. 16, 2010 (TD)# LeShon Johnson at New Orleans, Sept. 22, 1996 (TD) Johnny Roland at Washington, Nov. 5, 1967
- 69 ... Kenyan Drake at Dallas, Oct. 19, 2020 (TD)
- 66 ... LeShon Johnson vs. St. Louis, Sept. 27, 1996 (OT) Willis Crenshaw vs. Cleveland, Dec. 14, 1968 (TD)
- 64 ... Stump Mitchell vs. Washington, Dec. 21, 1985 Ottis Anderson vs. Washington, Dec. 12, 1982
- 63 ... Andre Ellington at Detroit, Oct. 11, 2015 (TD) Bill Triplett at Pittsburgh, Sept. 29, 1963

- 62 ... Chris Johnson vs. Baltimore, Oct. 26, 2015 Terry Metcalf vs. Dallas, Oct. 9, 1977 (TD) Bill Thornton at Philadelphia, Nov. 22, 1964 (TD) Troy Hambrick at Miami, Nov. 7, 2004
- 61 ... Elmer Angsman vs. Green Bay, Nov. 24, 1946 (TD)
- 60 ... Stump Mitchell vs. Philadelphia, Nov. 17, 1985
- 59 ... Bill Triplett at N.Y. Giants, Oct. 31, 1965 (TD)
- 58 ... David Johnson vs. N.Y. Jets, Oct. 17, 2016 (TD) Thomas Jones at Seattle, Sept. 15, 2002 (TD) Michael Pittman vs. Detroit, Nov. 14, 1999 (TD)
- 57 ... Kyler Murray vs. Indianapolis, Dec. 25, 2021 Garrison Hearst vs. New England, Oct. 10, 1993 Jerry Latin at Detroit, Dec. 21, 1975 (TD) John David Crow at Washington, Oct. 4, 1964 John David Crow vs. Pittsburgh, Dec. 18, 1960
- 56 ...J.J. Nelson at Miami, Dec. 11, 2016 (TD) Marcel Shipp at Philadelphia, Nov. 17, 2002 LeShon Johnson at New Orleans, Sept. 22, 1996 (TD) Bobby Joe Conrad vs. Washington, Sept. 27, 1959 (TD)
- 55 ... Bill Thornton at Minnesota, Oct. 6, 1963 (TD) Frank Mestnik vs. Washington, Nov. 5, 1960
- 54 ... Chase Edmonds at L.A. Rams, Oct. 3, 2021 Donny Anderson vs. N.Y. Giants, Oct. 28, 1973 Johnny Roland vs. New Orleans, Dec. 3, 1967 (TD) Prentice Gautt at Philadelphia, Oct. 1, 1961 (TD)
- 53 ... David Johnson vs. Oakland, Nov. 18, 2018 Beanie Wells at St. Louis, Nov. 27, 2011
- 52 ... LaRod Stephens-Howling at Atlanta, Nov. 18, 2012 Ottis Anderson at N.Y. Giants, Nov. 30, 1980 Terry Metcalf at N.Y Jets, Nov. 23, 1975
- 51...Ottis Anderson at Dallas, Nov. 16, 1980 (TD)



50 ...Tim Hightower at St. Louis, Nov. 22, 2009 Terry Metcalf at Philadelphia, Sept. 16, 1973 Johnny Roland at Washington, Oct. 23, 1960 John David Crow vs. Dallas, Oct. 23, 1960

#### **LONGEST PASS PLAYS**

- 98 ...Jim Hart to Ahmad Rashad vs. L.A. Rams, Dec. 10, 1972 Ogden Compton to Dick Lane at Green Bay, Nov. 13, 1955 (TD) Doug Russell to Gaynell Tinsley vs. Cleveland, Nov. 27, 1938 (TD)
- 97 ... Pat Coffee to Gaynell Tinsley vs. Chicago, Dec. 5, 1937 (TD)
- 93 ... Neil Lomax to Ernie Jones vs. Philadelphia, Dec. 10, 1988 (TD) 91 ... Carson Palmer to Michael Floyd at Jacksonville, Nov. 17, 2013 (TD)
- M.C. Reynolds to John David Crow at Cleveland, Oct. 12, 1958 (TD)
- 88 ... Kyler Murray to Andy Isabella vs. San Francisco, Oct. 31, 2019 (TD)
- 86 ... Charley Johnson to Sonny Randle at Dallas, Oct. 28, 1962 (TD)
- 85 ... M.C. Reynolds to Woodley Lewis vs. Washington, Sept. 27, 1959 (TD) 84 ... Charley Johnson to John Gilliam at Cleveland, Oct. 26, 1969 (TD)
- 83 ... Neil Lomax to Roy Green vs. Washington, Oct. 21, 1984 (TD) Lamar McHan to Gern Nagler vs. Washington, Oct. 6, 1957
- 82 ... Paul Christman to Bill Dewell vs. Chicago Bears, Oct. 6, 1946 (TD)
- 81 ...Logan Thomas to Andre Ellington at Denver, Oct. 5, 2014 (TD)
  Gary Hammond to Jackie Smith vs. Dallas, Oct. 13, 1974
  Frank Tripucka to Fran Polsfoot vs. Washington, Oct. 22, 1950 (TD)
- 80....Kyler Murray to Christian Kirk at Dallas, Oct. 19, 2020 (TD)
  Carson Palmer to J.J. Nelson at Seattle, Dec. 24, 2016 (TD)
  Carson Palmer to Larry Fitzgerald vs. Philadelphia, Oct. 26, 2014 (TD)
  Jake Plummer to Marcel Shipp at St. Louis, Dec. 15, 2002 (TD)
  Jim Hart to Earl Thomas at Dallas, Sept. 28, 1975 (TD)
  Jim Hart to Mel Gray vs. Dallas, Oct. 13, 1974
  Gary Keithley to Mel Gray at N.Y. Giants, Nov. 18, 1973 (TD)
  Pete Beathard to Mel Gray at Philadelphia, Dec. 12, 1971 (TD)
  Jim Hart to Bobby Joe Conrad vs. Pittsburgh, Nov. 10, 1968 (TD)
  Charley Johnson to Billy Gambrell vs. Green Bay at Miami,
  Jan. 5, 1965 (TD)#

Ralph Guglielmi to Bill Stacy vs. N.Y. Giants, Oct. 8, 1961 (TD)
Paul Christman to Boris Dimancheff vs. Chicago Bears,
Dec. 14, 1947 (TD)

- 79 ...Jim Hart to John Gilliam at Detroit, Dec. 6, 1970
- 78 ... Matt Leinart to Larry Fitzgerald at New England, Dec. 21, 2008 (TD)
  Steve Pisarkiewicz to Mel Gray vs. Philadelphia, Oct. 14, 1979 (TD)
  Jim Hart to MacArthur Lane vs. N.Y. Giants, Dec. 13, 1970 (TD)
  Charley Johnson to Willis Crenshaw at Cleveland, Sept. 26, 1965 (TD)
  Charley Johnson to Jackie Smith at N.Y. Giants, Nov. 1, 1964 (TD)
  Charley Johnson to Joe Childress vs. Philadelphia, Dec. 8, 1963 (TD)
  Sam Etcheverry to Taz Anderson vs. Dallas, Dec. 10, 1961



John David Crow holds claim to the longest run in club history, an 83-yard carry for a touchdown.

- 77 ... Kyler Murray to Rondale Moore vs. Minnesota, Sept. 19, 2021 (TD) Tom Tupa to Don Holmes at L.A. Rams, Nov. 19, 1989 (TD) Jim Hart to Mel Gray vs. San Francisco, Oct. 31, 1976 (TD) Charley Johnson to Sonny Randle vs. Philadelphia, Dec. 16, 1961 (TD)
- 76 ...Jim Hart to Jackie Smith vs. New Orleans, Dec. 3, 1967 (TD)
- 75 ...Josh Rosen to Christian Kirk at San Francisco, Oct. 7, 2018 (TD)

  Carson Palmer to Larry Fitzgerald vs. Green Bay, Jan. 16, 2016 #

  Carson Palmer to John Brown vs. Philadelphia, Oct. 26, 2014 (TD)

  Carson Palmer to Larry Fitzgerald at San Francisco,

  Oct. 13, 2013 (TD)

Kurt Warner to Larry Fitzgerald vs. Miami, Sept. 14, 2008 Neil Lomax to Pat Tilley at Baltimore, Nov. 22, 1981 Charley Johnson to John Gilliam at Cleveland, Oct. 26, 1969 (TD) Lamar McHan to Dick Lane at Chicago Bears, Dec. 9, 1956

- 74 ...John Skelton to Andre Roberts vs. Dallas, Dec. 25, 2010 (TD) Jim Hart to Mel Gray vs. N.Y. Giants, Nov. 5, 1978 Jim Hart to Mel Gray at N.Y. Jets, Nov. 23, 1975 Jim Hart to Jackie Smith vs. Philadelphia, Oct. 22, 1967 (TD) Charley Johnson to Sonny Randle vs. Dallas, Dec. 9, 1962 (TD)
- 73 ...Kevin Kolb to LaRod Stephens-Howling vs. Pittsburgh, Oct. 23, 2011 (TD)
- Kevin Kolb to Larry Fitzgerald at Washington, Sept. 18, 2011 (TD) 72 ... Chris Chandler to Ernie Jones N.Y. Giants, Oct. 11, 1992 (TD) Tom Tupa to Ernie Jones vs. Dallas, Nov. 12, 1989 (TD) Charley Johnson to Sonny Randle at Cleveland, Sept. 26, 1965 (TD) Charley Johnson to Bobby Joe Conrad vs. Dallas, Dec. 9, 1962 (TD)
- 71 ... Kurt Warner to Anquan Boldin vs. Atlanta, Jan. 3, 2009 (TD)#
  Dave Brown to Rob Moore at N.Y. Jets, Nov. 7, 1999
  Jeff Blake to Anquan Boldin at Detroit, Sept. 7, 2003 (TD)
  Neil Lomax to Roy Green at Dallas, Nov. 24, 1983 (TD)
  Neil Lomax to Pat Tilley vs. San Diego, Nov. 20, 1983 (TD)
  Tim Van Galder to Jackie Smith at Baltimore, Sept. 17, 1972
  Jim Hart to Dave Williams vs. Pittsburgh, Nov. 10, 1968 (TD)
  Charley Johnson to Bobby Joe Conrad at Pittsburgh, Oct. 17, 1965

#### # Playoff Game

### **LONGEST PUNTS**

- 84...Doug Russell vs. Chicago, Sept. 11, 1938
- 81 ... Mike Wood at N.Y. Giants, Dec. 10, 1978
- 75 ... Carl Birdsong at Philadelphia, Dec. 20, 1981
- 73 ...Rich Camarillo at Dallas, Sept. 20, 1992
- 70 ... Dave Zastudil at San Francisco, Dec. 30, 2012 69 ... Jerry Stovall vs. Cleveland, Dec. 1, 1963
- 68...Dave Zastudil vs. Miami, Sept. 30, 2012 Jeff Feagles at Minnesota, Dec. 1, 1996 Greg Cater at San Francisco, Oct. 18, 1987
- 67 ... Drew Butler at Atlanta, Nov. 30, 2014 Scott Player vs. Chicago, Oct. 11, 1998 Carl Birdsong at Tampa Bay, Nov. 10, 1985 Chuck Latourette vs. Pittsburgh, Nov. 12, 1967
- 66 ... Dave Zastudil vs. San Francisco, Dec. 11, 2011 Greg Horne vs. N.Y. Giants, Nov. 13, 1988 Carl Birdsong at Green Bay, Sept. 29, 1985 Carl Birdsong at Atlanta, Oct. 18, 1981 Larry Swider at Baltimore, Oct. 26, 1980
- 65 ...Dave Zastudil at Green Bay, Nov. 4, 2012 Ben Graham vs. San Francisco, Nov. 29, 2010 Carl Birdsong at Chicago, Dec. 19, 1982

#### LONGEST PUNT RETURNS

- 99 .... Patrick Peterson vs. St. Louis, Nov. 6, 2011 (TD)
- 95 .... Frank Bernardi at Washington, Oct. 14, 1956 (TD)
- 89 .... Patrick Peterson vs. Carolina, Sept. 11, 2011 (TD)
- 88 .... Phil Sarboe vs. N.Y. Giants, Oct. 27, 1935 (TD)
- 86 .... Chuck Latourette at New Orleans, Sept. 29, 1968 (TD) Johnny Roland at Philadelphia, Oct. 2, 1966 (TD)
- 84 .... Ken Hall vs. Pittsburgh, Nov. 1, 1959 (TD)
- 82 .... Patrick Peterson at Baltimore, Oct. 30, 2011 (TD)
  Don Paul vs. Philadelphia, Nov. 19, 1950 (TD)
- 80 .... Patrick Peterson at St. Louis, Nov. 27, 2011 (TD)
- 78.... Ollie Matson vs. Cleveland, Dec. 11, 1955 (TD)
- 77 .... Lee Nelson at Chicago, Dec. 16, 1979 Ollie Matson vs. Chicago, Nov. 27, 1955 (TD)
- 76 .... Vai Sikahema vs. N.Y. Giants, Dec. 13, 1987 (TD)
- 75 .... Charley Trippi vs. Philadelphia, Dec. 28, 1947 (TD)#

- 74 .... Johnny Roland at Dallas, Nov. 16, 1970 (TD) Billy Stacy vs. N.Y. Giants, Nov. 22, 1959 (TD)
- 73 .... Steve Breaston vs. Pittsburgh, Sept. 30, 2007 (TD) Bobby Joe Conrad vs. Philadelphia, Oct. 15, 1961 (TD)
- 71 .... Ted Ginn, Jr. at N.Y. Giants, Sept. 14, 2014 (TD) Vai Sikahema vs. Tampa Bay, Dec. 21, 1986 (TD) John Cochran vs. Green Bay, Nov. 27, 1949 (TD)
- 70 .... Willard Harrell at Washington, Nov. 19, 1978 (TD) Jerry Davis vs. N.Y. Giants, Oct. 17, 1948 (TD)
- 69 .... Terry Metcalf vs. New England, Nov. 2, 1975 (TD) Bobby Joe Conrad vs. N.Y. Giants, Nov. 22, 1959 (TD)
- 68 .... Willard Harrell vs. Pittsburgh, Sept. 16, 1979 Jim Burson at San Francisco, Sept. 27, 1964 (TD)
- 67 .... Charley Trippi vs. Pittsburgh, Nov. 14, 1948 (TD)
- 65 .... Johnny Bailey vs. Dallas, Nov. 22, 1992
- 64 .... Steve Breaston vs. Minnesota, Dec. 6, 2009
- 61 .... Vai Sikahema vs. N.Y. Giants, Oct. 5, 1986
- 60 .... Vai Sikahema vs. Tampa Bay, Dec. 21, 1986 (TD)
- 58 .... Johnny Bailey at Washington, Sept. 12, 1993 (TD)
- 57 .... Roy Green vs. Detroit, Dec. 7, 1980 (TD)
- 55 .... Arnold Jackson at Oakland, Dec. 2, 2001
- 54 .... Mark Bell at New Orleans, Oct. 5, 1980.
- 53 .... Vai Sikahema at Washington, Oct. 8, 1989
- 51 .... Gary Hammond at N.Y. Giants, Nov. 18, 1973

### #Playoff game

### LONGEST KICKOFF RETURNS

- 108 .. David Johnson at Chicago, Sept. 20, 2015 (TD)
- 106 .. Roy Green at Dallas, Oct. 21, 1979 (TD)
- 105 .. Frank Seno at N.Y. Giants, Oct. 20, 1946 (TD) Ollie Matson at Washington, Oct. 14, 1956 (TD)
- 103.. George Hoey vs. Philadelphia, Nov. 21, 1971 (TD)
- 102.. LaRod Stephens-Howling vs. Oakland, Sept. 26, 2010 (TD) Doug Russell vs. Cincinnati, Sept. 23, 1934 (TD)
- 101.. Ollie Matson vs. Pittsburgh, Nov. 23, 1958 (TD)
- 100 .. Ollie Matson vs. Chicago, Oct. 5, 1952 (TD) John Gilliam at Green Bay, Dec. 21, 1969 (TD) Josh Scobey at St. Louis, Sept. 28, 2003 (TD)
- 99... LaRod Stephens-Howling at Tennessee, Nov. 29, 2009 (TD) J.J. Arrington at Minnesota, Nov. 26, 2006 (TD)
- 98... MarTay Jenkins at Minnesota, Nov. 12, 2000 (TD)
- 97... Don Shy vs. Washington, Sept. 23, 1973 (TD)
- 96... LaRod Stephens-Howling at Minnesota, Nov. 7, 2010 (TD)
- 95... MarTay Jenkins at Seattle, Sept. 15, 2002 (TD)
- 94... Terry Metcalf vs. Cleveland, Sept. 24, 1974 (TD)

Roy Shivers at Cleveland, Sept. 25, 1966 (TD) 93... J.J. Arrington vs. Dallas, Oct. 12, 2008 (TD) Terry Metcalf at Washington, Oct. 13, 1975 (TD)

### LONGEST INTERCEPTION RETURNS

- 102 .. Greg Toler vs. Detroit, Dec. 16, 2012 (TD)
- 99... Dominique Rodgers-Cromartie vs. St. Louis, Dec. 7, 2008 (TD) Adrian Wilson at Atlanta, Oct. 1, 2006 (TD)
- 96... Larry Wilson vs. Cleveland, Dec. 19, 1965 (TD)
- 92... Leo Sanford at Pittsburgh, Sept. 26, 1955 (TD)
- 91... Larry Wilson at Philadelphia, Oct. 2, 1966 (TD)
- 90... Budda Baker vs. Seattle, Oct. 25, 2020
- 88... Rashad Johnson at Atlanta, Nov. 30, 2014 (TD)
- 82...Justin Bethel at Detroit, Sept. 10, 2017 (TD)
- 80... Ralph Brown vs. Green Bay, Jan. 3, 2010
- 79... Mike Sensibaugh vs. N.Y. Giants, Oct. 31, 1977 (TD)
- 78... Kwamie Lassiter vs. Philadelphia, Dec. 5, 1999 (TD) Carl Allen at Chicago, Dec. 16, 1979
- 77... Budda Baker at Chicago, Dec. 5, 2021
- 72... Patrick Peterson at Carolina, Jan. 24, 2016 Lorenzo Lynch vs. Seattle, Oct. 28, 1996 (TD)\*\*+
- 71... Rod Hood vs. Cleveland, Dec. 2, 2007 (TD)
- 70... Renaldo Hill vs. St. Louis, Nov. 23, 2003 (TD) Tommy Bennett at Philadelphia, Dec. 13, 1998 (TD) Carl Allen vs. Philadelphia, Sept. 28, 1980 (TD)
- 69... Pat Fischer vs. Philadelphia, Oct. 22, 1965 (TD)
- 68... Rod Hood at St. Louis, Oct. 7, 2007 (TD) Bob Nussbaumer at Green Bay, Oct. 16, 1949
- 67... Leonard Smith vs. Green Bay, Sept. 29, 1985
  - \*\*+NFL record (Longest OT interception return for a touchdown in NFL history)

## LONGEST FUMBLE RETURNS

- 104 .. Aeneas Williams vs. Washington, Nov. 5, 2000 (TD)+
- 99... Adrian Wilson at Minnesota, Nov. 26, 2006 (TD)
- 93... James Sanders vs. Philadelphia, Sept. 23, 2012 (TD)
- 88... Larry Wilson at Green Bay, Dec. 21, 1969 (TD)
- 85... Eric Hill at L.A. Rams, Sept. 1, 1991 (TD)
- 83... Vince Banonis vs. N.Y. Giants, Nov. 30, 1947 (TD)
- 77... Mark Jackson vs. New Orleans, Oct. 11, 1987 (TD)
- 72... Steve Neils vs. Cleveland, Oct. 28, 1979 (TD)
- 71... Ron Yankowski at Washington, Sept. 22, 1974 (TD)
- 62... Larry Stallings vs. Chicago, Sept. 28, 1969 (TD) 60... Patrick Peterson vs. Miami, Sept. 30, 2012
- 58... Norm Thompson vs. L.A. Rams, Dec. 10, 1972 (TD) +Equals NFL record

### **100-YARD RUSHING GAMES**

	Date	Player	Opponent	Att.	Yards	Ι_	Date	Player	Opponent	Att.	Yards
	Oct. 3, 2021	Chase Edmonds	at L.A. Rams	12	120		Dec. 12, 2010	Tim Hightower	vs. Denver	18	148
	Nov. 15, 2020	Kenyan Drake	vs. Buffalo	16	100		Sept. 19, 2010	Tim Hightower	at Atlanta	11	115
	Oct. 19, 2020	Kenyan Drake	at Dallas	20	164		Dec. 20, 2009	Beanie Wells - R	at Detroit	17	110
*	Dec. 22, 2019	Kenyan Drake	at Seattle	24	166		Nov. 22, 2009	Tim Hightower	at St. Louis	14	110
*	Dec. 15, 2019	Kenyan Drake	vs. Cleveland	22	137		Dec. 28, 2008	Edgerrin James	vs. Seattle	14	100
	Oct. 31, 2019	Kenyan Drake	vs. San Francisco	15	110		Nov. 2, 2008	Tim Hightower - R	at St. Louis	22	109
	Oct. 20, 2019	Chase Edmonds	at N.Y. Giants	27	126		Sept. 7, 2008	Edgerrin James	vs. San Francisco	26	100
	Nov. 18, 2018	David Johnson	vs. Oakland	25	137		Dec. 30, 2007	Edgerrin James	vs. St. Louis	24	102
	Nov. 5, 2017	Adrian Peterson	at San Francisco	37	159		Dec. 2, 2007	Edgerrin James	vs. Cleveland	24	114
	Oct. 15, 2017	Adrian Peterson	vs. Tampa Bay	26	134		Sep. 16, 2007	Edgerrin James	vs. Seattle	24	128
	Nov. 20, 2016	David Johnson	at Minnesota	22	103		Dec. 24, 2006	Edgerrin James	at San Francisco	29	105
*	Oct. 23, 2016	David Johnson	vs. Seattle	33	113	*	Dec. 10, 2006	Edgerrin James	vs. Seattle	26	115
*	Oct. 17, 2016	David Johnson	vs. N.Y. Jets	22	111	*	Dec. 3, 2006	Edgerrin James	at St. Louis	26	115
*	Oct. 6, 2016	David Johnson	at San Francisco	27	157		Oct. 24, 2004	Emmitt Smith	vs. Seattle	26	106
	Dec. 20, 2015	David Johnson - R	at Philadelphia	29	187		Oct. 3, 2004	Emmitt Smith	vs. New Orleans	21	127
*	Nov. 1, 2015	Chris Johnson	at Cleveland	30	109	*	Nov. 2, 2003	Marcel Shipp	vs. Cincinnati	29	141
*	Oct. 26, 2015	Chris Johnson	vs. Baltimore	18	122	*	Oct. 26, 2003	Marcel Shipp	vs. San Francisco	35	165
	Oct. 11, 2015	Chris Johnson	at Detroit	11	103		Nov. 24, 2002	Marcel Shipp	vs. Oakland	16	135
	Sept. 27, 2015	Chris Johnson	vs. San Francisco	22	110		Sept. 15, 2002	Thomas Jones	at Seattle	24	173
	Dec. 7, 2014	Kerwynn Williams	vs. Kansas City	19	100		Oct. 8, 2000	Michael Pittman	vs. Cleveland	16	107
	Oct. 27, 2013	Andre Ellington - R	vs. Atlanta	15	154		Nov. 14, 1999	Michael Pittman	vs. Detroit	23	133
	Nov. 18, 2012	LaRod Stephens-Howling	at Atlanta	22	127		Dec. 13, 1998	Adrian Murrell	at Philadelphia	32	174
	Oct. 21, 2012	LaRod Stephens-Howling	at Minnesota	20	104		Nov. 8, 1998	Adrian Murrell	vs. Washington	23	107
	Nov. 27, 2011	Beanie Wells	at St. Louis	27	228 #		Sept. 20, 1998	Adrian Murrell	vs. Philadelphia	22	145
	Oct. 2, 2011	Beanie Wells	vs. N.Y. Giants	27	138		Sept. 22, 1996	LeShon Johnson	at New Orleans	21	214



	Date	Player	Opponent	Att.	Yard
	Nov. 12, 1995	Garrison Hearst	vs. Minnesota	18	103
	Oct. 15, 1995	Ronald Moore	vs. Washington	28	118
	Oct. 8, 1995	Garrison Hearst	at N.Y. Giants	23	122
	Sept. 17, 1995	Garrison Hearst	at Detroit	22	121
	Dec. 26, 1993	Ronald Moore - R	vs. N.Y. Giants	23	135
	Dec. 5, 1993	Ronald Moore - R	vs. L.A. Rams	29	126
	Nov. 7, 1993	Ronald Moore - R	vs. Philadelphia	36 #	160
ŧ	Dec. 20, 1992	Johnny Johnson	at Indianapolis	28	146
ŧ	Dec. 12, 1992	Johnny Johnson	vs. N.Y. Giants	36 #	156
	Nov. 1, 1992	Johnny Johnson	vs. San Francisco	26	102
	Nov. 25, 1990	Anthony Thompson - R	vs. New England	28	136
	Nov. 18, 1990	Johnny Johnson - R	vs. Green Bay	15	103
3	Oct. 21, 1990	Johnny Johnson - R	at N.Y. Giants	30	108
3	Oct. 14, 1990	Johnny Johnson - R	vs. Dallas	19	120
k	Oct. 30, 1988	Earl Ferrell	at Dallas	19	110
k	Oct. 23, 1988	Earl Ferrell	vs. Cleveland	18	110
	Sept. 25, 1988	Earl Ferrell	vs. Washington	19	109
	Sept. 18, 1988	Stump Mitchell	at Tampa Bay	18	110
	Sept. 4, 1988	Stump Mitchell	at Cincinnati	22	110
k	Dec. 20, 1987	Stump Mitchell	at Tampa Bay	23	101
k	Dec. 13, 1987	Stump Mitchell	vs. N.Y. Giants	26	111
k	Dec. 6, 1987	Stump Mitchell	vs. Washington	20	101
	Oct. 18, 1987	Derrick McAdoo - R	at San Francisco	23	111
	Oct. 12, 1986	Stump Mitchell	at Tampa Bay	20	126
	Dec. 21, 1985	Stump Mitchell	vs. Washington	12	129
	Dec. 8, 1985	Stump Mitchell	vs. New Orleans	28	158
	Nov. 17, 1985	Stump Mitchell	vs. Philadelphia	22	179
	Oct. 27, 1985	Stump Mitchell	vs. Houston	21	148
	Sept. 29, 1985	Ottis Anderson	vs. Green Bay	20	104
	Dec. 2, 1984	Ottis Anderson	at New England	30	136
		Ottis Anderson	at N.Y. Giants		
	Nov. 18, 1984	Ottis Anderson		24	111
	Oct. 7, 1984		at Dallas	25	110
	Sept. 30, 1984	Stump Mitchell	vs. Miami	20	109
	Sept. 16, 1984	Ottis Anderson	at Indianapolis	23	119
k	Dec. 18, 1983	Ottis Anderson	vs. Philadelphia	23	156
ŧ	Dec. 11, 1983	Ottis Anderson	at L.A. Raiders	24	119
3		Ottis Anderson	vs. San Diego	28	113
3	Nov. 13, 1983	Ottis Anderson	vs. Seattle	29	130
	Oct. 30, 1983	Ottis Anderson	vs. Minnesota	24	136
	Oct. 24, 1983	Stump Mitchell	vs. N.Y. Giants	24	108
Š.	Oct. 2, 1983	Ottis Anderson	at Kansas City	21	106
Š.	Sept. 25, 1983	Ottis Anderson	at Philadelphia	29	133
	Sept. 18, 1983	Stump Mitchell	vs. San Francisco	8	123
	Dec. 26, 1982	Ottis Anderson	vs. N.Y. Giants	30	110
ŧ	Dec. 12, 1982	Ottis Anderson	vs. Washington	15	109
ŧ	Dec. 5, 1982	Stump Mitchell	at Philadelphia	25	145
	Nov. 28, 1982	Ottis Anderson	at Atlanta	20	122
	Dec. 20, 1981	Ottis Anderson	at Philadelphia	19	102
ŧ	Nov. 22, 1981	Ottis Anderson	at Baltimore	29	130
ŧ	Nov. 15, 1981	Ottis Anderson	vs. Buffalo	27	177
	Nov. 1, 1981	Ottis Anderson	at Washington	18	122
	Dec. 21, 1980	Ottis Anderson	vs. Washington	22	122
3.	Nov. 30, 1980	Ottis Anderson	at N.Y. Giants	31	168
s S	Nov. 30, 1980 Nov. 23, 1980	Ottis Anderson	vs. Kansas City		108
s S		Ottis Anderson	at Dallas	16 31	
íx r				31	100
	Oct. 5, 1980	Ottis Anderson	at New Orleans	22	126
ŀ	C 00 100	Wayne Morris	at New Orleans	22	102
٠	Sept. 28, 1980	Ottis Anderson	vs. Philadelphia	27	151
3.	Dec. 9, 1979	Ottis Anderson - R	vs. N.Y. Giants	29	140
3.	Dec. 2, 1979	Ottis Anderson - R	vs. San Francisco	27	129
k	Nov. 18, 1979	Ottis Anderson - R	at Philadelphia	17	112
k	Nov. 11, 1979	Ottis Anderson - R	at Washington	25	105
ŧ	Nov. 4, 1979	Ottis Anderson - R	vs. Minnesota	25	164
	Oct. 21, 1979	Ottis Anderson - R	at Dallas	20	104
	Oct. 7, 1979	Ottis Anderson - R	at Houston	16	109
k	Sept. 9, 1979	Ottis Anderson - R	at N.Y. Giants	31	109
ŧ	Sept. 2, 1979	Ottis Anderson - R	vs. Dallas	21	193
	Nov. 19, 1978	Wayne Morris	at Washington	36 #	123
	Dec. 10, 1977	Terry Metcalf	vs. Washington	19	119
	Nov. 6, 1977	Wayne Morris	at Minnesota	27	182
		Jim Otis	at New York Giants	28	119
ŧ	Dec 12 1074	ADDIT VILIS	at New TOLK GIGITLS	40	119
	Dec. 12, 1976		ve Baltimore	20	107
k	Dec. 4, 1976	Jim Otis	vs. Baltimore	29	107
* * & &			vs. Baltimore at Philadelphia vs. San Francisco	29 27 23	107 115 109

	Date	Player	Opponent	Att.	Yards
	Sept. 12, 1976	Jim Otis	at Seattle	27	140
	•	Terry Metcalf	at Seattle	16	113
	Dec. 21, 1975	Jerry Latin - R	at Detroit	15	112
	Dec. 14, 1975	Jim Otis	at Chicago	33	147
	Nov. 16, 1975	Jim Otis	vs. Washington	23	109
	Oct. 19, 1975	Jim Otis	vs. Philadelphia	23	116
	Oct. 5, 1975	Jim Otis	vs. N.Y. Giants	20	101
		Terry Metcalf	vs. N.Y. Giants	15	109
	Nov. 25, 1973	Donny Anderson	at Cincinnati	18	105
	Dec. 9, 1973	Terry Metcalf - R	at Atlanta	18	100
	Oct. 28, 1973	Donny Anderson	vs. N.Y. Giants	18	130
	Sept. 16, 1973	Terry Metcalf - R	at Philadelphia	16	133
	Nov. 19, 1972	Donny Anderson	vs. N.Y. Giants	22	121
	Oct. 29, 1972	Donny Anderson	vs. Chicago	18	102
	Nov. 28, 1971	Johnny Roland	at N.Y. Giants	24	116
*	Oct. 18, 1970	MacArthur Lane	at Philadelphia	15	125
*	Oct. 11, 1970	MacArthur Lane	vs. New Orleans	16	132
	Sept. 27, 1970	MacArthur Lane	vs. Washington	28	146
	Nov. 30, 1969	Cid Edwards	vs. Pittsburgh	13	128
	Dec. 8, 1968	Willis Crenshaw	at N.Y. Giants	28	162
	Dec. 3, 1967	Johnny Roland	vs. New Orleans	21	106
	Nov. 5, 1967	Johnny Roland	at Washington	25	130
	Oct. 8, 1967	Johnny Roland	at Minnesota	17	122
	Sept. 17, 1967	Johnny Roland	vs. N.Y. Giants	21	124
	Oct. 23, 1966	Johnny Roland - R	at Washington	20	109
	Oct. 31, 1965	Bill Triplett	at N.Y. Giants	23	176
	Nov. 22, 1964	Bill Thornton	at Philadelphia	12	128
	Dec. 1, 1963	Bill Triplett	vs. Cleveland	16	102
	Sept. 22, 1963	Joe Childress	at Philadelphia	29	136
	Dec. 9, 1962	John David Crow	vs. Dallas	18	118
	Oct. 1, 1961	Prentice Gautt	at Philadelphia	15	135
	Dec. 18, 1960	John David Crow	vs. Pittsburgh	24	203
	Nov. 20, 1960	John David Crow	at Washington	17	157
	Oct. 23, 1960	John David Crow	vs. Dallas	24	143
	Oct. 9, 1960	John David Crow	at Philadelphia	16 11	134
	Sept. 27, 1959 Oct. 20, 1957	Bobby Joe Conrad Ollie Matson	vs. Washington vs. Washington	13	140 155
	Nov. 25, 1956	Ollie Matson	vs. Pittsburgh	16	159
	Sept. 30, 1956	Ollie Matson	vs. Cleveland	20	144
	Nov. 20, 1955	Dave Mann - R	vs. Chicago Bears	10	108
	Nov. 5, 1955	Ollie Matson	vs. Pittsburgh	13	130
*	Nov. 28, 1954	Ollie Matson	at Pittsburgh	10	115
*	Nov. 21, 1954	Ollie Matson	vs. Washington	8	163
	Dec. 16, 1951	Charley Trippi	at Chicago Bears	13	145
	Nov. 13, 1949	Pat Harder	vs. New York Yanks	13	117
*	Oct. 30, 1949	Charley Trippi	vs. N.Y. Giants	18	125
*	Oct. 23, 1949	Elmer Angsman	vs. Detroit	12	116
	Sept. 26, 1949	Charley Trippi	vs. Washington	10	130
	Nov. 7, 1948	Charley Trippi	vs. Detroit	10	103
	Oct. 24, 1948	Charley Trippi	vs. Boston	9	104
	Oct. 10, 1948	Elmer Angsman	vs. Green Bay	18	146
	Dec. 28, 1947	Elmer Angsman	vs. Philadelphia	10	159
	Dec. 1, 1946	Pat Harder - R	vs. Chicago Bears	12	112
*	Nov. 12, 1944	John Grigas	at Detroit	25	123
*	Nov. 5, 1944	John Grigas	vs. Detroit	30	117
*	Oct. 29, 1944	John Grigas	at Washington	30	100
	Dec. 6, 1936	George Grosvenor	vs. Green Bay	35	100
	Nov. 29, 1936	George Grosvenor	vs. Chicago Bears		126
	Dec. 1, 1935	Doug Russell	vs. Chicago Bears		100

#### Career 100-Yard Rushers (182 Total)

Ottis Anderson – 34; Stump Mitchell – 14; Jim Otis – 9; Edgerrin James – 8; David Johnson – 6; Johnny Johnson – 6; Ollie Matson – 6; Johnny Roland – 6; John David Crow – 5; Kenyan Drake – 5; Terry Metcalf – 5; Charley Trippi – 5; Donny Anderson – 4; Tim Hightower – 4; Chris Johnson – 4; Ronald Moore – 4; Earl Ferrell – 3; John Grigas – 3; Garrison Hearst – 3; MacArthur Lane – 3; Wayne Morris – 3; Adrian Murrell – 3; Marcel Shipp – 3; Beanie Wells – 3; Elmer Angsman – 2; Chase Edmonds – 2; George Grosvenor - 2; Pat Harder – 2; Adrian Peterson – 2; Michael Pittman – 2; Emmitt Smith – 2; LaRod Stephens-Howling – 2; Bill Triplet – 2; One Each: Joe Childress; Bobby Joe Conrad; Willis Crenshaw; Cid Edwards; Andre Ellington; Prentice Gautt; LeShon Johnson; Thomas Jones; Jerry Latin; Dave Mann; Derrick McAdoo; Doug Russell; Anthony Thompson; Bill Thornton; Kerwynn Williams.

<sup>#</sup> denotes franchise record
\* and & denote consecutive games

R denotes rookies

	100-YARD RECEIVING GAMES									
Date	Player		Receptions		Date	Player	Opponent	Receptions	Yards	
Dec. 13, 2021	A.J. Green	vs. L.A. Rams	7		* Jan. 18, 2009	Larry Fitzgerald	vs. Philadelphia	9		
Sept. 26, 2021	A.J. Green	at Jacksonville	5	112	* Jan. 10, 2009	Larry Fitzgerald	at Carolina	8	166	
	Christian Kirk	at Jacksonville	7		* Jan. 3, 2009	Larry Fitzgerald	vs. Atlanta	6	101	
	Rondale Moore	vs. Minnesota	7	114	* Dec. 28, 2008	Larry Fitzgerald	vs. Seattle	5	130	
* Dec. 20, 2020		vs. Philadelphia	9		* Dec. 21, 2008	Larry Fitzgerald	at New England	3	101	
* Dec. 13, 2020 Nov. 15, 2020	DeAndre Hopkins DeAndre Hopkins		9 7	136 127	Nov. 16, 2008	Larry Fitzgerald Anguan Boldin	at Seattle at Seattle	10 13	151 186	
Nov. 8, 2020	Christian Kirk	vs. Miami	5		Nov. 10, 2008	Steve Breaston	vs. San Francisco	7	124	
Oct. 25, 2020	DeAndre Hopkins		10		Oct. 26, 2008	Larry Fitzgerald	at Carolina	7	115	
0ct. 11, 2020	DeAndre Hopkins		6	131	0ct. 12, 2008	Steve Breaston	vs. Dallas	8	102	
Sept. 27, 2020	DeAndre Hopkins	vs. Detroit	10	137	Sept. 28, 2008	Anquan Boldin	at N.Y. Jets	10	119	
Sept. 13, 2020		@ San Francisco	14			Steve Breaston	at N.Y. Jets	9	122	
Nov. 10, 2019	Christian Kirk	at Tampa Bay	6		*	Larry Fitzgerald	at N.Y. Jets	8		
Sept. 15, 2019	Christian Kirk	at Baltimore	6	114		Larry Fitzgerald	at Washington	7	109	
* Cont 0 2010	Larry Fitzgerald	at Baltimore	5 8	104	^ Sept. 14, 2008	Larry Fitzgerald	vs. Miami	6	153	
* Sept. 8, 2019 Oct. 28, 2018	Larry Fitzgerald Larry Fitzgerald	vs. Detroit vs. San Francisco	8		Dec. 30, 2007	Anquan Boldin Larry Fitzgerald	vs. Miami vs. St. Louis	6 11	140 171	
Dec. 24, 2017	Larry Fitzgerald	vs. N.Y. Giants	9		Dec. 23, 2007	Anguan Boldin	vs. Atlanta	13	162	
Nov. 9, 2017	Larry Fitzgerald	vs. Seattle	10		Dec. 9, 2007	Jerheme Urban	at Seattle	6	123	
Oct. 15, 2017	Larry Fitzgerald	vs. Tampa Bay	10	138	Nov, 25, 2007	Larry Fitzgerald	vs. San Francisco	9	156	
Oct. 1, 2017	Jaron Brown	vs. San Francisco	8		* Oct. 7, 2007	Larry Fitzgerald	at St. Louis	9	136	
Sept. 25, 2017	Larry Fitzgerald	vs. Dallas	13	149	* Sept. 30, 2007	Larry Fitzgerald	vs. Pittsburgh	10	120	
Sept. 17, 2017		at Indianapolis	5	120	Sept. 23, 2007	Anquan Boldin	at Baltimore	14	181	
Dec. 24, 2016	J.J. Nelson	at Seattle	3		Dec. 31, 2006	Anquan Boldin	at San Diego	4		
Nov. 27, 2016	David Johnson	at Atlanta	8		Nov. 26, 2006	Larry Fitzgerald	at Minnesota	11	172	
Nov. 13, 2016	Larry Fitzgerald	vs. San Francisco	12		0 1 46 0006	Anquan Boldin	at Minnesota	9	140	
Oct. 2, 2016	Michael Floyd John Brown	vs. San Francisco	5 10		Oct. 16, 2006	Anquan Boldin Anguan Boldin	vs. Chicago vs. St. Louis	12 10	136 129	
Jan. 16, 2016	Larry Fitzgerald	vs. Los Angeles vs. Green Bay	8			Larry Fitzgerald	vs. San Francisco	9	133	
Dec. 27, 2015	Michael Floyd	vs. Green Bay	6		** Dec. 18, 2005	Anguan Boldin	at Houston	8	134	
** Dec. 10, 2015	Michael Floyd	vs. Minnesota	5		** Dec. 11, 2005	Anguan Boldin	vs. Washington	9	114	
Dec. 6, 2015	John Brown	at St. Louis	6		** Dec. 4, 2005	Anguan Boldin	at San Francisco	11	156	
**	Michael Floyd	at St. Louis	7	104		Larry Fitzgerald	at San Francisco	8	129	
Nov. 22, 2015	J.J. Nelson	vs. Cincinnati	4	142	** Nov. 27, 2005	Anquan Boldin	vs. Jacksonville	10	115	
Nov. 15, 2015	Larry Fitzgerald	at Seattle	10		** Nov. 20, 2005	Anquan Boldin	at St. Louis	8	105	
*	Michael Floyd	at Seattle	7	113	*	Larry Fitzgerald	at St. Louis	9	104	
* Nov. 1, 2015	Michael Floyd	at Cleveland	4		* Nov. 13, 2005	Larry Fitzgerald	at Detroit	9	141	
0ct. 18, 2015	John Brown	at Pittsburgh	10		* Nov. 6, 2005	Larry Fitzgerald	vs. Seattle	8	102	
	Larry Fitzgerald Larry Fitzgerald	vs. San Francisco at Chicago	9	134 112	** Oct. 9, 2005	Anquan Boldin Larry Fitzgerald	vs. Carolina vs. Carolina	10 9	162 136	
Dec. 28, 2014		at San Francisco	8		** Oct. 2, 2005	Anguan Boldin	vs. San Francisco	8	116	
Nov. 9, 2014	Larry Fitzgerald	vs. St. Louis	9	112	*	Larry Fitzgerald	vs. San Francisco	7	102	
Oct. 26, 2014	Larry Fitzgerald	vs. Philadelphia	7		Sept. 18, 2005	Anguan Boldin	vs. St. Louis	8	119	
	John Brown	vs. Philadelphia	5	119		Larry Fitzgerald	at N.Y. Giants	13	155	
Oct. 5, 2014	Andre Ellington	at Denver	4		Dec. 26, 2004	Anquan Boldin	at Seattle	7	107	
	Michael Floyd	vs. San Francisco	5		Dec. 12, 2004	Anquan Boldin	vs. San Francisco	9	109	
Sept. 8, 2014	Michael Floyd	vs. San Diego	5		Dec. 21, 2003	Anquan Boldin	at Seattle	10	122	
Dec. 29, 2013	Larry Fitzgerald	vs. San Francisco	6		Dec. 7, 2003	Anquan Boldin	at San Francisco	9	123	
* Nov. 24, 2013 * Nov. 17, 2013	Michael Floyd Michael Floyd	vs. Indianapolis at Jacksonville	7	104 193	Nov. 23, 2003 Nov. 9, 2003	Anquan Boldin Anguan Boldin	vs. St. Louis at Pittsburgh	6 8	123 118	
Oct. 13, 2013	Larry Fitzgerald	vs. San Francisco	6		Sept. 7, 2003	Anguan Boldin	at Pittsburgii at Detroit	10	217	
Dec. 30, 2012	Michael Floyd	at San Francisco	8		Nov. 10, 2002	Jason McAddley	vs. Seattle	5	113	
Dec. 23, 2012	Larry Fitzgerald	vs. Chicago	8	111	Oct. 20, 2002	David Boston	vs. Dallas	6	110	
Oct. 21, 2012	Andre Roberts	at Minnesota	7		Sept. 8, 2002	David Boston	at Washington	7	138	
Sept. 30, 2012	Andre Roberts	vs. Miami	6	118	Dec. 30, 2001		at Carolina	7	127	
	Larry Fitzgerald	vs. Philadelphia	9	114	* Dec. 9, 2001	David Boston	vs. Washington	6	132	
* Jan. 1, 2012	Larry Fitzgerald	vs. Seattle	9		* Dec. 2, 2001	David Boston	at Oakland	6	106	
* Dec. 24, 2011		at Cincinnati	6	105	* Nov. 25, 2001		at San Diego	6	121	
Dec. 11, 2011 Dec. 4, 2011		vs. San Francisco	7	149	Nov. 18, 2001		vs. Detroit vs. N.Y. Giants	7	127	
Nov. 13, 2011	Andre Roberts Larry Fitzgerald	vs. Dallas at Philadelphia	7		* Nov. 11, 2001 * Nov. 4, 2001	David Boston David Boston	vs. N.Y. Glants vs. Philadelphia	9	137 138	
Oct. 2, 2011	Larry Fitzgerald	vs. N.Y. Giants	8		* Oct. 28, 2001	David Boston	at Dallas	9	108	
	Larry Fitzgerald	at Washington	7	133	* Oct. 21, 2001	David Boston	vs. Kansas City	7	131	
Sept. 11, 2011		vs. Carolina	3	105	Oct. 7, 2001	MarTay Jenkins	at Philadelphia	6	119	
Jan. 2, 2011	Larry Fitzgerald	at San Francisco	11		Sept. 23, 2001		vs. Denver	8	145	
Dec. 25, 2010	Andre Roberts	vs. Dallas	5	110	Dec. 3, 2000	David Boston	at Cincinnati	9	184	
Dec. 19, 2010	Larry Fitzgerald	at Carolina	9	125	Oct. 15, 2000	David Boston	vs. Philadelphia	6	123	
Nov. 7, 2010	Larry Fitzgerald	at Minnesota	7		* Sept. 10, 2000		vs. Dallas	6	102	
0ct. 31, 2010		vs. Tampa Bay	8		* Sept. 3, 2000	David Boston	at N.Y. Giants	9	128	
	Steve Breaston	at St. Louis	7		** Jan. 2, 2000	Frank Sanders	at Green Bay	13	118	
Jan. 10, 2010		vs. Green Bay	7		** Dea 00 4000	Rob Moore	at Green Bay	6	120	
Dec. 27, 2009		vs. St. Louis	8		** Dec. 26, 1999	Frank Sanders	at Atlanta	3	106	
Dec. 6, 2009 * Nov. 22, 2009	Larry Fitzgerald Anguan Boldin	vs. Minnesota at. St. Louis	8		Nov. 28, 1999 Oct. 10, 1999	Rob Moore David Boston	at N.Y. Giants vs. N.Y. Giants	7 8	102 101	
* Nov. 15, 2009	Anquan Boldin	vs. Seattle	8	105	* Dec. 27, 1998	Frank Sanders	vs. San Diego	8	101	
Nov. 8, 2009	Larry Fitzgerald	at Chicago	9		* Dec. 20, 1998	Frank Sanders	vs. New Orleans	10	138	
Oct. 18, 2009	Larry Fitzgerald	at Seattle	13		Dec. 13, 1998	Rob Moore	at Philadelphia	7	109	
Sept. 13, 2009	Tim Hightower	vs. San Francisco	12		Nov. 29, 1998	Frank Sanders	at Kansas City	6	100	
* Feb. 1, 2009	Larry Fitzgerald	vs. Pittsburgh (SB XL	.III) 7	127	Nov. 15, 1998	Frank Sanders	vs. Dallas	11	190	



	Date	Player	Opponent	Receptions	Yards	l	Date	Player	Opponent	Receptions	Yards	
_	Nov. 1, 1998	Rob Moore	at Detroit	5		-	Sept. 16, 1984		at Indianapolis	8	183	
	Oct. 4, 1998	Frank Sanders	vs. Oakland	10	118		Nov. 13, 1983		vs. Seattle	6	130	
*	Dec. 7, 1997	Rob Moore	vs. Washington	5	114		Oct. 24, 1983	Roy Green	vs. N.Y. Giants	6	100	
*	Nov. 30, 1997	Rob Moore	vs. Pittsburgh	8	188		Sept. 18, 1983	Roy Green	vs. San Francisco	8	133	
*	Nov. 23, 1997	Rob Moore	at Baltimore	8	112		Sept. 11, 1983	Pat Tilley	vs. Dallas	7	105	
*	Nov. 16, 1997	Rob Moore	at N.Y. Giants	8	139		Jan. 8, 1983	Roy Green	at Green Bay	9	113	
		Frank Sanders	at N.Y. Giants	9	188		(SB Tournament	t)				
	Oct. 19, 1997	Rob Moore	at Philadelphia	6	101		Sept. 19, 1982	Roy Green	vs. Dallas	10	170	
*	Oct. 5, 1997	Rob Moore	vs. Minnesota	8	108		Nov. 22, 1981	Pat Tilley	at Baltimore	5	158	
*	Sept. 28, 1997	Rob Moore	at Tampa Bay	8	147		Oct. 18, 1981	Pat Tilley	at Atlanta	8	100	
	Sept. 7, 1997	Rob Moore	vs. Dallas	6	108		Sept. 20, 1981	Roy Green	vs. Washington	4	115	
	Aug. 31, 1997	Frank Sanders	at Cincinnati	6	105	*	Nov. 9, 1980	Pat Tilley	vs. Atlanta	6	120	
	Nov. 24, 1996	Rob Moore	vs. Philadelphia	9	156	*	Nov. 2, 1980	Pat Tilley	vs. Dallas	5	145	
	Oct. 27, 1996	Rob Moore	vs. N.Y. Jets	7	143		Oct. 26, 1980	Mel Gray	at Baltimore	7	101	
	Sept. 29, 1996	Rob Moore	vs. St. Louis	9	143		Sept. 21, 1980	Pat Tilley	at Detroit	10	128	
	Sept. 1, 1996	Larry Centers	at Indianapolis	11	108		Nov. 25, 1979	Pat Tilley	at Cincinnati	5	134	
	Dec. 25, 1995	Larry Centers	vs. Dallas	12	172		Sept. 23, 1979	Dave Stief	vs. Washington	6	125	
	Dec. 9, 1995	Rob Moore	at San Diego	5	104			Pat Tilley	vs. Washington	7	114	
	Nov. 26, 1995	Rob Moore	vs. Atlanta	8			Dec. 17, 1978	Dave Stief	vs. Atlanta	9	183	
		Larry Centers	vs. Atlanta	7				Pat Tilley	vs. Atlanta	7	105	
	Oct. 8, 1995	Frank Sanders	at N.Y. Giants	6			Nov. 5, 1978	Pat Tilley	vs. N.Y. Giants	4	101	
	Sept. 24, 1995		at Dallas	9			Oct. 22, 1978	Mel Gray	at N.Y. Jets	4	105	
	Sept. 10, 1995	Frank Sanders	vs. Philadelphia	5	102		Oct. 8, 1978	Mel Gray	vs. Baltimore	6	112	
	Dec. 4, 1994	Gary Clark	at Houston	6	120		Sept. 24, 1978	Mel Gray	at Dallas	7	107	
	Jan. 2, 1994	Gary Clark	at Atlanta	9	121		Sept. 17, 1978	Pat Tilley	vs. Washington	7	123	
	Dec. 19, 1993	Gary Clark	at Seattle	12	152		Nov. 20, 1977	Mel Gray	vs. Philadelphia	4	142	
	Dec. 5, 1993	Gary Clark	vs. L.A. Rams	8	159		Nov. 25, 1976	Ike Harris	at Dallas	6	113	
	Oct. 24, 1993	Anthony Edwards	at San Francisco	4	112		Nov. 14, 1976	Ike Harris	at Los Angeles	8	130	
	Oct. 17, 1993	Ricky Proehl	vs. Washington	5	115			Pat Tilley	at Los Angeles	6	120	
	Dec. 6, 1992	Ricky Proehl	vs. San Diego	6	112		Oct. 31, 1976	Mel Gray	vs. San Francisco	3	115	
	Nov. 29, 1992	Ricky Proehl	at Washington	7	104	*	Oct. 17, 1976	Mel Gray	vs. Dallas	7	152	
	Nov. 8, 1992	Ricky Proehl	at L.A. Rams	9	126	*	Oct. 10, 1976	Mel Gray	at Philadelphia	6	103	
	Oct. 11, 1992	Ernie Jones	at N.Y. Giants	6	125	*	* Nov. 23, 1975	Mel Gray	at N.Y. Jets	4	116	
	Sept. 13, 1992	Randal Hill	vs. Philadelphia	5	109	*	* Nov. 16, 1975	Mel Gray	vs. Washington	7	109	
	Sept. 29, 1991	Ernie Jones	vs. New England	8	145		Oct. 25, 1975	Mel Gray	at N.Y. Giants	7	187	
		Ricky Proehl	vs. New England	4	107		Sept. 28, 1975	Mel Gray	at Dallas	5	114	
	Dec. 29, 1990	Ricky Proehl	vs. Philadelphia	7	132		Nov. 24, 1974	Mel Gray	at N.Y. Giants	5	102	
	Dec. 23, 1990	Roy Green	vs. N.Y. Giants	8			Oct. 27, 1974	Earl Thomas	vs. Washington	4	106	
	,	Ernie Jones	vs. N.Y. Giants	4			Oct. 13, 1974	Jackie Smith	vs. Dallas	3	110	
	Dec. 9, 1990	Ricky Proehl	at Atlanta	6			Oct. 6, 1974	Mel Gray	at San Francisco	3	124	
	Nov. 18, 1990	Roy Green	vs. Green Bay	4			Oct. 28, 1973	Mel Gray	vs. N.Y. Giants	5	125	
	10, 1550	Ernie Jones	vs. Green Bay	7			Oct. 14, 1973	Ahmad Rashad	vs. Philadelphia	5	104	
	Dec. 3, 1989	Roy Green	vs. Washington	8			Sept. 23, 1973		vs. Washington	5	129	
	Nov. 12, 1989	•	vs. Dallas	3				Walker Gillette	vs. Philadelphia	4	108	
	12, 1303	Rob Await	vs. Dallas	6			Dec. 10, 1972		vs. Los Angeles	2	113	
	Oct. 15, 1989	Ernie Jones	vs. Philadelphia	8			Nov. 12, 1972		at Dallas	5	110	
*	Oct. 8, 1989	J.T. Smith	at Washington	8			Dec. 5, 1971	Mel Gray	vs. Green Bay	3	102	
	Oct. 1, 1989	J.T. Smith	vs. San Diego	11				•	vs. Philadelphia	6	166	
	Sept. 17, 1989		at Seattle	8			Oct. 24, 1971	Jackie Smith	vs. San Francisco		103	
*	эсри 17, 1303	J.T. Smith	at Seattle	7			Oct. 3, 1971	Mel Gray	vs. N.Y. Giants	2	124	
*	Sept. 10, 1989		at Detroit	10			Sept. 27, 1971	•	vs. N.Y. Jets	6	136	
	Dec. 10, 1988	Ernie Jones	vs. Philadelphia	6			Dec. 20, 1970	John Gilliam	at Washington	5	125	
۵.	Nov. 20, 1988	J.T. Smith	at Houston	10			Dec. 13, 1970	Jackie Smith	vs. N.Y. Giants	4	115	
	Nov. 13, 1988	Roy Green	vs. N.Y. Giants	9			Jee. 13, 13/U	MacArthur Lane	vs. N.Y. Giants	5	106	
×	Oct. 9, 1988	Roy Green	vs. Pittsburgh	4			Dec. 6, 1970	John Gilliam	at Detroit	4	105	
	Sept. 18, 1988	•	at Tampa Bay	6			Oct. 25, 1970	John Gilliam	at N.Y. Giants	7	119	
		Jay Novacek	at Tampa Bay	5			Oct. 11, 1970	Jackie Smith	vs. New Orleans	5	149	
	Dec. 27, 1987	•	at Dallas	7			Sept. 18, 1970		at Los Angeles	5	133	
	- 20. 2., 130/	J.T. Smith	at Dallas	11	102		- up. 10, 15/0	Jackie Smith	at Los Angeles	4	102	
	Nov. 29, 1987	J.T. Smith	at Atlanta	10			Nov. 9, 1969	Jackie Smith	vs. N.Y. Giants	6	101	
	Nov. 8, 1987	Rob Await	vs. Tampa Bay	9			Nov. 2, 1969	Dave Williams	vs. New Orleans	8	164	
	Nov. 1, 1987	J.T. Smith	vs. Philadelphia	10		*	1101. 2, 1303	John Gilliam	vs. New Orleans	5	106	
	Oct. 4, 1987	J.T. Smith	at Washington	6		*	Oct. 26, 1969	John Gilliam	at Cleveland	4	192	
	Sept. 20, 1987		at San Diego	7			Oct. 5, 1969	John Gilliam	at Pittsburgh	10	197	
	Dec. 7, 1986	J.T. Smith	at Philadelphia	10			Sept. 21, 1969		at Dallas	6	104	
	DCC. 7, 1300	Roy Green	at Philadelphia	6			Nov. 10, 1968	Bobby Joe Conrad	vs. Pittsburgh	5	133	
*	Nov. 16, 1986	J.T. Smith	vs. New Orleans	8		*	1101. 10, 1300	Dave Williams	vs. Pittsburgh	5	114	
*	Nov. 16, 1986 Nov. 9, 1986	J.T. Smith	at San Francisco					Jackie Smith	vs. Pittsburgh	5		
			at San Francisco at Dallas	10		*	Nov. 2 1060				104	
	Nov. 28, 1985	Pat Tilley		6		,	,	Dave Williams	at Philadelphia	3	100	
	Nov. 4, 1985	Pat Tilley	vs. Dallas	6	113		Oct. 27, 1968	Jackie Smith	vs. New Orleans	4	147	
	Dec. 16, 1984	Roy Green	at Washington	8			Dec. 17, 1967	Jackie Smith	at N.Y. Giants	8	152	
	Nov. 10 100/	Ottis Anderson	at Washington	12			Nov. 23, 1967	Jackie Smith	at Dallas	4	116	
	Nov. 18, 1984	Ottis Anderson	at N.Y. Giants	6			Nov. 5, 1967	Jackie Smith	at Washington	4	103	
*	Nov. 4, 1984	Roy Green	vs. L.A. Rams	5			Oct. 30, 1967	Dave Williams	vs. Green Bay	6	147	
*	Oct. 21, 1984	Roy Green	vs. Washington	6	163		Oct. 22, 1967	Bobby Joe Conrad	vs. Philadelphia	8	115	
*	Oct. 14, 1984	Roy Green	vs. Chicago	6			Oct 1 1067	Jackie Smith	vs. Philadelphia	4	116	
	Oct. 7, 1984	Roy Green	at Dallas	8	189		Oct. 1, 1967	Billy Gambrell	vs. Detroit	5	117	

	Data	Dlaver	0	Dagantiana	Vanda
-	Date	Player	Opponent	Receptions	
4	Dec. 17, 1966	Billy Grambell	vs. Cleveland	5	111
	Nov. 13, 1966	Jackie Smith	at Pittsburgh	5	106
	Nov. 6, 1966	Jackie Smith	at N.Y. Giants	3	103
	Sept. 18, 1966		at N.Y. Giants	7	136
	Dec. 11, 1965	Bobby Joe Conrad	at Dallas	8	126
	Nov. 21, 1965	Jackie Smith	vs. N.Y. Giants	5	105
	Nov. 7, 1965	Billy Grambrell	vs. Pittsburgh	3	100
	Oct. 10, 1965	Bobby Joe Conrad	at Washington	6	121
	Sept. 26, 1965		at Cleveland	7	198
	Sept. 19, 1965		at Philadelphia	5	115
	Dec. 13, 1964	Jackie Smith	vs. Philadelphia	9	145
	Nov. 22, 1964	Bobby Joe Conrad	vs. Philadelphia	5	110
	Nov. 1, 1964	Jackie Smith	at N.Y. Giants	5	124
		Bobby Joe Conrad	at N.Y. Giants	6	124
	Oct. 4, 1964	Sonny Randle	at Washington	5	139
	Sept. 20, 1964		at Cleveland	4	121
	Dec. 8, 1963	Bobby Joe Conrad	vs. Philadelphia	6	122
	Nov. 3, 1963	Joe Childress	vs. N.Y. Giants	5	118
	Oct. 27, 1963	Sonny Randle	at Washington	3	102
	Oct. 20, 1963	Bobby Joe Conrad	vs. Green Bay	8	112
	Oct. 13, 1963	Jackie Smith	vs. Pittsburgh	9	212
	Oct. 6, 1963	Sonny Randle	at Minnesota	6	159
	Dec. 16, 1962	Taz Anderson	vs. Philadelphia	8	175
*		Sonny Randle	vs. Philadelphia	3	134
*	Dec. 9, 1902	Sonny Randle	vs. Dallas	5	105
* 1		Bobby Joe Conrad	vs. Dallas	6	128
	Dec. 2, 1962	Bobby Joe Conrad	at Pittsburgh	7	106
*	Nov. 11, 1962	Bobby Joe Conrad	vs. Pittsburgh	4	101
*	Nov. 4, 1962	Bobby Joe Conrad	at N.Y. Giants	16	256
	Oct. 28, 1962	Sonny Randle	at Dallas	3	144
	Oct. 7, 1962	Bobby Joe Conrad	vs. N.Y. Giants	6	105
	Sept. 30, 1962		at Washington	6	122
	Dec. 10, 1961	Sonny Randle	vs. Dallas	7	116
	Dec. 3, 1961	Bobby Joe Conrad	vs. Washington	4	128
	Oct. 8, 1961	Billy Stacy	vs. N.Y. Giants	3	161
	Dec. 18, 1960	Sonny Randle	vs. Pittsburgh	5	115
*	Nov. 20, 1960	Sonny Randle	at Washington	11	146
*	Nov. 13, 1960	Sonny Randle	at Cleveland	7	104
	Sept. 23, 1960	John David Crow	at L.A. Rams	5	125
		Sonny Randle	at L.A. Rams	7	159
*	Oct. 4, 1959	Woodley Lewis	vs. Cleveland	8	106
*	Sept. 27, 1959	•	vs. Washington	4	115
	Dec. 13, 1958	Joe Childress	at Pittsburgh	8	118
*	Nov. 16, 1958	Woodley Lewis	at Philadelphia	7	130
*	Nov. 9, 1958	Woodley Lewis	at Washington	4	132
*	Nov. 2, 1958	Woodley Lewis	vs. Philadelphia	7	150
	Oct. 12, 1958	John David Crow	at Cleveland	4	152
	Dec. 14, 1957	Woodley Lewis	vs. Philadelphia	6	162
	Nov. 24, 1957	Ollie Matson	vs. N.Y. Giants	2	137
	Nov. 3, 1957	Gern Nagler	vs. Philadelphia	6	152
	Oct. 20, 1957	Woodley Lewis	at Washington	5	107
	Oct. 6, 1957	Gern Nagler	vs. Washington	5	153
	Dec. 12, 1954	Don Stonesifer	at Washington	9	144

	Date	Player	Opponent	Receptions	Varde
_	Nov. 28, 1954	Ollie Matson	at Pittsburgh	5	161
	Dec. 13, 1953	Gern Nagler	at Chicago Bears		109
	Nov. 1, 1953	Gern Nagler	vs. N.Y. Giants	10	124
	Oct. 18, 1953	Don Stonesifer	at N.Y. Giants	8	112
	Dec. 14, 1952	Don Stonesifer	at Chicago Bears	7	111
	Oct. 26, 1952	Ollie Matson	vs. Pittsburgh	3	121
	Dec. 9, 1951	Fran Polsfoot	vs. Washington	6	121
	Nov. 4, 1951	Fran Polsfoot	vs. Cleveland	8	129
	Dec. 10, 1950	Bob Shaw	at Pittsburgh	7	128
	Nov. 5, 1950	Bob Shaw	vs. Cleveland	5	111
	Oct. 22, 1950	Fran Polsfoot	at Washington	5	144
	Oct. 2, 1950	Bob Shaw	vs. Baltimore	8	165
	Dec. 11, 1949	Charlie Trippi	at Chicago Bears	8	123
	Nov. 27, 1949	Bob Ravensberg	vs. Green Bay	5	114
*	Nov. 14, 1948	Mal Kutner	at Pittsburgh	6	126
*	Nov. 7, 1948	Mal Kutner	vs. Detroit	6	143
	Oct. 31, 1948	Billy Dewell	at L.A. Rams	8	144
	Oct. 17, 1948	Mal Kutner	at N.Y. Giants	6	128
*	Nov. 23, 1947	Mal Kutner	at Washington	8	133
*	Nov. 16, 1947	Mal Kutner	vs. Green Bay	5	100
	Nov. 2, 1947	Mal Kutner	vs. L.A. Rams	5	108
	Oct. 26, 1947	Billy Dewell	vs. Boston	9	116
	Sept. 28, 1947	Mal Kutner	vs. Detroit	7	160
	Nov. 10, 1946	Mal Kutner	vs. Green Bay	4	127
*	Nov. 3, 1946	Billy Dewell	at Boston	6	109
*	Oct. 27, 1946	Billy Dewell	vs. L.A. Rams	5	119
	Oct. 20, 1946	Mal Kutner	at N.Y. Giants	3	118
	Oct. 13, 1946	Billy Dewell	at Detroit	5	132
	Nov. 18, 1945	Ed Rucinski	vs. Cleveland Rams	6	100
	Nov. 2, 1941	Billy Dewell	at N.Y. Giants	8	131
	Oct. 8, 1939	Bill Smith	at Green Bay	6	128
	Nov. 27, 1938	Gaynell Tinsley	vs. Cleveland Rams	5 7	167
	Dec. 5, 1937	Gaynell Tinsley	vs. Chicago Bears	6	155
	Oct. 10, 1937	Gaynell Tinsley	at Green Bay	6	148
	Sept. 24, 1937		at Washington	3	167
*	and ** - denote	s same receiver, c	onsecutive games		

#### Career 100-Yard Receivers (393 Total):

Larry Fitzgerald - 49; Anguan Boldin - 27; Jackie Smith - 22; Roy Green -20; Rob Moore - 18; Mel Gray - 17; David Boston - 16; Bobby Joe Conrad - 14; Sonny Randle - 14; Pat Tilley - 14; J.T. Smith - 13; Michael Floyd - 12; Frank Sanders - 12; John Gilliam - 9; Mal Kutner - 9; DeAndre Hopkins - 7; Ernie Jones - 7: Woodlev Lewis - 7: Ricky Proehl - 7: Billy Dewell - 6: Steve Breaston - 5; Dave Williams - 5; John Brown - 4; Gary Clark - 4; Christian Kirk - 4; Gaynell Tinsley - 4; Gern Nagler - 4; Andre Roberts - 4; Billy Grambell - 3; Bob Shaw - 3; Don Stonesifer - 3; Fran Polsfoot - 3; Larry Centers - 3; Ollie Matson - 3; J.J. Nelson - 3 Two Each: Ottis Anderson; Rob Await; Joe Childress; John David Crow; A.J. Green; Ike Harris; Dave Stief; One Each: Ahmad Rashad; Anthony Edwards; Bill Smith; Billy Stacy; Bob Ravensburg; Bobby Moore; Charlie Trippi; Earl Thomas; Ed Rucinski; Jason McAddley; Jay Novacek; Jerheme Urban; MacArthur Lane; MarTay Jenkins; Randal Hill; Taz Anderson; Walker Gillette; Tim Hightower; Early Doucet; Andre Ellington; David Johnson; Jaron Brown; Rondale Moore.

### ALL-TIME RECEIVING GAMES OF 160+ YARDS

- 256 Sonny Randle at N.Y. Giants, Nov. 4, 1962 (16 rec., TD) 217 Anquan Boldin at Detroit, Sept. 7, 2003 (10 rec., 2 TD) 212 Jackie Smith vs. Pittsburgh, Oct. 13, 1963 (9 rec., 2 TD)
- 198 Sonny Randle at Cleveland, Sept. 26, 1965 (7 rec., 3 TD)
- 197 John Gilliam at Pittsburgh, Oct. 6, 1969 (10 rec., TD)
- 196 John Brown at Pittsburgh, Oct. 18, 2015 (10 rec.)
- Roy Green at Washington, Dec. 16, 1984 (8 rec., 2 TD) 193 Michael Floyd at Jacksonville, Nov. 17, 2013 (6 rec., TD)
- 192 John Gilliam at Cleveland, Oct. 26, 1969 (4 rec., 3 TD)
- 190 Frank Sanders vs. Dallas, Nov. 15, 1998 (11 rec., TD)
- 189 Roy Green at Dallas, Oct. 7, 1984 (8 rec., 2 TD)
- 188 Rob Moore vs. Pittsburgh, Nov. 30, 1997 (8 rec.) Frank Sanders at N.Y. Giants, Nov. 16, 1997 (9 rec., TD)
- 187 Mel Gray at N.Y. Giants, Oct. 25, 1975 (7 rec., 2 TD)
- 186 Anguan Boldin at Seattle, Nov. 16, 2008 (13 rec.)
- 184 David Boston at Cincinnati, Dec. 3, 2000 (9 rec., 2 TD)
- 183 Roy Green at Indianapolis, Sept. 16, 1984 (8 rec., 2 TD) Dave Stief vs. Atlanta, Dec. 17, 1978 (9 rec., TD)
- 181 Anguan Boldin at Baltimore, Sep. 23, 2007 (14 rec., 2 TD)
- 176 Larry Fitzgerald vs. Green Bay, Jan. 16, 2016 (8 rec., TD) Roy Green vs. N.Y. Giants, Nov. 13, 1988 (9 rec., TD)
- 175 Taz Anderson vs. Philadelphia, Dec. 16, 1962 (8 rec.)

- 172 Larry Fitzgerald at Minnesota, Nov. 26, 2006 (11 rec.)
- Larry Centers vs. Dallas, Dec. 25, 1995 (12 rec.)
- 171 Larry Fitzgerald vs. St. Louis, Dec. 30, 2007 (11 rec., 2 TD)
- 170 Roy Green vs. Dallas, Sept. 19, 1982 (10 rec., TD)
- 169 DeAndre Hopkins vs. Philadelphia, Dec. 20, 2020 (9 rec., TD)
- 167 Gus Tinsley vs. Cleveland, Nov. 27, 1938 (6 rec., TD)
- 166 Michael Floyd at San Francisco, Dec. 30, 2012 (8 rec., TD) Larry Fitzgerald at Carolina, Jan. 10, 2009 (Div. Playoff) (8 rec., TD) Roy Green at Seattle, Sept. 17, 1989 (8 rec., 3 TD) Ernie Jones vs. Philadelphia, Dec. 10, 1988 (6 rec., TD) Roy Green vs. Chicago, Oct. 14, 1984 (6 rec.)
- John Gilliam vs. Philadelphia, Nov. 21, 1971 (6 rec.)
- 165 Bob Shaw vs. Baltimore, Oct. 2, 1950 (8 rec., 5 TD)
- 164 Dave Williams vs. New Orleans, Nov. 2, 1969 (8 rec., 4 TD)
- 163 Roy Green vs. Washington, Oct. 21, 1984 (6 rec., 2 TD) Don Stonesifer vs. Washington, Nov. 21, 1954
- 162 Anquan Boldin vs. Atlanta, Dec. 23, 2007 (13 rec., 2 TD) Anguan Boldin vs. Carolina, Oct. 9, 2005 (10 rec., TD)
- Woodley Lewis at Philadelphia, Dec. 15, 1957 (6 rec., 3 TD) 161 Billy Stacy vs. N.Y. Giants, Oct. 8, 1961 (3 rec., TD)
- Ollie Matson at Pittsburgh, Nov. 28, 1954 (5 rec., TD) 160 Larry Fitzgerald vs. Philadelphia, Oct. 26, 2014 (7 rec., TD) Mal Kutner vs. Detroit, Sept. 28, 1947



#### **300-YARD PASSING GAME** Date Player **Opponent** Comp Yards Dec. 13, 2021 Kyler Murray vs. L.A. Rams 32 383 Nov. 21, 2021 Colt McCoy at Seattle 35 328 Sept. 26, 2021 Kyler Murray at Jacksonville 34 28 316 Sept. 19, 2021 Kyler Murray vs. Minnesota 36 29 400 vs. Philadelphia 27 Dec. 20, 2020 Kyler Murray 36 406 Oct. 25, 2020 48 34 Kyler Murray vs. Seattle 360 27 Oct. 11, 2020 37 Kyler Murray at N.Y. Jets 380 42 26 325 Dec. 29, 2019 Kyler Murray at L.A. Rams 27 Nov. 10, 2019 at Tampa Bay 44 Kyler Murray 324 27 Oct. 13, 2019 Kyler Murray vs. Atlanta 37 340 at Baltimore 25 Sept. 15, 2019 Kyler Murray 40 349 29 Sept. 8, 2019 Kyler Murray vs. Detroit 54 308 33 Oct. 1, 2017 Carson Palmer vs. San Francisco 51 357 Sept. 25, 2017 Carson Palmer vs. Dallas 29 325 48 19 Sept. 17, 2017 Carson Palmer at Indianapolis 36 332 Dec. 18, 2016 Carson Palmer vs. New Orleans 40 28 318 Dec. 4, 2016 Carson Palmer vs. Washington 30 300 \* Nov. 13, 2016 Carson Palmer vs. San Francisco 30 376 35 \* Oct. 30, 2016 Carson Palmer at Carolina 363 \* Oct. 23, 2016 Carson Palmer vs. Seattle 29 342 17 Sept. 18, 2016 Carson Palmer vs. Tampa Bay 30 304 Jan. 16, 2016 Carson Palmer vs. Green Bay 25 349 & Dec. 10, 2015 Carson Palmer 35 25 310 at Minnesota & Dec. 6, 2015 Carson Palmer vs. St. Louis 26 356 40 \* Nov. 22, 2015 Carson Palmer 31 20 317 vs. Cincinnati \* Nov. 15, 2015 Carson Palmer at Seattle 47 29 363 \* Nov. 1, 2015 Carson Palmer at Cleveland 38 23 374 Oct. 18, 2015 Carson Palmer at Pittsburgh 29 421 45 Carson Palmer



In 2015, Carson Palmer set a franchise record with nine 300-yard passing games along with single-season records for passing yards, TDs and QB rating.

SING GA	MES				
Date	Player	Opponent	Att	Comp	<u>Yards</u>
* Sept. 27, 2015	Carson Palmer	vs. San Francisco	32	20	311
Sept. 13, 2015	Carson Palmer	vs. New Orleans	32	19	307
Dec. 28, 2014	Ryan Lindley	at San Francisco	39	23	316
* Nov. 16, 2014	Drew Stanton	vs. Detroit	32	21	306
* Oct. 26, 2014	Carson Palmer	vs. Philadelphia	42	20	329
* Sept. 8, 2014	Carson Palmer	vs. San Diego	37	24	304
Dec. 29, 2013	Carson Palmer	vs. San Francisco	49	28	407
* Dec. 1, 2013	Carson Palmer	at Philadelphia	41	24	302
* Nov. 24, 2013	Carson Palmer	vs. Indianapolis	37	26	314
* Nov. 17, 2013	Carson Palmer	at Jacksonville	42	30	419
Sept. 8, 2013	Carson Palmer	at St. Louis	40	26	327
Nov. 25, 2012	Ryan Lindley	vs. St. Louis	52	31	312
Nov. 4, 2012	John Skelton	at Green Bay	46	23	306
Sept. 30, 2012		vs. Miami	48	29	324
Dec. 18, 2011	John Skelton	vs. Cleveland	46	28	313
Nov. 13, 2011	John Skelton	at Philadelphia	40	21	315
Sept. 11, 2011	Kevin Kolb	vs. Carolina	27	18	309
Nov. 14, 2010	Derek Anderson	vs. Seattle	45	23	322
Jan 10, 2010	Kurt Warner	vs. Green Bay (Wild Card	33	29	379
Dec. 27, 2009	Kurt Warner	vs. St. Louis	38	24	313
Nov. 15, 2009	Kurt Warner	vs. Seattle	38	29	340
* Oct. 11, 2009	Kurt Warner	vs. Houston	38	26	302
* Sept. 27, 2009	Kurt Warner	vs. Indianapolis	52	30	332
Feb. 1, 2009	Kurt Warner	vs. Pittsburgh (SBXLIII)	43	31	377
* Nov. 23, 2008	Kurt Warner	vs. N.Y. Giants	52	32	351
* Nov. 16, 2008	Kurt Warner	at Seattle	44	32	395
* Nov. 10, 2008	Kurt Warner	vs. San Francisco	42	32	328
* Nov. 2, 2008	Kurt Warner	at St. Louis	33	22	343
* Oct. 26, 2008	Kurt Warner	at Carolina	49	35	381
Sept. 28, 2008	Kurt Warner	at N.Y. Jets	57	40#	472
Sept. 14, 2008	Kurt Warner	vs. Miami	24	19	361
* Dec. 30, 2007	Kurt Warner	vs. St. Louis	39	23	300
* Dec. 23, 2007	Kurt Warner	vs. Atlanta	52	35	369
Dec. 9, 2007	Kurt Warner	at Seattle	46	28	337
Nov. 25, 2007	Kurt Warner	vs. San Francisco	48	34	484
Dec. 31, 2006	Kurt Warner	at San Diego	32	22	356
+ Nov. 26, 2006	Matt Leinart	at Minnesota	51	31	405
Sept. 10, 2006	Kurt Warner	vs. San Francisco	37	23	301
& Dec. 4, 2005	Kurt Warner	at San Francisco	45	29	354
& Nov. 27, 2005	Kurt Warner	vs. Jacksonville	46	29	315
* Nov. 13, 2005	Kurt Warner	at Detroit	45	29	359
* Nov. 6, 2005	Kurt Warner	vs. Seattle	48	29	334
& Oct. 9, 2005	Josh McCown	vs. Carolina	46	39	398
& Oct. 2, 2005	Josh McCown	vs. San Francisco	46	32	385
Sept. 18, 2005	Kurt Warner	vs. St. Louis	41	28	327
Dec. 12, 2004	Josh McCown	vs. San Francisco	44	26	307
Nov. 21, 2004	Shaun King	at Carolina	52	28	343

### ALL-TIME PASSING GAMES OF 350+ YARDS

- 522 Boomer Esiason at Washington, Nov. 10, 1996 (35-59), OT Kurt Warner vs. San Francisco, Nov. 25, 2007 (34-48), OT Kurt Warner at N.Y. Jets, Sept. 28, 2008 (40-57) Neil Lomax at Washington, Dec. 16, 1984 (37-46) Jake Plummer vs. Dallas, Nov. 15, 1998 (31-56) 457 Neil Lomax at San Diego, Sept. 20, 1987 (32-61) 431 Steve Beuerlein at Seattle, Dec. 19, 1993 (34-53), OT Charley Johnson vs. Pittsburgh, Oct. 13, 1963 (21–42) Carson Palmer at Pittsburgh, Oct. 18, 2015 (29-45) 428 421 Carson Palmer at Jacksonville, Nov. 17, 2013 (30-42) Dave Krieg vs. Atlanta, Nov. 26, 1995 (27-43), OT 413 407
- Carson Palmer vs. San Francisco, Dec. 29, 2013 (28-49) Kyler Murray vs. Philadelphia, Dec. 20, 2020 (27-36) Matt Leinart at Minnesota, Nov. 26, 2006 (31-51) 406 405 Kyler Murray vs. Minnesota, Sept. 19, 2021 (29-36) Josh McCown vs. Carolina, Oct. 9, 2005 (29-46) 396 Jake Plummer vs. Green Bay, Jan. 2, 2000 (35-57)
- Kurt Warner at Seattle, Nov. 16, 2008 (32-44) Jake Plummer vs. New Orleans, Dec. 20, 1998 (32-44) 395 394 Neil Lomax at Philadelphia, Dec. 7, 1986 (30-48), OT Jake Plummer at N.Y. Giants, Nov. 16, 1997 (22-33)
- Neil Lomax vs. Dallas, Nov. 11, 1984 (27–52) Charley Johnson vs. Philadelphia, Dec. 16, 1962 (17–32) Josh McCown vs. San Francisco, Oct. 2, 2005 (32–46) 386 385 Neil Lomax at Green Bay, Jan. 8, 1983 (32–51)
- Neil Lomax vs. Philadelphia, Dec. 11, 1988 (29-50) 383 Kyler Murray vs. L.A. Rams, Dec. 13, 2021 (32-49) Chris Chandler at Dallas, Sept. 20, 1992 (28–43) Charley Johnson at Philadelphia, Sept. 19, 1965 (20–43) Kurt Warner at Carolina, Oct. 26, 2008 (35-49)
- Timm Rosenbach vs. N.Y. Giants, Dec. 23, 1990 (23-41)

- Kyler Murray at N.Y. Jets, Oct. 11, 2020 (27-37) 380 379
- 377
- Kurt Warner vs. Green Bay, Jan. 10, 2010 (29–33) Kurt Warner vs. Pittsburgh, Feb. 1, 2009 (31-43) (SB XLIII) Carson Palmer vs. San Francisco, Nov. 13, 2016 (30-49) 376
- Carson Palmer at Cleveland, Nov. 1, 2015 (23-38)
- Charley Johnson vs. New Orleans, Nov. 2, 1969 (20-37)
- Charley Johnson vs. Philadelphia, Dec. 13, 1964 (28-49)
- Kurt Warner vs. Atlanta, Dec. 23, 2007 (35-52), OT
- Neil Lomax at Atlanta, Nov. 29, 1987 (25-42)
- 367 Boomer Esiason vs. Philadelphia, Nov. 24, 1996 (24-43)
- Kent Graham vs. St. Louis, Sept. 27, 1996 (37-58), OT 366 365
- Charley Johnson at N.Y. Giants, Nov. 4, 1962 (26-41) 363
- Carson Palmer at Carolina, Oct. 30, 2016 (35-46) Carson Palmer at Seattle, Nov. 15, 2015 (29-47) Kurt Warner vs. Miami, Sept. 14, 2008 (19-24)
- 361 Neil Lomax vs. Washington, Oct. 21, 1984 (20-38)
- Kyler Murray vs. Seattle, Oct. 25, 2020 (34-48), OT
- Kurt Warner at Detroit, Nov. 13, 2005 (29-45) 359
- Jeff Blake at Detroit, Sept. 7, 2003 (28-46)
- 357 Carson Palmer vs. San Francisco, Oct. 1, 2017 (33-51)
- 356 Carson Palmer at St. Louis, Dec. 6, 2015 (26-40) Kurt Warner at San Diego, Jan. 1, 2007 (22-32)
- Kurt Warner at San Francisco, Dec. 4, 2005 (29-45) Neil Lomax at Dallas, Oct. 7, 1984 (19-29)
- Carson Palmer vs. St. Louis, Oct. 4, 2015 (29-46)
- Neil Lomax vs. N.Y. Giants, Nov. 13, 1988 (23-35) 353 Jim Hart vs. Minnesota, Nov. 11, 1974 (28-42) Jim Hart vs. Pittsburgh, Nov. 10, 1968 (17-40)
- 351 Kurt Warner vs. N.Y. Giants, Nov. 23, 2008 (32-52)

Date	Player	Opponent	Att	Comp	Yards
Nov. 9, 2003	Jeff Blake	at Pittsburgh	43	23	307
Sept. 7, 2003	Jeff Blake	at Detroit	46	28	358
Nov. 18, 2001	Jake Plummer	vs. Detroit	33	21	334
Sept. 3, 2000	Jake Plummer	at N.Y. Giants	49	28	318
Jan. 2, 2000	Jake Plummer	vs. Green Bay	57	35	396
Dec. 20, 1998	Jake Plummer	vs. New Orleans	44	32	394
Nov. 15, 1998	Jake Plummer	vs. Dallas	56	31	465
Dec. 7, 1997	Jake Plummer	vs. Washington	38	19	337
Nov. 16, 1997	Jake Plummer	at N.Y. Giants	33	22	388
Sept. 28, 1997	Kent Graham	at Tampa Bay	52	31	339
Nov. 24, 1996	Boomer Esiason	vs. Philadelphia	43	24	367
Nov. 10, 1996	Boomer Esiason	at Washington	59	35	522#
Sept. 27, 1996	Kent Graham	vs. St. Louis	58	37	366
Dec. 24, 1995	Jay Schroeder	at Atlanta	42	26	317
Nov. 26, 1995	Dave Krieg	vs. Atlanta	43	27	413
* Oct. 8, 1995	Dave Krieg	at N.Y. Giants	38	23	305
* Oct. 1, 1995	Dave Krieg	vs. Kansas City	41	25	308
* Sept. 24, 1995	Dave Krieg	at Dallas	33	24	324
Dec. 19, 1993	Steve Beuerlein	at Seattle	53	34	431
Oct. 24, 1993	Steve Beuerlein	at San Francisco	50	26	334
	Chris Chandler	at Dallas	43	28	383
Sept. 29, 1991		vs. New England	28	17	312
* Dec. 29, 1990	Timm Rosenbach	vs. Philadelphia	31	19	301
* Dec. 23, 1990	Timm Rosenbach	vs. N.Y. Giants	41	23	381
Dec. 11, 1988	Neil Lomax	vs. Philadelphia	50	29	384
* Nov. 13, 1988	Neil Lomax	vs. N.Y. Giants	35	23	353
* Nov. 6, 1988	Neil Lomax	vs. San Francisco	41	25	323
0ct. 16, 1988	Neil Lomax	at Washington	44	26	332
Oct. 2, 1988	Neil Lomax	at L.A. Rams	43	28	342
Dec. 27, 1987	Neil Lomax	at Dallas	54	28	314
Nov. 29, 1987	Neil Lomax	at Atlanta	42	25	369
Nov. 8, 1987	Neil Lomax	vs. Tampa Bay	36	25	314
Sept. 20, 1987		at San Diego	61#	32	457
Dec. 7, 1986	Neil Lomax	at Philadelphia	48	30	390
Nov. 28, 1985	Neil Lomax	at Dallas	43	28	319
* Dec. 16, 1984	Neil Lomax	at Washington	46	37	468
* Dec. 9, 1984	Neil Lomax	vs. N.Y. Giants	33	23	300
& Nov. 11, 1984	Neil Lomax	vs. Dallas	52	27	388
& Nov. 4, 1984	Neil Lomax	vs. L.A. Rams	52	34	341
Oct. 21, 1984	Neil Lomax	vs. Washington	38	20	361
* Oct. 7, 1984	Neil Lomax	at Dallas	29	19	354
* Sept. 30, 1984	Neil Lomax	vs. Miami	37	22	308

Date	Player	Opponent	Att	Comp	Yards
Jan. 8, 1983	Neil Lomax	at Green Bay	51	32	385
(SB Tournamen	t)				
Nov. 1, 1981	Jim Hart	at Washington	39	24	305
Nov. 9, 1980	Jim Hart	vs. Atlanta	43	25	344
Sept. 7, 1980	Jim Hart	vs. N.Y. Giants	31	18	322
Nov. 25, 1979	Jim Hart	at Cincinnati	38	23	329
Sept. 23, 1979	Jim Hart	vs. Washington	43	24	306
Dec. 17, 1978	Jim Hart	vs. Atlanta	40	22	333
Nov. 14, 1976	Jim Hart	at L.A. Rams	33	20	324
Oct. 17, 1976	Jim Hart	vs. Dallas	33	22	346
Sept. 28, 1975	Jim Hart	at Dallas	32	15	314
Nov. 11, 1974	Jim Hart	vs. Minnesota	42	28	353
Dec. 17, 1972	Jim Hart	vs. Philadelphia	30	19	334
Nov. 2, 1969	Charley Johnson	vs. New Orleans	37	20	374
* Oct. 26, 1969	Charley Johnson	at Cleveland	30	15	306
* Nov. 10, 1968	Jim Hart	vs. Pittsburgh	40	17	353
Oct. 30, 1967	Jim Hart	vs. Green Bay	29	16	317
Oct. 1, 1967	Jim Hart	vs. Detroit	27	19	313
Nov. 21, 1965	Buddy Humphrey	vs. N.Y. Giants	39	22	320
* Sept. 26, 1965	Charley Johnson	at Cleveland	19	11	310
* Sept. 19, 1965	Charley Johnson	at Philadelphia	43	20	383
Dec. 13, 1964	Charley Johnson	vs. Philadelphia	49	28	371
Nov. 1, 1964	Charley Johnson	at N.Y. Giants	29	15	306
Dec. 8, 1963	Charley Johnson	vs. Philadelphia	29	14	315
* Oct. 13, 1963	Charley Johnson	vs. Pittsburgh	42	21	428
* Oct. 6, 1963	Charley Johnson	vs. Minnesota	42	21	301
& Dec. 16, 1962	Charley Johnson	vs. Philadelphia	32	17	386
& Dec. 9, 1962	Charley Johnson	vs. Dallas	27	13	302
Nov. 4, 1962	Charley Johnson	at N.Y. Giants	41	26	365
Sept. 28, 1947	Paul Christman	vs. Detroit		16	320
Dec. 5, 1937	Pat Coffey	vs. Chicago Bears			306
+ denotes NFL r	nokie record	-			

+ denotes NFL rookie record

#### # denotes team record

\* and & denotes consecutive games

# Career 300-Yard Passers (145 total)

Carson Palmer - 25; Kurt Warner - 22; Neil Lomax - 19; Jim Hart - 14; Charley Johnson - 12; Kyler Murray - 11; Jake Plummer - 7; Dave Krieg - 4; Josh McCown - 3; John Skelton - 3; 2 each: Steve Beuerlein, Jeff Blake, Boomer Esiason, Kent Graham, Kevin Kolb, Ryan Lindley; Timm Rosenbach; 1 each: Derek Anderson, Chris Chandler, Paul Christman, Pat Coffey, Buddy Humphrey, Shaun King, Matt Leinart, Colt McCoy; Jay Schroeder, Drew Stanton, Tom Tupa.

# **INDIVIDUAL SCORING RECORDS**

### **TOTAL POINTS**

#### Career

1,380...Jim Bakken, 1962-78 (282 FG, 534 PAT) 732...Larry Fitzgerald, 2004–20 (121 TD, 2-pt conv., 3x) 699...Neil Rackers, 2003–09 (161 FG, 216 PAT)

474...Greg Davis, 1991-96 (114 FG, 132 PAT)

439...Neil O'Donoghue, 1980-85 (86 FG, 181 PAT)

### Season

140 ..... Neil Rackers, 2005 (40 FG, 20 PAT) 137 ..... Matt Prater, 2021 (30 FG, 47 PAT)

Chandler Catanzaro, 2015 (28 FG, 53 PAT) .....Zane Gonzalez, 2019 (31 FG, 34 PAT)

Jay Feely, 2013 (30 FG, 37 PAT) 122 .....David Johnson, 2016 (20 TD, 2-pt. conv.)

\*40 .....Ernie Nevers vs. Chicago, Nov. 28, 1929 (6 TD, 4 PAT) 30.....Bob Shaw vs. Baltimore, Oct. 2, 1950 (5 TD)

27......Paddy Driscoll vs. Rochester, Oct. 7, 1923 (4 TD, 3 PAT) 25......Jay Feely vs. Denver, Dec. 12, 2010 (5 FG, 4 PAT, TD)

Bobby Joe Conrad vs. Washington, Sept. 27, 1959 (3 TD, 7 PAT) \*NFL Record

# **TOUCHDOWNS**

Career 121 .....Larry Fitzgerald, 2004-20 69......Roy Green, 1979-90 60......Sonny Randle, 1959-66 51......0ttis Anderson, 1979-86 John David Crow, 1958-64 50......Ollie Matson, 1952, '54-58 49......David Johnson, 2015-19 46.....Mel Gray, 1971–82 45.....Anquan Boldin, 2003–09 43......Jackie Smith, 1963-77 42.....Stump Mitchell, 1981-90 Bobby Joe Conrad, 1958-68 Wayne Morris, 1976-83

#### Season

20......David Johnson, 2016

18......James Conner, 2021

17......John David Crow, 1966

15......Sonny Randle, 1960 Mal Kutner, 1948

14......Roy Green, 1983

# Game

\*\*6 .....Ernie Nevers vs. Chicago, Nov. 28, 1929

5.....Bob Shaw vs. Baltimore, Oct. 2, 1950

4.....Kenyan Drake vs. Cleveland, Dec. 15, 2019 Ronald Moore vs. L.A. Rams, Dec. 5, 1993 Roy Green vs. Seattle, Nov. 13, 1983 Wayne Morris vs. New Orleans, Oct. 23, 1977 MacArthur Lane at Philadelphia, Oct. 18, 1970 Dave Williams vs. New Orleans, Nov. 2, 1969 John David Crow vs. Philadelphia, Dec. 16, 1962 Ollie Matson vs. Washington, Nov. 21, 1954 Paddy Driscoll vs. Rochester, Oct. 7, 1923

\*\*Ties NFL record

# FIELD GOALS MADE

# Career

282.....Jim Bakken, 1962-78

161.....Neil Rackers, 2003-09

114.....Greg Davis, 1991-96

98.....Jay Feely, 2010-13

86.....Neil O'Donoghue, 1980-85

#### Season

40 ..... Neil Rackers, 2005 (42 att.)

32.....Phil Dawson, 2017 (40 att.) 31.....Zane Gonzalez, 2019 (35 att.)

30.....Matt Prater, 2021 (37 att.) Jay Feely, 2013 (36 att.)

Greg Davis, 1995 (39 att.)



#### Game

7......Jim Bakken at Pittsburgh, Sept. 24, 1967 6......Neil Rackers vs. San Francisco, Oct. 2, 2005 (Mexico City) Jim Bakken at Atlanta, Dec. 9, 1973

5......Phil Dawson at Washington, Dec. 23, 2017 Chandler Catanzaro vs. St. Louis, Oct. 4, 2015 Jay Feely vs. Denver, Dec. 12, 2010 Jim Bakken at Green Bay, Sept. 29, 1976 Jim Bakken vs. Philadelphia, Dec. 13, 1964

#### LONGEST FIELD GOALS

62 ......Matt Prater vs. Minnesota, Sept. 19, 2021

61 ......Jay Feely vs. Buffalo, Oct. 14, 2012

60 ......Chandler Catanzaro at Buffalo, Sept. 25, 2016

57 .....Zane Gonzalez at San Francisco, Sept. 13, 2020 Phil Dawson vs. Jacksonville, Nov. 26, 2017

56 ......Chandler Catanzaro at Miami, Dec. 11, 2016

55 ......Matt Prater at L.A. Rams, Oct. 3, 2021 Zane Gonzalez at Seattle, Dec. 30, 2018 Jay Feely vs. Denver, Dec. 12, 2010 Neil Rackers vs. Seattle, Oct. 24, 2004 Greg Davis at Detroit, Sept. 17, 1995 Greg Davis at Seattle, Dec. 19, 1993

# FIELD GOALS ATTEMPTED

#### Career

447 .....Jim Bakken, 1962-78

195 .....Neil Rackers, 2003-09

163 .....Greg Davis, 1991–96

141.....Neil O'Donoghue, 1980-85

115 .....Jay Feely, 2010-13

#### Season

42.....Neil Rackers, 2005

40......Phil Dawson, 2017

Jim Bakken, 1966

39......Greg Davis, 1995 Jim Bakken, 1967

38......Jim Bakken, 1964

#### Game

\*9 ......Jim Bakken at Pittsburgh, Sept. 24, 1967

7 ......Jim Bakken at Atlanta, Dec. 9, 1973

Jim Bakken at Atlanta, Dec. 11, 1966

\*NFL record

# MOST CONSECUTIVE FIELD GOALS

31......Neil Rackers (Games 1-10, 2005)

20......Zane Gonzalez (Games 5-15, 2019)

19 ......Chandler Catanzaro (Games 7-15, 2015)

Jay Feely (Games 11-16, 2011-Games 1-5, 2012)

18......Jay Feely (Games 3-13, 2010)

17......Chandler Catanzaro (Games 1-9, 2014)

Jay Feely (Games 2-10, 2013)



Jim Bakken is the all-time leader in points scored in Cardinals history with 1,380.

# MOST CONSECUTIVE GAMES **KICKING A FG**

19.....Jim Bakken, 1966-67

13 .....Zane Gonzalez, 2018-19

Neil Rackers, 2005-06

12.....Neil Rackers, 2004-05 Neil O'Donoghue, 1984

# **BEST FIELD GOAL PERCENTAGE**

# Season (min. 10 att.)

.952 .... Neil Rackers, 2005 (40-42)

.941 .... Neil Rackers, 2009 (16-17)

.903 .... Chandler Catanzaro, 2015 (28-31)

.893 .... Jay Feely, 2012 (25-28)

Neil Rackers, 2008 (25-28)

# **PATS SCORED**

#### Career

534.....Jim Bakken, 1962-78

216.....Neil Rackers, 2003-09

181.....Neil O'Donoghue, 1980-85

164.....Pat Harder, 1946-50

132.....Greg Davis, 1991-96

#### Season

53.....Chandler Catanzaro, 2015

Pat Harder, 1948 48.....Neil O'Donoghue, 1984

47 ..... Matt Prater, 2021

Neil Rackers, 2007

45.....Pat Harder, 1949

Neil O'Donoghue, 1983

# Game

\*\*9/9 .. Pat Harder at N.Y. Giants, Oct. 17, 1948

8/8.....Pat Harder vs. Detroit, Nov. 7, 1948

8/9.....Pat Harder at N.Y. Bulldogs, Oct. 13, 1949

Jim Bakken at Minnesota, Oct. 6, 1963

### \*\*Ties NFL record

#### Most Consecutive PATs

136 ..... Greg Davis, Sept. 1, 1991-Nov. 3, 1996 (19 in 1991, 28 in 1992, 37 in 1993, 21 in 1994, 19 in 1995, 12 in

124 .....Jay Feely (29 in 2010, 33 in 2011, 25 in 2012, 37 in 2013)

Jim Bakken (44 in 1963, 40 in 1964, 33 in 1965, 7 in 1966)

113 ..... Neil Rackers (33 in 2007, 44 in 2008, 36 in 2009)

102 ..... Neil Rackers (8 in 2003, 28 in 2004, 20 in 2005, 32 in 2006, 14 in 2007)

# Most PATs (No Misses) In One Season

53 ..... Pat Harder, 1948

44 .....Neil Rackers, 2008

Jim Bakken, 1963

40 .....Jim Bakken, 1964, '68

# Most PATs (No Misses) In One Game

9 ..... Pat Harder at N.Y. Giants, Oct. 17, 1948

8 ..... Pat Harder vs. Detroit, Nov. 7, 1948

Jim Bakken at Minnesota, Oct. 6, 1983

# **MOST CONSECUTIVE GAMES SCORING TD**

7......James Conner, 2021

John David Crow, 1959-60

6......Anguan Boldin, 2008

5......16 times, most recently by Kyler Murray, 2020

# **MOST CONSECUTIVE GAMES**

79......Jim Bakken (Sept. 14, 1963-Nov. 10, 1968)

65...... Neil Rackers (Dec. 11, 2005-Dec. 14, 2009)

44......Jay Feely (Sept. 12, 2010-Dec. 2, 2012) 41......Greg Davis (Nov. 3, 1991-Sept. 11, 1994)

34...... Neil Rackers (Nov. 16, 2003-Nov. 27, 2005)

Bobby Joe Conrad (Sept. 28, 1958-Nov. 27, 1960)

# INDIVIDUAL RUSHING RECORDS

# TOTAL RUSHING YARDS

7,999...Ottis Anderson, 1979-86 4,649...Stump Mitchell, 1981-89

3,863...Jim Otis, 1973-78

3,608...Johnny Roland, 1966-72

3,506...Charley Trippi, 1947-55

#### Season

1,605...Ottis Anderson, 1979 1,376... Ottis Anderson, 1981

1,352...Ottis Anderson, 1980

1,270...Ottis Anderson, 1983

1,239... David Johnson, 2016

1,222... Edgerrin James, 2007

1,174... Ottis Anderson, 1984

1,159... Edgerrin James, 2006

1,076...Jim Otis, 1975

1,071...John David Crow, 1960

1,070...Garrison Hearst, 1995

1,047...Beanie Wells, 2011

1,042...Adrian Murrell, 1998

1,018...Ronald Moore, 1993 1,006...Stump Mitchell, 1985

Game

228 ..... Beanie Wells at St. Louis, Nov. 27, 2011 (27 att.)

214 .....LeShon Johnson at New Orleans, Sept. 22, 1996 (21 att.) 203 .....John David Crow vs. Pittsburgh, Dec. 18, 1960 (24 att.) 193 .....Ottis Anderson vs. Dallas, Sept. 2, 1979 (21 att.) 187 .....David Johnson at Philadelphia, Dec. 20, 2015 (29 att.)

# RUSHING ATTEMPTS

#### Career

1,859...Ottis Anderson, 1979-86

1,011...Jim Otis, 1973-78

986....Stump Mitchell, 1981-89

962....Johnny Roland, 1966-72 894.... Wayne Morris, 1976-83

# Season

337 ..... Edgerrin James, 2006

331 ..... Ottis Anderson, 1979

328 ..... Ottis Anderson, 1981

324 ..... Edgerrin James, 2007

301 ..... Ottis Anderson, 1980

#### Game

37...... Adrian Peterson at San Francisco, Nov. 5, 2017 (159 yards) 36...... Edgerrin James vs. Chicago, Oct. 16, 2006 (55 yards)

Ronald Moore vs. Philadelphia, Nov. 7, 1993 (160 yards) Johnny Johnson vs. N.Y. Giants, Dec. 12, 1992 (156 yards) Wayne Morris at Washington, Nov. 19, 1978 (123 yards)

35...... Marcel Shipp vs. San Francisco, Oct. 26, 2003 (165 yards) George Grosvenor vs. Green Bay, Dec. 4, 1936

33...... David Johnson vs. Seattle, Oct. 23, 2016 (113 yards) Jim Otis at Chicago, Dec. 14, 1975 (147 yards)

32...... Adrian Murrell at Philadelphia, Dec. 13, 1998 (174 yards) Ronald Moore at Atlanta, Jan. 2, 1994 (96 yards)

### TOUCHDOWNS RUSHING

#### Career

46 ...... Ottis Anderson, 1979-86

37......Wayne Morris, 1976-83

33 ...... David Johnson, 2015-19 John David Crow, 1958-64

32......Stump Mitchell, 1981-89

# Season

16 ...... David Johnson, 2016

15 ......James Conner, 2021 14......John David Crow, 1962

12...... Ernie Nevers, 1929

11...... Kyler Murray, 2020

MacArthur Lane, 1970

10...... Kenyan Drake, 2020 Beanie Wells, 2011

Tim Hightower, 2008 Donny Anderson, 1973 Johnny Roland, 1967

#### Game

6...... Ernie Nevers vs. Chicago, Nov. 28, 1929

4...... Kenyan Drake vs. Cleveland, Dec. 15, 2019 Ronald Moore vs. L.A. Rams, Dec. 5, 1993 Wayne Morris vs. New Orleans, Oct. 23, 1977 Paddy Driscoll vs. Rochester, Oct. 17, 1923 \*NFL record

#### **RUSHING AVERAGE**

# Career (min. 500 att.)

5.1.....Charley Trippi, 1947–55 (687 att., 3,511 yards) 4.7.....Stump Mitchell, 1981–89 (943 att., 4,484 yards) 4.6.....Terry Metcalf, 1973–77 (748 att., 3,438 yards)

4.5 .....John David Crow, 1958-64 (784 att., 3,489 yards) 4.4 ..... Ollie Matson, 1952, '54-58 (761 att., 3,331 yards)

Season (min. 100 att.)

6.2 ......Kyler Murray, 2020 (133 att., 819 yards) 5.9 .....John David Crow, 1960 (183 att., 1,071 yards)

5.5 ..... Andre Ellington, 2013 (118 att., 652 yards)

Stump Mitchell, 1985 (182 att., 1,006 yards) 5.4.....Elmer Angsman, 1949 (125 att., 674 yards)

Charley Trippi, 1948 (128 att., 690 yards)
5.2 ..... Kenyan Drake, 2019 (123 att., 643 yards)
5.1 ..... Chase Edmonds, 2021 (116 att., 592 yards)
5.0 ..... Terry Metcalf, 1977 (149 att., 739 yards)
Ollie Matson, 1954 (101 att., 506 yards) Charley Trippi, 1949 (112 att., 558 yards)

#### Game (Min. 10 attempts)

13.0 ..... Charley Trippi at Washington, Sept. 26, 1949 (10 att., 130 yards)

12.7 ..... Bobby Joe Conrad vs. Washington, Sept. 27, 1959 (11 att., 140 yards)

11.9 ..... Ollie Matson at Washington, Oct. 20, 1957 (13 att., 155 yards)

11.2 ..... Charley Trippi at Chicago, Dec. 16, 1951 (13 att., 145 yards)

10.8..... Stump Mitchell vs. Washington, Dec. 21, 1985 (12 att., 129 yards)

#### **LONGEST RUNS**

83 ......John David Crow vs. Washington, Oct. 4, 1958 (TD)

82 ...... Elmer Angsman vs. Detroit, Oct. 23, 1949 (TD)

80 ...... Kenyan Drake at Seattle, Dec. 22, 2019 (TD) Andre Ellington vs. Atlanta, Oct. 27, 2013 (TD) Tim Hightower at Atlanta, Sept. 19, 2010 (TD) Paddy Driscoll vs. Kansas City, Oct. 18, 1925 (TD)

.Ollie Matson vs. Pittsburgh, Nov. 25, 1956 Ollie Matson vs. Washington, Nov. 21, 1954

# MOST CONSECUTIVE GAMES TDS **RUSHING**

5 ......James Conner, 2021

Kyler Murray, 2020

Ottis Anderson, 1983-84 Donny Anderson, 1972-73

MacArthur Lane, 1970

Elmer Angsman, 1948 4...... Kenyan Drake, 2020

Beanie Wells, 2011

Tim Hightower, 2009

John David Crow, 1964

Ollie Matson, 1957

Pat Harder, 1946-47 and '47 (twice)

### MOST 100-YARD RUSHING GAMES

#### Career 34...... Ottis Anderson, 1979-86

14......Stump Mitchell, 1981-89 9.....Jim Otis, 1973-77

8...... Edgerrin James, 2006-2008

6...... David Johnson, 2015-19

Johnny Johnson, 1990-92 Johnny Roland, 1966-72

Ollie Matson, 1954-57

......0ttis Anderson, 1979

7 ...... Ottis Anderson, 1979

6 ...... Ottis Anderson, 1980 5 ......Jim Otis, 1976



Charley Trippi's 5.1-yard rushing average is the best career average in Cardinals history.



# **INDIVIDUAL PASSING RECORDS**

# TOTAL PASSING YARDS

34,639 .....Jim Hart, 1966-83 22,771 .....Neil Lomax, 1981-89

17,622 .....Jake Plummer, 1997-02

16,782 .....Carson Palmer, 2013-17

15,843 .....Kurt Warner, 2005-09 14,928 .....Charley Johnson, 1961-69

#### Season

4,671 .....Carson Palmer, 2015

4,614 .....Neil Lomax, 1984

4,583 .....Kurt Warner, 2008 4,274 .....Carson Palmer, 2013

4,233 .....Carson Palmer, 2016

#### Game

522.. Boomer Esiason at Washington, Nov. 10, 1996, OT (35 comp., 59 att.) 484.. Kurt Warner vs. San Francisco, Nov. 25, 2007, OT (34 comp., 48 att.) 472.. Kurt Warner at N.Y. Jets, Sept. 28, 2008 (40 comp., 57 att.) 468.. Neil Lomax at Washington, Dec. 16, 1984 (37 comp., 46 att.)

465.. Jake Plummer vs. Dallas, Nov. 15, 1998 (31 comp., 56 att.)

# **PASS ATTEMPTS**

5,069.. Jim Hart, 1966-83

3,153.. Neil Lomax, 1981–89 2,754.. Jake Plummer, 1997–02

2,197.. Carson Palmer, 2013-17

2,105.. Kurt Warner, 2005-09

2,047.. Charley Johnson, 1961-69

#### Season

598 .. Kurt Warner, 2008 (401 comp.)

597 .. Carson Palmer, 2016 (364 comp.) 572 .. Carson Palmer, 2013 (362 comp.)

560 .. Neil Lomax, 1984 (345 comp.)

558 .. Kyler Murray, 2020 (375 comp.)

#### Game

61...Neil Lomax at San Diego, Sept. 20, 1987 (32 comp., 457 yards) 59...Boomer Esiason at Wash., Nov. 10, 1996-OT (35 comp., 522 yards) 58...Kent Graham vs. St. Louis Rams, Sept. 29, 1996, OT (37 comp., 366 yards) 57...Kurt Warner at N.Y. Jets, Sept. 28, 2008 (40 comp., 472 yards) Jake Plummer at Green Bay, Jan. 2, 2000 (35 comp., 396 yards)

#### PASS COMPLETIONS

#### Career

2,590.. Jim Hart, 1966-83

1,817.. Neil Lomax, 1981–89 1,540.. Jake Plummer, 1997–02 1,373.. Carson Palmer, 2013–17

1,371.. Kurt Warner, 2005-09

# Season

401 .. Kurt Warner, 2008 (598 att.)

375 .. Kyler Murray, 2020 (558 att.)

364 .. Carson Palmer, 2016 (597 att.) 362 .. Carson Palmer, 2013 (572 att.) 349 .. Kyler Murray, 2019 (542 att.)

40 .. Kurt Warner at N.Y. Jets, Sept. 28, 2008 (57 att., 472 yards) 37 .. Kent Graham vs. St. Louis, Sept. 29, 1996, OT (58 att., 366 yards) Neil Lomax at Washington, Dec. 16, 1984 (46 att., 468 yards)

35.. Carson Palmer at Carolina, Oct. 30, 2016 (46 att., 363 yards) Kurt Warner at Carolina, Oct. 26, 2008 (49 att., 381 yards) Kurt Warner vs. Atlanta, Dec. 23, 2007, OT (52 att., 369 yards) Jake Plummer at Green Bay, Jan. 2, 2000 (57 att., 396 yards) Boomer Esiason at Wash., Nov. 10, 1996, OT (59 att., 522 yards)



QB Jim Hart is the franchise leader in career passing attempts, completions, yardage and touchdowns.

#### TOUCHDOWN PASSES

# Career

209 .. Jim Hart, 1966-83

136 .. Neil Lomax, 1981-89

108 .. Charley Johnson, 1961-69 105 .. Carson Palmer, 2013-17

100 .. Kurt Warner, 2005-09

#### Season

35 .. Carson Palmer, 2015

30 .. Kurt Warner, 2008

28.. Charley Johnson, 1963

Neil Lomax, 1984 27 .. Kurt Warner, 2007

### Game

6.. Charley Johnson vs. New Orleans, Nov. 2, 1969 Charley Johnson at Cleveland, Sept. 26, 1965

Jim Hardy vs. Baltimore, Oct. 2, 1950 Kurt Warner at Chicago, Nov. 8, 2009 Charley Johnson vs. Dallas, Dec. 9, 1962

4.. Kyler Murray at Cleveland, Oct. 17, 2021 Kyler Murray at Tennessee, Sept. 12, 2021 Carson Palmer vs. Cincinnati, Nov. 22, 2015 Carson Palmer at Cleveland, Nov. 1, 2015 Carson Palmer at Chicago, Sept. 20, 2015 Kurt Warner vs. Seattle, Dec. 28, 2008 Jake Plummer vs. Detroit, Nov. 18, 2001 \*Jake Plummer vs. Washington, Dec. 7, 1997 Kent Graham vs. St. Louis, Sept. 29, 1996 (OT) Dave Krieg vs. Atlanta, Nov. 26, 1995 (OT) Gary Hogeboom at Seattle, Sept. 17, 1989 Neil Lomax vs. Seattle, Nov. 13, 1983 Jim Hart at Dallas, Sept. 28, 1975 Jim Hart vs. N.Y. Giants, Oct. 28, 1973 Jim Hart at Philadelphia, Oct. 22, 1967

Charley Johnson vs. Philadelphia, Dec. 8, 1963 John Roach at L.A. Rams, Sept. 23, 1960 Lamar McHan at Washington, Nov. 9, 1958 Lamar McHan vs. Philadelphia, Nov. 4, 1956

Ray Mallouf at N.Y. Giants, Oct. 17, 1948 Paul Christman at Detroit, Oct. 13, 1946 \*Cardinal rookie record

#### PASSES HAD INTERCEPTED

# Career

247 .. Jim Hart, 1966-83

114..Jake Plummer, 1997-02

110 .. Charley Johnson, 1961-69

90 .. Neil Lomax, 1981-88 77 .. Lamar McHan, 1954-58

# Game

\*8..Jim Hardy vs. Philadelphia, Sept. 24, 1950
\*NFL record

Opponent/Game 5.. Matt Ryan at Atlanta, Nov. 18, 2012 Heath Shuler at Washington, Oct. 16, 1994 Gary Danielson vs. Detroit, Dec. 4, 1978 Norm Snead at Philadelphia, Oct. 2, 1966

# Eddie LeBaron at Dallas, Nov. 5, 1961 LOWEST INTERCEPTION RATE

# Season

1.3 .. Carson Palmer, 2014 (224–3) 2.0 .. Carson Palmer, 2015 (537-11)

Kent Graham, 1997 (250-5)

2.1.. Jim Hart, 1974 (388-8)

2.1.. Kyler Murray, 2021 (481-10)

# COMPLETION PERCENTAGE

69.2..Kyler Murray, 2021 (333-481)

67.2..Kyler Murray, 2020 (375-558) 67.1..Kurt Warner, 2008 (401-598) 66.1..Kurt Warner, 2009 (339–513)

64.5..Kurt Warner, 2005 (242-375)

Game (Min. 20 attempts) 92.3 .. Kurt Warner at Jacksonville, Sept. 20, 2009 (24–26)

84.6 .. Colt McCoy at San Francisco, Nov. 7, 2021 (22-26)

84.4 .. Carson Palmer vs. St. Louis, Dec. 8, 2013 (27-32)

82.4 .. Kyler Murray at Jacksonville, Sept. 26, 2021 (28-34)

81.8 .. Steve Beuerlein at Atlanta, Jan. 2, 1994 (27-33)

# LONGEST PASS PLAYS

98..Jim Hart to Ahmad Rashad vs. L.A. Rams, Dec. 10, 1972 Ogden Compton to Dick Lane at Green Bay, Nov. 13, 1955 (TD)
Doug Russell to Gaynell Tinsley vs. Cleveland Rams, Nov. 27, 1938 (TD)

97 .. Pat Coffee to Gaynell Tinsley vs. Chicago, Dec. 5, 1937 (TD) 93 .. Neil Lomax to Ernie Jones vs. Philadelphia, Dec. 10, 1988 (TD) 91...Carson Palmer to Michael Floyd at Jacksonville, Nov. 17, 2013 (TD) M.C. Reynolds to John David Crow at Cleveland,, Dec. 12, 1958 (TD)

#### MOST CONSECUTIVE PASS COMPLETIONS

- 16.. Carson Palmer 3 at Philadelphia, Oct. 8, 2017; 13 vs. Tampa Oct. 15, 2017 Bay,
- 15.. Carson Palmer vs. Seattle, Oct. 17, 2013 Kurt Warner at Jacksonville, Sept. 20, 2009 Jake Plummer vs. Washington, Nov. 8, 1998
- 14.. Kent Graham vs. St. Louis, Sept. 29, 1996 (OT) Steve Beuerlein at Atlanta, Jan. 2, 1994
- 13 .. Kurt Warner: 4 at San Francisco, Sept. 7, 2008; 9 vs. Miami, Sept. 14, 2008
- Josh McCown at Atlanta, Sept. 26, 2004 12.. Kurt Warner at Baltimore, Sept. 23, 2007
  - Kurt Warner: 2 vs. Washington, Dec. 11, 2005; 10 at Houston, Dec. 18, 2005
  - Neil Lomax at Tampa Bay, Dec. 20, 1987
  - Neil Lomax: 5 vs. N.Y. Giants, Oct. 25, 1987; 7 vs. Philadelphia, Nov. 2, 1987
  - Jim Hart vs. Chicago, Sept. 25, 1977

# MOST CONSECUTIVE GAMES THROWING TOUCHDOWN PASS

- 22 .. Kurt Warner (Game 9 in 2007-Game 14 in 2008)
- 19 .. Neil Lomax (Game 9 in 1983-Game 11 in 1984)

- 18.. Carson Palmer (Games 4-16 in 2013; Game 1, 5-8 in 2014)
- 16.. Charley Johnson (Game 4 in 1964-Game 5 in 1965)
- 14.. Neil Lomax (Games 1-2, 6-15 in 1987; Games 1-2 in 1988)

# FEWEST PASSES HAD INTERCEPTED

#### Season

- 2.. John Skelton, 2010 (126 att.)
- 3 .. Carson Palmer, 2014 (224 att.)
- Kevin Kolb, 2012 (183 att.)
- .. Paul Christman, 1948 (114 att.) Ray Mallouf, 1941 (96 att.)

# **HIGHEST PASSER RATING**

# Season

- 104.6. Carson Palmer, 2015
- 100.6. Kyler Murray, 2021
- 96.9 .. Kurt Warner, 2008
- 95.6 .. Carson Palmer, 2014
- 94.3 .. Kyler Murray, 2020

#### Game

- 158.3... Kurt Warner vs. Miami, Sept. 14, 2008 154.2... Carson Palmer at Detroit, Oct. 11, 2015
- 150.5... Kyler Murray vs. Miami, Nov. 8, 2020
- 150.0... Kurt Warner at Baltimore, Sept. 23, 2007
- 145.3... Neil Lomax vs. Seattle, Nov. 13, 1983

# INDIVIDUAL RECEIVING RECORDS

# **TOTAL RECEPTIONS**

- 1,432 Larry Fitzgerald, 2004-20
- 586 .. Anguan Boldin, 2003-09
- 535 .. Larry Centers, 1990-98
- 522 .. Roy Green, 1979-90
- 493 .. Frank Sanders, 1995-02
- 480 .. Jackie Smith, 1963-77
- 468 .. Pat Tilley, 1976-86
- 418 .. Bobby Joe Conrad, 1958-68
- 377 .. J.T. Smith, 1985-90
- 351 .. Mel Gray, 1971-82

#### Season

- 115 .. DeAndre Hopkins, 2020 (1,407 yards, 6 TD)
- 109 .. Larry Fitzgerald, 2017 (1,156 yards, 6 TD) Larry Fitzgerald, 2015 (1,215 yards, 9 TD)
- 107 .. Larry Fitzgerald, 2016 (1,023 yards, 6 TD)
- 103 .. Larry Fitzgerald, 2005 (1,409 yards, 10 TD)
- 102 .. Anquan Boldin, 2005 (1,402 yards, 7 TD)
- 101 .. Anguan Boldin, 2003 (1,377 yards, 8 TD) Larry Centers, 1995 (962 yards, 2 TD)
- 100 .. Larry Fitzgerald, 2007 (1,409 yards, 10 TD)
- 99 .. Larry Centers, 1996 (766 yards, 7 TD) 98 .. David Boston, 2001 (1,598 yards, 8 TD)

- 16 .. Sonny Randle at N.Y. Giants, Nov. 4, 1962 (256 yards, TD)
- 14.. DeAndre Hopkins at San Francisco, Sept. 13, 2020 (151 yards) Anguan Boldin at Baltimore, Sept. 23, 2007 (181 yards, 2 TD)
- 13.. Larry Fitzgerald vs. Dallas, Sept. 25, 2017 (149 yds, TD) Larry Fitzgerald at Seattle, Oct. 18, 2009 (100 yards, TD) Anquan Boldin at Seattle, Nov. 16, 2008 (186 yards) Anquan Boldin vs. Atlanta, Dec. 23, 2007, OT (162 yards, 2 TD) Larry Fitzgerald at N.Y. Giants, Sept. 11, 2005 (155 yards, TD) Frank Sanders at Green Bay, Jan. 2, 2000 (118 yards, TD) Larry Centers vs. St. Louis, Sept. 29, 1996, OT (83 yards)

# TOUCHDOWNS RECEIVING

# Career

- 121 .. Larry Fitzgerald, 2004-20
- 66 .. Roy Green, 1979-90
- 60 .. Sonny Randle, 1959-66
- 45 .. Mel Gray, 1971-82
- 44 .. Anguan Boldin, 2003-09

# Season

- 15 .. Sonny Randle, 1960
- 14 .. Roy Green, 1983; Mal Kutner, 1948
- 13 .. Larry Fitzgerald, 2009
- 12.. Larry Fitzgerald, 2008; Roy Green, 1984; Sonny Randle, 1963; Bob Shaw, 1950

- \*5 .. Bob Shaw vs. Baltimore, Oct. 2, 1950
- 4.. Roy Green vs. Seattle, Nov. 13, 1983
  - Dave Williams vs. New Orleans, Nov. 2, 1969
  - \*Ties NFL record

# **TOTAL RECEIVING YARDAGE**

#### Career

- 17,492.....Larry Fitzgerald, 2004-20
- 8,496..... Roy Green, 1979-90
- 7.918.....Jackie Smith, 1963-77
- 7,520..... Anguan Boldin, 2003-09
- 7,005..... Pat Tilley, 1976-86

#### Season

- 1,598..... David Boston, 2001
- 1,584..... Rob Moore, 1997
- 1,555..... Roy Green, 1984
- 1,431.....Larry Fitzgerald, 2008
- 1,411.....Larry Fitzgerald, 2011
- 1,409.....Larry Fitzgerald, 2007 Larry Fitzgerald, 2005

# Game

- 256 .... Sonny Randle vs. N.Y. Giants, Nov. 4, 1962 (16 rec., TD)
- 217 .... Anquan Boldin at Detroit, Sept. 7, 2003 (10 rec., 2 TD)
- 212 .... Jackie Smith vs. Pittsburgh, Oct. 13, 1963 (9 rec., 2 TD)
- 198 .... Sonny Randle at Cleveland, Sept. 26, 1965 (7 rec., 3 TD)
- 197 .... John Gilliam vs. Pittsburgh, Oct. 5, 1969 (10 rec., TD)

# MOST CONSECUTIVE **GAMES CATCHING A PASS**

- 256 .... Larry Fitzgerald (Game 8 in 2004-20)
- 121 .... Mel Gray (Game 3 in 1973-Game 4 in 1982)
- 94 .... Bobby Joe Conrad (Game 9 in 1961-Game 4 in 1968)
- 89 .... Larry Centers (Game 7 in 1993-Game 16 in 1998)
- 74 .... Roy Green (Game 2 in 1981-Game 10 in 1986)

# MOST CONSECUTIVE GAMES **CATCHING TOUCHDOWN PASS**

- 6.... Anquan Boldin, 2008
- 5 .... Larry Fitzgerald, 2007
- Ricky Proehl, 1993
- Bobby Joe Conrad, 1963 Sonny Randle, 1960, '61-62, '64-65 (three times)
- Bob Shaw, 1950
- Mal Kutner, 1947

# **MOST CONSECUTIVE 100-YARD GAMES**

- 5 .... Anguan Boldin, 2005
- 4 .... Rob Moore, 1997
  - David Boston, 2001
- 3 .... Numerous times (most recently by Larry Fitzgerald, 2008)

# MOST PASSES CAUGHT BY RUNNING BACK

# Season

- 101 ... Larry Centers, 1995
- 99 ... Larry Centers, 1996
- 80 ... David Johnson, 2016
- 77 ... Larry Centers, 1994 73 ... Michael Pittman, 2000



# **INDIVIDUAL COMBINED YARDAGE RECORDS**

# RUSHING/RECEIVING/RETURNS

17,560 .... Larry Fitzgerald, 2004-20 (68/17,492/0)

11,988.... Stump Mitchell, 1981-89 (4,649/1,955/5,384) 10,860 .... Roy Green, 1979-90 (148/8,496/2,216)

10,494.... Ottis Anderson, 1979-86 (7,999/2,495/0) 9,040 .... Terry Metcalf, 1973-77 (3,438/1,862/3,748)

#### Season

2.462 .... Terry Metcalf, 1975 (816/378/1,268)

2,402 .... Ierry MetCatt, 1975 (816/5/8/1,268) 2,402 ... MarTay Jenkins, 2000 (4/219/2,187) 2,191 ... Kevin Williams, 1997 (-2/273/1,920) 2,118 ... David Johnson, 2016 (1,239/879/0) 2,058 ... Terry MetCalf, 1974 (718/377/963)

324 ....Steve Breaston at NY Jets, Sept. 28, 2008 (0/122/202) 284 ....Ollie Matson vs. Pittsburgh, Dec. 31, 1954 (85/74/125) 280 ....Terry Metcalf vs. Buffalo, Nov. 27, 1975 (7/52/221) 278 ...Ollie Matson vs. Pittsburgh, Oct. 26, 1952 (82/121/75) 276 ....Ollie Matson vs. Washington, Nov. 21, 1954 (163/64/49) Ollie Matson at Pittsburgh, Nov. 28, 1954 (115/161/0)

# **INDIVIDUAL INTERCEPTIONS RECORDS**

#### TOTAL INTERCEPTIONS

#### Career

52 ....Larry Wilson, 1960-72

46 .... Aeneas Williams, 1991-2000

40 ....Roger Wehrli, 1969-82

30 .... Dick "Night Train" Lane, 1954-59

29 ....Pat Fischer, 1961-67

#### Season

12 ....Bob Nussbaumer, 1949

11 ....Lindon Crow. 1956

10 ....Larry Wilson, 1966 Pat Fischer, 1964 Jerry Norton, 1960 Dick "Night Train" Lane, 1954 Ray Ramsey, 1953

4 ....Kwamie Lassiter vs. San Diego, Dec. 27, 1998 Jerry Norton at Pittsburgh, Nov. 26, 1961 Jerry Norton at Washington, Nov. 20, 1960 Bob Nussbaumer at N.Y. Bulldogs, Nov. 13, 1949

3 .... Antrel Rolle at Cincinnati, Nov. 18, 2007 Adrian Wilson vs. Dallas, Oct. 20, 2002 Ronald McKinnon vs. Chicago, Oct. 11, 1998 Ken Greene vs. Buffalo, Nov. 15, 1981 Perry Smith at Detroit, Dec. 3, 1978 Roger Wehrli vs. Dallas, Dec. 7, 1975 Larry Wilson vs. Chicago, Oct. 31, 1966 Larry Wilson vs. Cleveland, Dec. 19, 1965 Bobby Joe Conrad at Pittsburgh, Dec. 13, 1958 Don Paul vs. N.Y. Giants, Nov. 1, 1953 Ray Ramsey vs. Philadelphia, Sept. 30, 1951 Jerry Davis at L.A. Rams, Dec. 4, 1949 Mal Kutner at Green Bay, Nov. 24, 1946

\*Ties NFL record

Hall of Fame safety Larry Wilson holds the franchise career record with 52 INTs.

# INTERCEPTION YARDAGE

#### Career

800 ....Larry Wilson, 1960-72

653 .... Aeneas Williams, 1991-2000

628 .... Dick "Night Train" Lane, 1954-59

529 .... Pat Fischer, 1961-67

508 .... Adrian Wilson, 2001-12

#### Season

237 .... Ray Ramsey, 1953

231 .... Antrel Rolle, 2007

206 .... Dick Lane, 1956

127 .... Antrel Rolle at Cincinnati, Nov. 18, 2007 (3 INT, 2 TD)

115 .... Larry Wilson vs. Cleveland, Dec. 19, 1965 (3 INT, TD)

110 .... Jerry Norton at Pittsburgh, Nov. 26, 1961 (4 INT, 2 TD)

106 .... Ken Greene vs. Buffalo, Nov. 15, 1981 (3 INT)

#### LONGEST INTERCEPTION RETURN

102 .... Greg Toler vs. Detroit, Dec. 16, 2012 (TD)

99 .... Dominique Rodgers-Cromartie vs. St. Louis, Dec. 7, 2008 (TD) Adrian Wilson at Atlanta, Oct. 1, 2006 (TD)

96 .... Larry Wilson vs. Cleveland, Dec. 19, 1965 (TD)

92 .... Leo Sanford at Pittsburgh, Sept. 26, 1955 (TD)

91 .... Larry Wilson at Philadelphia, Oct. 2, 1966 (TD)

# MOST CONSECUTIVE GAMES WITH INT.

7 ....Larry Wilson, 1966

6 .... Dick Lane, 1954-55

5 .... Pat Fischer, 1963

# INTERCEPTION RETURNS FOR TOUCHDOWN

### Career

6 ....Aeneas Williams, 1991-2000

5 ....Larry Wilson, 1960-72

4 .... Karlos Dansby, 2004-09, 2013, 2017 Dominique Rodgers-Cromartie, 2008-10 Antrel Rolle, 2005-09

3 .... Justin Bethel, 2012-17

Rashad Johnson, 2009-15

Robert Massey, 1991-93

Pat Fischer, 1961-67

Bill Blackburn, 1946-50

3 .... Antrel Rolle, 2007 Robert Massey, 1992

2 ....Rashad Johnson, 2014

Karlos Dansby, 2013

Dominique Rodgers-Cromartie, 2010

Rod Hood, 2007

Karlos Dansby, 2005

Aeneas Williams, 1997

Aeneas Williams, 1995 Larry Wilson, 1966

Pat Fischer, 1964

Jerry Norton, 1961

Billy Stacy, 1961

Billy Blackburn, 1948

# Game

\*2 ....Antrel Rolle at Cincinati, Nov. 18, 2007 Robert Massey vs. Washington, Oct. 4, 1992 Billy Stacy at Dallas, Nov. 5, 1961

Jerry Norton at Pittsburgh, Nov. 26, 1961 Billy Blackburn vs. Boston, Oct. 24, 1948

\* \*Ties NFL record

# **QUARTERBACK SACKS**

# QUARTERBACK SACKS

#### Career

71.5 ... Chandler Jones, LB/DE, 2016-21 66.5 ...Freddie Joe Nunn, DE, 1985-93 56.5 ...Calais Campbell, DE/DT, 2008-16 53.5 ...Simeon Rice, DE, 1996-00

50.5 ... Curtis Greer, DE, 1980-88

47.5 ... Ken Harvey, LB, 1988-93 45.5 ... Eric Swann, DT, 1991-99

40.5 ... Darnell Dockett, DT, 2004-14

40.0 ...Bertrand Berry, DE, 2004-09 37.5 ...Al Baker, DE, 1983-86

19.0 ... Chandler Jones, LB, 2019

17.0 ... Chandler Jones, LB, 2017\*

16.5 ... Simeon Rice, DE, 1999 16.0 ... Curtis Greer, DE, 1983

14.5 ... Bertrand Berry, DE, 2004

14.0 ... Curtis Greer, DE, 1984

Freddie Joe Nunn, DE, 1988

13.0 ... Chandler Jones, DE, 2018 Al Baker, DE, 1983

12.5 ... Haason Reddick, LB, 2020 Markus Golden, LB, 2016 Simeon Rice, DE, 1996

12.0 ... David Galloway, DT, 1983

#### Led NFL Game

5.0 .... Chandler Jones at Tennessee, Sept. 12, 2021

Haason Reddick at N.Y. Giants, Dec. 13, 2020 4.5 .... Curtis Greer vs. Philadelphia, Dec. 18, 1983 4.0 .... Chandler Jones at Seattle, Dec. 22, 2019

Chandler Jones at N.Y. Giants, Oct. 20, 2019
Bertrand Berry vs. N.Y. Giants, Nov. 14, 2004
3.0 ... Markus Golden at San Francisco, Nov. 7, 2021
Dwight Freeney vs. Green Bay, Dec. 27, 2015

Calais Campbell at Seattle, Nov. 23, 2014 John Abraham vs. St. Louis, Dec. 8, 2013 John Abraham vs. Houston, Nov. 10, 2013 Darnell Dockett at New Orleans, Sept. 22, 2013

Darnell Dockett at Tennessee, Nov. 29, 2009 Bertrand Berry at Oakland, Oct. 22, 2006 Adrian Wilson at St. Louis, Nov. 20, 2005 Simeon Rice at Philadelphia, Nov. 19, 2000 Ken Harvey at Washington, Sept. 12, 1993 Ken Harvey at Dallas, Nov. 3, 1991 Ken Harvey at Atlanta, Dec. 9, 1990 Freddie Joe Nunn at Dallas, Oct. 30, 1988 Curtis Greer vs. Dallas, Sept. 13, 1987 Al Baker vs. Philadelphia, Dec. 18, 1983 E.J. Junior at N.Y. Giants, Dec. 4, 1983 David Galloway vs. Seattle, Nov. 13, 1983 Curtis Greer vs. Dallas, Sept. 11, 1983

# CONSECUTIVE GAMES WITH SACK

7 .... Curtis Greer (Games 13-16, 1984–Games 1-3, 1985)

5 .... Chandler Jones (Games 15-16, 2016-Games 1-3, 2017; 5-9, 2017; 3-7, 2018) Markus Golden (Games 1-5, 2016) Chike Okeafor (Games 12-16, 2006)

Curtis Greer (Games 6-10, 1984) Al Baker (Games 12-16, 1984)

# **MULTIPLE-PLAYER.** MULTIPLE-SACK GAMES

9.5 .... Curtis Greer (4.5), Al Baker (3) and David Galloway (2) vs. Philadelphia, Dec. 18, 1983

8.5 .... Al Baker (2.5), Leonard Smith (2), Anthony Bell (2) and Freddie Joe Nunn (2) at Philadelphia, Dec. 7, 1986 7.0 .... Haason Reddick (5), Dennis Gardeck (2) at N.Y. Giants, Dec.

13, 2020

6.5 .... E.J. Junior (2.5), Al Baker (2) and Curtis Greer (2) at New England, Dec. 2, 1984

6.0 .... Calais Campbell (2), Karlos Dansby (2) and Daryl Washington (2) vs. Carolina, Oct. 6, 2013 Bertrand Berry (4) and Karlos Dansby (2) vs. N.Y. Giants, Nov. 14, 2004

5.5 .... Markus Golden (2.5), Calais Campbell (1.5) and Chandler Jones (1.5) at Los Angeles, Jan. 1, 2017 Dwight Freeney (3.0) and Calais Campbell (2.5) vs. Green Bay, Dec. 27, 2015

# INDIVIDUAL PUNTING RECORDS

# **TOTAL PUNTS**

#### Career

714 ....Scott Player, 1998–2006

360 ....Carl Birdsong, 1981–85 352 ....Andy Lee, 2017-

346 ....Rich Caramillio, 1989–93 337 ....Jeff Feagles, 1994–97

#### Season

112 .... Dave Zastudil, 2012 (46.5 avg.)

99 ....Larry Swider, 1980 (41.5 avg.) 98 ....Scott Player, 2004 (43.1 avg.) Jeff Feagles, 1994 (40.6 avg.)

94 ....Andy Lee, 2018 (48.6 avg.) Ben Graham, 2010 (43.4 avg.) Scott Player, 1999 (42.0 avg.)

# Game

12 ....Beryl Clark vs. Detroit, Oct. 15, 1940 11 ....Dave Zastudil at Denver, Oct. 5, 2014 Larry Swider vs. Washington, Dec. 21, 1980

Gary Keithley at Washington, Oct. 21, 1973 King Hill vs. Minnesota, Oct. 19, 1969 10 .... Dave Zastudil at NY Jets, Dec. 2, 2012

Scott Player vs. Tennessee, Oct. 23, 2005 Scott Player at Buffalo, Oct. 31, 2004 Scott Player at N.Y. Jets, Nov. 7, 1999 Carl Birdsong at N.Y. Giants, Dec. 4, 1983 Carl Birdsong vs. Washington, Jan. 2, 1983 Jerry Norton vs. N.Y. Giants, Oct. 8, 1961 Charley Trippi at Philadelphia, Dec. 4, 1955 Charley Trippi vs. Philadelphia, Oct. 3, 1954 Frank Polsfoot vs. N.Y. Giants, Nov. 5, 1951

Jim Hardy at Chicago, Oct. 8, 1950

**TOTAL YARDS** 

#### Career

30,752 .. Scott Player, 1998-2006

16,741 .. Andy Lee, 2017-

15,114 ..Rich Camarillo, 1989–93 14,916 ..Carl Birdsong, 1981–85 14,503 ..Jeff Feagles, 1994–97

# Season

5,209 .. Dave Zastudil, 2012

4,568 ..Andy Lee, 2018 4,230 ..Scott Player, 2004

4,159 .. Andy Lee, 2017 4,111 ..Larry Swider, 1980

# **AVERAGE YARDS PER PUNT**

47.6 ...Andy Lee, 2017- (352-16,741) 45.8 ...Dave Zastudil, 2011-14 (288-13,191) 44.9 ...Jerry Norton, 1959-61 (183-8,219) 44.8 ...Ben Graham, 2008-11 (205-9,176)

43.7 ... Rich Camarillo, 1989-93 (346-15,114)

#### Season

49.0 ...Andy Lee, 2021 (51-2,501) 48.6 ...Andy Lee, 2018 (94-4,568) 47.8 ...Andy Lee, 2019 (61-2,913) 47.3 ...Andy Lee, 2017 (88-4,159)

47.0 ...Ben Graham, 2009 (86-4,045)

46.5 ... Dave Zastudil, 2012 (112-5,209)

\* Led NFL

Game (Min. 4 punts) 55.3 ...Andy Lee vs. Minnesota, Sept. 19, 2021 (4-221)

54.7 ...Ben Graham vs. San Francisco, Sept. 13, 2009 (6-328)

54.5 ... Drew Butler vs. San Diego, Sept. 8, 2014 (4-218)

54.0 ...Scott Player vs. Seattle, Sept. 14, 2003 (4-206) 53.4 ...Andy Lee at Baltimore, Sept. 15, 2019 (5-267)

# MOST DOWNED PUNTS INSIDE THE 20

Career ("Punts Inside the 20" have been compiled since 1976) 179 ....Scott Player, 1998-06

115 ....Andy Lee, 2017-

106 .... Dave Zastudil, 2011-14

102 .... Rich Camarillo, 1989-93

100 ....Jeff Feagles, 1994-97

# Season

46 .... Dave Zastudil, 2012\*

42 .... Ben Graham, 2009

35 .... Dave Zastudil, 2013

34 .... Drew Butler, 2014 33 ....Jeff Feagles, 1994 \*Led NFL

# LONGEST PUNT

#### Cardinals

84 .... Doug Russell vs. Chicago, Sept. 11, 1938

81 .... Mike Wood at N.Y. Giants, Dec. 10, 1978

78 .... Ernie Nevers vs. Green Bay, Nov. 13, 1930 Jerry Norton at Dallas, Nov. 5, 1961



# **INDIVIDUAL PUNT RETURN RECORDS**

# TOTAL PUNT RETURNS

#### Career

195 .... Patrick Peterson, 2011-20

193 .... Vai Sikahema, 1986-90

156 ....Stump Mitchell, 1981-89

113 .... Steve Breaston, 2007-10 80 ....Terry Metcalf, 1973-77

# Season

51 .... Patrick Peterson, 2012

44 .... Patrick Peterson, 2011 Vai Sikahema, 1987

43 ....Eric Metcalf, 1998 Vai Sikahema, 1986

# **PUNT RETURN YARDAGE**

#### Career

2,152 ... Vai Sikahema, 1986-90

1,816 ... Patrick Peterson, 2011–20 1,377 ... Stump Mitchell, 1981–89

921 ... Terry Metcalf, 1973-77

885 ... Steve Breaston, 2007-10

#### Season

699 ... Patrick Peterson, 2011#

550 ... Vai Sikahema, 1987

522 ... Vai Sikahema, 1986

462 ... Kevin Williams, 1997

461 ... Arnold Jackson, 2001



Two-time Pro Bowler Vai Sikahema (1986-90) is the franchise's all-time leader in career punt return yardage.

#### Game

145 ....Vai Sikahema vs. Tampa Bay, Dec. 21, 1986

143 .... Chuck Latourette at New Orleans, Sept. 29, 1968

142 ....Johnny Roland at Philadelphia, Oct. 2, 1966

127 ....Patrick Peterson vs. St. Louis, Nov. 6, 2011

112 .... Patrick Peterson at Baltimore, Oct. 30, 2011

# LONGEST PUNT RETURN

99t ..... Patrick Peterson vs. St. Louis, Nov. 6, 2011

95t ..... Frank Bernardi at Washington, Oct. 14, 1956

89t ..... Patrick Peterson vs. Carolina, Sept. 11, 2011 88t ..... Phil Sarboe vs. N.Y. Giants, Oct. 17, 1935

86t ..... Chuck Latourette at New Orleans, Sept. 29, 1968

Johnny Roland at Philadelphia, Oct. 2, 1966

# **AVERAGE YARDS**

#### Career

13.7 ... Charley Trippi, 1947-55 (63-864)

12.0 ... Willard Harrell, 1978-84 (71-854)

11.5 ... Terry Metcalf, 1973-77 (80-921)

11.2 ... Vai Sikahema, 1986-90 (193-2,152)

9.3 ... Patrick Peterson, 2011-20 (195-1,816)

#### Season (15 or more returns)

20.93... John "Red" Cochran, 1949 (15-314)

20.88... Jerry Davis, 1948 (16-334)

15.89... Patrick Peterson, 2011 (44-699)

13.15... Johnny Bailey, 1992 (20-263)

13.08... Terry Metcalf, 1974 (26-340)

#### Game

49.0 ... Patrick Peterson vs. Carolina, Sept. 11, 2011 (2-98)

47.7 ... Chuck Latourette at New Orleans, Sept. 29, 1968 (3-143)

47.3 ... Johnny Roland at Philadelphia, Oct. 2, 1966 (3-142)

38.0 ... Ted Ginn, Jr. at N.Y. Giants, Sept. 14, 2014 (2-76) 36.3 ... Vai Sikahema vs. Tampa Bay, Dec. 21, 1986 (4-145)

# **MOST TOUCHDOWNS**

4 ..... Patrick Peterson, 2011\*

3 .....Ollie Matson, 1954, '55 (2) Vai Sikahema, 1986 (2), '87

2 ..... Phil Sarboe, 1935 Jerry Davis, 1948

Charley Trippi, 1948

John "Red" Cochran, 1949

Billy Stacy, 1959

Bobby Joe Conrad, 1959, '61

Johnny Roland, 1966, '70

\* Ties NFL single-season record

# INDIVIDUAL KICKOFF RETURN RECORDS

# TOTAL KICKOFF RETURNS

# Career

177 ....Stump Mitchell, 1981-89

164 .... Vai Sikahema, 1986-90

163 .... LaRod Stephens-Howling, 2009-12

151 .... MarTay Jenkins, 2000-02

114 ....J.J. Arrington, 2005-08

# Season

82 .... MarTay Jenkins, 2000

73 ....Josh Scobey, 2003

67 ....J.J. Arrington, 2006

63 ....Reggie Swinton, 2005 62 .... Steve Breaston, 2007

#### Game

9 ....Steve Breaston at New England, Dec. 21, 2008 Josh Scobey at Cleveland, Nov. 16, 2003

8 ....J.J. Arrington at Philadelphia, Nov. 27, 2008 J.J. Arrington vs. N.Y. Giants, Nov. 23, 2008

J.J. Arrington at Atlanta, Oct. 1, 2006 MarTay Jenkins at Jacksonville, Dec. 10, 2000

# KICKOFF RETURN YARDAGE

4,067....LaRod Stephens-Howling, 2009-12

4,007....Stump Mitchell, 1981-89

3,865 .... MarTay Jenkins, 2000-02 3,501.... Vai Sikahema, 1986-90

2,804.... Terry Metcalf, 1973-77

\*2,186 .. MarTay Jenkins, 2000

1,684...Josh Scobey, 2003

1,548...LaRod Stephens-Howling, 2010

1,520...J.J. Arrington, 2006

1,458... Kevin Williams, 1997

# Game

252 .... Josh Scobey at St. Louis, Sept. 28, 2003

232 ....J.J. Arrington vs. N.Y. Giants, Nov. 23, 2008

220 ....J.J. Arrington at Minnesota, Nov. 26, 2006

207 .... Kevin Williams vs. Atlanta, Dec. 21, 1997

203 .... George Hoey vs. Philadelphia, Nov. 21, 1971

\*NFL record

# LONGEST KICKOFF RETURN

108t.....David Johnson at Chicago, Sept. 20, 2015

106t.....Roy Green at Dallas, Oct. 21, 1979

105t.....Frank Seno at N.Y. Giants, Oct. 20, 1946

Ollie Matson at Washington, Oct. 14, 1956 103t.....George Hoey vs. Philadelphia, Nov. 21, 1971

102t....LaRod Stephens-Howling vs. Oakland, Sept. 26, 2010

Doug Russell vs. Cincinnati, Sept. 23, 1934

101t.....Ollie Matson vs. Pittsburgh, Nov. 23, 1958

100t.....Josh Scobey at St. Louis, Sept. 28, 2003 John Gilliam at Green Bay, Dec. 21, 1969

Ollie Matson vs. Chicago, Oct. 5, 1952

#### AVERAGE YARDS

#### Career

28.5 ...Ollie Matson, 1952, '54–58 26.2 ...Terry Metcalf, 1973–77

25.6 ... MarTay Jenkins, 2000-02

25.0 ... LaRod Stephens-Howling, 2009-12

23.6 ...J.J. Arrington, 2005–08 Season (15 or more attempts)

35.5 ... Ollie Matson, 1958 (14–497) 31.2 ... Terry Metcalf, 1974 (20–623)

Ollie Matson, 1952 (20–623)

29.2 ...Jerry Davis, 1948 (15-437)

28.3 ... Don Paul, 1951 (15-424)

Game (Min. 3 attempts)

48.3 ... John Gilliam at Green Bay, Dec. 21, 1969 (3-145)

47.0 ... Terry Metcalf at Houston, Oct. 20, 1974 (3-141)

46.3 ... Les Goble vs. N.Y. Giants, Sept. 26, 1954 (4-185)

43.3 ... MarTay Jenkins at Minnesota, Nov. 12, 2000 (4-173) 43.0 ... Chuck Latourette at Philadelphia, Nov. 3, 1968 (3-129)

# **MOST TOUCHDOWNS**

#### Career

6 ....Ollie Matson, 1952 (2), '54, '56, '58 (2)

3 ....LaRod Stephens-Howling, 2009–12

2 ....J.J. Arrington, 2005-08 MarTay Jenkins, 2000, '02 Les Goble, 1954

Terry Metcalf, 1974-75

2 ....LaRod Stephens-Howling, 2010 Ollie Matson, 1952, '58 Les Goble, 1954

# COMBINED KICK RETURN YARDAGE

#### Season

2,187 ... MarTay Jenkins, 2000 (2,186 kickoff-1 punt) 1,920 ... Kevin Williams, 1997 (1,458 kickoff-462 punt) 1,788 ... Reggie Swinton, 2005 (1,456 kickoff-332 punt 1,786 ... Steve Breaston, 2007 (1,391 kickoff-395 punt)

1,737 ... Stump Mitchell, 1981 (1,292 kickoff-445 punt)



Hall of Fame RB Ollie Matson holds the franchise record for career kickoff return TDs (6).

# **INDIVIDUAL FUMBLE RECORDS**

# **TOTAL FUMBLES**

#### Season

16 .... Dave Krieg, 1995

15 .... Terry Metcalf, 1976 Sam Etcheverry, 1961 Paul Christman, 1946

#### Game

6 .... Sam Etcheverry at N.Y. Giants, Sept. 17, 1961

5 .... Paul Christman at Green Bay, Oct. 10, 1946

# **OPPONENT FUMBLES RECOVERED**

# Career

19 .... Mark Arneson, 1972-80

Roger Wehrli, 1969-82

16 .... Bill Koman, 1959-67 14 .... Chuck Walker, 1964-72

12 .... Darnell Dockett, 2004-14

Aeneas Williams, 1991-2000

Larry Wilson, 1960-72

Larry Stallings, 1963-75

Dale Meinert, 1958-67

Leo Sugar, 1954-60

#### Season

5 .... Michael Bankston, 1993 Chuck Walker, 1969 Tom Wham, 1950

#### Game

3 .... Corwin Clatt at Detroit, Nov. 6, 1949

2 .... Many times, most recently by Jerraud Powers vs. Green Bay, Dec. 27, 2015

# OWN FUMBLES RECOVERED

#### Season

....Kyler Murray, 2021 13

8 .... Paul Christman, 1945 7 .... Dave Krieg, 1995

Terry Metcalf, 1974 John Roach, 1960

#### Game

4 ....Sam Etcheverry at N.Y. Giants, Sept. 17, 1961

# MOST FUMBLES RETURNED FOR TOUCHDOWN

# Career

3 ....Leo Sugar, 1954, '57 (2) 2 ....Kerry Rhodes, 2010 (2)

Darnell Dockett, 2008, '10

Adrian Wilson, 2004, '06

Aeneas Williams, 1993, '00 Rod Saddler, 1989, '91

Larry Stallings, 1965, '69

Larry Wilson, 1963, '69

Don Brumm, 1965, '68

\*2 ....Kerry Rhodes, 2010

Leo Sugar, 1957

\*Ties NFL record

# LONGEST FUMBLE RETURN

\*104...Aeneas Williams vs. Washington, Nov. 5, 2000 (TD) 99 ....Adrian Wilson at Minnesota, Nov. 26, 2006 (TD)

93 ....James Sanders vs. Philadelphia, Sept. 23, 2012 (TD) 88 ....Larry Wilson at Green Bay, Dec. 21, 1969 (TD)

85 .... Eric Hill at L.A. Rams, Sept. 1, 1991 (TD)

\*Equals NFL record

# **INDIVIDUAL LONGEVITY RECORDS**

# **SERVICE**

# Most Seasons

18 ....Jim Hart, 1966-83

17 ....Larry Fitzgerald, 2004-20 Jim Bakken, 1962-78 16 ....Jackie Smith, 1963-77 14 ....Roger Wehrli, 1969-82

Larry Stallings, 1963-76 Ernie McMillan, 1961-74

13 ....Larry Wilson, 1960-72

Luis Sharpe, 1982-94 12 ....Adrian Wilson, 2001-12

Roy Green, 1979–90 Ken Gray, 1958–69

# Dan Dierdorf, 1971–78, '80–83 Mel Gray, 1971–82 Most Consecutive Games Played

234 ....Jim Bakken, 1962–78 162 ....Ernie McMillan, 1961–73 160 .... Aeneas Williams, 1991–2000

148 .... Bobby Joe Conrad, 1958-68 134 .... Tom Brahaney, 1973-80

# Most Games Played

263 ....Larry Fitzgerald, 2004-20 234 ....Jim Bakken, 1962-78

199 ....Jim Hart, 1966-83

198 ....Jackie Smith, 1963–77 193 ....Roger Wehrli, 1969–82

189 ....Luis Sharpe, 1982-94 181 .... Adrian Wilson, 2001-12

Larry Stallings, 1963-76

178 .... Ernie McMillan, 1961-74

169 ....Roy Green, 1979–90 Larry Wilson, 1960–72 160 ....Aeneas Williams, 1991–2000 Dan Dierdorf, 1971-83

# Most Seasons, Head Coach

6 ....Ken Whisenhunt, 2007-12

Jim Hanifan, 1980-85 Jim Conzelman, 1940-42, '46-48

Bruce Arians, 2013-17 Don Coryell, 1973-77 Charley Winner, 1966-70



# **BIGGEST COMEBACK WINS — FRANCHISE HISTORY**

# **25 POINTS**

11/8/87 vs. Tampa Bay Final Score 31-28

Down 28-3 entering the 4th Quarter; cut lead to 28-10 early in the 4th Quarter

QTR	TEAM	BOX SCORE	TAM	STL
1st	TAM	Mark Carrier 5-yard pass from Steve DeBerg (Donald Igwebuike kick)	7	0
2nd	TAM	Gerald Carter 3-yard pass from Steve DeBerg (Donald Igwebuike kick)	14	0
	STL	Jim Gallery 31-yard field goal	14	3
3rd	TAM	Jeff Smith 34-yard pass from Steve DeBerg (Donald Igwebuike kick)	21	3
	TAM	Jeff Smith 3-yard rush (Donald Igwebuike kick)	28	3
4th		Robert Awalt 4-yard pass from Neil Lomax (Jim Gallery kick)		
		Niko Noga 24-yard fumble return (Jim Gallery kick)		
		J.T. Smith 11-yard pass from Neil Lomax (Jim Gallery kick)		
	STI	J.T. Smith 17-yard pass from Neil Lomax (Jim Gallery kick)	28	31

# 23 POINTS

11/6/88 vs. San Francisco

Final Score 24-23

Down 23-0 in the 3rd Quarter; cut lead to 23-7 by the end of the 3rd Quarter and 23-10 early in the 4th Quarter

TEAM	BOX SCORE	SF	PHO_
SF	Mike Cofer 42-yard field goal	3	0
SF	Roger Craig 3-yard rush (Mike Cofer kick)	10	0
SF	Mike Cofer 27-yard field goal	13	0
SF	Mike Cofer 30-yard field goal	16	0
SF	Brent Jones 3-yard pass from Steve Young (Mike Cofer kick)	23	0
PH0	Roy Green 35-yard pass from Neil Lomax (Al Del Greco kick)	23	7
PH0	Al Del Greco 24-yard field goal	23	10
PH0	Ernie Jones 5-yard pass from Neil Lomax (Al Del Greco kick)	23	17
PH0	Roy Green 9-yard pass from Neil Lomax (Al Del Greco kick)	23	24
	SF	SF	TEAMBOX SCORESF.SF

# 21 POINTS

9/12/99 at Philadelphia

Final Score 25-24

Down 21-0 after 1st Quarter; Philly took 24-6 lead into 3rd Quarter; cut lead to 24-12 in 3rd Quarter

QTR	TEAM	BOX SCORE	ARI	PHI
1st	PHI	Duce Staley 24-yard rush (Norm Johnson kick)	0	7
	PHI	Duce Staley 3-yard pass from Doug Pederson (Norm Johnson kick)	0	14
	PHI	Luther Broughton 15-yard pass from Doug Pederson (Norm Johnson kick)	0	21
2nd	ARI	Chris Jacke 31-yard field goal	3	21
	ARI	Chris Jacke 25-yard field goal	6	21
	PHI	Norm Johnson 25-yard field goal	6	24
3rd	ARI	Mario Bates 1-yard rush (pass failed)	12	24
		Chris Jacke 32-yard field goal		
	ARI	Rob Moore 20-yard pass from Jake Plummer (Chris Jacke kick)	22	24
	ARI	Chris Jacke 31-yard field goal	25	24

# 21 POINTS

12/4/49 at L.A. Rams

Final Score 31-27

Down 24-3 in the 3rd Quarter; cut lead to 24-10 in 3rd Quarter and 24-17 early in the 4th Quarter

QTR	TEAM	BOX SCORE	CRD	RAM
1st	RAM	Bob Shaw 71-yard pass from Bob Waterfield (Bob Waterfield kick)	0	7
	RAM	Bob Waterfield 43-yard field goal	0	10
	CRD	Pat Harder 13-yard field goal	3	10
2nd	RAM	Bob Waterfield 1-yard rush (Bob Waterfield kick)	3	17
		Vitamin Smith 51-yard punt return (Bob Waterfield kick)		
	CRD	Charlie Trippi 6-yard rush (Pat Harder kick)	10	24
4th	CRD	Bill Blackburn 12-yard interception return (Pat Harder kick)	17	24
	RAM	Bob Waterfield 16-yard field goal	17	27
	CRD	Babe Dimancheff 50-yard pass from Paul Christman (Pat Harder kick)	24	27
	CRD	Billy Dewell 24-yard pass from Paul Christman (Pat Harder kick)	31	27

#### 18 POINTS

10/4/92 vs. Washington Final Score 27-24 Down 24-6 in the 4th Quarter

QTR	TEAM	BOX SCORE	WAS	PHO
1st	WAS	Ricky Sanders 19-yard pass from Mark Rypien (Chip Lohmiller kick)	7	0
	WAS	Earnest Byner 9-yard rush (Chip Lohmiller kick)	14	0
2nd	WAS	Chip Lohmiller 33-yard field goal	17	0
3rd	PH0	Ivory Lee Brown 1-yard rush (kick failed)	17	6
		Earnest Byner 3-yard rush (Chip Lohmiller kick)		
4th		Robert Massey 31-yard interception return (Greg Davis kick)		
		Robert Massey 41-yard interception return (Greg Davis kick)		
		Larry Centers 9-yard pass from Chris Chandler (Greg Davis kick)		

# 17 POINTS

12/11/83 at L.A. Raiders

Final Score 34-24

Down 17-0 in the 2nd Quarter; Raiders had 24-7 lead in 2nd Quarter but Cardinals cut lead to 24-20 at halftime

QTR	TEAM	BOX SCORE	STL	RAI
1st	RAI	Kenny King 34-yard pass from Jim Plunkett (Chris Bahr kick)	0	7
	RAI	Chris Bahr 22-yard field goal	0	10
		Cliff Branch 5-yard pass from Jim Plunkett (Chris Bahr kick)		
2nd	STL	Ottis Anderson 1-yard rush (Neil O'Donoghue kick)	7	17
	RAI	Marcus Allen 20-yard pass from Jim Plunkett (Chris Bahr kick)	7	24
	STL	Doug Marsh 1-yard pass from Neil Lomax (kick failed)	13	24
		Elois Grooms 40-yard fumble return (Neil O'Donoghue kick)		
3rd		Wayne Morris 3-yard rush (Neil O'Donoghue kick)		
		Pat Tilley 15-yard pass from Neil Lomax (Neil O'Donoghue kick)		

# **17 POINTS**

9/29/68 at New Orleans

Final Score 21-20

Down 17-0 heading into the 4th Quarter

QTR	TEAM	BOX SCORE	STL	NOR
1st	NOR	Charlie Durkee 21-yard field goal	0	3
2nd	NOR	Danny Abramowicz 29-yard pass from Billy Kilmer (Charlie Durkee kick)	0	10
3rd	NOR	Danny Abramowicz 10-yard pass from Billy Kilmer (Charlie Durkee kick)	0	17
4th	STL	Chuck Latourette 86-yard punt return (Jim Bakken kick)	7	17
	STL	Dave L. Williams 9-yard pass from Charley Johnson (Jim Bakken kick)	14	17
	NOR	Charlie Durkee 36-yard field goal	14	20
	STL	Willis Crenshaw 1-vard rush (Jim Bakken kick)	21	20

# **17 POINTS**

10/13/63 vs. Pittsburgh

Final Score 24-23

Down 20-3 in the 3rd Quarter; cut lead to 23-10 by end of the 3rd Quarter and 23-17 early in the 4th quarter

QTR	TEAM	BOX SCORE	PIT	STL
1st	STL	Jim Bakken 44-yard field goal	0	3
	PIT	Lou Michaels 45-yard field goal	3	3
2nd	PIT	Red Mack 83-yard pass from Ed Brown (Lou Michaels kick)	10	3
	PIT	Lou Michaels 47-yard field goal	13	3
	PIT	Ed Brown 1-yard rush (Lou Michaels kick)	20	3
3rd	STL	Jackie Smith 10-yard pass from John David Crow (Jim Bakken kick)	20	10
		Lou Michaels 46-yard field goal		
4th		Jackie Smith 55-yard pass from Charley Johnson (Jim Bakken kick)		
		Bobby Joe Conrad 28-yard pass from Charley Johnson (Jim Bakken kick)		



# 17 POINTS

10/1/61 at Philadelphia Final Score 30-27 Down 17-0 in the 2nd Quarter

1stPHIBilly Ray Barnes 3-yard pass from Sonny Jurgensen (Bobby Walston kick)0	<u>PHI</u>
2ndPHIBobby Walston 19-yard field goal	7
STLPrentice Gautt 12-yard pass from Sam Etcheverry (Gerry Perry kick)	14
STLSonny Randle 35-yard pass from Sam Etcheverry (Gerry Perry kick)1414	17
	17
	17
PHIBobby Walston 16-yard field goal14	20
3rdPHIBilly Ray Barnes 2-yard pass from Sonny Jurgensen (Bobby Walston kick)14	27
STLTaz Anderson 1-yard rush (kick failed)	27
4thSTLPrentice Gautt 54-yard rush (Gerry Perry kick)	27
STLGerry Perry 27-yard field goal	

# **16 POINTS**

11/20/77 vs. Philadelphia Final Score 21-16

Down 16-0 in the 3rd Quarter

QTR	TEAM	BOX SCORE	PHI	STL
2nd	PHI	Harold Carmichael 13-yard pass from Ron Jaworski (kick failed)	6	0
	PHI	Ove Johansson 32-yard field goal	9	0
3rd	PHI	Charlie A. Smith 15-yard pass from Ron Jaworski (Ove Johansson kick)	16	0
	STL	Jim Otis 25-yard rush (Jim Bakken kick)	16	7
		Mel Gray 69-yard pass from Jim Hart (Jim Bakken kick)		
4th		Jim Otis 1-vard rush (Jim Bakken kick)		

# **16 POINTS**

11/9/75 at Philadelphia Finals Score 24-23

Down 23-7 in the 3rd Quarter

QTR	TEAM	BOX SCORE	STL	PHI
1st	PHI	Charle Young 13-yard pass from Roman Gabriel (Horst Muhlmann kick)	0	7
	PHI	Horst Muhlmann 37-yard field goal	0	10
		Jim Otis 3-yard pass from Jim Hart (Jim Bakken kick)		
2nd	PHI	Po James 47-yard pass from Roman Gabriel (Horst Muhlmann kick)	7	17
	PHI	Horst Muhlmann 27-yard field goal	7	20
3rd	PHI	Horst Muhlmann 25-yard field goal	7	23
	STL	Terry Metcalf 1-yard rush (Jim Bakken kick)	14	23
4th	STL	Jim Hart 5-yard rush (Jim Bakken kick)	21	23
	STL	Jim Bakken 30-yard field goal	24	23

# **15 POINTS**

9/7/97 vs. Dallas Final Score 25-22 (OT)

Down 22-7 in the 3rd Quarter

QTR	TEAM	BOX SCORE	DAL	ARI
1st	DAL	Richie Cunningham 24-yard field goal	3	0
	DAL	Richie Cunningham 47-yard field goal	6	0
2nd	ARI	Leeland McElroy 10-yard rush (Kevin Butler kick)	6	7
	DAL	Richie Cunningham 37-yard field goal	9	7
	DAL	Chad Hennings 4-yard fumble return (Richie Cunningham kick)	16	7
		Richie Cunningham 34-yard field goal		
3rd		Richie Cunningham 28-yard field goal		
		Frank Sanders 7-yard pass from Kent Graham (Kevin Butler kick)		
4th		Pat Carter 1-yard pass from Kent Graham (Rob Moore pass from Kent Gra		
		Kevin Butler 20-yard field goal	,	



# MOST POINTS SCORED

PIOST FORMIS SCOKED	
Season	
489201	15
449202	21
427200	8(
423198	34
418201	16
Game	
65 At N.Y. Bulldogs, Nov. 13, 1949	
63 At N.Y. Giants, Oct. 17, 1948	

# **MOST POINTS BOTH TEAMS**

60 ..... Vs. Rochester, Oct. 7, 1923

Game	
98	Cardinals 63 at N.Y. Giants 35,
	Oct. 17, 1948
93	Cardinals 42 vs. New Orleans 51
	Nov. 2, 1969
91	Cardinals 35 at N.Y. Jets 56,
	Sept. 28, 2008
89	Cardinals 41 vs. New Orleans 48
	Dec. 18, 2016
87	Cardinals 45 at Washington 42,
	Nov. 22, 1998

#### MOST TOS SCOPED

MOST TOS SCORED
Season
58 2015
53
52
512016, 2008, 1984
49 2020, 2007
Game
9 At N.Y. Bulldogs, Nov. 13, 1949
At N.Y. Giants, Oct. 17, 1948
Vs. Rochester, Oct. 7, 1923
8 Vs. Detroit, Nov. 7, 1948
Vs. Baltimore, Oct. 2, 1950
At Minnesota, Oct. 6, 1963
Both Teams/Game
14 Cardinals 9 at N.Y. Giants 5,
Oct. 17, 1948
13 Cardinals 6 vs. New Orleans 7,
•
Nov. 2, 1969
12 Cardinals 6 vs. New Orleans 6,
Dec. 18, 2016
Cardinals 5 at N.Y. Jets 7,
Sept. 28, 2008
Cardinals 9 at N.Y. Bulldogs 3,
Nov. 13, 1949
1407. 13, 1349

# **MOST TDS RUSHING**

Season	
251	948
241	979
2320	021
222020, 19	968
Game	
6 Vs. Chicago Bears, Nov. 28, 19	29

# MOST THE BASSING

MOST TOS PASSING
Season
35 2015
32 2007
312008
30 1963
29 1983
Game
6At N.Y. Bulldogs, Nov. 13, 1949
Vs. Baltimore, Oct. 2, 1950
At Cleveland, Sept. 26, 1965
Vs. New Orleans, Nov. 2, 1969
5 Four times, most recently at

Chicago, Nov. 8, 2009

# **TEAM SCORING RECORDS**

Both Teams/Game
*12 Cardinals 6 vs. New Orleans 6,
Nov. 2, 1969
10Cardinals 4 at Chicago Bears 6,
Dec. 5, 1937
9Three times, most recently
Cardinals 4 at Washington 5,
Nov. 9, 1958
*NFL record

# **MOST TDS BY** INTERCEPTION

Season
6 2007
51961, 1964
42015, 2013, 1995
Game
2 Many times, most recently vs. San
Francisco, Sept. 27, 2015
MOST TOS BY KO DETIIDN

# MOST IDS BY KO RETURN

Season
3 1954
22010, 1958, 1952, 1934
Game
1 Many times, most recently at Chicago,
Sept. 20, 2015

### MOST TDS BY PUNT RETURN Season

5	
Game	15 10
2 Vs. N.Y. Giants, Nov. 22, 1959	
Vs. Pittsburgh, Nov. 1, 1959	

Vs. Tampa Bay, Dec. 21, 1986

# **MOST PATS SCORED**

Season	
532015,	1948
48	1984
472021,	2007
46	1949
452020, 2009,	1983
Game	
9Vs. N.Y. Giants, Oct. 17, 1948	

8.... At Minnesota, Oct. 6, 1963 Vs. N.Y. Bulldogs, Nov. 13, 1949 Vs. Detroit, Nov. 7, 1948

#### Both Teams/Game

14... Cardinals 9 at N.Y. Giants 5, Oct. 17, 1948 12... Cardinals 6 vs. New Orleans 6, Nov. 2, 1969 11 .... Cardinals 5 vs. New Orleans 6, Dec. 18, 2016 Cardinals 4 at N.Y. Jets 7, Sept. 28, 2008 Cardinals 6 vs. Philadelphia 5, Dec. 16, 1962

# **MOST FGS ATTEMPTED**

45 2005
402017,1966
391995, 1967
38 1964
Game
9At Pittsburgh, Sept. 24, 1967
7 At Atlanta, Dec. 9, 1973
At Atlanta, Dec. 11, 1966
611 times, most recently vs. Denver,
Dec. 12, 2010

# **MOST FGS MADE**

Season	
43	2005
Season         43         32         31         30       2021, 2013,         29         28       2015,	2017
31	2019
302021, 2013,	1995
29	2014
282015,	2006

7.... At Pittsburgh, Sept. 24, 1967 6.... Vs. San Francisco, Oct. 2, 2005 (Mexico City)
At Atlanta, Dec. 9, 1973
5.... At Washington, Dec. 17, 2017
Vs. St. Louis, Oct. 4, 2015 Vs. Denver, Dec. 12, 2010 Vs. Green Bay, Sept. 19, 1976 Vs. Philadelphia, Dec. 13, 1964 \*Ties NFL record

# Both Teams/Game

9 .... Cardinals 4 vs. San Francisco 5, Oct. 1, 2017 8 .... Cardinals 4 at Cleveland 4, Sept. 20, 1964 7 .... Cardinals 4 at Atlanta 3, Nov. 18, 2012 Cardinals 5 vs. Denver 2, Dec. 12, 2010 Cardinals 3 at Baltimore 4, Sept. 23, 2007 Cardinals 1 at Atlanta 6, Oct. 1, 2006 Cardinals 4 at Seattle 3, Sept. 25, 2005 Cardinals 3 at Miami 4, Sept. 12, 1999 Cardinals 2 at Philadelphia 5, Dec. 22, 1996 Cardinals 3 vs. Chicago 4, Nov. 27, 1994 Cardinals 6 at Atlanta 1, Dec. 9, 1973 Cardinals 7 at Pittsburgh 0, Sept. 24, 1967

# **CONSECUTIVE GAMES SCORING FGS**

19.. Game 16 in 2004-Game 2 in 2006 Game 4 in 1966-Game 8 in 1967

### **HIGHEST SCORE BY QUARTERS**

First Quarter 27....Vs. Green Bay, Nov. 27, 1949 Second Quarter 31 .... Vs. N.Y. Bulldogs, Nov. 13, 1949 Third Quarter 35 .... Vs. Boston, Oct. 24, 1948 Fourth Quarter
28 .... Vs. Tampa Bay, Nov. 8, 1987
Vs. Philadelphia, Dec. 7, 1947
Vs. Pittsburgh, Nov. 30, 1969

At Minnesota, Oct. 6, 1963 Vs. Baltimore, Oct. 2, 1950

# **SCORE BY QUARTERS BOTH TEAMS**

#### First Quarter

28....Cardinals 0 at Minnesota 28 Oct. 9, 2011 Cardinals 21 vs. San Francisco 7, Sept. 10, 2006 Cardinals 14 at Dallas 14, Nov. 23, 1967

# Second Quarter

47.... Cardinals 27 vs. Philadelphia 20, Dec. 13, 1964

#### Third Ouarter

35.... Cardinals 14 at Dallas 21, Sept. 28, 1975 Cardinals 35 vs. Boston O, Oct. 24, 1948

# **Fourth Quarter**

42.... Cardinals 28 at Philadelphia 14, Dec. 7, 1947

#### **SCORE BY HALVES**

# First Half

42 .... At N.Y. Giants, Oct. 17, 1948 38 .... At Washington, Oct. 22, 1950 At N.Y. Bulldogs, Nov. 13, 1949 37 .... Vs. San Diego, Nov. 20, 1983 35 .... At Cleveland, Sept. 26, 1965

#### Vs. Pittsburgh, Nov. 1, 1959 Second Half

48 .... Vs. Baltimore, Oct. 2, 1950 42 .... At Philadelphia, Dec. 7, 1947 38 .... Vs. Dallas, Dec. 9, 1962 35 .... At N.Y. Jets, Sept. 28, 2008 Vs. Pittsburgh, Nov. 30, 1969 At Minnesota, Oct. 6, 1963 Vs. Boston, Oct. 24, 1948



TEAM FIRST DOWN RECORDS				
MOST FIRST DOWNS  Season 381	17 At N.Y. Giants, Dec. 12, 1976     At Philadelphia, Sept. 22, 1963  Both Teams/Game 28 Cardinals 17 at N.Y. Giants 11,     Dec. 12, 1976     Cardinals 8 at Cleveland 20,     Nov. 12, 1958 27 Cardinals 9 at Oakland 18,     Oct. 7, 1973     Cardinals 15 at Pittsburgh 12,     Nov. 1, 1959     Cardinals 17 at N.Y. Bulldogs 10,     Nov. 13, 1949  MOST FIRST DOWNS PASSING Season 237	37 Cardinals 17 vs. New Orleans 20, Dec. 18, 2016 36 Cardinals 16 vs. Atlanta 20, Oct. 13, 2019 35 Cardinals 12 at Tennessee 23, Dec. 15, 2013 (0T) Cardinals 22 vs. Atlanta 13, Dec. 23, 2007 Cardinals 21 vs. New Orleans 14, Dec. 20, 1998 Cardinals 19 vs. Philadelphia 16, Nov. 24, 1996  MOST FIRST DOWNS BY PENALTY Season 44		
	,			
MOST YARDS GAINED Season 6,533	<b>AM TOTAL YARDS RECOR Game</b> 615 At Washington, Nov. 10, 1996 (OT) 589 Vs. Philadelphia, Dec. 16, 1962 579 At N.Y. Giants, Oct. 17, 1948 572 At N.Y. Bulldogs, Nov. 13, 1949 569 Vs. Washington, Sept. 27, 2020	Both Teams/Game  1,091Cardinals 517 vs. Seattle 572, Oct. 25, 2020 (OT)  1,087Cardinals 589 vs. Philadelphia 498, Dec. 16, 1962  1,031Cardinals 615 at Washington 416, Nov. 10, 1996 (OT)  997Cardinals 445 vs. Miami 552, Sept. 30, 1984		
	TEAM RUSHING RECORDS			
MOST YARDS RUSHING Season 2,582	480 Cardinals 148 vs. Cleveland 332, Nov. 12, 1958 465 Cardinals 216 at N.Y. Giants 249, Nov. 30, 1947  HIGHEST AVERAGE Season 5.03	566		
TEAM PASSING RECORDS				
MOST NET YARDS PASSING           Season         4,674         2008           4,616         2015           4,437         2005           4,276         2021           4,257         1984	Game 507 At Washington, Nov. 10, 1996 (OT) 468 At Chicago, Dec. 11, 1949 456 Vs. San Francisco, Nov. 25, 2007 (OT) 448 Vs. Dallas, Nov. 15, 1998 444 At Washington, Dec. 16, 1984	Both Teams/Game 834 Cardinals 415 vs. Philadelphia 419, Dec. 16, 1962 757 Cardinals 328 vs. Detroit 429, Nov. 18, 2001 748 Cardinals 280 at Chicago Bears 468, Dec. 11, 1949 740 Cardinals 329 vs. Philadelphia 411, Oct. 26, 2014 728 Cardinals 423 vs. Philadelphia 305, Dec. 20, 2020		



# MOST GROSS YARDS PASSING

Season
4,875
4,775
4,723
4,634
4,619
Game
522 At Washington, Nov. 10, 1996 (OT)
486 Vs. San Francisco, Nov. 25, 2007 (OT)

# **MOST PASS ATTEMPTS**

472 ... At N.Y. Jets, Sept. 28, 2008 468 ... At Washington, Dec. 16, 1984 465 ... Vs. Dallas, Nov. 15, 1998

MOST PASS ATTEMPTS
Season
670
646
630
613 1996
6082012
Game
61At San Diego, Sept. 20, 1987
59At Washington, Nov. 10, 1996 (OT)
58Vs. St. Louis, Sept. 29, 1996 (OT)
()

At Cleveland, Sept. 18, 1994

57.... At N.Y. Jets, Sept. 28, 2008 At Green Bay, Jan. 2, 2000

# Both Teams/Game

104Cardinals 42 vs. Philadelphia 62, Oct. 26, 2014
99Cardinals 54 vs. Detroit 45, Sept. 8, 2019 (OT)
96Cardinals 41 at St. Louis 55, Sept. 12, 2010
95Cardinals 33 vs. Detroit 62, Nov. 18, 2001
Cardinals 59 at Washington 36, Nov. 10, 1996 (OT)
94Cardinals 42 at Pittsburgh 52, Dec. 13, 1958

# MOST PASS COMPLETIONS

# Both Teams/Game

67Cardinals 34 vs. Seattle 33, Oct. 25, 2020 (OT)
65 Cardinals 28 vs. New Orleans 37, Dec. 18, 2016
64Cardinals 40 at N.Y. Jets 24, Sept. 28, 2008
63Cardinals 35 vs. Atlanta 28, Dec. 23, 2007 (OT)
61 Cardinals 26 vs. Houston 35, Oct. 11, 2009
60 Cardinals 35 vs. San Francisco 25, Nov. 25, 2007
Cardinals 27 at St. Louis 33, Nov. 20, 2005

### HIGHEST COMPLETION PCT.

ı	INCHEST COM EL MORTE CI.
	Season
	70.22021 (333-481)
	67.32020 (387-575)
	66.32008 (418-630)
	66.02009 (392-594)
	64.12019 (355-554)
	Game (min. 15 attempts)
	85.2 At San Francisco, Nov. 7, 2021 (23-27)
	84.4 Vs. St. Louis, Dec. 8, 2013 (27-32)
	At Jacksonville, Sept. 20, 2009 (27-32)
	82.4 At Jacksonville, Sept. 26, 2021 (28-
	34)
	At N.Y. Jets, Nov. 23, 1975 (14–17)
	82.1 Vs. Seattle, Nov. 19, 2020 (23-28)

# **TEAM INTERCEPTION RECORDS**

# MOST PASSES INTERCEPTED

Season
331956, 1949
29 1955
28 1983
Game
7 At N.Y. Bulldogs, Nov. 13, 1949
6 At Cleveland, Sept. 26, 1965
At Philadelphia, Oct. 21, 1956

Vs. Detroit, Sept. 30, 1946

# Both Teams/Game

11... Cardinals 8 vs. Philadelphia 3, Sept. 24, 1950

# MOST YARDS INTERCEPTION RETURNS

Season	
551	2007
486	1949
459	1961
451	1956

# Game

186 .. Vs. Detroit, Dec. 16, 2012 161 .. At Pittsburgh, Sept. 26, 1955 158 .. At Green Bay, Oct. 16, 1949 155 .. At Cincinnati, Nov. 18, 2007 134 .. Vs. St. Louis, Dec. 30, 2007

# **TEAM PENALTY RECORDS**

# **MOST PENALTIES**

Season	
145	2005
137	2007
128	1994
124	2004
121	2019
Opponent/Season	
139	2004
1302015,	2014
129	2017
123	2016
122	2011
118	2007

# Game

16 ....Vs. Green Bay, Sept. 13, 1936 15 ....Vs. Philadelphia, Oct. 10, 1976 Vs. Philadelphia, Nov. 2, 1958 **Opponent/Game** 

# 15 ....Vs. Philadelphia, Nov. 2, 1997 At Detroit, Sept. 17, 1995

# Vs. Philadelphia, Nov. 30, 1952 Both Teams/Game

 27 ....Cardinals 12 vs. Philadelphia 15, Nov. 30, 1952
 26 ....Cardinals 15 vs. Philadelphia 11, Oct. 10, 1976

### MOST YARDS PENALIZED

Se	eason
1,	1832005
1,	1282007
1,	0901994
1,	0042011
	9902021
Ga	ame
16	66Vs. Dallas, Oct. 9, 1977
15	60Vs. N.Y. Giants, Sept. 11, 1994
14	10 At Chicago, Dec. 16, 1951

Vs. Baltimore, Oct. 2, 1950

# **TEAM PUNTING RECORDS**

# **MOST PUNTS**

Season	
112	2012
102	1978
100	1980
99	2004
98	1994
Opponent/Season	
97	2004
95	2017
94	1997, 1978
93	2012
92	2011
90	1994, 1979

# Game

16 .... At Detroit, Sept. 15, 1940
Vs. Chicago, Nov. 30, 1933

Opponent/Game

16 Vs. Cipcinati Nov. 12, 103

14 .... Vs. Cincinnati, Nov. 12, 1933 13 .... At Detroit, Sept. 15, 1940 Vs. Chicago, Nov. 30, 1933

# **HIGHEST AVERAGE**

Season	
48.8	2021
48.6	2018
47.3	2017
47.02019,	2009
46.5	2012
45.7	2013
45.0	2011
44.9	1960
Game (min. 4 punts)	
54.7 Vs. San Francisco, Sept. 13, 2	2009
54.0 Vs. Seattle, Sept. 14, 2003	
53.4 At Baltimore, Sept. 15, 2019	
53.3 At Pittsburgh, Oct. 13, 1957	



# **TEAM PUNT RETURN RECORDS**

# **MOST PUNT RETURNS**

Season	
64	62
63 19	64
61 19	58
5819	83
Game	
9 Vs Philadelphia Dec 24 2005	

9... Vs. Philadelphia, Dec. 24, 2005 Vs. Chicago, Nov. 29, 1959

Both Teams/Game

14... Cardinals 9 vs. Philadelphia 5, Dec. 24, 2005 Cardinals 6 vs. N.Y. Giants 8, Dec. 15, 1974 Cardinals 7 vs. N.Y. Giants 7, Nov. 1, 1953

13.. Four times, most recently Cardinals 4 vs. Tennessee 9, Oct. 23, 2005

#### MOST PUNT RETURN YARDS

Season
6962011
669
5501987
548
546
Game
164 Vs. N.Y. Giants, Nov. 22, 1959
AFF V- Dittalanda Nan 4 4050

164 .... Vs. N.Y. Giants, Nov. 22, 1959 155 .... Vs. Pittsburgh, Nov. 1, 1959 152 .... At New England, Nov. 2, 1975 Roth Teams/Game

Both Teams/Game 205 .... Cardinals 164 vs. N.Y. Giants 41,

Nov. 22, 1959 184 .... Cardinals 95 at St. Louis 89, Nov. 27, 2011 181 .... Cardinals 32 at N.Y. Giants 149,

Oct. 14, 1951 172 .... Cardinals 87 at Detroit 85, Oct. 5, 1986

# **HIGHEST PUNT RETURN AVG.**

HIGHEST POINT RETURN AVG
Season
19.1194
18.21949
Game (3 attempts)
47.7 At New Orleans, Sept. 29, 1968 (3–143)
36.3 Vs. Tampa Bay, Dec. 21, 1986 (4–145)
32.8 Vs. N.Y. Giants, Nov. 22, 1959 (5–164)

# **TEAM KICKOFF RETURN RECORDS**

# MOST KICKOFF RETURNS

Season	
86	2000
84	2010
83	1989
82	2003
81	2002
Game	

10 ...At New England, Dec. 21, 2008

Both Teams/Game

16 ...Cardinals 6 at N.Y. Giants 10,

Oct. 17, 1948 16 ...Cardinals 8 at Cleveland 8, Sept. 20, 1964

# **MOST KICKOFF RETURN YARDS**

Season
2,2962000
2,0842010
1,8812003
1,7972002
1,7192005
Game
282 Vs. Green Bay, Nov. 1, 1942
252At St. Louis, Sept. 28, 2003
249 Vs. Philadelphia, Oct. 21, 1971
2/1 At Croop Pay Doc 21 1060

241 ....At Green Bay, Dec. 21, 1969 **Both Teams/Game** 437 ....Cardinals 184 vs. Philadelphia 253,

437 ....Cardinals 184 vs. Philadelphia 253
 Nov. 24, 1996
 421 ....Cardinals 196 vs. Washington 225,

Sept. 23, 1973 412 ....Cardinals 232 vs. N.Y. Giants 180, Nov. 23, 2008

TEAM FUMBLE RECORDS

 405 ....Cardinals 180 at Cleveland 225, Sept. 20, 1964
 364 ....Cardinals 190 at Houston 174, Oct. 20, 1974

# HIGHEST KICKOFF RETURN AVERAGE

Season
26.72000
25.11968, 1958
24.8 2010, 1957
24.5
Game (3 attempts)
52.0Vs. Pittsburgh, Oct. 31, 1954
(3–156)
43.3At Minnesota, Nov. 12, 2000
(4-173)
41.8Àt Tennessee, Nov. 29, 2009
(4-167)
40.3Àt Seattle, Sept. 15, 2002
(/ 161)

#### 40.3 ....Åt Seattle, Sept. 15, 2002 (4–161) At Philadelphia, Sept. 19, 1965 (3–121) 37.2 ....Vs. N.Y. Giants, Sept. 26, 1954

#### 37.2 ....Vs. N.Y. Giants, Sept. 26, 1954 (6–223)

# **MOST FUMBLES**

Season	
50	1983
48	1959
44	1976
43	1972
Opponent/Season	
40	1986, 1979
39	1995, 1946
37	1991, 1950
Game	
9 At Washington, Oc	t. 25, 1976
8 At Pittsburgh, Nov	. 26, 1961
At N.Y. Giants, Sep	ot. 17, 1961

Opponent/Game 8 .... Vs. Seattle, Oct. 29, 1995 (OT) 7 .... Vs. Pittsburgh, Sept. 16, 1979 At Pittsburgh, Dec. 1, 1968 Both Teams/Game

14 .... Cardinals 8 at N.Y. Giants 6, Sept. 17, 1961 13 .... Cardinals 9 at Washington 4, Oct. 25, 1976

12 .... Twice, most recently Cardinals 8 at Pittsburgh 4, Nov. 26, 1961

# **FEWEST FUMBLES**

ason	
	2019
	196
	201
1982	. 1943
2017	. 194
west Fumbles Lost	,
	2021
2014	202 , 1943
2014	, 1943
2014	, 1943 2019
2014	, 1943 2019 , 1969

# **TEAM MISCELLANEOUS RECORDS**

# **MOST CONSECUTIVE**

At Cleveland, Nov. 27, 1938

Victories	
11	1948-49
10	1925
Season-Opening Victories	s
7 2	021, 1974, 1922
<b>Season-Opening Defeats</b>	
10	1943
Shutouts	
5	1922-23
3	1970

# HOME ATTENDANCE

HOME ALIENDAN	ICE
Season	
518,652	2016
516,646	
513,741	
513,487	
512,775	
508,829	
505,143	
502,130	
500,097	
497,330	
496,111	
495,835	
490,586	
489,455	
488,271	
487,125	
472,937	#1988
#Inaugural season in Arizona	

+First season at State Farm Stadium

Game
103,367 Vs. San Francisco, Oct. 2, 2005*
73,025Vs. Dallas, Sept. 19, 1993
72,439Vs. Dallas, Nov. 22, 1992
72,394Vs. Dallas, Dec. 25, 1995
71,670Vs. San Diego, Dec. 27, 1998
71,233Vs. Chicago, Oct. 28, 1990
71,023Vs. Dallas, Oct. 23, 1994
70,993Vs. San Francisco, Sept. 27, 1999
70,763Vs. Dallas, Dec. 8, 1996
70,650Vs. Philadelphia, Jan 18, 2009
(NFC Championship Game)
70,060Vs. Dallas, Sept. 7, 1997
* Mexico City



CARDINALS IN THE PLAYOFFS						
Date	Game	Opponent	Result			
Dec. 28, 1947	NFL Championship	vs. Philadelphia	W, 28-21			
Dec. 19, 1948	NFL Championship	at Philadelphia	L, 0-7			
Dec. 21, 1974	NFL Divisional Game	at Minnesota	L, 14-30			
Dec. 27, 1975	NFL Divisional Game	at L.A. Rams	L, 23-35			
Jan. 8, 1983	1st Round Super Bowl Tournament*	at Green Bay	L, 16-41			
Jan. 2, 1999	NFC Wild Card	at Dallas	W, 20-7			
Jan. 10, 1999	NFC Divisional Game	at Minnesota	L, 21-41			
Jan. 3, 2009	NFC Wild Card	vs. Atlanta	W, 30-24			
Jan. 10, 2009	NFC Divisional Game	at Carolina	W, 33-13			
Jan. 18, 2009	NFC Championship	vs. Philadelphia	W, 32-25			
Feb. 1, 2009	Super Bowl XLIII	vs. Pittsburgh	L, 23-27			
Jan. 10, 2010	NFC Wild Card	vs. Green Bay	W, 51-45 (OT)			
Jan. 16, 2010	NFC Divisional Game	at New Orleans	L, 14-45			
Jan. 3, 2015	NFC Wild Card	at Carolina	L, 16-27			
Jan. 16, 2016	NFC Divisional Game	vs. Green Bay	W, 26-20 (OT)			
Jan. 24, 2016	NFC Championship	at Carolina	L, 15-49			
Jan. 17, 2022	NFC Wild Card	at L.A. Rams	L, 11-34			

<sup>\*</sup> As a result of the 1982 Players Strike that reduced the regular season to nine games, the NFL conducted a 16-team Super Bowl Tournament with the top eight teams from each conference

# INDIVIDUAL POSTSEASON RECORDS

# **SCORING**

# **Total Points**

- Larry Fitzgerald vs. Philadelphia, Jan. 18, 2009
   Mario Bates at Minnesota, Jan. 10, 1999
- 15.... Neil Rackers at Carolina, Jan. 10, 2009

#### **Touchdowns**

- Larry Fitzgerald vs. Philadelphia, Jan. 18, 2009
   Mario Bates at Minnesota, Jan. 10, 1999
- Jan. 10, 1999

  2.... Michael Floyd vs. Green Bay,
  Jan. 16, 2016
  Early Doucet vs. Green Bay,
  Jan. 10, 2010
  Larry Fitzgerald vs. Green Bay,
  Jan. 10, 2010
  Larry Fitzgerald vs. Pittsburgh,
  Feb. 1, 2009 (SB XLIII)
  Elmer Angsman vs. Philadelphia,
  Dec. 28, 1947
  Charley Trippi vs. Philadelphia,
  Dec. 28. 1947

# Field Goals Made

- 4.... Neil Rackers at Carolina, Jan. 10, 2009
  Longest Field Goal
- 55 .... Matt Prater at L.A. Rams, Jan. 17, 2022 49.... Neil Rackers vs. Philadelphia,
- Neil Rackers at Carolina, Jan. 10, 2009 46.... Chris Jacke at Dallas, Jan. 2, 1999

#### Field Goals Attempted

Jan. 18, 2009

- 5.... Neil Rackers at Carolina, Jan. 10, 2009 4.... Neil O'Donoghue at Green Bay,
- Jan. 8, 1983

# Extra Points Att./Made

6/6... Neil Rackers vs. Green Bay, Jan. 10, 2010

# RUSHING

# **Rushing Yards**

- 159 .. Elmer Angsman vs. Philadelphia, Dec. 28, 1947 (10 att.)
- 95.... Adrian Murrell at Dallas, Jan. 2, 1999 (12 att.)
- 91.... Beanie Wells vs. Green Bay, Jan 10, 2010 (14 att.)
- 87.... Tim Hightower at New Orleans, Jan. 16, 2010 (6 att.)
- 84.... Charley Trippi vs. Philadelphia, Dec. 28, 1947 (11 att.)

# **Rushing Attempts**

- 20.... Edgerrin James at Carolina, Jan. 10, 2009
- 17.... Tim Hightower at Carolina, Jan. 10, 2009
- 16.... Edgerrin James vs. Philadelphia, Jan. 18, 2009 Edgerrin James vs. Atlanta, Jan. 3, 2009

### Touchdowns Rushing

- 3.... Mario Bates at Minnesota, Jan. 10, 1999
- 2.... Elmer Angsman vs. Philadelphia, Dec. 28, 1947

### Rushing Average (min. 10 att.)

- 15.9 . Elmer Angsman vs. Philadelphia, Dec. 28, 1947 (10 att., 159 yards)
- 7.9 ... Adrian Murrell at Dallas, Jan. 2, 1999 (12 att., 95 yards)
- 7.6 ... Charley Trippi vs. Philadelphia, Dec. 28, 1947 (11 att., 84 yards)

# Longest Run

- 74.... Adrian Murrell at Dallas, Jan. 2, 1999
- 70t...Tim Hightower at New Orleans, Jan. 16, 2010 Elmer Angsman vs. Philadelphia, Dec. 28, 1947
- 70.... Elmer Angsman vs. Philadelphia, Dec. 28, 1947

#### **PASSING**

#### **Passing Yards**

- 385 .. Neil Lomax at Green Bay, Jan. 8, 1983 (32 comp., 51 att.)
- 379 ..Kurt Warner vs. Green Bay, Jan. 10, 2010 (29 comp., 33 att.)
- 377 ..Kurt Warner vs. Pittsburgh, Feb. 1, 2009 (SB XLIII) (31 comp., 43 att.)
- (36 XLIII) (31 COIII)., 43 att.)
  349 . Carson Palmer vs. Green Bay, Jan. 16, 2016
  (25 comp, 41 att)
- 291 . Jim Hart at L.A. Rams, Dec. 27, 1975 (22 comp., 41 att.)

# Pass Attempts

- 51 .. Neil Lomax at Green Bay, Jan. 8, 1983 (32 comp., 385 yards)
- 43 .. Kurt Warner vs. Pittsburgh, Feb. 1, 2009 (SB XLIII) (31 comp., 377 yards)
- 41 .. Carson Palmer vs. Green Bay, Jan. 16, 2016 (25 comp, 349 yards) Jake Plummer at Minnesota, Jan. 10, 1999 (23 comp., 242 yards) Jim Hart at L.A. Rams, Dec. 27, 1975 (22 comp., 291 yards)

# Pass Completions

- 32 .. Neil Lomax at Green Bay, Jan. 8, 1983 (51 att., 385 yards)
- 31 .. Kurt Warner vs. Pittsburgh, Feb. 1, 2009 (SB XLIII) (43 att., 377 yards)
- 29 .. Kurt Warner vs. Green Bay, Jan. 10, 2010 (33 att., 379 yards)
- 25 .. Carson Palmer vs. Green Bay, Jan 16, 2016 (41 att., 349 yards)

#### Touchdown Passes

- 5 .. Kurt Warner vs. Green Bay, Jan. 10, 2010 4 .. Kurt Warner vs. Philadelphia,
- 4 .. Kurt Warner vs. Philadelphia, Jan. 18, 2009
- 3 .. Carson Palmer vs. Green Bay, Jan 16, 2016 Kurt Warner vs. Pittsburgh, Feb. 1, 2009 (SB XLIII)

# Passes Had Intercepted

4.. Carson Palmer at Carolina, Jan. 24, 2016 3.. Jim Hart at L.A. Rams, Dec. 27, 1975

# **Completion Percentage**

- 87.9 Kurt Warner vs. Green Bay, Jan. 10, 2010 (29 comp., 33 att., 379 yards)
- 75.0 Kurt Warner vs. Philadelphia, Jan. 18, 2009 (21 comp., 28 att., 279 yards)
- 72.1 Kurt Warner vs. Pittsburgh, Feb. 1, 2009 (31 comp., 43 att., 377 yards) (SB XLIII)

# **Longest Completion**

- 75 .. Carson Palmer to Larry Fitzgerald vs. Green Bay, Jan.16, 2016
- 71t.. Kurt Warner to Anquan Boldin vs. Atlanta, Jan. 3, 2009
- 64t.. Kurt Warner to Larry Fitzgerald vs. Pittsburgh, Feb. 1, 2009 (SB XLIII)
- 62t.. Kurt Warner to Larry Fitzgerald vs. Philadelphia, Jan. 18, 2009
- 59 .. Jake Plummer to Frank Sanders at Dallas, Jan. 2, 1999

#### **Most Times Sacked**

5 .. Neil Lomax for 38 yards at Green Bay, Jan. 8, 1983

# **RECEIVING**

# Receptions

- David Johnson at Carolina, Jan. 24, 2016 (68 yards)
   Larry Fitzgerald vs. Philadelphia, Jan. 18, 2009 (152 yards)
- 8 .. Larry Fitzgerald vs. Green Bay, Jan 16, 2016 (176 yards) Early Doucet at New Orleans, Jan. 16, 2010 (68 yards) Anquan Boldin vs. Pittsburgh, Feb. 1, 2009 (84 yards) (SB XLIII) Larry Fitzergerald at Carolina, Jan. 10, 2009 (166 yards)



7 .. Steve Breaton vs. Green Bay, Jan. 10, 2010 (125 yards) Larry Fitzgerald vs. Pittsburgh, Feb. 1, 2009 (127 yards) (SB XLIII) Roy Green at Green Bay. Jan. 8, 1983 (113 yards)

#### **Receiving Yards**

- 176 . Larry Fitzgerald vs. Green Bay, Jan. 16, 2016 (8 rec.)
- 166 . Larry Fitzgerald at Carolina, Jan. 10, 2009 (8 rec.)
- 152 . Larry Fitzgerald vs. Philadelphia, Jan. 18, 2009 (9 rec.)
- 127 . Larry Fitzgerald vs. Pittsburgh, Feb. 1, 2009 (7 rec.) (SB XLIII)
- 125 . Steve Breaston vs. Green Bay, Jan. 10, 2010 (7 rec.)

### **Touchdowns Receiving**

- 3 .. Larry Fitzgerald vs. Philadelphia, Jan. 18, 2009
- 2 .. Michael Floyd vs. Green Bay, Jan 16, 2016 Early Doucet vs. Green Bay, Jan. 10, 2010 Larry Fitzgerald vs. Green Bay, Jan. 10, 2010 Larry Fitzgerald vs. Pittsburgh, Feb. 1, 2009 (SB XLIII)

# **COMBINATION YARDAGE**

#### **Combined Yardage**

229 .. Terry Metcalf at L.A. Rams, Dec. 27, 1975 (27 rush, 94 rec., 3 punt ret., 105 KO ret.)

#### **PUNTING**

# **Most Punts**

- 9..Drew Butler at Carolina, Jan. 3, 2015 (34.8 avg.)
- 8.. Scott Player at Dallas, Jan. 2, 1999 (37.9 avg.) Ray Mallouf vs. Philadelphia, Dec. 28, 1947 Ray Mallouf at Philadelphia, Dec. 19, 1948

#### **Punting Average**

- 49.0 ..Drew Butler vs. Green Bay, Jan. 16, 2016 (3 punts)
- 48.8 ..Drew Butler at Carolina, Jan. 24, 2016 (4 punts)
- 48.2 .. Andy Lee at L.A. Rams, Jan. 17, 2022 (5 punts)
- 43.5 ..Ben Graham at New Orleans, Jan. 16, 2010 (6 punts)

# **INTERCEPTIONS**

#### **Most Interceptions**

2.. Aeneas Williams at Dallas, Jan. 2, 1999 (0 yards) John Cochran at Philadelphia, Dec. 19, 1948 (20 yards)

#### Interception Return Yardage

- 72 .. Patrick Peterson at Carolina, Jan. 24, 2016 (1 INT)
- 50 .. Antonio Cromartie at Carolina, Jan. 3, 2015 (1 INT)
- 47 .. Antrel Rolle at Carolina, Jan. 10, 2009 (1 INT) Aeneas Williams at Minnesota,

#### Jan. 10, 1999 (1 INT) Longest Interception Return

- 72.... Patrick Peterson at Carolina. Jan. 24, 2016
- 50.... Antonio Cromartie at Carolina, Jan. 3, 2015
- 47.... Antrel Rolle at Carolina, Jan. 10, 2009 Aeneas Williams at Minnesota, Jan. 10, 1999

# **PUNT RETURNS**

#### **Total Punt Returns**

3.... Steve Breaston at Carolina, Jan. 10, 2009 (15 yards) Eric Metcalf at Dallas, Jan. 2, 1999 (11 yards) Terry Metcalf at Minnesota, Dec. 21, 1974 (18 yards)

#### Punt Return Yardage

- 102 .. Charley Trippi vs. Philadelphia, Dec. 28, 1947 (2 returns) . John Cochran vs. Philadelphia,
- Dec. 28, 1947 (1 return) 36.... Eric Metcalf at Minnesota, Jan. 10, 1999 (1 return)

#### Longest Punt Return

- 75t... Charley Trippi vs. Philadelphia, Dec. 28, 1947
- 37.... John Cochran vs. Philadelphia, Dec. 28, 1947
- 36.... Eric Metcalf at Minnesota, Jan. 10, 1999

#### Punt Return Average

- 51.0 . Charley Trippi vs. Philadelphia, Dec. 28, 1947 (2 ret., 102 yards)
- 37.0 . John Cochran vs. Philadelphia, Dec. 28, 1947 (1 ret., 37 yards)
- 36.0 . Eric Metcalf at Minnesota, Jan. 10, 1999 (1 ret., 36 yards)

# **KICKOFF RETURNS**

#### **Total Kickoff Returns**

- 5.... LaRod Stephens-Howling at New Orleans, Jan. 16, 2010 (139 yards)
- 4.... LaRod Stephens-Howling vs. Green Bay, Jan. 10, 2010 (85 yards) J.J. Arrington vs. Pittsburgh, Feb. 1, 2009 (82 yards) (SB XLIII) J.J. Arrington vs. Atlanta, Jan. 3, 2009 (74 yards)

#### Kickoff Return Yardage

- 139 .. LaRod Stephens-Howling at New Orleans, Jan. 16, 2010 (5 returns)
- 105 .. Stump Mitchell at Green Bay, Jan. 8, 1983 (3 returns) Terry Metcalf at L.A. Rams, Dec. 27, 1975 (3 returns)

#### Longest Kickoff Return

- 67.... Terry Metcalf at L.A. Rams, Dec. 27, 1975
- 48.... Ted Ginn, Jr. at Carolina, Jan. 3, 2015
- 46.... Boris Dimancheff vs. Philadelphia, Dec. 28, 1947

# Kickoff Return Average

35.0 . Stump Mitchell at Green Bay, Jan. 8, 1983 (3 returns-105 yards) Terry Metcalf at L.A. Rams, Dec. 27, 1975 (3 returns-105 yards)

# **TEAM POSTSEASON RECORDS**

# **SCORING**

# Most Points Scored

- 51 ..Vs. Green Bay, Jan. 10, 2010 (OT)
- 33 .. At Carolina, Jan. 10, 2009
- 32 .. Vs. Philadelphia, Jan. 18, 2009
- 30 .. Vs. Atlanta, Jan. 3, 2009
- 28 .. Vs. Philadelphia, Dec. 28, 1947

#### Fewest Points Scored

- 0.. At Philadelphia, Dec. 19, 1948
- 11 .. At L.A. Rams, Jan. 17, 2022
- 14 .. At Minnesota, Dec. 21, 1974 At New Orleans, Jan. 16, 2010

#### Opponent/Most Points Scored

- 49 .. At Carolina, Jan. 24, 2016
- 45 .. At New Orleans, Jan. 16, 2010 Vs. Green Bay, Jan. 10, 2010 (OT)
- 41 .. At Minnesota, Jan. 10, 1999 At Green Bay, Jan. 8, 1983

#### Opponent/Fewest Points Scored

7 .. At Dallas, Jan. 2, 1999 At Philadelphia, Dec. 19, 1948

# Most Decisive Win

33-13 .. At Carolina, Jan. 10, 2009 20-7 .. At Dallas, Jan. 2, 1999 32-25 .. Vs. Philadelphia, Jan. 18, 2009 28-21.. Vs. Philadelphia, Dec. 28, 1947

#### Most Decisive Loss

- 49-15 .. At Carolina, Jan. 24, 2016
- 45-14.. At New Orleans, Jan. 16, 2010
- 41-16 .. At Green Bay, Jan. 8, 1983
- 34-11 .. At. L.A. Rams. Jan. 17, 2022
- 41-21 .. At Minnesota, Jan. 10, 1999

# **Most Points Combined**

- \*96 .. Vs. Green Bay 45, Cardinals 51, Jan. 10, 2010 (OT)
- 64 .. At Carolina 49, Cardinals 15, Jan. 24, 2016
- 62 .. At Minnestoa 41, Cardinals 21, Jan. 10, 1999
- 59 .. At New Orleans 45, Cardinals 14, Jan. 16, 2010
- 58 .. At L.A. Rams 35, Cardinals 23, Dec. 27, 1975 \*NFL record

### **FIRST DOWNS**

# Most First Downs

- 30.....Vs. Green Bay, Jan. 10, 2010 (OT)
- 27.....At Green Bay, Jan. 8, 1983
- 23.....Vs. Pittsburgh, Feb. 1, 2009 (SB XLIII) At Minnesota, Jan. 10, 1999
- 22.....At L.A. Rams, Dec. 27, 1975

#### Most First Downs Rushing

- 8.....At Carolina, Jan. 10, 2009 At Green Bay, Jan. 8, 1983
- 7.....Vs. Green Bay, Jan. 10, 2010 At Minnesota, Jan. 10, 1999 Vs. Philadelphia, Dec. 28, 1947

### Most First Downs Passing

- 21.....Vs. Green Bay, Jan. 10, 2010 (OT)
- 20.....Vs. Pittsburgh, Feb. 1, 2009 (SB XLIII)
- 18.....At Green Bay, Jan. 8, 1983 16.....Vs. Green Bay, Jan. 16, 2016

#### At L.A. Rams, Dec. 27, 1975 Most First Downs By Penalty

- 5.....At Minnesota, Jan. 10, 1999
- 3.....At Carolina, Jan. 10, 2009

# **TOTAL YARDS**

### Most Net Yards Gained

- 531 ....Vs. Green Bay, Jan. 10, 2010 (156 rush, 375 pass) OT
- 453 ....At Green Bay, Jan. 8, 1983 (106 rush, 347 pass)
- 407 .... Vs. Pittsburgh, Feb. 1, 2009 (33 rush, 374 pass) (SB XLIII)
- 369 .... Vs. Philadelphia, Jan. 18, 2009 (102 rush, 267 pass) ..Vs. Green Bay, Jan. 16, 2016

# (40 rush, 328 pass)

- **Both Teams/Game** 1,024..Vs. Green Bay 493, Cardinals 531, Jan. 10, 2010 (OT)
- 823 ....Vs. Philadelphia 454, Cardinals 369, Jan. 18, 2009



#### RUSHING

#### Most Rushing Attempts

- 43.....At Carolina, Jan. 10, 2009
- 39.....Vs. Philadelphia, Dec. 29, 1947
- 34.....At Philadelphia, Dec. 19, 1948
- 29.....Vs. Philadelphia, Jan. 18, 2009 At Dallas, Jan. 2, 1999

#### Both Teams/Game

- 91.....At Philadelphia 57, Cardinals 34, Dec. 19, 1948
- 76.....Vs. Philadelphia 37, Cardinals 39, Dec. 29, 1947

# Most Yards Rushing

- 282 ....Vs. Philadelphia, Dec. 28, 1947
- 156 ....Vs. Green Bay, Jan. 10, 2010 (OT)
- 145 .... At Carolina, Jan. 10, 2009
- 133 ....At Dallas, Jan. 2, 1999
- 106 .... At Green Bay, Jan. 8, 1983

#### **Both Teams/Game**

- 342 .... Vs. Philadelphia 60, Cardinals 282, Dec. 28, 1947
- 332 ....At L.A. Rams 237, Cardinals 95, Dec. 27, 1975
- 321 ....At Philadelphia 225, Cardinals 96, Dec. 19, 1948

# Opponent/Fewest Yards Rushing

- 58.....Vs. Pittsburgh, Feb. 1, 2009 (SB XLIII) 60.....Vs. Atlanta, Jan. 3, 2009
  - Vs. Philadelphia, Dec. 28, 1947

# **PASSING**

### Most Net Yards Passing

- 375 ....Vs. Green Bay, Jan. 10, 2010 (OT)
- 374 .... Vs. Pittsburgh, Feb. 1, 2009 (SB XLIII)
- 347 .... At Green Bay, Jan. 8, 1983
- 328 ....At Green Bay, Jan. 16, 2016
- 271 .... Vs. Atlanta, Jan. 3, 2009

# Both Teams/Game

- 779 .... Vs. Green Bay 404, Cardinals 375, Jan. 10, 2010 (OT)
- 624 .... Vs. Philadelphia 357, Cardinals 267, Jan. 18, 2009

# Opponent/ Fewest Yards Passing

7.....At Philadelphia, Dec. 19, 1948

# Most Gross Yards Passing

- 385 ....At Green Bay, Jan. 8, 1983
- 379 .... Vs. Green Bay, Jan. 10, 2010 (OT)
- 377 ....Vs. Pittsburgh, Feb. 1, 2009 (SB XLIII)
- 335 ....Vs. Green Bay, Jan. 16, 2016
- 291 .... At L.A. Rams, Dec. 27, 1975

# Both Teams/Game

802 ....Vs. Green Bay 423, Cardinals 379, Jan. 10, 2010 (OT)

# Opponent/Fewest Gross Passing Yards

7.....At Philadelphia, Dec. 19, 1948 (7 net)

# Most Pass Attempts

- 51.....At Green Bay, Jan. 8, 1983 (32 comp.)
- 43.....Vs. Pittsburgh, Feb. 1, 2009 (31 comp.) (SB XLIII)
- 41.....At Carolina, Jan. 24, 2016 (23 comp.) Vs. Green Bay, Jan. 16, 2016 (25 comp.) At Minnesota, Jan. 10, 1999 (23 comp.)

# Most Pass Completions

- 32.... Vs. Pittsburgh, Feb. 1, 2009 (43 att.) (SB XLIII)
  - At Green Bay, Jan. 8, 1983 (51 att.)
- 29 .... Vs. Green Bay, Jan. 10, 2010 (33 att.), OT
- 25.... Vs. Green Bay, Jan. 16, 2016 (41 att.)
- 24 .... At New Orleans, Jan. 16, 2010 (38 att.)

#### Both Teams/Game

- 57.....Vs. Green Bay 28, Cardinals 29, Jan. 10, 2010 (OT)
- 51.....At Green Bay 19, Cardinals 32, Jan. 8, 1983

#### Opponent/Fewest Pass Completions

2.... At Philadelphia, Dec. 19, 1948 (12 att.) 12.... At L.A. Rams, Dec. 27, 1975 (23 att.)

# SACKS

# Most QB Sacks By Cardinals

- 5.... Vs. Green Bay, Jan. 10, 2010 (OT)
- 4.... At Dallas, Jan. 2, 1999
- 3.... Vs. Pittsburgh, Feb. 1, 2009 (SB XLIII) Vs. Atlanta, Jan. 3, 2009

# **INTERCEPTIONS**

### Most Pass INT By Cardinals

- 5....At Carolina, Jan. 10, 2009 (72 yards)
- 3 .... At Dallas, Jan. 2, 1999 (42 yards) Vs. Philadelphia, Dec. 28, 1947 (45 yards)

#### **INT Return Yards By Cardinals**

- 72....At Carolina, Jan. 24, 2016 (1 INT) At Carolina, Jan. 10, 2009 (5 INT) 50....At Carolina, Jan. 3, 2015 (1 INT)
- 47....At Minnesota, Jan. 10, 1999 (1 INT)

# **PENALTIES**

#### **Most Penalties**

- 13....At Minnesota, Jan. 10, 1999
- 11....Vs. Pittsburgh, Feb. 1, 2009 (SB XLIII)
- 10 .... Vs. Philadelphia, Dec. 28, 1947

# **Fewest Penalties**

- 1....At Minnesota, Dec. 21, 1974
- 3 .... Vs. Green Bay, Jan. 16, 2016 At New Orleans, Jan. 16, 2010 Vs. Philadelphia, Jan. 18, 2009

# Most Yards Penalized

- 106 ... Vs. Pittsburgh, Feb. 1, 2009 (SB XLIII)
- 97 .... Vs. Philadelphia, Dec. 29, 1947 78 .... At Green Bay, Jan. 8, 1983

### **FUMBLES**

# Most Fumbles

- 3....At Carolina, Jan. 24, 2016 (lost 3)
  - At Carolina, Jan. 3, 2015
  - (lost 1) At New Orleans, Jan. 16, 2010
  - (lost 1)
  - Vs. Green Bay, Jan. 10, 2010 (lost 1), OT
  - At Green Bay, Jan. 8, 1983 (lost 2)
  - At L.A. Rams, Dec. 27, 1975 (lost 2)
  - At Philadelphia, Dec. 19, 1948 (lost 2)

# Opponent/Most Fumbles

5....At L.A. Rams, Dec. 27, 1975 (lost 3)

#### Most Fumbles Lost

- 3 .... At Carolina, Jan. 24, 2016 (3 fumbles)
- 2 .... At Green Bay, Jan. 8, 1983
- (3 fumbles)

  - At L.A. Rams, Dec. 27, 1975
  - (2 fumbles)
  - At Philadelphia, Dec. 19, 1948
  - (3 fumbles)

#### Opponent/Most Fumbles Lost

3....At L.A. Rams, Dec. 27, 1975 (5 fumbles)

### Fumbles Returned For TD

1....Vs. Green Bay, Jan. 10, 2010 (OT) Vs. Atlanta, Jan. 3, 2009

# **PUNTING**

#### Most Punts

- 10.... At Green Bay, Jan. 8, 1983
- 9.... At Carolina, Jan. 3, 2015
- 8.... At Dallas, Jan. 2, 1999
  - At Philadelphia, Dec. 19, 1948
  - Vs. Philadelphia, Dec. 29, 1947

# Opponent/Most Punts

- 8.... Vs. Philadelphia, Dec. 28, 1947
- 6.... At Dallas, Jan. 2, 1999

# Both Teams/Game

16.... Vs. Philadelphia 8, Cardinals 8, Dec. 28, 1947

### Fewest Punts

- 1.... Vs. Green Bay, Jan. 10, 2010 (OT)
- 2.... At Minnesota, Jan. 10, 1999
- 3.... Vs. Green Bay, Jan. 16, 2016

### Both Teams/Game

2.... Vs. Green Bay 1, Cardinals 1, Jan. 10, 2010 (OT)

# **Highest Average**

- 49.0 .. Vs. Green Bay, Jan. 16, 2016 (3 punts)
- 48.8 .. At Carolina, Jan. 24, 2016 (4 punts)
- 48.2 .. At L.A. Rams, Jan. 17, 2021 (5 punts)
- 43.5 .. At New Orleans, Jan. 16, 2010 (6 punts) At Carolina, Jan. 10, 2009 (4 punts)

# **PUNT RETURN**

# Most Punt Returns

- 4....Vs. Philadelphia, Dec. 28, 1947
- (150 yards) 3 .... At Carolina, Jan. 10, 2009
  - (15 yards) At Dallas, Jan. 2, 1999 (11 yards)

# Both Teams/Game

8....Vs. Philadelphia 4, Cardinals 4, Dec. 28, 1947

- Most Punt Return Yards 150 ... Vs. Philadelphia, Dec. 28, 1947
- (4 ret.) 36....At Minnesota, Jan. 10, 1999 (1 ret.)

# KICKOFF RETURNS

# Most Kickoff Returns

7.... At L.A. Rams, Dec. 27, 1975 At Green Bay, Jan. 8, 1983

# Most Kickoff Return Yards

- 191 ... At L.A. Rams, Dec. 27, 1975 (7 ret.)
- 178 ... At Green Bay, Jan. 8, 1983 (7 ret.)
- 139 ... At New Orleans, Jan. 16, 2010 (5 ret.)



# **PLAYOFF GAME SUMMARIES**



# **NFC WILD CARD GAME**

# CARDINALS 30, COWBOYS 7

JANUARY 2, 1999 TEXAS STADIUM – (62,969)



Arizona's finest defensive performance of the season rewarded the Cardinals with their first postseason victory in 51 years (28-21 vs. Philadelphia in 1947 NFL Championship game) in their first postseason appearance in 23 years (1975) that came in a non-strike season. The Cardinals defeat the Dallas Cowboys 20-7 at Dallas Stadium, ending not only their playoff drought but their nine-game losing streak on the Cowboys home turf. It was just the second victory over Dallas in the last 17 meetings between the two teams. It was the first home-field loss for the Cowboys since 1983.

The Cardinals defense produced three interceptions, 15 passes defensed (six by rookie cornerback Corey Chavous), four sacks, four tackles for a loss, and allowed QB Troy Aikman to complete just 22-of-49 passes for 191 yards. Arizona's defense held the Cowboys offense to just 260 total yards on the day. Outside linebacker Jamir Miller led the defense with 15 total tackles and two sacks while defensive end Andre Wadsworth also collected a pair of sacks. Pro Bowl cornerback Aeneas Williams grabbed two INTs and safety Tommy Bennett recorded one.

It was the defense that turned the tide of the game early. After Arizona jumped up to a 7-0 lead, the Cowboys were poised to tie the game, facing a fourth-and-one situation at Arizona's seven-yard line midway through the second quarter. Cardinals LB Mark Maddox dropped Dallas RB Emmitt Smith for a one-yard loss on the play and Arizona added a 37-yard Chris Jacke FG later in the quarter to give the Cards a 10-0 lead heading into halftime.

RB Adrian Murrell raced 74 yards to the Cowboys three-yard line on the second play of the third quarter, followed by a 3-yard TD pass from Jake Plummer to Larry Centers that gave the Cardinals a 17-0 lead that was never threatened. Another Jacke field goal from 46 yards out capped the scoring for the Cardinals in the fourth quarter. The Arizona defense's shutout bid ended with 3:33 remaining on a six-yard TD pass from Aikman to WR Billy Davis.

	1	2	3	4	OT	F
CARDINALS	7	3	7	3	_	20
COWBOYS	0	0	0	7	_	7

Team	Qtr.	Time	Scoring Play	Score
CARDS	1	2:47	Murrell 12-yard pass from Plummer (Jacke kick)	7-0
CARDS	2	0:19	Jacke 37-yard field goal	10-0
CARDS	3	13:44	Centers 3-yard pass from Plummer (Jacke kick)	17-0
CARDS	4	12:55	Jacke 46-yard field goal	20-0
Cowboys	4	3:33	Davis 6-yard pass from Aikman (Cunningham kick)	20-7

# **STATISTICS**

	AZ	DAL
First Downs	14	20
Rushes-Yards	29-133	20-96
Net Passing Yards	213	164
Total Net Yards	346	260
Passing (A-C-I)	36-19-2	49-22-3
Sacked by Opp	0-0	4-27
Punts-Average	8-37.9	6-41.3
Fumbles-Lost	0-0	2-0
Penalties	7-55	5-35
Time of Possession	30:02	29:58

Weather: 48 degrees, Wind: N 28 mph

# RUSHING

**CARDS:** Murrell 12-95; Bates 11-32; Centers 3-5; Plummer 3-1.

**Cowboys:** Smith 16-74; Williams 3-22: Aikman 1-0.

# PASSING

**CARDS:** Plummer 19-36, 213 yds, 2 TD, 2 INT.

**Cowboys:** Aikman 22-49, 191 yds, TD, 3 INT.

# RECEIVING

CARDS: Moore 5-41; Sanders 3-72; Metcalf 3-48; Centers 3-16, TD; Murrell 2-16, TD; Gedney 2-15; McWilliams 1-5.

**Cowboys:** Jeffers 7-92; Irvin 4-32; Davis 4-25, TD; Bjornson 2-12; Williams 2-6; Smith 1-10; Clay 1-9; Johnston 1-5.

# **NFC DIVISIONAL PLAYOFF**

VIKINGS 41, CARDINALS 21

JANUARY 10, 1999

METRODOME - (63,760)



Arizona's playoff run ended in Minnesota with a 41-21 loss to the highscoring Vikings who turned three Cardinals turnovers into 17 points.

After the Vikings drove 80 yards in 13 plays in their opening possession to take a 7-0 lead on RB LeRoy Hoard's first rushing TD, interceptions of QB Jake Plummer on the first two possessions of the second quarter quickly turned into 10 points for a 17-0 Vikings advantage by the time the Cardinals had run five offensive plays. Minnesota, fielding the highest scoring offense in NFL history up to that point, registered 416 total net yards (228 passing, 188 rushing), cracking the 400-yard plateau for the ninth time and the 40-point mark for the fifth time. The Vikings also converted eight-of-11 third-down plays.

RBs Hoard and Robert Smith caused the most damage, with the former tallying three TD while the latter accounted for 124 rushing yards. Record setting rookie WR Randy Moss posted the other Minnesota TD. Vikings safety Robert Griffith recorded both INTs for the Vikings. Cardinals Pro Bowl cornerback Aeneas Williams gave the Cardinals, trailing 7-0, early life with an end zone INT and 47-yard return on the first play of the second quarter to thwart a Minnesota drive that reached Arizona's seven-yard line.

Short yardage back Mario Bates scored all three Arizona TDs on one-yard runs to set the team postseason single-game rushing TDs record. Arizona held Minnesota sackless for the second consecutive postseason game and for the third time in four weeks. The Cards were flagged for a season-high 13 penalties. RB Adrian Murrell contributed 15 rushes for 62 yards and three receptions for 52 yards. The Cardinals finished the season with 10 wins for the first time since 1976 (10-4).

	1	2	3	4	OT	F
CARDINALS	0	7	7	7	_	21
VIKINGS	7	17	10	7	_	41

Team	Qtr.	Time	Scoring Play	Score
Vikings	1	7:40	Hoard 1-yard run (Anderson kick)	0-7
Vikings	2	12:45	Glover 15-yard pass from Cunningham (Anderson kick)	0-14
Vikings	2	11:24	Anderson 34-yard field goal	0-17
CARDS	2	7:12	Bates 1-yard run (Jacke kick)	7-17
Vikings	2	0:24	Hoard 16-yard pass from Cunningham (Anderson kick)	7-24
CARDS	3	7:25	Bates 1-yard run (Jacke kick)	14-24
Vikings	3	3:59	Anderson 20-yard field goal	14-27
Vikings	3	1:31	Moss 2-yard pass from Cunningham (Anderson kick)	14-34
CARDS	4	11:45	Bates 1-yard run (Jacke kick)	21-34
Vikings	4	4:33	Hoard 6-yard run (Anderson kick)	21-41

# **STATISTICS**

	AZ	MIN
First Downs	23	26
Rushes-Yards	23-74	. 36-188
Net Passing Yards	242	228
Total Net Yards	316	416
Passing (A-C-I)	41-23-2	28-17-1
Sacked by Opp	0-0	1-8
Punts-Average	2-36.0	1-44.0
Fumbles-Lost	2-1	0-0
Penalties	13-68	9-38
Time of Possession	26:24	33:36

Weather: Indoors

#### RUSHING

CARDS: Murrell 15-62; Plummer 4-9; Bates 4-3, 3 TD.
Vikings: Smith 19-124; Hoard 11-44, 2 TD; Palmer 2-13; Cunningham 3-6; Evans 1-1.

# **PASSING**

**CARDS:** Plummer 23-41, 242 yds, 0 TD, 2 INT. **Vikings:** Cunningham 17-27, 236,

Vikings: Cunningham 17-27, 23 3 TD, INT; Palmer 0-1, 0 Yds.

# RECEIVING

CARDS: Moore 6-91; Centers 6-45; Sanders 4-30; Murrell 3-52; Metcalf 2-9; Gedney 1-8; McWilliams 1-7. Vikings: Carter 5-82; Moss 4-73, TD; Glover 3-22, TD;

4-73, TD; Glover 3-22, TD; Palmer 2-29; Smith 2-14; Hoard 1-16, TD.



#### NFC WILD CARD GAME

CARDINALS 30, FALCONS 24 JANUARY 3, 2009 UNIV. OF PHOENIX STADIUM – (62.848)



Playing their first postseason contest in a decade and first home playoff game since 1947, the Cardinals took on 11-5 Atlanta. The high-powered Falcons entered the game with the league's #2 rusher (RB Michael Turner) and the Offensive Rookie of the Year (QB Matt Ryan). But the Cards defense was sensational, bottling up Turner (42 rushing yards and 2.3 yards/carry were both season lows), harass Ryan (2 INTs, 1 fumble and 3 sacks), and scoring points on its own with a TD and safety. The offense was also strong as Edgerrin James led a revitalized ground game while Kurt Warner and Larry Fitzgerald made big plays in the passing game. It all added up to a 6-point Arizona win before a raucous sellout crowd.

On the Cards first scoring drive, it was 3 James runs that perfectly set-up a flea-flicker. James took the hand-off, then flipped it back to Warner who fired 42 yards downfield to Fitzgerald who leapt between two defenders to come down with the ball in the end zone. Early in the 2nd, Atlanta got on the board with a 30-vard Jason Elam FG but the Cards answered quickly. On 3rd-n-9, Warner tossed a short pass to Anguan Boldin who turned upfield and raced 71 yards down the left sideline for the TD. The Falcons would come back. Turner's 7-yard TD run with 2:55 left in the 1st half capped a 14-play, 77-yard drive. On the 3rd play of the next drive, Warner's pass went off the hands of Jerheme Urban and was INT'd by Chevis Jackson at the AZ23, setting up a Ryan TD pass to TE Justin Peelle that made it 17-14 Atlanta at the half.

On the 2nd snap after intermission, DT Darnell Dockett made the game's pivotal play when he blew up a hand-off between Ryan and Turner. FS Antrel Rolle picked the ball out of the air and returned it 27 yards for the go-ahead TD. After the next two Atlanta drives went 3-n-out, the Cards took over at their own 24 with 10:31 to go in the 3rd. Through a mix of run & pass, including a 6-yard Warner scramble on 3rd-n-5, the Cards chewed 7:43 off the clock on a long drive that ended with Tim Hightower's 4-yard TD run. Rookie CB Dominique Rodgers-Cromartie ended the next series with a pick off Ryan. That drive ended with a Ben Graham punt that was downed at the ATL3 and on the next play, Antonio Smith sacked Ryan in the end zone for a safety. The Falcons scored on a 5-yard Roddy White TD pass from Ryan with 4:19 to go to trim it to 6 and AZ then took over at its own 20 with 4:19 to go. Two first downs forced Atlanta to burn all 3 timeouts. Then facing a 3rd-n-16 at the ATL46 with 2:17 left, Warner hit TE Stephen Spach with a 23-yard pass that effectively ended the game.

	1	2	3	4	OT	F
FALCONS	0	17	0	7	_	24
CARDINALS	7	7	14	2	_	30

Team	Qtr.	Time	Scoring Play	Drive	Score
CARDS	1	10:28	Fitzgerald 42-yard pass from Warner (Rackers kick)	4-63, 2:03	0-7
Falcons	1	10:00	Elam 30-yard FG	14-80, 7:31	3-7
CARDS	2	8:58	Boldin 71-yard pass from Warner (Rackers kick)	3-72, 1:02	3-14
Falcons	2	2:55	Turner 7-yard run (Elam kick)	14-77, 6:03	10-14
Falcons	2	0:23	Peele 2-yard pass from Ryan (Elam kick)	6-23, 1:40	17-14
CARDS	3	14:08	Rolle 27-yard fumble return (Rackers kick)		17-21
CARDS	3	2:48	Hightower 4-yard run (Rackers kick)	14-76, 7:43	17-28
CARDS	4	12:37	Ryan sacked in EZ by A. Smith		17-30
Falcons	4	4:15	White 5-yard pass from Ryan (Elam kick)	9-58, 3:36	24-30

# **STATISTICS**

	AIL.	74
First Downs	20	15
Rushes-Yards	24-60	28-86
Net Passing Yards	190	271
Total Net Yards	250	357
Passing (A-C-I)	40-26-2	32-19-1
Sacked by Opp		
Punts-Average	5-42.4	6-39.8
Fumbles-Lost	2-1	0-0
Penalties	6-52	6-47
Time of Possession	29:58	30:02

### Weather: Indoors

# RUSHING

Falcons: Turner 18-42, TD; Norwood 2-12; Ryan 4-6. CARDS: James 16-73; Hightower 6-23, TD; Warner 4-0; Arrington 1-(-2).

#### PASSING

Falcons: Ryan 26-40, 199 yds, 2 CARDS: Warner 19-32, 271 yds, 2 TD, 1 INT.

# RECEIVING

1-(-3).

ΔΤΙ

Falcons: White 11-84, TD; Jenkins 5-51; Peelle 3-11, TD; Finneran 2-11; Pollard 2-7; Norwood 1-28; Turner 1-7; Douglas 1-0. CARDS: Fitzgerald 6-101, TD; Spach 3-34; Boldin 2-72, TD; Breaston 2-39: Urban 2-7: James 1-9: Patrick 1-8; T. Smith 1-4; Arrington

# **CARDINALS 33, PANTHERS 13**

# **NFC DIVISIONAL PLAYOFF**

JANUARY 10, 2009 BANK OF AMERICA STADIUM – (73,695)



In a Divisional Playoff match-up at Carolina, all the numbers were stacked against the Cards. They were 0-5 on the east coast in '08 and were facing the only NFL team that went 8-0 at home. Even before it was known that Pro Bowl WR Anguan Boldin would miss the game with a hamstring injury, few if any gave the Cards a chance against #2 seed Carolina. But when Saturday evening came and the game was played, it was all Arizona. The Panthers produced TDs on their first drive of the game and their last but in between the Cards scored 33 unanswered points. The defense forced 6 Jake Delhomme turnovers (5 INTs and a fumble) and the Cards got 23 of their 33 points off them. WR Larry Fitzgerald was again spectacular, finishing with a team playoff record 166 yards on 8 catches with a TD while the Cards held his Panther all-pro counterpart Steve Smith without a catch until the final minute of the third.

The Panthers took the opening kickoff to midfield and a 31-yard DeAngelo Williams run took it to the 9 before Jonathan Stewart punched it in. Later in the quarter, Fitzgerald's catch-n-run gained 41 on 3rd-n-2 and that led to a 3-yard Tim Hightower TD catch from Kurt Warner that tied it at 7. On the next play from scrimmage, DE Antonio Smith stripped Delhomme on a sack and recovered the fumble himself at the CAR13. That led to a 4-yard Edgerrin James run and a 14-7 score. The Panthers moved to the AZ15 on the next drive thanks to a 45-yard pass interference call but CB Dominique Rodgers-Cromartie picked off Delhomme at the goal line. Neil Rackers then extended the lead to 20-7 with FGs on the next two AZ drives. A Gerald Haves INT halted Carolina's following drive on the first play. It was followed by Fitzgerald's 29-yard catch and pylon dive that made it 27-7 at intermission.

The only points of the 3rd quarter came when Antrel Rolle gathered in a Delhomme pass tipped by Rodgers-Cromartie and WR Steve Smith and returned the INT to the CAR26. That set up Rackers' 33-yard FG that made it 30-7. Arizona then ended the first two Panther drives of the 4th quarter with INT's by Ralph Brown and Rod Hood, respectively. Rackers fourth FG of the game made it 33-7 with 3:10 to go and only an 8-yard TD catch by Smith in the final minute made it 33-13.

	1	2	3	4	OT	F
CARDINALS	14	13	3	3	_	33
PANTHERS	7	0	0	6	_	13

Team	Qtr.	Time	Scoring Play	Drive	Score
Panthers	1	11:56	Stewart 9-yard run (Kasay kick)	5-50, 3:04	0-7
CARDS	1	2:43	Hightower 3-yard pass from Warner (Rackers kick)	6-60, 3:39	7-7
CARDS	1	1:47	James 4-yard run (Rackers kick)	2-13, 0:50	14-7
CARDS	2	10:16	Rackers 49-yard FG	9-49, 4:32	17-7
CARDS	2	5:28	Rackers 30-yard FG	8-49, 3:39	20-7
CARDS	2	3:32	Fitzgerald 29-yard pass from Warner (Rackers kick)	3-44, 1:39	27-7
CARDS	3	4:40	Rackers 32-yard FG	6-11, 3:12	30-7
CARDS	4	3:10	Rackers 20-yard FG	13-48, 7:37	33-7
Panthers	4	0:50	Smith 8-yard pass from Delhomme (pass failed)	10-79, 2:20	33-13

### **STATISTICS**

	AZ	CAR
First Downs	21	
Rushes-Yards	43-145	15-75
Net Passing Yards	215	194
Total Net Yards	360	269
Passing (A-C-I)	32-21-1	34-17-5
Sacked by Opp	1-5	2-11
Punts-Average	4-43.5	4-48.0
Fumbles-Lost	0-0	1-1
Penalties	5-65	6-40
Time of Possession	38:49	20:11

Weather: 45 degrees, 60% humidity, Winds SW 10 mph, Cloudy and intermittent rain

### RUSHING

Δ7

CARDS: Hightower 17-76; James 20-57, TD; Arrington 2-11; Warner 3-1: Smith 1-0.

Panthers: Williams 12-63; Stewart 3-12, TD.

### **PASSING**

CARDS: Warner 21-32, 220 yds, 2 TD, 1 INT.

Panthers: Delhomme 17-34, 205 vds, 1 TD, 5 INT.

#### RECEIVING

CARDS: Fitzgerald 8-166, TD: Breaston 4-28; Arrington 3-10; Urban 2-5; James 1-9; Castille 1-3; Hightower 1-3, TD; Doucet 1-(-4). Panthers: Muhammad 5-55: Stewart 3-39; Rosario 3-28; S. Smith 2-43, TD; Jarrett 2-27; Hoover 1-7: Williams 1-6.



# **NFC CHAMPIONSHIP GAME**

# CARDINALS 32, EAGLES 25



JANUARY 18, 2009 UNIV. OF PHOENIX STADIUM - (70,650)

In a match-up no one foresaw, the Cardinals hosted the Eagles Championship Game with the chance to advance to Super Bowl XLIII. Before an electric sell-out crowd, the Cards jumped out to a 24-6 halftime lead thanks to three Kurt Warner TD passes to Larry Fitzgerald against an Eagles defense that had not allowed a passing TD in 5 games. Philly then scored 19 unanswered points in the late 3rd and early 4th to take a 25-24 lead. The Cards, however, responded with a drive no one will soon forget. It was a 14-play, 72-yard masterpiece that chewed 7:52 off the clock and ended with Warner's game-winning TD pass to RB Tim Hightower. The TD stamped the Cardinals ticket to the Super Bowl that was made possible by another stellar outing from Fitzgerald. The all-pro WR topped 100 yards for the 5th straight game and tied the NFL record with 3 straight in the postseason with a 9-catch, 152-yard, 3-TD performance.

On the game's opening drive, the Cards moved 80 yards in 9 plays and opened

the scoring with a 9-yard Warner-Fitzgerald TD connection. Philly came right back with a 45-yard David Akers FG but he missed a 47-yarder on the following drive. That gave Arizona the ball at its own 38 and on the first play the lead grew to 14-3. Warner handed off to J.J. Arrington who ran right, threw it back to Warner who then tossed it deep to Fitzgerald who hauled it in for a 62-yard TD. After another Akers FG, Warner then capped a 73-yard drive with a 1-yard pass to Fitzgerald that made it 21-6 with 3:06 in the 2nd. AZ successful executed a surprise pooch kick and recovery but the officials inadvertently misruled the ball dead. After a Philly punt, the Cards got the ball back at their own 16 with 1:31 to go and moved into position for a 49-yard Neil Rackers FG.

The Eagles cut the lead to 24-19 in the 3rd when consecutive drives ended with

Donovan McNabb TD passes to TE Brent Celek (6 and 31 yards). With 10:45 to go, McNabb's deep pass deflected off the hands of CB Dominique Rodgers-Cromartie and into the hands of WR DeSean Jackson for a 62-yard TD that put Philly up 1 when the 2-point try failed. After the score, the Cards took over at their own 28 with 10:39 to 2-point by fatter. Are the score, the cause who were at the form that 10.39 or 90. Six plays into the drive they faced a pivotal 4th-n-inches decision near midfield. Hightower ran right for 6 yards to pick it up and later put it across the goal-line 8 plays later on a TD catch-n-run on 3rd-n-goal from the 8. Warner on the drive was 5-5 for 56 yards including the game-winning TD pass. He then tossed a 2-point conversion to Ben Patrick to make it 32-25. Philly's ensuing drive reached the AZ47 but on 4th-n-10 from there McNabb's pass fell incomplete and the game was over.

2

EAGLES CARDINAL	.S		3 3 13 6 7 17 0 8		6 8	_	25 32	
Team	Qtr.	Time		Scori	ng Play		Drive	Score
CARDS	1	9:20		rald 9-ya r (Rackei	rd pass fro rs kick)	om	9-80, 5:4	0 0-7
Eagles	1	4:43	Akers 4	45-yard F	G		8-33, 4:37	3-7
CARDS	2	13:19		rald 62-y r (Rackei	ard pass f rs kick)	rom	1-62, 0:1	1 3-14
Eagles	2	9:02	Akers 3	Akers 33-yard FG			7-65. 4:17	6-14
CARDS	2	3:06		Fitzgerald 1-yard pass from Warner (Rackers kick)		9-73, 5:5	6 6-21	
CARDS	2	0:00	Racker	rs 49-yar	d FG		9-53, 1:3	1 6-24
Eagles	3	4:08	Celek 6 (Akers		ss from Mc	Nabb	13-90, 5:5	9 13-24
Eagles	3	0:49		31-yard pa ailed, wr)	ass from M	cNabb	6-61, 2:39	19-24
Eagles	4	10:45		Jackson 62-yard pass from McNabb (pass failed)		4-86, 2:15	25-24	
CARDS	4	2:53			ırd pass fr r-Patrick p		14-72, 7:5	2 25-32

# **STATISTICS**

	LUI	A4
First Downs	22	21
Rushes-Yards	97	102
Net Passing Yards	357	267
Total Net Yards		
Passing (A-C-I)	47-28-1	28-21-0
Sacked by Opp	2-18	2-12
Punts-Average	1-58.0	. 5-37.2
Fumbles-Lost	3-2	1-1
Penalties	7-64	3-15
Time of Possession	30:04	. 29:56

#### Weather: Indoors

# RUSHING

Eagles: Westbrook 12-45; McNabb -32; Buckhalter 4-21. CARDS: James 16-73; Hightower 11-33; Arrington 2-(-4).

### **PASSING**

**Eagles:** McNabb 28-47, 375 yds, 3 TD, 1 INT. CARDS: Warner 21-28, 279 yds, 4 TD, 0 INT.

# RECEIVING

DHI

Eagles: Celek 10-82, 2 TD; Jackson 6-92, TD; Curtis 4-122; Westbrook 2-26; Avant 2-23; Baskett 1-14; Buckhalter 1-12; L. Smith 1-5;

Lewis 1-(-2). CARDS: Fitzgerald 9-152, 3TD; Boldin 4-34; Pope 2-21; Urban 1-18; Arrington 1-16; James 1-16; Breaston 1-10; Hightower 1-8; Warner 1-4.

# **SUPER BOWL XLIII**



# **STEELERS 27, CARDINALS 23**



FEBRUARY 1, 2009 RAYMOND JAMES STADIUM - (70,774)

Making their first-ever Super Bowl appearance, the Cardinals battled back from a 20-7 4th quarter deficit against the Steelers and took a 23-20 lead with 2:37 remaining. However, Pittsburgh responded with a game-winning drive and earned their 6th title thanks to a TD with 0:35 on the clock. After catching just one pass thru 3 quarters, WR Larry Fitzgerald finished with 7 grabs for 127 yards and 2 TDs. It allowed him to shatter the NFL postseason records and establish new marks with 30 catches, 456 yards, and 7 receiving TDs.

After Arizona won the opening toss and chose to defer, Pittsburgh marched downfield and Ben Roethlisberger appeared to score a 1-yard TD on a 3rd down scramble. However, when the Cards successfully challenged the spot, the Steelers came away with just a FG. After a holding penalty killed the ensuing AZ drive, the Steelers went 79 yards in 11 plays and took a 10-0 lead on a 1-yard Gary Russell run. On the next series a 45-yard catch-and-run by WR Anquan Boldin took it to the 1 and Warner hit TE Ben Patrick with a TD pass from there. The teams then traded punts but just before the 2:00 warning, Roethlisberger's pass was tipped at the line by DT Bryan Robinson and INT'd at the Steeler 34 by LB Karlos Dansby. With 0:18 left the Cards had advanced to the 1 and used their final timeout. What followed was the game's pivotal play. Warner's quick slant to Boldin was picked at the goal-line by LB James Harrison, who rumbled 100 yards down the right sideline as the half expired. After replay confirmation, the dramatic turn of events had put Pittsburgh up 17-7.

Arizona's opening drive of the 2nd half appeared to end on a Warner fumble but another AZ challenge again reversed the initial call and the drive instead ended on a punt. Pittsburgh then consumed most of the 3rd quarter with a long drive that was aided by several flags from referee Terry McAulay's crew. The 16-play drive ultimately ended in a FG that made it 20-7. With 11:30 to go, the Cards took over at their own 13 and went to the no huddle. The drive consisted entirely of 8 Warner completions for 87 yards and ended on a 1-yard Fitzgerald TD grab. After again trading punts, the Steelers took over at their own 1 and on the 2nd play, a holding call in the end zone resulted in a safety that trimmed the Pittsburgh lead to 20-16. Following the free kick, the Cards took over at their own 36 with 2:53 to go. After an incompletion, Warner hit Fitzgerald at midfield and the WR raced down the middle of the field with the go-ahead TD that covered 64 yards in all. The lead would be short-lived. Pittsburgh took over at its own 22 with 2:30 left and a holding penalty on 1st down backed them up to the 12. Two first downs moved them near midfield and a 40-yard completion to game MVP Santonio Holmes took it to the 6. Two plays later, Holmes came down among 3 defenders and tip-toed the sideline with the winning TD on a play that was upheld by replay. A last-chance Cardinal drive reached the Steeler 44 with 0:15 left but then Warner was ruled to have fumbled before passing and the Steelers recovered. The game ended without McAulay looking at the play.

			1	2	3	4	OT	F
STEELERS CARDINAL			3	14 7	3 0	7 16	_	27 23
Team	Qtr.	Time		Scori	ng Play		Drive	Score
Steelers	1	9:45	Reed	18-yard FG	i		9-71, 5:15	3-0
Steelers	2	14:01	Russe	ll 1-yard rı	ın (Reed ki	ick)	11-69, 7:12	10-0
CARDS	2	8:34		k 1-yard p ers kick)	pass from	Warner	9-83, 5:27	10-7
Steelers	2	0:00	Harris (Reed		rd INT retu	rn		17-7
Steelers	3	2:11	Reed	21-yard FG	i		16-79, 8:39	20-7
CARDS	4	7:33		erald 1-yaı er (Racker	rd pass fro s kick)	m	8-87, 3:57	20-14
CARDS	4	2:58		y – Holdin ⁄ig in end	g penalty zone	on		20-16
CARDS	4	2:37		erald 64-y er (Racker	ard pass fi s kick)	rom	2-64, 0:21	20-23
Steelers	4	0:35		es 6-yard p lisberger (			8-78, 2:02	27-23

# **STATISTICS**

۸7

PIT	
First Downs	23
Rushes-Yards 25-58	. 12-33
Net Passing Yards	374
Total Net Yards	407
Passing (A-C-I)	
Sacked by Opp	
Punts-Average3-46.3	
Fumbles-Lost 0-0	
Penalties	
Time of Possession 33:01	

Weather: Mostly cloudy, 66 degrees, humidity 43%, wind ENE 1 mph RECEIVING

# RUSHING

Steelers: Parker 19-53; Moore 1-6; Roethlisberger 3-2; Russell 2-(-3), TD. **CARDS:** James 9-33; Warner 1-0;

Hightower 1-0; Arrington 1-0.

# **PASSING**

**Steelers:** Roethlisberger 21-30, 256 yds, 1 TD, 1 INT. CARDS: Warner 31-43, 377 yds, 3 TD, 1 INT.

Steelers: Holmes 9-131, TD; Miller 5-57; Ward 2-43; Washington 1-11; Davis 1-6; Spaeth 1-6; Moore 1-4; Parker 1-(-2).

CARDS: Boldin 8-84; Fitzgerald 7-127, 2 TD; Breaston 6-71; James 4-28; Arrington 2-35; Hightower 2-13; Urban 1-18; Patrick 1-1, TD.



### NFC WILD CARD GAME

**CARDINALS 51, PACKERS 45 (OT)** JANUARY 10, 2010 UNIV. OF PHOENIX STADIUM – (61,926)



It was the highest-scoring playoff game in NFL history and certainly among the greatest ver. The Cards and Packers combined for 96 points, 13 touchdowns and over 1,000 total

It was the highest-scoring playoff game in NFL history and certainly among the greatest ever. The Cards and Packers combined for 96 points, 13 touchdowns and over 1,000 total yards. While the offenses were explosive, it was the AZ defense that came up with the game-winning score on the first series of 0T when CB Michael Adams sacked Aaron Rodgers; LB Karlos Dansby snatched the ball midair and returned it for a TD. It was one of three huge defensive plays by Dansby, Against the NFL'S #2 defense, The Cards jumped out to a 17-0 early lead and led 31-17 early in the 3rd quarter. Green Bay then stormed back behind an inspired effort from Rodgers, tying the game at 38 and again at 45. But while the Packer QB was incredibly good, Arizona's Kurt Warner was even better and cemented his place among the league's greatest postseason passers. He threw for 379 yards and amazingly had more TD passes (5) than incompletions (4). Starting in place of Anguan Boldin (ankle), Steve Breaston had 7 catches for 125 yards and a TD while #3 WR Early Doucet was 6-77-2TDs. Green Bay entered the game with an NFL-best +24 turnover ratio but the Cards converted wo early Packer miscues. On the game's first snap, Dansby deflected a Rodgers pass that Dominique Rodgers-Cromartie INT'd. After Tim Hightower turned it into a TD, Dansby ended the next GB drive with a forced fumble of Donald Driver that Alan Branch recovered. Doucet cashed in on that takeaway with the first of his 2 TD passes that helped the Cards build a 24-10 lead. A Warner-to-Fitzgerald TD on the opening drive of the 2nd half made it 31-10 but the Pack scored quickly with two Rodgers TD passes and a successful on-side kick in between. A 42-yard Beanie Wells run led to another Fitzgerald TD catch but the Pack answered with a Rodgers scoring pass to James Jones that capped 5 straight TD drives to open the 2nd half. After Arizonais only punt of the day, GB tied it at 38 on a 1-yard run by FB John Kuhn early in the 4th. Warner responded with an 80-yard frive and put the Cards back ahe

	1		3	4	UI	г
PACKERS	0	10	14	21	0	45
CARDINALS	17	7	14	7	7	51

CARDINAL	.S		17 7 14 7			7 7	
Team	Qtr.	Time	Scor	ing Play		Drive	Score
CARDS	1	11:04	Hightower 1-yar	d run (Rackers ki	ck)	7-40, 3:38	0-7
CARDS	1	9:16	Doucet 15-yar Warner (Racke			2-22, 0:48	0-14
CARDS	1	0:34	Rackers 23-ya	rd FG		9-54, 5:20	0-17
Packers	2	6:52	Rodgers 1-yard	run (Crosby kick	)	6-52, 4:14	7-17
CARDS	2	2:16	Doucet 15-yar Warner (Racke			8-79, 4:36	7-24
Packers	2	0:00	Crosby 20-yard	FG		8-73, 2:16	10-24
CARDS	3	11:15	Fitzgerald 33- Warner (Racke	yard pass from ers kick)		6-80, 3:45	10-31
Packers	3	7:20	Jennings 6-yar (Crosby kick)	d pass from Rodg	jers	10-80, 3:55	17-31
Packers	3	4:07	Nelson 10-yard (Crosby kick)	pass from Rodge	ers	8-57, 3:13	24-31
CARDS	3	2:34	Fitzgerald 11- Warner (Racke	yard pass from ers kick)		3-73, 1:33	24-38
Packers	4	14:08	J. Jones 30-ya Rodgers (Crosb			8-80, 3:26	31-38
Packers	4	10:57	Kuhn 1-yard ru	n (Crosby kick)		3-67, 0:56	38-38
CARDS	4	4:55	Breaston 17-y Warner (Racke			11-80, 6:02	38-45
Packers	4	1:52	Havner 11-yard (Crosby kick)	pass from Rodge	ers	7-71, 3:03	45-45
CARDS	0T	13:42	Dansby 17-yar	d fumble return			45-51

# **STATISTICS**

	GB	AZ
First Downs	32	30
Rushes-Yards	20-90	. 23-156
Net Passing Yards	403	375
Total Net Yards	493	531
Passing (A-C-I)	42-28-1	.33-29-0
Sacked by OppYL		
Punts-Average		
Fumbles-Lost	3-2	3-1
Penalties	8-76	9-56
Time of Possession	29:51	31:27

### Weather: Indoors

# RUSHING

Packers: Grant 11-65; Rodgers 3-13, TD; Jackson 2-6; Green 3-5; Kuhn

CARDS: Wells 14-91; Breaston 1-28; Hightower 7-19, TD; Stephens-Howling 1-18.

# PASSING

Packers: Rodgers 28-42, 422 yds, 4 TD, 1 INT. CARDS: Warner 29-33, 379 yds, 5 TD. 0 INT.

# RECEIVING

Packers: Jennings 8-130, TD; Finley 6-159; Driver 4-43; Jones 3-50, TD; Grant 2-18; Havner 2-16, TD; Nelson 1-10, TD; Jackson 1-(-1); Kuhn 1-(-3). CARDS: Breaston 7-125, TD; Fitzgerald 6-82, 2 TD; Doucet 6-77, 2 TD; Patrick 3-42; Hightower 3-21; Stephens-Howling 3-19;

# **SAINTS 45, CARDINALS 14**

# **NFC DIVISIONAL PLAYOFF**

JANUARY 16, 2010 LOUISIANA SUPERDOME – (70,149)



Six days after out-dueling the Packers in an explosive Wild Card game, the Cardinals saw their season end in New Orleans against the #1 seeded Saints. RB Tim Hightower raced 70 yards for a TD on the game's first play from scrimmage but after that the Cards faced an uphill battle most of the day. The Saints scored TDs on 5 of their first 6 offensive drives, twice capitalizing on AZ turnovers that gave them short fields. They also took advantage of a depleted Arizona defense that began the game without starting MLB Gerald Hayes (ankle) and in the first quarter lost two more starters – CB Dominique Rodgers-Cromartie (knee) and FS Antrel Rolle (head). After Hightower's TD run gave the Cards the early lead, the Saints responded

with a 10-play, 70-yard drive that ended with Lydell Hamilton's 1-yard run. On the next snap, Kurt Warner hit Jerheme Urban on a 28-yard pass down the mid-dle but Urban fumbled it over to the Saints at the AZ37. Drew Brees made the Cards pay 4 plays later when he connected with Jeremy Shockey on a 17-yard scoring pass. The next N.O. drive saw the Cards lose Rolle & Rogers-Cromartie and it ended when Reggie Bush reversed field on a 46-yard TD run that made it 21-7. Arizona then made it a one-score game when Warner led a 9-play, 80-yard drive and Beanie Wells scored from 4 yards out. However, the Saints kept their foot on the accelerator. One play after a 26-yard completion to Marques Colston, Brees connected on a 44-yard flea-flicker to Devery Henderson that made it 28-14. On the 2nd play of the ensuing AZ drive, Warner was INT'd by DE Will Smith at the line of scrimmage and then leveled on the return by a clean block from DE Bobby McCray. When Warner headed to the locker room to have his chest examined, Matt Leinart led the Cards into position for a FG but Neil Rackers missed from 51 yards out as the first half expired.

Warner returned to start the 2nd half but the Cards were never able to cut into the Saints lead. A 43-yard Garrett Hartley FG made it 38-14 and later in the 3rd, Bush's 83-yard punt return TD provided the final dagger.

	1		J	4	UI	
CARDINALS	7	7	0	0	_	14
SAINTS	21	14	10	0	_	45

Team	Qtr.	Time	Scoring Play	Drive	Score
CARDS	1	14:41	Hightower 70-yard run (Rackers kick)	1-70, 0:19	7-0
Saints	1	9:17	Hamilton 1-yard run (Hartley kick)	10-72, 5:24	7-7
Saints	1	7:02	Shockey 17-yard pass from Brees (Hartley kick)	4-37, 1:58	7-14
Saints	1	2:31	Bush 46-yard run (Hartley kick)	5-77, 2:54	7-21
CARDS	2	9:40	Wells 4-yard run (Rackers kick)	9-80, 5:07	14-21
Saints	2	6:48	Henderson 44-yard pass from Brees (Hartley kick)	6-83, 2:52	14-28
Saints	3	1:10	Colston 2-yard pass from Brees (Hartley kick)	8-27, 4:38	14-35
Saints	3	8:26	Hartley 43-yard FG	6-39, 2:10	14-38
Saints	3	6:42	Bush 83-yard punt return (Hartley kick)		14-45

### **STATISTICS**

	AZ	NO
First Downs	15	27
Rushes-Yards	15-101	. 34-171
Net Passing Yards	258	247
Total Net Yards		
Passing (A-C-I)	. 36-24-1	.32-23-0
Sacked by OppYL		
Punts-Average		
Fumbles-Lost		
Penalties	3-22	6-44
Time of Possession		

#### Weather: Indoors

# RUSHING

CARDS: Hightower 6-87, TD; Wells 5-7, TD; Stephens-Howling 2-4; Wright 1-3; Warner 1-0.

Saints: Bush 5-84, TD; Thomas 13-52; Hamilton 5-23, TD; Bell 6-11; Meachem 1-4; Thomas 1-0; Brees 3-(-3).

### PASSING

CARDS: Warner 17-26, 205 yds, 0 TD, 1 INT; Leinart 7-10, 61 yds, 0 TD, 0 INT. Saints: Brees 23-32, 247 yds, 3

### RECEIVING

CARDS: Doucet 8-68; Fitzgerald 6-77; Breaston 4-52; Hightower 3-27; Urban 2-34; Becht 1-8. Saints: Colston 6-83, TD; Henderson 4-80, TD; Bush 4-24; Thomas 4-18; Shockey 3-36, TD;



#### **NFC WILD CARD GAME**

# **PANTHERS 27, CARDINALS 16**

JANUARY 3, 2015 BANK OF AMERICA STADIUM - (71.849)



The Cardinals finished the regular season 11-5, earning a Wild Card spot and trip to Carolina to take on the Panthers who captured the NFC South title by winning their last 4 games and finishing 7-8-1. Arizona had dealt with tremendous adversity all season, losing more than 20 players for more than 100 combined games due to injury and coming from behind in 9 of its 11 victories. But while they clawed back from a 10-point deficit to lead at halftime, this time they could not hold on. Arizona started its 3rd straight game with #3 QB Ryan Lindley (after injuries to both Carson Palmer & Drew Stanton) but had its hands full in both the run and pass games where they finished with just 27 and 51 net yards, respectively.

The Panthers jumped out to a 10-0 lead after they took advantage of outstanding field position on their first two series that resulted from a pair of AZ three-n-outs and short punts. The first drive started at the Carolina 48 and led to a 47-yard Graham Gano FG. The Panthers started their second drive at their own 43 and 8 plays later Jonathan Stewart scored on a 13-yard spinning run off the right side. Trailing by 10, the Cards were forced to punt on the next series but caught a break when returner Brenton Bersin mishandled it and Justin Bethel recovered at the Carolina 30. A 14-yard Larry Fitzgerald completion on 3rd-n-10 moved it to the 1 and led to Lindley's 1-yard TD pass to TE Darren Fells. It remained 10-7 after Gand missed a 43-yard FG try on the next series. Two drives later, the Panthers advanced to the AZ37 where they faced a 3rd-n-13. CB Antonio Cromartie picked off Cam Newton and returned the INT 50 yards to the AZ17 with 5 minutes left in the 1st half. Four plays later, RB Marion Grice scored from a yard out to put Arizona up 14-10 with 2:50 remaining in the 1st half. It was enough time for Carolina to move 59 yards in 9 plays and Gano's 39-yard FG made it a 1-point game at intermission.

On Arizona's first drive of the 2nd half, WR Michael Floyd appeared to have been interfered with on a 3rd down pass down the left sideline but it went unflagged and the Cards went 3-n-out. A short punt gave Carolina possession at the AZ39 to start their 2nd drive of the 3rd quarter. On the next snap, RB Fozzy Whittaker caught a short screen from Newton and took it 39 yards for a TD. It went from bad to worse on the ensuing kickoff when Ted Ginn fumbled inside the 10 and the Panthers recovered at the AZ3. The defense appeared to hold Carolina to a FG when Newton's 3rd-n-goal pass to TE Greg Olsen fell incomplete but SJ Boris Cheek questionably flagged Tony Jefferson for pass interference. On the next play Newton hit RB Mike Tolbert in the flat for a score; the 2 TDs in a 92 second span made it 27-14 Panthers. With 12 minutes to play LB Sam Acho hit Newton as he was passing and Rashad Johnson returned the empty-hand fumble to the AZB. On the next play Lindley's pass intended for Fitzgerald was INT'd by LB Luke Kuechley at the 5. The game's only other points came in the closing seconds when punter Brad Nortman took an intentional safety by running out of the end zone.

	1	2	3	4	OT	F
CARDINALS	0	14	0	2	_	16
Panthers	10	3	14	0	_	27

Team	Qtr.	Time	Scoring Play	Drive	Score
Panthers	1	11:27	Gano 47-yard FG	7-19, 2:03	0-3
Panthers	1	5:21	Stewart 13-yard run (Gano kick)	8-57, 3:51	0-10
CARDS	2	14:56	Fells 1-yard pass from Lindley (Catanzaro kick)	6-30, 2:15	7-10
CARDS	2	2:50	Grice 1-yard run (Catanzaro kick)	4-17, 2:04	14-10
Panthers	2	0:15	Gano 39-yard FG	9-59, 2:31	14-13
Panthers	3	5:36	Whittaker 39-yard pass from Newton (Gano kick)	1-39, 0:14	14-20
Panthers	3	4:04	Tolbert 3-yard pass from Newton (Gano kick)	3-3, 1:24	14-27
Panthers	4	0:03	Nortman tackled in end zone for a safety	_	16-26

# **STATISTICS**

	AL	LAK
First Downs	8	25
3rd Down Eff. (Pct)	. 3-12 (25)	.5-13 (33)
Total Plays	`. 47	`.74
Avg. Gain		
Rushes-Yards		
Net Passing Yards	51	98
Total Net Yards	78	386
Passing (A-C-I)	28-16-2	32-18-1
Sacked by Opp		
Punts-Average	9-34.8	4-37.3
Fumbles-Lost	3-1	3-2
Penalties	7-38	8-80
Time of Possession	22:54	37:06
W 1 C	OOM Investigate Minds NE	C

Weather: Cloudy & rainy, 51 degrees, 82% humidity, Winds NE 6 mph

# RUSHING

CARDS: K. Williams 10-23; Taylor 3-3; Grice 1-1, TD; Hughes 1-0. Panthers: Stewart 24-123, TD; Newton 7-35; Williams 4-16; Tolbert 2-7; Cotchery 1-5; Whittaker 1-4, Nortman 2-(-2).

# PASSING

CARDS: Lindley 16-28, 82 yds, 1 TD, Panthers: Newton 18-32, 198 yds, 2 TD, 1 INT.

#### RECEIVING

۸7

CARDS: JoBrown 4-34; Fitzgerald CARDS: JoBrown 4-34; Fitzgerald 3-31; Carlson 3-25; Williams 3-0; Hughes 1-6; Fells 1-1, TD; Floyd 1-(-12); Taylor 0-2; Sendlein 0-(-5). Panthers: Benjamin 4-33; Brown 3-37; Ottchery 3-14; Whittaker 1-39, TD; Dickson 1-34; Bersin 1-6; Tolbert 1-1; Stewart 1-(-3).

#### INTERCEPTIONS CARDS: Cromartie 1-50

Panthers: Boston 1-11; Kuechley 1-1.

# **NFC DIVISIONAL PLAYOFF**

# **CARDINALS 26, PACKERS 20 (OT)**

JANUARY 16, 2016 UNIV. OF PHOENIX STADIUM - (65.089)



Meeting in the Divisional Playoff round, the Cards and Pack turned in one for the ages. The wild game featured 23 total points in the first 56:15 and then 23 more in the final 4:49. It saw the Cards come back from a 4th quarter deficit to lead late before the Packers completed a 41-yard Hail Mary as time expired to force overtime. But in the end, as it so often does, the game was decided by all-pro WR Larry Fitzgerald who cemented his place among the game's greatest postseason players. He caught 8 passes for a club playoff record 176 yards and a TD. His biggest plays came when AZ needed it most, including a 75-yard catch-n-run on the 1st play of OT after Aaron Rodgers had delivered a gut punch at the end of regulation.

The Cardinals struck first when Michael Floyd's toe-tapping catch of a Carson Palmer pass in the back of the end zone gave them a 7-0 lead. A 100-yard INT return TD by CB Patrick Peterson would have given the Cards a 14-0 lead but it was negated by penalty. Green Bay would then dominate possession thanks to back-toback 17-play drives that consumed more than 15 minutes in total. However, each ended in FGs rather than TDs and AZ led 7-6 at intermission.

The teams then opened the 3rd quarter by trading interceptions. First S Rashad Johnson picked off Rodgers but 3 plays later Ha Ha Clinton-Dix returned the favor with one off Palmer. RB Eddie Lacy then reeled off consecutive runs of 14 & 61 yards that set-up an 8-yard TD pass to WR Jeff Janis. With the Pack leading 13-7, AZ marched to the GB10 but had to settle for a 28-yard Chandler Catanzaro FG that cut it to 3. The next Cards drive also reached the 10 but Palmer's pass to John Brown in the end zone was picked by CB Damarious Randall. After another Pack punt, the Cards took over at their own 20 down 3 with 10:53 to go. In 13 plays they reached the GB9 when Palmer's pass into the end zone was deflected by Randall but ricocheted to Floyd for a TD. After the Packers turned it over on downs on 4 passes, AZ took over at the GB24 with 2:38 to go. Catanzaro's subsequent 36-yard FG made it 20-13 with 1:55 to play. Needing a TD to tie it, GB faced a 4th-n-20 from its own 4 when Rodgers completed a 60-yard deep ball to Janis that took it to the AZ36 with :21 left. Three plays later they faced a 2nd-n-15 from the AZ41 and time for one heave into the end zone. GB's prayers were answered when Janis came down with Rodgers' pass in the end zone with no time on the clock and the tadie down with roughes pass in the fail 2016 with in this of the clock and the stadium stunned. The crazy ending got crazier when referee Clete Blakeman had to re-do the OT coin toss because it didn't flip on his first try. AZ ultimately won it and started the extra period at its own 20. On the first snap, Palmer spun away from pressure before firing across the field to a wide open Fitzgerald. The veteran WR proceeded to weave his way all the way to the GB 5 on a 75-yard gain. Two plays later, a shovel pass to Fitz ended it.

	1	2	3	4	01	t
Packers	0	6	7	7	0	20
CARDINALS	7	0	3	10	6	26

Team	Qtr.	Time	Scoring Play	Drive	Score
CARDS	1	6:48	Floyd 8-yard pass from Palmer (Catanzaro kick)	11-42, 6:21	0-7
Packers	2	11:22	Crosby 28-yard FG	17-85, 7:31	3-7
Packers	2	0:57	Crosby 34-yard FG	17-71, 7:55	6-7
Packers	3	10:17	Janis 8-yard pass from Rodgers (Crosby kick)	6-81, 3:05	13-7
CARDS	3	5:05	Catanzaro 28-yard FG	10-74, 5:12	13-10
CARDS	4	3:44	Floyd 9-yard pass from Palmer (Catanzaro kick)	14-80, 7:09	13-17
CARDS	4	1:55	Catanzaro 36-yard FG	4-6, 0:43	13-20
Packers	4	0:00	Janis 41-yard pass from Rodgers (Crosby kick)	6-86, 1:55	20-20
CARDS	ОТ	13:55	Fitzgerald 5-yard pass from Palmer	3-80, 1:05	20-26

# **STATISTICS**

	GB	
First Downs		
3rd Down Eff. (Pct)	7-15 (47)	5-13 (38)
Total Plays	67	63
Avg. Gain		
Rushes-Yards		
Net Passing Yards		
Total Net Yards		
Passing (A-C-I)		
Sacked by Opp		
Punts-Average		
Fumbles-Lost		
Penalties		
Time of Possession		

Weather: Indoors

#### RUSHING

Packers: Lacy 12-89; Starks 7-23; Rodgers 2-21; Kuhn 1-2. CARDS: DJohnson 15-35; Ellington 3-3: JoBrown 1-2.

# PASSING

Packers: Rodgers 24-44, 261 yds, 2 TD, 1 INT. CARDS: Palmer 25-41, 349 yds, 3

# RECEIVING

Packers: Janis 7-145, 2 TD; RRodgers 5-45; Abbrederis 4-55; Starks 4-4; Kuhn 2-10:acy 2-2. CARDS: Fitzgerald 8-176, TD; DJohnson 6-43; JoBrown 5-82; Floyd

3-26, 2 TD; Fells 2-14; Nelson 1-8

### INTERCEPTION

Packers: Clinton-Dix 1-0; Randall 1-0. CARDS: RJohnson 1-1.



### **NFC CHAMPIONSHIP GAME**

# PANTHERS 49, CARDINALS 15

JANUARY 24, 2016 BANK OF AMERICA STADIUM – (74,294)



The NFC Championship Game featured the conference's top 2 seeds and league's top 2 offenses as the Cards (13-3) & Panthers (15-1) met in Charlotte with the dream of playing in Super Bowl 50. The dream quickly turned into a nightmare for Arizona. The Panthers scored on their first 3 offensive drives of each half and led 17-0 after one quarter, 24-7 at the half and ultimately won 49-15. They forced 7 Cardinal turnovers (4 INTs/3 fumbles) including 3 very costly ones late in the 2nd quarter when the Cards had a chance to re-claim momentum. It marked the 2nd straight year the Cards' season ended in Carolina and the loss denied Arizona the chance to advance to its 2nd Super Bowl in franchise history.

After a 45-yard Graham Gano FG put Carolina up 3-0, the next Panther drive started at the AZ49 thanks to a 32-yard Ted Ginn punt return. Five plays later, Ginn scored from 22 yards out on a reverse to make it 10-0. Arizona's 3rd straight drive ended in a punt but the defense had a chance to send the Panthers 3-n-out with a stop on 3rd-n-8 from the CAR14 . However, Newton hit Corey Brown with a 26-yard pass to the 40 and the WR broke one tackle to take it the rest of the way for an 86-yard score, Down 17-0 the Cards advanced to the CAR37. On 3rd-n-10, Carson Palmer was sacked by DT Kawann Short forcing a fumble that the Panthers recovered. After the AZ defense forced a 3-n-out, the Cards took over at their own 21 with 11:47 to play in the half. They would move 79 yards in 10 plays and David Johnson's 1-yard TD run made it 17-7. AZ then held Carolina without a 1st down and the ensuing punt was short. But as Patrick Peterson raced to catch the errant kick, he couldn't hold onto it and the Panthers recovered at the AZ46. Consecutive runs of 17 and 23 by RB Jonathan Stewart took it to the one and on 3rd-n-goal from there Newton was able to break the plane for a TD. On the next snap, Palmer's arm was hit by DE Charles Johnson forcing a fumble the Panthers recovered at the AZ31. Two plays later, though, Peterson INT'd Newton and returned it 72 yards to the 22 with :56 left. But on the very next play, Palmer's pass into the end zone was picked off by S Kurt Coleman allowing the Panthers to take a 24-7 lead into halftime.

Things got no better in the 2nd half for the Cards as another Gano FG and an 11-yard Newton run upped the lead to 34-7. Early in the 4th, Palmer's 21-yard TD pass to TE Darren Fells and a successful 2-point conversion made it 34-15 with . 14:16 remaining. However, the next 3 AZ drives would end in INTs, one of which was returned 22 yards for a TD by LB Luke Kuechly that provided the game's final points.

3

4

OT

2

1

CARDINAL Panthers	S	0 7 0 17 7 10							15 49
Team	Qtr.	Time	Sco	ring Play		Drive	Score		
Panthers	1	9:30	Gano 45-yard	FG		8-39, 3:56	0-3		
Panthers	1	4:31	Ginn 22-yard	run (Gano kid	ck)	5-49, 3:16	0-10		
Panthers	1	0:49		C.Brown 86-yard pass from Newton (Gano kick)		3-88, 0:59	0-17		
CARDS	2	5:55		D.Johnson 1-yard run (Catanzaro kick)		10-79, 6:03	7-17		
Panthers	2	1:56	Newton 1-yar	d run (Gano l	rick)	5-46, 2:49	7-24		
Panthers	3	7:50	Gano 21-yard	FG		11-80, 7:10	7-27		
Panthers	3	2:08	Newton 11-ya	ard run (Gano	kick)	8-79, 4:11	7-34		
CARDS	4	14:16		Fells 21-yard pass from Palmer (Nelson run)		10-80, 2:52	15-34		
Panthers	4	5:26	Funchess 5-ya Newton (New			9-84, 6:12	15-42		
Panthers	4	5:11	Kuechly 22-ya	ard INT return			15-49		

SIALISTICS		
	AZ	CAR
First Downs	21	21
3rd Down Eff. (Pct)	. 3-10 (30)	8-14 (57)
Total Plays		
Avg. Gain	4.8	7.2
Rushes-Yards	16-60	37-152
Net Passing Yards	227	324
Total Net Yards	287	478
Passing (A-C-I)	41-23-4	28-19-1
Sacked by Opp		
Punts-Average		
Fumbles-Lost	3-3	0-0
Penalties	8-51	5-45
Time of Possession	23:21	35:39

(Gano kick)

Weather: Clear, 39 degrees. Humidity 39%. Wind SW 4 mph.

# RUSHING

CARDS: DJohnson 15-60, TD; Fllington 1-0.

Panthers: Stewart 19-83; Newton 10-47, 2 TD; Ginn 1-22, TD; Tolbert 3-4; Whittaker 2-(-2); Anderson 2-(-2).

# PASSING

CARDS: Palmer 23-40, 235 yds, 1 TD, 4 INT; Fitzgerald 0-1, 0 yds.
Panthers: Newton 19-28, 335 yds,

# **RECEIVING**

CARDS: DJohnson 9-68; Fitzgerald 4-30; Floyd 3-37; Fells 2-36, TD; Nelson 2-25; JoBrown 2-23; JaBrown 1-16. **Panthers:** Olsen 6-113; CBrown 4-113, TD; Ginn 2-52; Funchess 2-21, TD; Cotchery 2-17; Stewart 2-5; Tolbert

# INTERCEPTION

CARDS: Peterson 1-72. Panthers: Coleman 2-0: Kuechly 1-22: Boston 1-5.



#### **NFC WILD CARD GAME**

**RAMS 34, CARDINALS 11** JANUARY 17, 2022 SOFI STADIUM - (70,625)



Back in the postseason for the first time since 2015, the 11-6 Cardinals earned a Wild Card berth and traveled to Los Angeles to take on the division champion Rams (12-5). The teams split the regular season series with the road team winning each and were now facing off in the NFL's first-ever Monday night Wild Card contest. Arizona entered the game bolstered by its historic road success in 2021 (8-1 during the regular season) as well as by team captain DL J.J. Watt, whose inspiring comeback saw him return to action following a devastating shoulder injury that kept him out of the final 10 regular season games.

Unlike the regular season, however, this Rams-Cards match-up was dominated by the home team. LA's defense forced 3-n-outs on the first 4 Arizona possessions and in that time its offense found the end zone twice. A defensive score made it 21-0 midway through the 2nd and the Rams ultimately advanced on the strength of a 34-11 victory.

On its second drive of the night, LA produced the game's first points after a 10-play, 52-yard drive that ended on a 4-yard TD pass from Matthew Stafford to WR Odell Beckham Jr. The Rams stretched their lead to 14-0 on their next possession and it was another Stafford-to-Beckham connection that set up the TD. Facing a 3rd-n-2 at the AZ 33, Stafford hit Beckham for a 31-yard gain down the left sideline to the AZ 2. Two snaps later Stafford scored on a QB sneak. On the next Rams possession, Arizona's defense forced a punt that was downed at the AZ 1. A play later, it appeared the Cards had their first big gain of the evening when QB Kyler Murray threw a 22-yard strike to WR A.J. Green down the right sideline. However, following a lengthy review the play was ruled an incompletion, a reversal that proved costly. On the very next play Murray was under heavy pressure in his own EZ and flipped an underhand pass that CB David Long grabbed at the AZ 3 and took to the end zone to give the Rams a 21-0 lead that they took into intermission,

On the opening possession of the 3rd quarter, the Rams drove 75 yards on 8 plays converting a pair of 3rd down attempts before Stafford connected with WR Cooper Kupp on a 7-yard TD to give LA a 28-0 lead. AZ's best drive of the evening came on the next possession, as Murray went 5-for-5 passing while directing a 12-play, 75-yard drive. After converting on 4th-n-4 from the AZ 44 with a 7-yard run, Murray hit WR Christian Kirk for a 23-yard gain to LA 14. Following a Rams penalty, RB James Conner ran it in from 2 yards out and Murray connected with WR Antoine Wesley on the 2-point try to make it 28-8 late in the 3rd quarter. But that was a close as the Cardinals would The Rams answered by going 50 yards in 7 plays, setting up a 37-yard FG by Matt Gay. Down 31-8, AZ looked poised for another TD when Murray connected with Kirk for a 16-yard play to the LAR 11 on 4th-n-10 but a holding penalty wiped out the gain. K Matt Prater then kicked a 55-yard FG – the longest in franchise postseason history – to make it 31-11 with just over 10 minutes remaining. LA was able to put the game away on its next possession, eating 5:52 off the clock with a 9-play drive that provided the game's final points on Gay's 46-yard FG.

			1		3	4	UI	
CARDINA	LS		0	0 0 8 3		_	11	
RAMS			7	14	7	6	_	34
Team	Qtr.	Time		Scorin	g Play		Drive	Score
Rams	1	3:50		Beckham 4-yard pass from Stafford (Gay kick)		10-52, 6:06	0-7	
Rams	2	11:58	Staffor	Stafford 1-yard run (Gay kick)			9-68, 5:17	0-14
Rams	2	7:59	Long 3	Long 3-yard INT return (Gay kick)				0-21
Rams	3	10:36		Kupp 7-yard pass from Stafford (Gay kick)			8-75, 4:24	0-28
CARDS	3	4:11		Conner 2-yard run (Murray to Wesley pass)		12-75, 6:25	8-28	
Rams	4	14:55	Gay 37	7-yard FG			7-50, 4:16	8-31
CARDS	4	10:13	Prater	Prater 55-yard FG		10-38, 4:42	11-31	
Rams	4	4:21	Gay 46	Gay 46-yard FG		9-61, 5:52	11-34	

l	STATISTICS		
l		ΑZ	LAR
l	First Downs	14	16
l	3rd Down Eff. (Pct)	. 0-9 (0)	6-13 (46)
l	Total Plays		
l	Avg. Gain		
l	Rushes-Yards		
l	Net Passing Yards		
l	Total Net Yards		
l	Passing (A-C-I)		
l	Sacked by Opp		
l	Punts-Average		
l	Fumbles-Lost		
l	Penalties		
l	Time of Possession		
ı	111110 01 1 0330331011		55.40

# Weather: Indoors

CTATICTICS

# RUSHING

CARDS: Edmonds 8-28; Conner 4-19, TD; Benjamin 4-8; Murray

Rams: Michel 13-58; Akers 17-55; Stafford 6-22, TD; Funk 2-5.

#### PASSING

CARDS: Murray 19-34, 137 yards, Rams: Stafford 13-17, 202 yards,

# RECEIVING

CARDS: Kirk 6-51; Moore 5-32; Ertz 3-21; Benjamin 2-26; Daniels 2-2; Conner 1-5. Rams: Kupp 5-61, TD; Beckham 4-54, TD; Higbee 3-46; Jefferson 1-41; Akers 1-40.

# INTERCEPTIONS

CARDS: None.

Rams: Long 1-3, TD; Copeland



# FRANCHISE HISTORY

The Cardinals were founded in 1898 and in 1920 became a charter member of the National Football League, then known as the American Professional Football Association. The club holds the distinction of being the United States' oldest professional football franchise still in existence.

# THE EARLY DAYS

The team boasts a colorful history. Fans have known the club as the Arizona Cardinals, Phoenix Cardinals, St. Louis Cardinals, Chicago Cardinals, Racine Cardinals, the Normals, and the Morgan Athletic Club.

The franchise began as a neighborhood group that gathered to play football in a predominantly Irish area of Chicago's South Side, playing under the name Morgan Athletic Club. The team later was acquired by Chris O'Brien, a painting and deco-

rating contractor, and soon its playing site changed to nearby Normal Field, prompting the new name Normals.

In 1901, the team gained longstanding identification when O'Brien bought used jerseys from the nearby University of Chicago. The jerseys were faded maroon in color, prompting O'Brien to declare, "That's not maroon, it's Cardinal red!" The club's permanent nickname had been born.



Early owner Chris O'Brien organized the Cardinals for a third time following World War I.

The jersey color and the location of the field (61st and Racine) led to a new and obvious name, the Racine Cardinals.

In Chicago at the time, football competition was exclusively amateur, but opposition became increasingly hard to find, so in 1906, the team disbanded.

In 1913, O'Brien reorganized the Cardinals. By 1917 they were able to buy new uniforms and hire a coach, Marshall Smith. That year they lost only two games and were champions of the Chicago Football League.

The war in Europe and a flu epidemic in the United States forced the team to suspend operations again in 1918. Following Armistice Day that officially ended World War I in November of 1918, O'Brien organized the Cardinals for a third time. From that day forward, the Cardinals have been a permanent part of the

professional football landscape in America.

The Cardinals and Chicago Bears are the only two of the 11 charter members of the NFL still in existence. The Bears were originally based in Decatur, IL and known as the Decatur Staleys (after their sponsor, the Staley Starch Company). The team moved to Chicago in 1921 and was known as the Chicago Staleys for a year before becoming the Chicago Bears in 1922.



The colorful history of the Cardinals, a charter member of the National Football League and the oldest continuously run professional football franchise in the nation, began humbly in 1898 as a neighborhood group that gathered to play football as the Morgan Athletic Club in Chicago's South Side.



# **POST WORLD WAR I**

Shortly after the Cardinals joined the American Professional Football League in 1920 for the \$100 franchise fee, O'Brien lured great halfback John "Paddy" Driscoll to the Cardinals for \$3,000 a year, a sum considered outlandish at the time. But Driscoll was an authentic superstar, a superior runner, blocker, punter, and possibly the finest drop kicker in the history of football. He would coach the team from 1921–22.

One of Driscoll's young running backs was Ralph Horween, a former star at Harvard, who played under the assumed name of B. McMahon. A Cardinal from 1921–22, Horween scored two rushing touchdowns during his three-year career in the days of leather helmets without face masks, numberless sweater jerseys, and \$40 paychecks.

In 1922, a team from Racine, WI joined the NFL, prompting the Cardinals to change their name to the Chicago Cardinals. The same year, the Cardinals also moved into their new home in Comiskey Park, which they would share with baseball's White Sox for 37 years.

Under new Head Coach Norman Barry, the Cardinals outdistanced a field of 20 teams to win their first NFL Championship in 1925 by virtue of the league's best record (the NFL did not begin postseason play until 1933).

A Chicago physician, Dr. David Jones, purchased the team in 1929. In his first year of ownership, he coaxed legendary running back Ernie Nevers out of retirement to become player-coach. Still in his prime, the 26-year-old Nevers scored an NFL-record 40 points on six touchdowns and four extra points in an historic 40–6 victory over the cross-town Chicago Bears on Thanksqiving Day, 1929.

After guiding the Cardinals to a 16–14–3 combined record in three seasons, the legendary Nevers retired as both coach and player in 1932.

Nevers' departure also marked the arrival of a new club owner. Charles W. Bidwill, Sr., a vice president of the Bears, purchased the Cardinals in 1932 for Jones' asking price of \$50,000. After Bidwill divested himself of his Bears' holdings, the franchise began a period of family ownership that continues to this day.

The team sorely missed Nevers' magic on the field and the Cardinals endured difficult years in



Cardinals owner Charles W. Bidwill, Sr. is a member of the Pro Football Hall of Fame.

the 1930s and early '40s. World War II hit the team heavily. The Cardinals lost their top passer, receiver, and lineman—Johnny Clement, Billy Dewell, and Joe Kuharich, respectively—to military service. In 1944 as a war-time emergency measure, the Cardinals combined with the Pittsburgh Steelers to play as one team. It was called Card-Pitt. Co-coached by the Cardinals' Phil Handler and the Steelers' Walt Kiesling, a former Cardinal guard, the team split its home games between Comiskey Park and Forbes Field in Pittsburgh, failing to win an outing in 10 tries.

Success finally returned following the war. In 1945, the arrival of University of Missouri quarterback Paul Christman trumpeted the team's conversion to the "T" formation. Fullback Pat Harder and

# THE 1947 CHAMPIONSHIP TEAM

halfback Elmer Angsman were added in 1946.

The 1947 Cardinals captured the Western Division title and took the NFL championship in a season that was bittersweet for the organization. Owner Charles Bidwill had been the club's leader since taking over as owner in 1933 and helped shepherd the NFL through "The Great Depression." However, his death in April of '47 deprived him of witnessing the club's first NFL crown in 22 years.

Still, Bidwill earned credit for fitting the

final crucial piece into place to complete the Cardinals' famed "Million-Dollar Backfield." It was his unprecedented signing of University of Georgia All-America running back Charley Trippi for a then-unheard of \$100,000 that finally put the Cardinals over the top.

Several key Cardinals were already in place for the championship run. In 1945, the organization drafted Paul Christman, a talented passer from Missouri, before adding Wisconsin fullback Pat Harder, Elmer Angsman of Notre Dame, and end/defensive back Mal Kutner from Texas in '46. Another great end, Bill Dewell, had returned from military service for the '45 season. The staple of Jimmy Conzelman's ensemble was a relic from the late '30s, versatile Marshall "Biggie" Goldberg, an intuitive defensive back who was the first real free safety in pro football. Also a running back, Goldberg had enjoyed many productive days offensively, too, but they were mostly behind him when Conzelman began his second reign as the Cards' head man in '46.

Chicago started quickly in 1947 by winning its first three outings, including a 31–7 trouncing of the hated crosstown rival Bears. In week four, the Cardinals headed to Los Angeles and incurred their first loss of the season. Afterward, they tragically lost rookie punter Jeff Burkett who missed the game and the flight back to Chicago because of an emergency appendectomy. After several days recuperating, the United Airlines DC-6 taking him home crashed in Bryce Canyon, UT, killing the young star, who was the NFL's leading punter at the time.

Under that pall, the Cardinals climbed to 7–3 but were in the throes of a two-game losing streak heading to Philadelphia on December 7 for a critical game against the Eagles. Trailing 7–3 at the half, Chicago exploded for six second-half touchdowns, including two by Trippi, and held the powerful Steve Van Buren to just 44 yards rushing to grab a crucial 45–21 road win.

The victory deadlocked the Cards with the Bears and set-up a showdown in the regular season finale the following Sunday at hostile Wrigley Field.

The biggest play of the game came on the first snap. Conzelman designed a pass play that would isolate Bears' linebacker Mike Holovak

one-on-one with speedster Boris "Babe" Dimancheff. Because his wife was expecting, Dimancheff missed the entire week of practice. Despite never running it in advance, the play worked to perfection as Dimancheff raced down the center of the field and caught Christman's perfect pass in stride for a touchdown. The Cardinals also intercepted four passes off legendary Bears quarterback Sid Luckman, converting two into touchdowns en route to a 30–21 win. The Western Division crown now in hand, the Cardinals prepared to play host to the league championship game a fortnight later (12/28/47) against Eastern Division powerhouse Philadelphia.


At a bitterly cold Comiskey Park, pre-kickoff controversy raged when it was discovered the Eagles attempted to get better footing on the concrete-like playing surface by sharpening and filing their cleats. A succession of penalties opened the game, infuriating Philadelphia Head Coach Earle "Greasy" Neale. Meanwhile, the Cardinals quietly had slipped into tennis shoes for the frigid affair.

The game was defined by Chicago's quick-openers, producing three long scoring runs from scrimmage—two 70-yarders by Angsman and a 44-yarder by Trippi. In the third quarter, Trippi returned a punt 75 yards for a touchdown. Angsman's thrilling fourth-quarter duplication of his second-period 70-yard touchdown strike enabled him to break the NFL championship Game record for rushing yards with 159. But Philadelphia fought evenly throughout with quarterback Tommy Thompson setting two playoff records on 27-of-44 passing for 297 yards. The Cardinals' 28–21 victory, however, wasn't secured until Goldberg's late-game



The 1947 Cardinals won the NFL Championship with a 10-3 overall record. They defeated the Philadelphia Eagles 28-21 at Chicago's Comiskey Park in the NFL's 15th title contest.





Marshall Goldberg sealed the 1947 championship game victory with a fourth quarter interception.

interception.

# ON TO ST. LOUIS

Following her husband's passing in April of 1947, Violet Bidwill assumed control of the franchise for the next 15 years, a span that included a second consecutive Western Division championship, an appearance in the 1948 NFL championship game, a 7–0 loss at Philadelphia, and the transfer of the team from Chicago to St. Louis in 1960.

Upon Mrs. Bidwill's death in January of 1962, team control moved to sons Charles W. Bidwill, Jr. and William V. Bidwill. In 1972, the latter and his family gained sole ownership with William becoming managing general partner. On July 1, 1976, incorporation of the company was accomplished with Bidwill continuing as chief executive officer.

After 14 years in the city, the Cardinals brought their first division title to St. Louis in 1974. The Big Red captured the NFC Eastern Division flag under Head Coach Don Coryell and advanced to the playoffs with a 10–4 regular season record. The Cardinals lost to the Minnesota Vikings, 30–14, in their first playoff appearance since 1948. Again in 1975, Coryell provided St. Louis a division crown, but another playoff loss, this time to the Rams in Los Angeles, 35-23, ended the Cards' postseason dream in their first outing.

The Cardinals next appeared in the playoffs in 1982 when Head Coach Jim Hanifan's club lost a first-round game at Green Bay, 41–16. In 1984, an offensively explosive St. Louis team narrowly missed the playoffs—and the NFC Eastern Division title—with a 9–7 record. However, the Cardinals stumbled to a 5–11 mark in 1985, prompting Hanifan's dismissal and the hiring of long-time Dallas Cowboy assistant Gene Stallings as the team's new head coach.

### **ARIZONA**

After 28 years in St. Louis, the Cardinals relocated to Arizona in the spring of 1988 and made Sun Devil Stadium on the campus of Arizona State University their new home.

Their first season in the Valley of the Sun began optimistically when the team raced to a 7–4 record and a share of the NFC Eastern Division lead. But untimely injuries struck, and a five-game losing streak ensued to finish the year, dashing hopes of the club's first postseason berth since 1982.

The Cardinals' new home provided club single-game (67,139 vs. Dallas in the Arizona inaugural game) and single-season (472,937) attendance records (since broken) in the team's first autumn in Arizona. All the Cardinals' franchise attendance records have been established since moving to the desert. The record-setting inaugural season attendance total was eclipsed in 1994 when 497,330 fans, or 62,166 per game, spun the Sun Devil Stadium turnstiles. All of those attendance marks, however, have been eclipsed since the team moved into State Farm Stadium.

On March 17, 1994, Bidwill announced his intention to change the name of the team to the Arizona Cardinals, and it was adopted unanimously by vote of NFL owners the following week.

The 1995 season marked another milestone when the Cardinals served as host team for Super Bowl XXX at Sun Devil Stadium on January 28, 1996.

The 1998 Arizona squad ended the franchise's 15-year playoff drought. Under Head Coach Vince Tobin and led by former ASU quarterback Jake Plummer, the '98 Cardinals earned a Wild Card berth by winning their last three games in dramatic fashion and each by a field goal or less - a 20-17 overtime win at Philadelphia, a 19-17 home win vs. New Orleans, and a playoff-clinching 16-13 home win over San Diego. The final game ended when Chris Jacke nailed a 52-yard field goal as time expired to win the game before a sold-out crowd at Sun Devil Stadium. The next week saw the team notch its first postseason victory since 1947 with a 20-7 win over the Cowboys at Texas Stadium. The thrilling ride ended with a 41-21 loss at Minnesota in the divisional playoffs the next week.

The 2000 season proved pivotal to the Cardinals' franchise. On Election Day, November 7, 2000, voters in Maricopa County passed Proposition 302, the Tourism and Sports Initiative, to help

fund a new stadium for the Cardinals, Fiesta Bowl, and future Super Bowls, in addition to providing revenue for Cactus League spring training baseball, tourism, and youth recreation. The 454,785 "yes" votes spelled a plurality of 33,123 votes (51.89 percent).

The attention of the sports world and beyond turned to Arizona safety Pat Tillman in 2002 when he quietly and nobly walked away from a lucrative career in pro football to enlist in the Army. Moved to action by the events of 9/11, Tillman joined the elite Army Rangers and, in April of 2004, was killed while serving in Afghanistan. His jersey number 40 became the fifth in team history to be retired.

In 2005, the Cardinals made NFL history by participating in the NFL's first-ever regular season game played outside the United States. On October 2, the Cards defeated the 49ers 31-14 before a crowd of 103,467 in Mexico City's Estadio Azteca, at the time the largest crowd ever to see an NFL regular season game.

The 2006 season marked the team's first at State Farm Stadium, recognized by BusinessWeek as one of the 10 most impressive sports facilities in the world. Since then, the world-class venue has attracted record crowds for the franchise and has allowed the team to sell out 144 games at the venue. On February 3, 2008, the stadium hosted Super Bowl XLII between the New York Giants and the New England Patriots.

The 2008 Cardinals turned in perhaps the most memorable season in franchise history, one that ended with the team's first-ever Super Bowl appearance. Arizona qualified for the postseason by clinching its first division title since 1975 and first-ever NFC West crown with a perfect 6-0 divisional record. As the division champs, the Cardinals hosted their first playoff game since 1947 and defeated Atlanta 30-24 in the Wild Card round. Arizona

then traveled to Carolina where they faced the heavily favored Panthers but came away with a stunning 33-13 victory. The Cards returned home the following week to host the Philadelphia Eagles in the NFC Championship game and won their first-ever NFC title by defeating the Eagles 32-25. The victory also secured a date with Pittsburgh in Super Bowl XLIII from Tampa. Before what was then the largest audience in US television history, the Cardinals fell to the Steelers, 27-23. Down 20-7 entering the fourth quarter, Arizona made the biggest comeback in Super Bowl history, with a 64-yard touchdown pass from Kurt Warner to Larry Fitzgerald, giving the Cards a 23-20 lead with under 3:00 remaining. Pittsburgh responded with a 78-yard drive that ended with Santonio Holmes' tip-toe touchdown reception and the game's deciding score in one of the most exciting Super Bowls ever played.

An exciting chapter in franchise history began in January of 2013 when team President Michael Bidwill hired GM Steve Keim and Head Coach Bruce Arians nine days apart. Under the leadership of Bidwill, Keim and Arians, Arizona posted a 50-32-1 record, including postseason, which represents the most wins during any five-year span in franchise history. On January 1, 2018, Arians retired as the winningest head coach in club history. The 2015 season was a banner year for the organization as the team won the NFC West, set a franchise record for wins in the regular season (13) and earned the first postseason bye in team history.

A significant era in franchise history came to a close in 2019 when owner William V. Bidwill passed away in October, at the age of 88. His passing brought to an end a life-long association with the franchise, one that began as a ball boy in his hometown of Chicago and which spanned eight different decades.



The Cardinals made their first-ever Super Bowl appearance when they met the Pittsburgh Steelers in Super Bowl XLIII.

# **HISTORY**

#### ALL-TIME ALPHABETICAL ROSTER Barksdale, Joe (T), Louisiana State . . . . . . . . . . . . 2018 Bonner, Sherdrick (QB), California State-Northridge 1999 Abdullah, Hamza (S), Washington State. . . . . . . 2009-11 Booty, John (DB), Texas Christian.....1993 Barnes, Pete (LB), Southern.....1973-75 Borum, Jarvis (T), North Carolina State . . . . . . 2001-02 Barni, Roy (B), San Francisco. .1952-53 Barr, Mike (P), Rutgers .2007 Barrett, David (CB), Arkansas .2000-03 Barrie, Sebastian (DT), Liberty . . . . . . . . . . . . . . . . . 1994 Boston, Tre (S), North Carolina.....2018 Adams, Michael (CB), Arkansas State......1989 Barry, Norm (B), Notre Dame . . . . . . . . . . . . . . . . . 1921 Bouie, Kevin (RB), Mississippi State . . . . . . . . . 1997 Agudosi, Carlton (WR), Rutgers.....2017 Bouka, Elie (CB), Calgary 2016 Bova, Tony (E), St. Francis 1944 Agee, Sam (B), Vanderbilt .1938-39 Ahrens, Dave (LB), Wisconsin .1981-84 Albert, Sergio (K), U.S. International .1974 Bowers, Andy (DE), Utah .2001-02 Boyette, Garland (LB), Grambling State .1962-63 Boyd, Bill (B), Westminster (Mo.) .1930-31 Boyd, Shane (QB), Kentucky .2006 Bartu, Joplo (LB), Texas State . . . . . . . . . . . . . 2016 Batiste, D'Anthony (T), Louisiana-Lafayette . . . . 2010-12 Boydston, Max (E), Oklahoma. 1955-58 Braden, Dave (G), Marquette 1945 Bradford, Ronnie (CB), Colorado 1996 Alexander, Brent (DB), Tennessee State . . . . . . 1994-97 Baxley, Rob (T), Iowa 1992-93 Baxter, Jarrod (FB), New Mexico 2005 Bayless, Martin (DB), Bowling Green 1984 Alford, Robert (CB), Southeastern Louisiana.... 2019-Allen, Carl (DB), Southern Mississippi . . . . . . . . 1977-82 Baylis, Evan (TE), Oregon ......2020 Baynham, Craig (RB), Georgia Tech.....1972 Bradley, Melvin (LB), Arkansas . . . . . . . . . . . . . . . . . 1999 Allen, Jeff (DB), Iowa State.....1971 Bradley, Stewart (LB), Nebraska 2011-12 Braham, Rich (G/T), West Virginia. 1994 Brahaney, Tom (C), Oklahoma. 1973-81 Beathard, Pete (QB), Southern California . . . . . . 1970-71 Braidwood, Charles (E), Tennessee-Chattanooga . . . 1932 Allton, Joe (T), Oklahoma . . . . . . . . . . . . . . . . . . 1942, '44 Branch, Alan (DT), Michigan ... .2007-10 Branch, Tyvon (S), Connecticut ... .2016-17 Braxton, David (LB), Wake Forest ... .1990-93 Beatty, Chuck (DB), North Texas State.....1972 Anderson, Charley (E), Louisiana Tech.....1956 Braxton, David (LB), Wake Forest .1990-93 Breaston, Steve (WR/PR), Michigan .2007-10 Bredde, Bill (B), Oklahoma A&M .1954 Brennan, Mike (G), Notre Dame .1991 Brennan, Willis (T), None .1920-27 Beckman, Tom (DE), Michigan .....1972 Brett, Ed (E), Washington State . . . . . . . . . . . . . . . . . 1936 Anderson, Drew (QB), Murray State . . . . . . . . . 2019 Bell, Anthony (LB), Michigan State. .1986-90 Bell, Bob (DE), Cincinnati .1974-78 Bell, Gordon (RB), Michigan. .1978-79 Brettschneider, Carl (LB), Iowa State. . . . . . . . . . 1956-59 Brewer, Aaron (LS), San Diego State . . . . . . . 2016-Bridges, Jeremy (T), Southern Mississippi . . 2004-05, 09-12 Anderson, Ronnie (WR), Allegheny College (Pa.) . . 1998 Brim, Michael (CB), Virginia Union . . . . . . . . . . . . 1988 Brinkley, Jasper (LB), South Carolina.....2013 Belton, Willie (RB), Maryland State......1973-74 Andros, Plato (G), Oklahoma ......1947-50 Benard, Marcus (LB), Jackson State ......2013-14 Brock Sr., Tramaine (CB), Belhaven College .....2019 Bennett, Charles (B), None .....1933 Bronson, John (TE/FB), Penn State.....2005-2006 Arapostathis, Evan (P/K), Eastern Illinois . . . . . . 1986 Bergen, Adam (TE), Lehigh ......2005-06 Brooks, Ethan (T), Williams (Mass.). . . . . . . . . 2000 Brosky, Al (B), Illinois......1954 Broughton, Nehemiah (FB), The Citadel......2010 Brown, Chadrick (DE), Mississippi . . . . . . . . . . 1993-95 Brown, Cody (LB), Connecticut.....2009 Ashton, Josh (RB), Tulsa.....1975 Brown, Dave (QB), Duke 1998-2001 Brown, Derek (TE), Notre Dame 1999-00 Brown, Elton (G), Virginia 2005-08 Brown, Hardy (LB), Tulsa 1956 Atkins, Robert (DB), Grambling. 1968-69 Atkinson, Jess (K), Maryland 1985 Auer, Howard (T), Michigan 1933 Bertagnolli, Libero (G), Washington (Mo.) . . . . 1942, '45 Brown, Ivory Lee (RB), Arkansas-Pine Bluff . . . . 1991-92 Brown, J.B. (DB), Maryland 1998 Brown, Jaron (WR), Clemson 2013-17 Brown, John (WR), Pittsburg State 2014-17 Bienemann, Troy (TE), Washington State . . . . . . 2007 Ayanbadejo, Obafemi (FB), San Diego State . . . . 2004-06 Brown, Lance (DB), Indiana......1995-96 Babartsky, Al (T), Fordham. . . . . . . . 1938-39, '41-42 Bird, Steve (WR), Eastern Kentucky........1983-84 Birdsong, Carl (P), Southwestern Oklahoma State...1981-85 Brown, Levi (T), Penn State.....2007-2013 Babin, Jason (LB), Western Michigan .....2015 Birlem, Keith (B), San Jose State . . . . . . . . . . . . . 1939 Badaczewski, John (G), Western Reserve . . . . . . . 1948 Badger, Brad (T), Stanford . . . . . . . . . . . . 2007 Bishop, Desmond (LB), California . . . . . . . . . 2014 Brown, Milford (G), Florida State .....2006 Brown, Ralph (CB), Nebraska .2007-09 Brown, Ray (T), Arkansas State .1986-88 Brown, Robert (TE), Alcorn A&M .1969-70 Bailey, Claron "Monk" (DB), Utah .1964-65 Bailey, Johnny (RB/KR), Texas A&I .1992-93 Bailey, Rodney (DE), Ohio State .2007 Blackson, Angelo (DT), Auburn.....2020 Brown, Rod (FB), North Carolina State.....1997-98 Brown, Ron (WR), Colorado . . . . . . . . . . . . . . . . . 1987 Baker, Budda (S), Washington 2017 Baker, Charles (LB), New Mexico .1980-87 Baker, Conway (T), Centenary 1936-43, '45 Blake, Jeff (QB), East Carolina . . . . . . . . . . . . 2003 Blanchard, Cary (K), Oklahoma State......2000-01 Brown, Theotis (RB), UCLA ......1979-81 Brubaker, Dick (E), Ohio State 1955, '57 Bruckner, Les (B), Michigan State. 1945 Brumm, Don (DE), Purdue 1963-69, '72 Brunner, Scott (QB), Delaware 1985 Blazine, Tony (T), Illinois Wesleyan.........................1935-40 Bliss, Homer (G), Washington & Jefferson ...............1928 Baker, Mel (WR), Texas Southern.....1976 Baker, Roy (B), Southern California.....1929-30 Blount, Eric (RB/KR), North Carolina......1992-93 Blumenthal, Morris (B), Northwestern . . . . . . . . . 1925 Balasz, Frank (B), Iowa 1941, '45 Ballard, Jake (TE), Ohio State 2013 Banjo, Chris (S), Southern Methodist 2019 Bryan, Jon (B), Chicago 1922 Bryant, Charlie (RB), Allen (S.C.) 1966-67 Bryant, Christian (S), Ohio State. 2016 Blumer, Herb (E), Missouri........... 1925-30, '33 Banks, Jason (DE), Grambling ......2009 Boggs, Taylor (G), Humboldt State . . . . . . . . . 2016 Bryant, Chuck (E), Ohio State. 1962 Bryant, Red (DT), Texas A&M 2015 Bryant, Wendell (DT), Wisconsin .2002-04 Banks, Tom (C), Auburn......1971-80 Bucannon, Deone (\$LB), Washington State . . . . 2014-18

2	7.	6
_	-	u

Banonis, Vince (C), Detroit . . . . . . . . 1942, '46-50

Boldin, Anquan (WR), Florida State.2003-09Buckeye, Garland (T), None1920-24Bollinger, Brian (G), North Carolina.1994Bucklin, Tom (B), Idaho1927Bonelli, Ernie (B), Pittsburgh.1945Buczkowski, Bob (DT), Pittsburgh1989



Bukant, Joe (B), Washington (Mo.)1942-43	Clancy, Sean (LB), Amherst	Daniels, Jerome (G), Northeastern
Bulger, Chet (T), Auburn 1942-43, '45-49	Clark, Beryl (B), Oklahoma1940	Dansby, Karlos (LB), Auburn 2004-09, '13, '17
Bullard, Jonathan (DL), Florida2019	Clark, Bill (G), None	Darby, Matt (S), UCLA
Bulman, Tim (DT), Boston College2005	Clark, Charles (G), Harvard1924	Dardar, Ramsey (DT), Louisiana State1983-84
Bundy, Marquis (WR), New Mexico2016	Clark, Ernie (LB), Michigan State 1968	Darling, James (LB), Washington State 2003
Burch, John (RB), Tennessee-Martin 1989	Clark, Gary (WR), James Madison	Davey, Rohan (RB), Louisiana State 2005
Burke, Anthony (DT), Minnesota	Clark, Jessie (RB), Arkansas	Davidds-Garrido, Norberto (T), Southern California . 2000
Burke, Thomas (DE), Wisconsin1999-02	Clark, Jon (T), Temple	Davidson, Joe (G), Colgate
Burkett, Jeff (E), Louisiana State		
	Clark, Randy (C), Northern Illinois	Davis, Bill (T), Texas Tech
Burl, Alex (B), Colorado A&M	Clasby, Bob (DE), Notre Dame	Davis, Billy (DB), Clemson
Burnett, Ray (B), None	Clatt, Corwin (B), Notre Dame1948-49	Davis, Cedric (CB), Tennessee State1995
Burnett, Victor (DE), Fresno State1987	Clausell, Blaine (OL), Mississippi State 2018	Davis, Charlie (DT), Texas Christian
Burns, Leon (RB), California State-Long Beach 1972	Claxton, Ben (C), Mississippi	Davis, Dexter (DB), Clemson
Burnstein, Brent (DT), Arizona State	Clay, Charles (TE), Tulsa	
		Davis, Greg (K), Citadel
Burson, Jim (DB), Auburn	Claypool, Ralph (C), Purdue 1925-26, '28	Davis, Jalen (CB), Utah State2019
Burton, Ron (LB), North Carolina	Clayton, Ralph (WR), Michigan1981	Davis, Jerry (B), Southeast Louisiana 1948-51
Bush, Michael (RB), Louisville 2014	Clement, Anthony (T), Southwestern Louisiana 1998-04	Davis, Leonard (T), Texas2001-06
Bush, Steve (TE), Arizona State	Clement, John (B), Southern Methodist1941	Davis, Paul (LB), North Carolina
Busler, Ray (T), Marquette 1940-41, '45	Clemons, Chris (S), Clemson2014-15	
		Davis, Ray "Hermit" (E), Birmingham-Southern 1935
Busse, Ellis (B), Chicago	Cobb, Tom (T), Arkansas	Davis, Reuben (DE), North Carolina1992-93
Butler, Crezdon (CB), Clemson	Cobbins, Lyron (LB), Notre Dame 1997	Davis, Ron (DE), Virginia State1973
Butler, Drew (P), Georgia2014-16	Cochran, Antonio (DE), Georgia 2005	Davis, Russell (DT), North Carolina2000-05
Butler, Hakeem (WR), Iowa State2019	Cochran, John (B), Wake Forest	Davis, Wayne (LB), Alabama
Butler, Jim (RB), Edward Waters (Fla.)1972	Coder, Ron (G), Penn State	
		Davis, Will (LB), Illinois2009-10
Butler, John (B), Tennessee	Cody, Mac (WR), Memphis	Dawson, Doug (G), Texas
Butler, Kevin (K), Georgia1996-97	Coffee, Jim (B), Louisiana State	Dawson, Mike (DT), Arizona
Butler, Victor (LB), Oregon State2014	Colbert, Rondy (DB), Lamar	Dawson, Phil (K), Texas
Butts, Ed (B), Chico State	Cole, Mason (OL), Michigan	Day, Thomas (G), North Carolina A&T 1960
Butz, Dave (DE), Purdue	Coleman, Ben (T/G), Wake Forest	
		DeCorrevant, Bill (B), Northwestern
Byrd, Damiere (WR), South Carolina	Coleman, Derrick (FB), UCLA	DeGraffenreid, Allen (OL), Vanderbilt1997-98
Byrd, Dominique (TE), Southern California 2009	Coleman, Sidney (LB), Southern Mississippi 1991	Delevan, Burt (T), Pacific
Byrd, LaRon (WR), Miami (Fla.)2012-13	Coley, Trevon (DL), Florida Atlantic2020	Del Greco, Al (K), Auburn
Bynes, Josh (LB), Auburn	Colhouer, Jake (G), Oklahoma A&M 1946-48	DeMarco, Bob (G/C), Dayton
, , , , , , , , , , , , , , , , , , , ,	Colledge, Daryn (G), Boise State2011-13	
C		Demens, Kenny (LB), Michigan2013-15
	Collier, Tim (CB), East Texas State1980-81	DesJardien, Paul (G), Chicago1920
Cahill, Ron (B), Holy Cross1943	Collins, George (C), Georgia	Deskin, Versil (E), Drake
Cain, Jim (E), Alabama	Collins, Paul (B), Missouri	DeStefano, Fred (B), Northwestern
Cain, J.V. (WR/TE), Colorado	Combs, Chris (TE), New Mexico	
Caldwell, Mike (LB), Middle Tennessee State 1997	Compton, Ogden (QB), Hardin-Simmons1955	Detwiler, Chuck (S), Utah State
Camarillo, Rich (P), Washington		DeValve, Seth (TE), Princeton2020
	Conley, Steve (LB), Kansas1972	Devlin, Mike (C), Iowa1996-99
Campana, Al (B), Youngstown State 1953	Conoly, Bill (G), Texas	Dewell, Bill (E), Southern Methodist 1940-41, '45-49
Campbell, Bill (G), Oklahoma	Conrad, Bobby Joe (FL), Texas A&M 1960-68	Dexter, James (T), South Carolina
Campbell, Calais (DE/DT), Miami (Fla.)2008-16	Considine, Sean (S), Iowa	
Campbell, De'Vondre (LB), Minnesota2020	Cook, Dave (B), Illinois	Diamond, Lorenzo (TE), Auburn2004
Campbell, Mark (DT), Florida		DiBernardo, Rick (LB), Notre Dame 1986
	Cook, Edward (G/T), Notre Dame	Dickson, Paul (DT), Baylor
Canaday, Kameron (LS), Portland State2016	Cook, Michael (T), Boston College2001	Diehl, Charles (G), Idaho
Cantor, Leo (B), UCLA	Coomer, Joe (T), Stephen F. Austin	Dierdorf, Dan (G/T), Michigan
Cantu, Rolando (G), ITESM Monterrey 2005-06	Cooper, Chris (DE), Nebraska-Omaha	
Carey, Joe (G), None	Cooper, Jonathan (G), North Carolina2013-15	Dill, Scott (T), Memphis State1988-89
Carlson, John (TE), Notre Dame	Cooper, Marcus (CB), Rutgers	Dimancheff, Babe (B), Purdue1947-50
Carlson, Hal (G), DePaul		Dishman, Chris (G), Nebraska 1997-2003
	Cooper, Pharoh (WR), South Carolina2018-19	Dittrich, John (G), Wisconsin1956
Carpenter, Chad (WR), Washington State 1997-99	Coppage, Al (E), Oklahoma1940-42	Dixon, Brian (CB), NW Missouri State 2016
Carpenter, Steve (DB), Western Illinois 1981	Cosner, Don (B), Montana State	
Carr, Jim (B), Morris Harvey1955, '57	Cotton, Barney (G), Nebraska	Dobler, Conrad (G), Wyoming
Carr, Lydell (FB), Oklahoma	Cousins, Jomo (DE), Florida A&M 1998	Dockett, Darnell (DT), Florida State2004-14
Carrell, Duane (P), Florida State		Dogbe, Michael (DL), Temple 2019-
	Cowan, Larry (RB), Jackson State 1987	Donckers, Bill (QB), San Diego State
Carter, Carl (CB), Texas Tech1986-89	Cowhig, Jerry (B), Notre Dame	Doolan, John (B), Georgetown
Carson, Glenn (LB), Penn State2014	Crabtree, Michael (WR), Texas Tech 2019	Dora, Vontarrius (LB), Louisiana Tech
Carter, David (DT), UCLA 2011-2012	Crangle, John (B), Illinois	
Carter, Dyshod (CB), Kansas State2004-05	Crass, Bill (B), Louisiana State	Dorris, Andy (DE), New Mexico State 1973
Carter, Joe (E), Southern Methodist	Creighton, Milan (E), Arkansas	Doucet, Early (WR), Louisiana State
		Douds, Forrest (T), Washington & Jefferson 1932
Carter, Pat (TE), Florida State1996-97	Crenshaw, Willis (FB), Kansas State1964-69	Dougherty, Phil (C), Santa Clara
Carter, Ross (G), Oregon	Criswell, Kirby (DE), Kansas	
Carter, Willie (B), Tennessee State1953	Crittendon, John (E), Wayne State 1954	Dove, Bob (E), Notre Dame
Case, Stoney (QB), New Mexico1995-98	Cromartie, Antonio (CB), Florida State2014	Dowdell, Marcus (WR), Tennessee State 1995-96
Cason, Antoine (CB), Arizona2013	Croom, Larry (RB), Nevada-Las Vegas 2004	Dowell, Gwyn (B), Texas Tech1935-36
Castille, Tim (FB), Alabama 2008	Cross, Bill (B), West Texas State	Dowling, Pat (E), DePaul
Catanzaro, Chandler (K), Clemson		Downs, Michael (FS), Rice
	Cross, Bob (T), Stephen F. Austin	Doyle, Ted (E), Nebraska
Cater, Greg (P), Tennessee-Chattanooga 1986-87	Crow, John David (RB), Texas A&M 1958-64	
Caywood, Les (G), St. John's (N.Y.)1931	Crow, Lindon (DB), Southern California 1955-57	Drake, Kenyan (RB), Alabama2019-20
Cecil, Chuck (FS), Arizona	Crowder, Earl (B), Oklahoma1939	Drake, Kevin (WR), Alabama-Birmingham1998
Celestin, Oliver (SS), Texas Southern2007-08	Crum, Bob (DE), Arizona	Drake, Jerry (DT), Hastings (Neb.)1995-00
		Dray, Jim (TE), Stanford 2010-13, '17
Centers, Larry (RB), Stephen F. Austin1990-98	Crump, Dwayne (DB), Fresno State	Drescher, Justin (LS), Colorado
Chachere, Andre (CB), San Jose State 2019	Cuff, Ward (B), Marquette	
Chamberlin, Guy (C), Nebraska	Culpepper, Edward (G), Alabama	Driscoll, John "Paddy" (B), Northwestern
Chandler, Al (TE), Oklahoma1978-79	Cunningham, Ed (C), Washington	Driskill, Joseph (DB), Northeast Louisiana 1960-61
Chandler, Chris (QB), Washington	Cunningham, Eric (G), Penn State1980	Druis, Al (B), Temple
Chapura, Dick (DT), Missouri		Duda, Mark (DT), Maryland1983-87
	Cunningham, Korey (OL), Cincinnati	Duerson, Dave (DB), Notre Dame
Charpier, Len (B), Illinois	Cunningham, Rick (T), Texas A&M1992-94	
Chappell, Leon (G), None1920-21	Cuozzo, Gary (QB), Virginia	Dugan, Len (C), Wichita
Chavous, Corey (DB), Vanderbilt 1998-2001	Cuppoletti, Bree (G), Oregon	Duggan, Gil (T), Oklahoma 1942-43, '45
Cheatham, Lloyd (QB), Auburn	Curcillo, Tony (B), Ohio State1953	Duggins, George (E), Purdue1934
Cherry, Ed (B), Hardin-Simmons	Curran, Harry (B), Boston College	Dukes, Jamie (C), Florida State1995
		Dulin, Gary (DE), Ohio State
Chickillo, Nick (G), Miami (Fla.)	Currie, Herschel (DB), Oregon State1994	
Childress, Joe (RB), Auburn 1960, '62-65	Currivan, Don (E), Boston College1943	Dunbar, Karl (DE), Louisiana State
Childs, Jim (WR), California Poly-San Luis Obispo 1978-80	Curry, Clarence (CB), Villanova 2004	Duncan, Clyde (WR), Tennessee
Chilton, Gene (C), Texas	Curtis, Travis (FS), West Virginia1987-88	Duncan, Tim (K), Oklahoma
Chisick, Andy (C), Villanova		Duncum, Bobby (T), West Texas State 1968
	Curzon, Harry (B), None1928	Dunn, Joe (B), Marquette
Christenson, Marty (B), Minnesota	D	
Christian, Gerald (TE), Louisville2015	D	Dunstan, Elwyn (T), Portland
Christian, Marqui (S), Midwestern State2016	Daanen, Jerry (WR), Miami (Fla.)	Dupre, Malachai (WR), Louisiana State2018
Christman, Paul (QB), Missouri1945-49	Daddio, Bill (E), Pittsburgh	Duren, Clarence (S), California
Christopherson, Ryan (FB), Wyoming1996	Dafney, Bernard (G), Tennessee	Durko, John (E), Albright
		Dwyer, Jonathan (RB), Georgia Tech 2014
Ciccone, Ben (C), Duquesne 10/2	Dahms, Iom (1), San Dieno State 1956 I	
Ciccone, Ben (C), Duquesne	Dahms, Tom (T), San Diego State	Dwyer, Nate (DT), Kansas

# **HISTORY**

Dye, Ernest (G), South Carolina		Fotu, Leki (DL), Utah		Gray, Oscar (FB), Arkansas	
Dykes, Keilen (DT), West Virginia		Fox, Chas (WR), Furman		Gray, Tim (DB), Texas A&M Graybill, Mike (T), Boston University	
		Francisco, Aaron (S), Brigham Young		Green, Eric (CB), Virginia Tech	
Eason, Nick (DT), Clemson	2011 12	Franklin, George (RB), Texas A&I		Green, Justin (FB), Montana	
Eason, Nijrell (DB), Arizona State		Fredrickson, Rob (LB), Michigan State Freeney, Dwight (LB), Syracuse		Green, Marshay (CB), Mississippi Green, Roy (DB/WR), Henderson State	
Eaton, Tracey (S), Portland State		Fritsch, Ernest (C), Detroit		Greene, Doug (DB), Texas A&I	
Ebli, Ray (E), Notre Dame		Fua, Alani (LB), Brigham Young		Greene, Ed (E), Loyola (Ill.)	
Echols, Fate (T), Northwestern		Fugler, Dick (T), Tulane		Greene, Frank (B), Tulsa	
Edmonds, Chase (RB), Fordham		Fuller, Larry (B), None		Greer, Curtis (DE), Michigan	
Edwards, Anthony (WR), New Mexico Highl		Fullington, John (G), Washington State	2015	Greisen, Chris (QB), Northwest Missouri State	e1999-01
Edwards, Cid (RB), Tennessee State Edwards, Eric (TE), Louisiana State		Furrer, Will (QB), Virginia Tech	1993	Gresham, Jermaine (TE), Oklahoma	
Egan, Dick (E), Wilmington		G		Grice, Marion (RB), Arizona State Griffin, Bob (C/G), Arkansas	
Eggers, Doug (LB), South Dakota State	1958	Gabbert, Blaine (QB), Missouri		Griffin, Jeff (CB), Utah	1981-85
Eikenberg, Charles (QB), Rice		Gaillard, Lamont (OL), Georgia Gaines, Wendall (TE/DT), Oklahoma State		Griffith, Homer (B), Southern California	
Eliopulos, Jim (LB), Wyoming Elkins, Fait (B), Marshall		Gainor, Charles (E), North Dakota		Griffith, Robert (FS), San Diego State Grigas, John (B), Holy Cross	
Ellington, Andre (RB), Clemson	2013-17	Gallery, Jim (K), Minnesota	1987	Groom, Jerry (C), Notre Dame	
Ellington, Dante (T), Alabama		Galloway, David (DT), Florida		Grooms, Elois (DE), Tennessee Tech	
Ellis, Walt (T), Detroit		Gambrell, Billy (E), South Carolina Gandy, Mike (T), Notre Dame		Grosvernor, George (B), Colorado Groves, Quentin (LB), Auburn	
Ellzey, Charles (C), Southern Mississippi		Garalczyk, Mark (DT), Western Michigan		Gruttadauria, Mike (C), Central Florida	
Elwell, Jack (E), Purdue		Garcia, Frank (G/C), Washington		Guglielmi, Ralph (QB), Notre Dame	1961
Emerson, Vernon (T), Minnesota-Duluth Engebretsen, Paul (G), Northwestern		Garcia, Max (OL), Florida		Guidry, Kevin (CB), Louisiana State	
England, Eric (DE), Texas A&M		Garlich, Chris (LB), Missouri		Gunter, Rodney (DT), Delaware State Guynes, Thomas (T), Michigan	
Enich, Steve (G), Marquette	1945	Garza, Sammy (QB), Texas-El Paso			
Erickson, Hal (B), Washington & Jefferson		Gasparella, Joe (B), Notre Dame		Hanner Adam (C/T) Minneseta	2005
Erickson, Mickey (C), Northwestern Esiason, Boomer (QB), Maryland		Gaston, Bruce (NT), Purdue Gatewood, Curtis (LB), Vanderbilt		Haayer, Adam (G/T), Minnesota	
Esser, Clarence (E), Wisconsin	1947	Gautt, Prentice (RB), Oklahoma	1961-67	Hadd, Gary (DT), Minnesota	1989
Etcheverry, Sam (QB), Denver		Gay, Bill (B), Notre Dame		Hadnot, Rex (G), Houston	
Euhus, Tim (TE), Oregon State		Gay, William (CB), Louisville Gedney, Chris (TE), Syracuse		Haggans, Clark (LB), Colorado State	
Evans, Earl (T), Harvard		Gehrke, Fred (B), Utah		Hall, John (B), Texas Christian	
Evans, Scott (DL), Oklahoma	1991	Gelbaugh, Stan (QB), Maryland		Hall, Ken (RB), Texas A&M	
F		George, Steve (DT), Houston		Hall, Max (QB), Brigham Young Halloran, Shawn (QB), Boston College	
Failing, Fred (G), Central Junior College (K	an.)1930	German, Jim (B), Centre		Halstrom, Bernie (B), Illinois	
Fain, Richard (DB), Florida		Gersbach, Carl (LB), West Chester State		Hambrick, Troy (RB), Savannah State	
Fanaika, Paul (G), Arizona State Faneca, Alan (G), Louisiana State		Ghersanich, Vernon (G), Auburn Gibbons, Austin (C), DePaul		Hamilton, Lawrence (WR), Stephen F. Austin Hammack, Malcolm (RB), Florida	
Fanucci, Ledio (T), Fresno State		Giblin, Robert (DB), Houston		Hammond, Gary (WR), Southern Methodist	
Fann, Chad (TE), Florida A&M		Gibson, Mike (G/C), California		Handler, Phil (G), Texas Christian	
Farmer, Ted (RB), Oregon		Gilbert, Freddie (DE), Georgia Gilbert, Marcus (OL), Florida		Hanke, Carl (E), Minnesota	
Fatafehi, Mario (DT), Kansas State		Gilchrist, George (T), Tennessee State		Hansen, Cliff (B), Luther	
Faulk, Trev (LB), Louisiana State		Gill, Randy (LB), San Jose State	1978	Hanson, Homer (G), Kansas State	1935-36
Faulkner, Jeff (DE), Southern Fauria, Joseph (TE), UCLA		Gillen, John (LB), Illinois		Harder, Pat (B), Wisconsin Hardy, Darryl (LB), Tennessee	
Faust, George (B), Minnesota		Gilliam, John (WR), South Carolina State		Hardy, Jim (B), Southern California	
Favron, Calvin (LB), Southeast Louisiana.		Gillies, Fred (T), Cornell	1920-28	Hardy, Terry (TE), Southern Mississippi	. 1998-2001
Feagles, Jeff (P), Miami (Fla.) Feely, Jay (K), Michigan		Gillis, Don (C), Rice		Hargrove, Jim (LB), Howard Payne	
Fells, Darren (TE), California-Irvine		Gilmore, Bryan (WR), Midwestern State (Tex. Ginn Jr., Ted (WR), Ohio State		Harrell, Willard (RB), Pacific	
Ferrell, Earl (RB), East Tennessee State		Giordano, Dan (LB), Cincinnati	2013	Harrington, Perry (RB), Jackson State	1984-85
Ferri, Diamond (RB), Syracuse Ferry, Lou (T), Villanova		Glassgow, Willis (B), Iowa		Harris, Bob (LB), Auburn	
Field, Amod (WR), Montclair State		Glennon, Mike (QB), North Carolina State . Glick, Frederick (DB), Colorado A&M		Harris, Ike (WR), Iowa State Harris, Kenny (DB), North Carolina State	
Field, Doak (LB), Baylor	1982	Goble, Les (B), Alfred	1954-55	Harris, Odie (DB), Sam Houston State	
Field, Harry (T), Oregon State		Goldberg, Marshall "Biggie" (B/DB), Pittsburg		Harris, Quentin (DB), Syracuse	
Fife, Ralph (G), Pittsburgh Fina, John (T), Arizona		Golden, Brittan (WR), West Texas A&M	′46-48 2013-17	Harris, William (TE), Bishop Harrison, Reggie (RB), Cincinnati	
Finn, Bernie (B), Holy Cross	1932	Golden, Markus (LB), Missouri		Hart, Jim (QB), Southern Illinois	
Finnie, Roger (T), Florida A&M		Golditch, Zack (OL), Colorado State		Hart, Lawrence (TE), Southern	
Finnin, Tom (T), Detroit		Goldman, Sam (E), Ohio State		Hartfield, Trevon (CB/S), SW Oklahoma State Hartle, Greg (LB), Newberry (S.C.)	
Fischer, Pat (DB), Nebraska	1961-67	Gonzalez, Zane (K), Arizona State		Hartong, George (G), Chicago	
Fisher, Ev (B), Santa Clara		Goode, Irv (G/C), Kentucky		Hartshorn, Larry (G), Kansas State	
Fisher, Levar (LB), North Carolina State Fisher, Mike (WR), Baylor		Goode, John (TE), Youngstown State		Harvey, Frank (FB), Georgia	
Fiske, Max (B), DePaul.		Gooden, Zaviar (LB), Missouri		Harvey, Ken (LB), California Hasselbeck, Tim (QB), Boston College	
Fitts, Kylie (LB), Utah		Goodman, Don (RB), Cincinnati		Hatley, John (G), Sul Ross State	1954-55
Fitzgerald, Larry (WR), Pittsburgh Fitzgibbon, Paul (B), Creighton		Goodspeed, Mark (T), Nebraska		Hauser, Art (G), Xavier	
Flagler, Terrence (RB), Clemson		Goodwin, C.J. (CB), California (PA) Gordon, Bob (B), Tennessee		Hayden, Leo (RB), Ohio State Hayes, Gerald (LB), Pittsburgh	
Flanagan, Latham (E), Carnegie Tech		Gordon, Lou (T), Illinois		Hayes, Jarius (TE), North Alabama	
Fleming, Antonio (G), Georgia		Gorin, Brandon (T), Purdue	2006	Healy, Chip (LB), Vanderbilt	1969-70
Fleming, Jamell (CB), Oklahoma Flenniken, Max (B), Geneva		Goss, Jason (CB), Texas Christian Gossett, Colby (OL), Appalachian State		Heap, Todd (TE), Arizona State Hearst, Garrison (RB), Georgia	
Florence, Paul (E), Loyola (Ill.)	1920	Grace, Steve (C), Arizona		Heater, Don (RB), Montana Tech	
Floyd, Eric (G), Auburn	1995	Graham, Aaron (C), Nebraska	1996-99	Heflin, Victor (DB), Delaware State	1983
Floyd, John (WR), Northeast Louisiana Floyd, Michael (WR), Notre Dame		Graham, Al (G), None		Heidel, Jimmy (DB), Mississippi	
Folston, James (LB), Northeast Louisiana.		Graham, Ben (P), Deakin (Australia) Graham, Kent (QB), Ohio State		Henesey, Brian (RB), Bucknell	
Folz, Art (B), Chicago	1923-25	Gramatica, Bill (K), South Florida	2001-03	Hennessey, Jerry (E), Santa Clara	1950-51
Foote, Larry (LB), Michigan		Granger, Charles (G/T), Southern		Henry, Steve (DB), Emporia State	
Ford, Rudy (S/CB), Auburn Forney, Phil (LB), East Tennessee State		Grant, Hugh (B), St. Mary's (Calif.) Gray, Cecil (G/T), North Carolina		Heron, Fred (DT), San Jose State Hickman, Larry (B), Baylor	
Foster, D.J. (RB), Arizona State	2017-20	Gray, Earnest (WR), Memphis State	1985	Hicks, Jordan (LB), Texas	2019-
Foster, Larry (WR), Louisiana State		Gray, Ken (G), Howard Payne		Higgins, Jim (G), Trinity Texas	
Foster, Ralph (T), Oklahoma A&M	1945-46	Gray, Mel (WR), Missouri	1971-82	Higgins, Tom (T), North Carolina	1953

Higgs, Mark (RB), Kentucky	Jackson, Mark (CB), Abilene Christian	198/	Kelly, Tommy (DT), Mississippi State	2014
Highsmith, Ali (LB), Louisiana State 2008-09	Jackson, Roland (FB/LB), Rice		Kendall, Pete (G), Boston College	
	Jacobs, Marv (T), None		Kennard, Derek (G), Nevada	
Hightower, Tim (RB), Richmond				
Hill, Bronson (RB), Eastern Michigan2017	Jagielski, Harry (T), Indiana		Kennard, Devon (LB), USC	
Hill, Don (B), Stanford	James, Edgerrin (RB), Miami (Fla.)	2006-08	Kenneally, George (G), St. Bonaventure	1930
Hill, Eric (LB), Louisiana State	James, Javarris (RB), Miami (Fla.)	2012	Kerr, Zach (DL), Delaware	2019
Hill, Irv (B), Trinity (Tex.)	Jankovich, Keever (E), Pacific		Keseday, Bob (TE), Texas-El Paso	
	Jarostchuk, Ilia (LB), New Hampshire		Keys, Brady (DB), Colorado State	
Hill, James (DB), Sam Houston State 1960-64				
Hill, King (QB), Rice	Jax, Garth (LB), Florida State		Keys, Isaac (LB), Morehouse	
Hill, Randal (WR), Miami (Fla.)1991-94	Jefferson, A.J. (CB), Fresno State	2010-11	Kichefski, Walt (E), Miami (Fla.)	1944
Hill, Renaldo (CB), Michigan State 2001-04	Jefferson, D.C. (TE), Rutgers	2013	Kiesling, Walt (G), St. Thomas (Minn.)	1929-33
Hillebrand, Jerry (LB), Colorado 1967	Jefferson, Tony (S), Oklahoma		Kiley, Roger (E), Notre Dame	
Hinchman, Hub (B), Butler	Jeffery, Tony (RB), Texas Christian		Killiher, Lyons (G), None	
Hoage, Terry (S), Georgia1994-96	Jenkins, MarTay (WR), Nebraska-Omaha	1999-02	Kindle, Greg (T), Tennessee State	1974-75
Hobley, Liffort (DB), Louisiana State1985	Jenkins, Mike (CB), South Florida	2016	Kinek, George (B), Tulane	1954
Hobson, Victor (LB), Michigan 2008	Jennings, John (T), Ohio State	1950-57	King, Andy (B), West Virginia	1923-24
Hock, John (T), Santa Clara	Joe, Leon (LB), Maryland		King, Emmett (B), None	
Hodel, Nathan (LS), Illinois2001-08	John, Ulrick (T), Georgia State		King, Jeff (TE), Virginia Tech	
Hodges, Gerald (LB), Penn State2018	Johnson, Al (C), Wisconsin	2007-08	King, Kenny (DT), Alabama	2003-06
Hodgins, James (FB), San Jose State 2003-05	Johnson, Al (B), Kentucky	1939-41	King, Shaun (QB), Tulane	2004
Hoel, Bob (G), Pittsburgh	Johnson, Bobby (DB), Texas		Kingery, Ellsworth (B), Tulane	
Hoey, George (DB), Michigan	Johnson, Brandon (LB), Louisville		Kirk, Christian (WR), Texas A&M	
Hoffman, John (DE), Hawaii1972	Johnson, Bryant (WR), Penn State		Kirk, Randy (LB), San Diego State	
Hogan, Tom (T), Detroit	Johnson, Charles (DB), Grambling	1981	Kirkpatrick, Dre (CB), Alabama	2020
Hogeboom, Gary (QB), Central Michigan1989	Johnson, Charley (QB), New Mexico State	1961-69	Klimek, Tony (E), Illinois	1951-52
Hogland, Doug (G), Oregon State 1956-58	Johnson, Chris (RB), East Carolina	2015-17	Klumb, John (E), Washington State	1939-40
Hoque, Murrell (T), Centenary1929	Johnson, Chuckie (DT), Auburn		Knafelc, Gary (E), Colorado	
Holden, Will (G/T), Vanderbilt	Johnson, David (RB), Northern Iowa		Knight, Charles (C), Loyola (Ill.)	
Holiday, Carlyle (WR), Notre Dame2005-06	Johnson, Dirk (P), Northern Colorado	2008	Knight, Shawn (DT), Brigham Young	
Holliday, Vonnie (DE), North Carolina2011-12	Johnson, D.J. (DB), Kentucky	1996	Knight, Tom (CB), Iowa	1997-2001
Holloway, David (LB), Maryland 2007	Johnson, Dennis (DE), Kentucky		Knolla, John (B), Creighton	
Holloway, Johnny (CB), Kansas	Johnson, Eric (LB), Nebraska		Knox, Kevin (WR), Florida State	
Holloway, Randy (DE), Pittsburgh 1984	Johnson, Greggory (SS), Oklahoma State.		Kochel, Mike (G), Fordham	
Holm, Bernie (B), Alabama1932	Johnson, Herman (G/T), Lousiana State	2009	Koegel, Warren (G), Penn State	1973
Holman, Scott (WR), Oregon1986	Johnson, Jaymar (WR), Jackson State	2011	Koehler, Bob (G), Northwestern	1921-26
Holmer, Walt (B), Northwestern	Johnson, Jerome (FB), Nevada		Koken, Mike (B), Notre Dame	
Holmes, Don (WR), Mesa College (Colo.) 1986-90	Johnson, Johnny (RB), San Jose State		Kolb, Kevin (QB), Houston	
Holmes, Gabe (TE), Purdue2017-18	Johnson, KeeSean (WR), Fresno State		Kolodziej, Ross (DT), Wisconsin	
Holmes, Lester (G), Jackson State1998-00	Johnson, Leonard (CB), Iowa State		Koman, William (LB), North Carolina	
Holt, Terrence (FS), North Carolina State 2007	Johnson, LeShon (RB), Northern Illinois	1995-97	Komar, Max (WR), Idaho	2010
Hood, Roderick (CB), Auburn	Johnson, Paris (DB), Miami (Ohio)	1999	Konovsky, Bob (G), Wisconsin	1956-58
Hooks, Bryan (DT), Arizona State 1994	Johnson, Rashad (S), Alabama	2009-15	Kortas, Ken (DT), Louisville	1964
Hopkins, DeAndre (WR), Clemson 2020-	Johnson, Ray (B), Denver		Kreider, Dan (FB), New Hampshire	
Horne, Greg (P), Arkansas	Johnson, Teyo (TE), Stanford		Krejci, Joe (E), Peru State (Ind.)	
Horstmann, Roy (B), Purdue	Johnson, Troy (WR), Southern		Krieg, Dave (QB), Milton	
Horween, Arnold (B), Harvard	Johnston, Jim (B), Washington		Krueger, Rolf (DE), Texas A&M	
Horween, Ralph (B), Harvard	Jonassen, Eric (G), Bloomsburg (Pa.)		Kuharich, Joe (G), Notre Dame	
Houghton, Jerry (T), Washington State 1951	Jones, Ben (B), Grove City	1927-28	Kupp, Craig (QB), Pacific Lutheran	1991
Houser, John (G/T), Redlands1963	Jones, Chandler (LB/DE), Syracuse	2016-	Kutner, Mal (E), Texas	1946-50
Housler, Rob (TE), Florida Atlantic 2011-14	Jones, Chris (CB), Nebraska	2018-	Kuzman, John (T), Fordham	1941
			( )	
Howard Thomas (LR) Texas Tech 1984-85		1988-92		
Howard, Thomas (LB), Texas Tech	Jones, Ernie (WR), Indiana		L	
Howard, Ty (CB), Ohio State	Jones, Freddie (TE), North Carolina	2002-04	LaPov Travis (DE/LP) Hawaii	2009
Howard, Ty (CB), Ohio State1997-98 Hoyer, Brian (QB), Michigan State2012	Jones, Freddie (TE), North Carolina Jones, Greg (LB), Colorado	2002-04	LaBoy, Travis (DE/LB), Hawaii	
Howard, Ty (CB), Ohio State	Jones, Freddie (TE), North Carolina Jones, Greg (LB), Colorado Jones, Jock (LB), Virginia Tech	2002-04 2002 1991-93	Lach, Steve (B), Duke	1942
Howard, Ty (CB), Ohio State1997-98 Hoyer, Brian (QB), Michigan State2012	Jones, Freddie (TE), North Carolina Jones, Greg (LB), Colorado	2002-04 2002 1991-93	Lach, Steve (B), Duke	
Howard, Ty (CB), Ohio State	Jones, Freddie (TE), North Carolina Jones, Greg (LB), Colorado Jones, Jock (LB), Virginia Tech	2002-04 2002 1991-93 2020-	Lach, Steve (B), Duke	1942 1954 1981-85
Howard, Ty (CB), Öhio State.       1997-98         Hoyer, Brian (QB), Michigan State       2012         Hubert, Chris (WR), Fayetteville State       2016         Huff, Orlando (LB), Fresno State       2005-06         Huffman, Frank (G), Marshall       1939-41	Jones, Freddie (TE), North Carolina Jones, Greg (LB), Colorado Jones, Jock (LB), Virignia Tech Jones, Josh (OL), Houston Jones, Mike (DE), North Carolina State	2002-04 2002 1991-93 2020- 1991-93	Lach, Steve (B), Duke	1942 1954 1981-85
Howard, Ty (CB), Öhio State.       1997-98         Hoyer, Brian (QB), Michigan State       2012         Hubert, Chris (WR), Fayetteville State       2016         Huff, Orlando (LB), Fresno State       2005-06         Huffman, Frank (G), Marshall       1939-41         Hughes, Bernie (C), Oregon       1934-36	Jones, Freddie (TE), North Carolina Jones, Greg (LB), Colorado Jones, Jock (LB), Virginia Tech Jones, Josh (OL), Houston Jones, Mike (DE), North Carolina State Jones, Onrea (WR), Hampton	2002-04 2002 1991-93 2020- 1991-93 2010	Lach, Steve (B), Duke	1947 1954 1981-85
Howard, Ty (CB), Öhio State.     1997-98       Hoyer, Brian (QB), Wichigan State     2012       Hubert, Chris (WR), Fayetteville State     2016       Huff, Orlando (LB), Fresno State.     2005-06       Huffman, Frank (G), Marshall     1939-41       Hughes, Bernie (C), Oregon     1934-36       Hughes, Robert (RB), Notre Dame     2014	Jones, Freddie (TÉ), North Carolina Jones, Greg (LB), Colorado Jones, Jock (LB), Virginia Tech. Jones, Josh (OL), Houston Jones, Mike (DE), North Carolina State Jones, Onrea (WR), Hampton Jones, Steve (RB), Duke	2002-04 2002 1991-93 2020- 1991-93 2010 1974-78	Lach, Steve (B), Duke Ladd, Jim (E), Bowling Green LaFleur, Greg (TE), Louisiana State LaHood, Mike (G), Wyoming Lainhart, Porter (B), Washington State	
Howard, Ty (CB), Öhio State.     1997-98       Hoyer, Brian (QB), Michigan State     2012       Hubert, Chris (WR), Fayetteville State     2016       Huff, Orlando (LB), Fresno State     2005-06       Huffman, Frank (G), Marshall     1939-41       Hughes, Bernie (C), Oregon     1934-36       Hughes, Robert (RB), Notre Dame     2014       Hughes, Van (DT), Southwest Texas State     1986	Jones, Freddie (TÉ), North Carolina Jones, Greg (LB), Colorado Jones, Jock (LB), Virginia Tech Jones, Josh (DL), Houston Jones, Mike (DE), North Carolina State Jones, Onrea (WR), Hampton Jones, Steve (RB), Duke Jones, Thomas (RB), Virginia		Lach, Steve (B), Duke Ladd, Jim (E), Bowling Green LaFleur, Greg (TE), Louisiana State LaHood, Mike (G), Wyoming. Lainhart, Porter (B), Washington State Lamb, Rod (B), Lombard	
Howard, Ty (CB), Öhio State.     1997-98       Hoyer, Brian (QB), Michigan State     2012       Hubert, Chris (WR), Fayetteville State     2016       Huff, Orlando (LB), Fresno State     2005-06       Huffman, Frank (G), Marshall     1939-41       Hughes, Bernie (C), Oregon     1934-36       Hughes, Robert (RB), Notre Dame     2014       Hughes, Van (DT), Southwest Texas State     1986       Hultz, George (DT), Southern Mississippi     1962	Jones, Freddie (TÉ), North Carolina Jones, Greg (LB), Colorado Jones, Jock (LB), Virginia Tech Jones, Josh (OL), Houston Jones, Mike (DE), North Carolina State Jones, Onrea (WR), Hampton Jones, Steve (RB), Duke Jones, Thomas (RB), Virginia Jones, Tony (DB), Syracuse		Lach, Steve (B), Duke Ladd, Jim (F), Bowling Green Lafleur, Greg (TE), Louisiana State LaHood, Mike (G), Wyoming. Lainhart, Porter (B), Washington State Lamb, Rod (B), Lombard Lane, Dick "Night Train" (CB), Scottsbluff	
Howard, Ty (CB), Ohio State. 1997-98	Jones, Freddie (TÉ), North Carolina Jones, Greg (LB), Colorado Jones, Jock (LB), Virginia Tech. Jones, Josh (OL), Houston. Jones, Mike (DE), North Carolina State. Jones, Onrea (WR), Hampton. Jones, Steve (RB), Duke Jones, Thomas (RB), Virginia Jones, Tony (DB), Syracuse Jones, Tony (DB), Syracuse Jones, Tyrone (LB), Southern		Lach, Steve (B), Duke Ladd, Jim (F), Bowling Green LaFleur, Greg (TE), Louisiana State LaHood, Mike (G), Wyoming Lainhart, Porter (B), Washington State Lamb, Rod (B), Lombard Lane, Dick "Night Train" (CB), Scottsbluff Lane, MacArthur (R), Utah State	
Howard, Ty (CB), Öhio State.     1997-98       Hoyer, Brian (QB), Michigan State     2012       Hubert, Chris (WR), Fayetteville State     2016       Huff, Orlando (LB), Fresno State     2005-06       Huffman, Frank (G), Marshall     1939-41       Hughes, Bernie (C), Oregon     1934-36       Hughes, Robert (RB), Notre Dame     2014       Hughes, Van (DT), Southwest Texas State     1986       Hultz, George (DT), Southern Mississippi     1962	Jones, Freddie (TÉ), North Carolina Jones, Greg (LB), Colorado Jones, Jock (LB), Virginia Tech Jones, Josh (OL), Houston Jones, Mike (DE), North Carolina State Jones, Onrea (WR), Hampton Jones, Steve (RB), Duke Jones, Thomas (RB), Virginia Jones, Tony (DB), Syracuse		Lach, Steve (B), Duke Ladd, Jim (E), Bowling Green LaFleur, Greg (TE), Louisiana State LaHood, Mike (G), Wyoming Lainhart, Porter (B), Washington State Lamb, Rod (B), Lombard Lane, Dick "Night Train" (CB), Scottsbluff Lane, MacArthur (R), Utah State Lange, Bill (G), Dayton	
Howard, Ty (CB), Öhio State.       1997-98         Hoyer, Brian (QB), Michigan State       2012         Hubert, Chris (WR), Fayetteville State       2016         Huff, Orlando (LB), Fresno State       2005-06         Huffman, Frank (G), Marshall       1939-41         Hughes, Bernie (C), Oregon       1934-36         Hughes, Robert (RB), Notre Dame       2014         Hughes, Van (DT), Southwest Texas State       1986         Hultz, George (DT), Southern Mississippi       1962         Hummel, Armie (B), Lombard       1927         Humphrey, Buddy (QB), Baylor       1963-65	Jones, Freddie (TÉ), North Carolina Jones, Greg (LB), Colorado Jones, Jock (LB), Virginia Tech Jones, Josh (OL), Houston Jones, Mike (DE), North Carolina State Jones, Onrea (WR), Hampton Jones, Steve (RB), Duke Jones, Thomas (RB), Virginia Jones, Tony (DB), Syracuse Jones, Tyrone (LB), Southern Jordan, Kevin (WR), ULCA		Lach, Steve (B), Duke Ladd, Jim (E), Bowling Green LaFleur, Greg (TE), Louisiana State LaHood, Mike (G), Wyoming Lainhart, Porter (B), Washington State Lamb, Rod (B), Lombard Lane, Dick "Night Train" (CB), Scottsbluff Lane, MacArthur (R), Utah State Lange, Bill (G), Dayton	
Howard, Ty (CB), Öhio State.       1997-98         Hoyer, Brian (QB), Michigan State       2012         Hubert, Chris (WR), Fayetteville State       2006         Huff, Orlando (LB), Fresno State       2005-06         Huffman, Frank (G), Marshall       1939-41         Hughes, Bernie (C), Oregon       1934-36         Hughes, Robert (RB), Notre Dame       2014         Hughes, Van (DT), Southwest Texas State       1986         Huttz, George (DT), Southern Mississippi       1962         Hummphel, Arnie (B), Lombard       1927         Humphries, Buddy (QB), Baylor       1963-65         Humphries, D.J. (OL), Florida       2015-	Jones, Freddie (TÉ), North Carolina Jones, Greg (LB), Colorado Jones, Jock (LB), Virginia Tech Jones, Josh (DL), Houston Jones, Mike (DE), North Carolina State Jones, Onrea (WR), Hampton Jones, Steve (RB), Duke Jones, Thomas (RB), Virginia Jones, Tony (DB), Syracuse Jones, Tyrone (LB), Southern Jordan, Kevin (WR), UCLA Jordan, Tony (RB), Kansas State		Lach, Steve (B), Duke Ladd, Jim (E), Bowling Green LaFleur, Greg (TE), Louisiana State LaHood, Mike (G), Wyoming Lainhart, Porter (B), Washington State Lamb, Rod (B), Lombard Lane, Dick "Night Train" (CB), Scottsbluff Lane, MacArthur (R), Utah State Lange, Bill (G), Dayton Lange, Jim (E), Montana State	
Howard, Ty (CB), Öhio State.       1997-98         Hoyer, Brian (QB), Michigan State       2012         Hubert, Chris (WR), Fayetteville State       2006-06         Huff, Orlando (LB), Fresno State       2005-06         Huffman, Frank (G), Marshall       1939-41         Hughes, Bernie (C), Oregon       1934-36         Hughes, Robert (RB), Notre Dame       2014         Hughes, Van (DT), Southwest Texas State       1986         Huttz, George (DT), Southern Mississippi       1962         Hummel, Arnie (B), Lombard       1927         Humphries, D.J. (OL), Florida       2015-         Humphries, D.J. (OL), Florida       2015-         Hundley, Brett (QB), UCLA       2019-20	Jones, Freddie (TÉ), North Carolina Jones, Greg (LB), Colorado Jones, Jock (LB), Virginia Tech Jones, Josh (OL), Houston Jones, Mike (DE), North Carolina State Jones, Onrea (WR), Hampton Jones, Steve (RB), Duke Jones, Thomas (RB), Virginia Jones, Tony (DB), Syracuse Jones, Tyrone (LB), Southern Jordan, Kevin (WR), UCLA Jordan, Tony (RB), Kansas State Jorden, Tim (TE), Indiana		Lach, Steve (B), Duke Ladd, Jim (F), Bowling Green Lafleur, Greg (TE), Louisiana State LaHood, Mike (G), Wyoming. Lainhart, Porter (B), Washington State Lamb, Rod (B), Lombard Lane, Dick "Night Train" (CB), Scottsbluff Lane, MacArthur (R), Utah State Lange, Bill (G), Dayton Lange, Jim (E), Montana State LaRosa, Paul (E), None	
Howard, Ty (CB), Ohio State. 1997-98	Jones, Freddie (TÉ), North Carolina Jones, Greg (LB), Colorado Jones, Jock (LB), Virginia Tech Jones, Josh (OL), Houston Jones, Mike (DE), North Carolina State Jones, Onrea (WR), Hampton Jones, Steve (RB), Duke Jones, Thomas (RB), Virginia Jones, Tony (DB), Syracuse Jones, Tyrone (LB), Southern Jordan, Kevin (WR), UCLA Jordan, Tony (RB), Kansas State Jorden, Tim (TE), Indiana Joseph, Johnathan (CB), South Carolina		Lach, Steve (B), Duke Ladd, Jim (E), Bowling Green. LaFleur, Greg (TE), Louisiana State LaHood, Mike (G), Wyoming. Lainhart, Porter (B), Washington State Lamb, Rod (B), Lombard Lane, Dick "Night Train" (CB), Scottsbluff Lane, MacArthur (R), Utah State Lange, Bill (G), Dayton Lange, Jim (E), Montana State Lansoa, Paul (E), None Larsen, Ted (G/C), North Carolina State	
Howard, Ty (CB), Öhio State.         1997-98           Hoyer, Brian (QB), Michigan State         2012           Hubert, Chris (WR), Fayetteville State         2016           Huff, Orlando (LB), Fresno State         2005-06           Huffman, Frank (G), Marshall         1939-41           Hughes, Bernie (C), Oregon         1934-36           Hughes, Robert (RB), Notre Dame         2014           Hughes, Van (DT), Southwest Texas State         1986           Huttz, George (DT), Southern Mississippi         1962           Hummel, Arnie (B), Lombard         1927           Humphrey, Buddy (QB), Baylor         1963-65           Humphries, D.J. (OL), Florida         2015           Hundley, Brett (QB), UCLA         2019-20           Huntley, Ricky (LB), Arizona         1988           Hunter, Darrell (CB), Miami (Ohio)         2006	Jones, Freddie (TÉ), North Carolina Jones, Greg (LB), Colorado Jones, Jock (LB), Virginia Tech Jones, Josh (DL), Houston Jones, Mike (DE), North Carolina State Jones, Onrea (WR), Hampton Jones, Steve (RB), Duke Jones, Thomas (RB), Virginia Jones, Tony (DB), Syracuse Jones, Tyrone (LB), Southern Jordan, Kevin (WR), UCLA Jordan, Tony (RB), Kansas State Jorden, Tim (TE), Indiana Joseph, Johnathan (CB), South Carolina Joyce, Don (T), Tulane		Lach, Steve (B), Duke Ladd, Jim (F), Bowling Green LaFleur, Greg (TE), Louisiana State LaHood, Mike (G), Wyoming Lainhart, Porter (B), Washington State Lamb, Rod (B), Lombard Lane, Dick "Night Train" (CB), Scottsbluff Lane, MacArthur (R), Utah State Lange, Bill (G), Dayton Lange, Jim (E), Montana State LaRosa, Paul (E), None Larsen, Ted (G/C), North Carolina State Larson, Fred (C), Notre Dame	
Howard, Ty (CB), Öhio State.       1997-98         Hoyer, Brian (QB), Michigan State       2012         Hubert, Chris (WR), Fayetteville State       2006         Huff, Orlando (LB), Fresno State       2005-06         Huffman, Frank (G), Marshall       1939-41         Hughes, Bernie (C), Oregon       1934-36         Hughes, Robert (RB), Notre Dame       2014         Hughes, Van (DT), Southwest Texas State       1986         Huttz, George (DT), Southern Mississippi       1962         Hummher, Arnie (B), Lombard       1927         Humphries, Buddy (QB), Baylor       1963-65         Humphries, D.J. (OL), Florida       2015-         Hundey, Brett (QB), UCLA       2019-20         Hunley, Ricky (LB), Arizona       1988         Hunter, Darrell (CB), Miami (Ohio)       2006         Hunter, Monty (DB), Salem College       1983	Jones, Freddie (TÉ), North Carolina		Lach, Steve (B), Duke Ladd, Jim (F), Bowling Green. Lafleur, Greg (TE), Louisiana State LaHood, Mike (G), Wyoming. Lainhart, Porter (B), Washington State Lamb, Rod (B), Lombard Lane, Dick "Night Train" (CB), Scottsbluff Lane, MacArthur (R), Utah State. Lange, Bill (G), Dayton Lange, Jim (E), Montana State LaRosa, Paul (E), None Larsen, Ted (G/C), North Carolina State Larson, Fred (C), Notre Dame Larson, Lou (B), None	
Howard, Ty (CB), Öhio State.         1997-98           Hoyer, Brian (QB), Michigan State         2012           Hubert, Chris (WR), Fayetteville State         2016           Huff, Orlando (LB), Fresno State         2005-06           Huffman, Frank (G), Marshall         1939-41           Hughes, Bernie (C), Oregon         1934-36           Hughes, Robert (RB), Notre Dame         2014           Hughes, Van (DT), Southwest Texas State         1986           Huttz, George (DT), Southern Mississippi         1962           Hummel, Arnie (B), Lombard         1927           Humphrey, Buddy (QB), Baylor         1963-65           Humphries, D.J. (OL), Florida         2015           Hundley, Brett (QB), UCLA         2019-20           Huntley, Ricky (LB), Arizona         1988           Hunter, Darrell (CB), Miami (Ohio)         2006	Jones, Freddie (TÉ), North Carolina. Jones, Greg (LB), Colorado. Jones, Jock (LB), Viriginia Tech. Jones, Josh (OL), Houston. Jones, Mike (DE), North Carolina State Jones, Onrea (WR), Hampton Jones, Steve (RB), Duke Jones, Thomas (RB), Virginia Jones, Tony (DB), Syracuse Jones, Tyrone (LB), Southern Jordan, Kevin (WR), UCLA Jordan, Tony (RB), Kansas State Jorden, Tim (TE), Indiana Joseph, Johnathan (CB), South Carolina Joyce, Don (T), Tulane Joyce, Matt (OL), Richmond Joyce, Matt (OL), Richmond		Lach, Steve (B), Duke Ladd, Jim (F), Bowling Green LaFleur, Greg (TE), Louisiana State LaHood, Mike (G), Wyoming. Lainhart, Porter (B), Washington State Lamb, Rod (B), Lombard Lame, Dick "Night Train" (CB), Scottsbluff Lane, MacArthur (R), Utah State. Lange, Bill (G), Dayton Lange, Bill (G), Dayton Lange, Jim (E), Montana State LaRosa, Paul (E), None Larson, Ted (G/C), North Carolina State Larson, Lou (B), None Larson, Lou (B), None Larson, Paul (QB), California	
Howard, Ty (CB), Öhio State.       1997-98         Hoyer, Brian (QB), Michigan State       2012         Hubert, Chris (WR), Fayetteville State       2006         Huff, Orlando (LB), Fresno State       2005-06         Huffman, Frank (G), Marshall       1939-41         Hughes, Bernie (C), Oregon       1934-36         Hughes, Robert (RB), Notre Dame       2014         Hughes, Van (DT), Southwest Texas State       1986         Huttz, George (DT), Southern Mississippi       1962         Hummher, Arnie (B), Lombard       1927         Humphries, Buddy (QB), Baylor       1963-65         Humphries, D.J. (OL), Florida       2015-         Hundey, Brett (QB), UCLA       2019-20         Hunley, Ricky (LB), Arizona       1988         Hunter, Darrell (CB), Miami (Ohio)       2006         Hunter, Monty (DB), Salem College       1983	Jones, Freddie (TÉ), North Carolina		Lach, Steve (B), Duke Ladd, Jim (F), Bowling Green. LaFleur, Greg (TE), Louisiana State LaHood, Mike (G), Wyoming. Lainhart, Porter (B), Washington State Lamb, Rod (B), Lombard Lane, Dick "Night Train" (CB), Scottsbluff Lane, MacArthur (R), Utah State Lange, Bill (G), Dayton Lange, Jim (E), Montana State LaRosa, Paul (E), None Larsen, Ted (G/C), North Carolina State Larson, Fred (C), Notre Dame Larson, Lou (B), None Larson, Paul (QB), California Lasker, Greg (FS), Arkansas	
Howard, Ty (CB), Öhio State.         1997-98           Hoyer, Brian (QB), Michigan State         2012           Hubert, Chris (WR), Fayetteville State         205-06           Huff, Orlando (LB), Fresno State         2005-06           Huffman, Frank (G), Marshall         1939-41           Hughes, Bernie (C), Oregon         1934-36           Hughes, Robert (RB), Notre Dame         2014           Hughes, Van (DT), Southwest Texas State         1986           Hultz, George (DT), Southern Mississippi         1962           Hummel, Arnie (B), Lombard         1927           Humphrey, Buddy (QB), Baylor         1963-65           Hundley, Brett (QB), UCLA         2015-           Hundley, Brett (QB), MICLA         2019-20           Hunter, Darrell (CB), Miami (Ohio)         2006           Hunter, Monty (DB), Salem College         1983           Hunter, Patrick (CB), Nevada         1995           Hurlburt, John (G), Chicago         1924-25	Jones, Freddie (TÉ), North Carolina		Lach, Steve (B), Duke Ladd, Jim (F), Bowling Green. LaFleur, Greg (TE), Louisiana State LaHood, Mike (G), Wyoming. Lainhart, Porter (B), Washington State Lamb, Rod (B), Lombard Lane, Dick "Night Train" (CB), Scottsbluff Lane, MacArthur (R), Utah State Lange, Bill (G), Dayton Lange, Jim (E), Montana State LaRosa, Paul (E), None Larsen, Ted (G/C), North Carolina State Larson, Fred (C), Notre Dame Larson, Lou (B), None Larson, Paul (QB), California Lasker, Greg (FS), Arkansas	
Howard, Ty (CB), Öhio State.         1997-98           Hoyer, Brian (QB), Michigan State         2012           Hubert, Chris (WR), Fayetteville State         2016           Huff, Orlando (LB), Fresno State         2005-06           Huffman, Frank (G), Marshall         1939-41           Hughes, Bernie (D), Oregon         1934-36           Hughes, Robert (RB), Notre Dame         2014           Hughes, Van (DT), Southwest Texas State         1986           Huttz, George (DT), Southern Mississippi         1962           Hummel, Arnie (B), Lombard         1927           Humphres, Buddy (QB), Baylor         1963-65           Humphrey, Buddy (QB), Baylor         1963-65           Hundey, Brett (QB), UCLA         2019-20           Hunley, Ricky (LB), Arizona         1988           Hunter, Monty (DB), Salem College         1983           Hunter, Patrick (CB), Nevada         1993           Hurlburt, John (G), Chicago         1924-25           Husmann, Ed (G), Nebraska         1953, '66-59	Jones, Freddie (TÉ), North Carolina Jones, Greg (LB), Colorado Jones, Jock (LB), Virginia Tech Jones, Josh (DL), Houston Jones, Mike (DE), North Carolina State Jones, Onrea (WR), Hampton Jones, Steve (RB), Duke Jones, Thomas (RB), Virginia Jones, Thomas (RB), Virginia Jones, Tyone (LB), Syracuse Jones, Tyrone (LB), Southern Jordan, Kevin (WR), UCLA Jordan, Tony (RB), Kansas State. Jorden, Tim (TE), Indiana Joyce, Don (T), Tulane Joyce, Matt (OL), Richmond Joyce, Ferry (P), Missouri Southern Joyner, Seth (LB), Texas-El Paso Jue, Bhawoh (S), Penn State		Lach, Steve (B), Duke Ladd, Jim (F), Bowling Green. Lafleur, Greg (TE), Louisiana State LaHood, Mike (G), Wyoming. Lainhart, Porter (B), Washington State Lamb, Rod (B), Lombard Lane, Dick "Night Train" (CB), Scottsbluff Lane, Bick "Night Train" (CB), Scottsbluff Lane, Bill (G), Dayton Lange, Bill (G), Dayton Lange, Jim (E), Montana State LaRosa, Paul (E), None Larson, Ted (G/C), North Carolina State Larson, Fred (C), Notre Dame Larson, Lou (B), None. Larson, Paul (QB), California Lasker, Greg (FS), Arkansas Lassiter, Kwamie (DB), Kansas	
Howard, Ty (CB), Ohio State. 1997-98 Hoyer, Brian (QB), Wichigan State 2012 Hubert, Chris (WR), Fagetteville State 2016 Huff, Orlando (LB), Fresno State. 2005-06 Huffman, Frank (G), Marshall 1939-41 Hughes, Bernie (C), Oregon 1934-36 Hughes, Robert (RB), Notre Dame 2014 Hughes, Van (DT), Southwest Texas State. 1986 Hultz, George (DT), Southwest Texas State. 1986 Hultz, George (DT), Southwest Texas State. 1986 Humphey, Buddy (QB), Baylor 1963-65 Humphries, D.J. (OL), Florida 1927 Humphrey, Buddy (QB), Baylor 1963-65 Humphnies, D.J. (OL), Florida 2019-20 Hunley, Ricky (LB), Arizona 1988 Hunter, Darrell (CB), Miami (Ohio) 2006 Hunter, Monty (DB), Salem College 1983 Hunter, Patrick (CB), Nevada 1995 Hurlburt, John (G), Chicago 1924-25 Husmann, Ed (G), Neibraska 1953, '56-59 Hust, Al (E), Tennessee 1946	Jones, Freddie (TÉ), North Carolina. Jones, Greg (LB), Colorado. Jones, Jock (LB), Virginia Tech. Jones, Josh (OL), Houston. Jones, Mike (DE), North Carolina State Jones, Onrea (WR), Hampton Jones, Steve (RB), Duke Jones, Thomas (RB), Virginia Jones, Tony (DB), Syracuse Jones, Tyrone (LB), Southern Jordan, Kevin (WR), UCLA Jordan, Tony (RB), Kansas State Jorden, Tim (TE), Indiana Joseph, Johnathan (CB), South Carolina Joyce, Dan (T), Tulane Joyce, Matt (DL), Richmond Joyce, Terry (P), Missouri Southern Joyne, Seth (LB), Fexas-El Paso Jue, Bhawoh (S), Penn State Junior, E.J. (LB), Alabama		Lach, Steve (B), Duke Ladd, Jim (F), Bowling Green Lafleur, Greg (TE), Louisiana State LaHood, Mike (G), Wyoming. Lainhart, Porter (B), Washington State Lamb, Rod (B), Lombard Lane, Dick "Night Train" (CB), Scottsbluff Lane, MacArthur (R), Utah State. Lange, Bill (G), Dayton Lange, Bill (G), Dayton Lange, Jim (E), Montana State LaRosa, Paul (E), None Larson, Ted (G/C), North Carolina State Larson, Fred (C), Notre Dame Larson, Paul (QB), California Lasker, Greg (FS), Arkansas Lassiter, Kwamie (DB), Kansas Latin, Jerry (RB), Northern Illinois	
Howard, Ty (CB), Öhio State. 1997-98 Hoyer, Brian (QB), Michigan State 2012 Hubert, Chris (WR), Fayetteville State 2016 Huff, Orlando (LB), Fresno State. 2005-06 Huffman, Frank (G), Marshall 1939-41 Hughes, Bernie (C), Oregon 1934-36 Hughes, Robert (RB), Notre Dame 2014 Hughes, Van (DT), Southwest Texas State. 1986 Hultz, George (DT), Southern Mississippi 1962 Hummel, Armie (B), Lombard 1927 Humphrey, Buddy (QB), Baylor 1963-65 Humphries, D.J. (OL), Florida 2015- Hundley, Brett (QB), UCLA 2019-20 Hunley, Ricky (LB), Arizona 1988 Hunter, Darrell (CB), Miami (Ohio) 2006 Hunter, Monty (DB), Salem College 1983 Hunter, Parfick (CB), Nevada 1995 Hurlburt, John (G), Chicago 1924-25 Husmann, Ed (G), Nebraska 1953, '56-59 Hust, Al (E), Tennessee 1947-72	Jones, Freddie (TÉ), North Carolina Jones, Greg (LB), Colorado Jones, Jock (LB), Virginia Tech Jones, Josh (DL), Houston Jones, Mike (DE), North Carolina State Jones, Onrea (WR), Hampton Jones, Steve (RB), Duke Jones, Thomas (RB), Virginia Jones, Thomas (RB), Virginia Jones, Tyone (LB), Syracuse Jones, Tyrone (LB), Southern Jordan, Kevin (WR), UCLA Jordan, Tony (RB), Kansas State. Jorden, Tim (TE), Indiana Joyce, Don (T), Tulane Joyce, Matt (OL), Richmond Joyce, Ferry (P), Missouri Southern Joyner, Seth (LB), Texas-El Paso Jue, Bhawoh (S), Penn State		Lach, Steve (B), Duke Ladd, Jim (F), Bowling Green. LaFleur, Greg (TE), Louisiana State LaHood, Mike (G), Wyoming. Lainhart, Porter (B), Washington State Lamb, Rod (B), Lombard Lane, Dick "Night Train" (CB), Scottsbluff Lane, MacArthur (R), Utah State. Lange, Bill (G), Dayton Lange, Bill (G), Dayton Lange, Jim (E), Montana State LaRosa, Paul (E), None Larson, Ted (G/C), North Carolina State Larson, Fred (C), Norte Dame Larson, Lou (B), None Larson, Paul (GB), California Lasker, Greg (FS), Arkansas Lassiter, Kwamie (DB), Kansas Lastin, Jerry (RB), Northern Illinois Latin, Jerry (RB), Northern Illinois Latourette, Chuck (DB/P), Rice	
Howard, Ty (CB), Öhio State.         1997-98           Hoyer, Brian (QB), Michigan State         2012           Hubert, Chris (WR), Fayetteville State         2016           Huff, Orlando (LB), Fresno State.         2005-06           Huffman, Frank (G), Marshall         1939-41           Hughes, Bernie (C), Oregon         1934-36           Hughes, Robert (RB), Notre Dame         2014           Hughes, Van (DT), Southwest Texas State         1986           Huttz, George (DT), Southern Mississippi         1962           Hummel, Arnie (B), Lombard         1927           Humphrey, Buddy (QB), Baylor         1963-65           Hundley, Brett (QB), UCLA         2019-20           Hundley, Brett (QB), WLA         2019-20           Huntley, Rorett (QB), Miami (Ohio)         2006           Hunter, Pontrel (CB), Miami (Ohio)         2006           Hunter, Patrick (CB), Nevada         1995           Hurtburt, John (G), Chicago         1924-25           Hussmann, Ed (G), Nebraska         1953, '56-59           Hust, Al (E), Tennessee         1946           Hutchison, Chuck (G), Ohio State         1970-72           Hyatt, Freddie (WR), Auburn         1968-72	Jones, Freddie (TÉ), North Carolina Jones, Greg (LB), Colorado Jones, Jock (LB), Virginia Tech Jones, Josh (DL), Houston Jones, Mike (DE), North Carolina State Jones, Onrea (WR), Hampton Jones, Steve (RB), Duke Jones, Thomas (RB), Virginia Jones, Thomas (RB), Virginia Jones, Tyone (LB), Syracuse Jones, Tyrone (LB), Southern Jordan, Kevin (WR), UCLA Jordan, Tony (RB), Kansas State. Jorden, Tim (TE), Indiana Joseph, Johnathan (CB), South Carolina Joyce, Don (T), Tulane Joyce, Matt (OL), Richmond Joyce, Terry (P), Missouri Southern Joyner, Seth (LB), Texas-El Paso Jue, Bhawoh (S), Penn State Junior, E.J. (LB), Alabama Junkin, Trey (TE/LS), Louisiana Tech		Lach, Steve (B), Duke Ladd, Jim (F), Bowling Green Lafleur, Greg (TE), Louisiana State LaHood, Mike (G), Wyoming. Lainhart, Porter (B), Washington State Lamb, Rod (B), Lombard Lane, Dick "Night Train" (CB), Scottsbluff Lane, Bick "Night Train" (CB), Scottsbluff Lane, Bick "Night Train" (CB), Scottsbluff Lane, Bill (G), Dayton Lange, Jim (E), Montana State LaRosa, Paul (E), Montana State Larson, Fred (C), North Carolina State Larson, Fred (C), North Carolina State Larson, Full (B), None Larson, Paul (UB), California Lasker, Greg (FS), Arkansas Lasker, Greg (FS), Arkansas Lassiter, Kwamie (DB), Kansas Latin, Jerry (RB), Northern Illinois Latourette, Chuck (DB/P), Rice Lauor, Lin (B), Pittsburgh	
Howard, Ty (CB), Öhio State. 1997-98 Hoyer, Brian (QB), Michigan State 2012 Hubert, Chris (WR), Fayetteville State 2016 Huff, Orlando (LB), Fresno State. 2005-06 Huffman, Frank (G), Marshall 1939-41 Hughes, Bernie (C), Oregon 1934-36 Hughes, Robert (RB), Notre Dame 2014 Hughes, Van (DT), Southwest Texas State. 1986 Hultz, George (DT), Southern Mississippi 1962 Hummel, Armie (B), Lombard 1927 Humphrey, Buddy (QB), Baylor 1963-65 Humphries, D.J. (OL), Florida 2015- Hundley, Brett (QB), UCLA 2019-20 Hunley, Ricky (LB), Arizona 1988 Hunter, Darrell (CB), Miami (Ohio) 2006 Hunter, Monty (DB), Salem College 1983 Hunter, Parfick (CB), Nevada 1995 Hurlburt, John (G), Chicago 1924-25 Husmann, Ed (G), Nebraska 1953, '56-59 Hust, Al (E), Tennessee 1947-72	Jones, Freddie (TÉ), North Carolina		Lach, Steve (B), Duke Ladd, Jim (F), Bowling Green. Lafleur, Greg (TE), Louisiana State LaHood, Mike (G), Wyoming. Lainhart, Porter (B), Washington State Lamb, Rod (B), Lombard Lane, Dick "Night Train" (CB), Scottsbluff Lane, MacArthur (R), Utah State. Lange, Bill (G), Dayton Lange, Jim (E), Montana State LaRosa, Paul (E), Montana State Larson, Ted (G/C), North Carolina State. Larson, Tred (C), Notre Dame Larson, Dou (B), None Larson, Paul (QB), California Lasker, Greg (FS), Arkansas Latin, Jerry (RB), Northern Illinois Latourette, Chuck (DB/P), Rice Lauro, Lin (B), Pittsburgh Lawrence, Jim (B), Texas Christian	
Howard, Ty (CB), Öhio State.         1997-98           Hoyer, Brian (QB), Michigan State         2012           Hubert, Chris (WR), Fayetteville State         2016           Huff, Orlando (LB), Fresno State.         2005-06           Huffman, Frank (G), Marshall         1939-41           Hughes, Bernie (C), Oregon         1934-36           Hughes, Robert (RB), Notre Dame         2014           Hughes, Van (DT), Southwest Texas State         1986           Huttz, George (DT), Southern Mississippi         1962           Hummel, Arnie (B), Lombard         1927           Humphrey, Buddy (QB), Baylor         1963-65           Hundley, Brett (QB), UCLA         2019-20           Hundley, Brett (QB), WLA         2019-20           Huntley, Rorett (QB), Miami (Ohio)         2006           Hunter, Pontrel (CB), Miami (Ohio)         2006           Hunter, Patrick (CB), Nevada         1995           Hurtburt, John (G), Chicago         1924-25           Hussmann, Ed (G), Nebraska         1953, '56-59           Hust, Al (E), Tennessee         1946           Hutchison, Chuck (G), Ohio State         1970-72           Hyatt, Freddie (WR), Auburn         1968-72	Jones, Freddie (TÉ), North Carolina		Lach, Steve (B), Duke Ladd, Jim (F), Bowling Green LaFleur, Greg (TE), Louisiana State LaHood, Mike (G), Wyoming. Lainhart, Porter (B), Washington State Lamb, Rod (B), Lombard Lane, Dick "Night Train" (CB), Scottsbluff Lane, MacArthur (R), Utah State. Lange, Bill (G), Dayton Lange, Bill (G), Dayton Lange, Jim (E), Montana State LaRosa, Paul (E), None Larsen, Ted (G/C), North Carolina State Larson, Lou (B), None Larson, Lou (B), None Larson, Paul (QB), California Lasker, Greg (FS), Arkansas Latin, Jerry (RB), Northern Illinois Latourette, Chuck (DB/P), Rice Lauro, Lin (B), Pittsburgh Lawrence, Jim (B), Texas Christian Lawrence, Rashard (DL), LSU	
Howard, Ty (CB), Öhio State. 1997-98 Hoyer, Brian (QB), Michigan State 2012 Hubert, Chris (WR), Fayetteville State 2016 Huff, Orlando (LB), Fresno State. 2005-06 Huffman, Frank (G), Marshall 1939-41 Hughes, Bernie (C), Oregon 1934-36 Hughes, Robert (RB), Notre Dame. 2014 Hughes, Van (DT), Southwest Texas State. 1986 Hultz, George (DT), Southern Mississippi 1962 Hummel, Arnie (B), Lombard 1927 Humphrey, Buddy (QB), Baylor 1963-65 Humphrey, Buddy (QB), Baylor 2015- Hundley, Brett (QB), UCLA 2019-20 Hunley, Ricky (LB), Miziona 1988 Hunter, Darrell (CB), Miami (Ohio) 2006 Hunter, Montry (DB), Salem College 1983 Hunter, Patrick (CB), Nevada 1995 Hurlburt, John (G), Chicago 1924-25 Husmann, Ed (G), Nebraska 1953, '56-59 Hust, Al (E), Tennessee 1946 Hutchison, Chuck (G), Ohio State 1970-72 Hydt, Freddie (WR), Auburn 1968-72 Hyche, Steve (LB), Livingston 1991-93	Jones, Freddie (TÉ), North Carolina		Lach, Steve (B), Duke Ladd, Jim (F), Bowling Green. Lafleur, Greg (TE), Louisiana State LaHood, Mike (G), Wyoming. Lainhart, Porter (B), Washington State Lamb, Rod (B), Lombard Lane, Dick "Night Train" (CB), Scottsbluff Lane, MacArthur (R), Utah State. Lange, Bill (G), Dayton Lange, Jim (E), Montana State LaRosa, Paul (E), Montana State Larson, Ted (G/C), North Carolina State. Larson, Tred (C), Notre Dame Larson, Dou (B), None Larson, Paul (QB), California Lasker, Greg (FS), Arkansas Latin, Jerry (RB), Northern Illinois Latourette, Chuck (DB/P), Rice Lauro, Lin (B), Pittsburgh Lawrence, Jim (B), Texas Christian	
Howard, Ty (CB), Öhio State.         1997-98           Hoyer, Brian (QB), Michigan State         2012           Hubert, Chris (WR), Fayetteville State         2016           Huff, Orlando (LB), Fresno State.         2005-06           Huffman, Frank (G), Marshall         1939-41           Hughes, Bernie (C), Oregon         1934-36           Hughes, Robert (RB), Notre Dame         2014           Hughes, Van (DT), Southwest Texas State         1986           Huttz, George (DT), Southern Mississippi         1962           Hummel, Arnie (B), Lombard         1927           Humphrey, Buddy (QB), Baylor         1963-65           Hundley, Brett (QB), UCLA         2019-20           Hundley, Brett (QB), WLA         2019-20           Huntley, Rorett (QB), Miami (Ohio)         2006           Hunter, Pontrel (CB), Miami (Ohio)         2006           Hunter, Patrick (CB), Nevada         1995           Hurtburt, John (G), Chicago         1924-25           Hussmann, Ed (G), Nebraska         1953, '56-59           Hust, Al (E), Tennessee         1946           Hutchison, Chuck (G), Ohio State         1970-72           Hyatt, Freddie (WR), Auburn         1968-72	Jones, Freddie (TÉ), North Carolina		Lach, Steve (B), Duke Ladd, Jim (F), Bowling Green LaFleur, Greg (TE), Louisiana State LaHood, Mike (G), Wyoming. Lainhart, Porter (B), Washington State Lamb, Rod (B), Lombard Lane, Dick "Night Train" (CB), Scottsbluff Lane, MacArthur (R), Utah State. Lange, Bill (G), Dayton Lange, Bill (G), Dayton Lange, Jim (E), Montana State LaRosa, Paul (E), None Larsen, Ted (G/C), North Carolina State Larson, Lou (B), None Larson, Lou (B), None Larson, Paul (QB), California Lasker, Greg (FS), Arkansas Latin, Jerry (RB), Northern Illinois Latourette, Chuck (DB/P), Rice Lauro, Lin (B), Pittsburgh Lawrence, Jim (B), Texas Christian Lawrence, Rashard (DL), LSU	
Howard, Ty (CB), Öhio State. 1997-98 Hoyer, Brian (QB), Michigan State 2012 Hubert, Chris (WR), Fayetteville State 2016 Huff, Orlando (LB), Fresno State. 2005-06 Huffman, Frank (G), Marshall 1939-41 Hughes, Bernie (C), Oregon 1934-36 Hughes, Robert (RB), Notre Dame. 2014 Hughes, Van (DT), Southwest Texas State. 1986 Hultz, George (DT), Southern Mississippi 1962 Hummel, Arnie (B), Lombard 1927 Humphrey, Buddy (QB), Baylor 1963-65 Humphrey, Buddy (QB), Baylor 2015- Hundley, Brett (QB), UCLA 2019-20 Hunley, Ricky (LB), Miziona 1988 Hunter, Darrell (CB), Miami (Ohio) 2006 Hunter, Montry (DB), Salem College 1983 Hunter, Patrick (CB), Nevada 1995 Hurlburt, John (G), Chicago 1924-25 Husmann, Ed (G), Nebraska 1953, '56-59 Hust, Al (E), Tennessee 1946 Hutchison, Chuck (G), Ohio State 1970-72 Hydt, Freddie (WR), Auburn 1968-72 Hyche, Steve (LB), Livingston 1991-93	Jones, Freddie (TÉ), North Carolina. Jones, Greg (LB), Colorado. Jones, Jock (LB), Virginia Tech. Jones, Josk (UB), Houston. Jones, Mike (DE), North Carolina State Jones, Onea (WR), Hampton. Jones, Steve (RB), Duke Jones, Thomas (RB), Virginia Jones, Tony (DB), Syracuse Jones, Tryrone (LB), Southern Jordan, Tony (RB), Kansas State Jordan, Tony (RB), Kansas State Jorden, Tim (TE), Indiana Joseph, Johnathan (CB), South Carolina Joyce, Don (T), Tulane Joyce, Don (T), Tulane Joyce, Terry (P), Missouri Southern Joyner, Seth (LB), Exas-El Paso Jue, Bhawóh (S), Penn State Junior, E.J. (LB), Alabama Junkin, Trey (TE/LS), Louisiana Tech.  K Kanoff, Charles (QB), Princeton Karras, John (B), Illinois Karras, John (B), Michigan		Lach, Steve (B), Duke Ladd, Jim (F), Bowling Green. Lafleur, Greg (TE), Louisiana State LaHood, Mike (G), Wyoming. Lainhart, Porter (B), Washington State Lamb, Rod (B), Lombard Lane, Dick "Night Train" (CB), Scottsbluff Lane, MacArthur (R), Utah State Lange, Bill (G), Dayton Lange, Jim (E), Montana State LaRosa, Paul (E), Montana State Larson, Fred (C), North Carolina State Larson, Fred (C), North Carolina State Larson, Fred (C), North Carolina State Larson, Paul (UB), California Lasker, Greg (FS), Arkansas Latin, Jerry (RB), Northern Illinois Latourette, Chuck (DB/P), Rice Lauro, Lin (B), Pittsburgh Lawrence, Jim (B), Texas Christian Lawrence, Rashard (DL), LSU Lawson, Javone (WR), Louisiana-Lafayett Leach, Mike (LS), William & Mary	
Howard, Ty (CB), Ohio State. 1997-98 Hoyer, Brian (QB), Wichigan State 2012 Hubert, Chris (WR), Fayetteville State 2016 Huff, Orlando (LB), Fresno State. 2005-06 Huffman, Frank (G), Marshall 1939-41 Hughes, Bernie (C), Oregon 1934-36 Hughes, Robert (RB), Notre Dame 2014 Hughes, Van (DT), Southwest Texas State. 1986 Hultz, George (DT), Southwest Texas State. 1986 Hultz, George (DT), Southwest Texas State. 1986 Hultz, George (DT), Southwest Texas State. 1986 Hultz, George (DT), Southwest Texas State. 1987 Humphrey, Buddy (QB), Baylor 1963-65 Humphries, D.J. (OL), Florida 2015- Humphries, D.J. (OL), Florida 2015- Hundley, Brett (QB), UCIA. 2019-20 Hunley, Ricky (LB), Arizona 1988 Hunter, Darrell (CB), Miami (Ohio) 2006 Hunter, Monty (DB), Salem College 1983 Hunter, Patrick (CB), Nevada 1995 Hurlburt, John (G), Chicago 1924-25 Husmann, Ed (G), Nebraska 1953, 56-59 Hust, Al (E), Tennessee 1946 Hutchison, Chuck (G), Ohio State 1970-72 Hyatt, Freddie (WR), Auburn 1968-72 Hych, Freddie (WR), Auburn 1998-71 Illman, Ed (B), Montana 1928 Inhlof, Martin (DE), San Diego State. 1972	Jones, Freddie (TÉ), North Carolina. Jones, Greg (LB), Colorado. Jones, Jock (LB), Virginia Tech. Jones, Josh (OL), Houston. Jones, Mike (DE), North Carolina State Jones, Onrea (WR), Hampton Jones, Steve (RB), Duke Jones, Thomas (RB), Virginia Jones, Tony (DB), Syracuse Jones, Tony (DB), Syracuse Jones, Toryone (LB), Southern Jordan, Kevin (WR), UCLA Jordan, Tony (RB), Kansas State Jorden, Tim (TE), Indiana Joseph, Johnathan (CB), South Carolina Joyce, Don (T), Tulane Joyce, Matt (OL), Richmond Joyce, Terry (P), Missouri Southern Joyner, Seth (LB), Texas-El Paso Jue, Bhawoh (S), Penn State Junior, E.J. (LB), Alabama Junkin, Trey (TE/LS), Louisiana Tech  K Kanoff, Charles (QB), Princeton Karvas, John (E), Michigan Kasper, Kevin (WR), Iowa.		Lach, Steve (B), Duke Ladd, Jim (F), Bowling Green. Lafleur, Greg (TE), Louisiana State LaHood, Mike (G), Wyoming. Lainhart, Porter (B), Washington State Lamb, Rod (B), Lombard Lane, Dick "Night Train" (CB), Scottsbluff Lane, MacArthur (R), Utah State. Lange, Bill (G), Dayton Lange, Bill (G), Dayton Lange, Jim (E), Montana State LaRosa, Paul (E), None Larsen, Ted (G/C), North Carolina State Larson, Fred (C), Notre Dame Larson, Lou (B), None Larson, Paul (QB), California Lasker, Greg (FS), Arkansas Latin, Jerry (RB), Northern Illinois Latourette, Chuck (DB/P), Rice Lauro, Lin (B), Pittsburgh Lawrence, Jim (B), Fexas Christian Lawrence, Jim (B), Fexas Christian Lawrence, Rashard (DL), LSU Lawson, Javonee (WR), Louisiana-Lafayett Leach, Mike (LS), William & Mary Leahy, Ryan (OL), Notre Dame	
Howard, Ty (CB), Ohio State. 1997-98 Hoyer, Brian (QB), Michigan State 2012 Hubert, Chris (WR), Fayetteville State 2016 Huff, Orlando (LB), Fresno State 2005-06 Huffman, Frank (G), Marshall 1939-41 Hughes, Bernie (C), Oregon 1934-36 Hughes, Robert (RB), Notre Dame 2014 Hughes, Van (DT), Southwest Texas State 1986 Hultz, George (DT), Southern Mississippi 1962 Hummel, Arnie (B), Lombard 1927 Humphrey, Buddy (QB), Baylor 1963-65 Humphries, D.J. (OL), Florida 2015- Hundley, Brett (QB), UCLA 2019-20 Hunley, Ricky (LB), Arizona 1988 Hunter, Darrell (CB), Miami (Ohio) 2006 Hunter, Monty (DB), Salem College 1983 Hunter, Patrick (CB), Nevada 1995 Hurlburt, John (G), Chicago 1924-25 Husmann, Ed (G), Nebraska 1953, 76-59 Hust, Al (E), Tennessee 1946 Hutchison, Chuck (G), Ohio State 1970-72 Hyatt, Freddie (WR), Auburn 1968-72 Hyche, Steve (LB), Livingston 1992 Illman, Ed (B), Montana 1928 Imhof, Martin (DE), San Diego State 2020	Jones, Freddie (TÉ), North Carolina		Lach, Steve (B), Duke Ladd, Jim (F), Bowling Green. Lafleur, Greg (TE), Louisiana State LaHood, Mike (G), Wyoming. Lainhart, Porter (B), Washington State Lamb, Rod (B), Lombard Lame, Dick "Night Train" (CB), Scottsbluff Lane, MacArthur (R), Utah State. Lange, Bill (G), Dayton Lange, Bill (G), Dayton Lange, Jim (E), Montana State LaRosa, Paul (E), None Larson, Ted (G/C), North Carolina State Larson, Fred (C), Notre Dame Larson, Paul (B), None Larson, Paul (B), California Lasker, Greg (FS), Arkansas Lassiter, Kwamie (DB), Kansas Latin, Jerry (RB), Northern Illinois Latourette, Chuck (DB/P), Rice Lauron, Lin (B), Pittsburgh Lawrence, Jim (B), Texas Christian Lawrence, Rashard (DL), LSU Lawson, Javone (WR), Louisiana-Lafayett Leach, Mike (LS), William & Mary Leahy, Ryan (OL), Notre Dame Leasy, Wesley (LB), Mississippi State.	
Howard, Ty (CB), Ohio State. 1997-98 Hoyer, Brian (QB), Michigan State 2012 Hubert, Chris (WR), Fayetteville State 2016 Huff, Orlando (LB), Fresno State. 2005-06 Huffman, Frank (G), Marshall 1939-41 Hughes, Bernie (C), Oregon 1934-36 Hughes, Robert (RB), Notre Dame 2014 Hughes, Van (DT), Southwest Texas State. 1986 Hultz, George (DT), Southern Mississippi 1962 Hummel, Arnie (B), Lombard 1927 Humphrey, Buddy (QB), Baylor 1963-65 Humphrey, Buddy (QB), Baylor 1963-65 Humphrey, DJ, (OL), Florida 2015- Hundley, Brett (QB), UCLA 2019-20 Hunley, Bricky (LB), Mizona 1988 Hunter, Darrell (CB), Miami (Ohio) 2006 Hunter, Montry (DB), Salem College 1983 Hunter, Patrick (CB), Nevada 1995 Hurtburt, John (G), Chicago 1924-25 Husmann, Ed (G), Nebraska 1953, '56-59 Hust, Al (E), Tennessee 1946 Hutchison, Chuck (G), Ohio State 1970-72 Hyatt, Freddie (WR), Auburn 1968-72 Hyche, Steve (LB), Livingston 1928 Illman, Ed (B), Montana 1928 Imhof, Martin (DE), San Diego State 1974-98 Imhof, Martin (DE), San Diego State 2020 Irving, Tarry (LB), McNeese State 1994-98	Jones, Freddie (TÉ), North Carolina Jones, Greg (LB), Colorado Jones, Jock (LB), Virginia Tech Jones, Josh (DL), Houston Jones, Mike (DE), North Carolina State Jones, Onrea (WR), Hampton Jones, Steve (RB), Duke Jones, Thomas (RB), Virginia Jones, Thomas (RB), Virginia Jones, Tyrone (LB), Syacuse Jones, Tyrone (LB), Southern Jordan, Kevin (WR), UCLA Jordan, Tony (RB), Kansas State Jorden, Tim (TE), Indiana Joseph, Johnathan (CB), South Carolina Joyce, Don (T), Tulane Joyce, Matt (DL), Richmond Joyce, Terry (P), Missouri Southern Joyner, Seth (LB), Texas-El Paso Jue, Bhawoh (S), Penn State Junior, E.J. (LB), Alabama Junkin, Trey (TE/LS), Louisiana Tech  K Kanoff, Charles (QB), Princeton Karras, John (B), Illinois Kasperek, Dick (C), Iowa State Kasserek, Dick (C), Iowa State Kasserek, Dirk (C), Illinois		Lach, Steve (B), Duke Ladd, Jim (F), Bowling Green. Lafleur, Greg (TE), Louisiana State LaHood, Mike (G), Wyoming. Lainhart, Porter (B), Washington State Lamb, Rod (B), Lombard Lane, Dick "Night Train" (CB), Scottsbluff Lane, Bick "Night Train" (CB), Scottsbluff Lane, Bick "Night Train" (CB), Scottsbluff Lane, Bill (G), Dayton Lange, Jim (E), Montana State LaRosa, Paul (E), Montana State Larson, Fred (C), North Carolina State Larson, Fred (C), North Carolina State Larson, Fred (C), North Carolina State Larson, Paul (UB), California Larson, Paul (UB), California Lasker, Greg (FS), Arkansas Lassiter, Kwamie (UB), Kansas Latin, Jerry (RB), Northern Illinois Latourette, Chuck (DB/P), Rice Lauro, Lin (B), Pittsburgh Lawrence, Jim (B), Texas Christian Lawrence, Rashard (DL), LSU Lawson, Javone (WR), Louisiana-Lafayett Leach, Mike (LS), William & Mary Leahy, Ryan (OL), Notre Dame Leasy, Wesley (LB), Mississippi State Leckey, Nick (C), Kansas State	
Howard, Ty (CB), Ohio State. 1997-98 Hoyer, Brian (QB), Wichigan State 2012 Hubert, Chris (WR), Fagetteville State 2016 Huff, Orlando (LB), Fresno State. 2005-06 Huffman, Frank (G), Marshall 1939-41 Hughes, Bernie (C), Oregon 1934-36 Hughes, Robert (RB), Notre Dame 2014 Hughes, Van (DT), Southwest Texas State. 1986 Hultz, George (DT), Southwest Texas State. 1986 Hultz, George (DT), Southern Mississippi 1962 Humphey, Buddy (QB), Baylor 1963-65 Humphnies, D.J. (OL), Florida 2015-61 Humphnies, D.J. (OL), Florida 2019-20 Hunley, Ricky (LB), Arizona 1988 Hunter, Darrell (CB), Miami (Ohio) 2006 Hunter, Monty (DB), Salem College 1983 Hunter, Patrick (CB), Wevada 1995 Hurlburt, John (G), Chicago 1924-25 Husmann, Ed (G), Nebraska 1953, '56-59 Hust, Al (E), Tennessee 1946 Hutchison, Chuck (G), Ohio State 1970-72 Hyatt, Freddie (WR), Auburn 1968-72 Hyatt, Freddie (WR), Auburn 1968-72 Hyatt, Freddie (WR), Auburn 1993 Illman, Ed (B), Montana 1928 Imhof, Martin (DE), San Diego State 2020 Irving, Terry (LB), McNeses State 2020 Irving, Terry (LB), McNeses State 1994-98 Isaascoon, Ted (T), Washington 1943-35	Jones, Freddie (TÉ), North Carolina		Lach, Steve (B), Duke Ladd, Jim (F), Bowling Green. Lafleur, Greg (TE), Louisiana State LaHood, Mike (G), Wyoming. Lainhart, Porter (B), Washington State Lamb, Rod (B), Lombard Lane, Dick "Night Train" (CB), Scottsbluff Lane, MacArthur (R), Utah State Lange, Bill (G), Dayton Lange, Jim (E), Montana State Lange, Bill (G), North Carolina State Larson, Fed (C), North Carolina State Larson, Fred (C), North Carolina State Larson, Paul (B), California Lasker, Greg (FS), Arkansas Latin, Jenry (RB), Northern Illinois Latourette, Chuck (DB/P), Rice Lauro, Lin (B), Pittsburgh Lawrence, Rashard (DL), LSU Lawson, Javone (WR), Louisiana-Lafayett Leach, Mike (LS), William & Mary Leahy, Ryan (OL), Notre Dame Leckey, Nick (C), Kansas State Ledbetter, Homer (B), Arkansas	
Howard, Ty (CB), Ohio State. 1997-98 Hoyer, Brian (QB), Michigan State 2012 Hubert, Chris (WR), Fayetteville State 2016 Huff, Orlando (LB), Fresno State. 2005-06 Huffman, Frank (G), Marshall 1939-41 Hughes, Bernie (C), Oregon 1934-36 Hughes, Robert (RB), Notre Dame 2014 Hughes, Van (DT), Southwest Texas State. 1986 Hultz, George (DT), Southern Mississippi 1962 Hummel, Armie (B), Lombard 1927 Humphrey, Buddy (QB), Baylor 1963-65 Humphries, D.J. (OL), Florida 2015- Hundley, Brett (QB), UCLA 2019-20 Hunley, Ricky (LB), Arizona 1988 Hunter, Darrell (CB), Miami (Ohio) 2006 Hunter, Monty (DB), Salem College 1983 Hunter, Parfick (CB), Nevada 1995 Hurlburt, John (G), Chicago 1924-25 Husmann, Ed (G), Nebraska 1953, 76-59 Hust, Al (E), Tennessee 1953, 76-59 Hust, Al (E), Tennessee 1970-72 Hyatt, Freddie (WR), Auburn 1968-72 Hyche, Steve (LB), Livingston 1991-93  Illman, Ed (B), Montana 1928 Imhof, Martin (DE), San Diego State 2020 Irving, Isaiah (LB), San Jose State 2020 Irving, Ierry (LB), MicNeese State 1994-98 Isaacson, Ted (T), Washington 1934-35 Isabella, Andy (WR), Massachusetts 2019-	Jones, Freddie (TÉ), North Carolina		Lach, Steve (B), Duke Ladd, Jim (F), Bowling Green Lafleur, Greg (TE), Louisiana State LaHood, Mike (G), Wyoming. Lainhart, Porter (B), Washington State Lamb, Rod (B), Lombard Lane, Dick "Night Train" (CB), Scottsbluff Lane, MacArthur (R), Utah State. Lange, Bill (G), Dayton Lange, Bill (G), Dayton Lange, Jim (E), Montana State LaRosa, Paul (E), None Larsen, Ted (G/C), North Carolina State Larson, Lou (B), None Larson, Lou (B), None Larson, Paul (QB), California Lasker, Greg (FS), Arkansas Latin, Jerry (RB), Northern Illinois Latourette, Chuck (DB/P), Rice Lauro, Lin (B), Pittsburgh Lawrence, Jim (B), Texas Christian Lawrence, Rashard (DL), LSU Lawson, Javone (WR), Louisiana-Lafayett Leach, Mike (LS), William & Mary Leahy, Ryan (OL), Notre Dame Leasy, Wesley (LB), Mississippi State Leckey, Nick (C), Kansas State Ledbetter, Homer (B), Arkansas Leedbetter, Homer (B), Arkansas Lee, Andy (P), Pittsburgh	
Howard, Ty (CB), Ohio State. 1997-98 Hoyer, Brian (QB), Michigan State 2012 Hubert, Chris (WR), Fayetteville State 2016 Huff, Orlando (LB), Fresno State. 2005-06 Huffman, Frank (G), Marshall 1939-41 Hughes, Bernie (C), Oregon 1934-36 Hughes, Robert (RB), Notre Dame 2014 Hughes, Van (DT), Southwest Texas State. 1986 Hultz, George (DT), Southern Mississippi 1962 Hummel, Arnie (B), Lombard 1997 Humphrey, Buddy (QB), Baylor 1963-65 Humphries, D.J. (OL), Florida 2015- Hundley, Brett (QB), UCLA 2019-20 Hundley, Brett (QB), UCLA 2019-20 Hunley, Ricky (LB), Arizona 1988 Hunter, Darrell (CB), Miami (Ohio) 2006 Hunter, Monty (DB), Salem College 1983 Hunter, Atrick (CB), Nevada 1995 Hurlburt, John (G), Chicago 1924-25 Husmann, Ed (G), Nebraska 1953, 76-59 Hust, Al (E), Tennessee 1946 Hutchison, Chuck (G), Ohio State 1970-72 Hyatt, Freddie (WR), Auburn 1968-72 Hyche, Steve (LB), Livingston 1991-93  Illman, Ed (B), Montana 1928 Imhof, Martin (DE), San Diego State 2020 Irving, Terry (LB), McNeses State 1994-98 Isaacson, Ted (T), Washington 2000-01	Jones, Freddie (TÉ), North Carolina		Lach, Steve (B), Duke Ladd, Jim (E), Bowling Green. Lafleur, Greg (TE), Louisiana State LaHood, Mike (G), Wyoming. Lainhart, Porter (B), Washington State Lamb, Rod (B), Lombard Lane, Dick "Night Train" (CB), Scottsbluff Lane, MacArthur (R), Utah State Lange, Bill (G), Dayton Lange, Bill (G), Dayton Lange, Jim (E), Montana State LaRosa, Paul (E), None Larson, Ted (G/C), North Carolina State Larson, Fred (C), Norte Dame Larson, Daul (B), None Larson, Paul (UB), California Lasker, Greg (FS), Arkansas Lassiter, Kwamie (DB), Kansas Lastiter, Kwamie (DB), Kansas Latin, Jerry (RB), Northern Illinois Latourette, Chuck (DB/P), Rice Lauro, Lin (B), Pittsburgh Lawrence, Jim (B), Texas Christian Lawrence, Rashard (DL), LSU Lawson, Javone (WR), Louisiana-Lafayett Leach, Mike (LS), William & Mary Leathy, Ryan (OL), Notre Dame Leasy, Wesley (LB), Mississippi State Leckey, Nick (C), Kansas State Ledbetter, Homer (B), Arkansas Lee, Andy (P), Pittsburgh Lee, Bobby (E), Minnesota	
Howard, Ty (CB), Ohio State. 1997-98 Hoyer, Brian (QB), Michigan State 2012 Hubert, Chris (WR), Fayetteville State 2016 Huff, Orlando (LB), Fresno State. 2005-06 Huffman, Frank (G), Marshall 1939-41 Hughes, Bernie (C), Oregon 1934-36 Hughes, Robert (RB), Notre Dame 2014 Hughes, Van (DT), Southwest Texas State. 1986 Hultz, George (DT), Southern Mississippi 1962 Hummel, Armie (B), Lombard 1927 Humphrey, Buddy (QB), Baylor 1963-65 Humphries, D.J. (OL), Florida 2015- Hundley, Brett (QB), UCLA 2019-20 Hunley, Ricky (LB), Arizona 1988 Hunter, Darrell (CB), Miami (Ohio) 2006 Hunter, Monty (DB), Salem College 1983 Hunter, Parfick (CB), Nevada 1995 Hurlburt, John (G), Chicago 1924-25 Husmann, Ed (G), Nebraska 1953, 76-59 Hust, Al (E), Tennessee 1953, 76-59 Hust, Al (E), Tennessee 1970-72 Hyatt, Freddie (WR), Auburn 1968-72 Hyche, Steve (LB), Livingston 1991-93  Illman, Ed (B), Montana 1928 Imhof, Martin (DE), San Diego State 2020 Irving, Isaiah (LB), San Jose State 2020 Irving, Ierry (LB), MicNeese State 1994-98 Isaacson, Ted (T), Washington 1934-35 Isabella, Andy (WR), Massachusetts 2019-	Jones, Freddie (TÉ), North Carolina		Lach, Steve (B), Duke Ladd, Jim (F), Bowling Green Lafleur, Greg (TE), Louisiana State LaHood, Mike (G), Wyoming. Lainhart, Porter (B), Washington State Lamb, Rod (B), Lombard Lane, Dick "Night Train" (CB), Scottsbluff Lane, MacArthur (R), Utah State. Lange, Bill (G), Dayton Lange, Bill (G), Dayton Lange, Jim (E), Montana State LaRosa, Paul (E), None Larsen, Ted (G/C), North Carolina State Larson, Lou (B), None Larson, Lou (B), None Larson, Paul (QB), California Lasker, Greg (FS), Arkansas Latin, Jerry (RB), Northern Illinois Latourette, Chuck (DB/P), Rice Lauro, Lin (B), Pittsburgh Lawrence, Jim (B), Texas Christian Lawrence, Rashard (DL), LSU Lawson, Javone (WR), Louisiana-Lafayett Leach, Mike (LS), William & Mary Leahy, Ryan (OL), Notre Dame Leasy, Wesley (LB), Mississippi State Leckey, Nick (C), Kansas State Ledbetter, Homer (B), Arkansas Leedbetter, Homer (B), Arkansas Lee, Andy (P), Pittsburgh	
Howard, Ty (CB), Ohio State. 1997-98 Hoyer, Brian (QB), Wichigan State 2012 Hubert, Chris (WR), Fagetteville State 2016 Huff, Orlando (LB), Fresno State. 2005-06 Huffman, Frank (G), Marshall 1939-41 Hughes, Bernie (C), Oregon 1934-36 Hughes, Robert (RB), Notre Dame 2014 Hughes, Van (DT), Southwest Texas State. 1986 Hultz, George (DT), Southwest Texas State. 1986 Hultz, George (DT), Southwest Texas State. 1986 Humpher, Buddy (QB), Baylor 1963-65 Humphries, D.J. (OL), Florida 2015-18 Humphries, D.J. (OL), Florida 1963-65 Humphries, D.J. (OL), Florida 1988 Hunter, Darrell (CB), Miami (Ohio) 2006 Hunter, Monty (DB), Salem College 1983 Hunter, Patrick (CB), Nevada 1995 Hurburt, John (G), Chicago 1924-25 Husmann, Ed (G), Nebraska 1953, '56-59 Hust, Al (E), Tennessee 1946 Hutchison, Chuck (G), Ohio State 1970-72 Hyatt, Freddie (WR), Auburn 1968-72 Hyatt, Freddie (WR), Auburn 1968-72 Illman, Ed (B), Montana 1928 Imhof, Martin (DE), San Diego State 1972 Irving, Isaiah (LB), San Jose State 2020 Irving, Terry (LB), McNese State 1994-98 Isaacson, Ted (T), Washington 1934-35 Isabella, Andy (WR), Massachusetts 2019- Issa, Jabari (DE), Washington 2001-18	Jones, Freddie (TÉ), North Carolina		Lach, Steve (B), Duke Ladd, Jim (F), Bowling Green. Lafleur, Greg (TE), Louisiana State LaHood, Mike (G), Wyoming. Lainhart, Porter (B), Washington State Lamb, Rod (B), Lombard Lane, Dick "Night Train" (CB), Scottsbluff Lane, Bick "Night Train" (CB), Scottsbluff Lane, Bick "Night Train" (CB), Scottsbluff Lane, Bill (G), Dayton. Lange, Jim (E), Montana State Lange, Bill (G), Dayton . Larson, Ted (C), North Carolina State Larson, Fred (C), North Carolina State Larson, Fred (C), Nortre Dame Larson, Daul (QB), California Lasker, Greg (FS), Arkansas Latin, Jerry (RB), Northern Illinois Latourette, Chuck (DB/P), Rice Lauro, Lin (B), Pittsburgh Lawrence, Jim (B), Texas Christian Lawrence, Rashard (DL), LSU Lawson, Javone (WR), Louisiana-Lafayett Leach, Mike (LS), William & Mary Leahy, Ryan (OL), Notre Dame Leasy, Wesley (LB), Mississippi State Leckey, Nick (C), Kansas State Ledbetter, Homer (B), Arkansas Lee, Andy (P), Pittsburgh Lee, Bobby (E), Minnesota Lee, Charles (WR), Central Florida	
Howard, Ty (CB), Ohio State. 1997-98 Hoyer, Brian (QB), Michigan State 2012 Hubert, Chris (WR), Fayetteville State 2016 Huff, Orlando (LB), Fresno State. 2005-06 Huffman, Frank (G), Marshall 1939-41 Hughes, Bernie (C), Oregon 1934-36 Hughes, Robert (RB), Notre Dame 2014 Hughes, Van (DT), Southwest Texas State. 1986 Hultz, George (DT), Southern Mississippi 1962 Hummel, Arnie (B), Lombard 1927 Humphrey, Buddy (QB), Baylor 1963-65 Humphries, D.J. (OL), Florida 2015- Hundley, Brett (QB), UCLA 2019-20 Hunley, Ricky (LB), Arizona 1988 Hunter, Darrell (CB), Miami (Ohio) 2006 Hunter, Monty (DB), Salem College 1983 Hunter, Partick (CB), Nevada 1995 Hurlburt, John (G), Chicago 1924-25 Husmann, Ed (G), Nebraska 1953, 76-59 Hust, Al (E), Tennessee 1946 Hutchison, Chuck (G), Ohio State 1970-72 Hyatt, Freddie (WR), Auburn 1968-72 Hyche, Steve (LB), Livingston 1973 Illman, Ed (B), Montana 1928 Imhof, Martin (DE), San Diego State 2020 Irving, Isaiah (LB), San Jose State 2020 Irving, Isaiah (LB), San Jose State 1994-98 Isaacson, Ted (T), Washington 1934-35 Isabella, Andy (WR), Massachusetts 2019- Issa, Jabari (DE), Washington 2005-16 Iupati, Mike (G), Idaho 2015-18 Ivy, Frank (Pop), (E), Oklahoma 1940-42, 45-47	Jones, Freddie (TÉ), North Carolina		Lach, Steve (B), Duke Ladd, Jim (F), Bowling Green Lafleur, Greg (TE), Louisiana State LaHood, Mike (G), Wyoming. Lainhart, Porter (B), Washington State Lamb, Rod (B), Lombard Lane, Dick "Night Train" (CB), Scottsbluff Lane, MacArthur (R), Utah State. Lange, Bill (G), Dayton Lange, Bill (G), Dayton Lange, Jim (E), Montana State LaRosa, Paul (E), None Larsen, Ted (G/C), North Carolina State Larson, Ted (C), Notre Dame Larson, Lou (B), None Larson, Paul (QB), California Lasker, Greg (FS), Arkansas Latin, Jerry (RB), Northern Illinois Latourette, Chuck (DB/P), Rice Lauro, Lin (B), Pittsburgh Lawence, Jim (B), Fexas Christian Lawrence, Rashard (DL), LSU Lawson, Javone (WR), Louisiana-Lafayett Leach, Mike (LS), William & Mary Leahy, Ryan (OL), Notre Dame Leasy, Wesley (LB), Mississippi State Leckey, Nick (C), Kansas State Ledbetter, Homer (B), Arkansas Lee, Andy (P), Pittsburgh Lee, Bobby (E), Minnesota Lee, Charles (WR), Central Florida Lee, Jeff (WR), Nebraska	
Howard, Ty (CB), Ohio State. 1997-98 Hoyer, Brian (QB), Michigan State 2012 Hubert, Chris (WR), Fayetteville State 2016 Huff, Orlando (LB), Fresno State 2005-06 Huffman, Frank (G), Marshall 1939-41 Hughes, Bernie (C), Oregon 1934-36 Hughes, Robert (RB), Notre Dame 2014 Hughes, Van (DT), Southwest Texas State 1986 Hultz, George (DT), Southern Mississippi 1962 Hummel, Arnie (B), Lombard 1927 Humphrey, Buddy (QB), Baylor 1963-65 Humphries, D.J. (OL), Florida 2015- Hundley, Brett (QB), UCLA 2019-20 Hunley, Ricky (LB), Arizona 1988 Hunter, Darrell (CB), Miami (Ohio) 2006 Hunter, Monty (DB), Salem College 1983 Hunter, Patrick (CB), Nevalda 1995 Hurlburt, John (G), Chicago 1924-25 Husmann, Ed (G), Nebraska 1953, 76-59 Hust, Al (E), Tennessee 1946 Hutchison, Chuck (G), Ohio State 1970-72 Hyatt, Freddie (WR), Auburn 1968-72 Hyche, Steve (LB), Livingston 1991-93 Illman, Ed (B), Montana 1928 Imhof, Martin (DE), San Diego State 2020 Irving, Isaiah (LB), San Jose State 2020 Irving, Terry (LB), McNeese State 1994-98 Isaacson, Ted (T), Washington 2010-18 Isa, Jabari (DE), Washington 2000-01 Iupati, Mike (G), Idaho 2008-10	Jones, Freddie (TÉ), North Carolina		Lach, Steve (B), Duke Ladd, Jim (E), Bowling Green. Lafleur, Greg (TE), Louisiana State LaHood, Mike (G), Wyoming. Lainhart, Porter (B), Washington State Lamb, Rod (B), Lombard Lane, Dick "Night Train" (CB), Scottsbluff Lane, Bick "Night Train" (CB), Scottsbluff Lane, Bick "Night Train" (CB), Scottsbluff Lane, Bill (G), Dayton Lange, Jim (E), Montana State LaRosa, Paul (E), None Larson, Ted (G/C), North Carolina State Larson, Fred (C), North Carolina State Larson, Fred (C), North Dame Larson, Paul (UB), California Lasker, Greg (FS), Arkansas Lassiter, Kwamie (DB), Kansas Lastiter, Kwamie (DB), Kansas Latin, Jerry (RB), Northern Illinois Latourette, Chuck (DB/P), Rice Lauro, Lin (B), Pittsburgh Lawrence, Jim (B), Texas Christian Lawrence, Rashard (DL), LSU Lawson, Javone (WR), Louisiana-Lafayett Leach, Mike (LS), William & Mary Leathy, Ryan (OL), Notre Dame Leasy, Wesley (LB), Mississippi State Leckey, Nick (C), Kansas State Ledebetter, Homer (B), Arkansas Lee, Andy (P), Pittsburgh Lee, Bobby (E), Minnesota Lee, Charles (WR), Central Florida Lee, John (K), UCLA	
Howard, Ty (CB), Ohio State. 1997-98 Hoyer, Brian (QB), Michigan State 2012 Hubert, Chris (WR), Fayetteville State 2016 Huff, Orlando (LB), Fresno State. 2005-06 Huffman, Frank (G), Marshall 1939-41 Hughes, Bernie (C), Oregon 1934-36 Hughes, Robert (RB), Notre Dame 2014 Hughes, Van (DT), Southwest Texas State. 1986 Hultz, George (DT), Southern Mississippi 1962 Hummel, Arnie (B), Lombard 1927 Humphrey, Buddy (QB), Baylor 1963-65 Humphries, D.J. (OL), Florida 2015- Hundley, Brett (QB), UCLA 2019-20 Hunley, Ricky (LB), Arizona 1988 Hunter, Darrell (CB), Miami (Ohio) 2006 Hunter, Monty (DB), Salem College 1983 Hunter, Partick (CB), Nevada 1995 Hurlburt, John (G), Chicago 1924-25 Husmann, Ed (G), Nebraska 1953, 76-59 Hust, Al (E), Tennessee 1946 Hutchison, Chuck (G), Ohio State 1970-72 Hyatt, Freddie (WR), Auburn 1968-72 Hyche, Steve (LB), Livingston 1973 Illman, Ed (B), Montana 1928 Imhof, Martin (DE), San Diego State 2020 Irving, Isaiah (LB), San Jose State 2020 Irving, Isaiah (LB), San Jose State 1994-98 Isaacson, Ted (T), Washington 1934-35 Isabella, Andy (WR), Massachusetts 2019- Issa, Jabari (DE), Washington 2005-16 Iupati, Mike (G), Idaho 2015-18 Ivy, Frank (Pop), (E), Oklahoma 1940-42, 45-47	Jones, Freddie (TÉ), North Carolina		Lach, Steve (B), Duke Ladd, Jim (F), Bowling Green. Lafleur, Greg (TE), Louisiana State LaHood, Mike (G), Wyoming. Lainhart, Porter (B), Washington State Lamb, Rod (B), Lombard Lane, Dick "Night Train" (CB), Scottsbluff Lane, MacArthur (R), Utah State Lange, Bill (G), Dayton Lange, Jim (E), Montana State LaRosa, Paul (E), Montana State Larson, Ted (G/C), North Carolina State Larson, Fred (C), Notre Dame Larson, Daul (B), California Lasker, Greg (FS), Arkansas Latin, Jerry (RB), Notthern Illinois Latourette, Chuck (DB/P), Rice Larwonette, Chuck (DB/P), Rice Larwonette, Chuck (DB/P), Louisiana-Lafayett Lawson, Javone (WR), Louisiana-Lafayett Leach, Mike (LS), William & Mary Leahy, Ryan (OL), Notre Dame Leasy, Wesley (LB), Mississippi State Leckey, Nick (C), Kansas State Ledbetter, Homer (B), Arkansas Lee, Andy (P), Pittsburgh Lee, Bobby (E), Minnesota Lee, Charles (WR), Central Florida Lee, Jeff (WR), Nebraska Lee, John (K), UCLA Lee, Mohre (LB), Texas	
Howard, Ty (CB), Ohio State. 1997-98 Hoyer, Brian (QB), Michigan State 2012 Hubert, Chris (WR), Fayetteville State 2016 Huff, Orlando (LB), Fresno State 2005-06 Huffman, Frank (G), Marshall 1939-41 Hughes, Bernie (C), Oregon 1934-36 Hughes, Robert (RB), Notre Dame 2014 Hughes, Van (DT), Southwest Texas State 1986 Hultz, George (DT), Southern Mississippi 1962 Hummel, Arnie (B), Lombard 1927 Humphrey, Buddy (QB), Baylor 1963-65 Humphries, D.J. (OL), Florida 2015- Hundley, Brett (QB), UCLA 2019-20 Hunley, Ricky (LB), Arizona 1988 Hunter, Darrell (CB), Miami (Ohio) 2006 Hunter, Monty (DB), Salem College 1983 Hunter, Patrick (CB), Nevalda 1995 Hurlburt, John (G), Chicago 1924-25 Husmann, Ed (G), Nebraska 1953, 76-59 Hust, Al (E), Tennessee 1946 Hutchison, Chuck (G), Ohio State 1970-72 Hyatt, Freddie (WR), Auburn 1968-72 Hyche, Steve (LB), Livingston 1991-93 Illman, Ed (B), Montana 1928 Imhof, Martin (DE), San Diego State 2020 Irving, Isaiah (LB), San Jose State 2020 Irving, Terry (LB), McNeese State 1994-98 Isaacson, Ted (T), Washington 2010-18 Isa, Jabari (DE), Washington 2000-01 Iupati, Mike (G), Idaho 2008-10	Jones, Freddie (TÉ), North Carolina. Jones, Greg (LB), Colorado. Jones, Greg (LB), Virginia Tech. Jones, Josh (OL), Houston. Jones, Mike (DE), North Carolina State Jones, Onrea (WR), Hampton Jones, Steve (RB), Duke Jones, Thomas (RB), Virginia Jones, Tory (DB), Syracuse Jones, Trome (LB), Southern Jordan, Kevin (WR), UCLA Jordan, Tony (RB), Kansas State Jorden, Tim (TE), Indiana Joseph, Johnathan (CB), South Carolina Joyce, Don (T), Tulane Joyce, Matt (OL), Richmond Joyce, Ferry (P), Missouri Southern Joyner, Seth (LB), Texas-El Paso Jue, Bhawoh (S), Penn State Junior, E.J. (LB), Alabama Junkin, Trey (TE/LS), Louisiana Tech  K Kanoff, Charles (QB), Princeton Karvas, John (E), Michigan Kasper, Kevin (WR), Iowa Kasperek, Dick (C), Iowa State Kassel, Charles (E), Illinois Kassel, Charles (E), Illinois Kassel, Charles (E), Illinois Kassel, Charles (E), Illinois Kassel, Charles (E), Illinois Kassel, Charles (E), Illinois Kauahi, Kani (C), Hawaii Kay, Bill (DB), Purdue Kearney, Tim (LB), Northern Michigan Kearney, Tim (LB), Northern Michigan Kearney, Tim (LB), Northern Michigan Kearney, Tim (LB), Northern Michigan Kearney, Tim (LB), Northern Michigan Kearney, Tim (LB), Northern Michigan Kearney, Tim (LB), Northern Michigan Kearney, Tim (LB), Northern Michigan Keerney, Tim (LB), Northern Michigan Keerney, Tim (LB), Northern Michigan Keerney, Tim (LB), Northern Michigan Keerney, Tim (LB), Northern Michigan Keerney, Tim (LB), Northern Michigan Keerney, Tim (LB), Northern Michigan Keerney, Tim (LB), Northern Michigan Keerney, Tim (LB), Northern Michigan Keerney, Tim (LB), Northern Michigan		Lach, Steve (B), Duke Ladd, Jim (F), Bowling Green. Lafleur, Greg (TE), Louisiana State LaHood, Mike (G), Wyoming. Lainhart, Porter (B), Washington State Lamb, Rod (B), Lombard Lane, Dick "Night Train" (CB), Scottsbluff Lane, MacArthur (R), Utah State. Lange, Bill (G), Dayton Large, Bill (G), Dayton Large, Jim (E), Montana State LaRosa, Paul (E), None Larson, Ted (C), North Carolina State Larson, Fred (C), Notre Dame Larson, Poul (B), Kone Larson, Paul (B), Kansas Latin, Jerry (RB), Kansas Latin, Jerry (RB), Kontern Illinois Latourette, Chuck (DB/P), Rice Lauro, Lin (B), Pittsburgh Lawrence, Jim (B), Texas Christian Lawrence, Rashard (DL), LSU Lawson, Javone (WR), Louisiana-Lafayett Leach, Mike (LS), William & Mary Leahy, Ryan (OL), Notre Dame Leasy, Wesley (LB), Mississippi State Leckey, Nick (C), Kansas State Ledbetter, Homer (B), Arkansas Lee, Andy (P), Pittsburgh Lee, Bobby (E), Minnesota Lee, Charles (WR), Central Florida Lee, Jeff (WR), Nebraska Lee, John (K), UCLA Lee, Monte (LB), Texas Lee, Oudious (DT), Nebraska Lee, Oudious (DT), Nebraska	
Howard, Ty (CB), Ohio State. 1997-98 Hoyer, Brian (QB), Michigan State 2012 Hubert, Chris (WR), Fayetteville State 2016 Huff, Orlando (LB), Fresno State 2005-06 Huffman, Frank (G), Marshall 1939-41 Hughes, Bernie (C), Oregon 1934-36 Hughes, Robert (RB), Notre Dame 2014 Hughes, Van (DT), Southwest Texas State 1986 Hultz, George (DT), Southern Mississippi 1962 Hummel, Arnie (B), Lombard 1927 Humphrey, Buddy (QB), Baylor 1963-65 Humphries, D.J. (OL), Florida 2015- Hundley, Brett (QB), UCLA 2019-20 Hunley, Ricky (LB), Arizona 1988 Hunter, Darrell (CB), Miami (Ohio) 2006 Hunter, Monty (DB), Salem College 1983 Hunter, Patrick (CB), Mevada 1995 Hurlburt, John (G), Chicago 1924-25 Husmann, Ed (G), Nebraska 1953, 76-59 Hust, Al (E), Tennessee 1946 Hutchison, Chuck (G), Ohio State 1970-72 Hyatt, Freddie (WR), Auburn 1968-72 Hyche, Steve (LB), Livingston 1991-93  Illman, Ed (B), Montana 1928 Imhof, Martin (DE), San Diego State 2020 Irving, Isaiah (LB), San Jose State 2020 Irving, Isaiah (LB), San Jose State 2020 Irving, Terry (LB), McNeese State 1994-98 Isaacson, Ted (T), Washington 2000-01 Iupati, Mike (G), Idaho 2005-10 Iupati, Mike (G), Idaho 2005-10 Iupati, Mike (G), Idaho 1960-24, 74-5-71 Iwebema, Kenny (DE), Iowa 2008-10 Izo, George (QB), Notre Dame 1960	Jones, Freddie (TÉ), North Carolina. Jones, Greg (LB), Colorado. Jones, Greg (LB), Colorado. Jones, Josk (LB), Virginia Tech. Jones, Josh (OL), Houston. Jones, Mike (DE), North Carolina State Jones, Onrea (WR), Hampton Jones, Steve (RB), Duke Jones, Thomas (RB), Virginia Jones, Tony (DB), Syracuse Jones, Tyone (LB), Southern Jordan, Kevin (WR), UCLA Jordan, Tony (RB), Kansas State Jorden, Tim (TE), Indiana Joseph, Johnathan (CB), South Carolina Joyce, Don (T), Tulane Joyce, Matt (OL), Richmond Joyce, Ferry (P), Missouri Southern Joyner, Seth (LB), Texas-El Paso Jue, Bhawoh (S), Penn State Junior, E.J. (LB), Alabama Junior, E.J. (LB), Alabama Junkin, Trey (TE/LS), Louisiana Tech  K Kanoff, Charles (QB), Princeton Karras, John (B), Illinois Karwales, John (E), Michigan Kasper, Kevin (WR), Iowa Kasperek, Dick (C), Iowa State Kauahi, Kani (C), Hawaii Kay, Bill (DB), Purdue Keane, Tom (B), West Virginia Kearrny, Tim (LB), Northern Michigan Kearns, Tom (T), Miamii (Fla.) Keenan, Sean (QB), Williams (Mass.) Kehr, Rick (G), Carthage Keiser, Thomas (LB), Stanford Keith, Brandon (T), Northern Iowa		Lach, Steve (B), Duke Ladd, Jim (E), Bowling Green. Lafleur, Greg (TE), Louisiana State LaHood, Mike (G), Wyoming. Lainhart, Porter (B), Washington State Lamb, Rod (B), Lombard Lane, Dick "Night Train" (CB), Scottsbluff Lane, MacArthur (R), Utah State Lange, Bill (G), Dayton Lange, Jim (E), Montana State LaRosa, Paul (E), None Larson, Ted (G/C), North Carolina State Larson, Fred (C), North Carolina State Larson, Paul (UB), California Larson, Paul (UB), California Lasker, Greg (FS), Arkansas Lassiter, Kwamie (DB), Kansas Lastin, Jerry (RB), Northern Illinois Latuorette, Chuck (DB/P), Rice Lauro, Lin (B), Pittsburgh Lawrence, Jim (B), Texas Christian Lawrence, Rashard (DL), LSU Lawson, Javone (WR), Louisiana-Lafayett Leach, Mike (LS), William & Mary Leahy, Ryan (OL), Notre Dame Leasy, Wesley (LB), Mississippi State Leckey, Nick (C), Kansas State Lecketter, Homer (B), Arkansas Lee, Andy (P), Pittsburgh Lee, Bobby (E), Minnesota Lee, Charles (WR), Central Florida Lee, Lee, Jeff (WR), Nebraska Lee, John (K), UCLA Lee, Monte (LB), Texas Leenart, Matt (QB), Southern California	
Howard, Ty (CB), Öhio State. 1997-98 Hoyer, Brian (QB), Wichigan State 2012 Hubert, Chris (WR), Fagetteville State 2016 Huff, Orlando (LB), Fresno State. 2005-06 Huffman, Frank (G), Marshall 1939-41 Hughes, Bernie (C), Oregon 1934-36 Hughes, Robert (RB), Notre Dame 2014 Hughes, Van (DT), Southwest Texas State. 1986 Hultz, George (DT), Southwest Texas State. 1986 Hultz, George (DT), Southern Mississippi 1962 Hummel, Arnie (B), Lombard 1927 Humphrey, Buddy (QB), Baylor 1963-65 Humphries, D.J. (OL), Florida 2015- Humphrey, Brett (QB), UCLA 2019-20 Hunley, Ricky (LB), Arizona 1988 Hunter, Darrell (CB), Miami (Ohio) 2006 Hunter, Monty (DB), Salem College 1983 Hunter, Patrick (CB), Nevada 1995 Hurburt, John (G), Chicago 1924-25 Husmann, Ed (G), Nebraska 1953, '56-59 Hust, Al (E), Tennessee 1946 Hutchison, Chuck (G), Ohio State 1970-72 Hyatt, Freddie (WR), Auburn 1968-72 Hyatt, Freddie (WR), Auburn 1968-72 Hyatt, Freddie (WR), Auburn 1991-93  Illman, Ed (B), Montana 1928 Imhof, Martin (DE), San Diego State 1972 Irving, Isaiah (LB), San Dose State 2020 Irving, Terry (LB), McNeses State 1994-98 Isaacson, Ted (T), Washington 1934-35 Isabella, Andy (WR), Massachusetts 2019- Isas, Jabari (DE), Washington 1904-42, '45-47 Iwebema, Kenny (DE), Iowa 2008-10 Jacke, Chris (K), Texas-El Paso 1998-99	Jones, Freddie (TÉ), North Carolina		Lach, Steve (B), Duke Ladd, Jim (F), Bowling Green. Lafleur, Greg (TE), Louisiana State LaHood, Mike (G), Wyoming. Lainhart, Porter (B), Washington State Lamb, Rod (B), Lombard Lane, Dick "Night Train" (CB), Scottsbluff Lane, MacArthur (R), Utah State Lange, Bill (G), Dayton Lange, Jim (E), Montana State LaRosa, Paul (E), None Larsen, Ted (G/C), North Carolina State Larson, Fred (C), Notre Dame Larson, Lou (B), None Larson, Paul (UB), California Lasker, Greg (FS), Arkansas Lasker, Greg (FS), Arkansas Latin, Jerry (RB), Northern Illinois Latourette, Chuck (DB/P), Rice Lauro, Lin (B), Pittsburgh Lawrence, Jim (B), Texas Christian Lawrence, Rashard (DL), LSU Lawson, Javone (WR), Louisiana-Lafayett Leach, Mike (LS), William & Mary Leahy, Ryan (OL), Notre Dame Leasy, Wesley (LB), Mississippi State Leckey, Nick (C), Kansas State Ledbetter, Homer (B), Arkansas Lee, Andy (P), Pittsburgh Lee, Bobby (E), Minnesota Lee, Charles (WR), Central Florida Lee, Jeff (WR), Webraska Lee, Aonte (LB), Texas Lee, Monte (LB), Texas Lee, Monte (LB), Texas Lee, Dave (B), Ohio State	
Howard, Ty (CB), Ohio State. 1997-98 Hoyer, Brian (QB), Wichigan State 2012 Hubert, Chris (WR), Fayetteville State 2016 Huff, Orlando (LB), Fresno State. 2005-06 Huffman, Frank (G), Marshall 1939-41 Hughes, Bernie (C), Oregon 1934-36 Hughes, Robert (RB), Notre Dame 2014 Hughes, Van (DT), Southwest Texas State. 1986 Hultz, George (DT), Southwest Texas State. 1986 Hultz, George (DT), Southwest Texas State. 1986 Hultz, George (DT), Southern Mississippi 1962 Humpher, Buddy (QB), Baylor 1963-65 Humphries, D.J. (OL), Florida 2019-20 Hundley, Brett (QB), UCLA 2019-20 Hunley, Ricky (LB), Arizona 1988 Hunter, Darrell (CB), Miami (Ohio) 2006 Hunter, Monty (DB), Salem College 1983 Hunter, Partick (CB), Nevada 1995 Hurburt, John (G), Chicago 1924-25 Husmann, Ed (G), Nebraska 1953, '56-59 Hust, Al (E), Tennessee 1946 Hutchison, Chuck (G), Ohio State 1970-72 Hyatt, Freddie (WR), Auburn 1968-72 Hych, Freddie (WR), Auburn 1968-72 Hych, Freddie (WR), San Jose State 2020 Irving, Isaiah (LB), San Jose State 2020 Irving, Isaiah (LB), San Jose State 2020 Irving, Isayahi (LB), San Jose State 2020 Irving, Isayahi (LB), San Jose State 2020 Irving, Isayahi (LB), San Jose State 2020 Irving, Isayahi (LB), San Jose State 2020 Irving, Isayahi (LB), San Jose State 2020 Irving, Isayahi (LB), San Jose State 2020 Irving, Isayahi (LB), San Jose State 2020 Irving, Isayahi (LB), San Jose State 2020 Irving, Isayahi (LB), San Jose State 2020 Irving, Isayahi (LB), San Jose State 2020 Issa, Jabari (DE), Washington 2036-31 Isaya, Frank (Pop), (E), Oklahoma 1940-42, '45-47 Iwebema, Kenny (DE), Iowa 2038-10 Izo, George (QB), Notre Dame 1960-93 Jacke, Chris (K), Texas-El Paso 1998-99 Jackeson, Arnold (WR), Louisville. 2001-02	Jones, Freddie (TÉ), North Carolina		Lach, Steve (B), Duke Ladd, Jim (F), Bowling Green. Lafleur, Greg (TE), Louisiana State LaHood, Mike (G), Wyoming. Lainhart, Porter (B), Washington State Lamb, Rod (B), Lombard Lane, Dick "Night Train" (CB), Scottsbluff Lane, MacArthur (R), Utah State. Lange, Bill (G), Dayton Large, Bill (G), Dayton Large, Jim (E), Montana State LaRosa, Paul (E), None Larson, Ted (C), North Carolina State Larson, Fred (C), Notre Dame Larson, Daul (B), None Larson, Paul (GB), California Lasker, Greg (FS), Arkansas Latin, Jerry (RB), Northern Illinois Latourette, Chuck (DB/P), Rice Lauro, Lin (B), Pittsburgh Lawrence, Jim (B), Texas Christian Lawrence, Jim (B), Texas Christian Lawrence, Rashard (DL), LSU Lawson, Javone (WR), Louisiana-Lafayett Leach, Mike (LS), William & Mary Leasy, Wesley (LB), Mississippi State Leckey, Nick (C), Kansas State Ledbetter, Homer (B), Arkansas Lee, Andy (P), Pittsburgh Lee, Bobby (E), Minnesota Lee, Graffes (WR), Leotiana-Lee, Lee, Graffes (WR), Leotiana-Lee, Jeff (WR), Nebraska Lee, John (K), UCLA Lee, Monte (LB), Texas Lee, Oudious (DT), Nebraska Lee, Oudious (DT), Nebraska Lee, Onaris (LB), Richmond	
Howard, Ty (CB), Ohio State. 1997-98 Hoyer, Brian (QB), Michigan State 2012 Hubert, Chris (WR), Fayetteville State 2016 Huff, Orlando (LB), Fresno State. 2005-06 Huffman, Frank (G), Marshall 1939-41 Hughes, Bernie (C), Oregon 1934-36 Hughes, Robert (RB), Notre Dame 2014 Hughes, Van (DT), Southwest Texas State. 1986 Hultz, George (DT), Southern Mississippi 1962 Hummel, Arnie (B), Lombard 1927 Humphrey, Buddy (QB), Baylor 1963-65 Humphries, D.J. (OL), Florida 2015- Hundley, Brett (QB), ULLA 2019-20 Hunley, Ricky (LB), Arizona 1988 Hunter, Darrell (CB), Miami (Ohio) 2006 Hunter, Monty (DB), Salem College 1983 Hunter, Patrick (CB), Nevada 1995 Hurlburt, John (G), Chicago. 1924-25 Husmann, Ed (G), Nebraska 1953, 765-59 Hust, Al (E), Tennessee 1946 Hutchison, Chuck (G), Ohio State 1970-72 Hyatt, Freddie (WR), Auburn 1968-72 Hyche, Steve (LB), Livingston 1991 Saackson, Ted (T), Washington 2001 Iupati, Mike (G), Idaho 1940-42, 45-47 Iwebema, Kenny (DE), Iowa. 1940-42, 45-47 Iwebema, Kenny (DE), Iowa. 1998-99 Jackson, Charley (B), Notre Dame 1960-00-01 Jackson, Charley (B), Southern Methodist 1958 Jackson, Charley (B), Southern Methodist 1958	Jones, Freddie (TÉ), North Carolina		Lach, Steve (B), Duke Ladd, Jim (F), Bowling Green. Lafleur, Greg (TE), Louisiana State LaHood, Mike (G), Wyoming. Lainhart, Porter (B), Washington State Lamb, Rod (B), Lombard Lane, Dick "Night Train" (CB), Scottsbluff Lane, MacArthur (R), Utah State Lange, Bill (G), Dayton Lange, Jim (E), Montana State LaRosa, Paul (E), None Larsen, Ted (G/C), North Carolina State Larson, Fred (C), Notre Dame Larson, Lou (B), None Larson, Paul (UB), California Lasker, Greg (FS), Arkansas Lasker, Greg (FS), Arkansas Latin, Jerry (RB), Northern Illinois Latourette, Chuck (DB/P), Rice Lauro, Lin (B), Pittsburgh Lawrence, Jim (B), Texas Christian Lawrence, Rashard (DL), LSU Lawson, Javone (WR), Louisiana-Lafayett Leach, Mike (LS), William & Mary Leahy, Ryan (OL), Notre Dame Leasy, Wesley (LB), Mississippi State Leckey, Nick (C), Kansas State Ledbetter, Homer (B), Arkansas Lee, Andy (P), Pittsburgh Lee, Bobby (E), Minnesota Lee, Charles (WR), Central Florida Lee, Jeff (WR), Webraska Lee, Aonte (LB), Texas Lee, Monte (LB), Texas Lee, Monte (LB), Texas Lee, Dave (B), Ohio State	
Howard, Ty (CB), Ohio State. 1997-98 Hoyer, Brian (QB), Wichigan State 2012 Hubert, Chris (WR), Fayetteville State 2016 Huff, Orlando (LB), Fresno State. 2005-06 Huffman, Frank (G), Marshall 1939-41 Hughes, Bernie (C), Oregon 1934-36 Hughes, Robert (RB), Notre Dame 2014 Hughes, Van (DT), Southwest Texas State. 1986 Hultz, George (DT), Southwest Texas State. 1986 Hultz, George (DT), Southwest Texas State. 1986 Hultz, George (DT), Southern Mississippi 1962 Humpher, Buddy (QB), Baylor 1963-65 Humphries, D.J. (OL), Florida 2019-20 Hundley, Brett (QB), UCLA 2019-20 Hunley, Ricky (LB), Arizona 1988 Hunter, Darrell (CB), Miami (Ohio) 2006 Hunter, Monty (DB), Salem College 1983 Hunter, Partick (CB), Nevada 1995 Hurburt, John (G), Chicago 1924-25 Husmann, Ed (G), Nebraska 1953, '56-59 Hust, Al (E), Tennessee 1946 Hutchison, Chuck (G), Ohio State 1970-72 Hyatt, Freddie (WR), Auburn 1968-72 Hych, Freddie (WR), Auburn 1968-72 Hych, Freddie (WR), San Jose State 2020 Irving, Isaiah (LB), San Jose State 2020 Irving, Isaiah (LB), San Jose State 2020 Irving, Isayahi (LB), San Jose State 2020 Irving, Isayahi (LB), San Jose State 2020 Irving, Isayahi (LB), San Jose State 2020 Irving, Isayahi (LB), San Jose State 2020 Irving, Isayahi (LB), San Jose State 2020 Irving, Isayahi (LB), San Jose State 2020 Irving, Isayahi (LB), San Jose State 2020 Irving, Isayahi (LB), San Jose State 2020 Irving, Isayahi (LB), San Jose State 2020 Irving, Isayahi (LB), San Jose State 2020 Issa, Jabari (DE), Washington 2036-31 Isaya, Frank (Pop), (E), Oklahoma 1940-42, '45-47 Iwebema, Kenny (DE), Iowa 2038-10 Izo, George (QB), Notre Dame 1960-93 Jacke, Chris (K), Texas-El Paso 1998-99 Jackeson, Arnold (WR), Louisville. 2001-02	Jones, Freddie (TÉ), North Carolina		Lach, Steve (B), Duke Ladd, Jim (F), Bowling Green Lafleur, Greg (TE), Louisiana State Lafleur, Greg (TE), Louisiana State Laflood, Mike (G), Wyoming. Lainhart, Porter (B), Washington State Lamb, Rod (B), Lombard Lane, Dick "Night Train" (CB), Scottsbluff Lane, MacArthur (R), Utah State Lange, Bill (G), Dayton Lange, Jim (E), Montana State Lange, Bill (G), Dayton Larsen, Ted (G/C), North Carolina State Larson, Paul (E), None Larson, Lou (B), None Larson, Poul (B), California Lasker, Greg (FS), Arkansas Lastin, Jerry (RB), Konthern Illinois Latourette, Chuck (DB/P), Rice Lauro, Lin (B), Pittsburgh Lawence, Jim (B), Fexas Christian Lawrence, Rashard (DL), LSU Lawson, Javone (WR), Louisiana-Lafayett Leach, Mike (LS), William & Mary Leahy, Ryan (OL), Notre Dame Leasy, Wesley (LB), Mississippi State Leckey, Nick (C), Kansas State Ledbetter, Homer (B), Arkansas Lee, Andy (P), Pittsburgh Lee, Bobby (E), Minnesota Lee, Charles (WR), Central Florida Lee, Jeff (WR), Nebraska Lee, John (K), UCLA Lee, Monte (LB), Texas Lee, Oudious (DT), Nebraska Leinart, Matt (QB), Southern California Leggett, Dave (B), Ohio State Lenon, Paris (LB), Richmond Leonard, John (T), Indiana	
Howard, Ty (CB), Ohio State. 1997-98 Hoyer, Brian (QB), Michigan State 2012 Hubert, Chris (WR), Fayetteville State 2016 Huff, Orlando (LB), Fresno State. 2005-06 Huffman, Frank (G), Marshall 1939-41 Hughes, Bernie (C), Oregon 1934-36 Hughes, Robert (RB), Notre Dame 2014 Hughes, Van (DT), Southwest Texas State. 1986 Hultz, George (DT), Southern Mississippi 1962 Hummel, Arnie (B), Lombard 1927 Humphrey, Buddy (QB), Baylor 1963-65 Humphries, D.J. (OL), Florida 2015- Hundley, Brett (QB), ULLA 2019-20 Hunley, Ricky (LB), Arizona 1988 Hunter, Darrell (CB), Miami (Ohio) 2006 Hunter, Monty (DB), Salem College 1983 Hunter, Patrick (CB), Nevada 1995 Hurlburt, John (G), Chicago. 1924-25 Husmann, Ed (G), Nebraska 1953, 765-59 Hust, Al (E), Tennessee 1946 Hutchison, Chuck (G), Ohio State 1970-72 Hyatt, Freddie (WR), Auburn 1968-72 Hyche, Steve (LB), Livingston 1991 Saackson, Ted (T), Washington 2001 Iupati, Mike (G), Idaho 1940-42, 45-47 Iwebema, Kenny (DE), Iowa. 1940-42, 45-47 Iwebema, Kenny (DE), Iowa. 1998-99 Jackson, Charley (B), Notre Dame 1960-00-01 Jackson, Charley (B), Southern Methodist 1958 Jackson, Charley (B), Southern Methodist 1958	Jones, Freddie (TÉ), North Carolina		Lach, Steve (B), Duke Ladd, Jim (F), Bowling Green. Lafleur, Greg (TE), Louisiana State LaHood, Mike (G), Wyoming. Lainhart, Porter (B), Washington State Lamb, Rod (B), Lombard Lane, Dick "Night Train" (CB), Scottsbluff Lane, MacArthur (R), Utah State. Lange, Bill (G), Dayton Large, Bill (G), Dayton Large, Jim (E), Montana State LaRosa, Paul (E), None Larson, Ted (C), North Carolina State Larson, Fred (C), Notre Dame Larson, Daul (B), None Larson, Paul (GB), California Lasker, Greg (FS), Arkansas Latin, Jerry (RB), Northern Illinois Latourette, Chuck (DB/P), Rice Lauro, Lin (B), Pittsburgh Lawrence, Jim (B), Texas Christian Lawrence, Jim (B), Texas Christian Lawrence, Rashard (DL), LSU Lawson, Javone (WR), Louisiana-Lafayett Leach, Mike (LS), William & Mary Leasy, Wesley (LB), Mississippi State Leckey, Nick (C), Kansas State Ledbetter, Homer (B), Arkansas Lee, Andy (P), Pittsburgh Lee, Bobby (E), Minnesota Lee, Graffes (WR), Leotiana-Lee, Lee, Graffes (WR), Leotiana-Lee, Jeff (WR), Nebraska Lee, John (K), UCLA Lee, Monte (LB), Texas Lee, Oudious (DT), Nebraska Lee, Oudious (DT), Nebraska Lee, Onaris (LB), Richmond	

# HISTORY

Lewis, Charles (T), Iowa1959	McAddley, Jason (WR), Alabama	Monaco, Rob (C), Vanderbilt198
Lewis, Jonathan (DT), Virginia Tech2006	McAdoo, Derrick (RB), Baylor	Monaco, Ron (LB), South Carolina198
Lewis, Woodley (B), Oregon	McAfee, Fred (RB), Mississippi College1994	Monahan, Regis (G), Ohio State
Liebel, Frank (E), Norwich	McBride, Adrian (WR), Missouri1987	Monfort, Avery (B), New Mexico
Lillard, Joe (B), Oregon State1932-33	McBride, Charles (B), Washington State1936	Montgomery, Bill (B), Louisiana State 194
Lind, Al (C), Northwestern	McBride, Oscar (TE), Notre Dame1995-96	Montgomery, Ralph (T), Centre
Lindley, Ryan (QB), San Diego State 2012-14	McBride, Trumaine (CB), Mississippi 2010	Moody, Thomas (G), Florida 200
Lindow, Al (B), Washington (Mo.)1945	McCann, Bryan (CB), Southern Methodist2013	Mooney, Jim (T), Georgetown193
Lindsey, Korey (CB), Southern Illinois	McCants, Keith (DE), Alabama	Moore, Alton (DE), Auburn200
Lipinski, Jim (T), Fairmont State 1950	McCarthy, John (B), St. Francis	Moore, Bill (B), Loyola (La.)
Lipostad, Ed (G), Wake Forest1952	McCleskey, J.J. (DB), Tennessee	Moore, Brandon (T), Duke
Lisch, Rusty (QB), Notre Dame	McCombs, Tony (LB), Eastern Kentucky 1997-98	Moore, Derrick (RB), Northeastern State (Okla.) 1996-
Little, David (TE), Middle Tennessee State 1990	McConkey, Phil (WR), Navy	Moore, Langston (DT), South Carolina 2005-0
Little, Steve (P/K), Arkansas	McCown, Josh (QB), Sam Houston State 2002-05	Moore, Ricky (FB), Alabama
Liwienski, Chris (G/T), Indiana2006		Moore, Rob (WR), Syracuse
	McCoy, LeRon (WR), Indiana (Pa.)2005-06	
Loepfe, Dick (T), Wisconsin	McCoy, Tony (DT), Florida2000	Moore, Ronald (RB), Pittsburg State (Kan.) 1993-94, '
Lofton, Steve (DB), Texas A&M1991-93	McCrane, Matt (K), Kansas State2018	Moore, Sio (LB), Connecticut 20:
Logan, Chuck (E), Northwestern 1965, '67-68	McCullough, Andy (WR), Tennessee	Moore, Zach (DE), Concordia-St. Paul 20
Logan, T.J. (RB), North Carolina	McCullough, Hugh (B), Oklahoma	Moran, Francis (B), Grinnell
Lokanc, Joe (G), Northwestern	McCusker, Jim (T), Pittsburgh1958	Morey, Sean (WR), Brown2007-0
Lomack, Tony (WR), Florida	McDaniel, Emmanuel (CB), East Carolina2003	Morgan, Bob (T), Maryland19
Lomax, Neil (QB), Portland State		Morgan, Don (DB), Nevada200
	McDermott, Lloyd (T), Kentucky	
Long, Dave (DE), Iowa	McDole, Roland (DE), Nebraska1961	Morris, Alfred (RB), Florida Atlantic
Long, Lance (WR), Mississippi State 2009	McDonald, Brandon (CB), Memphis 2010	Morris, Mike (G), Northeast Missouri State 1987-8
Longo, Tom (DB), Notre Dame 1971	McDonald, Clinton (DL), Memphis 2019	Morris, Wayne (RB), Southern Methodist 1976-8
Lott, Thomas (RB), Oklahoma1979	McDonald, Devon (LB), Notre Dame1996	Morrow, Bob (G), Illinois Wesleyan
Louis, Lamar (LB), Louisiana State 2016	McDonald, Mike (LB), Catawba	Morrow, Harold (FB), Auburn 200
Love, Duval (G), UCLA1995-96		Morrow, John (G), Kearney State
Love, Randy (RB), Houston	McDonald, Tim (SS), Southern California	Moses, J.J. (WR/KR), Iowa State
	McDonnell, Mickey (B), None	
Loyd, Mike (QB), Missouri Southern State 1979-80	McDonough, Coley (B), Dayton1939, '44	Moses, Quentin (DE), Georgia200
Lucas, Justin (DB), Abilene Christian 1999-2003	McDowell, John (T), St. John's (Minn.) 1966	Moss, Eddie (RB), Southeast Missouri State 1973-
Lumpkin, Ricky (DT), Kentucky	McElroy, Leeland (RB), Texas A&M1996-97	Moten, Mike (DT), Florida1998-
Lunceford, Dave (T), Baylor	McElwain, Bill (B), Northwestern 1924, '26	Moynihan, Tim (C), Notre Dame
Lunz, Gerry (G), Marquette	McFadden, Bryant (CB), Florida State2009	Muellner, Bill (E), DePaul
Lutui, Deuce (G), Southern California 2006-11	McFarland, Jim (E), Nebraska	Mullen, Tom (G), Southwest Missouri State 193
Lyles, Lester (FS), Virginia		Mullen, Verne (E), Illinois
	McGee, Bob (T), Santa Clara1938	
Lyman, Jeff (LB), Brigham Young	McGee, Dell (CB), Auburn	Mulleneaux, Lee (C), Arizona
Lynch, Lorenzo (DB), California State-Sacramento 1990-95	McGee, Michael (G), Duke	Mulligan, Matthew (TE), Maine 20
Lynch, Lynn (G), Illinois	McGee, Stacy (DL), Oklahoma2020	Mulligan, Wayne (C), Clemson
Lynch, Shawn (C), Duke	McGill, Eddie (TE), Western Carolina 1982-84	Mumford, Tony (RB), Penn State198
	McGill, Mike (LB), Notre Dame	Munyer, Daniel (C/G), Colorado2017-1
<u>M</u>		Murphy, Bill (G), Washington (Mo.) 1940-4
MacDonald, Mark (G/C), Boston College1988	McGraw, Mike (LB), Wyoming	Murphy, Jr., Byron (CB), Washington
Mack, Cedric (DB), Baylor	McHan, Lamar (QB), Arkansas1954-58	Murphy, Jim (B), St. Thomas (Minn.)
	McInerney, Arnie (C), Notre Dame1920-27	
Mack, Terrence (LB), Clemson	McInnis, Hugh (E), Southern Mississippi 1960-62	Murphy, Tom (B), Arkansas
Mackey, Kyle (QB), East Texas State 1984	McIntyre, Jeff (LB), Arizona State1980	Murray, Justin (OL), Cincinnati
Macklin, David (CB), Penn State	Mclvor, Rick (QB), Texas	Murray, Kyler (QB), Oklahoma
Madden, Lloyd (B), Colorado Mines1940	McKenzie, Reggie (LB), Tennessee	Murrell, Adrian (RB), West Virginia 1998-9
Maddock, Bob (G), Notre Dame 1942, '46	McKinley, Dennis (FB), Mississippi State 1999-02	Murrell, Bill (TE), Winston-Salem
Maddox, Mark (LB), Northern Michigan 1998-00		
Maeda, Chet (B), Colorado A&M 1946	McKinnon, Ronald (LB), North Alabama1996-04	N
Magulick, George (B), St. Francis	McMahon, Byron (G), Cornell	Nagel, Ray (B), UCLA
Mahoney, Ike (B), Creighton 1925-28, '31	McMahon, Jim (QB), Brigham Young 1994	Nagel, Ross (T), St. Louis
	McMillan, Ernie (T), Illinois	
Makovicka, Joel (FB), Nebraska1999-02	McNally, Frank (C), St. Mary's (Calif.)1931-34	Nagler, Gern (E), Santa Clara 1953, '55-
Mallouf, Ray (B), Southern Methodist 1941, '46-48	McNanie, Sean (DE), San Diego State 1988	Nash, Zack (LB), Sacramento State 20
Malloy, Les (B), Loyola (Ill.)	McNulty, Paul (E), Notre Dame	Navarre, John (QB), Michigan2004-0
Malveaux, Cameron (LB), Houston2018		Neacy, Clem (E), Colgate
Manges, Mark (QB), Maryland 1978	McPhee, Frank (E), Princeton	Nedney, Joe (K), San Jose State
Manley, Dexter (DE), Oklahoma State1990	McQuarters, Ed (DT), Oklahoma State1965	Neill, Jim (B), Texas Tech
Mann, Dave (B), Oregon State	McQuistan, Pat (G/T), Weber State 2012	Neils, Steve (LB), Minnesota
Maple, Howard (B), Oregon State	McWilliams, Johnny (TE), Southern California1996-99	Nelson, Lee (S), Florida State1976-8
	Meggysey, Dave (LB), Syracuse	
Marchibroda, Ted (QB), Detroit	Mehringer, Pete (T), Kansas	Nelson Jr., Robert (CB), Arizona State201
Marcontell, Ed (G), Lamar	Melinger, Steve (E), Kentucky1961	Nelson, J.J. (WR), Alabama-Birmingham 2015-
Marelli, Ray (G), Notre Dame		Nesbitt, Dick (B), Drake
Markham, Dale (T), North Dakota 1981	Meinert, Dale (LB), Oklahoma State	Nevers, Ernie (B), Stanford
Marotti, Lou (G), Toledo1943-45	Melinkovich, M. (DE), Grays Harbor J.C. (Wash.) 1965-66	Neuman, Bob (E), Illinois Wesleyan
Marquardt, John (E), Illinois1921	Memmelaar, Dale (G), Wyoming	Newhouse, Reggie (WR), Baylor
Marsh, Sr., Cassius (LB), UCLA 2019	Mendenhall, Rashard (RB), Illinois	Nichelini, Al (B), St. Mary's (Calif.)1935-
Marsh, Doug (TE), Michigan	Mergen, Mike (T), San Francisco 1952	Nichols, Deatrick (CB), South Florida20
Marshall, Richard (CB), Fresno State	Merkovsky, Elmer (T), Pittsburgh1944	Nichols, Ham (G), Rice
Marshall, Wilber (LB), Florida	Merritt, David (LB), North Carolina State 1993-95	Niklas, Troy (TE), Notre Dame
	Mertes, Bernard (B), Iowa	
Martin, Caleb (T), Louisiana Tech	Mestnik, Frank (RB), Marguette	Nisbet, Dave (E), Washington
Martin, Gabe (LB), Bowling Green	Metcalf, Eric (WR/KR), Texas	Nix, John (DT), Southern Mississippi200
Martin, Glen (B), Southern Illinois 1932		Nkemdiche, Robert (DT), Mississippi 2016-
Martin, John (B), Oklahoma1941-44	Metcalf, Terry (RB), California State-Long Beach 1973-77	Nofsinger, Terry (QB), Utah
Martin, Kareem (DE/LB), North Carolina2014-17	Method, Russ (B), None	Noga, Niko (LB), Hawaii
Mason, Joel (E), Western Michigan 1939	Mikulak, Mike (B), Oregon	Noga, Peter (LB), Hawaii
Massey, Robert (DB), North Carolina Central1991-93	Miles, Josh (OL), Morgan State 2019-	Nolan, Dick (B), Maryland
Massie, Bobby (T), Mississippi	Miller, Harlan (CB/S), SE Louisiana	Nolan, Earl (T), Arizona1937-3
	Miller, Jamir (LB), UCLA	
Masters, Walt (QB), Pennsylvania	Miller, Milford (G), Chadron State	Norman, Bob (C), None
Mathieu, Tyrann (S), Louisiana State2013-17	Miller, Terry (LB), Illinois	Norton, Jerry (DB), Southern Methodist 1959-6
Mathis, Evan (G), Alabama2016		Novacek, Jay (TE), Wyoming
Matson, Ollie (RB), San Francisco	Milligan, Hanik (SS), Houston	Novak, Nick (K), Maryland 200
Maui'a, Reagan (FB), Hawaii2010-12	Mills, Jordan (OL), Louisiana Tech2019	Nugent, Mike (K), Ohio State 2009, "2
Mauldin, Stan (T), Texas	Mimbs, Robert (RB), Kansas1988	Nunn, Freddie Joe (DE), Mississippi
Maumalanga, Chris (DT), Kansas	Miniefield, Kevin (DB), Arizona State1997	Nussbaumer, Bob (B), Michigan
Mauro, Josh (DE/DT), Stanford	Minter, Kevin (LB), Louisiana State2013-16	
May, Bill (B), Louisiana State	Mitchell, Lance (LB), Oklahoma2005	0
	Mitchell, Roland (CB), Texas Tech	Oates, Brad (T), Brigham Young 1976-77, '79-8
May, Chad (QB), Kansas State1996		
May, Mark (G/T), Pittsburgh	Mitchell, Stump (RB), Citadel	Obeck, Vic (G), Springfield
Mayes, Adrian (SS), Louisiana State2004-05	Mitchell, Tywan (WR/TE), Minnesota State-Mankato 1999-01	Obiozor, Cyril (LB), Texas A&M
Mayes, Tony (FS), Kentucky	Moch, Dontay (LB), Nevada 2013	O'Brian, Dave (G), Boston College1966-
Maynard, Don (WR), Texas-El Paso1973	Moe, Hal (B), Oregon State	O'Connor, Dan (G), Georgetown1920-2
Mayowa, Benson (DL), Idaho 2018	Mohardt, John (B), Notre Dame	Odenigbo, Ifeadi (DL), Northwestern20
	Momah, Ifeanyi (TE), Boston College2015-17	Odhiambo, Rees (OL), Boise State
Mays, Stafford (DE), Washington		



O'Donoghue, Neil (K), Auburn		Poole, Jim (E), Mississippi1945	Rogers, Glynn (G), Texas Christian
Ofahengaue, Tevita (TE), Brigham Young		Poole, Nathan (WR), Marshall 2001, '02-04	Rogers, Kendrick (T), Alabama A&M2002-03
Ogden, Ray (FL), Alabama		Popa, Eli (B), Illinois	Rogge, George (E), Iowa
Ogle, Rick (LB), Colorado		Pope, Leonard (TE), Georgia2006-08	Roland, Johnny (RB), Missouri
Oglesby, Cedric (K), South Carolina State		Popovich, John (B), St. Vincent	Rolle, Antrel (CB/S), Miami 2005-09
Ohalete, Ifeanyi (FS), Southern California .		Popovich, Milt (B), Montana1938-42	Rolle, Butch (H-B/TE), Michigan State 1992-93
Ohrnberger, Rich (G/C), Penn State		Porter, Joey (LB), Colorado State	Romanik, Steve (G), Villanova
Okafor, Alex (LB), Texas		Potteiger, Earl (B), Ursinus	Rooney, Bill (C), None
Okeafor, Chike (DE/LB), Purdue		Potter, Nate (T), Boise State	Rooney, Cobb (E), None
Okobi, Chukky (C), Purdue		Powell, William (RB), Kansas State	Root, Jim (QB), Miami (Ohio)
Okoniewski, Steve (DT), Washington		Powers, Jerraud (CB), Auburn	Rose, Gene (DB), Wisconsin
Oldham, Chris (DB), Oregon		Prentice, Travis (RB), Miami (Ohio)2002	Rosema, Rocky (LB), Michigan 1968-71
Olerich, Dave (LB), San Francisco		Preston, John (SS), Central State (Okla.)1987	Rosen, Josh (QB, UCLA
Oliver, Clancy (CB), San Diego State		Price, Givens (T), Nebraska	Rosenbach, Timm (QB), Washington State 1989-92
Oliver, Vince (QB), Indiana		Price, Mitchell (DB), Tulane	Ross, Jeremy (WR), California2016
Olson, Carl (T), UCLA		Procell, Jarrett (DE), Louisiana Tech 2001	Ross, Oliver (T), Iowa State
Olszewski, Johnny (B), California		Proehl, Ricky (WR), Wake Forest	Ross, Pat (C), Boston College 2008
Osborne, Eldonta (LB), Louisiana Tech	1990	Provost, Ted (DB), Ohio State	Roundtree, Raleigh (G/T), South Carolina State 2003
Osborne, Richard (TE), Texas A&M		Psaltis, Jim (B), Southern California 1953, '55	Rowe, Bob (DT), Western Michigan 1967-75
Otis, Jim (RB), Ohio State	1973-78	Pugh, Justin (OL), Syracuse 2018-	Roy, Frank (G), Utah
Ottis, Brad (DT), Wayne State (Neb.)	1996-2000	Puki, Craig (LB), Tennessee	Rozier, Bob (DE), California
Owens, Don (DT), Southern Mississippi	1960-63	Puplis, Andy (B), Notre Dame1943	Rubio, Angel (DT), Southeast Missouri State 1999
Owens, Luke (DT), Kent State	1958-65	Purdin, Cal (B), Tulsa	Rucinski, Ed (E), Indiana1943-46
Owens, Marv (WR), San Diego State	1973	Putman, Earl (C), Arizona State	Rucker, Frostee (DE/DT), Southern California2013-17
В			Rucker, Keith (DT), Ohio Wesleyan 1992-93
<u>P</u>		Q	Rudolph, Council (DE), Kentucky State 1973-75
Pace, Calvin (LB), Wake Forest	2003-07	Quigley, Ryan (P), Boston College2016	Rue, Joshua (FB), Duquesne2003-04
Painter, Vinston (T/G), Virginia Tech		D.	Ruether, Mike (C), Texas
Palepoi, Anton (DE), Nevada-Las Vegas		<u>R</u>	Rundquist, Elmer (T), Illinois
Palmer, Carson (QB), Southern California		Rabold, Michael (G), Indiana	Rushing, Marion (LB), Southern Illinois 1959, '62-65
Palmer, Scott (DT), Texas		Rackers, Neil (K), Illinois2003-09	Russell, Doug (B), Kansas State
Pancieri, Don (QB), San Francisco		Radecic, Keith (C), Penn State	Rutledge, Johnny (LB), Florida
Panelli, John (FB/LB), Notre Dame		Radford, Bruce (DE), Grambling 1981	Ryan, Bill (T), Fordham
Panfil, Kenneth (T), Purdue		Ralph, Dan (DT), Oregon	Rydzewski, Frank (T), Notre Dame1921
Pangle, Hal (B), Oregon State		Ramey, Jim (DE), Kentucky 1979	-
Pappio, Joe (B), Haskell	1930	Ramsey, Garrard (G), William & Mary	<u>5</u>
Pardonner, Earl (B), Purdue	1934-35	Ramsey, Knox (G), William & Mary1950-51	Sabados, Andy (G), The Citadel
Paremore, Bob (RB), Florida A&M	1963-64	Ramsey, Ray (B), Bradley1950-53	Sacca, Tony (QB), Penn State1992-93
Parish, Don (LB), Stanford	1970-72	Ramson, Eason (TE), Washington State 1978	Sachs, Len (E), Loyola (Ill.) 1920-23, '25
Parker, Buddy (B), Centenary	1937-43	Randle, Sonny (WR), Virginia	Saddler, Rod (DT), Texas A&M1987-91
Parker, Ezekiel (WR), Louisville	2002	Randolph, Clare (C), Indiana1930	Sagely, Floyd (E), Arkansas 1957
Parker, Joe (E), Texas	1946-47	Rankin, Walt (B), Texas Tech 1941, '43, '45-47	Sampson, DeMarco (WR), San Diego State 2011
Parlavecchio, Chet (LB), Penn State	1983	Ransom, Derrick (DE), Cincinnati 2003	Samuels, Terry (TE), Kentucky
Parmele, Jalen (RB), Toledo		Ranspot, Keith (E), Southern Methodist1940	Sanders, Frank (WR), Auburn
Parris, Gary (TE), Florida State		Rashad, Ahmad (WR), Oregon	Sanders, James (S), Fresno State 2012
Parsons, Preston (QB), Northern Arizona		Rattay, Tim (QB), Louisiana Tech 2007	Sanders, Lonnie (DB), Michigan State 1968-69
Pasquale, Ron (G), Akron		Ravensburg, Bob (E), Indiana1948-49	Sandifer, Dan (B), Louisiana State 1953
Pasquariello, Ralph (B), Villanova		Reaves, Ken (S), Norfolk State	Sanford, Leo (C), Louisiana Tech1951-57
Pasquesi, Tony (T), Notre Dame		Rector, Jamaica (WR), Northwest Missouri State 2007	Sanyika, Sékou (LB), California2000-01
Pate, Rupert (G), Wake Forest		Reddick, Haason (LB), Temple	Sapp, Patrick (LB), Clemson
Patrick, Ben (TE), Delaware		Redding, Cory (DT), Texas	Sarboe, Phil (B), Washington State
Patterson, Craig (DL), Brigham Young		Redmon, Anthony (G), Auburn	Sargent, Broderick (RB), Baylor
Patulski, Walt (DE), Notre Dame		Redmond, Thomas (DE), Vanderbilt 1960-65	Sarringhaus, Paul (B), Ohio State
Paul, Don (DB/HB), Washington State		Reed, Brooks (LB), Arizona 2019	Sauls, Mac (DB), Southwest Texas State1968-69
Paul, Tito (DB), Ohio State		Reed, Joe (B), Louisiana State	Sauter, Cory (QB), Minnesota
Pearson, Bert (C), Kansas State		Reeves, Bryan (WR), Nevada	Scales, Hurles (DB), North Texas State1974
Peat, Todd (G), Northern Illinois		Reeves, Walter (TE), Auburn1989-93	Scanlon, John (B), DePaul
Peko, Domata (DL), Michigan State		Reid, Caraun (DL), Princeton	Scardine, Carmen (B), None
Pelfrey, Ray (E), Eastern Kentucky		Reuber, Alan (G), Texas A&M	Schable, A.J. (FB), South Dakota 2006
Penny, Elijhaa (RB), Idaho		Reid, Lamont (CB), North Carolina State 2005	Schillinger, Andy (WR), Miami (Ohio)
Perko, John (G), Minnesota		Rexer, Freeman (E), Tulane1943, '45	Schleicher, Maury (LB), Penn State 1959
Perrin, Benny (FS), Alabama		Reynolds, Bill (B), Mississippi	Schmiesing, Joe (DE), New Mexico State 1968-71
Perry, Gerald (K), California		Reynolds, Bob (T), Bowling Green 1963-71, '73	Schmidt, George (E), Lewis
Person, Ara (TE), Morgan State		Reynolds, John (C), Baylor	Schmitt, George (S), Delaware
Person, Brandon (S), Tiffin		Reynolds, Mack (QB), Louisiana State 1958-59	Schneidman, Herman (B), Iowa
Peters, Corey (DL), Kentucky		Rhea, Floyd (G), Oregon	Schobel, Bo (DE), Texas Christian 2007
Peters, Forest (B), Illinois		Rhinehart, Coby (DB), Southern Methodist1999-03	Schofield, O'Brien (LB), Wisconsin
Peters, Scott (C), Arizona State		Rhodes, Kerry (FS), Louisville2010-12	Schroeder, Jay (QB), UCLA1994
Peters, Volney (T), Southern California		Ribble, Loran (G), Hardin-Simmons 1933	Schubert, Eric (K), Pittsburgh1986
Peterson, Adrian (RB), Oklahoma		Rice, Simeon (DÉ), Illinois1996-00	Schultz, Eberle (G), Oregon State
Peterson, Ken (B), Gonzaga	1935	Richards, Perry (E), Detroit	Schwall, Vic (B), Northwestern
Peterson, Kevin (CB), Oklahoma State		Richardson, C.J. (DB), Miami (Fla.)1995	Schwartz, Don (DB), Washington State 1981
Peterson, Patrick (CB), Louisiana State	2011-20	Richardson, John (DT), UCLA	Schwartz, Elmer (B), Washington State 1932
Peterson, Todd (K), Georgia		Riddick, Shaq (LB), West Virginia 2015	Schwenk, Wilson (B), Washington (Mo.) 1942
Petrovich, George (T), Texas		Ridgle, Elston (DE), Nevada 1990	Scobey, Josh (RB), Kansas State2002-2004
Phillips, John (TE), Virginia		Riley, Curtis (CB), Fresno State2020	Scott, Carlos (C), Texas-El Paso1983-85
Phillips, Jordan (DL), Oklahoma		Risk, Ed (B), Purdue	Scott, Ed (FS), Grambling
Phillips, Reggie (CB), Southern Methodist .		Risvold, Ray (B), St. Edwards (Tex.)	Scott, Lance (C), Utah
Phillips, Rod (RB), Jackson State		Rivers, Jamie (LB), Bowling Green1968-73	Scott, Yusuf (G), Arizona1999-2001
Philpott, Dean (B), Fresno State		Roach, John (QB), Southern Methodist 1956, '59-60	Scotts, Colin (DT), Hawaii
Pierce, Don (C), Kansas		Roach, Rollin (B), Texas Christian1927	Seabron, Thomas (LB), Michigan1980
Pierre, Olsen (DT), Miami (Fla.)		Robb, Joe (DE), Texas Christian	Seals-Jones, Ricky (TE), Texas A&M2017-18
Pisarkiewicz, Steve (QB), Missouri		Robbins, John (B), Arkansas	Sears, Corey (DT), Mississippi State1999-00
Pittman, Charlie (RB), Penn State		Robbins, James "Tootie" (T), East Carolina1982-91	Sears, Jim (DB), Southern California 1954, '57-58
Pittman, Danny (WR), Wyoming		Roberts, Andre (WR), The Citadel	Sebro, Bob (G), Colorado
Pittman, Michael (RB), Fresno State		Roberts, Hal (P), Houston	Seibold, Champ (T), Wisconsin
Plasman, Dick (E), Vanderbilt		Robertson, Pete (LB), Texas Tech 2019	Selby, Rob (G), Auburn
Player, Scott (P), Florida State		Robinson, Bryan (DT), Fresno State2008-10	Self, Clarence (B), Wisconsin
Pleasant, Eddie (S), Oregon		Robinson, Edmond (LB), Newberry 2017	Semes, Bernie (B), Duquesne
Plummer, Jake (QB), Arizona State			
		Robinson, Jack (T), Northeast Missouri State 1936-37	Sendlein, Lyle (C), Texas
Plummer, Tony (DB), Pacific	1997-02	Robinson, Jack (T), Northeast Missouri State 1936-37 Robinson, Jeroy (LB), Texas A&M 1990	
Plummer, Tony (DB), Pacific	1997-02		Sendlein, Lyle (C), Texas
	1997-02	Robinson, Jeroy (LB), Texas A&M 1990	Seno, Frank (B), George Washington
Plunkett, Art (T), Nevada-Las Vegas	1997-02 1970 1981-84 1978-81	Robinson, Jeroy (LB), Texas A&M	Seno, Frank (B), George Washington

Sharpe, Luis (T), UCLA 1982-84		Stager Pata (R) None 1021	Toscani, Frank (B), Saint Mary's (Calif.) 1932
Shaughnessy, Matt (LB), Wisconsin		Steger, Pete (B), None.       1921         Stein, Bill (C), Fordham.       1927-28	Tosi, Mao (DT), Idaho
			Toth, Brett (OL), Army
Shaw, Bob (E), Ohio State		Steinbach, Larry (T), St. Thomas (Minn.) 1931-33	
Shaw, Dennis (QB), San Diego State		Stennett, Fred (B), St. Mary's (Calif.)	Towns, Lester (LB), Washington 2005
Shaw, Jesse (G), Southern California		Stepanovich, Alex (C), Ohio State2004-06	Towns, Robert (DB), Georgia1960
Shazor, Ernest (S), Michigan		Stephens-Howling, LaRod (RB), Pittsburgh 2009-12	Townsend, Curtis (LB), Arkansas
Shelby, Willie (RB), Alabama	1978	Stewart, Vaughan (C), Alabama1943	Tracey, John (LB), Texas A&M1959-60
Shelley, Dex (B), Texas	1932	Stief, Dave (WR), Portland State	Traynowicz, Mark (G), Nebraska1988, '89
Shelton, L.J. (T), Eastern Michigan		Stieve, Terry (G), Wisconsin	Tays, Jim (B), Penn State
Shenefelt, Paul (T), Manchester		Stinson, Ed (DT), Alabama2014-16	Triplett, Bill (RB), Miami (Ohio) 1962-63, '65-66
Sherfield, Trent (WR), Vanderbilt		Stokes, Lee (C), Centenary1943	Triplett, Wally (B), Penn State
Sherman, Anthony (FB), Connecticut		Stone, Ken (DB), Vanderbilt	Trippi, Charley (B), Georgia
		Stone, Michael (CB), Memphis	Tripucka, Frank (QB), Notre Dame
Shipley, A.Q. (OL), Penn State			
Shipp, Marcel (RB), Massachusetts		Stonesifer, Don (E), Northwestern1951-56	Truluck, R-Kal (DE), SUNY-Cortland 2005
Shirk, John (E), Oklahoma	1940	Stoudt, Cliff (QB), Youngstown State1986-88	Tubbs, Jerry (LB), Oklahoma1957-58
Shivers, Roy (RB), Utah State	1966-72	Stovall, Jerry (DB), Louisiana State1963-71	Tucker, Mark (C), Southern California1993-94
Shook, Fred (C), Texas Christian	1941	Stowe, Tyronne (LB), Rutgers	Tuerk, Max (C), Southern California2017
Shumann, Mike (WR), Florida State	1982-83	Strader, Norman "Red" (B), St. Mary's (Calif.)1927	Tuman, Jerame (TE), Michigan 2008
Shy, Don (RB), San Diego State		Strausbaugh, Jim (B), Ohio State 1946	Tupa, Tom (QB/P), Ohio State
Sikahema, Vai (RB/KR), Brigham Young		Streveler, Chris (QB), South Dakota 2020-	Turner, Herschel (G/T), Kentucky
		Stringer, Scott (DB), California	Turner, Marcus (DB), UCLA
Sikora, Mike (G), Oregon		Strofolino, Mike (LB), Villanova	Turner, Ezekiel (LB), Washington
Silas, Sam (DT), Southern Illinois			
Silvestri, Carl (DB), Wisconsin		Stuckey, Chansi (WR), Clemson	Tyler, Pete (B), Hardin-Simmons
Simas, Bill (B), St. Mary's (Calif.)	1932-33	Stuessy, Mel (T), St. Edward's (Tex.)	II.
Simmons, Clyde (DE), Western Carolina	1994-95	Sugar, Leo (DE), Purdue1960	<u> </u>
Simmons, Dave (LB), Georgia Tech		Suggs, Terrell (LB), Arizona State 2019	Ucovich, Mitch (T), San Jose State 1945
Simmons, Isaiah (LB), Clemson		Suminski, Dave (G), Wisconsin 1953	Ulrich, Charles (T), Illinois1954-58
Simmons, John (C), Detroit		Summerall, Pat (K/E), Arkansas	Underwood, John (G), None1929
Simon, Tharold (CB), Louisiana State		Sutch, George, (B), Temple1946	Upshaw, Marvin (DT), Trinity (Tex.)1976
		Svoboda, Bill (LB), Tulane	Urban, Jerheme (WR), Trinity2007-09
Simons, Keith (DT), Minnesota		Swann, Eric (DL), None	Usher, Darryl (WR), Illinois
Simpson, Carl (DE), Florida State			,,
Sims, Ken (CB), Iowa		Swanson, Eric (WR), Tennessee	V
Sitko, Emil (B), Notre Dame	1951-52	Swanson, Evar (E), Lombard1925-27	Valentine, Vincent (DL), Nebraska
Siwek, Mike (DT), Western Michigan	1970	Swartz, Chris (QB), Morehead State1994	
Skelton, John (QB), Fordham		Swearinger, D.J. (S), South Carolina 2015-16, '18-19	Vallejo, Elliot (T), Cal-Davis
Slater, Fred (T), Iowa		Sweezy, J.R. (OL), North Carolina State	Vallejo, Tanner (LB), Boise State 2019-
Sloan, Bonnie (DT), Austin Peay		Swider, Larry (P), Pittsburgh	Valles, Hakeem (TE), Monmouth 2016
		Swinger, Rashod (DT), Rutgers 1997-2000	Vanden Bosch, Kyle (DE), Nebraska 2001-04
Sloan, Dwight (QB), Arkansas		Swinton, Reggie (WR/KR), Murray State2005	Vander Poel, Mark (T), Colorado 1994
Small, Jessie (LB), Eastern Kentucky		Swistowicz, Mike (B), Notre Dame	Van Galder, Tim (QB), Iowa State
Smith, Alfonso (RB), Kentucky			Vanzo, Fred (B), Northwestern
Smith, Andre (T), Alabama	2018	Symank, John (DB), Florida	Vatterott, Charles (T), Southwest Texas State 1987
Smith, Antonio (DE), Oklahoma State	2004-08	Szot, Walt (T), Bucknell1946-48	Vaughan, Charles (B), Tennessee
Smith, Ben (DB), Georgia	1995-96	Т	
Smith, Bill (E), Washington			Veldheer, Jared (T), Hillsdale
Smith, Cedric (FB), Florida		Ta'amu, Alameda (NT), Washington	Vesser, John (E), Idaho 1927, '30-31
Smith, Charles (B), Georgia		Tafoya, Joe (DE), Arizona2007	Villa, Danny (C/G/T), Arizona State1992
		Talley, Ronald (DE), Delaware	Vincent, Keydrick (G), Mississippi 2007
Smith, Dennis (TE), Utah		Tanner, Barron (DT), Oklahoma2000-03	Vodicka, Joe (B), None
Smith, Emmitt (RB), Florida		Tant, Jay (TE), Northwestern 2000	Vokaty, Otto (B), Heidelberg
Smith, Garrison (DT), Georgia	2018	Tardits, Richard (LB), Georgia1989	Volok, Bill (G), Tulsa
Smith, George (B), Villanova	1943	Tasini, Pasoni (DL), Utah	Vujnovich, Jeremy (OL), Louisiana College 2018-19
Smith, J.T. (WR), North Texas State	1985-90		vajnovicii, ociciny (oz), zoaisiana coacege
Smith, Jackie (E), Northwest Louisiana		Tate, Robert (CB), Cincinnati	W
Smith, Jacquies (DE), Missouri		Taylor, Chester (RB), Toledo	Wadsworth, Andre (DE), Florida State 1998-00
Smith, Lance (G), Louisiana State		Taylor, Curtis (S), Louisiana State2013	
Smith, Leonard (DB), McNeese State		Taylor, Jamar (CB), Boise State2018	Wagenmann, Zack (LB), Montana 2015
Smith, Mark (DT), Auburn		Taylor, Jay (CB), San Jose State	Wager, Clint (E), St. Mary's (Minn.) 1943, '45
Siliti, Mark (DT), Aubulli		Taylor, Kerry (WR), Arizona State	Wagstaff, Jim (B), Idaho State1959
			Wahler, Jim (DT), UCLA
Smith, Russ (G), Illinois		Taylor, Mike (T), Southern California 1973	
Smith, Perry (DB), Colorado State	1977-79		Wakefield, Fred (DE/OT/TE), Illinois2001-06
Smith, Perry (DB), Colorado State	1977-79 2020	Taylor, Stepfan (RB), Stanford2013-16	Wakefield, Fred (DE/OT/TE), Illinois 2001-06 Walczak, Mark (TE), Arizona
Smith, Perry (DB), Colorado State	1977-79 2020 2007-08	Taylor, Stepfan (RB), Stanford	
Smith, Perry (DB), Colorado State	1977-79 2020 2007-08	Taylor, Stepfan (RB), Stanford       .2013-16         Teeuws, Len (T), Tulane.       .1954-57         Terry, Ryan (RB), Iowa       .1995-96	Walczak, Mark (TE), Arizona1988
Smith, Perry (DB), Colorado State	1977-79 2020 2007-08 1989-92	Taylor, Stepfan (RB), Stanford     2013-16       Feeuws, Len (T), Tulane     1954-57       Terry, Ryan (RB), Iowa     1995-96       Tharpe, Larry (T), Tennessee State     1995	Walczak, Mark (TE), Arizona       1988         Waldron, Austin (G), Gonzaga       1927         Walker, Charles (DT/DE), Duke       1964-72
Smith, Perry (DB), Colorado State	1977-79 2020 2007-08 1989-92 1982-86	Taylor, Stepfan (RB), Stanford     2013-16       Teeuws, Len (T), Tulane     1954-57       Terry, Ryan (RB), Iowa     1995-96       Tharpe, Larry (T), Tennessee State     1995       Thaxton, Jim (TE), Tennessee State     1978	Walczak, Mark (ŤE), Arizona       1988         Waldron, Austin (G), Gonzaga       1927         Walker, Charles (DT/DE), Duke       1964-72         Walker, Darwin (DT), Tennessee       2000
Smith, Perry (DB), Colorado State	1977-79 2020 2007-08 1989-92 1982-86 1923-25	Taylor, Stepfan (RB), Stanford     .2013-16       Teeuws, Len (T), Tulane     .1954-57       Terry, Ryan (RB), Iowa     .1995-96       Tharpe, Larry (T), Tennessee State     .1995       Thaxton, Jim (TE), Tennessee State     .1978       Thomas, Jim (G), Oklahoma     .1939-40	Walczak, Mark (ŤE), Arizona       1988         Waldron, Austin (6), Gonzaga       1927         Walker, Charles (DT/DE), Duke       1964-72         Walker, Darwin (DT), Tennessee       2000         Walker, Joe (LB), Oregon       2018-19
Smith, Perry (DB), Colorado State Smith, Terrance (LB), Florida State Smith, Terrelle (FB), Arizona State Smith, Vernice (G/T), Florida A&M Smith, Wayne (CB), Purdue Smith, Wilfred (E), DePaul Snowden, Cal (DE), Indiana	1977-79 2020 2007-08 1989-92 1982-86 1923-25 1969-70	Taylor, Stepfan (RB), Stanford     2013-16       Teeuws, Len (T), Tulane     .1954-57       Terry, Ryan (RB), Iowa     .1995-96       Tharpe, Larry (T), Tennessee State     .1995       Thaxton, Jim (TE), Tennessee State     .1978       Thomas, Jim (G), Oklahoma     .193-40       Thomas, Jordan (TE), Mississipipi State     .2020	Walczak, Mark (ŤE), Arizona       1988         Waldron, Austin (6), Gonzaga.       1927         Walker, Charles (DT/DE), Duke       1964-72         Walker, Darwin (DT), Tennessee.       2000         Walker, Joe (LB), Oregon       2018-19         Walker, Quentin (RB), Virginia       1984-85
Smith, Perry (DB), Colorado State Smith, Terrance (LB), Florida State Smith, Terrelle (FB), Arizona State Smith, Vernice (G/T), Florida A&M Smith, Wayne (CB), Purdue Smith, Wilfred (E), DePaul Snowden, Cal (DE), Indiana Snyder, Adam (G/C), Oregon	1977-79 2020 2007-08 1989-92 1982-86 1923-25 1969-70 2012	Taylor, Stepfan (RB), Stanford         2013-16           Feeuws, Len (T), Tulane         .1954-57           Terry, Ryan (RB), Iowa         .1995-96           Tharpe, Larry (T), Tennessee State         .1995           Thaxton, Jim (TE), Tennessee State         .1997           Thomas, Jim (G), Oklahoma         .1939-40           Thomas, Jordan (TE), Mississippi State         .2020           Thomas, Logan (QB), Virginia Tech         .2014	Walczak, Mark (ŤE), Arizona     1988       Waldron, Austin (G), Gonzaga.     1927       Walker, Charles (DT/DE), Duke     1964-72       Walker, Darwin (DT), Tennessee.     2000       Walker, Joe (LB), Oregon     2018-19       Walker, Quentin (RB), Virginia     1984-85       Walker, Reggie (LB), Kansas State     2009-12
Smith, Perry (DB), Colorado State Smith, Terrance (LB), Florida State Smith, Terrelle (FB), Arizona State Smith, Vernice (G/T), Florida A&M Smith, Wayne (CB), Purdue Smith, Wilfred (E), DePaul Snowden, Cal (DE), Indiana Snyder, Adam (G/C), Oregon Soliday, Jake (WR), Northern Iowa	1977-79 2020 2007-08 1989-92 1982-86 1923-25 1969-70 2012 2002	Taylor, Stepfan (RB), Stanford         2013-16           Feeuws, Len (T), Tulane         .1954-57           Terry, Ryan (RB), Iowa         .1995-96           Tharpe, Larry (T), Tennessee State         1995           Thaxton, Jim (TE), Tennessee State         1978           Thomas, Jim (G), Oklahoma         .1939-40           Thomas, Jordan (TE), Mississippi State         .2004           Thomas, Logan (QB), Virginia Tech         .2014           Thomas, Ralph (E), San Francisco         .1952	Walczak, Mark (ŤE), Arizona       1988         Waldron, Austin (G), Gonzaga.       1927         Walker, Charles (DT/DE), Duke       1964-72         Walker, Darwin (DT), Tennessee.       2000         Walker, Joe (LB), Oregon       2018-19         Walker, Quentin (RB), Virginia       1984-85         Walker, Reggie (LB), Kansas State       2009-12         Walker, Reggie (LB), Kansas State       2020-
Smith, Perry (DB), Colorado State Smith, Terrance (LB), Florida State Smith, Terrelle (FB), Arizona State Smith, Vernice (G/T), Florida A&M Smith, Wayne (CB), Purdue Smith, Wilfred (E), DePaul Snowden, Cal (DE), Indiana Snyder, Adam (G/C), Oregon Soliday, Jake (WR), Northern Iowa So'oto, Vic (LB), Brigham Young.	1977-79 2020 2007-08 1989-92 1982-86 1923-25 1969-70 2012 2002 2013	Taylor, Stepfan (RB), Stanford     2013-16       Teeuws, Len (T), Tulane     .1954-57       Terry, Ryan (RB), Iowa     .1995-96       Tharpe, Larry (T), Tennessee State     .1995       Thaxton, Jim (TE), Tennessee State     .1938       Thomas, Jim (G), Oklahoma     .1939-40       Thomas, Jordan (TE), Mississippi State     .2020       Thomas, Logan (QB), Virginia Tech     .2014       Thomas, Ralph (E), San Francisco     .1952       Thomas, Earl (WR), Houston     .1974-75	Walczak, Mark (ŤE), Arizona       1988         Waldron, Austin (6), Gonzaga.       1927         Walker, Charles (DT/DE), Duke       1964-72         Walker, Darwin (DT), Tennessee.       2000         Walker, Joe (LB), Oregon.       2018-19         Walker, Quentin (RB), Virginia       1984-85         Walker, Reggie (LB), Kansas State.       2009-12         Walker, Reggie (LB), Kansas State.       2020-         Wallerstedt, Brett (LB), Arizona State       1993
Smith, Perry (DB), Colorado State Smith, Terrance (LB), Florida State Smith, Terrelle (FB), Arizona State Smith, Vernice (G/T), Florida A&M Smith, Wayne (CB), Purdue Smith, Wilfred (E), DePaul Snowden, Cal (DE), Indiana Snyder, Adam (G/C), Oregon Soliday, Jake (WR), Northern Iowa So'oto, Vic (LB), Brigham Young Sortun, Rick (G), Washington	1977-79 2020 2007-08 1989-92 1982-86 1923-25 1969-70 2012 2002 2013	Taylor, Stepfan (RB), Stanford     2013-16       Teeuws, Len (T), Tulane.     1954-59       Terry, Ryan (RB), Iowa     1995-96       Tharpe, Larry (T), Tennessee State     1995       Thaxton, Jim (TE), Tennessee State.     1978       Thomas, Jim (G), Oklahoma     1939-40       Thomas, Jordan (TE), Mississippi State     2020       Thomas, Logan (QB), Virginia Tech     2014       Thomas, Ralph (E), San Francisco     1952       Thomas, Earl (WR), Houston     1974-75       Thompson, Anthony (RB), Indiana     1990-92	Walczak, Mark (ŤE), Arizona     1988       Waldron, Austin (G), Gonzaga.     1927       Walker, Charles (DT/DE), Duke     1964-72       Walker, Darwin (DT), Tennessee.     2000       Walker, Joe (LB), Oregon     2018-19       Walker, Quettin (RB), Virginia     1984-85       Walker, Reggie (LB), Kansas State     2009-12       Walker, Reggie (LB), Kansas State     2020-       Wallerstedt, Brett (LB), Arizona State     1993-39       Waller, Fred (G), Notre Dame     1951-52, 764-55
Smith, Perry (DB), Colorado State Smith, Terrance (LB), Florida State Smith, Terrelle (FB), Arizona State Smith, Vernice (G/T), Florida A&M Smith, Wayne (CB), Purdue Smith, Wilfred (E), DePaul Snowden, Cal (DE), Indiana Snyder, Adam (G/C), Oregon Soliday, Jake (WR), Northern Iowa So'oto, Vic (LB), Brigham Young Sortun, Rick (G), Washington Southard, Tommy (WR), Furman	1977-79 2020 2007-08 1989-92 1982-86 1923-25 1969-70 2012 2002 2013 1964-69 1978	Taylor, Stepfan (RB), Stanford     2013-16       Teeuws, Len (T), Tulane     .1954-57       Terry, Ryan (RB), Iowa     .1995-96       Tharpe, Larry (T), Tennessee State     .1995       Thaxton, Jim (TE), Tennessee State     .1938       Thomas, Jim (G), Oklahoma     .1939-40       Thomas, Jordan (TE), Mississippi State     .2020       Thomas, Logan (QB), Virginia Tech     .2014       Thomas, Ralph (E), San Francisco     .1952       Thomas, Earl (WR), Houston     .1974-75	Walczak, Mark (ŤE), Arizona       1988         Waldron, Austin (G), Gonzaga.       1927         Walker, Charles (DT/DE), Duke       1964-72         Walker, Darwin (DT), Tennessee.       2000         Walker, Joe (LB), Oregon       2018-19         Walker, Quentin (RB), Virginia       1984-85         Walker, Reggie (LB), Kansas State       2009-12         Walker, Reggie (LB), Kansas State       2020-         Wallerstedt, Brett (LB), Arizona State       1993         Wallner, Fred (G), Notre Dame       1951-52, '54-55         Walls, Raymond (CB), Southern Mississippi       2005
Smith, Perry (DB), Colorado State Smith, Terrance (LB), Florida State Smith, Terrelle (FB), Arizona State Smith, Vernice (G/T), Florida A&M Smith, Wayne (CB), Purdue Smith, Wilfred (E), DePaul Snowden, Cal (DE), Indiana Snyder, Adam (G/C), Oregon Soliday, Jake (WR), Northern Iowa So'oto, Vic (LB), Brigham Young Sortun, Rick (G), Washington Southard, Tommy (WR), Furman Sowell, Bradley (T), Mississippi	1977-79 2020 2007-08 1989-92 1982-86 1923-25 1969-70 2012 2002 2013 1964-69 1978 2013-15	Taylor, Stepfan (RB), Stanford     2013-16       Teeuws, Len (T), Tulane.     1954-59       Terry, Ryan (RB), Iowa     1995-96       Tharpe, Larry (T), Tennessee State     1995       Thaxton, Jim (TE), Tennessee State.     1978       Thomas, Jim (G), Oklahoma     1939-40       Thomas, Jordan (TE), Mississippi State     2020       Thomas, Logan (QB), Virginia Tech     2014       Thomas, Ralph (E), San Francisco     1952       Thomas, Earl (WR), Houston     1974-75       Thompson, Anthony (RB), Indiana     1990-92	Walczak, Mark (ŤE), Arizona       1988         Waldron, Austin (G), Gonzaga.       1927         Walker, Charles (DT/DE), Duke       1964-72         Walker, Darwin (DT), Tennessee.       2000         Walker, Joe (LB), Oregon       2018-19         Walker, Quentin (RB), Virginia       1984-85         Walker, Reggie (LB), Kansas State       2009-12         Walker, Reggie (LB), Kansas State       2020-         Walker, Reggie (LB), Kansas State       1993         Wallerstedt, Brett (LB), Arizona State       1993         Wallers, Fred (G), Notre Dame       1951-52, '54-55         Walls, Raymond (CB), Southern Mississippi       2005         Walters, Troy (WR), Stanford       2006
Smith, Perry (DB), Colorado State Smith, Terrance (LB), Florida State Smith, Terrelle (FB), Arizona State Smith, Vernice (G/T), Florida A&M Smith, Wayne (CB), Purdue Smith, Wilfred (E), DePaul Snowden, Cal (DE), Indiana Snyder, Adam (G/C), Oregon Soliday, Jake (WR), Northern Iowa Soʻoto, Vic (LB), Brigham Young Sortun, Rick (G), Washington Southard, Tommy (WR), Furman Sowell, Bradley (T), Mississippi Spach, Stephen (TE), Fresno State	1977-79 2020 2007-08 1989-92 1982-86 1923-25 1969-70 2012 2002 2013 1964-69 1978 2013-15 2008-10	Taylor, Stepfan (RB), Stanford         2013-16           Feeuws, Len (T), Tulane         .1954-57           Terry, Ryan (RB), Iowa         .1995-96           Tharpe, Larry (T), Tennessee State         .1995           Thaxton, Jim (TE), Tennessee State         .1978           Thomas, Jordan (TE), Mississippi State         .2020           Thomas, Logan (DB), Virginia Tech         .2014           Thomas, Ralph (E), San Francisco         .1952           Thomas, Earl (WR), Houston         .1974-75           Thompson, Anthony (RB), Indiana         .1990-92           Thompson, Deionte (S), Alabama         2019	Walczak, Mark (ŤE), Arizona       1988         Waldron, Austin (G), Gonzaga       1927         Walker, Charles (DT/DE), Duke       1964-72         Walker, Darwin (DT), Tennessee       2000         Walker, Joe (LB), Oregon       2018-19         Walker, Quentin (RB), Virginia       1984-85         Walker, Reggie (LB), Kansas State       2009-12         Walker, Reggie (LB), Kansas State       2020-         Wallerstedt, Brett (LB), Arizona State       1993         Waller, Fred (G), Notre Dame       1951-52, '54-55         Walls, Raymond (CB), Southern Mississippi       2006         Walters, Troy (WR), Stanford       2006         Walz, Zack (LB), Dartmouth       1998-2001
Smith, Perry (DB), Colorado State Smith, Terrance (LB), Florida State Smith, Terrelle (FB), Arizona State Smith, Vernice (G/T), Florida A&M Smith, Wayne (CB), Purdue Smith, Wilfred (E), DePaul Snowden, Cal (DE), Indiana Snyder, Adam (G/C), Oregon. Soliday, Jake (WR), Northern Iowa So'oto, Vic (LB), Brigham Young. Sortun, Rick (G), Washington Southard, Tommy (WR), Furman Sowell, Bradley (T), Mississippi Spach, Stephen (TE), Fresno State Spachman, Chris (DE), Nebraska	1977-79 2020 2007-08 1989-92 1982-86 1923-25 1969-70 2012 2002 2013 1964-69 1978 2013-15 2008-10 1988	Taylor, Stepfan (RB), Stanford         2013-16           Teeuws, Len (T), Tulane.         .1954-57           Terry, Ryan (RB), Iowa         .1995-96           Tharpe, Larry (T), Tennessee State         .1995           Thaxton, Jim (TE), Tennessee State         .1978           Thomas, Jim (G), Oklahoma         .1939-40           Thomas, Jordan (TE), Mississippi State         .2020           Thomas, Logan (QB), Wirginia Tech         .2014           Thomas, Ralph (E), San Francisco         .1952           Thomas, Earl (WR), Houston         .1974-75           Thompson, Anthony (RB), Indiana         .1990-92           Thompson, Deionte (S), Alabama         .2019           Thompson, Everrette (DE), Washington         .2013           Thompson, Harry (G), UCLA         .1955	Walczak, Mark (ŤE), Arizona       1988         Waldron, Austin (G), Gonzaga.       1927         Walker, Charles (DT/DE), Duke       1964-72         Walker, Darwin (DT), Tennessee.       2000         Walker, Joe (LB), Oregon       2018-19         Walker, Quentin (RB), Virginia       1984-85         Walker, Reggie (LB), Kansas State       2009-12         Walker, Reggie (LB), Kansas State       2020-         Walker, Reggie (LB), Kansas State       1993         Wallerstedt, Brett (LB), Arizona State       1993         Wallers, Fred (G), Notre Dame       1951-52, '54-55         Walls, Raymond (CB), Southern Mississippi       2005         Walters, Troy (WR), Stanford       2006
Smith, Perry (DB), Colorado State Smith, Terrance (LB), Florida State Smith, Terrelle (FB), Arizona State Smith, Vernice (G/T), Florida A&M Smith, Wayne (CB), Purdue Smith, Wilfred (E), DePaul Snowden, Cal (DE), Indiana Snyder, Adam (G/C), Oregon Soliday, Jake (WR), Northern Iowa Soʻoto, Vic (LB), Brigham Young Sortun, Rick (G), Washington Southard, Tommy (WR), Furman Sowell, Bradley (T), Mississippi Spach, Stephen (TE), Fresno State	1977-79 2020 2007-08 1989-92 1982-86 1923-25 1969-70 2012 2002 2013 1964-69 1978 2013-15 2008-10 1988	Taylor, Stepfan (RB), Stanford         2013-16           Teeuws, Len (T), Tulane         .1954-57           Terry, Ryan (RB), Iowa         .1995-96           Tharpe, Larry (T), Tennessee State         .1995           Thaxton, Jim (TE), Tennessee State         .1978           Thomas, Jim (G), Oklahoma         .1939-40           Thomas, Jordan (TE), Mississippi State         .2020           Thomas, Logan (QB), Virginia Tech         .2014           Thomas, Ralph (E), San Francisco         .1952           Thompson, Earl (WR), Houston         .1974-75           Thompson, Anthony (RB), Indiana         .1990-92           Thompson, Deionte (S), Alabama         .2019           Thompson, Everrette (DE), Washington         .2013           Thompson, Jalen (S), Washington State         .2019	Walczak, Mark (ŤE), Arizona       1988         Waldron, Austin (G), Gonzaga       1927         Walker, Charles (DT/DE), Duke       1964-72         Walker, Darwin (DT), Tennessee       2000         Walker, Joe (LB), Oregon       2018-19         Walker, Quentin (RB), Virginia       1984-85         Walker, Reggie (LB), Kansas State       2009-12         Walker, Reggie (LB), Kansas State       2020-         Wallerstedt, Brett (LB), Arizona State       1993         Waller, Fred (G), Notre Dame       1951-52, '54-55         Walls, Raymond (CB), Southern Mississippi       2006         Walters, Troy (WR), Stanford       2006         Walz, Zack (LB), Dartmouth       1998-2001
Smith, Perry (DB), Colorado State Smith, Terrance (LB), Florida State Smith, Terrelle (FB), Arizona State Smith, Vernice (G/T), Florida A&M Smith, Wayne (CB), Purdue Smith, Wilfred (E), DePaul Snowden, Cal (DE), Indiana Snyder, Adam (G/C), Oregon. Soliday, Jake (WR), Northern Iowa So'oto, Vic (LB), Brigham Young. Sortun, Rick (G), Washington Southard, Tommy (WR), Furman Sowell, Bradley (T), Mississippi Spach, Stephen (TE), Fresno State Spachman, Chris (DE), Nebraska	1977-79 2020 2007-08 1989-92 1982-86 1923-25 1969-70 2012 2002 2013 1964-69 1978 2013-15 2008-10 1988 1945	Taylor, Stepfan (RB), Stanford         2013-16           Feeuws, Len (T), Tulane         .1954-57           Terry, Ryan (RB), Iowa         .1995-96           Tharpe, Larry (T), Tennessee State         .1995           Thaxton, Jim (TE), Tennessee State         .1978           Thomas, Jim (G), Oklahoma         .1939-40           Thomas, Jordan (TE), Mississippi State         .2020           Thomas, Logan (QB), Virginia Tech         .2014           Thomas, Ralph (E), San Francisco         .1952           Thomas, Earl (WR), Houston         .1974-75           Thompson, Anthony (RB), Indiana         .1990-92           Thompson, Deionte (S), Alabama         .2019-           Thompson, Everrette (DE), Washington         .2013           Thompson, Jalen (S), Washington State         .2019-           Thompson, Alen (WR), Utah State         .1982-83	Walczak, Mark (ŤE), Arizona     1988       Waldron, Austin (G), Gonzaga.     1927       Walker, Charles (DT/DE), Duke     1964-72       Walker, Darwin (DT), Tennessee.     2000       Walker, Quentin (RB), Virginia     1984-85       Walker, Quentin (RB), Virginia     1984-85       Walker, Reggie (LB), Kansas State.     2009-12       Walker, Reggie (LB), Kansas State     2020-       Wallerstedt, Brett (LB), Arizona State     1993       Wallers, Reg (G), Notre Dame     1951-52, '54-55       Walls, Raymond (CB), Southern Mississippi     2005       Waltz, Zack (LB), Dartmouth     1998-2001       Ward, Jonathan (RB), Central Michigan     2020-
Smith, Perry (DB), Colorado State Smith, Terrance (LB), Florida State Smith, Terrelle (FB), Arizona State Smith, Vernice (G/T), Florida A&M Smith, Wayne (CB), Purdue Smith, Wilfred (E), DePaul Snowden, Cal (DE), Indiana Snyder, Adam (G/C), Oregon Soliday, Jake (WR), Northern Iowa So'oto, Vic (LB), Brigham Young Sortun, Rick (G), Washington Southard, Tommy (WR), Furman Sowell, Bradley (T), Mississippi Spach, Stephen (TE), Fresno State Spachman, Chris (DE), Nebraska Speegle, Cliff (C), Oklahoma Spence, Julian (B), Sam Houston State	1977-79 2020 2007-08 1989-92 1982-86 1923-25 1969-70 2012 2002 2013 1964-69 1978 2013-15 2008-10 1988 1945 1956	Taylor, Stepfan (RB), Stanford         2013-16           Teeuws, Len (T), Tulane         .1954-57           Terry, Ryan (RB), Iowa         .1995-96           Tharpe, Larry (T), Tennessee State         .1995           Thaxton, Jim (TE), Tennessee State         .1978           Thomas, Jim (G), Oklahoma         .1939-40           Thomas, Jordan (TE), Mississippi State         .2020           Thomas, Logan (QB), Wirginia Tech         .2014           Thomas, Ralph (E), San Francisco         .1952           Thomas, Earl (WR), Houston         .1974-75           Thompson, Anthony (RB), Indiana         .1990-92           Thompson, Everrette (DE), Washington         .2013           Thompson, Everrette (DE), Washington         .2013           Thompson, Harry (G), UCLA         .1955           Thompson, Jalen (S), Washington State         .2019           Thompson, Norm (DB), Utah         .1971-76	Walczak, Mark (ŤE), Arizona       1988         Waldron, Austin (G), Gonzaga.       1927         Walker, Charles (DT/DE), Duke       1964-72         Walker, Charles (DT/DE), Duke       2000         Walker, Darwin (DT), Tennessee.       2000         Walker, Joe (LB), Oregon       2018-19         Walker, Reggie (LB), Virginia       1984-85         Walker, Reggie (LB), Kansas State       2009-12         Walker, Reggie (LB), Kansas State       2020-         Wallersdet, Brett (LB), Arizona State       1993         Waller, Fred (G), Notre Dame       1951-52, 54-55         Walls, Raymond (CB), Southern Mississippi       2006         Walters, Troy (WR), Stanford       2006         Walz, Zack (LB), Dartmouth       1998-2001         Ward, Jonathan (RB), Central Michigan       2020-         Ware, Matt (CB/S), UCLA       2006-10         Ware, Derek (TE), Central State (Okla.)       1992-94
Smith, Perry (DB), Colorado State Smith, Terrance (LB), Florida State Smith, Terrelle (FB), Arizona State Smith, Vernice (G/T), Florida A&M Smith, Wayne (CB), Purdue Smith, Wilfred (E), DePaul Smowden, Cal (DE), Indiana Snyder, Adam (G/C), Oregon Soliday, Jake (WR), Northern Iowa So'oto, Vic (LB), Brigham Young Sortun, Rick (G), Washington Soutuhard, Tommy (WR), Furman Sowell, Bradley (T), Mississippi Spach, Stephen (TE), Fresno State Spachman, Chris (DE), Nebraska Speegle, Cliff (C), Oklahoma Spence, Julian (B), Sam Houston State Spencer, Maurice (DB), North Carolina Central.	1977-79 2020 2007-08 1989-92 1982-86 1923-25 1969-70 2012 2012 2013 1964-69 1978 2008-10 1988 1945 1956 1974	Taylor, Stepfan (RB), Stanford         2013-16           Teeuws, Len (T), Tulane         .1954-59           Terry, Ryan (RB), Iowa         .1995-96           Tharpe, Larry (T), Tennessee State         .1995           Thaxton, Jim (TE), Tennessee State         .1978           Thomas, Jim (G), Oklahoma         .1939-40           Thomas, Jordan (TE), Mississippi State         .2020           Thomas, Logan (QB), Virginia Tech         .2014           Thomas, Ralph (E), San Francisco         .1952           Thompson, Earl (WR), Houston         .1974-75           Thompson, Anthony (RB), Indiana         .1990-92           Thompson, Deionte (S), Alabama         .2019-           Thompson, Earl (WR), UCLA         .1955           Thompson, Jalen (S), Washington State         .2019-           Thompson, Ken (WR), Utlah State         .1982-83           Thompson, Norm (DB), Utlah         .1971-76           Thompson, Ray (LB), Tennessee         .2000-04	Walczak, Mark (ŤE), Arizona       1988         Waldron, Austin (G), Gonzaga.       1927         Walker, Charles (DT/DE), Duke       1964-72         Walker, Darwin (DT), Tennessee.       2000         Walker, De (LB), Oregon       2018-19         Walker, Quentin (RB), Virginia       1984-85         Walker, Reggie (LB), Kansas State       2009-12         Walker, Reggie (LB), Kansas State       2020-         Wallerstedt, Brett (LB), Arizona State       1993         Wallers, Fred (G), Notre Dame       1951-52, '54-55         Walls, Raymond (CB), Southern Mississippi       2005         Waltz, Zack (LB), Dartmouth       1998-2001         Ward, Jonathan (RB), Central Michigan       2020-         Ware, Matt (CB/S), UCLA       2006-10         Ware, Derek (ŤE), Central State (Okla.)       1992-94         Warner, Kurt (QB), Northern Iowa       2005-09
Smith, Perry (DB), Colorado State Smith, Terrance (LB), Florida State Smith, Terrelle (FB), Arizona State Smith, Vernice (G/T), Florida A&M Smith, Wayne (CB), Purdue Smith, Wilfred (E), DePaul Smowden, Cal (DE), Indiana Snyder, Adam (G/C), Oregon. Soliday, Jake (WR), Northern Iowa So'oto, Vic (LB), Brigham Young. Sortun, Rick (G), Washington. Southard, Tommy (WR), Furman Sowell, Bradley (T), Mississippi Spach, Stephen (TE), Fresno State Spachman, Chris (DE), Nebraska Speegle, Cliff (C), Oklahoma Spence, Julian (B), Sam Houston State. Spencer, Maurice (DB), North Carolina Central. Sperry, Kory (TE), Colorado State	1977-79 2020 2007-08 1989-92 1982-86 1923-25 1969-70 2012 2012 2013 1964-69 1978 2013-15 2008-10 1988 1945 1956 1974	Taylor, Stepfan (RB), Stanford         2013-16           Feeuws, Len (T), Tulane         .1954-57           Terry, Ryan (RB), Iowa         .1995-96           Tharpe, Larry (T), Tennessee State         .1995           Thaxton, Jim (TE), Tennessee State         .1978           Thomas, Jim (G), Oklahoma         .1939-40           Thomas, Jordan (TE), Mississippi State         .2020           Thomas, Logan (QB), Virginia Tech         .2014           Thomas, Ralph (E), San Francisco         .1952           Thomas, Earl (WR), Houston         .1974-75           Thompson, Anthony (RB), Indiana         .1990-92           Thompson, Deionte (S), Alabama         .2019-1           Thompson, Everrette (DE), Washington         .2013           Thompson, Jalen (S), Washington State         .2019-1           Thompson, Ken (WR), Utah State         .1982-83           Thompson, Norm (DB), Utah         .1971-76           Thompson, Ricky (WR), Baylor         .1982-83	Walczak, Mark (ŤE), Arizona         1988           Waldron, Austin (G), Gonzaga.         1927           Walker, Charles (DT/DE), Duke         1964-72           Walker, Darwin (DT), Tennessee.         2000           Walker, Joe (LB), Oregon         2018-19           Walker, Quentin (RB), Virginia         1984-85           Walker, Reggie (LB), Kansas State         2009-12           Walker, Reggie (LB), Kansas State         2020-           Wallerstedt, Brett (LB), Arizona State         1993           Waller, Fred (G), Notre Dame         1951-52, '54-55           Walls, Raymond (CB), Southern Mississippi         2005           Walz, Zack (LB), Dartmouth         1998-2001           Ward, Jonathan (RB), Central Michigan         2020-           Ware, Matt (CB/S), UCLA         2006-10           Warner, Kurt (QB), Northern Iowa         2005-09           Warner, Kurt (QB), Northern Iowa         2005-09           Washington, Charles (S), Fresno State         2019-
Smith, Perry (DB), Colorado State Smith, Terralce (LB), Florida State Smith, Terrelle (FB), Arizona State Smith, Vernice (G/T), Florida A&M Smith, Wayne (CB), Purdue Smith, Wilfred (E), DePaul Snowden, Cal (DE), Indiana Snyder, Adam (G/C), Oregon Soliday, Jake (WR), Northern Iowa So'oto, Vic (LB), Brigham Young Sortun, Rick (G), Washington Southard, Tommy (WR), Furman Sowell, Bradley (T), Mississippi Spach, Stephen (TE), Fresno State Spachman, Chris (DE), Nebraska Speegle, Cliff (C), Oklahoma Spence, Julian (B), Sam Houston State Spencer, Maurice (DB), North Carolina Central. Sperry, Kory (TE), Colorado State Sperikes, Cameron (G), Texas A&M	1977-79 . 2020 2007-08 1989-92 1982-86 1923-25 1969-70 . 2012 . 2002 . 2013 1964-69 . 1978 2013-15 2008-10 . 1988 . 1945 . 1956 . 1956	Taylor, Stepfan (RB), Stanford         2013-16           Teeuws, Len (T), Tulane         .1954-57           Terry, Ryan (RB), Iowa         .1995-96           Tharpe, Larry (T), Tennessee State         .1995           Thaxton, Jim (TE), Tennessee State         .1978           Thomas, Jim (G), Oklahoma         .1939-40           Thomas, Jordan (TE), Mississippi State         .2020           Thomas, Logan (QB), Wirginia Tech         .2014           Thomas, Ralph (E), San Francisco         .1952           Thomas, Earl (WR), Houston         .1974-75           Thompson, Anthony (RB), Indiana         .1990-92           Thompson, Everrette (DE), Washington         .2013           Thompson, Everrette (DE), Washington         .2013           Thompson, Jalen (S), Washington State         .2019           Thompson, Ren (WR), Utah State         .1982-83           Thompson, Norm (DB), Utah         .1971-76           Thompson, Ray (LB), Tennessee         .2000-04           Thompson, Ricky (WR), Baylor         .1982           Thornton, Bill (RB), Nebraska         .1963-65, 67	Walczak, Mark (ŤE), Arizona         1988           Waldron, Austin (G), Gonzaga.         1927           Walker, Charles (DT/DE), Duke         1964-72           Walker, Darwin (DT), Tennessee.         2000           Walker, Joe (LB), Oregon         2018-19           Walker, Quentin (RB), Virginia         1984-85           Walker, Reggie (LB), Kansas State         2009-12           Walker, Reggie (LB), Kansas State         2020-           Wallerstedt, Brett (LB), Arizona State         1993           Wallner, Fred (G), Notre Dame         1951-52; 54-55           Walls, Raymond (CB), Southern Mississippi         2006           Walters, Troy (WR), Stanford         2006           Walz, Zack (LB), Dartmouth         1998-2001           Ward, Jonathan (RB), Central Michigan         2020-           Ware, Matt (CB/S), UCLA         2006-10           Warne, Matt (CB/S), UCLA         2006-10           Warner, Kurt (QB), Northern Inowa         2005-09           Washington, Charles (S), Fresno State         2019-           Washington, Charles (S), Fresno State         2019-
Smith, Perry (DB), Colorado State Smith, Terrance (LB), Florida State Smith, Terralle (FB), Arizona State Smith, Vernice (G/T), Florida A&M Smith, Wayne (CB), Purdue Smith, Wilfred (E), DePaul Snowden, Cal (DE), Indiana Snyder, Adam (G/C), Oregon Soliday, Jake (WR), Northern Iowa So'oto, Vic (LB), Brigham Young Sortun, Rick (G), Washington Southard, Tommy (WR), Furman Sowell, Bradley (T), Mississippi Spach, Stephen (TE), Fresno State Spachman, Chris (DE), Nebraska Speegle, Cliff (C), Oklahoma Spence, Julian (B), Sam Houston State Spencer, Maurice (DB), North Carolina Central. Sperry, Kory (TE), Colorado State Spikes, Cameron (G), Texas A&M Spiller, Phil (DB), California State-Los Angeles	1977-79 2020 2007-08 1989-92 1982-86 1923-25 1969-70 2012 2012 2013 1964-69 1978 2013-15 2008-10 1988 1945 1956 1974 2012-13 2003-04 1967	Taylor, Stepfan (RB), Stanford         2013-16           Teeuws, Len (T), Tulane.         .1954-57           Terry, Ryan (RB), Iowa         .1995-96           Tharpe, Larry (T), Tennessee State         .1995           Thaxton, Jim (TE), Tennessee State         .1978           Thomas, Jim (G), Oklahoma         .1939-40           Thomas, Jordan (TE), Mississippi State         .2020           Thomas, Logan (QB), Virginia Tech         .2014           Thomas, Ralph (E), San Francisco         .1952           Thompson, Anthony (RB), Indiana         .1990-92           Thompson, Deionte (S), Alabama         .2019           Thompson, Everrette (DE), Washington         .2013           Thompson, Jalen (S), Washington State         .2019           Thompson, Norm (DB), Utlah         .1971-76           Thompson, Ray (LB), Tennessee         .2000-04           Thompson, Ricky (WR), Baylor         .1982           Thornton, Bill (RB), Nebraska         .1963-65, 76           Thornton, Bruce (DE), Illinois         .1982	Walczak, Mark (ŤE), Arizona         1988           Waldron, Austin (G), Gonzaga.         1927           Walker, Charles (DT/DE), Duke         1964-72           Walker, Darwin (DT), Tennessee.         2000           Walker, De (LB), Oregon         2018-19           Walker, Quentin (RB), Virginia         1984-85           Walker, Reggie (LB), Kansas State         2009-12           Walker, Reggie (LB), Kansas State         2020-           Wallers, Reggie (LB), Kansas State         2020-           Wallers, Reggie (LB), Kansas State         2020-           Wallers, Fred (G), Notre Dame         1951-52, '54-55           Walls, Raymond (CB), Southern Mississippi         2005           Walters, Troy (WR), Stanford         2006           Walz, Zack (LB), Dartmouth         1998-2001           Ward, Jonathan (RB), Central Michigan         2020-           Ware, Matt (CB/S), UCLA         2006-10           Ware, Derek (TE), Central State (Okla.)         1992-04           Warner, Kurt (QB), Northern Iowa         2005-09           Washington, Charles (S), Fresno State         2019-           Washington, Chris (LB), Iowas State.         2010-13           Washington, Daryl (LB), Texas Christian         2010-13
Smith, Perry (DB), Colorado State Smith, Terrance (LB), Florida State Smith, Terrelle (FB), Arizona State Smith, Vernice (G/T), Florida A&M Smith, Wayne (CB), Purdue Smith, Wilfred (E), DePaul Smowden, Cal (DE), Indiana Snyder, Adam (G/C), Oregon. Soliday, Jake (WR), Northern Iowa So'oto, Vic (LB), Brigham Young. Sortun, Rick (G), Washington Southard, Tommy (WR), Furman Sowell, Bradley (T), Mississippi Spach, Stephen (TE), Fresno State Spachman, Chris (DE), Nebraska Speegle, Cliff (C), Oklahoma. Spence, Julian (B), Sam Houston State Spencer, Maurice (DB), North Carolina Central. Sperry, Kory (TE), Colorado State Spilkes, Cameron (G), Texas A&M Spilker, Phil (DB), California State-Los Angeles Spilks, Dack (G), Alcorn A&M.	1977-79 2020 2007-08 1989-92 1982-86 1923-25 1969-70 2012 2013 1964-69 1978 2013-15 2008-10 1988 1945 1945 1956 1974 2012-13 2003-04 1953	Taylor, Stepfan (RB), Stanford         2013-16           Teeuws, Len (T), Tulane         .1954-57           Terry, Ryan (RB), Iowa         .1995-96           Tharpe, Larry (T), Tennessee State         .1995           Thaxton, Jim (TE), Tennessee State         .1978           Thomas, Jim (G), Oklahoma         .1939-40           Thomas, Jordan (TE), Mississippi State         .2020           Thomas, Logan (QB), Virginia Tech         .2014           Thomas, Ralph (E), San Francisco         .1952           Thompson, Earl (WR), Houston         .1974-75           Thompson, Anthony (RB), Indiana         .1990-92           Thompson, Deionte (S), Alabama         .2019-           Thompson, Everrette (DE), Washington         .2013           Thompson, Jalen (S), Washington State         .2019-           Thompson, Jalen (S), Washington State         .2019-           Thompson, Norm (DB), Utah         .1971-76           Thompson, Ren (WR), Utah State         .1982-83           Thompson, Ricky (WR), Baylor         .1982           Thornton, Bill (RB), Nebraska         .1963-65, 67           Thornton, Bruce (DE), Illinois         .1984           Thurbon, Bob (B), Pittsburgh         .1944	Walczak, Mark (ŤE), Arizona       1988         Waldron, Austin (G), Gonzaga.       1927         Walker, Charles (DT/DE), Duke       1964-72         Walker, Darwin (DT), Tennessee.       2000         Walker, Darwin (RB), Virginia       1984-85         Walker, Quentin (RB), Virginia       1984-85         Walker, Reggie (LB), Kansas State.       2009-12         Walker, Reggie (LB), Kansas State.       2020-         Wallerstedt, Brett (LB), Arizona State       1993         Wallers, Raymond (CB), Southern Mississippi       2005         Walts, Raymond (CB), Southern Mississippi       2006         Walz, Zack (LB), Dartmouth       1998-2001         Ward, Jonathan (RB), Central Michigan       2020-         Ware, Matt (CB/S), UCLA       2006-10         Ware, Derek (ŤE), Central State (Okla.)       1992-94         Warner, Kurt (QB), Northern Iowa       2005-09         Washington, Charles (S), Fresno State       2019-         Washington, Daryl (LB), Texas-El Paso       2010-13         Washington, Eric (DB), Texas-El Paso       1972-73
Smith, Perry (DB), Colorado State Smith, Terralce (LB), Florida State Smith, Terrelle (FB), Arizona State Smith, Vernice (G/T), Florida A&M Smith, Wayne (CB), Purdue Smith, Wiffred (E), DePaul Snowden, Cal (DE), Indiana Snyder, Adam (G/C), Oregon Soliday, Jake (WR), Northern Iowa So'oto, Vic (LB), Brigham Young So'oto, Vic (LB), Brigham Young Sortun, Rick (G), Washington Southard, Tommy (WR), Furman Sowell, Bradley (T), Mississippi Spach, Stephen (TE), Fresno State Spachman, Chris (DE), Nebraska Speegle, Cliff (C), Oklahoma Spence, Julian (B), Sam Houston State Spence, Maurice (DB), North Carolina Central. Sperry, Kory (TE), Colorado State Spikes, Cameron (G), Texas A&M Spilker, Phil (DB), California State-Los Angeles Spinks, Jack (G), Alcorm A&M Spradlin, Danny (LB), Tennessee	1977-79 . 2020 2007-08 1989-92 1982-86 1923-25 1969-70 . 2012 . 2012 . 2013 1964-69 . 1978 2013-15 2008-10 . 1988 . 1945 . 1954 2012-13 2003-04 . 1967 . 1967 . 1967 . 1965 . 1965	Taylor, Stepfan (RB), Stanford         2013-16           Teeuws, Len (T), Tulane         .1954-57           Terry, Ryan (RB), Iowa         .1995-96           Tharpe, Larry (T), Tennessee State         .1995           Thaxton, Jim (TE), Tennessee State         .1978           Thomas, Jim (G), Oklahoma         .1939-40           Thomas, Jordan (TE), Mississippi State         .2020           Thomas, Logan (QB), Virginia Tech         .2014           Thomas, Ralph (E), San Francisco         .1952           Thomas, Earl (WR), Houston         .1974-75           Thompson, Anthony (RB), Indiana         .1990-92           Thompson, Everrette (DE), Washington         .2019           Thompson, Harry (G), UCLA         .1955           Thompson, Alen (S), Washington State         .2019           Thompson, Ren (WR), Utah State         .1982-83           Thompson, Ren (WR), Utah State         .1982-83           Thompson, Ricky (WR), Baylor         .1982           Thornton, Bilk (RB), Nebraska         .1963-65, '67           Thornton, Bruce (DE), Illinois         .1984           Thurbon, Bob (B), Pittsburgh         .1948           Thurbon, Bob (B), Pittsburgh         .1948	Walczak, Mark (TE), Arizona         1988           Waldron, Austin (G), Gonzaga.         1927           Walker, Charles (DT/DE), Duke         1964-72           Walker, Darwin (DT), Tennessee.         2000           Walker, Doe (LB), Oregon         2018-19           Walker, Quentin (RB), Virginia         1984-85           Walker, Reggie (LB), Kansas State         2009-12           Walker, Reggie (LB), Kansas State         2020-           Wallerstedt, Brett (LB), Arizona State         1993           Wallen, Fred (G), Notre Dame         1951-52, '54-55           Walls, Raymond (CB), Southern Mississippi         2006           Walz, Zack (LB), Dartmouth         1998-2001           Ward, Jonathan (RB), Central Michigan         2020-           Ware, Matt (CB/S), ULLA         2006-10           Ware, Derek (TE), Central State (Okla.)         1992-94           Warner, Kurt (QB), Northern Iowa         2005-09           Washington, Chris (LB), Iowa State         2019-           Washington, Chris (LB), Iowa State         1990           Washington, Eric (DB), Texas Christian         2010-1           Washington, Lionel (DB), Tulane         1983-86
Smith, Perry (DB), Colorado State Smith, Terrance (LB), Florida State Smith, Terrelle (FB), Arizona State Smith, Vernice (G/T), Florida A&M Smith, Wayne (CB), Purdue Smith, Wilfred (E), DePaul Snowden, Cal (DE), Indiana Sryder, Adam (G/C), Oregon Soliday, Jake (WR), Northern Iowa Soʻoto, Vic (LB), Brigham Young Sortun, Rick (G), Washington Southard, Tommy (WR), Furman Sowell, Bradley (T), Mississippi Spach, Stephen (TE), Fresno State Spachman, Chris (DE), Nebraska Speegle, Cliff (C), Oklahoma Spence, Julian (B), Sam Houston State Spencer, Maurice (DB), North Carolina Central. Sperry, Kory (TE), Colorado State Spikes, Cameron (G), Texas A&M Spiller, Phil (DB), California State-Los Angeles Spinks, Jack (G), Alcorn A&M Spradlin, Danny (LB), Tennessee. Springsteen, Bill (E), Lehigh	1977-79 . 2020 . 2020 . 2071 . 2020 . 2089-92 . 2089-92 . 2012 . 2013 . 2002 . 2013 . 2002 . 2013 . 1988 . 1945 . 1956 . 1958 . 1945 . 1956 . 1974 . 1988 . 1945 . 1956 . 1974 . 1975 .	Taylor, Stepfan (RB), Stanford         2013-16           Teeuws, Len (T), Tulane         .1954-57           Terry, Ryan (RB), Iowa         .1995-96           Tharpe, Larry (T), Tennessee State         .1995           Thaxton, Jim (TE), Tennessee State         .1978           Thomas, Jim (G), Oklahoma         .1939-40           Thomas, Jordan (TE), Mississippi State         .2020           Thomas, Logan (QB), Virginia Tech         .2014           Thomas, Ralph (E), San Francisco         .1952           Thompson, Earl (WR), Houston         .1974-75           Thompson, Anthony (RB), Indiana         .1990-92           Thompson, Deionte (S), Alabama         .2019-           Thompson, Everrette (DE), Washington         .2013           Thompson, Jalen (S), Washington State         .2019-           Thompson, Jalen (S), Washington State         .2019-           Thompson, Norm (DB), Utah         .1971-76           Thompson, Ren (WR), Utah State         .1982-83           Thompson, Ricky (WR), Baylor         .1982           Thornton, Bill (RB), Nebraska         .1963-65, 67           Thornton, Bruce (DE), Illinois         .1984           Thurbon, Bob (B), Pittsburgh         .1944	Walczak, Mark (ŤE), Arizona         1988           Waldron, Austin (G), Gonzaga.         1927           Walker, Charles (DT/DE), Duke         1964-72           Walker, Darwin (DT), Tennessee.         2000           Walker, Darwin (RB), Oregon         2018-19           Walker, Quentin (RB), Virginia         1984-85           Walker, Reggie (LB), Kansas State         2009-12           Walker, Reggie (LB), Kansas State         2020-           Wallerstedt, Brett (LB), Arizona State         1993           Wallers, Fred (G), Notre Dame         1951-52, 54-55           Walters, Troy (WR), Stanford         2006           Walters, Troy (WR), Stanford         2006-10           Warz, Zack (LB), Dartmouth         1998-2001           Ward, Jonathan (RB), Central Michigan         2020-           Ware, Matt (CB/S), UCLA         2006-10           Ware, Derek (TE), Central State (Okla)         1992-94           Warner, Kurt (QB), Northern Iowa         2005-09           Washington, Chris (LB), Iowa State         1990           Washington, Chris (LB), Iowa State         1990           Washington, Daryl (LB), Texas Christian         2010-13           Washington, Lionel (DB), Tulane         1983-86           Waters, Andre (S), Cheyney State         1994
Smith, Perry (DB), Colorado State Smith, Terrance (LB), Florida State Smith, Terrelle (FB), Arizona State Smith, Vernice (G/T), Florida A&M Smith, Wayne (CB), Purdue Smith, Wilfred (E), DePaul Smowden, Cal (DE), Indiana Snyder, Adam (G/C), Oregon Soliday, Jake (WR), Northern Iowa So'oto, Vic (LB), Brigham Young Sortun, Rick (G), Washington Southard, Tommy (WR), Furman Sowell, Bradley (T), Mississippi Spach, Stephen (TE), Fresno State Spachman, Chris (DE), Nebraska Speegle, Cliff (C), Oklahoma Spence, Julian (B), Sam Houston State Spencer, Maurice (DB), North Carolina Central. Sperry, Kory (TE), Colorado State Spikes, Cameron (G), Texas A&M Spiller, Phil (DB), California State-Los Angeles Spinks, Jack (G), Alcorn A&M Spraddin, Danny (LB), Tennessee Springsteen, Bill (E), Lehigh Sputock, Micheal (WR), Mississippi.	1977-79 . 2020 07-08 1989-92 1982-86 1983-92 1982-86 1923-25 . 2012 . 2012 . 2012 . 2012 . 2012 . 2013 . 1978 2013-15 2008-10 . 1988 . 1945 . 1956 . 1974 . 1956 . 1974 . 1957 . 1958 . 1975 .	Taylor, Stepfan (RB), Stanford         2013-16           Teeuws, Len (T), Tulane         .1954-57           Terry, Ryan (RB), Iowa         .1995-96           Tharpe, Larry (T), Tennessee State         .1995           Thaxton, Jim (TE), Tennessee State         .1978           Thomas, Jim (G), Oklahoma         .1939-40           Thomas, Jordan (TE), Mississippi State         .2020           Thomas, Logan (QB), Virginia Tech         .2014           Thomas, Ralph (E), San Francisco         .1952           Thomas, Earl (WR), Houston         .1974-75           Thompson, Anthony (RB), Indiana         .1990-92           Thompson, Everrette (DE), Washington         .2019           Thompson, Harry (G), UCLA         .1955           Thompson, Alen (S), Washington State         .2019           Thompson, Ren (WR), Utah State         .1982-83           Thompson, Ren (WR), Utah State         .1982-83           Thompson, Ricky (WR), Baylor         .1982           Thornton, Bilk (RB), Nebraska         .1963-65, '67           Thornton, Bruce (DE), Illinois         .1984           Thurbon, Bob (B), Pittsburgh         .1948           Thurbon, Bob (B), Pittsburgh         .1948	Walczak, Mark (ŤE), Arizona         1988           Waldron, Austin (G), Gonzaga.         1927           Walker, Charles (DT/DE), Duke         1964-72           Walker, Darwin (DT), Tennessee.         2000           Walker, Darwin (RB), Virginia         1984-85           Walker, Quentin (RB), Virginia         1984-85           Walker, Reggie (LB), Kansas State.         2009-12           Walker, Reggie (LB), Kansas State.         2020-           Wallerstedt, Brett (LB), Arizona State         1993           Wallers, Fred (G), Notre Dame         1951-52, '54-55           Walls, Raymond (CB), Southern Mississippi         2005           Waltz, Zack (LB), Dartmouth         1998-2001           Ward, Jonathan (RB), Central Michigan         2020-           Ware, Derek (TE), Central State (Okla.)         1992-94           Warner, Kurt (QB), Northern Iowa         2005-09           Washington, Charles (S), Fresno State         2019-           Washington, Daryl (LB), Texas-El Paso         1972-73           Washington, Eric (DB), Texas-El Paso         1972-73           Washington, Lionel (DB), Tulane         1983-86           Waters, Andre (S), Cheyney State         1994           Watford, Earl (T/G), James Madison         2013-17
Smith, Perry (DB), Colorado State Smith, Terrance (LB), Florida State Smith, Terrelle (FB), Arizona State Smith, Vernice (G/T), Florida A&M Smith, Wayne (CB), Purdue Smith, Wilfred (E), DePaul Snowden, Cal (DE), Indiana Sryder, Adam (G/C), Oregon Soliday, Jake (WR), Northern Iowa Soʻoto, Vic (LB), Brigham Young Sortun, Rick (G), Washington Southard, Tommy (WR), Furman Sowell, Bradley (T), Mississippi Spach, Stephen (TE), Fresno State Spachman, Chris (DE), Nebraska Speegle, Cliff (C), Oklahoma Spence, Julian (B), Sam Houston State Spencer, Maurice (DB), North Carolina Central. Sperry, Kory (TE), Colorado State Spikes, Cameron (G), Texas A&M Spiller, Phil (DB), California State-Los Angeles Spinks, Jack (G), Alcorn A&M Spradlin, Danny (LB), Tennessee. Springsteen, Bill (E), Lehigh	1977-79 . 2020 07-08 1989-92 1982-86 1983-92 1982-86 1923-25 . 2012 . 2012 . 2012 . 2012 . 2012 . 2013 . 1978 2013-15 2008-10 . 1988 . 1945 . 1956 . 1974 . 1956 . 1974 . 1957 . 1958 . 1975 .	Taylor, Stepfan (RB), Stanford         2013-16           Teeuws, Len (T), Tulane.         .1954-57           Terry, Ryan (RB), Iowa         .1995-96           Tharpe, Larry (T), Tennessee State         .1995           Thaxton, Jim (TE), Tennessee State         .1978           Thomas, Jim (G), Oklahoma         .1939-40           Thomas, Jordan (TE), Mississippi State         .2020           Thomas, Logan (QB), Virginia Tech         .2014           Thomas, Ralph (E), San Francisco         .1952           Thompson, Earl (WR), Houston         .1974-75           Thompson, Anthony (RB), Indiana         .2019-71           Thompson, Everrette (DE), Washington         .2013           Thompson, Leverrette (DE), Washington         .2013           Thompson, Jalen (S), Washington State         .2019-71           Thompson, Norm (DB), Utlah         .1971-76           Thompson, Ren (WR), Utlah State         .1982-83           Thompson, Ricky (WR), Baylor         .1982-71           Thompson, Ricky (WR), Baylor         .1982-72           Thornton, Bill (RB), Nebraska         .1963-65, '67           Thornton, Bruce (DE), Illinois         .1982           Thurbon, Bob (B), Pittsburgh         .1944           Thurman, Dennis (FS), Southern California         .1986	Walczak, Mark (ŤE), Arizona         1988           Waldron, Austin (G), Gonzaga.         1927           Walker, Charles (DT/DE), Duke         1964-72           Walker, Darwin (DT), Tennessee.         2000           Walker, Joe (LB), Oregon         2018-19           Walker, Quentin (RB), Virginia         1984-85           Walker, Reggie (LB), Kansas State         2009-12           Walker, Reggie (LB), Kansas State         2020-           Wallerstedt, Brett (LB), Arizona State         1993           Waller, Fred (G), Notre Dame         1951-52, '54-55           Walls, Raymond (CB), Southern Mississippi         2006           Walz, Zack (LB), Dartmouth         1998-2001           Ward, Jonathan (RB), Central Michigan         2020-           Ware, Matt (CB/S), UCLA         2006-10           Warner, Kurt (QB), Northern Iowa         2005-09           Washington, Chris (LB), Fesson State         2019-           Washington, Chris (LB), Texas-Et Paso         1972-73           Washington, Eric (DB), Texas-Et Paso         1972-73           Washington, Lionel (DB), Texas-Et Paso         1972-73           Washington, Lionel (DB), Texas-Et Paso         1972-73           Washington, Lionel (DB), Texas-Et Paso         1972-73           Washington, Lionel (DB), Texas-Et Paso
Smith, Perry (DB), Colorado State Smith, Terrance (LB), Florida State Smith, Terrelle (FB), Arizona State Smith, Vernice (G/T), Florida A&M Smith, Wayne (CB), Purdue Smith, Wilfred (E), DePaul Smowden, Cal (DE), Indiana Snyder, Adam (G/C), Oregon. Soliday, Jake (WR), Northern Iowa So'oto, Vic (LB), Brigham Young. Sortun, Rick (G), Washington Southard, Tommy (WR), Furman Sowell, Bradley (T), Mississippi Spach, Stephen (TE), Fresno State Spachman, Chris (DE), Nebraska Speegle, Cliff (C), Oklahoma. Spence, Julian (B), Sam Houston State. Spencer, Maurice (DB), North Carolina Central. Sperry, Kory (TE), Colorado State Spilkes, Cameron (G), Texas A&M Spilker, Phil (DB), California State-Los Angeles Spinks, Jack (G), Alcorn A&M Spradlin, Danny (LB), Tennessee. Springsteen, Bill (E), Lehigh Spurlock, Micheal (WR), Mississippi. St. Pierre, Brian (QB), Boston College	1977-79 2020 1982-86 1983-92 1982-86 1923-25 19969-70 2012 2002 2013 1978 2013-15 1974 2012-13 2003-04 1988 1945-69 1974 2012-13 2003-04 1967 2012-13 2003-04	Taylor, Stepfan (RB), Stanford         2013-16           Teeuws, Len (T), Tulane         .1954-57           Terry, Ryan (RB), Iowa         .1995-96           Tharpe, Larry (T), Tennessee State         .1995           Thaxton, Jim (TE), Tennessee State         .1978           Thomas, Jim (G), Oklahoma         .193-40           Thomas, Jordan (TE), Mississippi State         .2020           Thomas, Logan (QB), Virginia Tech         .2014           Thomas, Ralph (E), San Francisco         .1952           Thomas, Earl (WR), Houston         .1974-75           Thompson, Anthony (RB), Indiana         .1990-92           Thompson, Deionte (S), Alabama         .2019-           Thompson, Everrette (DE), Washington         .2013           Thompson, Jalen (S), Washington State         .2019-           Thompson, Jalen (S), Washington State         .2019-           Thompson, Norm (DB), Utah         .1971-76           Thompson, Ren (WR), Utah State         .1982-83           Thompson, Ricky (WR), Baylor         .1982           Thornton, Bill (RB), Nebraska         .1963-65, '67           Thornton, Bob (B), Pittsburgh         .1944           Thurman, Dennis (FS), Southern California         .1986           Tillean, Pat (S), Arizona State         .1997-88 <tr< td=""><td>Walczak, Mark (ŤE), Arizona         1988           Waldron, Austin (G), Gonzaga.         1927           Walker, Charles (DT/DE), Duke         1964-72           Walker, Darwin (DT), Tennessee.         2000           Walker, Darwin (RB), Virginia         1984-85           Walker, Quentin (RB), Virginia         1984-85           Walker, Reggie (LB), Kansas State.         2009-12           Walker, Reggie (LB), Kansas State.         2020-           Wallerstedt, Brett (LB), Arizona State         1993           Wallers, Fred (G), Notre Dame         1951-52, '54-55           Walls, Raymond (CB), Southern Mississippi         2005           Waltz, Zack (LB), Dartmouth         1998-2001           Ward, Jonathan (RB), Central Michigan         2020-           Ware, Derek (TE), Central State (Okla.)         1992-94           Warner, Kurt (QB), Northern Iowa         2005-09           Washington, Charles (S), Fresno State         2019-           Washington, Daryl (LB), Texas-El Paso         1972-73           Washington, Eric (DB), Texas-El Paso         1972-73           Washington, Lionel (DB), Tulane         1983-86           Waters, Andre (S), Cheyney State         1994           Watford, Earl (T/G), James Madison         2013-17</td></tr<>	Walczak, Mark (ŤE), Arizona         1988           Waldron, Austin (G), Gonzaga.         1927           Walker, Charles (DT/DE), Duke         1964-72           Walker, Darwin (DT), Tennessee.         2000           Walker, Darwin (RB), Virginia         1984-85           Walker, Quentin (RB), Virginia         1984-85           Walker, Reggie (LB), Kansas State.         2009-12           Walker, Reggie (LB), Kansas State.         2020-           Wallerstedt, Brett (LB), Arizona State         1993           Wallers, Fred (G), Notre Dame         1951-52, '54-55           Walls, Raymond (CB), Southern Mississippi         2005           Waltz, Zack (LB), Dartmouth         1998-2001           Ward, Jonathan (RB), Central Michigan         2020-           Ware, Derek (TE), Central State (Okla.)         1992-94           Warner, Kurt (QB), Northern Iowa         2005-09           Washington, Charles (S), Fresno State         2019-           Washington, Daryl (LB), Texas-El Paso         1972-73           Washington, Eric (DB), Texas-El Paso         1972-73           Washington, Lionel (DB), Tulane         1983-86           Waters, Andre (S), Cheyney State         1994           Watford, Earl (T/G), James Madison         2013-17
Smith, Perry (DB), Colorado State Smith, Terrance (LB), Florida State Smith, Terrelle (FB), Arizona State Smith, Vernice (G/T), Florida A&M Smith, Wayne (CB), Purdue Smith, Wilfred (E), DePaul Snowden, Cal (DE), Indiana Snyder, Adam (G/C), Oregon Soliday, Jake (WR), Northern Iowa So'oto, Vic (LB), Brigham Young Sortun, Rick (G), Washington Southard, Tommy (WR), Furman Sowell, Bradley (T), Mississippi Spach, Stephen (TE), Fresno State Spachman, Chris (DE), Nebraska Speegle, Cliff (C), Oklahoma Spence, Julian (B), Sam Houston State Spencer, Maurice (DB), North Carolina Central. Spence, Mulian (B), Sam Houston State Spikes, Cameron (G), Texas A&M Spiller, Phil (DB), California State-Los Angeles Spinks, Jack (G), Alcorn A&M Spiller, Phil (DB), Tennessee Springsteen, Bill (E), Lehigh Spurlock, Micheal (WR), Mississippi State Stacy, William (DB), Mississippi State	1977-79 2020 2070 1977-79 2082 1982-86 1983-92 1982-86 1993-92 1982-86 1996-70 2012 2002 2002 2002 2013 1964-69 1978 2013-15 1956 208-10 1958 1945 1945 1957 1958 1957 1958 1958 1959 1959 1959 1959 1959 1959	Taylor, Stepfan (RB), Stanford         2013-16           Teeuws, Len (T), Tulane         .1954-57           Terry, Ryan (RB), Iowa         .1995-96           Tharpe, Larry (T), Tennessee State         .1995           Thaxton, Jim (TE), Tennessee State         .1978           Thomas, Jim (G), Oklahoma         .1939-40           Thomas, Jordan (TE), Mississippi State         .2020           Thomas, Logan (QB), Virginia Tech         .2014           Thomas, Ralph (E), San Francisco         .1952           Thomas, Earl (WR), Houston         .1974-75           Thompson, Anthony (RB), Indiana         .1990-92           Thompson, Everrette (DE), Washington         .2013           Thompson, Everrette (DE), Washington         .2013           Thompson, Harry (G), UCLA         .1955           Thompson, Alen (S), Washington State         .2019           Thompson, Ren (WR), Utah State         .1982-83           Thompson, Ray (LB), Tennessee         .2000-04           Thompson, Ricky (WR), Baylor         .1982           Thornton, Bill (RB), Nebraska         .1963-65, '67           Thornton, Bruce (DE), Illinois         .1982           Thurbon, Bob (B), Pittsburgh         .1982           Thurbon, Bob (B), Pittsburgh         .1986           Tilley, P	Walczak, Mark (ŤE), Arizona         1988           Waldron, Austin (G), Gonzaga.         1927           Walker, Charles (DT/DE), Duke         1964-72           Walker, Darwin (DT), Tennessee.         2000           Walker, Joe (LB), Oregon         2018-19           Walker, Quentin (RB), Virginia         1984-85           Walker, Reggie (LB), Kansas State         2009-12           Walker, Reggie (LB), Kansas State         2020-           Wallerstedt, Brett (LB), Arizona State         1993           Waller, Fred (G), Notre Dame         1951-52, '54-55           Walls, Raymond (CB), Southern Mississippi         2006           Walz, Zack (LB), Dartmouth         1998-2001           Ward, Jonathan (RB), Central Michigan         2020-           Ware, Matt (CB/S), UCLA         2006-10           Warner, Kurt (QB), Northern Iowa         2005-09           Washington, Chris (LB), Fesson State         2019-           Washington, Chris (LB), Texas-Et Paso         1972-73           Washington, Eric (DB), Texas-Et Paso         1972-73           Washington, Lionel (DB), Texas-Et Paso         1972-73           Washington, Lionel (DB), Texas-Et Paso         1972-73           Washington, Lionel (DB), Texas-Et Paso         1972-73           Washington, Lionel (DB), Texas-Et Paso
Smith, Perry (DB), Colorado State Smith, Terrance (LB), Florida State Smith, Terralle (FB), Arizona State Smith, Vernice (G/T), Florida A&M Smith, Wayne (CB), Purdue Smith, Wilfred (E), DePaul Snowden, Cal (DE), Indiana Snyder, Adam (G/C), Oregon Soliday, Jake (WR), Northern Iowa So'oto, Vic (LB), Brigham Young Sortun, Rick (G), Washington Southard, Tommy (WR), Furman Sowell, Bradley (T), Mississippi Spach, Stephen (TE), Fresno State Spachman, Chris (DE), Nebraska Speegle, Cliff (C), Oklahoma Spence, Julian (B), Sam Houston State Spencer, Maurice (DB), North Carolina Central. Sperry, Kory (TE), Colorado State Spikes, Cameron (G), Texas A&M Spiller, Phil (DB), California State-Los Angeles Spinks, Jack (G), Alcorn A&M Spradlin, Danny (LB), Tennessee. Springsteen, Bill (E), Lehigh Spurlock, Micheal (WR), Mississippi Stacy, William (DB), Boston College Stacy, William (DB), San Diego State Stagys, Jeff (LB), San Diego State	1977-79 . 2020 1907-08 1989-92 1982-86 1989-92 1982-86 1969-70 . 2012 . 2002 . 2013 . 1964-69 . 1978 . 2013 . 1988 . 1945 . 1974 . 1953 . 1954 . 1955 . 2006 . 1978 . 2007 . 1978 . 1979	Taylor, Stepfan (RB), Stanford         2013-16           Teeuws, Len (T), Tulane.         .1954-57           Terry, Ryan (RB), Iowa         .1995-96           Tharpe, Larry (T), Tennessee State         .1995           Thaxton, Jim (TE), Tennessee State         .1978           Thomas, Jim (G), Oklahoma         .1939-40           Thomas, Jordan (TE), Mississippi State         .2020           Thomas, Logan (QB), Virginia Tech         .2014           Thomas, Ralph (E), San Francisco         .1952           Thompson, Anthony (RB), Indiana         .1990-92           Thompson, Anthony (RB), Indiana         .1990-92           Thompson, Everrette (DE), Washington         .2013           Thompson, Harry (G), UCLA         .1955           Thompson, Norm (DB), Utah         .1971-76           Thompson, Norm (DB), Utah         .1971-76           Thompson, Ray (LB), Tennessee         .2000-04           Thompson, Ricky (WR), Baylor         .1982           Thornton, Bill (RB), Nebraska         .1963-65, '67           Thornton, Bruce (DE), Illinois         .1982           Thurbon, Bob (B), Pittsburgh         .1944           Thurman, Dennis (FS), Southern California         .1986           Tilley, Pat (WR), Louisiana Tech         .1976-86           Till	Walczak, Mark (TE), Arizona         1988           Waldron, Austin (G), Gonzaga.         1927           Walker, Charles (DT/DE), Duke         1964-72           Walker, Darwin (DT), Tennessee.         2000           Walker, Darwin (RB), Virginia         1984-85           Walker, Quentin (RB), Virginia         1984-85           Walker, Reggie (LB), Kansas State.         2009-12           Walker, Reggie (LB), Kansas State.         2020-           Wallerstedt, Brett (LB), Arizona State         1993           Wallers, Fred (G), Notre Dame         1951-52, '54-55           Walls, Raymond (CB), Southern Mississippi         2005           Waltz, Zack (LB), Dartmouth         1998-2001           Ward, Jonathan (RB), Central Michigan         2020-           Ware, Derek (TE), Central State (Okla.)         1992-94           Warner, Kurt (QB), Northern Iowa         2005-10           Warner, Kurt (QB), Northern Iowa         2005-09           Washington, Charles (S), Fresno State         2019-           Washington, Daryl (LB), Iowa State         1990           Washington, Daryl (LB), Texas-El Paso         1972-73           Washington, Lionel (DB), Tulane         1983-86           Water, Andre (S), Cheyney State         1994           Watford, Earl (T/G), James Madison <t< td=""></t<>
Smith, Perry (DB), Colorado State Smith, Terrance (LB), Florida State Smith, Terrelle (FB), Arizona State Smith, Vernice (G/T), Florida A&M Smith, Wayne (CB), Purdue Smith, Wilfred (E), DePaul Smowden, Cal (DE), Indiana Snyder, Adam (G/C), Oregon Soliday, Jake (WR), Northern Iowa So'oto, Vic (LB), Brigham Young Sortun, Rick (G), Washington Southard, Tommy (WR), Furman Sowell, Bradley (T), Mississippi Spach, Stephen (TE), Fresno State Spachman, Chris (DE), Nebraska Speegle, Cliff (C), Oklahoma Spence, Julian (B), Sam Houston State Spencer, Maurice (DB), North Carolina Central Sperry, Kory (TE), Colorado State Spikes, Cameron (G), Texas A&M Spradlin, Danny (LB), Tennessee Springsteen, Bill (E), Lehigh Spurlock, Micheal (WR), Mississippi St. Pierre, Brian (QB), Boston College Stacy, William (DB), Msnississippi State Stadgs, Jeff (LB), San Diego State Stallings, Larry (LB), Georgia Tech	1977-79 1977-79 1907-79 1908-90 1908-90 1908-90 1908-90 1908-90 1908-90 1909-70 1909-70 1909-70 1908-1	Taylor, Stepfan (RB), Stanford         2013-16           Teeuws, Len (T), Tulane         .1954-57           Terry, Ryan (RB), Iowa         .1995-96           Tharpe, Larry (T), Tennessee State         .1995           Tharpe, Larry (T), Tennessee State         .1978           Thomas, Jim (G), Oklahoma         .1939-40           Thomas, Jordan (TE), Mississippi State         .2020           Thomas, Logan (QB), Virginia Tech         .2014           Thomas, Ralph (E), San Francisco         .1952           Thompson, Earl (WR), Houston         .1974-75           Thompson, Anthony (RB), Indiana         .1990-92           Thompson, Everrette (DE), Washington         .2013           Thompson, Everrette (DE), Washington         .2013           Thompson, Jalen (S), Washington State         .2019           Thompson, Jalen (S), Washington State         .2019           Thompson, Norm (DB), Utah         .1971-76           Thompson, Ray (LB), Tennessee         .2000-04           Thompson, Ricky (WR), Baylor         .1982           Thornton, Bill (RB), Nebraska         .1963-65, '67           Thornton, Bruce (DE), Illinois         .1982           Thurbon, Bob (B), Pittsburgh         .1944           Thurman, Dennis (FS), Southern California         .1986 <tr< td=""><td>Walczak, Mark (ŤE), Arizona         1988           Waldron, Austin (G), Gonzaga.         1927           Walker, Charles (DT/DE), Duke         1964-72           Walker, Darwin (DT), Tennessee.         2000           Walker, Darwin (RB), Virginia         1984-85           Walker, Quentin (RB), Virginia         1984-85           Walker, Reggie (LB), Kansas State.         2009-12           Walker, Reggie (LB), Kansas State.         2020-           Wallerstedt, Brett (LB), Arizona State         1993           Wallen, Fred (G), Notre Dame         1951-52, '54-55           Walls, Raymond (CB), Southern Mississippi         2006           Walz, Zack (LB), Dartmouth         1998-2001           Ward, Jonathan (RB), Central Michigan         2020-           Ware, Matt (CB/S), UCLA         2006-10           Ware, Derek (TE), Central State (Okla.)         1992-94           Warner, Kurt (QB), Northern Iowa         2005-09           Washington, Charles (S), Fresno State         2019-           Washington, Daryl (LB), Texas-El Paso         1972-73           Washington, Daryl (LB), Texas-El Paso         1972-73           Washington, Lionel (DB), Tulane         1983-86           Waters, Andre (S), Cheyney State         1994           Waters, Andre (S), Cheyney State         1993</td></tr<>	Walczak, Mark (ŤE), Arizona         1988           Waldron, Austin (G), Gonzaga.         1927           Walker, Charles (DT/DE), Duke         1964-72           Walker, Darwin (DT), Tennessee.         2000           Walker, Darwin (RB), Virginia         1984-85           Walker, Quentin (RB), Virginia         1984-85           Walker, Reggie (LB), Kansas State.         2009-12           Walker, Reggie (LB), Kansas State.         2020-           Wallerstedt, Brett (LB), Arizona State         1993           Wallen, Fred (G), Notre Dame         1951-52, '54-55           Walls, Raymond (CB), Southern Mississippi         2006           Walz, Zack (LB), Dartmouth         1998-2001           Ward, Jonathan (RB), Central Michigan         2020-           Ware, Matt (CB/S), UCLA         2006-10           Ware, Derek (TE), Central State (Okla.)         1992-94           Warner, Kurt (QB), Northern Iowa         2005-09           Washington, Charles (S), Fresno State         2019-           Washington, Daryl (LB), Texas-El Paso         1972-73           Washington, Daryl (LB), Texas-El Paso         1972-73           Washington, Lionel (DB), Tulane         1983-86           Waters, Andre (S), Cheyney State         1994           Waters, Andre (S), Cheyney State         1993
Smith, Perry (DB), Colorado State Smith, Terrance (LB), Florida State Smith, Terrelle (FB), Arizona State Smith, Vernice (G/T), Florida A&M Smith, Wayne (CB), Purdue Smith, Wilfred (E), DePaul Snowden, Cal (DE), Indiana Snyder, Adam (G/C), Oregon Soliday, Jake (WR), Northern Iowa So'oto, Vic (LB), Brigham Young Sortun, Rick (G), Washington Southard, Tommy (WR), Furman Sowell, Bradley (T), Mississispip Spach, Stephen (TE), Fresno State Spachman, Chris (DE), Nebraska Speegle, Cliff (C), Oklahoma Spence, Julian (B), Sam Houston State Spencer, Maurice (DB), North Carolina Central. Spence, Julian (B), Sam Houston State Spikes, Cameron (G), Texas A&M Spiller, Phil (DB), California State-Los Angeles Spinks, Jack (G), Alcorn A&M Spiller, Phil (DB), California State-Los Angeles Spinks, Jack (G), Alcorn A&M Spradlin, Danny (LB), Tennessee Springsteen, Bill (E), Lehigh Spurlock, Micheal (WR), Mississippi St. Pierre, Brian (DB), Boston College Stacy, William (DB), Mississippi State Stallings, Larry (LB), Georgia Tech Stallings, Robert (TE), Southern Mississippi	1977-79 1977-7	Taylor, Stepfan (RB), Stanford         2013-16           Teeuws, Len (T), Tulane         .1954-57           Terry, Ryan (RB), Iowa         .1995-96           Tharpe, Larry (T), Tennessee State         .1995           Thaxton, Jim (TE), Tennessee State         .1978           Thomas, Jim (G), Oklahoma         .1939-40           Thomas, Jordan (TE), Mississippi State         .2020           Thomas, Logan (QB), Virginia Tech         .2014           Thomas, Ralph (E), San Francisco         .1952           Thompson, Earl (WR), Houston         .1974-75           Thompson, Anthony (RB), Indiana         .1990-92           Thompson, Everrette (DE), Washington         .2013           Thompson, Everrette (DE), Washington         .2013           Thompson, Harry (G), UCLA         .1955           Thompson, Rewrette (DE), Washington State         .2019           Thompson, Rew (WR), Utah State         .1982-83           Thompson, Norm (DB), Utah         .1971-76           Thompson, Ray (LB), Tennessee         .2000-04           Thornton, Bill (RB), Nebraska         .1963-65, 67           Thornton, Bruce (DE), Illinois         .1982           Thurbon, Bob (B), Pittsburgh         .1944           Thurman, Dennis (FS), Southern California         .1986	Walczak, Mark (TE), Arizona         1988           Waldron, Austin (G), Gonzaga.         1927           Walker, Charles (DT/DE), Duke         1964-72           Walker, Darwin (DT), Tennessee.         2000           Walker, Darwin (RB), Virginia         1984-85           Walker, Quentin (RB), Virginia         1984-85           Walker, Reggie (LB), Kansas State.         2009-12           Walker, Reggie (LB), Kansas State.         2020-           Wallerstedt, Brett (LB), Arizona State         1993           Wallers, Fred (G), Notre Dame         1951-52, '64-55           Walls, Raymond (CB), Southern Mississippi         2006           Walz, Zack (LB), Dartmouth         1998-2001           Ward, Jonathan (RB), Central Michigan         2020-           Ware, Matt (CB/S), ULLA         2006-10           Ware, Perek (TE), Central State (Okla.)         1992-94           Warner, Kurt (QB), Northern Iowa         2005-09           Washington, Chris (LB), Iowa State         2019-           Washington, Chris (LB), Iowa State         2019-           Washington, Chris (LB), Irexas Christian         2019-           Washington, Daryl (LB), Texas Christian         2019-           Washington, Lionel (DB), Tulane         1983-86           Waters, Andre (S), Cheyney State         19
Smith, Perry (DB), Colorado State Smith, Terrance (LB), Florida State Smith, Terralle (FB), Arizona State Smith, Vernice (G/T), Florida A&M Smith, Wayne (CB), Purdue Smith, Wilfred (E), DePaul Snowden, Cal (DE), Indiana Snyder, Adam (G/C), Oregon Soliday, Jake (WR), Northern Iowa So'oto, Vic (LB), Brigham Young Sortun, Rick (G), Washington Southard, Tommy (WR), Furman Sowell, Bradley (T), Mississippi Spach, Stephen (TE), Fresno State Spachman, Chris (DE), Nebraska Speegle, Cliff (C), Oklahoma Spence, Julian (B), Sam Houston State Spencer, Maurice (DB), North Carolina Central. Sperry, Kory (TE), Colorado State Spikes, Cameron (G), Fexas A&M Spiller, Phil (DB), California State-Los Angeles Spinks, Jack (G), Alcorn A&M Spradlin, Danny (LB), Tennessee Springsteen, Bill (E), Lehigh Spurlock, Micheal (WR), Mississippi St. Pierre, Brian (QB), Boston College Stacy, William (DB), Mississippi State Stallings, Larry (LB), Georgia Tech Stallings, Chad (P), Stephen F. Austin	1977-79 . 2020 1907-08 1989-92 1982-86 1989-92 1982-86 1969-70 . 2012 . 2002 . 2013 1964-69 . 1978 2013-15 1985 1997 1998 1998 1998 1998 1998 1998 1998	Taylor, Stepfan (RB), Stanford         2013-16           Teeuws, Len (T), Tulane.         .1954-57           Terry, Ryan (RB), Iowa         .1995-96           Tharpe, Larry (T), Tennessee State         .1995           Thaxton, Jim (TE), Tennessee State         .1978           Thomas, Jim (G), Oklahoma         .1934-40           Thomas, Jordan (TE), Mississippi State         .2020           Thomas, Logan (QB), Wirginia Tech         .2014           Thomas, Ralph (E), San Francisco         .1952           Thomas, Earl (WR), Houston         .1974-75           Thompson, Anthony (RB), Indiana         .1990-92           Thompson, Everrette (DE), Washington         .2013           Thompson, Verrette (DE), Washington State         .2019           Thompson, Ken (WR), Utah State         .1982-83           Thompson, Row (WR), Utah State         .1982-76           Thompson, Ray (LB), Tennessee         .2000-04           Thompson, Ricky (WR), Baylor         .1982           Thornton, Bruce (DE), Illinois         .1983-65, '67           Thornton, Bruce (DE), Illinois         .1982           Thurbon, Bob (B), Pittsburgh         .1944           Thurman, Dennis (FS), Southern California         .1998-2001           Times, Ken (DT), Southern         .1998-2001	Walczak, Mark (TE), Arizona         1988           Waldron, Austin (G), Gonzaga.         1927           Walker, Charles (DT/DE), Duke         1964-72           Walker, Darwin (DT), Tennessee.         2000           Walker, Darwin (DT), Tennessee.         2000           Walker, Darwin (BD), Virginia         1984-89           Walker, Reggie (LB), Kansas State.         2009-12           Walker, Reggie (LB), Kansas State.         2020-           Wallers, Reggie (LB), Kansas State.         2020-           Wallers, Reggie (LB), Kansas State.         2020-           Wallers, Fred (G), Notre Dame         1951-52, '54-55           Walls, Raymond (CB), Southern Mississippi         2005           Walters, Troy (WR), Stanford         2006           Walz, Zack (LB), Dartmouth         1998-2001           Ward, Jonathan (RB), Central Michigan         2020-           Ware, Matt (CB/S), UCLA         2006-10           Ware, Derek (TE), Central State (Okla.)         1992-04           Warner, Kurt (QB), Northern Iowa         2005-09           Washington, Charles (S), Fresno State         2019-           Washington, Daryl (LB), Iowa State         1990           Washington, Daryl (LB), Texas-El Paso         1972-73           Washington, Lionel (DB), Tulane         1932-73
Smith, Perry (DB), Colorado State Smith, Terrance (LB), Florida State Smith, Terrelle (FB), Arizona State Smith, Vernice (G/T), Florida A&M Smith, Wayne (CB), Purdue Smith, Wayne (CB), Purdue Smith, Wilfred (E), DePaul Snowden, Cal (DE), Indiana Snyder, Adam (G/C), Oregon Soliday, Jake (WR), Northern Iowa So'oto, Vic (LB), Brigham Young Sortun, Rick (G), Washington Soutuhard, Tommy (WR), Furman Sowell, Bradley (T), Mississippi Spach, Stephen (TE), Fresno State Spachman, Chris (DE), Nebraska Speegle, Cliff (C), Oklahoma Spence, Julian (B), Sam Houston State Spencer, Maurice (DB), North Carolina Central. Sperry, Kory (TE), Colorado State Spikes, Cameron (G), Texas A&M Spradlin, Danny (LB), Tennessee Spinks, Jack (G), Alcorn A&M Spraddin, Danny (LB), Boston College Stacy, William (DB), Mississippi St. Pierre, Brian (QB), Moston College Stacy, William (DB), Mississippi State Stagling, Larry (LB), Georgia Tech Stallings, Larry (LB), Georgia Tech Stanley, Chad (P), Stephen F, Austin Stanton, Drew (QB), Michigan State	1977-79 . 2020 1007-08 1989-92 1982-86 1989-92 1982-86 1969-70 2012 2002 2013 1964-69 1988 1945 2008-10 1956 1956 1956 1956 1956 1957 1956 1957 1958 2006 1957 1958 2006 1958 2007 1958 2006 1959 2001 1950 1950 2001 1950 1950 2001	Taylor, Stepfan (RB), Stanford         2013-16           Teeuws, Len (T), Tulane.         .1954-57           Terry, Ryan (RB), Iowa         .1995-96           Tharpe, Larry (T), Tennessee State         .1995           Thaxton, Jim (TE), Tennessee State         .1978           Thomas, Jim (G), Oklahoma         .193-40           Thomas, Jordan (TE), Mississippi State         .2020           Thomas, Logan (QB), Virginia Tech         .2014           Thomas, Ralph (E), San Francisco         .1952           Thompson, Earl (WR), Houston         .1974-75           Thompson, Anthony (RB), Indiana         .1990-92           Thompson, Eeverrette (DE), Washington         .2013           Thompson, Everrette (DE), Washington         .2013           Thompson, Jalen (S), Washington State         .2019-           Thompson, Norm (DB), Utlah         .1971-76           Thompson, Ren (WR), Utlah State         .1982-83           Thompson, Roym (DB), Washington         .1982-83           Thompson, Ricky (WR), Baylor         .1982-10           Thompson, Ricky (WR), Baylor         .1982           Thornton, Bill (RB), Nebraska         .1963-65, '67           Thornton, Bruce (DE), Illinois         .1982           Thurbon, Bob (B), Pittsburgh         .1944	Walczak, Mark (ŤE), Arizona         1988           Waldron, Austin (G), Gonzaga.         1927           Walker, Charles (DT/DE), Duke         1964-72           Walker, Darwin (DT), Tennessee.         2000           Walker, Darwin (DT), Tennessee.         2018-19           Walker, Quentin (RB), Virginia         1984-85           Walker, Quentin (RB), Virginia         1984-85           Walker, Reggie (LB), Kansas State.         2009-12           Walker, Reggie (LB), Kansas State.         2020-           Wallerstedt, Brett (LB), Arizona State         1993           Wallers, Fred (G), Notre Dame         1951-52, '54-55           Walls, Raymond (CB), Southern Mississippi         2006           Walts, Zack (LB), Dartmouth         1998-2001           Walz, Zack (LB), Dartmouth         1998-2001           Ward, Jonathan (RB), Central Michigan         2020-           Ware, Derek (TE), Central State (Okla.)         1998-2001           Ware, Derek (TE), Central State (Okla.)         1992-94           Warner, Kurt (QB), Northern Iowa         2005-09           Washington, Charles (S), Fresno State         2019-           Washington, Dayl (LB), Texas-El Paso         192-73           Washington, Dayl (LB), Texas-El Paso         1972-73           Washington, Dayl (LB), Texas-El Paso<
Smith, Perry (DB), Colorado State Smith, Terrance (LB), Florida State Smith, Terrelle (FB), Arizona State Smith, Vernice (G/T), Florida A&M Smith, Wayne (CB), Purdue Smith, Wilfred (E), DePaul Smowden, Cal (DE), Indiana Snyder, Adam (G/C), Oregon Soliday, Jake (WR), Northern Iowa So'oto, Vic (LB), Brigham Young Sortun, Rick (G), Washington Southard, Tommy (WR), Furman Sowell, Bradley (T), Mississippi Spach, Stephen (TE), Fresno State Spachman, Chris (DE), Nebraska Speegle, Cliff (C), Oklahoma Spence, Julian (B), Sam Houston State Spencer, Maurice (DB), North Carolina Central. Sperry, Kory (TE), Colorado State Spikes, Cameron (G), Texas A&M Spradlin, Danny (LB), Tennessee Springsteen, Bill (E), Lehigh Spurlock, Micheal (WR), Mississippi St. Pierre, Brian (QB), Boston College Stacy, William (DB), Mississippi State Staggs, Jeff (LB), San Diego State Stallings, Larry (LB), Georgia Tech Stallings, Larry (LB), Georgia Tech Stallings, Robert (TE), Southern Mississippi Stanley, Chad (P), Stephen F. Austin Stanton, Drew (QB), Michigan State	1977-79 . 2020 1907-08 1908-92 1982-86 1923-25 1996-70 . 2012 . 2002 . 2013 1978-8 1946-69 1978-1978 1978-8 1945-69 1979-8 1978-8 1945-69 1979-8 1978	Taylor, Stepfan (RB), Stanford         2013-16           Teeuws, Len (T), Tulane         .1954-57           Terry, Ryan (RB), Iowa         .1995-96           Tharpe, Larry (T), Tennessee State         .1995           Tharpe, Larry (T), Tennessee State         .1995           Thomas, Jim (G), Oklahoma         .193-40           Thomas, Jordan (TE), Mississippi State         .2020           Thomas, Logan (QB), Virginia Tech         .2014           Thomas, Ralph (E), San Francisco         .1952           Thomas, Earl (WR), Houston         .1974-75           Thompson, Anthony (RB), Indiana         .1990-92           Thompson, Deionte (S), Alabama         .2019           Thompson, Everrette (DE), Washington         .2013           Thompson, Ren (WR), Utlah         .1955           Thompson, Ren (WR), Utlah State         .1982-83           Thompson, Ner (WR), Utlah State         .1982-83           Thompson, Ricky (WR), Baylor         .1982           Thornton, Bill (RB), Nebraska         .1963-65, '67           Thornton, Bill (RB), Nebraska         .1963-65, '67           Thornton, Bob (B), Pittsburgh         .1944           Thurman, Dennis (FS), Southern California         .1986           Tilly, Pat (WR), Louisiana Tech         .1976-86	Walczak, Mark (TE), Arizona         1988           Waldron, Austin (G), Gonzaga.         1927           Walker, Charles (DT/DE), Duke         1964-72           Walker, Darwin (DT), Tennessee.         2000           Walker, Darwin (RB), Virginia         1984-85           Walker, Quentin (RB), Virginia         1984-85           Walker, Reggie (LB), Kansas State.         2009-12           Walker, Reggie (LB), Kansas State.         2020-           Wallerstedt, Brett (LB), Arizona State         1993           Waller, Fred (G), Notre Dame         1951-52, '54-55           Walls, Raymond (CB), Southern Mississippi         2006           Waltz, Zack (LB), Dartmouth         1998-2001           Ward, Jonathan (RB), Central Michigan         2020-           Ware, Matt (CB/S), UCLA         2006-10           Ware, Perek (TE), Central State (Okla.)         1992-94           Warner, Kurt (QB), Northern Iowa         2005-09           Washington, Chris (LB), Fosas State         2019-           Washington, Chris (LB), Texas-El Paso         1972-73           Washington, Daryl (LB), Texas-El Paso         1972-73           Washington, Eric (DB), Texas-El Paso         1972-73           Washington, Lionel (DB), Tulane         1983-86           Waters, Andre (S), Cheyney State <t< td=""></t<>
Smith, Perry (DB), Colorado State Smith, Terrance (LB), Florida State Smith, Terrelle (FB), Arizona State Smith, Vernice (G/T), Florida A&M Smith, Wayne (CB), Purdue Smith, Wilfred (E), DePaul Snowden, Cal (DE), Indiana Snyder, Adam (G/C), Oregon Soliday, Jake (WR), Northern Iowa So'oto, Vic (LB), Brigham Young Sortun, Rick (G), Washington Southard, Tommy (WR), Furman Sowell, Bradley (T), Misssissippi Spach, Stephen (TE), Fresno State Spachman, Chris (DE), Nebraska Speegle, Cliff (C), Oklahoma Spence, Julian (B), Sam Houston State Spencer, Maurice (DB), North Carolina Central. Sperry, Kory (TE), Colorado State Spines, Jack (G), Alcorn A&M Spiller, Phil (DB), California State-Los Angeles Spinks, Jack (G), Alcorn A&M Spradlin, Danny (LB), Fennessee Springsteen, Bill (E), Lehigh Spurlock, Micheal (WR), Mississippi State, Stalings, Robert (TE), Southern Mississippi Stallings, Larry (LB), Georgia Tech Stallings, Larry (LB), Georgia Tech Stallings, Carber (F), Southern Mississippi Stanley, Chad (P), Stephen F. Austin Starkey, Jason (C), Marshall Starks, Duane (CB), Miami (Fla.)	1977-79 1907-7	Taylor, Stepfan (RB), Stanford         2013-16           Teeuws, Len (T), Tulane.         .1954-57           Terry, Ryan (RB), Iowa         .1995-96           Tharpe, Larry (T), Tennessee State         .1995           Thaxton, Jim (TE), Tennessee State         .1978           Thomas, Jim (G), Oklahoma         .1934-40           Thomas, Jordan (TE), Mississippi State         .2020           Thomas, Logan (QB), Wirginia Tech         .2014           Thomas, Ralph (E), San Francisco         .1952           Thomas, Earl (WR), Houston         .1974-75           Thompson, Anthony (RB), Indiana         .1990-92           Thompson, Eevrettee (DE), Washington         .2013           Thompson, Everrette (DE), Washington State         .2019           Thompson, Harry (G), UCLA         .1955           Thompson, Ken (WR), Utah State         .1982-83           Thompson, Ren (WR), Utah State         .1982-83           Thompson, Ray (LB), Tennessee         .2000-04           Thompson, Ricky (WR), Baylor         .1982           Thornton, Bruce (DE), Illinois         .1983-65, '67           Thornton, Bruce (DE), Illinois         .1986           Thurbon, Bob (B), Pittsburgh         .1944           Thurbon, Bob (B), Pittsburgh         .1946           Thur	Walczak, Mark (TE), Arizona         1988           Waldron, Austin (G), Gonzaga.         1927           Walker, Charles (DT/DE), Duke         1964-72           Walker, Darwin (DT), Tennessee.         2000           Walker, Darwin (DT), Tennessee.         2000           Walker, Quentin (RB), Virginia         1984-89           Walker, Quentin (RB), Virginia         1984-89           Walker, Reggie (LB), Kansas State         2020-           Walker, Reggie (LB), Kansas State         2020-           Wallerstedt, Brett (LB), Arizona State         1993           Wallers, Fred (G), Notre Dame         1951-52, '54-55           Walters, Troy (WR), Stanford         2006           Walters, Troy (WR), Stanford         2006           Walz, Zack (LB), Dartmouth         1998-2001           Ward, Jonathan (RB), Central Michigan         2020-           Ware, Matt (CB/S), UCLA         2006-10           Ware, Derek (TE), Central State (Okla.)         1992-94           Warner, Kurt (QB), Northern Iowa         2005-09           Washington, Charles (S), Fresno State         2019-           Washington, Chris (LB), Iowa State         1990           Washington, Daryl (LB), Texas-El Paso         1972-73           Washington, Daryl (LB), Texas-El Paso         1972-73
Smith, Perry (DB), Colorado State Smith, Terrance (LB), Florida State Smith, Terralle (FB), Arizona State Smith, Vernice (G/T), Florida A&M Smith, Wayne (CB), Purdue Smith, Wilfred (E), DePaul Smowden, Cal (DE), Indiana Snyder, Adam (G/C), Oregon Soliday, Jake (WR), Northern Iowa So'oto, Vic (LB), Brigham Young Sortun, Rick (G), Washington Southard, Tommy (WR), Furman Sowell, Bradley (T), Mississippi Spach, Stephen (TE), Fresno State Spachman, Chris (DE), Nebraska Speegle, Cliff (C), Oklahoma Spence, Julian (B), Sam Houston State Spencer, Maurice (DB), North Carolina Central. Sperry, Kory (TE), Colorado State Spikes, Cameron (G), Texas A&M Spiller, Phil (DB), California State-Los Angeles Spinks, Jack (G), Alcorn A&M Spradlin, Danny (LB), Tennessee Springsteen, Bill (E), Lehigh Spurlock, Micheal (WR), Mississippi St. Pierre, Brian (QB), Boston College Stacy, William (DB), Mississippi State Stadys, Jeff (LB), San Diego State Stallings, Larry (LB), Georgia Tech Stallings, Robert (TE), Southern Mississippi Stanley, Chad (P), Stephen F. Austin Stanton, Drew (QB), Michigan State Starksy, Jason (C), Marshall Starks, Duane (CB), Miami (Fla.)	1977-79 . 2020 1007-08 1989-92 1982-86 1989-92 1982-86 1993-25 1969-70 . 2012 . 2002 . 2013 . 1988 . 1945 . 1946 . 1974 . 1953 . 1985 . 2006 . 1978 . 2007 . 1988 . 2006 . 1974 . 1953 . 1985 . 2007 . 1986 . 2007 . 1987 . 1988 . 2006 . 1988 . 2006 . 1989 . 2007 . 1980 . 2007 . 1980 . 2007 . 1980 . 2007 . 1980 . 2007 . 1980 . 2007 . 1980 . 2007 .	Taylor, Stepfan (RB), Stanford         2013-16           Teeuws, Len (T), Tulane.         .1954-56           Terry, Ryan (RB), Iowa         .1995-96           Tharpe, Larry (T), Tennessee State         .1995           Tharpe, Larry (T), Tennessee State         .1978           Thomas, Jim (G), Oklahoma         .1939-40           Thomas, Jordan (TE), Mississippi State         .2020           Thomas, Logan (QB), Virginia Tech         .2014           Thomas, Ralph (E), San Francisco         .1952           Thomas, Earl (WR), Houston         .1974-75           Thompson, Anthony (RB), Indiana         .1990-92           Thompson, Everrette (DE), Washington         .2013           Thompson, Everrette (DE), Washington         .2013           Thompson, Harry (G), UCLA         .1955           Thompson, Norm (DB), Utah         .1971-76           Thompson, Norm (DB), Utah         .1971-76           Thompson, Ray (LB), Tennessee         .2000-04           Thompson, Ricky (WR), Baylor         .1982           Thornton, Bill (RB), Nebraska         .1963-65, '67           Thornton, Bruce (DE), Illinois         .1982           Thurbon, Bob (B), Pittsburgh         .1944           Thurman, Dennis (FS), Southern California         .1986           Tilley,	Walczak, Mark (ŤE), Arizona         1988           Waldron, Austin (G), Gonzaga.         1927           Walker, Charles (DT/DE), Duke         1964-72           Walker, Darwin (DT), Tennessee.         2000           Walker, Darwin (RB), Virginia         1984-85           Walker, Quentin (RB), Virginia         1984-85           Walker, Reggie (LB), Kansas State.         2009-12           Walker, Reggie (LB), Kansas State.         2020-12           Wallerstedt, Brett (LB), Arizona State         1993           Wallers, Fred (G), Notre Dame         1951-52, '54-55           Walls, Raymond (CB), Southern Mississippi         2005           Walters, Troy (WR), Stanford         2006           Walz, Zack (LB), Dartmouth         1998-2001           Ward, Jonathan (RB), Central Michigan         2020-10           Ware, Derek (TE), Central State (Okla.)         1992-94           Warner, Kurt (QB), Northern Iowa         2005-09           Washington, Charles (S), Fresno State         2019-13           Washington, Daryl (LB), Texas Christian         2010-13           Washington, Eric (DB), Texas-El Paso         1972-73           Washington, Eric (DB), Texas-El Paso         1972-73           Washington, Eric (DB), Texas-El Paso         1972-73           Washington, Eric (DB), Texas-El
Smith, Perry (DB), Colorado State Smith, Terrance (LB), Florida State Smith, Terrelle (FB), Arizona State Smith, Vernice (G/T), Florida A&M Smith, Wayne (CB), Purdue Smith, Wilfred (E), DePaul Snowden, Cal (DE), Indiana Snyder, Adam (G/C), Oregon Soliday, Jake (WR), Northern Iowa So'oto, Vic (LB), Brigham Young Sortun, Rick (G), Washington Southard, Tommy (WR), Furman Sowell, Bradley (T), Misssissippi Spach, Stephen (TE), Fresno State Spachman, Chris (DE), Nebraska Speegle, Cliff (C), Oklahoma Spence, Julian (B), Sam Houston State Spencer, Maurice (DB), North Carolina Central. Sperry, Kory (TE), Colorado State Spines, Jack (G), Alcorn A&M Spiller, Phil (DB), California State-Los Angeles Spinks, Jack (G), Alcorn A&M Spradlin, Danny (LB), Fennessee Springsteen, Bill (E), Lehigh Spurlock, Micheal (WR), Mississippi State, Stalings, Robert (TE), Southern Mississippi Stallings, Larry (LB), Georgia Tech Stallings, Larry (LB), Georgia Tech Stallings, Carber (F), Southern Mississippi Stanley, Chad (P), Stephen F. Austin Starkey, Jason (C), Marshall Starks, Duane (CB), Miami (Fla.)	1977-79 1977-79 1907-79 1907-08 1918-2	Taylor, Stepfan (RB), Stanford         2013-16           Teeuws, Len (T), Tulane.         .1954-57           Terry, Ryan (RB), Iowa         .1995-96           Tharpe, Larry (T), Tennessee State         .1995           Thaxton, Jim (TE), Tennessee State         .1978           Thomas, Jim (G), Oklahoma         .1934-40           Thomas, Jordan (TE), Mississippi State         .2020           Thomas, Logan (QB), Wirginia Tech         .2014           Thomas, Ralph (E), San Francisco         .1952           Thomas, Earl (WR), Houston         .1974-75           Thompson, Anthony (RB), Indiana         .1990-92           Thompson, Eevrettee (DE), Washington         .2013           Thompson, Everrette (DE), Washington State         .2019           Thompson, Harry (G), UCLA         .1955           Thompson, Ken (WR), Utah State         .1982-83           Thompson, Ren (WR), Utah State         .1982-83           Thompson, Ray (LB), Tennessee         .2000-04           Thompson, Ricky (WR), Baylor         .1982           Thornton, Bruce (DE), Illinois         .1983-65, '67           Thornton, Bruce (DE), Illinois         .1986           Thurbon, Bob (B), Pittsburgh         .1944           Thurbon, Bob (B), Pittsburgh         .1946           Thur	Walczak, Mark (TE), Arizona         1988           Waldron, Austin (G), Gonzaga.         1927           Walker, Charles (DT/DE), Duke         1964-72           Walker, Darwin (DT), Tennessee.         2000           Walker, Darwin (DT), Tennessee.         2000           Walker, Quentin (RB), Virginia         1984-89           Walker, Quentin (RB), Virginia         1984-89           Walker, Reggie (LB), Kansas State         2020-           Walker, Reggie (LB), Kansas State         2020-           Wallerstedt, Brett (LB), Arizona State         1993           Wallers, Fred (G), Notre Dame         1951-52, '54-55           Walters, Troy (WR), Stanford         2006           Walters, Troy (WR), Stanford         2006           Walz, Zack (LB), Dartmouth         1998-2001           Ward, Jonathan (RB), Central Michigan         2020-           Ware, Matt (CB/S), UCLA         2006-10           Ware, Derek (TE), Central State (Okla.)         1992-94           Warner, Kurt (QB), Northern Iowa         2005-09           Washington, Charles (S), Fresno State         2019-           Washington, Chris (LB), Iowa State         1990           Washington, Daryl (LB), Texas-El Paso         1972-73           Washington, Daryl (LB), Texas-El Paso         1972-73



Wells, Beanie (RB), Ohio State 2009-12	Williams, Gerald (CB), Langston	Woodson, Abe (DB), Illinois1965-6
Wells, Reggie (G/T), Clarion	Williams, Herb (DB), Southern	Woolsey, Rolly (DB), Boise State
Welter, Tom (G/T), Nebraska1987	Williams, Jake (T), Texas Christian1929-33	Word, Barry (RB), Virginia
Wendt, Ken (G), Marquette1932	Williams, James (CB), Fresno State	Wortman, Keith (G), Nebraska1976-8
West, Jeff (P), Cincinnati1975	Williams, Jamie (TE), Nebraska1983	Wragge, Tony (G), New Mexico State
West, Stan (G), Oklahoma	Williams, Karl (WR/PR), Texas A&M Kingsville2004	Wright, Charles (CB), Tulsa198
West, William (DB), Oregon	Williams, Kerwynn (RB), Utah State2014-17	Wright, Jason (RB), Northwestern2009-10
Westerman, Jamaal (LB), Rutgers 2012	Williams, Kevin (WR), Miami (Fla.)	
		Wright, Nate (DB), San Diego State1969-70
Wetzel, John (G/T), Boston College2016-18	Williams, Maxx (TE), Minnesota 2019-	Wright III, Scooby (LB), Arizona2016-1
Whalen, Bill (T), None	Williams, Rex (C), Texas Tech	Wright, Steve (T), Alabama
Wham, Tom (E), Furman	Williams, Ryan (RB), Virginia Tech2011-13	Wright, Willie (TE/H-B), Wyoming1997
Wheeler, Ernie (B), North Dakota State 1939, '42	Williams, Stephen (WR), Toledo	
Wheeler, Ted (G), West Texas State	Williams, Teddy (WR), Texas-San Antonio2013	Wukits, Al (C), Duquesne1944
		Wyche, Sam (QB), Furman
Whitaker, Bill (DB), Missouri	Williams, Tramon (CB), Louisiana Tech2017	
White, Anthony (RB), Kentucky 2002	Williams, Trevor (DB), Penn State 2019	Υ
White, Arthur (G), Alabama	Williams, Willie (T), Louisiana State	Yablonski, Ventan (B), Columbia
White, Corey (CB), Samford 2015	Williams, Xavier (DT), Northern Iowa2015-17	
White, Paul (RB), Texas-El Paso	Willingham, Larry (DB), Auburn 1971-72, '76	Yankowski, Ron (DE), Kansas State 1971-70
		Yarr, Tom (C), Notre Dame
White, Ray (LB), Syracuse	Wilson, Adrian (SS), North Carolina State2001-12	Yeisley, Don (E), None
Whiting, Teag (G), Brigham Young2002-03	Wilson, Bernard (DT), Tennessee State1994-98	Young, Bob (G), Howard Payne1972-79
Whitley, Eddie (CB), Virginia Tech2014	Wilson, Bill (E), Gonzaga	
Whitman, Laverne (B), Tulsa1951-53	Wilson, Gordon (C), Texas Mines 1942-43, '45	Young, D.J. (T), Michigan State 201
Whittaker, Jace (CB), Arizona 2020-	Wilson, Karl (DE), Louisiana State1989	Young, Lonnie (FS), Michigan State
Wicks, Bob (WR), Utah State	Wilson, Larry (S), Utah	Young, Michael (LB), Illinois
		Younger, Jordan (DB), Connecticut 2000
Widerquist, Chet (T), Washington & Jefferson1926-28	Wilson, Mike (DB), Western Illinois1969	g, (),
Wile, Matt (P), Michigan 2016	Wilson, Ramik (LB), Georgia2019	7
Willard, Ken (RB), North Carolina 1974	Winslow, Ryan (P), Pittsburgh 2019	
Williams, Aeneas (CB), Southern1991-2000	Winston, Eric (T), Miami (Fla.)	Zamort, Ronald (CB), Western Michigan 201
Williams, Bobby (DB), Central State (Okla.) 1966-67		Zandofsky, Mike (G), Washington 1989
	Withrow, Cal (C), Kentucky	Zastudil, Dave (P), Ohio2011-14
Williams, Brandon (CB), Texas A&M2016-19	Wolf, Joe (T/G), Boston College	Zelencik, Frank (T), Oglethorpe
Williams, Brandon (LB), Texas Tech2011	Wolfley, Ron (RB), West Virginia1985-91	
Williams, Chad (WR), Grambling State 2017-18	Womack, Floyd (G), Mississippi State2011	Zellner, Peppi (DE), Fort Valley State2004
Williams, Chris (DL), American International 1991	Wood, Bob (T), Alabama	Zenner, Zach (RB), South Dakota State 2019
		Zimny, Bob (T), Indiana
Williams, Clarence (RB), Michigan1999-2000	Wood, Mike (P/K), Southeast Missouri State 1978-79	Zoia, Clyde (G), Notre Dame
Williams, Clyde (T), Southern	Woodeshick, Tom (RB), West Virginia1972	
Williams, Dan (DT), Tennessee	Woodley, LaMarr (LB), Michigan 2015	Zook, John (DE), Kansas
Williams, Dave (WR), Washington	Woodruff, Jim (E), Pittsburgh1926	Zontini, Lou (B), Notre Dame
Williams, Eric (LB), Southern California 1977-82		Zordich, Michael (S), Penn State1989-93
malans, ene (ES), southern eatherna 1111111377 of	110005/ 20101 (25)/ 2010 111111111111111111111111111111111	(-),
AL	L-TIME NUMERICAL ROST	ER
-	I <b>—</b>	Magel Pay (P) UCLA 105
1	5	Nagel, Ray (B), UCLA
Driscoll, John "Paddy" (B), Northwestern 1920-25	Barr, Mike (P), Rutgers	Nagel, Ross (T), St. Louis
McCrane, Matt (K), Kansas State	Davis, Greg (K), Citadel	Sachs, Len (E), Loyola (Ill.) (also wore #22) 1920-23, '2
		Strader, Norman "Red" (B), St. Mary's (Calif.)
Murray, Kyler (QB), Oklahoma2019-	Gillies, Fred (T), Cornell (also wore #10, 11) 1920-28	Towns, Robert (DB), Georgia
Oglesby, Cedric (K), South Carolina State2001	Gonzalez, Zane (K), Arizona State 2018-20	Tomis, Robert (BB), deorgia 111111111111111111111111111111111111
Rackers, Neil (K), Illinois	Graham, Ben (P), Deakin (Australia) 2008-11	8 (Retired)
Stein, Bill (C), Fordham. 1927-28	Hogeboom, Gary (QB), Central Michigan	Lawrence, Jim (B), Texas Christian (also wore #11, 30) . 1936-3
	Hogeboom, Gary (QB), Central Michigan	
Stein, Bill (C), Fordham	Hogeboom, Gary (QB), Central Michigan       1989         Hurlburt, John (G), Chicago       1924-25         Koehler, Bob (G), Northwestern (also wore #14, 18, 19)       1921-26	Lawrence, Jim (B), Texas Christian (also wore #11, 30) . 1936-39 McHan, Lamar (QB), Arkansas
Stein, Bill (C), Fordham.       1927-28         2       Bartel, Richard (QB), Tarleton State       2010-11	Hogeboom, Gary (QB), Central Michigan   1989   Hurlburt, John (G), Chicago   1924-25   Koehler, Bob (G), Northwestern (also wore #14, 18, 19)   1921-26   LaRosa, Paul (E), None   1920-21	Lawrence, Jim (B), Texas Christian (also wore #11, 30). 1936-3         McHan, Lamar (QB), Arkansas
Stein, Bill (C), Fordham.       1927-28         2       Bartel, Richard (OB), Tarleton State       2010-11         Butter, Drew (P), Georgia.       2014-16	Hogeboom, Gary (QB), Central Michigan       1989         Hurlburt, John (G), Chicago       1924-25         Koehler, Bob (G), Northwestern (also wore #14, 18, 19)       1921-26	Lawrence, Jim (B), Texas Christian (also wore #11, 30)       . 1936-3'         McHan, Lamar (QB), Arkansas       . 1954-5         McMahon, Byron (G), Cornell       . 192         Tripucka, Frank (QB), Notre Dame       . 1950-5
Stein, Bill (C), Fordham.     1927-28       2     Bartel, Richard (QB), Tarleton State     2010-11       Buttler, Drew (P), Georgia.     2014-16       Dunn, Joe (B), Marquette     1925-26	Hogeboom, Gary (QB), Central Michigan   1989   Hurlburt, John (G), Chicago   1924-25   Koehler, Bob (G), Northwestern (also wore #14, 18, 19)   1921-26   LaRosa, Paul (E), None   1920-21	Lawrence, Jim (B), Texas Christian (also wore #11, 30) . 1936-3 McHan, Lamar (QB), Arkansas 1954-5 McMahon, Byron (G), Cornell
Stein, Bill (C), Fordham.     1927-28       2     Bartel, Richard (QB), Tarleton State     2010-11       Butler, Drew (P), Georgia.     2014-16       Dunn, Joe (B), Marquette     1925-26       Furrer, Will (QB), Virginia Tech     1.993	Hogeboom, Gary (QB), Central Michigan   1989   Hurlburt, John (G), Chicago   1924-25   Koehler, Bob (G), Northwestern (also wore #14, 18, 19)   1921-26   LaRosa, Paul (E), None   1920-21   May, Chad (QB), Kansas State   1996   Mitchell, Tywan (WR/TE), Minn. StMankato (also wore #83)   1999-01	Lawrence, Jim (B), Texas Christian (also wore #11, 30) . 1936-3 McHan, Lamar (QB), Arkansas
Stein, Bill (C), Fordham.     1927-28       2     Bartel, Richard (QB), Tarleton State     2010-11       Butler, Drew (P), Georgia.     2014-16       Dunn, Joe (B), Marquette     1925-26       Furrer, Will (QB), Virginia Tech     1.993	Hogeboom, Gary (QB), Central Michigan   1.989   Hurlburt, John (G), Chicago   1924-25   Koehler, Bob (G), Northwestern (also wore #14, 18, 19)   1921-26   LaRosa, Paul (E), None   1920-21   May, Chad (QB), Kansas State   1.996   Mitchell, Tywan (WR/TE), Minn. StMankato (also wore #83)   1.999-01   Risvold, Ray (B), St. Edwards (Tex.)   1927-28	Lawrence, Jim (B), Texas Christian (also wore #11, 30) . 1936-3 McHan, Lamar (QB), Arkansas 1954-5 McMahon, Byron (G), Cornell
Stein, Bill (C), Fordham.     1927-28       2     Bartel, Richard (QB), Tarleton State     2010-11       Butler, Drew (P), Georgia.     2014-16       Dunn, Joe (B), Marquette     1925-26       Furrer, Will (QB), Virginia Tech     1.993       Jones, Ben (B), Grove City     1927-28	Hogeboom, Gary (QB), Central Michigan   1989   Hurlburt, John (G), Chicago   1924-25   Koehler, Bob (G), Northwestern (also wore #14, 18, 19)   1921-26   LaRosa, Paul (E), None   1920-21   May, Chad (QB), Kansas State   1996   Mitchell, Tywan (WR/TE), Minn. StMankato (also wore #83)   1999-01	Lawrence, Jim (B), Texas Christian (also wore #11, 30) . 1936-3 McHan, Lamar (QB), Arkansas
Stein, Bill (C), Fordham.     1927-28       2     Bartel, Richard (0B), Tarleton State     2010-11       Butler, Drew (P), Georgia.     2014-16       Dunn, Joe (B), Marquette     1925-26       Furrer, Will (0B), Virginia Tech     193       Jones, Ben (B), Grove City.     1927-28       Lee, Andy (P), Pittsburgh (also wore #4).     2017-	Hogeboom, Gary (QB), Central Michigan   1989   Hurlburt, John (G), Chicago   1924-25   Koehler, Bob (G), Northwestern (also wore #14, 18, 19)   1921-26   LaRosa, Paul (E), None   1920-21   May, Chad (QB), Kansas State   1996   Mitchell, Tywan (WR/TE), Minn. StMankato (also wore #83)   1999-01   Risvold, Ray (B), St. Edwards (Tex.)   1927-28   Stanton, Drew (QB), Michigan State   2013-17	Lawrence, Jim (B), Texas Christian (also wore #11, 30) . 1936-3 McHan, Lamar (QB), Arkansas
Stein, Bill (C), Fordham.     1927-28       2     Bartel, Richard (QB), Tarleton State     2010-11       Butler, Drew (P), Georgia     2014-16       Dunn, Joe (B), Marquette     1925-26       Furrer, Will (QB), Virginia Tech     1.993       Jones, Ben (B), Grove City     1927-28       Lee, Andy (P), Pittsburgh (also wore #4)     2017-7       Mohardt, John (B), Notre Dame (also wore #15)     1922-23	Hogeboom, Gary (QB), Central Michigan   1.989   Hurlburt, John (G), Chicago   1924-25   Koehler, Bob (G), Northwestern (also wore #14, 18, 19)   1921-26   LaRosa, Paul (E), None   1920-21   May, Chad (QB), Kansas State   1.996   Mitchell, Tywan (WR/TE), Minn. StMankato (also wore #83)   1.999-01   Risvold, Ray (B), St. Edwards (Tex.)   1927-28   Stanton, Drew (QB), Michigan State   2013-17	Lawrence, Jim (B), Texas Christian (also wore #11, 30) . 1936-3 McHan, Lamar (QB), Arkansas
Stein, Bill (C), Fordham.     1927-28       2     Bartel, Richard (QB), Tarleton State     2010-11       Butler, Drew (P), Georgia     2014-16       Dunn, Joe (B), Marquette     1925-26       Furrer, Will (QB), Virginia Tech     1.993       Jones, Ben (B), Grove City.     1927-28       Lee, Andy (P), Pittsburgh (also wore #4)     2017-00       Mohardt, John (B), Notre Dame (also wore #15)     1922-23       Nugent, Mike (K), Ohio State     2009, '20	Hogeboom, Gary (QB), Central Michigan   1989   Hurlburt, John (G), Chicago   1924-25   Koehler, Bob (G), Northwestern (also wore #14, 18, 19)   1921-26   LaRosa, Paul (E), None   1920-21   May, Chad (QB), Kansas State   1996   Mitchell, Tywan (WR/TE), Minn. StMankato (also wore #83)   1999-01   Risvold, Ray (B), St. Edwards (Tex.)   1927-28   Stanton, Drew (QB), Michigan State   2013-17   6   Bryan, Jon (B), Chicago   1922	Lawrence, Jim (B), Texas Christian (also wore #11, 30). 1936-3         McHan, Lamar (QB), Arkansas.       1954-5         McMahon, Byron (G), Cornell       192         Tripucka, Frank (QB), Notre Dame       1950-5         Wilson, Larry (S), Utah (honored with number retirement)       1960-7         Zoia, Clyde (G), Notre Dame (also wore #2)       1920-2         9         Barkley, Matt (QB) Southern California       2015, '1
Stein, Bill (C), Fordham.     1927-28       2     Bartel, Richard (0B), Tarleton State     2010-11       Buttler, Drew (P), Georgia     2014-16       Dunn, Joe (B), Marquette     1925-26       Furrer, Will (1B), Virginia Tech     193       Jones, Ben (B), Grove City     1927-28       Lee, Andy (P), Pittsburgh (also wore #4)     2017-Mohardt, John (B), Notre Dame (also wore #15)     1922-23       Nugent, Mike (K), Ohio State     2009, '20       Peterson, Todd (K), Georgia     1994	Hogeboom, Gary (QB), Central Michigan   1.989   Hurlburt, John (G), Chicago   1924-25   Koehler, Bob (G), Northwestern (also wore #14, 18, 19)   1921-26   LaRosa, Paul (E), None   1920-21   May, Chad (QB), Kansas State   1.996   Mitchell, Tywan (WR/TE), Minn. StMankato (also wore #83)   1.999-01   Risvold, Ray (B), St. Edwards (Tex.)   1927-28   Stanton, Drew (QB), Michigan State   2013-17	Lawrence, Jim (B), Texas Christian (also wore #11, 30) . 1936-3 McHan, Lamar (QB), Arkansas. 1954-5 McHan, Lamar (QB), Arkansas. 1954-5 McHan, Byron (G), Cornell . 192 . 1950-5 Wilson, Larry (S), Utah (honored with number retirement) . 1960-7: Zoia, Clyde (G), Notre Dame (also wore #2) . 1920-2 . 19
Stein, Bill (C), Fordham.     1927-28       2     Bartel, Richard (QB), Tarleton State     2010-11       Butler, Drew (P), Georgia     2014-16       Dunn, Joe (B), Marquette     1925-26       Furrer, Will (QB), Virginia Tech     1.993       Jones, Ben (B), Grove City     1927-28       Lee, Andy (P), Pittsburgh (also wore #4)     2017-Mohardt, John (B), Notre Dame (also wore #15)     1922-23       Nugent, Mike (K), Ohio State     2009, '20       Peterson, Todd (K), Georgia     1.994       St. Pierre, Brian (QB), Boston College     2008-09	Hogeboom, Gary (QB), Central Michigan   1989   Hurlburt, John (G), Chicago   1924-25   Koehler, Bob (G), Northwestern (also wore #14, 18, 19)   1921-26   LaRosa, Paul (E), None   1920-21   May, Chad (QB), Kansas State   1996   Mitchell, Tywan (WR/TE), Minn. StMankato (also wore #83)   1999-01   Risvold, Ray (B), St. Edwards (Tex.)   1927-28   Stanton, Drew (QB), Michigan State   2013-17   6   Bryan, Jon (B), Chicago   1922	Lawrence, Jim (B), Texas Christian (also wore #11, 30). 1936-3         McHan, Lamar (QB), Arkansas.       1954-5         McMahon, Byron (G), Cornell       192         Tripucka, Frank (QB), Notre Dame       1950-5         Wilson, Larry (S), Utah (honored with number retirement)       1960-7         Zoia, Clyde (G), Notre Dame (also wore #2)       1920-2         9         Barkley, Matt (QB) Southern California       2015, '1         Boyd, Shane (RB) Kentucky       200         Bradford, Sam (QB), Oklahoma       201
Stein, Bill (C), Fordham.     1927-28       2     Bartel, Richard (QB), Tarleton State     2010-11       Butler, Drew (P), Georgia     2014-16       Dunn, Joe (B), Marquette     1925-26       Furrer, Will (QB), Virginia Tech     1933       Jones, Ben (B), Grove City     1927-28       Lee, Andy (P), Pittsburgh (also wore #4)     2017-       Mohardt, John (B), Notre Dame (also wore #15)     1922-23       Nugent, Mike (K), Ohio State     2009, '20       Peterson, Todd (K), Georgia     1994       St. Pierre, Brian (QB), Boston College     2008-09       Trippi, Charley (B), Georgia (also wore #62)     1947-55	Hogeboom, Gary (QB), Central Michigan   1989   Hurlburt, John (G), Chicago   1924-25   Koehler, Bob (G), Northwestern (also wore #14, 18, 19)   1921-26   LaRosa, Paul (E), None   1920-21   May, Chad (QB), Kansas State   1996   Mitchell, Tywan (WR/TE), Minn. StMankato (also wore #83)   1999-01   Risvold, Ray (B), St. Edwards (Tex.)   1927-28   Stanton, Drew (QB), Michigan State   2013-17	Lawrence, Jim (B), Texas Christian (also wore #11, 30). 1936-3         McHan, Lamar (QB), Arkansas.       1954-5         McMahon, Byron (G), Cornell       .192         Tripucka, Frank (QB), Notre Dame       1950-5         Wilson, Larry (S), Utah (honored with number retirement)       .1960-7         Zoia, Clyde (G), Notre Dame (also wore #2)       1920-2         9       Barkley, Matt (QB) Southern California       2015, '1         Boyd, Shane (RB) Kentucky       .200         Bradford, Sam (QB), Oklahoma       .201         Bucklin, Tom (B), Idaho       .192
Stein, Bill (C), Fordham.     1927-28       2     Bartel, Richard (QB), Tarleton State     2010-11       Butler, Drew (P), Georgia     2014-16       Dunn, Joe (B), Marquette     1925-26       Furrer, Will (QB), Virginia Tech     1.993       Jones, Ben (B), Grove City     1927-28       Lee, Andy (P), Pittsburgh (also wore #4)     2017-Mohardt, John (B), Notre Dame (also wore #15)     1922-23       Nugent, Mike (K), Ohio State     2009, '20       Peterson, Todd (K), Georgia     1.994       St. Pierre, Brian (QB), Boston College     2008-09	Hogeboom, Gary (QB), Central Michigan   1989   Hurlburt, John (G), Chicago   1924-25   Koehler, Bob (G), Northwestern (also wore #14, 18, 19)   1921-26   LaRosa, Paul (E), None   1920-21   May, Chad (QB), Kansas State   1996   Mitchell, Tywan (WR/TE), Minn. StMankato (also wore #83)   1999-01   Risvold, Ray (B), St. Edwards (Tex.)   1927-28   Stanton, Drew (QB), Michigan State   2013-17   6	Lawrence, Jim (B), Texas Christian (also wore #11, 30). 1936-3         McHan, Lamar (QB), Arkansas.       1954-5         McMahon, Byron (G), Cornell       192         Tripucka, Frank (QB), Notre Dame       1950-5         Wilson, Larry (S), Utah (honored with number retirement)       1960-7         Zoia, Clyde (G), Notre Dame (also wore #2)       1920-2         9         Barkley, Matt (QB) Southern California       2015, '1         Boyd, Shane (RB) Kentucky       200         Bradford, Sam (QB), Oklahoma       201
Stein, Bill (C), Fordham.       1927-28         2       Bartel, Richard (QB), Tarleton State       2010-11         Butler, Drew (P), Georgia       2014-16         Dunn, Joe (B), Marquette       1925-26         Furrer, Will (QB), Virginia Tech       1993         Jones, Ben (B), Grove City       1927-28         Lee, Andy (P), Pittsburgh (also wore #4)       2017-         Mohardt, John (B), Notre Dame (also wore #15)       1922-23         Nugent, Mike (K), Ohio State       2009, '20         Peterson, Todd (K), Georgia       1994         St. Pierre, Brian (QB), Boston College       2008-09         Trippi, Charley (B), Georgia (also wore #62)       1947-55         Zoia, Clyde (G), Notre Dame (also wore #8)       1920-23	Hogeboom, Gary (QB), Central Michigan   1989   Hurlburt, John (G), Chicago   1924-25   Koehler, Bob (G), Northwestern (also wore #14, 18, 19)   1921-26   LaRosa, Paul (E), None   1920-21   May, Chad (QB), Kansas State   1996   Mitchell, Tywan (WR/TE), Minn. StMankato (also wore #83)   1999-01   Risvold, Ray (B), St. Edwards (Tex.)   1927-28   Stanton, Drew (QB), Michigan State   2013-17   6	Lawrence, Jim (B), Texas Christian (also wore #11, 30). 1936-3         McHan, Lamar (QB), Arkansas.       1954-5         McMahon, Byron (G), Cornell       192         Tripucka, Frank (QB), Notre Dame       1950-5         Wilson, Larry (S), Utah (honored with number retirement)       1960-7         Zoia, Clyde (G), Notre Dame (also wore #2)       1920-2         9       Barkley, Matt (QB) Southern California       2015, 'I'         Boyd, Shane (RB) Kentucky       200         Bradford, Sam (QB), Oklahoma       201         Bucklin, Tom (B), Idaho       192         Cowhig, Jerry (B), Notre Dame       195
Stein, Bill (C), Fordham.     1927-28       2     Bartel, Richard (QB), Tarleton State     2010-11       Butler, Drew (P), Georgia     2014-16       Dunn, Joe (B), Marquette     1925-26       Furrer, Will (QB), Virginia Tech     1933       Jones, Ben (B), Grove City     1927-28       Lee, Andy (P), Pittsburgh (also wore #4)     2017-       Mohardt, John (B), Notre Dame (also wore #15)     1922-23       Nugent, Mike (K), Ohio State     2009, '20       Peterson, Todd (K), Georgia     1994       St. Pierre, Brian (QB), Boston College     2008-09       Trippi, Charley (B), Georgia (also wore #62)     1947-55	Hogeboom, Gary (QB), Central Michigan   1.989   Hurlburt, John (G), Chicago   1924-25   Koehler, Bob (G), Northwestern (also wore #14, 18, 19)   1921-26   LaRosa, Paul (E), None   1920-21   May, Chad (QB), Kansas State   1.996   Mitchell, Tywan (WR/TE), Minn, StMankato (also wore #83)   1999-01   Risvold, Ray (B), St. Edwards (Tex.)   1927-28   Stanton, Drew (QB), Michigan State   2013-17	Lawrence, Jim (B), Texas Christian (also wore #11, 30) . 1936-3 McHan, Lamar (QB), Arkansas. 1954-5 McHan, Lamar (QB), Arkansas. 1954-5 Mripucka, Frank (QB), Notre Dame 1950-5 Wilson, Larry (S), Utah (honored with number retirement) . 1960-7: Zoia, Clyde (G), Notre Dame (also wore #2) . 1920-2: Sarkley, Matt (QB) Southern California 2015, '1 Boyd, Shane (RB) Kentucky . 200 Bradford, Sam (QB), Oklahoma . 201: Bucklin, Tom (B), Idaho . 192 Cowhig, Jerry (B), Notre Dame . 1955 Egan, Dick (E), Wilmington (also wore #7) . 1920-2:
Stein, Bill (C), Fordham.     1927-28       2     Bartel, Richard (QB), Tarleton State     2010-11       Butler, Drew (P), Georgia     2014-16       Dunn, Joe (B), Marquette     1925-26       Furrer, Will (QB), Virginia Tech     1933       Jones, Ben (B), Grove City     1927-28       Lee, Andy (P), Pittsburgh (also wore #4)     2017-       Mohardt, John (B), Notre Dame (also wore #15)     1922-23       Nugent, Mike (K), Ohio State     2009, '20       Peterson, Todd (K), Georgia     1994       St. Pierre, Brian (QB), Boston College     2008-09       Trippi, Charley (B), Georgia (also wore #62)     1947-55       Zoia, Clyde (G), Notre Dame (also wore #8)     1920-23	Hogeboom, Gary (QB), Central Michigan   1989	Lawrence, Jim (B), Texas Christian (also wore #11, 30) . 1936-3' McHan, Lamar (DB), Arkansas . 1954-5' McHan, Lamar (DB), Arkansas . 1954-5' McHan, Byron (G), Cornell . 1922 Tripucka, Frank (DB), Notre Dame . 1950-5' Wilson, Larry (S), Utah (honored with number retirement) . 2015, 'I John (Joh
Stein, Bill. (C), Fordham.       1927-28         2       Bartel, Richard (0B), Tarleton State       2010-11         Buttler, Drew (P), Georgia       2014-16         Dunn, Joe (B), Marquette       1925-26         Furrer, Will (1B), Virginia Tech       193         Jones, Ben (B), Grove City.       1927-28         Lee, Andy (P), Pittsburgh (also wore #4)       2017-Mohardt, John (B), Notre Dame (also wore #15)       1922-23         Nugent, Mike (K), Ohio State       2009, '20         Peterson, Todd (K), Georgia       1994         St. Pierre, Brian (1B), Boston College       2008-09         Tippi, Charley (B), Georgia (also wore #62)       1947-55         Zoia, Clyde (G), Notre Dame (also wore #8)       1920-23         3       Anderson, Derek (QB), Oregon State       2010	Hogeboom, Gary (QB), Central Michigan   1989   Hurlburt, John (G), Chicago   1924-25   LaRosa, Paul (E), None   1920-21   May, Chad (QB), Kansas State   1990-01   Risvold, Ray (B), St. Edwards (Tex.)   1927-28   Stanton, Drew (QB), Michigan State   2013-17   6	Lawrence, Jim (B), Texas Christian (also wore #11, 30) . 1936-3 McHan, Lamar (QB), Arkansas. 1954-5 McHan, Lamar (QB), Arkansas. 1954-5 McHan, Lamar (QB), Cornell . 1922 Tripucka, Frank (QB), Notre Dame . 1950-5 Wilson, Larry (S), Utah (honored with number retirement) . 1960-7 Zoia, Clyde (G), Notre Dame (also wore #2) . 1920-2 9 Barkley, Matt (QB) Southern California . 2015, '1 Boyd, Shane (RB) Kentucky . 200 Bradford, Sam (QB), Oklahoma . 2011 Bucklin, Tom (B), Idaho . 192 Cowhig, Jerry (B), Notre Dame . 195 Egan, Dick (E), Wilmington (also wore #7) . 1920-2 Foster, Ralph (T), Oklahoma A&M (also wore #60, 64, 77) . 1945-4
Stein, Bill (C), Fordham.       1927-28         2       Bartel, Richard (QB), Tarleton State       2010-11         Butler, Drew (P), Georgia       2014-16         Dunn, Joe (B), Marquette       1925-26         Furrer, Will (QB), Virginia Tech       1.993         Jones, Ben (B), Grove City       1927-28         Lee, Andy (P), Pittsburgh (also wore #4)       2017-Mohardt, John (B), Notre Dame (also wore #15)       1922-23         Nugent, Mike (K), Ohio State       2009, '20         Peterson, Todd (K), Georgia       1.1994         St. Pierre, Brian (QB), Boston College       2008-09         Trippi, Charley (B), Georgia (also wore #62)       1947-55         Zoia, Clyde (G), Notre Dame (also wore #8)       1920-23         3       Anderson, Derek (QB), Oregon State       2010         Anderson, Drew (QB), Murray State       2019	Hogeboom, Gary (QB), Central Michigan   1.989   Hurlburt, John (G), Chicago   1924-25   Koehler, Bob (G), Northwestern (also wore #14, 18, 19)   1921-26   LaRosa, Paul (E), None   1920-21   May, Chad (QB), Kansas State   1.996   Mitchell, Tywan (WR/TE), Minn, StMankato (also wore #83)   1999-01   Risvold, Ray (B), St. Edwards (Tex.)   1927-28   Stanton, Drew (QB), Michigan State   2013-17	Lawrence, Jim (B), Texas Christian (also wore #11, 30) . 1936-3 McHan, Lamar (QB), Arkansas. 1954-5 McHan, Lamar (QB), Arkansas. 1954-5 McMahon, Byron (G), Cornell . 192 . 1950-5 Wilson, Larry (S), Utah (honored with number retirement) . 1960-7: Zoia, Clyde (G), Notre Dame (also wore #2) . 1920-2 .
Stein, Bill (C), Fordham.     1927-28       2     Bartel, Richard (QB), Tarleton State     2010-11       Butler, Drew (P), Georgia     2014-16       Dunn, Joe (B), Marquette     1925-26       Furrer, Will (QB), Virginia Tech     1933       Jones, Ben (B), Grove City     1927-28       Lee, Andy (P), Pittsburgh (also wore #4)     2017-       Mohardt, John (B), Notre Dame (also wore #15)     1922-23       Nugent, Mike (K), Ohio State     2009, '20       Peterson, Todd (K), Georgia     1994       St. Pierre, Brian (QB), Boston College     2008-09       Trippi, Charley (B), Georgia (also wore #62)     1947-55       Zoia, Clyde (G), Notre Dame (also wore #8)     1920-23       3     Anderson, Derek (QB), Oregon State     2019       Anderson, Drew (QB), Murray State     2019       Butler, Kevin (K), Georgia     1996-97	Hogeboom, Gary (QB), Central Michigan   1989   Hurlburt, John (G), Chicago   1924-25   LaRosa, Paul (E), None   1920-21   May, Chad (QB), Kansas State   1990-01   Risvold, Ray (B), St. Edwards (Tex.)   1927-28   Stanton, Drew (QB), Michigan State   2013-17   6	Lawrence, Jim (B), Texas Christian (also wore #11, 30) . 1936-3 McHan, Lamar (QB), Arkansas. 1954-5 McMahon, Byron (G), Cornell . 192.  McMahon, Byron (G), Cornell . 192.  Milson, Larry (S), Utah (honored with number retirement) . 1960-7:  Zoia, Clyde (G), Notre Dame (also wore #2) . 1920-2:  Barkley, Matt (QB) Southern California . 2015, '1 Boyd, Shane (RB) Kentucky
Stein, Bill. (C), Fordham.     1927-28       2     Bartel, Richard (0B), Tarleton State     2010-11       Buttler, Drew (P), Georgia     2014-16       Dunn, Joe (B), Marquette     1925-26       Furrer, Will (0B), Virginia Tech     193       Jones, Ben (B), Grove City     1927-28       Lee, Andy (P), Pittsburgh (also wore #4)     2017-Mohardt, John (B), Notre Dame (also wore #15)     1922-23       Nugent, Mike (K), Ohio State     2009, '20       Peterson, Todd (K), Georgia     1994       St. Pierre, Brian (0B), Boston College     2008-09       Tirppi, Charley (B), Georgia (also wore #62)     1947-55       Zoia, Clyde (G), Notre Dame (also wore #8)     1920-23       3     Anderson, Derek (QB), Oregon State     2010       Anderson, Drew (QB), Murray State     2019       Butter, Kevin (K), Georgia     1996-97       Butts, Ed (B), Chico State (also wore #17)     1929	Hogeboom, Gary (QB), Central Michigan   1.989   Hurlburt, John (G), Chicago   1924-25   Koehler, Bob (G), Northwestern (also wore #14, 18, 19)   1921-26   LaRosa, Paul (E), None   1920-21   May, Chad (QB), Kansas State   1990-01   Risvold, Ray (B), St. Edwards (Tex.)   1927-28   Stanton, Drew (QB), Michigan State   2013-17	Lawrence, Jim (B), Texas Christian (also wore #11, 30). 1936-3' McHan, Lamar (QB), Arkansas. 1954-5' McHan, Lamar (QB), Arkansas. 1954-5' McHan, Lamar (QB), Cornell 1950-5' Wilson, Larry (S), Utah (honored with number retirement). 1960-7' Zoia, Clyde (G), Notre Dame (also wore #2) 1920-2' 20' Albert (QB), Notre Dame (also wore #2) 1920-2' 20' Albert (QB), Southern California 2015, '1' Boyd, Shane (RB) Kentucky 200 Bradford, Sam (QB), Oklahoma 2011 Bucklin, Tom (B), Idaho 1912 Cowhig, Jerry (B), Notre Dame 1952 Cowhig, Jerry (B), Notre Dame 1952 Coster, Ralph (T), Oklahoma A&M (also wore #60, 64, 77) . 1945-4' Johnson, Dirk (P), Northern Colorado 200 Keenan, Sean (QB), Williams (Mass.) 200 McMahon, Jim (QB), Brigham Young 199
Stein, Bill (C), Fordham.       1927-28         2       Bartel, Richard (QB), Tarleton State       2010-11         Butler, Drew (P), Georgia       2014-16         Dunn, Joe (B), Marquette       1925-26         Furrer, Will (QB), Virginia Tech       1.993         Jones, Ben (B), Grove City       1927-28         Lee, Andy (P), Pittsburgh (also wore #4)       2017-Mohardt, John (B), Notre Dame (also wore #15)       1922-23         Nugent, Mike (K), Ohio State       2009, '20         Peterson, Todd (K), Georgia       1.1994         St. Pierre, Brian (QB), Boston College       2008-09         Trippi, Charley (B), Georgia (also wore #62)       1947-55         Zoia, Clyde (G), Notre Dame (also wore #8)       1920-23         3       Anderson, Derek (QB), Oregon State       2010         Anderson, Drew (QB), Murray State       2019         Butler, Kevin (K), Georgia       1996-97         Butts, Ed (B), Chico State (also wore #17)       1.929         Erickson, Hall (B), Washington & Jefferson       1925-28	Hogeboom, Gary (QB), Central Michigan   1989   Hurlburt, John (G), Chicago   1924-25   Koehler, Bob (G), Northwestern (also wore #14, 18, 19)   1921-26   LaRosa, Paul (E), None   1920-21   May, Chad (QB), Kansas State   1990-01   Risvold, Ray (B), St. Edwards (Tex.)   1927-28   Stanton, Drew (QB), Michigan State   2013-17   6	Lawrence, Jim (B), Texas Christian (also wore #11, 30) . 1936-3 McHan, Lamar (QB), Arkansas. 1954-5 McMahon, Byron (G), Cornell . 192.  McMahon, Byron (G), Cornell . 192.  Milson, Larry (S), Utah (honored with number retirement) . 1960-7:  Zoia, Clyde (G), Notre Dame (also wore #2) . 1920-2:  Barkley, Matt (QB) Southern California . 2015, '1 Boyd, Shane (RB) Kentucky
Stein, Bill. (C), Fordham.     1927-28       2     Bartel, Richard (0B), Tarleton State     2010-11       Buttler, Drew (P), Georgia     2014-16       Dunn, Joe (B), Marquette     1925-26       Furrer, Will (0B), Virginia Tech     193       Jones, Ben (B), Grove City     1927-28       Lee, Andy (P), Pittsburgh (also wore #4)     2017-Mohardt, John (B), Notre Dame (also wore #15)     1922-23       Nugent, Mike (K), Ohio State     2009, '20       Peterson, Todd (K), Georgia     1994       St. Pierre, Brian (0B), Boston College     2008-09       Tirppi, Charley (B), Georgia (also wore #62)     1947-55       Zoia, Clyde (G), Notre Dame (also wore #8)     1920-23       3     Anderson, Derek (QB), Oregon State     2010       Anderson, Drew (QB), Murray State     2019       Butter, Kevin (K), Georgia     1996-97       Butts, Ed (B), Chico State (also wore #17)     1929	Hogeboom, Gary (QB), Central Michigan   1.989   Hurlburt, John (G), Chicago   1924-25   Koehler, Bob (G), Northwestern (also wore #14, 18, 19)   1921-26   LaRosa, Paul (E), None   1920-21   May, Chad (QB), Kansas State   1.996   Mitchell, Tywan (WR/TE), Minn, StMankato (also wore #83)   1999-01   Risvold, Ray (B), St. Edwards (Tex.)   1927-28   Stanton, Drew (QB), Michigan State   2013-17	Lawrence, Jim (B), Texas Christian (also wore #11, 30) . 1936-3 McHan, Lamar (QB), Arkansas. 1954-5 McHan, Lamar (QB), Arkansas. 1954-5 McHan, Lamar (QB), Arkansas. 1954-5 Wilson, Byron (G), Cornell . 192  Milson, Larry (S), Utah (honored with number retirement) . 1960-7: Zoia, Clyde (G), Notre Dame (also wore #2) . 1920-2  Barkley, Matt (QB), Southern California . 2015, '1 Boyd, Shane (RB) Kentucky
Stein, Bill (C), Fordham.       1927-28         2       Bartel, Richard (QB), Tarleton State       2010-11         Butler, Drew (P), Georgia       2014-16         Dunn, Joe (B), Marquette       1925-26         Furrer, Will (QB), Virginia Tech       1.993         Jones, Ben (B), Grove City       1927-28         Lee, Andy (P), Pittsburgh (also wore #4)       2017-Mohardt, John (B), Notre Dame (also wore #15)       1922-23         Nugent, Mike (K), Ohio State       2009, '20         Peterson, Todd (K), Georgia       1.1994         St. Pierre, Brian (QB), Boston College       2008-09         Trippi, Charley (B), Georgia (also wore #62)       1947-55         Zoia, Clyde (G), Notre Dame (also wore #8)       1920-23         3       Anderson, Derek (QB), Oregon State       2010         Anderson, Drew (QB), Murray State       2019         Butler, Kevin (K), Georgia       1996-97         Butts, Ed (B), Chico State (also wore #17)       1.929         Erickson, Hall (B), Washington & Jefferson       1925-28	Hogeboom, Gary (QB), Central Michigan   1.989   Hurlburt, John (G), Chicago   1924-25   Koehler, Bob (G), Northwestern (also wore #14, 18, 19)   1921-26   LaRosa, Paul (E), None   1920-21   May, Chad (QB), Kansas State   1.996   Mitchell, Tywan (WR/TE), Minn. StMankato (also wore #83)   1.999-01   Risvold, Ray (B), St. Edwards (Tex.)   1927-28   Stanton, Drew (QB), Michigan State   2013-17	Lawrence, Jim (B), Texas Christian (also wore #11, 30) . 1936-3 McHan, Lamar (QB), Arkansas. 1954-5 McHan, Lamar (QB), Arkansas. 1954-5 MrcMahon, Byron (G), Cornell . 192. Tripucka, Frank (QB), Notre Dame . 1950-5 Wilson, Larry (S), Utah (honored with number retirement) . 1960-7: Zoia, Clyde (G), Notre Dame (also wore #2) . 1920-2: Parkley, Matt (QB) Southern California . 2015, '1 Boyd, Shane (RB) Kentucky . 200 Bradford, Sam (QB), Oklahoma . 201: Bucklin, Tom (B), Idaho . 192 Cowhig, Jerry (B), Notre Dame . 1959 Egan, Dick (E), Wilmington (also wore #7) . 1920-2: Foster, Ralph (T), Oklahoma A&M (also wore #60, 64, 77) . 1945-4 Johnson, Dirk (P), Northern Colorado . 200 Keenan, Sean (QB), Williams (Mass.) . 200 McMahon, Jim (QB), Brigham Young . 199 Method, Russ (B), None . 192 Pancieri, Don (QB), San Francisco . 195
Stein, Bill. (C), Fordham.         1927-28           2         Bartel, Richard (QB), Tarleton State         2010-11           Buttler, Drew (P), Georgia.         2014-16           Dunn, Joe (B), Marquette         1925-26           Furer, Will (QB), Virginia Tech         1.993           Jones, Ben (B), Grove City.         1927-28           Lee, Andy (P), Pittsburgh (also wore #4)         2017-Mohardt, John (B), Notre Dame (also wore #15)         1922-23           Nugent, Mike (K), Ohio State         2009, '20           Peterson, Todd (K), Georgia         1.994           St. Pierre, Brian (QB), Boston College         2008-09           Tirppi, Charley (B), Georgia (also wore #62)         1947-55           Zoia, Clyde (G), Notre Dame (also wore #8)         1920-23           3         Anderson, Dreek (QB), Oregon State         2010           Anderson, Drew (QB), Murray State         2019           Butte, Kevin (K), Georgia         1996-97           Butts, Ed (B), Chico State (also wore #17)         1929           Erickson, Hal (B), Washington & Jefferson         1925-28           Feely, Jay (K), Michigan (also wore #4)         2010-13           Gambrell, Billy (E), South Carolina         1963-67	Hogeboom, Gary (QB), Central Michigan   1989   Hurlburt, John (G), Chicago   1924-25   Koehler, Bob (G), Northwestern (also wore #14, 18, 19)   1921-26   LaRosa, Paul (E), None   1920-21   May, Chad (QB), Kansas State   1990-01   Risvold, Ray (B), St. Edwards (Tex.)   1927-28   Stanton, Drew (QB), Michigan State   2013-17	Lawrence, Jim (B), Texas Christian (also wore #11, 30). 1936-3' McHan, Lamar (QB), Arkansas. 1954-5' McHan, Lamar (QB), Arkansas. 1954-5' MicMahon, Byron (G), Cornell . 1922. Tripucka, Frank (QB), Notre Dame . 1950-5' Wilson, Larry (S), Utah (honored with number retirement). 2015, Clyde (G), Notre Dame (also wore #2) . 1920-2' 29 Barkley, Matt (QB) Southern California . 2015, '1' Boyd, Shane (RB) Kentucky . 200 Bradford, Sam (QB), Oklahoma . 2011 Bucklin, Tom (B), Idaho . 2012 Egan, Dick (E), Wilmington (also wore #7) . 1920-2' Cowhig, Jerry (B), Notre Dame . 195 Egan, Dick (E), Wilmington (also wore #7) . 1920-2' Toster, Ralph (T), Oklahoma A&M (also wore #60, 64, 77) . Johnson, Dirk (P), Northern Colorado . 200 Keenan, Sean (QB), Williams (Mass.) . 2000 McMahon, Jim (QB), Brigham Young . 199 Method, Russ (B), None . 192 Pancieri, Don (QB), San Francisco . 1958 Quigley, Kyan (P), Boston College . 201
Stein, Bill (C), Fordham.         1927-28           2         Bartel, Richard (QB), Tarleton State         2010-11           Butler, Drew (P), Georgia         2014-16           Dunn, Joe (B), Marquette         1925-26           Furrer, Will (QB), Virginia Tech         1.1993           Jones, Ben (B), Grove (Ity         1927-28           Lee, Andy (P), Pittsburgh (also wore #4)         2017-Mohardt, John (B), Notre Dame (also wore #15)         1922-23           Nugent, Mike (K), Ohio State         2009, 20           Peterson, Todd (K), Georgia         11944           St. Pierre, Brian (QB), Boston College         2008-09           Trippi, Charley (B), Georgia (also wore #8)         1920-23           3         Anderson, Derek (QB), Oregon State         2010           Anderson, Drew (QB), Murray State         2019           Butte, Kevin (K), Georgia         1996-97           Butte, Kevin (K), Gioo State (also wore #17)         1.1929           Butte, Kevin (K), Gioo State (also wore #17)         1.929           Erckson, Hal (B), Washington & Jefferson         1925-28           Feety, Jay (K), Michigan (also wore #4)         2010-13           Gambrell, Billy (E), South Carolina         1963-67           Guglielmi, Raph (QB), More Dame         1961-67	Hogeboom, Gary (QB), Central Michigan   1.989   Hurlburt, John (G), Chicago   1924-25   Koehler, Bob (G), Northwestern (also wore #14, 18, 19)   1921-26   LaRosa, Paul (E), None   1920-21   May, Chad (QB), Kansas State   1.996   Mitchell, Tywan (WR/TE), Minn. StMankato (also wore #83)   1.999-01   Risvold, Ray (B), St. Edwards (Tex.)   1927-28   Stanton, Drew (QB), Michigan State   2013-17	Lawrence, Jim (B), Texas Christian (also wore #11, 30). 1936-3 McHan, Lamar (QB), Arkansas. 1954-5 McHan, Lamar (QB), Arkansas. 1954-5 McHan, Lamar (QB), Arkansas. 1954-5 Wilson, Larry (S), Utah (honored with number retirement). 1960-7 Zoia, Clyde (G), Notre Dame (also wore #2). 1920-2 9 Barkley, Matt (QB) Southern California 2015, 'I Boyd, Shane (RB) Kentucky 200 Bradford, Sam (QB), Oklahoma 201 Bucklin, Tom (B), Idaho 192 Cowhig, Jerry (B), Notre Dame 1950-5 Gan, Dick (E), Wilmington (also wore #7). 1920-2 Foster, Ralph (T), Oklahoma A&M (also wore #60, 64, 77). 1945-4 Johnson, Dirk (P), Northern Colorado 200 Keenan, Sean (QB), Williams (Mass.) 200 McMahom 199 Method, Russ (B), None 192 Pancieri, Don (QB), San Francisco 195 Quigley, Ryan (P), Boston College 201 Sutter, Cory (QB), Minnesota 199
Stein, Bill (C), Fordham.       1927-28         2       Bartel, Richard (QB), Tarleton State       2010-11         Butler, Drew (P), Georgia.       2014-16         Dunn, Joe (B), Marquette       1925-26         Furrer, Will (QB), Virginia Tech       1.993         Jones, Ben (B), Grove City.       1927-28         Lee, Andy (P), Pittsburgh (also wore #4)       2017-Mohardt, John (B), Notre Dame (also wore #15)       1922-23         Nugent, Mike (K), Ghoi State       2009, '20         Peterson, Todd (K), Georgia       1.994         St. Pierre, Brian (QB), Georgia (also wore #62)       1947-55         Zoia, Clyde (G), Notre Dame (also wore #8)       1920-23         3       Anderson, Dreek (QB), Oregon State       2010         Anderson, Drew (QB), Murray State       2019         Butts, Ed (B), Chico State (also wore #17)       1.929         Erickson, Hal (B), Washington & Jefferson       1925-28         Feely, Jay (K), Michigan (also wore #4)       2010-13         Gamplell, Billy (F), South (Araolina       1963-67         Log, George (QB), Notre Dame       1.960	Hogeboom, Gary (QB), Central Michigan   1.989	Lawrence, Jim (B), Texas Christian (also wore #11, 30). 1936-3 McHan, Lamar (QB), Arkansas. 1954-5 McHan, Lamar (QB), Arkansas. 1954-5 MicMahon, Byron (G), Cornell. 1922  Tripucka, Frank (QB), Notre Dame 1950-5 Wilson, Larry (S), Utah (honored with number retirement). 1960-7:  Zoia, Clyde (G), Notre Dame (also wore #2). 1920-2  Barkley, Matt (QB) Southern California 2015, '1 Boyd, Shane (RB) Kentucky. 200  Bradford, Sam (QB), Oklahoma 201: Bucklin, Tom (B), Idaho .201: Bucklin, Tom (B), Idaho .192  Cowhig, Jerry (B), Notre Dame .195  Egan, Dick (E), Wilmington (also wore #7). 1920-2: Foster, Ralph (T), Oklahoma A&M (also wore #60, 64, 77). 1945-4  Johnson, Dirk (P), Northern Colorado .200: Keenan, Sean (QB), Williams (Mass.). 200  McMahon, Jim (QB), Brigham Young .199  McMahon, Jim (QB), Brigham Young .199  McHod, Russ (B), None .192  Pancieri, Don (QB), San Francisco .195  Rauter, Cory (QB), Minnesota .199  Winslow, Ryan (P), Pittsburgh .201  Winslow, Ryan (P), Pittsburgh .201
Stein, Bill. (C), Fordham.         1927-28           2         Bartel, Richard (QB), Tarleton State         2010-11           Buttler, Drew (P), Georgia         2014-16           Dunn, Joe (B), Marquette         1925-26           Furrer, Will (QB), Virginia Tech         1.993           Jones, Ben (B), Grove City.         1927-28           Lee, Andy (P), Pittsburgh (also wore #4)         2017-Mohardt, John (B), Notre Dame (also wore #15)         1922-23           Nugent, Mike (K), Ohio State         2009, '20           Peterson, Todd (K), Georgia         1.994           St. Pierre, Brian (QB), Boston College         2008-09           Tirppi, Charley (B), Georgia (also wore #62)         1947-55           Zoia, Clyde (G), Notre Dame (also wore #8)         1920-23           3         Anderson, Dreek (QB), Oregon State         2010           Anderson, Drew (QB), Murray State         2019           Butte, Kevin (K), Georgia         1996-97           Butts, Ed (B), Chico State (also wore #17)         1929           Erickson, Hal (B), Washington & Jefferson         1925-28           Feely, Jay (K), Michigan (also wore #4)         2010-1           Ambrell, Billy (E), South Carolina         1963-67           Guglelim, Ralph (QB), Note Dame         1.961           Izo, George (QB), Notr	Hogeboom, Gary (QB), Central Michigan   1.989   Hurlburt, John (G), Chicago   1924-25   Koehler, Bob (G), Northwestern (also wore #14, 18, 19)   1921-26   LaRosa, Paul (E), None   1920-21   May, Chad (QB), Kansas State   1.996   Mitchell, Tywan (WR/TE), Minn, StMankato (also wore #83)   1999-01   Risvold, Ray (B), St. Edwards (Tex.)   1927-28   Stanton, Drew (QB), Michigan State   2013-17   Stanton, Drew (QB), Michigan State   2013-17   Graph (B), Lilinois   1923   Davey, Rohan (QB), Louisiana State   2.005   Duncan, Tim (K), Oklahoma   2.002-03   Mall, Max (QB), Brigham Young   2.010-11   Halstrom, Bernie (B), Illinois   1920-21   Hill, Don (B), Stanford   1.929   Hoyer, Brian (QB), Michigan State   2.012   Illman, Ed (B), Montana   1.928   Lamb, Rod (B), Lombard   1.926-27, '33   Nedney, Joe (K), San Jose State   1.997-99   Ranspot, Keith (E), Southern Methodist   1.940   Thomas, Logan (QB), Wirginia Tech   2.016   74   Wile, Matt (P), Michigan   2.016   74   Wile, Matt (P), Michigan   2.016   74   Wile, Matt (P), Michigan   2.016   74   Wile, Matt (P), Michigan   2.016   74   Wile, Matt (P), Michigan   2.016   74   Wile, Matt (P), Michigan   2.016   74   Wile, Matt (P), Michigan   2.016   74   Wile, Matt (P), Michigan   2.016   74   Wile, Matt (P), Michigan   2.016   74   Wile, Matt (P), Michigan   2.016   74   Wile, Matt (P), Michigan   2.016   74   Wile, Matt (P), Michigan   2.016   74   Wile, Matt (P), Michigan   2.016   74   Wile, Matt (P), Michigan   2.016   74   Wile, Matt (P), Michigan   2.016   74   Wile, Matt (P), Michigan   2.016   74   Wile, Matt (P), Michigan   2.016   74   Wile, Matt (P), Wile, Matt	Lawrence, Jim (B), Texas Christian (also wore #11, 30). 1936-3 McHan, Lamar (QB), Arkansas. 1954-5 McHan, Lamar (QB), Arkansas. 1954-5 McHan, Lamar (QB), Arkansas. 1954-5 Wilson, Larry (S), Utah (honored with number retirement). 1960-7 Zoia, Clyde (G), Notre Dame (also wore #2). 1920-2 9 Barkley, Matt (QB) Southern California 2015, 'I Boyd, Shane (RB) Kentucky 200 Bradford, Sam (QB), Oklahoma 201 Bucklin, Tom (B), Idaho 192 Cowhig, Jerry (B), Notre Dame 1950-5 Gan, Dick (E), Wilmington (also wore #7). 1920-2 Foster, Ralph (T), Oklahoma A&M (also wore #60, 64, 77). 1945-4 Johnson, Dirk (P), Northern Colorado 200 Keenan, Sean (QB), Williams (Mass.) 200 McMahom 199 Method, Russ (B), None 192 Pancieri, Don (QB), San Francisco 195 Quigley, Ryan (P), Boston College 201 Sutter, Cory (QB), Minnesota 199
Stein, Bill (C), Fordham.         1927-28           2         Bartel, Richard (QB), Tarleton State         2010-11           Butler, Drew (P), Georgia.         2014-16           Dunn, Joe (B), Marquette         1925-26           Furrer, Will (QB), Virginia Tech         1.993           Jones, Ben (B), Grove (Ity         1927-28           Lee, Andy (P), Pittsburgh (also wore #4)         2017-Mohardt, John (B), Notre Dame (also wore #15)         1922-23           Nugent, Mike (K), Ohio State         2009, 20           Peterson, Todd (K), Georgia         1.994           St. Pierre, Brian (QB), Boston College         2008-09           Trippi, Charley (B), Georgia (also wore #62)         1947-55           Zoia, Clyde (G), Notre Dame (also wore #8)         1920-23           3         Anderson, Drew (QB), Murray State         2010           Anderson, Drew (QB), Murray State         2019           Butte, Kevin (K), Georgia         1996-97           Butte, Kevin (K), Gioo State (also wore #17)         1.929           Erickson, Hal (B), Washington & Jefferson         1925-28           Feety, Jay (K), Michigan (also wore #4)         2010-13           Gambrell, Billy (E), South Carolina         1961-13           Gambrell, Billy (E), South Carolina         1961-10           Logorge (QB), N	Hogeboom, Gary (QB), Central Michigan   1.989   Hurlburt, John (G), Chicago   1924-25   Koehler, Bob (G), Northwestern (also wore #14, 18, 19)   1921-26   LaRosa, Paul (E), None   1920-21   May, Chad (QB), Kansas State   1.996   Mitchell, Tywan (WR/TE), Minn, StMankato (also wore #83)   1999-01   Risvold, Ray (B), St. Edwards (Tex.)   1927-28   Stanton, Drew (QB), Michigan State   2013-17   Stanton, Drew (QB), Michigan State   2013-17   Graph (B), Lilinois   1923   Davey, Rohan (QB), Louisiana State   2.005   Duncan, Tim (K), Oklahoma   2.002-03   Mall, Max (QB), Brigham Young   2.010-11   Halstrom, Bernie (B), Illinois   1920-21   Hill, Don (B), Stanford   1.929   Hoyer, Brian (QB), Michigan State   2.012   Illman, Ed (B), Montana   1.928   Lamb, Rod (B), Lombard   1.926-27, '33   Nedney, Joe (K), San Jose State   1.997-99   Ranspot, Keith (E), Southern Methodist   1.940   Thomas, Logan (QB), Wirginia Tech   2.016   74   Wile, Matt (P), Michigan   2.016   74   Wile, Matt (P), Michigan   2.016   74   Wile, Matt (P), Michigan   2.016   74   Wile, Matt (P), Michigan   2.016   74   Wile, Matt (P), Michigan   2.016   74   Wile, Matt (P), Michigan   2.016   74   Wile, Matt (P), Michigan   2.016   74   Wile, Matt (P), Michigan   2.016   74   Wile, Matt (P), Michigan   2.016   74   Wile, Matt (P), Michigan   2.016   74   Wile, Matt (P), Michigan   2.016   74   Wile, Matt (P), Michigan   2.016   74   Wile, Matt (P), Michigan   2.016   74   Wile, Matt (P), Michigan   2.016   74   Wile, Matt (P), Michigan   2.016   74   Wile, Matt (P), Michigan   2.016   74   Wile, Matt (P), Michigan   2.016   74   Wile, Matt (P), Wile, Matt	Lawrence, Jim (B), Texas Christian (also wore #11, 30). 1936-3' McHan, Lamar (QB), Arkansas. 1954-5' McHan, Lamar (QB), Arkansas. 1954-5' McManon, Byron (G), Cornell 1920-1954-5' Wilson, Larry (S), Utah (honored with number retirement). 1960-7' Zoia, Clyde (G), Notre Dame (also wore #2). 1920-2' Parkiey, Matt (QB), Southern California 2015, '1' Boyd, Shane (RB) Kentucky 200 Bradford, Sam (QB), Oklahoma 201 Bucklin, Tom (B), Idaho 192 Cowhig, Jerry (B), Notre Dame 1955-195, '1' Boyd, Shane (RB), Kentucky 200 Bradford, Sam (QB), Notre Dame 1955-195, '1' Boyd, Shane (RB), Idaho 192 Cowhig, Jerry (B), Notre Dame 1955-195, '1' Pagan, Dick (E), Wilmington (also wore #7). 1920-2- Foster, Ralph (T), Oklahoma A&M (also wore #60, 64, 77). 1945-4-4 Johnson, Dirk (P), Northern Colorado 200 Keenan, Sean (QB), Williams (Mass.). 200 McMahon, Jim (QB), Brigham Young 199 Method, Russ (B), None. 192 Pancieri, Don (QB), San Francisco 195 Quigley, Ryan (P), Boston College 201 Sauter, Cory (QB), Minnesota 199 Winslow, Ryan (P), Pittsburgh 2011-1-
Stein, Bill (C), Fordham.         1927-28           2         Bartel, Richard (QB), Tarleton State         2010-11           Butler, Drew (P), Georgia.         2014-16           Dunn, Joe (B), Marquette         1925-26           Furrer, Will (QB), Virginia Tech         1.993           Jones, Ben (B), Grove City         1927-28           Lee, Andy (P), Pittsburgh (also wore #4)         2017-Mohardt, John (B), Notre Dame (also wore #15)         1922-23           Nugent, Mike (K), Ghio State         2009, '20           Peterson, Todd (K), Georgia         1.994           St. Pierre, Brian (QB), Boston College         2008-09           Trippi, Charley (B), Georgia (also wore #62)         1947-55           Zoia, Clyde (G), Notre Dame (also wore #8)         1920-23           3         Anderson, Drew (QB), Murray State         2019           Butts, Ed (B), Chico State (also wore #17)         1.929           Butts, Ed (B), Chico State (also wore #17)         1.925-28           Feely, Jay (K), Michigan (also wore #4)         2010-13           Gambrell, Billy (E), South Carolina         1.961-67           Guglielmi, Rajh (QB), Mostro Dame         1.960-67           King, Andy (B), West Virginia         1923-24           Klumb, John (E), Washington State (also wore #56)         1.939-40	Hogeboom, Gary (QB), Central Michigan   1.989   Hurlburt, John (G), Chicago   1924-25   Koehler, Bob (G), Northwestern (also wore #14, 18, 19)   1921-26   LaRosa, Paul (E), None   1920-21   May, Chad (QB), Kansas State   1.996   Mitchell, Tywan (WR/TE), Minn, StMankato (also wore #83)   1999-01   Risvold, Ray (B), St. Edwards (Tex.)   1927-28   Stanton, Drew (QB), Michigan State   2013-17   6   Bryan, Jon (B), Chicago   1.922   Crangle, John (B), Illinois   1.923   Davey, Rohan (QB), Louisiana State   2.005   Duncan, Tim (K), Oklahoma   2.002-03   Mall, Max (QB), Brigham Young   2.010-11   Halstrom, Bernie (B), Illinois   1.929   Hill, Don (B), Stanford   1.929   Hoyer, Brian (QB), Michigan State   2.012   Illinan, Ed (B), Montana   1.928   Lamb, Rod (B), Lombard   1.928   Lamb, Rod (B), Lombard   1.929   Ranspot, Keith (E), Southern Methodist   1.940   Thomas, Logan (QB), Wirginia Tech   2.014   Wedel, Dick (G), Wake Forest   1.948   Wile, Matt (P), Michigan   2.016   74   74   74   74   74   74   74   7	Lawrence, Jim (B), Texas Christian (also wore #11, 30). 1936-3 McHan, Lamar (QB), Arkansas. 1954-5 McHan, Lamar (QB), Arkansas. 1954-5 MicMahon, Byron (G), Cornell. 1922  Tripucka, Frank (QB), Notre Dame 1950-5 Wilson, Larry (S), Utah (honored with number retirement). 1960-7:  Zoia, Clyde (G), Notre Dame (also wore #2). 1920-2  Barkley, Matt (QB) Southern California 2015, '1 Boyd, Shane (RB) Kentucky. 200  Bradford, Sam (QB), Oklahoma 201: Bucklin, Tom (B), Idaho .201 Bucklin, Tom (B), Idaho .192 Cowhig, Jerry (B), Notre Dame .195 Egan, Dick (E), Wilmington (also wore #7). 1920-2: Foster, Ralph (T), Oklahoma A&M (also wore #60, 64, 77). 1945-4  Johnson, Dirk (P), Northern Colorado .200 Keenan, Sean (QB), Williams (Mass.) .200 McMahon, Jim (QB), Brigham Young .199 McMahon, Jim (QB), Brigham Young .199 McHod, Russ (B), None .192 Pancieri, Don (QB), San Francisco .195 Rauter, Cory (QB), Minnesota .199 Winslow, Ryan (P), Pittsburgh .201 Winslow, Ryan (P), Pittsburgh .201
Stein, Bill. (C), Fordham.         1927-28           2         Bartel, Richard (OB), Tarleton State         2010-11           Butler, Drew (P), Georgia         2014-16           Dunn, Joe (B), Marquette         1925-26           Furer, Will (OB), Virginia Tech         193           Jones, Ben (B), Grove City         1927-28           Lee, Andy (P), Pittsburgh (also wore #4)         2017-Mohardt, John (B), Notre Dame (also wore #15)         1922-23           Nugent, Mike (K), Ohio State         2009, '20           Peterson, Todd (K), Georgia         1994           St. Pierre, Brian (OB), Boston College         2008-09           Tirppi, Charley (B), Georgia (also wore #62)         1947-55           Zoia, Clyde (G), Notre Dame (also wore #8)         1920-23           3         Anderson, Dreek (QB), Oregon State         2010           Anderson, Drew (QB), Murray State         2019           Butte, Kevin (K), Georgia         1996-97           Butts, Ed (B), Chico State (also wore #17)         1929           Erickson, Hal (B), Washington & Jefferson         1925-28           Feely, Jay (K), Michigan (also wore #4)         2010-13           Gambrell, Billy (E), South Carolina         1963-67           Guglielmi, Ralph (OB), Notre Dame         1961           Lzo, George (QB), Notre D	Hogeboom, Gary (QB), Central Michigan   1.989   Hurlburt, John (G), Chicago   1924-25   Koehler, Bob (G), Northwestern (also wore #14, 18, 19)   1921-26   LaRosa, Paul (E), None   1920-21   May, Chad (QB), Kansas State   1.996   Mitchell, Tywan (WR/TE), Minn, StMankato (also wore #83)   1999-01   Risvold, Ray (B), St. Edwards (Tex.)   1927-28   Stanton, Drew (QB), Michigan State   2013-17   G   Bryan, Jon (B), Chicago   1.922   Crangle, John (B), Illinois   1.923   Davey, Rohan (QB), Louisiana State   2.005   Durcan, Tim (K), Oklahoma   2.002-03   Hall, Max (QB), Brigham Young   2.010-11   Halstrom, Berriie (B), Illinois   1.920-21   Hill, Don (B), Stanford   1.929   Hoyer, Brian (QB), Michigan State   2.012   Hill, Don (B), Stanford   1.929   Hoyer, Brian (QB), Michigan State   1.928   Lilman, Ed (B), Montana   1.928   Lamb, Rod (B), Lombard   1.926-27, '33   Nedney, Joe (K), San Jose State   1.997-99   Sanspot, Keith (E), Southern Methodist   1.940   Thomas, Logan (QB), Virginia Tech   2.014   Wedel, Dick (G), Wake Forest   1.948   Wile, Matt (P), Michigan   2.016   7.01	Lawrence, Jim (B), Texas Christian (also wore #11, 30). 1936-3 McHan, Lamar (QB), Arkansas. 1954-5 McMan, Lamar (QB), Arkansas. 1954-5 McMahon, Byron (G), Cornell
Stein, Bill (C), Fordham.         1927-28           2         Bartel, Richard (QB), Tarleton State         2010-11           Butler, Drew (P), Georgia.         2014-16           Dunn, Joe (B), Marquette         1925-26           Furrer, Will (QB), Virginia Tech         1.993           Jones, Ben (B), Grove City         1927-28           Lee, Andy (P), Pittsburgh (also wore #4)         2017-Mohardt, John (B), Notre Dame (also wore #15)         1922-23           Nugent, Mike (K), Ghio State         2009, '20           Peterson, Todd (K), Georgia         1.994           St. Pierre, Brian (QB), Boston College         2008-09           Trippi, Charley (B), Georgia (also wore #62)         1947-55           Zoia, Clyde (G), Notre Dame (also wore #8)         1920-23           3         Anderson, Drew (QB), Murray State         2019           Butts, Ed (B), Chico State (also wore #17)         1.929           Butts, Ed (B), Chico State (also wore #17)         1.925-28           Feely, Jay (K), Michigan (also wore #4)         2010-13           Gambrell, Billy (E), South Carolina         1.961-67           Guglielmi, Rajh (QB), Mostro Dame         1.960-67           King, Andy (B), West Virginia         1923-24           Klumb, John (E), Washington State (also wore #56)         1.939-40	Hogeboom, Gary (QB), Central Michigan   1.989   Hurlburt, John (G), Chicago   1924-25   Koehler, Bob (G), Northwestern (also wore #14, 18, 19)   1921-26   LaRosa, Paul (E), None   1920-21   May, Chad (QB), Kansas State   1990-01   Risvold, Ray (B), St. Edwards (Tex.)   1927-28   Stanton, Drew (QB), Michigan State   2013-17	Lawrence, Jim (B), Texas Christian (also wore #11, 30). 1936-3 McHan, Lamar (QB), Arkansas. 1954-5 McHan, Lamar (QB), Arkansas. 1954-5 McHan, Lamar (QB), Cornell . 1922. Tripucka, Frank (QB), Notre Dame . 1950-5 Wilson, Larry (S), Utah (honored with number retirement). 1960-7. Zoia, Clyde (G), Notre Dame (also wore #2) . 1920-2 9 Barkley, Matt (QB) Southern California . 2015, '1 Boyd, Shane (RB) Kentucky . 200 Bradford, Sam (QB), Oklahoma . 2011 Bucklin, Tom (B), Idaho . 2011 Bucklin, Tom (B), Idaho . 192 Cowhig, Jerry (B), Notre Dame . 195 Egan, Dick (E), Wilmington (also wore #7) . 1920-2 Foster, Ralph (T), Oklahoma A&M (also wore #60, 64, 77) Johnson, Dirk (P), Northern Colorado . 200 Keenan, Sean (QB), Williams (Mass.) . 2000 McMahon, Jim (QB), Brigham Young . 199 Method, Russ (B), None . 192 Pancieri, Don (QB), San Francisco . 195 Quigley, Ryan (P), Boston College . 201 Sauter, Cory (QB), Minnesota . 199 Winslow, Ryan (P), Pittsburgh . 2011-10 Atkinson, Jess (K), Maryland . 198
Stein, Bill. (C), Fordham.         1927-28           2         Bartel, Richard (QB), Tarleton State         2010-11           Buttler, Drew (P), Georgia         2014-16           Dunn, Joe (B), Marquette         1925-26           Furrer, Will (QB), Virginia Tech         .1993           Jones, Ben (B), Grove City         .91927-28           Lee, Andy (P), Pittsburgh (also wore #4)         .2017-Mohardt, John (B), Notre Dame (also wore #15)         1922-23           Nugent, Mike (K), Ohio State         .2009, '20           Peterson, Todd (K), Georgia         .1994           St. Pierre, Brian (QB), Boston College         .2008-09           Trippi, Charley (B), Georgia (also wore #62)         .1947-55           Zoia, Clyde (G), Notre Dame (also wore #8)         .1920-23           3         Anderson, Derek (QB), Oregon State         .2010           Anderson, Drew (QB), Murray State         .2010           Butter, Kevin (K), Georgia         .1996-9           Butter, Kevin (K), Georgia         .1992-9           Butts, Ed (B), Chico State (also wore #17)         .1929           Butts, Ed (B), Chico State (also wore #14)         .2010-13           Gambrell, Billy (E), South Canolina         .1961-13           Gambrell, Billy (E), South Canolina         .1961-13           King, Andy (B	Hogeboom, Gary (QB), Central Michigan   1.989   Hurlburt, John (G), Chicago   1924-25   Koehler, Bob (G), Northwestern (also wore #14, 18, 19)   1921-26   LaRosa, Paul (E), None   1920-21   May, Chad (QB), Kansas State   1.996   Mitchell, Tywan (WR/TE), Minn, StMankato (also wore #83)   1999-01   Risvold, Ray (B), St. Edwards (Tex.)   1927-28   Stanton, Drew (QB), Michigan State   2013-17	Lawrence, Jim (B), Texas Christian (also wore #11, 30). 1936-3 McHan, Lamar (QB), Arkansas. 1954-5 McHan, Lamar (QB), Arkansas. 1954-5 McHan, Lamar (QB), Arkansas. 1954-5 Wilson, Larry (S), Utah (honored with number retirement). 1960-7 Zoia, Clyde (G), Notre Dame (also wore #2). 1920-2 9 Barkley, Matt (QB) Southern California. 2015, '1 Boyd, Shane (RB) Kentucky. 200 Bradford, Sam (QB), Oklahoma 2011 Bucklin, Tom (B), Idaho . 2012 Cowhig, Jerry (B), Notre Dame . 1952 Cowhig, Jerry (B), Notre Dame . 1952 Cayling, Jerry (B), Notre Dame . 1952 Cowhig, Jerry (B), Notre Dame . 1952 Cowhig, Jerry (B), Notre Dame . 1954 Cayling, Jerry (B), Wilmington (also wore #7). 1920-2 Foster, Ralph (T), Oklahoma A&M (also wore #60, 64, 77) . 1945-4 Johnson, Dirk (P), Northern Colorado . 200 McMahon, Jim (QB), Brigham Young . 1999 Method, Russ (B), None . 192 Pancieri, Don (QB), San Francisco . 195 Cuijeley, Ryan (P), Boston College . 2021 Sauter, Cory (QB), Minnesota . 1999 Winslow, Ryan (P), Pittsburgh . 2011 Zastudil, Dave (P), Ohio . 2011-1 10 10 Rikinson, Jess (K), Maryland . 1988 Beathard, Pete (QB), Southern California . 1970-7
Stein, Bill (C), Fordham.         1927-28           2         Bartel, Richard (QB), Tarleton State         2010-11           Butler, Drew (P), Georgia.         2014-16           Dunn, Joe (B), Marquette         1925-26           Furrer, Will (QB), Virginia Tech         1.993           Jones, Ben (B), Grove City         1927-28           Lee, Andy (P), Pittsburgh (also wore #4)         2017-Mohardt, John (B), Notre Dame (also wore #15)         1922-23           Nugent, Mike (K), Ghio State         2009, '20           Peterson, Todd (K), Georgia         1.994           St. Pierre, Brian (QB), Boston College         2008-09           Trippi, Charley (B), Georgia (also wore #62)         1947-55           Zoia, Clyde (G), Notre Dame (also wore #8)         1920-23           3         Anderson, Drew (QB), Murray State         2019           Butts, Kevin (K), Georgia         196-07           Butts, Ed (B), Chico State (also wore #17)         1.929           Freeby, Jay (K), Michigan (also wore #4)         2010-13           Gambrell, Billy (F), South Carolina         1965-78           Evely, Jay (K), Michigan (also wore #4)         2010-13           Gambrell, Billy (F), South Carolina         1965-79           Izo, George (QB), Notre Dame         1.960           King, Andy (B), West V	Hogeboom, Gary (QB), Central Michigan   1.989   Hurlburt, John (G), Chicago   1924-25   Koehler, Bob (G), Northwestern (also wore #14, 18, 19)   1921-26   LaRosa, Paul (E), None   1920-21   May, Chad (QB), Kansas State   1.996   Mitchell, Tywan (WR/TE), Minn, StMankato (also wore #83)   1999-01   Risvold, Ray (B), St. Edwards (Tex.)   1927-28   Stanton, Drew (QB), Michigan State   2013-17   Garage   2013-17   Garage   2013-17   Garage   2013-17   Garage   2013-17   Garage   2013-17   Garage   2013-17   Garage   2013-17   Garage   2013-17   Garage   2013-17   Garage   2013-17   Garage   2013-17   Garage   2013-17   Garage   2014-18   Garage   2013-17   Garage   2014-18   Garage   2014-16   Garage   2014-	Lawrence, Jim (B), Texas Christian (also wore #11, 30). 1936-3 McHan, Lamar (QB), Arkansas. 1954-5 McMahon, Byron (G), Cornell
Stein, Bill. (C), Fordham.         1927-28           2         Bartel, Richard (OB), Tarleton State         2010-11           Butler, Drew (P), Georgia         2014-16           Dunn, Joe (B), Marquette         1925-26           Furrer, Will (OB), Virginia Tech         1993           Jones, Ben (B), Grove City.         1927-28           Lee, Andy (P), Pittsburgh (also wore #4)         2017-Mohardt, John (B), Notre Dame (also wore #15)         1922-23           Nugent, Mike (K), Ohio State         2009, '20           Peterson, Todd (K), Georgia         1.994           St. Pierre, Brian (OB), Boston College         2008-09           Tirppi, Charley (B), Georgia (also wore #62)         1947-55           Zoia, Clyde (G), Notre Dame (also wore #8)         1920-23           3         Anderson, Derek (QB), Oregon State         2010           Anderson, Drew (QB), Murray State         2010           Anderson, Drew (QB), Murray State         2019           Butte, Kevin (K), Georgia         1996-97           Butte, Ed (B), Chico State (also wore #17)         1929           Erickson, Hal (B), Washington 8, Jefferson         1925-28           Feely, Jay (K), Michigan (also wore #4)         2010-13           Gambrell, Billy (E), South Carolina         1963-67           Gugleilmi, Ralph (OB	Hogeboom, Gary (QB), Central Michigan   1.989   Hurlburt, John (G), Chicago   1924-25   Koehler, Bob (G), Northwestern (also wore #14, 18, 19)   1921-26   LaRosa, Paul (E), None   1920-21   May, Chad (QB), Kansas State   1.996   Mitchell, Tywan (WR/TE), Minn, StMankato (also wore #83)   1999-01   Risvold, Ray (B), St. Edwards (Tex.)   1927-28   Stanton, Drew (QB), Michigan State   2013-17	Lawrence, Jim (B), Texas Christian (also wore #11, 30). 1936-3 McHan, Lamar (QB), Arkansas
Stein, Bill (C), Fordham.         1927-28           2         Bartel, Richard (QB), Tarleton State         2010-11           Butler, Drew (P), Georgia.         2014-16           Dunn, Joe (B), Marquette         1925-26           Furrer, Will (QB), Virginia Tech         1.993           Jones, Ben (B), Grove City         1927-28           Lee, Andy (P), Pittsburgh (also wore #4)         2017-Mohardt, John (B), Notre Dame (also wore #15)         1922-23           Nugent, Mike (K), Ghio State         2009, '20           Peterson, Todd (K), Georgia         1.994           St. Pierre, Brian (QB), Boston College         2008-09           Trippi, Charley (B), Georgia (also wore #62)         1947-55           Zoia, Clyde (G), Notre Dame (also wore #8)         1920-23           3         Anderson, Drew (QB), Murray State         2019           Butts, Kevin (K), Georgia         196-07           Butts, Ed (B), Chico State (also wore #17)         1.929           Freeby, Jay (K), Michigan (also wore #4)         2010-13           Gambrell, Billy (F), South Carolina         1965-78           Evely, Jay (K), Michigan (also wore #4)         2010-13           Gambrell, Billy (F), South Carolina         1965-79           Izo, George (QB), Notre Dame         1.960           King, Andy (B), West V	Hogeboom, Gary (QB), Central Michigan   1.989   Hurlburt, John (G), Chicago   1924-25   Koehler, Bob (G), Northwestern (also wore #14, 18, 19)   1921-26   LaRosa, Paul (E), None   1920-21   May, Chad (QB), Kansas State   1.996   Mitchell, Tywan (WR/TE), Minn, StMankato (also wore #83)   1999-01   Risvold, Ray (B), St. Edwards (Tex.)   1927-28   Stanton, Drew (QB), Michigan State   2013-17   Garage   2013-17   Garage   2013-17   Garage   2013-17   Garage   2013-17   Garage   2013-17   Garage   2013-17   Garage   2013-17   Garage   2013-17   Garage   2013-17   Garage   2013-17   Garage   2013-17   Garage   2013-17   Garage   2014-18   Garage   2013-17   Garage   2014-18   Garage   2014-16   Garage   2014-	Lawrence, Jim (B), Texas Christian (also wore #11, 30). 1936-3 McHan, Lamar (QB), Arkansas. 1954-5 McMahon, Byron (G), Cornell
Stein, Bill. (C), Fordham.         1927-28           2         Bartel, Richard (OB), Tarleton State         2010-11           Butler, Drew (P), Georgia         2014-16           Dunn, Joe (B), Marquette         1925-26           Furrer, Will (OB), Virginia Tech         1993           Jones, Ben (B), Grove City.         1927-28           Lee, Andy (P), Pittsburgh (also wore #4)         2017-Mohardt, John (B), Notre Dame (also wore #15)         1922-23           Nugent, Mike (K), Ohio State         2009, '20           Peterson, Todd (K), Georgia         1.994           St. Pierre, Brian (OB), Boston College         2008-09           Tirppi, Charley (B), Georgia (also wore #62)         1947-55           Zoia, Clyde (G), Notre Dame (also wore #8)         1920-23           3         Anderson, Derek (QB), Oregon State         2010           Anderson, Drew (QB), Murray State         2010           Anderson, Drew (QB), Murray State         2019           Butte, Kevin (K), Georgia         1996-97           Butte, Ed (B), Chico State (also wore #17)         1929           Erickson, Hal (B), Washington 8, Jefferson         1925-28           Feely, Jay (K), Michigan (also wore #4)         2010-13           Gambrell, Billy (E), South Carolina         1963-67           Gugleilmi, Ralph (OB	Hogeboom, Gary (QB), Central Michigan   1.989   Hurlburt, John (G), Chicago   1924-25   Koehler, Bob (G), Northwestern (also wore #14, 18, 19)   1921-26   LaRosa, Paul (E), None   1920-21   May, Chad (QB), Kansas State   1.996   Mitchell, Tywan (WR/TE), Minn, StMankato (also wore #83)   1999-01   Risvold, Ray (B), St. Edwards (Tex.)   1927-28   Stanton, Drew (QB), Michigan State   2013-17   G   1922   Crangle, John (B), Chicago   1.922   Crangle, John (B), Illinois   1.923   Davey, Rohan (QB), Louisiana State   2.005   Duncan, Tim (K), Oklahoma   2.002-03   Mall, Max (QB), Brigham Young   2.010-11   Halstrom, Bernie (B), Illinois   1.929   Hill, Don (B), Stanford   1.929   Hoyer, Brian (QB), Michigan State   2.012   Illinan, Ed (B), Montana   1.928   Lamb, Rod (B), Lombard   1.929   Ranspot, Keith (E), Southern Methodist   1.940   Thomas, Logan (QB), Wirginia Tech   2.014   Michigan State   1.940   Thomas, Logan (QB), Wirginia Tech   2.016   7   Angsman, Elmer (B), Notre Dame   1.946-52   Arterburn, Elmer (B), Notre Dame   1.939-94   Catanzaro, Chandler (K), Clemson   2014-16   Dewell, Bill (E), Southern Methodist (also wore #41)   1.940-14, 65-49   Egan, Dick (E), Wilmington (also wore #9)   1.920-23	Lawrence, Jim (B), Texas Christian (also wore #11, 30). 1936-3' McHan, Lamar (QB), Arkansas
Stein, Bill. (C), Fordham.         1927-28           2         Bartel, Richard (QB), Tarleton State         2010-11           Buttler, Drew (P), Georgia         2014-16           Dunn, Joe (B), Marquette         1925-26           Furrer, Will (QB), Virginia Tech         1.993           Jones, Ben (B), Grove City.         1927-28           Lee, Andy (P), Pittsburgh (also wore #4)         2017-Mohardt, John (B), Notre Dame (also wore #15)         1922-23           Nugent, Mike (K), Ohio State         2009, 20           Peterson, Todd (K), Georgia         1.994           St. Pierre, Brian (QB), Boston College         2008-09           Tirppi, Charley (B), Georgia (also wore #8)         1920-23           3         Anderson, Dreek (QB), Oregon State         2010           Anderson, Dreek (QB), Wurray State         2010           Anderson, Drew (QB), Murray State         2019           Butte, Kevin (K), Georgia         1996-97           Butts, Ed (B), Chico State (also wore #17)         1929           Erickson, Hal (B), Washington & Jefferson         1925-28           Feely, Jay (K), Michigan (also wore #4)         2010-13           Long, Ed, Michigan (also wore #4)         2010-13           Lorgenge (UB), Notre Dame         1.963-67           Guglielmi, Ralph (QB), Notre Dame	Hogeboom, Gary (QB), Central Michigan   1.989   Hurlburt, John (G), Chicago   1924-25   Koehler, Bob (G), Northwestern (also wore #14, 18, 19)   1921-26   LaRosa, Paul (E), None   1920-21   May, Chad (QB), Kansas State   1.996   Mitchell, Tywan (WR/TE), Minn, StMankato (also wore #83)   1999-01   Risvold, Ray (B), St. Edwards (Tex.)   1927-28   Stanton, Drew (QB), Michigan State   2013-17   Garage   2013-17   Garage   2013-17   Garage   2013-17   Garage   2013-17   Garage   2013-17   Garage   2013-17   Garage   2013-17   Garage   2013-17   Garage   2013-17   Garage   2013-17   Garage   2013-17   Garage   2013-17   Garage   2014-18   Garage   2013-17   Garage   2014-18   Garage   2014-16   Garage   2014-	Lawrence, Jim (B), Texas Christian (also wore #11, 30). 1936-3' McHan, Lamar (QB), Arkansas. 1954-5' McHan, Lamar (QB), Arkansas. 1954-5' MicMahon, Byron (G), Cornell. 1922. Tripucka, Frank (QB), Notre Dame 1950-5' Wilson, Larry (S), Utah (honored with number retirement). 1960-7' Zoia, Clyde (G), Notre Dame (also wore #2). 1920-2    9  Barkley, Matt (QB) Southern California 2015, 'I' Boyd, Shane (RB) Kentucky 200 Bradford, Sam (QB), Oklahoma 201 Bucklin, Tom (B), Idaho 192   Cowhig, Jerry (B), Notre Dame 1955   Egan, Dick (E), Wilmington (also wore #7). 1920-2   Foster, Ralph (T), Oklahoma A&M (also wore #60, 64, 77).   Johnson, Dirk (P), Northern Colorado 200   Keenan, Sean (QB), Williams (Mass.). 200   McMahon, Jim (QB), Brigham Young 1994-94   McMahon, Jim (QB), Brigham Young 1994   Pancieri, Don (QB), San Francisco 195   Quigley, Ryan (P), Boston College 201   Zastudil, Dave (P), Ohio 2011-1    10  Atkinson, Jess (K), Maryland 198   Beathard, Pete (QB), Southern California 1970-7   Buckeye, Garland (T), None (also wore #30). 1925-66, 'Ze Donckers, Bill (QB), San Diego State 1970-7   Feagles, Jeff (P), Miami (Fla). 1994-9
Stein, Bill. (C), Fordham.         1927-28           2         Bartel, Richard (QB), Tarleton State         2010-11           Butler, Drew (P), Georgia         2014-16           Dunn, Joe (B), Marquette         1925-26           Furrer, Will (QB), Virginia Tech         .1993           Jones, Ben (B), Grove City         .91927-28           Lee, Andy (P), Pittsburgh (also wore #4)         .2017-Mohardt, John (B), Notre Dame (also wore #15)         1922-23           Nugent, Mike (K), Ohio State         2009, 20           Peterson, Todd (K), Georgia         1994           St. Pierre, Brian (QB), Boston College         2008-09           Trippi, Charley (B), Georgia (also wore #62)         1947-55           Zoia, Clyde (G), Notre Dame (also wore #8)         1920-23           3         Anderson, Derek (QB), Oregon State         .2010           Anderson, Drew (QB), Murray State         .2019           Butts, Ed (B), Chico State (also wore #17)         .1929           Butts, Ed (B), Chico State (also wore #14)         .2010-13           Gambrell, Billy (E), South Canolina         1963-67           Guglielmi, Raph (QB), Notre Dame         .1961           Izo, George (QB), Notre Dame         .1961           Izo, George (QB), Notre Dame         .1960           King, Andy (B), West Virgin	Hogeboom, Gary (QB), Central Michigan   1.989   Hurlburt, John (G), Chicago   1924-25   Koehler, Bob (G), Northwestern (also wore #14, 18, 19)   1921-26   LaRosa, Paul (E), None   1920-21   May, Chad (QB), Kansas State   1990-01   Risvold, Ray (B), St. Edwards (Tex.)   1927-28   Stanton, Drew (QB), Michigan State   2013-17	Lawrence, Jim (B), Texas Christian (also wore #11, 30). 1936-3 McHan, Lamar (QB), Arkansas
Stein, Bill (C), Fordham.         1927-28           2         Bartel, Richard (0B), Tarleton State         2010-1           Butler, Drew (P), Georgia         2014-16           Dunn, Joe (B), Marquette         1925-26           Furrer, Will (1B), Virginia Tech         1993           Jones, Ben (B), Grove City.         1927-28           Lee, Andy (P), Pittsburgh (also wore #4)         2017-Mohardt, John (B), Notre Dame (also wore #15)         1922-23           Nugent, Mike (K), Ohio State         2009, '20           Peterson, Todd (K), Georgia         1994           St. Pierre, Brian (1B), Boston College         2008-09           Trippi, Charley (B), Georgia (also wore #62)         1947-55           Zoia, Clyde (G), Notre Dame (also wore #8)         1920-23           3         Anderson, Drew (0B), Murray State         2010           Anderson, Drew (0B), Murray State         2010           Anderson, Drew (0B), Murray State         2010           Butte, Kevin (K), Georgia         1996-97           Butts, Ed (B), Chico State (also wore #17)         1929-28           Feely, Jay (K), Michigan (also wore #4)         2010-13           Gambrell, Billy (E), South Carolina         1963-67           Guglielmi, Ralph (1B), Notre Dame         1.960           Kingh, Andy (B), West Virginia </td <td>  Hogeboom, Gary (QB), Central Michigan   1.989   Hurlburt, John (G), Chicago   1924-25   Koehler, Bob (G), Northwestern (also wore #14, 18, 19)   1921-26   LaRosa, Paul (E), None   1920-21   May, Chad (QB), Kansas State   1.996   Mitchell, Tywan (WR/TE), Minn, StMankato (also wore #83)   1999-01   Risvold, Ray (B), St. Edwards (Tex.)   1927-28   Stanton, Drew (QB), Michigan State   2013-17   Michigan State   2013-17   Michigan State   2013-17   Michigan State   2013-17   Michigan State   2013-17   Michigan State   2013-17   Michigan State   2005-20   Michigan State   2005-20   Michigan State   2005-20   Michigan State   2005-20   Michigan State   2005-20   Michigan State   2005-20   Michigan State   2005-20   Michigan State   2012-11   Malstrom, Bernie (B), Illinois   1920-21   Mill, Don (B), Stanford   1929-21   Mill, Don (B), Stanford   1929-21   Mill, Don (B), Stanford   1929-21   Mill, Don (B), Stanford   1929-21   Mill, Don (B), Stanford   1929-21   Mill, Don (B), Stanford   1920-21   Mill, Don (B), Stanford   1920-21   Mill, Don (B), Stanford   1920-21   Mill, Michigan State   2012   Mill, Michigan State   2012   Mill, Michigan State   2014   Mill,</td> <td>Lawrence, Jim (B), Texas Christian (also wore #11, 30). 1936-3 McHan, Lamar (QB), Arkansas. 1954-5 McHan, Lamar (QB), Arkansas. 1954-5 McHan, Lamar (QB), Arkansas. 1954-5 Wilson, Larry (S), Utah (honored with number retirement). 1960-7 Wilson, Larry (S), Utah (honored with number retirement). 2012, Clyde (G), Notre Dame (also wore #2). 1920-2 9 Barkley, Matt (QB) Southern California. 2015, 'I Boyd, Shane (RB) Kentucky. 200 Bradford, Sam (QB), Oklahoma. 2011 Boucklin, Tom (QB), Oklahoma. 2012 Cowhig, Jerry (B), Notre Dame. 1952 Cowhig, Jerry (B), Notre Dame. 1952 Cowhig, Jerry (B), Notre Dame. 1955 Caster, Ralph (T), Oklahoma A&amp;M (also wore #7). 1920-2 Foster, Ralph (T), Oklahoma A&amp;M (also wore #60, 64, 77). 1945-4 Johnson, Dirk (P), Northern Colorado. 2000 McMahon, Jim (QB), Brigham Young. 1999 Method, Russ (B), None. 1922 Pancieri, Don (QB), San Francisco. 1952 Pancieri, Don (QB), San Francisco. 1952 Winstow, Ryan (P), Boston College. 2011 Sauter, Cory (QB), Minnesota. 1999 Winstow, Ryan (P), Pittsburgh. 2011 Zastudil, Dave (P), Ohio. 2011-1. 10 Aktinson, Jess (K), Maryland. 1988 Beathard, Pete (QB), Southern California. 1970-7 Buckeye, Garland (T), None (also wore #140). 1922-26-2 (Danckers, Bill (QB), San Diego State. 1938-3 Garza, Sammy (QB), Fexa-El-Paso. 1988-3 Garza, Sammy (QB), Fexa-El-Paso. 1988</td>	Hogeboom, Gary (QB), Central Michigan   1.989   Hurlburt, John (G), Chicago   1924-25   Koehler, Bob (G), Northwestern (also wore #14, 18, 19)   1921-26   LaRosa, Paul (E), None   1920-21   May, Chad (QB), Kansas State   1.996   Mitchell, Tywan (WR/TE), Minn, StMankato (also wore #83)   1999-01   Risvold, Ray (B), St. Edwards (Tex.)   1927-28   Stanton, Drew (QB), Michigan State   2013-17   Michigan State   2013-17   Michigan State   2013-17   Michigan State   2013-17   Michigan State   2013-17   Michigan State   2013-17   Michigan State   2005-20   Michigan State   2005-20   Michigan State   2005-20   Michigan State   2005-20   Michigan State   2005-20   Michigan State   2005-20   Michigan State   2005-20   Michigan State   2012-11   Malstrom, Bernie (B), Illinois   1920-21   Mill, Don (B), Stanford   1929-21   Mill, Don (B), Stanford   1929-21   Mill, Don (B), Stanford   1929-21   Mill, Don (B), Stanford   1929-21   Mill, Don (B), Stanford   1929-21   Mill, Don (B), Stanford   1920-21   Mill, Don (B), Stanford   1920-21   Mill, Don (B), Stanford   1920-21   Mill, Michigan State   2012   Mill, Michigan State   2012   Mill, Michigan State   2014   Mill,	Lawrence, Jim (B), Texas Christian (also wore #11, 30). 1936-3 McHan, Lamar (QB), Arkansas. 1954-5 McHan, Lamar (QB), Arkansas. 1954-5 McHan, Lamar (QB), Arkansas. 1954-5 Wilson, Larry (S), Utah (honored with number retirement). 1960-7 Wilson, Larry (S), Utah (honored with number retirement). 2012, Clyde (G), Notre Dame (also wore #2). 1920-2 9 Barkley, Matt (QB) Southern California. 2015, 'I Boyd, Shane (RB) Kentucky. 200 Bradford, Sam (QB), Oklahoma. 2011 Boucklin, Tom (QB), Oklahoma. 2012 Cowhig, Jerry (B), Notre Dame. 1952 Cowhig, Jerry (B), Notre Dame. 1952 Cowhig, Jerry (B), Notre Dame. 1955 Caster, Ralph (T), Oklahoma A&M (also wore #7). 1920-2 Foster, Ralph (T), Oklahoma A&M (also wore #60, 64, 77). 1945-4 Johnson, Dirk (P), Northern Colorado. 2000 McMahon, Jim (QB), Brigham Young. 1999 Method, Russ (B), None. 1922 Pancieri, Don (QB), San Francisco. 1952 Pancieri, Don (QB), San Francisco. 1952 Winstow, Ryan (P), Boston College. 2011 Sauter, Cory (QB), Minnesota. 1999 Winstow, Ryan (P), Pittsburgh. 2011 Zastudil, Dave (P), Ohio. 2011-1. 10 Aktinson, Jess (K), Maryland. 1988 Beathard, Pete (QB), Southern California. 1970-7 Buckeye, Garland (T), None (also wore #140). 1922-26-2 (Danckers, Bill (QB), San Diego State. 1938-3 Garza, Sammy (QB), Fexa-El-Paso. 1988-3 Garza, Sammy (QB), Fexa-El-Paso. 1988
Stein, Bill. (C), Fordham.         1927-28           2         Bartel, Richard (QB), Tarleton State         2010-11           Butler, Drew (P), Georgia         2014-16           Dunn, Joe (B), Marquette         1925-26           Furrer, Will (QB), Virginia Tech         .1993           Jones, Ben (B), Grove City         .91927-28           Lee, Andy (P), Pittsburgh (also wore #4)         .2017-Mohardt, John (B), Notre Dame (also wore #15)         1922-23           Nugent, Mike (K), Ohio State         2009, 20           Peterson, Todd (K), Georgia         1994           St. Pierre, Brian (QB), Boston College         2008-09           Trippi, Charley (B), Georgia (also wore #62)         1947-55           Zoia, Clyde (G), Notre Dame (also wore #8)         1920-23           3         Anderson, Derek (QB), Oregon State         .2010           Anderson, Drew (QB), Murray State         .2019           Butts, Ed (B), Chico State (also wore #17)         .1929           Butts, Ed (B), Chico State (also wore #14)         .2010-13           Gambrell, Billy (E), South Canolina         1963-67           Guglielmi, Raph (QB), Notre Dame         .1961           Izo, George (QB), Notre Dame         .1961           Izo, George (QB), Notre Dame         .1960           King, Andy (B), West Virgin	Hogeboom, Gary (QB), Central Michigan   1.989   Hurlburt, John (G), Chicago   1924-25   Koehler, Bob (G), Northwestern (also wore #14, 18, 19)   1921-26   LaRosa, Paul (E), None   1920-21   May, Chad (QB), Kansas State   1.996   Mitchell, Tywan (WR/TE), Minn, StMankato (also wore #83)   1999-01   Risvold, Ray (B), St. Edwards (Tex.)   1927-28   Stanton, Drew (QB), Michigan State   2013-17   Michigan State   2013-17   Michigan State   2013-17   Michigan State   2013-17   Michigan State   2013-17   Michigan State   2013-17   Michigan State   2013-17   Michigan State   2005-20   Michigan State   2005-20   Michigan State   2005-20   Michigan State   2005-20   Michigan State   2005-20   Michigan State   2005-20   Michigan State   2002-03   Michigan State   2002-03   Michigan State   2012-11   Malstrom, Bernie (B), Illinois   1920-21   Mill, Don (B), Stanford   1929   Moyer, Brian (QB), Michigan State   2012   Illiman, Ed (B), Montana   1928   Lamb, Rod (B), Lombard   1926-27, '33   Nedney, Joe (K), San Jose State   1997-99   Manspot, Keith (E), Southern Methodist   1940   Michigan State   1946-27   Michigan State   1946-52   Mill, Michigan   2016   Michigan State   1946-52   Mill, Michigan   2016   M	Lawrence, Jim (B), Texas Christian (also wore #11, 30). 1936-3 McHan, Lamar (QB), Arkansas. 1954-5 McHan, Lamar (QB), Arkansas. 1954-5 MicMahon, Byron (G), Cornell. 1922. Tripucka, Frank (QB), Notre Dame 1950-5 Wilson, Larry (S), Utah (honored with number retirement). 1960-7. Zoia, Clyde (G), Notre Dame (also wore #2) 1920-2 9 Barkley, Matt (QB) Southern California 2015, '1 Boyd, Shane (RB) Kentucky 200 Bradford, Sam (QB), Oklahoma 2011 Bucklin, Tom (QB), Idaho 2011 Cowhig, Jerry (QB), Notre Dame 195 Egan, Dick (E), Wilmington (also wore #7) 1920-2 Foster, Ralph (T), Oklahoma A&M (also wore #60, 64, 77). 1945-4 Johnson, Dirk (F), Northern Colorado 200 Keenan, Sean (QB), Williams (Mass.) 200 McMahon, Jim (QB), Brigham Young 1994-9 Method, Russ (B), None 199 Method, Russ (B), None 199 Method, Russ (B), None 199 Ancier, Don (QB), San Francisco 195 Cuigley, Ryan (P), Boston College 201 Sauter, Cory (QB), Minnesota 199 Winslow, Ryan (P), Pittsburgh 2011-1 Tol 10
Stein, Bill. (C), Fordham.         1927-28           2         Bartel, Richard (OB), Tarleton State         2010-11           Butler, Drew (P), Georgia         2014-16           Dunn, Joe (B), Marquette         1925-26           Furer, Will (OB), Virginia Tech         1.993           Jones, Ben (B), Grove City         1927-28           Lee, Andy (P), Pittsburgh (also wore #4)         2017-Mohardt, John (B), Notre Dame (also wore #15)         1922-23           Nugent, Mike (K), Ohio State         2009, '20           Peterson, Todd (K), Georgia         1.994           St. Pierre, Brian (OB), Boston College         2008-09           Tirppi, Charley (B), Georgia (also wore #8)         1920-23           3         Anderson, Dreek (QB), Oregon State         2010           Anderson, Drew (QB), Murray State         2019           Butter, Kevin (K), Georgia         1996-97           Butts, Ed (B), Chico State (also wore #10)         2019           Brickson, Hal (B), Washington 8, Jefferson         1925-28           Feely, Jay (K), Michigan (also wore #4)         2010-13           Guglelmi, Ralph (OB), Notre Dame         1.961           Izo, George (QB), Notre Dame         1.961           Izo, George (QB), Notre Dame         1.961           Izo, George (QB), Notre Dame	Hogeboom, Gary (QB), Central Michigan   1.989   Hurlburt, John (G), Chicago   1924-25   Koehler, Bob (G), Northwestern (also wore #14, 18, 19)   1921-26   LaRosa, Paul (E), None   1920-21   May, Chad (QB), Kansas State   1.996   Mitchell, Tywan (WR/TE), Minn, StMankato (also wore #83)   1999-01   Risvold, Ray (B), St. Edwards (Tex.)   1927-28   Stanton, Drew (QB), Michigan State   2013-17   Michigan State   2013-17   Michigan State   2013-17   Michigan State   2013-17   Michigan State   2013-17   Michigan State   2013-17   Michigan State   2005-20   Michigan State   2005-20   Michigan State   2005-20   Michigan State   2005-20   Michigan State   2005-20   Michigan State   2005-20   Michigan State   2005-20   Michigan State   2012-11   Malstrom, Bernie (B), Illinois   1920-21   Mill, Don (B), Stanford   1929-21   Mill, Don (B), Stanford   1929-21   Mill, Don (B), Stanford   1929-21   Mill, Don (B), Stanford   1929-21   Mill, Don (B), Stanford   1929-21   Mill, Don (B), Stanford   1920-21   Mill, Don (B), Stanford   1920-21   Mill, Don (B), Stanford   1920-21   Mill, Michigan State   2012   Mill, Michigan State   2012   Mill, Michigan State   2014   Mill,	Lawrence, Jim (B), Texas Christian (also wore #11, 30). 1936-3 McHan, Lamar (QB), Arkansas. 1954-5 McHan, Lamar (QB), Arkansas. 1954-5 McHan, Lamar (QB), Arkansas. 1954-5 Wilson, Larry (S), Utah (honored with number retirement). 1960-7 Wilson, Larry (S), Utah (honored with number retirement). 2012, Clyde (G), Notre Dame (also wore #2). 1920-2 9 Barkley, Matt (QB) Southern California. 2015, 'I Boyd, Shane (RB) Kentucky. 200 Bradford, Sam (QB), Oklahoma. 2011 Boucklin, Tom (QB), Oklahoma. 2012 Cowhig, Jerry (B), Notre Dame. 1952 Cowhig, Jerry (B), Notre Dame. 1952 Cowhig, Jerry (B), Notre Dame. 1955 Caster, Ralph (T), Oklahoma A&M (also wore #7). 1920-2 Foster, Ralph (T), Oklahoma A&M (also wore #60, 64, 77). 1945-4 Johnson, Dirk (P), Northern Colorado. 2000 McMahon, Jim (QB), Brigham Young. 1999 Method, Russ (B), None. 1922 Pancieri, Don (QB), San Francisco. 1952 Pancieri, Don (QB), San Francisco. 1952 Winstow, Ryan (P), Boston College. 2011 Sauter, Cory (QB), Minnesota. 1999 Winstow, Ryan (P), Pittsburgh. 2011 Zastudil, Dave (P), Ohio. 2011-1. 10 Aktinson, Jess (K), Maryland. 1988 Beathard, Pete (QB), Southern California. 1970-7 Buckeye, Garland (T), None (also wore #140). 1922-26-2 (Danckers, Bill (QB), San Diego State. 1938-3 Garza, Sammy (QB), Fexa-El-Paso. 1988-3 Garza, Sammy (QB), Fexa-El-Paso. 1988
Stein, Bill. (C), Fordham.         1927-28           2         Bartel, Richard (QB), Tarleton State         2010-11           Buttler, Drew (P), Georgia.         2014-16           Dunn, Joe (B), Marquette         1925-26           Furrer, Will (QB), Virginia Tech         .1993           Jones, Ben (B), Grove City         .91927-28           Lee, Andy (P), Pittsburgh (also wore #4)         .2017-Mohardt, John (B), Notre Dame (also wore #15)         1922-23           Nugent, Mike (K), Ohio State         .2009, '20           Peterson, Todd (K), Georgia         .1994           St. Pierre, Brian (QB), Boston College         .2008-09           Trippi, Charley (B), Georgia (also wore #62)         .1947-55           Zoia, Clyde (G), Notre Dame (also wore #8)         .1920-23           3         Anderson, Derek (QB), Oregon State         .2010           Anderson, Drew (QB), Murray State         .2019           Butts, Ed (B), Chico State (also wore #17)         .1929           Erickson, Hal (B), Washington & Jefferson         1925-28           Feely, Jay (K), Michigan (also wore #4)         .2010-13           Gambrell, Billy (E), South Canolina         .963-67           Guglielmi, Ralph (QB), Notre Dame         .1961-13           King, Andy (B), West Virginia         .1923-24 <td< td=""><td>  Hogeboom, Gary (QB), Central Michigan   1.989   Hurlburt, John (G), Chicago   1924-25   Koehler, Bob (G), Northwestern (also wore #14, 18, 19)   1921-26   LaRosa, Paul (E), None   1920-21   May, Chad (QB), Kansas State   1990-01   Mitchell, Tywan (WR/TE), Minn. StMankato (also wore #83)   1999-01   Risvold, Ray (B), St. Edwards (Tex.)   1927-28   Stanton, Drew (QB), Michigan State   2013-17   G   1922   Crangle, John (B), Illinois   1923   Davey, Rohan (QB), Louisiana State   2005   Durcan, Tim (K), Oklahoma   2002-03   Hall, Max (QB), Brigham Young   2010-11   Halstrom, Berriie (B), Illinois   1920-21   Hill, Don (B), Stanford   1929   Hoyer, Brian (QB), Michigan State   2012   Hill, Don (B), Stanford   1929   Hoyer, Brian (QB), Michigan State   2012   Hill, Don (B), Stanford   1928   Lilman, Ed (B), Montana   1928   Lamb, Rod (B), Lombard   1926-27, '33   Nedney, Joe (K), San Jose State   1997-99   Ranspot, Keith (E), Southern Methodist   1940   Thomas, Logan (QB), Virginia Tech   2014   Wedel, Dick (G), Wake Forest   1948   Wile, Matt (P), Michigan   2016   7   7   7   7   7   7   7   7   7  </td><td>Lawrence, Jim (B), Texas Christian (also wore #11, 30). 1936-3 McHan, Lamar (QB), Arkansas. 1954-5 McHan, Lamar (QB), Arkansas. 1954-5 MicMahon, Byron (G), Cornell. 1922. Tripucka, Frank (QB), Notre Dame 1950-5 Wilson, Larry (S), Utah (honored with number retirement). 1960-7. Zoia, Clyde (G), Notre Dame (also wore #2) 1920-2 9 Barkley, Matt (QB) Southern California 2015, '1 Boyd, Shane (RB) Kentucky 200 Bradford, Sam (QB), Oklahoma 2011 Bucklin, Tom (QB), Idaho 2011 Cowhig, Jerry (QB), Notre Dame 195 Egan, Dick (E), Wilmington (also wore #7) 1920-2 Foster, Ralph (T), Oklahoma A&amp;M (also wore #60, 64, 77). 1945-4 Johnson, Dirk (F), Northern Colorado 200 Keenan, Sean (QB), Williams (Mass.) 200 McMahon, Jim (QB), Brigham Young 1994-9 Method, Russ (B), None 199 Method, Russ (B), None 199 Method, Russ (B), None 199 Ancier, Don (QB), San Francisco 195 Cuigley, Ryan (P), Boston College 201 Sauter, Cory (QB), Minnesota 199 Winslow, Ryan (P), Pittsburgh 2011-1 Tol 10</td></td<>	Hogeboom, Gary (QB), Central Michigan   1.989   Hurlburt, John (G), Chicago   1924-25   Koehler, Bob (G), Northwestern (also wore #14, 18, 19)   1921-26   LaRosa, Paul (E), None   1920-21   May, Chad (QB), Kansas State   1990-01   Mitchell, Tywan (WR/TE), Minn. StMankato (also wore #83)   1999-01   Risvold, Ray (B), St. Edwards (Tex.)   1927-28   Stanton, Drew (QB), Michigan State   2013-17   G   1922   Crangle, John (B), Illinois   1923   Davey, Rohan (QB), Louisiana State   2005   Durcan, Tim (K), Oklahoma   2002-03   Hall, Max (QB), Brigham Young   2010-11   Halstrom, Berriie (B), Illinois   1920-21   Hill, Don (B), Stanford   1929   Hoyer, Brian (QB), Michigan State   2012   Hill, Don (B), Stanford   1929   Hoyer, Brian (QB), Michigan State   2012   Hill, Don (B), Stanford   1928   Lilman, Ed (B), Montana   1928   Lamb, Rod (B), Lombard   1926-27, '33   Nedney, Joe (K), San Jose State   1997-99   Ranspot, Keith (E), Southern Methodist   1940   Thomas, Logan (QB), Virginia Tech   2014   Wedel, Dick (G), Wake Forest   1948   Wile, Matt (P), Michigan   2016   7   7   7   7   7   7   7   7   7	Lawrence, Jim (B), Texas Christian (also wore #11, 30). 1936-3 McHan, Lamar (QB), Arkansas. 1954-5 McHan, Lamar (QB), Arkansas. 1954-5 MicMahon, Byron (G), Cornell. 1922. Tripucka, Frank (QB), Notre Dame 1950-5 Wilson, Larry (S), Utah (honored with number retirement). 1960-7. Zoia, Clyde (G), Notre Dame (also wore #2) 1920-2 9 Barkley, Matt (QB) Southern California 2015, '1 Boyd, Shane (RB) Kentucky 200 Bradford, Sam (QB), Oklahoma 2011 Bucklin, Tom (QB), Idaho 2011 Cowhig, Jerry (QB), Notre Dame 195 Egan, Dick (E), Wilmington (also wore #7) 1920-2 Foster, Ralph (T), Oklahoma A&M (also wore #60, 64, 77). 1945-4 Johnson, Dirk (F), Northern Colorado 200 Keenan, Sean (QB), Williams (Mass.) 200 McMahon, Jim (QB), Brigham Young 1994-9 Method, Russ (B), None 199 Method, Russ (B), None 199 Method, Russ (B), None 199 Ancier, Don (QB), San Francisco 195 Cuigley, Ryan (P), Boston College 201 Sauter, Cory (QB), Minnesota 199 Winslow, Ryan (P), Pittsburgh 2011-1 Tol 10
Stein, Bill (C), Fordham.         1927-28           2         Bartel, Richard (0B), Tarleton State         2010-11           Butler, Drew (P), Georgia         2014-16           Dunn, Joe (B), Marquette         1925-26           Furrer, Will (1B), Virginia Tech         1993           Jones, Ben (B), Grove City.         1927-28           Lee, Andy (P), Pittsburgh (also wore #4)         2017-Mohardt, John (B), Notre Dame (also wore #15)         1922-23           Nugent, Mike (K), Ohio State         2009, '20         2009-20           Peterson, Todd (K), Georgia         1994         55. Poirer, Brian (1B), Boston College         2008-09           Trippi, Charley (B), Georgia (also wore #62)         1947-55         Zoia, Clyde (G), Notre Dame (also wore #8)         1920-23           3         Anderson, Drew (0B), Georgia State         2010           Anderson, Drew (0B), Murray State         2010           Butts, Ever (K), Georgia         1996-97           Butts, Ed (B), Chico State (also wore #17)         1929-28           Feely, Jay (K), Michigan (also wore #4)         2010-13           Gambrell, Billy (E), South Carolina         1965-67           Guglielmi, Ralph (1B), Notre Dame         1.960           King, Andy (B), West Virginia         1923-24           Klumb, John (E), Washington State (also wore	Hogeboom, Gary (QB), Central Michigan   1.989   Hurlburt, John (G), Chicago   1924-25   Koehler, Bob (G), Northwestern (also wore #14, 18, 19)   1921-26   LaRosa, Paul (E), None   1920-21   May, Chad (QB), Kansas State   1.996   Mitchell, Tywan (WR/TE), Minn, StMankato (also wore #83)   1999-01   Risvold, Ray (B), St. Edwards (Tex.)   1927-28   Stanton, Drew (QB), Michigan State   2013-17   G   1920	Lawrence, Jim (B), Texas Christian (also wore #11, 30). 1936-3 McHan, Lamar (QB), Arkansas
Stein, Bill. (C), Fordham.         1927-28           2         Bartel, Richard (0B), Tarleton State         2010-11           Butter, Drew (P), Georgia         2014-16           Dunn, Joe (B), Marquette         1925-26           Furrer, Will (1B), Virginia Tech         193           Jones, Ben (B), Grove City         1927-28           Lee, Andy (P), Pittsburgh (also wore #4)         2017-Mohardt, John (B), Notre Dame (also wore #15)         1922-23           Nugent, Mike (K), Ohio State         2009, '20           Peterson, Todd (K), Georgia         1.994           St. Pierre, Brian (1B), Boston College         2008-09           Tirppi, Charley (B), Georgia (also wore #62)         1920-23           3         Anderson, Dreek (QB), Oregon State         2010           Anderson, Dreek (QB), Murray State         2010           Anderson, Drew (QB), Murray State         2019           Butte, Kevin (K), Georgia         1996-97           Butts, Ed (B), Chico State (also wore #17)         1929           Erickson, Hal (B), Washington 8, Jefferson         1925-28           Feely, Jay (K), Michigan (also wore #4)         2010-13           Gambrell, Billy (E), South Carolina         1963-67           Guglielmi, Ralph (QB), Notre Dame         1961           Izo, George (QB), Notre Dame	Hogeboom, Gary (QB), Central Michigan   1.989   Hurlburt, John (G), Chicago   1924-25   Koehler, Bob (G), Northwestern (also wore #14, 18, 19)   1921-26   LaRosa, Paul (E), None   1920-21   May, Chad (QB), Kansas State   1.996   Mitchell, Tywan (WR/TE), Minn, StMankato (also wore #83)   1999-01   Risvold, Ray (B), St. Edwards (Tex.)   1927-28   Stanton, Drew (QB), Michigan State   2013-17   Michigan State   2013-17   Michigan State   2013-17   Michigan State   2013-17   Michigan State   2013-17   Michigan State   2013-17   Michigan State   2005-20   Michigan State   2005-20   Michigan State   2005-20   Michigan State   2005-20   Michigan State   2005-20   Michigan State   2005-20   Michigan State   2005-20   Michigan State   2002-03   Michigan State   2002-03   Michigan State   2012-11   Mill, Don (B), Stanford   1929-21   Mill, Don (B), Stanford   1929-21   Mill, Don (B), Stanford   1929-21   Mill, Don (B), Stanford   1928   Lamb, Rod (B), Lombard   1926-27, '33   Nedney, Joe (K), San Jose State   1997-99   Anspot, Keith (E), Southern Methodist   1940   Thomas, Logan (QB), Virginia Tech   2014   Wedel, Dick (G), Wake Forest   1948   Wile, Matt (P), Michigan State   1946-52   Arterburn, Elmer (B), Texas Tech   1954   Beuerlein, Steve (QB), Notre Dame   1946-52   Arterburn, Elmer (B), Texas Tech   1954   Beuerlein, Steve (QB), Notre Dame   1939-94   Catanzaro, Chandler (K), Clemson   2014-16   Dewell, Bill (E), Southern Methodist (also wore #41)   1940-41, '45-49   Egan, Dick (E), Wilmington (also wore #9)   1920-23   Esiason, Boomer (QB), Maryland   1996   Gabbert, Blaine (QB), North Carolina State   2018   Gramatica, Bill (K), South Horida   2001-03   Grant, Hugh (QB), North Carolina State   2018   Gramatica, Bill (K), South Horida   2001-03   Grant, Hugh (QB), North Carolina State   2018   Gramatica, Bill (K), South Horida   2001-03   Grant, Hugh (QB), North Carolina State   2018   Gramatica, Bill (K), South Horida   2001-03   Grant, Hugh (QB), North Carolina State   2018   Gramatica, Bill (K), South Hori	Lawrence, Jim (B), Texas Christian (also wore #11, 30). 1936-3 McHan, Lamar (QB), Arkansas
Stein, Bill. (C), Fordham.         1927-28           2         Bartel, Richard (QB), Tarleton State         2010-11           Buttler, Drew (P), Georgia.         2014-16           Dunn, Joe (B), Marquette         1925-26           Furrer, Will (QB), Virginia Tech         .1993           Jones, Ben (B), Grove City         .91927-28           Lee, Andy (P), Pittsburgh (also wore #4)         .2017-Mohardt, John (B), Notre Dame (also wore #15)         1922-23           Nugent, Mike (K), Ohio State         .2009, 20           Peterson, Todd (K), Georgia         .1994           St. Pierre, Brian (QB), Boston College         .2008-09           Trippi, Charley (B), Georgia (also wore #62)         .1947-55           Zoia, Clyde (G), Notre Dame (also wore #8)         .1920-23           3         Anderson, Derek (QB), Oregon State         .2010           Anderson, Drew (QB), Murray State         .2019           Butts, Ed (B), Chico State (also wore #17)         .1929           Erickson, Hal (B), Washington & Jefferson         1925-28           Feely, Jay (K), Michigan (also wore #4)         .2010-13           Gambrell, Billy (E), South Canolina         .963-67           Guglielmi, Ralph (QB), Notre Dame         .1961-13           King, Andy (B), West Virginia         .1923-24	Hogeboom, Gary (QB), Central Michigan   1.989   Hurlburt, John (G), Chicago   1924-25   Koehler, Bob (G), Northwestern (also wore #14, 18, 19)   1921-26   LaRosa, Paul (E), None   1920-21   May, Chad (QB), Kansas State   1990-01   Mitchell, Tywan (WR/TE), Minn. StMankato (also wore #83)   1999-01   Risvold, Ray (B), St. Edwards (Tex.)   1927-28   Stanton, Drew (QB), Michigan State   2013-17   Garage, John (B), Illinois   1923   Davey, Rohan (QB), Louisiana State   2005   Durcan, Tim (K), Oklahoma   2002-03   Hall, Max (QB), Brigham Young   2010-11   Halstrom, Berriie (B), Illinois   1920-21   Hill, Don (B), Stanford   1929   Hoyer, Brian (QB), Michigan State   2011-11   Halstrom, Berriie (B), Michigan State   2012   Hill, Don (B), Stanford   1929   Hoyer, Brian (QB), Michigan State   2012   Hill, Don (B), Stanford   1928   Lilman, Ed (B), Montana   1928   Lamb, Rod (B), Lombard   1926-27, '33   Nedney, Joe (K), San Jose State   1997-99   Anspot, Keith (E), Southern Methodist   1940   Thomas, Logan (QB), Virginia Tech   2014   Wedel, Dick (G), Wake Forest   1948   Wile, Matt (P), Michigan   2016   74   74   74   74   74   74   74   7	Lawrence, Jim (B), Texas Christian (also wore #11, 30). 1936-3' McHan, Lamar (QB), Arkansas
Stein, Bill (C), Fordham.         1927-28           2         Bartel, Richard (0B), Tarleton State         2010-11           Butler, Drew (P), Georgia         2014-16           Dunn, Joe (B), Marquette         1925-26           Furrer, Will (1B), Virginia Tech         1993           Jones, Ben (B), Grove City.         1927-28           Lee, Andy (P), Pittsburgh (also wore #4)         2017-Mohardt, John (B), Notre Dame (also wore #15)         1922-23           Nugent, Mike (K), Ohio State         2009, '20         2009-20           Peterson, Todd (K), Georgia         1994         55. Zoia, Clyde (G), Motre Dame (also wore #62)         1947-55           Zoia, Clyde (G), Notre Dame (also wore #8)         1920-23         3           Anderson, Derek (QB), Georgia (also wore #62)         1947-55         Zoia, Clyde (G), Notre Dame (also wore #8)         1920-23           3         Anderson, Drew (QB), Murray State         2010         Anderson, Drew (QB), Murray State         2010           Butts, Eve (IK), Georgia         1996-97         Butts, Ed (B), Chico State (also wore #17)         1929-28           Feely, Jay (K), Michigan (also wore #4)         2010-13         Gambrell, Billy (E), South Carolina         1963-67           Guglielmi, Ralph (QB), Notre Dame         1961         1962-67           Guglielmi, Raph (QB), Notre Dame	Hogeboom, Gary (QB), Central Michigan   1.989   Hurlburt, John (G), Chicago   1924-25   Koehler, Bob (G), Northwestern (also wore #14, 18, 19)   1921-26   LaRosa, Paul (E), None   1920-21   May, Chad (QB), Kansas State   1.99-61   Mitchell, Tywan (WR/TE), Mins. StMankato (also wore #83)   1999-01   Risvold, Ray (B), St. Edwards (Tex.)   1927-28   Stanton, Drew (QB), Michigan State   2013-17   G   1922   Crangle, John (B), Chicago   1.922   Crangle, John (B), Lilinois   1.923   Davey, Rohan (QB), Louisiana State   2.005   Duncan, Tim (K), Oklahoma   2.002-03   Mall, Max (QB), Brigham Young   2.010-11   Halstrom, Bernie (B), Illinois   1.929   Hill, Don (B), Stanford   1.929   Hoyer, Brian (QB), Michigan State   2.012   Lilman, Ed (B), Montana   1.928   Lamb, Rod (B), Lombard   1.929   Ranspot, Keith (E), Southern Methodist   1.940   Thomas, Logan (QB), Wirginia Tech   2.016   7   Angsman, Elmer (B), Rosa Tech   1.948   Wile, Matt (P), Michigan (198)   4.946   1.946   1.948   1.948   1.946   1.948   1.948   1.946   1.948   1.948   1.948   1.948   1.948   1.948   1.948   1.948   1.948   1.948   1.948   1.948   1.948	Lawrence, Jim (B), Texas Christian (also wore #11, 30). 1936-3' McHan, Lamar (QB), Arkansas
Stein, Bill. (C), Fordham.         1927-28           2         Bartel, Richard (QB), Tarleton State         2010-11           Buttler, Drew (P), Georgia.         2014-16           Dunn, Joe (B), Marquette         1925-26           Furrer, Will (QB), Virginia Tech         .1993           Jones, Ben (B), Grove City         .91927-28           Lee, Andy (P), Pittsburgh (also wore #4)         .2017-Mohardt, John (B), Notre Dame (also wore #15)         1922-23           Nugent, Mike (K), Ohio State         .2009, 20           Peterson, Todd (K), Georgia         .1994           St. Pierre, Brian (QB), Boston College         .2008-09           Trippi, Charley (B), Georgia (also wore #62)         .1947-55           Zoia, Clyde (G), Notre Dame (also wore #8)         .1920-23           3         Anderson, Derek (QB), Oregon State         .2010           Anderson, Drew (QB), Murray State         .2019           Butts, Ed (B), Chico State (also wore #17)         .1929           Erickson, Hal (B), Washington & Jefferson         1925-28           Feely, Jay (K), Michigan (also wore #4)         .2010-13           Gambrell, Billy (E), South Canolina         1963-67           Guglielmi, Ralph (QB), Notre Dame         .1961-13           King, Andy (B), West Virginia         1923-24           K	Hogeboom, Gary (QB), Central Michigan   1.989   Hurlburt, John (G), Chicago   1924-25   Koehler, Bob (G), Northwestern (also wore #14, 18, 19)   1921-26   LaRosa, Paul (E), None   1920-21   May, Chad (QB), Kansas State   1996   Mitchell, Tywan (WR/TE), Minn, StMankato (also wore #33)   1999-01   Risvold, Ray (B), St. Edwards (Tex.)   1927-28   Stanton, Drew (QB), Michigan State   2013-17   6	Lawrence, Jim (B), Texas Christian (also wore #11, 30). 1936-3' McHan, Lamar (QB), Arkansas
Stein, Bill. (C), Fordham.         1927-28           2         Bartel, Richard (0B), Tarleton State         2010-11           Butter, Drew (P), Georgia         2014-16           Dunn, Joe (B), Marquette         1925-26           Furrer, Will (1B), Virginia Tech         193           Jones, Ben (B), Grove City.         1927-28           Lee, Andy (P), Pittsburgh (also wore #4)         2017-Mohardt, John (B), Notre Dame (also wore #15)         1922-23           Nugent, Mike (K), Ohio State         2009, '20           Peterson, Todd (K), Georgia         1.994           St. Pierre, Brian (1B), Boston College         2008-09           Tirppi, Charley (B), Georgia (also wore #62)         1947-55           Zoia, Clyde (G), Notre Dame (also wore #8)         1920-23           3         Anderson, Derek (QB), Georgia State         2010           Anderson, Drew (QB), Murray State         2019           Butter, Kevin (K), Georgia         1996-97           Butte, Ed (B), Chico State (also wore #17)         1929           Erickson, Hal (B), Washington 8, Jefferson         1925-28           Feely, Jay (K), Michigan (also wore #4)         2010-13           Gambrell, Billy (E), South Carolina         1963-67           Guglielmi, Ralph (1B), Notre Dame         1961           Lzo, George (1B), N	Hogeboom, Gary (QB), Central Michigan   1.989   Hurlburt, John (G), Chicago   1924-25   Koehler, Bob (G), Northwestern (also wore #14, 18, 19)   1921-26   LaRosa, Paul (E), None   1920-21   May, Chad (QB), Kansas State   1.99-61   Mitchell, Tywan (WR/TE), Mins. StMankato (also wore #83)   1999-01   Risvold, Ray (B), St. Edwards (Tex.)   1927-28   Stanton, Drew (QB), Michigan State   2013-17   G   1922   Crangle, John (B), Chicago   1.922   Crangle, John (B), Lilinois   1.923   Davey, Rohan (QB), Louisiana State   2.005   Duncan, Tim (K), Oklahoma   2.002-03   Mall, Max (QB), Brigham Young   2.010-11   Halstrom, Bernie (B), Illinois   1.929   Hill, Don (B), Stanford   1.929   Hoyer, Brian (QB), Michigan State   2.012   Lilman, Ed (B), Montana   1.928   Lamb, Rod (B), Lombard   1.929   Ranspot, Keith (E), Southern Methodist   1.940   Thomas, Logan (QB), Wirginia Tech   2.016   7   Angsman, Elmer (B), Rosa Tech   1.948   Wile, Matt (P), Michigan (198)   4.946   1.946   1.948   1.948   1.946   1.948   1.948   1.946   1.948   1.948   1.948   1.948   1.948   1.948   1.948   1.948   1.948   1.948   1.948   1.948   1.948	Lawrence, Jim (B), Texas Christian (also wore #11, 30). 1936-3' McHan, Lamar (QB), Arkansas
Stein, Bill (C), Fordham.         1927-28           2         Bartel, Richard (0B), Tarleton State         2010-11           Buttler, Drew (P), Georgia         2014-16           Dunn, Joe (B), Marquette         1925-26           Furrer, Will (0B), Virginia Tech         .1993           Jones, Ben (B), Grove City         .91927-28           Lee, Andy (P), Pittsburgh (also wore #4)         .2017-Mohardt, John (B), Notre Dame (also wore #15)         1922-23           Nugent, Mike (K), Ohio State         .2009, 20           Peterson, Todd (K), Georgia         .1994           St. Pierre, Brian (QB), Boston College         .2008-09           Trippi, Charley (B), Georgia (also wore #62)         .1947-55           Zoia, Clyde (G), Notre Dame (also wore #8)         .1920-23           3         Anderson, Derek (QB), Oregon State         .2010           Anderson, Drew (QB), Murray State         .2019           Butts, Ed (B), Chico State (also wore #17)         .1929           Erickson, Hal (B), Washington & Jefferson         1925-28           Feely, Jay (K), Michigan (also wore #4)         .2010-13           Gambrell, Billy (E), South Canolina         1963-67           Guglielmi, Ralph (QB), Notre Dame         .1961-13           King, Andy (B), West Virginia         1923-24           Klu	Hogeboom, Gary (QB), Central Michigan   1.989   Hurlburt, John (G), Chicago   1924-25   Koehler, Bob (G), Northwestern (also wore #14, 18, 19)   1921-26   LaRosa, Paul (E), None   1920-21   May, Chad (QB), Kansas State   1990-21   May, Chad (QB), Kansas State   1.996   Mitchell, Tywan (WR/TE), Minn, StMankato (also wore #83)   1999-01   Risvold, Ray (B), St. Edwards (Tex.)   1927-28   Stanton, Drew (QB), Michigan State   2013-17   GB   Bryan, Jon (B), Chicago   1.922   Crangle, John (B), Illinois   1.923   Davey, Rohan (QB), Louisiana State   2.005   Duncan, Tim (K), Oklahoma   2.002-03   Hall, Max (QB), Brigham Young   2.010-11   Halstrom, Berriie (B), Illinois   1.929-21   Hill, Don (B), Stanford   1.929   Hoyer, Brian (QB), Michigan State   2.012   Hill, Don (B), Stanford   1.929   Hoyer, Brian (QB), Michigan State   1.929   Hoyer, Brian (QB), Michigan State   1.928   Lilman, Ed (B), Montana   1.928   Lamb, Rod (B), Lombard   1.926-27, '33   Nedney, Joe (K), San Jose State   1.997-99   Anspot, Keith (E), Southern Methodist   1.940   Thomas, Logan (QB), Virginia Tech   2.014   Wedel, Dick (G), Wake Forest   1.946   Wile, Matt (P), Michigan   2.016   7   2   2   2   2   2   2   2   2   2	Lawrence, Jim (B), Texas Christian (also wore #11, 30). 1936-3 McHan, Lamar (QB), Arkansas
Stein, Bill (C), Fordham.         1927-28           2         Bartel, Richard (0B), Tarleton State         2010-11           Butler, Drew (P), Georgia         2014-16           Dunn, Joe (B), Marquette         1925-26           Furrer, Will (1B), Virginia Tech         1993           Jones, Ben (B), Grove City.         1927-28           Lee, Andy (P), Pittsburgh (also wore #4)         2017-Mohardt, John (B), Notre Dame (also wore #15)         1922-23           Nugent, Mike (K), Ohio State         2009, '20         2009-20           Peterson, Todd (K), Georgia         1994         55. Zoia, Clyde (G), Motre Dame (also wore #62)         1947-55           Zoia, Clyde (G), Notre Dame (also wore #8)         1920-23         3           Anderson, Derek (QB), Georgia (also wore #62)         1947-55         Zoia, Clyde (G), Notre Dame (also wore #8)         1920-23           3         Butts, Ever (N), Georgia         1996-97         1947-55         Zoia, Clyde (G), Notre Dame (also wore #8)         1920-23           3         Butts, Ed (B), Chico State (also wore #1)         1996-97         1947-55         Zoia, Clyde (G), Motre Dame (also wore #1)         1996-97           Butts, Ed (B), Chico State (also wore #17)         1929-23         1925-28         Recely, Jay (K), Michigan (also wore #4)         2010-13           Amberson, Hal (B), Washington	Hogeboom, Gary (QB), Central Michigan   1.989   Hurlburt, John (G), Chicago   1924-25   Koehler, Bob (G), Northwestern (also wore #14, 18, 19)   1921-26   LaRosa, Paul (E), None   1920-21   May, Chad (QB), Kansas State   1.996   Mitchell, Tywan (WR/TE), Mins. StMankato (also wore #83)   1999-01   Risvold, Ray (B), St. Edwards (Tex.)   1927-28   Stanton, Drew (QB), Michigan State   2013-17   G   Bryan, Jon (B), Chicago   1.922   Crangle, John (B), Illinois   1.923   Davey, Rohan (QB), Louisiana State   2.005   Duncan, Tim (K), Oklahoma   2.002-03   Mall, Max (QB), Brigham Young   2.010-11   Halstrom, Bernie (B), Illinois   1.929   Hill, Don (B), Stanford   1.929   Hoyer, Brian (QB), Michigan State   2.012   Hill, Don (B), Stanford   1.929   Hoyer, Brian (QB), Michigan State   2.012   Illman, Ed (B), Montana   1.928   Lamb, Rod (B), Lombard   1.926-27, '33   Nedney, Joe (K), San Jose State   1.997-99   Ranspot, Keith (E), Southern Methodist   1.940   Thomas, Logan (QB), Wirginia Tech   2.016   Vedele, Dick (G), Wake Forest   1.948   Wile, Matt (P), Michigan (1.946-52   Arterburn, Elmer (B), Rosa Tech   1.954   Arterburn, Elmer (B), Rosa Tech   1.993-94   Catanzaro, Chandler (K), Clemson   2014-16   Dewell, Bill (E), Southern Methodist (also wore #41)   1.940-41, '43   Hoguan, Tom (I), Detroit   1.926   Lamb, Roy (Galb), North Carolina State   2.018   Gramatica, Bill (K), South Florida   2.001-03   Crant, Hugh (B), St. Mary's (Califf.)   1.928   Hall, John (B), Texas Christian (also wore #77)   1.940-41, '43   Hoguan, Tom (I), Detroit   1.926   Hundley, Brett (QB), Viclahoma (also wore #42, 51)   1.940-42, '45-49   Johnson, Ray (B), Denver   1.940	Lawrence, Jim (B), Texas Christian (also wore #11, 30). 1936-3 McHan, Lamar (QB), Arkansas
Stein, Bill (C), Fordham.         1927-28           2         Bartel, Richard (0B), Tarleton State         2010-11           Buttler, Drew (P), Georgia         2014-16           Dunn, Joe (B), Marquette         1925-26           Furrer, Will (0B), Virginia Tech         .1993           Jones, Ben (B), Grove City         .91927-28           Lee, Andy (P), Pittsburgh (also wore #4)         .2017-Mohardt, John (B), Notre Dame (also wore #15)         1922-23           Nugent, Mike (K), Ohio State         .2009, 20           Peterson, Todd (K), Georgia         .1994           St. Pierre, Brian (QB), Boston College         .2008-09           Trippi, Charley (B), Georgia (also wore #62)         .1947-55           Zoia, Clyde (G), Notre Dame (also wore #8)         .1920-23           3         Anderson, Derek (QB), Oregon State         .2010           Anderson, Drew (QB), Murray State         .2019           Butts, Ed (B), Chico State (also wore #17)         .1929           Erickson, Hal (B), Washington & Jefferson         1925-28           Feely, Jay (K), Michigan (also wore #4)         .2010-13           Gambrell, Billy (E), South Canolina         1963-67           Guglielmi, Ralph (QB), Notre Dame         .1961-13           King, Andy (B), West Virginia         1923-24           Klu	Hogeboom, Gary (QB), Central Michigan   1.989   Hurlburt, John (G), Chicago   1924-25   Koehler, Bob (G), Northwestern (also wore #14, 18, 19)   1921-26   LaRosa, Paul (E), None   1920-21   May, Chad (QB), Kansas State   1990-21   May, Chad (QB), Kansas State   1.996   Mitchell, Tywan (WR/TE), Minn, StMankato (also wore #83)   1999-01   Risvold, Ray (B), St. Edwards (Tex.)   1927-28   Stanton, Drew (QB), Michigan State   2013-17   GB   Bryan, Jon (B), Chicago   1.922   Crangle, John (B), Illinois   1.923   Davey, Rohan (QB), Louisiana State   2.005   Duncan, Tim (K), Oklahoma   2.002-03   Hall, Max (QB), Brigham Young   2.010-11   Halstrom, Berriie (B), Illinois   1.929-21   Hill, Don (B), Stanford   1.929   Hoyer, Brian (QB), Michigan State   2.012   Hill, Don (B), Stanford   1.929   Hoyer, Brian (QB), Michigan State   1.929   Hoyer, Brian (QB), Michigan State   1.928   Lilman, Ed (B), Montana   1.928   Lamb, Rod (B), Lombard   1.926-27, '33   Nedney, Joe (K), San Jose State   1.997-99   Anspot, Keith (E), Southern Methodist   1.940   Thomas, Logan (QB), Virginia Tech   2.014   Wedel, Dick (G), Wake Forest   1.946   Wile, Matt (P), Michigan   2.016   7   2   2   2   2   2   2   2   2   2	Lawrence, Jim (B), Texas Christian (also wore #11, 30). 1936-3 McHan, Lamar (QB), Arkansas

11	Watkins, Todd (WR), Brigham Young	Kiley, Roger (E), Notre Dame
Agee, Sam (B), Vanderbilt	Williams, Kevin (WR), Miami (Fla.) (also wore #84)1997 Williams, Stephen (WR), Toledo (also wore #18) 2010-11	Koehler, Bob (G), Northwestern (also wore #5, 14, 18, 19) 1921-26 Komar, Max (WR), Idaho
Banonis, Vince (C), Detroit (also wore #32) 1942, '46-50		Knox, Kevin (WR), Florida State (also wore #82)1994
Blake, Jeff (QB), East Carolina	15	Larson, Lou (B), None1929
Bonner, Sherdrick (QB), California State-Northridge1999	Blanchard, Cary (K), Oklahoma State 2000-01 Blumer, Herb (E), Missouri (also wore #17, 20) 1925-30, '33	Manges, Mark (QB), Maryland
Bulger, Chet (T), Auburn (also wore #70, 73) 1942-43, '45-49	Breaston, Steve (WR), Michigan	McCullough, Andy (WR), Tennessee
Elkins, Fait (B), Marshall	Bruckner, Les (B), Michigan State1945	Mulleneaux, Lee (C), Arizona
Francis, Gene (B), Chicago	Case, Stoney (QB), New Mexico	Petrovich, George (T), Texas
Gillies, Fred (T), Cornell (also wore #5, 10) 1920-28	Crabtree, Michael (WR), Texas Tech	Soliday, Jake (WR), Northern Iowa
Gilmore, Bryan (WR), Midwestern St. (Tex.) (also wore #86)2000-03 Graham, Kent (QB), Ohio State	Cuozzo, Gary (QB), Virginia	Springsteen, Bill (E), Lehigh (also wore #15) 1927-28
Hock, John (T), Santa Clara	Curran, Harry (B), Boston College	Stoudt, Cliff (QB), Youngstown State
Horne, Greg (P), Arkansas	Dupre, Malachai (WR), Lousiana State	Wallner, Fred (G), Notre Dame (also wore #61, 68) 1951-52,
Humphrey, Buddy (QB), Baylor	Floyd, Michael (WR), Notre Dame 2012-16	´54-55
Kasper, Kevin (WR), Iowa (also wore #82) 2002-03	Holiday, Carlyle (WR), Notre Dame	Williams, Stephen (WR), Toledo (also wore #14) 2010-11
Lawrence, Jim (B), Texas Christian (also wore #8, 30) 1936-39	Lomax, Neil (QB), Portland State	19
McInerney, Arnie (C), Notre Dame (also wore #10, 12) 1920-27 Moynihan, Tim (C), Notre Dame (also wore #40) 1932-33	Mohardt, John (B), Notre Dame (also wore #2) 1922-23	Agudosi, Carlton (WR), Rutgers2017
Nevers, Ernie (B), Stanford (also wore #44) 1929-31	Parker, Buddy (B), Centenary	Brennan, Willis (T), None (also wore #16, 18) 1920-27 Ginn Jr., Ted (WR), Ohio State
O'Donoghue, Neil (K), Auburn	Pisarkiewicz, Steve (QB), Missouri	Halloran, Shawn (QB), Boston College
Purdin, Cal (B), Tulsa       .1943         Rooney, Bill (C), None       .1929	Springsteen, Bill (E), Lehigh (also wore #18) 1927-28	Hubert, Chris (WR), Fayetteville State
Rundquist, Elmer (T), Illinois	Spurlock, Micheal (WR), Mississippi2006 Streveler, Chris (QB), South Dakota2020-	Jenkins, MarTay (WR), Nebraska-Omaha (also wore #82) 1999-02 Johnson, KeeSean (WR), Fresno State
Schroeder, Jay (QB), UCLA	Wyche, Sam (QB), Furman	Kiesling, Walt (G), St. Thomas (Minn.) (also wore #18, 49) . 1929-33
Schubert, Eric (K), Pittsburgh	Zimny, Bob (T), Indiana (also wore #63) 1945-49	Killiher, Lyons (G), None
Shaw, Dennis (QB), San Diego State	16	Koehler, Bob (G), Northwestern (also wore #5, 14, 18, 18) 1921-26 Leonard, John (T), Indiana (also wore #12) 1922-23
1937-38, '40	Adams, Henry (C), Pittsburgh	Lillard, Joe (B), Oregon State
Weller, Ray (T), Nebraska	Anderson, Ed (E), Notre Dame (also wore #4, 22) 1922-25	Long, Lance (WR), Mississippi State
	Austin, Kent (QB), Mississippi	May, Bill (B), Louisiana State
12	Buck, Mike (QB), Maine	Mehringer, Pete (T), Kansas (also wore #23) 1934-36
Braidwood, Charles (E), Tennessee-Chattanooga 1932 Brown, John (WR), Pittsburg State 2014-17	Camarillo, Rich (P), Washington	Murphy, Jim (B), St. Thomas (Minn.)
Brunner, Scott (QB), Delaware	Erickson, Mickey (C), Northwestern	Poole, Nathan (WR), Marshall (also wore #89) 2001-03 Reed, Joe (B), Louisiana State (also wore #4, 16) 1937, '39
Carpenter, Chad (WR), Washington State 1997-99	Knight, Charles (C), None	Rucinski, Ed (E), Indiana (also wore #51) 1943-46
Carrell, Duane (P), Florida State	Lisch, Rusty (QB), Notre Dame	Sacca, Tony (QB), Penn State1992-93
Davidson, Joe (G), Colgate	Navarre, John (QB), Michigan	Skelton, John (QB), Fordham
Johnson, Charley (QB), New Mexico State 1961-69	Plummer, Jake (QB), Arizona State	Spiller, Phil (DB), California State-Los Angeles
Kassel, Charles (E), Illinois (also wore #43) 1929-33 Keithley, Gary (QB), Texas-El Paso 1973-75	Ross, Jeremy (WR), California2016	Tupa, Tom (QB/P), Ohio State
Larson, Paul (QB), California	Sherfield, Trent (WR), Vanderbilt	Underwood, John (G), None
Leonard, John (T), Indiana (also wore #19) 1922-23	Williams, Chad (WR), Grambling State (also wore #10). 2017-18	Wood, Mike (P/K), Southeast Missouri State 1978-79
Little, Steve (P/K), Arkansas	Williams, Teddy (WR), Texas-San Antonio	20
McCown, Josh (QB), Sam Houston State	17	Anderson, Damien (RB), Northwestern (also wore #22) 2002-05
McInerney, Arnie (C), Notre Dame (also wore #10, 11) 1920-27	Arapostathis, Evan (P/K), Eastern Illinois	Auer, Howard (T), Michigan
Murphy, Bill (G), Washington (Mo.) (also wore #25) 1940-41 Nisbet, Dave (E), Washington	Berger, Mitch (P), Colorado	Bailey, Claron "Monk" (DB), Utah
Pardonner, Earl (B), Purdue	Blumer, Herb (E), Missouri (also wore #15, 20) 1925-30, '33 Brown, Dave (QB), Duke	Bailey, Johnny (RB/KR), Texas A&I
Rattay, Tim (QB), Louisiana Tech	Butler, Hakeem (WR), Iowa State	Barnes, Mike (DB), Texas-Arlington
Roach, John (QB), Southern Methodist 1956, '59-60 Roberts, Andre (WR), The Citadel 2010-13	Butts, Ed (B), Chico State (also wore #3)	Bell, Gordon (RB), Michigan
Romanik, Steve (G), Villanova	Byrd, LaRon (WR), Miami (Fla.)	Blumer, Herb (E), Missouri (also wore #15, 17) 1925-30, '33 Brock, Sr., Tramaine (CB), Minnesota (Belhaven)2019
Russell, Doug (B), Kansas State (also wore #32, 33) 1934-39	Compton, Ogden (QB), Hardin-Simmons1955	Brown, Ralph (CB), Nebraska 2007-09
Swanson, Evar (E), Lombard.         1925-27           Stanley, Chad (P), Stephen F. Austin.         2001	Del Greco, Al (K), Auburn	Bucannon, Deone (\$LB), Washington State (also wore #36) 2014-18 Cason, Antoine (CB), Arizona2013
Tipton, Gregg (QB), Hawaii	Hanlon, Bob (B), Loras	Chappell, Leon (G), None
Tyler, Pete (B), Hardin-Simmons	Hart, Jim (QB), Southern Illinois 1966-83	Coffee, Jim (B), Louisiana State
Vaughan, Charles (B), Tennessee	Isabella, Andy (WR), Massachusetts (also wore #89) 2019- Jones, Onrea (WR), Hampton	Cross, Bill (B), West Texas State (also wore #90) 1951-53 Curtis, Travis (FS), West Virginia
Zelencik, Frank (T), Oglethorpe	Krieg, Dave (QB), Milton	Dwyer, Jonathan (RB), Georgia Tech
13	Kuharich, Joe (G), Notre Dame (also wore #88) 1940-41, '45	Farr, Miller (DB), Wichita State 1970-72
Brown, Jaron (WR), Clemson	Larson, Fred (C), Notre Dame	Goble, Les (B), Alfred
Chamberlin, Guy (C), Nebraska	Mason, Joel (E), Western Michigan	Jefferson, A.J. (CB), Fresno State 2010-11
Crowder, Earl (B), Oklahoma	Merkovsky, Elmer (T), Pittsburgh1944	Kenneally, George (G), St. Bonaventure
Jacke, Chris (K), Texas-El Paso	Montgomery, Ralph (T), Centre	Kirkpatrick, Dre (CB), Alabama
Kirk, Christian (WR), Texas A&M 2018-	Parker, Ezekiel (WR), Louisville	Moore, Ronald (RB), Pittsburg State (Kan.) (also wore #30) 1993-94, '97
Maynard, Don (WR), Texas-El Paso.         .1973           Warner, Kurt (QB), Northern Iowa         .2005-09	Randolph, Clare (C), Indiana	Neuman, Bob (É), Illinois Wesleyan
	Rexer, Freeman (E), Tulane (also wore #62, 63) 1943, '45 Reynolds, Mack (QB), Louisiana State 1958-59	Oliver, Clancy (CB), San Diego State
14	Root, Jim (QB), Miami (Ohio)	Reid, Lamont (CB), North Carolina State (also wore #23)2005
Buckeye, Garland (T), None (also wore #10) 1920-24 Byrd, Damiere (WR), South Carolina2019	Rydzewski, Frank (T), Notre Dame1921	Robl, Hal (B), Wisconsin State-Oshkosh
Cater, Greg (P), Tennessee-Chattanooga	Schneidman, Herman (B), Iowa	Sensibaugh, Mike (S), Ohio State
Cherry, Ed (B), Hardin-Simmons	Swartz, Chris (QB), Morehead State1994	Waters, Andre (Ś), Cheyney State
Cuff, Ward (B), Marquette	Tolliver, Jalen (WR), Arkansas-Monticello	Willard, Ken (RB), North Carolina
Etcheverry, Sam (QB), Denver	Waldron, Austin (G), Gonzaga	21
Folz, Art (B), Chicago (also wore #17) 1923-25	18	Abdullah, Hamza (S), Washington State (also wore #23, 41) 2009-11
Greisen, Chris (QB), Northwest Missouri State 1999-01 Koehler, Bob (G), Northwestern (also wore #5, 18, 19) 1921-26	Albert, Sergio (K), U.S. International	Beal, Norm (DB), Missouri
Lindley, Ryan (QB), San Diego State 2012-14	Babartsky, Al (T), Fordham (also wore #24, 46) 1938-39, '41-42 Birdsong, Carl (P), Southwestern Oklahoma State 1981-85	Bohlmann, Frank (G), Marquette1945
Loyd, Mike (QB), Missouri Southern State 1979-80	Brennan, Willis (T), None (also wore #16, 19) 1920-27	Campbell, Bill (G), Oklahoma (also wore #53) 1945-49
Madden, Lloyd (B), Colorado Mines	Bundy, Marquis (WR), New Mexico	Davis, Cedric (CB), Tennessee State
Marquardt, John (E), Illinois	Currivan, Don (E), Boston College (also wore #54) 1943 Ellis, Walt (T), Detroit 1926-27	Davis, Dexter (DB), Clemson (also wore #48) 1991-93 Dowling, Pat (E), DePaul
Mclvor, Rick (QB), Texas	Gainor, Charles (E), North Dakota	Eaton, Tracey (S), Portland State
Nelson, J.J. (WR), Alabama-Birmingham	Harmon, Ham (C), Tulsa	Greene, Ed (E), Loyola (Ill.)
Newhouse, Reggie (WR), Baylor (also wore #87) 2003-05 Nofsinger, Terry (QB), Utah 1965-66	Holm, Bernie (B), Alabama	Hardy, Jim (B), Southern California (also wore #22, 24) 1949-51 Hill, Renaldo (CB), Michigan State (also wore #45) 2001-04
Roberts, Hal (P), Houston	Jackson, John (WR), Southern California (also wore #80) 1990-92	Horstmann, Ròy (B), Purdue (also wore #42)1934
Slater, Fred (T), Iowa (also wore #47, 91) 1926-31	Kiesling, Walt (G), St. Thomas (Minn.) (also wore #19, 49) . 1929-33	Jackson, Mark (CB), Abilene Christian

Johnson, Al (B), Kentucky	Hust, Al (E), Tennessee	Howard, Ty (CB), Ohio State (also wore #29) 1997-98
Keane, Tom (B), West Virginia	Kellogg, Clarence (B), St. Mary's (Calif.)	Johnson, Greggory (SS), Oklahoma State
Kingery, Ellsworth (B), Tulane	Knight, Tom (CB), Iowa (also wore #22)	Johnson, Leonard (CB), Iowa State
Malloy, Les (B), Loyola (Ill.)	Kuzman, John (T), Fordham	Lokanc, Joe (G), Northwestern
Metcalf, Eric (WR/KR), Texas	McCarthy, John (B), St. Francis	Macklin, David (CB), Penn State
Metcalf, Terry (RB), California State-Long Beach 1973-77	McGee, Dell (CB), Auburn (also wore #23)	Martin, Glen (B), Southern Illinois
Miniefield, Kevin (DB), Arizona State	Morris, Wayne (RB), Southern Methodist 1996-98	Mayes, Tony (FS), Kentucky
Pangle, Hal (B), Oregon State	O'Connor, Dan (G), Georgetown	Moss, Eddie (RB), Southeast Missouri State 1973-76
Peterson, Patrick (CB), Louisiana State	Olson, Carl (T), UCLA	Nelson Jr., Robert (CB), Arizona State
Robnett, Marshall (G), Texas A&M (also wore #43) 1943, '45	Patrick, Frank (B), Pittsburgh	Oldham, Chris (DB), Oregon
	Psaltis, Jim (B), Southern California	
Rolle, Antrel (CB/S), Miami		Paul, Tito (DB), Ohio State
Sandifer, Dan (B), Louisiana State	Reynolds, John (C), Baylor	Peterson, Kevin (CB), Oklahoma State
		Shivers, Roy (RB), Utah State
Smith, Wilfred (E), DePaul	Stacy, William (DB), Mississippi State 1959-63 Watkins, Bob (B), Ohio State	Taylor, Curtis (S), Louisiana State
Stief, Dave (WR), Portland State (also wore #84) 1978-82		Taylor, Jay (CB), San Jose State
Stovall, Jerry (DB), Louisiana State	Wilson, Adrian (S), North Carolina State (also wore #22) 2001-12	
Tinsley, Jess (T), Louisiana State (also wore #31) 1929-33	Wolfley, Ron (RB), West Virginia1985-91	White, Corey (CB), Samford
Whitman, Laverne (B), Tulsa	25	28
Williams, Clarence (RB), Michigan		
Williams, James (CB), Fresno State	Bakken, Jim (K), Wisconsin	Arrington, J.J. (RB), California
Yeisley, Don (E), None	Bausby, De'Vante (CB), Pittsburg St	Bennett, Tommy (S), UCLA
22	Belden, Charles (B), St. Mary's (Calif.) (also wore #39) 1929-31	Berry, Gil (B), Illinois
	Blair, Stanley (CB), Southeastern Oklahoma State	Bethel, Justin (CB), Presbyterian (also wore #31) 2012-17
Anderson, Damien (RB), Northwestern (also wore #20) 2002-05	Blount, Eric (RB/KR), North Carolina	Bonelli, Ernie (B), Pittsburgh1945
Anderson, Ed (E), Notre Dame (also wore #4, 16) 1922-25	Brooks, Carlos (DB), Bowling Green	Carter, Ross (G), Oregon
Baker, Conway (T), Centenary	Bryant, Christian (S), Ohio State	Ciccone, Ben (C), Duquesne
Burl, Alex (B), Colorado A&M	Chavous, Corey (DB), Vanderbilt	Evans, Dick (E), Iowa (also wore #35) 1940-43
Butler, Crezdon (CB), Clemson (also wore #32) 2011-12	Christian, Marqui (S), Midwestern State2016	Farmer, Ted (RB), Oregon
Carter, Dyshod (CB), Kansas State (also wore #38) 2004-05	Clark, Beryl (B), Oklahoma1940	Flenniken, Max (B), Geneva
Chachere, Andre (CB), San Jose State	Creighton, Milan (E), Arkansas (also wore #24) 1931-37	Giblin, Robert (DB), Houston
Duerson, Dave (DB), Notre Dame 1991-93	Dowell, Gwyn (B), Texas Tech	Griffith, Homer (B), Southern California (also wore #33)1934
Gautt, Prentice (RB), Oklahoma 1961-67	Eckl, Bob (T), Wisconsin (also wore #46)1945	Jeffery, Tony (RB), Texas Christian
Gay, William (CB), Louisville2012	Goss, Jason (CB), Texas Christian	Lainhart, Porter (B), Washington State
Gehrke, Fred (B), Utah	Green, Roy (DB/WR), Henderson State (also wore #81) 1979-90	Lofton, Steve (DB), Texas A&M (also wore #42) 1991-93
Gordon, Lou (T), Illinois	Green, Eric (CB), Virginia Tech 2005-08	Mendenhall, Rashard (RB), Illinois
Hardy, Jim (B), Southern California (also wore #21, 24) 1949-51	Greene, Frank (B), Tulsa	Nesbitt, Dick (B), Drake (also wore #47)
Higgs, Mark (RB), Kentucky	Higgins, Jim (G), Trinity Texas	Nichols, Deatrick (CB), South Florida (also wore #39) 2018
Jackson, Charley (B), Southern Methodist	Jones, Chris (CB), Nebraska 2018-19	Ogden, Ray (FL), Alabama
Jefferson, Tony (S), Oklahoma 2013-16	Joseph, Johnathan (CB), South Carolina	Pittman, Charlie (RB), Penn State
Kay, Bill (DB), Purdue	Koken, Mike (B), Notre Dame	Rankin, Walt (B), Texas Tech (also wore #40, 42, 63) 1941,
Knight, Tom (CB), Iowa (also wore #24)	Krejci, Joe (E), Peru State (Ind.)	'43, '45-47
Logan, T.J., (RB), North Carolina 2017-18	McAfee, Fred (RB), Mississippi College1994	Rashad, Ahmad (WR), Oregon 1972-73
Mallouf, Ray (B), Southern Methodist (also wore #78, 98)	McFadden, Bryant (CB), Florida State	Shaw, Jesse (G), Southern California
1941, '46-48	Mitchell, Roland (CB), Texas Tech	Starks, Duane (CB), Miami (Fla.) (also wore #22) 2002-04
Paul, Don (DB/HB), Washington State (also wore #37) 1950-53	Moore, Bill (B), Loyola (La.)	Stringer, Scott (DB), California
Sachs, Len (E), Loyola (Ill.) (also wore #7) 1920-23, '25	Murphy, Bill (G), Washington (Mo.) (also wore #12) 1940-41	Taylor, Jamar (CB), Boise State
Smith, Emmitt (RB), Florida	Neill, Jim (B), Texas Tech	Toler, Greg (CB), Saint Paul's (Va.) 2009-12
Starks, Duane (CB), Miami (Fla.) (also wore #28) 2002-04	Nolan, Dick (B), Maryland	Toscani, Frank (B), St. Mary's (Calif.)
Thompson, Deionte (S), Alabama (also wore #35)2019-	Norton, Jerry (DB), Southern Methodist 1959-61	Vesser, John (E), Idaho (also wore #10, 36) 1927, '30-31
Ware, Matt (CB/S), UCLA	Ohalete, Ifeanyi (FS), Southern California	Washington, Charles (S), Fresno State
wate, Matt (CD/3), OCLA		washington, chartes (3), riesho state 2019-
Wohrli Pagar (CR) Missauri 1060 92	Dowers Jarraud (CD) Auburn 2012 15	
Wehrli, Roger (CB), Missouri	Powers, Jerraud (CB), Auburn	29
Wilson, Adrian (SS), North Carolina State (also wore #24) 2001-12	Prentice, Travis (RB), Miami (Ohio)2002	29 Rritton Forl (R) Illinois 1020
	Prentice, Travis (RB), Miami (Ohio)	<b>29</b> Britton, Earl (B), Illinois
Wilson, Adrian (SS), North Carolina State (also wore #24) 2001-12 Zenner, Zach (RB), South Dakota State	Prentice, Travis (RB), Miami (Ohio).2002Rhodes, Kerry (FS), Louisville.2010-12Schillinger, Andy (WR), Miami (Ohio).1988-89	Bush, Michael (RB), Louisville
Wilson, Adrian (SS), North Carolina State (also wore #24) 2001-12 Zenner, Zach (RB), South Dakota State2019	Prentice, Travis (RB), Miami (Ohio)         .2002           Rhodes, Kerry (FS), Louisville         .2010-12           Schillinger, Andy (WR), Miami (Ohio)         .1988-89           Sims, Ken (CB), Iowa         .1987	Bush, Michael (RB), Louisville
Wilson, Adrian (SS), North Carolina State (also wore #24) 2001-12 Zenner, Zach (RB), South Dakota State2019  23 Abdullah, Hamza (S), Washington State (also wore #21, 41) 2009-11	Prentice, Travis (RB), Miami (Ohio).2002Rhodes, Kerry (FS), Louisville.2010-12Schillinger, Andy (WR), Miami (Ohio).1988-89	Bush, Michael (RB), Louisville       .2014         Carter, Joe (E), Southern Methodist       .1945         Clemons, Chris (S), Clemson       .2014-15
Wilson, Adrian (SS), North Carolina State (also wore #24) 2001-12 Zenner, Zach (RB), South Dakota State 2019  23 Abdullah, Hamza (S), Washington State (also wore #21, 41) 2009-11 Alford, Robert (CB), Southeastern Louisiana 2019-	Prentice, Travis (RB), Miami (Ohio)         .2002           Rhodes, Kerry (FS), Louisville         .2010-12           Schillinger, Andy (WR), Miami (Ohio)         .1988-89           Sims, Ken (CB), Iowa         .1987           Williams, Tramon (CB), Louisiana Tech         .2017	Bush, Michael (RB), Louisville     2014       Carter, Joe (F), Southern Methodist     1.945       Clemons, Chris (S), Clemson     2014-15       Cosner, Don (B), Montana State     1.939
Wilson, Adrian (SS), North Carolina State (also wore #24) 2001-12 Zenner, Zach (RB), South Dakota State	Prentice, Travis (RB), Miami (Ohio)       .2002         Rhodes, Kerry (FS), Louisville       .2010-12         Schillinger, Andy (WR), Miami (Ohio)       .1988-89         Sims, Ken (CB), Iowa       .1987         Williams, Tramon (CB), Louisiana Tech       .2017	Bush, Michael (RB), Louisville     .2014       Carter, Joe (E), Southern Methodist     .1945       Clemons, Chris (S), Clemson     .2014-15       Cosner, Don (B), Montana State     .1939       Doyle, Ted (E), Nebraska     .1944
Wilson, Adrian (SS), North Carolina State (also wore #24) 2001-12 Zenner, Zach (RB), South Dakota State 2019  23  Abdullah, Hamza (S), Washington State (also wore #21, 41) 2009-11 Alford, Robert (IB), Southeastern Louisiana 2019-8enwikere, Bene (IB), San Jose State 2018  Blazine, Tony (T), Illinois Wesleyan 1935-40	Prentice, Travis (RB), Miami (Ohio)       .2002         Rhodes, Kerry (FS), Louisville       .2010-12         Schillinger, Andy (WR), Miami (Ohio)       .1988-89         Sims, Ken (CB), Iowa       .1987         Williams, Tramon (CB), Louisiana Tech       .2017         26         Apolskis, Ray (T), Marquette (also wore #69, 75)       .1941-42,	Bush, Michael (RB), Louisville     .2014       Carter, Joe (E), Southern Methodist     .1945       Clemons, Chris (S), Clemson     .2014-15       Cosner, Don (B), Montana State     .1939       Doyle, Ted (E), Nebraska     .1944       Edmonds, Chase (RB), Fordham     .2018-
Wilson, Adrian (SS), North Carolina State (also wore #24) . 2001-12 Zenner, Zach (RB), South Dakota State	Prentice, Travis (RB), Miami (Ohio)       .2002         Rhodes, Kerry (FS), Louisville       .2010-12         Schillinger, Andy (WR), Miami (Ohio)       .1988-89         Sims, Ken (CB), Iowa       .1987         Williams, Tramon (CB), Louisiana Tech       .2017         26         Apolskis, Ray (T), Marquette (also wore #69, 75)       .1941-42,	Bush, Michael (RB), Louisville     2014       Carter, Joe (E), Southern Methodist     1.945       Clemons, Chris (S), Clemson     2014-15       Cosner, Don (B), Montana State     1939       Doyle, Ted (E), Nebraska     1944       Edmonds, Chase (RB), Fordham     2018-       Harris, Quentin (S), Syracuse     2002-05
Wilson, Adrian (SS), North Carolina State (also wore #24)       2001-12         Zenner, Zach (RB), South Dakota State       .2019         23       Abdullah, Hamza (S), Washington State (also wore #21, 41)       .2009-11         Alford, Robert (CB), Southeastern Louisiana       .2019-12         Benwikere, Bene (CB), San Jose State       .2018         Blazine, Tony (T), Illinois Wesleyan       1935-40         Bradford, Ronnie (CB), Colorado       .1996         Butler, John (B), Tennessee       .1944	Prentice, Travis (RB), Miami (Ohio)         .2002           Rhodes, Kerry (FS), Louisville         .2010-12           Schillinger, Andy (WR), Miami (Ohio)         .1988-89           Sims, Ken (CB), Iowa         .1987           Williams, Tramon (CB), Louisiana Tech         .2017           26           Apolskis, Ray (T), Marquette (also wore #69, 75)         .1941-42,           Bogue, George (B), Stanford         .1930	Bush, Michael (RB), Louisville     2014       Carter, Joe (E), Southern Methodist     1945       Clemons, Chris (S), Clemson     2014-15       Cosner, Don (B), Montana State     1939       Doyle, Ted (E), Nebraska     1944       Edmonds, Chase (RB), Fordham     2018-18       Harris, Quentin (S), Syracuse     2002-05       Hobley, Liffort (DB), Louisiana State     1985
Wilson, Adrian (SS), North Carolina State (also wore #24) . 2001-12 Zenner, Zach (RB), South Dakota State	Prentice, Travis (RB), Miami (Ohio)         .2002           Rhodes, Kerry (FS), Louisville         .2010-12           Schillinger, Andy (WR), Miami (Ohio)         .1988-89           Sims, Ken (CB), Iowa         .1987           Williams, Tramon (CB), Louisiana Tech         .2017           26         Apolskis, Ray (T), Marquette (also wore #69, 75)         .1941-42,	Bush, Michael (RB), Louisville     2014       Carter, Joe (E), Southern Methodist     1945       Clemons, Chris (S), Clemson     2014-15       Cosner, Don (B), Montana State     1939       Doyle, Ted (E), Nebraska     1944       Edmonds, Chase (RB), Fordham     2018       Harris, Quentin (S), Syracuse     2002-05       Hobley, Liffort (DB), Louisiana State     1988       Holloway, Johnny (CB), Kansas     1987
Wilson, Adrian (SS), North Carolina State (also wore #24) . 2001-12 Zenner, Zach (RB), South Dakota State	Prentice, Travis (RB), Miami (Ohio)         .2002           Rhodes, Kerry (FS), Louisville         .2010-12           Schillinger, Andy (WR), Miami (Ohio)         .1988-89           Sims, Ken (CB), Iowa         .1987           Williams, Tramon (CB), Louisiana Tech         .2017           26         Apolskis, Ray (T), Marquette (also wore #69, 75)         .1941-42,	Bush, Michael (RB), Louisville         2014           Carter, Joe (E), Southern Methodist         1945           Clemons, Chris (S), Clemson         2014-15           Cosner, Don (B), Montana State         1939           Doyle, Ted (E), Nebraska         1944           Edmonds, Chase (RB), Fordham         2018-           Harris, Quentin (S), Syracuse         2002-05           Hobley, Liffort (DB), Louisiana State         1985           Holloway, Johnny (CB), Kansas.         1987           Holman, Scott (WR), Oregon         1986
Wilson, Adrian (SS), North Carolina State (also wore #24) . 2001-12 Zenner, Zach (RB), South Dakota State	Prentice, Travis (RB), Miami (Ohio)         .2002           Rhodes, Kerry (FS), Louisville         .2010-12           Schillinger, Andy (WR), Miami (Ohio)         .1988-89           Sims, Ken (CB), Iowa         .1987           Williams, Tramon (CB), Louisiana Tech         .2017           26         Apolskis, Ray (T), Marquette (also wore #69, 75)         .1941-42,           Bogue, George (B), Stanford         .1930           Brown, J.B. (DB), Manyland         .1993           Cecil, Chuck (FS), Arizona         .1993           Colbert, Rondy (DB), Lamar         .1977	Bush, Michael (RB), Louisville     2014       Carter, Joe (E), Southern Methodist     1945       Clemons, Chris (S), Clemson     2014-15       Cosner, Don (B), Montana State     1939       Doyle, Ted (E), Nebraska     1944       Edmonds, Chase (RB), Fordham     2018-       Harris, Quentin (S), Syracus     2002-05       Hobley, Liffort (DB), Louisiana State     1985       Hollamy, Johnny (CB), Kansas     1987       Holman, Scott (WR), Oregon     1986       Howard, Ty (CB), Ohio State (also wore #27)     1997-98
Wilson, Adrian (SS), North Carolina State (also wore #24)       2001-12         Zenner, Zach (RB), South Dakota State       .2019         23       Abdullah, Hamza (S), Washington State (also wore #21, 41)       .2009-11         Alford, Robert (CB), Southeastern Louisiana       .2019-12         Benwikere, Bene (CB), San Jose State       .2018         Blazine, Tony (T), Illinois Wesleyan       .1935-40         Bradford, Ronnie (CB), Colorado       .1996         Butler, John (B), Tennessee       .1944         Clement, John (B), Southern Methodist       .1941         Fleming, Jamell (CB), Oklahoma       .2012-13         Granger, Charles (G/T), Southern       .1961         Grice, Marion (RB), Arizona State       .2014	Prentice, Travis (RB), Miami (Ohio)         .2002           Rhodes, Kerry (FS), Louisville         .2010-12           Schillinger, Andy (WR), Miami (Ohio)         .1988-89           Sims, Ken (CB), Iowa         .1987           Williams, Tramon (CB), Louisiana Tech         .2017           26         Apolskis, Ray (T), Marquette (also wore #69, 75)         .1941-42,	Bush, Michael (RB), Louisville         2014           Carter, Joe (E), Southern Methodist         .1945           Clemons, Chris (S), Clemson         2014-15           Cosner, Don (B), Montana State         1939           Doyle, Ted (E), Nebraska         1944           Edmonds, Chase (RB), Fordham         2018           Harris, Quentin (S), Syracuse         2002-05           Hobley, Liffort (DB), Louisiana State         1985           Holloway, Johnny (CB), Kansas         1987           Howard, Ty (CB), Orio State (also wore #27)         1997-98           Keys, Brady (DB), Colorado State         1966
Wilson, Adrian (SS), North Carolina State (also wore #24) . 2001-12 Zenner, Zach (RB), South Dakota State	Prentice, Travis (RB), Miami (Ohio)         .2002           Rhodes, Kerry (FS), Louisville         .2010-12           Schillinger, Andy (WR), Miami (Ohio)         .1988-89           Sims, Ken (CB), Iowa         .1987           Williams, Tramon (CB), Louisiana Tech         .2017           26         Apolskis, Ray (T), Marquette (also wore #69, 75)         .1941-42,	Bush, Michael (RB), Louisville         .2014           Carter, Joe (E), Southern Methodist         .1945           Clemons, Chris (S), Clemson         .2014-15           Cosner, Don (B), Montana State         .1939           Doyle, Ted (E), Nebraska         .1944           Edmonds, Chase (RB), Fordham         .2018-           Holmords, Chase (RB), Fordham         .202-05           Hobley, Liffort (DB), Louisiana State         .1985           Holloway, Johnny (CB), Kansas         .1987           Houran, Scott (WR), Oregon         .1936           Howard, Ty (CB), Olio State (also wore #27)         .1997-98           Keys, Brady (DB), Colorado State         .1966           Lynch, Lorenzo (DB), California State-Sacramento         .1990-95
Wilson, Adrian (SS), North Carolina State (also wore #24)         2001-12           Zenner, Zach (RB), South Dakota State         .2019           Z3         Abdullah, Hamza (S), Washington State (also wore #21, 41)         2009-11           Alford, Robert (CB), Southeastern Louisiana         .2019           Benwikere, Bene (CB), San Jose State         .2018           Blazine, Tony (T), Illinois Wesleyan         .935-40           Bradford, Ronnie (CB), Colorado         .1996           Butler, John (B), Tennessee         .1944           Clement, John (B), Southern Methodist         .1941           Heming, Jamell (CB), Oklahoma         2012-13           Granger, Charles (G/T), Southern         .1961           Grice, Marion (RB), Arizona State         .2014           Hearst, Garzison (RB), Georgia         .1993-95           Hunter, Darrell (CB), Miami (Ohio)         .2006	Prentice, Travis (RB), Miami (Ohio)         .2002           Rhodes, Kerry (FS), Louisville         .2010-12           Schillinger, Andy (WR), Miami (Ohio)         .1988-89           Sims, Ken (CB), Iowa         .1987           Williams, Tramon (CB), Louisiana Tech         .2017           26         Apolskis, Ray (T), Marquette (also wore #69, 75)         .1941-42,           Gogue, George (B), Stanford         .1930           Brown, J.B. (DB), Manyland         .1993           Cecil, Chuck (FS), Arizona         .1993           Colbert, Rondy (DB), Lamar         .1977           Cook, Dave (B), Illinois         .1934-36           Crump, Dwayne (DB), Fresno State         .1973-76           Dougherty, Phil (C), Santa Clara         .1938	Bush, Michael (RB), Louisville         2014           Carter, Joe (E), Southern Methodist         1945           Clemons, Chris (S), Clemson         2014-15           Cosner, Don (B), Montana State         1939           Doyle, Ted (E), Nebraska         1944           Edmonds, Chase (RB), Fordham         2018-           Harris, Quentin (S), Syracuse         2002-05           Hobley, Liffort (DB), Louisiana State         1985           Holloway, Johnny (ED), Karasa         1987           Holman, Scott (WR), Oregon         1986           Howard, Ty (CB), Ohio State (also wore #27)         1997-98           Keys, Brady (DB), Colorado State         1966           Lynch, Lorenzo (DB), California State-Sacramento         1990-95           Martin, John (B), Oklahoma         1941-44
Wilson, Adrian (SS), North Carolina State (also wore #24) . 2001-12 Zenner, Zach (RB), South Dakota State	Prentice, Travis (RB), Miami (Ohio)         .2002           Rhodes, Kerry (FS), Louisville         .2010-12           Schillinger, Andy (WR), Miami (Ohio)         .1988-89           Sims, Ken (CB), Iowa         .1987           Williams, Tramon (CB), Louisiana Tech         .2017           26         Apolskis, Ray (T), Marquette (also wore #69, 75)         .1941-42,           Bogue, George (B), Stanford         .1930           Brown, J.B. (DB), Maryland         .1998           Cecil, Chuck (FS), Arizona         .1993           Colbert, Rondy (DB), Lamar         .1977           Cook, Dave (B), Illinois         .193-36           Crump, Dwayne (DB), Fresno State         .1973-76           Dougherty, Phil (C), Santa Clara         .1938           Downs, Michael (FS), Rice         .1989	Bush, Michael (RB), Louisville         .2014           Carter, Joe (E), Southern Methodist         .1945           Clemons, Chris (S), Clemson         .2014-15           Cosner, Don (B), Montana State         .1939           Doyle, Ted (E), Nebraska         .1944           Edmonds, Chase (RB), Fordham         .2018           Harris, Quentin (S), Syracuse         .2002-05           Hobley, Liffort (DB), Louisiana State         .1987           Holloway, Johnny (CB), Kansas         .1987           Howard, Ty (CB), Orio State (also wore #27)         .1997-98           Howard, Ty (CB), Olio State (also wore #27)         .1960-95           Martin, John (B), Oklahoma         .1941-44           McDonnell, Mickey (B), None (also wore #44)         .1925-30
Wilson, Adrian (SS), North Carolina State (also wore #24) . 2001-12 Zenner, Zach (RB), South Dakota State	Prentice, Travis (RB), Miami (Ohio)         .2002           Rhodes, Kerry (FS), Louisville         .2010-12           Schillinger, Andy (WR), Miami (Ohio)         .1988-89           Sims, Ken (CB), Iowa         .1987           Williams, Tramon (CB), Louisiana Tech         .2017           26         Apolskis, Ray (T), Marquette (also wore #69, 75)         .1941-42, "45-50           Bogue, George (B), Stanford         .1930           Brown, J.B. (DB), Maryland         .1998           Cecil, Chuck (FS), Arizona         .1993           Colbert, Rondy (DB), Lamar         .1977           Crump, Dwayne (DB), Fresno State         .1973-76           Dougherty, Phil (C), Santa Clara         .1938           Downs, Michael (FS), Rice         .1998           Field, Amod (WR), Montclair State         .1990-91	Bush, Michael (RB), Louisville         .2014           Carter, Joe (E), Southern Methodist         .1945           Clemons, Chris (S), Clemson         .2014-15           Cosner, Don (B), Montana State         .1939           Doyle, Ted (E), Nebraska         .1944           Edmonds, Chase (RB), Fordham         .2018           Harris, Quentin (S), Syracuse         .2002-05           Hobley, Liffort (DB), Louisiana State         .1987           Holloway, Johnny (CB), Kansas         .1987           Holman, Scott (WR), Oregon         .1986           Howard, Ty (CB), Olio State (also wore #27)         .1997-98           Keys, Brady (DB), Colorado State         .1966           Lynch, Lorenzo (DB), California State-Sacramento         .1990-95           Martin, John (B), Oklahoma         1941-44           McDonnell, Mickey (B), None (also wore #44)         .1925-30           McUrrell, Adrian (RB), West Virginia         1998-99
Wilson, Adrian (SS), North Carolina State (also wore #24) . 2001-12 Zenner, Zach (RB), South Dakota State	Prentice, Travis (RB), Miami (Ohio)         2002           Rhodes, Kerry (FS), Louisville         2010-12           Schillinger, Andy (WR), Miami (Ohio)         1988-89           Sims, Ken (CB), Iowa         1987           Williams, Tramon (CB), Louisiana Tech         2017           26         Apolskis, Ray (T), Marquette (also wore #69, 75)         1941-42,           Bogue, George (B), Stanford         1930           Brown, J.B. (DB), Manyland         1993           Cecil, Chuck (FS), Arizona         1993           Colbert, Rondy (DB), Lamar         1977           Cook, Dave (B), Illinois         1934-36           Crump, Dwayne (DB), Fresno State         1973-76           Dougherty, Phil (C), Santa Clara         1938           Downs, Michael (FS), Rice         1989           Field, Amod (WR), Montclair State         1990-91           Fisher, Mile (WR), Baylor         1981	Bush, Michael (RB), Louisville         2014           Carter, Joe (E), Southern Methodist         1945           Clemons, Chris (S), Clemson         2014-15           Cosner, Don (B), Montana State         1939           Doyle, Ted (E), Nebraska         1944           Edmonds, Chase (RB), Fordham         2018           Harris, Quentin (S), Syracus         2002-05           Hollew, Liffort (DB), Louisiana State         1985           Holloway, Johnny (CB), Kansas         1987           Holman, Scott (WR), Oregon         1986           Howard, Ty (CB), Ohio State (also wore #27)         1997-98           Keys, Brady (DB), Colorado State         1966           Lynch, Lorenzo (DB), California State-Sacramento         1990-99           Martin, John (B), Oklahoma         1941-44           McDonnell, Mickey (B), None (also wore #44)         1925-30           Murrell, Adrian (RB), West Virginia         1998-99           Rodgers-Cromartie, Dominique (CB), Tennessee State         2008-10
Wilson, Adrian (SS), North Carolina State (also wore #24)         2001-12           Zenner, Zach (RB), South Dakota State         .2019           23         Abdullah, Hamza (S), Washington State (also wore #21, 41)         .2009-11           Alford, Robert (CB), Southeastern Louisiana         .2019-12           Benwikere, Bene (CB), San Jose State         .2018           Blazine, Tony (T), Illinois Wesleyan         .1935-40           Bradford, Ronnie (CB), Colorado         .1996           Brutler, John (B), Southern Methodist         .1944           Llement, John (B), Southern Methodist         .1941           Granger, Charles (G/T), Southern         .1961           Grice, Marion (RB), Arizona State         .2014           Hearst, Garrison (RB), Georgia         .1993-95           Hunter, Darrell (CB), Miami (Ohio)         .2006           Johnson, Chris (RB), East Carolina         2015-17           McCann, Bryan (S), Southern Methodist         .2013           McCee, Dell (CB), Auburn (also wore #24)         1996-98	Prentice, Travis (RB), Miami (Ohio)         2002           Rhodes, Kerry (FS), Louisville         2010-12           Schillinger, Andy (WR), Miami (Ohio)         1988-89           Sims, Ken (CB), Iowa         1987           Williams, Tramon (CB), Louisiana Tech         2017           26         Apolskis, Ray (T), Marquette (also wore #69, 75)         1941-42,           Bogue, George (B), Stanford         1930           Brown, J.B. (DB), Maryland         1998           Ccil, Chuck (FS), Arizona         1993           Colbert, Rondy (DB), Lamar         1977           Cook, Dave (B), Illinois         193-36           Crump, Dwayne (DB), Fresno State         1973-76           Dougherty, Phil (C), Sarta Clara         1938           Downs, Michael (FS), Rice         1989           Field, Amod (WR), Montclair State         1990-91           Fisher, Mike (WR), Baylor         1981           Handler, Phil (G), Texas Christian (also wore #32, 46). 1930-36	Bush, Michael (RB), Louisville
Wilson, Adrian (SS), North Carolina State (also wore #24)         2001-12           Zenner, Zach (RB), South Dakota State         .2019           23         Abdullah, Hamza (S), Washington State (also wore #21, 41)         2009-11           Alford, Robert (CB), Southeastern Louisiana         .2019-11           Berwikere, Bene (CB), San Jose State         .2018           Blazine, Tony (T), Illinois Wesleyan         .1935-40           Bradford, Ronnie (CB), Colorado         .1996           Butler, John (B), Fennessee         .1944           Clement, John (B), Southern Methodist         .1941           Fleming, Jamell (CB), Oklahoma         .2012-13           Granger, Charles (G/T), Southern         .1961           Grice, Marion (RB), Arizona State         .2014           Hearst, Garrison (RB), Georgia         1993-95           Hunter, Darrell (CB), Miami (Ohio)         .2006           Johnson, Chris (RB), East Carolina         2015-17           McGen, Bryan (S), Southern Methodist         .2013           McGee, Dell (CB), Auburn (also wore #24)         .1996-98           Mehringer, Pete (T), Kansas (also wore #24)         .1996-98	Prentice, Travis (RB), Miami (Ohio)	Bush, Michael (RB), Louisville
Wilson, Adrian (SS), North Carolina State (also wore #24) . 2001-12 Zenner, Zach (RB), South Dakota State	Prentice, Travis (RB), Miami (Ohio)         2002           Rhodes, Kerry (FS), Louisville         2010-12           Schillinger, Andy (WR), Miami (Ohio)         1988-89           Sims, Ken (CB), Iowa         1987           Williams, Tramon (CB), Louisiana Tech         2017           26         Apolskis, Ray (T), Marquette (also wore #69, 75)         .1941-42,           "45-50         "45-50           Bogue, George (B), Stanford         1930           Brown, J.B. (DB), Manyland         1998           Cecil, Chuck (FS), Arizona         1993           Colbert, Rondy (DB), Lamar         1977           Cougherty, Rondy (DB), Fresno State         1973-76           Dougherty, Phil (C), Santa Clara         1938           Downs, Michael (FS), Rice         1989           Field, Amod (WR), Montclair State         1990-91           Fisher, Mike (WR), Baylor         1981           Handler, Phil (G), Texas Christian (also wore #32, 46)         1930-36           Heidel, Jimmy (DB), Mississippi         1.966           Heidel, Jimmy (DB), Mississippi         2007-08	Bush, Michael (RB), Louisville
Wilson, Adrian (SS), North Carolina State (also wore #24)         2001-12           Zenner, Zach (RB), South Dakota State         .2019           23         Abdullah, Hamza (S), Washington State (also wore #21, 41)         .2009-11           Alford, Robert (CB), Southeastern Louisiana         .2019-12           Benwikere, Bene (CB), San Jose State         .2018           Blazine, Tony (T), Illinois Wesleyan         .1935-40           Bradford, Ronnie (CB), Colorado         .1996           Brutler, John (B), Tennessee         .1944           Clement, John (B), Southern Methodist         .1941           Fleming, Jamell (CB), Oklahoma         .2012-13           Granger, Charles (G/T), Southern         .1961           Grice, Marion (RB), Arizona State         .2014           Hearst, Garrison (RB), Georgia         .1993-95           Hunter, Darrell (CB), Miami (Ohio)         .2006           Johnson, Chris (RB), East Carolina         .2015-17           McCann, Bryan (S), Southern Methodist         .2013           McCane, Bryan (S), Southern Methodist         .2013           McCape, Dell (CB), Musurn (also wore #19)         .193-69           Mehringer, Pete (T), Kansas (also wore #19)         .193-69           Mehringer, Pete (T), Kansas (also wore #19)         .193-68           Paremore, Bob (RB), F	Prentice, Travis (RB), Miami (Ohio)         2002           Rhodes, Kerry (FS), Louisville         2010-12           Schillinger, Andy (WR), Miami (Ohio)         1988-89           Sims, Ken (CB), Iowa         1987           Williams, Tramon (CB), Louisiana Tech         2017           26         Apolskis, Ray (T), Marquette (also wore #69, 75)         1941-42,           Bogue, George (B), Stanford         1930           Brown, J.B. (DB), Manyland         1993           Cecil, Chuck (FS), Arizona         1993           Colbert, Rondy (DB), Lamar         1977           Cook, Dave (B), Illinois         1934-36           Crump, Dwayne (DB), Fresno State         1973-76           Dougherty, Phil (C), Santa Clara         1938           Downs, Michael (FS), Rice         1989           Field, Amod (WR), Montclair State         1990-91           Fisher, Mike (WR), Baylor         1981           Handler, Phil (G), Texas Christian (also wore #32, 46)         1930-36           Heidel, Jimmy (DB), Mississippi         1966           Huttz, George (DT), Southern Mississippi         1962	Bush, Michael (RB), Louisville
Wilson, Adrian (SS), North Carolina State (also wore #24)         2001-12           Zenner, Zach (RB), South Dakota State         .2019           23         Abdullah, Hamza (S), Washington State (also wore #21, 41)         2009-11           Alford, Robert (CB), Southeastern Louisiana         .2019-11           Berwikere, Bene (CB), San Jose State         .2018           Blazine, Tony (T), Illinois Wesleyan         .1935-40           Bradford, Ronnie (CB), Colorado         .1996           Butler, John (B), Fonnessee         .1944           Clement, John (B), Southern Methodist         .1941           Fleming, Jamell (CB), Oklahoma         .2012-13           Granger, Charles (G/T), Southern         .1961           Grick, Marion (RB), Arizona State         .2014           Hearst, Garrison (RB), Georgia         1993-95           Hunter, Darrell (CB), Miami (Ohio)         .2006           Johnson, Chris (RB), East Carolina         2015-17           McGee, Dell (CB), Musin (Sissisippi         .2010           McGen, Dell (CB), Auburn (also wore #24)         1996-98           McGee, Pete (T), Kansas (also wore #19)         1934-36           Paremore, Bob (RB), Florida A&M         1963-94           Peterson, Adrian (RB), Oklahoma         .2017	Prentice, Travis (RB), Miami (Ohio)	Bush, Michael (RB), Louisville
Wilson, Adrian (SS), North Carolina State (also wore #24) . 2001-12 Zenner, Zach (RB), South Dakota State	Prentice, Travis (RB), Miami (Ohio)         2002           Rhodes, Kerry (FS), Louisville         2010-12           Schillinger, Andy (WR), Miami (Ohio)         1988-89           Sims, Ken (CB), Iowa         1987           Williams, Tramon (CB), Louisiana Tech         2017           26         Apolskis, Ray (T), Marquette (also wore #69, 75)         .1941-42,           Gogue, George (B), Stanford         1930           Brown, J.B. (DB), Maryland         .1993           Cecil, Chuck (FS), Arizona         .1993           Colbert, Rondy (DB), Lamar         .1977           Cougherty, Rondy (DB), Lemar         .1973-76           Dougherty, Phil (C), Santa Clara         .1933           Downs, Michael (FS), Rice         .1988           Field, Amod (WR), Montclair State         .1990-91           Fisher, Mike (WR), Baylor         .1981           Handler, Phil (G), Texas Christian (also wore #32, 46)         .1936           Heidel, Jimmy (DB), Mississippi         .1966           Hood, Roderick (CB), Alabama (also wore #49)         .2007-08           Hutz, George (DT), Southern Mississippi         .1962           Johnson, Rashad (S), Alabama (also wore #49)         .2000-02	Bush, Michael (RB), Louisville
Wilson, Adrian (SS), North Carolina State (also wore #24) . 2001-12 Zenner, Zach (RB), South Dakota State	Prentice, Travis (RB), Miami (Ohio)         2002           Rhodes, Kerry (FS), Louisville         2010-12           Schillinger, Andy (WR), Miami (Ohio)         1988-89           Sims, Ken (CB), Iowa         1987           Williams, Tramon (CB), Louisiana Tech         2017           26         Apolskis, Ray (T), Marquette (also wore #69, 75)         1941-42,           Bogue, George (B), Stanford         1930           Brown, J.B. (DB), Manyland         1993           Cecil, Chuck (FS), Arizona         1993           Colbert, Rondy (DB), Lamar         1977           Cow, Dave (B), Illinois         1934-36           Crump, Dwayne (DB), Fresno State         1973-76           Dougherty, Phil (C), Santa Clara         1938           Downs, Michael (FS), Rice         1989           Field, Amod (WR), Montclair State         1990-91           Fisher, Mile (WR), Baylor         1981           Handler, Phil (G), Texas Christian (also wore #32, 46)         1930-36           Heidel, Jimmy (DB), Mississippi         1966           Hood, Roderick (CB), Aubum         2007-08           Hultz, George (DT), Southern Mississippi         1962           Johnson, Rashad (S), Alabama (also wore #37)         1995	Bush, Michael (RB), Louisville
Wilson, Adrian (SS), North Carolina State (also wore #24) . 2001-12 Zenner, Zach (RB), South Dakota State	Prentice, Travis (RB), Miami (Ohio)	Bush, Michael (RB), Louisville
Wilson, Adrian (SS), North Carolina State (also wore #24) . 2001-12 Zenner, Zach (RB), South Dakota State	Prentice, Travis (RB), Miami (Ohio)	Bush, Michael (RB), Louisville
Wilson, Adrian (SS), North Carolina State (also wore #24) . 2001-12 Zenner, Zach (RB), South Dakota State	Prentice, Travis (RB), Miami (Ohio)	Bush, Michael (RB), Louisville
Wilson, Adrian (SS), North Carolina State (also wore #24) . 2001-12 Zenner, Zach (RB), South Dakota State	Prentice, Travis (RB), Miami (Ohio)	Bush, Michael (RB), Louisville
Wilson, Adrian (SS), North Carolina State (also wore #24) . 2001-12 Zenner, Zach (RB), South Dakota State	Prentice, Travis (RB), Miami (Ohio)	Bush, Michael (RB), Louisville
Wilson, Adrian (SS), North Carolina State (also wore #24) . 2001-12 Zenner, Zach (RB), South Dakota State	Prentice, Travis (RB), Miami (Ohio)	Bush, Michael (RB), Louisville
Wilson, Adrian (SS), North Carolina State (also wore #24) . 2001-12 Zenner, Zach (RB), South Dakota State	Prentice, Travis (RB), Miami (Ohio)	Bush, Michael (RB), Louisville
Wilson, Adrian (SS), North Carolina State (also wore #24) . 2001-12 Zenner, Zach (RB), South Dakota State	Prentice, Travis (RB), Miami (Ohio)	Bush, Michael (RB), Louisville
Wilson, Adrian (SS), North Carolina State (also wore #24) . 2001-12 Zenner, Zach (RB), South Dakota State	Prentice, Travis (RB), Miami (Ohio)	Bush, Michael (RB), Louisville
Wilson, Adrian (SS), North Carolina State (also wore #24) . 2001-12 Zenner, Zach (RB), South Dakota State	Prentice, Travis (RB), Miami (Ohio)	Bush, Michael (RB), Louisville
Wilson, Adrian (SS), North Carolina State (also wore #24) . 2001-12 Zenner, Zach (RB), South Dakota State	Prentice, Travis (RB), Miami (Ohio)	Bush, Michael (RB), Louisville
Wilson, Adrian (SS), North Carolina State (also wore #24) . 2001-12 Zenner, Zach (RB), South Dakota State	Prentice, Travis (RB), Miami (Ohio)	Bush, Michael (RB), Louisville
Wilson, Adrian (SS), North Carolina State (also wore #24) . 2001-12 Zenner, Zach (RB), South Dakota State	Prentice, Travis (RB), Miami (Ohio)	Bush, Michael (RB), Louisville
Wilson, Adrian (SS), North Carolina State (also wore #24) . 2001-12 Zenner, Zach (RB), South Dakota State	Prentice, Travis (RB), Miami (Ohio)	Bush, Michael (RB), Louisville
Wilson, Adrian (SS), North Carolina State (also wore #24) . 2001-12 Zenner, Zach (RB), South Dakota State	Prentice, Travis (RB), Miami (Ohio)	Bush, Michael (RB), Louisville
Wilson, Adrian (SS), North Carolina State (also wore #24) . 2001-12 Zenner, Zach (RB), South Dakota State	Prentice, Travis (RB), Miami (Ohio)	Bush, Michael (RB), Louisville
Wilson, Adrian (SS), North Carolina State (also wore #24) . 2001-12 Zenner, Zach (RB), South Dakota State	Prentice, Travis (RB), Miami (Ohio)	Bush, Michael (RB), Louisville
Wilson, Adrian (SS), North Carolina State (also wore #24) . 2001-12 Zenner, Zach (RB), South Dakota State	Prentice, Travis (RB), Miami (Ohio)	Bush, Michael (RB), Louisville
Wilson, Adrian (SS), North Carolina State (also wore #24) . 2001-12 Zenner, Zach (RB), South Dakota State	Prentice, Travis (RB), Miami (Ohio)	Bush, Michael (RB), Louisville
Wilson, Adrian (SS), North Carolina State (also wore #24) . 2001-12 Zenner, Zach (RB), South Dakota State	Prentice, Travis (RB), Miami (Ohio)	Bush, Michael (RB), Louisville
Wilson, Adrian (SS), North Carolina State (also wore #24) . 2001-12 Zenner, Zach (RB), South Dakota State	Prentice, Travis (RB), Miami (Ohio)	Bush, Michael (RB), Louisville

Monahan, Regis (G), Ohio State	McDonald, Brandon (CB), Memphis	77
Moore, Ronald (RB), Pittsburg State (Kan.) (also wore #20) 1993-94, '97	Morrow, Harold (FB), Auburn	37
Morrow, John (G), Kearney State 1937-38	Murphy, Jr., Byron (CB), Washington 2019-	Allen, Jeff (DB), Iowa State
Person, Ara (TE), Morgan State	Olszewski, Johnny (B), California (also wore #36) 1953-57	Bell, Yeremiah (S), Eastern Kentucky
Peterson, Ken (B), Gonzaga	Okoniewski, Steve (DT), Washington (also wore #36) 1976	Centers, Larry (RB), Stephen F. Austin
Shelby, Willie (RB), Alabama	Pappio, Joe (B), Haskell	Considine, Sean (S), Iowa
Simas, Bill (B), St. Mary's (Calif.)	Powell, William (RB), Kansas State	Cowan, Larry (RB), Jackson State
Taylor, Stepfan (RB), Stanford 2013-16	Russell, Doug (B), Kansas State (also wore #12, 32) 1934-39	Dixon, Brian (CB), NW Missouri State
White, Anthony (RB), Kentucky	Scobey, Josh (RB), Kansas State	Fischer, Pat (DB), Nebraska 1961-67
White, Paul (RB), Texas-El Paso	Semes, Bernie (B), Duquesne	Foster, D.J. (RB), Arizona State
31	Walker, Quentin (RB), Virginia	Geri, Joe (B), Georgia
Ashton, Josh (RB), Tulsa	Williams, Kerwynn (RB), Utah State 2014-17 Willingham, Larry (DB), Auburn	Goodman, Don (RB), Cincinnati (also wore #40)1987
Banjo, Chris (S), Southern Methodist (also wore #38) 2019-	Yablonski, Ventan (B), Columbia	Greene, Ken (DB), Washington State 1978-82
Beatty, Chuck (DB), North Texas State	rabionski, ventan (b), columbia	Guidry, Kevin (CB), Louisiana State
Bethel, Justin (CB), Presbyterian (also wore #28) 2012-17	34	Jones, Tony (DB), Syracuse (also wore #26)
Brown, Rod (FB), North Carolina State 1997-98	Clark, Jessie (RB), Arkansas	King, Emmett (B), None
Cromartie, Antonio (CB), Florida State	Glassgow, Willis (B), Iowa	Mayes, Adrian (SS), Louisiana State
Daanen, Jerry (WR), Miami (Fla.) (also wore #41) 1968-70	Griffith, Robert (FS), San Diego State 2005-06	Milligan, Hanik (SS), Houston
Davis, Jerry (B), Southeast Louisiana 1948-51	Harder, Pat (B), Wisconsin	Moore, Ricky (FB), Alabama
Failing, Fred (G), Central J.C. (Kan.)	Heater, Don (RB), Montana Tech1972	Owens, Mary (WR), San Diego State
Fain, Richard (DB), Florida1991	Hickman, Larry (B), Baylor1959	Paul, Don (DB/HB), Washington State (also wore #22) 1950-53
Ferrell, Earl (RB), East Tennessee State 1982-89	Hightower, Tim (RB), Richmond 2008-10	Philpott, Dean (B), Fresno State1958
Field, Harry (T), Oregon State	Hoage, Terry (S), Georgia	Rose, Gene (DB), Wisconsin (also wore #38) 1929-32
Fife, Ralph (G), Pittsburgh	Hunter, Monty (DB), Salem College	Schwall, Vic (B), Northwestern (also wore #89) 1947-50
Fitzgibbon, Paul (B), Creighton	Jackson, Dexter (FS), Florida State	Self, Clarence (B), Wisconsin
Hammack, Malcolm (RB), Florida	Jones, Steve (RB), Duke	Spinks, Jack (G), Alcorn A&M
Harris, Odie (DB), Sam Houston State	Jue, Bhawoh (S), Penn State	Stewart, Vaughan (C), Alabama1943
Johnson, David (RB), Northern Iowa	Koman, William (LB), North Carolina	Wilson, Mike (DB), Western Illinois
Johnston, Jimmy (B), Washington	Miller, Harlan (CB/S), SE Louisiana	Woodeshick, Tom (RB), West Virginia1972
Marshall, Richard (CB), Fresno State	Mumford, Tony (RB), Penn State	38
Shipp, Marcel (RB), Massachusetts	Panelli, John (FB/LB), Notre Dame	Amerson, David (CB), North Carolina State2018
Symank, John (DB), Florida	Parmele, Jalen (RB), Toledo	Banjo, Chris (S), Southern Methodist (also wore #31) 2019-
Terry, Ryan (RB), Iowa	Rooney, Cobb (E), None	Burns, Leon (RB), California State-Long Beach
Tinsley, Gaynell (E), Louisiana State (also wore #11, 49)	Rosema, Rocky (LB), Michigan	Carter, Dyshod (CB), Kansas State (also wore #22 and #35) 2004
1937-38, '40	Thompson, Anthony (RB), Indiana 1990-92	Crass, Bill (B), Louisiana State
Tinsley, Jess (T), Louisiana State (also wore #21) 1929-33	Thompson, Jalen (S), Washington State	Dunstan, Elwyn (T), Portland 1938-39
Weaver, Charles (G), Chicago (also wore #32)1930	Tipton, Howard (B), Southern California (also wore #27) 1933-37	Ellington, Andre (RB), Clemson 2013-17
Wilson, Gordon (C), Texas Mines 1942-43, '45	Williams, Ryan (RB), Virginia Tech 2011-13	Harris, Kenny (DB), North Carolina State
Wright, Jason (RB), Northwestern 2009-10	35	Nelson, Lee (S), Florida State
32		Rose, Gene (DB), Wisconsin (also wore #37) 1929-32
Anderson, Ottis (RB), Miami (Fla.) 1979-86	Arenas, Javier (CB), Alabama	Sabados, Andy (G), Citadel
Baker, Budda (S), Washington (also wore #36) 2017-	Brooks, Cariel (CB), Adams State	Scales, Hurles (DB), North Texas State
Banonis, Vince (C), Detroit (also wore #11) 1942, '46-50	Carter, Dyshod (CB), Kansas State (also wore #22 and #38) 2004	Triplett, Bill (RB), Miami (Ohio)
Broughton, Nehemiah (FB), The Citadel	Celestin, Oliver (SS), Texas Southern	Ward, Jonathan (RB), Central Michigan 2020-
Butler, Crezdon (CB), Clemson (also wore #22) 2011-12	Childress, Joe (RB), Auburn	Zordich, Michael (S), Penn State
Coleman, Derrick (FB), UCLA	Duggins, George (E), Purdue (also wore #43)	` '
Croom, Larry (RB), Nevada-Las Vegas	Evans, Dick (E), Iowa (also wore #28)	39
Daddio, Bill (E), Pittsburgh 1941-42	Griffin, Jeff (CB), Utah	Belden, Charles (B), St. Mary's (Calif.) (also wore #25) 1929-31
Deskin, Versil (E), Drake (also wore #45) 1935-39		Bronson, John (TE/FB), Penn State (also wore #85) 2005-06
Deskin, Versil (E), Drake (also wore #45)	Kochel, Mike (G), Fordham	Bouka, Elie (CB), Calgary2016
Flagler, Terrence (RB), Clemson	Kochel, Mike (G), Fordham1939	Bouka, Elie (CB), Calgary2016 Curcillo, Tony (B), Ohio State1953
Flagler, Terrence (RB), Clemson	Kochel, Mike (G), Fordham.       1939         Kreider, Dan (FB), New Hampshire.       2009         Maple, Howard (B), Oregon State       1930         Masters, Walt (0B), Pennsylvania (also wore #40)       1943-44	Bouka, Elie (CB), Calgary       .2016         Curcillo, Tony (B), Ohio State       .1953         DeCorrevant, Bill (B), Northwestern       .1947-48
Flagler, Terrence (RB), Clemson	Kochel, Mike (G), Fordham.     1939       Kreider, Dan (FB), New Hampshire.     2009       Maple, Howard (B), Oregon State     1930       Masters, Walt (QB), Pennsylvania (also wore #40).     1943-44       Mimbs, Robert (RB), Kansas     1988	Bouka, Elie (CB), Calgary.     2016       Curcillo, Tony (B), Ohio State.     1953       DeCorrevant, Bill (B), Northwestern     1947-48       Drulis, Al (B), Temple     1945-46
Flagler, Terrence (RB), Clemson.       1990-91         Gray, Oscar (FB), Arkansas.       1.995         Grosvernor, George (B), Colorado       1936-37         Handler, Phil (G), Texas Christian (also wore #26, 32)       1930-36         Harrison, Reggie (RB), Cincinnati       .1974	Kochel, Mike (G), Fordham.       1939         Kreider, Dan (FB), New Hampshire.       2009         Maple, Howard (B), Oregon State       1930         Masters, Walt (QB), Pennsylvania (also wore #40).       1943-44         Mimbs, Robert (RB), Kansas       1988         Otis, Jim (RB), Ohio State       1973-78	Bouka, Elie (CB), Calgary.       2016         Curcillo, Tony (B), Ohio State.       .1953         DeCorrevant, Bill (B), Northwestern       .1947-48         Drulis, Al (B), Temple       .1945-46         Edwards, Cid (RB), Tennessee State.       .1968-71
Flagler, Terrence (RB), Clemson.       1990-91         Gray, Oscar (FB), Arkansas       1.995         Grosvernor, George (B), Colorado       1936-37         Handler, Phil (G), Texas Christian (also wore #26, 32)       1930-36         Harrison, Reggie (RB), Cincinnati       1.974         Harvey, Frank (FB), Georgia       1.994	Kochel, Mike (G), Fordham.     1939       Kreider, Dan (FB), New Hampshire.     2009       Maple, Howard (B), Oregon State     1930       Masters, Walt (QB), Pennsylvania (also wore #40).     1943-44       Mimbs, Robert (RB), Kansas.     1988       Otis, Jim (RB), Ohio State.     1973-78       Penny, Elijhaa (RB), Idaho.     2017	Bouka, Elie (CB), Calgary.       2016         Curcillo, Tony (B), Ohio State.       1953         DeCorrevant, Bill (B), Northwestern       1947-48         Drulis, Al (B), Temple       1945-46         Edwards, Cid (RB), Tennessee State.       1968-71         Harrell, Willard (RB), Pacific.       1978-84
Flagler, Terrence (RB), Clemson.     1990-91       Gray, Oscar (FB), Arkansas     1.995       Grosvernor, George (B), Colorado     1936-37       Handler, Phil (G), Texas Christian (also wore #26, 32)     1930-36       Harrison, Reggie (RB), Cincinnati     1.974       Harvey, Frank (FB), Georgia     1.994       Hayden, Leo (RB), Ohio State.     1972-73	Kochel, Mike (G), Fordham.     1939       Kreider, Dan (FB), New Hampshire.     2009       Maple, Howard (B), Oregon State     1930       Masters, Walt (QB), Pennsylvania (also wore #40)     1943-44       Mimbs, Robert (RB), Kansas     1988       Otis, Jim (RB), Ohio State     1973-78       Penny, Elijhaa (RB), Idaho     2017       Pleasant, Eddie (S), Oregon     2018	Bouka, Elie (CB), Calgary.     2016       Curcillo, Tony (B), Ohio State.     1953       DeCorrevant, Bill (B), Northwestern     1947-48       Drulis, Al (B), Temple     1945-46       Edwards, Cid (RB), Tennessee State.     1968-71       Harrell, Willard (RB), Pacific.     1978-84       Henessey, Brian (RB), Bucknell     1994
Flagler, Terrence (RB), Clemson	Kochel, Mike (G), Fordham.       1939         Kreider, Dan (FB), New Hampshire.       2009         Maple, Howard (B), Oregon State       1930         Masters, Walt (QB), Pennsylvania (also wore #40).       1943-44         Mimbs, Robert (RB), Kansas.       1988         Otis, Jim (RB), Ohio State       1973-78         Penny, Elijhaa (RB), Idaho.       2017         Pleasant, Eddie (S), Oregon       2018         Riley, Curtis (CB), Fresno State       2020	Bouka, Elie (CB), Calgary.         2016           Curcillo, Tony (B), Ohio State.         1953           DeCorrevant, Bill (B), Northwestern         1947-48           Drulis, Al (B), Temple         1945-46           Edwards, Cid (RB), Tennessee State.         1968-71           Harrell, Willard (RB), Pacific.         1978-84           Henesey, Brian (RB), Bucknell         1994           Hughes, Robert (RB), Notre Dame         2014
Flagler, Terrence (RB), Clemson	Kochel, Mike (G), Fordham.         1939           Kreider, Dan (FB), New Hampshire.         2009           Maple, Howard (B), Oregon State         1930           Masters, Walt (QB), Pennsylvania (also wore #40).         1943-44           Mimbs, Robert (RB), Kansas         1988           Oits, Jim (RB), Ohio State         1973-78           Penny, Elijhaa (RB), Idaho         2017           Pleasant, Eddie (S), Oregon         2018           Riley, Curtis (CB), Fresno State         2020           Rogers, Glynn (G), Texas Christian         1939	Bouka, Elie (CB), Ćalgary.         2016           Curcillo, Tony (B), Ohio State.         1953           DeCorrevant, Bill (B), Northwestern         1947-48           Drulis, Al (B), Temple         1945-46           Edwards, Cid (RB), Tennessee State.         1968-71           Harrell, Willard (RB), Pacific.         1978-84           Henesey, Brian (RB), Bucknell         1994           Hughes, Robert (RB), Notre Dame         2014           Johnson, Johnny (RB), San Jose State         1990-92           McKinley, Dennis (FB), Mississippi State         1999-2002
Flagler, Terrence (RB), Clemson. 1990-91   Gray, Oscar (FB), Arkansas	Kochel, Mike (G), Fordham.         1939           Kreider, Dan (FB), New Hampshire.         2009           Maple, Howard (B), Oregon State         1930           Masters, Walt (QB), Pennsylvania (also wore #40).         1943-44           Mimbs, Robert (RB), Kansas.         1988           Otis, Jim (RB), Ohio State.         1973-78           Penny, Etijhaa (RB), Idaho.         2017           Pleasant, Eddie (S), Oregon         2018           Riley, Curtis (CB), Fresno State.         2020           Rogers, Glynn (G), Texas Christian.         1939           Shazor, Ernest (S), Michigan         2005	Bouka, Elie (CB), Ćalgary.         2016           Curcillo, Tony (B), Ohio State.         1953           DeCorrevant, Bill (B), Northwestern         1947-48           Drulis, Al (B), Temple         1945-46           Edwards, Cid (RB), Tennessee State.         1968-71           Harrell, Willard (RB), Pacific.         1978-84           Henesey, Brian (RB), Bucknell         1994           Hughes, Robert (RB), Notre Dame         2014           Johnson, Johnny (RB), San Jose State         1990-92           McKinley, Dennis (FB), Mississippi State         1999-2002
Flagler, Terrence (RB), Clemson	Kochel, Mike (G), Fordham.         1939           Kreider, Dan (FB), New Hampshire.         2009           Maple, Howard (B), Oregon State         1930           Masters, Walt (QB), Pennsylvania (also wore #40).         1943-44           Mimbs, Robert (RB), Kansas         1988           Oits, Jim (RB), Ohio State         1973-78           Penny, Elijhaa (RB), Idaho         2017           Pleasant, Eddie (S), Oregon         2018           Riley, Curtis (CB), Fresno State         2020           Rogers, Glynn (G), Texas Christian         1939	Bouka, Elie (CB), Calgary. 2016   Curcillo, Tony (B), Ohio State. 1953   DeCorrevant, Bill (B), Northwestern 1947-48   Drulis, Al (B), Temple. 1945-46   Edwards, Cid (RB), Tennessee State. 1968-71   Harrell, Willard (RB), Pacific. 1978-84   Henesey, Brian (RB), Bucknell 1994   Hughes, Robert (RB), Notre Dame. 2014   Johnson, Johnny (RB), San Jose State 1990-92   McKinley, Dennis (FB), Mississippi State 1999-2002   Nichols, Deatrick (CB), South Florida (also wore #20)   Perko, John (G), Minnesota 1944
Flagler, Terrence (RB), Clemson	Kochel, Mike (G), Fordham. 1939	Bouka, Elie (CB), Calgary. 2016   Curcillo, Tony (B), Ohio State. 1953   DeCorrevant, Bill (B), Northwestern 1947-48   Drulis, Al (B), Temple. 1945-46   Edwards, Cid (RB), Tennessee State. 1968-71   Harrell, Willand (RB), Pacific. 1978-84   Henesey, Brian (RB), Bucknell 1994   Hughes, Robert (RB), Bucknell 1994   Hughes, Robert (RB), Notre Dame. 2014   Johnson, Johnny (RB), Sand 3ose State 1990-202   McKinley, Dennis (FB), Mississippi State 1999-200   Nichols, Deatrick (CB), South Florida (also wore #28) 2018   Perko, John (G), Minnesota 1944   Richardson, C.J. (DB), Mismi (Fla.) 1995
Flagler, Terrence (RB), Clemson. 1990-91	Kochel, Mike (G), Fordham.         1939           Kreider, Dan (FB), New Hampshire.         2009           Maple, Howard (B), Oregon State         1930           Masters, Walt (UB), Pennsylvania (also wore #40).         1943-44           Mimbs, Robert (RB), Kansas.         1988           Otis, Jim (RB), Ohio State         1973-78           Penny, Etjihaa (RB), Idaho.         2017           Pleasant, Eddie (S), Oregon         2018           Riley, Curtis (CB), Fresno State         2020           Rogers, Glynn (G), Texas Christian.         1939           Shazor, Ernest (S), Michigan         2005           Sherman, Anthony (FB), Connecticut         2011-12           Smith, Dennis (TE), Utah         1990           Stegent, Larry (RB), Texas A&M         1971           Thompson, Deionte (S), Alabama (also wore #22)         2019-	Bouka, Elie (CB), Calgary. 2016   Curcillo, Tony (B), Ohio State 1953   DeCorrevant, Bill (B), Northwestern 1947-48   Drulis, Al (B), Temple 1946-46   Edwards, Cid (RB), Temple 1946-46   Edwards, Cid (RB), Temple 1946-46   Harrell, Willard (RB), Pacific. 1978-84   Henesey, Brian (RB), Bucknell 1994   Hughes, Robert (RB), Notre Dame 2014   Johnson, Johnny (RB), San Jose State 1999-202   Nichols, Deatrick (CB), South Florida (also wore #28) 2018   Perko, John (G), Minnesota 1944   Richardson, C.J. (DB), Miami (Fla.) 1995   Sanders, James (S), Fresno State 2012   Sanders, James (S), Fresno State 2015   Called (Called
Flagler, Terrence (RB), Clemson	Kochel, Mike (G), Fordham. 1939 Kreider, Dan (FB), New Hampshire. 2009 Maple, Howard (B), Oregon State 1930 Masters, Walt (QB), Pennsylvania (also wore #40). 1943-44 Mimbs, Robert (RB), Kansas. 1988 Otis, Jim (RB), Ohio State. 1973-78 Penny, Elijhaa (RB), Idaho. 2017 Pleasant, Eddie (S), Oregon 2018 Riley, Curtis (CB), Fresno State. 2020 Rogers, Glynn (G), Texas Christian. 1939 Shazor, Ernest (S), Wichigan 2005 Sherman, Anthony (FB), Connecticut. 2011-12 Smith, Dennis (TE), Utah. 1990 Stegent, Larry (RB), Fexas A&M 1971 Thompson, Deionte (S), Alabama (also wore #22). 2019-	Bouka, Elie (CB), Calgary. 2016   Curcillo, Tony (B), Ohio State
Flagler, Terrence (RB), Clemson. 1990-91	Kochel, Mike (G), Fordham.         1939           Kreider, Dan (FB), New Hampshire.         2009           Maple, Howard (B), Oregon State         1930           Masters, Walt (UB), Pennsylvania (also wore #40).         1943-44           Mimbs, Robert (RB), Kansas.         1988           Otis, Jim (RB), Ohio State         1973-78           Penny, Etjihaa (RB), Idaho.         2017           Pleasant, Eddie (S), Oregon         2018           Riley, Curtis (CB), Fresno State         2020           Rogers, Glynn (G), Texas Christian.         1939           Shazor, Ernest (S), Michigan         2005           Sherman, Anthony (FB), Connecticut         2011-12           Smith, Dennis (TE), Utah         1990           Stegent, Larry (RB), Texas A&M         1971           Thompson, Deionte (S), Alabama (also wore #22)         2019-	Bouka, Elie (CB), Calgary. 2016
Flagler, Terrence (RB), Clemson. 1990-91   Gray, Oscar (FB), Arkansas	Kochel, Mike (G), Fordham. 1939 Kreider, Dan (FB), New Hampshire. 2009 Maple, Howard (B), Oregon State 1930 Masters, Walt (QB), Pennsylvania (also wore #40). 1943-44 Mimbs, Robert (RB), Kansas. 1988 Otis, Jim (RB), Ohio State 1973-78 Penny, Elijhaa (RB), Idaho. 2017 Pleasant, Eddie (S), Oregon 2018 Riley, Curtis (CB), Fresno State 2020 Rogers, Glynn (G), Texas Christian. 1939 Shazor, Ernest (S), Wichigan 2005 Sherman, Anthony (FB), Connecticut 2011-12 Smith, Dennis (TE), Utah. 1990 Stegent, Larry (RB), Exas A&M 1971 Thompson, Deionte (S), Alabama (also wore #22). 2019 White, Arthur (G), Alabama 1940-41 Williams, Aeneas (CB), Southern 19910	Bouka, Elie (CB), Calgary. 2016   Curcillo, Tony (B), Ohio State
Flagler, Terrence (RB), Clemson. 1990-91	Kochel, Mike (G), Fordham	Bouka, Elie (CB), Calgary. 2016
Flagler, Terrence (RB), Clemson. 1990-91   Gray, Oscar (FB), Arkansas	Kochel, Mike (G), Fordham. 1939 Kreider, Dan (FB), New Hampshire. 2009 Maple, Howard (B), Oregon State 1930 Masters, Walt (QB), Pennsylvania (also wore #40). 1943-44 Mimbs, Robert (RB), Kansas. 1988 Otis, Jim (RB), Ohio State. 1973-78 Penny, Etjihaa (RB), Idaho. 2017 Pleasant, Eddie (S), Oregon 2018 Riley, Curtis (CB), Fresno State. 2020 Rogers, Glynn (G), Texas Christian. 1939 Shazor, Ernest (S), Michigan 2005 Sherman, Anthony (FB), Connecticut. 2011-12 Smith, Dennis (TE), Utah. 1990 Stegent, Larry (RB), Texas A&M 1971 Thompson, Deionte (S), Alabama (also wore #22). 2019- White, Arthur (G), Alabama (also wore #22). 1910-00  36 Baker, Budda (S), Washington (also wore #32). 2017-	Bouka, Elie (CB), Calgary. 2016
Flagler, Terrence (RB), Clemson. 1990-91   Gray, Oscar (FB), Arkansas	Kochel, Mike (G), Fordham	Bouka, Elie (CB), Ćalgary. 2016 Curcillo, Tony (B), Ohio State. 1953 Bocorrevant, Bill (B), Northwestern 1947-48 Drulis, Al (B), Temple 1945-46 Edwards, Cid (RB), Tennessee State. 1968-71 Harrell, Willard (RB), Pacrific. 1978-84 Henesey, Brian (RB), Bucknell 1994 Hughes, Robert (RB), Notre Dame 2011 Johnson, Johnny (RB), San Jose State 1990-92 McKinley, Dennis (FB), Mississippi
Flagler, Terrence (RB), Clemson. 1990-91   Gray, Oscar (FB), Arkansas	Kochel, Mike (G), Fordham	Bouka, Elie (CB), Calgary. 2016   Curcillo, Tony (B), Ohio State. 1953   DeCorrevant, Bill (B), Northwestern 1947-48   Drulis, Al (B), Temple. 1945-46   Edwards, Cid (RB), Tennessee State. 1968-71   Harrell, Willand (RB), Pacific. 1978-84   Henesey, Brian (RB), Bucknell 1994   Hughes, Robert (RB), Bucknell 1994   Hughes, Robert (RB), Notre Dame 2001   Alonson, Johnny (RB), San Jose State 1990-20   McKinley, Dennis (FB), Mississippi State 1990-200   Nichols, Deatrick (CB), South Florida (also wore #28) 2018   Perko, John (G), Minnesota 1944   Richardson, C.J. (DB), Mismi (Fla.) 1995   Sanders, James (S), Fresno State 2012   Sargent, Broderick (RB), Baylor 1986-87   Whittaker, Jace (CB), Arizona 2020   40 (Retired)   Adams, Michael (CB), Arkansas State 1988   Bredde, Bill (B), Oklahoma A&M 1954   Conrad, Bobby Joe (FL), Texas A&M 1960-66   Crow, Lindon (DB), Southern California 1955-57
Flagler, Terrence (RB), Clemson. 1990-91   Gray, Oscar (FB), Arkansas	Kochel, Mike (G), Fordham	Bouka, Elie (CB), Calgary. 2016
Flagler, Terrence (RB), Clemson. 1990-91 Gray, Oscar (FB), Arkansas	Kochel, Mike (G), Fordham	Bouka, Elie (CB), Calgary. 2016
Flagler, Terrence (RB), Clemson. 1990-91 Gray, Oscar (FB), Arkansas	Kochel, Mike (G), Fordham	Bouka, Elie (CB), Calgary. 2016   Curcillo, Tony (B), Ohio State. 1953   DeCorrevant, Bill (B), Northwestern 1947-48   Drulis, Al (B), Temple. 1945-46   Edwards, Cid (RB), Temple. 1945-46   Edwards, Cid (RB), Temple. 1945-46   Edwards, Cid (RB), Temple. 1968-71   Harrell, Willand (RB), Pacific. 1978-84   Henesey, Brian (RB), Bucknell. 1994   Hughes, Robert (RB), Bucknell. 1994   Hughes, Robert (RB), South Florida (also wore #28) 2018   Dolnson, Johnny (RB), San Jose State. 1990-2002   McKinley, Dennis (FB), Mississippi State. 1999-2002   Michols, Deatrick (CB), South Florida (also wore #28) 2018   Rerko, John (G), Minnesota. 1944   Richardson, C.J. (DB), Mismi (Fla.). 1995   Sanders, James (S), Fresno State. 2012   Sargent, Broderick (RB), Baylor. 1986-87   Whittaker, Jace (CB), Arizona. 2020-   40 (Retired)   Adams, Michael (CB), Arkansas State. 1989   Bredde, Bill (B), Oklahoma A&M. 1954-   Conrad, Bobby Joe (FL), Texas A&M. 1960-68   Crow, Lindon (DB), Southern California. 1955-57   Fisher, Ev (B), Santa Clara (also wore #10). 1938-39   Gay, Bill (B), Notre Dame. 1951-52   Goodman, Don (RB), Cincinnati (also wore #37). 1987
Flagler, Terrence (RB), Clemson. 1990-91 Gray, Oscar (FB), Arkansas 1995 Grosvernor, George (B), Colorado 1936 Grosvernor, George (B), Colorado 1930-36 Harrison, Reggie (RB), Cincinnati 1974 Harvey, Frank (FB), Georgia 1994 Hayden, Leo (RB), Ohio State 1972-73 Hinchman, Hub (B), Butler (also wore #30) 1933-34 Holmer, Walt (B), Northwestern 1931-32 Jackson, James (RB), Miami (Fla.) 2005 James, Edgerrin (RB), Miami (Fla.) 2006-08 Johnson, LeShon (RB), Minimi (Fla.) 2006-08 Johnson, LeShon (RB), Northern Illinois 1995-97 Jordan, Tony (RB), Kansas State 1988-89 Latin, Jerry (RB), Northern Illinois 2011 Mathieu, Tyrann (S), Louisiana State 2013-17 Mooney, Jim (T), Georgetown 1935 Pittman, Michael (RB), Fresno State 1999-2001 Russell, Doug (B), Kansas State (also wore #12, 33) 1934-39 Weaver, Charles (G), Chicago (also wore #31) 1930 Word, Barry (RB), Virginia 1994	Kochel, Mike (G), Fordham	Bouka, Elie (CB), Calgary. 2016   Curcillo, Tony (B), Ohio State. 1953   DeCorrevant, Bill (B), Northwestern 1947-48   Drulis, Al (B), Temple 1945-46   Edwards, Cid (RB), Tennessee State. 1968-71   Harrell, Willard (RB), Pacific. 1978-84   Henesey, Brian (RB), Bucknell 1994   Hughes, Robert (RB), Bucknell 1994   Hughes, Robert (RB), South Season 1999-2002   McKinley, Dennis (FB), Mississippi State 1999-2002   McKinley, Dennis (FB), Mississippi State 1999-2002   Michols, Deatrick (CB), South Florida (also wore #28) 2018   Perko, John (G), Minnesota 1944   Richardson, C.J. (DB), Miami (Fla.) 1995   Sanders, James (S), Fresno State 2012   Sargent, Broderick (RB), Baylor 1986-87   Whittaker, Jace (CB), Arizona 2020-   40 (Retired)   Adams, Michael (CB), Arizona 1955-57   Fisher, Ev (B), Santa Clara (also wore #10) 1938-39   Gay, Bill (B), Notre Dame. 1951-57   Fisher, Ev (B), Santa Clara (also wore #10) 1938-39   Gay, Bill (B), Notre Dame. 1951-57   Goodman, Don (RB), Cincinnant (also wore #37) 1987   Greene, Doug (DB), Texas A&II 1978   Greene, Doug (DB), Texas A&II 1978
Flagler, Terrence (RB), Clemson. 1990-91 Gray, Oscar (FB), Arkansas	Kochel, Mike (G), Fordham	Bouka, Elie (CB), Calgary. 2016   Curcillo, Tony (B), Ohio State. 1953   DeCorrevant, Bill (B), Northwestern 1947-48   Drulis, Al (B), Temple 1945-46   Edwards, Cid (RB), Temple 1945-46   Edwards, Cid (RB), Temple 1945-46   Edwards, Cid (RB), Pacific. 1978-84   Harrell, Willard (RB), Pacific. 1978-84   Harrell, Willard (RB), Pacific. 1978-84   Hughes, Robert (RB), Bucknell 1994   Hughes, Robert (RB), Sun Jose State 1999-2002   Nichols, Dennis (FB), Mississippi State 1999-2002   Nichols, Dennis (FB), Mississippi State 1999-2002   Nichols, Deatrick (CB), South Florida (also wore #28) 2018   Perko, John (G), Minnesota 1944   Richardson, C.J. (DB), Miami (Fla.) 1995   Sanders, James (S), Fresno State 2012   Sargent, Broderick (RB), Baylor 1986-87   Whittaker, Jace (CB), Arizona 2020-   40 (Retired)   Adams, Mindeal (CB), Arkansas State 1989   Bredde, Bill (B), Oklahoma A&M 1954   Corrow, Lindon (DB), Southern California 1955-57   Fisher, Ev (B), Santa Clara (also wore #10) 1938-39   Gay, Bill (B), Notre Dame. 1951-52   Goodman, Don (RB), Cincinnati (also wore #37) 1987   Greene, Doug (DB), Texas A&I 1979-85   Love, Randy (RB), Houston 1979-85
Flagler, Terrence (RB), Clemson. 1990-91   Gray, Oscar (FB), Arkansas	Kochel, Mike (G), Fordham	Bouka, Elie (CB), Ćalgary. 2016 Curcillo, Tony (B), Ohio State. 1953 DeCorrevant, Bill (B), Northwestern 1947-48 Drulis, Al (B), Temple 1945-46 Edwards, Cid (RB), Tennessee State. 1968-71 Harrell, Willand (RB), Pacific. 1978-84 Henesey, Brian (RB), Bucknell 1994 Hughes, Robert (RB), Notre Dame 2001 Johnson, Johnny (RB), San Jose State 1990-200 McKinley, Dennis (FB), Mississippi State 1990-200 Michols, Deatrick (CB), South Florida (also wore #28) 2018 Perko, John (G), Minnesota 1944 Richardson, C.J. (DB), Mismi (Fla.) 1995 Sanders, James (S), Fresno State 2012 Sargent, Broderick (RB), Baylor 1986-87 Whittaker, Jace (CB), Arlanona 2020  40 (Retired)  Adams, Michael (CB), Arkansas State 1989 Bredde, Bill (B), Oklahoma A&M 1954 Conrad, Bobby Joe (FL), Texas A&M 1960-68 Crow, Lindon (DB), Southern California 1955-57 Fisher, Ev (B), Santa Clara (also wore #37) 1988-39 Gay, Bill (B), Notre Dame. 1951-52 Goodman, Don (RB), Circinnati (also wore #37) 1987 Greene, Doug (DB), Frexas A&I 1978 Love, Randy (RB), Houston 1979-85 Massey, Robert (DB), North Carolina Central 1979-85 Massey, Robert (DB), North Carolina Central 1979-85
Flagler, Terrence (RB), Clemson. 1990-91 Gray, Oscar (FB), Arkansas	Kochel, Mike (G), Fordham	Bouka, Elie (CB), Calgary. 2016   Curcillo, Tony (B), Ohio State. 1953   DeCorrevant, Bill (B), Northwestern 1947-48   Drulis, Al (B), Temple 1945-46   Edwards, Cid (RB), Temple 1945-46   Edwards, Cid (RB), Temple 1945-46   Edwards, Cid (RB), Pacific. 1978-84   Harrell, Willard (RB), Pacific. 1978-84   Harrell, Willard (RB), Pacific. 1978-84   Hughes, Robert (RB), Bucknell 1994   Hughes, Robert (RB), Sun Jose State 1999-2002   Nichols, Dennis (FB), Mississippi State 1999-2002   Nichols, Dennis (FB), Mississippi State 1999-2002   Nichols, Deatrick (CB), South Florida (also wore #28) 2018   Perko, John (G), Minnesota 1944   Richardson, C.J. (DB), Miami (Fla.) 1995   Sanders, James (S), Fresno State 2012   Sargent, Broderick (RB), Baylor 1986-87   Whittaker, Jace (CB), Arizona 2020-   40 (Retired)   Adams, Mindeal (CB), Arkansas State 1989   Bredde, Bill (B), Oklahoma A&M 1954   Corrow, Lindon (DB), Southern California 1955-57   Fisher, Ev (B), Santa Clara (also wore #10) 1938-39   Gay, Bill (B), Notre Dame. 1951-52   Goodman, Don (RB), Cincinnati (also wore #37) 1987   Greene, Doug (DB), Texas A&I 1979-85   Love, Randy (RB), Houston 1979-85
Flagler, Terrence (RB), Clemson. 1990-91 Gray, Oscar (FB), Arkansas	Kochel, Mike (G), Fordham	Bouka, Elie (CB), Calgary. 2016   Curcillo, Tony (B), Ohio State. 1953   DeCorrevant, Bill (B), Northwestern 1947-48   Drulis, Al (B), Temple. 1945-46   Edwards, Cid (RB), Temple. 1945-46   Edwards, Cid (RB), Temple. 1945-46   Edwards, Cid (RB), Temple. 1968-71   Harrell, Willard (RB), Pacific. 1978-84   Henesey, Brian (RB), Bucknell 1994   Hughes, Robert (RB), Notre Dame. 2014   Johnson, Johnny (RB), San Jose State 1990-92   McKinley, Dennis (FB), Mississippi State 1999-2002   Michols, Deatrick (CB), South Florida (also wore #28) 2018   Perko, John (G), Minnesota 1944   Richardson, C.J. (DB), Miami (Fla.) 1995   Sanders, James (S), Fresno State 2012   Sargent, Broderick (RB), Baylor 1986-87   Whittaker, Jace (CB), Arizona 2020-   40 (Retired)   Adams, Michael (CB), Arizona 1955-57   Fisher, Ev (B), Santa Clara (also wore #10) 1938-39   Gay, Bill (B), Notre Dame. 1951-52   Goodlman, Don (RB), Cincinnati (also wore #37) 1943-44   Love, Randy (RB), Houston 1979-85   Massey, Robert (DB), Pennsylvania (also wore #35) 1943-444   Masters, Walt (DB), Pennsylvania (also were #35) 1943-444   Masters, Walt (DB), Pennsylvania (also were #35) 1943-444
Flagler, Terrence (RB), Clemson. 1990-91   Gray, Oscar (FB), Arkansas	Kochel, Mike (G), Fordham	Bouka, Elie (CB), Calgary. 2016 Curcillo, Tony (B), Ohio State. 1953 DeCorrevant, Bill (B), Northwestern 1947-48 Drulis, Al (B), Temple 1945-46 Edwards, Cid (RB), Tennessee State. 1968-71 Harrell, Willand (RB), Pacific. 1978-84 Henesey, Brian (RB), Bucknell 1994 Hughes, Robert (RB), Notre Dame 2011 Johnson, Johnny (RB), San Jose State 1990-92 McKinley, Dennis (FB), Mississippi State 1990-92 McKinley, Dennis (FB), Mississippi State 1999-2002 Nichols, Deatrick (CB), South Florida (also wore #28) 2018 Perko, John (G), Minnesota 1944 Richardson, C.J. (DB), Miami (Fla.) 1995 Sanders, James (S), Fresno State 2012 Sargent, Broderick (RB), Baylor 1986-87 Whittaker, Jace (CB), Arizona 2020- 40 (Retired)  Adams, Michael (CB), Arkansas State 1989 Bredde, Bill (B), Oklahoma A&M 1954-Conrad, Bobby, Joe (LT), Texas A&M 1960-68 Crow, Lindon (DB), Southern California 1955-57 Fisher, Ev (B), Santa Clara (also wore #10) 1938-39 Gay, Bill (B), Notre Dame. 1951-52 Goodman, Don (RB), Cincinnati (also wore #37) 1987 Greene, Doug (DB), Texas A&I 1978 Love, Randy (RB), Houston 1979-85 Massey, Robert (DB), North Carolina Central 1991-39 Masters, Walt (QB), Pennsylvania (also wore #35) 1943-44 Moore, Derrick (RB), Northe Dame (also wore #11) 1932-33 Morman, Bob (C), Notre Dame (also wore #11) 1932-33
Flagler, Terrence (RB), Clemson. 1990-91 Gray, Oscar (FB), Arkansas	Kochel, Mike (G), Fordham.	Bouka, Elie (CB), Ćalgary. 2016 Curcillo, Tony (B), Ohio State. 1953 Bocorrevant, Bill (B), Northwestern 1947-48 Drulis, Al (B), Temple 1946-46 Edwards, Cid (RB), Tennessee State. 1968-71 Harrell, Willard (RB), Pacrific. 1978-84 Henesey, Brian (RB), Bucknell 1994 Hughes, Robert (RB), Notre Dame 2011 Johnson, Johnny (RB), San Jose State 1990-92 McKinley, Dennis (FB), Mississippi State 1990-92 McKinley, Dennis (FB), Mississippi State 1990-92 McKinley, Dennis (FB), Mississippi State 1999-2002 Nichols, Deatrick (CB), South Florida (also wore #28) 2018 Rerko, John (G), Minnesota 2014 Richardson, C.J. (DB), Miami (Fla.) 1995 Sanders, James (S), Fresno State 2012 Sanders, James (S), Fresno State 2012 Sargent, Broderick (RB), Baylor 1986-87 Whittaker, Jace (CB), Arizona 2020- 40 (Retired)  Adams, Michael (CB), Arkansas State 1988 Bredde, Bill (B), Oklahoma A&M 1954 Crow, Lindon (DB), Southern California 1955-57 Fisher, Ev (B), Santa Clara (also wore #10). 1938-39 Gay, Bill (B), Notre Dame. 1951-52 Goodman, Don (RB), Cincinnati (also wore #37) 1987 Greene, Doug (DB), Texas A&M 1979-85 Massey, Robert (DB), North Carolina Central 1991-93 Masters, Walt (QB), Pennsylvania (also wore #35) 1943-44 Moore, Derrick (RB), North Carolina Central 1991-93 Masters, Walt (QB), Pennsylvania (also wore #11). 1932-33 Norman, Bob (C), None 1944 Norma
Flagler, Terrence (RB), Clemson. 1990-91 Gray, Oscar (FB), Arkansas	Kochel, Mike (G), Fordham.	Bouka, Elie (CB), Calgary. 2016   Curcillo, Tony (B), Ohio State. 1953   DeCorrevant, Bill (B), Northwestern 1947-48   Drulis, Al (B), Temple. 1945-46   Edwards, Cid (RB), Tennessee State. 1968-71   Harrell, Willard (RB), Pacific. 1978-84   Henesey, Brian (RB), Bucknell 1994   Hughes, Robert (RB), Notre Dame. 2014   Hughes, Robert (RB), South Florida (also wore #28) 2018   Michols, Deatrick (CB), South Florida (also wore #28) 2018   Rerko, John (G), Minnesota 1994   Richardson, C.J. (DB), Mississippi State 1999-2002   Michols, Deatrick (CB), South Florida (also wore #28) 2018   Sanders, James (S), Fresno State 2012   Sanders, James (S), Fresno State 2012   Sargent, Broderick (RB), Baylor 1986-87   Sargent, Broderick (RB), Baylor 1986-87   Whittaker, Jace (CB), Arizona 2020-   40 (Retired)     Adams, Michael (CB), Arkansas State 1989   Bredde, Bill (B), Oklahoma A&M 1954-67   Conrad, Bobby Joe (FL), Fexas A&M 1960-68   Crow, Lindon (DB), Southern California 1955-57   Fisher, Ev (B), Santa Clara (also wore #10) 1938-39   Masters, Walt (QB), Pennsylvania (also wore #37) 1987   Greene, Doug (DB), Texas A&M 1960-88   Love, Randy (RB), Houston 1979-88   Massey, Robert (DB), North Carolina Central 1991-93   Masters, Walt (QB), Pennsylvania (also wore #37) 1943-44   Moore, Derrick (RB), Northeastern State (Okla.) 1996-97   Moynihan, Tim (C), Notre Dame (also wore #11) 1932-33   Norman, Bob (C), None 1945   Rankin, Walt (B), Texas Fech (also wore #28, 42, 63) 1941, 43, 48   Rankin, Walt (B), Texas Fech (also wore #28, 42, 63) 1941, 43, 48   Rankin, Walt (B), Texas Fech (also wore #28, 42, 63) 1941, 43, 48   Rankin, Walt (B), Texas Fech (also wore #28, 42, 63) 1941, 43, 48   Rankin, Walt (B), Texas Fech (also wore #28, 42, 63) 1941, 43, 48
Flagler, Terrence (RB), Clemson. 1990-91 Gray, Oscar (FB), Arkansas	Kochel, Mike (G), Fordham	Bouka, Elie (CB), Calgary. 2016   Curcillo, Tony (B), Ohio State. 1953   DeCorrevant, Bill (B), Northwestern 1947-48   Drulis, Al (B), Temple 1945-46   Edwards, Cid (RB), Temple 1945-46   Edwards, Cid (RB), Temple 1945-46   Edwards, Cid (RB), Temple 1945-46   Edwards, Cid (RB), Temple 1978-88   Henesey, Brian (RB), Bucknell 1994   Hughes, Robert (RB), Bucknell 1994   Hughes, Robert (RB), South Bore State 1990-92   McKinley, Dennis (FB), Mississippi State 1990-92   McKinley, Dennis (FB), Mississippi State 1990-920   McKinley, Dennis (FB), Mississippi State 1990-920   Michols, Deatrick (CB), South Florida (also wore #28) 2018   Perko, John (G), Minnesota 1944   Richardson, C.J. (DB), Miami (Fla.) 1995   Sanders, James (S), Fresno State 2012   Sargent, Broderick (RB), Baylor 1986-87   Whittaker, Jace (CB), Arizona 2020-   40 (Retired)     Adams, Michael (CB), Arkansas State 1989   Bredde, Bill (B), Oklahoma A&M 1954   Conrad, Bobby Joe (FL), Texas A&M 1960-68   Conval, Lindon (DB), Southern California 1955-57   Fisher, Ev (B), Santa Clara (also wore #10) 1938-39   Gay, Bill (B), Notre Dame. 1951-92   Goodman, Don (RB), Cincinnati (also wore #37) 1958   Greene, Doug (DB), Texas A&I 1978   Love, Randy (RB), Houston 1979-88   Massey, Robert (DB), North Carolina Central 1991-39   Masters, Walt (QB), Pennsylvania (also wore #35) 1943-44   Moore, Derrick (RB), Northe Dame (also wore #11) 1932-33   Norman, Bob (C), None 1945   Popovich, John (B), St. Vincent 1944   Rankin, Walt (B), Texas Tech (also wore #28, 42, 63) 1944-46, 476-47
Flagler, Terrence (RB), Clemson	Kochel, Mike (G), Fordham. 1939	Bouka, Elie (CB), Ćalgary. 2016 Curcillo, Tony (B), Ohio State. 1953 Bocorrevant, Bill (B), Northwestern 1947-48 Drulis, Al (B), Temple 1946-46 Edwards, Cid (RB), Tennessee State. 1968-71 Harrell, Willard (RB), Pacrific. 1978-84 Henesey, Brian (RB), Bucknell 1994 Hughes, Robert (RB), Notre Dame 2011 Johnson, Johnny (RB), San Jose State 1990-92 McKinley, Dennis (FB), Mississippi State 1990-92 McKinley, Dennis (FB), Mississippi State 1990-92 McKinley, Dennis (FB), Mississippi State 1990-92 McKinley, Dennis (FB), Mississippi State 1990-92 McKinley, Dennis (FB), Mississippi State 1990-92 McKinley, Dennis (FB), Mississippi State 1990-92 McKinley, Dennis (FB), Mississippi State 1990-92 McKinley, Dennis (FB), Mississippi State 1990-92 McKinley, Dennis (FB), Mississippi State 1990-92 McKinley, Dennis (FB), Mississippi State 1990-92 McKinley, Dennis (FB), Mississippi State 1994 Richardson, C.J. (DB), Miami (Fla.) 1995 Sanders, James (S), Fresno State 2011 Sanger, Brøderick (RB), Baylor 1986-87 Whittaker, Jace (CB), Arizona 2020-  40 (Retired)  Adams, Michael (CB), Arkansas State 1988 Bredde, Bill (B), Oklahoma A&M 1954 Crow, Lindon (DB), Southern California 1955-57 Fisher, Ev (B), Santa Clara (also wore #10). 1938-39 Gay, Bill (B), Notre Dame. 1951-52 Goodman, Don (RB), Cincinnati (also wore #37) 1987 Greene, Doug (DB), Texas A&II 1979-88 Massers, Walt (QB), Pennsylvania (also wore #31). 1997-98 Massers, Walt (QB), Pennsylvania (also wore #11). 1932-33 Norman, Bob (C), None 1944 Rankin, Walt (B), Texas Tech (also wore #28, 42, 63) 1941, 43, 45-47 Sarringhaus, Paul (B), Ohio State 1946
Flagler, Terrence (RB), Clemson. 1990-91 Gray, Oscar (FB), Arkansas	Kochel, Mike (G), Fordham.	Bouka, Elie (CB), Calgary. 2016   Curcillo, Tony (B), Ohio State. 1953   DeCorrevant, Bill (B), Northwestern 1947-48   Drulis, Al (B), Temple. 1945-46   Edwards, Cid (RB), Temple. 1945-46   Edwards, Cid (RB), Temple. 1945-46   Edwards, Cid (RB), Temple. 1968-71   Harrell, Willard (RB), Pacific. 1978-84   Henesey, Brian (RB), Bucknell 1994   Hughes, Robert (RB), Bucknell 1994   Hughes, Robert (RB), Soute Dame. 2014   Johnson, Johnny (RB), San Jose State 1990-2002   McKinley, Dennis (FB), Mississippi State 1999-2002   McKinley, Dennis (FB), Mississippi State 1999-2002   Michols, Deatrick (CB), South Florida (also wore #28) 2018   Sanders, James (S), Fresno State 2012   Sanders, James (S), Fresno State 2012   Sargent, Broderick (RB), Baylor 1986-87   Sargent, Broderick (RB), Arizona 2020-   40 (Retired)   Adams, Michael (CB), Arkansas State 1989   Bredde, Bill (B), Oklahoma A&M 1964-86   Crow, Lindon (DB), Southern California 1955-57   Fisher, Ev (B), Santa Clara (also wore #10) 1938-39   Gay, Bill (B), Notre Dame. 1951-52   Goodman, Don (RB), Cincinnati (also wore #37) 1987   Greene, Doug (DB), Texas A&M 1960-86   Crow, Lindon (DB), North Carolina Central 1991-39   Masters, Walt (DB), Houston 1979-88   Massey, Robert (DB), North Carolina Central 1991-39   Masters, Walt (DB), Honston 1979-88   Massey, Robert (DB), North Carolina Central 1991-39   Masters, Walt (DB), Honston 1979-88   Massey, Robert (DB), North Carolina Central 1991-39   Moore, Derrick (RB), Northeastern State (Okla.) 1996-97   Moynihan, Tim (C), Notre Dame (also wore #11) 1932-33   Norman, Bob (C), None 1945   Popovich, John (B), St. Vincent 1944   Sarringhaus, Paul (B), Ohio State 1944-86   Smith, Bill (E), Washington 1934-39   Sarringhaus, Paul (B), Ohio State 1946-86   Smith, Bill (E), Washington 1934-39
Flagler, Terrence (RB), Clemson. 1990-91 Gray, Oscar (FB), Arkansas	Kochel, Mike (G), Fordham	Bouka, Elie (CB), Calgary. 2016   Curcillo, Tony (B), Ohio State. 1953   DeCorrevant, Bill (B), Northwestern 1947-48   Drulis, Al (B), Temple 1945-46   Edwards, Cid (RB), Tennessee State. 1968-71   Harrell, Willand (RB), Pacific. 1978-84   Henesey, Brian (RB), Bucknell 1994   Hughes, Robert (RB), Bucknell 1994   Hughes, Robert (RB), Notre Dame 2014   Hughes, Robert (RB), South Florida (also wore #28) 2018   Perko, John (G), Minnesota 1990-2002   Michols, Deatrick (CB), South Florida (also wore #28) 2018   Perko, John (G), Minnesota 1944   Richardson, C.J. (DB), Mismi (Fla.) 1995   Sanders, James (S), Fresno State 2012   Sargent, Broderick (RB), Baylor 1986-87   Whittaker, Jace (CB), Arizona 2020-   40 (Retired)     Adams, Michael (CB), Arkansas State 1989   Bredde, Bill (B), Oklahoma A&M 1954   Conrad, Bobby Joe (FL), Texas A&M 1960-68   Conrad, Bobby Joe (FL), Texas A&M 1960-68   Gay, Bill (B), Notre Dame. 1951-57   Fisher, Ev (B), Santa Clara (also wore #10) 1938-39   Gay, Bill (B), Notre Dame. 1951-57   Goodman, Don (RB), Cincinnati (also wore #37) 1987   Greene, Doug (DB), Texas A&I 1978   Love, Randy (RB), Houston 1979-85   Massey, Robert (DB), North Carolina Central 1991-93   Masters, Walt (QB), Pennsylvania (also wore #35) 1943-44   Moore, Derrick (RB), Mortheastern State (Okla.) 1996-97   Moynihan, Tim (C), Notre Dame (also wore #11) 1932-33   Norman, Bob (C), None 1945   Sarringhaus, Paul (B), Ohio State 1946   Sarringhaus, Paul (B), Ohio State 1946   Sarringhaus, Paul (B), Ohio State 1946   Sarringhaus, Paul (B), Ohio State 1946   Sarringhaus, Paul (B), Ohio State 1946   Sarringhaus, Paul (B), Ohio State 1946   Sarringhaus, Paul (B), Ohio State 1946   Sarringhaus, Paul (B), Ohio State 1946   Sarringhaus, Paul (B), Ohio State 1946   Sarringhaus, Paul (B), Ohio State 1946   Sarringhaus, Paul (B), Ohio State 1946
Flagler, Terrence (RB), Clemson	Kochel, Mike (G), Fordham.	Bouka, Elie (CB), Ćalgary. 2016 Curcillo, Tony (B), Ohio State. 1953 Bocorrevant, Bill (B), Northwestern 1947-48 Drulis, Al (B), Temple 1946-46 Edwards, Cid (RB), Tennessee State. 1968-71 Harrell, Willard (RB), Pacrific. 1978-84 Henesey, Brian (RB), Bucknell 1994 Hughes, Robert (RB), Notre Dame 2011 Johnson, Johnny (RB), San Jose State 1990-92 McKinley, Dennis (FB), Mississippi State 1990-92 McKinley, Dennis (FB), Mississippi State 1990-92 McKinley, Dennis (FB), Mississippi State 1990-92 McKinley, Dennis (FB), Mississippi State 1990-92 McKinley, Dennis (FB), Mississippi State 1990-92 McKinley, Dennis (FB), Mississippi State 1990-92 McKinley, Dennis (FB), Mississippi State 1990-92 McKinley, Dennis (FB), Mississippi State 1990-92 McKinley, Dennis (FB), Mississippi State 1990-92 McKinley, Dennis (FB), Mississippi State 1990-92 McKinley, Dennis (FB), Mississippi State 1990-92 McKinley, Dennis (FB), Mississippi State 1994 Richardson, C.J. (DB), Miami (Fla.) 1995 Sanders, James (S), Fresno State 2012 Sanders, James (S), Fresno State 2012 Sargent, Broderick (RB), Baylor 1986-87 Whittaker, Jace (CB), Ariannas State 2012  40 (Retired)  Adams, Michael (CB), Arkansas State 1988 Bredde, Bill (B), Oklahoma A&M. 1954-67 Crow, Lindon (DB), Southern California 1955-57 Fisher, Ev (B), Santa Clara (also wore #10). 1938-39 Gay, Bill (B), Notre Dame. 1951-52 Goodman, Don (RB), Cincinnati (also wore #37) 1987 Greene, Doug (DB), Texas A&II 1979-85 Massers, Walt (QB), Pennsylvania (also wore #37) 1993-93 Masters, Walt (QB), Pennsylvania (also wore #31) 1991-93 Masters, Walt (QB), Pennsylvania (also wore #31) 1993-33 Norman, Bob (C), None 1944-83 Norman, Bob (C), None 1944-83 Norman, Bob (C), None 1944-84 Rankin, Walt (B), Texas Tech (also wore #28, 42, 63) 1941, 43, 45-47 Sarringhaus, Paul (B), Ohio State 1994-2011 1998-2001
Flagler, Terrence (RB), Clemson. 1990-91 Gray, Oscar (FB), Arkansas	Kochel, Mike (G), Fordham.	Bouka, Elie (CB), Calgary. 2016   Curcillo, Tony (B), Ohio State. 1953   DeCorrevant, Bill (B), Northwestern 1947-48   Drulis, Al (B), Temple. 1945-46   Edwards, Cid (RB), Temple. 1945-46   Edwards, Cid (RB), Temple. 1945-46   Edwards, Cid (RB), Temple. 1968-71   Harrell, Willard (RB), Pacific. 1978-84   Henesey, Brian (RB), Bucknell 1994   Hughes, Robert (RB), Bucknell 1994   Hughes, Robert (RB), South Florida (also wore #28) 2018   Dinson, Johnyn (RB), San Jose State 1990-2002   McKinley, Dennis (FB), Mississippi State 1999-2002   McKinley, Dennis (FB), Mississippi State 1999-2002   Michols, Deatrick (CB), South Florida (also wore #28) 2018   Sanders, James (S), Fresno State 2012   Sanders, James (S), Fresno State 2012   Sargent, Broderick (RB), Baylor 1986-87   Sargent, Broderick (RB), Baylor 1986-87   Whittaker, Jace (CB), Arizona 2020-   40 (Retired)   Adams, Michael (CB), Arkansas State 1989   Bredde, Bill (B), Oklahoma A&M 1964-68   Crow, Lindon (DB), Southern California 1955-57   Fisher, Ev (B), Santa Clara (also wore #10) 1938-39   Gay, Bill (B), Notre Dame 1951-25   Goodman, Don (RB), Cincinnati (also wore #37) 1987   Greene, Doug (DB), Texas A&M 1960-86   Crow, Lindon (DB), Northe Carolina Central 1979-88   Massey, Robert (DB), Northe Carolina Central 1996-97   Moynihan, Tim (C), Notre Dame (also wore #13) 1943-44   Moore, Derrick (RB), Northeastern State (Okla.) 1996-97   Moynihan, Tim (C), Notre Dame (also wore #13) 1932-33   Norman, Bob (C), None 1945   Popovich, John (B), St. Vincent 1944   Sarringhaus, Paul (B), Ohio State 1948-2017   Tiplett, Wally (B), Penn State 1952-53   Tiplett, Wally (B), Penn State 1952-53
Flagler, Terrence (RB), Clemson. 1990-91 Gray, Oscar (FB), Arkansas 1995 Grosvernor, George (B), Colorado 1936-37 Handler, Phil (G), Texas Christian (also wore #26, 32) 1930-36 Harrison, Reggie (RB), Cincinnati 1974 Harvey, Frank (FB), Georgia 1994 Hayden, Leo (RB), Ohio State 1972-73 Hinchman, Hub (B), Butler (also wore #30) 1933-34 Holmer, Walt (B), Northwestern 2005 James, Edgerrin (RB), Miami (Fla.) 2005 James, Edgerrin (RB), Miami (Fla.) 2006-08 Johnson, LeShon (RB), Minimi (Fla.) 2006-08 Johnson, LeShon (RB), Northern Illinois 1995-97 Jordan, Tony (RB), Kansas State 1988-89 Latin, Jerry (RB), Northern Illinois 2011 Mathieu, Tyrann (S), Louisiana State 2013-17 Mooney, Jim (T), Georgetown 1935 Pittman, Michael (RB), Fresno State 1998-2001 Russell, Doug (B), Kansas State (also wore #12, 33) 1934-39 Weaver, Charles (G), Chicago (also wore #31) 1930 Word, Barry (RB), Virginia 1994  33 Barnes, Lawrence (RB), Tennessee State 1978 Belton, Willie (RB), Maryland State 1978 Belton, Willie (RB), Maryland State 1997-74 Boston, Tre (S), North Carolina 2018 Bouie, Kevin (RB), Mississippi State 1997 Brown, Ivory Lee (RB), Arkansas-Pine Bluff 1999-8 Burch, John (RB), Tennessee-Martin 1989 Cahill, Ron (B), Holy Cross 1943 Cheatham, Lloyd (CB), Auburn (also wore #66) 1942 Crenshaw, Willis (FB), Kansas State 1966-61 Evans, Earl (T), Harvard 1925 Girck, Frederick (DB), Colorado A&M 1966-61 Gray, Tim (DB), Texas A&M 1975 Green, Justin (FB), Montana 2009	Kochel, Mike (G), Fordham. 1939	Bouka, Elie (CB), Calgary. 2016   Curcillo, Tony (B), Ohio State. 1953   DeCorrevant, Bill (B), Northwestern 1947-48   Drulis, Al (B), Temple 1945-46   Edwards, Cid (RB), Temple 1945-46   Edwards, Cid (RB), Temple 1945-46   Edwards, Cid (RB), Temple 1945-46   Edwards, Cid (RB), Temple 1978-84   Henesey, Brian (RB), Bucknell 1994   Hughes, Robert (RB), Bucknell 1994   Hughes, Robert (RB), Botre Dame 2014   Lydnesn, Johnny (RB), San Jose State 1990-202   McKinley, Dennis (FB), Mississippi State 1990-202   McKinley, Dennis (FB), Mississippi State 1990-202   McKinley, Dennis (FB), Mississippi State 1990-202   McKinley, Dennis (FB), Mississippi State 1990-202   McKinley, Dennis (FB), Mississippi State 1990-202   McKinley, Dennis (FB), Mississippi State 1990-202   McKinley, Dennis (FB), Mississippi State 1990-202   McKinley, Dennis (FB), Mississippi State 1990-202   McKinley, Dennis (FB), Mississippi State 1990-202   McKinley, Dennis (FB), Mississippi State 1990-202   Mithale, Lide (LB), Mississippi State 1990-202   Mithale, Lide (LB), Mississippi State 1990-202   Mithale, Lide (LB), Mississippi State 1990-202   Mithale, Lide (LB), Mississippi State 1990-202   Mithale, Lide (LB), Mississippi State 1990-202   Mithale, Lide (LB), Mississippi State 1990-202   Mithale, Lide (LB), Mississippi State 1990-202   Mithale, Lide (LB), Mississippi State 1996-202   Massey, Moler, Jace (LB), Arkansas State 1988   Michael (CB), Arkansas State 1988   Michael (CB), Arkansas State 1988   Michael (CB), Arkansas State 1988   Michael (CB), Arkansas State 1988   Michael (CB), Arkansas State 1988   Mithael (LB), Mississippi State 1986   McKert Perko, Jack 1990-1995   Massey, Robert Ola, North Carolina Centra 1991-99   Massey, Robert (DB), North Carolina Centra 1991-99   Massey, Robert (DB), North Carolina Centra 1991-99   Massey, Robert (DB), North Carolina Centra 1991-99   Massey, Wolth (LB), North Carolina Centra 1991-99   Massey, Wolth (LB), North Carolina Centra 1991-99   Massey, Wolth (LB), North Carolina Centra 1991-99   Massey, Wo
Flagler, Terrence (RB), Clemson. 1990-91 Gray, Oscar (FB), Arkansas 1995 Grosvernor, George (B), Colorado 1936-37 Handler, Phil (G), Texas Christian (also wore #26, 32) 1930-36 Harrison, Reggie (RB), Cincinnati 1974 Harvey, Frank (FB), Georgia 1994 Hayden, Leo (RB), Ohio State 1972-73 Hinchman, Hub (B), Butler (also wore #30) 1933-34 Holmer, Walt (B), Northwestern 2005 James, Edgerrin (RB), Miami (Fla.) 2005 James, Edgerrin (RB), Miami (Fla.) 2006-08 Johnson, LeShon (RB), Mimi (Fla.) 2006-08 Johnson, LeShon (RB), Northern Illinois 1995-78 Lindsey, Korey (CB), Southern Illinois 1975-78 Lindsey, Korey (CB), Southern Illinois 2011 Mathieu, Tyrann (S), Louisiana State 2013-17 Mooney, Jim (T), Georgetown 1935 Pittman, Michael (RB), Fresno State 1998-2001 Russell, Doug (B), Kansas State (as wore #12, 33) 1934-39 Weaver, Charles (G), Chicago (also wore #31) 1930 Word, Barry (RB), Virginia 1994  333 Barnes, Lawrence (RB), Tennessee State 1978 Belton, Willie (RB), Maryland State 1973-74 Boston, Tre (S), North Carolina 2018 Bouie, Kevin (RB), Kinsissispipi State 1997-81 Brown, Theotis (RB), UCLA 1979-81 Burch, John (RB), Holy Cross 1943 Cheatham, Lloyd (QB), Auburn (also wore #66) 1942 Crenshaw, Willis (FB), Kansas State 1966-61 Gray, Tim (DB), Texas A&M 1975 Green, Justin (FB), Montana 2009 Griffith, Homer (B), Southern California (also wore #28) 1934 Lee, Monte (LB), Texas 1946 Lind, Al (C), Northwestern 1936 Lind, Al (C), Northwestern 1936	Kochel, Mike (G), Fordham.	Bouka, Elie (CB), Calgary. 2016   Curcillo, Tony (B), Ohio State. 1953   DeCorrevant, Bill (B), Northwestern 1947-48   Drulis, Al (B), Temple 1945-46   Edwards, Cid (RB), Temple 1945-46   Edwards, Cid (RB), Temple 1945-46   Edwards, Cid (RB), Temple 1945-46   Edwards, Cid (RB), Temple 1948-46   Harrell, Willard (RB), Pacific. 1978-84   Henesey, Brian (RB), Bucknell 1994   Hughes, Robert (RB), Bucknell 1994   Hughes, Robert (RB), Bucknell 1990-92   McKinley, Dennis (FB), Mississippi State 1990-92   McKinley, Dennis (FB), Mississippi State 1990-92   McKinley, Dennis (FB), Mississippi State 1990-92   McKinley, Dennis (FB), Mississippi State 1990-92   McKinley, Dennis (FB), Mississippi State 1990-92   McKinley, Dennis (FB), Mississippi State 1990-92   McKinley, Dennis (FB), Mississippi State 1990-92   McKinley, Dennis (FB), Mississippi State 1990-92   McKinley, Dennis (FB), Mississippi State 1990-92   McKinley, Dennis (FB), Mississippi State 1990-92   McKinley, Dennis (FB), Mississippi State 1990-92   Mithaley, Jamin (FB), 1995   Sanders, James (S), Fresno State 2012   Sargent, Broderick (RB), Baylor 1986-87   Withtaker, Jace (CB), Arizona 2020-   40 (Retired)   Adams, Michael (CB), Arkansas State 1989   Bredde, Bill (B), Nothaona A&M 1954-   Conrad, Bobby Joe (FL), Texas A&M 1964-   Conrad, Bobby Joe (FL), Texas A&M 1964-   Gay, Bill (B), Notre Dame. 1951-52   Goodman, Don (RB), Cincinnati (also wore #37) 1987   Greene, Doug (DB), Texas A&I 1978   Love, Randy (RB), Houston 1979-85   Massey, Robert (DB), North Carolina Central 1991-93   Masters, Walt (QB), Pennsylvania (also wore #35) 1943-44   Moore, Derrick (RB), Mortheastern State (Okla.) 1996-97   Moynihan, Tim (C), Notre Dame (also wore #11) 1932-33   Norman, Bob (C), None 1945   Sarringhaus, Paul (B), Ohio State 1946   Sarringhaus, Paul (B), Ohio State 1946   Sarringhaus, Paul (B), Ohio State 1946   Sarringhaus, Paul (B), Ohio State 1946   Sarringhaus, Paul (B), Penn State (Donnord with number retirement) 1998-2001   Triplett, Wally (B), Penn State (Donnord
Flagler, Terrence (RB), Clemson	Kochel, Mike (G), Fordham	Bouka, Elie (CB), Ćalgary. 2016 Curcillo, Tony (B), Ohio State. 1953 DeCorrevant, Bill (B), Northwestern 1947-48 Drulis, Al (B), Temple 1945-46 Edwards, Cid (RB), Temple 1945-46 Edwards, Cid (RB), Tennessee State. 1968-71 Harrell, Willard (RB), Pacific. 1978-84 Henesey, Brian (RB), Bucknell 1994 Hughes, Robert (RB), Botre Dame 2014 Johnson, Johnny (RB), San Jose State 1990-202 McKinley, Dennis (FB), Mississippi State 1990-202 McKinley, Dennis (FB), Mississippi State 1990-202 McKinley, Dennis (FB), Mississippi State 1990-202 McKinley, Dennis (FB), Mississippi State 1999-200 Nichols, Deatrick (CB), South Florida (also wore #28) 2018 Perko, John (G), Minnesota 1944 Richardson, C.J. (DB), Miami (Fla.) 1995 Sanders, James (S), Fresno State 2012 Sargent, Broderick (RB), Baylor 1986-87 Whittaker, Jace (CB), Arizona 2020-  40 (Retired)  Adams, Michael (CB), Arkansas State 1989 Bredde, Bill (B), Oklahoma A&M 1954 Conrad, Bobby Joe (FL), Texas A&M 1964- Conrad, Bobby Joe (FL), Texas A&M 1960-68 Gay, Bill (B), Notre Dame. 1951-57 Fisher, Ev (B), Santa Clara (also wore #10) 1938-39 Gay, Bill (B), Notre Dame. 1951-57 Fisher, Ev (B), Santa Clara (also wore #37) 1987 Greene, Doug (DB), Texas A&I 1978 Greene, Doug (DB), Texas
Flagler, Terrence (RB), Clemson. 1990-91 Gray, Oscar (FB), Arkansas 1995 Grosvernor, George (B), Colorado 1936-37 Handler, Phil (G), Texas Christian (also wore #26, 32) 1930-36 Harrison, Reggie (RB), Cincinnati 1974 Harvey, Frank (FB), Georgia 1994 Hayden, Leo (RB), Ohio State 1972-73 Hinchman, Hub (B), Butler (also wore #30) 1933-34 Holmer, Walt (B), Northwestern 2005 James, Edgerrin (RB), Miami (Fla.) 2005 James, Edgerrin (RB), Miami (Fla.) 2006-08 Johnson, LeShon (RB), Mimi (Fla.) 2006-08 Johnson, LeShon (RB), Northern Illinois 1995-78 Lindsey, Korey (CB), Southern Illinois 1975-78 Lindsey, Korey (CB), Southern Illinois 2011 Mathieu, Tyrann (S), Louisiana State 2013-17 Mooney, Jim (T), Georgetown 1935 Pittman, Michael (RB), Fresno State 1998-2001 Russell, Doug (B), Kansas State (as wore #12, 33) 1934-39 Weaver, Charles (G), Chicago (also wore #31) 1930 Word, Barry (RB), Virginia 1994  333 Barnes, Lawrence (RB), Tennessee State 1978 Belton, Willie (RB), Maryland State 1973-74 Boston, Tre (S), North Carolina 2018 Bouie, Kevin (RB), Kinsissispipi State 1997-81 Brown, Theotis (RB), UCLA 1979-81 Burch, John (RB), Holy Cross 1943 Cheatham, Lloyd (QB), Auburn (also wore #66) 1942 Crenshaw, Willis (FB), Kansas State 1966-61 Gray, Tim (DB), Texas A&M 1975 Green, Justin (FB), Montana 2009 Griffith, Homer (B), Southern California (also wore #28) 1934 Lee, Monte (LB), Texas 1946 Lind, Al (C), Northwestern 1936 Lind, Al (C), Northwestern 1936	Kochel, Mike (G), Fordham.	Bouka, Elie (CB), Calgary. 2016   Curcillo, Tony (B), Ohio State. 1953   DeCorrevant, Bill (B), Northwestern 1947-48   Drulis, Al (B), Temple 1945-46   Edwards, Cid (RB), Temple 1945-46   Edwards, Cid (RB), Temple 1945-46   Edwards, Cid (RB), Temple 1945-46   Edwards, Cid (RB), Temple 1948-46   Harrell, Willard (RB), Pacific. 1978-84   Henesey, Brian (RB), Bucknell 1994   Hughes, Robert (RB), Bucknell 1994   Hughes, Robert (RB), Bucknell 1990-92   McKinley, Dennis (FB), Mississippi State 1990-92   McKinley, Dennis (FB), Mississippi State 1990-92   McKinley, Dennis (FB), Mississippi State 1990-92   McKinley, Dennis (FB), Mississippi State 1990-92   McKinley, Dennis (FB), Mississippi State 1990-92   McKinley, Dennis (FB), Mississippi State 1990-92   McKinley, Dennis (FB), Mississippi State 1990-92   McKinley, Dennis (FB), Mississippi State 1990-92   McKinley, Dennis (FB), Mississippi State 1990-92   McKinley, Dennis (FB), Mississippi State 1990-92   McKinley, Dennis (FB), Mississippi State 1990-92   Mithaley, Jamin (FB), 1995   Sanders, James (S), Fresno State 2012   Sargent, Broderick (RB), Baylor 1986-87   Withtaker, Jace (CB), Arizona 2020-   40 (Retired)   Adams, Michael (CB), Arkansas State 1989   Bredde, Bill (B), Nothaona A&M 1954-   Conrad, Bobby Joe (FL), Texas A&M 1964-   Conrad, Bobby Joe (FL), Texas A&M 1964-   Gay, Bill (B), Notre Dame. 1951-52   Goodman, Don (RB), Cincinnati (also wore #37) 1987   Greene, Doug (DB), Texas A&I 1978   Love, Randy (RB), Houston 1979-85   Massey, Robert (DB), North Carolina Central 1991-93   Masters, Walt (QB), Pennsylvania (also wore #35) 1943-44   Moore, Derrick (RB), Mortheastern State (Okla.) 1996-97   Moynihan, Tim (C), Notre Dame (also wore #11) 1932-33   Norman, Bob (C), None 1945   Sarringhaus, Paul (B), Ohio State 1946   Sarringhaus, Paul (B), Ohio State 1946   Sarringhaus, Paul (B), Ohio State 1946   Sarringhaus, Paul (B), Ohio State 1946   Sarringhaus, Paul (B), Penn State (Donnord with number retirement) 1998-2001   Triplett, Wally (B), Penn State (Donnord



Bethea, Antoine (S), Howard 2017-18	Stone, Michael (CB), Memphis 2001-04	Morrow, Bob (G), Illinois Wesleyan 1941-43
Bova, Tony (E), St. Francis	Swistowicz, Mike (B), Notre Dame	Phillips, Reggie (CB), Southern Methodist
Carter, Carl (CB), Texas Tech	Volok, Bill (G), Tulsa1934-39	Poole, Jim (E), Mississippi1945
Carter, Willie (B), Tennessee State1953	Woolsey, Rolly (DB), Boise State1978	Schultz, Eberle (G), Oregon State
Cooper, Marcus (CB), Rutgers	AE.	Schwartz, Don (DB), Washington State
Curry, Clarence (CB), Villanova	45	Simmons, Isaiah (LB), Clemson
Daanen, Jerry (WR), Miami (Fla.) (also wore #31) 1968-70	Aldridge, Melvin (S), Murray State	Strausbaugh, Jim (B), Ohio State
Dewell, Bill (E), Southern Methodist (also wore #7) 1940-41, '45-49	Booth, Clarence (T), Southern Methodist	Washington, Lionel (DB), Tulane
Drake, Kenyan (RB), Alabama	Carr, Lydell (FB), Oklahoma	49
Duren, Clarence (S), California	Deskin, Versil (E), Drake (also wore #32)	Barni, Roy (B), San Francisco
Hill, James (DB), Sam Houston State	Driskill, Joseph (DB), Northeast Louisiana 1960-61	Bernardi, Frank (B), Colorado
Lucas, Justin (DB), Abilene Christian	Durko, John (E), Albright	Burson, Jim (DB), Auburn
Murphy, Tom (B), Arkansas	Fuller, Larry (B), None	Diamond, Lorenzo (TE), Auburn
Polsfoot, Fran (E), Washington State	Gardeck, Dennis (LB), Sioux Falls (also wore #42, 92)2018-	Drescher, Justin (LS), Colorado
Provost, Ted (DB), Ohio State	Hanson, Homer (G), Kansas State 1935-36	Eikenberg, Charles (QB), Rice
Rogge, George (E), Iowa	Hartfield, Trevon (CB/S), SW Oklahoma State	Fann, Chad (TE), Florida A&M (also wore #86) 1993-95
Sarboe, Phil (B), Washington State	Hill, Renaldo (CB), Michigan State (also wore #21) 2001-04	Fitts, Kylie (LB), Utah2019-
Shenefelt, Paul (T), Manchester	Hoey, George (DB), Michigan	Hackbart, Dale (DB), Wisconsin 1971-72
Thomas, Jim (G), Oklahoma 1939-40	Kichefski, Walt (E), Miami (Fla.)1944	Hart, Lawrence (TE), Southern
Wheeler, Ernie (B), North Dakota State 1939, '42	Maui'a, Reagan (FB), Hawaii 2010-12	Huffman, Frank (G), Marshall
Whitley, Eddie (CB), Virginia Tech	McNally, Frank (C), St. Mary's (Calif.)1931-34	Isaacson, Ted (T), Washington
Wright, Nate (DB), San Diego State 1969-70	Person, Brandon (S), Tiffin2015	Johnson, Rashad (S), Alabama (also wore #26) 2009-15
42	Robertson, Pete (LB), Texas Tech	Kiesling, Walt (G), St. Thomas (Minn.) (also wore #18, 19) 1929-33
	Schwenk, Wilson (B), Washington (Mo.)	Lasker, Greg (FS), Arkansas
Booty, John (DB), Texas Christian	Silvestri, Carl (DB), Wisconsin	Maddock, Bob (G), Notre Dame (also wore #68) 1942, '46
Detwiler, Chuck (S), Utah State	Smith, Cedric (FB), Florida	Noga, Niko (LB), Hawaii (also wore #57)
Dove, Bob (E), Notre Dame	Smith, Leonard (DB), McNeese State	Reynolds, Bill (B), Mississippi
Gardeck, Dennis (LB), Sioux Falls (also wore #45, 92). 2018-Goldberg, Marshall "Biggie" (B/DB), Pittsburgh 1939-40,	Smith, Terrelle (FB), Arizona State	Robinson, Jack (T), Northeast Missouri State 1936-37 Spence, Julian (B), Sam Houston State
Goldberg, Marshall "Biggie" (B/DB), Pittsburgh 1939-40, '46-48 (also wore #73, 99)	Ucovich, Mitch (T), San Jose State	Spence, Julian (B), Sam Houston State
46-48 (also wore #/3, 99) Goodwin, C.J. (CB), California (PA)	Williams, Bobby (DB), Central State	Tinsley, Gaynell (E), Louisiana State (also wore #11, 31) 1937-38, '40
Hodgins, James (FB), San Jose State	withams, body (DD), central state (Okta.) 1900-0/	Wagemann, Zack (LB), Montana
Holt, Terrence (FS), North Carolina State	46	Wagstaff, Jim (B), Idaho State
Horstmann, Roy (B), Purdue (also wore #21)	Alexander, Brent (DB), Tennessee State	West, William (DB), Oregon
Ivy, Frank (Pop) (E), Oklahoma (also wore #7, 51) 1940-42, '45-47	Babartsky, Al (T), Fordham (also wore #18, 24) 1938-39, '41-42	west, wittidili (bb), olegoli 1900-01
James, Javarris (RB), Miami (Fla.)	Bessillieu, Don (S), Georgia Tech	50
Johnson, Bobby (DB), Texas	Brewer, Aaron (LS), San Diego State	Alford, Mike (C), Auburn
Kennard, Devon (LB), USC	Castille, Tim (FB), Alabama	Beauchamp, Al (LB), Southern
Lassiter, Kwamie (DB), Kansas	Dugan, Len (C), Wichita (also wore #27, 48) 1937-39	Brown, Cody (LB), Connecticut (also wore #52) 2009
Lofton, Steve (DB), Texas A&M (also wore #28) 1993-02	Eckl, Bob (T), Wisconsin (also wore #25)	Boyette, Garland (LB), Grambling State
Preston, John (SS), Central State (Okla.)	Handler, Phil (G), Texas Christian (also wore #26, 46) . 1930-36	Cantor, Leo (B), UCLA (also wore #82)
Rankin, Walt (B), Texas Tech (also wore #28, 40, 63) 1941,	Heflin, Victor (DB), Delaware State1983	Coomer, Joe (T), Stephen F. Austin
'43, '45-47	Johnson, Charles (DB), Grambling	Field, Doak (LB), Baylor
Sanders, Lonnie (DB), Michigan State 1968-69	Johnson, Paris (DB), Miami (Ohio)	Foote, Larry (LB), Michigan
Thompson, Norm (DB), Utah (also wore #43) 1971-76	Lee, Jeff (WR), Nebraska	Gillis, Don (C), Rice
Wicks, Bob (WR), Utah State	Marotti, Lou (G), Toledo (also wore #64, 77) 1943-45	Harris, Bob (LB), Auburn
Williams, Herb (DB), Southern	McDonald, Tim (SS), Southern California 1987-92	Hartle, Greg (LB), Newberry (S.C.)
Williams, Jake (T), Texas Christian (also wore #42) 1929-33	Mikulak, Mike (B), Oregon (also wore #48) 1934-36	Jarostchuk, Ilia (LB), New Hampshire 1987-88, '89
Wilson, Bill (E), Gonzaga	Pearson, Bert (C), Kansas State	Jennings, John (T), Ohio State (also wore #70) 1950-57
	Rue, Joshua (FB), Duguesne	Johnson, Al (C), Wisconsin 2007-08
Woodson, Abe (DB), Illinois	Rue, Joshua (FB), Duquesne	Johnson, Al (C), Wisconsin
	Seno, Frank (B), George Washington (also wore #54) . 1945-46	Maeda, Chet (B), Colorado A&M1946
Woodson, Abe (DB), Illinois	Seno, Frank (B), George Washington (also wore #54) . 1945-46 Severson, Jeff (CB), Long Beach State 1976-77	Maeda, Chet (B), Colorado A&M
Woodson, Abe (DB), Illinois	Seno, Frank (B), George Washington (also wore #54) 1945-46 Severson, Jeff (CB), Long Beach State. 1976-77 Smith, Alfonso (RB), Kentucky (also wore #29) 2010-13	Maeda, Chet (B), Colorado A&M1946
Woodson, Abe (DB), Illinois.         1965-66           4.3         Anderson, Stevie (WR), Grambling State (also wore #82)1995-96           Bayless, Martin (DB), Bowling Green.        1984	Seno, Frank (B), George Washington (also wore #54) . 1945-46 Severson, Jeff (CB), Long Beach State 1976-77 Smith, Alfonso (RB), Kentucky (also wore #29) 2010-13 Spencer, Maurice (DB), North Carolina Central	Maeda, Chet (B), Colorado A&M         .1946           Martin, Gabe (LB), Bowling Green         .2015-17           McCombs, Tony (LB), Eastern Kentucky         1997-98           McIntyre, Jeff (LB), Arizona State         .1980
Woodson, Abe (DB), Illinois.         1965-66           43         Anderson, Stevie (WR), Grambling State (also wore #82).         1995-96	Seno, Frank (B), George Washington (also wore #54) . 1945-46 Severson, Jeff (CB), Long Beach State	Maeda, Chet (B), Colorado A&M       .1946         Martin, Gabe (LB), Bowling Green       .2015-17         McCombs, Tony (LB), Eastern Kentucky       .1997-98
Woodson, Abe (DB), Illinois.       1965-66         43       Anderson, Stevie (WR), Grambling State (also wore #82)       1.1995-96         Bayless, Martin (DB), Bowling Green.       1.984         Busler, Ray (T), Marquette (also wore #97)       1.240-41, '45	Seno, Frank (B), George Washington (also wore #54) . 1945-46 Severson, Jeff (CB), Long Beach State	Maeda, Chet (B), Colorado A&M         1946           Martin, Gabe (LB), Bowling Green         2015-17           McCombs, Tony (LB), Eastern Kentucky         1997-98           McIntyre, Jeff (LB), Arizona State         1980           Merritt, David (LB), North Carolina State         1993-95           Moch, Dontay (LB), Nevada         2013           Mulligan, Wayne (C), Clemson         1969-73
Woodson, Abe (DB), Illinois.       1965-66         43       Anderson, Stevie (WR), Grambling State (also wore #82).       1995-96         Bayless, Martin (DB), Bowling Green.       .1984         Busler, Ray (T), Marquette (also wore #97)       .1940-41, '45         Carpenter, Steve (DB), Western Illinois       .1981	Seno, Frank (B), George Washington (also wore #54) . 1945-46 Severson, Jeff (CB), Long Beach State	Maeda, Chet (B), Colorado A&M       .1946         Martin, Gabe (LB), Bowling Green       .2015-17         McCombs, Tony (LB), Eastern Kentucky       .1997-98         McIntyre, Jeff (LB), Arizona State       .1980         Merritt, David (LB), North Carolina State       .1993-95         Moch, Dontay (LB), Nevada       .2013         Mulligan, Wayne (C), Clemson       .1969-73         Nunn, Freddie Joe (DE), Mississipi (also wore #58, 78)       .1985-93
Woodson, Abe (DB), Illinois.       1965-66         43       Anderson, Stevie (WR), Grambling State (also wore #82). 1995-96         Bayless, Martin (DB), Bowling Green.       .1984         Busler, Ray (I), Marquette (also wore #97)       .1940-41, '45         Carpenter, Steve (DB), Western Illinois       .1981         Darby, Matt (S), UCLA       .1996-97	Seno, Frank (B), George Washington (also wore #54) . 1945-46 Severson, Jeff (CB), Long Beach State 1976-77 Smith, Alfonso (RB), Kentucky (also wore #29) 2010-13 Spencer, Maurice (DB), North Carolina Central 1974 Wright, Charles (CB), Tulsa 1987  47 Bausch, Jim (B), Kansas 1933 Campana, Al (B), Youngstown State 1953	Maeda, Chet (B), Colorado A&M         1946           Martin, Gabe (LB), Bowling Green         2015-17           McCombs, Tony (LB), Eastern Kentucky         1997-98           McIntyre, Jeff (LB), Arizona State         1980           Merritt, David (LB), North Carolina State         1993-95           Moch, Dontay (LB), Nevada         2013           Mulligan, Wayne (C), Clemson         1969-73
Woodson, Abe (DB), Illinois.       1965-66         4.3       Anderson, Stevie (WR), Grambling State (also wore #82).       1995-96         Bayless, Martin (DB), Bowling Green.       1984         Busler, Ray (T), Marquette (also wore #97)       1940-41, '45         Carpenter, Steve (DB), Western Illinois       1981         Darby, Matt (S), UCLA       1996-97         Duggins, George (E), Purdue (also wore #35)       1934	Seno, Frank (B), George Washington (also wore #54)     1945-46       Severson, Jeff (CB), Long Beach State.     1976-77       Smith, Alfonso (RB), Kentucky (also wore #29)     2010-13       Spencer, Maurice (DB), North Carolina Central.     1974       Wright, Charles (CB), Tulsa.     1987       47     Bausch, Jim (B), Kansas     1933       Campana, Al (B), Youngstown State     1953       Conley, Steve (LB), Kansas     1972	Maeda, Chet (B), Colorado A&M         1946           Martin, Gabe (LB), Bowling Green         2015-17           McCombs, Tony (LB), Eastern Kentucky         1997-98           McIntyre, Jeff (LB), Arizona State         1980           Merritt, David (LB), North Carolina State         1993-95           Moch, Dontay (LB), Nevada         2013           Mulligan, Wayne (O, Clemson.         1969-73           Nunn, Freddie Joe (DE), Mississippi (also wore #58, 78)         1985-93           Puki, Craig (LB), Tennessee         1982           Putman, Earl (C), Arizona State         1957
Woodson, Abe (DB), Illinois.         1965-66           43         Anderson, Stevie (WR), Grambling State (also wore #82). 1995-96           Bayless, Martin (DB), Bowling Green.         .1984           Busler, Ray (T), Marquette (also wore #97)         1940-41, '45           Carpenter, Steve (DB), Western Illinois         .1981           Darby, Matt (S), UCLA         1996-97           Duggins, George (E), Purdue (also wore #35)         .1934           Jenkins, Mike (CB), South Florida         .2016           Kassel, Charles (E), Illinois (also wore #12)         .1929-33           Montgomeny, Bill (B), Louisiana State         .1946	Seno, Frank (B), George Washington (also wore #54)         1945-46           Severson, Jeff (CB), Long Beach State.         1976-77           Smith, Alfonso (RB), Kentucky (also wore #29)         2010-13           Spencer, Maurice (DB), North Carolina Central.         1974           Wright, Charles (CB), Tulsa.         1987           47         1933           Bausch, Jim (B), Kansas         1933           Campana, Al (B), Youngstown State         1953           Conley, Steve (LB), Kansas.         1972           Cuppoletti, Bree (G), Oregon         1934-38	Maeda, Chet (B), Colorado A&M         1946           Martin, Gabe (LB), Bowling Green         2015-17           McCombs, Tony (LB), Eastern Kentucky         1997-98           McIntyre, Jeff (LB), Arizona State         1980           Merritt, David (LB), North Carolina State         1993-95           Moch, Dontay (LB), Nevada         2013           Mulligan, Wayne (O, Clemson         1969-73           Nunn, Freddie Joe (DE), Mississippi (also wore #58, 78)         1985-93           Pukin, Craig (LB), Tennessee         1982           Putman, Earl (C), Arizona State         11957           Reed, Brooks (LB), Arizona         2019
Woodson, Abe (DB), Illinois.       1965-66         43       Anderson, Stevie (WR), Grambling State (also wore #82).       1995-96         Bayless, Martin (DB), Bowling Green.       1984         Busler, Ray (T), Marquette (also wore #97)       1940-41, '45         Carpenter, Steve (DB), Western Illinois       1981         Darby, Matt (S), UCLA       1996-97         Duggins, George (E), Purdue (also wore #35)       1934         Jenkins, Mike (CB), South Florida       2016         Kassel, Charles (E), Illinois (also wore #12)       1929-33	Seno, Frank (B), George Washington (also wore #54)     1945-46       Severson, Jeff (CB), Long Beach State.     1976-77       Smith, Alfonso (RB), Kentucky (also wore #29)     2010-13       Spencer, Maurice (DB), North Carolina Central.     1974       Wright, Charles (CB), Tulsa.     1987       47     Bausch, Jim (B), Kansas     1933       Campana, Al (B), Youngstown State     1953       Conley, Steve (LB), Kansas     1972	Maeda, Chet (B), Colorado A&M         1946           Martin, Gabe (LB), Bowling Green         2015-17           McCombs, Tony (LB), Eastern Kentucky         1997-98           McIntyre, Jeff (LB), Arizona State         1980           Merritt, David (LB), North Carolina State         1993-95           Moch, Dontay (LB), Nevada         2013           Mulligan, Wayne (O, Clemson.         1969-73           Nunn, Freddie Joe (DE), Mississippi (also wore #58, 78)         1985-93           Puki, Craig (LB), Tennessee         1982           Putman, Earl (C), Arizona State         1957
Woodson, Abe (DB), Illinois.         1965-66           43         Anderson, Stevie (WR), Grambling State (also wore #82).         1995-96           Bayless, Martin (DB), Bowling Green.         1984           Busler, Ray (T), Marquette (also wore #97)         1940-41, '45           Carpenter, Steve (DB), Western Illinois         1981           Darby, Matt (S), UCLA         1996-97           Duggins, George (E), Purdue (also wore #35)         1934           Jenkins, Mike (CB), South Florida         2016           Kassel, Charles (E), Illinois (also wore #12)         1929-33           Montgomery, Bill (B), Louisiana State         1946           Nichelini, Al (B), St. Mary's (Califf)         1935-36           Plummer, Tony (DB), Pacific         1970	Seno, Frank (B), George Washington (also wore #54)         1945-46           Severson, Jeff (CB), Long Beach State.         1976-77           Smith, Alfonso (RB), Kentucky (also wore #29)         2010-13           Spencer, Maurice (DB), North Carolina Central.         1974           Wright, Charles (CB), Tulsa.         1987           47         Bausch, Jim (B), Kansas         1933           Campana, Al (B), Youngstown State         1953           Conley, Steve (LB), Kansas.         1972           Cuppoletti, Bree (G), Oregon         1934-38           Douds, Forrest (T), Washington & Jefferson         1932           Francisco, Aaron (S), Brigham Young         2005-08	Maeda, Chet (B), Colorado A&M         1946           Martin, Gabe (LB), Bowling Green         2015-17           McCombs, Tony (LB), Eastern Kentucky         1997-98           McIntyre, Jeff (LB), Arizona State         1980           Merritt, David (LB), North Carolina State         1993-95           Moch, Dontay (LB), Nevada         2013           Mulligan, Wayne (C), Clemson         1969-73           Nunn, Freddie Joe (DE), Mississippi (also wore #58, 78)         1985-93           Putman, Earl (C), Arizona State         1957           Reed, Brooks (LB), Arizona         2019           Robinson, Jeroy (LB), Texas A&M         1.1990           Schofield, O'Brien (LB), Wisconsin         2010-12
Woodson, Abe (DB), Illinois.         1965-66           43         Anderson, Stevie (WR), Grambling State (also wore #82). 1995-96           Bayless, Martin (DB), Bowling Green.         1984           Busler, Ray (T), Marquette (also wore #97)         1940-41, '45           Carpenter, Steve (DB), Western Illinois         1981           Darby, Matt (S), UCLA         1996-97           Duggins, George (E), Purdue (also wore #35)         1934           Jenkins, Mike (CB), South Florida         2016           Kassel, Charles (E), Illinois (also wore #12)         1929-33           Montgomery, Bill (B), Louisiana State         1946           Nichelini, Al (B), St. Mary's (Califr)         1935-36           Plummer, Tony (DB), Pacific         1977-0           Reddick, Haason (LB), Temple         2017-20	Seno, Frank (B), George Washington (also wore #54)         1945-46           Severson, Jeff (CB), Long Beach State.         1976-77           Smith, Alfonso (RB), Kentucky (also wore #29)         2010-13           Spencer, Maurice (DB), North Carolina Central.         .1974           Wright, Charles (CB), Tulsa.         .1987           47         Bausch, Jim (B), Kansas         .1933           Campana, Al (B), Youngstown State         .1953           Conley, Steve (LB), Kansas         .1972           Cuppoletti, Bree (G), Oregon         1934-38           Douds, Forrest (T), Washington & Jefferson         .1932           Francisco, Aaron (S), Brigham Young         2005-08           Gordon, Bob (B), Tennessee         .1958	Maeda, Chet (B), Colorado A&M         1946           Martin, Gabe (LB), Bowling Green         2015-17           McCombs, Tony (LB), Eastern Kentucky         1997-98           McIntyre, Jeff (LB), Arizona State         1980           Merritt, David (LB), North Carolina State         1993-95           Moch, Dontay (LB), Nevada         2013           Mulligan, Wayne (O, Clemson         1969-73           Nunn, Freddie Joe (DE), Mississippi (also wore #58, 78)         1985-93           Puki, Craig (LB), Tennessee         1982           Putman, Earl (C), Arizona State         1957           Reed, Brooks (LB), Arizona         2019           Robinson, Jeroy (LB), Evasa A&M         1990           Schofield, O'Brien (LB), Wisconsin         2010-12           Simmons, John (C), Detroit         1951-56
Woodson, Abe (DB), Illinois.         1965-66           43         Anderson, Stevie (WR), Grambling State (also wore #82).         1995-96           Bayless, Martin (DB), Bowling Green.         1984           Busler, Ray (T), Marquette (also wore #97)         1940-41, '45           Carpenter, Steve (DB), Western Illinois         1.981           Darby, Matt (S), UCLA         1996-97           Duggins, George (E), Purdue (also wore #35)         1.934           Jenkins, Mike (CB), South Florida         2.016           Kassel, Charles (E), Illinois (also wore #12)         1929-33           Montgomery, Bill (B), Louisiana State         1.946           Nichelini, Al (B), St. Marys (Califr)         1935-36           Plummer, Tony (DB), Pacific         1.970           Reddick, Haason (LB), Temple         2017-20           Robnett, Marshall (G), Texas &&M (also wore #21)         1.943, '45	Seno, Frank (B), George Washington (also wore #54) 1945-46 Severson, Jeff (CB), Long Beach State. 1976-77 Smith, Alfonso (RB), Kentucky (also wore #29). 2010-13 Spencer, Maurice (DB), North Carolina Central. 1974 Wright, Charles (CB), Tulsa. 1987  47 Bausch, Jim (B), Kansas. 1933 Campana, Al (B), Youngstown State 1953 Conley, Steve (LB), Kansas. 1972 Cuppoletti, Bree (G), Oregon 1934-38 Douds, Forrest (T), Washington & Jefferson 1932 Francisco, Aaron (S), Brigham Young. 2005-08 Gordon, Bob (B), Tennessee. 1958 Hambrick, Troy (RB), Savannah State 2004	Maeda, Chet (B), Colorado A&M         .1946           Martin, Gabe (LB), Bowling Green         .2015-17           McCombs, Tony (LB), Eastern Kentucky         .1997-98           McIntyre, Jeff (LB), Arizona State         .1980           Merritt, David (LB), North Carolina State         .1993-95           Moch, Dontay (LB), Nevada         .2013           Mulligan, Wayne (O, Clemson         .1969-73           Nunn, Freddie Joe (DE), Mississippi (also wore #58, 78)         .1985-93           Pukir, Craig (LB), Tennessee         .1982           Putman, Earl (C), Arizona State         .1957           Reed, Brooks (LB), Arizona         .2019           Robinson, Jeroy (LB), Texas A&M         .1990           Schoffield, O'Brien (LB), Wisconsin         .2010-12           Simmons, John (C), Detroit         .1951-56           Starkey, Jason (C), Marshall         .2000-03
Woodson, Abe (DB), Illinois.         1965-66           43         Anderson, Stevie (WR), Grambling State (also wore #82).         1995-96           Bayless, Martin (DB), Bowling Green.         1984           Busler, Ray (T), Marguette (also wore #97)         1940-41, '45           Carpenter, Steve (DB), Western Illinois         1981           Darby, Matt (S), UCLA         1996-97           Duggins, George (E), Purdue (also wore #35)         1934           Jankins, Mike (CB), South Florida         2016           Kassel, Charles (E), Illinois (also wore #12)         1929-33           Montgomery, Bill (B), Louisiana State         1946           Nichelini, Al (B), St. Marys (Calif.)         1935-36           Plummer, Torry (DB), Pacific         1970           Reddick, Haason (LB), Temple         2017-20           Robnett, Marshall (G), Texas A&M (also wore #21)         1943, '45           Sauls, Mac (DB), Southwest Texas State         1968-69	Seno, Frank (B), George Washington (also wore #54)         1945-46           Severson, Jeff (CB), Long Beach State.         1976-77           Smith, Alfonso (RB), Kentucky (also wore #29)         2010-13           Spencer, Maurice (DB), North Carolina Central.         1974           Wright, Charles (CB), Tulsa.         1987           47         Bausch, Jim (B), Kansas         1933           Campana, Al (B), Youngstown State         1953           Conley, Steve (LB), Kansas.         1972           Cuppoletti, Bree (G), Oregon         1934-38           Douds, Forrest (T), Washington & Jefferson         1932           Francisco, Aaron (S), Brigham Young         2005-08           Gordon, Bob (B), Tennessee         1958           Hambrick, Troy (RB), Savannah State         2004           Hogue, Murrell (T), Centenary         1929	Maeda, Chet (B), Colorado A&M         1946           Martin, Gabe (LB), Bowling Green         2015-17           McCombs, Tony (LB), Eastern Kentucky         1997-98           McIntyre, Jeff (LB), Arizona State         1980           Merritt, David (LB), North Carolina State         1993-95           Moch, Dontay (LB), Nevada         2013           Mulligan, Wayne (C), Clemson         1969-73           Nunn, Freddie Joe (DE), Mississippi (also wore #58, 78)         1985-93           Putran, Earl (C), Arizona State         1957           Reed, Brooks (LB), Arizona         2019           Robinson, Jeroy (LB), Texas A&M         1.990           Schofield, O'Brien (LB), Wisconsin         2010-12           Simmons, John (C), Detroit         1951-56           Starkey, Jason (C), Marshall         2000-03           Towns, Lester (LB), Washington         2005
Woodson, Abe (DB), Illinois.         1965-66           43         Anderson, Stevie (WR), Grambling State (also wore #82).         1995-96           Bayless, Martin (DB), Bowling Green.         1984           Busler, Ray (T), Marquette (also wore #97)         1940-41, '45           Carpenter, Steve (DB), Western Illinois         1.981           Darby, Matt (S), UCLA         1996-97           Duggins, George (E), Purdue (also wore #35)         1.934           Jenkins, Mike (CB), South Florida         2.016           Kassel, Charles (E), Illinois (also wore #12)         1929-33           Montgomery, Bill (B), Louisiana State         1946           Nichelini, Al (B), St. Marys (Calific)         1935-36           Plummer, Tony (DB), Pacific         1970           Reddick, Haason (LB), Temple         2017-20           Robnett, Marshall (G), Texas A&M (also wore #21)         1943, '45           Sauls, Mac (DB), Southwest Texas State         1968-69           Thompson, Norm (DB), Uthl (also wore #42)         1971-76	Seno, Frank (B), George Washington (also wore #54)         1945-46           Severson, Jeff (CB), Long Beach State.         1976-77           Smith, Alfonso (RB), Kentucky (also wore #29)         2010-13           Spencer, Maurice (DB), North Carolina Central.         1974           Wright, Charles (CB), Tulsa.         1987           47         Bausch, Jim (B), Kansas         1933           Campana, Al (B), Youngstown State         1953           Conley, Steve (LB), Kansas.         1972           Cuppoletti, Bree (G), Oregon         1934-38           Douds, Forrest (T), Washington & Jefferson         1932           Francisco, Aaron (S), Brigham Young         2005-08           Gordon, Bob (B), Tennessee         1958           Hambrick, Troy (RB), Savannah State         2004           Hogue, Murrell (T), Centenary         1995           Kinek, George (B), Tulane         1954	Maeda, Chet (B), Colorado A&M         1946           Martin, Gabe (LB), Bowling Green         2015-17           McCombs, Tony (LB), Eastern Kentucky         1997-98           McIntyre, Jeff (LB), Arizona State         1980           Merritt, David (LB), North Carolina State         1993-95           Moch, Dontay (LB), Nevada         2013           Mulligan, Wayne (O, Clemson         1969-73           Nunn, Freddie Joe (DE), Mississippi (also wore #58, 78)         1985-93           Puki, Craig (LB), Tennessee         1988           Putman, Earl (C), Arizona State         1957           Reed, Brooks (LB), Arizona         2019           Robinson, Jeroy (LB), Evasa A&M         1990           Schofield, O'Brien (LB), Wisconsin         2010-12           Starkey, Jason (C), Marshall         2000-03           Towns, Lester (LB), Washington         2005           Watt, Walt (B), Miami (Fla.)         1945
Woodson, Abe (DB), Illinois.         1965-66           43         Anderson, Stevie (WR), Grambling State (also wore #82).         1995-96           Bayless, Martin (DB), Bowling Green.         1984           Busler, Ray (T), Marguette (also wore #97)         1940-41, '45           Carpenter, Steve (DB), Western Illinois         1981           Darby, Matt (S), UCLA         1996-97           Duggins, George (E), Purdue (also wore #35)         1934           Jankins, Mike (CB), South Florida         2016           Kassel, Charles (E), Illinois (also wore #12)         1929-33           Montgomery, Bill (B), Louisiana State         1946           Nichelini, Al (B), St. Marys (Calif.)         1935-36           Plummer, Torry (DB), Pacific         1970           Reddick, Haason (LB), Temple         2017-20           Robnett, Marshall (G), Texas A&M (also wore #21)         1943, '45           Sauls, Mac (DB), Southwest Texas State         1968-69	Seno, Frank (B), George Washington (also wore #54) 1945-46 Severson, Jeff (CB), Long Beach State. 1976-77 Smith, Alfonso (RB), Kentucky (also wore #29). 2010-13 Spencer, Maurice (DB), North Carolina Central. 1974 Wright, Charles (CB), Tulsa. 1987  47 Bausch, Jim (B), Kansas. 1933 Campana, Al (B), Youngstown State 1953 Conley, Steve (LB), Kansas. 1972 Cuppoletti, Bree (G), Oregon 1934-38 Douds, Forrest (T), Washington & Jefferson 1934-38 Douds, Forrest (T), Washington & Jefferson 1932 Francisco, Aaron (S), Brigham Young 2005-08 Gordon, Bob (B), Tennessee 1958 Hambrick, Troy (RB), Savannah State 2004 Hogue, Murrell (T), Centenary. 1929 Kinek, George (B), Tulane 1968 Lee, Bobby (E), Minnesota 1968	Maeda, Chet (B), Colorado A&M         1946           Martin, Gabe (LB), Bowling Green         2015-17           McCombs, Tony (LB), Eastern Kentucky         1997-98           McIntyre, Jeff (LB), Arizona State         1980           Merritt, David (LB), North Carolina State         1993-95           Moch, Dontay (LB), Nevada         2013           Mulligan, Wayne (C), Clemson         1969-73           Nunn, Freddie Joe (DE), Mississippi (also wore #58, 78)         1985-93           Putran, Earl (C), Arizona State         1957           Reed, Brooks (LB), Arizona         2019           Robinson, Jeroy (LB), Texas A&M         1.990           Schofield, O'Brien (LB), Wisconsin         2010-12           Simmons, John (C), Detroit         1951-56           Starkey, Jason (C), Marshall         2000-03           Towns, Lester (LB), Washington         2005
Woodson, Abe (DB), Illinois.         1965-66           43         Anderson, Stevie (WR), Grambling State (also wore #82).         1995-96           Baylers, Martin (DB), Bowling Green         1984           Busler, Ray (T), Marguette (also wore #97)         1940-41, '45           Carpenter, Steve (DB), Western Illinois         1981           Darby, Matt (S), UCLA         1996-97           Duggins, George (E), Purdue (also wore #35)         1.934           Jenkins, Mike (CB), South Florida         2.016           Kassel, Charles (E), Illinois (also wore #12)         1929-33           Montgomery, Bill (B), Louisiana State         1.946           Nichelini, Al (B), St. Mary's (Calif.)         1935-36           Plummer, Tony (DB), Pacflic         1.970           Reddick, Haason (LB), Tewas A&M (also wore #21)         1943, '45           Sauls, Mac (DB), Southwest Texas State         1968-69           Thompson, Norm (DB), Utah (also wore #42)         1971-76           Young, Lonnie (FS), Michigan State         1985-90	Seno, Frank (B), George Washington (also wore #54)         1945-46           Severson, Jeff (CB), Long Beach State.         1976-77           Smith, Alfonso (RB), Kentucky (also wore #29)         2010-13           Spencer, Maurice (DB), North Carolina Central.         1974           Wright, Charles (CB), Tulsa.         1987           47         Bausch, Jim (B), Kansas         1933           Campana, Al (B), Youngstown State         1953           Conley, Steve (LB), Kansas.         1972           Cuppoletti, Bree (G), Oregon         1934-38           Douds, Forrest (T), Washington & Jefferson         1932           Francisco, Aaron (S), Brigham Young         2005-08           Gordon, Bob (B), Tennessee         1958           Hambrick, Troy (RB), Savannah State         2004           Hogue, Murrell (T), Centenary         1929           Kinek, George (B), Tulane         1954           Lee, Bobby (E), Minnesota         1968           Mack, Cedric (DB), Baylor         1983-90	Maeda, Chet (B), Colorado A&M         1946           Martin, Gabe (LB), Bowling Green         2015-17           McCombs, Tony (LB), Eastern Kentucky         1997-98           McIntyre, Jeff (LB), Arizona State         1980           Merritt, David (LB), North Carolina State         1993-95           Moch, Dontay (LB), Nevada         2013           Mulligan, Wayne (C), Clemson         1969-73           Nunn, Freddie Joe (DE), Mississippi (also wore #58, 78)         1985-93           Pulki, Craig (LB), Tennessee         1982           Putman, Earl (C), Arizona State         1957           Reed, Brooks (LB), Arizona         2019           Robinson, Jeroy (LB), Texas A&M         1990           Schofield, O'Brien (LB), Wisconsin         2010-12           Simmons, John (C), Detroit         1951-56           Starkey, Jason (C), Marshall         2000-03           Towns, Lester (LB), Waishington         2005           Watt, Walt (B), Miami (Fla.)         1944
Woodson, Abe (DB), Illinois.         1965-66           43         Anderson, Stevie (WR), Grambling State (also wore #82).         1995-96           Bayless, Martin (DB), Bowling Green.         .1984           Busler, Ray (T), Marquette (also wore #97)         .1940-41, '45           Carpenter, Steve (DB), Western Illinois         .1981           Darby, Matt (S), UCLA         .1984-99           Duggins, George (E), Purdue (also wore #35)         .1934           Jenkins, Mike (CB), South Florida         .2016           Kassel, Charles (E), Illinois (also wore #12)         1929-33           Montgomery, Bill (B), Louisiana State         .1946           Nichelini, Al (B), St. Mary's (Calif.)         1935-36           Plummer, Torry (DB), Pacific         .1970           Robnett, Marshall (G), Texas A&M (also wore #21)         1943, '45           Sauls, Mac (DB), Southwest Texas State         1968-69           Thompson, Norm (DB), Utah (also wore #42)         1971-76           Young, Lonnie (FS), Michigan State         1985-90           444	Seno, Frank (B), George Washington (also wore #54) 1945-46 Severson, Jeff (CB), Long Beach State. 1976-77 Smith, Alfonso (RB), Kentucky (also wore #29). 2010-13 Spencer, Maurice (DB), North Carolina Central. 1974 Wright, Charles (CB), Tulsa. 1987  47 Bausch, Jim (B), Kansas 1933 Campana, Al (B), Youngstown State 1953 Conley, Steve (LB), Kansas. 1972 Cuppoletti, Bree (G), Oregon 1934-38 Douds, Forrest (T), Washington & Jefferson 1934 Francisco, Aaron (S), Brigham Young 2005-08 Gordon, Bob (B), Tennessee 1958 Hambrick, Troy (RB), Savannah State 2004 Hogue, Murrell (T), Centenary 1929 Kinek, George (B), Tulane 1954 Lee, Bobby (E), Minnesota 1968-90 Morgan, Don (DB), Nevada 2002	Maeda, Chet (B), Colorado A&M         1946           Martin, Gabe (LB), Bowling Green         2015-17           McCombs, Tony (LB), Eastern Kentucky         1997-98           McIntyre, Jeff (LB), Arizona State         1980           Merritt, David (LB), North Carolina State         1993-95           Moch, Dontay (LB), Nevada         2013           Mulligan, Wayne (O, Clemson         1969-73           Nunn, Freddie Joe (DE), Mississippi (also wore #58, 78)         1985-93           Puki, Craig (LB), Tennessee         1988           Putman, Earl (C), Arizona State         1957           Reed, Brooks (LB), Arizona         2019           Robinson, Jeroy (LB), Evasa A&M         1990           Schofield, O'Brien (LB), Wisconsin         2010-12           Starkey, Jason (C), Marshall         2000-03           Towns, Lester (LB), Washington         2005           Watt, Walt (B), Miami (Fla.)         1944           51
Woodson, Abe (DB), Illinois.         1965-66           43         Anderson, Stevie (WR), Grambling State (also wore #82).         1995-96           Bayless, Martin (DB), Bowling Green.         1984           Busler, Ray (T), Marquette (also wore #97)         1940-41, '45           Carpenter, Steve (DB), Western Illinois         1981           Darby, Matt (S), UCLA         1996-97           Duggins, George (E), Purdue (also wore #35)         1934           Jenkins, Mike (CB), South Florida         2016           Kassel, Charles (E), Illinois (also wore #12)         1929-33           Montgomery, Bill (B), Louisiana State         1946           Nichelini, Al (B), St. Mary's (Calif.)         1935-36           Plummer, Tory (DB), Pacific         1971-20           Reddick, Haason (LB), Temple         2017-20           Robnett, Marshall (G), Texas A&M (also wore #21)         1943, '45           Sauls, Mac (DB), Southwest Texas State         1968-69           Thompson, Norm (DB), Utah (also wore #22)         1971-76           Young, Lonnie (FS), Michigan State         1985-90           44           Anderson, Donny (RB), Texas Tech         1972-74	Seno, Frank (B), George Washington (also wore #54) 1945-46 Severson, Jeff (CB), Long Beach State. 1976-77 smith, Alfonso (RB), Kentucky (also wore #29). 2010-13 Spencer, Maurice (DB), North Carolina Central. 1974 Wright, Charles (CB), Tulsa. 1987  47 Bausch, Jim (B), Kansas 1933 Campana, Al (B), Youngstown State 1953 Conley, Steve (LB), Kansas. 1972 Cuppoletti, Bree (G), Oregon 1934-38 Douds, Forrest (T), Washington & Jefferson 1932 Francisco, Aaron (S), Brigham Young. 2005-08 Gordon, Bob (B), Tennessee 1958 Hambrick, Troy (RB), Savannah State 2004 Hogue, Murrell (T), Centenary 1994 Kinek, George (B), Tulane 1954 Lee, Bobby (E), Minnesota 1968 Mack, Cedric (DB), Baylor 1983-90 Morgan, Don (DB), Nevada 2008 Nesbitt, Dick (B), Drake (also wore #28) 1933	Maeda, Chet (B), Colorado A&M         .1946           Martin, Gabe (LB), Bowling Green         .2015-17           McCombs, Tony (LB), Eastern Kentucky         .1997-98           McIntyre, Jeff (LB), Arizona State         .1980           Merritt, David (LB), North Carolina State         .1993-95           Moch, Dontay (LB), Nevada         .2013           Mulligan, Wayne (O, Clemson         .1969-73           Nunn, Freddie Joe (DE), Mississippi (also wore #58, 78)         .1985-93           Puki, Craig (LB), Ennessee         .1982           Putman, Earl (C), Arizona State         .1957           Reed, Brooks (LB), Arizona         .2019           Robinson, Jeroy (LB), Evasa &M         .1990           Schoffield, O'Brien (LB), Wisconsin         .2010-12           Simmons, John (C), Detroit         .1951-56           Starkey, Jason (C), Marshall         .2000-03           Towns, Lester (LB), Washington         .2005           Wukit, Malt (B), Miami (Fla.)         .1945           Wukits, Al (C), Duquesne         .1944           Allerman, Kurt (LB), Penn State         .1977-80, '82-84
Woodson, Abe (DB), Illinois.         1965-66           43         Anderson, Stevie (WR), Grambling State (also wore #82).         1995-96           Bayless, Martin (DB), Bowling Green.         1984           Busler, Ray (T), Marquette (also wore #97)         1940-41, '45           Carpenter, Steve (DB), Western Illinois         1.981           Darby, Matt (S), UCLA         1996-97           Duggins, George (E), Purdue (also wore #35)         1.934           Jarkins, Mike (CB), South Florida         2.016           Kassel, Charles (E), Illinois (also wore #12)         1929-33           Montgomery, Bill (B), Louisiana State         1.946           Nichelini, Al (B), St. Mary's (Calif.)         1935-36           Plummer, Tony (DB), Pacific         1.970           Reddick, Haason (LB), Emple         2017-20           Robnett, Marshall (G), Texas A&M (also wore #21)         1943-55           Sauls, Mac (DB), Southwest Texas State         1968-69           Thompson, Norm (DB), Utah (also wore #42)         1971-76           Young, Lonnie (FS), Michigan State         1985-90           44         Anderson, Donny (RB), Texas Tech         1972-74           Baker, Tony (RB), East Carolina         1989	Seno, Frank (B), George Washington (also wore #54)         1945-46           Severson, Jeff (CB), Long Beach State.         1976-77           Smith, Alfonso (RB), Kentucky (also wore #29)         2010-13           Spencer, Maurice (DB), North Carolina Central.         1974           Wright, Charles (CB), Tulsa.         1987           47         Bausch, Jim (B), Kansas         1933           Campana, Al (B), Youngstown State         1953           Conley, Steve (LB), Kansas.         1972           Cuppoletti, Bree (G), Oregon         1934-38           Douds, Forrest (T), Washington & Jefferson         1932           Francisco, Aaron (S), Brigham Young         2005-08           Gordon, Bob (B), Tennessee         1958           Hambrick, Troy (RB), Savannah State         2004           Hogue, Murrell (T), Centenary         1929           Kinek, George (B), Tulane         1954           Mack, Cedric (DB), Baylor         1983-90           Morgan, Don (DB), Nevada         2002           Nesbitt, Dick (B), Drake (also wore #28)         1293           Parker, Joe (E), Texas (also wore #28)         1993	Maeda, Chet (B), Colorado A&M         1946           Martin, Gabe (LB), Bowling Green         2015-17           McCombs, Tony (LB), Eastern Kentucky         1997-98           McIntyre, Jeff (LB), Arizona State         1980           Merritt, David (LB), North Carolina State         1993-95           Moch, Dontay (LB), Nevada         2013           Mulligan, Wayne (C), Clemson         1969-73           Nunn, Freddie Joe (DE), Mississippi (also wore #58, 78)         1985-93           Putran, Earl (C), Arizona State         1997           Reed, Brooks (LB), Arizona         2019           Robinson, Jeroy (LB), Texas A&M         1.990           Schofield, O'Brien (LB), Wisconsin         2010-12           Simmons, John (C), Detroit         1951-56           Starkey, Jason (C), Marshall         2000-03           Towns, Lester (LB), Washington         2005           Wukits, Al (C), Duquesne         1944           51           Allerman, Kurt (LB), Penn State         1977-80, '82-84           Bates, Theodore (LB), Oregon State (also wore #81)         1960-62
Woodson, Abe (DB), Illinois.         1965-66           43         Anderson, Stevie (WR), Grambling State (also wore #82).         1995-96           Bayless, Martin (DB), Bowling Green.         .1984           Busler, Ray (T), Marquette (also wore #97)         1940-41, '45           Carpenter, Steve (DB), Western Illinois         .1981           Darby, Matt (S), UCLA         .1981           Duggins, George (E), Purdue (also wore #35)         .1934           Jenkins, Mike (CB), South Florida         .2016           Kassel, Charles (E), Illinois (also wore #12)         1929-33           Montgomery, Bill (B), Louisiana State         .1946           Nichelini, Al (B), St. Mary's (Calif.)         1935-36           Plummer, Tony (DB), Pacific         .1970           Reddick, Haason (LB), Temple         2017-20           Robnett, Marshall (G), Texas A&M (also wore #21)         1943, '45           Sauls, Mac (DB), Southwest Texas State         1968-69           Hompson, Norm (DB), Utah (also wore #42)         1971-76           Young, Lonnie (FS), Michigan State         1985-90           44         Anderson, Donny (RB), Texas Tech         1972-74           Baker, Tony (RB), East Carolina         1989           Baker, Tony (RB), East Carolina         1941, '45	Seno, Frank (B), George Washington (also wore #54) 1945-46 Severson, Jeff (CB), Long Beach State. 1976-77 Smith, Alfonso (RB), Kentucky (also wore #29). 2010-13 Spencer, Maurice (DB), North Carolina Central. 1974 Wright, Charles (CB), Tulsa. 1987  47 Bausch, Jim (B), Kansas 1933 Campana, Al (B), Youngstown State 1953 Conley, Steve (LB), Kansas. 1972 Cuppoletti, Bree (G), Oregon 1934-38 Douds, Forrest (T), Washington & Jefferson 1934 Francisco, Aaron (S), Brigham Young 2005-08 Gordon, Bob (B), Tennessee. 1958 Hambrick, Troy (RB), Savannah State 2004 Hogue, Murrell (T), Centenary 1929 Kinek, George (B), Tulane 1954 Lee, Bobby (E), Minnesota 1968 Mack, Cedric (DB), Baylor 1983-90 Morgan, Don (DB), Nevada. 2002 Nesbitt, Dick (B), Drake (also wore #28) 1933 Parker, Joe (E), Texas (also wore #81) 1946-47 Popa, Eli (B), Illinois 1952	Maeda, Chet (B), Colorado A&M         1946           Martin, Gabe (LB), Bowling Green         2015-17           McCombs, Tony (LB), Eastern Kentucky         1997-98           McIntyre, Jeff (LB), Arizona State         1993-95           Mcritt, David (LB), North Carolina State         1993-95           Moch, Dontay (LB), Nevada         2013           Mulligan, Wayne (O, Clemson.         1969-73           Nunn, Freddie Joe (DE), Mississippi (also wore #58, 78)         1985-93           Puki, Craig (LB), Tennessee         1982           Putman, Earl (C), Arizona State         1957           Reed, Brooks (LB), Arizona         2019           Robinson, Jeroy (LB), Evasa A&M         1990           Schoffield, O'Brien (LB), Wisconsin         2010-12           Simmons, John (C), Detroit         1951-56           Starkey, Jason (C), Marshall         2000-03           Towns, Lester (LB), Waishington         2005           Wukits, Al (C), Duquesne         1944           50         1944           51         Allerman, Kurt (LB), Penn State         197-80, '82-84           Bates, Theodore (LB), Oregon State (also wore #81)         1960-62           Blackstock, Darryl (LB), Virginia (also wore #85)         2005-07
Woodson, Abe (DB), Illinois.         1965-66           43         Anderson, Stevie (WR), Grambling State (also wore #82).         1995-96           Bayless, Martin (DB), Bowling Green.         1984           Busler, Ray (T), Marquette (also wore #97)         1940-41, '45           Carpenter, Steve (DB), Western Illinois         1981           Darby, Matt (S), UCLA         1996-97           Duggins, George (E), Purdue (also wore #35)         1934           Jenkins, Mike (CB), South Florida         2016           Kassel, Charles (E), Illinois (also wore #12)         1929-33           Montgomery, Bill (B), Louisiana State         1946           Nichelini, Al (B), St. Mary's (Calif.)         1935-36           Plummer, Tory (DB), Pacific         1971-76           Reddick, Haason (LB), Temple         2017-20           Robnett, Marshall (G), Texas A&M (also wore #21)         1943, '45           Sauls, Mac (DB), Southwest Texas State         1968-69           Thompson, Norm (DB), Utah (also wore #42)         1971-76           Young, Lonnie (FS), Michigan State         1985-90           44           Anderson, Donny (RB), Texas Tech         1972-74           Baker, Tony (RB), East Carolina.         1989           Balasz, Frank (B), Iowa (also wore #36)         1941, '45           <	Seno, Frank (B), George Washington (also wore #54)         1945-46           Severson, Jeff (CB), Long Beach State.         1976-77           Smith, Alfonso (RB), Kentucky (also wore #29).         2010-13           Spencer, Maurice (DB), North Carolina Central.         .1974           Wright, Charles (CB), Tulsa.         .1987           47         Bausch, Jim (B), Kansas         .1933           Campana, Al (B), Youngstown State         .1953           Conley, Steve (LB), Kansas.         .1972           Cuppoletti, Bree (G), Oregon         1934-38           Douds, Forrest (T), Washington & Jefferson         .1932           Francisco, Aaron (S), Brigham Young         .2005-08           Gordon, Bob (B), Tennessee         .1958           Hambrick, Troy (RB), Savannah State         .2004           Hogue, Murrell (T), Centenary         .1992           Kinek, George (B), Tulane         .1954           Lee, Bobby (E), Minnesota         .1968           Mack, Cedric (DB), Baylor         .1983-90           Morgan, Don (DB), Nevada         .2002           Nesbitt, Dick (B), Drake (also wore #28)         .1933           Parker, Joe (E), Texas (also wore #28)         .1933           Parker, Joe (E), Texas (also wore #28)         .1946-47           Topa, Eli (B), Illinois </td <td>Maeda, Chet (B), Colorado A&amp;M         1946           Martin, Gabe (LB), Bowling Green         2015-17           McCombs, Tony (LB), Eastern Kentucky         1997-98           McIntyre, Jeff (LB), Arizona State         1980           Merritt, David (LB), North Carolina State         1993-95           Moch, Dontay (LB), Nevada         2013           Mulligan, Wayne (O, Clemson         1969-73           Nunn, Freddie Joe (DE), Mississippi (also wore #58, 78)         1985-93           Puki, Craig (LB), Ennessee         1982           Putman, Earl (C), Arizona State         1997           Red, Brooks (LB), Arizona         2019           Robinson, Jeroy (LB), Evasa A&amp;M         1990           Schofield, O'Brien (LB), Wisconsin.         2010-12           Starkey, Jason (C), Marshall         2000-03           Towns, Lester (LB), Washington         2005           Wukit, Alt (B), Miami (Fla.)         1945           Mukits, Al (C), Duquesne         1944           Bates, Theodore (LB), Oregon State (also wore #81)         1960-62           Blackstock, Darryl (LB), Virginia (also wore #\$55)         2005-07           Brahaney, Tom (C), Oklahoma         1973-81</td>	Maeda, Chet (B), Colorado A&M         1946           Martin, Gabe (LB), Bowling Green         2015-17           McCombs, Tony (LB), Eastern Kentucky         1997-98           McIntyre, Jeff (LB), Arizona State         1980           Merritt, David (LB), North Carolina State         1993-95           Moch, Dontay (LB), Nevada         2013           Mulligan, Wayne (O, Clemson         1969-73           Nunn, Freddie Joe (DE), Mississippi (also wore #58, 78)         1985-93           Puki, Craig (LB), Ennessee         1982           Putman, Earl (C), Arizona State         1997           Red, Brooks (LB), Arizona         2019           Robinson, Jeroy (LB), Evasa A&M         1990           Schofield, O'Brien (LB), Wisconsin.         2010-12           Starkey, Jason (C), Marshall         2000-03           Towns, Lester (LB), Washington         2005           Wukit, Alt (B), Miami (Fla.)         1945           Mukits, Al (C), Duquesne         1944           Bates, Theodore (LB), Oregon State (also wore #81)         1960-62           Blackstock, Darryl (LB), Virginia (also wore #\$55)         2005-07           Brahaney, Tom (C), Oklahoma         1973-81
Woodson, Abe (DB), Illinois.         1965-66           43         Anderson, Stevie (WR), Grambling State (also wore #82).         1995-96           Bayless, Martin (DB), Bowling Green.         1984           Busler, Ray (T), Marquette (also wore #97).         1940-41, '45           Carpenter, Steve (DB), Western Illinois         1.981           Darby, Matt (S), UCLA.         1996-97           Duggins, George (E), Purdue (also wore #35).         1.934           Jankins, Mike (CB), South Florida.         .2016           Kassel, Charles (E), Illinois (also wore #12).         1929-33           Montgomery, Bill (B), Louisiana State         1.946           Nichelini, Al (B), St. Marys (Califi).         1935-36           Plummer, Tony (DB), Pacific.         1.970           Reddick, Haason (LB), Temple         2017-20           Robnett, Marshall (G), Texas A&M (also wore #21)         1943, '45           Sauls, Mac (DB), Southwest Texas State         1968-69           Thompson, Norm (DB), Utah (also wore #42)         1971-76           Young, Lonnie (FS), Michigan State         1985-90           44         Anderson, Donny (RB), Texas Tech         1972-74           Baker, Tony (RB), East Carolina         1.989           Balasz, Frank (B), Tuska         1914, '45           Barte, Jarrold (FB), Ne	Seno, Frank (B), George Washington (also wore #54)         1945-46           Severson, Jeff (CB), Long Beach State.         1976-77           Smith, Alfonso (RB), Kentucky (also wore #29)         2010-13           Spencer, Maurice (DB), North Carolina Central.         1974           Wright, Charles (CB), Tulsa.         1987           47         Bausch, Jim (B), Kansas         1933           Campana, Al (B), Youngstown State         1953           Conley, Steve (LB), Kansas.         1972           Cuppoletti, Bree (G), Oregon         1934-38           Douds, Forest (T), Washington & Jefferson         1932           Francisco, Aaron (S), Brigham Young         2005-08           Gordon, Bob (B), Tennessee         1958           Hambrick, Troy (RB), Savannah State         2004           Hogue, Murrell (T), Centenary         1929           Kinek, George (B), Tulane         1954           Mack, Cedric (DB), Baylor         1983-90           Morgan, Don (DB), Nevada         2000           Nesbitt, Dick (B), Drake (also wore #28)         1933           Parker, Joe (F), Texas (also wore #81)         1946-47           Popa, Eli (B), Illinois         1952           Kiddick, Shaq (LB), West Virginia         2005           Slater, Fred (T), Iowa (also wore #14, 91)	Maeda, Chet (B), Colorado A&M         1946           Martin, Gabe (LB), Bowling Green         2015-17           McCombs, Tony (LB), Eastern Kentucky         1997-98           McIntyre, Jeff (LB), Arizona State         1993-95           Mcritt, David (LB), North Carolina State         1993-95           Moch, Dontay (LB), Nevada         2013           Mulligan, Wayne (O, Clemson.         1969-73           Nunn, Freddie Joe (DE), Mississippi (also wore #58, 78)         1985-93           Puki, Craig (LB), Tennessee         1982           Putman, Earl (C), Arizona State         1957           Reed, Brooks (LB), Arizona         2019           Robinson, Jeroy (LB), Evasa A&M         1990           Schoffield, O'Brien (LB), Wisconsin         2010-12           Simmons, John (C), Detroit         1951-56           Starkey, Jason (C), Marshall         2000-03           Towns, Lester (LB), Waishington         2005           Wukits, Al (C), Duquesne         1944           50         1944           51         Allerman, Kurt (LB), Penn State         197-80, '82-84           Bates, Theodore (LB), Oregon State (also wore #81)         1960-62           Blackstock, Darryl (LB), Virginia (also wore #85)         2005-07
Woodson, Abe (DB), Illinois.         1965-66           43         Anderson, Stevie (WR), Grambling State (also wore #82).         1995-96           Bayless, Martin (DB), Bowling Green.         1984           Busler, Ray (T), Marquette (also wore #97)         1940-41, '45           Carpenter, Steve (DB), Western Illinois         1981           Darby, Matt (S), UCLA         1996-97           Duggins, George (E), Purdue (also wore #35)         1934           Jenkins, Mike (CB), South Florida         2016           Kassel, Charles (E), Illinois (also wore #12)         1929-33           Montgomery, Bill (B), Louisiana State         1946           Nichelini, Al (B), St. Mary's (Calif.)         1935-36           Plummer, Tory (DB), Pacific         1971-76           Reddick, Haason (LB), Temple         2017-20           Robnett, Marshall (G), Texas A&M (also wore #21)         1943, '45           Sauls, Mac (DB), Southwest Texas State         1968-69           Thompson, Norm (DB), Utah (also wore #42)         1971-76           Young, Lonnie (FS), Michigan State         1985-90           44           Anderson, Donny (RB), Texas Tech         1972-74           Baker, Tony (RB), East Carolina.         1989           Balasz, Frank (B), Iowa (also wore #36)         1941, '45           <	Seno, Frank (B), George Washington (also wore #54)         1945-46           Severson, Jeff (CB), Long Beach State.         1976-77           Smith, Alfonso (RB), Kentucky (also wore #29).         2010-13           Spencer, Maurice (DB), North Carolina Central.         .1974           Wright, Charles (CB), Tulsa.         .1987           47         Bausch, Jim (B), Kansas         .1933           Campana, Al (B), Youngstown State         .1953           Conley, Steve (LB), Kansas.         .1972           Cuppoletti, Bree (G), Oregon         1934-38           Douds, Forrest (T), Washington & Jefferson         .1932           Francisco, Aaron (S), Brigham Young         .2005-08           Gordon, Bob (B), Tennessee         .1958           Hambrick, Troy (RB), Savannah State         .2004           Hogue, Murrell (T), Centenary         .1992           Kinek, George (B), Tulane         .1954           Lee, Bobby (E), Minnesota         .1968           Mack, Cedric (DB), Baylor         .1983-90           Morgan, Don (DB), Nevada         .2002           Nesbitt, Dick (B), Drake (also wore #28)         .1933           Parker, Joe (E), Texas (also wore #28)         .1933           Parker, Joe (E), Texas (also wore #28)         .1946-47           Topa, Eli (B), Illinois </td <td>Maeda, Chet (B), Colorado A&amp;M         1946           Martin, Gabe (LB), Bowling Green         2015-17           McCombs, Tony (LB), Eastern Kentucky         1997-98           McIntyre, Jeff (LB), Arizona State         1980           Merritt, David (LB), North Carolina State         1993-95           Moch, Dontay (LB), Nevada         2013           Mulligan, Wayne (C), Clemson         1969-73           Nunn, Freddie Joe (DE), Mississippi (also wore #58, 78)         1985-93           Pukir, Craig (LB), Tennessee         1982           Putman, Earl (C), Arizona State         1957           Reed, Brooks (LB), Arizona         2019           Schofield, O'Brien (LB), Wisconsin         2010-12           Simmons, John (C), Detroit         1951-56           Starkey, Jason (C), Marshall         2000-03           Towns, Lester (LB), Washington         2005           Wukits, Al (C), Duquesne         1944           51         Allerman, Kurt (LB), Penn State         1977-80, '82-84           Bates, Theodore (LB), Virginia (also wore #51)         1960-62           Blackstock, Darryl (LB), Virginia (also wore #55)         2005-07           Brahaney, Tom (C), Oklahoma         1973-81           Burton, Ron (LB), North Carolina         1989</td>	Maeda, Chet (B), Colorado A&M         1946           Martin, Gabe (LB), Bowling Green         2015-17           McCombs, Tony (LB), Eastern Kentucky         1997-98           McIntyre, Jeff (LB), Arizona State         1980           Merritt, David (LB), North Carolina State         1993-95           Moch, Dontay (LB), Nevada         2013           Mulligan, Wayne (C), Clemson         1969-73           Nunn, Freddie Joe (DE), Mississippi (also wore #58, 78)         1985-93           Pukir, Craig (LB), Tennessee         1982           Putman, Earl (C), Arizona State         1957           Reed, Brooks (LB), Arizona         2019           Schofield, O'Brien (LB), Wisconsin         2010-12           Simmons, John (C), Detroit         1951-56           Starkey, Jason (C), Marshall         2000-03           Towns, Lester (LB), Washington         2005           Wukits, Al (C), Duquesne         1944           51         Allerman, Kurt (LB), Penn State         1977-80, '82-84           Bates, Theodore (LB), Virginia (also wore #51)         1960-62           Blackstock, Darryl (LB), Virginia (also wore #55)         2005-07           Brahaney, Tom (C), Oklahoma         1973-81           Burton, Ron (LB), North Carolina         1989
Woodson, Abe (DB), Illinois	Seno, Frank (B), George Washington (also wore #54) 1945-46 Severson, Jeff (CB), Long Beach State. 1976-77 Smith, Alfonso (RB), Kentucky (also wore #29). 2010-13 Spencer, Maurice (DB), North Carolina Central. 1974 Wright, Charles (CB), Tulsa. 1987  47 Bausch, Jim (B), Kansas 1993 Campana, Al (B), Youngstown State 1953 Conley, Steve (LB), Kansas 1997 Cuppoletti, Bree (G), Oregon 1934-38 Douds, Forrest (T), Washington & Jefferson 1934-38 Douds, Forrest (T), Washington & Jefferson 1932 Francisco, Aaron (S), Brigham Young 2005-08 Gordon, Bob (B), Tennessee 1958 Hambrick, Troy (RB), Savannah State 2004 Hogue, Murrell (T), Centenary 1929 Kinek, George (B), Tulane 1954 Lee, Bobby (E), Minnesota 1968 Mack, Cedric (DB), Baylor 1983-90 Morgan, Don (DB), Nevada. 2002 Nesbitt, Dick (B), Drake (also wore #28) 1938 Parker, Joe (E), Texas (also wore #81) 1946-47 Popa, Eli (B), Illinois 1956-31 Turner, Ezekiel (LB), Washington 2018 Younger, Jordan (DB), Connecticut 2000	Maeda, Chet (B), Colorado A&M         1946           Martin, Gabe (LB), Bowling Green         2015-17           McCombs, Tony (LB), Eastern Kentucky         1997-98           McIntyre, Jeff (LB), Arizona State         1980           Merritt, David (LB), North Carolina State         1993-95           Moch, Dontay (LB), Nevada         2013           Mulligan, Wayne (O, Clemson         1969-73           Nunn, Freddie Joe (DE), Mississippi (also wore #58, 78)         1985-93           Puki, Craig (LB), Tennessee         1982           Putman, Earl (C), Arizona State         1957           Reed, Brooks (LB), Arizona         2019           Robinson, Jeroy (LB), Texas A&M         1990           Schoffield, O'Brien (LB), Wisconsin         2010-12           Simmons, John (C), Detroit         1951-56           Starkey, Jason (C), Marshall         2000-03           Towns, Lester (LB), Waishington         2005           Towns, Lester (LB), Waishington         2005           Wukits, Al (C), Duquesne         1944           51         Allerman, Kurt (LB), Penn State         1977-80, '82-84           Bates, Theodore (LB), Oregon State (also wore #51)         1960-62           Blackstock, Darryl (LB), Virginia (also wore #55)         2005-07           Brahnany, Tom (C), Oklah
Woodson, Abe (DB), Illinois.	Seno, Frank (B), George Washington (also wore #54) 1945-46 Severson, Jeff (CB), Long Beach State. 1976-77 Smith, Alfonso (RB), Kentucky (also wore #29). 2010-13 Spencer, Maurice (DB), North Carolina Central. 1974 Wright, Charles (CB), Tulsa. 1987  47 Bausch, Jim (B), Kansas 1933 Campana, Al (B), Youngstown State 1953 Conley, Steve (LB), Kansas. 1972 Cuppoletti, Bree (G), Oregon 1934-38 Douds, Forrest (T), Washington & Jefferson 1934-38 Douds, Forrest (T), Washington & Jefferson 1934-38 Douds, Forrest (T), Washington & Jefferson 1934-38 Douds, Forrest (T), Washington & Jefferson 1934-38 Douds, Forrest (T), Washington & 1958 Hambrick, Troy (RB), Savannah State 2004 Hogue, Murrell (T), Centenary 1929 Kinek, George (B), Tulane 1954 Lee, Bobby (E), Minnesota 1968 Mack, Cedric (DB), Baylor 1983-90 Morgan, Don (DB), Nevada. 2002 Nesbitt, Dick (B), Drake (also wore #28) 1933 Parker, Joe (E), Texas (also wore #28) 1933 Parker, Joe (E), Texas (also wore #81) 1946-47 Popa, Eli (B), Illinois 1952 Slädte, Shaq (LB), West Virginia 2018 Turner, Ezekiel (LB), Washington 2018 Younger, Jordan (DB), Connecticut 2000	Maeda, Chet (B), Colorado A&M         1946           Martin, Gabe (LB), Bowling Green         2015-17           McCombs, Tony (LB), Eastern Kentucky         1997-98           McIntyre, Jeff (LB), Arizona State         1980           Merritt, David (LB), North Carolina State         1993-95           Mcht, Dontay (LB), Nevada         2013           Mulligan, Wayne (O, Clemson.         1969-73           Nunn, Freddie Joe (DE), Mississippi (also wore #58, 78)         1985-93           Puki, Craig (LB), Tennessee         1982           Putman, Earl (C), Arizona State         1957           Reed, Brooks (LB), Arizona         2019           Robinson, Jeroy (LB), Texas A&M         1990           Schoffield, O'Brien (LB), Wisconsin         2010-12           Simmons, John (C), Detroit         1951-56           Starkey, Jason (C), Marshall         2000-03           Towns, Lester (LB), Waishington         2005           Wukit, All (C), Duquesne         1944           51         Allerman, Kurt (LB), Penn State         197-80, '82-84           Bates, Theodore (LB), Oregon State (also wore #51)         1960-62           Blackstock, Darryl (LB), Virginia (also wore #55)         2005-07           Brahamey, Tom (C), Oklahoma         1973-81           Burton, Ron (LB), North C
Woodson, Abe (DB), Illinois         1965-66           43         Anderson, Stevie (WR), Grambling State (also wore #82)         1995-96           Bayless, Martin (DB), Bowling Green         1984           Bayless, Ray (T), Marquette (also wore #97)         1940-41, '45           Carpenter, Steve (DB), Western Illinois         1981           Darby, Matt (S), UCLA         1996-97           Duggins, George (E), Purdue (also wore #35)         1934           Jenkins, Mike (CB), South Florida         2016           Kassel, Charles (E), Illinois (also wore #12)         1929-33           Montgomery, Bill (B), Louisiana State         1946           Nichelini, Al (B), St. Marys (Califi)         1935-36           Plummer, Tony (DB), Pacific         1970           Reddick, Haason (LB), Temple         2017-20           Robnett, Marshall (G), Texas A&M (also wore #21)         1943, '45           Sauls, Mac (DB), Southwest Texas State         1968-69           Thompson, Norm (DB), Utah (also wore #42)         1971-76           Young, Lonnie (FS), Michigan State         1985-90           44         Anderson, Donny (RB), Texas Tech         1972-74           Baker, Tony (RB), East Carolina         1989           Balasz, Frank (B), Iowa (also wore #36)         1941, '45           Barry, Paul (B), Iusa </td <td>Seno, Frank (B), George Washington (also wore #54) 1945-46 Severson, Jeff (CB), Long Beach State. 1976-77 Smith, Alfonso (RB), Kentucky (also wore #29). 2010-13 Spencer, Maurice (DB), North Carolina Central. 1974 Wright, Charles (CB), Tulsa. 1987  47 Bausch, Jim (B), Kansas 1993 Campana, Al (B), Youngstown State 1953 Conley, Steve (LB), Kansas. 1972 Cuppoletti, Bree (G), Oregon 1934-38 Douds, Forrest (T), Washington &amp; Jefferson 1932 Francisco, Aaron (S), Brigham Young. 2005-08 Gordon, Bob (B), Tennessee 1958 Hambrick, Troy (RB), Savannah State 2004 Hogue, Murrell (T), Centenary. 1929 Kinek, George (B), Tulane 1954 Lee, Bobby (E), Minnesota 1968 Mack, Cedric (DB), Baylor 1983-90 Morgan, Don (DB), Nevada. 2002 Morgan, Don (DB), Nevada. 2002 Morgan, Don (DB), Nevada. 2003 Nesbitt, Dick (B), Drake (also wore #28) 1933 Parker, Joe (E), Texas (also wore #28) 1933 Parker, Joe (E), Texas (also wore #14) 1926-31 Turmer, Ezekiel (LB), West Virginia 2015 Slater, Fred (T), Iowa (also wore #14, 91) 1926-31 Turmer, Ezekiel (LB), West Virginia 2015 Slater, Fred (T), Iowa (also wore #14, 91) 1926-31 Turmer, Ezekiel (LB), West Virginia 2015 Slater, Fred (T), Iowa (also wore #14, 91) 1926-31 Turmer, Ezekiel (LB), West Virginia 2015 Slater, Fred (T), Iowa (also wore #14, 91) 1926-31 Turmer, Ezekiel (LB), West Virginia 2015</td> <td>Maeda, Chet (B), Colorado A&amp;M         1946           Martin, Gabe (LB), Bowling Green         2015-17           McCombs, Fony (LB), Eastern Kentucky         1997-98           McIntyre, Jeff (LB), Arizona State         1980           Merritt, David (LB), North Carolina State         1993-95           Moch, Dontay (LB), Nevada         2013           Mulligan, Wayne (C), Clemson         1969-73           Nunn, Freddie Joe (DE), Mississippi (also wore #58, 78)         1985-93           Puki, Craig (LB), Tennessee         1982           Putman, Earl (C), Arizona State         1957           Reed, Brooks (LB), Arizona         2019           Schofield, O'Brien (LB), Wisconsin         2010-12           Simmons, John (C), Detroit         1951-56           Starkey, Jason (C), Marshall         2000-03           Towns, Lester (LB), Washington         2005           Wukits, Al (C), Duquesne         1945           Mukits, Al (C), Duquesne         1977-80, '82-84           Bates, Theodore (LB), Virginia (also wore #81)         1960-62           Blackstock, Darryl (LB), Virginia (also wore #85)         2005-07           Brahaney, Tom (C), Oklahoma         1973-81           Burton, Ron (LB), North Carolina         1989           Christenson, Marty (B), Minnesota         1946&lt;</td>	Seno, Frank (B), George Washington (also wore #54) 1945-46 Severson, Jeff (CB), Long Beach State. 1976-77 Smith, Alfonso (RB), Kentucky (also wore #29). 2010-13 Spencer, Maurice (DB), North Carolina Central. 1974 Wright, Charles (CB), Tulsa. 1987  47 Bausch, Jim (B), Kansas 1993 Campana, Al (B), Youngstown State 1953 Conley, Steve (LB), Kansas. 1972 Cuppoletti, Bree (G), Oregon 1934-38 Douds, Forrest (T), Washington & Jefferson 1932 Francisco, Aaron (S), Brigham Young. 2005-08 Gordon, Bob (B), Tennessee 1958 Hambrick, Troy (RB), Savannah State 2004 Hogue, Murrell (T), Centenary. 1929 Kinek, George (B), Tulane 1954 Lee, Bobby (E), Minnesota 1968 Mack, Cedric (DB), Baylor 1983-90 Morgan, Don (DB), Nevada. 2002 Morgan, Don (DB), Nevada. 2002 Morgan, Don (DB), Nevada. 2003 Nesbitt, Dick (B), Drake (also wore #28) 1933 Parker, Joe (E), Texas (also wore #28) 1933 Parker, Joe (E), Texas (also wore #14) 1926-31 Turmer, Ezekiel (LB), West Virginia 2015 Slater, Fred (T), Iowa (also wore #14, 91) 1926-31 Turmer, Ezekiel (LB), West Virginia 2015 Slater, Fred (T), Iowa (also wore #14, 91) 1926-31 Turmer, Ezekiel (LB), West Virginia 2015 Slater, Fred (T), Iowa (also wore #14, 91) 1926-31 Turmer, Ezekiel (LB), West Virginia 2015 Slater, Fred (T), Iowa (also wore #14, 91) 1926-31 Turmer, Ezekiel (LB), West Virginia 2015	Maeda, Chet (B), Colorado A&M         1946           Martin, Gabe (LB), Bowling Green         2015-17           McCombs, Fony (LB), Eastern Kentucky         1997-98           McIntyre, Jeff (LB), Arizona State         1980           Merritt, David (LB), North Carolina State         1993-95           Moch, Dontay (LB), Nevada         2013           Mulligan, Wayne (C), Clemson         1969-73           Nunn, Freddie Joe (DE), Mississippi (also wore #58, 78)         1985-93           Puki, Craig (LB), Tennessee         1982           Putman, Earl (C), Arizona State         1957           Reed, Brooks (LB), Arizona         2019           Schofield, O'Brien (LB), Wisconsin         2010-12           Simmons, John (C), Detroit         1951-56           Starkey, Jason (C), Marshall         2000-03           Towns, Lester (LB), Washington         2005           Wukits, Al (C), Duquesne         1945           Mukits, Al (C), Duquesne         1977-80, '82-84           Bates, Theodore (LB), Virginia (also wore #81)         1960-62           Blackstock, Darryl (LB), Virginia (also wore #85)         2005-07           Brahaney, Tom (C), Oklahoma         1973-81           Burton, Ron (LB), North Carolina         1989           Christenson, Marty (B), Minnesota         1946<
Woodson, Abe (DB), Illinois.         1965-66           43         Anderson, Stevie (WR), Grambling State (also wore #82).         1995-96           Bayless, Martin (DB), Bowling Green.         1984           Bayless, Martin (DB), Bowling Green.         1981           Busler, Ray (T), Marquette (also wore #97).         1940-41, '45           Carpenter, Steve (DB), Western Illinois         1981           Darby, Matt (S), UCLA.         1996-97           Duggins, George (E), Purdue (also wore #35).         1934           Jenkins, Mike (CB), South Florida         2016           Kassel, Charles (E), Illinois (also wore #12).         1929-33           Montgomery, Bill (B), Louisiana State         1946           Nichelini, Al (B), St. Marys (Califr).         1935-36           Plummer, Tory (DB), Pacific         1970           Reddick, Haason (LB), Temple         2017-20           Robnett, Marshall (G), Texas A&M (also wore #21)         1943, '45           Sauls, Mac (DB), Southwest Texas State         1968-69           Thompson, Norm (DB), Utah (also wore #42)         1971-76           Young, Lonnie (FS), Michigan State         1985-90           44         Anderson, Donny (RB), Texas Tech         1972-74           Balasz, Frank (B), Iowa (also wore #36)         1941, '45           Barry, Paul	Seno, Frank (B), George Washington (also wore #54) 1945-46 Severson, Jeff (CB), Long Beach State. 1976-77 Smith, Alfonso (RB), Kentucky (also wore #29). 2010-13 Spencer, Maurice (DB), North Carolina Central. 1974 Wright, Charles (CB), Tulsa. 1987  47 Bausch, Jim (B), Kansas 1933 Campana, Al (B), Youngstown State 1953 Conley, Steve (LB), Kansas. 1972 Cuppoletti, Bree (G), Oregon 1934-38 Douds, Forrest (T), Washington & Jefferson 1932 Francisco, Aaron (S), Brigham Young 2005-08 Gordon, Bob (B), Tennessee 1958 Hambrick, Troy (RB), Savannah State 2004 Hogue, Murrell (T), Centenary 1929 Kinek, George (B), Tulane 1954 Lee, Bobby (E), Minnesota 1958 Mack, Cedric (DB), Baylor 1983-90 Morgan, Don (DB), Nevada 2002 Morgan, Don (DB), Nevada 2002 Morgan, Don (DB), Drake (also wore #28) 1933 Parker, Joe (E), Texas (also wore #28) 1933 Parker, Joe (E), Texas (also wore #28) 1956 Slater, Fred (T), Lowa (also wore #14, 91) 1926-31 Turner, Ezekiel (LB), Washington 2018 Younger, Jordan (DB), Connecticut 2000  48 Aldrich, Ki (C), Texas Christian 1939-40, '43 Aldrich, Ki (C), Texas Christian 1938-69	Maeda, Chet (B), Colorado A&M         1946           Martin, Gabe (LB), Bowling Green         2015-17           McCombs, Fony (LB), Eastern Kentucky         1997-98           McIntyre, Jeff (LB), Arizona State         1980           Merritt, David (LB), North Carolina State         1993-95           Moch, Dontay (LB), Nevada         2013           Mulligan, Wayne (C), Clemson         1969-73           Nunn, Freddie Joe (DE), Mississippi (also wore #58, 78)         1985-93           Pukik, Craig (LB), Tennessee         1982           Putman, Earl (C), Arizona State         1957           Reed, Brooks (LB), Arizona         2019           Schofield, O'Brien (LB), Wisconsin         2010-12           Simmons, John (C), Detroit         1951-56           Starkey, Jason (C), Marshall         2000-03           Towns, Lester (LB), Washington         2005           Wukits, Al (C), Duquesne         1944           51         Allerman, Kurt (LB), Penn State         1977-80, '82-84           Bates, Theodore (LB), Oregon State (also wore #81)         1960-62           Blackstock, Darryl (LB), Viriginia (also wore #55)         2005-07           Brahaney, Tom (C), Oklahoma         1973-81           Burton, Ron (LB), North Carolina         1989           Christenson, Marty (B),
Woodson, Abe (DB), Illinois	Seno, Frank (B), George Washington (also wore #54) 1945-46 Severson, Jeff (CB), Long Beach State. 1976-77 Smith, Alfonso (RB), Kentucky (also wore #29). 2010-13 Spencer, Maurice (DB), North Carolina Central. 1974 Wright, Charles (CB), Tulsa. 1987  47 Bausch, Jim (B), Kansas 1933 Campana, Al (B), Youngstown State 1953 Conley, Steve (LB), Kansas. 1972 Cuppoletti, Bree (G), Oregon 1934-38 Douds, Forrest (T), Washington & Jefferson 1932 Francisco, Aaron (S), Brigham Young 2005-08 Gordon, Bob (B), Tennessee. 1958 Hambrick, Troy (RB), Savannah State 2004 Hogue, Murrell (T), Centenary 1929 Kinek, George (B), Tulane 1954 Lee, Bobby (E), Minnesota. 1964 Mack, Cedric (DB), Baylor 1983-90 Morgan, Don (DB), Nevada. 2002 Nesbitt, Dick (B), Drake (also wore #28) 1933 Parker, Joe (E), Texas (also wore #81) 1946-47 Popa, Eli (B), Illinois 1956-31 Turner, Ezekiel (LB), Washington. 2018 Younger, Jordan (DB), Connecticut 2000  48 Aldrich, Ki (C), Texas Christian. 1939-40, '43 Atkins, Robert (DB), Grambling. 1968-69 Baynham, Craig (RB), Georgia Tech. 1972	Maeda, Chet (B), Colorado A&M         1946           Martin, Gabe (LB), Bowling Green         2015-17           McCombs, Tony (LB), Eastern Kentucky         1997-98           McIntyre, Jeff (LB), Arizona State         1980           Merritt, David (LB), North Carolina State         1993-95           Moch, Dontay (LB), Nevada         2013           Mulligan, Wayne (C), Clemson         1969-73           Nunn, Freddie Joe (DE), Mississippi (also wore #58, 78)         1985-93           Pulx, Craig (LB), Tennessee         1982           Putman, Earl (C), Arizona State         1957           Reed, Brooks (LB), Arizona         2019           Robinson, Jeroy (LB), Texas A&M         1990           Schröfeld, O'Brien (LB), Wisconsin         2010-12           Simmons, John (C), Detroit         1951-56           Starkey, Jason (C), Marshall         2000-03           Towns, Lester (LB), Washington         2005           Wukit, All (C), Duquesne         1944           States, Jason (C), Marshall         1906-62           Bales, Theodore (LB), Oregon State (also wore #51)         1960-62           Bales, Theodore (LB), Oregon State (also wore #51)         1960-62           Blackstock, Darryl (LB), Virginia (also wore #58)         2005-07           Brahaney, Tom (C), Oklahoma
Woodson, Abe (DB), Illinois.         1965-66           43         Anderson, Stevie (WR), Grambling State (also wore #82).         1995-96           Bayless, Martin (DB), Bowling Green.         1984           Bayless, Martin (DB), Bowling Green.         1981           Busler, Ray (T), Marquette (also wore #97).         1940-41, '45           Carpenter, Steve (DB), Western Illinois         1981           Darby, Matt (S), UCLA.         1996-97           Duggins, George (E), Purdue (also wore #35).         1934           Jenkins, Mike (CB), South Florida         2016           Kassel, Charles (E), Illinois (also wore #12).         1929-33           Montgomery, Bill (B), Louisiana State         1946           Nichelini, Al (B), St. Marys (Califr).         1935-36           Plummer, Tory (DB), Pacific         1970           Reddick, Haason (LB), Temple         2017-20           Robnett, Marshall (G), Texas A&M (also wore #21)         1943, '45           Sauls, Mac (DB), Southwest Texas State         1968-69           Thompson, Norm (DB), Utah (also wore #42)         1971-76           Young, Lonnie (FS), Michigan State         1985-90           44         Anderson, Donny (RB), Texas Tech         1972-74           Balasz, Frank (B), Iowa (also wore #36)         1941, '45           Barry, Paul	Seno, Frank (B), George Washington (also wore #54) 1945-46 Severson, Jeff (CB), Long Beach State. 1976-77 Smith, Alfonso (RB), Kentucky (also wore #29). 2010-13 Spencer, Maurice (DB), North Carolina Central. 1974 Wright, Charles (CB), Tulsa. 1987  47 Bausch, Jim (B), Kansas 1933 Campana, Al (B), Youngstown State 1953 Conley, Steve (LB), Kansas. 1972 Cuppoletti, Bree (G), Oregon 1934-38 Douds, Forrest (T), Washington & Jefferson 1932 Francisco, Aaron (S), Brigham Young. 2005-08 Gordon, Bob (B), Tennessee 1958 Hambrick, Troy (RB), Savannah State 2004 Hogue, Murrell (T), Centenary. 1929 Kinek, George (B), Tulane 1994 Kinek, George (B), Tulane 1994 Mack, Cedric (DB), Baylor 1983-90 Morgan, Don (DB), Nevada. 2002 Morgan, Don (DB), Nevada. 2003 Nesbitt, Dick (B), Drake (also wore #28) 1933 Parker, Joe (E), Texas (also wore #28) 1933 Parker, Joe (E), Texas (also wore #14) 1926-31 Turmer, Ezekiel (LB), West Virginia 2015 Slater, Fred (T), Lowa (also wore #14, 91) 1926-31 Turmer, Ezekiel (LB), West Virginia 2015 Slater, Fred (T), Lowa (also wore #14, 91) 1926-31 Turmer, Ezekiel (LB), West Virginia 2015 Slater, Fred (T), Lowa (also wore #14, 91) 1926-31 Turmer, Ezekiel (LB), West Virginia 2015 Slater, Fred (T), Lowa (also wore #14, 91) 1926-31 Turmer, Ezekiel (LB), West Virginia 2015 Slater, Fred (T), Lowa (also wore #14, 91) 1926-31 Turmer, Ezekiel (LB), West Virginia 2015 Slater, Robert (DB), Grambling. 1968-69 Baynham, Craig (RB), Georgia Tech 1933	Maeda, Chet (B), Colorado A&M         1946           Martin, Gabe (LB), Bowling Green         2015-17           McCombs, Fony (LB), Eastern Kentucky         1997-98           McIntyre, Jeff (LB), Arizona State         1980           Merritt, David (LB), North Carolina State         1993-95           Moch, Dontay (LB), Nevada         2013           Mulligan, Wayne (C), Clemson         1969-73           Nunn, Freddie Joe (DE), Mississippi (also wore #58, 78)         1985-93           Pukik, Craig (LB), Tennessee         1982           Putman, Earl (C), Arizona State         1957           Reed, Brooks (LB), Arizona         2019           Schofield, O'Brien (LB), Wisconsin         2010-12           Simmons, John (C), Detroit         1951-56           Starkey, Jason (C), Marshall         2000-03           Towns, Lester (LB), Washington         2005           Wukits, Al (C), Duquesne         1944           51         Allerman, Kurt (LB), Penn State         1977-80, '82-84           Bates, Theodore (LB), Oregon State (also wore #81)         1960-62           Blackstock, Darryl (LB), Viriginia (also wore #55)         2005-07           Brahaney, Tom (C), Oklahoma         1973-81           Burton, Ron (LB), North Carolina         1989           Christenson, Marty (B),
Woodson, Abe (DB), Illinois	Seno, Frank (B), George Washington (also wore #54) 1945-46 Severson, Jeff (CB), Long Beach State. 1976-77 Smith, Alfonso (RB), Kentucky (also wore #29). 2010-13 Spencer, Maurice (DB), North Carolina Central. 1974 Wright, Charles (CB), Tulsa. 1987  47  Bausch, Jim (B), Kansas 1933 Campana, Al (B), Youngstown State 1953 Conley, Steve (LB), Kansas. 1972 Cuppoletti, Bree (G), Oregon 1934-38 Douds, Forest (T), Washington & Jefferson 1932 Francisco, Aaron (S), Brigham Young 2005-08 Gordon, Bob (B), Tennessee 1958 Hambrick, Troy (RB), Savannah State 2004 Hogue, Murrell (T), Centenary 1929 Kinek, George (B), Tulane 1954 Lee, Bobby (E), Minnesota 1958 Mack, Cedric (DB), Baylor 1983-90 Morgan, Don (DB), Nevada. 2002 Morgan, Don (DB), Nevada 2005 Spath, Fred (T), Diake (also wore #28) 1933 Parker, Joe (E), Texas (also wore #28) 1953 Parker, Joe (E), Texas (also wore #14, 91) 1926-31 Turner, Ezekiel (LB), Washington 2018 Younger, Jordan (DB), Connecticut 2000  48 Aldrich, Ki (C), Texas Christian 1939-40, '43 Aldrich, Ki (C), Texas Christian 1998-69 Baynham, Craig (RB), Georgia Tech 1973 Bavis, Dexter (DB), Ceneson (also wore #21) 1991-93	Maeda, Chet (B), Colorado A&M         1946           Martin, Gabe (LB), Bowling Green         2015-17           McCombs, Fony (LB), Eastern Kentucky         1997-98           McIntyre, Jeff (LB), Arizona State         1980           Merritt, David (LB), North Carolina State         1993-95           Moch, Dontay (LB), Nevada         2013           Mulligan, Wayne (C), Clemson         1969-73           Nunn, Freddie Joe (DE), Mississippi (also wore #58, 78)         1985-93           Puki, Craig (LB), Tennessee         1982           Putman, Earl (C), Arizona State         1957           Reed, Brooks (LB), Arizona         2019           Schofield, O'Brien (LB), Wisconsin         2010-12           Simmons, John (C), Detroit         1951-56           Starkey, Jason (C), Marshall         2000-03           Towns, Lester (LB), Washington         2005-03           Towns, Lester (LB), Washington         2005-03           Wukits, Al (C), Duquesne         1944           Malerman, Kurt (LB), Penn State         1977-80, '82-84           Bates, Theodore (LB), Oregon State (also wore #81)         1960-62           Blackstock, Darryl (LB), Virginia (also wore #55)         2005-07           Brahaney, Tom (C), Oklahoma         1973-81           Burton, Ron (LB), North Carolina
Woodson, Abe (DB), Illinois	Seno, Frank (B), George Washington (also wore #54) 1945-46 Severson, Jeff (CB), Long Beach State. 1976-77 Smith, Alfonso (RB), Kentucky (also wore #29). 2010-13 Spencer, Maurice (DB), North Carolina Central. 1974 Wright, Charles (CB), Tulsa. 1987  47 Bausch, Jim (B), Kansas 1933 Campana, Al (B), Youngstown State 1953 Conley, Steve (LB), Kansas 1972 Cuppoletti, Bree (G), Oregon 1934-38 Douds, Forrest (T), Washington & Jefferson 1934-38 Douds, Forrest (T), Washington & Jefferson 1936 Gordon, Bob (B), Tennessee 1958 Hambrick, Troy (RB), Savannah State 2004 Hogue, Murrell (T), Centenary 1929 Kinek, George (B), Tulane 1954 Lee, Bobby (E), Minnesota 1964 Mack, Cedric (BB), Baylor 1963-90 Morgan, Don (DB), Nevada 2002 Nesbitt, Dick (B), Drake (also wore #28) 1933 Parker, Joe (E), Texas (also wore #28) 1933 Parker, Joe (E), Texas (also wore #28) 1953 Turner, Ezekiel (LB), Washington 2018 Younger, Jordan (DB), Connecticut 2000  48 Aldrich, Ki (C), Texas Christian 1972 Bergerson, Gil (T), Oregon State 1933 Davis, Dexter (DB), Clemson (also wore #21) 1993 Davis, Dexter (DB), Clemson (also wore #27, 46) 1937-39	Maeda, Chet (B), Colorado A&M         1946           Martin, Gabe (LB), Bowling Green         2015-17           McCombs, Tony (LB), Eastern Kentucky         1997-98           McIntyre, Jeff (LB), Arizona State         1993-95           McIntyre, Jeff (LB), North Carolina State         1993-95           Moch, Dontay (LB), Nevada         2013           Mulligan, Wayne (O, Clemson.         1969-73           Nunn, Freddie Joe (DE), Mississippi (also wore #58, 78)         1985-93           Puki, Craig (LB), Tennessee         1982           Putman, Earl (C), Arizona State         1957           Reed, Brooks (LB), Arizona         2019           Robinson, Jeroy (LB), Evass A&M         1990           Schoffield, O'Brien (LB), Wisconsin         2010-12           Simmons, John (C), Detroit         1951-56           Starkey, Jason (C), Marshall         2000-03           Towns, Lester (LB), Washington         2005           Wukit, Walt (B), Miami (Fla.)         1944           51         Allerman, Kurt (LB), Penn State         1977-80, '82-84           Bates, Theodore (LB), Oregon State (also wore #81)         1960-62           Blackstock, Darryl (LB), Virginia (also wore #55)         2005-07           Brahaney, Tom (C), Oklahoma         1973-81           Burton, Ron (LB),
Woodson, Abe (DB), Illinois.   1965-66   43	Seno, Frank (B), George Washington (also wore #54) 1945-46 Severson, Jeff (CB), Long Beach State. 1976-77 Smith, Alfonso (RB), Kentucky (also wore #29). 2010-13 Spencer, Maurice (DB), North Carolina Central. 1974 Wright, Charles (CB), Tulsa. 1987  47 Bausch, Jim (B), Kansas 1993 Campana, Al (B), Youngstown State 1953 Conley, Steve (LB), Kansas. 1972 Cuppoletti, Bree (G), Oregon 1934-38 Douds, Forrest (T), Washington & Jefferson 1932 Francisco, Aaron (S), Brigham Young. 2005-08 Gordon, Bob (B), Tennessee 1958 Hambrick, Troy (RB), Savannah State 2004 Hogue, Murrell (T), Centenary. 1929 Kinek, George (B), Tulane 1994 Kinek, George (B), Tulane 1994 Mack, Cedric (DB), Baylor 1983-90 Morgan, Don (DB), Nevada. 2002 Morgan, Don (DB), Nevada. 2003 Morgan, Don (DB), Nevada. 2004 Morgan, Don (DB), Nevada. 2005 Morgan, Don (DB), Nevada. 2005 Morgan, Jon (DB), Nevada. 2006 Morgan, Jon (DB), Nevada. 2006 Morgan, Jon (DB), Nevada. 2007 Morgan, Jon (DB), Nevada. 2007 Morgan, Jon (DB), Nevada. 2009 Morgan, Jon (DB), Nevada. 2009 Morgan, Jon (DB), Nevada. 2009 Morgan, Jon (DB), Nevada. 2009 Morgan, Jon (DB), Nevada. 2009 Morgan, Jon (DB), Nevada. 2009 Morgan, Jon (DB), Nevada. 2009 Morgan, Jon (DB), Nevada. 2009 Morgan, Jon (DB), Nevada. 2009 Morgan, Jon (DB), Nevada. 2009 Morgan, Jon (DB), Nevada. 2009 Morgan, Jon (DB), Nevada. 2009 Morgan, Jon (DB), Nevada. 2009 Morgan, Jon (DB), Nevada. 2009 Morgan, Jon (DB), Nevada.	Maeda, Chet (B), Colorado A&M         1946           Martin, Gabe (LB), Bowling Green         2015-17           McCombs, Tony (LB), Eastern Kentucky         1997-98           McIntyre, Jeff (LB), Arizona State         1993-95           McIntyre, Jeff (LB), North Carolina State         1993-95           Moch, Dontay (LB), Nevada         2013           Mulligan, Wayne (O, Clemson.         1969-73           Nunn, Freddie Joe (DE), Mississippi (also wore #58, 78)         1985-93           Puki, Craig (LB), Tennessee         1982           Putian, Earl (C), Arizona State         1957           Reed, Brooks (LB), Arizona         2019           Robinson, Jeroy (LB), Evasa A&M         1990           Schofield, O'Brien (LB), Wisconsin         2010-12           Simmons, John (C), Detroit         1951-56           Starkey, Jason (C), Marshall         2000-03           Towns, Lester (LB), Washington         2005           Wukits, Al (C), Duquesne         1944           51         Allerman, Kurt (LB), Penn State         1977-80, '82-84           Bates, Theodore (LB), Oregon State (also wore #81)         1960-62           Blackstock, Darryl (LB), Virginia (also wore #55)         2005-07           Brahnaey, Tom (C), Oklahoma         1973-81           Burton, Ron (LB), North
Woodson, Abe (DB), Illinois.   1965-66   43	Seno, Frank (B), George Washington (also wore #54) 1945-46 Severson, Jeff (CB), Long Beach State. 1976-77 Smith, Alfonso (RB), Kentucky (also wore #29). 2010-13 Spencer, Maurice (DB), North Carolina Central. 1974 Wright, Charles (CB), Tulsa. 1987  47  Bausch, Jim (B), Kansas 1933 Campana, Al (B), Youngstown State 1953 Conley, Steve (LB), Kansas. 1972 Cuppoletti, Bree (G), Oregon 1934-38 Douds, Forest (T), Washington & Jefferson 1932 Francisco, Aaron (S), Brigham Young 2005-08 Gordon, Bob (B), Tennessee 1958 Hambrick, Troy (RB), Savannah State 2004 Hogue, Murrell (T), Centenary 1929 Kinek, George (B), Tulane 1954 Lee, Bobby (E), Minnesota 1968 Mack, Cedric (DB), Baylor 1983-90 Morgan, Don (DB), Nevada. 2002 Morgan, Don (DB), Nevada. 2002 Morgan, Don (DB), Mevada 1939 Parker, Joe (F), Texas (also wore #28) 1933 Parker, Joe (F), Texas (also wore #14, 91) 1926-31 Turner, Ezekiel (LB), Washington 2018 Younger, Jordan (DB), Connecticut 2000  48 Aldrich, Ki (C), Texas Christian 1939-40, '43 Aldrins, Robert (DB), Grambling. 1968-69 Baynham, Craig (RB), Georgia Tech 1973 Dayan, Len (C), Wichita (also wore #27, 46) 1937-39 Tiske, Max (B), DePaul. 1991-93 Dugan, Len (C), Wichita (also wore #27, 46) 1937-39 Tiske, Max (B), DePaul. 1991-73 Giordano, Dan (LB), Circinnati 2013	Maeda, Chet (B), Colorado A&M         1946           Martin, Gabe (LB), Bowling Green         2015-17           McCombs, Fony (LB), Eastern Kentucky         1997-98           McIntyre, Jeff (LB), Arizona State         1980           Merritt, David (LB), North Carolina State         1993-95           Moch, Dontay (LB), Nevada         2013           Mulligan, Wayne (C), Clemson         1969-73           Nunn, Freddie Joe (DE), Mississippi (also wore #58, 78)         1985-93           Puki, Craig (LB), Enenssee         1982           Putman, Earl (C), Arizona State         1957           Reed, Brooks (LB), Arizona         2019           Schofield, O'Brien (LB), Wisconsin         2010-12           Simmons, John (C), Detroit         1951-56           Starkey, Jason (C), Marshall         2000-03           Towns, Lester (LB), Washington         2005-03           Towns, Lester (LB), Washington         2005-03           Wukits, Al (C), Duquesne         1944           ***51         Allerman, Kurt (LB), Penn State (also wore #81)         1960-62           Blackstock, Darryl (LB), Virginia (also wore #81)         1960-62           Blackstock, Darryl (LB), North Carolina         1993           Chobbins, Lyron (LB), North Carolina         1993           Christenson, Martly
Woodson, Abe (DB), Illinois.   1965-66   43	Seno, Frank (B), George Washington (also wore #54) 1945-46 Severson, Jeff (CB), Long Beach State. 1976-77 Smith, Alfonso (RB), Kentucky (also wore #29). 2010-13 Spencer, Maurice (DB), North Carolina Central. 1974 Wright, Charles (CB), Tulsa. 1987  47 Bausch, Jim (B), Kansas 1993 Campana, Al (B), Youngstown State 1953 Conley, Steve (LB), Kansas 1997 Cuppoletti, Bree (G), Oregon 1934-38 Douds, Forrest (T), Washington & Jefferson 1932 Francisco, Aaron (S), Brigham Young 2005-08 Gordon, Bob (B), Tennessee 1958 Hambrick, Troy (RB), Savannah State 2004 Hogue, Murrell (T), Centenary 1929 Kinek, George (B), Tulane 1954 Lee, Bobby (E), Minnesota 1954 Lee, Bobby (E), Lee, Lee, Lee, Lee, Lee, Lee, Lee, Le	Maeda, Chet (B), Colorado A&M         1946           Martin, Gabe (LB), Bowling Green         2015-17           McCombs, Tony (LB), Eastern Kentucky         1997-98           McIntyre, Jeff (LB), Arizona State         1980           Merritt, David (LB), North Carolina State         1993-95           Moch, Dontay (LB), Nevada         2013           Mulligan, Wayne (C), Clemson         1969-73           Nunn, Freddie Joe (DE), Mississippi (also wore #58, 78)         1985-93           Putra, Craig (LB), Tennessee         1982           Putran, Earl (C), Arizona State         1957           Reed, Brooks (LB), Arizona         2019           Robinson, Jeroy (LB), Texas A&M         1990           Schröfeld, O'Brien (LB), Wisconsin         2010-12           Simmons, John (C), Detroit         1951-56           Starkey, Jason (C), Marshall         2000-03           Towns, Lester (LB), Washington         2005           Wukitx, Al (C), Duquesne         1944           51         Allerman, Kurt (LB), Penn State         197-80, '82-84           Bates, Theodore (LB), Oregon State (also wore #31)         1960-62           Blackstock, Darryl (LB), Virginia (also wore #55)         2005-07           Brahamey, Tom (C), Oklahoma         1993           Christenson, Marty (B), Morth
Woodson, Abe (DB), Illinois.   1965-66   43	Seno, Frank (B), George Washington (also wore #54) 1945-46 Severson, Jeff (CB), Long Beach State. 1976-77 Smith, Alfonso (RB), Kentucky (also wore #29). 2010-13 Spencer, Maurice (DB), North Carolina Central. 1974 Wright, Charles (CB), Tulsa. 1987  47 Bausch, Jim (B), Kansas 1933 Campana, Al (B), Youngstown State 1953 Conley, Steve (LB), Kansas. 1972 Cuppoletti, Bree (G), Oregon 1934-38 Douds, Forrest (T), Washington & Jefferson 1932 Francisco, Aaron (S), Brigham Young. 2005-08 Gordon, Bob (B), Tennessee 1958 Hambrick, Troy (RB), Savannah State 2004 Hogue, Murrell (T), Centenary. 1929 Kinek, George (B), Tulane 1994 Kinek, George (B), Tulane 1994 Mack, Cedric (DB), Baylor 1983-90 Morgan, Don (DB), Nevada. 2002 Morgan, Don (DB), Nevada. 2003 Nesbitt, Dick (B), Drake (also wore #28) 1933 Parker, Joe (E), Texas (also wore #28) 1933 Parker, Joe (E), Texas (also wore #14) 1946-47 Popa, Eli (B), Illinois 1956 Slater, Fred (T), Jowa (also wore #14, 91) 1926-31 Turmer, Ezekiel (LB), West Virginia 2015 Slater, Fred (T), Iowa (also wore #14, 91) 1926-31 Turmer, Ezekiel (LB), West Virginia 2015 Slater, Fred (T), Iowa (also wore #14, 91) 1926-31 Turmer, Ezekiel (LB), Georgia Tech 2018 Payonager, Jordan (DB), Connecticut 2000  48 Aldrich, Ki (C), Texas Christian 1939-40, '43 Aldrich, Ki (C), Texas Christian 1939-80 Baynham, Craig (RB), Georgia Tech 1979 Bergerson, Gil (T), Oregon State 1933 Davis, Dexter (DB), Cimponi State 1937 Giordano, Dan (LB), Cincinnati 1909-60, '98 Henry, Steve (DB), Emporia State 1979-80	Maeda, Chet (B), Colorado A&M         1946           Martin, Gabe (LB), Bowling Green         2015-17           McCombs, Tony (LB), Eastern Kentucky         1997-98           McIntyre, Jeff (LB), Arizona State         1980           Merritt, David (LB), North Carolina State         1993-95           McCh, Dontay (LB), Nevada         2013           Mulligan, Wayne (O, Clemson.         1969-73           Nunn, Freddie Joe (DE), Mississippi (also wore #58, 78)         1985-93           Puki, Craig (LB), Tennessee         1982           Putman, Earl (C), Arizona State         1957           Reed, Brooks (LB), Arizona         2019           Robinson, Jeroy (LB), Texas A&M         1990           Schoffield, O'Brien (LB), Wisconsin         2010-12           Simmons, John (C), Detroit         1951-56           Starkey, Jason (C), Marshall         2000-03           Towns, Lester (LB), Waishington         2005           Wukits, Al (C), Duquesne         1944           51         Allerman, Kurt (LB), Penn State (also wore #51)         1960-62           Backstock, Darryl (LB), Virginia (also wore #58)         2005-07           Brahamey, Tom (C), Oklahoma         1973-81           Burton, Ron (LB), North Carolina         1986-87           Christenson, Marty (B), Minnesota </td
Woodson, Abe (DB), Illinois.   1965-66   43	Seno, Frank (B), George Washington (also wore #54) 1945-46 Severson, Jeff (CB), Long Beach State. 1976-77 Smith, Alfonso (RB), Kentucky (also wore #29). 2010-13 Spencer, Maurice (DB), North Carolina Central. 1974 Wright, Charles (CB), Tulsa. 1987  47  Bausch, Jim (B), Kansas 1933 Campana, Al (B), Youngstown State 1953 Conley, Steve (LB), Kansas 1972 Cuppoletti, Bree (G), Oregon 1934-38 Douds, Forest (T), Washington & Jeffesson 1932 Francisco, Aaron (S), Brigham Young 2005-08 Gordon, Bob (B), Tennessee 1958 Hambrick, Troy (RB), Savannah State 2004 Hogue, Murrell (T), Centenary 1929 Kinek, George (B), Tulane 1954 Lee, Bobby (E), Minnesota 1968 Mack, Cedric (DB), Baylor 1983-90 Morgan, Don (DB), Nevada. 2002 Morgan, Don (DB), Nevada. 2003 Spate, Fred (T), Isoas (also wore #28) 1933 Parker, Joe (E), Texas (also wore #28) 1946-47 Popa, Eli (B), Illinois 1952 Slater, Fred (T), Lowa (also wore #14, 91) 1926-31 Turner, Ezekiel (LB), Washington 2018 Younger, Jordan (DB), Connecticut 2000  48 Aldrich, Ki (C), Texas Christian 1939-40, '43 Atkins, Robert (DB), Grambling. 1968-69 Baynham, Craig (RB), Georgia Tech 1979-30 Dugan, Len (C), Wichita (also wore #27, 46) 1937-39 Fiske, Max (B), DePaul. 1937 Giordano, Dan (LB), Circinnati 2011 Hayes, Jarius (TE), North Alabama (also wore #89) 1996, '98 Henry, Steve (DB), Eastern Michigan 2017	Maeda, Chet (B), Colorado A&M         1946           Martin, Gabe (LB), Bowling Green         2015-17           McCombs, Fony (LB), Eastern Kentucky         1997-98           McIntyre, Jeff (LB), Arizona State         1980           Merritt, David (LB), North Carolina State         1993-95           Moch, Dontay (LB), Nevada         2013           Mulligan, Wayne (C), Clemson         1969-73           Nunn, Freddie Joe (DE), Mississippi (also wore #58, 78)         1985-93           Puki, Craig (LB), Enensese         1982           Putman, Earl (C), Arizona State         1957           Reed, Brooks (LB), Arizona         2019           Schofield, O'Brien (LB), Wisconsin         2010-12           Simmons, John (C), Detroit         1951-56           Starkey, Jason (C), Marshall         2000-03           Towns, Lester (LB), Washington         2005-03           Towns, Lester (LB), Washington         2005-03           Wukits, Al (C), Duquesne         1944           ***51         Allerman, Kurt (LB), Penn State (also wore #81)         1960-62           Blackstock, Darryl (LB), Virginia (also wore #55)         2005-07           Brahaney, Tom (C), Oklahoma         1973-81           Burton, Ron (LB), North Carolina         1980           Chobbins, Lyron (LB), North Caro
Woodson, Abe (DB), Illinois.   1965-66   43	Seno, Frank (B), George Washington (also wore #54) 1945-46 Severson, Jeff (CB), Long Beach State. 1976-77 Smith, Alfonso (RB), Kentucky (also wore #29). 2010-13 Spencer, Maurice (DB), North Carolina Central. 1974 Wright, Charles (CB), Tulsa. 1987  47 Bausch, Jim (B), Kansas 1993 Campana, Al (B), Youngstown State 1953 Conley, Steve (LB), Kansas 1997 Cuppoletti, Bree (G), Oregon 1934-38 Douds, Forrest (T), Washington & Jefferson 1932 Francisco, Aaron (S), Brigham Young 2005-08 Gordon, Bob (B), Tennessee 1958 Hambrick, Troy (RB), Savannah State 2004 Hogue, Murrell (T), Centenary 1929 Kinek, George (B), Tulane 1954 Lee, Bobby (E), Minnesota 1952 Lee, Bobby (E), Minnesota 1952 Lee, Bobby (E), Minnesota 1952 Lee, Bobby (E), Minnesota 1952 Lee, Bobby (E), Minnesota 1952 Lee, Bobby (E), Minnesota 1952 Lee, Bobby (E), Lee, Lee, Lee, Lee, Lee, Lee, Lee, Le	Maeda, Chet (B), Colorado A&M         1946           Martin, Gabe (LB), Bowling Green         2015-17           McCombs, Tony (LB), Eastern Kentucky         1997-98           McIntyre, Jeff (LB), Arizona State         1980           Merritt, David (LB), North Carolina State         1993-95           Moch, Dontay (LB), Nevada         2013           Mulligan, Wayne (C), Clemson         1969-73           Nunn, Freddie Joe (DE), Mississippi (also wore #58, 78)         1985-93           Putra, Craig (LB), Tennessee         1982           Putrnan, Earl (C), Arizona State         1957           Reed, Brooks (LB), Arizona         2019           Robinson, Jeroy (LB), Texas A&M         1990           Schröfeld, O'Brien (LB), Wisconsin         2010-12           Simmons, John (C), Detroit         1951-56           Starkey, Jason (C), Marshall         2000-03           Towns, Lester (LB), Washington         2005           Wukits, Al (C), Duquesne         1944           51         Allerman, Kurt (LB), Penn State         197-80, '82-84           Bates, Theodore (LB), Oregon State (also wore #31)         1960-62           Blackstock, Darryl (LB), Virginia (also wore #55)         2005-07           Brahaney, Tom (C), Olklahoma         1979           Brilton, Gene (C), Texas (a
Woodson, Abe (DB), Illinois.   1965-66   43     Anderson, Stevie (WR), Grambling State (also wore #82)   1995-96     Bayless, Martin (DB), Bowling Green     1984     Bayles, Ray (T), Marquette (also wore #97)   1940-41, '45     Carpenter, Steve (DB), Western Illinois     1981     Darby, Matt (S), UCLA     1996-97     Duggins, George (E), Purdue (also wore #35)     1934     Jenkins, Mike (CB), South Florida     2016     Kassel, Charles (E), Illinois (also wore #12)     1929-33     Montgomery, Bill (B), Louisiana State     1946     Nichelini, Al (B), St. Mary's (Calif.)     1935-36     Plummer, Tory (DB), Pacific       1970-8     Reddick, Haason (LB), Temple     2017-20     Robnett, Marshall (G), Texas A&M (also wore #21)     1943, '45     Sauls, Mac (DB), Southwest Texas State     1968-69     Thompson, Norm (DB), Utlah (also wore #42)     1972-74     Sauls, Mac (DB), Southwest Texas State     1985-90     44	Seno, Frank (B), George Washington (also wore #54) 1945-46 Severson, Jeff (CB), Long Beach State. 1976-77 Smith, Alfonso (RB), Kentucky (also wore #29). 2010-13 Spencer, Maurice (DB), North Carolina Central. 1974 Wright, Charles (CB), Tulsa. 1987  47 Bausch, Jim (B), Kansas 1933 Campana, Al (B), Youngstown State 1953 Conley, Steve (LB), Kansas. 1972 Cuppoletti, Bree (G), Oregon 1934-38 Douds, Forrest (T), Washington & Jefferson 1932 Francisco, Aaron (S), Brigham Young. 2005-08 Gordon, Bob (B), Tennessee 1958 Hambrick, Troy (RB), Savannah State 2004 Hogue, Murrell (T), Centenary. 1929 Kinek, George (B), Tulane 1994 Kinek, George (B), Tulane 1994 Mack, Cedric (DB), Baylor 1983-90 Morgan, Don (DB), Nevada. 2002 Morgan, Don (DB), Nevada. 2003 Nesbitt, Dick (B), Drake (also wore #28) 1933 Parker, Joe (E), Texas (also wore #28) 1933 Parker, Joe (E), Texas (also wore #14) 1926-31 Turner, Ezekiel (LB), West Virginia 2015 Slater, Fred (T), Lowa (also wore #14, 91) 1926-31 Turner, Ezekiel (LB), West Virginia 2015 Slater, Fred (T), Lowa (also wore #14, 91) 1926-31 Turner, Ezekiel (LB), Georgia Tech 2018 Pyounger, Jordan (DB), Connecticut 1933 Davis, Dexter (DB), Clemson (also wore #21) 1991-93 Dugan, Len (C), Wichita (also wore #27, 46) 1937-93 Dugan, Len (C), Wichita (also wore #27, 46) 1937-93 Dugan, Len (C), Wichita (also wore #27, 46) 1937-93 Dugan, Len (C), Wichita (also wore #27, 46) 1937-94 Hill, Bronson (RB), Eastern Michigan 2016 Hill, Bronson (RB), Eastern Michigan 2010-08	Maeda, Chet (B), Colorado A&M         1946           Martin, Gabe (LB), Bowling Green         2015-17           McCombs, Tony (LB), Eastern Kentucky         1997-98           McIntyre, Jeff (LB), Arizona State         1980           Merritt, David (LB), North Carolina State         1993-95           Moch, Dontay (LB), Nevada         2013           Mulligan, Wayne (O, Clemson.         1969-73           Nunn, Freddie Joe (DE), Mississippi (also wore #58, 78)         1985-93           Puki, Craig (LB), Tennessee         1982           Putman, Earl (C), Arizona State         1957           Reed, Brooks (LB), Arizona         2019           Robinson, Jeroy (LB), Texas A&M         1990           Schoffield, O'Brien (LB), Wisconsin         2010-12           Simmons, John (C), Detroit         1951-56           Starkey, Jason (C), Marshall         2000-03           Towns, Lester (LB), Waishington         2005           Wukits, Al (C), Duquesne         1944           St         1945           Wukits, Al (C), Duquesne         1977-80, '82-84           Bates, Theodore (LB), Oregon State (also wore #51)         1960-62           Blackstock, Darryl (LB), Virginia (also wore #58)         198-63           Christenson, Marty (B), Morte Dame         1998
Woodson, Abe (DB), Illinois.   1965-66   43	Seno, Frank (B), George Washington (also wore #54) 1945-46 Severson, Jeff (CB), Long Beach State. 1976-77 Smith, Alfonso (RB), Kentucky (also wore #29). 2010-13 Spencer, Maurice (DB), North Carolina Central. 1974 Wright, Charles (CB), Tulsa. 1987  47  Bausch, Jim (B), Kansas 1933 Campana, Al (B), Youngstown State 1953 Conley, Steve (LB), Kansas 1972 Cuppoletti, Bree (G), Oregon 1934-38 Douds, Forrest (T), Washington & Jeffesson 1932 Francisco, Aaron (S), Brigham Young 2005-08 Gordon, Bob (B), Tennessee 1958 Hambrick, Troy (RB), Savannah State 2004 Hogue, Murrell (T), Centenary 1929 Kinek, George (B), Tulane 1954 Lee, Bobby (E), Minnesota 1968 Mack, Cedric (DB), Baylor 1983-90 Morgan, Don (DB), Nevada. 2002 Morgan, Don (DB), Nevada. 2002 Kinek, George (B), Tulane 1954 Mack, Cedric (DB), Baylor 1983-90 Morgan, Don (DB), Mevada. 2002 Morgan, Don (DB), Mevada. 2002 Morgan, Don (DB), Mevada. 2002 Morgan, Don (DB), Mevada. 2002 Morgan, Don (DB), Mevada. 2002 Morgan, Don (DB), Mevada. 2002 Aldick, Shaq (LB), West Virginia 2015 Slater, Fred (T), Lowa (also wore #28) 1933 Parker, Joe (E), Texas (also wore #14, 91) 1926-31 Turner, Ezekiel (LB), Washington 2018 Younger, Jordan (DB), Connecticut 2000  48 Aldrich, Ki (C), Texas Christian 1939-40, '43 Atkins, Robert (DB), Grambling. 1968-69 Baynham, Craig (RB), Georgia Tech 1979-30 Dugan, Len (C), Wichita (also wore #27, 46) 1937-39 Tiske, Max (B), DePaul. 1937-39 Tiske, Max (B), DePaul. 1937-38 Hodel, Nathan (LS), Illinois 2001-08 Hodel, Bob (G), Pittsburgh 1937-38	Maeda, Chet (B), Colorado A&M         1946           Martin, Gabe (LB), Bowling Green         2015-17           McCombs, Fony (LB), Eastern Kentucky         1997-98           McIntyre, Jeff (LB), Arizona State         1980           Merritt, David (LB), North Carolina State         1993-95           Moch, Dontay (LB), Nevada         2013           Mulligan, Wayne (C), Clemson         1969-73           Nunn, Freddie Joe (DE), Mississippi (also wore #58, 78)         1985-93           Puki, Craig (LB), Enensese         1982           Putman, Earl (C), Arizona State         1957           Reed, Brooks (LB), Arizona         2019           Schofield, O'Brien (LB), Wisconsin         2010-12           Simmons, John (C), Detroit         1951-56           Starkey, Jason (C), Marshall         2000-03           Towns, Lester (LB), Washington         2005-03           Towns, Lester (LB), Washington         2005-03           Wukits, Al (C), Duquesne         1944           ***51         Allerman, Kurt (LB), Penn State (also wore #81)         1960-62           Blackstock, Darryl (LB), Virginia (also wore #81)         1960-62           Blackstock, Darryl (LB), North Carolina         1973-07           Brahaney, Tom (C), Oklahoma         1973-07           Brahaney, Tom (C), Okl
Woodson, Abe (DB), Illinois.   1965-66   43	Seno, Frank (B), George Washington (also wore #54) 1945-46 Severson, Jeff (CB), Long Beach State. 1976-77 Smith, Alfonso (RB), Kentucky (also wore #29). 2010-13 Spencer, Maurice (DB), North Carolina Central. 1974 Wright, Charles (CB), Tulsa. 1987  47 Bausch, Jim (B), Kansas 1993 Campana, Al (B), Youngstown State 1953 Conley, Steve (LB), Kansas 1997 Cuppoletti, Bree (G), Oregon 1994-38 Douds, Forrest (T), Washington & Jefferson 1932 Francisco, Aaron (S), Brigham Young 2005-08 Gordon, Bob (B), Tennessee 1958 Hambrick, Troy (RB), Savannah State 2004 Hogue, Murrell (T), Centenary 1929 Kinek, George (B), Tulane 1954 Lee, Bobby (E), Minnesota 1954 Lee, Bobby (E), Lee, Lee, Lee, Lee, Lee, Lee, Lee, Le	Maeda, Chet (B), Colorado A&M         1946           Martin, Gabe (LB), Bowling Green         2015-17           McCombs, Tony (LB), Eastern Kentucky         1997-98           McIntyre, Jeff (LB), Arizona State         1980           Merritt, David (LB), North Carolina State         1993-95           Moch, Dontay (LB), Nevada         2013           Mulligan, Wayne (C), Clemson         1969-73           Nunn, Freddie Joe (DE), Mississippi (also wore #58, 78)         1985-93           Putra, Craig (LB), Tennessee         1982           Putrnan, Earl (C), Arizona State         1957           Reed, Brooks (LB), Arizona         2019           Robinson, Jeroy (LB), Texas A&M         1.1990           Schröfeld, O'Brien (LB), Wisconsin         2010-12           Simmons, John (C), Detroit         1951-56           Starkey, Jason (C), Marshall         2000-03           Towns, Lester (LB), Washington         2005           Wukits, Al (C), Duquesne         1944           51         Allerman, Kurt (LB), Penn State         1977-80, '82-84           Bates, Theodore (LB), Oregon State (also wore #31)         1960-62           Blackstock, Darryl (LB), Virginia (also wore #55)         2005-07           Brahaney, Tom (C), Oklahoma         1973-81           Burton, Ron (LB), Nort
Woodson, Abe (DB), Illinois.   1965-66   43	Seno, Frank (B), George Washington (also wore #54) 1945-46 Severson, Jeff (CB), Long Beach State. 1976-77 Smith, Alfonso (RB), Kentucky (also wore #29). 2010-13 Spencer, Maurice (DB), North Carolina Central. 1974 Wright, Charles (CB), Tulsa. 1987  47  Bausch, Jim (B), Kansas 1933 Campana, Al (B), Youngstown State 1953 Conley, Steve (LB), Kansas 1972 Cuppoletti, Bree (G), Oregon 1934-38 Douds, Forrest (T), Washington & Jeffesson 1932 Francisco, Aaron (S), Brigham Young 2005-08 Gordon, Bob (B), Tennessee 1958 Hambrick, Troy (RB), Savannah State 2004 Hogue, Murrell (T), Centenary 1929 Kinek, George (B), Tulane 1954 Lee, Bobby (E), Minnesota 1968 Mack, Cedric (DB), Baylor 1983-90 Morgan, Don (DB), Nevada. 2002 Morgan, Don (DB), Nevada. 2002 Kinek, George (B), Tulane 1954 Mack, Cedric (DB), Baylor 1983-90 Morgan, Don (DB), Mevada. 2002 Morgan, Don (DB), Mevada. 2002 Morgan, Don (DB), Mevada. 2002 Morgan, Don (DB), Mevada. 2002 Morgan, Don (DB), Mevada. 2002 Morgan, Don (DB), Mevada. 2002 Aldick, Shaq (LB), West Virginia 2015 Slater, Fred (T), Lowa (also wore #28) 1933 Parker, Joe (E), Texas (also wore #14, 91) 1926-31 Turner, Ezekiel (LB), Washington 2018 Younger, Jordan (DB), Connecticut 2000  48 Aldrich, Ki (C), Texas Christian 1939-40, '43 Atkins, Robert (DB), Grambling. 1968-69 Baynham, Craig (RB), Georgia Tech 1979-30 Dugan, Len (C), Wichita (also wore #27, 46) 1937-39 Tiske, Max (B), DePaul. 1937-39 Tiske, Max (B), DePaul. 1937-38 Hodel, Nathan (LS), Illinois 2001-08 Hodel, Bob (G), Pittsburgh 1937-38	Maeda, Chet (B), Colorado A&M         1946           Martin, Gabe (LB), Bowling Green         2015-17           McCombs, Fony (LB), Eastern Kentucky         1997-98           McIntyre, Jeff (LB), Arizona State         1980           Merritt, David (LB), North Carolina State         1993-95           Moch, Dontay (LB), Nevada         2013           Mulligan, Wayne (C), Clemson         1969-73           Nunn, Freddie Joe (DE), Mississippi (also wore #58, 78)         1985-93           Puki, Craig (LB), Enensese         1982           Putman, Earl (C), Arizona State         1957           Reed, Brooks (LB), Arizona         2019           Schofield, O'Brien (LB), Wisconsin         2010-12           Simmons, John (C), Detroit         1951-56           Starkey, Jason (C), Marshall         2000-03           Towns, Lester (LB), Washington         2005-03           Towns, Lester (LB), Washington         2005-03           Wukits, Al (C), Duquesne         1944           ***51         Allerman, Kurt (LB), Penn State (also wore #81)         1960-62           Blackstock, Darryl (LB), Virginia (also wore #81)         1960-62           Blackstock, Darryl (LB), North Carolina         1973-07           Brahaney, Tom (C), Oklahoma         1973-07           Brahaney, Tom (C), Okl

Ruether, Mike (C), Texas		
	Griffin, Bob (C/G), Arkansas1961	Forney, Phil (LB), East Tennessee State
Rutledge, Johnny (LB), Florida (also wore #58) 1999-02	Jones, Chandler (LB/DE), Syracuse 2016-	Fredrickson, Rob (LB), Michigan State 1999-0
Sanford, Leo (C), Louisiana Tech (also wore #73) 1951-57	Jones, Jock (LB), Virginia Tech1991-93	Fua, Alani (LB), Brigham Young 2015-1
Shanks, Simon (LB), Coahoma J.C. (Miss.)1995	Koegel, Warren (G), Penn State	Gersbach, Carl (LB), West Chester State
Togafau, Pago (LB), Idaho State 2008-09	LaBoy, Travis (LB), Hawaii	Howard, Thomas (LB), Texas Tech 1984-8
Vallejo, Tanner (LB), Boise State 2019-	Marshall, Wilber (LB), Florida1994	Joe, Leon (LB), Maryland
Wham, Tom (E), Furman	McDonald, Devon (LB), Notre Dame1996	Johnson, Brandon (LB) Louisville 2006-0
White, Ray (LB), Syracuse (also wore #55) 1975-76	Okobi, Chukky (C) Purdue	Johnson, Eric (LB), Nebraska
	Oliver, Vince (QB), Indiana1945	Jones, Greg (LB), Colorado (also wore #51)
52	Porter, Joey (LB), Colorado State 2010-11	Jones, Tyrone (LB), Southern
Baker, Charles (LB), New Mexico	Robbins, John (B), Arkansas	Joyner, Seth (LB), Texas-El Paso
Beisel, Monty (LB), Kansas State (also wore #50) 2006-08, '09	Sapp, Patrick (LB), Clemson	Kellum, Marv (LB), Wichita State
Bishop, Desmond (LB), California	Spradlin, Danny (LB), Tennessee	Lyman, Jeff (LB), Brigham Young
Bradley, Stewart (LB), Nebraska (also wore #55) 2011-12	Thompson, Ray (LB), Tennessee	Nash, Zack (LB), Sacramento State
Brinkley, Jasper (LB), South Carolina	Walker, Reggie (LB), Kansas State (also wore #56) 2009-12	So'oto, Vic (LB), Brigham Young
Butler, Victor (LB), Oregon State	West, Stan (G), Oklahoma	Townsend, Curtis (LB), Arkansas
Caldwell, Mike (LB), Middle Tennessee State1997	Weatherspoon, Sean (LB), Missouri2015	Walker, Joe (LB), Oregon
Clancy, Sean (LB), Amherst 1979-80	Whitaker, Bill (DB), Missouri	Williams, Brandon (LB), Texas Tech
Cole, Mason (C), Michigan (also wore #64) 2018-20	White, Ray (LB), Syracuse (also wore #51) 1975-76	
Demens, Kenny (LB), Michigan (also wore #54) 2013-15	Williams, Eric (LB), Southern California 1977-82	60
Fisher, Levar (LB), North Carolina State 2002-04	` '	Alvord, Steve (DT), Washington 1987-8
Gooden, Zaviar (LB), Missouri	56	Baker, Al (DE), Colorado State
Kirk, Randy (LB), San Diego State (also wore #57) 1989, '94-95	Bradley, Melvin (LB), Arkansas	Barksdale, Joe (T), Louisiana State
Leasy, Wesley (LB), Mississippi State	Carson, Glenn (LB), Penn State	Burke, Thomas (DE), Wisconsin (also wore #95) 1999-0
LeVeck, Jack (LB), Ohio	Dansby, Karlos (LB), Auburn (also wore #58) 2004-09, '13, '17	Cotton, Barney (G), Nebraska
Louis, Lamar (LB), Louisiana State	DiBernardo, Rick (LB), Notre Dame	Dobler, Conrad (G), Wyoming (also wore #66) 1972-7
McDonald, Mike (LB), Catawba	Harvey, Ken (LB), California	Duggan, Gil (T), Oklahoma (also wore #42, 64) 1942-43, '4
McGraw, Mike (LB), Wyoming	Healy, Chip (LB), Vanderbilt	Finnie, Roger (T), Florida A&M 1973-75
Mitchell, Lance (LB), Oklahoma2005	Irving, Terry (LB), McNeese State 1994-98	Foster, Ralph (T), Oklahoma A&M (also wore #9, 64, 77) 1945-4
Obiozor, Cyril (LB), Texas A&M	Kearney, Tim (LB), Northern Michigan 1976-81	German, Jim (B), Centre
O'Brian, Dave (G), Boston College	Klumb, John (E), Washington State (also wore #3) 1939-40	Gruttadauria, Mike (C), Central Florida 2000-0
Ogle, Rick (LB), Colorado	McDonough, Coley (B), Dayton	Hargrove, Jim (LB), Howard Payne 1971-7
Rushing, Marion (LB), Southern Illinois 1959, '62-65	McGill, Mike (LB), Notre Dame 1971-72	Kellogg, Bob (B), Northeast Louisiana/Tulane
Small, Jessie (LB), Eastern Kentucky	Moore, Zach (DE), Concordia-St. Paul	Leckey, Nick (C), Kansas State 2004-0
Walz, Zack (LB), Dartmouth	Okeafor, Chike (DE/LB), Purdue	Meggysey, Dave (LB), Syracuse
Washington, Chris (LB), Iowa State	Scott, Carlos (C), Texas-El Paso	Polofsky, Gordon, (G), Tennessee
Wright, Willie (TE/H-B), Wyoming (also wore #80)1992	Suggs, Terrell (LB), Arizona State	Redmon, Anthony (G), Auburn 1994-9
53	Walker, Reggie (LB), Kansas State (also wore #55) 2009-12	Shaw, Bob (E), Ohio State
	Walker, Reggie (LB), Kansas State2020-	Thompson, Harry (G), UCLA
Cain, Jim (E), Alabama	Williams, Rex (C), Texas Tech	Williams, Willie (T), Louisiana State (also wore #96) 1990-9
Campbell, Bill (G), Oklahoma (also wore #21) 1945-49	Woodley, LaMarr (LB), Western Michigan	C1
Davis, Wayne (LB), Alabama	Woods, LeVar (LB), Iowa	61
Faust, George (B), Minnesota1939		Allison, Henry (T), San Diego State 1975-7
Fritsch, Ernest (C), Detroit	<u>57</u>	Audick, Dan (G), Hawaii
Gaillard, Lamont (OL), Georgia (also wore #65)2019-	Arneson, Mark (LB), Arizona	Borum, Jarvis (T), North Carolina State 2001-0
Haggans, Clark (LB), Colorado State 2008-11	Blackburn, Bill (C), Rice 1946-50	Brown, Chuck (C/G), Houston
Jankovich, Keever (E), Pacific (also wore #81)	Brettschneider, Carl (LB), Iowa State	Brown, Elton (G/T), Virginia 2005-0
Jax, Garth (LB), Florida State	Bynes, Josh (LB), Auburn (also wore #45) 2017-18	Coder, Ron (G), Penn State
Keiser, Thomas (LB), Stanford	Davis, Bill (T), Texas Tech	Cooper, Jonathan (G), North Carolina
Keys, Isaac (LB), Morehouse	Dora, Vontarrius (LB), Louisiana Tech (also wore #54). 2018-19	Day, Thomas (G), North Carolina A&T
Klimek, Tony (E), Illinois (also wore #61) 1951-52	Eliopulos, Jim (LB), Wyoming	DeMarco, Bob (G/C), Dayton
Maddox, Mark (LB), Northern Michigan 1998-00	Gatewood, Curtis (LB), Vanderbilt	Floyd, Eric (G), Auburn (also wore #69)199
Magulick, George (B), St. Francis	Gillen, John (LB), Illinois	Garlich, Chris (LB), Missouri
Neils, Steve (LB), Minnesota 1974-80		Visual, Tany (E) Illinois (also ware 452) 1051 5
	Groom, Jerry (C), Notre Dame	Klimek, Tony (E), Illinois (also wore #53) 1951-5
Rivers, Jamie (LB), Bowling Green 1968-73	Hobson, Victor (LB), Michigan	Leahy, Ryan (OL), Notre Dame
Rivers, Jamie (LB), Bowling Green 1968-73	Hobson, Victor (LB), Michigan	Leahy, Ryan (OL), Notre Dame
Rivers, Jamie (LB), Bowling Green	Hobson, Victor (LB), Michigan       .2008         Holloway, David (LB), Maryland       .2007         Huff, Orlando (LB), Fresno State       .2005-06	Leahy, Ryan (OL), Notre Dame       199         McCoy, Tony (DT), Florida       200         Ravensburg, Bob (E), Indiana       1948-4
Rivers, Jamie (LB), Bowling Green	Hobson, Victor (LB), Michigan	Leahy, Ryan (OL), Notre Dame
Rivers, Jamie (LB), Bowling Green     1968-73       Shaffer, Craig (LB), Indiana State     1982-84       Shaffer, Craig (LB), Indiana State     1982-84       Shipley, A.O. (OL), Penn State     2015-19       Tubbs, Jerry (LB), Oklahoma.     1957-58	Hobson, Victor (LB), Michigan       .2008         Holloway, David (LB), Maryland       .2007         Huff, Orlando (LB), Fresno State       .2005-06         Kauahi, Kani (C), Hawaii       1989-91, '93         Kirk, Randy (LB), San Diego State (also wore #52)       .1989, '94-95	Leahy, Ryan (OL), Notre Dame     .199       McCoy, Tony (DT), Florida.     .200       Ravensburg, Bob (E), Indiana.     .1948-4       Smith, Lance (G), Louisiana State.     .1985-9       Suminski, Dave (G), Wisconsin     .195
Rivers, Jamie (LB), Bowling Green     1968-73       Shaffer, Craig (LB), Indiana State     1982-84       Shaffer, Craig (LB), Indiana State     1982-84       Shipley, A.O. (OL), Penn State     2015-19	Hobson, Victor (LB), Michigan     2008       Holloway, David (LB), Maryland     2007       Huff, Orlando (LB), Fresno State     2005-06       Kauahi, Kani (C), Hawaii     1989-91, '93       Kirk, Randy (LB), San Diego State (also wore #52)     1989, '94-95       McKinnon, Ronald (LB), North Alabama     1996-04	Leahy, Ryan (ÔL), Notre Dame     199       McCoy, Tony (DT), Florida.     200       Ravensburg, Bob (E), Indiana.     1948-4       Smith, Lance (G), Louisiana State.     1985-9       Suminski, Dave (G), Wisconsin     195       Toner, Cole (G), Harvard     201
Rivers, Jamie (LB), Bowling Green     1968-73       Shaffer, Craig (LB), Indiana State     1982-84       Shaffer, Craig (LB), Indiana State     1982-84       Shipley, A.O. (OL), Penn State     2015-19       Tubbs, Jerry (LB), Oklahoma.     1957-58	Hobson, Victor (LB), Michigan	Leahy, Ryan (ÔL), Notre Dame     .199       McCoy, Tony (DT), Floridia.     .200       Ravensburg, Bob (E), Indiana.     .1948-4       Smith, Lance (G), Louisiana State.     .1985-9       Suminski, Dave (G), Wisconsin     .195       Toner, Cole (G), Harvard     .201       Trippi, Charley (B), Georgia (also wore #2).     .1947-5
Rivers, Jamie (LB), Bowling Green       1968-73         Shaffer, Craig (LB), Indiana State       1982-84         Shaffer, Craig (LB), Indiana State       1982-84         Shipley, A.O. (OL), Penn State       2015-19         Tubbs, Jerry (LB), Oklahoma.       1957-58         Young, Michael (LB), Illinois       2001-03	Hobson, Victor (LB), Michigan	Leahy, Ryan (ÔL), Notre Dame     199       McCoy, Tony (DT), Florida.     200       Ravensburg, Bob (E), Indiana.     1948-4       Smith, Lance (G), Louisiana State.     1985-9       Suminski, Dave (G), Wisconsin     195       Toner, Cole (G), Harvard     201
Rivers, Jamie (LB), Bowling Green     1968-73       Shaffer, Craig (LB), Indiana State     1982-84       Shaffer, Craig (LB), Indiana State     1982-84       Shipley, A.O. (OL), Penn State     2015-19       Tubbs, Jerry (LB), Oklahoma.     1957-58       Young, Michael (LB), Illinois     2001-03       54       Albright, Bryson (LB), Miami (OH)     .2017	Hobson, Victor (LB), Michigan	Leahy, Ryan (ÔL), Notre Dame     .199       McCoy, Tony (DT), Florida.     .200       Ravensburg, Bob (E), Indiana.     .1948-4       Smith, Lance (G), Louisiana State.     .1985-9       Suminski, Dave (G), Wisconsin     .195       Toner, Cole (G), Harvard     .291       Trippi, Charley (B), Georgia (also wore #2).     .1947-5       Wallner, Fred (G), Notre Dame (also wore #18, 68)     .1951-52, 754-5
Rivers, Jamie (LB), Bowling Green     1968-73       Shaffer, Craig (LB), Indiana State     1982-84       Shaffer, Craig (LB), Indiana State     1982-84       Shipley, A.Q. (OL), Penn State     2015-19       Tubbs, Jerry (LB), Oklahoma.     1957-58       Young, Michael (LB), Illinois     2001-03       54     Albright, Bryson (LB), Miami (OH)     .2017       Banks, Tom (C), Auburn     1971-80	Hobson, Victor (LB), Michigan	Leahy, Ryan (ÔL), Notre Dame     .199       McCoy, Tony (DT), Floridia.     .200       Ravensburg, Bob (E), Indiana.     .1948-4       Smith, Lance (G), Louisiana State.     .1985-9       Suminski, Dave (G), Wisconsin     .195       Toner, Cole (G), Harvard     .201       Trippi, Charley (B), Georgia (also wore #2).     .1947-5       Wallner, Fred (G), Notre Dame (also wore #18, 68)     .1951-52, '54-5       62
Rivers, Jamie (LB), Bowling Green     1968-73       Shaffer, Craig (LB), Indiana State     1982-84       Shaffer, Craig (LB), Indiana State     1982-84       Shipley, A.Q. (OL), Penn State     2015-19       Tubbs, Jerry (LB), Oklahoma.     1957-58       Young, Michael (LB), Illinois     2001-03       54     Albright, Bryson (LB), Miami (OH)     .2017       Banks, Tom (C), Auburn.     1971-80       Bartu, Joplo (LB), Texas State     .2016	Hobson, Victor (LB), Michigan   .2008	Leahy, Ryan (ÔL), Notre Dame     .199       McCoy, Tony (DT), Florida.     .200       Ravensburg, Bob (E), Indiana.     .1948-4       Smith, Lance (G), Louisiana State.     .1985-9       Suminski, Dave (G), Wisconsin     .195       Toner, Cole (G), Harvard     .201       Trippi, Charley (B), Georgia (also wore #2).     .1947-5       Wallner, Fred (G), Notre Dame (also wore #18, 68)     .1951-52, '64-5       62     Bertagnolli, Libero (G), Washington (Mo.) (also wore #66).     .1942, '4
Rivers, Jamie (LB), Bowling Green     1968-73       Shaffer, Craig (LB), Indiana State     1982-84       Shaffer, Craig (LB), Indiana State     1982-84       Shipley, A.Q. (OL), Penn State     2015-19       Tubbs, Jerry (LB), Oklahoma.     1957-58       Young, Michael (LB), Illinois     2001-03       54     Albright, Bryson (LB), Miami (OH)     .2017       Banks, Tom (C), Auburn     1971-80       Bartu, Joplo (LB), Texas State     .2016       Braxton, David (LB), Wake Forest     1990-93	Hobson, Victor (LB), Michigan   .2008   Holloway, David (LB), Maryland   .2007   Huff, Orlando (LB), Fresno State   .2005-06   Kauahi, Kani (C), Hawaii   .1989-91, '93   Kirk, Randy (LB), San Diego State (also wore #52)   .1989, '94-95   McKinnon, Ronald (LB), North Alabama   .1996-04   Moga, Niko (LB), Hawaii (also wore 49)   .1984-88   Noga, Peter (LB), Hawaii   .1987   .1987   .1987   .1987   .1987   .1987   .2013-16   .	Leahy, Ryan (O.L.), Notre Dame
Rivers, Jamie (LB), Bowling Green     1968-73       Shaffer, Craig (LB), Indiana State     1982-84       Shaffer, Craig (LB), Indiana State     1982-84       Shipley, A.Q. (OL), Penn State     2015-19       Tubbs, Jerry (LB), Oklahoma.     1957-58       Young, Michael (LB), Illinois     2001-03       54     2016       Albright, Bryson (LB), Miami (OH)     2017       Banks, Tom (C), Auburn     1971-80       Bartu, Joplo (LB), Texas State     2016       Braxton, David (LB), Wake Forest     1990-93       Coppage, Al (E), Oklahoma     1940-42	Hobson, Victor (LB), Michigan   .2008	Leahy, Ryan (ÖL), Notre Dame     199       McCoy, Tony (DT), Florida.     200       Ravensburg, Bob (E), Indiana.     1948-4       Smith, Lance (G), Louisiana State.     1985-9       Suminski, Dave (G), Wisconsin     195       Toner, Cole (G), Harvard     201       Trippi, Charley (B), Georgia (also wore #2).     1947-5       Wallner, Fred (G), Notre Dame (also wore #18, 68)     1951-52, '64-5       62     Bertagnolli, Libero (G), Washington (Mo.) (also wore #66).     1942, '4       Brennan, Mike (G), Notre Dame     1.99       Brown, Ray (T), Arkansas State.     1986-8
Rivers, Jamie (LB), Bowling Green 1968-73 Shaffer, Craig (LB), Indiana State 1982-84 Shaffer, Craig (LB), Indiana State 1982-84 Shipley, A.Q. (OL), Penn State 2015-19 Tubbs, Jerry (LB), Oklahoma. 1957-58 Young, Michael (LB), Illinois 2001-03  54 Albright, Bryson (LB), Miami (OH)	Hobson, Victor (LB), Michigan   .2008   Holloway, David (LB), Maryland   .2007   Huff, Orlando (LB), Fresno State   .2005-06   Kauahi, Kani (C), Hawaii   .1989-91, '93   Kirk, Randy (LB), San Diego State (also wore #52)   1989, '94-95   McKinnon, Ronald (LB), North Alabama   .1996-04   Noga, Niko (LB), Hawaii (also wore 49)   .1984-88   Noga, Peter (LB), Hawaii   .1987   .1987   .1987   .1987   .2013-16   .2013-1	Leahy, Ryan (ÔL), Notre Dame
Rivers, Jamie (LB), Bowling Green 1968-73 Shaffer, Craig (LB), Indiana State 1982-84 Shaffer, Craig (LB), Indiana State 1982-84 Shipley, A.Q. (OL), Penn State 2015-19 Tubbs, Jerry (LB), Oklahoma. 1957-58 Young, Michael (LB), Illinois 2001-03  54 Albright, Bryson (LB), Miami (OH)	Hobson, Victor (LB), Michigan   .2008   Holloway, David (LB), Maryland   .2007   Huff, Orlando (LB), Fresno State   .2005-06   Kauahi, Kani (C), Hawaii   .1989-91, '93   Kirk, Randy (LB), San Diego State (also wore #52)   .1989, '94-95   McKinnon, Ronald (LB), North Alabama   .1996-04   Noga, Niko (LB), Hawaii (also wore 49)   .1984-88   Noga, Peter (LB), Hawaii   .1987   .1987   .1987   .1987   .1987   .1987   .2013-16   .	Leahy, Ryan (OL), Notre Dame
Rivers, Jamie (LB), Bowling Green 1968-73 Shaffer, Craig (LB), Indiana State 1982-84 Shaffer, Craig (LB), Indiana State 1982-84 Shipley, A.Q. (OL), Penn State 2015-19 Tubbs, Jerry (LB), Oklahoma. 1957-58 Young, Michael (LB), Illinois 2001-03  54 Albright, Bryson (LB), Miami (OH) 2017 Banks, Tom (C), Auburn. 1971-80 Bartu, Joplo (LB), Texas State 2016 Braxton, David (LB), Wake Forest 1990-93 Coppage, Al (E), Oklahoma. 1940-42 Currivan, Don (E), Boston College (also wore #18) 1940-42 Currivan, Don (E), Michigan (also wore #25) 2013-15 Dora, Vontarrius (LB), Louisiana Tech (also wore #57) 2018-19	Hobson, Victor (LB), Michigan	Leahy, Ryan (OL), Notre Dame
Rivers, Jamie (LB), Bowling Green 1968-73 Shaffer, Craig (LB), Indiana State 1982-84 Shaffer, Craig (LB), Indiana State 1982-84 Shipley, A.Q. (OL), Penn State 2015-19 Tubbs, Jerry (LB), Oklahoma. 1957-58 Young, Michael (LB), Illinois 2001-03  54 Albright, Bryson (LB), Miami (OH)	Hobson, Victor (LB), Michigan   .2008   Holloway, David (LB), Maryland   .2007   Huff, Orlando (LB), Fresso State   .2005-06   Kauahi, Kani (C), Hawaii   .1989-91, '93   Kirk, Randy (LB), San Diego State (also wore #52)   .1989, '94-95   McKinnon, Ronald (LB), North Alabama   .1996-04   Noga, Niko (LB), Hawaii (also wore 49)   .1984-88   Noga, Peter (LB), Hawaii   .1987   Okafor, Alex (LB), Texas.   .2013-16   Parish, Don (LB), Stanford   .1970-72   Parlavecchio, Chet (LB), Penn State   .1983   Strofolino, Mike (LB), Villanova   .1966-68   Westerman, Jamaal (LB), Rutgers   .2012    58   Ahrens, Dave (LB), Wisconsin   .1981-84   Armbrister, Thurston (LB), Miami   .2018	Leahy, Ryan (ÔL), Notre Dame     .199       McCoy, Tony (DT), Floridia.     .200       Ravensburg, Bob (E), Indiana.     .1948-4       Smith, Lance (G), Louisiana State.     .1985-9       Suminski, Dave (G), Wisconsin     .195       Toner, Cole (G), Harvard     .201       Trippi, Charley (B), Georgia (also wore #2).     .1947-5       Wallner, Fred (G), Notre Dame (also wore #18, 68)     .1951-52, '54-5       62     Bertagnolli, Libero (G), Washington (Mo.) (also wore #66).     .1942, '4       Brennan, Mlke (G), Notre Dame     .199       Brown, Ray (T), Arkanass State     .1986-8       Butz, Dave (DE), Purdue     .1973-7       Claxton, Ben (C), Mississippi     .2009-1       Coleman, Ben (T/G), Wake Forest     .1993-9       Cook, Michael (T), Boston College     .200
Rivers, Jamie (LB), Bowling Green 1968-73 Shaffer, Craig (LB), Indiana State 1982-84 Shaffer, Craig (LB), Indiana State 1982-84 Shipley, A.Q. (OL), Penn State 2015-19 Tubbs, Jerry (LB), Oklahoma. 1957-58 Young, Michael (LB), Illinois 2001-03  54 Albright, Bryson (LB), Miami (OH) 2017 Banks, Tom (C), Auburn 1971-80 Bartu, Joplo (LB), Texas State 2016 Braxton, David (LB), Wake Forest 1990-93 Coppage, Al (E), Oklahoma 1940-42 Currivan, Don (E), Boston College (also wore #18) 1943 Demens, Kenny (LB), Michigan (also wore #52) 2013-15 Dora, Vontarrius (LB), Louisiana Tech (also wore #57) 2018-19 Faulk, Trev (LB), Louisiana State (also wore #57) 2018-19 Faulk, Trev (LB), Louisiana State (also wore #57) 2018-19 Faulk, Trev (LB), Louisiana State (also wore #57) 2020 Freeney, Dwight (LB), Syracuse 2015	Hobson, Victor (LB), Michigan   .2008	Leahy, Ryan (OL), Notre Dame
Rivers, Jamie (LB), Bowling Green 1968-73 Shaffer, Craig (LB), Indiana State 1982-84 Shaffer, Craig (LB), Indiana State 1982-84 Shipley, A.Q. (OL), Penn State 2015-19 Tubbs, Jerry (LB), Oklahoma. 1957-58 Young, Michael (LB), Illinois 2001-03  54 Albright, Bryson (LB), Miami (OH) 2017 Banks, Tom (C), Auburn. 1971-80 Bartu, Joplo (LB), Texas State 2016 Braxton, David (LB), Wike Forest 1990-93 Coppage, Al (E), Oklahoma. 1940-42 Currivan, Don (E), Boston College (also wore #18) 1940-42 Currivan, Don (E), Boston College (also wore #25) 2013-15 Dora, Vontarrius (LB), Louisiana Tech (also wore #57) 2018-19 Faulk, Trev (LB), Louisiana State (also wore #51) 2005 Graham, Aaron (C), Nebraska 1996-99	Hobson, Victor (LB), Michigan   .2008   Holloway, David (LB), Maryland   .2007   Huff, Orlando (LB), Fresno State   .2005-06   Kauahi, Kani (C), Hawaii   .1989-91, '93   Kirk, Randy (LB), San Diego State (also wore #52)   .1989, '94-95   McKinnon, Ronald (LB), North Alabama   .1996-04   Noga, Niko (LB), Hawaii (also wore 49)   .1984-88   Noga, Peter (LB), Hawaii   .1987   Okafor, Alex (LB), Texas.   .2013-16   Parish, Don (LB), Stanford.   .1970-72   Parlawecchio, Chet (LB), Penn State   .1983   Strofolino, Mike (LB), Villanova   .1966-68   Westerman, Jamaal (LB), Rutgers   .2012    58   Ahrens, Dave (LB), Wisconsin   .1981-84   Armbrister, Thurston (LB), Miami   .2018   Babin, Jason (LB), Western Michigan   .2015   Barefield, John (LB), Kesta Ašl   .1978-80	Leahy, Ryan (OL), Notre Dame 199 McCoy, Tony (DT), Florida 200 McCoy, Tony (DT), Florida 1948-4 Smith, Lance (G), Louisiana State 1985-9 Suminski, Dave (G), Wisconsin 195 Toner, Cole (G), Harvard 201 Trippi, Charley (B), Georgia (also wore #2) 1947-5 Wallner, Fred (G), Notre Dame (also wore #18, 68) 1951-52, '54-5  62 Bertagnolli, Libero (G), Washington (Mo.) (also wore #66) 1942, '4 Bernanan, MIke (G), Notre Dame 199 Brown, Ray (T), Arkansas State 1986-8 Butz, Dave (DE), Purdue 1973-7 Claxton, Ben (C), Mississippi 2009-11 Coleman, Ben (T/G), Wake Forest 1993-9 Cook, Michael (T), Boston College 200 Devlin, Mike (C), Iowa 1996-9 Devlin, Mike (C), Iowa 1996-9 Dittrich, John (G), Wisconsin 195
Rivers, Jamie (LB), Bowling Green 1968-73 Shaffer, Craig (LB), Indiana State 1982-84 Shaffer, Craig (LB), Indiana State 1982-84 Shipley, A.Q. (OL), Penn State 2015-19 Tubbs, Jerry (LB), Oklahoma. 1957-58 Young, Michael (LB), Illinois 2001-03  54 Albright, Bryson (LB), Miami (OH)	Hobson, Victor (LB), Michigan	Leahy, Ryan (ÔL), Notre Dame
Rivers, Jamie (LB), Bowling Green 1968-73 Shaffer, Craig (LB), Indiana State 1982-84 Shaffer, Craig (LB), Indiana State 1982-84 Shipley, A.Q. (OL), Penn State 2015-19 Tubbs, Jerry (LB), Oklahoma. 1957-58 Young, Michael (LB), Illinois 2001-03  54 Albright, Bryson (LB), Miami (OH) 2017 Banks, Tom (C), Auburn. 1971-80 Bartu, Joplo (LB), Texas State 2016 Braxton, David (LB), Wike Forest 1990-93 Coppage, Al (E), Oklahoma. 1940-42 Currivan, Don (E), Boston College (also wore #18) 1940-42 Currivan, Don (E), Boston College (also wore #25) 2013-15 Dora, Vontarrius (LB), Louisiana Tech (also wore #57) 2018-19 Faulk, Trev (LB), Louisiana State (also wore #51) 2005 Graham, Aaron (C), Nebraska 1996-99	Hobson, Victor (LB), Michigan   .2008   Holloway, David (LB), Maryland   .2007   Huff, Orlando (LB), Fresno State   .2005-06   Kauahi, Kani (C), Hawaii   .1989-91, '93   Kirk, Randy (LB), San Diego State (also wore #52)   .1989, '94-95   McKinnon, Ronald (LB), North Alabama   .1996-04   Noga, Niko (LB), Hawaii (also wore 49)   .1984-88   Noga, Peter (LB), Hawaii   .1987   Okafor, Alex (LB), Texas.   .2013-16   Parish, Don (LB), Stanford.   .1970-72   Parlawecchio, Chet (LB), Penn State   .1983   Strofolino, Mike (LB), Villanova   .1966-68   Westerman, Jamaal (LB), Rutgers   .2012    58   Ahrens, Dave (LB), Wisconsin   .1981-84   Armbrister, Thurston (LB), Miami   .2018   Babin, Jason (LB), Western Michigan   .2015   Barefield, John (LB), Kesta Ašl   .1978-80	Leahy, Ryan (OL), Notre Dame 199 McCoy, Tony (DT), Florida 200 McCoy, Tony (DT), Florida 1948-4 Smith, Lance (G), Louisiana State 1985-9 Suminski, Dave (G), Wisconsin 195 Toner, Cole (G), Harvard 201 Trippi, Charley (B), Georgia (also wore #2) 1947-5 Wallner, Fred (G), Notre Dame (also wore #18, 68) 1951-52, '54-5  62 Bertagnolli, Libero (G), Washington (Mo.) (also wore #66) 1942, '4 Bernanan, MIke (G), Notre Dame 199 Brown, Ray (T), Arkansas State 1986-8 Butz, Dave (DE), Purdue 1973-7 Claxton, Ben (C), Mississippi 2009-11 Coleman, Ben (T/G), Wake Forest 1993-9 Cook, Michael (T), Boston College 200 Devlin, Mike (C), Iowa 1996-9 Devlin, Mike (C), Iowa 1996-9 Dittrich, John (G), Wisconsin 195
Rivers, Jamie (LB), Bowling Green 1968-73 Shaffer, Craig (LB), Indiana State 1982-84 Shaffer, Craig (LB), Indiana State 1982-84 Shipley, A.Q. (OL), Penn State 2015-19 Tubbs, Jerry (LB), Oklahoma. 1957-58 Young, Michael (LB), Illinois 2001-03  54 Albright, Bryson (LB), Miami (OH)	Hobson, Victor (LB), Michigan	Leahy, Ryan (ÔL), Notre Dame
Rivers, Jamie (LB), Bowling Green 1968-73 Shaffer, Craig (LB), Indiana State 1982-84 Shaffer, Craig (LB), Indiana State 2015-19 Tubbs, Jerry (LB), Oklahoma. 1957-58 Young, Michael (LB), Illinois 2001-03  54 Albright, Bryson (LB), Miami (OH) 2017-80 Bartu, Joplo (LB), Texas State 2016 Braxton, David (LB), Wake Forest 1990-93 Coppage, AI (E), Oklahoma. 1940-42 Currivan, Don (E), Boston College (also wore #52) 2013-15 Dora, Vontarrius (LB), Louisiana Tech (also wore #57) 2018-17 Braulk, Trev (LB), Louisiana State (also wore #57) 2018-17 Graham, Aaron (C), Nebraska 1996-99 Groves, Quentin (LB), Syracuse 2015 Graham, Aaron (C), Nebraska 1996-99 Groves, Quentin (LB), Roubsen 1994-95	Hobson, Victor (LB), Michigan   .2008     Holloway, David (LB), Maryland   .2007     Huff, Orlando (LB), Fresso State   .2005-06     Kauahi, Kani (C), Hawaii   .1989-91, '93     Kirk, Randy (LB), San Diego State (also wore #52)   .1989, '94-95     Kirk, Randy (LB), San Diego State (also wore #52)   .1989, '94-95     McKinnon, Ronald (LB), North Alabama   .1996-04     Noga, Niko (LB), Hawaii (also wore 49)   .1984-88     Noga, Peter (LB), Hawaii   .1987     Okafor, Alex (LB), Fexas.   .2013-16     Parish, Don (LB), Stanford.   .1970-72     Parlavecchio, Chet (LB), Penn State   .1983     Strofolino, Mike (LB), Villanova   .1966-68     Westerman, Jamaal (LB), Rutgers   .2012     Sa     Ahrens, Dave (LB), Wisconsin   .1981-84     Armbrister, Thurston (LB), Miami   .2018     Babin, Jason (LB), Western Michigan   .2015     Barefield, John (LB), Texas A&I   .1978-80     Light	Leahy, Ryan (ÔL), Notre Dame
Rivers, Jamie (LB), Bowling Green 1968-73 Shaffer, Craig (LB), Indiana State 1982-84 Shipley, A.Q. (OL), Penn State 2015-19 Tubbs, Jerry (LB), Oklahoma. 1957-58 Young, Michael (LB), Illinois 2001-03  54 Albright, Bryson (LB), Miami (OH)	Hobson, Victor (LB), Michigan	Leahy, Ryan (ÔL), Notre Dame 199 McCoy, Tony (DT), Florida 200 McCoy, Tony (DT), Florida 1948-4 Smith, Lance (G), Louisiana State 1985-9 Suminski, Dave (G), Wisconsin 195 Toner, Cole (G), Harvard 201 Trippi, Charley (B), Georgia (also wore #2) 1947-5 Wallner, Fred (G), Notre Dame (also wore #18, 68) 1951-52, '54-5  62 Bertagnolli, Libero (G), Washington (Mo.) (also wore #66) 1942, '4 Bernann, MIke (G), Notre Dame 199 Brown, Ray (T), Arkansas State 1986-8 Butz, Dave (DE), Purdue 1973-7 Claxton, Ben (C), Mississippi 2009-1 Cloeman, Ben (T/G), Wake Forest 1993-9 Cook, Michael (T), Boston College 200 Devlin, Mike (C), Iowa 1996-9 Dittrich, John (G), Wisconsin 1955 Imhof, Martin (DE), San Diego State (also wore #82) 197 Kehr, Rick (G), Carthage 198 Larsen, Ted (G/C), North Carolina State 2014-1 Lynch, Shawn (C), Duke (also wore #65) 200
Rivers, Jamie (LB), Bowling Green 1968-73 Shaffer, Craig (LB), Indiana State 1982-84 Shaffer, Craig (LB), Indiana State 1982-84 Shipley, A.Q. (OL), Penn State 2015-19 Tubbs, Jerry (LB), Oklahoma. 1957-58 Young, Michael (LB), Illinois 2001-03  54  Albright, Bryson (LB), Miami (OH) 2017 Banks, Tom (C), Auburn 1971-80 Bartu, Joplo (LB), Texas State 2016 Braxton, David (LB), Wake Forest 1990-93 Coppage, Al (E), Oklahoma 1940-42 Currivan, Don (E), Boston College (also wore #18) 1943 Demens, Kenny (LB), Michigan (also wore #52) 2013-15 Dora, Vontarrius (LB), Louisiana Tech (also wore #57) 2018-19 Faulk, Trev (LB), Louisiana State (also wore #57) 2018-19 Fraulk, Trev (LB), Louisiana State (also wore #57) 2018-19 Groves, Quentin (LB), Syracuse 2015 Graham, Aaron (C), Nebraska 1996-99 Groves, Quentin (LB), Auburn 2012 Hardy, Darryl (LB), Tennessee 1994-95 Hayes, Gerald (LB), Pittsburgh 2003-10 Trving, Isaiah (LB), San Jose St 2020 Junior, E.J. (LB), Alabama 1981-88	Hobson, Victor (LB), Michigan   .2008	Leahy, Ryan (OL), Notre Dame
Rivers, Jamie (LB), Bowling Green 1968-73 Shaffer, Craig (LB), Indiana State 1982-84 Shaffer, Craig (LB), Indiana State 1982-84 Shipley, A.Q. (OL), Penn State 2015-19 Tubbs, Jerry (LB), Oklahoma. 1957-58 Young, Michael (LB), Illinois 2001-03  54 Albright, Bryson (LB), Miami (OH) 2017 Banks, Tom (C), Auburn. 1971-80 Bartu, Joplo (LB), Texas State 2016 Braxton, David (LB), Wake Forest 1990-93 Coppage, Al (E), Oklahoma. 1940-42 Currivan, Don (E), Boston College (also wore #18) 1940-42 Currivan, Don (E), Boston College (also wore #52) 2013-15 Dora, Vontarrius (LB), Louisiana State (also wore #57) 2018-19 Faulk, Trev (LB), Louisiana State (also wore #57) 2018-19 Faulk, Trev (LB), Louisiana State (also wore #51) 2006 Graham, Aaron (C), Nebraska 1996-99 Groves, Quentin (LB), Auburn. 2012 Hardy, Darryl (LB), Fennessee 1994-95 Hayes, Gerald (LB), Pittsburgh 2003-10 Tiving, Isaiah (LB), San Jose St. 2020 Junior, E.J. (LB), Alabama 1981-88 Marsh, Sr., Cassius (LB), UCLA 2019	Hobson, Victor (LB), Michigan   .2008   Holloway, David (LB), Maryland   .2007   Huff, Orland (LB), Fresno State   .2005-06   Kauahi, Kani (C), Hawaii   .1989-91, '93   Kirk, Randy (LB), San Diego State (also wore #52)   .1989, '94-95   McKinnon, Ronald (LB), North Alabama   .1996-04   Noga, Niko (LB), Hawaii (also wore 49)   .1984-88   Noga, Peter (LB), Hawaii   .1987   Nafro, Alex (LB), Exass.   .2013-16   Parish, Don (LB), Stanford.   .1970-72   Parlawecchio, Chet (LB), Penn State   .1983   Strofolino, Mike (LB), Villanova   .1966-68   Westerman, Jamaal (LB), Rutgers   .2012    58   Ahrens, Dave (LB), Wisconsin.   .1981-84   Armbrister, Thurston (LB), Miami   .2018   Babin, Jason (LB), Western Michigan   .2015   Barefield, John (LB), Texas A&I   .1978-80   Black, Tim (LB), Baylor   .1977   Chilton, Gene (C), Texas (also wore #51)   .1986-87   Dansby, Karlos (LB), Northeast Louisiana   .1999-2001   Hill, Eric (LB), Louisiana State   .1989-97	Leahy, Ryan (OL), Notre Dame 199 McCoy, Tony (DT), Florida 200 McCoy, Tony (DT), Florida 1948-4 Smith, Lance (G), Louisiana State 1985-9 Suminski, Dave (G), Wisconsin 195 Toner, Cole (G), Harvard 201 Trippi, Charley (B), Georgia (also wore #2) 1947-5 Wallner, Fred (G), Notre Dame (also wore #18, 68) 1951-52, '54-5  62 Bertagnolli, Libero (G), Washington (Mo.) (also wore #66) 1942, '4 Bernanan, MIke (G), Notre Dame 199 Brown, Ray (T), Arkansas State 1986-8 Butz, Dave (DE), Purdue 1973-7 Claxton, Ben (C), Mississippi 2009-1 Coleman, Ben (T/G), Washe Forest 1993-9 Cook, Michael (T), Boston College 200 Devlin, Mike (G), Iowa. 1996-9 Dittrich, John (G), Wisconsin 195 Imbof, Martin (DE), San Diego State (also wore #82) 197 Kehr, Rick (G), Carthage 198 Larsen, Ted (G/C), North Carolina State 2014-1 Lynch, Shawn (C), Duke (also wore #65) 200 Markham, Dale (T), North Dakota 198 Meinert, Dale (LB), Oklahoma State 2044-1 Meinert, Dale (LB), Oklahoma State 1958-6
Rivers, Jamie (LB), Bowling Green 1968-73 Shaffer, Craig (LB), Indiana State 1982-84 Shipley, A.Q. (OL), Penn State 2015-19 Tubbs, Jerry (LB), Oklahoma. 1957-58 Young, Michael (LB), Illinois 2001-03  54 Albright, Bryson (LB), Miami (OH) 2017-80 Bartu, Joplo (LB), Texas State 2016 Barxton, David (LB), Wake Forest 2016 Barxton, David (LB), Wake Forest 1990-93 Coppage, Al (E), Oklahoma. 1940-42 Currivan, Don (E), Boston College (also wore #18) 1940-42 Currivan, Don (E), Boston College (also wore #18) 1940-42 Currivan, Don (E), Boston College (also wore #18) 1940-42 Currivan, Don (E), Boston Solies (also wore #52) 2013-15 Dora, Vontarrius (LB), Louisiana Tech (also wore #57) 2018-19 Faulk, Trev (LB), Louisiana State (also wore #57) 2018-19 Faulk, Trev (LB), Louisiana State (also wore #57) 2018-19 Faulk, Trev (LB), Louisiana State (also wore #59) 2013-15 Dora, Vontarrius (LB), Eunissas 1996-99 Groves, Quentin (LB), Albumn 2012 Hardy, Darryl (LB), Enenessee 1994-95 Hayes, Gerald (LB), Pittsburgh 2003-10 Irving, Isaiah (LB), San Jose St. 2020 Junior, E.J. (LB), Klabama 1981-88 Marsh, Sr., Cassius (LB), UCLA 2019 McKenzie, Reggie (LB), UELA 2019	Hobson, Victor (LB), Michigan   .2008   Holloway, David (LB), Maryland   .2007   Huff, Orlando (LB), Fresso State   .2005-06   Kauahi, Kani (C), Hawaii   .1989-91, '93   Kirk, Randy (LB), San Diego State (also wore #52)   .1989, '94-95   Kirk, Randy (LB), San Diego State (also wore #52)   .1989, '94-95   McKinnon, Ronald (LB), North Alabama   .1996-04   Noga, Niko (LB), Hawaii (also wore 49)   .1984-88   Noga, Peter (LB), Hawaii (also wore 49)   .1984-88   Noga, Peter (LB), Hawaii   .1987   Okafor, Alex (LB), Texas   .2013-16   Parish, Don (LB), Stanford   .1970-72   Parlavecchio, Chet (LB), Penn State   .1983   Strofolino, Mike (LB), Villanova   .1966-68   Westerman, Jamaal (LB), Rutgers   .2012    58   Ahrens, Dave (LB), Wisconsin   .1981-84   Armbrister, Thurston (LB), Miami   .2018   Babin, Jason (LB), Western Michigan   .2015   Baeffeld, John (LB), Texas A&I   .1978-80   Black, Tim (LB), Baylor   .1977   Chilton, Gene (C), Texas (also wore #51)   .1986-87   Dansby, Karlos (LB), Aubum (also wore #56)   .2004-09, '13, '17   Folston, James (LB), Northeast Louisiana   .1999-2001   Hicks, Jordan (LB), Texas   .2019-188-97   Mack, Terrence (LB), Clemson   .1987	Leahy, Ryan (OL), Notre Dame 199 McCoy, Tony (OT), Florida 200 McCoy, Tony (OT), Florida 1948-4 Smith, Lance (G), Louisiana State 1985-9 Suminski, Dave (G), Wisconsin 195 Toner, Cole (G), Harvard 201 Trippi, Charley (B), Georgia (also wore #2) 1947-5 Wallner, Fred (G), Notre Dame (also wore #18, 68) 1951-52, '54-5  62 Bertagnolli, Libero (G), Washington (Mo.) (also wore #66) 1942, '4 Bernann, Mike (G), Notre Dame 199 Brown, Ray (T), Arkansas State 1986-8 Butz, Dave (DE), Purdue 1973-7 Claxton, Ben (C), Mississippi 2009-1 Coleman, Ben (T/G), Wake Forest 1993-9 Cook, Michael (T), Boston College 200 Devlin, Mike (C), Iowa 1996-9 Litrich, John (G), Wisconsin 195 Imhof, Martin (DE), San Diego State (also wore #82) 197 Kehr, Rick (G), Carthage 198 Larsen, Ted (GC), North Carolina State 2014-1 Lynch, Shawn (C), Duke (also wore #65) 200 Markham, Dale (T), North Dakota 198 Munyer, Daniel (C/G), Colorado 2017-1:
Rivers, Jamie (LB), Bowling Green 1968-73 Shaffer, Craig (LB), Indiana State 1982-84 Shaffer, Craig (LB), Indiana State 1982-84 Shipley, A.Q. (OL), Penn State 2015-19 Tubbs, Jerry (LB), Oklahoma. 1957-58 Young, Michael (LB), Illinois 2001-03  54  Albright, Bryson (LB), Miami (OH)	Hobson, Victor (LB), Michigan   .2008   Holloway, David (LB), Maryland   .2007   Huff, Orlando (LB), Fresso State   .2005-06   Kauahi, Kani (C), Hawaii   .1989-91, '93   Kirk, Randy (LB), San Diego State (also wore #52)   .1989, '94-95   Kirk, Randy (LB), San Diego State (also wore #52)   .1989, '94-95   McKinnon, Ronald (LB), North Alabama   .1996-04   Noga, Niko (LB), Hawaii (also wore 49)   .1984-88   Noga, Peter (LB), Hawaii (also wore 49)   .1984-88   Noga, Peter (LB), Hawaii   .1987   Okafor, Alex (LB), Texas.   .2013-16   Parish, Don (LB), Stanford   .1970-72   Parlavecchio, Chet (LB), Penn State   .1993   Strofolino, Mike (LB), Villanova   .1966-68   Westerman, Jamaal (LB), Rutgers   .2012    58   Ahrens, Dave (LB), Wisconsin   .1981-84   Armbrister, Thurston (LB), Miami   .2018   Babin, Jason (LB), Western Michigan   .2015   Barefield, John (LB), Texas A&I   .1978-80   Black, Tim (LB), Baylor   .1977   Chilton, Gene (C), Texas (also wore #50)   .2004-09, '13, '17   Folston, James (LB), Notrheast Louisiana   .1999-2001   Hicks, Jordan (LB), Texas S   .2019-   Hill, Eric (LB), Louisiana State   .1989-97   Mack, Terrence (LB), Clemson   .1987   Miller, Terry (LB), Illinois   .1971-74	Leahy, Ryan (ÔL), Notre Dame
Rivers, Jamie (LB), Bowling Green 1968-73 Shaffer, Craig (LB), Indiana State 1982-84 Shaffer, Craig (LB), Indiana State 1982-84 Shipley, A.Q. (OL), Penn State 2015-19 Tubbs, Jerry (LB), Oklahoma. 1957-58 Young, Michael (LB), Illinois 2001-03  54 Albright, Bryson (LB), Miami (OH) 2017 Banks, Tom (C), Auburn. 1971-80 Bartu, Joplo (LB), Texas State 2016 Braxton, David (LB), Wake Forest 1990-93 Coppage, Al (E), Oklahoma. 1940-42 Currivan, Don (E), Boston College (also wore #18) 1940-94 Currivan, Don (E), Boston College (also wore #52) 2013-15 Dora, Vontarrius (LB), Louisiana State (also wore #57) 2018-19 Faulk, Trev (LB), Louisiana State (also wore #57) 2018-19 Faulk, Trev (LB), Louisiana State (also wore #57) 2018-19 Faulk, Trev (LB), Louisiana State (also wore #57) 2018-19 Faulk, Trev (LB), Louisiana State (also wore #51) 2005 Graham, Aaron (C), Nebraska 1996-99 Groves, Quentin (LB), Furcuse. 1994-95 Hayes, Gerald (LB), Pittsburgh 2003-10 Irving, Isaiah (LB), San Jose St. 2020 Junior, E.J. (LB), Alabama 1981-88 Marsh, Sr., Cassius (LB), UCLA 2019 McKenzie, Reggie (LB), Tennessee 1988 Moore, Sio (LB), Connecticut 2016 Pierce, Don (C), Kansas 1943	Hobson, Victor (LB), Michigan   2008	Leahy, Ryan (OL), Notre Dame 199 McCoy, Tony (DT), Florida 200 McCoy, Tony (DT), Florida 200 Suminski, Dave (G), Wisconsin 1948-44 Smith, Lance (G), Louisiana State 1985-9 Suminski, Dave (G), Wisconsin 195 Toner, Cole (G), Harvard 201 Trippi, Charley (B), Georgia (also wore #2) 1947-5 Wallner, Fred (G), Notre Dame (also wore #18, 68) 1951-52, '54-5  62 Bertagnolli, Libero (G), Washington (Mo.) (also wore #66) 1942, '4 Bernanan, MIke (G), Notre Dame 199 Brown, Ray (T), Arkansas State 1986-8 Butz, Dave (DE), Purdue 1973-7 Claxton, Ben (C), Mississippi 2009-1 Coleman, Ben (T/G), Washe Forest 1993-9 Cook, Michael (T), Boston College 200 Devlin, Mike (G), Iowa. 1996-9 Dittrich, John (G), Wisconsin 195 Imbof, Martin (DE), San Diego State (also wore #82) 197 Kehr, Rick (G), Carthage 198 Larsen, Ted (G/C), North Carolina State 2014-1 Lynch, Shawn (C), Duke (also wore #55) 200 Markham, Dale (T), Orth Dakota 1.98 Meinert, Dale (LB), Oklahoma State 198-8-6 Munyer, Daniel (L/C), Colorado 2017-1 Rexer, Freeman (E), Tulane (also wore #17, 63) 1943, '4 Stokes, Lee (C), Centenary 194
Rivers, Jamie (LB), Bowling Green 1968-73 Shaffer, Craig (LB), Indiana State 1982-84 Shipley, A.Q. (OL), Penn State 2015-19 Tubbs, Jerry (LB), Oklahoma. 1957-58 Young, Michael (LB), Illinois 2001-03  54 Albright, Bryson (LB), Miami (OH) 2017-80 Barku, Joplo (LB), Exas State 2016 Barxtu, Joplo (LB), Texas State 1990-93 Coppage, AI (E), Oklahoma. 1940-42 Currivan, Don (E), Boston College (also wore #18) 1940-42 Currivan, Don (E), Boston College (also wore #18) 1940-42 Currivan, Don (E), Boston College (also wore #17) 2013-15 Dora, Vontarrius (LB), Louisiana Tech (also wore #57) 2018-19 Faulk, Trev (LB), Louisiana State (also wore #57) 2018-19 Faulk, Trev (LB), Louisiana State (also wore #57) 2018-19 Faulk, Trev (LB), Louisiana State (also wore #57) 2018-19 Faulk, Trev (LB), Louisiana State (also wore #59) 2013-15 Dora, Vontarrius (LB), Evenstale 1996-99 Groves, Quentin (LB), Syracuse 2015 Graham, Aaron (C), Nebraska 1996-99 Groves, Quentin (LB), Aluburn 2012 Hardy, Darryl (LB), Ennessee 1994-95 Hayes, Gerald (LB), Pittsburgh 2003-10 Irving, Isaiah (LB), San Jose St 2020 Junior, E.J. (LB), Klabama 1981-88 Marsh, Sr., Cassius (LB), UCLA 2019 McKenzie, Reggie (LB), Tennessee 1989 Moore, Sio (LB), Connecticut 2016 Fierce, Don (C), Kansas 1943 Sanyika, Sékou (LB), California 2000-01	Hobson, Victor (LB), Michigan   .2008	Leahy, Ryan (OL), Notre Dame 199 McCoy, Tony (DT), Florida 200 McCoy, Tony (DT), Florida 1948-4 Smith, Lance (G), Louisiana State 1985-9 Suminski, Dave (G), Wisconsin 195 Toner, Cole (G), Harvard 201 Trippi, Charley (B), Georgia (also wore #2) 1947-5 Wallner, Fred (G), Notre Dame (also wore #18, 68) 1951-52, '54-5  62 Bertagnolli, Libero (G), Washington (Mo.) (also wore #66) 1942, '4 Bernann, Mike (G), Notre Dame 199 Brown, Ray (T), Arkansas State 1996-8 Butz, Dave (DE), Purdue 1973-7 Claxton, Ben (C), Mississippi 2009-1 Coleman, Ben (T/G), Wake Forest 1993-9 Cook, Michael (T), Boston College 200 Devlin, Mike (C), Iowa 1996-9 Dittrich, John (G), Wisconsin 195 Imhof, Martin (DE), San Diego State (also wore #82) 197 Kehr, Rick (G), Carthage 198 Larsen, Ted (GyC), North Carolina State 2014-1 Lynch, Shawn (C), Duke (also wore #65) 200 Markham, Dale (T), North Dakota 198 Munyer, Daniel (C/G), Colorado 2017-1 Rexer, Freeman (E), Iulane (also wore #17, 63) 1943, '4 Stokes, Lee (C), Centenany 1947-5 Trippi, Charley (B), Georgia (also wore #2) 1947-5
Rivers, Jamie (LB), Bowling Green 1968-73 Shaffer, Craig (LB), Indiana State 1982-84 Shaffer, Craig (LB), Indiana State 1982-84 Shipley, A.Q. (OL), Penn State 2015-19 Tubbs, Jerry (LB), Oklahoma. 1957-58 Young, Michael (LB), Illinois 2001-03  54 Albright, Bryson (LB), Miami (OH) 2017 Banks, Tom (C), Auburn 1971-80 Bartu, Joplo (LB), Texas State 2016 Braxton, David (LB), Wake Forest 1990-93 Coppage, AI (E), Oklahoma. 1940-82 Currivan, Don (E), Boston College (also wore #18) 1940-93 Demens, Kenny (LB), Michigan (also wore #52) 2013-15 Dora, Vontarrius (LB), Louisiana Etch (also wore #57) 2018-19 Faulk, Trev (LB), Louisiana Etch (also wore #57) 2018-19 Faulk, Trev (LB), Louisiana State (also wore #57) 2018-19 Faulk, Trev (LB), Louisiana State (also wore #57) 2018-19 Faulk, Trev (LB), Finensese 2015 Graham, Aaron (C), Nebraska 1996-99 Groves, Quentin (LB), Finensese 1994-95 Hayes, Gerald (LB), Pittsburgh 2003-10 Irving, Isaiah (LB), San Jose St 2000-11 Irving, Isaiah (LB), San Jose St 2000-11 Irving, Louisiana State (18), VICLA 2019 McKenzie, Reggie (LB), Tennessee 1994-95 Marsh, Sr., Cassius (LB), UCLA 2019 McKenzie, Reggie (LB), Tennessee 1994-96 Samyika, Sékou (LB), California 2000-01 Seno, Frank (B), George Washington (also wore #46) 1945-46	Hobson, Victor (LB), Michigan   .2008   Holloway, David (LB), Maryland   .2007   Huff, Orlando (LB), Fresno State   .2005-06   Kauahi, Kani (C), Hawaii   .1989-91, '93   Kirk, Randy (LB), San Diego State (also wore #52)   .1989, '94-95   Kirk, Randy (LB), San Diego State (also wore #52)   .1989, '94-95   McKinnon, Ronald (LB), North Alabama   .1996-04   Noga, Niko (LB), Hawaii (also wore 49)   .1984-88   Noga, Peter (LB), Hawaii   .1987   Okafor, Alex (LB), Texas.   .2013-16   Parish, Don (LB), Stanford   .1970-72   Parlavecchio, Chet (LB), Penn State   .1993   Strofolino, Mike (LB), Villanova   .1966-68   Westerman, Jamaal (LB), Villanova   .2012    58   Ahrens, Dave (LB), Wisconsin   .1981-84   Armbrister, Thurston (LB), Miami   .2018   Babin, Jason (LB), Western Michigan   .2015   Barefield, John (LB), Texas A&I   .1978-80   Black, Tim (LB), Baylor   .1977   Chilton, Gene (C), Texas (also wore #51)   .1986-87   Dansby, Karlos (LB), Aubum (also wore #55)   .2004-09, '13, '17   Folston, James (LB), Northeast Louisiana   .1999-2001   Hicks, Jordan (LB), Texas   .1987   Mack, Terrence (LB), Clemson   .1987   Miller, Terry (LB), Illinois   .1999-02   Seabron, Thomas (LB), Michigan   .1980   Michigan   .1980   .1999-02   Seabron, Thomas (LB), Michigan   .1980	Leahy, Ryan (ÔL), Notre Dame
Rivers, Jamie (LB), Bowling Green 1968-73 Shaffer, Craig (LB), Indiana State 1982-84 Shaffer, Craig (LB), Indiana State 1982-84 Shipley, A.Q. (OL), Penn State 2015-19 Tubbs, Jerry (LB), Oklahoma. 1957-58 Young, Michael (LB), Illinois 2001-03  54 Albright, Bryson (LB), Miami (OH) 2017 Banks, Tom (C), Auburn. 1971-80 Bartu, Joplo (LB), Texas State 2016 Braxton, David (LB), Mise Forest 1990-93 Coppage, Al (E), Oklahoma. 1940-42 Currivan, Don (E), Boston College (also wore #18) 1940-93 Demens, Kenny (LB), Michigan (also wore #52) 2013-15 Dora, Vontarrius (LB), Louisiana State (also wore #57) 2018-19 Faulk, Trev (LB), Louisiana State (also wore #57) 2018-19 Faulk, Trev (LB), Louisiana State (also wore #51) 2006 Groves, Quentin (LB), Auburn. 2012 Jardy, Darry (LB), Finensese 1994-95 Hayes, Gerald (LB), Pittsburgh 2003-10 Irving, Isaiah (LB), San Jose St. 2020 Morer, Se, Gassius (LB), UCLA 2019 McKenzie, Reggie (LB), Tennessee 1981-88 Marsh, Sr., Cassius (LB), UCLA 2019 McKenzie, Reggie (LB), Tennessee 1981-88 Moore, Sio (LB), Connecticut 2016 Pierce, Don (C), Kansas 1943 Sanyika, Sékou (LB), California 2000-01 Even, Frank (B), George Washington (also wore #46) 1945-46 Smith, Terrance (LB), Florida State . 2020	Hobson, Victor (LB), Michigan   2008   Holloway, David (LB), Maryland   2007   Huff, Orlando (LB), Fresno State   2005-06   Kauahi, Kani (C), Hawaii   1989-91, '93   Kirk, Randy (LB), San Diego State (also wore #52)   1989, '94-95   McKinnon, Ronald (LB), North Alabama   1996-04   Noga, Niko (LB), Hawaii (also wore 49)   1984-88   Noga, Peter (LB), Hawaii (also wore 49)   1984-88   Noga, Peter (LB), Hawaii   1987   Nafror, Alex (LB), Evass.   2013-16   Parish, Don (LB), Stanford.   1970-72   Parlavecchio, Chet (LB), Penn State   1983   Strofolino, Mike (LB), Villanova   1966-68   Westerman, Jamaal (LB), Rutgers   2012    58   Ahrens, Dave (LB), Wisconsin.   1981-84   Armbrister, Thurston (LB), Miami   2018   Babin, Jason (LB), Westerm Michigan   2015   Barefield, John (LB), Texas A&I   1978-80   Black, Tim (LB), Baylor   1977   Chilton, Gene (C), Texas (also wore #51)   1986-87   Dansby, Karlos (LB), Auburn (also wore #56)   2004-09   '13, '17   Folston, James (LB), Northeast Louisiana   1999-2001   Hills, Fird (LB), Louisiana State   1989-97   Mack, Terrence (LB), Llemson   1987   Nunn, Freddie Joe (DE), Mississippi (also wore #50, 78)   1985-93   Rutledge, Johnny (LB), Richigan   1980   1999-00   Tonelli, Mario "Motts" (B), Nottbe Dame (also wore #99)   1940, '45	Leahy, Ryan (OL), Notre Dame
Rivers, Jamie (LB), Bowling Green 1968-73 Shaffer, Craig (LB), Indiana State 1982-84 Shaffer, Craig (LB), Indiana State 1982-84 Shipley, A.Q. (OL), Penn State 2015-19 Tubbs, Jerry (LB), Oklahoma. 1957-58 Young, Michael (LB), Illinois 2001-03  54 Albright, Bryson (LB), Miami (OH) 2017 Banks, Tom (C), Auburn 1971-80 Bartu, Joplo (LB), Texas State 2016 Braxton, David (LB), Wake Forest 1990-93 Coppage, AI (E), Oklahoma. 1940-82 Currivan, Don (E), Boston College (also wore #18) 1940-93 Demens, Kenny (LB), Michigan (also wore #52) 2013-15 Dora, Vontarrius (LB), Louisiana Etch (also wore #57) 2018-19 Faulk, Trev (LB), Louisiana Etch (also wore #57) 2018-19 Faulk, Trev (LB), Louisiana State (also wore #57) 2018-19 Faulk, Trev (LB), Louisiana State (also wore #57) 2018-19 Faulk, Trev (LB), Finensese 1994-95 Hayes, Gerald (LB), Pittsburgh 2003-10 Irving, Isaiah (LB), San Jose St 2000-11 Irving, Isaiah (LB), San Jose St 2000-11 Irving, Louisiana State (1904-1904-1904-1904-1904-1904-1904-1904-	Hobson, Victor (LB), Michigan   .2008	Leahy, Ryan (ÔL), Notre Dame
Rivers, Jamie (LB), Bowling Green 1968-73 Shaffer, Craig (LB), Indiana State 1982-84 Shaffer, Craig (LB), Indiana State 1982-84 Shipley, A.Q. (OL), Penn State 2015-19 Tubbs, Jerry (LB), Oklahoma. 1957-58 Young, Michael (LB), Illinois 2001-03  54 Albright, Bryson (LB), Miami (OH)	Hobson, Victor (LB), Michigan   2008   Holloway, David (LB), Maryland   2007   Huff, Orlando (LB), Fresno State   2005-06   Kauahi, Kani (C), Hawaii   1989-91, '93   Kirk, Randy (LB), San Diego State (also wore #52)   1989, '94-95   McKinnon, Ronald (LB), North Alabama   1996-04   Noga, Niko (LB), Hawaii (also wore 49)   1984-88   Noga, Peter (LB), Hawaii (also wore 49)   1984-88   Noga, Peter (LB), Hawaii   1987   Nafror, Alex (LB), Evass.   2013-16   Parish, Don (LB), Stanford.   1970-72   Parlavecchio, Chet (LB), Penn State   1983   Strofolino, Mike (LB), Villanova   1966-68   Westerman, Jamaal (LB), Rutgers   2012    58   Ahrens, Dave (LB), Wisconsin.   1981-84   Armbrister, Thurston (LB), Miami   2018   Babin, Jason (LB), Westerm Michigan   2015   Barefield, John (LB), Texas A&I   1978-80   Black, Tim (LB), Baylor   1977   Chilton, Gene (C), Texas (also wore #51)   1986-87   Dansby, Karlos (LB), Auburn (also wore #56)   2004-09   '13, '17   Folston, James (LB), Northeast Louisiana   1999-2001   Hills, Fird (LB), Louisiana State   1989-97   Mack, Terrence (LB), Llemson   1987   Nunn, Freddie Joe (DE), Mississippi (also wore #50, 78)   1985-93   Rutledge, Johnny (LB), Richigan   1980   1999-00   Tonelli, Mario "Motts" (B), Nottbe Dame (also wore #99)   1940, '45	Leahy, Ryan (OL), Notre Dame 199 McCoy, Tony (DT), Florida 200 McCoy, Tony (DT), Florida 200 Suminski, Dave (G), Wisconsin 1948-44 Smith, Lance (G), Louisiana State 1985-9 Suminski, Dave (G), Wisconsin 195 Toner, Cole (G), Harvard 201 Trippi, Charley (B), Georgia (also wore #2) 1947-5 Wallner, Fred (G), Notre Dame (also wore #18, 68) 1951-52, 54-5  62 Bertagnolli, Libero (G), Washington (Mo.) (also wore #66) 1942, '4 Bernanan, Mike (G), Notre Dame 199 Brown, Ray (T), Arkansas State 1986-8 Butz, Dave (DE), Purdue 1973-7 Claxton, Ben (C), Mississippi 2009-1 Coleman, Ben (T/G), Wake Forest 1993-9 Cook, Michael (T), Boston College 200 Devlin, Mike (G), Iowa. 1996-9 Dittrich, John (G), Wisconsin 195 Imhof, Martin (DE), San Diego State (also wore #82) 197 Kehr, Rick (G), Carthage 198 Larsen, Ted (G/C), North Carolina State 2014-1 Lynch, Shawn (C), Duke (also wore #65) 200 Markham, Dale (T), North Dakota 198 Meinert, Dale (LB), Oklahoma State 1978-8-6 Munyer, Daniel (C/G), Colorado 2017-11 Rever, Freeman (E), Tulane (also wore #17, 63) 1943, '4 Stokes, Lee (C), Centenary 194 Trippi, Charley (B), Georgia (also wore #2) 197-5 Wortman, Keith (G), Nebraska 197-8-8 Wirght, Steve (T), Alabama 197 Zandofsky, Mike (G), Washington 198
Rivers, Jamie (LB), Bowling Green 1968-73 Shaffer, Craig (LB), Indiana State 1982-84 Shaffer, Craig (LB), Indiana State 1982-84 Shipley, A.Q. (OL), Penn State 2015-19 Tubbs, Jerry (LB), Oklahoma. 1957-58 Young, Michael (LB), Illinois 2001-03  54 Albright, Bryson (LB), Miami (OH) 2017 Banks, Tom (C), Auburn. 1971-80 Bartu, Joplo (LB), Texas State 2016 Braxton, David (LB), Mise Forest 1990-93 Coppage, Al (E), Oklahoma. 1940-42 Currivan, Don (E), Boston College (also wore #18) 1940-93 Demens, Kenny (LB), Michigan (also wore #52) 2013-15 Dora, Vontarrius (LB), Louisiana State (also wore #57) 2018-19 Faulk, Trev (LB), Louisiana State (also wore #51) 2003-15 Graham, Aaron (C), Nebraska 1996-99 Groves, Quentin (LB), Auburn. 2012 Hardy, Darry (LB), Finensese 1994-95 Hayes, Gerald (LB), Pittsburgh 2003-10 Turing, Isaiah (LB), San Jose St. 2020 Junior, E.J. (LB), Alabama 1981-88 Marsh, Sr., Cassius (LB), UCLA 2019 McKenzie, Reggie (LB), Tennessee 1994-96 Horer, Don (C), Kansas 1943 Sanyika, Sékou (LB), California 2000-11 Seno, Frank (B), George Washington (also wore #46) 1945-46 Smith, Ferrance (LB), Florida State 2020 Wheeler, Ted (G), West Texas State 1967-68	Hobson, Victor (LB), Michigan   .2008   Holloway, David (LB), Maryland   .2007   Huff, Orlando (LB), Fresson State   .2005-06   Kauahi, Kani (C), Hawaii   .1989-91, '93   Kirk, Randy (LB), San Diego State (also wore #52)   .1989, '94-95   Kirk, Randy (LB), San Diego State (also wore #52)   .1989, '94-95   Kirk, Randy (LB), Hawaii   .1987   .1996-04   Noga, Niko (LB), Hawaii (also wore 49)   .1984-88   Noga, Peter (LB), Hawaii   .1987   .1987-198   Valarish, Don (LB), Texas.   .2013-16   Parish, Don (LB), Stanford.   .1970-72   Parlavecchio, Chet (LB), Penn State   .1983   Strofolino, Mike (LB), Villanova   .1966-68   Westerman, Jamaal (LB), Rutgers   .2012    58   Ahrens, Dave (LB), Wisconsin.   .1981-84   Armbrister, Thurston (LB), Miami   .2018   Babin, Jason (LB), Western Michigan   .2015   Barefield, John (LB), Texas A&I   .1978-80   Black, Tim (LB), Baylor   .1977   .1977   Chilton, Gene (C), Texas (also wore #51)   .1986-87   Dansby, Karlos (LB), Wottheast Louisiana   .1999-2001   Hicks, Jordan (LB), Lewas   .2014   .1988-97   Mack, Terrence (LB), Clemson   .1987   Miller, Terry (LB), Illinois   .1987   .1987-97   Mack, Terrence (LB), Clemson   .1987   .1987-97   Miller, Terry (LB), Illinois   .1980   .	Leahy, Ryan (OL), Notre Dame 199 McCoy, Tony (DT), Florida 200 McCoy, Tony (DT), Florida 200 Suminski, Dave (G), Wisconsin 1948-44 Smith, Lance (G), Louisiana State 1985-9 Suminski, Dave (G), Wisconsin 195 Toner, Cole (G), Harvard 201 Trippi, Charley (B), Georgia (also wore #2) 1947-5 Wallner, Fred (G), Notre Dame (also wore #18, 68) 1951-52, '54-5 62 Bertagnolli, Libero (G), Washington (Mo.) (also wore #66) 1942, '4 Bernanan, MIke (G), Notre Dame 199 Brown, Ray (T), Arkansas State 1986-8 Butz, Dave (DE), Purdue 1973-7 Claxton, Ben (C), Mississippi 2009-1 Coleman, Ben (T/G), Washe Forest 1996-9 Devlin, Mike (G), Isowa 1996-9 Dittrich, John (G), Wisconsin 195 Imbof, Martin (DE), San Diego State (also wore #82) 197 Kehr, Rick (G), Carthage 198 Larsen, Ted (G/C), North Carolina State 2014-1 Lynch, Shawn (C), Duke (also wore #65) 200 Markham, Dale (T), North Dakota 198 Meinert, Dale (LB), Oklahoma State 2014-1 Lynch, Shawn (C), Duke (also wore #76) 200 Markham, Dale (T), North Dakota 198 Meinert, Dale (LB), Oklahoma State 1958-6 Munyer, Daniel (L/G), Colorado 2017-1 Rexer, Freeman (E), Tulane (also wore #17, 63) 1943, '4 Stokes, Lee (C), Centenary 194 Trippi, Charley (B), Georgia (also wore #2) 1947-5 Wortman, Keith (G), Nebraska 1978-8 Wright, Steve (T), Alabama 197 Zandofsky, Mike (G), Washington 198
Rivers, Jamie (LB), Bowling Green 1968-73 Shaffer, Craig (LB), Indiana State 1982-84 Shipley, A.Q. (OL), Penn State 2015-19 Tubbs, Jerry (LB), Oklahoma. 1957-58 Young, Michael (LB), Illinois 2001-03  54 Albright, Bryson (LB), Miami (OH) 2017-80 Barku, Joplo (LB), Evas State 2016-19 Graxton, David (LB), Wake Forest 1990-93 Coppage, Al (E), Oklahoma. 1940-42 Currivan, Don (E), Boston College (also wore #18) 1940-42 Currivan, Don (E), Boston College (also wore #18) 1940-42 Currivan, Don (E), Boston College (also wore #18) 1940-42 Currivan, Don (E), Boston College (also wore #18) 1940-42 Currivan, Don (E), Boston College (also wore #18) 1940-42 Currivan, Don (E), Boston College (also wore #18) 1940-42 Currivan, Don (E), Boston College (also wore #57) 2018-19 Faulk, Trev (LB), Louisiana Tech (also wore #57) 2018-19 Faulk, Trev (LB), Louisiana State (also wore #57) 2018-19 Faulk, Trev (LB), Louisiana State (also wore #57) 2018-19 Faulk, Trev (LB), Louisiana State (also wore #51) 2002 Freeney, Dwight (LB), Syracuse 2015 Graham, Aaron (C), Nebraska 1996-99 Groves, Quentin (LB), Aluburn 2012 Hardy, Darryl (LB), Ennessee 1994-95 Hayes, Gerald (LB), Fittsburgh 2003-10 Irving, Isaiah (LB), San Jose St 2003-10 Irving, Isaiah (LB), San Jose St 2003-10 Irving, Isaiah (LB), San Jose St 2003-10 Irving, Isaiah (LB), San Jose St 2003-10 Irving, Isaiah (LB), San Jose St 2003-10 Frence, Don (C), Nansas 1988-88 Moore, Sio (LB), Connecticut 2016 Seno, Frank (B), George Washington (also wore #46) 1945-64 Smith, Terrance (LB), Florida State 2020 Wheeler, Ted (G), West Texas State 1967-68	Hobson, Victor (LB), Michigan   .2008   Holloway, David (LB), Maryland   .2007   Huff, Orlando (LB), Fresson State   .2005-06   Kauahi, Kani (C), Hawaii   .1989-91, '93   Kirk, Randy (LB), San Diego State (also wore #52)   .1989, '94-95   Kirk, Randy (LB), San Diego State (also wore #52)   .1989, '94-95   McKinnon, Ronald (LB), North Alabama   .1996-04   Noga, Niko (LB), Hawaii (also wore 49)   .1984-88   Noga, Peter (LB), Hawaii   .1987   Okafor, Alex (LB), Texas   .2013-16   Parish, Don (LB), Stanford   .1970-72   Parlavecchio, Chet (LB), Penn State   .1983   Strofolino, Mike (LB), Villanova   .1966-68   Westerman, Jamaal (LB), Rutgers   .2012    58   Ahrens, Dave (LB), Wisconsin   .1981-84   Armbrister, Thurston (LB), Miami   .2018   Babin, Jason (LB), Western Michigan   .2015   Barefield, John (LB), Texas A&I   .1978-80   Black, Tim (LB), Baylor   .1977   Chilton, Gene (C), Texas (also wore #51)   .1986-87   Dansby, Karlos (LB), Auburn (also wore #56)   .2004-09, '13, '17   Folston, James (LB), Northeast Louisiana   .1999-2001   Hicks, Jordan (LB), Clemson   .1987   Mack, Terrence (LB), Clemson   .1987   Miller, Terry (LB), Illinois   .1988-03   Rutledge, Johnny (LB), Florida (also wore #50, 78)   .1985-93   Rutledge, Johnny (LB), Florida (also wore #50, 78)   .1985-93   Rutledge, Johnny (LB), Florida (also wore #50)   .1940, '45   Washington, Daryl (LB), Flexas Christian   .2010-13   Wright III, Scooby (LB), Arizona   .2016-17	Leahy, Ryan (OL), Notre Dame 199 McCoy, Tony (DT), Florida 200 McCoy, Tony (DT), Florida 1948-4 Smith, Lance (G), Louisiana State 1985-9 Suminski, Dave (G), Wisconsin 195 Toner, Cole (G), Harvard 201 Trippi, Charley (B), Georgia (also wore #2) 1947-5 Wallner, Fred (G), Notre Dame (also wore #18, 68) 1951-52, '54-5  62 Bertagnolli, Libero (G), Washington (Mo.) (also wore #66) 1942, '4 Brennan, Mike (G), Notre Dame 199 Brown, Ray (T), Arkansas State 1998-8 Butz, Dave (DE), Purdue 1973-7. Claxton, Ben (C), Mississippi 2009-11 Coleman, Ben (T/G), Wake Forest 1993-9 Cook, Michael (T), Boston College 200 Devlin, Mike (C), Iowa 1996-9 Devlin, Mike (C), San Diego State (also wore #82) 197 Kehr, Rick (G), Carthage 198 Larsen, Ted (G/C), North Carolina State 2014-1 Lynch, Shawn (C), Duke (also wore #65) 200 Markham, Dale (T), North Dakota 198 Meinert, Dale (LB), Oklahoma State 1986-8 Munyer, Daniel (C/G), Colorado 2017-1 Rexer, Freeman (E), Tulane (also wore #2) 1947-5 Wortman, Keith (G), Webraska 1947-8 Wright, Steve (T), Alabama 197 Zandofsky, Mike (G), Washington 1982-9 Bankston, Michael (DL), Sam Houston State 1992-9
Rivers, Jamie (LB), Bowling Green 1968-73 Shaffer, Craig (LB), Indiana State 1982-84 Shaffer, Craig (LB), Indiana State 1982-84 Shipley, A.Q. (OL), Penn State 2015-19 Tubbs, Jerry (LB), Oklahoma. 1957-58 Young, Michael (LB), Illinois 2001-03  54 Albright, Bryson (LB), Miami (OH) 2017 Banks, Tom (C), Auburn. 1971-80 Bartu, Joplo (LB), Texas State 2016 Braxton, David (LB), Mise Forest 1990-93 Coppage, Al (E), Oklahoma. 1940-42 Currivan, Don (E), Boston College (also wore #18) 1940-93 Demens, Kenny (LB), Michigan (also wore #52) 2013-15 Dora, Vontarrius (LB), Louisiana State (also wore #57) 2018-19 Faulk, Trev (LB), Louisiana State (also wore #51) 2003-15 Graham, Aaron (C), Nebraska 1996-99 Groves, Quentin (LB), Auburn. 2012 Hardy, Darry (LB), Finensese 1994-95 Hayes, Gerald (LB), Pittsburgh 2003-10 Turing, Isaiah (LB), San Jose St. 2020 Junior, E.J. (LB), Alabama 1981-88 Marsh, Sr., Cassius (LB), UCLA 2019 McKenzie, Reggie (LB), Tennessee 1994-96 Horer, Don (C), Kansas 1943 Sanyika, Sékou (LB), California 2000-11 Seno, Frank (B), George Washington (also wore #46) 1945-46 Smith, Ferrance (LB), Florida State 2020 Wheeler, Ted (G), West Texas State 1967-68	Hobson, Victor (LB), Michigan   .2008   Holloway, David (LB), Maryland   .2007   Huff, Orlando (LB), Fresson State   .2005-06   Kauahi, Kani (C), Hawaii   .1989-91, '93   Kirk, Randy (LB), San Diego State (also wore #52)   .1989, '94-95   Kirk, Randy (LB), San Diego State (also wore #52)   .1989, '94-95   Kirk, Randy (LB), Hawaii   .1987   .1996-04   Noga, Niko (LB), Hawaii (also wore 49)   .1984-88   Noga, Peter (LB), Hawaii   .1987   .1987-198   Valarish, Don (LB), Texas.   .2013-16   Parish, Don (LB), Stanford.   .1970-72   Parlavecchio, Chet (LB), Penn State   .1983   Strofolino, Mike (LB), Villanova   .1966-68   Westerman, Jamaal (LB), Rutgers   .2012    58   Ahrens, Dave (LB), Wisconsin.   .1981-84   Armbrister, Thurston (LB), Miami   .2018   Babin, Jason (LB), Western Michigan   .2015   Barefield, John (LB), Texas A&I   .1978-80   Black, Tim (LB), Baylor   .1977   .1977   Chilton, Gene (C), Texas (also wore #51)   .1986-87   Dansby, Karlos (LB), Wottheast Louisiana   .1999-2001   Hicks, Jordan (LB), Lewas   .2014   .1988-97   Mack, Terrence (LB), Clemson   .1987   Miller, Terry (LB), Illinois   .1987   .1987-97   Mack, Terrence (LB), Clemson   .1987   .1987-97   Miller, Terry (LB), Illinois   .1980   .	Leahy, Ryan (OL), Notre Dame 199 McCoy, Tony (DT), Florida 200 McCoy, Tony (DT), Florida 200 Suminski, Dave (G), Wisconsin 1948-44 Smith, Lance (G), Louisiana State 1985-9 Suminski, Dave (G), Wisconsin 195 Toner, Cole (G), Harvard 201 Trippi, Charley (B), Georgia (also wore #2) 1947-5 Wallner, Fred (G), Notre Dame (also wore #18, 68) 1951-52, '54-5 62 Bertagnolli, Libero (G), Washington (Mo.) (also wore #66) 1942, '4 Bernanan, MIke (G), Notre Dame 199 Brown, Ray (T), Arkansas State 1986-8 Butz, Dave (DE), Purdue 1973-7 Claxton, Ben (C), Mississippi 2009-1 Coleman, Ben (T/G), Washe Forest 1996-9 Devlin, Mike (G), Isowa 1996-9 Dittrich, John (G), Wisconsin 195 Imbof, Martin (DE), San Diego State (also wore #82) 197 Kehr, Rick (G), Carthage 198 Larsen, Ted (G/C), North Carolina State 2014-1 Lynch, Shawn (C), Duke (also wore #65) 200 Markham, Dale (T), North Dakota 198 Meinert, Dale (LB), Oklahoma State 2014-1 Lynch, Shawn (C), Duke (also wore #76) 200 Markham, Dale (T), North Dakota 198 Meinert, Dale (LB), Oklahoma State 1958-6 Munyer, Daniel (L/G), Colorado 2017-1 Rexer, Freeman (E), Tulane (also wore #17, 63) 1943, '4 Stokes, Lee (C), Centenary 194 Trippi, Charley (B), Georgia (also wore #2) 1947-5 Wortman, Keith (G), Nebraska 1978-8 Wright, Steve (T), Alabama 197 Zandofsky, Mike (G), Washington 198
Rivers, Jamie (LB), Bowling Green 1968-73 Shaffer, Craig (LB), Indiana State 1982-84 Shipley, A.Q. (OL), Penn State 2015-19 Tubbs, Jerry (LB), Oklahoma. 1957-58 Young, Michael (LB), Illinois 2001-03  54 Albright, Bryson (LB), Miami (OH) 2017-80 Barku, Joplo (LB), Evas State 2016-19 Graxton, David (LB), Wake Forest 1990-93 Coppage, Al (E), Oklahoma. 1940-42 Currivan, Don (E), Boston College (also wore #18) 1940-42 Currivan, Don (E), Boston College (also wore #18) 1940-42 Currivan, Don (E), Boston College (also wore #18) 1940-42 Currivan, Don (E), Boston College (also wore #18) 1940-42 Currivan, Don (E), Boston College (also wore #18) 1940-42 Currivan, Don (E), Boston College (also wore #18) 1940-42 Currivan, Don (E), Boston College (also wore #57) 2018-19 Faulk, Trev (LB), Louisiana Tech (also wore #57) 2018-19 Faulk, Trev (LB), Louisiana State (also wore #57) 2018-19 Faulk, Trev (LB), Louisiana State (also wore #57) 2018-19 Faulk, Trev (LB), Louisiana State (also wore #51) 2002 Freeney, Dwight (LB), Syracuse 2015 Graham, Aaron (C), Nebraska 1996-99 Groves, Quentin (LB), Aluburn 2012 Hardy, Darryl (LB), Ennessee 1994-95 Hayes, Gerald (LB), Fittsburgh 2003-10 Irving, Isaiah (LB), San Jose St 2003-10 Irving, Isaiah (LB), San Jose St 2003-10 Irving, Isaiah (LB), San Jose St 2003-10 Irving, Isaiah (LB), San Jose St 2003-10 Irving, Isaiah (LB), San Jose St 2003-10 Frence, Don (C), Nansas 1988-88 Moore, Sio (LB), Connecticut 2016 Seno, Frank (B), George Washington (also wore #46) 1945-64 Smith, Terrance (LB), Florida State 2020 Wheeler, Ted (G), West Texas State 1967-68	Hobson, Victor (LB), Michigan   .2008   Holloway, David (LB), Maryland   .2007   Huff, Orlando (LB), Fresson State   .2005-06   Kauahi, Kani (C), Hawaii   .1989-91, '93   Kirk, Randy (LB), San Diego State (also wore #52)   .1989, '94-95   Kirk, Randy (LB), San Diego State (also wore #52)   .1989, '94-95   McKinnon, Ronald (LB), North Alabama   .1996-04   Noga, Niko (LB), Hawaii (also wore 49)   .1984-88   Noga, Peter (LB), Hawaii   .1987   Okafor, Alex (LB), Texas   .2013-16   Parish, Don (LB), Stanford   .1970-72   Parlavecchio, Chet (LB), Penn State   .1983   Strofolino, Mike (LB), Villanova   .1966-68   Westerman, Jamaal (LB), Rutgers   .2012    58   Ahrens, Dave (LB), Wisconsin   .1981-84   Armbrister, Thurston (LB), Miami   .2018   Babin, Jason (LB), Western Michigan   .2015   Barefield, John (LB), Texas A&I   .1978-80   Black, Tim (LB), Baylor   .1.997   Chilton, Gene (C), Texas (also wore #51)   .1986-87   Dansby, Karlos (LB), Auburn (also wore #56)   .2004-09, '13, '17   Folston, James (LB), Northeast Louisiana   .1999-2001   Hicks, Jordan (LB), Clemson   .1987   Mack, Terrence (LB), Clemson   .1987   Miller, Terry (LB), Illinois   .1988-03   Rutledge, Johnny (LB), Florida (also wore #50, 78)   .1985-93   Rutledge, Johnny (LB), Florida (also wore #50, 78)   .1985-93   Rutledge, Johnny (LB), Florida (also wore #50)   .1940, '45   Washington, Daryl (LB), Flexas Christian   .2010-13   Wright III, Scooby (LB), Arizona   .2016-17	Leahy, Ryan (OL), Notre Dame 199 McCoy, Tony (DT), Florida 200 McCoy, Tony (DT), Florida 1948-4 Smith, Lance (G), Louisiana State 1985-9 Suminski, Dave (G), Wisconsin 195 Toner, Cole (G), Harvard 201 Trippi, Charley (B), Georgia (also wore #2) 1947-5 Wallner, Fred (G), Notre Dame (also wore #18, 68) 1951-52, '54-5  62 Bertagnolli, Libero (G), Washington (Mo.) (also wore #66) 1942, '4 Brennan, Mike (G), Notre Dame 199 Brown, Ray (T), Arkansas State 1998-8 Butz, Dave (DE), Purdue 1973-7. Claxton, Ben (C), Mississippi 2009-11 Coleman, Ben (T/G), Wake Forest 1993-9 Cook, Michael (T), Boston College 200 Devlin, Mike (C), Iowa 1996-9 Devlin, Mike (C), San Diego State (also wore #82) 197 Kehr, Rick (G), Carthage 198 Larsen, Ted (G/C), North Carolina State 2014-1 Lynch, Shawn (C), Duke (also wore #65) 200 Markham, Dale (T), North Dakota 198 Meinert, Dale (LB), Oklahoma State 1986-8 Munyer, Daniel (C/G), Colorado 2017-1 Rexer, Freeman (E), Tulane (also wore #2) 1947-5 Wortman, Keith (G), Webraska 1947-8 Wright, Steve (T), Alabama 197 Zandofsky, Mike (G), Washington 1982-9 Bankston, Michael (DL), Sam Houston State 1992-9
Rivers, Jamie (LB), Bowling Green 1968-73 Shaffer, Craig (LB), Indiana State 1982-84 Shaffer, Craig (LB), Indiana State 1982-84 Shipley, A.Q. (OL), Penn State 2015-19 Tubbs, Jerry (LB), Oklahoma. 1957-58 Young, Michael (LB), Illinois 2001-03  54 Albright, Bryson (LB), Miami (OH) 2017 Banks, Tom (C), Auburn 1971-80 Bartu, Joplo (LB), Texas State 2016 Braxton, David (LB), Wake Forest 1990-93 Coppage, AI (E), Oklahoma. 1940-82 Currivan, Don (E), Boston College (also wore #18) 1940-93 Demens, Kenny (LB), Michigan (also wore #52) 2013-15 Dora, Vontarrius (LB), Louisiana Tech (also wore #57) 2018-19 Faulk, Trev (LB), Louisiana State (also wore #57) 2018-19 Faulk, Trev (LB), Louisiana State (also wore #57) 2018-19 Faulk, Trev (LB), Houisiana State (also wore #57) 2018-19 Faulk, Trev (LB), Finensese 1994-95 Hayes, Gerald (LB), Pittsburgh 2003-10 Irving, Isaiah (LB), San Jose St 2000-10 Irving, Isaiah (LB), San Jose St 2000-10 Irving, Louisiana State (also wore #58) Marsh, Sr., Cassius (LB), UCLA 2019 McKenzie, Reggie (LB), Tennessee 1994-95 Hayes, Gerald (LB), Connecticut 2016 Pierce, Don (C), Kansas 1943-48 Samyika, Sékou (LB), California 2000-11 Seno, Frank (B), George Washington (also wore #46) 1945-46 Smith, Terrance (LB), Florida State 2020 Wheeler, Ted (G), West Texas State 1950-51	Hobson, Victor (LB), Michigan   2008	Leahy, Ryan (OL), Notre Dame 199 McCoy, Tony (DT), Florida 200 McCoy, Tony (DT), Florida 200 McCoy, Tony (DT), Florida 1948-44 Smith, Lance (G), Louisiana State 1985-9 Suminski, Dave (G), Wisconsin 195 Toner, Cole (G), Harvard 201 Trippi, Charley (B), Georgia (also wore #2) 1947-5 Wallner, Fred (G), Notre Dame (also wore #18, 68) 1951-52, '54-5  62 Bertagnolli, Libero (G), Washington (Mo.) (also wore #66) 1942, '4 Brennan, Mike (G), Notre Dame 199 Brown, Ray (T), Arkansas State 1986-8 Butz, Dave (DE), Purdue 199 Brown, Ray (T), Arkansas State 1986-8 Butz, Dave (DE), Purdue 1973-7 Coleman, Ben (T), Misconsipi 2009-1 Coleman, Ben (T), Misconsin 1995-9 Dittrich, John (G), Wisconsin 195 Imhof, Martin (DE), San Diego State (also wore #82) 197 Kehr, Rick (G), Carthage 198 Larsen, Ted (G/C), North Carolina State 2014-1 Lynch, Shawn (C), Duke (also wore #65) 200 Markham, Dale (T), North Dakota 198 Meinert, Daile (LB), Oklahoma State 2014-1 Lynch, Shawn (C), Duke (also wore #17, 63) 1943, '4 Stokes, Lee (C), Centenary 194 Trippi, Charley (B), Georgia (also wore #2) 197-7 Vortman, Keith (G), Nebraska 197-8 Wright, Steve (T), Alabama 197 Zandofsky, Mike (G), Washington 198 Bankston, Michael (DL), Sam Houston State 1992-9 Conoly, Bill (G), Texas 194 Conoly, Bill (G), Texas 194 Conoly, Bill (G), Texas 194
Rivers, Jamie (LB), Bowling Green 1968-73 Shaffer, Craig (LB), Indiana State 1982-84 Shaffer, Craig (LB), Indiana State 1982-84 Shipley, A.Q. (0L), Penn State 2015-19 Tubbs, Jerry (LB), Oklahoma. 1957-58 Young, Michael (LB), Illinois 2001-03  54 Albright, Bryson (LB), Miami (OH) 2017 Banks, Tom (C), Auburn. 1971-80 Bartu, Joplo (LB), Fexas State 2016 Braxton, David (LB), Mise Forest 1990-93 Coppage, Al (E), Oklahoma. 1940-42 Currivan, Don (E), Boston College (also wore #18) 1940-93 Demens, Kenny (LB), Michigan (also wore #52) 2013-15 Dora, Vontarrius (LB), Louisiana State (also wore #57) 2018-19 Faulk, Trev (LB), Louisiana State (also wore #57) 2018-19 Faulk, Trev (LB), Louisiana State (also wore #51) 2006 Groves, Quentin (LB), Auburn. 2012 Hardy, Darry (LB), Finensese 1994-95 Hayes, Gerald (LB), Pittsburgh 2003-10 Irving, Isaiah (LB), San Jose St. 2020 Junior, E.J. (LB), Alabama 1981-88 Marsh, Sr., Cassius (LB), UCLA 2019 McKenzie, Reggie (LB), Tennessee 1994-95 Moore, Sio (LB), Connecticut 2016 Pierce, Don (C), Kansas 1943 Sanyika, Sékou (LB), California 2000-01 Seno, Frank (B), George Washington (also wore #46) 1945-46 Smith, Terrance (LB), Florida State 2020 Wheeler, Ted (G), West Texas State 1967-68  55 Abraham, John (LB), South Carolina 2013-14 Bagdon, Ed (G), Michigan State 1950-51 Bell, Anthony (LB), Michigan State 1950-51 Bell, Anthony (LB), Michigan State 1956-69	Hobson, Victor (LB), Michigan   2008   Holloway, David (LB), Maryland   2007   Huff, Orlando (LB), Fresno State   2005-06   Kauahi, Kani (C), Hawaii   1989-91, '93   Kirk, Randy (LB), San Diego State (also wore #52)   1989, '94-95   McKinnon, Ronald (LB), North Alabama   1996-04   Noga, Niko (LB), Hawaii (also wore 49)   1984-88   Noga, Peter (LB), Hawaii (also wore 49)   1984-88   Noga, Peter (LB), Hawaii   1987-72   Parlavecchio, Chet (LB), Penn State   1983   Strofolino, Mike (LB), Villanova   1966-68   Westerman, Jamaal (LB), Rutgers   2013-16   Strofolino, Mike (LB), Willanova   1966-68   Westerman, Jamaal (LB), Rutgers   2012   S8   Ahrens, Dave (LB), Wisconsin   1981-84   Armbrister, Thurston (LB), Miami   2018   Babin, Jason (LB), Westerm Michigan   2015   Barefield, John (LB), Texas A&I   1978-80   Black, Tim (LB), Baylor   1977-70   Chilton, Gene (C), Texas (also wore #51)   1986-87   Dansby, Karlos (LB), Auburn (also wore #56)   2004-09   '13, '17   Folston, James (LB), Northeast Louisiana   1999-2001   Hills, Firc (LB), Louisiana State   1989-97   Mack, Terence (LB), Clemson   1987   Miller, Terry (LB), Illinois   1997-74   Nunn, Freddie Joe (DE), Mississippi (also wore #50, 78)   1985-93   Rutledge, Johnny (LB), Richida (also wore #51)   1996-93   Rutledge, Johnny (LB), Richida (also wore #51)   1999-02   Seabron, Thomas (LB), Michigan   1917-74   Nunn, Freddie Joe (DE), Mississippi (also wore #99)   1940, '45   Washington, Daryl (LB), Rexas Christian   2010-13   Wright III, Scooby (LB), Northean   2016-17   S9 Barnes, Pete (LB), Southern   1973-75   Bavaro, David (LB), Syracuse   1990	Leahy, Ryan (OL), Notre Dame 199 McCoy, Tony (DT), Florida 200 McCoy, Tony (DT), Florida 200 Suminski, Dave (G), Wisconsin 1948-44 Smith, Lance (G), Louisiana State 1985-9 Suminski, Dave (G), Wisconsin 195 Toner, Cole (G), Harvard 201 Trippi, Charley (B), Georgia (also wore #2) 1947-5 Wallner, Fred (G), Notre Dame (also wore #18, 68) 1951-52, '54-5  62 Bertagnolli, Libero (G), Washington (Mo.) (also wore #66) 1942, '4 Bernanan, Mike (G), Notre Dame 199 Brown, Ray (T), Arkansas State 1986-8 Butz, Dave (DE), Purdue 1973-7. Claxton, Ben (C), Mississippi 2009-11 Coleman, Ben (T/G), Wake Forest 1993-9 Cook, Michael (T), Boston College 200 Devlin, Mike (G), Iowa 1996-9 Dittrich, John (G), Wisconsin 195 Imhof, Martin (DE), San Diego State (also wore #82) 197 Kehr, Rick (G), Carthage 198 Larsen, Ted (G/C), North Carolina State 2014-1 Lynch, Shawn (C), Duke (also wore #55) 200 Markham, Dale (T), North Dakota 198 Meinert, Dale (LB), Oklahoma State 1944-7-5 Wortman, Keith (G), Nebraska 1947-5 Wortman, Keith (G), Nebraska 197 Zandofsky, Mike (G), Washington 198 Bankston, Michael (DL), Sam Houston State 1992-9 Conoly, Bill (G), Texas 194 Criswell, Kirby (DE), Kansas 1948 Criswell, Kirby (DE), Kansas 1988-8
Rivers, Jamie (LB), Bowling Green 1968-73 Shaffer, Craig (LB), Indiana State 1982-84 Shaffer, Craig (LB), Indiana State 1982-84 Shipley, A.Q. (OL), Penn State 2015-19 Tubbs, Jerry (LB), Oklahoma. 1957-58 Young, Michael (LB), Illinois 2001-03  54 Albright, Bryson (LB), Miami (OH) 2017 Banks, Tom (C), Auburn 1971-80 Bartu, Joplo (LB), Texas State 2016 Braxton, David (LB), Wake Forest 1990-93 Coppage, AI (E), Oklahoma. 1940-82 Currivan, Don (E), Boston College (also wore #18) 1940-93 Demens, Kenny (LB), Michigan (also wore #52) 2013-15 Dora, Vontarrius (LB), Louisiana Tech (also wore #57) 2018-19 Faulk, Trev (LB), Louisiana State (also wore #57) 2018-19 Faulk, Trev (LB), Louisiana State (also wore #57) 2018-19 Freeney, Dwight (LB), Syracuse 2015 Graham, Aaron (C), Nebraska 1996-99 Groves, Quentin (LB), Finensese 1994-95 Hayes, Gerald (LB), Pittsburgh 2003-10 Irving, Isaiah (LB), San Jose St. 2000 Junior, E.J. (LB), Alabama 1981-88 Marsh, Sr., Cassius (LB), UCLA 2019 McKenzie, Reggie (LB), Tennessee 1994-96 Moore, Sio (LB), Connecticut 2016 Pierce, Don (C), Kansas 1943 Samyika, Sékou (LB), California 2000-11 Seno, Frank (B), George Washington (also wore #46) 1945-66 Smith, Terrance (LB), Florida State 2020 Wheeler, Ted (G), West Texas State 1950-51 Bell, Anthony (LB), Michigan State 1986-90 Blackstock, Darryl (LB), Wirigina (also wore #51) 2005-07 Bradley, Dave (G), Penn State 1972	Hobson, Victor (LB), Michigan	Leahy, Ryan (OL), Notre Dame 199 McCoy, Tony (DT), Florida 200 McCoy, Tony (DT), Florida 200 McCoy, Tony (DT), Florida 1948-48 Smith, Lance (G), Louisiana State 1985-9 Suminski, Dave (G), Wisconsin 195 Toner, Cole (G), Harvard 201 Trippi, Charley (B), Georgia (also wore #2) 1947-5 Wallner, Fred (G), Notre Dame (also wore #18, 68) 1951-52, '54-5  62 Bertagnolli, Libero (G), Washington (Mo.) (also wore #66) 1942, '4 Brennan, Mike (G), Notre Dame 199 Brown, Ray (T), Arkansas State 1986-8 Butz, Dave (DE), Purdue 199 Brown, Ray (T), Arkansas State 1986-8 Butz, Dave (DE), Purdue 1973-7 Coleman, Ben (T), Misconsipi 2009-1 Coleman, Ben (T), Misconsin 1995-9 Cook, Michael (T), Boston College 2000 Dittrich, John (G), Wisconsin 195 Imhof, Martin (DE), San Diego State (also wore #82) 197 Kehr, Rick (G), Carthage 198 Larsen, Ted (G/C), North Carolina State 2014-1 Lynch, Shawn (C), Duke (also wore #65) 200 Markham, Dale (T), North Dakota 198 Meinert, Daile (LB), Oklahoma State 1948 Meinert, Daile (LB), Oklahoma State 1948 Yinght, Steve (T), Alabama 197 Fortman, Keith (G), Nebraska 194-7 Fortman, Keith (G), Nebraska 197-8 Wright, Steve (T), Alabama 197 Zandofsky, Mike (G), Washington 198 Bankston, Michael (DL), Sam Houston State 194-7 Criswell, Kirby (DE), Kansas 194 Criswell, Kirby (DE), Kansas 198 Cunningham, Eric (G), Penn State 198 Cunningham, Eric (G), Penn State 198 Cunningham, Eric (G), Penn State 198
Rivers, Jamie (LB), Bowling Green 1968-73 Shaffer, Craig (LB), Indiana State 1982-84 Shaffer, Craig (LB), Indiana State 1982-84 Shipley, A.Q. (0L), Penn State 2015-19 Tubbs, Jerry (LB), Oklahoma. 1957-58 Young, Michael (LB), Illinois 2001-03  54 Albright, Bryson (LB), Miami (OH) 2017 Banks, Tom (C), Auburn. 1971-80 Bartu, Joplo (LB), Texas State 2016 Braxton, David (LB), Wake Forest 1990-93 Coppage, Al (E), Oklahoma. 1940-42 Currivan, Don (E), Boston College (also wore #18) 1940-93 Coppage, Al (E), Oklahoma. 1940-42 Currivan, Don (E), Boston College (also wore #52) 2013-15 Dora, Vontarrius (LB), Louisiana Tech (also wore #57) 2018-19 Faulk, Trev (LB), Louisiana State (also wore #57) 2018-19 Faulk, Trev (LB), Louisiana State (also wore #57) 2018-19 Faulk, Trev (LB), Louisiana State (also wore #57) 2018-19 Faulk, Trev (LB), Louisiana State (also wore #57) 2018-19 Faulk, Trev (LB), Louisiana State (also wore #51) 2005 Graham, Aaron (C), Nebraska 1996-99 Groves, Quentin (LB), Auburn. 2012 Jurdy, Daryl (LB), Fintenssee 1994-95 Hayes, Gerald (LB), Pittsburgh 2003-10 Trving, Isaiah (LB), San Jose St. 2020 Junior, E.J. (LB), Alahama 1981-88 Marsh, Sr., Cassius (LB), UCLA 2019 McKenzie, Reggie (LB), Tennessee 1994-95 Moore, Sio (LB), Connecticut 2016 Pierce, Don (C), Kansas 1943 Sanyika, Sékou (LB), California 2000-01 Seno, Frank (B), George Washington (also wore #46) 1945-68  55 Abraham, John (LB), South Carolina 2013-14 Bagdon, Ed (G), Michigan State 1996-98 Blackstock, Darryl (LB), Virginia (also wore #51) 2005-07 Bradley, Dave (G), Penn State 1972 Bradley, Stewart (LB), Nebraska (also wore #52) 2011-12	Hobson, Victor (LB), Michigan   .2008   Holloway, David (LB), Maryland   .2007   Huff, Orlando (LB), Fresno State   .2005-06   Kauahi, Kani (C), Hawaii   .1989-91, '93   Kirk, Randy (LB), San Diego State (also wore #52)   .1989, '94-95   McKinnon, Ronald (LB), North Alabama   .1996-04   Noga, Niko (LB), Hawaii (also wore 49)   .1984-88   Noga, Peter (LB), Hawaii (also wore 49)   .1984-88   Noga, Peter (LB), Hawaii   .1987   Nafror, Alex (LB), Exas.   .2013-16   Parish, Don (LB), Stanford   .1970-72   Parlavecchio, Chet (LB), Penn State   .1983   Strofolino, Mike (LB), Villanova   .1966-68   Westerman, Jamaal (LB), Rutgers   .2012    58   Ahrens, Dave (LB), Wisconsin   .1981-84   Armbrister, Thurston (LB), Miami   .2018   Babin, Jason (LB), Westerm Michigan   .2015   Barefield, John (LB), Texas A&I   .1978-80   Black, Tim (LB), Baylor   .1977   Chilton, Gene (C), Texas (also wore #51)   .1986-87   Dansby, Karlos (LB), Aubum (also wore #56)   .2004-09, '13, '17   Folston, James (LB), Northeast Louisiana   .1999-2001   Hills, Firc (LB), Louisiana State   .1989-97   Mack, Terrence (LB), Clemson   .1987   Miller, Terry (LB), Hlinois   .1997-44   Nunn, Freddie Joe (DE), Mississippi (also wore #50, 78)   .1985-93   Rutledge, Johnny (LB), Richigan   .1990   .1904   Seabron, Thomas (LB), Nichigan   .1917-74   Nunn, Freddie Joe (DE), Mississippi (also wore #50, 78)   .1985-93   Rutledge, Johnny (LB), Richigan   .1990   .1904   Seabron, Thomas (LB), Nichigan   .1990   .1904   Seabron, Thomas (LB), Nichigan   .1917-74   Nunn, Freddie Joe (DE), Mississippi (also wore #50, 78)   .1985-93   Rutledge, Johnny (LB), Richigan   .1917-74   Nunn, Freddie Joe (DE), Mississippi (also wore #50, 78)   .1985-93   Rutledge, Johnny (LB), Richigan   .1930   .1930   Jonelli, Mario 'Motts' (B), Northeast Louisiana   .1990   Jonelli, Mario 'Motts' (B), Northeast Louisiana   .1990   Jonelli, Mario 'Motts' (B), Northeast Louisiana   .1990   Jonelli, Mario 'Motts' (B), Northeast   .1980   Jonelli, Mario 'Motts' (B), Northeast   .1980   Jonelli	Leahy, Ryan (OL), Notre Dame 199 McCoy, Tony (DT), Florida 200 McCoy, Tony (DT), Florida 200 Suminski, Dave (G), Wisconsin 1948-44 Smith, Lance (G), Louisiana State 1985-9 Suminski, Dave (G), Wisconsin 195 Toner, Cole (G), Harvard 201 Trippi, Charley (B), Georgia (also wore #2) 1947-5 Wallner, Fred (G), Notre Dame (also wore #18, 68) 1951-52, 54-5  62 Bertagnolli, Libero (G), Washington (Mo.) (also wore #66) 1942, '4 Bernanan, Mike (G), Notre Dame 199 Brown, Ray (T), Arkansas State 1986-8 Butz, Dave (DE), Purdue 1973-7. Claxton, Ben (C), Mississippi 2009-11 Coleman, Ben (T/G), Wake Forest 1993-9 Cook, Michael (T), Boston College 200 Devlin, Mike (G), Towa 1996-9 Dittrich, John (G), Wisconsin 195 Imhof, Martin (DE), San Diego State (also wore #82) 197 Kehr, Rick (G), Carthage 198 Larsen, Ted (G/C), North Carolina State 2014-1 Lynch, Shawn (C), Duke (also wore #55) 200 Markham, Dale (T), North Dakota 198 Meinert, Dale (LB), Oklahoma State 1958-6 Munyer, Daniel (C/G), Colorado 2017-1 Rexer, Freeman (E), Tulane (also wore #17, 63) 1943, '4 Stokes, Lee (C), Centenary 194 Trippi, Charley (B), Georgia (also wore #2) 1947-5 Wortman, Keith (G), Nebraska 1947-5 Wortman, Keith (G), Nebraska 1978-8 Wright, Steve (T), Alabama 197 Zandofsky, Mike (G), Washington 198 Benkston, Michael (DL), Sam Houston State 1992-9 Conoly, Bill (G), Texas 194 Criswell, Kirky (DE), Kansas 198 Echols, Fate (T), Northwestern 198 Echols, Fate (T), Northwestern 1998-6 Eleming, Antonio (G), Georgia 199
Rivers, Jamie (LB), Bowling Green 1968-73 Shaffer, Craig (LB), Indiana State 1982-84 Shipley, A.Q. (OL), Penn State 2015-19 Tubbs, Jerry (LB), Oklahoma. 1957-58 Young, Michael (LB), Illinois 2001-03  54  Albright, Bryson (LB), Miami (OH) 2017-80 Barku, Joplo (LB), Evas State 2016-19 Graxton, David (LB), Wise Forest 1990-93 Coppage, Al (E), Oklahoma. 1990-93 Coppage, Al (E), Oklahoma. 1990-93 Coppage, Al (E), Oklahoma. 1990-93 Coppage, Al (E), Oklahoma. 1990-93 Coppage, Al (E), Oklahoma. 1990-93 Coppage, Al (E), Oklahoma. 1990-93 Coppage, Al (E), Oklahoma. 1990-93 Coppage, Al (E), Oklahoma. 1990-93 Coppage, Al (E), Oklahoma. 1990-93 Coppage, Al (E), Oklahoma. 1990-93 Coppage, Al (E), Oklahoma. 2013-15 Dora, Vontarrius (LB), Louisiana Tech (also wore #57) 2018-19 Faulk, Trev (LB), Louisiana State (also wore #51) 2002 Greham, Aaron (C), Nebraska 1996-99 Groves, Quentin (LB), Syracuse. 2015 Graham, Aaron (C), Nebraska 1996-99 Groves, Quentin (LB), Fennessee. 1994-95 Hayes, Gerald (LB), Pittsburgh 2003-10 Ivving, Isaiah (LB), San Jose St. 2020 Junior, E.J. (LB), Alabama 1981-88 Marsh, Sr., Cassius (LB), San Jose St. 2020 Junior, E.J. (LB), Alabama 1981-88 Marsh, Sr., Cassius (LB), UCLA 2019 McKenzie, Reggie (LB), Tennessee. 1998-99 Moore, Sio (LB), Connecticut 2016 Fierce, Don (C), Nansas 1983 More, Sio (LB), California 2000-01 Seno, Frank (B), George Washington (also wore #46) 1945-68  55  Abraham, John (LB), South Carolina 2013-14 Bagdon, Ed (G), Michigan State 1950-51 Ball, Anthony (LB), Wichigan State 1950-51 Ball, Anthony (LB), Wichigan State 1950-51 Ballek, Dave (G), Penn State 1972 Bradley, Stewart (LB), Nebraska (also wore #51) 2005-07 Bradley, Dave (G), Penn State 1972 Bradley, Stewart (LB), Nebraska (also wore #52) 2011-12 Colhouer, Jake (G), Oklahoma A&M 1946-48	Hobson, Victor (LB), Michigan   .2008   Holloway, David (LB), Maryland   .2007   Huff, Orlando (LB), Fresson State   .2005-06   Kauahi, Kani (C), Hawaii   .1989-91, '93   Kirk, Randy (LB), San Diego State (also wore #52)   .1989, '94-95   Kirk, Randy (LB), San Diego State (also wore #52)   .1989, '94-95   Kokinnon, Ronald (LB), North Alabama   .1996-04   Noga, Niko (LB), Hawaii (also wore 49)   .1984-88   Noga, Peter (LB), Hawaii   .1987   Okafor, Alex (LB), Texas.   .2013-16   Parish, Don (LB), Stanford.   .1970-72   Parlavecchio, Chet (LB), Penn State   .1983   Strofolino, Mike (LB), Villanova   .1966-68   Westerman, Jamaal (LB), Rutgers   .2012    58   Ahrens, Dave (LB), Wisconsin.   .1981-84   Armbrister, Thurston (LB), Miami   .2018   Babin, Jason (LB), Western Michigan   .2015   Barefield, John (LB), Texas A&I   .1978-80   Black, Tim (LB), Baylor   .1977   Chilton, Gene (C), Texas (also wore #51)   .1986-87   Dansby, Karlos (LB), Wottheast Louisiana   .1999-2001   Hicks, Jordan (LB), Texas   .1978-77   Miller, Terry (LB), Illinois   .1987-97   Mack, Terrence (LB), Clemson   .1987   Miller, Terry (LB), Illinois   .1980-97   Mack, Terrence (LB), Clemson   .1987   Miller, Terry (LB), Hilmois   .1980   .1980-97   Mack, Terrence (LB), Clemson   .1987   Miller, Terry (LB), Illinois   .1980   .1980-97   Mack, Terrence (LB), Northeast Louisiana   .1999-02   Seabron, Thomas (LB), Northeast Christian   .1980   .1940, '45   Washington, Daryl (LB), Froxa Christian   .2010-13   Wright III, Scooby (LB), Arizona   .2010-13   Wright III, Scooby (LB), Minnesota   .2020   Clark, Ernie (LB), Southern   .1990   Benard, Marcus (LB), Jackson State   .2013-14   Campbell, DeVondre (LB), Minnesota   .2020   Clark, Ernie (LB), Michigan State   .1990   Benard, Marcus (LB), Jackson State   .2013-14   Campbell, DeVondre (LB), Minnesota   .2020   Clark, Ernie (LB), Michigan State   .1990   Benard, Marcus (LB), Jackson State   .2013-14   Campbell, DeVondre (LB), Winnesota   .2020   Clark, Ernie (LB), Michigan State   .1990   Benard,	Leahy, Ryan (OL), Notre Dame 199 McCoy, Tony (DT), Florida 200 McCoy, Tony (DT), Florida 1948-4 Smith, Lance (G), Louisiana State 1985-9 Suminski, Dave (G), Wisconsin 195 Toner, Cole (G), Harvard 201 Trippi, Charley (B), Georgia (also wore #2) 1947-5 Wallner, Fred (G), Notre Dame (also wore #18, 68) 1951-52, '54-5  62 Bertagnolli, Libero (G), Washington (Mo.) (also wore #66) 1942, '4 Bernanan, MIke (G), Notre Dame 1986-8 Butz, Dave (DE), Purdue 1986-8 Butz, Dave (DE), Purdue 1973-7 Claxton, Ben (C), Mississippi 2009-1 Coleman, Ben (T/G), Wake Forest 1998-9 Cook, Michael (T), Boston College 200 Devlin, Mike (G), Iowa 1996-9 Devlin, Mike (G), San Diego State (also wore #82) 197 Kehr, Rick (G), Carthage 198 Larsen, Ted (G/C), North Carolina State 2014-1 Lynch, Shawn (C), Duke (also wore #65) 200 Markham, Dale (T), North Dakota 198 Meinert, Dale (LB), Oklahoma State 2014-1 Lynch, Shawn (C), Duke (also wore #7, 63) 1943, '4 Stokes, Lee (C), Centenany 194 Trippi, Charley (B), Georgia (also wore #2) 1947-5 Wortman, Keith (G), Webraska 197 Keryer, Freeman (E), Tulane (also wore #2) 1947-6 Wortman, Keith (G), Washington 198 Bankston, Michael (DL), Sam Houston State 1992-9 Conoly, Bill (G), Texas 194 Criswell, Kirby (DE), Kansas 1994 Criswell, Kirby (DE), Kansas 1996-6 Heming, Antonio (G), Georgia 199 Garcia, Frank (G/C), Washington 200
Rivers, Jamie (LB), Bowling Green 1968-73 Shaffer, Craig (LB), Indiana State 1982-84 Shaffer, Craig (LB), Indiana State 1982-84 Shipley, A.Q. (0L), Penn State 2015-19 Tubbs, Jerry (LB), Oklahoma. 1957-58 Young, Michael (LB), Illinois 2001-03  54 Albright, Bryson (LB), Miami (OH) 2017 Banks, Tom (C), Auburn. 1971-80 Bartu, Joplo (LB), Texas State 2016 Braxton, David (LB), Wake Forest 1990-93 Coppage, Al (E), Oklahoma. 1940-42 Currivan, Don (E), Boston College (also wore #18) 1940-93 Coppage, Al (E), Oklahoma. 1940-42 Currivan, Don (E), Boston College (also wore #52) 2013-15 Dora, Vontarrius (LB), Louisiana Tech (also wore #57) 2018-19 Faulk, Trev (LB), Louisiana State (also wore #57) 2018-19 Faulk, Trev (LB), Louisiana State (also wore #57) 2018-19 Faulk, Trev (LB), Louisiana State (also wore #57) 2018-19 Faulk, Trev (LB), Louisiana State (also wore #57) 2018-19 Faulk, Trev (LB), Louisiana State (also wore #51) 2005 Graham, Aaron (C), Nebraska 1996-99 Groves, Quentin (LB), Auburn. 2012 Jurdy, Daryl (LB), Fintenssee 1994-95 Hayes, Gerald (LB), Pittsburgh 2003-10 Trving, Isaiah (LB), San Jose St. 2020 Junior, E.J. (LB), Alahama 1981-88 Marsh, Sr., Cassius (LB), UCLA 2019 McKenzie, Reggie (LB), Tennessee 1994-95 Moore, Sio (LB), Connecticut 2016 Pierce, Don (C), Kansas 1943 Sanyika, Sékou (LB), California 2000-01 Seno, Frank (B), George Washington (also wore #46) 1945-68  55 Abraham, John (LB), South Carolina 2013-14 Bagdon, Ed (G), Michigan State 1996-98 Blackstock, Darryl (LB), Virginia (also wore #51) 2005-07 Bradley, Dave (G), Penn State 1972 Bradley, Stewart (LB), Nebraska (also wore #52) 2011-12	Hobson, Victor (LB), Michigan   .2008   Holloway, David (LB), Maryland   .2007   Huff, Orlando (LB), Fresno State   .2005-06   Kauahi, Kani (C), Hawaii   .1989-91, '93   Kirk, Randy (LB), San Diego State (also wore #52)   .1989, '94-95   McKinnon, Ronald (LB), North Alabama   .1996-04   Noga, Niko (LB), Hawaii (also wore 49)   .1984-88   Noga, Peter (LB), Hawaii (also wore 49)   .1984-88   Noga, Peter (LB), Hawaii   .1987   Nafror, Alex (LB), Exas.   .2013-16   Parish, Don (LB), Stanford   .1970-72   Parlavecchio, Chet (LB), Penn State   .1983   Strofolino, Mike (LB), Villanova   .1966-68   Westerman, Jamaal (LB), Rutgers   .2012    58   Ahrens, Dave (LB), Wisconsin   .1981-84   Armbrister, Thurston (LB), Miami   .2018   Babin, Jason (LB), Westerm Michigan   .2015   Barefield, John (LB), Texas A&I   .1978-80   Black, Tim (LB), Baylor   .1977   Chilton, Gene (C), Texas (also wore #51)   .1986-87   Dansby, Karlos (LB), Aubum (also wore #56)   .2004-09, '13, '17   Folston, James (LB), Northeast Louisiana   .1999-2001   Hills, Firc (LB), Louisiana State   .1989-97   Mack, Terrence (LB), Clemson   .1987   Miller, Terry (LB), Hlinois   .1997-44   Nunn, Freddie Joe (DE), Mississippi (also wore #50, 78)   .1985-93   Rutledge, Johnny (LB), Richigan   .1990   .1904   Seabron, Thomas (LB), Nichigan   .1917-74   Nunn, Freddie Joe (DE), Mississippi (also wore #50, 78)   .1985-93   Rutledge, Johnny (LB), Richigan   .1990   .1904   Seabron, Thomas (LB), Nichigan   .1990   .1904   Seabron, Thomas (LB), Nichigan   .1917-74   Nunn, Freddie Joe (DE), Mississippi (also wore #50, 78)   .1985-93   Rutledge, Johnny (LB), Richigan   .1917-74   Nunn, Freddie Joe (DE), Mississippi (also wore #50, 78)   .1985-93   Rutledge, Johnny (LB), Richigan   .1930   .1930   Jonelli, Mario 'Motts' (B), Northeast Louisiana   .1990   Jonelli, Mario 'Motts' (B), Northeast Louisiana   .1990   Jonelli, Mario 'Motts' (B), Northeast Louisiana   .1990   Jonelli, Mario 'Motts' (B), Northeast   .1980   Jonelli, Mario 'Motts' (B), Northeast   .1980   Jonelli	Leahy, Ryan (OL), Notre Dame 199 McCoy, Tony (DT), Florida 200 McCoy, Tony (DT), Florida 200 Suminski, Dave (G), Wisconsin 1948-44 Smith, Lance (G), Louisiana State 1985-9 Suminski, Dave (G), Wisconsin 195 Toner, Cole (G), Harvard 201 Trippi, Charley (B), Georgia (also wore #2) 1947-5 Wallner, Fred (G), Notre Dame (also wore #18, 68) 1951-52, 54-5  62 Bertagnolli, Libero (G), Washington (Mo.) (also wore #66) 1942, '4 Bernanan, Mike (G), Notre Dame 199 Brown, Ray (T), Arkansas State 1986-8 Butz, Dave (DE), Purdue 1973-7. Claxton, Ben (C), Mississippi 2009-11 Coleman, Ben (T/G), Wake Forest 1993-9 Cook, Michael (T), Boston College 200 Devlin, Mike (G), Towa 1996-9 Dittrich, John (G), Wisconsin 195 Imhof, Martin (DE), San Diego State (also wore #82) 197 Kehr, Rick (G), Carthage 198 Larsen, Ted (G/C), North Carolina State 2014-1 Lynch, Shawn (C), Duke (also wore #55) 200 Markham, Dale (T), North Dakota 198 Meinert, Dale (LB), Oklahoma State 1958-6 Munyer, Daniel (C/G), Colorado 2017-1 Rexer, Freeman (E), Tulane (also wore #17, 63) 1943, '4 Stokes, Lee (C), Centenary 194 Trippi, Charley (B), Georgia (also wore #2) 1947-5 Wortman, Keith (G), Nebraska 1947-5 Wortman, Keith (G), Nebraska 1978-8 Wright, Steve (T), Alabama 197 Zandofsky, Mike (G), Washington 198 Benkston, Michael (DL), Sam Houston State 1992-9 Conoly, Bill (G), Texas 194 Criswell, Kirky (DE), Kansas 198 Echols, Fate (T), Northwestern 198 Echols, Fate (T), Northwestern 1998-6 Eleming, Antonio (G), Georgia 199

Memmelaar, Dale (G), Wyoming (also wore #71) 1960-61	67	71
Odhiambo, Rees (OL), Boise State	Acker, Bill (DT), Texas	Boone, Alex (G), Ohio State (also wore #75)
Price, Givens (T), Nebraska	Allton, Joe (T), Oklahoma 1942, '44	Bostic, Joe (T), Clemson
'43, '45-47	Badger, Brad (G), Stanford2007	Bowers, Andy (DE), Utah 2001-02
Rexer, Freeman (E), Tulane (also wore #17, 62) 1943, '45	Brown, Milford (G), Florida State2006	Bryant, Red (DT), Texas A&M
Robbins, Tootie (T), East Carolina	Clatt, Corwin (B), Notre Dame 1948-49	Colledge, Daryn (G), Boise State2011-13
Sendlein, Lyle (C), Texas 2007-15	Dishman, Chris (G), Nebraska	Cross, Bob (T), Stephen F. Austin 1958-59
Shirk, John (E), Oklahoma	Esser, Clarence (E), Wisconsin	Dahms, Tom (T), San Diego State
Turner, Herschel (G/T), Kentucky 1964-65	Johnson, Herman (G/T), Louisiana State	Holmes, Lester (G), Jackson State
Williams, Clyde (T), Southern 1967-71	Konovsky, Bob (G), Wisconsin	Joyce, Don (T), Tulane (also wore #11)
Zimny, Bob (T), Indiana (also wore #63)	McQuistan, Pat (G/T), Weber State	Memmelaar, Dale (G), Wyoming (also wore #63) 1960-61
Zook, John (DE), Kansas	Pasquale, Ron (G), Akron	Murray, Justin (OL), Cincinnati2019-
64	Pugh, Justin (OL), Syracuse	Reynolds, Bob (T), Bowling Green1963-71, '73
Barnes, Khalif (T), Washington2017	Sharpe, Luis (T), UCLA	Richardson, John (DT), UCLA 1972-73
Clark, Randy (C), Northern Illinois 1980-86	Smith, Antonio (DE), Oklahoma State (also wore #94) 2004-08	Smith, Andre (T), Alabama
Cole, Mason (C), Michigan (also wore #52)2018	Stallings, Larry (LB), Georgia Tech 1963-76	Steen, Anthony (G/C), Alabama
Cunningham, Rick (T), Texas A&M	Svoboda, Bill (LB), Tulane (also wore #68) 1950-53	Stepanovich, Alex (C), Ohio State
Davidds-Garrido, Norberto (T), Southern California 2000	Young, D.J. (T), Michigan State	Tharpe, Larry (T), Tennessee State
Dexter, James (T), South Carolina	68	Tucker, Mark (C), Southern California
Dukes, Jamie (C), Florida State	Andros, Plato (G), Oklahoma	Upshaw, Marvin (DT), Trinity (Tex.)1976
Ebli, Ray (E), Notre Dame	Beachum, Kelvin (OL), Southern Methodist 2020-	Watford, Earl (T/G), James Madison (also wore #78) 2013-17
Foster, Ralph (T), Oklahoma A&M (also wore #9, 60, 77)	Chickillo, Nick (G), Miami (Fla.)	Whiting, Teag (G), Brigham Young2002
1945-46	Dickson, Paul (DT), Baylor	72
Grace, Steve (C), Arizona	Ellington, Dante (T), Alabama2005	Brown, Miles (DL), Wofford
Gray, Ken (G), Howard Payne	Lange, Bill (G), Dayton	Burke, Anthony (DT), Minnesota
Haayer, Adam (G/T), Minnesota	Maddock, Bob (G), Notre Dame (also wore #49) 1942, '46	Daniels, Jerome (G), Northeastern
Hartshorn, Larry (G), Kansas State	McQuarters, Ed (DT), Oklahoma State	Dierdorf, Dan (G/T), Michigan 1971-83
Kelemete, Senio (G), Washington	Monfort, Avery (B), New Mexico	Dwyer, Nate (DT), Kansas (also wore #95)
Lipinski, Jim (T), Fairmont State	Roy, Frank (G), Utah	Fischer, Bill (T), Notre Dame
Loepfe, Dick (T), Wisconsin	Scott, Yusuf (G), Arizona	Fuller, Frank (DT), Kentucky
Marotti, Lou (G), Toledo (also wore #46, 77) 1943-45	Siwek, Mike (DT), Western Michigan	Gorin, Brandon (T), Purdue
McDermott, Lloyd (T), Kentucky	Snyder, Adam (G/C), Oregon	Johnson, Chuckie (DT), Auburn
Nix, John (DT), Southern Mississippi	Stieve, Terry (G), Wisconsin	Keith, Brandon (T), Northern Iowa 2008-11
Peat, Todd (G), Northern Illinois	Svoboda, Bill (LB), Tulane (also wore #67) 1950-53	King, Kenny (DE), Alabama (also wore #95)2003-05
Rhea, Floyd (G), Oregon	Vallejo, Elliot (T), Cal-Davis	Kolodziej, Ross (DT) Wisconsin (also wore #96) .2004-05, 2007
Sikora, Mike (G), Oregon	Vatterott, Charles (T), Southwest Texas State	Moore, Brandon (T), Duke1995
Speegle, Cliff (C), Oklahoma (also wore #23)	Veldheer, Jared (T), Hillsdale	Ohrnberger, Rich (G/C), Penn State
Sweezy, J.R. (OL), North Carolina State 2019-20	Vujnovich, Jeremy (OL), Louisiana College 2018-19 Wallner, Fred (G), Notre Dame (also wore #18, 61) 1951-52, '54-55	Pierre, Olsen (DT), Miami (Fla.)
Watford, Gerry (E), Alabama	Wolf, Joe (T/G), Boston College	Ralph, Dan (DT), Oregon
Young, Bob (G), Howard Payne	Wragge, Tony (G), New Mexico State	Saddler, Rod (DT), Texas A&M
65		Stinson, Ed (DE), Alabama (also wore #91) 2014-16
Bilbo, Jon (T), Mississippi (also wore #85) 1938-39	<u>69</u>	Thompson, Everrette (DE), Washington
Boggs, Taylor (G), Humboldt State	Apolskis, Ray (T), Marquette (also wore #26, 75) 1941-42, '45-50	Ulrich, Charles (T), Illinois
Brooks, Jonathan (LB), Clemson	Bienermann, Tom (E), Drake (also wore #82) 1951-56	
Clement, Anthony (T), Southwestern Louisiana 1998-04	Brown, Rush (DT), Ball State	73
Crum, Bob (DE), Arizona	Burnett, Victor (DE), Fresno State (also wore #95)	Barrie, Sebastian (DT), Liberty
Dye, Ernest (G), South Carolina (also wore #75) 1993-96	Cantu, Rolando (G), ITESM Monterrey 2005-06 DeGraffenreid, Allen (OL), Vanderbilt 1997-98	Beinor, Ed (E), Notre Dame
Gaillard, Lamont (OL), Georgia (also wore #53)2019-	Dorris, Andy (DE), New Mexico State	Bridges, Jeremy (G/T), Southern Mississippi 2004-05, 09-12 Bulger, Chet (T), Auburn (also wore #11, 70)1942-43, '45-49
Galloway, David (DT), Florida	Duncum, Bobby (T), West Texas State	Culpepper, Edward (G), Alabama
Hauser, Art (G), Xavier	Floyd, Eric (G), Auburn (also wore #61)	Dawson, Mike (DT), Arizona
Husmann, Ed (G), Nebraska (also wore #66) 1953, '56-59	Gandy, Mike (T), Notre Dame 2007-09	Dill, Scott (T), Memphis State
Hutchison, Chuck (G), Ohio State 1970-72	Gibson, Mike (G/C), California 2012-13	Duda, Mark (DT), Maryland1983-87
Lynch, Shawn (C), Duke (also wore #62)	Holden, Will (G/T), Vanderbilt 2017-18	Fanucci, Ledio (T), Fresno State
Marcontell, Ed (G), Lamar	Kindle, Greg (T), Tennessee State 1974-75	Garcia, Max (OL), Florida
McGee, Stacy (DL), Oklahoma	Mathis, Evan (G), Alabama	Goldberg, Marshall "Biggie" (B/DB), Pittsburgh 1939-40, '46-48 (also wore #42, 99)
Oates, Brad (T), Brigham Young	Moore, Alton (DE), Auburn (also wore #90)	Hadd, Gary (DT), Minnesota
Rabold, Michael (G), Indiana	Smith, Vernice (G/T), Florida A&M	Higgins, Tom (T), North Carolina
Redmond, Thomas (DE), Vanderbilt (also wore #66) 1960-65	Vander Poel, Mark (T), Colorado	Joyce, Matt (OL), Richmond
Tasini, Pasoni (DL), Utah2018	Wager, Clint (E), St. Mary's (Minn.) 1943, '45	Kennard, Derek (G), Nevada (also wore #70) 1986-90
66		Lunceford, Dave (T), Baylor
Bertagnolli, Libero (G), Washington (Mo.) (also wore #62) 1942, '45	70	Mauro, Josh (DE/DT), Stanford (also wore #97) 2014-17 May, Mark (G/T), Pittsburgh
Brooks, Ethan (T), Williams (Mass.)	Aboushi, Oday (OL), Virginia	McMillan, Ernie (T), Illinois
Cheatham, Lloyd (QB), Auburn (also wore #33)	Baxley, Rob (T), Iowa	Mergen, Mike (T), San Francisco
Collins, George (C), Georgia	Bollinger, Brian (G), North Carolina	Nichols, Ham (G), Rice
Dardar, Ramsey (DT), Louisiana State 1983-84	Brooks, Leo (DE), Texas	Roundtree, Raleigh (G/T), South Carolina State 2002-03
Dawson, Doug (G), Texas	Bulger, Chet (T), Auburn (also wore #11, 73) 1942-43, '45-49	Sanford, Leo (C), Louisiana Tech (also wore #51) 1951-57
Dobler, Conrad (G), Wyoming (also wore #60)         1972-77           Doolan, John (B), Georgetown         1947-48	Clancy, Kendrick (DT), Mississippi	Seibold, Champ (T), Wisconsin
Enich, Steve (G), Marquette	Goldman, Sam (E), Ohio State	Vanzo, Fred (B), Northwestern
Faneca, Alan (G), Louisiana State	Goodspeed, Mark (T), Nebraska	Wetzel, John (G/T), Boston College
Gray, Cecil (G/T), North Carolina	Gossett, Colby (OL), Appalachian State (also wore #78)2018	Winston, Eric (T), Miami (Fla.)
Grigas, John (B), Holy Cross	Guynes, Thomas (T), Michigan (also wore #71) 1997-98 Hadnot, Rex (G), Houston 2010-11	* / * /
Hennessey, Jerry (E), Santa Clara 1950-51	Hoffman, John (DE), Hawaii	74
Houser, John (G/T), Redlands	Jennings, John (T), Ohio State (also wore #50) 1950-57	Batiste, D'Anthony (T), Louisiana-Lafayette 2010-12
Husmann, Ed (G), Nebraska (also wore #65) 1953, '56-59 Jonassen, Eric (G), Bloomsburg (Pa.) 1996-97	Kearns, Tom (T), Miami (Fla.)	Bergold, Scott (DT), Wisconsin
Kendall, Pete (G), Boston College	Kennard, Derek (G), Nevada (also wore #73) 1986-90	Evans, Scott (DL), Oklahoma
LaHood, Mike (G), Wyoming	Krueger, Rolf (DE), Texas A&M 1969-71	Fina, John (T), Arizona
Lipostad, Ed (G), Wake Forest	Massie, Bobby (T), Mississippi 2012-15	Heron, Fred (DT), San Jose State 1966-72
McDole, Roland (DE), Nebraska1961	McCusker, Jim (T), Pittsburgh	Holloway, Randy (DE), Pittsburgh
Miles, Josh (OL), Morgan State2019-	Owens, Don (DT), Southern Mississippi	Humphries, D.J. (OL), Florida2015-
Neacy, Clem (E), Colgate	Palepoi, Anton (DE), Nevada-Las Vegas	Kortas, Ken (DT), Louisville
Popovich, Milt (B), Montana (also wore #77) 1938-42	Plunkett, Art (T), Nevada-Las Vegas	Lee, Oudious (DT), Nebraska1980 Moten, Mike (DT), Florida
Redmond, Thomas (DE), Vanderbilt (also wore #65) 1960-65 Reuber, Alan (G), Texas A&M		1 moren mike (III.) Florida 1998-99
Sortun, Rick (G), Washington	Ross, Pat (C), Boston College	Panfil, Kenneth (T), Purdue
Sortun, Rick (G), Washington	Ross, Pat (C), Boston College       2008         Scott, Lance (C), Utah.       1995-96         Shelton, L.J. (T), Eastern Michigan       1999-04	
Ta'amu, Alameda (NT), Washington       2013-14         Wahler, Jim (DT), UCLA       1989-92	Ross, Pat (C), Boston College     2008       Scott, Lance (C), Utah     1995-96       Shelton, L.J. (T), Eastern Michigan     1999-04       Simons, Keith (DT), Minnesota     1978-79	Panfil, Kenneth (T), Purdue     1960-62       Pate, Rupert (G), Wake Forest.     1940       Patulski, Walt (DE), Notre Dame     1977       Ridgle, Elston (DE), Nevada     1990
Ta'amu, Alameda (NT), Washington 2013-14	Ross, Pat (C), Boston College       2008         Scott, Lance (C), Utah.       1995-96         Shelton, L.J. (T), Eastern Michigan       1999-04	Panfil, Kenneth (T), Purdue       1960-62         Pate, Rupert (G), Wake Forest       1940         Patulski, Walt (DE), Notre Dame       1977

Selby, Rob (G), Auburn	Clasby, Bob (DE), Notre Dame	Pope, Leonard (TE), Georgia
Teeuws, Len (T), Tulane	Cunningham, Ed (C), Washington (also wore #59) 1992-95	Robinson, Patrick (WR/KR), Tennessee State
Times, Ken (DT), Southern1981	Cunningham, Korey (OL), Cincinnati	Rolle, Butch (H-B/TE), Michigan State 1992-93
Villa, Danny (C/G/T), Arizona State1992	Dulin, Gary (DE), Ohio State 1986-87	Schmiesing, Joe (DE), New Mexico State 1968-71
Wells, Reggie (G/T), Clarion 2003-09	Fatafehi, Mario (DT), Kansas State 2001-02	Swanson, Eric (WR), Tennessee (also wore #86)
75	Jones, Josh (OL), Houston2020-	Thomas, Earl (WR), Houston
Albrecht, Art (T), Wisconsin	Mills, Jordan (OL), Louisiana Tech	Thompson, Ricky (WR), Baylor
Apolskis, Ray (T), Marquette (also wore #26, 69) 1941-42, '45-50	Perry, Gerald (K), California	Usilei, Dailyt (WK), Ittiliois1969
Boone, Alex (G), Ohio State (also wore #71)	Radford, Bruce (DE), Grambling	83
Brown, Levi (T), Penn State 2007-13	Ramey, Jim (DE), Kentucky	Bienemann, Troy (TE), Washington State
Brown, Lomas (T), Florida 1996-98	Rice, Simeon (DE), Illinois (also wore #97) 1996-00	Boydston, Max (E), Óklahoma1955-58
Clausell, Blaine (OL), Mississippi State2018	Ross, Oliver (T), Iowa State	Brown, Derek (TE), Notre Dame
Cook, Edward (G/T), Notre Dame 1960-65	Rucker, Keith (DT), Ohio Wesleyan 1992-93	Brown, Ron (WR), Colorado (also wore #82)1987
Dafney, Bernard (G), Tennessee	Sloan, Bonnie (DT), Austin Peay	Christian, Gerald (TE), Louisville2015
Davis, Leonard (T), Texas	Sowell, Bradley (T), Mississippi	Edwards, Anthony (WR), N. Mex. Highlands (also wore #81) 1991-98
Dye, Ernest (G), South Carolina (also wore #65) 1993-96 Fugler, Dick (T), Tulane	Thornton, Bruce (DE), Illinois	Edwards, Eric (TE), Louisiana State
Fullington, John (G), Washington State	Wakefield, Fred (OT/DE/TE), Illinois (also wore #78, 97, 87)2001-06	Johnson, Bryant (WR), Penn State (also wore #80) 2003-07
Gaston, Bruce (NT), Purdue	Walker, Charles (DT/DE), Duke	Johnson, Jaymar (WR), Jackson State
Golditch, Zach (OL), Colorado State	, , ,	Knafelc, Gary (E), Colorado
Graybill, Mike (T), Boston University	80	Logan, Chuck (E), Northwestern 1965, '67-68
Greer, Curtis (DE), Michigan	Awalt, Robert (TE), San Diego State 1987-89	McAddley, Jason (WR), Alabama (also wore #80) 2002-03
John, Ulrick (T), Georgia State 2016-17	Banks, Mike (TE), Iowa State (also wore #84) 2002-03	McFarland, Jim (E), Nebraska (also wore #80) 1970-74
Jones, Mike (DE), North Carolina State 1991-93	Carter, Pat (TE), Florida State	Mitchell, Tywan (WR/TE), Minn. StMankato (also wore #5) 1999-01
Knight, Shawn (DT), Brigham Young	Combs, Chris (TE), New Mexico	Pelfrey, Ray (E), Eastern Kentucky
Lynch, Lynn (G), Illinois	Doucet, Early (WR), Louisiana State (also wore #85) 2008-12 Hardy, Terry (TE), Southern Mississippi1998-2001	Spach, Stephen (TE), Fresno State
Obeck, Vic (G), Springfield	Henke, Ed (DE), South Carolina	Tilley, Pat (WR), Louisiana Tech
Rowe, Bob (DT), Western Michigan	Jackson, John (WR), Southern California (also wore #18) 1990-92	
Rozier, Bob (DE), California	Johnson, Bryant (WR), Penn State (also wore #83)2003-07	84
Walker, Darwin (DT), Tennessee	Keseday, Bob (TE), Texas-El Paso	Anderson, Cliff (E), Indiana 1952-53
	Kutner, Mal (E), Texas	Banks, Mike (TE), Iowa State (also wore #80) 2002-03
76	Marsh, Doug (TE), Michigan (also wore #82, 87) 1980-86	Becht, Anthony (TE), West Virginia
Allen, Ian (T), Purdue	McAddley, Jason (WR), Alabama (also wore #83) 2002-03	Clark, Gary (WR), James Madison
Arms, Lloyd (G), Oklahoma A&M	McFarland, Jim (E), Nebraska (also wore #83) 1970-74	Dowdell, Marcus (WR), Tennessee State 1995-96 Euhus, Tim (TE), Oregon State
Braham, Rich (G/T), West Virginia	Momah, Ifeanyi (TE), Boston College	Gedney, Chris (TE), Syracuse
Davis, Charlie (DT), Texas Christian	Murrell, Bill (TE), Winston-Salem	Gillette, Walker (WR), Richmond
Delevan, Burt (T), Pacific	Reeves, Bryan (WR), Nevada	Goode, John (TE), Youngstown State
Drake, Jerry (DT), Hastings (Neb.)	Southard, Tommy (WR), Furman	Gresham, Jermaine (TE), Oklahoma
Emerson, Vernon (T), Minnesota-Duluth	Stonesifer, Don (E), Northwestern1951-56	Hamilton, Lawrence (WR), Stephen F. Austin
Finnin, Tom (T), Detroit	Thomas, Jordan (TE), Mississippi St	Harris, Ike (WR), Iowa State
Garalczyk, Mark (DT), Western Michigan 1987-88	Tracey, John (LB), Texas A&M	Housler, Rob (TE), Florida Atlantic 2011-14
Gilbert, Marcus (OL), Florida2019-20	West, Jeff (P), Cincinnati1975	Jackson, Arnold (WR), Louisville2001-02
Iupati, Mike (G), Idaho	Williams, Dave (WR), Washington 1967-71	Johnson, Teyo (TE), Stanford
Jagielski, Harry (T), Indiana	Wright, Willie (TE/H-B), Wyoming (also wore #52) 1992	Lomack, Tony (WR), Florida
Lewis, Charles (T), Iowa	81	Nagler, Gern (E), Santa Clara (also wore #86) 1953, '55-58 Novacek, Jay (TE), Wyoming (also wore #85) 1985-89
MacDonald, Mark (G/C), Boston College	Anderson, Charley (E), Louisiana Tech	Robb, Joe (DE), Texas Christian
Mays, Stafford (DE), Washington	Bates, Theodore (LB), Oregon State (also wore #51) 1960-62	Shumann, Mike (WR), Florida State
McDowell, John (T), St. John's (Minn.)	Bell, Mark (WR), Colorado State	Smith, J.T. (WR), North Texas State 1985-90
Moody, Thomas (G), Florida	Birlem, Keith (B), San Jose State	Stief, Dave (WR), Portland State (also wore #21) 1978-82
Morgan, Bob (T), Maryland	Boldin, Anquan (WR), Florida State2003-09	Sugar, Leo (DE), Purdue
Palmer, Scott (DT), Texas	Daniels, Darrell (TE), Washington 2018-	Tant, Jay (TE), Northwestern (also wore #87)2000
Patterson, Craig (DL), Brigham Young	Dray, Jim (TE), Stanford	Tuman, Jerame (TE), Michigan
Peters, Volney (T), Southern California	Edwards, Anthony (WR), N. Mex. Highlands (also wore #83) 1991-98 Elwell, Jack (E), Purdue	Williams, Kevin (WR), Miami (Fla.) (also wore #14)1997
Potter, Nate (T), Boise State	Fauria, Joseph (TE), UCLA	85
Traynowicz, Mark (G), Nebraska	Green, Roy (DB/WR), Henderson State (also wore #25) 1979-90	Anderson, Tazwell (E), Georgia Tech 1961-64
naynomicz, nam (c), neprasna i i i i i i i i i i i i i i i i i i i	Hill, Randal (WR), Miami (Fla.)	Arnold, Dan (TE), Wisconsin-Platteville (also wore #82) 2019-20
77 (Retired)	Jankovich, Keever (E), Pacific (also wore #53)	Bilbo, Jon (T), Mississippi (also wore #65) 1938-39
Foster, Ralph (T), Oklahoma A&M (also wore #9, 60, 64) 1945-46	Lane, Dick "Night Train" (CB), Scottsbluff J.C 1954-59	Bronson, John (FB/TE), Penn State (also wore #39) 2005-06
Hall, John (B), Texas Christian (also wore #7) 1940-41, '43	Melinger, Steve (E), Kentucky1961	Clay, Charles (TE), Tulsa
Marotti, Lou (G), Toledo (also wore #46, 64) 1943-45	Mulligan, Matthew (TE), Maine	Doucet, Early (WR), Louisiana State (also wore #80) 2008-12 Fells, Darren (TE), California-Irvine 2014-16
Mauldin, Stan (T), Texas (honored with number retirement)	Parker, Joe (E), Texas (also wore #47)	Gray, Mel (WR), Missouri
1946-48 Popovich, Milt (B), Montana (also wore #66) 1938-42	Schmidt, George (E), Lewis (also wore #91)1995-02	Holmes, Gabe (TE), Purdue
	Shy, Don (RB), San Diego State	Jones, Freddie (TE), North Carolina
78	Smith, Jackie (E), Northwest Louisiana 1963-77	Jorden, Tim (TE), Índiana
Bell, Bob (DE), Cincinnati	Summerall, Pat (K/E), Arkansas (also wore #85) 1953-57	Moore, Rob (WR), Syracuse
Bock, Wayne (T), Illinois	82	Novacek, Jay (TE), Wyoming (also wore #84) 1985-89 Pittman, Danny (WR), Wyoming
Bohm, Ron (DT), Illinois		FILLINGS DATING LWKI WVOMING 1983-84
prancis, Atali (D1), Michigan,		
	Anderson, Ronnie (WR), Allegheny College (Pa.)1998	Richards, Perry (E), Detroit 1959-60
Brown, Chadrick (DE), Mississippi 1993-95	Anderson, Ronnie (WR), Allegheny College (Pa.)1998 Anderson, Stevie (WR), Grambling State (also wore #43)1995-96	Richards, Perry (E), Detroit
Brown, Chadrick (DE), Mississippi	Anderson, Ronnie (WR), Allegheny College (Pa.) 1998 Anderson, Stevie (WR), Grambling State (also wore #43) 1995-96 Arnold, Dan (TE), Wisconsin-Platteville (also wore #85) 2019-20	Richards, Perry (E), Detroit 1959-60
Brown, Chadrick (DE), Mississippi 1993-95 Burnstein, Brent (DT), Arizona State 1.997 Gilchrist, George (T), Tennessee State 1.953 Gossett, Colby (DI), Appalachian State (also wore #70) 2018	Anderson, Ronnie (WR), Allegheny College (Pa.)1998 Anderson, Stevie (WR), Grambling State (also wore #43)1995-96	Richards, Perry (E), Detroit       1959-60         Summerall, Pat (K/E), Arkansas (also wore #81)       1953-57         Thomas, Ralph (E), San Francisco       1952
Brown, Chadrick (DE), Mississippi 1993-95 Burnstein, Brent (DT), Arizona State 1997 Gilchrist, George (T), Tennessee State 1997 Gossett, Colby (DL), Appalachian State (also wore #70) 2018 Grooms, Elois (DE), Tennessee Tech 1982-85	Anderson, Ronnie (WR), Allegheny College (Pa.)	Richards, Perry (E), Detroit     1959-60       Summerall, Pat (K/E), Arkansas (also wore #81)     1953-87       Thomas, Ralph (E), San Francisco     1952       Urban, Jerheme (WR), Trinity     2007-09
Brown, Chadrick (DE), Mississippi 1993-95 Burnstein, Brent (DT), Arizona State 1997 Gilchrist, George (T), Tennessee State 1957 Gossett, Colby (OL), Appalachian State (also wore #70) 2018 Grooms, Elois (DE), Tennessee Tech 1982-85 Hughes, Van (DT), Southwest Texas State 1986	Anderson, Ronnie (WR), Allegheny College (Pa.)	Richards, Perry (E), Detroit       1959-60         Summerall, Pat (K/E), Arkansas (also wore #81)       1953-57         Thomas, Ralph (E), San Francisco       1.1952         Urban, Jerheme (WR), Trinity       2007-09         Ware, Derek (TE), Central State (Okla.)       1992-94         Williams, Jamie (TE), Nebraska       .1983
Brown, Chadrick (DE), Mississippi         1993-95           Burnstein, Brent (DT), Arizona State         1.997           Gilchrist, George (T), Tennessee State         1.953           Gossett, Colby (OL), Appalachian State (also wore #70)         2018           Grooms, Elois (DE), Tennessee Tech         1982-85           Hughes, Van (DT), Southwest Texas State         1986           Mallouf, Ray (B), Southment Methodist (also wore #22, 98)         1941,	Anderson, Ronnie (WR), Allegheny College (Pa.)	Richards, Perry (E), Detroit       1959-60         Summerall, Pat (K/E), Arkansas (also wore #81)       1953-57         Thomas, Ralph (E), San Francisco       1.1952         Urban, Jerheme (WR), Trinity       2007-09         Ware, Derek (TE), Central State (Okla.)       1992-94         Williams, Jamie (TE), Nebraska       11983         36
Brown, Chadrick (DE), Mississippi 1993-95 Burnstein, Brent (DT), Arizona State 1.997 Gilchrist, George (T), Tennessee State 1.993 Gossett, Colby (DI), Appalachian State (also wore #70) 2018 Grooms, Elois (DE), Tennessee Tech 1982-85 Hughes, Van (DT), Southwest Texas State 1.986 Mallouf, Ray (B), Southern Methodist (also wore #22, 98) . 1941, 46-48	Anderson, Ronnie (WR), Allegheny College (Pa.)	Richards, Perry (E), Detroit     1959-60       Summerall, Pat (K/E), Arkansas (also wore #81)     1953-57       Thomas, Ralph (E), San Francisco     .1952       Urban, Jerheme (WR), Trinity     2007-09       Ware, Derek (TE), Central State (Okla.)     1992-94       Williams, Jamie (TE), Nebraska     1983       86       Baker, Mel (WR), Texas Southern     .1976
Brown, Chadrick (DE), Mississippi 1993-95 Burnstein, Brent (DT), Arizona State 1993-95 Gilchrist, George (T), Tennessee State 1993 Gossett, Colby (DL), Appalachian State (also wore #70) 2018 Grooms, Elois (DE), Tennessee Tech 1982-85 Hughes, Van (DT), Southwest Texas State 1986 Mallouf, Ray (B), Southern Methodist (also wore #22, 98) 1941, 46-48 Nunn, Freddie Joe (DE), Mississippi (also wore #50, 58) 1985-93	Anderson, Ronnie (WR), Allegheny College (Pa.)	Richards, Perry (E), Detroit       1959-60         Summerall, Pat (K/E), Arkansas (also wore #81)       1953-57         Thomas, Ralph (E), San Francisco       1.1952         Urban, Jerheme (WR), Trinity       2007-09         Ware, Derek (TE), Central State (Okla.)       1992-94         Williams, Jamie (TE), Nebraska       11983         36
Brown, Chadrick (DE), Mississippi 1993-95 Burnstein, Brent (DT), Arizona State 1.997 Gilchrist, George (T), Tennessee State 1.953 Gossett, Colby (DL), Appalachian State (also wore #70)	Anderson, Ronnie (WR), Allegheny College (Pa.)	Richards, Perry (E), Detroit     1959-60       Summerall, Pat (K/E), Arkansas (also wore #81)     1953-67       Thomas, Ralph (E), San Francisco     1952       Urban, Jerheme (WR), Trinity     2007-09       Ware, Derek (TE), Central State (Okla.)     1992-94       Williams, Jamie (TE), Nebraska     1983       86       Baker, Mel (WR), Texas Southern     1976       Ballard, Jake (TE), Ohio State     2013
Brown, Chadrick (DE), Mississippi 1993-95 Burnstein, Brent (DT), Arizona State 1993-95 Gilchrist, George (T), Tennessee State 1993 Gossett, Colby (DL), Appalachian State (also wore #70) 2018 Grooms, Elois (DE), Tennessee Tech 1982-85 Hughes, Van (DT), Southwest Texas State 1986 Mallouf, Ray (B), Southern Methodist (also wore #22, 98) 1941, 46-48 Nunn, Freddie Joe (DE), Mississippi (also wore #50, 58) 1985-93	Anderson, Ronnie (WR), Allegheny College (Pa.)	Richards, Perry (E), Detroit     1959-60       Summerall, Pat (K/F), Arkansas (also wore #81)     1953-67       Thomas, Ralph (E), San Francisco     1952       Urban, Jerheme (WR), Trinity     2007-09       Ware, Derek (TE), Central State (Okla.)     1992-94       Williams, Jamie (TE), Nebraska     1983       86     Baker, Mel (WR), Texas Southern     1976       Ballard, Jake (TE), Ohio State     2013       Brumm, Don (DE), Purdue     1963-69, '72       Byrd, Dominique (TE), Southern California     2000       Canaday, Kameron (LS), Portland State     2016
Brown, Chadrick (DE), Mississippi 1993-95 Burnstein, Brent (DT), Arizona State 1.997 Gilchrist, George (T), Tennessee State 1.997 Gossett, Colby (DL), Appalachian State (also wore #70) 2018 Grooms, Elois (DE), Tennessee Tech 1982-95 Hughes, Van (DT), Southwest Texas State 1986 Mallouf, Ray (B), Southern Methodist (also wore #22, 98) 1941, 46-48 Nunn, Freddie Joe (DE), Mississippi (also wore #50, 58) 1985-93 Owens, Luke (DT), Kent State 1958-65 Painter, Vinston (T/G), Virginia Tech 2017	Anderson, Ronnie (WR), Allegheny College (Pa.)	Richards, Perry (E), Detroit     1959-60       Summerall, Pat (K/E), Arkansas (also wore #81)     1953-67       Thomas, Ralph (E), San Francisco     .1952       Urban, Jerheme (WR), Trinity     2007-09       Ware, Derek (TE), Central State (Okla.)     1992-94       Williams, Jamie (TE), Nebraska     .1983       86     1976       Baker, Mel (WR), Texas Southern     .1976       Ballard, Jake (TE), Ohio State     .2013       Brumm, Don (DE), Purdue     .1963-69, '72       Byrd, Dominique (TE), Southern California     .2009       Canaday, Kameron (LS), Portland State     .2016       Childs, Jim (WR), California Poly-San Luis Obispo     .1978-80
Brown, Chadrick (DE), Mississippi 1993-95 Burnstein, Brent (DT), Arizona State 1.997 Gilchrist, George (T), Tennessee State 1.997 Gilchrist, George (T), Tennessee State 1.993 Gossett, Colby (DL), Appalachian State (also wore #70) 2018 Grooms, Elois (DE), Tennessee Tech 1982-85 Hughes, Van (DT), Southwest Texas State 1.986 Mallouf, Ray (B), Southern Methodist (also wore #22, 98) 1941, 46-48 Nunn, Freddie Joe (DE), Mississippi (also wore #50, 58) 1985-93 Owens, Luke (DT), Kent State 1958-65 Painter, Vinston (T/G), Virginia Tech 2017 Rogers, Kendrick (T), Alabama A&M. 2002-03 Simpson, Carl (DE), Florida State 1.998 Staysniak, Joe (G), Ohio State 1.998	Anderson, Ronnie (WR), Allegheny College (Pa.)	Richards, Perry (E), Detroit     1959-60       Summerall, Pat (K/E), Arkansas (also wore #81)     1953-57       Thomas, Ralph (E), San Francisco     1952       Urban, Jerheme (WR), Trinity     2007-09       Ware, Derek (TE), Central State (Okla.)     1992-94       Williams, Jamie (TE), Nebraska     1993       86     Baker, Mel (WR), Texas Southern     1976       Ballard, Jake (TE), Ohio State     2013       Brumm, Don (DE), Purdue     1963-69, 712       Bryd, Dominique (TE), Southern California     2009       Canaday, Kameron (LS), Portland State     2016       Childs, Jim (WR), California Poly-San Luis Obispo     1978-80       Clayton, Ralph (WR), Michigan     1981
Brown, Chadrick (DE), Mississippi 1993-95 Burnstein, Brent (DT), Arizona State 1.997 Gilchrist, George (T), Tennessee State 1.953 Gossett, Colby (DL), Appalachian State (also wore #70) 2018 Grooms, Elois (DE), Tennessee Tech. 1982-95 Hughes, Van (DT), Southwest Texas State 1986 Mallouf, Ray (B), Southern Methodist (also wore #22, 98) 1941, 46-48 Nunn, Freddie Joe (DE), Mississippi (also wore #50, 58) 1985-93 Owens, Luke (DT), Kent State 1958-65 Painter, Vinston (T/G), Virginia Tech 2017 Rogers, Kendrick (T), Alabama A&M 2002-03 Simpson, Carl (DE), Florida State 1.998 Staysniak, Joe (G), Ohio State 1.996 Tosi, Mao (DT), Idaho 2000-01	Anderson, Ronnie (WR), Allegheny College (Pa.)	Richards, Perry (E), Detroit 1959-60 Summerall, Pat (K/E), Arkansas (also wore #81) 1953-67 Thomas, Ralph (E), San Francisco 1952 Urban, Jerheme (WR), Trinity 2007-09 Ware, Derek (TE), Central State (Okla.) 1992-94 Williams, Jamie (TE), Nebraska 1983  86 Baker, Mel (WR), Texas Southern 1976 Ballard, Jake (TE), Ohio State 2013 Brumm, Don (DE), Purdue 1963-69, 72 Byrd, Dominique (TE), Southern California 2000 Canaday, Kameron (LS), Portland State 2016 Childs, Jim (WR), California Poly-San Luis Obispo 1978-80 Clayton, Ralph (WR), Michigan 1981 Crittendon, John (E), Wayne State 1954
Brown, Chadrick (DE), Mississippi 1993-95 Burnstein, Brent (DT), Arizona State 1.997 Gilchrist, George (T), Tennessee State 1.953 Gossett, Colby (OL), Appalachian State (also wore #70). 2018 Grooms, Elois (DE), Tennessee Tech 1982-85 Hughes, Van (DT), Southwest Texas State 1.986 Mallouf, Ray (B), Southern Methodist (also wore #22, 98) . 1941, 46-48 Nunn, Freddie Joe (DE), Mississippi (also wore #50, 58) . 1985-93 Owens, Luke (DT), Kent State 1958-65 Painter, Vinston (T/G), Virginia Tech 2017 Rogers, Kendrick (T), Alabama A&M. 2002-03 Simpson, Carl (DE), Florida State 1.998 Staysniak, Joe (G), Ohio State 1.996 Tosi, Mao (DT), Idaho 2000-01 Toth, Brett (OL), Army. 2019	Anderson, Ronnie (WR), Allegheny College (Pa.)	Richards, Perry (E), Detroit       1959-60         Summerall, Pat (K/E), Arkansas (also wore #81)       1953-67         Thomas, Ralph (E), San Francisco       1952         Urban, Jerheme (WR), Trinity       2007-09         Ware, Derek (TE), Central State (Okla.)       1992-94         Williams, Jamie (TE), Nebraska       1983         86       1988         Baleard, Jake (TE), Ohio State       2013         Brumm, Don (DE), Purdue       1963-69, '72         Byrd, Dominique (TE), Southern California       2009         Canaday, Kameron (LS), Portland State       2016         Clayton, Ralph (WR), California Poly-San Luis Obispo       1978-80         Clayton, Ralph (WR), Wichigan       1981         Crittendon, John (E), Wayne State       1954         DeValve, Seth (TE), Princeton       2020
Brown, Chadrick (DE), Mississippi 1993-95 Burnstein, Brent (DT), Arizona State 1.997 Gilchrist, George (T), Tennessee State 1.993 Gossett, Colby (OL), Appalachian State (also wore #70) 2018 Grooms, Elois (DE), Tennessee Tech 1982-85 Hughes, Van (DT), Southwest Texas State. 1986 Mallouf, Ray (B), Southern Methodist (also wore #22, 98) 1941, 46-48 Nunn, Freddie Joe (DE), Mississippi (also wore #22, 98) 1985-93 Owens, Luke (DT), Kent State 1958-65 Painter, Vinston (T/G), Virginia Tech 2017 Rogers, Kendrick (T), Alabama A&M. 2002-03 Simpson, Carl (DE), Horida State 1998 Staysniak, Joe (G), Ohio State 1998 Staysniak, Joe (G), Ohio State 2000-01 Toth, Brett (OL), Army. 2019 Wakefield, Fred (DT/DE), Illinois (also wore #79, 97, 87) 2001-06	Anderson, Ronnie (WR), Allegheny College (Pa.)	Richards, Perry (E), Detroit       1959-60         Summerall, Pat (K/E), Arkansas (also wore #81)       1953-57         Thomas, Ralph (E), San Francisco       1952         Urban, Jerheme (WR), Trinity       2007-09         Ware, Derek (TE), Central State (Okla.)       1992-94         Williams, Jamie (TE), Nebraska       1983         86       Baker, Mel (WR), Texas Southern       1976         Ballard, Jake (TE), Ohio State       2013         Brumm, Don (DE), Purdue       1963-69, '72         Bryd, Dominique (TE), Southern California       2009         Canaday, Kameron (LS), Portland State       2016         Childs, Jim (WR), California Poly-San Luis Obispo       1978-80         Clayton, Ralph (WB), Michigan       1981         Crittendon, John (E), Wayne State       1954         DeValve, Seth (TE), Princeton       2020         Duncan, (Uyde (WR), Tennessee       1984-85
Brown, Chadrick (DE), Mississippi 1993-95 Burnstein, Brent (DT), Arizona State 1.997 Glichrist, George (T), Tennessee State 1.997 Glossett, Colby (DL), Appalachian State (also wore #70) 2018 Grooms, Elois (DE), Tennessee Tech 1982-95 Hughes, Van (DT), Southwest Texas State 1986 Mallouf, Ray (B), Southern Methodist (also wore #22, 98) 1941, 46-48 Nunn, Freddie Joe (DE), Mississippi (also wore #50, 58) 1985-93 Owens, Luke (DT), Kent State 1958-65 Painter, Vinston (T/G), Virginia Tech 2017 Rogers, Kendrick (T), Alabama A&M. 2002-03 Simpson, Carl (DE), Florida State 1996 Staysniak, Joe (G), Ohio State 1996 Tosi, Mao (DT), Idaho 2000-01 Toth, Brett (OL), Army 2019 Wakefield, Fred (OT/DE), Illinois (also wore #79, 97, 87) 2001-06 Watford, Earl (T/G), James Madison (also wore #71) 2013-17	Anderson, Ronnie (WR), Allegheny College (Pa.)	Richards, Perry (E), Detroit 1959-60 Summerall, Pat (K/E), Arkansas (also wore #81) 1953-67 Thomas, Ralph (E), San Francisco 1952 Urban, Jerheme (WR), Trinity 2007-09 Ware, Derek (TE), Central State (Okla.) 1992-94 Williams, Jamie (TE), Nebraska 1993  86 Baker, Mel (WR), Texas Southern 1976 Ballard, Jake (TE), Ohio State 2013 Brumm, Don (DE), Purdue 1963-69, 72 Byrd, Dominique (TE), Southern California 2009 Canaday, Kameron (LS), Portland State 2016 Childs, Jim (WR), California Poly-San Luis Obispo 1978-80 Clayton, Ralph (WR), Michigan 1981 Crittendon, John (E), Wayne State 1954 DeValve, Seth (TE), Princeton 2020 Duncan, Clyde (WR), Tennessee 1984-85 Ennn, Chad (TE), Florida A&M (also wore #49) 1993-95
Brown, Chadrick (DE), Mississippi 1993-95 Burnstein, Brent (DT), Arizona State 1.997 Gilchrist, George (T), Tennessee State 1.953 Gossett, Colby (OL), Appalachian State (also wore #70). 2018 Grooms, Elois (DE), Tennessee Tech 1982-85 Hughes, Van (DT), Southwest Texas State 1.986 Mallouf, Ray (B), Southern Methodist (also wore #22, 98) . 1941, 46-48 Nunn, Freddie Joe (DE), Mississippi (also wore #50, 58) . 1985-93 Owens, Luke (DT), Kent State 1958-65 Painter, Vinston (T/G), Virginia Tech 2017 Rogers, Kendrick (T), Alabana A&M. 2002-03 Simpson, Carl (DE), Florida State 1.998 Staysniak, Joe (G), Ohio State 1.998 Tosi, Mao (DT), Idaho 2000-01 Toth, Brett (OL), Army, 2019 Wakefield, Fred (DT/DE), Illinois (also wore #79, 97, 87) . 2001-06 Watford, Earl (T/G), James Madison (also wore #71) 2013-17 Womack, Floyd (G), Mississippi State. 2011	Anderson, Ronnie (WR), Allegheny College (Pa.)	Richards, Perry (E), Detroit       1959-60         Summerall, Pat (K/E), Arkansas (also wore #81)       1953-57         Thomas, Ralph (E), San Francisco       1952         Urban, Jerheme (WR), Trinity       2007-09         Ware, Derek (TE), Central State (Okla.)       1992-94         Williams, Jamie (TE), Nebraska       1983         86       Baker, Mel (WR), Texas Southern       1976         Ballard, Jake (TE), Ohio State       2013         Brumm, Don (DE), Purdue       1963-69, '72         Bryd, Dominique (TE), Southern California       2009         Canaday, Kameron (LS), Portland State       2016         Childs, Jim (WR), California Poly-San Luis Obispo       1978-80         Clayton, Ralph (WB), Michigan       1981         Crittendon, John (E), Wayne State       1954         DeValve, Seth (TE), Princeton       2020         Duncan, (Uyde (WR), Tennessee       1984-85
Brown, Chadrick (DE), Mississippi 1993-95 Burnstein, Brent (DT), Arizona State 1.997 Gilchrist, George (T), Tennessee State 1.953 Gossett, Colby (DL), Appalachian State (also wore #70) . 2018 Grooms, Elois (DE), Tennessee Tech 1982-85 Hughes, Van (DT), Southwest Texas State 1986 Mallouf, Ray (B), Southern Methodist (also wore #22, 98) . 1941, 46-48 Nunn, Freddie Joe (DE), Mississippi (also wore #50, 58) 1985-93 Owens, Luke (DT), Kent State 1958-65 Painter, Vinston (T/G), Virginia Tech 2017 Rogers, Kendrick (T), Alabama A&M. 2002-03 Simpson, Carl (DE), Florida State 1998 Staysniak, Joe (G), Ohio State 1998 Staysniak, Joe (G), Ohio State 1998 Staysniak, Joe (G), Ohio State 2000-01 Toth, Brett (DL), Army. 2019 Wakefield, Fred (DT/DE), Illinois (also wore #79, 97, 87) . 2001-06 Watford, Earl (T/G), James Madison (also wore #71) 2013-17 Womack, Floyd (G), Mississippi State 2011 Yankowski, Ron (DE), Kansas State 1971-76	Anderson, Ronnie (WR), Allegheny College (Pa.)	Richards, Perry (E), Detroit 1959-60 Summerall, Pat (K/E), Arkansas (also wore #81) 1953-57 Thomas, Ralph (E), San Francisco 1952 Urban, Jerheme (WR), Trinity 2007-09 Ware, Derek (TE), Central State (Okla.) 1992-94 Williams, Jamie (TE), Nebraska 1992-94 Williams, Jamie (TE), Nebraska 1998  86 Baker, Mel (WR), Texas Southern 1976 Ballard, Jake (TE), Ohio State 2013 Brumm, Don (DE), Purdue 1963-69, 72 Byrd, Dominique (TE), Southern California 2009 Canaday, Kameron (LS), Portland State 2016 Childs, Jim (WR), Kilfornia Poly-San Luis Obispo 1978-80 Clayton, Ralph (WR), Michigan 1981 Crittendon, John (E), Wayne State 1954 DeValve, Seth (TE), Princeton 2020 Duncan, Clyde (WR), Tennessee 1984-85 Fann, Chad (TE), Florida A&M (also wore #49) 1993-95 Floyd, John (WR), Northeast Louisiana 1981 Flox, Chas (WR), Furman 1980 Gillnore, Bryan (WR), Midwestern St. (Tex.) (also wore #11) 2000-03
Brown, Chadrick (DE), Mississippi 1993-95 Burnstein, Brent (DT), Arizona State 1.997 Gilchrist, George (T), Tennessee State 1.953 Gossett, Colby (OL), Appalachian State (also wore #70)	Anderson, Ronnie (WR), Allegheny College (Pa.)	Richards, Perry (E), Detroit 1959-60 Summerall, Pat (K/E), Arkansas (also wore #81) 1953-67 Thomas, Ralph (E), San Francisco 1952 Urban, Jerheme (WR), Trinity 2007-09 Ware, Derek (TE), Central State (Okla.) 1992-94 Williams, Jamie (TE), Nebraska 1992-94 Williams, Jamie (TE), Nebraska 1998  86 Baker, Mel (WR), Texas Southern 1976 Ballard, Jake (TE), Ohio State 2013 Brumm, Don (DE), Purdue 1963-69, 72 Byrd, Dominique (TE), Southern California 2000 Canaday, Kameron (LS), Portland State 2016 Childs, Jim (WR), California Poly-San Luis Obispo 1978-80 Clayton, Ralph (WR), Windigan 1981 Clayton, Ralph (WR), Windigan 1981 Cittendon, John (E), Wayne State 1954 DeValve, Seth (TE), Princeton 2020 Duncan, Clyde (WR), Tennessee 1984-85 Fann, Chad (TE), Florida ASM (also wore #49) 1993-95 Floyd, John (WR), Northeast Louisiana 1981 Fox, Chas (WR), Furman 1986 Gillmore, Bryan (WR), Midwestern St. (Tex.) (also wore #11). 2000-03 Heap, Todd (TE), Arizona State. 2011-12
Brown, Chadrick (DE), Mississippi 1933-95 Burnstein, Brent (DT), Arizona State 1.997 Gilchrist, George (T), Tennessee State 1.953 Gossett, Colby (DL), Appalachian State (also wore #70) 2018 Grooms, Elois (DE), Tennessee Tech 1982-85 Hughes, Van (DT), Southwest Texas State 1986 Mallouf, Ray (B), Southern Methodist (also wore #22, 98) 1941, 46-64 Munn, Freddie Joe (DE), Mississippi (also wore #50, 58) 1985-93 Owens, Luke (DT), Kent State 1958-65 Painter, Vinston (T/G), Virginia Tech 2017 Rogers, Kendrick (T), Alabama A&M. 2002-03 Simpson, Carl (DE), Florida State 1998 Staysniak, Joe (G), Ohio State 1998 Staysniak, Joe (G), Ohio State 1998 Tost, Mao (DT), Idaho 2000-01 Toth, Brett (DL), Army 2019 Wakefield, Fred (DT/DE), Illinois (also wore #79, 97, 87) 2001-06 Watford, Earl (T/G), James Madison (also wore #71) 2013-17 Womack, Floyd (G), Mississippi State 2011 Yankowski, Ron (DE), Kansas State 1971-76	Anderson, Ronnie (WR), Allegheny College (Pa.)	Richards, Perry (E), Detroit 1959-60 Summerall, Pat (K/E), Arkansas (also wore #81) 1953-57 Thomas, Ralph (E), San Francisco 1952 Urban, Jerheme (WR), Trinity 2007-09 Ware, Derek (TE), Central State (Okla.) 1992-94 Williams, Jamie (TE), Nebraska 1992-94 Williams, Jamie (TE), Nebraska 1993  86 Baker, Mel (WR), Texas Southern 1976 Ballard, Jake (TE), Ohio State 2013 Brumm, Don (DE), Purdue 1963-69, 712 Byrd, Dominique (TE), Southern California 2009 Canaday, Kameron (LS), Portland State 2016 Childs, Jim (WR), California Poly-San Luis Obispo 1978-80 Clayton, Ralph (WR), Michigan 1991 Crittendon, John (E), Wayne State 1954 DeValve, Seth (TE), Princeton 2002 Duncan, Clyde (WR), Tennessee 1984-85 Fann, Chad (TE), Florida A&M (also wore #49) 1993-95 Floyd, John (WR), Northeast Louisiana 1981 Fox, Chas (WR), Furman 1986 Gilmore, Bryan (WR), Midwestern St. (Tex.) (also wore #11) 2000-03 Heap, Todd (TE), Arizona State. 2011-12 Jefferson, D. C. (TE), Rutgers 2013
Brown, Chadrick (DE), Mississippi 1993-95 Burnstein, Brent (DT), Arizona State 1.997 Gilchrist, George (T), Tennessee State 1.953 Gossett, Colby (OL), Appalachian State (also wore #70)	Anderson, Ronnie (WR), Allegheny College (Pa.)	Richards, Perry (E), Detroit 1959-60 Summerall, Pat (K/E), Arkansas (also wore #81) 1953-67 Thomas, Ralph (E), San Francisco 1952 Urban, Jerheme (WR), Trinity 2007-09 Ware, Derek (TE), Central State (Okla.) 1992-94 Williams, Jamie (TE), Nebraska 1992-94 Williams, Jamie (TE), Nebraska 1998  86 Baker, Mel (WR), Texas Southern 1976 Ballard, Jake (TE), Ohio State 2013 Brumm, Don (DE), Purdue 1963-69, 72 Byrd, Dominique (TE), Southern California 2000 Canaday, Kameron (LS), Portland State 2016 Childs, Jim (WR), California Poly-San Luis Obispo 1978-80 Clayton, Ralph (WR), Windigan 1981 Clayton, Ralph (WR), Windigan 1981 Cittendon, John (E), Wayne State 1954 DeValve, Seth (TE), Princeton 2020 Duncan, Clyde (WR), Tennessee 1984-85 Fann, Chad (TE), Florida ASM (also wore #49) 1993-95 Floyd, John (WR), Northeast Louisiana 1981 Fox, Chas (WR), Furman 1986 Gillmore, Bryan (WR), Midwestern St. (Tex.) (also wore #11). 2000-03 Heap, Todd (TE), Arizona State. 2011-12

Junkin, Trey (TE/LS), Louisiana Tech1996-2001	Poole, Nate (WR), Marshall	Bell, Marcus (DT), Memphis 2001-03
McBride, Adrian (WR), Missouri	Reeves, Walter (TE), Auburn	Cochran, Antonio (DE), Georgia
McInnis, Hugh (E), Southern Mississippi 1960-62	Walczak, Mark (TE), Arizona	Dykes, Keilen (DT), West Virginia 2009-10
Nagler, Gern (E), Santa Clara (also wore #84) 1953, '55-58	Sampson, DeMarco (WR), San Diego State	Faulkner, Jeff (DE), Southern 1991-92
Seals-Jones, Ricky (TE), Texas A&M2017-18	Samuels, Terry (TE), Kentucky (also wore #44) 1994-95	Malveaux, Cameron (LB), Houston2018
Swanson, Eric (WR), Tennessee (also wore #82)	Schwall, Vic (B), Northwestern (also wore #37) 1947-50	Reid, Caraun (DL), Princeton
Thompson, Ken (WR), Utah State	Valles, Hakeem (TE), Monmouth	Sears, Corey (DT), Mississippi State 1999-00
Walters, Troy (WR), Stanford	Weber, Chuck (LB), West Chester State 1956-58	Smith, Antonio (DE), Oklahoma State (also wore #67) 2004-08
	webel, cliuck (LD), west cliester state 1950-56	Williams, Xavier (DT), Northern Iowa
Williams, Karl (WR/PR), Texas A&M Kingsville2004	90	
07		Wilson, Bernard (DT), Tennessee State 1994-98
87	Bullard, Jonathan (DL), Florida 2019-20	Zellner, Peppi (DE), Fort Valley State2004
Brubaker, Dick (E), Ohio State 1955, '57	Campbell, Mark (DT), Florida1997	0.5
Bryant, Chuck (E), Ohio State	Cross, Bill (HB), West Texas State (also wore #20) 1951-53	<u>95</u>
Bush, Steve (TE), Arizona State 2001-03	Dockett, Darnell (DT), Florida State2004-14	Buczkowski, Bob (DT), Pittsburgh1989
Chandler, Al (TE), Oklahoma	McCants, Keith (DE), Alabama	Burke, Thomas (DE), Wisconsin (also wore #60) 1999-02
		Burnett, Victor (DE), Fresno State (also wore #69)
Dimancheff, Babe (B), Purdue	Moore, Alton (DE), Auburn (also wore #69)	
Gray, Earnest (WR), Memphis State	Nkemdiche, Robert (DT), Mississippi 2016-18	Chapura, Dick (DT), Missouri
Hillebrand, Jerry (LB), Colorado	Osborne, Eldonta (LB), Louisiana Tech1990	Dwyer, Nate (DT), Kansas (also wore #72)
Johnson, Troy (WR), Southern	Peko, Sr., Domata (DL), Michigan State	Fotu, Leki (DL), Utah
Joyce, Terry (P), Missouri Southern 1976-77	Procell, Jarrett (DE), Louisiana Tech	Gunter, Rodney (DT), Delaware State 2015-19
	Redding, Corey (DT), Texas	Highsmith, Ali (LB), Louisiana State 2008-09
King, Jeff (TE), Virginia Tech		Kelly, Tommy (DT), Mississippi State
Ladd, Jim (E), Bowling Green1954	Stallings, Robert (TE), Southern Mississippi	King, Kenny (DT), Alabama (also wore #72) 2003-05
McBride, Oscar (TE), Notre Dame (also wore #48) 1995-96	Stowe, Tyronne (LB), Rutgers (also wore #91) 1991-93	
McGill, Eddie (TE), Western Carolina 1982-84	Wadsworth, Andre (DE), Florida State 1998-00	Lumpkin, Ricky (DT), Kentucky
McWilliams, Johnny (TE), Southern California 1996-99	Wilson, Karl (DE), Louisiana State1989	Miller, Jamir (LB), UCLA
Morey, Sean (WR), Brown	,,,	Moses, Quentin (DE), Georgia2007
Newhouse, Reggie (WR), Baylor	91	Ransom, Derrick (DÉ), Cincinnati
		Schobel, Bo (DE), Texas Christian
Niklas, Troy (TE), Notre Dame	Bailey, Rodney (DE), Ohio State	
Ofahengaue, Tevita (TE), Brigham Young	Bryant, Wendell (DT), Wisconsin2002-2004	96
Osborne, Richard (TE), Texas A&M1979	Dogbe, Michael (DL), Temple	
Proehl, Ricky (WR), Wake Forest 1990-94	Gaines, Wendall (TE/DT), Oklahoma State (also wore #89) 1994-95	Blackson, Angelo (DT), Auburn
Ramsey, Ray (B), Bradley	Holliday, Vonnie (DE), North Carolina 2011-12	Johnson, Dennis (DE), Kentucky2002-03
Schleicher, Maury (LB), Penn State	Iwebema, Kenny (DE), Iowa	Kolodziej, Ross (DT), Wisconsin
		Martin, Kareem (DE/LB), North Carolina 2014-17
Snowden, Cal (DE), Indiana	Lunz, Gerry (G), Marquette	McNanie, Sean (DE), San Diego State
Staggs, Jeff (LB), San Diego State 1972-73	Mayowa, Benson (DL), Idaho	Ottis, Brad (DT), Wayne State (Neb.)1996-2000
Swinton, Reggie (WR/KR), Murray State2005	Monaco, Ron (LB), South Carolina1986	Schable, A.J. (FB), South Dakota (also wore #44)2006
Tant, Jay (TE), Northwestern (also wore #84)2000	Moore, Langston (DT), South Carolina 2005-06	
Thaxton, Jim (TE), Tennessee State	Schmidt, George (E), Lewis (also wore #81)1953	Simmons, Clyde (DE), Western Carolina 1994-95
		Smith, Jacquies (DE), Missouri2018
Wakefield, Fred (OT/DE/TE), Illinois (also wore #79, 97) 2001-06	Shaughnessy, Matt (LB), Wisconsin	Talley, Ronald (DE), Deleware 2011-13
Williams, Maxx (TE), Minnesota2019-	Slater, Fred (T), Iowa (also wore #14, 47) 1926-31	Truluck, R-Kal (DE), SUNY-Cortland
OO (Detired)	Stinson, Ed (DT), Alabama (also wore #72) 2014-16	Williams, Chris (DL), American International1991
88 (Retired)	Stowe, Tyronne (LB), Rutgers (also wore #90) 1991-93	Williams, Willie (T), Louisiana State (also wore #60) 1990-92
Burkett, Jeff (E), Louisiana State (also wore #35, 89) 1947	Swinger, Rashod (DT), Rutgers	wittialis, wittle (1), Louisialia State (also wore #00) 1990-92
Cain, J.V. (WR/TE), Colorado (honored with number retirement)	J-, ( ,,J	
		97
	92	97
1974-77	92 Persi Portrand (NE) Matra Dama 2007 00	Alexander, Lorenzo (LB), California 2013-14
Hyatt, Freddie (WR), Auburn	Berry, Bertrand (DE), Notre Dame 2004-09	
Hyatt, Freddie (WR), Auburn	Berry, Bertrand (DE), Notre Dame	Alexander, Lorenzo (LB), California 2013-14
Hyatt, Freddie (WR), Auburn       1968-72         Kuharich, Joe (G), Notre Dame (also wore #17)       1940-41, '45         Puplis, Andy (B), Notre Dame       1943	Berry, Bertrand (DE), Notre Dame         2004-09           Cousins, Jomo (DE), Florida A&M         1998           England, Eric (DE), Texas A&M         1994-96	Alexander, Lorenzo (LB), California
Hyatt, Freddie (WR), Auburn	Berry, Bertrand (DE), Notre Dame	Alexander, Lorenzo (LB), California 2013-14 Allen, Zach (DL), Boston College (also wore #94) 2019- Busler, Ray (T), Marquette (also wore #43) 1940-41, '45 Hooks, Bryan (DT), Arizona State 1994
Hyatt, Freddie (WR), Auburn       1968-72         Kuharich, Joe (G), Notre Dame (also wore #17)       1940-41, '45         Puplis, Andy (B), Notre Dame       1943         Randle, Sonny (WR), Viriginia       1959-66	Berry, Bertrand (DE), Notre Dame         2004-09           Cousins, Jomo (DE), Florida A&M         1998           England, Eric (DE), Texas A&M         1994-96           Gardeck, Dennis (LB), Sioux Falls (also wore #42)         2018-	Alexander, Lorenzo (LB), California       2013-14         Allen, Zach (DL), Boston College (also wore #94)       2019-         Busler, Ray (T), Marquette (also wore #43)       1940-41, '45         Hooks, Bryan (DT), Arizona State       1994         Hyche, Steve (LB), Livingston       1991-93
Hyatt, Freddie (WR), Auburn     1968-72       Kuharich, Joe (G), Notre Dame (also wore #17)     1940-41, '45       Puplis, Andy (B), Notre Dame     1943       Randle, Sonny (WR), Virginia     1959-66       Sagely, Floyd (E), Arkansas     1957	Berry, Bertrand (DE), Notre Dame         2004-09           Cousins, Jomo (DE), Florida A&M         1.998           England, Eric (DE), Texas A&M         1994-96           Gardeck, Dennis (LB), Sioux Falls (also wore #42)         .2018-           Kerr, Zach (DL), Delaware         .2019	Alexander, Lorenzo (LB), California       2013-14         Allen, Zach (DL), Boston College (also wore #94)       .2019-         Busler, Ray (T), Marquette (also wore #43)       .1940-41, '45         Sos, Bryan (DT), Arizona State       .1994         Hyche, Steve (LB), Livingston       .1991-93         Maumalanga, Chris (DT), Kansas       .1995-96
Hyatt, Freddie (WR), Auburn       1968-72         Kuharich, Joe (G), Notre Dame (also wore #17)       1940-41, '45         Puplis, Andy (B), Notre Dame       1943         Randle, Sonny (WR), Viriginia       1959-66	Berry, Bertrand (DE), Notre Dame         2004-09           Cousins, Jomo (DE), Florida A&M         .1998           England, Eric (DE), Texas A&M         .1994-96           Gardeck, Dennis (LB), Sioux Falls (also wore #42)         .2018-           Kerr, Zach (DL), Delaware         .2019           Lawrence, Rashard (DL), LSU         .2020-	Alexander, Lorenzo (LB), California       2013-14         Allen, Zach (DL), Boston College (also wore #94)       2019-         Busler, Ray (T), Marquette (also wore #43)       1940-41, "45         Hooks, Bryan (DT), Arizona State       1994         Hyche, Steve (LB), Livingston       1991-93         Maumalanga, Chris (DT), Kansas       1995-96         Mauro, Josh (DE/DT), Stanford (also wore #73)       2014-17
Hyatt, Freddie (WR), Auburn     1968-72       Kuharich, Joe (G), Notre Dame (also wore #17)     1940-41, '45       Puplis, Andy (B), Notre Dame     1943       Randle, Sonny (WR), Virginia     1959-66       Sagely, Floyd (E), Arkansas     1957       Sutch, George, (B), Temple     1946	Berry, Bertrand (DE), Notre Dame         2004-09           Cousins, Jomo (DE), Florida A&M         1998           England, Eric (DE), Texas A&M         1994-96           Gardeck, Dennis (LB), Sioux Falls (also wore #42)         2018-           Kerr, Zach (DL), Delaware         2019           Lawrence, Rashard (DL), LSU         2020-           Manley, Dexter (DE), Oklahoma State         1990	Alexander, Lorenzo (LB), California       2013-14         Allen, Zach (DL), Boston College (also wore #94)       2019-         Busler, Ray (T), Marquette (also wore #43)       1940-41, '45         Hooks, Bryan (DT), Arizona State       1994-         Hyche, Steve (LB), Livingston       1991-93         Maumalanga, Chris (DT), Kansas       1995-96         Mauro, Josh (DE/DT), Stanford (also wore #73)       2014-17         Pace, Calvin (DE/LB), Wake Forest (also wore #79)       2003-07
Hyatt, Freddie (WR), Auburn 1968-72 Kuharich, Joe (G), Notre Dame (also wore #17) 1940-41, '45 Puplis, Andy (B), Notre Dame 1943 Randle, Sonny (WR), Virginia 1959-66 Sagely, Floyd (E), Arkansas 1957 Sutch, George, (B), Temple 1946	Berry, Bertrand (DE), Notre Dame         2004-09           Cousins, Jomo (DE), Florida A&M         1.998           England, Eric (DE), Texas A&M         1994-96           Gardeck, Dennis (LB), Sioux Falls (also wore #42)         2018-           Kerr, Zach (DL), Delaware         2019           Lawrence, Rashard (DL), LSU         2020-           Manley, Dexter (DE), Oklahoma State         1990           Rubio, Angel (DT), Southeast Missouri State         1999	Alexander, Lorenzo (LB), California       2013-14         Allen, Zach (DL), Boston College (also wore #94)       2019-         Busler, Ray (T), Marquette (also wore #43)       1940-41, 45         Hooks, Bryan (DT), Arizona State       1994-         Hyche, Steve (LB), Livingston       1991-93         Maumalanga, Chris (DT), Kansas       1995-96         Mauro, Josh (DF/DT), Stanford (also wore #73)       2014-17         Pace, Calvin (DE/LB), Wake Forest (also wore #79)       2003-07         Philips, Jordan (DL), Oklahoma.       2020-
Hyatt, Freddie (WR), Auburn 1968-72 Kuharich, Joe (G), Notre Dame (also wore #17) 1940-41, '45 Puplis, Andy (B), Notre Dame. 1943 Randle, Sony (WR), Virginia 1959-66 Sagely, Floyd (E), Arkansas 1957 Sutch, George, (B), Temple 1946  89 Anderson, Warren (WR), West Virginia State 1978	Berry, Bertrand (DE), Notre Dame 2004-09	Alexander, Lorenzo (LB), California         2013-14           Allen, Zach (DL), Boston College (also wore #94)         . 2019-           Busler, Ray (T), Marquette (also wore #43)         . 1940-41, '45           Hooks, Bryan (DT), Arizona State         . 1994           Hyche, Steve (LB), Livingston         1991-93           Maumalanga, Chris (DT), Kansas         1995-96           Mauro, Josh (DF/DT), Stanford (also wore #73)         2014-17           Pace, Calvin (DE/LB), Wake Forest (also wore #79)         2003-07           Philips, Jordan (DL), Oklahoma.         . 2020-           Rice, Simeon (DE), Illinois (also wore #79)         1996-00
Hyatt, Freddie (WR), Auburn 1968-72 Kuharich, Joe (G), Notre Dame (also wore #17) 1940-41, '45 Puplis, Andy (B), Notre Dame . 1943 Randle, Sonny (WR), Viriginia 1959-66 Sagely, Floyd (E), Arkansas 1957 Sutch, George, (B), Temple 1946  89 Anderson, Warren (WR), West Virginia State . 1978 Baylis, Evan (TE), Oregon 2020	Berry, Bertrand (DE), Notre Dame	Alexander, Lorenzo (LB), California       2013-14         Allen, Zach (DL), Boston College (also wore #94)       2019-         Busler, Ray (T), Marquette (also wore #43)       1940-41, 45         Hooks, Bryan (DT), Arizona State       1994-         Hyche, Steve (LB), Livingston       1991-93         Maumalanga, Chris (DT), Kansas       1995-96         Mauro, Josh (DF/DT), Stanford (also wore #73)       2014-17         Pace, Calvin (DE/LB), Wake Forest (also wore #79)       2003-07         Philips, Jordan (DL), Oklahoma.       2020-
Hyatt, Freddie (WR), Auburn 1968-72 Kuharich, Joe (G), Notre Dame (also wore #17) 1940-41, '45 Puplis, Andy (B), Notre Dame . 1943 Randle, Sonny (WR), Virginia 1959-66 Sagely, Floyd (E), Arkansas 1957 Sutch, George, (B), Temple 1946  89 Anderson, Warren (WR), West Virginia State 1978 Baylis, Evan (TE), Oregon 2020 Beach, Pat (TE), Washington 1993	Berry, Bertrand (DE), Notre Dame	Alexander, Lorenzo (LB), California         2013-14           Allen, Zach (DL), Boston College (also wore #94)         . 2019-           Busler, Ray (T), Marquette (also wore #43)         . 1940-41, '45           Hooks, Bryan (DT), Arizona State         . 1994           Hyche, Steve (LB), Livingston         1991-93           Maumalanga, Chris (DT), Kansas         1995-96           Mauro, Josh (DF/DT), Stanford (also wore #73)         2014-17           Pace, Calvin (DE/LB), Wake Forest (also wore #79)         2003-07           Philips, Jordan (DL), Oklahoma.         . 2020-           Rice, Simeon (DE), Illinois (also wore #79)         1996-00
Hyatt, Freddie (WR), Auburn 1968-72 Kuharich, Joe (G), Notre Dame (also wore #17) 1940-41, '45 Puplis, Andy (B), Notre Dame . 1943 Randle, Sonny (WR), Viriginia 1959-66 Sagely, Floyd (E), Arkansas 1957 Sutch, George, (B), Temple 1946  89 Anderson, Warren (WR), West Virginia State . 1978 Baylis, Evan (TE), Oregon 2020	Berry, Bertrand (DE), Notre Dame	Alexander, Lorenzo (LB), California         2013-14           Allen, Zach (DL), Boston College (also wore #94)         2019-           Busler, Ray (T), Marquette (also wore #43)         1940-41, '45           Hooks, Bryan (DT), Arizona State         1994-91           Hyche, Steve (LB), Livingston         1991-93           Mauralanga, Chris (DT), Kansas         1995-96           Mauro, Josh (DF/DT), Stanford (also wore #73)         2014-17           Pace, Calvin (DE/LB), Wake Forest (also wore #79)         2003-07           Philips, Jordan (DL), Oklahoma         2020-           Rice, Simeon (DE), Illinois (also wore #79)         1996-00           Robinson, Bryan (DT), Fresno State         2008-10           Smith, Garrison (DT), Georgia         2018
Hyatt, Freddie (WR), Auburn 1968-72 Kuharich, Joe (G), Notre Dame (also wore #17) 1940-41, '45 Puplis, Andy (B), Notre Dame 1943 Randle, Sonny (WR), Virginia 1959-66 Sagely, Floyd (E), Arkansas 1957 Sutch, George, (B), Temple 1946  89 Anderson, Warren (WR), West Virginia State 1978 Baylis, Evan (TE), Oregon 2020 Beach, Pat (TE), Washington 1993 Beckman, Tom (DE), Michigan 1972	Berry, Bertrand (DE), Notre Dame	Alexander, Lorenzo (LB), California         2013-14           Allen, Zach (DL), Boston College (also wore #94)         2019-           Busler, Ray (T), Marquette (also wore #43)         1940-41, '45           Hooks, Bryan (DT), Arizona State         1994           Hyche, Steve (LB), Livingston         1991-93           Maumalanga, Chris (DT), Kansas         1995-96           Mauro, Josh (DF/DT), Stanford (also wore #73)         2014-17           Pace, Calvin (DE/LB), Wake Forest (also wore #79)         2003-07           Philips, Jordan (DL), Oklahoma.         2020-           Rice, Simeon (DE), Illinois (also wore #79)         1996-00           Robinson, Bryan (DT), Fresno State         2008-10           Smith, Garrison (DT), Georgia.         2018           Spachman, Chris (DE), Nebraska         1988
Hyatt, Freddie (WR), Auburn 1968-72 Kuharich, Joe (G), Notre Dame (also wore #17) 1940-41, '45 Puplis, Andy (B), Notre Dame. 1943 Randle, Sonny (WR), Virginia 1959-66 Sagely, Floyd (E), Arkansas 1957 Sutch, George, (B), Temple 1946  89 Anderson, Warren (WR), West Virginia State 1978 Baylis, Evan (TE), Oregon 2020 Beach, Pat (TE), Washington 1993 Beckman, Tom (DE), Michigan 1972 Bergen, Adam (TE), Lehigh 2005-06	Berry, Bertrand (DE), Notre Dame	Alexander, Lorenzo (LB), California         2013-14           Allen, Zach (DL), Boston College (also wore #94)         2019-           Busler, Ray (T), Marquette (also wore #43)         1940-41, '45           Hooks, Bryan (DT), Arizona State         1994-91           Hyche, Steve (LB), Livingston         1991-93           Mauralanga, Chris (DT), Kansas         1995-96           Mauro, Josh (DF/DT), Stanford (also wore #73)         2014-17           Pace, Calvin (DE/LB), Wake Forest (also wore #79)         2003-07           Philips, Jordan (DL), Oklahoma         2020-           Rice, Simeon (DE), Illinois (also wore #79)         1996-00           Robinson, Bryan (DT), Fresno State         2008-10           Smith, Garrison (DT), Georgia         2018
Hyatt, Freddie (WR), Auburn 1968-72 Kuharich, Joe (G), Notre Dame (also wore #17) 1940-41, '45 Puplis, Andy (B), Notre Dame . 1943 Randle, Sonny (WR), Viriginia 1959-66 Sagely, Floyd (E), Arkansas 1957 Sutch, George, (B), Temple 1946  89 Anderson, Warren (WR), West Virginia State 1978 Baylis, Evan (TE), Oregon 2020 Beach, Pat (TE), Washington 1993 Beckman, Tom (DE), Michigan 1972 Bergen, Adam (TE), Lehigh 2005-06 Boso, Cap (TE), Illinois 1986	Berry, Bertrand (DE), Notre Dame	Alexander, Lorenzo (LB), California         2013-14           Allen, Zach (DL), Boston College (also wore #94)         2019-           Busler, Ray (T), Marquette (also wore #43)         1940-41, '45           Hooks, Bryan (DT), Arizona State         1994-194           Hyche, Steve (LB), Livingston         1991-93           Maumalanga, Chris (DT), Kansas         1995-96           Mauro, Josh (DE/DT), Stanford (also wore #79)         2003-07           Philips, Jordan (DL), Vlaklaoma.         2020-           Rice, Simeon (DE/LB), Wake Forest (also wore #79)         1996-00           Robinson, Bryan (DT), Fresno State         2008-10           Smith, Garrison (DT), Georgia.         2018           Spachman, Chris (DE), Nebraska         1988           Wakefield, Fred (01/DE/TE), Illinois (also wore #78, 79, 87)         2001-06
Hyatt, Freddie (WR), Auburn 1968-72 Kuharich, Joe (G), Notre Dame (also wore #17) 1940-41, '45 Puplis, Andy (B), Notre Dame . 1943 Randle, Sonny (WR), Virginia 1959-66 Sagely, Floyd (E), Arkansas 1957 Sutch, George, (B), Temple 1946  89 Anderson, Warren (WR), West Virginia State 1978 Baylis, Evan (TE), Oregon 2020 Beach, Pat (TE), Washington 1993 Beckman, Tom (DE), Michigan 1972 Bergen, Adam (TE), Lehigh 2005-06 Boso, Cap (TE), Illinois 1980 Boston, David (WR), Ohio State 1999-02	Berry, Bertrand (DE), Notre Dame	Alexander, Lorenzo (LB), California 2013-14 Allen, Zach (DL), Boston College (also wore #94) 2019- Busler, Ray (T), Marquette (also wore #43) 1940-41, '45 Hooks, Bryan (DT), Arizona State
Hyatt, Freddie (WR), Auburn 1968-72 Kuharich, Joe (G), Notre Dame (also wore #17) 1940-41, '45 Puplis, Andy (B), Notre Dame. 1943 Randle, Sonny (WR), Virginia 1959-66 Sagety, Floyd (E), Arkansas 1957 Sutch, George, (B), Temple 1946  89 Anderson, Warren (WR), West Virginia State 1948 Baylis, Evan (TE), Oregon 2020 Beach, Pat (TE), Washington 1993 Beckman, Tom (DE), Michigan 1972 Bergen, Adam (TE), Lehigh 2005-06 Boso, Cap (TE), Illinois 1989 Botton, David (WR), Ohio State 1999-02 Brock, Fred (WR), Southern Mississippi 1996-88	Berry, Bertrand (DE), Notre Dame	Alexander, Lorenzo (LB), California 2013-14 Allen, Zach (DL), Boston College (also wore #94) 2019- Busler, Ray (T), Marquette (also wore #94) 1940-41, '45 Hooks, Bryan (DT), Arizona State 1994 Hyche, Steve (LB), Livingston 1991-93 Maumalanga, Chris (DT), Kansas 1995-96 Mauro, Josh (DE/DT), Stanford (also wore #73) 2014-17 Pace, Calvin (DE/LB), Wake Forest (also wore #79) 2003-07 Philips, Jordan (DL), Oklahoma 2020- Rice, Simeon (DE), Illinois (also wore #79) 1996-00 Robinson, Bryan (DT), Fresno State 2008-10 Smith, Garrison (DT), Georgia 2018-198 Bayleheld, Fred (OT/DE/TE), Illinois (also wore #78, 79, 87) 2001-06  98 Davis, Russell (DT), North Carolina 2000-05
Hyatt, Freddie (WR), Auburn 1968-72 Kuharich, Joe (G), Notre Dame (also wore #17) 1940-41, '45 Puplis, Andy (B), Notre Dame . 1943 Randle, Sonny (WR), Viriginia 1959-66 Sagely, Floyd (E), Arkansas 1957 Sutch, George, (B), Temple 1946  89 Anderson, Warren (WR), West Virginia State 1948 Baylis, Evan (TE), Oregon 2020 Beach, Pat (TE), Washington 1993 Beckman, Tom (DD, Michigan 1972 Bergen, Adam (TE), Lehigh 2005-06 Boso, Cap (TE), Illinois 1986 Boston, David (WR), Ohio State 1999-02 Brock, Fred (WR), Southern Mississippi 1996-98 Brown, Robert (TE), Alcorn & M.	Berry, Bertrand (DE), Notre Dame	Alexander, Lorenzo (LB), California       2013-14         Allen, Zach (DL), Boston College (also wore #94)       . 2019-         Busler, Ray (T), Marquette (also wore #43)       . 1940-41, '45         Hooks, Bryan (DT), Arizona State       . 1994         Hyche, Steve (LB), Livingston       . 1991-93         Maumalanga, Chris (DT), Kansas       . 1995-96         Mauro, Josh (DE/DT), Stanford (also wore #73)       . 2014-17         Pace, Calvin (DE/LB), Wake Forest (also wore #79)       . 2003-07         Philips, Jordan (DL), Oklahoma.       . 2020-07         Robinson, Bryan (DT), Fresno State       . 2008-10         Smith, Garrison (DT), Georgia.       . 2018         Spachman, Chris (DE), Nebraska       . 1988         Wakefield, Fred (07/DE/TE), Illimois (also wore #78, 79, 87)       . 2001-05         Pavis, Russell (DT), North Carolina       . 2000-05         Eason, Nick (DT), Clemson       . 2011-12
Hyatt, Freddie (WR), Auburn 1968-72 Kuharich, Joe (G), Notre Dame (also wore #17) 1940-41, '45 Puplis, Andy (B), Notre Dame. 1943 Randle, Sonny (WR), Virignia 1959-66 Sagely, Floyd (E), Arkansas 1957 Sutch, George, (B), Temple 1946  89 Anderson, Warren (WR), West Virginia State. 1978 Baylis, Evan (TE), Oregon 2020 Beach, Pat (TE), Washington 1993 Beckman, Tom (DE), Michigan 1972 Bergen, Adam (TE), Lehigh 2005-06 Boso, Cap (TE), Illinois 1986 Boston, David (WR), Ohio State 1999-02 Brock, Fred (WR), Southerm Mississippi 1996-98 Brown, Robert (TE), Alcorn A&M. 1969-70 Burkett, Jeff (E), Louisiana State (also wore #35, 88) 1947	Berry, Bertrand (DE), Notre Dame	Alexander, Lorenzo (LB), California 2013-14 Allen, Zach (DL), Boston College (also wore #94) 2019- Busler, Ray (T), Marquette (also wore #43) 1940-41, '45 Hooks, Bryan (DT), Arizona State 1994 Hyche, Steve (LB), Livingston 1995-96 Maumalanga, Chris (DT), Kansas 1995-96 Mauro, Josh (DE/DT), Stanford (also wore #73) 2014-17 Pace, Calvin (DE/LB), Wake Forest (also wore #79) 2003-07 Philips, Jordan (DL), Oklahoma 2020- Rice, Simeon (DE), Illinois (also wore #79) 1996-00 Robinson, Bryan (DT), Fresno State 2008-10 Smith, Garrison (DT), Georgia 2018 Spachman, Chris (DE), Nebraska 1988 Wakefield, Fred (OT/DE/TE), Illinois (also wore #78, 79, 87) 2001-06  98 Davis, Russell (DT), North Carolina 2000-05 Eason, Nick (DT), Clemson 2011-12 Hairston, Carl (DT), Maryland-Eastern Shore 1990
Hyatt, Freddie (WR), Auburn 1968-72 Kuharich, Joe (G), Notre Dame (also wore #17) 1940-41, '45 Puplis, Andy (B), Notre Dame . 1943 Randle, Sonny (WR), Viriginia 1959-66 Sagely, Floyd (E), Arkansas 1957 Sutch, George, (B), Temple 1946  89 Anderson, Warren (WR), West Virginia State 1948 Baylis, Evan (TE), Oregon 2020 Beach, Pat (TE), Washington 1993 Beckman, Tom (DD, Michigan 1972 Bergen, Adam (TE), Lehigh 2005-06 Boso, Cap (TE), Illinois 1986 Boston, David (WR), Ohio State 1999-02 Brock, Fred (WR), Southern Mississippi 1996-98 Brown, Robert (TE), Alcorn & M.	Berry, Bertrand (DE), Notre Dame	Alexander, Lorenzo (LB), California 2013-14 Allen, Zach (DL), Boston College (also wore #94) 2019- Busler, Ray (T), Marquette (also wore #43) 1940-41, '45 Hooks, Bryan (DT), Arizona State 1994 Hyche, Steve (LB), Livingston 1995-96 Maumalanga, Chris (DT), Kansas 1995-96 Mauro, Josh (DE/DT), Stanford (also wore #73) 2014-17 Pace, Calvin (DE/LB), Wake Forest (also wore #79) 2003-07 Philips, Jordan (DL), Oklahoma 2020- Rice, Simeon (DE), Illinois (also wore #79) 1996-00 Robinson, Bryan (DT), Fresno State 2008-10 Smith, Garrison (DT), Georgia 2018 Spachman, Chris (DE), Nebraska 1988 Wakefield, Fred (OT/DE/TE), Illinois (also wore #78, 79, 87) 2001-06  98 Davis, Russell (DT), North Carolina 2000-05 Eason, Nick (DT), Clemson 2011-12 Hairston, Carl (DT), Maryland-Eastern Shore 1990
Hyatt, Freddie (WR), Auburn 1968-72 Kuharich, Joe (G), Notre Dame (also wore #17) 1940-41, '45 Puplis, Andy (B), Notre Dame. 1943 Randle, Sonny (WR), Virginia 1959-66 Sagety, Floyd (E), Arkansas 1957 Sutch, George, (B), Temple 1946  89 Anderson, Warren (WR), West Virginia State 1946  89 Baylis, Evan (TE), Oregon 2020 Beach, Pat (TE), Washington 1993 Beckman, Tom (DE), Michigan 1972 Bergen, Adam (TE), Lehigh 2005-06 Boso, Cap (TE), Illinois 1986 Boston, David (WR), Ohio State 1999-02 Brock, Fred (WR), Southern Mississippi 1996-98 Brown, Robert (TE), Alcorn A&M 1969-70 Burkett, Jeff (E), Lucisiana State (also wore #35, 88) . 1947 Carlson, John (TE), Notro Dame 2014	Berry, Bertrand (DE), Notre Dame	Alexander, Lorenzo (LB), California       2013-14         Allen, Zach (DL), Boston College (also wore #94)       . 2019-         Busler, Ray (T), Marquette (also wore #43)       . 1940-41, '45         Hooks, Bryan (DT), Arizona State       . 1994         Hyche, Steve (LB), Livingston       . 1991-93         Maumalanga, Chris (DT), Kansas       . 1995-96         Mauro, Josh (DE/DT), Stanford (also wore #73)       . 2014-17         Pace, Calvin (DE/LB), Wake Forest (also wore #79)       . 2003-07         Philips, Jordan (DL), Oklahoma.       . 2020-07         Robinson, Bryan (DT), Fresno State       . 2008-10         Smith, Garrison (DT), Georgia.       . 2018         Spachman, Chris (DE), Nebraska       . 1988         Wakefield, Fred (07/DE/TE), Illimois (also wore #78, 79, 87)       . 2001-05         Pavis, Russell (DT), North Carolina       . 2000-05         Eason, Nick (DT), Clemson       . 2011-12
Hyatt, Freddie (WR), Auburn 1968-72 Kuharich, Joe (G), Notre Dame (also wore #17) 1940-41, '45 Puplis, Andy (B), Notre Dame . 1943 Randle, Sonny (WR), Viriginia 1959-66 Sagely, Floyd (E), Arkansas 1957 Sutch, George, (B), Temple 1946  89 Anderson, Warren (WR), West Virginia State . 1978 Baylis, Evan (TE), Oregon 2020 Beach, Pat (TE), Washington 1993 Beckman, Tom (DE), Michigan 1972 Bergen, Adam (TE), Lehigh 2005-06 Boso, Cap (TE), Illinois 1986 Boston, David (WR), Ohio State 1999-02 Browk, Fred (WR), Southern Mississippi 1996-88 Brown, Robert (TE), Alcorn A&M. 1969-70 Burkett, Jeff (E), Louisiana State (also wore #35, 88) 1947 Carlson, John (TE), Notre Dame 2003	Berry, Bertrand (DE), Notre Dame	Alexander, Lorenzo (LB), California         2013-14           Allen, Zach (DL), Boston College (also wore #94)         2019-           Busler, Ray (T), Marquette (also wore #43)         1940-41, '45           Hooks, Bryan (DT), Arizona State         1994           Hyche, Steve (LB), Livingston         1991-93           Maumalanga, Chris (DT), Kansas         1995-96           Mauro, Josh (DE/DT), Stanford (also wore #73)         2014-17           Pace, Calvin (DE/LB), Wake Forest (also wore #79)         2003-07           Philips, Jordan (DL), Oklahoma.         2020-07           Robinson, Bryan (DT), Fresno State         2008-10           Smith, Garrison (DT), Georgia.         2018           Spachman, Chris (DE), Nebraska         1988           Wakefield, Fred (0T/DE/TE), Illinois (also wore #78, 79, 87)         2001-05           Eason, Nick (DT), Clemson         2011-12           Hairston, Carl (DT), Maryland-Eastern Shore         1990           Mallouf, Ray (B), Southern Methodist (also wore #22, 78). 1941, '46-48
Hyatt, Freddie (WR), Auburn 1968-72 Kuharich, Joe (G), Notre Dame (also wore #17) 1940-41, '45 Puplis, Andy (B), Notre Dame . 1943 Randle, Sonny (WR), Viriginia 1959-66 Sagely, Floyd (E), Arkansas 1957 Sutch, George, (B), Temple 1946  89  Anderson, Warren (WR), West Virginia State 1978 Baylis, Evan (TE), Oregon 2020 Beach, Pat (TE), Oregon 2020 Beach, Pat (TE), Washington 1993 Beckman, Tom (DE), Michigan 1972 Bergen, Adam (TE), Lehigh 2005-06 Boso, Cap (TE), Illinois 1986 Boston, David (WR), Ohio State 1999-02 Brock, Fred (WR), Southern Mississippi 1996-98 Brown, Robert (TE), Alcrom A&M 1969-70 Burkett, Jeff (E), Louisiana State (also wore #35, 88) 1947 Carlson, John (TE), Notre Dame 2014 Foster, Larry (WR), Louisiana State (also wore #31, 1994-95 Gaines, Wendall (TE/DT), Oklahoma State (also wore #31, 1994-95	Berry, Bertrand (DE), Notre Dame	Alexander, Lorenzo (LB), California 2013-14 Allen, Zach (DL), Boston College (also wore #94) 2019- Busler, Ray (T), Marquette (also wore #43) 1940-41, '45 Hooks, Bryan (DT), Arizona State 1994 Hyche, Steve (LB), Livingston 1991-93 Maumalanga, Chris (DT), Kansas 1995-96 Mauro, Josh (DE/DT), Stanford (also wore #73) 2014-17 Pace, Calvin (DE/LB), Wake Forest (also wore #79) 2003-07 Philips, Jordan (DL), Oklahoma 2020- Rice, Simeon (DE), Illinois (also wore #79) 1996-00 Robinson, Bryan (DT), Fresno State 2008-10 Smith, Garrison (DT), Georgia 2018 Spachman, Chris (DE), Nebraska 1988 Wakefield, Fred (OT/DE/TE), Illinois (also wore #78, 79, 87) 2001-06  98 Davis, Russell (DT), North Carolina 2000-05 Eason, Nick (DT), Clemson 2011-12 Hairston, Carl (DT), Maryland-Eastern Shore 1990 Mallouf, Ray (B), Southern Methodist (also wore #22, 78) 1941, '46-48 Peters, Corey (DL), Kentucky 2015-20
Hyatt, Freddie (WR), Auburn 1968-72 Kuharich, Joe (G), Notre Dame (also wore #17) 1940-41, '45 Puplis, Andy (B), Notre Dame. 1943 Randle, Sonny (WR), Virginia 1959-66 Sagely, Floyd (E), Arkansas 1957 Sutch, George, (B), Temple 1946  89 Anderson, Warren (WR), West Virginia State 1946  89 Baylis, Evan (TE), Oregon 2020 Beach, Pat (TE), Washington 1993 Beckman, Tom (DE), Michigan 1972 Bergen, Adam (TE), Lehigh 2005-06 Boso, Cap (TE), Illinois 1986 Boston, David (WR), Ohio State 1999-02 Brock, Fred (WR), Southern Mississippi 1996-98 Brown, Robert (TE), Alcorn A&M 1969-70 Burkett, Jeff (E), Louisiana State (also wore #35, 88) 1947 Carlson, John (TE), Notre Dame 2014 Foster, Larry (WR), Louisiana State 2003 Gaines, Wendall (TE/DT), Oklahoma State (also wore #91) 1994-91 Harris, William (TE), Bishop 1987	Berry, Bertrand (DE), Notre Dame	Alexander, Lorenzo (LB), California 2013-14 Allen, Zach (DL), Boston College (also wore #94) 2019- Busler, Ray (T), Marquette (also wore #94) 1940-41, '45 Hooks, Bryan (DT), Arizona State 1994 Hyche, Steve (LB), Livingston 1995-96 Maumalanga, Chris (DT), Kansas 1995-96 Mauro, Josh (DE/DT), Stanford (also wore #73) 2014-17 Pace, Calvin (DE/LB), Wake Forest (also wore #79) 2003-07 Philips, Jordan (DL), Oklahoma 2020- Rice, Simeon (DE), Illinois (also wore #79) 1996-00 Robinson, Bryan (DT), Fresno State 2008-10 Smith, Garrison (DT), Georgia 2018 Spachman, Chris (DE), Nebraska 1988 Wakefield, Fred (OT/DE/TE), Illinois (also wore #78, 79, 87) 2001-06  98 Davis, Russell (DT), North Carolina 2000-05 Eason, Nick (DT), Clemson 2011-12 Hairston, Carl (DT), Maryland-Eastern Shore 1990 Mallouf, Ray (B), Southern Methodist (also wore #22, 78) 1941, '46-48 Peters, Corey (DL), Kentucky 2015-20 Rucker, Frostee (DE/DT), Southern California (also wore #92) 2013-17
Hyatt, Freddie (WR), Auburn 1968-72 Kuharich, Joe (G), Notre Dame (also wore #17) 1940-41, '45 Puplis, Andy (B), Notre Dame. 1943 Randle, Sonny (WR), Virginia 1959-66 Sagely, Floyd (E), Arkansas 1957 Sutch, George, (B), Temple 1946  89 Anderson, Warren (WR), West Virginia State 1946  89 Baylis, Evan (TE), Oregon 2020 Beach, Pat (TE), Washington 1933 Beckman, Tom (DE), Michigan 1932 Bergen, Adam (TE), Lehigh 2005-06 Boso, Cap (TE), Illinois 1938 Boston, David (WR), Ohio State 1999-02 Brock, Fred (WR), Southern Mississippi 1996-98 Brown, Robert (TE), Alcorn A&M. 1969-70 Burkett, Jeff (E), Louisiana State (also wore #35, 88) 1947 Carlson, John (TE), Notro Dame 2014 Foster, Larry (WR), Louisiana State (also wore #91) 1994-95 Harris, William (TE), Bishop 1987 Hayes, Jarius (TE), North Alabama (also wore #48) 1996, '98 Hayes, Jarius (TE), North Alabama (also wore #48) 1996, '98	Berry, Bertrand (DE), Notre Dame	Alexander, Lorenzo (LB), California 2013-14 Allen, Zach (DL), Boston College (also wore #94) 2019- Busler, Ray (T), Marquette (also wore #43) 1940-41, '45 Hooks, Bryan (DT), Arizona State 1994 Hyche, Steve (LB), Livingston 1991-93 Maumalanga, Chris (DT), Kansas 1995-96 Mauro, Josh (DE/DT), Stanford (also wore #73) 2014-17 Pace, Calvin (DE/LB), Wake Forest (also wore #79) 2003-07 Philips, Jordan (DL), Oklahoma 2020- Rice, Simeon (DE), Illinois (also wore #79) 1996-00 Robinson, Bryan (DT), Fresno State 2008-10 Smith, Garrison (DT), Georgia 2018 Spachman, Chris (DE), Nebraska 1988 Wakefield, Fred (0T/DE/TE), Illinois (also wore #78, 79, 87) 2001-06  98 Davis, Russell (DT), North Carolina 2000-05 Eason, Nick (DT), Clemson 2011-12 Hairston, Carl (DT), Maryland-Eastern Shore 1990 Mallouf, Ray (B), Southern Methodist (also wore #22, 78) 1941, '46-48 Peters, Corey (DL), Kentucky 2015-20 Rucker, Frostee (DE/DT), Southern California (also wore #92) 2013-17 Swann, Eric (DL), None 1991-99
Hyatt, Freddie (WR), Auburn 1968-72 Kuharich, Joe (G), Notre Dame (also wore #17) 1940-41, '45 Puplis, Andy (B), Notre Dame . 1943 Randle, Sonny (WR), Viriginia 1959-66 Sagely, Floyd (E), Arkansas 1957 Sutch, George, (B), Temple 1946  89 Anderson, Warren (WR), West Virginia State . 1978 Baylis, Evan (TE), Oregon 2020 Beach, Pat (TE), Washington 1993 Beckman, Tom (DP), Michigan 1972 Bergen, Adam (TE), Lehigh 2005-06 Boso, Cap (TE), Illinois 1986 Boston, David (WR), Ohio State 1999-02 Brown, Robert (TE), Alcorn A&M. 1969-70 Burkett, Jeff (E), Louisiana State (also wore #35, 88) 1947 Carlson, John (TE), Notre Dame 2014 Garies, Wendall (TE/DT), Oklahoma State (also wore #91) 1994-95 Harris, William (TE), Bishop 1969, '98 Isabella, Andy (WR), North Alabama (also wore #148) 1996, '98 Isabella, Andy (WR), North Alabama (also wore #17) 2019-	Berry, Bertrand (DE), Notre Dame	Alexander, Lorenzo (LB), California 2013-14 Allen, Zach (DL), Boston College (also wore #94) 2019- Busler, Ray (T), Marquette (also wore #94) 1940-41, '45 Hooks, Bryan (DT), Arizona State 1994 Hyche, Steve (LB), Livingston 1995-96 Maumalanga, Chris (DT), Kansas 1995-96 Mauro, Josh (DE/DT), Stanford (also wore #73) 2014-17 Pace, Calvin (DE/LB), Wake Forest (also wore #79) 2003-07 Philips, Jordan (DL), Oklahoma 2020- Rice, Simeon (DE), Illinois (also wore #79) 1996-00 Robinson, Bryan (DT), Fresno State 2008-10 Smith, Garrison (DT), Georgia 2018 Spachman, Chris (DE), Nebraska 1988 Wakefield, Fred (OT/DE/TE), Illinois (also wore #78, 79, 87) 2001-06  98 Davis, Russell (DT), North Carolina 2000-05 Eason, Nick (DT), Clemson 2011-12 Hairston, Carl (DT), Maryland-Eastern Shore 1990 Mallouf, Ray (B), Southern Methodist (also wore #22, 78) 1941, '46-48 Peters, Corey (DL), Kentucky 2015-20 Rucker, Frostee (DE/DT), Southern California (also wore #92) 2013-17
Hyatt, Freddie (WR), Auburn 1968-72 Kuharich, Joe (G), Notre Dame (also wore #17) 1940-41, '45 Puplis, Andy (B), Notre Dame. 1943 Randle, Sonny (WR), Virginia 1959-66 Sagely, Floyd (E), Arkansas 1957 Sutch, George, (B), Temple 1946  89 Anderson, Warren (WR), West Virginia State 1946  89 Anderson, Warren (WR), West Virginia State 1978 Baylis, Evan (TE), Oregon 2020 Beach, Pat (TE), Washington 1993 Beckman, Tom (DE), Michigan 1972 Bergen, Adam (TE), Lehigh 205-06 Boso, Cap (TE), Illinois 1986 Boston, David (WR), Ohio State 1999-02 Brock, Fred (WR), Southern Mississippi 1996-98 Brown, Robert (TE), Alcorn A&M 1969-70 Burkett, Jeff (E), Louisiana State 2014 Foster, Larry (WR), Louisiana State 2014 Foster, Larry (WR), Louisiana State 2014 Foster, Larry (WR), Louisiana State 2014 Foster, Larry (WR), Louisiana State 2014 Foster, Larry (WR), Louisiana State 2014 Foster, Larry (WR), Louisiana State 2014 Foster, Larry (WR), Louisiana State 2014 Foster, Larry (WR), Louisiana State 2014 Foster, Larry (WR), Louisiana State 2014 Foster, Larry (WR), Louisiana State 2014 Foster, Larry (WR), Louisiana State 2014 Foster, Larry (WR), Louisiana State 2014 Foster, Larry (WR), Louisiana State 2014 Foster, Larry (WR), Louisiana State 2014 Foster, Larry (WR), Louisiana State 3019 Forman 2014 Foster, Larry (WR), Louisiana State 3019 Forman 2014 Foster, Larry (WR), Louisiana State 3019 Forman 2014 Foster, Larry (WR), Louisiana State 3019 Forman 2014 Foster, Larry (WR), Louisiana State 3019 Forman 2014 Foster, Larry (WR), Louisiana State 3019 Forman 2014 Foster, Larry (WR), Louisiana State 3019 Forman 2014 Foster, Larry (WR), Louisiana State 3019 Forman 2014 Foster, Larry (WR), Louisiana State 3019 Forman 2014 Foster, Larry (WR), Louisiana State 3019 Forman 2014 Foster, Larry (WR), Louisiana State 3019 Forman 2014 Forman 2015 Forman 2015 Forman 2015 Forman 2015 Forman 2015 Forman 2015 Forman 2015 Forman 2015 Forman 2015 Forman 2015 Forman 2015 Forman 2015 Forman 2015 Forman 2015 Forman 2015 Forman 2015 Forman 2015 Forman 2015 Forman 2015	Berry, Bertrand (DE), Notre Dame	Alexander, Lorenzo (LB), California 2013-14 Allen, Zach (DL), Boston College (also wore #94) 2019- Busler, Ray (T), Marquette (also wore #43) 1940-41, '45 Hooks, Bryan (DT), Arizona State 1994 Hyche, Steve (LB), Livingston 1991-93 Maumalanga, Chris (DT), Kansas 1995-96 Mauro, Josh (DE/DT), Stanford (also wore #73) 2014-17 Pace, Calvin (DE/LB), Wake Forest (also wore #79) 2003-07 Philips, Jordan (DL), Oklahoma 2020- Rice, Simeon (DE), Illinois (also wore #79) 1996-00 Robinson, Bryan (DT), Fresno State 2008-10 Smith, Garrison (DT), Georgia 2018 Spachman, Chris (DE), Nebraska 1988 Wakefield, Fred (0T/DE/TE), Illinois (also wore #78, 79, 87) 2001-06  98 Davis, Russell (DT), North Carolina 2000-05 Eason, Nick (DT), Clemson 2011-12 Hairston, Carl (DT), Maryland-Eastern Shore 1990 Mallouf, Ray (B), Southern Methodist (also wore #22, 78) 1941, '46-48 Peters, Corey (DL), Kentucky 2015-20 Rucker, Frostee (DE/DT), Southern California (also wore #92) 2013-17 Swann, Eric (DL), None 1991-99 Watson, Gabe (DT), Michigan 2006-10
Hyatt, Freddie (WR), Auburn 1968-72 Kuharich, Joe (G), Notre Dame (also wore #17) 1940-41, '45 Puplis, Andy (B), Notre Dame. 1943 Randle, Sonny (WR), Virginia 1959-66 Sagely, Floyd (E), Arkansas 1957 Sutch, George, (B), Temple 1946  89 Anderson, Warren (WR), West Virginia State 1946  89 Anderson, Warren (WR), West Virginia State 1978 Baylis, Evan (TE), Oregon 2020 Beach, Pat (TE), Washington 1993 Beckman, Tom (DE), Michigan 1972 Bergen, Adam (TE), Lehigh 205-06 Boso, Cap (TE), Illinois 1986 Boston, David (WR), Ohio State 1999-02 Brock, Fred (WR), Southern Mississippi 1996-98 Brown, Robert (TE), Alcorn A&M 1969-70 Burkett, Jeff (E), Louisiana State 2014 Foster, Larry (WR), Louisiana State 2014 Foster, Larry (WR), Louisiana State 2014 Foster, Larry (WR), Louisiana State 2014 Foster, Larry (WR), Louisiana State 2014 Foster, Larry (WR), Louisiana State 2014 Foster, Larry (WR), Louisiana State 2014 Foster, Larry (WR), Louisiana State 2014 Foster, Larry (WR), Louisiana State 2014 Foster, Larry (WR), Louisiana State 2014 Foster, Larry (WR), Louisiana State 2014 Foster, Larry (WR), Louisiana State 2014 Foster, Larry (WR), Louisiana State 2014 Foster, Larry (WR), Louisiana State 2014 Foster, Larry (WR), Louisiana State 2014 Foster, Larry (WR), Louisiana State 3019 Forman 2014 Foster, Larry (WR), Louisiana State 3019 Forman 2014 Foster, Larry (WR), Louisiana State 3019 Forman 2014 Foster, Larry (WR), Louisiana State 3019 Forman 2014 Foster, Larry (WR), Louisiana State 3019 Forman 2014 Foster, Larry (WR), Louisiana State 3019 Forman 2014 Foster, Larry (WR), Louisiana State 3019 Forman 2014 Foster, Larry (WR), Louisiana State 3019 Forman 2014 Foster, Larry (WR), Louisiana State 3019 Forman 2014 Foster, Larry (WR), Louisiana State 3019 Forman 2014 Foster, Larry (WR), Louisiana State 3019 Forman 2014 Forman 2015 Forman 2015 Forman 2015 Forman 2015 Forman 2015 Forman 2015 Forman 2015 Forman 2015 Forman 2015 Forman 2015 Forman 2015 Forman 2015 Forman 2015 Forman 2015 Forman 2015 Forman 2015 Forman 2015 Forman 2015 Forman 2015	Berry, Bertrand (DE), Notre Dame	Alexander, Lorenzo (LB), California 2013-14 Allen, Zach (DL), Boston College (also wore #94) 2019- Busler, Ray (T), Marquette (also wore #43) 1940-41, '45 Hooks, Bryan (DT), Arizona State 1994 Hyche, Steve (LB), Livingston 1995-96 Mauro, Josh (DE/DT), Kansas 1995-96 Mauro, Josh (DE/DT), Stanford (also wore #73) 2014-17 Pace, Calvin (DE/LB), Wake Forest (also wore #79) 2003-07 Philips, Jordan (DL), Oklahoma 2020- Rice, Simeon (DE), Illinois (also wore #79) 1996-00 Robinson, Bryan (DT), Fresno State 2008-10 Smith, Garrison (DT), Georgia 2018 Spachman, Chris (DE), Nebraska 1988 Wakefield, Fred (OT/DE/TE), Illinois (also wore #78, 79, 87) 2001-06  98 Davis, Russell (DT), North Carolina 2000-05 Eason, Nick (DT), Clemson 2011-12 Hairston, Carl (DT), Maryland-Eastern Shore 1990 Mallouf, Ray (B), Southern Methodist (also wore #22, 78) 1941, "46-48 Peters, Corey (DL), Kentucky 2015-20 Rucker, Frostee (DE/DT), Southern California (also wore #92) 2013-17 Swann, Eric (DL), None 1991-99 Watson, Gabe (DT), Michigan 2006-10
Hyatt, Freddie (WR), Auburn 1968-72 Kuharich, Joe (G), Notre Dame (also wore #17) 1940-41, '45 Puplis, Andy (B), Notre Dame. 1943 Randle, Sonny (WR), Virginia 1959-66 Sagely, Floyd (E), Arkansas 1957 Sutch, George, (B), Temple 1946  89 Anderson, Warren (WR), West Virginia State 1946  89 Anderson, Warren (WR), West Virginia State 1978 Baylis, Evan (TE), Oregon 2020 Beach, Pat (TE), Washington 1939 Beckman, Tom (DE), Michigan 1972 Bergen, Adam (TE), Lehigh 2005-06 Boso, Cap (TE), Illinois 1999-02 Brock, Fred (WR), Southern Mississippi 1996-98 Brown, Robert (TE), Alcorn A&M. 1969-70 Burkett, Jeff (E), Louisiana State (also wore #35, 88) 1947 Carlson, John (TE), Notro Dame 2014 Foster, Larry (WR), Louisiana State (also wore #11) 1994-95 Harris, William (TE), Bishop 1987 Hayes, Jarius (TE), North Alabama (also wore #48) 1996, '98 Isabella, Andy (WR), Massachusetts (also wore #17) 2019 LaFleur, Greg (TE), Louisiana State 1981-85 Lawson, Javone (WR), Louisiana State 2013	Berry, Bertrand (DE), Notre Dame	Alexander, Lorenzo (LB), California 2013-14 Allen, Zach (DL), Boston College (also wore #94) 2019- Busler, Ray (T), Marquette (also wore #43) 1940-41, '45 Hooks, Bryan (DT), Arizona State 1994 Hyche, Steve (LB), Livingston 1991-93 Maumalanga, Chris (DT), Kansas 1995-96 Mauro, Josh (DE/DT), Stanford (also wore #73) 2014-17 Pace, Calvin (DE/LB), Wake Forest (also wore #79) 2003-07 Philips, Jordan (DL), Oklahoma 2020- Rice, Simeon (DE), Illinois (also wore #79) 1996-00 Robinson, Bryan (DT), Fresno State 2008-10 Smith, Garrison (DT), Georgia 2018 Spachman, Chris (DE), Nebraska 1988 Wakefield, Fred (0T/DE/TE), Illinois (also wore #78, 79, 87) 2001-06  98 Davis, Russell (DT), North Carolina 2000-05 Eason, Nick (DT), Clemson 2011-12 Hairston, Carl (DT), Maryland-Eastern Shore 1990 Mallouf, Ray (B), Southern Methodist (also wore #22, 78) 1941, '46-48 Peters, Corey (DL), Kentucky 2015-20 Rucker, Frostee (DE/DT), Southern California (also wore #92) 2013-17 Swann, Eric (DL), None 1991-99 Watson, Gabe (DT), Michigan 2006-10
Hyatt, Freddie (WR), Auburn 1968-72 Kuharich, Joe (G), Notre Dame (also wore #17) 1940-41, '45 Puplis, Andy (B), Notre Dame . 1943 Randle, Sonny (WR), Viriginia 1959-66 Sagely, Floyd (E), Arkansas 1957 Sutch, George, (B), Temple 1946  89 Anderson, Warren (WR), West Virginia State 1948 Baylis, Evan (TE), Oregon 2020 Beach, Pat (TE), Washington 1993 Beckman, Tom (DE), Michigan 1978 Bergen, Adam (TE), Lehigh 2005-06 Boso, Cap (TE), Illinois 1986 Boston, David (WR), Ohio State 1999-02 Brock, Fred (WR), Southern Mississippi 1996-98 Brown, Robert (TE), Alcorn A&M. 1969-70 Burkett, Jeff (E), Louisiana State (also wore #35, 88) 1947 Carlson, John (TE), Notre Dame 2014 Forster, Larry (WR), Louisiana State (also wore #91) 1994-95 Harris, William (TE), Bishop 1996, 98 Isabella, Andy (WR), Massachusetts (also wore #17) 2019 LaFleur, Greg (TE), Louisiana State 1981-98 Lawson, Javone (WR), Massachusetts (also wore #17) 2019 LaFleur, Greg (TE), Louisiana State 1981-98 Lawson, Javone (WR), Louisiana State 1981-98 Lawson, Javone (WR), Louisiana State 1981-98 Lawson, Javone (WR), Louisiana State 1981-98 Lawson, Javone (WR), Louisiana State 2013 Long, Dave (DE), Lowa 1966-68	Berry, Bertrand (DE), Notre Dame	Alexander, Lorenzo (LB), California 2013-14 Allen, Zach (DL), Boston College (also wore #94) 2019- Busler, Ray (T), Marquette (also wore #43) 1940-41, '45 Hooks, Bryan (DT), Arizona State 1994 Hyche, Steve (LB), Livingston 1995-96 Maumalanga, Chris (DT), Kansas 1995-96 Mauro, Josh (DE/DT), Stanford (also wore #73) 2014-17 Pace, Calvin (DE/LB), Wake Forest (also wore #79) 2003-07 Philips, Jordan (DL), Oklahoma 2020- Rice, Simeon (DE), Illinois (also wore #79) 1996-00 Robinson, Bryan (DT), Fresno State 2008-10 Smith, Garrison (DT), Georgia 2018 Spachman, Chris (DE), Nebraska 1988 Wakefield, Fred (OT/DE/TE), Illinois (also wore #78, 79, 87) 2001-06  98 Davis, Russell (DT), North Carolina 2000-05 Eason, Nick (DT), Clemson 2011-12 Hairiston, Carl (DT), Maryland-Eastern Shore 1990 Mallouf, Ray (B), Southern Methodist (also wore #22, 78) 1941, '46-48 Peters, Corey (DL), Kentucky 2015-20 Rucker, Frostee (DE/DT), Southern California (also wore #92) 2013-17 Swann, Eric (DL), None 1991-99 Watson, Gabe (DT), Michigan 2006-10  99 (Retired) Goldberg, Marshall "Biggie" (B/DB), Pittsburgh 1939-40,
Hyatt, Freddie (WR), Auburn 1968-72 Kuharich, Joe (G), Notre Dame (also wore #17) 1940-41, '45 Puplis, Andy (B), Notre Dame. 1943 Randle, Sonny (WR), Virginia 1959-66 Sagely, Floyd (E), Arkansas 1957 Sutch, George, (B), Temple 1946  89 Anderson, Warren (WR), West Virginia State. 1978 Baylis, Evan (TE), Oregon 2020 Beach, Pat (TE), Washington 1993 Beckman, Tom (DE), Michigan 1972 Bergen, Adam (TE), Lehigh 205-06 Boso, Cap (TE), Illinois 1986 Boston, David (WR), Ohio State 1999-02 Brock, Fred (WR), Southern Mississippi 1996-98 Brown, Robert (TE), Alcorn A&M. 1969-70 Burkett, Jeff (E), Louisiana State (also wore #35, 88) . 1947 Carlson, John (TE), Notre Dame 2014 Foster, Larry (WR), Louisiana State (also wore #48) . 1994-95 Harris, William (TE), Bishop 1984-95 Harris, William (TE), Bishop 1984-95 Harris, William (TE), North Alabama (also wore #48) . 1996-98 Isabella, Andy (WR), Massachusetts (also wore #17) . 2019 Lafleur, Greg (TE), Louisiana State (also wore #17) . 2019 Lafleur, Greg (TE), Louisiana State (also wore #17) . 2019 Lafleur, Greg (TE), Louisiana State (also wore #17) . 2019 Lafleur, Greg (TE), Louisiana State (also wore #17) . 2019 Lafleur, Greg (TE), Louisiana State (also wore #17) . 2019 Lafleur, Greg (TE), Louisiana State . 2013	Berry, Bertrand (DE), Notre Dame	Alexander, Lorenzo (LB), California 2013-14 Allen, Zach (DL), Boston College (also wore #94) 2019- Busler, Ray (T), Marquette (also wore #94) 1940-41, '45 Hooks, Bryan (DT), Arizona State 1994 Hyche, Steve (LB), Livingston 1995-96 Maumalanga, Chris (DT), Kansas 1995-96 Mauro, Josh (DE/DT), Stanford (also wore #73) 2014-17 Pace, Calvin (DE/LB), Wake Forest (also wore #79) 2003-07 Philips, Jordan (DL), Oklahoma 2002- Rice, Simeon (DE), Illinois (also wore #79) 1996-00 Robinson, Bryan (DT), Fresno State 2008-10 Smith, Garrison (DT), Georgia 2018 Spachman, Chris (DE), Nebraska 1988 Wakefield, Fred (OT/DE/TE), Illinois (also wore #78, 79, 87) 2001-06  98 Davis, Russell (DT), North Carolina 2000-05 Eason, Nick (DT), Clemson 2011-12 Hairiston, Carl (DT), Maryland-Eastern Shore 1990 Mallouf, Ray (B), Southern Methodist (also wore #22, 78) 1941, '46-48 Peters, Corey (DL), Kentucky 2015-20 Rucker, Frostee (DE/DT), Southern California (also wore #92) 2013-17 Swann, Eric (DL), None 1991-99 Watson, Gabe (DT), Michigan 2006-10  99 (Retired) Goldberg, Marshall "Biggie" (B/DB), Pittsburgh 1939-40, '46-48 (also wore #42, 73) (honored with number retirement)
Hyatt, Freddie (WR), Auburn 1968-72 Kuharich, Joe (G), Notre Dame (also wore #17) 1940-41, '45 Puplis, Andy (B), Notre Dame . 1943 Randle, Sonny (WR), Viriginia 1959-66 Sagely, Floyd (E), Arkansas 1957 Sutch, George, (B), Temple 1946  89 Anderson, Warren (WR), West Virginia State 1948 Baylis, Evan (TE), Oregon 2020 Beach, Pat (TE), Washington 1993 Beckman, Tom (DE), Michigan 1978 Bergen, Adam (TE), Lehigh 2005-06 Boso, Cap (TE), Illinois 1986 Boston, David (WR), Ohio State 1999-02 Brock, Fred (WR), Southern Mississippi 1996-98 Brown, Robert (TE), Alcorn A&M. 1969-70 Burkett, Jeff (E), Louisiana State (also wore #35, 88) 1947 Carlson, John (TE), Notre Dame 2014 Forster, Larry (WR), Louisiana State (also wore #91) 1994-95 Harris, William (TE), Bishop 1996, 98 Isabella, Andy (WR), Massachusetts (also wore #17) 2019 LaFleur, Greg (TE), Louisiana State 1981-98 Lawson, Javone (WR), Massachusetts (also wore #17) 2019 LaFleur, Greg (TE), Louisiana State 1981-98 Lawson, Javone (WR), Louisiana State 1981-98 Lawson, Javone (WR), Louisiana State 1981-98 Lawson, Javone (WR), Louisiana State 1981-98 Lawson, Javone (WR), Louisiana State 2013 Long, Dave (DE), Lowa 1966-68	Berry, Bertrand (DE), Notre Dame	Alexander, Lorenzo (LB), California 2013-14 Allen, Zach (DL), Boston College (also wore #94) 2019- Busler, Ray (T), Marquette (also wore #43) 1940-41, '45 Hooks, Bryan (DT), Arizona State 1994 Hyche, Steve (LB), Livingston 1995-96 Maumalanga, Chris (DT), Kansas 1995-96 Mauro, Josh (DE/DT), Stanford (also wore #73) 2014-17 Pace, Calvin (DE/LB), Wake Forest (also wore #79) 2003-07 Philips, Jordan (DL), Oklahoma 2020- Rice, Simeon (DE), Illinois (also wore #79) 1996-00 Robinson, Bryan (DT), Fresno State 2008-10 Smith, Garrison (DT), Georgia 2018 Spachman, Chris (DE), Nebraska 1988 Wakefield, Fred (OT/DE/TE), Illinois (also wore #78, 79, 87) 2001-06  98 Davis, Russell (DT), North Carolina 2000-05 Eason, Nick (DT), Clemson 2011-12 Hairiston, Carl (DT), Maryland-Eastern Shore 1990 Mallouf, Ray (B), Southern Methodist (also wore #22, 78) 1941, '46-48 Peters, Corey (DL), Kentucky 2015-20 Rucker, Frostee (DE/DT), Southern California (also wore #92) 2013-17 Swann, Eric (DL), None 1991-99 Watson, Gabe (DT), Michigan 2006-10  99 (Retired) Goldberg, Marshall "Biggie" (B/DB), Pittsburgh 1939-40,

#### **CARDINALS IN CANTON**

There are currently 14 members of the Cardinals organization enshrined in the Pro Football Hall of Fame. In February of last year, former Cardinals offensive lineman **Fred "Duke" Slater** - the first African American offensive lineman ever to play in the NFL - was announced as a member of the Hall of Fame's Centennial Class in 2020. Slater played six of his 10 NFL seasons with the Cardinals (1926-31).



#### CARDINALS IN THE PRO FOOTBALL HALL OF FAME

HOF Member	Year Inducted	HOF Member	Year Inducted
Charles W. Bidwill, Sr. (Owner)			
Jimmy Conzelman (Coach)	1964	TE Jackie Smith	1994
T Dan Dierdorf	1996	HB Charley Trippi	1968
HB John "Paddy" Driscoll	1965	QB Kurt Warner	2017
DB Dick "Night Train" Lane	1974	CB Roger Wehrli	2007
HB Ollie Matson	1972	CB Aeneas Williams	2014
HB Ernie Nevers	1963	S Larry Wilson	1978

#### **RETIRED JERSEYS**

# LARRY WILSON SAFETY

8

# STAN MAULDIN TACKLE

**77** 



Professional—One of the greatest defensive backs in NFL history ... enshrined in the Pro Football Hall of Fame in 1978 ... named to the alltime NFL team in 1994 to commemorate the league's 75th anniversary ... played entire career as a Cardinal in St. Louis (1960–72) ... played in eight Pro Bowls ... all-NFL six times ... 52 career interceptions ... cat-like defender and exceptional team leader ... interceptions in seven consecutive


games in 1966  $\dots$  NFL's top free safety during 13-year career  $\dots$  made the safety blitz famous.

**College**—Utah ... 6–0, 190 ... two-way star for Utes from 1957–60 ... seventh-round draft pick by St. Louis Cardinals in 1960.

**Etc.**—Born March 24, 1938 in Rigby, Idaho ... regarded as one of the toughest players in NFL history ... once intercepted a pass for a go-ahead touchdown with two broken wrists ... retired from the team's front office in 2003, ending 43-year NFL career, all as a Cardinal.

# PAT TILLMAN SAFETY

40



Professional—Fierce competitor defied odds as seventh-round draft choice in 1998 to become three-year starting safety and establish franchise single-season record with 224 tackles in 2000 ... successfully converted from college linebacker to pro defensive back ... named All-Pro by Sports Illustrated in 2000 ... in 1998 became first rookie starting safety for Cardinals since team relocated to Arizona in 1988 ... left the Cardinals prior to

2002 season to enlist in U.S. Army and become member of elite Army Ranger unit, as did his brother, Kevin, who tabled a professional baseball career in the Cleveland Indians organization ... admirably declined all media attention throughout tour of duty ... killed April 22, 2004 in Afghanistan.

College—Local favorite during college career at Arizona State University ... Pac-10 Conference defensive player-of-the-year in 1997 ... key member of Sun Devils' 1996 Rose Bowl squad ... three-year starting linebacker ... selected by Cardinals in seventh round (226th overall) of 1998 NFL Draft.

**Etc.**—Born November 6, 1976 in Fremont, Calif. ... graduated summa cum laude in three and one-half years with marketing degree from ASU with 3.84 grade-point-average with academic all-America honors ... outdoors enthusiast also competed in triathlons as part of training regimen.



Professional—Tackle for the Chicago Cardinals (1946–48) ... opened holes in the line with hard-hitting bulk for the Cardinals' "Million-Dollar Backfield" ... member of the Cards' 1947 NFL championship team ... died of a heart attack after opening-day victory over the Eagles in 1948.

College—Texas ... 6-2, 215 ... all-America tackle for the Longhorns ... winner of the Outstanding Athlete


Trophy in 1942 ... one of Texas' "13 Immortals" in 1940.

Etc.—Born December 27, 1920 in Amarillo, Texas ... flew bombing missions with the 15th Air Force Division over Italy

### J.V. CAIN TIGHT END

during World War II.

88



Professional—Doubled at tight end and wide receiver for the St. Louis Cardinals (1974–77) ... part of Head Coach Don Coryell's messenger service as a rookie wide receiver in 1974 ... replaced Hall of Famer Jackie Smith at tight end in mid-1975 ... caught passes in 12 of 13 games in 1976 ... one-handed touchdown catch in 1977 provided margin of victory in 16–13 win over Chicago ... died after collapsing from a heart condition at training camp in 1979.

**College**—Colorado ... 6–4, 220 ... all-America ... two-time all-Big 8 Conference selection ... caught 53 passes for 700 yards during junior and senior seasons ... first-round draft choice of the Cardinals in 1974.

Etc.—Born July 22, 1951 in Houston, Texas ... played in the East-West and Hula Bowl games.

# MARSHALL GOLDBERG 99 RUNNING BACK/DEF. BACK



Professional—All-round player who starred as a ball carrier, defensive back, and return specialist for the Chicago Cardinals (1939–43, '46–48) ... second team All-Pro selection in 1941 ... NFL mid-season rushing, punt and kickoff return, and interception leader in 1941 ... career statistics included 1,644 yards rushing in 476 attempts for 11 touchdowns, and 60 pass receptions for 776 yards and five touchdowns ... member of Cards' 1947 NFL championship team.

College—Pittsburgh ... 5–11, 195 ... two-time consensus all-America halfback at Pitt.

Etc.—Born October 24, 1917 in Elkins, W.Va. ... 1980 inductee into the Jewish Hall of Fame in Tel Aviv, Israel ... playing career interrupted for two years (1944–45) during World War II when he served in the Navy ... nicknamed "Biggie" ... passed away on April 3, 2006.

					ANNUA
Year	Won	Lost	Tied	Pct.	Head Coach
1920	6	2	2	.700	Marshall Smith
1921	3	3	2	.400	John "Paddy" Driscoll
1922	8	3	0	.727	John "Paddy" Driscoll
1923	8	4	0	.667	Arnie Horween
1924	5	4	1	.556	Arnie Horween
1925*	11	2	1	.846	Norm Barry
1926	5	6	1	.455	Norm Barry
1927	3	7	1	.300	Guy Chamberlin
1928	1	5	0	.167	Fred Gillies
1929	6	6	1	.500	Dewey Scanlon
1930	5	6	2	.455	Ernie Nevers
1931	5	4	0	.556	LeRoy Andrews (a)
1932	2	6	2	.250	Jack Chevigny
1933	1	9	1	.100	Paul Schissler
1934	5	6	0	.455	Paul Schissler
1935	6	4	2	.600	Milan Creighton
1936	3	8	1	.250	Milan Creighton
1937	5	5	1	.500	Milan Creighton
1938	2	9	0	.182	Milan Creighton
1939	1	10	0	.091	Ernie Nevers
1940	2	7	2	.222	Jimmy Conzelman
1941	3	7	1	.300	Jimmy Conzelman
1942	3	8	0	.273	Jimmy Conzelman
1943	0	10	0	.000	Philip G. Handler
1945	1	9	0	.100	Philip G. Handler
1946	6	5	0	.545	Jimmy Conzelman
1940 1947*	9	3	0	.750	Jimmy Conzelman
1948+	11	1	0	.917	Jimmy Conzelman
1949	6	5	1	.545	Phil Handler-Buddy Parker
1950	5	7	0	.417	Earl "Curly" Lambeau
1950	3	9	0	.250	Earl "Curly" Lambeau
1952	4	8	0	.333	Joseph L. Kuharich
1952	1	10	1	.091	Joseph Stydahar
1955	2	10	0	.167	Joseph Stydahar
	4	7	1	.364	Ray Richards
1955 1956	7	5	0	.583	
					Ray Richards
1957	3	9	0	.250	Ray Richards
1958	2	9	1	.182	Frank "Pop" Ivy
1959	2	10	0	.167	Frank "Pop" Ivy
1960#	6	5	1	.545	Frank "Pop" Ivy
1961	7	7	0	.500	Frank "Pop" Ivy (b)
1962	4	9	1	.308	Wally Lemm
1963	9	5	0	.643	Wally Lemm
1964	9	3	2	.750	Wally Lemm
1965	5	9	0	.357	Wally Lemm
1966	8	5	1	.615	Charley Winner
1967	6	7	1	.462	Charley Winner
1968	9	4	1	.692	Charley Winner
1969	4	9	1	.308	Charley Winner
1970	8	5	1	.615	Charley Winner
1971	4	9	1	.308	Bob Hollway
1972	4	9	1	.321	Bob Hollway (c)
1973	4	9	1	.321	Don Coryell
1974**	10	4	0	.714	Don Coryell
1975**	11	3	0	.786	Don Coryell
1976	10	4	0	.714	Don Coryell
1977	7	7	0	.500	Don Coryell
1978	6	10	0	.375	Bud Wilkinson
	5	11	0	.312	Bud Wilkinson (d)

RESUL	TS				
Year	Won	Lost	Tied	Pct.	Head Coach
1980	5	11	0	.312	Jim Hanifan
1981	7	9	0	.438	Jim Hanifan
1982	5	4	0	.556	Jim Hanifan
1983	8	7	1	.531	Jim Hanifan
1984	9	7	0	.563	Jim Hanifan
1985	5	11	0	.312	Jim Hanifan
1986	4	11	1	.281	Gene Stallings
1987	7	8	0	.467	Gene Stallings
1988##	7	9	0	.438	Gene Stallings
1989	5	11	0	.313	Gene Stallings (e)
1990	5	11	0	.313	Joe Bugel
1991	4	12	0	.250	Joe Bugel
1992	4	12	0	.250	Joe Bugel
1993	7	9	0	.436	Joe Bugel
1994	8	8	0	.500	Buddy Ryan
1995	4	12	0	.250	Buddy Ryan
1996	7	9	0	.436	Vince Tobin
1997	4	12	0	.250	Vince Tobin
1998	9	7	0	.563	Vince Tobin
1999	6	10	0	.375	Vince Tobin
2000	3	13	0	.188	Vince Tobin (f)
2001	7	9	0	.436	Dave McGinnis
2002	5	11	0	.313	Dave McGinnis
2003	4	12	0	.250	Dave McGinnis
2004	6	10	0	.375	Dennis Green
2005	5	11	0	.313	Dennis Green
2006	5	11	0	.313	Dennis Green
2007	8	8	0	.500	Ken Whisenhunt
2008^ ***		7	0	.563	Ken Whisenhunt
2009^	10	6	0	.625	Ken Whisenhunt
2010	5	11	0	.313	Ken Whisenhunt
2011	8	8	0	.500	Ken Whisenhunt
2012	5	11	0	.313	Ken Whisenhunt
2013	10	6	0	.625	Bruce Arians
2014	11	5 3	0	.688	Bruce Arians
2015^	13	-	0	.813	Bruce Arians
2016	7	8	1	.469	Bruce Arians
2017 2018	8	8 13	0	.500 .188	Bruce Arians Steve Wilks
	3 5	10	1	.188	
2019 2020	<u>5</u> 8	8	0	.500	Kliff Kingsbury Kliff Kingsbury
2020	11	6	0	.647	5 5
2021	11	0	U	.04/	Kliff Kingsbury

- \*\* Won NFC Eastern Division Championship
- + Won NFL Western Conference Championship
- ^ Won NFC West
- \*\*\* Won NFC Championship
- \* NFL Champion
- # First season in St. Louis
- ## First season in Arizona
- (a) Resigned after one game. Replaced by Ernie Nevers.
- (b) Resigned after 12 games. Replaced by coaches Drulis, Prochaska, and Willsev.
- (c) Beginning with 1972, won-lost percentage includes ties.
- (d) Resigned after 13 games. Replaced by Larry Wilson on interim basis.
- (e) Resigned after 11 games. Replaced by Hank Kuhlmann on interim hasis.
- (f) Released after seven games. Replaced by Dave McGinnis on interim basis. McGinnis named permanent head coach prior to the season finale.

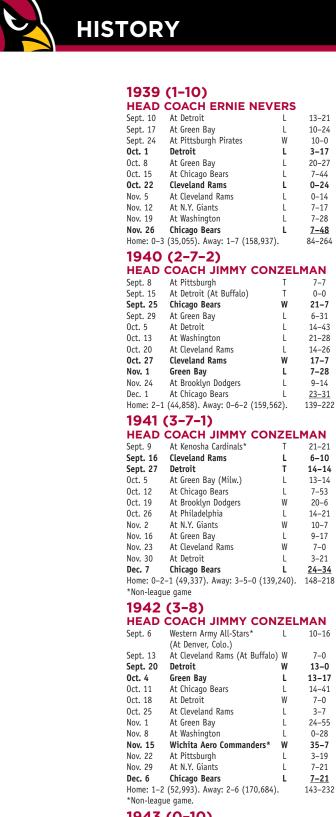


## ALL-TIME RESULTS

					1				
1920	(6-2-2)				1925	(11-2-1, NFL CH	MA	1PION	)
HEAD (	COACH MARSHALI	L SM	ITH		HEAD	<b>COACH NORM BAR</b>	RY		
Oct. 10	At Chicago Tigers	T	0-0	8,000	Sept. 27	Hammond Pros	L	6-10	Unknown
Oct. 17	Moline Athletics*	W	33-3	Unknown	Oct. 4	Milwaukee Badgers	W	34-0	2,500
0ct. 24	At Rock Island Ind.	L	0-7	4,000	0ct. 11	Columbus Tigers	W	19-9	Unknown
Oct. 31	Detroit Heralds	W	21-0	3,000	0ct. 18	Kansas City Cowboys	W	20-7	Unknown
Nov. 7	At Chicago Tigers	W	6-3	7,000	Oct. 25	Chicago Bears	W	9-0	13,000
Nov. 14	Cincinnati Celts*	W	20-0	5,000	Nov. 1	Duluth Kelleys	W	10-6	20,000
Nov. 21 Nov. 28	Lansing Oldsmobile* Decatur Staleys	W	14-0 7-6	3,500	Nov. 8 Nov. 15	Green Bay Buffalo Bisons	W	9-6 23-6	4,000
Dec. 5	At Decatur Staleys	L	0-10	<b>8,500</b> 8,500	Nov. 15	Dayton Triangles	W	14-0	4,000 3,000
Dec. 19	At Chicago Stayms*	T	14-14	Unknown	Nov. 26	At Chicago Bears	T	0-0	39,000
	Away: 1-2-2.		115-43	UIIKIIUWII	Nov. 29	Rock Island Ind.	w	7-0	3,000
*Non-league	•		113 43		Dec. 6	Pottsville Maroons	ï	7-21	15,000
					Dec. 10	Milwaukee Badgers	w	59-0	250
	3-3-2)				Dec. 12	Hammond Pros	W	13-0	1,000
	COACH JOHN "PAI				Home: 11-	-2. Away: 0-0-1.		230-46	
Sept. 25	Racine American Legion*	W	27-0	Unknown	1926	(5-6-1)			
Oct. 2	Minneapolis Marines	W	20-0	4,000		COACH NORM BAR	DV		
Oct. 9	Akron Pros Rock Island Ind.	L	0-23 7-14	6,000	Sept. 19			1/ 0	2 500
Oct. 16 Oct. 23	Columbus Panhandles	W	7-14 17-6	4,000	Sept. 19	Columbus Tigers L.A. Buccaneers	W	14-0 15-0	2,500 8,000
Nov. 6	Hammond Pros	W	7-0	6,000 Unknown	Oct. 3	Racine Tornadoes	w	20-0	3,000
Nov. 20	Green Bay	T	3-3	2,000	0ct. 10	At Green Bay	W	13-7	5,000
Nov. 24	At Chicago Stayms*	w	27-0	Unknown	Oct. 17	At Chicago Bears	ï.	0-16	12,000
Nov. 24	Gary Elks*	W	21-0	2,000	0ct. 24	At Milwaukee Badgers	W	3-2	Unknown
Dec. 4	Akron Pros	Ľ	0-7	3,500	Oct. 31	Green Bay	Ë	0-3	2,500
Dec. 4	At Chicago Staleys	Ī	0-0	2,000	Nov. 6	At Frankford Yellow Jackets	Ĺ	7–33	8,000
	-1. Away: 0-0-1.	'	129-53	2,000	Nov. 7	At N.Y. Giants	L	0-20	5,000
*Non-league			125 55		Nov. 11	Chicago Bears*	L	0-10	10,000
_	=				Nov. 25	At Chicago Bears	T	0-0	8,000
1922 (	•				Nov. 28	Kansas City Cowboys	L	<u>2-7</u>	14,000
HEAD (	COACH JOHN "PAI		DRISC	OLL		3. Away: 2–3–1.		74–98	
Sept. 24	Maplewood Rovers*	W	28-0	Unknown	*Soldier F	ield			
Oct. 1	Milwaukee Badgers	W	3-0	3,500	1927	(3-7-1)			
Oct. 15	Green Bay	W	16-3	3,500		COACH GUY CHAM	BFR	LIN	
Oct. 22	Minneapolis Marines	W	3-0	4,000	Sept. 25	Chicago Bears	L	0-9	4,000
Oct. 29	Columbus Panhandles	W	37-6	5,000	Oct. 2	Pottsville Maroons	W	19-7	2,000
Nov. 5	Buffalo All-Americans	W	9–7	4,000	Oct. 9	Dayton Triangles	W	7-0	2,500
Nov. 12	Akron Pros	W	7-0	2,000	Oct. 16	At Green Bay	L	0-13	4,500
Nov. 19	Canton Bulldogs	L	0-7	7,500	Oct. 30	N.Y. Yankees	L	6-7	15,000
Nov. 26 Nov. 30	At Canton Bulldogs Chicago Bears	L W	3-20 <b>6-0</b>	2,500 <b>14,000</b>	Nov. 6	Green Bay	T	6-6	3,500
Dec. 3	Dayton Triangles	L	3-7	3,000	Nov. 13	At N.Y. Yankees	L	6-20	10,000
Dec. 10	Chicago Bears	W	9-0	15,000	Nov. 19	At Frankford Yellow Jackets	L	8–12	7,000
Home: 8-2.		**	124-50	13,000	Nov. 20	At N.Y. Giants	L	7–28	10,000
*Non-league	3		124 30		Nov. 24	At Chicago Bears	W	3-0	6,000
					Nov. 27	<b>Cleveland Bulldogs</b> 3–1 (32,000). Away: 1–4 (37,50	L (0)	<b>7–32</b> 69–134	5,000
1923 (	•					, , , -	10).	09-134	
	COACH ARNIE HO				1928	(1-5)			
Sept. 30	Buffalo All-Americans	W	3-0	Unknown	HEAD	COACH FRED GILL	IES		
Oct. 7	Rochester Jeffersons	W	60-0	5,000	Sept. 23	Chicago Bears	L	0-15	4,000
Oct. 14	Akron Indians	W	19-0	Unknown	0ct. 7	Dayton Triangles	W	7-0	Unknown
Oct. 21	Minneapolis Marines	W	9-0	4,000	0ct. 14	At Green Bay	L	0-20	4,200
Oct. 28	Dayton Triangles	W	13-3	5,000	Nov. 24	At Frankford Yellow Jackets	L	0-19	8,000
Nov. 4	Canton Bulldogs	L	3-7	6,000	Nov. 25	At N.Y. Yankees	L	0-19	7,000
Nov. 11 Nov. 18	Hammond Pros Duluth Kelleys	W	6-0	3,500	Nov. 29	At Chicago Bears	L	0-34	10,000
Nov. 25	Racine Legion	L	10-0 4-10	5,500 7,000	Home: 1-1	1. Away: 0–4.		7–107	
Nov. 29	At Chicago Bears	Ĺ	0-3	13,500	1929	(6-6-1)			
Dec. 2	Oorang Indians	W	22-19	1,200		COACH DEWEY SO	ΔΝΙ	ON	
Dec. 9	Milwaukee Badgers	Ľ	12-14	6,000	Sept. 22	At Canton Bulldogs*	L	0-6	1,800
Home: 8-3.	•	-	161-56	0,000	Sept. 29	At Buffalo Bisons	W	9-3	4,000
	=		101 30		Oct. 6	At Green Bay	Ľ	2-9	7,000
	(5-4-1)				0ct. 13	At Minneapolis Red Jackets	Ĺ	7-14	Unknown
	COACH ARNIE HO	RWE	EN		0ct. 20	At Chicago Bears	T	0-0	20,000
Sept. 28	Milwaukee Badgers	W	17–7	4,000	Oct. 27	Green Bay	L	6-7	10,000
Oct. 5	Green Bay	W	3-0	2,800	Nov. 2	At Frankford Yellow Jackets	L	0-8	5,000
Oct. 12	Minneapolis Marines	W	13-0	8,000	Nov. 6	At Providence Steam Roller	W	16-0	6,000
Oct. 19	At Chicago Bears	L	0-6	12,000	Nov. 10	Minneapolis Red Jackets	W	8-0	1,000
Oct. 26	Hammond Pros	L	3-6	3,500	Nov. 17	Green Bay	L	0-12	10,000
Nov. 2	Milwaukee Badgers	L	8–17	3,000	Nov. 24	Dayton Triangles	W	19-0	300
Nov. 9	Dayton Triangles	W	23-0	2,500	Nov. 28	Chicago Bears	W	40-6	7,000
Nov. 16	Akron Indians	W	13-0	2,500	Dec. 1	At N.Y. Giants	L	21-24	5,000
Nov. 23	Racine Legion	Ţ	10-10	4,000	Dec. 8	At Orange Tornadoes	W	<u>26-0</u>	Unknown
Nov. 27	Chicago Bears	L 00)	<u>0-21</u>	13,000		2. Away: 3-4-1.		154-89	
110111e; 5-3-	-1 (40,800). Away: 0-1 (12,00	00).	90–67		*Non-leag	ue game			



	(5-6-2) COACH ERNIE NEV	EDC			<b>Nov. 11</b> Nov. 18	<b>Detroit</b> At Green Bay	L W	<b>13–17</b> 9–0	<b>7,000</b> 3,000
Sept. 21	At Green Bay	L	0-14	8,000	Nov. 25	At Chicago Bears	L	6–17	13,800
Sept. 21	At Minneapolis Red Jackets	Ť	7-7	Unknown	Nov. 29 Dec. 2	Green Bay	W	6-0	3,500
0ct. 5	At Portsmouth Spartans	Ť	0-0	6,500	Dec. 2 Dec. 5	At Kansas City Blues* At Tulsa Oilers*	W	13-7 20-7	3,500 1,200
0ct. 8	At Newark Tornadoes	W	13-0	5,000	Dec. 9	Stanford Braves*	w	37-2	12,000
Oct. 12	At Providence Steam Roller	L	7-9	6,500	Dec. 13	L.A. Bulldogs*	Ë	10-13	Unknown
0ct. 16	At N.Y. Giants	L	12-25	15,000	Dec. 16	At S. California Maroons*	W	41-7	16,000
Oct. 19	Chicago Bears	L	6-32	10,000	Dec. 20	PCFL All-Stars*	W	17-7	4,000
Oct. 25	At Frankford Yellow Jackets	W	34-7	Unknown	Dec. 23	At Berkeley Giants*	W	<u>21-0</u>	7,000
<b>0ct. 26</b> 0ct. 29	Portsmouth Spartans	W	<b>23–13</b> 33–6	<b>8,000</b> 2,500		. Away: 4–5.		239–127	
Nov. 2	At Milwaukee Nighthawks* Frankford Yellow Jackets	W	6 <b>-0</b>	3,000	*Non-leag	ue game			
Nov. 2	N.Y. Giants	Ľ	7-13	4,000	1935	(6-4-2)			
Nov. 16	Green Bay	w	13-6	12,000		<b>COACH MILAN C</b>	REIGH	TON	
Nov. 23	Memphis Tigers*	W	20-7	Unknown	Sept. 15	At Green Bay	W	7-6	10,000
Nov. 27	At Chicago Bears	L	0-6	8,175	Sept. 29	At Detroit	T	10-10	8,200
Dec. 7	At Memphis Tigers*	W	6-0	Unknown	0ct. 13	At Green Bay	W	3-0	17,000
Dec. 14	At Chicago Bears*	L	<u>7-9</u>	Unknown	0ct. 20	At Pittsburgh Pirates	L	13-17	6,000
	2. Away: 2–4–2.		194-154		0ct. 27	At N.Y. Giants	W	14-13	32,000
*Non-leag	ue game				Nov. 3	Detroit	L	6–7	5,000
1931	(5-4)				Nov. 10	Philadelphia	W	12-3	6,000
	COACH LEROY AND	DRE	WS (1 G	AMF)	Nov. 19 Nov. 24	At Brooklyn Dodgers	L W	12-14 6-0	18,000
	COACH ERNIE NEV				Nov. 24 Nov. 28	At Boston Green Bay	W	9-7	6,000 <b>7,500</b>
Sept. 23	At Portsmouth Spartans	LKS	3-13	8,000	Dec. 1	At Chicago Bears	T	7-7	12,167
Oct. 11	At Green Bay	Ĺ	7-26	8,000	Dec. 1	Chicago Bears	Ĺ	0-13	17,373
Oct. 11	At Chicago Bears	Ĺ	13-26	8,000	1	2 (35,873). Away: 4–2–2 (10	_	99–97	2.,5.5
Nov. 1	At Brooklyn Dodgers	W	14-7	15,000		, , ,	/-		
Nov. 8	At Cleveland Indians	W	14-6	10,000		(3-8-1)			
Nov. 15	Green Bay	W	21-13	9,000	1	COACH MILAN CI			0.000
Nov. 22	Portsmouth Spartans	W	20-19	5,000	Sept. 13	At Green Bay	L	7–10	8,900
Nov. 26	At Chicago Bears	L	7–18	14,000	Sept. 20	At LaCrosse Lagers* At Detroit	W	20-8	Unknown
<b>Nov. 28</b> Dec. 13	Cleveland Indians	W	21-0	1,500	Sept. 28 Oct. 4	At Green Bay	L	0-39 0-24	25,800 12,000
Dec. 13	At St. Louis Gunners*	W	26-6	10,000	0ct. 4 0ct. 11	At Chicago Bears	Ĺ	3-7	16,288
	Memphis Tigers* ) (18,500). Away: 2-4 (73,000).		<b>24-7</b> 170-141	3,000	0ct. 11	At N.Y. Giants	Ĺ	6-14	17,000
*Non-leag			170-141		Oct. 25	At Brooklyn Dodgers	Ĺ	0-9	20,000
					Nov. 1	At Boston	L	10-13	7,000
	(2-6-2)				Nov. 8	Philadelphia	W	13-0	1,500
	COACH JACK CHEV				Nov. 15	Pittsburgh Pirates	W	14-6	3,856
Sept. 18	At Green Bay	L	7–15	3,500	Nov. 22	Detroit	L	7-14	7,579
Sept. 25	Battle Creek Maroons*	W	19-0	2,000	Nov. 29	Chicago Bears	W	14-7	13,704
0ct. 2	At Portsmouth Spartans	Ţ	7–7	3,725	Dec. 6	Green Bay	Ţ	0-0	5,000
Oct. 9	Chicago Bears	T W	<b>0-0</b> 9-0	7,234	Dec. 13	<b>L.A. Bulldogs*</b> L-1. Away: 0-7.	T	<b>10–10</b> 104–153	15,000
0ct. 16 <b>0ct. 30</b>	At Boston Braves Brooklyn Dodgers	W	27 <b>-7</b>	15,000 <b>7,159</b>	*Non-leag			104-155	
Nov. 6	Green Bay	Ľ	9-19	11,000	I	. <u> </u>			
Nov. 13	At Brooklyn Dodgers	ī	0-3	15,000	1937	(5-5-1)			
Nov. 20	At Staten Island Stapletons	Ĺ	7-21	5,000	HEAD	<b>COACH MILAN C</b>	REIGH	TON	
Nov. 24	At Chicago Bears	L	0-34	6,800	Sept. 12	At Green Bay	W	14-7	10,000
Nov. 27	Boston Braves	L	6-8	6,200	Sept. 19	At Detroit	L	7–16	17,000
Dec. 4	At St. Louis Gunners*	W	<del>20-7</del>	4,000	Sept. 24	At Washington	W	21-14	22,367
	2–1 (37,593). Away: 1–4–1 (49,	025).	111-121		Sept. 26	At Philadelphia	T	6-6	3,912
*Non-leag	ue game				0ct. 3	At Cleveland Rams	W L	6-0	10,000
1933	(1-9-1)				0ct. 10 0ct. 17	At Green Bay At Chicago Bears	L	13-34 7-16	18,000 23,000
	COACH PAUL SCHIS	SSLF	R		Oct. 17	At Pittsburgh Pirates	W	13-7	8,963
Sept. 17	Freeport Lions*	W	29-6	Unknown	Oct. 24	Cleveland Rams	w	13-7	9,923
Sept. 20	Indianapolis Indians*	W	2-0	2,500	Nov. 21	Detroit	Ë	7-16	8,576
Sept. 27	Pittsburgh Pirates	Ĺ	13-14	6,000	Dec. 5	Chicago Bears	L	28-42	7,313
0ct. 1	At Portsmouth Spartans	L	6-7	Unknown		2 (25,812). Away: 4-3-1 (11	3,242).	135-165	
0ct. 8	At Cincinnati Reds	W	3-0	1,500	1979	(2-9-0)			
Oct. 15	Chicago Bears	L	9-12	12,000	1	· •	EICH	TON	
Oct. 22	At Boston	L	0-10	18,000		COACH MILAN CF			0.70
Oct. 29	At Brooklyn Dodgers	L	0-7	18,000	Sept. 1	College All-Stars*	W	32-0 12 16	8,724
Nov. 5	At Green Bay	L L	6-14	5,000	<b>Sept. 11</b> Sept. 17	Chicago Bears At Cleveland Rams	L W	<b>13–16</b> 7–6	20,000 7 500
Nov. 12 Nov. 19	Cincinnati Reds Brooklyn Dodgers	Ĺ	9–12 0–3	6,000 4,000	Sept. 17 Sept. 25	At Green Bay	VV L	7-0 7-28	7,500 22,000
Nov. 19 Nov. 30	At Chicago Bears	L	6-22	8,000	Sept. 25	At Green Bay (Buffalo)	L	22-24	12,500
Dec. 3	Boston	Ť	0-22	7,000	Oct. 2	At Brooklyn Dodgers	Ĺ	0-13	17,129
Dec. 10	At St. Louis Gunners*	Ĺ	<u>7–20</u>	10,991	Oct. 2	L.A. Bulldogs*	Ţ	14-14	6,500
	3–1. Away: 1–6.	-	90–127	10,001	000.11	(At Charleston, W. Va.)		IT	0,500
					Oct. 16	At Chicago Bears	L	28-34	21,614
*Non-leag	=				0ct. 10	At Detroit	Ĺ	0-10	17,917
_	(3-6)				Oct. 26	At Philadelphia	Ĺ	0-7	15,000
1934		SSLE				(At Erie, Pa.)	-	- *	-,
<b>1934</b> HEAD	COACH PAUL SCHIS			C 000	I and				
1934 HEAD Sept. 23	At Cincinnati Reds	W	9-0	6,000	Nov. 6	At N.Y. Giants	L	0-6	19,648
<b>1934 HEAD</b> Sept. 23 Sept. 30	At Cincinnati Reds At Detroit	W L	0-6	18,000	Nov. 6 Nov. 13	At N.Y. Giants Cincinnati Bengals*	L T	0-6 <b>14-14</b>	19,648 <b>5,000</b>
1934 HEAD Sept. 23 Sept. 30 Oct. 7	At Cincinnati Reds At Detroit At Cincinnati Reds	W L W	0-6 16-0	18,000 2,500	1				
1934 HEAD Sept. 23 Sept. 30 Oct. 7 Oct. 14	At Cincinnati Reds At Detroit At Cincinnati Reds At Chicago Bears	W L W L	0-6 16-0 0-20	18,000 2,500 15,000	Nov. 13	Cincinnati Bengals*	T	14-14	5,000 8,279
Sept. 23 Sept. 30 Oct. 7 Oct. 14 Oct. 21	At Cincinnati Reds At Detroit At Cincinnati Reds At Chicago Bears At Green Bay	W L W L	0-6 16-0 0-20 0-15	18,000 2,500 15,000 4,000	Nov. 13 Nov. 20 Nov. 27	Cincinnati Bengals* Detroit	T L W	14–14 3–7 <u>31–17</u>	5,000
1934 HEAD Sept. 23 Sept. 30 Oct. 7 Oct. 14	At Cincinnati Reds At Detroit At Cincinnati Reds At Chicago Bears	W L W L	0-6 16-0 0-20	18,000 2,500 15,000	Nov. 13 Nov. 20 Nov. 27	Cincinnati Bengals* Detroit Cleveland Rams 2-0 (50,703). Away: 1-7-0 (	T L W	14–14 3–7 <u>31–17</u>	5,000 8,279



1372	(3-0)			
HEAD (	COACH JIMMY CON	ZEL	_MAN	
Sept. 6	Western Army All-Stars*	L	10-16	20,000
	(At Denver, Colo.)			
Sept. 13	At Cleveland Rams (At Buffalo	) W	7-0	18,698
Sept. 20	Detroit	W	13-0	14,742
Oct. 4	Green Bay	L	13-17	25,000
Oct. 11	At Chicago Bears	L	14-41	38,500
0ct. 18	At Detroit	W	7-0	14,100
Oct. 25	At Cleveland Rams	L	3-7	7,896
Nov. 1	At Green Bay	L	24-55	15,000
Nov. 8	At Washington	L	0-28	35,425
Nov. 15	Wichita Aero Commanders*	W	35-7	5,000
Nov. 22	At Pittsburgh	L	3-19	20,711
Nov. 29	At N.Y. Giants	L	7–21	20,354
Dec. 6	Chicago Bears	L	<u>7-21</u>	8,251
Home: 1-2	(52,993). Away: 2-6 (170,684)		143-232	
*Non-leagu	ie game.			
1943	(0-10)			
	COACH PHIL HAND	LER		
Sept. 19	At Detroit	L	14-35	23,408
Sept. 26	Washington (Buffalo)*	L	21-43	20,707
Oct. 3	Green Bay	L	7-28	15,563
Oct. 10	Chicago Bears	L	0-20	24,658

Detroit (Buffalo)

At Phila.-Pitt. Steagles

At Brooklyn Dodgers

Home: 0-5 (93,219). Away: 0-5 (119,443).

At Washington

At Green Bay

At N.Y. Giants

Chicago Bears

Oct. 17

Oct. 24

Oct. 31

Nov. 7 Nov. 14

Nov. 21

Nov. 28

\*Non-league game

1945	(1-9)
HEAD	COACH PHIL HANDLER
Sent 17	Washington* (At Ruffalo, N.Y.) T

15.075

12,000

19,008

9,000

20,000

29.592 10,000

8,378

28,217

26,667

16.055

22,000

18,048

23,181

21,000

20,619

33,691

13,683

10,313

11.364

16,619

13,902

3,000

15,000

15,458

10,000

34,668

12,054

12,683

29,289

15,495

5,000

17,051

18,879

Dec. 1

- 1

W

W

- 1

W

13-21

10-24

10-0

3-17

20-27

7-44

0 - 24

0-14

7-17

7-28

7-48

84-264

7-7

0-0

21-7

6-31

14-43

21-28

14-26

17-7 7-28

9-14

<u>23-31</u>

21-21

6-10

14-14

13-14

7-53

20-6

14-21

10-7

9-17

7-0

3-21

24-34

0-7

7-13

13-34

0-7

14-35

13-24

<u>24-35</u>

116-281

L

15.072

35,540

16,351

13,340

11,000

19,804

17,219

W

L

L

Sept. 17	Washington* (At Buffalo, N.Y.	) T	7-7	Unknown			
Sept. 23	Detroit (At Milwaukee, Wisc.)	L	0-10	5,461			
Sept. 30	At Cleveland Rams	L	0-21	10,872			
Oct. 7	At Philadelphia	L	6-26	25,581			
Oct. 14	At Chicago Bears	W	16-7	20,784			
Oct. 21	At Detroit	L	0-26	32,644			
Oct. 28	At Green Bay	L	14-33	19,221			
Nov. 4	At Washington	L	21-24	35,000			
Nov. 11	At Pittsburgh	L	0-23	13,153			
Nov. 18	Cleveland Rams	L	21-35	18,000			
Dec. 2	Chicago Bears	L	<u>20-28</u>	13,925			
Home: 0-2	. Away: 1-7.		105-240				
*Non-leagu	*Non-league game						

#### 1946 (6-5)

HEAD	<b>COACH JIMMY</b>	CONZEL	.MAN	
Sept. 20	At Pittsburgh	L	7-14	32,851
Sept. 30	Detroit	W	34-14	26,842
Oct. 6	Chicago Bears	L	17-34	39,263
Oct. 13	At Detroit	W	36-14	23,987
Oct. 20	At N.Y. Giants	L	24-28	50,681
Oct. 27	L.A. Rams	W	34-10	38,180
Nov. 3	At Boston Yanks	W	28-14	10,556
Nov. 10	Green Bay	L	7-19	30,691
Nov. 17	At L.A. Rams	L	14-17	38,271
Nov. 24	At Green Bay	W	24-6	16,150

<u>35-28</u>

260-198

47,511

#### 1947 (9-3, NFL Champion) **HEAD COACH JIMMY CONZELMAN**

At Chicago Bears

Home: 2-2 (134,976). Away: 4-3 (220,007).

Sept. 28	Detroit	W	45-21	22,739
Oct. 5	Chicago Bears	W	31-7	51,123
Oct. 12	At Green Bay	W	14-10	25,502
Oct. 19	At L.A. Rams	L	7-27	69,631
Oct. 26	Boston Yankees	W	27-7	22,286
Nov. 2	L.A. Rams	W	17-10	40,575
Nov. 9	At Detroit	W	17-7	27,513
Nov. 16	Green Bay	W	21-20	40,086
Nov. 23	At Washington	L	21-45	35,362
Nov. 30	At N.Y. Giants	L	31-35	28,744
Dec. 7	At Philadelphia	W	45-21	34,432
Dec. 14	At Chicago Bears	W	<u>30-21</u>	48,632
Home: 5-0	(176,809). Away: 4-3 (221,1	84).	306-231	
NFL Champ	ionship Game, Comiskey Pa	rk, Chic	ago	
Dec. 28	Philadelphia	W	28-21	30,759

#### 1948 (11-1) HEAD COACH JIMMY CONZELMAN

Sept. 24	Philadelphia	W	21-14	25,875
Oct. 4	Chicago Bears	L	17–28	52,765
Oct. 10	At Green Bay (Milw.)	W	17-7	34,369
Oct. 17	At N.Y. Giants	W	63-35	35,342
Oct. 24	Boston Yanks	W	49-27	23,433
Oct. 31	At L.A. Rams	W	27-22	32,149
Nov. 7	Detroit	W	56-20	24,051
Nov. 14	At Pittsburgh	W	24-7	33,364
Nov. 21	L.A. Rams	W	27-24	29,031
Nov. 25	At Detroit	W	28-14	22,957
Dec. 5	Green Bay	W	42-7	26,072
Dec. 12	At Chicago Bears	W	24-21	51,283
Home: 5-1	(181,227). Away: 6-0 (2	09,464).	395-226	
NFL Cham	pionship Game, Shibe Pa	rk, Philadel	phia	
Dec. 19	At Philadelphia	L	0-7	36.309

#### 1949 (6-5-1)

**HEAD COACH BUDDY PARKER HEAD COACH PHIL HANDLER (CO-HEAD COACH FOR FIRST 6 GAMES)** 

COACI	11011111111111	UAITEU,		
Sept. 26	Washington	W	38-7	24,136
Oct. 2	Chicago Bears	L	7-17	52,867
Oct. 8	At Philadelphia	L	3-28	34,576
Oct. 16	At Green Bay (Milw.)	W	39-17	18,164
Oct. 23	Detroit	L	7-24	23,215
Oct. 30	N.Y. Giants	L	38-41	21,339
Nov. 6	At Detroit	W	42-19	22,479
Nov. 13	At N.Y. Bulldogs	W	65-20	9,072
Nov. 20	L.A. Rams	T	28-28	34,100
Nov. 27	Green Bay	W	41-21	16,787
Dec. 4	At L.A. Rams	W	31-27	74,673
Dec. 11	At Chicago Bears	L	21-52	50,101
Home: 2-3	-1 (171,444). Away: 4-2	(209,065).	360-301	

-		_	_				
-7	ıa	_	n		-	71	١
- 1		_	v	~	,-,	,,	,

L	7-45	24,914
W	55-13	14,439
rs L	6-27	48,025
L	24-34	33,774
W	38-28	27,856
W	17-3	23,964
L	7-10	38,456
L	21-51	22,380
W	14-10	28,368
L	17-28	11,622
W	20-10	31,919
L	7-28	18,301
	rs L W W L L W	W 55-13 IS L 6-27 L 24-34 W 38-28 W 17-3 L 7-10 L 21-51 W 14-10 L 17-28 W 20-10

233-287

HEAD COACH EARL "CURLY" LAMBEAU

#### 1951 (3-9)

#### **HEAD COACH EARL "CURLY" LAMBEAU**

Home: 3-3 (145,314). Away: 2-4 (178,704).

Sept. 30	Philadelphia	L	14-17	16,129
Oct. 7	Chicago Bears	W	28-14	33,781
Oct. 14	At N.Y. Giants	L	17-28	28,095
Oct. 21	At Washington	L	3-7	22,960
Oct. 28	Pittsburgh	L	14-28	14,773
Nov. 4	Cleveland	L	17-34	19,742
Nov. 11	At L.A. Rams	L	21-45	29,996
Nov. 18	At San Francisco	W	27-21	19,658
Nov. 25	N.Y. Giants	L	0-10	11,892
Dec. 2	At Cleveland	L	28-49	30,550
Dec. 9	Washington	L	17-20	9,459
Dec. 16	At Chicago Bears	W	<u>24-14</u>	15,085
Home: 1-5	(105.776), Away: 2-4 (14	6.344).	210-287	

#### 1952 (4-8)

#### **HEAD COACH JOE KUHARICH**

Sept. 29	Washington	L	7-23	17,837
Oct. 5	Chicago Bears	W	21-10	34,697
Oct. 12	At Washington	W	17-6	24,600
Oct. 19	At N.Y. Giants	W	24-23	41,182
Oct. 26	Pittsburgh	L	28-34	20,395
Nov. 2	N.Y. Giants	L	6-28	27,195
Nov. 9	At Cleveland	L	13-28	34,097
Nov. 16	At Philadelphia	L	7-10	18,908
Nov. 23	At Pittsburgh	L	14-17	18,330
Nov. 30	Philadelphia	W	28-22	13,577
Dec. 7	Cleveland	L	0-10	24,541
Dec. 14	At Chicago Bears	L	<u>7-10</u>	32,578
Home: 2-4	(138,242). Away: 2-4 (	169,695).	172-221	

#### 1953 (1-10-1)

#### **HEAD COACH JOE STYDAHAR**

Washington	L	13-24	16,055
Cleveland	L	7-27	24,374
At Pittsburgh	L	28-31	25,935
At N.Y. Giants	L	7-21	30,301
Philadelphia	L	17-56	22,064
N.Y. Giants	L	20-23	17,499
At Washington	L	17-28	19,654
L.A. Rams	T	24-24	26,674
At Philadelphia	L	0-38	19,402
At Cleveland	L	16-27	24,499
Pittsburgh	L	17-21	14,138
At Chicago Bears	W	<u>24-17</u>	38,059
-1 (120,804). Away: 1-	5 (157,850).	190-337	
	Cleveland At Pittsburgh At N.Y. Giants Philadelphia N.Y. Giants At Washington L.A. Rams At Philadelphia At Cleveland Pittsburgh At Chicago Bears	Cleveland         L           At Pittsburgh         L           At N.Y. Giants         L           Philadelphia         L           N.Y. Giants         L           At Washington         L           L.A. Rams         T           At Philadelphia         L           At Cleveland         L           Pittsburgh         L	Cleveland         L         7–27           At Pittsburgh         L         28–31           At N.Y. Giants         L         7–21           Philadelphia         L         17–56           N.Y. Giants         L         20–23           At Washington         L         17–28           L.A. Rams         T         24–24           At Philadelphia         L         0–38           At Cleveland         L         16–27           Pittsburgh         L         17–21           At Chicago Bears         W         24–17

#### 1954 (2-10)

#### **HEAD COACH JOE STYDAHAR**

L	10-41	16,780
L	16-35	17,084
L	7-31	24,101
L	17-31	31,256
L	3-35	23,823
W	17-14	18,765
L	14-30	21,963
L	17-28	40,739
W	38-16	15,619
L	17-20	14,460
L	7-29	33,594
L	20-37	18,107
150,626).	183-347	
	L L W L L W L	L 7-31 L 17-31 L 3-35 W 17-14 L 14-30 L 17-28 W 38-16 L 17-20 L 7-29 L 20-37

#### 1955 (4-7-1)

## HEAD COACH RAY RICHARDS Sent. 26 At Pittsburgh L

Sept. 26	At Pittsburgh	L	/-14	26,359
Oct. 2	N.Y. Giants	W	28-17	9,555
Oct. 9	At Washington	W	24-10	26,337
Oct. 16	At N.Y. Giants	L	0-10	7,000
Oct. 23	Philadelphia	T	24-24	24,620
Oct. 30	Cleveland	L	20-26	29,471
Nov. 5	Pittsburgh	W	27-13	23,310
Nov. 13	At Green Bay	L	14-31	20,104
Nov. 20	Washington	L	0-31	16,901
Nov. 27	Chicago Bears	W	53-14	47,314
Dec. 4	At Philadelphia	L	3-27	19,378
Dec. 11	At Cleveland	L	24-35	25,914
Home: 3-2	?-1 (151,171). Away: 1-5 (125,0	92).	224-252	

#### 1956 (7-5)

#### **HEAD COACH RAY RICHARDS**

Sept. 30	Cleveland	W	9–7	20,966
Oct. 7	N.Y. Giants	W	35-27	21,799
Oct. 14	At Washington	W	31-3	25,794
Oct. 21	At Philadelphia	W	20-6	36,545
Oct. 28	Washington	L	14-17	30,553
Nov. 4	Philadelphia	W	28-17	27,609
Nov. 11	At N.Y. Giants	L	10-23	62,410
Nov. 18	At Pittsburgh	L	7-14	24,086
Nov. 25	Pittsburgh	W	38-27	17,724
Dec. 2	Green Bay	L	21-24	22,620
Dec. 9	At Chicago Bears	L	3-10	48,606
Dec. 16	At Cleveland	W	<u>24-7</u>	25,312
Home: 4-2	(141,271), Away: 3-3 (	222,753).	240-182	

#### 1957 (3-9)

#### **HEAD COACH RAY RICHARDS**

IILAD	COACII KAI	KICHARDS		
Sept. 29	At San Francisco	W	20-10	35,743
Oct. 6	Washington	L	14-37	18,278
Oct. 13	At Pittsburgh	L	20-29	29,446
Oct. 20	At Washington	W	44-14	23,159
Oct. 27	Cleveland	L	7-17	26,341
Nov. 3	Philadelphia	L	21-38	18,718
Nov. 10	At N.Y. Giants	L	14-27	46,402
Nov. 24	N.Y. Giants	L	21-28	19,200
Dec. 1	At Cleveland	L	0-31	40,525
Dec. 8	Chicago Bears	L	6-14	43,735
Dec. 15	At Philadelphia	W	31-27	12,555
Dec. 22	Pittsburgh	L	2-27	10,084
Home: 0-6	(136.356), Away: 3	-3 (187.830).	200-299	

#### 1958 (2-9-1)

#### **HEAD COACH FRANK "POP" IVY**

	••••••••	. •	• •	
Sept. 28	At N.Y. Giants (Buffalo)	L	7-37	21,923
Oct. 4	Washington	W	37-10	21,824
Oct. 12	At Cleveland	L	28-35	65,403
Oct. 19	At N.Y. Giants	W	23-6	52,684
Oct. 26	Cleveland	L	24-38	30,933
Nov. 2	Philadelphia	T	21-21	17,486
Nov. 9	At Washington	L	31-45	26,196
Nov. 16	At Philadelphia	L	21-49	18,315
Nov. 23	Pittsburgh	L	20-27	15,946
Nov. 30	L.A. Rams	L	14-20	13,014
Dec. 7	At Chicago Bears	L	14-30	41,617
Dec. 13	At Pittsburgh	L	<u>21-38</u>	16,660
Home: 1-3	-1 (99,203). Away: 1-6. (	242,798).	261-356	

#### 1959 (2-10) **HEAD COACH FRANK "POP" IVY**

#### (FINAL SEASON IN CHICAGO)

Sept. 27	Washington	W	49-21	21,892
Oct. 4	Cleveland	L	7-34	19,935
Oct. 11	At Washington	L	14-23	25,937
Oct. 18	At Cleveland	L	7-17	46,422
Oct. 25	Philadelphia (Mpls.)	L	24-28	20,112
Nov. 1	Pittsburgh	W	45-24	23,187
Nov. 8	At N.Y. Giants	L	3-9	56,779
Nov. 15	At Philadelphia	L	17-27	28,887
Nov. 22	N.Y. Giants (Mpls.)	L	20-30	26,625
Nov. 29	Chicago Bears	L	7-31	48,687
Dec. 6	At Detroit	L	21-45	45,811
Dec. 13	At Pittsburgh	L	<del>20-35</del>	19,011
			22/ 22/	

Home: 2–2 (113,701). Home (Neutral): 0–2 (46,737). Away: 0–6 (222,847). Note: Four Cardinals home games were played at Chicago's Soldier Field and two at Metropolitan Stadium in Minneapolis.



#### 1960 (6-5-1) HEAD COACH FRANK "POP" IVY (FIRST SEASON IN ST. LOUIS)

Sept. 23	At L.A. Rams	W	43-21	47,448
Oct. 2	N.Y. Giants	L	14-35	26,089
Oct. 9	At Philadelphia	L	27-31	33,701
Oct. 16	At Pittsburgh	L	14-27	22,971
Oct. 23	Dallas	W	12-10	23,128
Oct. 30	At N.Y. Giants	W	20-13	58,516
Nov. 6	Washington	W	44-7	22,458
Nov. 13	At Cleveland	L	27-28	49,192
Nov. 20	At Washington	W	26-14	23,848
Nov. 27	Cleveland	T	17-17	26,146
Dec. 4	Philadelphia	L	6-20	21,358
Dec. 18	Pittsburgh	W	38-7	20,840
Home: 3-2-	-1 (140,019). Away: 3-3 (	235,676).	288-230	

#### **USUAL STARTING LINEUP**

Offense		Defense	
LE	Sonny Randle	LE	Leo Sugar
LT	Ed Cook	LT	Don Owens
LG	Mike McGee	RT	Frank Fuller
C	Don Gillis	RE	Luke Owens
RG	Ken Gray	LLB	John Tracey
	Tom Day	MLB	Dale Meinert
RT	Ken Panfil	RLB	Bill Koman
TE	Hugh McInnis	LCB	Joe Driskill
FL	Joe Childress		Billy Stacy
QB	John Roach	RCB	Jimmy Hill
RB	John David Crow	LS	Jerry Norton
FB	Mal Hammack	RS	Larry Wilson
K	Gerry Perry		Jimmy Hill
		P	Jerry Norton

#### TEAM STATISTICS

TEAM STATISTICS		
	Cards	Opp.
Total First Downs	229.	158
Rushing	128	56
Passing	88	93
Penalty	13	9
Total Net Yards	4,167.	3,029
Avg. Per Game	347.3	252.4
Total Plays	838	723
Avg. Per Play	5.0	4.2
Net Yards Rushing	2,356.	1,212
Avg. Per Game	196.3	101.0
Total Rushes	484	344
Net Yards Passing	1,811.	1,817
Avg. Per Game	150.9	151.4
Yards Lost Att. to Pass	179	330
Gross Yards	1,990	2,004
Att./Comp./Pct.	285/126/44.2	301/156/51.8
Had Intercepted	25	21
Punts/Average	44/44.7.	64/44.2
Net Punting Average	38.9.	39.9
Penalties/Yards	46/456.	59/500
Fumbles/Lost	43/21.	35/23
Touchdowns	34.	30
Rushing	13	8
Passing	20	20
Returns	1	2

#### **NOTES**

NFL approves Cards' move from Chicago to St. Louis on March 13 ... team plays in 34,000-seat Sportsman's Park ... with no regular practice site, the team practices at an open field at a city park ... running back **John David Crow** breaks **Ollie Matson's** singleseason rushing mark with 1,071 yards ... Crow sets franchise single-game mark that stood for 35 years with 203 yards vs. Pittsburgh on Dec. 18 ... Cards lead NFL in rushing with 2,356 yards (196.3 yards per game) and in rushing defense, allowing 1,212 yards (101 yards per game) ... defense also leads league, allowing 252.4 yards per game, 158 first downs, and just 56 first downs rushing ... wide receiver **Sonny Randle** leads NFL with club-record 15 touchdowns receiving on 62 receptions ... little-known Utah halfback **Larry Wilson**, selected in seventh round of draft, converts to safety due to injuries.

#### 1961 (7-7)

## HEAD COACH FRANK "POP" IVY Sept. 17 At N.Y. Giants W 21-10 Sept. 24 At Cleveland I 17-20

ocpt. 17	ric min diames	•••		30,033
Sept. 24	At Cleveland	L	17-20	50,443
0ct. 1	At Philadelphia	W	30-27	59,399
Oct. 8	N.Y. Giants	L	9-24	23,713
Oct. 15	Philadelphia	L	7-20	20,262
Oct. 22	At Washington	W	24-0	28,037
Oct. 29	Cleveland	L	10-21	26,696
Nov. 5	At Dallas	W	31-17	20,500
Nov. 12	Detroit	L	14-45	20,320
Nov. 19	At Baltimore	L	0-16	56,112
Nov. 26	At Pittsburgh	L	27-30	17,090
Dec. 3	Washington	W	38-24	16,204
Dec. 10	Dallas	W	31-13	15,384
Dec. 17	Pittsburgh	W	20-0	16,298
Home: 3-4	(138,877). Away: 4-3 (289	9,640).	279-267	

58.059

#### **USUAL STARTING LINEUP**

Offense	Defense
LE Sonny Randle	LEJoe Robb
LTEd Cook	Ed Henke
LGMike McGee	LT Don Owens
C Don Gillis	RTFrank Fuller
RG Ken Gray	REEd Henke
RTErnie McMillan	Luke Owens
Gerry Perry	LLB Ted Bates
TETaz Anderson	MLB Dale Meinert
Hugh McInnis	RLBBill Koman
FL Bobby Joe Conrad	LCB Billy Stacy
Billy Stacy	Bill West
QBSam Etcheverry	RCBJimmy Hill
Ralph Guglielmi	LS Jerry Norton
Charley Johnson	RSLarry Wilson
RB Prentice Gautt	Joe Driskill
John David Crow	P Jerry Norton
FBFrank Mestnik	-

## K.....Gerry Perry TEAM STATISTICS

I LAN STATISTICS		
	Cards	Opp.
Total First Downs	202	215
Rushing	83	91
Passing	110	112
Penalty	9	12
Total Net Yards	3,378.	3,986
Avg. Per Game	241.3	284.7
Total Plays	839	971
Avg. Per Play	4.0	4.1
Net Yards Rushing	1,405	1,676
Avg. Per Game	100.4	119.7
Total Rushes	386	477
Net Yards Passing	1,973	2,310
Avg. Per Game	140.9	165.0
Yards Lost Att. to Pass	461	334
Gross Yards	2,434	2,644
Att./Comp./Pct.	351/168/47.9	389/187/48.1
Had Intercepted	23	24
Punts/Average	85/44.7	67/43.5
Net Punting Average	39.6	38.5
Penalties/Yards	57/535	59/546
Fumbles/Lost	39/18	36/20
Touchdowns	37	30
Rushing	8	11
Passing	21	18
Returns	8	1

#### NOTES

Cards sign decade-long CFL passing leader Sam Etcheverry and trade quarterback John Roach for running back Prentice Gautt and wide receiver Taz Anderson ... Gautt and Anderson enjoy productive Cardinal careers ... Etcheverry, who passed for 30,381 yards and 183 touchdowns in nine seasons for the Montreal Alouettes, hurts his arm in training camp ... coupled with running back John David Crow's broken ankle, Cards finish 7–7 ... Head Coach Frank "Pop" Ivy resigns with two games remaining ... Cards win both remaining contests as assistants Chuck Drulis, Ray Prochaska, and Ray Willsey assume coaching reins ... during the season, Drulis and his prize pupil, second-year safety Larry Wilson, perfected the safety blitz.

## 1962 (4-9-1) HEAD COACH WALLY LEMM

Sept. 16	At Philadelphia	W	27-21	58,910
Sept. 23	At Green Bay	L	0-17	44,885
Sept. 30	At Washington	L	14-24	37,419
Oct. 7	N.Y. Giants	L	14-31	20,327
Oct. 14	Washington	T	17-17	18,104
Oct. 21	Cleveland	L	7-34	23,256
Oct. 28	At Dallas	W	28-24	16,027
Nov. 4	At N.Y. Giants	L	28-31	62,775
Nov. 11	Pittsburgh	L	17-26	20,264
Nov. 18	At Cleveland	L	14-38	41,815
Nov. 25	San Francisco	L	17-24	17,532
Dec. 2	At Pittsburgh	L	7-19	17,265
Dec. 9	Dallas	W	52-20	14,102
Dec. 16	Philadelphia	W	<u>45-35</u>	14,989
Home: 2-4	4-1 (128,574). Away: 2-5 (279,	096).	287-361	

#### **USUAL STARTING LINEUP**

Offense	Defense
LESonny Randle	LE Joe Robb
LT Ed Cook	DT Don Owens
LG Mike McGee	DT Frank Fuller
C Bob DeMarco	RELuke Owens
RG Ken Gray	LLB Marion Rushing
RT Ernie McMillan	MLB Garland Boyette
TE Taz Anderson	Dale Meinert
FL Bobby Joe Conrad	RLB Bill Koman
QBCharley Johnson	LCBBilly Stacy
Sam Etcheverry	RCB Jimmy Hill
RB John David Crow	LS Norm Beal
Mal Hammack	RS Larry Wilson
Joe Childress	P Sam Etcheverry
K Gerry Perry	_

#### **TEAM STATISTICS**

	Cards	Opp.
Total First Downs		251
Rushing	109	93
Passing	138	141
Penalty	21	17
Total Net Yards	4,798.	4,719
Avg. Per Game	342.7	337.1
Total Plays	923	923
Avg. Per Play	5.2	5.1
Net Yards Rushing	1,698.	1,732
Avg. Per Game	121.3	123.7
Total Rushes	416	452
Net Yards Passing	3,100.	2,987
Avg. Per Game	221.4	213.4
Yards Lost Att. to Pass	288	315
Gross Yards	3,388	3,302
Att./Comp./Pct.	434/220/51.7	377/196/51.9
Had Intercepted	30	16
Punts/Average	59/38.3.	61/40.5
Penalties/Yards	56/655.	63/584
Fumbles/Lost	37/21.	23/15
Touchdowns		
Rushing	20	18
Passing	18	21
Returns	1	5

#### **NOTES**

Violet Wolfner Bidwill, widow of Card owner Charles W. Bidwill, Sr., passes away ... sons Bill and Charles (Stormy) Bidwill become legal owners and retain their titles of president (Stormy) and vicepresident (Bill) ... Wally Lemm, a former Cardinal assistant coach, selected head coach ... Charley Johnson, a "future" draft pick in 1960, becomes starting quarterback in the fifth game of the season and sets team records for pass attempts (308), completions (150), and yardage (2,440) ... he also sets single-game mark with 386 yards against Philadelphia on Dec. 16 as Cards (589 yards total offense) and Eagles (498 yards) combine for 1,087 total yards, the second-highest total in NFL history ... Bobby Joe Conrad switches from running back to flanker and catches 62 passes to tie a club record set two years earlier by Sonny Randle ... Randle sets pair of team marks with 16 receptions for 256 yards at N.Y. Giants on Nov. 4.

## 1963 (9-5) HEAD COACH WALLY LEMM

Sept. 14	At Dallas	W	34-7	36,432
Sept. 22	At Philadelphia	W	28-24	60,671
Sept. 29	At Pittsburgh	L	10-23	28,225
Oct. 6	At Minnesota	W	56-14	30,220
Oct. 13	Pittsburgh	W	24-23	23,715
Oct. 20	Green Bay	L	7-30	32,224
Oct. 27	At Washington	W	21-7	46,921
Nov. 3	N.Y. Giants	L	21-38	29,482
Nov. 10	Washington	W	24-20	18,197
Nov. 17	At Cleveland	W	20-14	75,232
Nov. 24	At N.Y. Giants	W	24-17	62,992
Dec. 1	Cleveland	L	10-24	32,531
Dec. 8	Philadelphia	W	38-14	15,979
Dec. 15	Dallas	L	24-28	12,695
Home: 3-4	(164,823). Away: 6-1 (3	340,693).	341-283	

#### **USUAL STARTING LINEUP**

Offense	Defense
LESonny Randle	LEJoe Robb
LT Irv Goode	LT Don Owens
LGEd Cook	RTLuke Owens
CBob DeMarco	RE Don Brumm
RG Ken Gray	LLBLarry Stallings
RTErnie McMillan	Marion Rushing
TEJackie Smith	MLB Dale Meinert
Taz Anderson	RLBBill Koman
FLBobby Joe Conrad	LCBPat Fischer
QBCharley Johnson	RCBJimmy Hill
FBJoe Childress	LS Jerry Stovall
RBBill Triplett	Billy Stacy
KJim Bakken	RSLarry Wilson
	PJim Bakken

#### **TEAM STATISTICS**

	Cards	Opp.
Total First Downs	254.	235
Rushing	105	105
Passing	134	107
Penalty	15	23
Total Net Yards	4,870.	3,954
Avg. Per Game	347.9	282.4
Total Plays	901	872
Avg. Per Play	5.4	4.5
Net Yards Rushing	1,839.	1,802
Avg. Per Game	131.4	128.7
Total Rushes	423	461
Net Yards Passing	3,031.	2,152
Avg. Per Game	216.5	153.7
Sacked/Yards Lost	40/372	41/364
Gross Yards	3,403	2,516
Att./Comp./Pct.	438/228/52.1	370/180/48.6
Had Intercepted	21	18
Punts/Average	65/40.7.	74/40.1
Penalties/Yards	69/692.	53/581
Fumbles/Lost	29/18.	32/18
Touchdowns	44.	34
Rushing	10	19
Passing	30	13
Returns	4	2

#### **NOTES**

Bolstered by an exceptional draft, the Cardinals finish 9–5, their best record since 1948 ... eight draftees—end **Don Brumm**, linebacker **Dave Meggysey**, tackle **Bob Reynolds**, defensive tackle **Sam Silas**, tight end **Jackie Smith**, linebacker **Larry Stallings**, defensive back **Jerry Stovall**, and running back **Bill Thornton**—become multi-year starters ... flanker **Bobby Joe Conrad** catches club-record 73 passes for 967 yards with 10 touchdowns ... quarterback **Charley Johnson** sets four team single-season passing marks—attempts (423), completions (222), yardage (3,280) and touchdowns (28, still a club record tied by **Neil Lomax** in 1984) ... ground broken for a multi-purpose stadium in St. Louis.



## 1964 (9-3-2)

<b>HEAD</b>	COACH	WALLY	LEMM
C	At Dallas		1A/

Sept. 12	At Dallas	W	16-6	36,605
Sept. 20	At Cleveland	T	33-33	76,954
Sept. 27	At San Francisco	W	23-13	30,969
Oct. 4	At Washington	W	23-17	49,219
Oct. 12*	At Baltimore	L	27-47	60,213
Oct. 18	Washington	W	38-24	23,748
Oct. 25	Dallas	L	13-31	28,253
Nov. 1	At N.Y. Giants	L	17-34	63,072
Nov. 8	Pittsburgh	W	34-30	28,245
Nov. 15	N.Y. Giants	T	10-10	29,608
Nov. 22	At Philadelphia	W	38-13	60,671
Nov. 29	At Pittsburgh	W	21-20	27,807
Dec. 6	Cleveland	W	28-19	31,585
Dec. 13	Philadelphia	W	<u>36-34</u>	24,636
Home: 4-4-1 (166,075). Away: 5-2-1 (405,510). 357-331				
Non-Advancing Playoff Bowl between second-place teams				
	V C D (A) M' ')	147	0/ 47	56.040

Jan. 3 Vs. Green Bay (At Miami) W 24–17 56,218 \*Scheduling conflict with St. Louis baseball Cardinals' participation in the 1964 World Series moves home game to Baltimore.

#### **USUAL STARTING LINEUP**

Offense	Defense
LE Sonny Randle	LE Joe Robb
Billy Gambrell	LTSam Silas
LT Bob Reynolds	RTLuke Owens
LG Irv Goode	REDon Brumm
C Bob DeMarco	LLB Larry Stallings
RGKen Gray	Mal Hammack
RT Ernie McMillan	MLBDale Meinert
TETaz Anderson	RLB Bill Koman
Jackie Smith	LCB Pat Fischer
FL Bobby Joe Conrad	RCB Jim Burson
QB Charley Johnson	Jimmy Hill
RBJohn David Crow	LSJerry Stovall
Prentice Gautt	RSLarry Wilson
Joe Childress	P Jackie Smith
KJim Bakken	

#### **TEAM STATISTICS**

Cards	Opp.
275.	235
95	96
152	128
28	11
4,517.	4,292
322.6	306.6
915	845
4.9	5.1
1,770	1,809
126.4	129.2
456	414
2,747.	2,483
196.2	177.4
37/298	42/356
3,045	2,839
422/223/52.8	390/194/49.7
24	25
56/40.9.	67/43.5
64/579.	71/695
29/16.	24/14
40.	36
12	13
21	21
7	2

#### NOTES

Cards spurn overture from Atlanta to relocate to the South with promise of a new stadium ... Cards improve to 9–3–2 record, second in NFL's Eastern Conference to eventual NFL champion Cleveland's 10–3–1 mark ... Cards gain tie and victory, however, against Browns during regular-season play ... cornerback Pat Fischer earns all-pro honors with 10 interceptions, second in the league ... quarterback Charley Johnson finishes season throwing a touchdown pass in 11 consecutive games and pushes the streak to 16 straight in 1965 ... Cards defeat Green Bay 24–17 at Miami in non-advancing Playoff Bowl between second-place finishers in each conference ... World Series conflict with baseball Cardinals moves Oct. 12 home game vs. Colts to Baltimore.

## 1965 (5-9) HEAD COACH WALLY LEMM

Sept. 19	At Philadelphia	L	27-34	54,260
Sept. 26	At Cleveland	W	49-13	80,161
Oct. 4	Dallas	W	20-13	32,034
Oct. 10	At Washington	W	37-16	50,205
Oct. 17	At Pittsburgh	W	20-7	31,085
Oct. 24	Washington	L	20-24	32,228
Oct. 31	At N.Y. Giants	L	10-14	62,807
Nov. 7	Pittsburgh	W	21-17	31,899
Nov. 14	At Chicago	L	13-34	45,663
Nov. 21	N.Y. Giants	L	15-28	31,704
Nov. 28	Philadelphia	L	24-28	28,706
Dec. 5	L.A. Rams	L	3-27	27,943
Dec. 11	At Dallas	L	13-27	38,499
Dec. 19	Cleveland	L	24-27	29,348
Home: 2-5	(213,862). Away: 3-4 (393	,680).	296-309	

#### **USUAL STARTING LINEUP**

Offense	Defense
LE Sonny Randle	LEJoe Robb
LT Bob Reynolds	LT Sam Silas
LG Irv Goode	RTLuke Owens
CBob DeMarco	RE Don Brumm
RG Ken Gray	LLB Larry Stallings
RTErnie McMillan	Dave Meggysey
TEJackie Smith	Marion Rushing
FL Bobby Joe Conrad	MLB Dale Meinert
QB Charley Johnson	RLBBill Koman
RBBill Triplett	LCBPat Fischer
Willis Crenshaw	RCBJim Burson
Joe Childress	LS Jerry Stovall
KJim Bakken	Monk Bailey
	RSLarry Wilson
	Carl Silvestri
	PJim Bakken
	Jackie Smith

#### **TEAM STATISTICS**

	Cards	Opp.
Total First Downs	251.	
Rushing	90	89
Passing	143	133
Penalty	18	16
Total Net Yards	4,562.	4,297
Avg. Per Game	325.9	306.9
Total Plays	909	852
Avg. Per Play	5.0	5.0
Net Yards Rushing	1,619.	1,813
Avg. Per Game	115.6	129.5
Total Rushes	431	433
Net Yards Passing		
Avg. Per Game	210.2	177.4
Sacked/Yards Lost	30/279	39/342
Gross Yards	3,222	2,826
Att./Comp./Pct.	448/221/49.3	, ,
Had Intercepted	25	17
Punts/Average		
Penalties/Yards		
Fumbles/Lost		
Touchdowns		
Rushing	10	12
Passing	20	24
Returns	3	1

#### **NOTES**

Alabama All-America quarterback **Joe Namath** is Cards' firstround draft pick, but the flashy passer opts to sign with rival AFL's New York Jets ... Cards win four of first five games, but injuries to quarterback **Charley Johnson**, starting running backs **Prentice Gautt** and **Joe Childress**, and defensive backs **Larry Wilson** and **Larry Stovall** take a toll and the team slides to 5–9 ... Wilson sets team mark with 96-yard interception return for a touchdown vs. Cleveland on Dec. 19 ... a few weeks earlier, with casts on both hands, Wilson intercepts a **Bill Nelsen** pass against Pittsburgh on Nov. 7 ... **Wally Lemm** announces after the final game he will not return as head coach.

#### 1966 (8-5-1)

#### **HEAD COACH CHARLEY WINNER**

Sept. 11	Philadelphia	W	16-13	39,065
Sept. 18	Washington	W	23-7	40,198
Sept. 25	At Cleveland	W	34-28	74,814
Oct. 2	At Philadelphia	W	41-10	59,305
Oct. 9	N.Y. Giants	W	24-19	43,893
Oct. 16	Dallas	T	10-10	50,673
Oct. 23	At Washington	L	20-26	50,154
Oct. 31	Chicago	W	24-17	49,516
Nov. 6	At N.Y. Giants	W	20-17	62,967
Nov. 13	At Pittsburgh	L	9-30	28,552
Nov. 27	Pittsburgh	W	6-3	46,099
Dec. 4	At Dallas	L	17-31	76,965
Dec. 11	At Atlanta	L	10-16	57,169
Dec. 17	Cleveland	L	10-38	47,721
Home: 5-1-	1 (317,166). Away: 3-4 (4	409,926).	264-265	

#### **USUAL STARTING LINEUP**

Offense	Defense
WRSonny Randle	LEJoe Robb
LT Bob Řeynolds	LT Sam Silas
LG Irv Goode	RTChuck Walker
Rick Sortun	RE Don Brumm
CBob DeMarco	LLBLarry Stallings
Irv Goode	MLB Dale Meinert
RG Ken Gray	RLBBill Koman
Rick Sortun	LCBJim Burson
RTErnie McMillan	Pat Fischer
TEJackie Smith	RCB Abe Woodson
FLBobby Joe Conrad	Jim Burson
QB Charley Johnson	LS Jerry Stovall
Terry Nofsinger	RSLarry Wilson
RBJohnny Roland	PJackie Smith
FB Willis Crenshaw	
Prentice Gautt	
KJim Bakken	

#### **TEAM STATISTICS**

ILAM STATISTICS		
	Cards	Opp.
Total First Downs	212.	209
Rushing	88	68
Passing	108	109
Penalty	16	32
Total Net Yards	3,541.	3,492
Avg. Per Game	252.9	249.4
Total Plays	882	872
Avg. Per Play	4.0	4.0
Net Yards Rushing	1,601.	1,192
Avg. Per Game	114.4	85.1
Total Rushes	458	377
Net Yards Passing	1,940	2,300
Avg. Per Game	138.6	164.3
Sacked/Yards Lost	38/352	52/433
Gross Yards	2,292	2,733
Att./Comp./Pct.	386/180/46.6	443/18742.2
Had Intercepted	19	21
Punts/Average	81/35.1.	85/41.3
Penalties/Yards	67/586.	83/761
Fumbles/Lost	26/18.	20/10
Touchdowns	28.	28
Rushing	10	10
Passing	13	16
Returns	5	2

Charley Winner named head coach ... team begins play in newlyopened Busch Memorial Stadium, featuring artificial turf and a seating capacity of 51,392 ... record crowd of 50,673 views 10-10 tie with Dallas on Oct. 16, an attendance mark that would stand for four seasons ... Cards begin season 7-1-1, but another injury to quarterback Charley Johnson, and subsequent injuries to wide receiver Sonny Randle, cornerback Pat Fischer, and offensive linemen Bob DeMarco, Ken Gray, and Irv Goode result in 8-5-1 mark ... safety Larry Wilson leads NFL with 10 interceptions and ties another mark with thefts in seven consecutive games ... Cardinals score just 52 points in final five games ... Cards are victims of Atlanta's first home victory as a new franchise, a 16-10 Falcon win Dec. 11.

#### 1967 (6-7-1) **HEAD COACH CHARLEY WINNER**

Sept. 17	N.Y. Giants	L	20-37	40,801
Sept. 24	At Pittsburgh	W	28-14	45,579
Oct. 1	Detroit	W	38-28	43,821
Oct. 8	At Minnesota	W	34-24	40,017
Oct. 15	At Cleveland	L	16-20	77,813
Oct. 22	Philadelphia	W	48-14	46,562
Oct. 30	Green Bay	L	23-31	49,792
Nov. 5	At Washington	W	27-21	50,480
Nov. 12	Pittsburgh	T	14-14	46,994
Nov. 19	At Chicago	L	3-30	47,417
Nov. 23	At Dallas	L	21-46	68,787
Dec. 3	New Orleans	W	31-20	41,171
Dec. 10	Cleveland	L	16-20	47,782
Dec. 17	At N.Y. Giants	L	14-37	62,955
Home: 3-3-	-1 (316,923). Away: 3-4 (39	3,048).	333-356	

#### **USUAL STARTING LINEUP**

Offense		Defense	
WR	Billy Gambrell	LE	Joe Robb
LT	Bob Reynolds	LT	Sam Silas
LG	Irv Goode	RT	Chuck Walker
C	Bob DeMarco	RE	Don Brumm
RG	Ken Gray		Dave Long
RT	Ernie McMillan	LLB	Larry Stallings
TE	Jackie Smith	MLB	Dale Meinert
FL	Bobby Joe Conrad	RLB	Bill Koman
QB	Jim Hart	LCB	Pat Fischer
RB	Johnny Roland	RCB	Jim Burson
	Prentice Gautt	LS	Jerry Stovall
K	Jim Bakken	RS	Larry Wilson
			Chuck Latourette

#### TEAM STATISTICS

TEATT STATISTICS		
	Cards	Opp.
Total First Downs	248	216
Rushing	97	79
Passing	131	117
Penalty	20	20
Total Net Yards	4,780	4,185
Avg. Per Game	341.4	298.9
Total Plays	927	807
Avg. Per Play	5.2	5.2
Net Yards Rushing	1,839.	1,502
Avg. Per Game	131.4	107.3
Total Rushes	472	410
Net Yards Passing	2,941.	2,683
Avg. Per Game	210.1	191.6
Sacked/Yards Lost	24/229	37/340
Gross Yards	3,170	3,023
Att./Comp./Pct.	431/204/47.3	360/169/46.9
Had Intercepted	35	19
Punts/Average	62/40.8.	81/39.0
Penalties/Yards	65/730.	89/782
Fumbles/Lost	23/11.	19/13
Touchdowns	36.	46
Rushing	15	13
Passing	20	26
Returns	1	7

#### **NOTES**

NFL expands to 16 teams ... Cards join Century Division of the Eastern Conference with Cleveland, New York, and Pittsburgh ... wide receiver Sonny Randle is traded to San Francisco ... quarterback Charley Johnson and linebacker Larry Stallings are inducted into the Army two days before the first preseason game ... kicker Jim Bakken leads NFL with 117 points (most for a kicker) on 27-of-39 field goals and 36-of-36 extra points ... he also sets NFL single-game record with nine field-goal attempts (made seven) vs. Pittsburgh Sept. 24 ... tight end Jackie Smith posts 1,205 receiving yards on 56 receptions for club record and impressive 21.5-yard average per catch ... Cards finish 6-7-1 but witness starting debut of former taxi squad free agent from Southern Illinois, quarterback **Jim Hart** ... **John Omohundro**, then an assistant to trainer **Jack Rockwell**, begins a tenure with the Cards that lasted 41 years.



# | The color of the

#### TEAM STATISTICS

I LAM STATIST	103	
	Cards	Opp.
Total First Downs	245	238
Rushing	117	90
Passing	107	131
Penalty	21	17
Total Net Yards	4183	4419
Avg. Per Game	298.7	315.6
Total Plays	871	866
Avg. Per Play	4.8	5.1
Net Yards Rushing	1996	1558
Avg. Per Game	142.6	111.3
Total Rushes	463	423
Net Yards Passing	2187	2861
Avg. Per Game	156.2	
Sacked/Yards Lost	23/202	44/400
Gross Yards	2,389	3,261
Att./Comp./Pct.385	/169/43.9	9
399/210/52.6		
Had Intercepted	20	13
Punts/Average	55/41.6	70/38.1
Penalties/Yards	66/708	71/728
Fumbles/Lost	24/11	19/8
Touchdowns	40	35
Rushing	22	10
Passing	16	23
Returns	2	2

#### **SCORE BY PERIOD**

	Q1	Q2	Q3	<b>Q</b> 4	OT.	Pts.
Team	47	74	83	121	0	325
Onnonents	82	60	93	54	0	289

## SCORING

	TD	R	P	R	PAT	FG	S	Pts.
Bakken	0	0	0	0	40/40	15/24	0	85
Crenshaw	7	6	1	0	0/0	0/0	0	42
Shivers	7	4	3	0	0/0	0/0	0	42
Hart	6	6	0	0	0/0	0/0	0	36
Williams	6	0	6	0	0/0	0/0	0	36
Smith	5	3	2	0	0/0	0/0	0	30
Conrad	4	0	4	0	0/0	0/0	0	24
Roland	2	2	0	0	0/0	0/0	0	12
Brumm	*1	0	0	0	0/0	0/0	0	6
Edwards	1	1	0	0	0/0	0/0	0	6
Latourette	1	0	0	1	0/0	0/0	0	6
Team	40	22	16	1	40/40	15/2	40	325
<b>Opponents</b>	35	10	23	2	34/35	15/3	30	289
*Includes or	ne fu	ımbl	e re	CO۱	ery for	touch	ıdo	wn.

#### **RUSHING**

	No.	Yds.	Avg.	Long	TD
Crenshaw	203	813	4.0	66t	6
Roland	121	455	3.8	45	2
Edwards	31	214	6.9	42	1
Shivers	44	184	4.2	42t	4
Smith	12	163	13.6	37	3
Lane	23	74	3.2	11	0
Williams	3	47	15.7	43	0
Hart	19	20	1.1	3	6
Latourette	1	15	15.0	15	0
Wilson	1	12	12.0	12	0
Johnson	5	-1	0	2	0
Team	463	1,996	4.3	66t	22
<b>Opponents</b>	423	1,558	3.7	_	10

#### **RECEIVING**

	No.	Yds.	Avg.	Long	TD
Smith	49	789	16.1	65t	2
Williams	43	682	15.9	71t	6
B. Joe Conrad	32	449	14.0	80t	4
Crenshaw	23	232	10.1	42	1
Shivers	9	103	11.4	40t	3
Roland	8	97	12.1	40	0
Daanen	4	35	8.8	15	0
Edwards	1	2	2.0	2	0
Team	169	2,389	14.1	80t	16
Opponents	210	3,261	15.6	_	23

#### **INTERCEPTIONS**

	No.	Yds.	Avg.	Long	TD
Wilson	4	14	3.5	8	0
Sanders	3	6	2.0	6	0
Rivers	2	22	11.0	14	0
Atkins	2	0	0.0	0	0
Clark	1	15	15.0	15	0
Keys	1	8	8.0	8	0
Team	13	65	5.0	15	0
Opponents	20	173	8.7	32	0

#### **PUNT RETURNS**

	Ret.	FC	Yds.	Avg.	Long	TD
Latourette	28	11	*345	12.3	86t	1
Roland	2	9	11	5.5	8	0
Wilson	0	1	0	0.0	0	0
Team	30	21	356	11.9	86t	1
<b>Opponents</b>	36	_	266	7.4	_	1
*Team record						

#### **KICKOFF RETURNS**

	No.	Yds.	Avg.	Long	TD			
Latourette	**46 *	*1,237	26.9	75	0			
Crenshaw	6	104	17.3	25	0			
Shivers	3	63	21.0	23	0			
Long	1	0	0.0	0	0			
Team	56	1,404	25.1	75	0			
<b>Opponents</b>	56	1,303	23.3	94	_			
**NFL and team record								

#### **PUNTING**

	No.	Yds.	Avg.	Lg	Blk.
Latourette	65	2,701	41.6	55	0
Team	65	2,701	41.6	55	0
<b>Opponents</b>	70	2,668	38.1	_	_

#### **FIELD GOALS**

	1-19	20-29	930–39	40–49	50+
Bakken	2-2	7-7	3-6	3-8	0-1
Team	2-2	7-7	3-6	3-8	0-1
Opponents	5-5	4-7	3-10	1-8	2-3

#### **USUAL STARTING LINEUP**

Offense	Defense
WRDave Williams	LEDon Brumm
LT Bob Reynolds	LT Fred Heron
LG Irv Goode	RT Bob Rowe
C Bob DeMarco	RE Chuck Walker
RGKen Gray	LLB Larry Stallings
RT Ernie McMillan	Ernie Clark
TE Jackie Smith	MLBJamie Rivers
FL . Bobby Joe Conrad	Mike Strofolino
QBJim Hart	RLBDave Meggysey
RBJohnny Roland	LCB Robert Atkins
Willis Crenshaw	RCB. Lonnie Sanders
KJim Bakken	LS Mike Barnes
	Jerry Stovall
	RS Larry Wilson
	PChuck Latourette

#### **NOTES**

After a 1-3 start, Cards roll to 8-1-1 mark in the final 10 contests to finish 9-4-1 ... punter/defensive back Chuck Latourette sets NFL mark with 46 kickoff returns for 1,237 yards ... Cards' 22 rushing touchdowns most since 1949 ... Cards send nine players to the Pro Bowl, including four of the five starting offensive linemen-center Bob DeMarco, quards Irv Goode and Ken Gray, and tackle Ernie McMillan ... the fifth lineman—tackle Bob Reynolds—is named in '67 and again in '69 ... tight end Jackie Smith, in addition to catching 49 passes for a 16.1-yard average, perfects the end-around play, averaging 13.6 yards on 12 carries (163 yards) with three touchdowns (36, 34, 11 yards).

## FINAL NFC CENTURY STANDINGS

Team	W	L	Τ	Pct.	Pts.	OP
Cleveland	10	4	0	.714	394	273
St. Louis	9	4	1	.692	325	289
New Orleans	4	9	1	.308	246	327
Pittsburgh	2	11	1	.154	244	397

	Att.	Comp.	Yds.	Comp. %	Yds./Att.	TD	TD%	Int.	Int. %	Long	Sack/Lost	Rating
Hart	316	140	2,059	44.3	6.52	15	4.7	18	5.7	80t	-/129	58.4
Johnson	67	29	330	43.3	4.93	1	1.5	1	1.5	30	-/64	57.4
Roland	1	0	0	0.0	0.0	0	0.0	0	0.0	0	-/0	39.5
Latourette	1	0	0	0.0	0.0	0	0.0	0	0.0	0	-/0	39.5
Team	385	169	2,389	43.9	6.21	16	4.1	19	4.9	80t	23/202	57.8
<b>Opponents</b>	399	210	3,261	52.6	8.17	23	5.7	13	3.2	85t	44/400	85.6



#### 1969 (4-9-1)

DEAD	COACH CH	ΑI	KLET V	VINNER
Sept. 21	At Dallas	L	3-24	62,134
Sept. 28	Chicago	W	20-17	50,039
0ct. 5	At Pittsburgh	W	27-14	45,011
Oct. 12	At Washington	L	17-33	50,481
Oct. 19	Minnesota	L	10-27	49,430
Oct. 26	At Cleveland	Τ	21-21	81,186
Nov. 2	New Orleans	L	42-51	46,718
Nov. 9	N.Y. Giants	W	42-17	49,194
Nov. 16	At Detroit	L	0-20	51,749
Nov. 23	Philadelphia	L	30-34	45,512
Nov. 30	Pittsburgh	W	47-10	43,721
Dec. 7	At N.Y. Giants	L	6-49	62,973
Dec. 14	Cleveland	L	21-27	44,924
Dec. 21	At Green Bay	L	<u>28-45</u>	50,861
			314-389	)

Home: 3-4 (329,538). Away: 1-5-1 (404,395).

#### **TEAM STATISTICS**

I LAN SIANSI	103	
	Cards	Opp.
Total First Downs	224	289
Rushing	83	83
Passing	125	185
Penalty	16	21
Total Net Yards	4185	5176
Avg. Per Game	298.9	369.7
Total Plays	833	936
Avg. Per Play	5.0	5.5
Net Yards Rushing	1446	1644
Avg. Per Game	103.2	117.4
Total Rushes	382	438
Net Yards Passing	2739	3532
Avg. Per Game	195.6	252.2
Sacked/Yards Lost	21/201	33/220
Gross Yards	2,940	3,752
Att./Comp./Pct.430/	216/50.2	465/260/55.9
Had Intercepted	25	15
Punts/Average	73/37.6	67/40.4
Penalties/Yards	72/765	71/773
Fumbles/Lost	24/10	19/12
Touchdowns	40	48
Rushing	17	10
Passing	19	38
Returns	4	0

## SCORE BY PERIOD

	ЦĮ	Ų۷	Ų3	Ų4	UI	Pts.	
Team	83	53	49	129	0	314	
Opponents	73	106	118	92	0	389	

#### SCORING

	TD	R	P	R	PAT	FG	S	Pts.
Bakken	0	0	0	0	38/40	12/24	0	74
Gilliam	10	0	9	1	0/0	0/0	0	60
Williams	7	0	7	0	0/0	0/0	0	42
Roland	6	5	1	0	0/0	0/0	0	36
Crenshaw	3	3	0	0	0/0	0/0	0	18
Edwards	3	3	0	0	0/0	0/0	0	18
Shivers	3	2	1	0	0/0	0/0	0	18
Hart	2	2	0	0	0/0	0/0	0	12
Johnson	1	1	0	0	0/0	0/0	0	6
Lane	1	1	0	0	0/0	0/0	0	6
Rowe	1	0	0	1	0/0	0/0	0	6
Smith	1	0	1	0	0/0	0/0	0	6
Stallings	1	0	0	1	0/0	0/0	0	6
Wilson	1	0	0	1	0/0	0/0	0	6
Team	40	17	19	4	38/40			
<b>Opponents</b>	48	10	38	0	47/48	18/3	10	389

#### **RUSHING**

	No.	Yds.	Avg.	Long	TD
Edwards	107	504	4.7	48	3
Roland	138	498	3.6	21	5
Crenshaw	55	172	3.1	26t	3
Shivers	27	115	4.3	15	2
Lane	25	93	3.7	13	1
Johnson	17	51	3.0	15	1
Hart	7	16	2.3	10	2
Williams	1	1	1.0	1	0
Smith	4	0	0	9	0
Gilliam	1	-4	0	0	0
Team	382	1,446	3.8	48	17
Opponents	438	1,644	3.8	54	10

## RECEIVING

	NO.	ras.	Avg.	Long	עו	
Williams	56	702	12.5	61	7	
Gilliam	52	997	19.2	84t	9	
Smith	43	561	13.1	34	1	
Edwards	23	309	13.4	37	0	
Roland	12	136	11.3	23	1	
Crenshaw	11	94	8.5	31	0	
Lane	9	61	6.8	14	0	
Shivers	7	61	8.7	26	1	
Daanen	2	12	6.0	7	0	
Brown	1	7	7.0	7	0	
Team	216	2,940	13.6	84t	19	
Opponents	260	3,752	13.1	82t	38	

#### **INTERCEPTIONS**

	No.	Yds.	Avg.	Long	TD
Atkins	3	74	24.7	42	0
Wehrli	3	44	14.7	44	0
Wright	2	41	20.5	21	0
Rowe	2	19	9.5	18t	1
Wilson	2	15	7.5	15	0
Stovall	1	28	28.0	28	0
Brown	1	21	21.0	21	0
Rosema	1	3	3.0	3	0
Team	15	245	16.3	44	1
Opponents	25	202	8.0	48	0

#### PUNT RETURNS

	Ret.	FC	Yds.	Avg.	Long	TD
R. Wehrli	13	4	65	5.0	25	0
J. Roland	10	4	53	5.3	8	0
R. Shivers	9	2	44	4.9	9	0
T. Brown	6	1	39	6.5	35	0
Team	38	11	201	5.3	35	0
<b>Opponents</b>	35	18	158	4.5	30	0

#### **KICKOFF RETURNS**

	No.	Yds.	Avg.	Long	TD
Lane	20	523	26.2	69	0
Brown	15	320	21.3	28	0
Gilliam	11	339	30.8	100t	1
Shivers	10	205	20.5	35	0
Wehrli	1	18	18.0	18	0
Wilson	4	66	16.5	24	0
Crenshaw	4	34	8.5	18	0
Olerich	2	2	2.0	2	0
Team	67	1,507	22.5	100t	1
Opponents	49	1,007	20.5	86	0

#### **PUNTING**

	No.	Yds.	Avg.	Lg	Blk.
Hill	73	2,746	37.6	57	1
Team	73	2,746	37.6	57	1
<b>Opponents</b>	67	2,710	40.4	66	1

#### **FIELD GOALS**

	1-19	20-29	30-39	40-49	50+
Bakken	2-2	4-8	3-4	3-7	0-3
Team	2-2	4-8	3-4	3-7	0-3
Opponents	5-	7-	3-	3-	0-

#### **USUAL STARTING LINEUP**

Offense	Defense
<b>WR</b> Dave Williams	<b>LE</b> Rolf Krueger
LT Bob Reynolds	LTFred Heron
LG Irv Goode	RT Bob Rowe
CBob DeMarco	RE Chuck Walker
RGKen Gray	LLB Larry Stallings
RT Ernie McMillan	MLB Jamie Rivers
TE Jackie Smith	Chip Healy
WR John Gilliam	RLB Rocky Rosema
QB Charley Johnson	Dave Meggysey
Jim Hart	LCB Roger Wehrli
RB Johnny Roland	RCB Nate Wright
Cid Edwards	Robert Atkins
Willis Crenshaw	LSJerry Stovall
KJim Bakken	RSLarry Wilson
	PKing Hill

#### **NOTES**

Injuries decimate the team as 11 players undergo surgery ... Cards limp to 4-9-1 mark as offense manages just 193 points, fewest since 1954 (183) ... defense is particularly hobbled by injuries, allowing team-record 389 points that will stand for 15 seasons ... safety Larry Wilson sets team mark with 88-yard fumble return for a touchdown at Green Bay Dec. 21 that stands until 2000 ... Cards and Saints combine for NFL-record 12 touchdown passes in 51-42 New Orleans victory in Busch Stadium Nov. 2 ... the combined 93 points is just 10 shy of the all-time NFL combined single-game scoring mark as quarterbacks Charley Johnson (Cardinals) and Billy Kilmer (Saints) each toss six touchdown passes to set Cards individual and opponent marks.

## FINAL NFC CENTURY STANDINGS

Team	W	L	Τ	Pct.	Pts.	OP
Cleveland	10	3	1	.769	351	300
N.Y. Giants	6	8	0	.429	264	298
St. Louis	4	9	1	.308	314	389
Pittsburgh	1	13	0	.071	218	404

	Att.	Comp.	Yds.	Comp. %	Yds./Att.	TD	TD%	Int.	Int. %	Long	Sack/Lost	Rating
Johnson	260	131	1,847	50.4	7.10	13	5.0	13	5.0	84t	11/101	69.5
Hart	169	84	1,086	49.7	6.43	6	3.5	12	7.1	60t	10/100	52.4
Hill	1	1	7	100.0	7.00	0	0.0	0	0.0	7	0/0	95.8
Team	430	216	2,940	50.2	6.84	19	4.2	25	5.8	84t	21/201	62.2
Opponents	465	260	3.752	55.9	8.07	38	8.2	15	3.2	82t	33/220	96.3



#### 1970 (8-5-1) HEAD COACH CHARLEY WINNER

 Sept. 18 At L.A. Rams
 L
 13-34
 63,130

 Sept. 27 Washington
 W
 27-17
 44,246

 Oct. 4
 Dallas
 W
 20-7
 50,780

 Oct. 11 New Orleans W 24-17 45,294 Oct. 18 At PhiladelphiaW 35-20 59,002 Oct. 25 At N.Y. Giants L 17-35 62,984 Nov. 1 Houston W 44-0 47,911 W 31-0 46,466 Nov. 8 Boston W 38-0 69,323 Nov. 16 At Dallas Nov. 22 At Kansas City T 6-6 50,711 Nov. 29 Philadelphia W 23-14 46,581 Dec. 6 At Detroit L 3-16 56,362 Dec. 13 N.Y. Giants L 17-34 50,845 Dec. 20 At Washington L <u>27–28</u> 50,415 325-228 Home: 6-1 (332,123). Away: 2-4-1 (411,927).

### TEAM STATISTICS

163	
Cards	Opp.
226	242
110	96
104	116
4472	3869
319.4	276.3
845	894
5.3	4.3
1998	1762
142.7	125.9
429	472
2474	2107
176.7	150.5
26/216	40/309
2,690	2,416
178/45.63	382/183/47.9
19	21
55/40.9	80/40.0
84/896	68/659
24/15	20/14
	27
18	10
16	16
4	1
	Cards 226 110 104 12 4472 319.4 845 5.3 1998 142.7 429 2474 176.7 26/216 2,690 178/45.66 1984/896 24/15 38 18

#### **SCORE BY PERIOD**

	ŲI	Ų2	Ų3	Ų4	UI	Pts.
Team	56	91	77	101	0	325
Opponents -	58	71	23	76	0	228

#### SCORING

	TD	R	P	R	PAT	FG	S	Pts.
Bakken	0	0	0	0	37/38	20/32	2 0	97
Lane	13	11	2	0	0/0	0/0	0	78
Gilliam	6	1	5	0	0/0	0/0	0	36
Roland	5	3	1	1	0/0	0/0	0	30
Smith	4	0	4	0	0/0	0/0	0	24
Williams	3	0	3	0	0/0	0/0	0	18
Edwards	2	1	1	0	0/0	0/0	0	12
Shivers	2	2	0	0	0/0	0/0	0	12
Farr	1	0	0	1	0/0	0/0	0	6
Latourette	1	0	0	1	0/0	0/0	0	6
Parish	1	0	0	1	0/0	0/0	0	6
Team	38	18	16	4	37/38	20/3	20	325
Opponents	27	10	16	1	27/27	13/2	60	228

#### **RUSHING**

	No.	Yds.	Avg.	Long	TD
Lane	206	977	4.7	75	11
Roland	94	392	4.2	20	3
Edwards	70	350	5.0	22	1
Shivers	24	98	4.1	29t	2
Gilliam	5	68	13.6	48t	1
Smith	5	43	8.6	26	0
Latourette	2	38	19.0	33	0
Hart	18	18	1.0	4	0
Brown	1	8	8.0	8	0
Pittman	2	4	2.0	2	0
Beathard	2	2	1.0	2	0
Team	429	1,998	4.7	75	18
Opponents	472	1,762	3.8	57t	10

#### **RECEIVING**

	No.	Yds.	Avg.	Long	TD
Gilliam	45	953	21.1	79	5
Smith	37	687	18.6	59t	4
Lane	32	365	11.4	78t	2
Williams	23	364	15.8	58t	3
Edwards	19	150	7.8	39	1
Roland	17	96	5.6	20	1
Shivers	3	44	14.7	22	0
Daanen	2	31	15.5	22	0
Team	178	2,690	15.1	79	16
Onnonents	183	2.416	13.2	59	16

#### **INTERCEPTIONS**

	No.	Yds.	Avg.	Long	TD
Wehrli	6	50	8.3	41	0
Wilson	5	72	14.4	22	0
Farr	5	38	7.6	19t	1
Stovall	2	45	22.5	27	0
Parish	1	41	41.0	41t	1
Stallings	1	9	9.0	9	0
Wright	1	0	0.0	0	0
Team	21	255	12.1	41t	2
Opponents	19	276	14.5	59	0

#### **PUNT RETURNS**

	Ret.	FC	Yds.	Avg.	Long	TD
Latourette	30	12	171	5.7	16	0
Roland	10	10	140	14.0	74t	1
Wehrli	1	1	4	4.0	4	0
Brown	0	1	0	0	0	0
Team	41	24	315	7.7	74t	1
Onnonents	26	20	90	3.5	13	0

## KICKOFF RETURNS No. Yds. Avg. Long

	No.	Yas.	Avg.	Long	עו
Latourette	13	254	19.5	24	0
Pittman	10	237	23.7	32	0
Wright	8	156	19.5	24	0
Gilliam	5	107	21.4	26	0
White	3	65	21.7	28	0
Roland	3	40	13.3	20	0
Shivers	2	35	17.5	19	0
Brown	2	32	16.0	18	0
Wilson	1	0	0	0	0
Team	47	926	19.7	32	0
Opponents	54	1,262	23.4	98t	1

#### **PUNTING**

	No.	Yds.	Avg.	Long	Blk.	
Latourette	65	2,659	40.9	59	0	
Team	65	2,659	40.9	59	0	
Opponents	80	3,199	40.0	55	0	

#### FIELD GOALS

	1-19	20-29	30-39	40-49	50+
Bakken	4-4	3-6	7-7	6-11	0-4
Team	4-4	3-6	7-7	6-11	0-4
Opponents	5-5	3-5	4-8	1-2	0-6

#### **USUAL STARTING LINEUP**

Offense	Defense
WR Dave Williams	<b>LE</b> Rolf Krueger
LT Bob Reynolds	LT Fred Heron
LG Irv Goode	RT Bob Rowe
C Wayne Mulligan	<b>RE</b> Chuck Walker
RG Clyde Williams	Joe Schmiesing
RT Ernie McMillan	<b>LLB</b> . Larry Stallings
TEJackie Smith	MLB Jamie Rivers
WRJohn Gilliam	RLB Don Parish
<b>QB</b> Jim Hart	LCBMiller Farr
RB Cid Edwards	RCB Roger Wehrli
Johnny Roland	LS Jerry Stovall
RB . MacArthur Lane	RS Larry Wilson
K Jim Bakken	P . Chuck Latourette

#### **NOTES**

The merger of the NFL and AFL places the Cards in the Eastern Division of the NFC with Dallas, New York Giants, Philadelphia, and Washington ... after a loss in the season-opener, Cards roll to 8–1–1 mark in the next 10 games but falter with three losses to end the season 8–5–1 ... running back MacArthur Lane earns Pro Bowl honors and leads NFL rushers with 4.7-yard average per carry and 11 touchdowns ... Cards hand Cowboys surprising 38–0 pasting in Dallas before national television audience on "Monday Night Football" Nov. 16 ... cornerback Roger Wehrli begins string of six consecutive Pro Bowl appearances.

## FINAL NFC EAST STANDINGS

leam	W	L	T	Pct.	Pts.	OP	
Dallas	10	4	0	.714	299	221	
N.Y. Giants	9	5	0	.643	301	270	
St. Louis	8	5	1	.615	325	228	
Washington	6	8	0	.429	297	314	
Philadelphia	3	10	1	.231	241	332	

	Att.	Comp.	Yds.	Comp. %	Yds./Att.	TD	TD%	Int.	Int. %	Long	Sack/Lost	Rating
Hart	373	171	2,576	45.8	6.90	14	3.7	18	4.8	79	26/216	61.1
Beathard	17	7	114	41.2	6.71	2	1.2	1	5.9	58t	0/0	43.8
Team	390	178	2,690	45.6	6.89	16	4.1	19	4.9	79	26/216	62.0
<b>Opponents</b>	382	183	2,416	47.9	6.33	16	4.2	21	5.5	59	40/309	59.4

1971	(4-9-1)			
HEAD	COACH BO	DВ	HOL	LWAY
Sept. 19	Washington	L	17-24	46,805
Sept. 27	N.Y. Jets	W	17-10	50,358
Oct. 3	N.Y. Giants	L	20-21	49,571
Oct. 10	At Atlanta	W	26-9	58,850
Oct. 17	At Washington	L	0-20	53,041
Oct. 24	San Francisco	L	14-26	50,419
Oct. 31	At Buffalo	W	28-23	40,040
Nov. 7	Dallas	L	13-16	50,486
Nov. 15	At San Diego	L	17-20	46,486
Nov. 21	Philadelphia	L	20-37	48,658
Nov. 28	At N.Y. Giants	W	24-7	62,878
Dec. 5	Green Bay	T	16-16	50,443
Dec. 12	At Philadelphia	ı L	7-19	65,358
Dec. 18	At Dallas	L	<u>12-31</u>	66,672
		1	231–279	9
Home: 1-	5–1 (346,740). <i>F</i>	lway	: 3-4 (3	93,325).

#### **TEAM STATISTICS**

ILAM STATIST	103	
	Cards	Opp.
Total First Downs	212	244
Rushing	86	109
Passing	109	120
Penalty	17	15
Total Net Yards	4001	4365
Avg. Per Game	285.5	311.8
Total Plays	821	881
Avg. Per Play	4.9	5.0
Net Yards Rushing	1530	1985
Avg. Per Game	109.3	141.8
Total Rushes	417	486
Net Yards Passing	2471	2380
	176.5	
Sacked/Yards Lost	19/185	20/166
Gross Yards	2,656	2,546
Att./Comp./Pct. 385/		375/212/56.5
Had Intercepted	26	17
Punts/Average6	51/38.8	58/40.4
Penalties/Yards	66/643	79/831
Fumbles/Lost	35/20	28/16
Touchdowns	24	29
Rushing	8	10
Passing	14	12
Returns	2	7

#### **SCORE BY PERIOD**

	Q1	Q2	Q3	Q4	OT.	Pts.
Team	54	89	37	51	0	231
Onnonents	61	73	49	96	0	279

#### **SCORING**

	-							
	TD	R	Ρ	R	PAT	FG	S	Pts.
Bakken	0	0	0	0	24/24	21/32	0	87
Edwards	4	4	0	0	0/0	0/0	0	24
Gray	4	0	4	0	0/0	0/0	0	24
Smith	4	0	4	0	0/0	0/0	0	24
Gilliam	3	0	3	0	0/0	0/0	0	18
Lane	3	3	0	0	0/0	0/0	0	18
McFarland	2	0	2	0	0/0	0/0	0	12
Hoey	1	0	0	1	0/0	0/0	0	6
Shivers	1	1	0	0	0/0	0/0	0	6
Stallings	1	0	0	1	0/0	0/0	0	6
Williams	1	0	1	0	0/0	0/0	0	6
Team	24	8	14	2	24/24	21/3	20	231
Opponents *279	29	10	12	7	28/29	25/39	1	
_,,								

#### \*Includes safety.

RU	SF	IIN	G
----	----	-----	---

	No.	Yds.	Avg.	Long	TD
Lane	150	592	3.9	40t	3
Edwards	108	316	2.9	14	4
Roland	78	278	3.6	16	0
Shivers	55	202	3.7	10	1
Gray	2	56	28.0	38	0
Beathard	4	29	7.3	15	0
Latourette	3	19	6.3	20	0
Gilliam	2	16	8.0	12	0
Smith	1	10	10.0	10	0
Hart	13	9	0.7	3	0
White	1	3	3.0	3	0
Team	417	1,530	3.7	40t	8
<b>Opponents</b>	486	1,985	4.1	53t	10

#### **RECEIVING**

	No.	Yds.	Avg.	Long	TD
Gilliam	42	837	19.9	54	3
Lane	29	298	10.3	34	0
Smith	21	379	18.0	61t	4
Gray	18	534	29.7	80t	4
Roland	15	108	7.2	15	0
Williams	12	182	15.2	37	1
Edwards	12	122	10.2	38	0
Shivers	10	76	7.6	19	0
McFarland	5	54	10.8	21	2
Hyatt	4	58	14.5	30	0
Stegent	1	12	12.0	12	0
Reynolds	1	-4	0	0	0
Team	170	2,656	15.6	80t	14
Opponents -	212	2,546	12.0	69t	12

#### **INTERCEPTIONS**

	No.	Yds.	Avg.	Long	TD
Wilson	4	46	11.5	23	0
Thompson	4	45	11.3	25	0
Stovall	2	20	10.0	20	0
Farr	2	13	6.5	13	0
Wehrli	2	11	5.5	6	0
Stallings	1	26	26.0	26t	1
McGill	1	19	19.0	19	0
Hackbart	1	11	11.0	11	0
Team	17	191	11.2	26t	1
Opponents	26	358	13.6	44	0

#### **PUNT RETURNS**

	Ret.	FC	Yds.	Avg.	Long	TD
Wehrli	9	3	84	9.3	34	0
Willingham	10	9	84	8.4	19	0
Thompson	5	1	27	5.4	11	0
Roland	3	3	10	3.3	8	0
Gilliam	1	0	21	21.0	21	0
Stallings	1	0	8	8.0	8	0
Dickson	1	0	0	0.0	0	0
Team	30	16	234	7.8	34	0
<b>Opponents</b>	24	21	160	6.7	61t	1

#### **KICKOFF RETURNS**

	No.	Yds.	Avg.	Long	TD
Gray	30	740	24.7	65	0
Hoey	9	251	27.9	103t	1
Thompson	7	182	26.0	45	0
Willingham	6	125	20.8	56	0
Edwards	2	41	20.5	21	0
Roland	2	24	12.0	17	0
Dierdorf	1	0	0	0	0
Stegent	1	0	0	0	0
Team	58	1,363	23.5	103t	1
<b>Opponents</b>	54	1,318	24.4	93t	1

#### PUNTING

	No.	Yds.	Avg.	Long	Blk.
Latourette	56	2,157	38.5	55	1
Bakken	5	207	41.4	44	0
Team	61	2,364	38.8	55	1
<b>Opponents</b>	58	2,343	40.4	58	0

#### **FIELD GOALS**

	1-19	20-29	30-39	40-49	50+
Bakken	5-5	8-13	5-6	3-7	0-1
Team	5-5	8-13	5-6	3-7	0-1
Opponents	7-7	12-15	1-4	4-9	1-4

#### **USUAL STARTING LINEUP**

Offense WR Dave Williams Mel Gray	<b>Defense</b> LE Ron Yankowski <b>LT</b> Rolf Krueger
LTBob Reynolds	Fred Heron
LG Irv Goode	RT Bob Rowe
CTom Banks	RE Joe Schmiesing
Wayne Mulligan	Charles Walker
RGClyde Williams	<b>LLB</b> Larry Stallings
Dan Dierdorf	MLB Jamie Rivers
RT Ernie McMillan	RLBMike McGill
TEJackie Smith	Rick Ogle
Jim McFarland	LCB Miller Farr
WRJohn Gilliam	RCB Roger Wehrli
QB Jim Hart	Norm Thompson
Pete Beathard	LS Jerry Stovall
RBMcArthur Lane	Larry Wilson
RBJohnny Roland	RS Larry Wilson
Cid Edwards	Roger Wehrli
KJim Bakken	P Chuck Latourette

#### **NOTES**

**Bob Hollway** named head coach ... Cards draft cornerback Norm Thompson, offensive lineman Dan Dierdorf, and wide receiver **Mel Gray** ... Thompson will start for seven seasons, Dierdorf becomes sixtime Pro Bowler and member of Pro Football Hall of Fame, and Gray logs 12 seasons, highlighted by a stretch of receptions in 121 consecutive games from 1973-82 ... Eagles' kicker Tom Dempsey sets then Card opponent record with 54-yard field goal Dec. 12 ... Gray completes rookie season with eye-popping averages of 28 yards on two rushing attempts, 29.7 yards on 18 pass receptions with four touchdowns, and 24.7 yards on 30 kickoff returns.

## FINAL NFC EAST STANDINGS

Team	W	L	Т	Pct.	Pts.	0P
Dallas	11	3	0	.786	406	222
Washington	9	4	1	.692	276	190
Philadelphia	6	7	1	.462	221	302
St. Louis	4	9	1	.308	231	279
N.Y. Giants	4	10	0	.286	228	362

1 7331110												
	Att.	Comp.	Yds.	Comp. %	Yds./Att.	TD	TD%	Int.	Int. %	Long	Sack/Lost	Rating
Hart	243	110	1,626	45.2	6.69	8	3.2	14	5.7	57t	13/139	54.5
Beathard	141	60	1,030	42.5	7.30	6	4.2	12	8.5	80t	6/46	46.5
Shivers	1	0	0	0.0	0.00	0	0.0	0	0.0	0	0/0	39.5
Team	385	170	2,656	44.1	6.90	14	3.6	26	6.7	80t	19/185	51.6
Opponents .	375	212	2,546	56.5	6.79	12	3.2	17	4.5	69t	20/166	69.4



1972	(4-9-1)	)		
	COACH BO		HOL	LWAY
Sept. 17	At Baltimore	W	10-3	53,652
Sept. 24	At Washington	L	10-24	53,039
Oct. 1	Pittsburgh	L	19-25	49,140
Oct. 8	At Minnesota	W	19-17	49,687
Oct. 15	Washington	L	3-33	50,454
Oct. 22	At N.Y. Giants	L	21-27	62,756
Oct. 29	Chicago	L	10-27	50,464
Nov. 5	At Philadelphia	a T	6-6	65,720
Nov. 12	At Dallas	L	24-33	65,218
Nov. 19	N.Y. Giants	L	7-13	48,014
Nov. 27	At Miami	L	10-31	80,010
Dec. 3	Dallas	L	6-27	49,878
Dec. 10	L.A. Rams	W	24-14	36,873
Dec. 17	Philadelphia	W	24-23	34,872
			193-303	3
Home: 2-	5 (319,695). Awa	ay: 2	2-4-1 (4	30,082).

#### **TEAM STATISTICS**

	Cards	Opp.
Total First Downs	181	
Rushing	68	119
Passing	102	138
Penalty	11	19
Total Net Yards	3267	4739
Avg. Per Game	233.4	338.5
Total Plays	754	935
Avg. Per Play	4.5	5.1
Net Yards Rushing	1229	2189
Avg. Per Game	87.8	156.4
Total Rushes	361	548
Net Yards Passing		
Avg. Per Game	145.6	
Sacked/Yards Lost		
Gross Yards	2,259	
Att./Comp./Pct.363/		
Had Intercepted		11
Punts/Average		
Penalties/Yards		
Fumbles/Lost		
Touchdowns		
Rushing	9	11
Passing	11	15
Returns	2	5

#### **SCORE BY PERIOD**

	Q1	Q2	Q3	<b>Q</b> 4	OT.	Pts.
Team	20	79	56	38	0	193
Opponents	36	92	75	100	0	303

#### SCORING

	TD	R	P	R	PAT	FG	S	Pts.
Bakken	0	0	0	0	19/22	14/22	2 0	61
Anderson	6	4	2	0	0/0	0/0	0	36
Roland	4	2	2	0	0/0	0/0	0	24
Moore	3	0	3	0	0/0	0/0	0	18
Burns	2	2	0	0	0/0	0/0	0	12
Gillette	2	0	2	0	0/0	0/0	0	12
Smith	2	0	2	0	0/0	0/0	0	12
Thompson	2	0	0	2	0/0	0/0	0	12
Hayden	1	1	0	0	0/0	0/0	0	6
Team	22	9	11	2	19/22	14/2	20	193
<b>Opponents</b>	55	31	11	15	31/31	28/4	71	303

#### RUSHING

	No.	Yds.	Avg.	Long	TD
Anderson	153	536	3.5	19	4
Roland	105	414	3.9	18	2
Burns	26	69	2.7	16	2
Moore	9	44	4.9	15	0
Baynham	17	43	2.5	11	0
Smith	5	31	6.2	17	0
Galder	9	28	3.1	16	0
Hart	9	17	2.9	8	0
Woodeshick	5	14	2.8	6	0
Shivers	5	12	2.4	9	0
Hayden	8	11	1.4	5	1
Cuozzo	4	7	1.8	9	0
Butler	6	3	0.5	5	0
Team	361	1,229	3.4	19	9
<b>Opponents</b>	548	2,189	3.8	28	11

#### **RECEIVING**

	No.	Yds.	Avg.	Long	TD
Roland	38	321	8.4	27	2
Gillette	33	550	16.7	65t	2
Moore	29	500	17.2	98	3
Anderson	28	298	10.4	56	2
Smith	26	407	15.7	71	2
Burns	6	24	4.0	12	0
Gray	3	62	20.7	33	0
Hyatt	2	32	16.0	25	0
Shivers	1	20	20.0	20	0
Hayden	1	17	17.0	17	0
Baynham	1	10	10.0	10	0
Butler	1	8	8.0	8	0
Wicks	1	8	8.0	8	0
Woodeshick	1	2	2.0	2	0
Team	171	2,259	13.2	98	11
Opponents	221	2.733	12.4	73t	15

#### **INTERCEPTIONS**

	No.	Yds.	Avg.	Long	TD
Wilson	3	35	13.7	24	0
Farr	3	21	7.0	21	0
McGill	2	28	14.0	26	0
Hackbart	1	22	22.0	22	0
Staggs	1	7	7.0	7	0
Thompson	1	5	5.0	5	0
Team	11	118	10.7	26	0
Opponents	23	289	12.6	41	3

#### **PUNT RETURNS**

	Ret.	FC	Yds.	Avg.	Long	TD
Willingham	9	6	41	4.6	13	0
Wehrli	5	6	24	4.8	22	0
Gray	2	3	-4	-2.0	0	0
Team	16	15	61	3.8	22	0
Opponents	37	22	144	3.9	18	0

#### KICKOFF RETURNS

	No.	Yds.	Avg.	Long	TD
Moore	20	437	21.9	37	0
Gray	17	378	22.2	29	0
Willingham	9	194	21.6	28	0
Butler	4	85	21.2	27	0
Hyatt	1	41	41.0	41	0
Wehrli	1	10	10.0	10	0
Burns	1	7	7.0	7	0
Team	53	1,152	21.7	41	0
<b>Opponents</b>	40	1,037	25.9	91t	1

#### **PUNTING**

	No.	Yds.	Avg.	Long	Blk.
Anderson	72	2,847	39.5	61	0
Bakken	1	26	26.0	26	0
Team	73	2,873	39.3	61	0
Opponents	48	1,892	39.4	62	2

#### **FIELD GOALS**

	1-19	20-29	930–39	40–49	50+
Bakken	4-5	2-4	2-4	6-9	0-0
Team	4-5	2-4	2-4	6-9	0-0
Opponents	7-8	5-7	9-13	6-12	1-6

#### **USUAL STARTING LINEUP**

Offense	Defense
WR Bobby Moore	LE Don Brumm
LTDan Dierdorf	LT John Richardson
LG Conrad Dobler	Fred Heron
C Tom Banks	RT Bob Rowe
Wayne Mulligan	RERon Yankowski
RG Bob Young	Martin Imhof
RTWayne Mulligan	LLB Larry Stallings
TE Jackie Smith	MLB Mark Arneson
WRWalker Gillette	RLBTerry Miller
QB Gary Cuozzo	Jeff Staggs
Tim Van Galder	LCB Norm Thompson
Jim Hart	RCB Miller Farr
RBDonny Anderson	Eric Washington
Johnny Roland	LS Roger Wehrli
FB Leon Burns	RS Larry Wilson
KJim Bakken	PDonny Anderson

#### **NOTES**

William V. Bidwill gains full ownership of the franchise ... assistant coach Chuck Drulis collapses of a heart attack on the team charter airplane returning from a preseason game at Houston ... he is pronounced dead following an emergency landing in Little Rock, Ark. ... safety Larry Wilson doubles as player and assistant coach, then two weeks before the end of the season he announces his retirement after 13 seasons ... quarterback Jim Hart connects with Ahmad Rashad (nee Bobby Moore) for a 98-yard pass play vs. L.A. Rams Dec. 10, the longest nonscoring pass play in NFL history.

## FINAL NFC EAST STANDINGS "" | T | Prt. | Pts. | OP

Team	W	L	T	Pct.	Pts.	OP
Washington	11	3	0	.786	336	218
Dallas*	10	4	0	.714	319	240
N.Y. Giants	8	6	0	.571	331	247
St. Louis	4	9	1	.321	193	303
Philadelphia	2	11	1	.179	145	352
*Wild card play						

	Att.	Comp.	Yds.	Comp. %	Yds./Att.	TD	TD%	Int.	Int. %	Long	Sack/Lost	Rating
Cuozzo	158	69	897	43.7	5.67	5	3.1	11	6.9	68t	13/89	43.6
Hart	119	60	857	50.4	7.20	5	4.2	5	4.2	98	7/56	70.5
Galder	79	40	434	50.6	5.49	1	1.2	7	8.8	71	10/76	34.4
Anderson	3	2	71	66.7	23.66	0	0.0	0	0.0	38	0/0	109.7
Wilson	2	0	0	0.0	0.0	0	0.0	0	0.0	0	0/0	39.6
Smith	2	0	0	0.0	0.0	0	0.0	0	0.0	0	0/0	39.6
Team	363	171	2,259	47.1	6.22	11	3.0	23	6.3	98	30/221	51.0
Onnonents	365	221	2 733	60.6	7.48	15	4.1	11	3.0	73t	22/18	84.9



1973	(4-9-1)			
HEAD	COACH D	ON	COR	YELL
Sept. 16	At Philadelphia	٩W	34-23	61,103
Sept. 23	Washington	W	34-27	50,316
Sept. 30	At Dallas	L	10-45	64,729
Oct. 7	<b>Oakland</b>	L	10-17	49,051
Oct. 14	Philadelphia	L	24-27	44,400
Oct. 21	At Washington	L	13-31	54,381
Oct. 28	N.Y. Giants	W	35-27	47,589
Nov. 4	Denver	T	17-17	46,565
Nov. 11	At Green Bay	L	21-25	52,922
Nov. 18	At N.Y. Giants	L	13-24	65,795
Nov. 25	At Cincinnati	L	24-42	50,918
Dec. 2	Detroit	L	16-20	44,982
Dec. 9	At Atlanta	W	32-10	48,030

Home: 2-4-1 (326,849). Away: 2-5 (397,878).

L <u>3-30</u> 43,946 286-365

#### **TEAM STATISTICS**

Dec. 16 Dallas

TEAM STATIST	163	
	Cards	Opp.
Total First Downs	238	307
Rushing	96	135
Passing	111	157
Penalty	31	15
Total Net Yards	4054	5149
Avg. Per Game	289.6	367.8
Total Plays	837	950
Avg. Per Play	4.8	5.4
Net Yards Rushing	1671	2120
Avg. Per Game	170.2	216.4
Total Rushes	416	504
Net Yards Passing	2383	3029
Avg. Per Game	170.2	216.4
Sacked/Yards Lost	27/209	29/197
Gross Yards	2,592	3,226
Att./Comp./Pct.394/	210/53.3	417/252/60.4
Had Intercepted	15	10
Punts/Average	56/37.5	54/41.4
Penalties/Yards	61/594	97/920
Fumbles/Lost	37/14	31/17
Touchdowns	31	42
Rushing	13	16
Passing	16	23
Returns	2	3

## SCORE BY PERIOD Q1 Q2 Q3 Q4 0T Pts.

	цı	Ų2	Сy	Ų4	υı	rts.
Team	65	53	66	102	0	286
Opponents	60	100	58	147	0	365

#### SCORING

	TD	R	P	R	PAT	FG	S	Pts.
Bakken	0	0	0	0	31/31	23/32	2 0	100
Anderson	13	10	3	0	0/0	0/0	0	78
Gray	7	0	7	0	0/0	0/0	0	42
Rashad	3	0	3	0	0/0	0/0	0	18
Shy	2	0	1	1	0/0	0/0	0	12
Metcalf	2	2	0	0	0/0	0/0	0	12
Smith	1	0	1	0	0/0	0/0	0	6
Gillette	1	0	1	0	0/0	0/0	0	6
McFarland	1	0	0	1	0/0	0/0	0	6
0tis	1	1	0	0	0/0	0/0	0	6
Team	31	13	16	2	31/31	123/3	20	286
<b>Opponents</b>	39	16	23	3	41/42	223/3	40	365

#### **RUSHING**

	No.	Yds.	Avg.	Long	TD
Anderson	167	679	4.1	54	10
Metcalf	148	628	4.2	50	2
Otis	55	235	4.3	19	1
Shy	16	66	4.1	7	0
Moss	14	41	2.9	13	0
Hammond	4	11	2.7	7	0
Keithley	8	29	3.6	18	0
Hart	3	-3	-1.0	0	0
Smith	1	-14	-14.0	0	0
Team	416	1,671	4.0	54	13
Opponents	504	2,120	4.2	24	16

#### **RECEIVING**

No.	Yds.	Avg.	Long	TD
41	600	14.6	42	1
41	409	10.0	44	3
37	316	8.5	35	0
30	409	13.6	65t	3
29	513	17.7	80t	7
20	244	12.2	48t	1
4	39	9.8	23	0
3	15	5.0	6	1
2	19	9.5	14	0
2	10	5.0	7	0
1	18	18.0	18	0
210	2,592	12.3	80t	16
252	3,226	12.8	54	23
	41 37 30 29 20 4 3 2 2 2 1	41 600 41 409 37 316 30 409 29 513 20 244 4 39 3 15 2 19 2 10 1 18 210 2,592	41 600 14.6 41 409 10.0 37 316 8.5 30 409 13.6 29 513 17.7 20 244 12.2 4 39 9.8 3 15 5.0 2 19 9.5 2 10 5.0 1 18 18.0 210 2,592 12.3	41 600 14.6 42 41 409 10.0 44 37 316 8.5 35 30 409 13.6 65t 29 513 17.7 80t 20 244 12.2 48t 4 39 9.8 23 3 15 5.0 6 2 19 9.5 14 2 10 5.0 7 1 18 18.0 18 210 2,592 12.3 80t

#### **INTERCEPTIONS**

	No.	Yds.	Avg.	Long	TD
Tolbert	2	34	17.0	26	0
Duren	2	13	6.5	13	0
Arneson	1	13	13.0	13	0
Rivers	1	11	11.0	11	0
Barnes	1	0	0.0	0	0
Detwiler	1	0	0.0	0	0
Stallings	1	0	0.0	0	0
Wehrli	1	0	0.0	0	0
Team	10	71	7.1	26	0
Opponents	15	267	17.8	68t	2

#### **PUNT RETURNS**

	Ret.	FC	Yds.	Avg.	Long	TD
Wehrli	9	7	92	10.2	33	0
Hammond	11	2	80	7.3	51	0
Thompson	6	2	18	3.0	6	0
Belton	1	2	2	2.0	2	0
Team	27	13	192	7.1	51	0
Onnonente	23	21	126	Q 1	46	Λ

#### **KICKOFF RETURNS**

No.	Yds.	Avg.	Long	TD
16	445	27.8	97t	1
12	314	26.2	46	0
4	124	36.3	48	0
5	98	19.6	28	0
3	83	27.7	31	0
4	78	19.5	21	0
4	73	18.3	21	0
3	57	19.0	19	0
3	55	18.3	20	0
1	23	23.0	23	0
1	19	19.0	19	0
2	0	0.0	0	0
58	1,369	23.6	97t	1
57	1,350	23.7	97t	1
	16 12 4 5 3 4 4 3 3 1 1 2	16 445 12 314 4 124 5 98 3 83 4 78 4 73 3 57 3 55 1 23 1 19 2 0 58 1,369	16 445 27.8 12 314 26.2 4 124 36.3 5 98 19.6 3 83 27.7 4 78 19.5 4 73 18.3 3 57 19.0 3 55 18.3 1 23 23.0 1 19 19.0 2 0 0.0 58 1,369 23.6	16 445 27.8 97t 12 314 26.2 46 4 124 36.3 48 5 98 19.6 28 3 83 27.7 31 4 78 19.5 21 4 73 18.3 21 4 73 18.3 21 3 57 19.0 19 3 55 18.3 20 1 23 23.0 23 1 19 19.0 19 2 0 0.0 0  58 1,369 23.6 97t

#### **PUNTING**

	No.	Yds.	Avg.	Long	Blk.
Keithley	66	2,478	37.5	55	1
Team	66	2,478	37.5	55	1
Opponents	54	2,236	41.4	62	1

### FIELD GOALS

	1-192	20-29	930-39	40–49	50+
Bakken	4-4	6-7	10-12	3-8	0-1
Team	4-4	6-7	10-12	3-8	0-1
Opponents	10-10	6-8	6-7	1-6	1-3

#### **USUAL STARTING LINEUP**

Offense	Defense
WRAhmad Rashad	LE Dave Butz
LT Dan Dierdorf	LTJohn Richardson
LGTom Banks	Leo Brooks
C Wayne Mulligan	RT Bob Rowe
RG Conrad Dobler	RE Ron Yankowski
RT Dan Dierdorf	LLB Larry Stallings
Ernie McMillan	MLB Mark Arneson
Roger Finnie	RLB Pete Barnes
TE Jackie Smith	LCB Dwayne Crump
WR Mel Gray	Norm Thompson
Walker Gillette	RCB Roger Wehrli
QBJim Hart	SS Jim Tolbert
FB Jim Otis	FS Clarence Duren
RB. Donny Anderson	Chuck Detwiler
KJim Bakken	P Gary Keithley

#### **NOTES**

Former San Diego State University Head Coach Don Coryell, with his fiery disposition and innovative offensive schemes, is named head coach ... he hires Joe Gibbs as running backs coach and  ${\bf Jim\ Hanifan}$ as offensive line coach ... running back Terry Metcalf is drafted in third round ...  $\textbf{Jim Hart} \ \text{is named starting quarterback}$ ... despite 4-9-1 record, Card offense improves dramatically, boosting point output from 193 in 1972 to 286, and gains nearly 800 more total yards ... Cards complete only two of 10 passes at Atlanta Dec. 9 for single-game franchise low of nine yards as Jim Bakken kicks six field goals in 32-10 win.

## FINAL NFC EAST STANDINGS

Team	W	L	Τ	Pct.	Pts.	0P
Dallas	10	4	0	.714	382	203
Washington*	10	4	0	.714	325	198
Philadelphia	5	8	1	.393	310	393
St. Louis	4	9	1	.321	286	365
N.Y. Giants	2	11	1	.179	226	362
*Wild card playoff qualifier						

F A331110												
	Att.	Comp.	Yds.	Comp. %	Yds./Att.	TD	TD%	Int.	Int. %	Long	Sack/Lost	Rating
Hart	320	178	2,223	55.6	6.95	15	4.7	10	3.1	69t	22/168	80.1
Keithley	73	32	369	43.8	5.05	1	1.4	5	6.8	80t	5/41	36.0
Hammond	1	0	0	0.0	0	0	0.0	0	0.0	0	0/0	39.6
Team	394	210	2,592	53.3	6.58	16	4.1	15	3.8	80t	27/209	71.8
Onnonents	417	252	3.226	60.4	7.74	23	5.5	10	2.4	54	29/197	93.0



1974	(10-4)			
HEAD	COACH DO	NC	COR	YELL
Sept. 15	Philadelphia	W	7-3	40,322
Sept. 22	At Washington	W	17-10	53,381
Sept. 29	Cleveland	W	29-7	43,472
Oct. 6	At San Francisco	W	34-9	48,675
Oct. 13	Dallas	W	31-28	49,885
Oct. 20	At Houston	W	31-27	26,371
Oct. 27	Washington	W	23-20	49,410
Nov. 3	At Dallas	L	14-17	64,146
Nov. 11	Minnesota	L	24-28	50,184
Nov. 17	At Philadelphia	W	13-3	61,982
Nov. 24	At N.Y. Giants	W	23-21	49,915
Dec. 1	Kansas City	L	13-17	41,863
Dec. 8	At New Orleans	L	0-14	57,152
Dec. 15	N.Y. Giants	W	26-14	47,414
			285-218	3
	2 (322,549). Av sional Playoff	vay:	5-2 (3	61,622).
	At Minnesota	L	14-30	44,626

#### **TEAM STATISTICS**

I EAN SIANSI	.00	
	Cards	Opp.
Total First Downs	247	249
Rushing	120	108
Passing	117	122
Penalty	10	19
Total Net Yards	4314	4251
Avg. Per Game	308.1	303.6
Total Plays	873	909
Avg. Per Play	4.9	4.7
Net Yards Rushing	1956	1888
Avg. Per Game	139.7	134.9
Total Rushes	466	461
Net Yards Passing	2358	2363
Avg. Per Game	168.4	168.8
Sacked/Yards Lost	16/134	35/218
Gross Yards	2,492	2,581
Att./Comp./Pct.391/	201/51.4	413/230/55.7
Had Intercepted	8	16
Punts/Average8	31/38.7	85/39.2
Penalties/Yards	77/645	80/654
Fumbles/Lost		
Touchdowns		
Rushing	12	15
Passing	20	11
Returns	4	1

### SCORE BY PERIOD

	Q1	Q2	Q3	Q4	01	Pts.
Team	56	80	100	49	0	285
Opponents	50	58	34	76	0	218

#### **SCORING**

SCOKII	•							
	TD	R	P	R	PAT	FG	S	Pts.
Bakken	0	0	0	0	30/36	13/2	20	69
Metcalf	8	6	1	1	0/0	0/0	0	48
Anderson	6	3	3	0	0/0	0/0	0	36
Gray	6	0	6	0	0/0	0/0	0	36
Thomas	5	0	5	0	0/0	0/0	0	30
Smith	3	0	3	0	0/0	0/0	0	18
Hart	2	2	0	0	0/0	0/0	0	12
Cain	1	0	1	0	0/0	0/0	0	6
Otis	1	1	0	0	0/0	0/0	0	6
Thompson	1	0	0	1	0/0	0/0	0	6
Wehrli	1	0	0	1	0/0	0/0	0	6
Willard	1	0	1	0	0/0	0/0	0	6
Yankowski	1	0	0	1	0/0	0/0	0	6
Team	36	12	20	4	30/36	13/22	0	285
<b>Opponents</b>	26	15	11	1	26/27	10/14	0	218

#### **RUSHING**

	No.	Yds.	Avg.	Long	TD
Metcalf	152	718	4.7	75t	6
Otis	158	664	4.2	23	1
Anderson	90	316	3.5	16	3
Willard	40	175	4.4	12	0
Belton	12	49	4.1	10	0
Hart	10	21	2.1	16	2
Moss	4	13	3.3	5	0
Team	466	1,956	4.2	75t	12
Opponents	461	1.888	4.1	66t	15

#### RECEIVING

1/202141					
	No.	Yds.	Avg.	Long	TD
Metcalf	50	377	7.5	22t	1
Gray	39	770	19.7	80t	6
Thomas	34	513	15.1	52t	5
Smith	25	413	16.5	81	3
Otis	19	109	5.7	13	0
Anderson	15	116	7.7	25	3
Cain	13	152	11.7	40t	1
Willard	4	28	7.0	17	1
Hammond	2	14	7.0	9	0
Team	201	2,492	12.4	81	20
Opponents	230	2.581	11.2	65	11

#### **INTERCEPTIONS**

	No.	Yds.	Avg.	Long	TD
Thompson	6	190	31.7	56t	1
Wehrli	2	54	27.0	53t	1
Duren	2	29	14.5	20	0
Tolbert	2	22	11.0	22	0
Stallings	2	13	6.5	13	0
Reaves	1	54	54.0	54	0
Crump	1	10	10.0	10	0
Team	16	372	23.3	56t	2
Opponents	8	75	9.4	18	0

#### **PUNT RETURNS**

POINT RETORIS									
	Ret.	FC	Yds.	Avg.	Long	TD			
Metcalf	26	3	340	13.1	43	0			
Hammond	17	1	125	7.4	21	0			
Wehrli	4	1	39	9.8	32	0			
Belton	4	0	8	2.0	6	0			
Tolbert	1	0	0	0.0	0	0			
Duren	0	3	0	0.0	0	0			
Stringer	0	1	0	0.0	0	0			
Team	52	9	512	9.8	43	0			
<b>Opponents</b>	56	3	518	9.3	98t	1			

#### **KICKOFF RETURNS**

	No.	Yds.	Avg.	Long	TD
Metcalf	20	623	31.2	94t	1
Hammond	11	268	24.4	34	0
Moss	8	133	16.6	21	0
Belton	5	111	22.2	30	0
LeVeck	2	32	16.0	20	0
Reaves	1	22	22.0	22	0
Finnie	1	8	8.0	8	0
Cain	1	5	5.0	5	0
Crum	1	1	1.0	1	0
Team	50	1,203	24.1	94t	1
<b>Opponents</b>	54	1,203	22.3	67	0

#### **PUNTING**

	No.	Yds.	Avg.	Long	Blk.
Roberts	81	3,131	38.7	57	0
Team	81	3,131	38.7	57	0
Opponents	85	3,329	39.2	69	0

#### **FIELD GOALS**

	1-19	20-29	30-39	40-49 50+
Bakken	0-0	2-3	5-9	6-10 0-0
Team	0-0	2-3	5-9	6-100-0
<b>Opponents</b>	0-0	6-6	1-2	3-5 0-1

#### **USUAL STARTING LINEUP**

Offense	Defense
LE Sonny Randle	LE Council Rudolph
WR Earl Thomas	LT Leo Brooks
LT Ernie McMillan	RT Bob Rowe
LG Bob Young	RE . Ron Yankowski
Roger Finnie	LLB . Larry Stallings
C Tom Brahaney	MLB . Mark Arneson
RG Conrad Dobler	RLB Pete Barnes
RT Dan Dierdorf	LCB Norm Thompson
TEJackie Smith	Jim Tolbert
WRMel Gray	RCB Roger Wehrli
QBJim Hart	SS Ken Reaves
FBJim Otis	FS . Clarence Duren
RB Terry Metcalf	P Hal Roberts
K Jim Bakken	

#### **NOTES**

Cards win first seven games en route to 10-4 record ... six wins achieved by seven points or less ... capture NFC Eastern Division title on final day of the season with 26-14 win over N.Y. Giants at Busch Stadium Dec. 15 ... Cards lose 30-14 playoff contest at Minnesota Dec. 21, the team's first postseason appearance since 1948 ... quarterback Jim Hart is named NFC player-of-the-year, running back Terry Metcalf is runner-up to Hart in the poll, and **Don Coryell** is named consensus NFL coach-of-the-year ... offensive line allows NFL-low 16 quarterback sacks ... Hart tosses 20 touchdowns with just eight interceptions in 388 attempts ... Metcalf sets Card record with 2,058 combined yards, including a 4.7-yard rushing average with six touchdowns, 50 pass receptions, and kick-return figures of 31.2 yards on 20 kickoffs and 13.1 yards on 26 punts.

## FINAL NFC EAST STANDINGS

ieam	VV	L	- 1	PCt.	Pts.	UP	
St. Louis	10	4	0	.714	285	218	
Washington*	10	4	0	.714	320	196	
Dallas	8	6	0	.571	297	235	
Philadelphia	7	7	0	.500	242	217	
N.Y. Giants	2	12	0	.143	195	299	
*Wild card playo							

	Att.	Comp.	Yds.	Comp. %	Yds./Att.	TD	TD%	Int.	Int. %	Long	Sack/Lost	Rating
Hart	388	200	2,411	51.5	6.21	20	5.2	8	2.1	80t	16/134	79.5
Hammond	1	1	81	100.0	81.00	0	0.0	0	0.0	81	0/0	118.8
Metcalf	2	0	0	0	0.0	0	0.0	0	0.0	0	0/0	39.6
Team	391	201	2,492	51.4	6.37	20	5.2	8	2.1	81	16/134	80.1
Opponents	413	230	2,581	55.7	6.25	11	2.7	16	3.9	65	35/218	67.3



#### 1975 (11-3) HEAD COACH DON CORYELL

Sept. 21	Atlanta	W	23-20	42,172
Sept. 28	At Dallas	L	31-37	(OT) 52,417
Oct. 5	N.Y. Giants	W	26-14	44,919
Oct. 13	At Washington	L	17-27	54,693
Oct. 19	Philadelphia	W	31-20	45,242
Oct. 25	At N.Y. Giants	W	20-13	49,598
Nov. 2	New England	W	24-17	45,907
Nov. 9	At Philadelphia	W	24-23	60,277
Nov. 16	Washington	W	20-17	(OT) 49,919
Nov. 23	At N.Y. Jets	W	37-6	53,169
Nov. 27	Buffalo	L	14-32	41,899
Dec. 7	Dallas	W	31-17	49,701
Dec. 14	At Chicago	W	34-20	35,052
Dec. 21	At Detroit	W	24-13	64,656
			356-27	6

Home: 6-1 (319,759). Away: 5-2 (369,862).

Dec. 27 At L.A Rams L 23-35 72,650

#### TEAM STATISTICS

NFC Divisional Playoff

IEAM STATIST	IC2	
	Cards	Opp.
Total First Downs	276	284
Rushing	131	118
Passing	128	142
Penalty	17	24
Total Net Yards	4955	4595
Avg. Per Game	353.9	328.2
Total Plays	918	957
Avg. Per Play	5.4	4.8
Net Yards Rushing	2402	1925
Avg. Per Game	171.6	137.5
Total Rushes	555	487
Net Yards Passing	2553	2670
Avg. Per Game	182.4	190.7
Sacked/Yards Lost	8/66	24/192
Gross Yards	2,619	2,862
Att./Comp./Pct.355/	187/52.7	446/233/52.2
Had Intercepted	20	22
Punts/Average6	4/37.7	67/40.1
Penalties/Yards	83/730	82/679
Fumbles/Lost	33/19	26/15
Touchdowns	43	34
Rushing	19	16
Passing	20	16
Returns	4	2

#### **SCORE BY PERIOD**

	Q1	Q2	Q3	Q4	OT.	Pts.
Team	96	83	82	92	3	356
Onnonents	38	61	79	92	6	276

#### SCORING

	TD	R	Ρ	R	PAT	FG	S	Pts.
Bakken	0	0	0	0	40/42	19/24	į 0	97
Metcalf	13	9	2	2	0/0	0/0	0	78
M Gray	11	0	11	0	0/0	0/0	0	66
Otis	6	5	1	0	0/0	0/0	0	36
Jones	3	2	1	0	0/0	0/0	0	18
Smith	2	0	2	0	0/0	0/0	0	12
Thomas	2	0	2	0	0/0	0/0	0	12
Cain	1	0	1	0	0/0	0/0	0	6
Crump	1	0	0	1	0/0	0/0	0	6
Hart	1	1	0	0	0/0	0/0	0	6
Latin	1	1	0	0	0/0	0/0	0	6
Moss	1	1	0	0	0/0	0/0	0	6
Thompson	1	0	0	1	0/0	0/0	0	6
Wehrli	0	0	0	0	1/1	0/0	0	1
Team	43	19	20	4	41/43	19/2	40	356
<b>Opponents</b>	34	16	16	2	27/33	15/2	60	276

#### **SACKS**

Rudolph 2.0, Rowe 2.0, Brooks 1.0, Duren 1.0, Reaves 1.0, Crump 1.0 Team 22.0, Opponents 17.0

#### **RUSHING**

110011111	_				
	No.	Yds.	Avg.	Long	TD
0tis	269	1,076	4.0	30	5
Metcalf	165	816	4.9	52t	9
Jones	54	275	5.1	23	2
Latin	35	165	4.7	57t	1
Ashton	10	44	4.4	9	0
Hammond	3	13	4.3	6	0
Moss	4	12	3.0	5t	1
Hart	11	7	0.6	6	1
M. Gray	1	6	6.0	6	0
Shaw	3	-12	-4.0	-2	0
Team	555	2,402	4.3	57t	19
<b>Opponents</b>	487	1,925	4.0	32t	16

#### **RECEIVING**

	No.	Yds.	Avg.	Long	TD
M. Gray	48	926	19.3	74t	11
Metcalf	43	378	8.8	30t	2
Thomas	21	375	17.9	80t	2
Jones	19	194	10.2	21	1
Harris	15	266	17.7	36	0
Smith	13	246	18.9	45	2
Cain	12	134	11.2	18	1
0tis	12	69	5.8	12	1
Latin	2	25	12.5	16	0
Hammond	2	6	3.0	10	0
Team	187	2,619	14.0	80t	20
Opponents	233	2,862	12.3	48	16

#### **INTERCEPTIONS**

	No.	Yds.	Avg.	Long	TD
Thompson	7	141	20.1	61t	1
Wehrli	6	31	5.2	31	0
Reaves	3	7	2.3	9	0
Barnes	2	26	13.0	23	0
Duren	1	23	23.0	23	0
Rudolph	1	18	18.0	18	0
Arneson	1	6	6.0	6	0
Stallings	1	-3	-3.0	-3	0
Team	22	249	11.3	61t	1
Opponents	20	216	10.8	38	0

#### **PUNT RETURNS**

	Ret.	FC	Yds.	Avg.	Long	TD
Metcalf	23	3	285	12.4	69t	1
Hammond	9	2	70	7.8	30	0
M. Gray	7	1	53	7.6	27	0
Wehrli	1	0	2	2.0	2	0
Team	40	6	410	10.3	69t	1
<b>Opponents</b>	34	7	329	9.7	43	0

#### **KICKOFF RETURNS**

	No.	Yds.	Avg.	Long	TD
Metcalf	35	960	27.4	93t	1
Hammond	13	254	19.5	29	0
Smith	1	25	25.0	25	0
Moss	1	21	21.0	21	0
T. Gray	1	20	20.0	20	0
Hartle	1	20	20.0	20	0
Jones	1	18	18.0	18	0
Wehrli	1	10	10.0	10	0
Reaves	1	9	9.0	9	0
Team	55	1,337	24.3	93t	1
<b>Opponents</b>	71	1,609	22.7	97t	1

#### **PUNTING**

	No.	Yds.	Avg.	Long	Blk.
West	64	2,412	37.7	58	1
Team	64	2,412	37.7	58	1
<b>Opponents</b>	67	2,688	40.1	59	0

#### **FIELD GOALS**

	1-1920-293	30-39 40-49	50+
Bakken	0-0 10-11	5-7 4-6	0-0
Team	0-0 10-11	5-7 4-6	0-0
Opponents	0-0 4-4	5-9 6-9	0-4

#### **USUAL STARTING LINEUP**

Offense	Defense
WRIke Harris	LEBob Bell
LT Roger Finnie	LTCharlie Davis
LGBob Young	RT Bob Rowe
CTom Banks	RE Ron Yankowski
RG Conrad Dobler	LLB Larry Stallings
RT Dan Dierdorf	MLB Mark Arneson
TEJackie Smith	RLB Pete Barnes
J.V. Cain	LCB Norm Thompson
WRMel Gray	RCB Roger Wehrli
QBJim Hart	SS Ken Reaves
FBJim Otis	FS Clarence Duren
RBTerry Metcalf	PJeff West
KJim Bakken	

#### NOTES

Led by Pro Bowl offensive linemen  ${\bf Dan}$ Dierdorf, Conrad Dobler, and Tom Banks, Cards win a second consecutive NFC Eastern Division title with an 11-3 mark, a franchise best since an 11-1 record by the 1948 team ... fullback Jim Otis leads the NFC in rushing with 1,076 yards, running back/kick returner Terry Metcalf—a consensus NFL most valuable playersets league record with 2,462 combined yards, and quarterback Jim Hart performs behind an offensive line that ties an NFL record by allowing just eight quarterback sacks ... wide receiver Mel Gray catches controversial touchdown pass from Hart with 25 seconds left in regulation, known as the "Phantom Catch," to send game into overtime as Cards win 20-17 over Washington ... Cards travel to Los Angeles to face Rams in playoff contest and lose 35-23 after trailing 28-9 at halftime ... seven offensive players go to the Pro Bowl (Dierdorf, Dobler, Banks, Hart, Metcalf, Gray, and Otis).

## FINAL NFC EAST STANDINGS

Team	W	L	Т	Pct.	Pts.	OP.			
St. Louis	11	3	0	.786	356	276			
Dallas*	10	4	0	.714	350	268			
Washington	8	6	0	.571	325	276			
N.Y. Giants	5	9	0	.357	216	306			
Philadelphia	4	10	0	.286	225	302			
*Wild card play	*Wild card playoff qualifier								

PASSING	Att.	Comp.	Yds.	Comp. %	Yds./Att.	TD	TD%	Int.	Int. %	Long	Sack/Lost	Rating
Hart	345	182	2,507	52.8	7.27	19	5.5	19	5.5	80t	6/43	71.8
Shaw	8	4	61	50.0	7.63	0	0.0	1	12.5	21	1/14	36.0
Metcalf	2	1	51	50.0	25.50	1	5.0	0	0.0	51t	0/0	135.4
Bakken	0	0	0	0.0	0.00	0	0.0	0	0.0	0	1/9	0.0
Team	355	187	2,619	52.7	7.38	20	5.6	20	5.6	80t	8/66	72.1
Opponents	446	233	2,862	52.2	6.42	16	3.6	22	4.9	48	24/192	63.9



#### 1976 (10-4) HEAD COACH DON CORYELL Sept. 12 At Seattle W 30-24 58,441 Sept. 19 Green Bay W 29-0 48,842 Sept. 26 At San Diego L 24-43 40,212 Oct. 3 N.Y. Giants W 27-21 48,039 Oct. 3 N.Y. Giants W 27–21 Oct. 10 Philadelphia W 33–14 44,933 Oct. 17 Dallas W 21-17 50,317 Oct. 25 At Washington L 10-20 48,325 Oct. 31 San Francisco W 23-20 (OT)50,365 Nov. 7 At Philadelphia W 17–14 60,760 Nov. 14 At L.A. W 30-28 64,698 Nov. 21 Washington L 10-16 49,833

309-267 Home: 6-1 (340,611). Away: 4-3 (395,487).

Dec. 12 At N.Y. Giants W <u>17-14</u> 60,553

L 14-19

W 24-17 48,282

62,498

#### **TEAM STATISTICS**

Nov. 25 At Dallas

Dec. 4 Baltimore

TEAM STATIST	163	
	Cards	Opp.
Total First Downs	307	239
Rushing	140	111
Passing	142	105
Penalty	25	23
Total Net Yards	5136	4089
Avg. Per Game	366.9	292.1
Total Plays	989	864
Avg. Per Play	5.2	4.7
Net Yards Rushing	2301	1979
Avg. Per Game	164.4	141.4
Total Rushes	580	491
Net Yards Passing	2835	2110
Avg. Per Game	202.5	150.7
Sacked/Yards Lost	17/132	31/248
Gross Yards	2,967	2,358
Att./Comp./Pct.392/		.342/176/51.5
Had Intercepted		19
Punts/Average		
Net Punting Average	27.1	31.3
Penalties/Yards		
Fumbles/Lost		
Touchdowns	36	
Rushing	17	19
Passing	18	13
Returns	1	2

#### **SCORE BY PERIOD**

	ŲI	Ų2	Ų3	Ų4	UI	Pts.
Team	60	80	75	91	3	309
Opponents	67	70	38	92	0	267

#### SCORING

	•							
	TD	R	Р	R	PAT	FG	S	Pts.
Bakken	0	0	0	0	33/35	20/27	0	93
Jones	9	8	1	0	0/0	0/0	0	54
Metcalf	7	3	4	0	0/0	0/0	0	42
Gray	5	0	5	0	0/0	0/0	0	30
Cain	5	0	5	0	0/0	0/0	0	30
Morris	4	3	1	0	0/0	0/0	0	24
0tis	2	2	0	0	0/0	0/0	0	12
Latin	1	1	0	0	0/0	0/0	0	6
Harris	1	0	1	0	0/0	0/0	0	6
Tilley	1	0	1	0	0/0	0/0	0	6
Sensibaugh	1	0	0	1	0/0	0/0	0	6
Team	36	17	18	1	33/35	520/27	70	309
Opponents	34	19	13	2	31/34	10/20	00	267

#### **SACKS**

Zook 7.0, Bell 7.0, Dawson 2.0, Arneson 2.0, Kearney 1.0, Yankowski 1.0, White 1.0, Upshaw 1.0. Team 22.0 , Opponents 17.0

#### **RUSHING**

	No.	Yds.	Avg.	Long	TD
Otis	233	891	3.8	23	2
Metcalf	134	537	4.0	36	3
Jones	113	451	4.0	19	8
Morris	64	292	4.6	27	3
Latin	25	115	4.6	26	0
Wehrli	2	8	4.0	8	0
Hart	8	7	0.9	10	0
Joyce	1	0	0.0	0	0
Team	580	2,301	4.0	36	17
<b>Opponents</b>	491	1,979	4.0	26	19

#### **RECEIVING**

	No.	Yds.	Avg.	Long	TD
Harris	52	782	15.0	40	1
Gray	36	686	19.1	77t	5
Metcalf	33	388	11.8	48t	4
Jones	29	152	5.2	15	1
Tilley	26	407	13.7	45	1
Cain	26	400	15.4	34	5
Morris	8	75	9.4	19	1
Latin	4	35	8.8	15	0
Smith	3	22	7.3	16	0
Otis	2	15	7.5	8	0
Hammond	1	5	5.0	5	0
Team	220	2,967	13.5	77t	18
Opponents	176	2,358	13.4	72t	13

#### **INTERCEPTIONS**

	No.	Yds.	Avg.	Long	TD			
Thompson	4	83	20.8	38	0			
Sensibaugh	4	60	15.0	35t	1			
Wehrli	4	31	7.8	26	0			
Reaves	2	41	20.5	25	0			
White	2	20	10.0	16	0			
Duren	1	8	8.0	8	0			
Arneson	1	0	0.0	0	0			
Kearney	1	0	0.0	0	0			
Team	19	243	12.8	38	1			
Opponents .	13	134	10.3	25	0			

#### **PUNT RETURNS**

	Ret.	FC	Yds.	Avg.	Long	TD
Metcalf	17	1	188	11.1	39	0
Tilley	15	0	146	9.7	17	0
Hammond	3	0	16	5.3	8	0
Neils	1	0	0	0.0	0	0
Team	36	1	350	9.7	39	0
Opponents	33	3	304	9.2	71t	1

#### **KICKOFF RETURNS**

	No.	Yds.	Avg.	Long	TD
Latin	16	357	22.3	39	0
Metcalf	16	325	20.3	33	0
Morris	9	181	20.1	34	0
Smith	3	63	21.0	35	0
Crump	3	57	19.0	30	0
Hammond	2	36	18.0	21	0
Nelson	1	43	43.0	43	0
McGraw	1	13	13.0	13	0
0koniewski	1	12	12.0	12	0
Oates	1	12	12.0	12	0
Severson	1	3	3.0	3	0
Team	54	1,102	20.4	43	0
Opponents	66	1,623	24.6	90t	1

#### **PUNTING**

	No.	Yds.	Avg.	TB :	In20	Lg E	3lk.
Joyce	64	2,331	36.4	12	12	54	0
Team	66	2,331	35.3	12	12	54	0
<b>Opponents</b>	71	2,754	38.8	9	25	60	0

#### **FIELD GOALS**

	1-19	20-29	30-39	40-49	50+
Bakken	0-0	10-11	6-8	4-8	0-0
Team	0-0	10-11	6-8	4-8	0-0
Opponents	0-0	3-6	4-7	3-7	0-0

#### **USUAL STARTING LINEUP**

Offense	Defense
WRIke Harris	LEJohn Zook
LT Roger Finnie	LTCharlie Davis
LGBob Young	RTMike Dawson
CTom Banks	REBob Bell
RG Conrad Dobler	Ron Yankowski
RT Dan Dierdorf	LLBLarry Stallings
<b>TE</b> J.V. Cain	MLBTim Kearney
WRMel Gray	RLB Mark Arneson
QB Jim Hart	LCB . Norm Thompson
RBTerry Metcalf	RCB Roger Wehrli
FBJim Otis	SSKen Reaves
K Jim Bakken	FS Mike Sensibaugh
	PTerry Joyce

Despite 10-4 record (6-1 at home), Cards lose tie-breaker with Washington and fail to qualify for playoffs ... Cards defeat N.Y. Giants to stay alive in playoff race, needing the division-leading Cowboys to defeat Washington at Dallas later that day ... but the win 27-14 and Cards became first team in seven-year history of the NFC to go 10-4 and not gain a postseason berth ... eight Card victories by seven points or less earn "Cardiac Cards" moniker ... Cardinals and Chargers play preseason game in Tokyo, Japan, the first NFL game played outside North America ... Cards set NFL record with eight lost fumbles at Washington Oct. 25.

#### **FINAL NFC EAST STANDINGS**

Team	W	L	Т	Pct.	Pts.	0P
Dallas	11	3	0	.786	296	194
Washington*	10	4	0	.714	291	217
St. Louis	10	4	0	.714	309	267
Philadelphia	4	10	0	.286	165	286
N.Y. Giants	3	11	0	.214	170	250
*Wild card play	off a	uali	fier			

PASSING												
	Att.	Comp.	Yds.	Comp. %	Yds./Att.	TD	TD%	Int.	Int. %	Long	Sack/Lost	Rating
Hart	388	218	2,946	56.2	7.59	18	4.6	13	3.4	77t	17/132	81.7
Donckers	1	1	16	100.0	16.00	0	0.0	0	0.0	16	0/0	119.0
Wyche	1	1	5	100.0	5.00	0	0.0	0	0.0	5	0/0	87.5
Metcalf	1	0	0	00.0	0.00	0	0.0	0	0.0	0	0/0	39.6
Wehrli	1	0	0	00.0	0.00	0	0.0	0	0.0	0	0/0	39.6
Team	392	220	2,967	56.1	7.57	18	4.6	13	3.3	77t	17/132	82.0
<b>Opponents</b>	342	176	2,358	51.5	6.89	13	3.8	19	5.6	72t	31/248	63.1



#### 1977 (7-7)

HEAD	COACH D	ON	COR	YELL
Sept. 18	At Denver	L	0-7	75,002
Sept. 25	Chicago	W	16-13	49,878
Oct. 2	At Wash.	L	14-24	55,031
Oct. 9	Dallas	L	24-30	50,129
Oct. 16	At Phila.	W	21-17	64,535
Oct. 23	New Orleans	W	49-31	48,417
Oct. 31	N.Y. Giants	W	28-0	50,323
Nov. 6	At Minnesota	W	27-7	47,066
Nov. 14	At Dallas	W	24-17	63,038
Nov. 20	Philadelphia	W	21-16	48,768
Nov. 24	Miami	L	14-55	50,269
Dec. 4	At N.Y. Giants	L	7-27	71,826
Dec. 10	Washington	L	20-26	36,067
Dec. 18	At Tampa Bay	L	7-17	56,922
		1	272-287	7

Home: 4-3 (333,851). Away: 3-4 (433,420).

#### **TEAM STATISTICS**

TEAM STATIS	1103	
	Cards	Opp.
Total First Downs	247	258
Rushing	114	122
Passing	117	120
Penalty	16	16
Total Net Yards	4532	4504
Avg. Per Game	323.7	321.7
Total Plays	887	915
Avg. Per Play	5.1	4.9
Net Yards Rushing	2042	2237
Avg. Per Game	145.9	159.7
Total Rushes	507	514
Net Yards Passing	2490	2267
Avg. Per Game	177.9	161.9
Sacked/Yards Lost	15/109	25/209
Gross Yards	2,608	2,476
Att./Comp./Pct.366	/195/53.3	375/198/52.8
Had Intercepted	21	19
Punts/Average	71/36.7	72.39.5
Penalties/Yards	98/835	83/812
Fumbles/Lost	30/16	19/12
Touchdowns	36	34
Rushing	19	11
Passing	14	22
Returns	3	1

#### **SCORE BY PERIOD**

	Q1	Q2	Q3	Q4	OT.	Pts.	
Team	44	89	55	84	0	272	
Onnonents	5/	21	73	70	Λ	287	

#### **SCORING**

	TD	R	P	R	Pat	FG	S	Pts.
Morris	9	8	1	0	0/0	0/0	0	54
Metcalf	6	4	2	0	0/0	0/0	0	36
Gray	5	0	5	0	0/0	0/0	0	30
Harris	3	0	3	0	0/0	0/0	0	18
Jones	3	3	0	0	0/0	0/0	0	18
Cain	2	0	2	0	0/0	0/0	0	12
Latin	2	2	0	0	0/0	0/0	0	12
Otis	2	2	0	0	0/0	0/0	0	12
Davis	1	0	0	1	0/0	0/0	0	6
Dobler	1	0	0	1	0/0	0/0	0	6
Sensibaugh	1	0	0	1	0/0	0/0	0	6
Smith	1	0	1	0	0/0	0/0	0	6
Bakken	0	0	0	0	35/36	7/16		56
Team	36	19	14	3	35/36	7/10	50	272
Opponents	33	11	22	1	32/34	17/2	30	287

#### **SACKS**

Dawson, 8.5, Davis, 6.0, Zook 4.5, Yankowski 4.0, Severson 2.0, Arneson 2.0, Bell 1.0, Bradley 1.0, Matheson 1.0. Team 30.0, Opponents 15.0

#### RUSHING

	No.	Yds.	Avg.	Long	TD
Metcalf	149	739	5.0	62	4
Morris	165	661	4.0	35	8
Otis	99	334	3.4	25	2
Latin	56	208	3.7	17	2
Jones	24	77	3.2	18	3
Hart	11	18	1.6	13	0
Wehrli	1	19	19.0	19	0
Gray	1	-1	-1.0	-1	0
Joyce	1	-13	-13.0	-13	0
Team	507	2,042	4.0	62	19
Opponents	514	2,237	4.4	62	11

#### **RECEIVING**

	No.	Yds.	Avg.	Long	TD
Harris	40	547	13.7	38	3
Gray	38	782	20.6	69	5
Metcalf	34	403	11.9	68	2
Cain	25	328	13.1	38	2
Morris	23	222	9.7	34	1
Jones	12	66	5.5	16	0
Latin	9	89	9.9	20	0
Tilley	6	64	10.7	31	0
Smith	5	49	9.8	13	1
0tis	2	18	9.0	9	0
Stone	1	40	40.0	40	0
Team	195	2,608	13.4	69	14
Opponents	198	2,476	12.5	64	22

#### **INTERCEPTIONS**

	No.	Yds.	Avg.	Long	TD
Wehrli	5	44	8.8	41	0
Nelson	4	37	9.3	26	0
Sensibaugh	3	110	36.7	79	1
Reaves	2	17	8.5	10	0
Arneson	2	23	11.5	15	0
Allen	1	22	22.0	22	0
Severson	1	0	0.0	0	0
Kellum	1	14	14.0	14	0
Team	19	267	14.1	79	1
Opponents	21	183	8.7	54	1

#### **PUNT RETURNS**

	Ret.	FC	Yds.	Avg.	Long	TD
Metcalf	14	0	108	7.7	23	0
Tilley	13	4	111	8.5	21	0
Bradley	11	0	77	7.0	14	0
Nelson	1	0	4	4.0	4	0
Severson	1	0	0	0.0	0	0
Team	40	4	300	7.5	23	0
Opponents	33	11	157	4.8	24	0

#### **KICKOFF RETURNS**

	No.	Yds.	Avg.	Long	TD
Metcalf	32	772	24.1	51	0
Jones	8	132	16.5	25	0
Nelson	3	68	22.7	36	0
Latin	3	79	26.3	33	0
Morris	2	39	19.5	22	0
Smith	2	25	12.5	15	0
Others	9	156	17.3	28	0
Team	59	1,271	21.5	51	0
<b>Opponents</b>	55	1,104	20.1	35	0

#### **PUNTING**

	No.	Yds.	Avg.	TB I	[n20	Lg E	3lk.
Joyce	22	851	38.7	2	5	58	0
Carrell	49	1,757	35.9	4	11	53	0
Team	71	2,608	36.7	6	16	58	0
<b>Opponents</b>	72	2,843	39.5	4	14	63	0

#### **FIELD GOALS**

	1-19	20-29	30-39	40-49	50+
Bakken	0-0	2-2	3-5	2-8	0-1
Team	0-0	2-2	3-5	2-8	0-1
Opponents	0-0	9-11	3-5	5-9	0-1

#### **USUAL STARTING LINEUP**

Offense	Defense
WRIke Harris	LE John Zook
LT Roger Finnie	LTCharlie Davis
LGBob Young	RTMike Dawson
CTom Banks	REBob Bell
RG Conrad Dobler	Ron Yankowski
RT Dan Dierdorf	LLBLarry Stallings
TE J.V. Cain	MLBTim Kearney
WRMel Gray	RLB Mark Arneson
QB Jim Hart	LCB . Norm Thompson
RBTerry Metcalf	RCB Roger Wehrli
FBJim Otis	SSKen Reaves
K Jim Bakken	FS Mike Sensibaugh
	PTerry Joyce

#### NOTES

Though saddled with a 1-3 start, Head Coach Don Coryell rallies his troops to six consecutive victories and a 7-3 record entering the final stretch of the season ... four losses, however, drop the Cards to 7-7 and Coryell abandons the Midwest to join the San Diego Chargers ... QB Jim Hart sets club mark with 12 consecutive pass completions vs. Chicago Sept. 25 ... FB Wayne Morris rushes for 182 yards on 27 carries on Nov. 6 at Minnesota, the fourth-highest single-game effort in team history ... Cards deal 8-0 Dallas its first defeat of the season, a 24-17 decision in Texas Stadium before a "Monday Night Football" audience Nov. 14 ... Miami quarterback Bob Griese ties Card opponent mark with six touchdown passes in 55-14 Dolphin win Nov. 24.

## FINAL NFC EAST STANDINGS

Team	W	L	T	Pct.	Pts.	0P
Dallas#	12	2	0	.857	345	212
Washington	9	5	0	.643	196	189
St. Louis	7	7	0	.500	272	287
Philadelphia	5	9	0	.357	220	207
N.Y. Giants	5	9	0	.357	181	265
#Top NFC playof	ff see	d				

1 /1001110												
	Att.	Comp.	Yds.	Comp. %	Yds./Att.	TD	TD%	Int.	Int. %	Long	Sack/Lost	Rating
Hart	355	186	2,542	.524	7.16	13	3.7	20	5.6	69	13/89	64.5
Donckers	5	5	38	1.000	7.60	0	0.0	0	0.0	16	1/11	98.3
Metcalf	5	3	27	.600	5.40	1	2.0	1	2.0	11	1/9	74.6
Joyce	1	1	1	1.000	1.00	0	0.0	0	0.0	1	0/0	79.2
Team	366	195	2,608	.533	7.13	14	3.8	21	5.8	69	15/109	64.6
Opponents	375	198	2.476	.528	6.60	22	5.9	19	5.1	64	25/209	72.6



#### 1978 (6-10) HEAD COACH BUD WILKINSON

Sept. 3	At Chicago	L	10-17	52,791			
Sept. 10	New England	L	6-16	48,233			
Sept. 17	Washington	L	10-28	49,282			
Sept. 24	At Dallas	L	12-21	62,760			
0ct. 1	At Miami	L	10-24	43,882			
Oct. 8	Baltimore	L	17-30	47,479			
Oct. 15	Dallas	L	21-24	(OT)48,991			
Oct. 22	At N.Y. Jets	L	10-23	49,244			
Oct. 29	At Phila.	W	16-10	62,989			
Nov. 5	N.Y. Giants	W	20-10	48,820			
Nov. 12	At S. F.	W	16-10	33,155			
Nov. 19	At Wash.	W	27-17	52,460			
Nov. 26	Philadelphia	L	10-14	39,693			
Dec. 3	Detroit	W	21-14	39,200			
Dec. 10	At N.Y. Giants	L	0-17	52,226			
Dec. 17	Atlanta	W	42-21	40,022			
			248-296	5			
Home: 3-5 (361,720). Away: 3-5 (409,507).							

#### TEAM STATISTICS

IEAM STATIST	IC3	
	Cards	Opp.
Total First Downs	281	285
Rushing	103	131
Passing	158	131
Penalty	20	23
Total Net Yards	5125	4742
Avg. Per Game	320.3	296.4
Total Plays	1,103	1,054
Avg. Per Play	4.6	4.5
Net Yards Rushing	1954	2395
Avg. Per Game	122.1	149.7
Total Rushes	554	588
Net Yards Passing	3171	2347
Avg. Per Game	198.2	146.7
Sacked/Yards Lost	22/186	37/290
Gross Yards	3,357	2,641
Att./Comp./Pct.508/	252/49.7	428/212/49.5
Had Intercepted	21	26
Punts/Average 10	01/37.8	93/39.3
Penalties/Yards 1	05/890	96/809
Fumbles/Lost	28/14	33/16
Touchdowns	31	37
Rushing	14	15
Passing	16	19
Returns	1	3

#### **SCORE BY PERIOD**

	Q1	Q2	Q3	Q4	OT	Pts.
Team	54	110	39	45	0	248
Opponents	53	96	68	76	3	296

#### **SCORING**

	TD	R	P	R	PAT	FG	S	Pts.
Bakken	0	0	0	0	27/31	11/2	20	60
Otis	8	8	0	0	0/0	0/0	0	48
Chandler	4	0	4	0	0/0	0/0	0	24
Stief	4	0	4	0	0/0	0/0	0	24
Tilley	3	0	3	0	0/0	0/0	0	18
Gray	2	1	1	0	0/0	0/0	0	12
Morris	2	1	1	0	0/0	0/0	0	12
Jones	2	2	0	0	0/0	0/0	0	12
Hart	2	2	0	0	0/0	0/0	0	12
Thaxton	1	0	1	0	0/0	0/0	1	8
Ramson	1	0	1	0	0/0	0/0	0	6
Childs	1	0	1	0	0/0	0/0	0	6
Harrell	1	0	0	1	0/0	0/0	0	6
Team	31	14	16	1	27/33	111/2	21	248
<b>Opponents</b>	34	15	19	3	35/37	713/1	80	296

#### SACKS

Dawson 9.0, Pollard 6.0, Zook 5.0, Arneson 4.5, Neils 4.0, Yankowski 1.5, Kearney 1.0, Williams 1.0, Gill 1.0, Townsend 1.0, Simons 1.0, Bell, B 1.0, Allerman 0.5.

Team 36.0 , Opponents 22.0

#### **RUSHING**

	No.	Yds.	Avg.	Long	TD
0tis	197	664	3.4	17	8
Morris	174	631	3.6	27	1
Jones	105	392	3.7	17	2
Harrell	35	134	3.8	15	0
Gray	5	51	10.2	27	1
Tilley	1	32	32.0	32	0
Bell	7	23	3.3	9	0
Hart	11	11	1.0	9t	2
Latin	6	8	1.3	6	0
Ransom	2	8	4.0	5	0
Shelby	2	5	2.5	4	0
Farmer	1	4	4.0	4	0
Little	1	0	0.0	0	0
Wehrli	1	0	0.0	0	0
Pisarkiewicz	5	-1	-2.0	2	0
Stief	1	-8	-8.0	-8	0
Team	554	1,954	3.5	32	14
<b>Opponents</b>	588	2,395	4.1	73	14

#### **RECEIVING**

No.	Yds.	Avg.	Long	TD
62	900	14.5	43	3
44	871	19.9	74	1
33	298	9.0	33	1
27	217	8.0	18	0
24	477	19.6	55t	4
23	238	10.4	25	1
16	190	11.9	47	4
8	38	4.8	12	0
4	50	12.5	23	1
3	31	10.3	16	1
3	28	9.3	17	0
3	5	1.7	2	0
1	11	11.0	11	0
1	3	3.0	3	0
252 212	3,357 2,641	13.3 12.5	74 56	16 17
	62 44 33 27 24 23 16 8 4 3 3 1	62 900 44 871 33 298 27 217 24 477 23 238 16 190 8 38 4 50 3 31 3 28 3 5 1 11 1 3 252 3,357	62 900 14.5 44 871 19.9 33 298 9.0 27 217 8.0 24 477 19.6 23 238 10.4 16 190 11.9 8 38 4.8 4 50 12.5 3 31 10.3 3 28 9.3 3 5 1.7 1 11 11.0 1 3 3.0 252 3,357 13.3	62 900 14.5 43 44 871 19.9 74 33 298 9.0 33 27 217 8.0 18 24 477 19.6 55t 23 238 10.4 25 16 190 11.9 47 8 38 4.8 12 4 50 12.5 23 3 31 10.3 16 3 28 9.3 17 3 5 1.7 2 1 11 11.0 11 1 3 3.0 3 252 3,357 13.3 74

#### **INTERCEPTIONS**

	No.	Yds.	Avg.	Long	TD
Stone	9	139	15.4	33	0
Allen	6	54	9.0	21	0
Wehrli	4	3	.8	3	0
Smith	3	6	2.0	6	0
Williams	1	24	24.0	24	0
Neils	1	18	18.0	18	0
Kearney	1	8	8.0	8	0
Nelson	1	-3	-3.0	-3	0
Team	26	249	9.6	33	0
Opponents	21	303	14.4	79t	1

#### **PUNT RETURNS**

	Ret.	FC	Yds.	Avg.	Long	TD
Harrell	21	6	196	9.3	70t	1
Bell	14	3	101	7.2	23	0
Shelby	10	0	88	8.8	16	0
Tilley	2	0	8	4.0	4	0
Southhard	2	0	-2	-2.0	-2	0
Woolsey	1	0	4	4.0	4	0
Smith	1	0	0	0	0	0
Team	51	9	395	7.7	70t	1
Opponents	59	11	575	9.7	37	0

#### **KICKOFF RETURNS**

	No.	Yds.	Avg.	Long	TD
Harrell	19	389	20.5	32	0
Shelby	9	211	23.4	31	0
Bell	8	177	22.1	27	0

#### KICKOFF RETURNS (CONT.)

	NO.	Yas.	Avg.	Long	עו
Childs	4	77	19.3	25	0
Morris	3	66	22.0	27	0
Nelson	8	58	19.3	22	0
Latin	2	48	24.0	26	0
Southhard	2	47	23.5	26	0
Woolsey	1	25	25.0	25	0
Kearney	1	22	22.0	22	0
Townsend	1	13	13.0	13	0
Westbrooks	1	12	12.0	12	0
Stone	1	3	3.0	3	0
Team	55	1,148	20.9	32	0
Onnonents	50	1 101	22.0	100t	2

### PUNTING

	No.	Yds.	Avg.	TB:	[n20	Lg	Blk.
Wood	51	1,919	37.6	3	12	81	0
Little	46	1,749	38.0	5	6	54	2
Bakken	4	147	36.8	0	1	42	0
Team	101	3,815	37.8	8	19	81	2
Onnonents	03	3 656	303	a	12	50	1

#### **FIELD GOALS**

	1–19	20-29	30-39	40–49	50+
Bakken	0-0	4-5	4-8	3-9	0-0
Team	0-0	4-5	4-8	3-9	0-0
Opponents	0-0	4-4	5-7	3-5	1-2

#### **USUAL STARTING LINEUP**

Offense	Defense
WR Pat Tilley	LEBob Pollard
LT Keith Wortman	NT MIke Dawson
LGBob Young	REJohn Zook
CTom Banks	LOLB Steve Neils
RG Terry Stieve	LILBTim Kearney
Keith Wortman	RILB Kurt Allerman
RT Dan Dierdorf	Eric Williams
TEAl Chandler	ROLB Mark Arneson
Eason Ramson	LCB Carl Allen
WRMel Gray	RCB Roger Wehrli
QB Jim Hart	SSKen Greene
RB Wayne Morris	FS Ken Stone
FBJim Otis	PMike Wood
KJim Bakken	Steve Little

#### NOTES

After an absence from football spent in political and business ventures, former Oklahoma Sooner mentor **Bud Wilkinson** is named Cards' head coach ... combination P/K **Steve Little** of Arkansas is selected by St. Louis in first round (15th overall) of NFL Draft ... Cards lose first eight contests, then finish 6–2 in second half of season ... **Larry Wilson** inducted into the Pro Football Hall of Fame in Canton, Ohio ... K **Jim Bakken** retires after 17 seasons and franchise-record 234 consecutive games played from 1962–78.

## FINAL NFC EAST STANDINGS

Team	W	L	T	Pct.	Pts.	0P				
Dallas	12	4	0	.750	384	208				
Philadelphia*	9	7	0	.563	270	250				
Washington	8	8	0	.500	273	283				
St. Louis	6	10	0	.375	248	296				
N.Y. Giants	6	10	0	.375	264	298				
*Wild-card postseason qualifier										

	Att.	Comp.	Yds.	Comp. %	Yds./Att.	TD	TD%	Int.	Int. %	Long	Sack/Lost	Rating
Hart	477	240	3,121	50.3	6.56	16	3.4	18	3.8	74	20/166	66.9
Pisarkiewicz	29	10	164	34.5	5.66	0	0.0	3	10.4	40	2/20	14.8
Stief	1	1	43	100.0	43.00	0	0.0	0	0.0	0	0/0	118.8
Wood	1	1	29	100.0	29.00	0	0.0	0	0.0	0	0/0	118.8
Team	508	252	3,357	49.6	6.62	16	3.2	21	4.1	74	22/186	64.7
Opponents	428	212	2,641	49.5	6.17	19	4.4	26	6.1	56	36/290	58.3



#### 1979 (5-11)

## HEAD COACH BUD WILKINSON (13 GAMES) HEAD COACH LARRY WILSON (3 GAMES) Sent 2 Pallas 1 21–22 50 855

HEAD CO	MCH LARRI V		OUN (O I	JANES,
Sept. 2	Dallas	L	21-22	50,855
Sept. 9	At N.Y. Giants	W	27-14	71,370
Sept. 16	Pittsburgh	L	21-24	50,416
Sept. 23	Washington	L	7-17	50,680
Sept. 30	At L.A. Rams	L	0-21	48,160
0ct. 7	At Houston	W	24-17	53,043
Oct. 14	Philadelphia	L	20-24	48,367
Oct. 21	At Dallas	L	13-22	64,300
Oct. 28	Cleveland	L	20-38	47,845
Nov. 4	Minnesota	W	37-7	47,213
Nov. 11	At Washington	L	28-30	50,868
Nov. 18	At Philadelphia	ı L	13-16	70,235
Nov. 25	At Cincinnati	L	28-34	25,103
Dec. 2	San Francisco	W	13-10	41,593
Dec. 9	N.Y. Giants	W	29-20	39,802
Dec. 16	At Chicago	L	<u>6-42</u>	42,810
			307-358	3

Home: 3-5 (376,771). Away: 2-6 (425,889).

#### **TEAM STATISTICS**

TEAM STATIST	163	
	Cards	Opp.
Total First Downs	305	302
Rushing	145	125
Passing	136	149
Penalty	24	28
Total Net Yards	5184	5074
Avg. Per Game	324.0	317.1
Total Plays	1,095	1,073
Avg. Per Play	4.7	4.7
Net Yards Rushing	2582	2204
Avg. Per Game	161.4	137.8
Total Rushes	566	567
Net Yards Passing	2602	2870
Avg. Per Game	162.6	
Sacked/Yards Lost	32/268	28/194
Gross Ýards	2,870	3,064
Att./Comp./Pct.492/	249/50.64	478/258/53.9
Had Intercepted	24	, , 18
Punts/Average	30/38.2	90/39.2
Net Punting Average	32.0	33.3
Penalties/Yards 1		
Fumbles/Lost		
Touchdowns	40	43
Rushing	24	18
Passing	12	22
Returns	4	3

#### SCORE BY PERIOD

	Q1	Q2	Q3	Q4	OT.	Pts.
Team	43	74	98	92	0	307
Opponents	83	106	44	125	0	358

#### **SCORING**

	TD	R	P	R	PAT	FG	S	Pts.
Anderson	10	8	2	0	0/0	0/0	0	60
Morris	9	8	1	0	0/0	0/0	0	54
Little	0	0	0	0		10/19	0 (	53
Brown	7	7	0	0	0/0	0/0	0	42
Tilley	6	0	6	0	0/0	0/0	0	36
Wood	0	0	0	0	6/7	2/7	0	13
Chandler	2	0	2	0	0/0	0/0	0	12
Gray	1	0	1	0	0/0	0/0	0	6
Green	1	0	0	1	0/0	0/0	0	6
Arneson	1	0	0	1	0/0	0/0	0	6
Neils	1	0	0	1	0/0	0/0	0	6
Phillips	1	1	0	0	0/0	0/0	0	6
Wehrli	1	0	0	1	0/0	0/0	0	6
Parris	0	0	0	0	1/1	0/0	0	1
Team	40	24	12	4	31/40			
Opponents	43	18	22	3	41/43	19/30	1	358

#### **SACKS**

Pollard 9.0, Arneson 4.0, Yankowski 4.0, Neils 3.0, Greene 2.0, Williams 2.0, Dawson 2.0, Kearney 1.0, Favron 1.0, Zook 1.0, Nelson 1.0. Team 30.0, Opponents 39.0

#### **RUSHING**

1100111111	_				
	No.	Yds.	Avg.	Long	TD
Anderson	331	1,605	4.8	76t	8
Morris	106	387	3.6	16	8
Brown	73	318	4.4	30t	7
Harrell	19	100	5.3	19	0
Phillips	3	50	16.6	17	1
Lott	11	50	4.5	13	0
Gray	4	41	10.2	38	0
Pisarkiewicz	11	20	1.8	12	0
Hart	6	11	1.8	10	0
Little	2	0	0.0	0	0
Team	566	2,582	4.6	76t	24
<b>Opponents</b>	567	2,204	3.8	52t	18

#### **RECEIVING**

	No.	Yds.	Avg.	Long	TD
Tilley	57	938	16.4	51t	6
Anderson	41	308	7.5	28	2
Morris	35	237	6.7	20	1
Gray	25	447	17.8	78t	1
Brown	25	191	7.6	22	0
Stief	22	324	14.7	32	0
Parris	14	174	12.4	39	0
Childs	8	93	11.6	22	0
Chandler	5	49	9.8	28	2
Murrell	2	20	10.0	14	0
Osborne	7	37	5.3	10	0
Harrell	3	33	11.0	15	0
Green	1	15	15.0	15	0
Lott	2	8	4.0	5	0
Hart	1	-4	-4.0	-4	0_
Team	249	2,870	11.6	78t	12
Opponents	258	3,067	11.8	46	22

#### **INTERCEPTIONS**

	No.	Yds.	Avg.	Long	TD
Stone	6	70	11.6	30	0
Allen	5	126	25.2	78	0
Greene	3	37	12.3	21	0
Wehrli	2	8	4.0	9	1
Smith	1	22	22.0	22	0
Williams	1	25	25.0	25	0
Team	18	288	16.0	78	1
Opponents	24	301	12.5	38	1

#### **PUNT RETURNS**

	Ret.	FC	Yds.	Avg.	Long	TD
Harrell	32	12	205	6.4	68	0
Green	8	3	42	5.3	14	0
Nelson	4	0	88	22.0	77	0
Lott	4	3	33	8.2	13	0
Team	48	18	368	7.7	77	0
<b>Opponents</b>	49	7	378	7.7	42	0

#### **KICKOFF RETURNS**

	No.	Yds.	Avg.	Long	TD
Green	41	1,007	24.6	106t	1
Harrell	22	497	22.6	53	0
Barefield	3	62	20.6	23	0
Allerman	2	16	8.0	10	0
Lott	1	19	19.0	19	0
Favron	1	10	10.0	10	0
Garlich	1	0	0	0	0
Team	71	1,611	22.7	106t	1
<b>Opponents</b>	57	1,332	23.4	83t	1

#### **PUNTING**

	No.	Yds.	Avg.	TB I	[n20	Lg I	Blk.
Little	80	3,060	38.2	6	17	56	2
Team	80	3,060	38.2	6	17	56	2
<b>Opponents</b>	90	3,529	39.2	8	21	59	0

#### **FIELD GOALS**

	1-19	20-29	30-39	40–49	50+
Little	0-0	5-5	1-3	3-10	1-1
Wood	0-0	2-2	0-2	0-2	0-1
Team	0-0	7-7	1-5	3-12	1-2
<b>Opponents</b>	0-0	7-9	5-8	3-5	4-8

#### **USUAL STARTING LINEUP**

Offense	Defense
WRPat Tilley	LEBob Pollard
LT Keith Wortman	NTCharlie Davis
LGBob Young	RE Mike Dawson
CTom Banks	LOLB Eric Williams
RGTerry Stieve	LILB Steve Neils
RT Joe Bostic	Tim Kearney
TEGary Parris	RILBKurt Allerman
WR Mel Gray	ROLB Mark Arneson
QBJim Hart	Calvin Favron
FB Wayne Morris	LCB Carl Allen
RB Ottis Anderson	RCB Roger Wehrli
KSteve Little	SS Ken Greene
Mike Wood	FSKen Stone
	PSteve Little

#### NOTES

Head Coach Bud Wilkinson resigns after 13 games and a 3-10 record, losing six games by four points or less ... Larry Wilson named interim head coach ... Cards win two of last three contests to finish 5-11 ... promising young TE J.V. Cain dies after collapsing from a heart condition at training  $\overset{\cdot}{\text{camp}}\ldots$  Ottis Anderson, the club's first-round draft choice from Miami (FL), turns in the finest season by a rookie running back in NFL history with 1,605 yards rushing, a 4.8-yard average per carry, 10 touchdowns, and a season-high 193 yards in his NFL debut at Dallas Sept. 2 ... DB Roy Green returns a kickoff an NFL-record 106 yards in the same game ... Anderson later rushes for 105 yards against Dallas, becoming the first player to rush for over 100 yards twice in the same season against the Cowboys.

## FINAL NFC EAST STANDINGS

Team	W	L	T	Pct.	Pts.	0P	
Dallas#	11	5	0	.688	371	313	
Philadelphia*	11	5	0	.688	339	282	
Washington	10	6	0	.625	348	295	
N.Y. Giants	6	10	0	.375	237	323	
St. Louis	5	11	0	.313	307	358	
#Top NFL playoff seed							
*Wild-card posts	*Wild-card postseason qualifier						

	Att.	Comp.	Yds.	Comp. %	Yds./Att.	TD	TD%	Int.	Int. %	Long	Sack/Lost	Rating
Hart	379	195	2,218	51.4	5.89	9	2.4	20	5.2	48	25/183	55.8
Pisarkiewicz	109	52	621	47.7	5.69	3	2.7	4	3.6	78t	14/85	59.5
Little	3	2	31	66.7	10.30	0	0.0	0	0.0	16	0/0	100.7
Anderson	1	0	0	0.0	0.00	0	0.0	0	0.0	0	0/0	39.6
Harrell	1	0	0	0.0	0.00	0	0.0	0	0.0	0	0/0	39.6
Team	493	249	2,870	50.6	5.86	12	2.4	24	4.8	78t	39/268	56.7
<b>Opponents</b>	478	258	3,067	53.9	6.42	22	4.6	18	3.7	46	28/194	73.7



#### 1980 (5-11) HEAD COACH JIM HANIFAN

HEAL	COACII	шм	ואווו	411 WIA
Sept. 7	N.Y. Giants	L	35-41	48,122
Sept. 14	At San Francisco	L	21-24	(OT) 49,999
Sept. 21	At Detroit	L	7-20	80,027
Sept. 28	Philadelphia	W	24-14	49,079
0ct. 5	At New Orleans	W	40-7	56,388
Oct. 12	L.A. Rams	L	13-21	50,230
Oct. 19	At Washington	L	0-23	51,060
Oct. 26	At Baltimore	W	17-10	33,506
Nov. 2	Dallas	L	24-27	50,701
Nov. 9	Atlanta	L	27-33	(OT) 48,662
Nov. 16	At Dallas	L	21-31	52,567
Nov. 23	Kansas City	L	13-21	42,871
Nov. 30	At N.Y. Giants	W	23-7	65,852
Dec. 7	Detroit	W	24-23	46,966
Dec. 14	At Philadelphia	L	3-17	68,969
Dec. 21	Washington	L	<u>7-31</u>	35,942
			299-350	)
Home: 2	-6 (372,573). A	way	ı: 3–5 ( <i>i</i>	458,368).

#### **TEAM STATISTICS**

IEAM STATIST	ICS	
	Cards	Opp.
Total First Downs	281	311
Rushing	123	115
Passing	137	176
Penalty	21	20
Total Net Yards	4858	5384
Avg. Per Game	303.6	336.5
Total Plays	1,039	1,113
Avg. Per Play	4.7	4.8
Net Yards Rushing	2182	2059
Avg. Per Game	136.4	128.7
Total Rushes	519	547
Net Yards Passing	2676	3325
Avg. Per Game	167.3	207.8
Sacked/Yards Lost	50/387	38/291
Gross Yards	3,063	3,616
Att./Comp./Pct.470/	239/50.8	531/287/54.0
Had Intercepted	24	20
Punts/Average 10	00/41.1	89/40.1
Net Punting Average	31.6	33.4
Penalties/Yards 1	03/922	101/919
Fumbles/Lost		
Touchdowns		
Rushing	19	17
Passing	16	23
Returns	2	3

#### SCORE BY PERIOD

	Q1	Q2	Q3	Q4	OT	Pts.
Team	90	61	74	74	0	299
Opponents	27	115	75	124	9	350

#### **SCORING**

	TD	R	P	R	PAT	FG	S	Pts.
Anderson	9	9	0	0	0/0	0/0	0	54
O' Donoghue	0	0	0	0	18/18	11/15	0	51
Morris	7	6	1	0	0/0	0/0	0	42
Tilley	6	0	6	0	0/0	0/0	0	36
Little	0	0	0	0	17/19	3/8	0	26
Marsh	4	0	4	0	0/0	0/0	0	24
Harrell	3	3	0	0	0/0	0/0	0	18
Gray	3	0	3	0	0/0	0/0	0	18
Brown	2	1	1	0	0/0	0/0	0	12
Combs	1	0	1	0	0/0	0/0	0	6
Allen	1	0	0	1	0/0	0/0	0	6
R. Green	1	0	0	1	0/0	0/0	0	6
Team	37	19	16	2	35/37	14/23	0	299
<b>Opponents</b>	43	17	23	3	41/43	17/32	20	350

#### **SACKS**

Greer 6.5, Neils 6.5, Yankowski 5.0, Arneson 5.0, Pollard 4.0, Kearney 1.5, Williams 1.5, R. Brown 1.5, Nelson 1.0, Wehrli 1.0, Baker 1.0, R. Green 1.0, Acker .05.

Team 48.0, Opponents 32.0

#### RUSHING

KUSHIN	G				
	No.	Yds.	Avg.	Long	TD
Anderson	301	1,352	4.5	52	9
Morris	117	456	3.9	24	6
Harrell	42	170	4.0	26	3
T. Brown	41	185	4.5	19	1
Hart	9	11	1.2	12	0
Phillips	2	6	3.0	4	0
Love	1	3	3.0	3	0
Loyd	5	2	0.4	2	0
Gray	1	-3	-3	-3	0
Team	519	2,182	4.2	52	19
<b>Opponents</b>	457	2,059	3.8	36	17

#### **RECEIVING**

	No.	Yds.	Avg.	Long	TD
Tilley	68	966	14.2	60t	6
Gray	40	709	17.7	69t	3
Anderson	36	308	8.5	35	0
Marsh	22	269	12.2	29	4
T. Brown	21	290	13.8	63	1
Morris	15	110	7.3	24	1
Stief	16	165	10.3	23	0
Harrrell	9	52	5.7	14	0
Bell	8	123	15.4	34	0
Combs	2	52	26.0	38t	1
Lee	2	19	9.5	12	0
Team	239	3,063	12.8	69t	16
<b>Opponents</b>	287	3,616	12.6	58t	23

#### INTERCEPTIONS

INTERCEPTIONS										
	No.	Yds.	Avg.	Long	TD					
Stone	5	63	12.6	20	0					
K. Greene	4	41	10.1	26	0					
Allen	3	104	34.6	70t	1					
Collier	2	22	11.0	22	0					
Williams	2	31	15.5	20	0					
Wehrli	1	25	25.0	25	0					
Kearney	1	22	22.0	22	0					
R. Brown	1	9	9.0	9	0					
Green	1	10	10.0	10	0					
Team	20	327	16.3	70t	1					
Opponents	24	246	10.3	78t	1					

#### **PUNT RETURNS**

	Ret.	FC	Yds.	Avg.	Long	TD
Bell	22	3	195	8.8	54	0
R. Green	16	6	168	10.5	57t	1
Harrell	11	4	31	2.8	15	0
Nelson	1	0	5	5.0	5	0
Allen	1	0	0	0.0	0	0
Stone	0	1	0	0.0	0	0
Team	51	14	399	7.8	57t	1
Opponents	64	12	645	10.1	75t	1

#### **KICKOFF RETURNS**

	No.	Yds.	Avg.	Long	TD
R. Green	32	745	23.3	37	0
Harrell	19	348	18.3	33	0
Love	3	46	15.3	27	0
Stone	3	34	11.3	13	0
Phillips	2	28	14.0	14	0
Nelson	1	29	29.0	29	0
Clark	2	14	7.0	11	0
T. Brown	2	26	13.0	16	0
Baker	0	27	27.0	27	0
Collins	1	0	0.0	0	0
Team	65	1,297	19.9	37	0
<b>Opponents</b>	57	1,142	20.0	35	0

#### **PUNTING**

	No.	Yds.	Avg.	TB:	In20	Lgl	Blk.
Swider	99	4,111	41.5	15	14	66	1
Team	100	4,111	41.1	15	14	66	1
<b>Opponents</b>	89	3,570	40.1	9	13	59	0

#### **FIELD GOALS**

	1-19	20-29	30-39	40-49	50+	
0'Donoghue	0-0	3-3	3-4	5-8	0-0	
Little	0-0	1-2	2-4	0-2	0-0	
Team	0-0	4-5	5-8	5-10	0-0	
Opponents	1-1	6-7	7-10	3-10	0-4	

#### **USUAL STARTING LINEUP**

Offense	Defense
WR Pat Tilley	LEBob Pollard
LTGeorge Collins	NT Rush Brown
LGJoe Bostic	RE Ron Yankowski
Barney Cotton	LOLB Steve Neils
C Tom Brahaney	LILB Eric Williams
Tom Banks	Calvin Favron
RG Brad Oates	RILBTim Kearney
Joe Bostic	ROLB Mark Arneson
RT Dan Dierdorf	LCB Carl Allen
TE Doug Marsh	Tim Collier
WRMel Gray	RCB Roger Wehrli
QB Jim Hart	SS Lee Nelson
FB Wayne Morris	Ken Greene
RB Ottis Anderson	FS Ken Stone
K Neil O'Donoghue	Roy Green
Steve Little	P Swider

#### **NOTES**

Former Don Coryell assistant Jim Hanifan returns to St. Louis as head coach ... Cards finish 5–11 ... future Hall of Famer Dan Dierdorf returns from reconstructive knee surgery to start all 16 games at right tackle and earn a sixth trip to the Pro Bowl ... PLarry Swider sets Cardinal single-season mark with 99 punts ... Card defense ties NFL single-game mark with 12 quarterback sacks at Baltimore Oct. 26 ... 330 rushing yards at New Orleans Oct. 5 establish club single-game record ... after six games, 1978 first-round draft choice K Steve Little is released and involved in auto accident that results in disabling injuries and permanent wheelchair confinement.

## FINAL NFC EAST STANDINGS WITT Prt. Pts. OP

Team	W	L	1	Pct.	Pts.	OP					
Philadelphia	12	4	0	.750	384	222					
Dallas*	12	4	0	.750	454	311					
Washington	6	10	0	.375	261	293					
St. Louis	5	11	0	.313	299	350					
N.Y. Giants	4	12	0	.250	249	425					
*Wild-card postseason qualifier											

PASSING												
	Att.	Comp.	Yds.	Comp. %	Yds./Att.	TD	TD%	Int.	Int. %	Long	Sack/Lost	Rating
Hart	425	228	2,946	53.6	6.93	16	3.7	20	4.7	69t	40/303	68.4
Loyd	28	5	49	17.8	1.75	0	0.0	1	3.6	20	7/48	24.7
Lisch	17	6	68	35.3	4.00	0	0.0	3	17.6	23	3/36	8.6
Team	470	239	3,063	50.8	6.52	16	3.4	24	5.1	69t	50/387	61.7
Opponents	531	287	3,616	54.0	6.81	23	4.3	20	3.8	58t	38/291	74.0



## 1981 (7-9)

<b>HEAD</b>	<b>COACH J</b>	IM	<b>HAN</b>	<b>IFAN</b>
Sept. 6	Miami	L	7-20	50,351
Sept. 13	At Dallas	L	17-30	63,602
Sept. 20	Washington	W	40-30	50,182
Sept. 27	At Tampa Bay	L	10-30	65,850
Oct. 4	Dallas	W	20-17	49,777
Oct. 11	At N.Y. Giants	L	14-34	67,128
Oct. 18	At Atlanta	L	20-41	51,428
Oct. 25	Minnesota	W	30-17	48,039
Nov. 1	At Washington	L	21-42	50,643
Nov. 8	Philadelphia	L	10-52	48,421
Nov. 15	Buffalo	W	24-0	46,214
Nov. 22	At Baltimore	W	35-24	24,784
Nov. 29	At New England	l W	27-20	39,946
Dec. 6	New Orleans	W	30-3	46,923
Dec. 13	N.Y. Giants	L	10-20	47,358
Dec. 20	At Philadelphia	a L	0-38	56,656
			315-408	3

Home: 5-3 (384,675). Away: 2-6 (420,037).

#### TEAM STATISTICS

TEAM STATISTICS							
Cards	Opp.						
300	328						
135	134						
141	162						
24	23						
5077	5723						
317.3	357.7						
994	1,015						
5.1	5.6						
2213	2428						
138.3	151.8						
519	509						
2864	3295						
179.0	205.9						
48/405	32/252						
3,269	3,547						
253/53.0	494/282/57.1						
24	21						
59/41.8	69/41.3						
06/777	98/845						
34/21	33/16						
37	50						
20	20						
15	29						
2	1						
	Cards 300 135 141 24 5077 317.3 994 5.1 2213 138.3 519 2864 179.0 48/405 3,269 (253/53.0 24 59/41.8 06/777						

## SCORE BY PERIOD

	цIJ	Ų2	Ų3	Ų4	UI	Pts.
Team	83	71	41	120	0	315
Opponents	92	117	92	107	0	408

-	-	-						
SCORIN	IG							
	TD	R	P	R	PAT	FG	S	Pts.
O'Donoghue	0	0	0	0	36/37	19/32	0	93
Anderson	9	9	0	0	0/0	0/0	0	54
R. Green	5	1	4	0	0/0	0/0	0	30
Morris	5	5	0	0	0/0	0/0	0	30
Tilley	3	0	3	0	0/0	0/0	0	18
Harrell	2	1	1	0	0/0	0/0	0	12
T. Brown	2	2	0	0	0/0	0/0	0	12
Gray	2	0	2	0	0/0	0/0	0	12
Mitchell	2	1	1	0	0/0	0/0	0	12
Lomax	2	2	0	0	0/0	0/0	0	12
La Fleur	2	0	2	0	0/0	0/0	0	12
Stief	1	0	1	0	0/0	0/0	0	6
Marsh	1	0	1	0	0/0	0/0	0	6
Ahrens	1	1	0	0	0/0	0/0	0	6
Team					36/37			
<b>Opponents</b>	50	20	29	1	48/50	20/26	0	408

#### **SACKS**

Greer 12.2, Baker 5.0, R. Brown 3.5, Mays 2.5, Nelson 2.0, Dawson 2.0, Favron 1.0, Pollard 1.0, Radford 1.0, Junior 1.0.

Team 48.0, Opponents 32.0

#### RUSHING

RUSHING						
	No.	Yds.	Avg.	Long	TD	
Anderson	328	1,376	4.2	28	9	
Morris	111	415	3.7	14	5	
Mitchell	31	175	5.6	43	0	
Lomax	19	104	5.5	22t	2	
R. Green	3	60	20.0	44t	1	
T. Brown	15	52	3.5	11t	2	
Love	3	11	3.7	4	0	
Stief	1	8	8.0	8	0	
Harrell	5	6	1.2	4	1	
Gray	1	4	4.0	4	0	
Hart	2	2	1.0	4	0	
Birdsong	1	-2	-2	-2	0	
Team	519	2,213	4.3	44t	20	
<b>Opponents</b>	509	2,428	4.8	46	20	

#### **RECEIVING**

	No.	Yds.	Avg.	Long	TD
Tilley	66	1,040	15.7	75	3
Anderson	51	387	7.6	27	0
R. Green	33	708	21.4	60	4
Gray	27	310	11.5	41t	2
Morris	19	165	8.7	21	0
Harrell	14	131	9.4	62t	1
LaFleur	14	190	13.6	27t	2
Mitchell	6	35	5.8	16	1
Marsh	6	80	13.3	20	1
Stief	5	77	15.4	29	1
Combs	5	54	10.8	13	0
T. Brown	4	60	20.0	28	0
Floyd	3	32	14.0	16	0
Team	253	3,269	12.9	75	15
<b>Opponents</b>	282	3,547	12.6	79t	29

#### **INTERCEPTIONS**

HALFIVOE		113			
	No.	Yds.	Avg.	Long	TD
K. Greene	7	111	15.8	47	0
Wehrli	4	8	2.0	6	0
R. Green	3	44	14.7	29	0
Favron	1	42	42.0	42	0
Collier	1	17	17.0	17	0
Ahrens	1	14	14.0	14t	1
Junior	1	5	5.0	5	0
Williams	1	17	17.0	17	0
Griffin	1	4	5.0	4	0
Johnson	1	19	19.0	19	0
Team	21	281	13.4	47	1
Opponents	24	312	13.0	54	0

#### **PUNT RETURNS**

	Ret.	FC	Yds.	Avg.	Long	TD
Mitchell	42	0	445	10.6	50t	1
Harrell	1	1	8	8.0	8	0
K. Greene	0	1	0	0.0	0	0
Team	43	2	453	10.5	50t	1
Opponents	37	10	276	7.4	40	0

#### **KICKOFF RETURNS**

	No.	Yds.	Avg.	Long	TD
Mitchell	55	1,292	23.5	67	0
R. Greene	8	135	16.9	28	0
Harrell	7	118	16.8	29	0
Love	3	46	15.3	25	0
Griffin	2	34	17.0	26	0
Team	75	1,625	21.7	67	0
Opponents	55	1,163	21.1	84	0

#### **PUNTING**

	No.	Yds.	Avg.	TB :	[n20	Lg I	Blk.
Birdsong	69	2,883	41.8	8	19	75	0
Team	69	2,883	41.8	8	19	75	0
<b>Opponents</b>	69	2,852	41.3	6	12	52	0

#### **FIELD GOALS**

	1–19	20-29	30-39	40-49 !	50+
O' Donoghue	2-2	8-8	4-6	5-11	0-5
Team	2-2	8-8	4-6	5-11 (	0-5
Opponents	0-0	0-0	8-8	6-8 6-	-10

#### **USUAL STARTING LINEUP**

Offense	Defense
WRPat Tilley	LEBob Pollard
LT George Collins	LTMike Dawson
LG Terry Stieve	RT Rush Brown
C Tom Brahaney	RE Cuertis Greer
RG Joe Bostic	LLB Calvin Favron
RT Dan Dierdorf	Eric Williams
TE Greg LaFleur	LILBE.J. Junior
WRMel Gray	MLBTim Kearney
QBJim Hart	Dave Ahrens
Neil Lomax	LCB Carl Allen
RB Ottis Anderson	Jeff Griffin
FB Wayne Morris	RCB Roger Wehrli
K Neil O'Donoghue	Tim Collier
	SSLee Nelson
	FSKen Stone
	P Carl Birdsong

#### **NOTES**

The 1981 draft class includes Alabama LB E.J. Junior (first round), Portland State QB Neil Lomax (second round), and Citadel RB Stump Mitchell (ninth round), a trio that would combine for 26 seasons with the Cards ... all three earn consensus NFL all-rookie team notice ... Lomax named starter for final six games as Cards win four consecutive times to finish 7-9 ... return specialist Mitchell breaks or ties eight club marks and equals two NFL records ... Roy Green doubles as defensive back and wide receiver as the league's first authentic two-way player in more than two decades.

#### **FINAL NFC EAST STANDINGS**

Team	W	L	Т	Pct.	Pts.	OP.
Dallas	12	4	0	.750	367	277
Philadelphia*	10	6	0	.625	368	221
N.Y. Giants	9	7	0	.563	295	257
Washington	8	8	0	.500	347	349
St. Louis	7	9	0	.438	315	408
*Wild-card post	seaso	n c	ļua	lifier		

	Att.	Comp.	Yds.	Comp. %	Yds./Att.	TD	TD%	Int.	Int. %	Long	Sack/Lost	Rating
Hart	241	134	1,694	55.6	7.03	11	4.5	14	5.8	58t	16/119	68.8
Lomax	236	119	1,575	50.4	6.67	4	1.7	10	4.2	75	32/281	60.1
Team	477	253	3,269	53.0	6.85	15	3.1	24	5.0	75	48/405	64.3
Opponents	495	282	3,547	56.9	7.16	29	5.8	19	3.8	79t	32/252	82.9



#### 

#### **TEAM STATISTICS**

I EAM STAILST	100	
	Cards	Opp.
Total First Downs	162	163
Rushing	71	58
Passing	81	98
Penalty	10	7
Total Net Yards	2,542	2,848
Avg. Per Game	282.4	316.4
Total Plays	579	570
Avg. Per Play	4.4	5.0
Net Yards Rushing	1,209	995
Avg. Per Game	134.3	110.6
Total Rushes	307	256
Net Yards Passing	1,124	1,853
Avg. Per Game	124.9	205.9
Sacked/Yards Lost	32/243	23/183
Gross Yards	1,367	2,035
Att./Comp./Pct. 240/	129/53.8	291/174/59.8
Had Intercepted	6	. 6
Punts/Average	54/43.8	51/41.1
Penalties/Yards		
Fumbles/Lost		
Touchdowns		
Rushing	10	5
Passing	6	16
Returns	0	0

#### **SCORE BY PERIOD**

	Q1	Q2	Q3	Q4	OT	Pts.
Team	31	48	19	37	0	135
Onnonents	23	34	44	69	0	170

#### SCORING

	TD	R	P	R	PAT	FG	S	Pts.
O' Donoghue	0	0	0	0	15/16	8/13	0	39
Morris	4	4	0	0	0/0	0/0	0	24
Anderson	3	3	0	0	0/0	0/0	0	18
Green	3	0	3	0	0/0	0/0	0	18
Tilley	2	0	2	0	0/0	0/0	0	12
Lomax	1	1	0	0	0/0	0/0	0	6
Mitchell	1	1	0	0	0/0	0/0	0	6
LaFleur	1	0	1	0	0/0	0/0	0	6
Wehrli	1	1	0	0	0/0	0/0	0	6
Team	16	10	6	0	15/16	8/13	0 8	135
<b>Opponents</b>	21	5	16	0	20/21	8/18	30	170

#### SACKS

Sacks: Greer 7.5, Grooms 4.5, Brown 3.5, Dawson 3.5, Galloway 2.0, Junior 1.5
Team 32.0 Opponents 23.0.

#### RUSHING

	No.	Yds.	Avg.	Long	TD
Anderson	145	587	4.0	64	3
Morris	84	274	3.3	9	4
Mitchell	39	189	4.8	32t	1
Lomax	28	119	4.2	19	1
Harrell	4	14	3.5	8	0
Green	6	8	1.2	13	0
Wehrli	1	18	18.0	18t	1
Team	307	1,209	3.9	64	10
Opponents	256	995	3.9	37	5

#### **RECEIVING**

	No.	Yds.	Avg.	Long	TD
Tilley	36	465	14.5	34	2
Green	32	454	14.2	42	3
Anderson	14	106	7.6	19	0
Mitchell	11	149	13.5	30	0
Harrell	11	127	11.5	36	0
Marsh	6	94	15.7	21	0
LaFleur	5	67	13.4	30	1
Shumann	5	58	11.6	23	0
Gray	4	34	8.5	13	0
Morris	3	8	2.6	11	0
Lomax	1	10	10.0	10	0
Thompson	1	5	5.0	5	0
Team	129	1,576	12.2	42	6
Opponents	174	2,035	11.7	55	16

#### **INTERCEPTIONS**

	No.	Yds.	Avg.	Long	TD
Perrin	1	35	35.0	35	0
Griffin	1	8	8.0	8	0
Nelson	1	7	7.0	7	0
K. Greene	1	2	2.0	2	0
Allen	1	0	0.0	0	0
Dawson	1	0	0.0	0	0
Team	6	52	8.7	35	0
<b>Opponents</b>	6	37	6.1	19	0

#### **PUNT RETURNS**

	Ret.	FC	Yds.	Avg.	Long	TD
Mitchell	27	0	165	6.1	15	0
Green	3	0	20	6.7	11	0
Ferrell	1	0	6	6.0	6	0
Harrell	1	1	1	1.0	1	0
Team	32	1	192	6.0	15	0
Opponents	0	0	0	0.0	0	0

#### **KICKOFF RETURNS**

	No.	Yds.	Avg.	Long	TD
Mitchell	16	364	22.7	33	0
Harrell	8	150	18.7	31	0
Ferrell	4	88	22.0	27	0
Love	4	69	17.2	24	0
Morris	1	14	14.0	14	0
Griffin	1	12	12.0	12	0
Ahrens	1	5	5.0	5	0
Team	35	702	20.0	33	0
<b>Opponents</b>	26	542	20.8	44	0

#### **PUNTING**

	No.	Yds.	Avg.	TB I	[n20	Lgl	Blk.
Birdsong	54	2,365	43.8	6	8	65	0
Team	54	2,365	43.8	6	8	65	0
<b>Opponents</b>	51	2,099	41.1	3	11	53	0

#### **FIELD GOALS**

	1-19	20-29	30-39	40-49	50+
O'Donoghue	1-1	2-3	3-3	2-6	0-0
Team	1-1	2-3	3-3	2-6	0-0
Opponents	0-0	5-6	3-5	0-6	0-1

#### **USUAL STARTING LINEUP**

Defense
LE Elois Grooms
LTMike Dawson
RT Rush Brown
RE Curtis Green
LLBE.J. Junior
MLBDave Ahrens
RLB Charlie Baker
LCB Jeff Griffin
RCB Carl Allen
SSLee Nelson
FS Benny Perrin
P Carl Birdsong

#### **NOTES**

A second consecutive jackpot draft class of UCLA T Luis Sharpe (first round), Florida DT David Galloway (second round), Alabama S Benny Perrin (third round), and East Tennessee State FB Earl Ferrell (fifth round) will average over eight years per player, all four earning near-immediate starting roles ... Cards become youngest team in NFL to qualify for the Super Bowl tournament in strikeshortened season with 5-4 record ... NFL players walk out Sept. 19 after second game of the season due to labor strike ... play does not resume until Nov. 21 ... Cards lose 41-16 at Green Bay in first-round action as Card QB Neil Lomax sets league postseason record with 385 yards passing.

#### **FINAL NFC STANDINGS**

Team	W	L	Τ	Pct.	Pts.	0P			
Washington*	8	1	0	.889	190	128			
Dallas	6	3	0	.667	226	145			
Green Bay	5	3	1	.611	226	169			
Minnesota	5	4	0	.556	187	198			
Atlanta	5	4	0	.556	183	199			
St. Louis	5	4	0	.556	135	170			
Tampa Bay	5	4	0	.556	158	178			
Detroit	4	5	0	.444	181	176			
New Orleans	4	5	0	.444	129	160			
N.Y. Giants	4	5	0	.444	164	160			
San Francisco	3	6	0	.333	209	206			
Chicago	3	6	0	.333	141	174			
Philadelphia	3	6	0	.333	191	195			
L.A. Rams	2	7	0	.222	200	250			
*Top NFC playoff seed									

As the result of a 57-day players' strike, the 1982 NFL regular-season schedule was reduced from 16 weeks to nine. At the conclusion of the regular season, the NFL conducted a 16-team postseason Super Bowl Tournament. Eight teams from each conference were seeded 1–8 based upon their records during the season.

	Att.	Comp.	Yds.	Comp. %	Yds./Att.	TD	TD%	Int.	Int. %	Long	Sack/Lost	Rating
Lomax	205	109	1,367	53.2	6.7	5	2.4	6	2.9	42	31/234	70.3
Hart	33	19	199	57.5	6.0	1	3.0	0	0.0	22	0/0	85.9
Green	1	0	0	0.0	0.0	0	0.0	0	0.0	0	1/9	39.6
Harrell	1	1	10	100.0	10.0	0	0.0	0	0.0	10	0/0	108.3
Team	240	129	1,576	53.2	6.6	6	2.5	6	2.9	42	32/243	72.4
Opponents	291	174	2.035	59.8	7.0	16	5.5	6	2.1	55	23/182	90.7



1983	) (8-/-I	)		
HEAD	COACH.	JIM	<b>I HAN</b>	IFAN
Sept. 4	At New Orleans	L	17-28	65,22
Cont 11	Dallac	- 1	17 2/	/O E2

Sept. 4	At New Orleans	L	17-28	65,22
Sept. 11	Dallas	L	17-34	48,532
Sept. 18	San Francisco	L	27-42	38,130
Sept. 25	At Philadelphia	W	14-11	64,465
Oct. 2	At Kansas City	L	14-38	58,97
Oct. 9	Washington	L	14-38	42,698
Oct. 16	At Tampa Bay	W	34-27	48,22
Oct. 24	N.Y. Giants	T	20-20	(OT)
45,630				
Oct. 30	Minnesota	W	41-31	38,796
Nov. 6	At Washington	L	7-45	51,380
Nov. 13	Seattle	W	33-28	33,280
Nov. 20	San Diego	W	44-14	40,644
Nov. 24	At Dallas	L	17-35	60,764
Dec. 4	At N.Y. Giants	W	10-6	25,150
Dec. 11	At L.A. Raiders	W	34-24	32,11
Dec. 18	Philadelphia	W	31-7	21.902

Home: 4-3-1 (309,612). Away: 4-4 (406,300).

374-428

#### **TEAM STATISTICS**

TEAM STATIST	103	
	Cards	Opp.
Total First Downs	295	286
Rushing	123	107
Passing	148	161
Penalty	24	18
Total Net Yards	5143	5005
Avg. Per Game	321.4	312.8
Total Plays	1,044	1,020
Avg. Per Play	4.9	4.9
Net Yards Rushing	2275	1838
Avg. Per Game	142.2	114.9
Total Rushes	525	444
Net Yards Passing	2868	3167
Avg. Per Game	179.3	197.9
Sacked/Yards Lost		
Gross Yards	3,309	3,635
Att./Comp./Pct.460/	267/58.0	519/290/55.9
Had Intercepted	21	28
Punts/Average8	35/41.5	88/40.3
Penalties/Yards	89/770	102/819
Fumbles/Lost	50/27	32/20
Touchdowns	47	56
Rushing	15	23
Passing	29	24
Returns	3	9

#### **SCORE BY PERIOD**

	цı	Ų2	Ų3	Ų4	UI	rts.
Team	79	128	86	81	0	374
Opponents	88	124	105	111	0	428

#### **SCORING**

	TD	R	P	R	PAT	FG	S	Pts.
O'Donoghue	0	0	0	0	45/47	15/2	90	90
Green	14	0	14	0	0/0	0/0	0	84
Marsh	8	0	8	0	0/0	0/0	0	48
Anderson	6	5	1	0	0/0	0/0	0	36
Tilley	5	0	5	0	0/0	0/0	0	30
Mitchell	3	3	0	0	0/0	0/0	0	18
Love	3	2	1	0	0/0	0/0	0	18
Lomax	2	2	0	0	0/0	0/0	0	12
Morris	2	2	0	0	0/0	0/0	0	12
Nelson	1	0	0	1	0/0	0/0	0	6
Perrin	1	0	0	1	0/0	0/0	0	6
Grooms	1	0	0	1	0/0	0/0	0	6
Ferrell	1	1	0	0	0/0	0/0	0	6
Galloway	0	0	0	0	0/0	0/0	1	2
Team	47	15	29	3	45/47	715/2	291	374
<b>Opponents</b>	56	23	24	9	51/56	512/1	151	428

#### **SACKS**

Greer 16.0, A. Baker 13.5, Galloway 12.0, Junior 7.5, Mays 3.0, Nelson 2.0, Grooms 1.0, Harris 1.0, Perrin 1.0, Duda 1.0, Brown 1.0.

Team 59.0, Opponents 59.0

#### **RUSHING**

	No.	Yds.	Avg.	Long	TD
Anderson	296	1,270	4.3	43	5
Mitchell	68	373	5.5	46	3
Morris	75	257	3.4	17	2
Lomax	27	125	4.6	35	2
Love	35	103	2.9	16	2
Ferrell	7	53	7.6	21	1
Green	4	49	12.3	25	0
Harrell	4	13	3.3	8	0
Hart	5	12	2.4	13	0
Sharpe	1	11	11.0	11	0
Lisch	2	9	4.5	5	0
Perrin	1	0	0.0	0	0
Team	525	2,275	4.3	46	15
<b>Opponents</b>	444	1,838	4.1	76t	23

#### **RECEIVING**

1t 14 40 1 1t 5	
1t 5	
0 0	
0 0	
11 0	
33 0	
21 0	
17 0	
16 1	
13 0	
22 0	
11 0	
11 0	
4 0	
1t 29	
9t 24	
	38 8 11 0 33 0 21 0 17 0 16 1 13 0 22 0 11 0 11 0 4 0 1t 29

#### **INTERCEPTIONS**

	No.	Yds.	Avg.	Long	TD
Washington	8	92	11.5	26	0
Perrin	4	50	12.5	30	0
Harris	3	10	3.3	10	0
Junior	3	27	9.0	19	0
Mack	3	25	8.3	13	0
Grooms	1	10	10.0	10	0
A. Baker	2	24	12.0	19	0
Nelson	1	8	8.0	8	0
Galloway	1	17	17.0	17	0
W. Smith	2	3	1.5	3	0
Team	28	266	9.5	30	0
Opponents	21	385	18.3	7ot	5

#### **PUNT RETURNS**

	Ret.	FC	Yds.	Avg.	Long	TD
Mitchell	38	1	337	8.9	34	0
Bird	14	2	76	5.4	16	0
Harrell	5	1	31	6.2	11	0
Ferrell	1	0	17	17.0	17	0
Team	58	4	461	7.9	34	0
Opponents	47	13	307	6.5	19	0

#### **KICKOFF RETURNS**

		OIVI			
	No.	Yds.	Avg.	Long	TD
Mitchell	36	778	21.6	66	0
Ferrell	13	257	19.8	28	0
Bird	9	194	21.6	33	0
Schmitt	4	41	10.3	19	0
Love	3	71	23.7	23	0
Harrell	3	62	20.7	26	0
L. Smith	1	19	19.0	19	0

#### **KICKOFF RETURNS (CONT.)**

	No.	Yds.	Avg.	Long	TD
Green	1	14	14.0	14	0
Duda	1	12	12.0	12	0
Allerman	1	11	11.0	11	0
Team	72	1,459	20.3	66	0
Opponents	66	1,300	19.9	94t	1

#### **PUNTING**

	No.	Yds.	Avg.	TB I	[n20	Lg I	3lk.
Birdsong	85	3,529	41.5	7	14	59	0
Team	85	3,529	41.5	7	14	59	0
Opponents	88	3.542	40.3	6	18	56	0

#### **FIELD GOALS**

	1-19	20-29	30-39	40-49	50+
O'Donoghue	0-1	4-6	3-8	6-11	2-3
Team	0-1	4-6	3-8	6-11	2-3
Opponents	0-0	4-4	2-3	6-6	0-2

#### **USUAL STARTING LINEUP**

<b>Offense</b>	Defense
WRPat Tilley	LE Al "Bubba" Baker
LT Luis Sharpe	LT Elois Grooms
LG Terry Stieve	Mark Duda
C Randy Clark	RT David Galloway
RGJoe Bostic	RE Curtis Green
RT Tootie Robbins	LLB E.J. Junior
TE Doug Marsh	Bob Harris
Greg LaFleur	MLBKurt Allerman
WR Roy Green	E.J. Junior
QB Neil Lomax	RLB Charlie Baker
RB Ottis Anderson	LCB Lionel Washington
FB Wayne Morris	Cedric Mack
K Neil O'Donoghue	RCBWayne Smith
	SS Lee Nelson
	FS Benny Perrin
	P Carl Birdsono

#### **NOTES**

After losing five of first six games, Cards rebound with 7-2-1 mark in final 10 contests to narrowly miss playoffs with 8-7-1 record ... in first full season at wide receiver, Roy Green establishes team records with 78 pass receptions for 1,227 yards to earn all-pro acclaim ... DE **Curtis Greer** sets team record with 16 quarterback sacks as Cards lead NFL with 59 traps ... Cards and N.Y. Giants play to 20-20 tie on nationallytelevised "Monday Night Football" game remembered for three missed overtime fieldgoal attempts by Card K Neil O'Donoghue ... future Hall of Fame T Dan Dierdorf announces his retirement after 12 seasons, 160 games, and six Pro Bowls ... St. Louis (nine) and Kansas City (six) combine for 15 turnovers, two shy of the NFL record, in 38–14 Chiefs' win Oct. 2 ... Cards lose 28–10 to Minnesota during Aug. 6 preseason game at London's Wembley Stadium, the first NFL game in England.

#### **FINAL NFC EAST**

#### **STANDINGS**

Team	W	L	T	Pct.	Pts.	0P
Washington#	14	2	0	.875	541	332
Dallas* ¯	12	4	0	.750	479	360
St. Louis	8	7	1	.531	374	428
Philadelphia	5	11	0	.313	233	322
N.Y. Giants	3	12	1	.219	267	347
#Top NFC playoff	f see	ed				
*Wild-card posts	eas	on d	าเเล	lifier		

PASSING	Att.	Comp.	Yds.	Comp. %	Yds./Att.	TD	TD%	Int.	Int. %	Long	Sack/Lost	Rating
Lomax	354	209	2,636	59.0	7.45	24	6.8	11	3.1	71t	40/291	92.0
Hart	91	50	592	54.9	6.51	4	4.4	8	8.8	39t	16/123	53.0
Lisch	13	6	66	46.1	5.08	1	4.8	2	15.4	26	3/27	47.8
Birdsong	1	1	11	0.00	0.00	0	0.0	0	0.0	0	0/0	112.5
Perrin	1	1	4	0.00	0.00	0	0.0	0	0.0	0	0/0	83.3
Team	460	267	3,309	58.0	7.19	29	6.3	21	4.6	71t	59/441	82.2
Opponents .	519	290	3,635	55.9	7.00	24	4.6	28	5.4	69t	59/468	70.6



### 1984 (9-7)

#### HEAD COACH JIM HANIFAN

Sept. 2	At Green Bay	L	23-24	53,738
Sept. 9	Buffalo	W	37-7	35,785
Sept. 16	At Indianapolis	W	34-33	60,274
Sept. 23	At New Orleans	L	24-34	58,723
Sept. 30	Miami	L	28-36	46,991
Oct. 7	At Dallas	W	31-20	61,438
Oct. 14	Chicago	W	38-21	49,554
Oct. 21	Washington	W	26-24	50,262
Oct. 28	At Philadelphia	W	34-14	54,310
Nov. 4	L.A. Rams	L	13-16	51,010
Nov. 11	Dallas	L	17-24	48,721
Nov. 18	At N.Y. Giants	L	10-16	73,428
Nov. 25	Philadelphia	W	17-16	39,858
Dec. 2	At New England	W	33-10	53,558
Dec. 9	N.Y. Giants	W	31-21	49,973
Dec. 16	At Washington	L	<u>27-29</u>	54,299
			423-345	5

#### **TEAM STATISTICS**

#### **SCORE BY PERIOD**

	Q1	Q2	Q3	<b>Q</b> 4	OT	Pts.
Team	72	134	102	115	0	423
Opponents	77	100	97	71	0	345

#### SCORING

	TD	R	P	-	R PAT	FG	S	Pts.
O'Donoghue	0	0	0	0	48/51	24/35	0	117
Green	12	0	12	0	0/0	0/0	0	72
Mitchell	11	9	2	0	0/0	0/0	0	66
Anderson	8	6	2	0	0/0	0/0	0	48
Marsh	5	0	5	0	0/0	0/0	0	30
Tilley	5	0	5	0	0/0	0/0	0	30
Lomax	3	3	0	0	0/0	0/0	0	18
Ferrell	2	1	1	0	0/0	0/0	0	12
Love	2	1	1	0	0/0	0/0	0	12
Howard	1	0	0	1	0/0	0/0	0	6
L. Smith	1	0	0	1	0/0	0/0	0	6
Harrell	1	1	0	0	0/0	0/0	0	6
Team	51	21	28	2	48/51	24/35	0	423
Onnonents	30	11	26	2	36/30	24/37	n	345

#### **SACKS**

Greer 14.0, A. Baker 10.0, Junior 9.5, Galloway 5.0, Duda 4.0, Mays 3.5, Nelson 3.0, Grooms 2.0, Holloway 1.5, Harris 1.5, L. Smith 1.0. Team 55.0, Opponents 65.0

#### **RUSHING**

	No.	Yds.	Avg.	Long	TD
Anderson	289	1,174	4.1	24	6
Mitchell	81	434	5.4	39	9
Ferrell	44	203	4.5	25	1
Lomax	35	184	5.3	20	3
Love	25	90	3.6	13	1
Harrell	5	7	1.2	4	1
Harrington	3	6	2.0	5	0
Mclvor	3	5	1.7	6	0
Marsh	1	-5	-5.0	-5	0
Green	1	-10	-10.0	-10	0
Team	488	2,088	4.3	39	21
<b>Opponents</b>	442	1,923	4.4	73	11

#### **RECEIVING**

	No.	Yds.	Avg.	Long	TD
Green	78	1,555	19.9	83t	12
Anderson	70	611	8.7	57	2
Tilley	52	758	14.6	42	5
Marsh	39	608	15.6	47	5
Mitchell	26	318	12.2	44t	2
Ferrell	26	218	8.4	21	1
LaFleur	17	198	11.6	21	0
Harrell	14	106	7.6	15	0
Pittman	10	145	14.5	50	0
Love	7	33	4.7	16	1
Mack	5	61	12.2	22	0
Goode	3	23	7.7	10	0
Team	347	4,634	13.4	83t	28
Opponents	251	3.574	14.2	90t	26

#### **INTERCEPTIONS**

	No.	Yds.	Avg.	Long	TD
Washington	5	42	8.4	18	0
W. Smith	4	35	8.8	23	0
Perrin	4	22	5.5	22	0
L. Smith	2	31	15.5	25t	1
Griffin	2	0	0.0	0	0
Howard	2	-4	-2.0	1	0
Heflin	1	19	19.0	19	0
Junior	1	18	18.0	18	0
Team	21	163	7.8	25t	1
Opponents	16	219	13.7	54	0

#### **PUNT RETURNS**

	Ret.	FC	Yds.	Avg.	Long	TD
Mitchell	38	3	333	8.8	39	0
Bird	5	0	56	11.2	17	0
Pittman	4	1	10	2.5	5	0
Green	0	1	0	0.0	0	0
Team	47	5	399	8.5	39	0
Onnonents	27	12	230	20	61	Λ

#### KICKOFF RETURNS

NICKOFF RETURNS							
	No.	Yds.	Avg.	Long	TD		
Mitchell	35	804	23.0	56	0		
Pittman	14	319	22.8	43	0		
Harrell	13	231	17.8	28	0		
Bird	9	190	21.1	28	0		
Green	1	18	18.0	18	0		
Love	1	1	1.0	1	0		
Ferrell	1	0	0.0	0	0		
Team	74	1,563	21.1	56	0		
Opponents	85	1,549	18.2	96t	1		

#### **PUNTING**

	No.	Yds.	Avg.	TB I	[n20	Lg I	Blk.
Birdsong	67	2,594	38.7	8	20	59	1
Team	1	0	0.0	0	0	0	0
Team	68	2,594	38.1	8	20	59	1
<b>Opponents</b>	81	3,157	38.9	5	9	59	1

#### **FIELD GOALS**

	1-19	20-29	30-39	40-49	50+	
O'Donoghue	0-0	7-7	7-9	8-16	1-3	
Team	0-0	7-7	7-9	8-16	1-3	
Opponents	1-1	8-10	13-16	2-6	7-5	

#### **USUAL STARTING LINEUP**

OSOAL START	INO EINEOF
Offense	Defense
WR Pat Tilley	LE . Al "Bubba" Baker
LT Luis Sharpe	LT David Galloway
LG Terry Stieve	RTElois Grooms
C Randy Clark	Mark Duda
RGJoe Bostic	RE Curtis Greer
RT Tootie Robbins	LLB Thomas Howard
TE Doug Marsh	MLB E.J. Junior
Greg LaFleur	Kurt Allerman
WR Roy Green	RLB Charlie Baker
QB Neil Lomax	E.J. Junior
RBOttis Anderson	LCB Lionel Wash.
FB Earl Ferrell	RCB Wayne Smith
KNeil O'Donoghue	SS Leonard Smith
	Lee Nelson
	FSBenny Perrin
	PCarl Birdsong

#### **NOTES**

The Cards, with the NFC Eastern Division title on line to the winner, travel to R.F.K. Stadium and battle back from a 23-7 halftime deficit to take a 27-26 lead midway through fourth quarter, but a 50-yard field-goal try sails wide as time expires and Washington escaped with a 29-27 win and the division crown  $\dots$  in the torrid comeback at Washington, QB Neil Lomax connects on 25 of 28 passes for 314 yards in the second half ... Cards finish 9-7 with seven losses by an average of just over six points ... Lomax sets club singleseason marks with 345 pass completions in 560 attempts for 4,614 yards (fifth highest in NFL history), 28 touchdowns, and 92.5 quarterback rating ... WR Roy Green's 1,555 receiving yards is most by NFL player in 19 seasons as he averages 45.3 yards per touchdown reception.

## FINAL NFC EAST STANDINGS

Team	W	L	Τ	Pct.	Pts.	OP	
Washington	11	5	0	.688	426	310	
N.Y. Giants*	9	7	0	.563	299	301	
St. Louis	9	7	0	.563	423	345	
Dallas	9	7	0	.563	308	308	
Philadelphia	6	9	1	.406	278	320	
*Wild-card postseason qualifier							

	Att.	Comp.	Yds.	Comp. %	Yds./Att.	TD	TD%	Int.	Int. %	Long	Sack/Lost	
Rating		•		•	•					-	•	
Lomax	560	345	4,614	61.6	8.24	28	5.0	16	2.99	83t	49/377	92.5
Mclvor	4	0	0	0.0	0.00	0	0.0	0	0.0	0	0/0	39.6
Mitchell	1	1	20	100.0	0.00	0	0.0	0	0.0	0	0/0	118.8
Perrin	1	1	0	0.0	0.00	0	0.0	0	0.0	0	0/0	79.2
Team	566	347	4,634	61.3	8.19	28	4.9	16	2.8	83t	49/377	92.0
Opponents .	494	251	3,574	50.8	7.23	26	5.3	21	4.1	90t	55/403	74.4



### 1985 (5-11) HEAD COACH JIM HANIFAN

HEAD	COACII	,,,,		411 / 114
Sept. 8	At Cleveland	W	27-24	(OT) 62,107
Sept. 15	Cincinnati	W	41-27	46,321
Sept. 22	At N.Y. Giants	L	17-27	74,987
Sept. 29	Green Bay	W	43-28	48,598
Oct. 7	At Washington	L	10-27	53,134
Oct. 13	At Philadelphia	L	7-30	48,186
Oct. 20	At Pittsburgh	L	10-23	56,478
Oct. 27	Houston	L	10-20	43,190
Nov. 4	Dallas	W	21-10	49,337
Nov. 10	At Tampa Bay	L	0-16	34,736
Nov. 17	Philadelphia	L	14-24	39,032
Nov. 24	N.Y. Giants	L	3-34	41,248
Nov. 28	At Dallas	L	17-35	54,125
Dec. 8	New Orleans	W	28-16	29,527
Dec. 15	At L.A.Rams	L	14-46	52,052
Dec. 21	Washington	L	<u>16-27</u>	28,090
			278-414	4

Home: 4-4 (325,343). Away: 1-7 (435,805).

#### TEAM STATISTICS

IEAM STATIST	ICS	
	Cards	Opp.
Total First Downs	301	314
Rushing	108	115
Passing	171	169
Penalty	22	30
Total Net Yards	5086	5381
Avg. Per Game	317.9	336.3
Total Plays	1,016	1,045
Avg. Per Play	5.0	5.2
Net Yards Rushing	1974	2378
Avg. Per Game	123.4	148.6
Total Rushes	417	
Net Yards Passing	3112	
Avg. Per Game	194.5	
Sacked/Yards Lost	65/469	32/254
Gross Yards	3,581	
Att./Comp./Pct.534/		
Had Intercepted	18	13
Punts/Average8		
Penalties/Yards 1		
Fumbles/Lost		
Touchdowns	34	47
Rushing	14	11
Passing	19	34
Returns	1	2

#### SCORE BY PERIOD

JUKE	ВΙ	PER	IOL	,		
	Q1	Q2	Q3	<b>Q</b> 4	OT.	Pts.
Team	67	73	48	87	3	278
Opponents	78	122	77	137	0	414

#### SCORING

	TD	R	P	R	PAT	FG	S	Pts.
Mitchell	10	7	3	0	0/0	0/0	0	60
O'Donoghue	0	0	0	0	19/19	10/18	0	49
Tilley	6	0	6	0	0/0	0/0	0	36
Green	5	0	5	0	0/0	0/0	0	30
Ferrell	4	2	2	0	0/0	0/0	0	24
Anderson	4	4	0	0	0/0	0/0	0	24
Bojovic	0	0	0	0	11/12	3/7	0	20
Washington	1	0	0	1	0/0	0/0	0	6
Duncan	1	0	1	0	0/0	0/0	0	6
J.T. Smith	1	0	1	0	0/0	0/0	0	6
Marsh	1	0	1	0	0/0	0/0	0	6
Harrington	1	1	0	0	0/0	0/0	0	6
Atkinson	0	0	0	0	3/3	0/3	0	3
Wright	0	0	0	0	0/0	0/0	1	2
Team		14		1	33/34			
<b>Opponents</b>	47	11	34	2	46/47	28/38	1	414

#### **SACKS**

Greer 7.0, Duda 5.5, Galloway 4.5, A. Baker 4.0, Nunn 3.0, L. Smith 3.0, Junior 2.0, Mays 2.0, Grooms 1.0.

Team 32.0, Opponents 65.0

#### **RUSHING**

110011111	_				
	No.	Yds.	Avg.	Long	TD
Mitchell	183	1,006	5.5	64	7
Anderson	118	481	4.1	38	4
Ferrell	45	204	4.5	30	2
Lomax	32	125	3.9	23	0
Wolfley	24	64	2.7	11	0
Harrington	7	42	6.0	22	1
J.T. Smith	3	36	12.0	30	0
Brunner	3	8	2.7	8	0
Love	1	4	4.0	4	0
Green	1	2	2.0	2	0
Team Opponents	417 552	1,974 2,378	4.7 4.3	64 80	14 11
opponents	JJ2	2,370	7.3	-00	-1

#### **RECEIVING**

	No.	Yds.	Avg.	Long	TD
Green	50	683	13.9	47	5
Tilley	49	726	14.8	47	6
Mitchell	47	502	10.7	46	3
J.T. Smith	43	581	13.5	34	1
Marsh	37	355	9.6	23	1
Ferrell	25	277	11.1	30	2
Anderson	23	225	9.8	43	0
LaFleur	9	119	13.2	24	0
Duncan	4	39	9.8	14	1
Gray	3	22	7.3	12	0
Wolfley	2	18	9.0	17	0
Love	2	4	2.0	3	0
Mack	1	16	16.0	16	0
Novacek	1	4	4.0	4	0
Team	296	3,581	12.1	47	19
<b>Opponents</b>	253	3,257	12.9	53	34

#### **INTERCEPTIONS**

	No.	Yds.	Avg.	Long	TD
Junior	5	109	21.8	53	0
Young	3	0	0.0	0	0
L. Smith	2	73	36.5	67	0
Mack	2	10	5.0	10	0
Washington	1	48	48.0	48t	1
Team	13	240	18.5	67	1
Opponents	18	247	13.7	68	1

#### **PUNT RETURNS**

	Ret.	FC	Yds.	Avg.	Long	TD
J.T. Smith	26	9	283	10.9	31	0
Mitchell	11	2	97	8.8	21	0
Nelson	2	0	14	7.0	8	0
Tilley	1	0	-1	-1.0	-1	0
Team	40	11	393	9.8	31	0
Opponents	50	12	457	9.1	26	0

#### **KICKOFF RETURNS**

	No.	Yds.	Avg.	Long	TD
Duncan	28	550	19.6	34	0
Mitchell	19	345	18.2	35	0
Wolfley	13	234	18.0	28	0
L. Smith	5	68	13.6	26	0
Harrington	4	77	19.3	35	0
J.T. Smith	4	59	14.8	33	0
Nelson	3	49	16.3	26	0
Novacek	1	20	20.0	20	0
Mumford	1	19	19.0	19	0
Team	78	1,421	18.2	35	0
<b>Opponents</b>	56	1,150	20.5	40	0

#### **PUNTING**

	No.	Yds.	Avg.	TB I	[n20	Lg I	3lk.
Birdsong	85	3,545	41.7	8	20	67	2
Team	85	3,545	41.7	8	20	67	2
<b>Opponents</b>	75	3,077	41.0	5	12	64	0

#### **FIELD GOALS**

	1-19	20-29	30-39	40-49	50+
O'Donoghue	1-1	3-5	4-6	2-4	0-2
Atkinson	0-0	0-0	0-0	0-3	0-0
Bojovic	0-0	0-0	0-2	2-3	0-2
Team	1-1	3-5	4-8	4-10	0-4
Opponents	3-3	6-7	11-14	6-9	2-5

#### **USUAL STARTING LINEUP**

Offense	Defense
WR Pat Tilley	LEAl "Bubba" Baker
LT Luis Sharpe	LT David Galloway
LGDoug Dawson	RT Mark Duda
C Randy Clark	RE Curtis Greer
RGJoe Bostic	LLB Niko Noga
RT Tootie Robbins	MLB E.J. Junior
Lance Smith	RLBFreddie Joe
TE Doug Marsh	Nunn
WR Roy Green	LCB Cedric Mack
QB Neil Lomax	RCB Wayne Smith
RB Ottis Anderson	SS Leonard Smith
Stump Mitchell	FSLonnie Young
RBEarl Ferrell	Benny Perrin
K Neil O'Donoghue	P Carl Birdsong
Novo Bojovic	_

#### **NOTES**

Though a 3-1 start looks promising, the Cards win only two of their final 12 contests to finish 5-11, spelling the end of Jim Hanifan's six-year (1980-85) tenure as head coach ... with former all-pro RB Ottis Anderson injured, RB Stump Mitchell averages 96.9 yards rushing in final nine games en route to 1,006 yards and a 5.5-yard average per carry despite starting just eight contests ... QB Neil Lomax is sacked NFC-high 61 times ... Yugoslavian K Novo Bojovic, signed by the Cards during mid-season, kicks a 40-yard field goal to give the Cards a 3-0 first-quarter lead Nov. 24 vs. N.Y. Giants, chases down the football, spikes it in the end zone, then watches with teammates as Giants score 34 unanswered points in 34-3 defeat at the Meadowlands.

## FINAL NFC EAST STANDINGS

W	L	Т	Pct.	Pts.	0P			
10	6	0	.625	357	333			
10	6	0	.625	399	283			
10	6	0	.625	297	312			
7	9	0	.438	286	310			
5	11	0	.313	278	414			
St. Louis 5 11 0 .313 278 414 *Wild-card postseason qualifier								
	10 10 10 7 5	10 6 10 6 10 6 7 9 5 11	10 6 0 10 6 0 10 6 0 7 9 0 5 11 0	10 6 0 .625 10 6 0 .625 10 6 0 .625 7 9 0 .438 5 11 0 .313	10 6 0 .625 357 10 6 0 .625 399 10 6 0 .625 297 7 9 0 .438 286 5 11 0 .313 278			

PASSING	Att.	Comp.	Yds.	Comp. %	Yds./Att.	TD	TD%	Int.	Int. %	Long	Sack/Lost	Rating
Lomax	471	266	3,214	56.5	6.82	18	3.8	12	2.5	47	61/442	79.9
Brunner	60	29	336	48.3	5.60	1	1.7	6	10.0	40	4/27	31.8
Mitchell	2	1	31	50.0	15.50	0	0.0	0	0.0	31	0/0	95.9
Birdsong	1	0	0	0.0	0.00	0	0.0	0	0.0	0	0/0	39.6
Team	534	296	3,581	55.4	6.71	19	3.6	18	3.4	47	65/469	74.1
Opponents	461	253	3,257	54.9	7.07	34	7.4	13	2.8	53	32/254	90.3



1986	(4-11-1)			
	COACH GE	NE	STALL	INGS
Sept. 7	L.A. Rams	L	10-16	40,347
Sept. 14	At Atlanta	L	13-33	46,463
Sept. 21	At Buffalo	L	10-17	65,762
Sept. 29	Dallas	L	7-31	49,077
Oct. 5	N.Y. Giants	L	6-13	40,562
Oct. 12	At Tampa Bay	W	30-19	33,307
Oct. 19	At Washington	L	21-28	53,494
Oct. 26	At Dallas	L	6-37	60,756
Nov. 2	Philadelphia	W	13-10	33,051
Nov. 9	At San Francisco	L	17-43	50,172
Nov. 16	New Orleans	L	7-16	32,069
Nov. 23	Kansas City	W	23-14	29,680
Nov. 30	Washington	L	17-20	35,637
Dec. 7	At Philadelphia	T	10-10 (0	T) 50,148
Dec. 14	At N.Y. Giants	L	7-27	75,261
Dec. 21	Tampa Bay	W	<u>21-17</u>	23,957
			218-351	
Home: 3-	-5 (284,380). Aw	ay:	1-6-1 (43	35,363).

#### **TEAM STATISTICS**

IEAM STATIST	ICS	
	Cards	Opp.
Total First Downs	273	304
Rushing	102	125
Passing	149	149
Penalty	22	30
Total Net Yards	4503	4864
Avg. Per Game	281.4	304.0
Total Plays	994	1,037
Avg. Per Play	4.5	4.7
Net Yards Rushing	1787	2227
Avg. Per Game	111.7	139.2
Total Rushes	419	560
Net Yards Passing	2716	2637
Avg. Per Game	169.8	164.8
Sacked/Yards Lost	59/424	41/355
Gross Yards	3,140	2,992
Att./Comp./Pct.516/	293/56.8	436/215/49.3
Had Intercepted	19	10
Punts/Average	92/37.1	83/42.5
Penalties/Yards 1	16/932	86/682
Fumbles/Lost	25/10	40/12
Touchdowns	27	40
Rushing	8	17
Passing	17	21
Returns	2	2

## SCORE BY PERIOD Q1 Q2 Q3 Q4 0T Pts.

	цı	ų۷	ųз	Ų4	υı	Lr.
Team	15	79	41	83	0	218
Opponents	82	106	64	99	0	351

#### SCORING

	TD	R	P	R	PAT	FG	S	Pts.
Lee	0	0	0	0	14/17	8/13	0	38
Green	6	0	6	0	0/0	0/0	0	36
J.T. Smith	6	0	6	0	0/0	0/0	0	36
Mitchell	5	5	0	0	0/0	0/0	0	30
Ferrell	3	0	3	0	0/0	0/0	0	18
Schubert	0	0	0	0	9/10	3/11	0	18
Sikahema	3	0	1	2	0/0	0/0	0	18
Anderson	2	2	0	0	0/0	0/0	0	12
Fox	1	0	1	0	0/0	0/0	0	6
Lomax	1	1	0	0	0/0	0/0	0	6
Team	27	8	17	2	23/27	11/24	0	218
<b>Opponents</b>	40	17	21	2	37/40	24/32	1	351

#### **SACKS**

A. Baker 10.0, Nunn 7.0, L. Smith 5.0, Galloway 5.0, Bell 4.0, C. Baker 3.5, Clasby 3.0, Noga 2.0. Team 41.0, Opponents 59.0

#### RUSHING

	_				
	No.	Yds.	Avg.	Long	TD
Mitchell	174	800	4.6	44	5
Ferrell	124	548	4.4	25	0
Anderson	51	156	3.1	14	2
Lomax	35	148	4.2	18	1
Sikahema	16	62	3.9	23	0
Stoudt	7	53	7.6	17	0
Wolfley	8	19	2.4	8	0
Marsh	1	5	5.0	5	0
Green	2	-4	-2.0	1	0
Austin	1	0	0.0	0	0
Team	419	1,787	4.3	44	8
Opponents	560	2.227	4.0	54	17

#### **RECEIVING**

	No.	Yds.	Avg.	Long	TD
J.T. Smith	80	1,014	12.7	45	6
Ferrell	56	434	7.8	30t	3
Green	42	517	12.3	48t	6
Mitchell	41	276	6.7	24	0
Marsh	25	313	12.5	27	0
T. Johnson	14	203	14.5	39	0
Anderson	10	91	9.1	19	0
Fox	5	59	11.8	38t	1
Sikahema	10	99	9.9	27	1
Tilley	3	51	17.0	18	0
Holman	3	41	13.7	18	0
Wolfley	2	32	16.0	28	0
Sargent	1	8	8.0	8	0
Novacek	1	2	2.0	2	0
Team	293	3,140	10.7	48t	17
Opponents	215	2.992	13.9	51	21

#### **INTERCEPTIONS**

	No.	Yds.	Avg.	Long	TD
Mack	4	42	10.5	24	0
Washington	2	19	9.5	19	0
Carter	2	12	6.0	11	0
W. Smith	1	35	35.0	35	0
Le. Smith	1	13	13.0	13	0
Team Opponents	10 19	121 271	12.1 14.3	35 78t	0 2

#### **PUNT RETURNS**

	Ret.	FC	Yds.	Avg.	Long	TD
Sikahema	43	16	522	12.1	71t	2
J.T. Smith	1	0	6	6.0	6	0
Carter	1	0	0	0.0	0	0
Team	45	16	528	11.7	71t	2
<b>Opponents</b>	44	20	296	6.7	22	0

#### KICKOFF RETURNS

	No.	Yds.	Avg.	Long	TD	
Sikahema	37	847	22.9	44	0	
Swanson	10	206	20.6	40	0	
Mitchell	6	203	33.8	53	0	
Fox	6	161	26.8	38	0	
Johnson	3	46	15.3	25	0	
Carter	2	21	10.5	14	0	
Ferrell	3	41	13.7	27	0	
Sargent	2	27	13.5	14	0	
Holmes	1	2	2.0	2	0	
Wolfley	0	-6	-6.0	-6	0	
Team	70	1,548	22.1	53	0	
Opponents	50	886	17.7	56	0	

#### **PUNTING**

	No.	Yds.	Avg.	TB I	[n20	Lg E	3lk.
Cater	61	2,271	37.2	4	16	52	1
Arapostathis	30	1,140	38.0	0	5	50	0
Team	92	3,411	37.1	4	21	52	1
<b>Opponents</b>	83	3,514	42.3	10	24	60	0

#### **FIELD GOALS**

	1-19	20-29	30-39	40–49	50+
Lee	0-0	2-3	5-6	1-4	0-0
Schubert	0-0	2-2	0-4	1-5	0-0
Team	0-0	4-5	5-10	2-9	0-0
Opponents	0-0	5-6	9-11	9-15	0-0

#### **USUAL STARTING LINEUP**

Offense	Defense
WRJ.T. Smith	<b>LE</b> Bob Clasby
LTLuis Sharpe	NT Mark Duda
LG Derek Kennard	David Galloway
Ray Brown	RE Al "Bubba" Baker
CMike Ruether	LOLB Freddie Joe
Gene Chilton	Nunn
RG Joe Bostic	LILB E.J. Junior
RTLance Smith	RILBNiko Noga
Tootie Robbins	ROLB Charlie Baker
TEDoug Marsh	LCB . Lionel Washington
WRRoy Green	RCBCedric Mack
QBNeil Lomax	Wayne Smith
RB Stump Mitchell	SS Leonard Smith
FB Earl Ferrell	FS Lonnie Young
KJohn Lee	P Greg Cater
Eric Schubert	

#### NOTES

Long-time Dallas assistant **Gene** Stallings named Cards' head coach ... injury-riddled squad manages 4-11-1 mark ... rookie 10th-round pick and RB Vai Sikahema (return specialist) and FB Ron Wolfley (special teams) voted to Pro Bowl ... Sikahema ties NFL record with two punt returns for touchdowns (71 and 60 yards) vs. Tampa Bay Dec. 21 ... WR J.T. Smith sets club single-season mark with 80 pass receptions ... just eight weeks removed from back surgery, 49ers quarterback Joe Montana makes spectacular return at Cards' expense, completing 13 of 19 passes for 270 yards and three touchdowns to Jerry Rice in 43-17 win at San Francisco Nov. 9.

## FINAL NFC EAST STANDINGS

Italii	٧v	L		rtt.	Lr.	UF		
N.Y. Giants#	14	2	0	.875	371	236		
Washington*	12	4	0	.750	368	296		
Dallas	7	9	0	.438	346	337		
Philadelphia	5	10	1	.344	256	312		
St. Louis	4	11	1	.281	218	315		
#Top NFC playoff seed								
*Wild-card postseason qualifier								

W I T Pct Ptc OP

	Att.	Comp.	Yds.	Comp. %	Yds./Att.	TD	TD%	Int.	Int. %	Long	Sack/Lost	Rating
Lomax	421	240	2,583	57.0	6.14	13	3.1	12	2.9	48t	52/381	73.4
Stoudt	91	52	542	57.1	5.96	3	3.3	7	7.7	24t	7/43	53.4
Mitchell	3	1	15	33.3	5.00	1	0.0	0	0.0	0	0/0	90.3
Arapostathis	1	0	0	0.00	0.00	0	0.0	0	0.0	0	0/0	39.6
Team	516	293	3,140	56.8	6.09	17	3.3	19	3.7	48t	59/424	70.3
Opponents	436	215	2,992	49.3	6.86	21	4.8	10	2.3	51	41/355	78.1

## 1987 (7-8) HEAD COACH GENE STALLINGS (Final season in St. Louis)

(Finai	season in	1 3	it. LOI	uis)
Sept. 13	Dallas	W	24-13	47,241
Sept. 20	At San Diego	L	24-28	47,998
Sept. 27	Indianapolis (r	not	played)	
0ct. 4	At Washington	L	21-28	27,728
Oct. 11	New Orleans	W	24-19	11,795
Oct. 18	At S.F.	L	28-34	38,094
Oct. 25	At N.Y. Giants	L	7-30	74,391
Nov. 1	Philadelphia	L	23-28	24,586
Nov. 8	Tampa Bay	W	31-28	22,449
Nov. 15	L.A. Rams	L	24-27	27,730
Nov. 22	At Philadelphia	١W	31-19	55,592
Nov. 29	At Atlanta	W	34-21	15,909
Dec. 6	Washington	L	17-34	31,324
Dec. 13	N.Y. Giants	W	27-24	29,623
Dec. 20	At Tampa Bay	W	31-14	32,046
Dec. 27	At Dallas	L	<u>16-21</u>	36,788
			362-368	3
Home: 4-	3 (194.748), Av	vav	: 3-5 (3)	28.536).

#### **TEAM STATISTICS**

IEAM STATIST	ICS	
	Cards	Opp.
Total First Downs	325	306
Rushing	115	116
Passing	189	168
Penalty	21	22
Total Net Yards	5326	5384
Avg. Per Game	355.1	358.9
Total Plays	1,045	1,023
Avg. Per Play	5.1	5.3
Net Yards Rushing	1873	2001
Avg. Per Game	124.9	133.4
Total Rushes	462	492
Net Yards Passing	3453	3383
Avg. Per Game	230.2	225.5
Sacked/Yards Lost	54/397	41/285
Gross Yards	3,850	3,668
Att./Comp./Pct. 529/	305/57.7	490/276/56.3
Had Intercepted	15	14
Punts/Average	70/38.0	74/41.2
Penalties/Yards 1	01/797	88/718
Fumbles/Lost		
Touchdowns	46	48
Rushing	15	16
Passing	25	30
Returns	6	2

#### **SCORE BY PERIOD**

	Q1	Q2	Q3	Q4	OT.	Pts.
Team	67	127	61	107	0	362
Opponents	90	88	103	87	0	368

#### SCORING

	TD	R	P	R	PAT	FG	S	Pts.
Gallery	0	0	0	0	30/31	9/19	0	57
J. Smith	8	0	8	0	0/0	0/0	0	48
Del Greco St.l	. 0	0	0	0	8/9	4/5	0	20
Ferrell	7	7	0	0	0/0	0/0	0	42
Awalt	6	0	6	0	0/0	0/0	0	36
Mitchell	5	3	2	0	0/0	0/0	0	30
Green	4	0	4	0	0/0	0/0	0	24
McAdoo	4	3	0	1	0/0	0/0	0	24
Novacek	3	0	3	0	0/0	0/0	0	18
T. Johnson	2	0	2	0	0/0	0/0	0	12
Staurovsky	0	0	0	0	6/6	1/3	0	9
Garza	1	1	0	0	0/0	0/0	0	6
Jackson	1	0	0	1	0/0	0/0	0	6
N. Noga	1	0	0	1	0/0	0/0	0	6
P. Noga	1	0	0	1	0/0	0/0	0	6
Le. Smith	1	0	0	1	0/0	0/0	0	6
Sikahema	1	0	0	1	0/0	0/0	0	6
Wolfley	1	1	0	0	0/0	0/0	0	6
Team	46	15	25	6	44/46			
Opponents	48	16	30	2	45/48	11/18	31	368

#### **SACKS**

Nunn 11.0, Greer 6.0, Clasby 4.5, N. Noga 3.0, Saddler 3.0, Garalczyk 2.5, Junior 2.0, Le. Smith 2.0, Scotts 2.0, Alvord 1.5, Bell 1.0, Galloway 1.0, Mack 1.0, Dulin 0.5.

Team 41.0, Opponents 54.0

#### RUSHING

	_				
	No.	Yds.	Avg.	Long	TD
Mitchell	203	781	3.8	42	3
Ferrell	113	512	4.5	35t	7
McAdoo	53	230	4.3	17	3
Lomax	29	107	3.7	19	0
Sargent	18	90	5.0	16	0
Wolfley	26	87	3.3	8	1
Green	2	34	17.0	26	0
Garza	8	31	3.9	10	1
Ro. Brown	1	9	9.0	9	0
T. Johnson	1	9	9.0	9	0
Cater	2	3	1.5	11	0
Stoudt	1	-2	-2.0	-2	0
Awalt	2	-9	-4.5	-1	0
Halloran	3	-9	-3.0	2	0
Team	462	1,873	4.1	42	15
Opponents	492	2,001	4.1	47t	16

#### **RECEIVING**

	No.	Yds.	Avg.	Long	TD
J.T. Smith	91	1,117	12.3	38	8
Mitchell	45	397	8.8	39	2
Green	43	731	17.0	57	4
Awalt	42	526	12.5	35	6
Ferrell	23	262	11.4	36	0
Novacek	20	254	12.7	25	3
T. Johnson	15	308	20.5	49t	2
Holmes	11	132	12.0	23	0
Wolfey	8	68	8.5	16	0
Sargent	2	19	9.5	10	0
Ro. Brown	2	16	8.0	9	0
McAdoo	2	12	6.0	6	0
Harris	1	8	8.0	8	0
Team	305	3,850	12.6	57	25
Opponents	276	3,668	13.3	88t	30

#### **INTERCEPTIONS**

	No.	Yds.	Avg.	Long	TD
Curtis	5	65	13.0	31	0
Mack	2	0	0.0	0	0
P. Noga	1	60	60.0	60t	1
Junior	1	25	25.5	25	0
Bell	1	13	13.0	13	0
Mathis	1	4	4.0	4	0
Carter	1	0	0.0	0	0
Saddler	1	0	0.0	0	0
Young	1	0	0.0	0	0
Team	14	167	11.9	60t	1
Opponents	15	227	15.1	63	0

#### **PUNT RETURNS**

	Ret.	FC	Yds.	Avg.	Long	TD
Sikahema	44	7	550	12.5	76t	1
Team	44	7	550	12.5	76t	1
<b>Opponents</b>	36	8	489	13.6	81t	1

#### **KICKOFF RETURNS**

	No.	Yds.	Avg.	Long	TD
Sikahema	34	761	22.4	50	0
McAdoo	23	444	19.3	30	0
Sargent	3	37	12.3	27	0
Ro. Brown	1	40	40.0	40	0
Ferrell	1	10	10.0	10	0
Holmes	1	25	25.5	25	0
Team	63	1,317	20.9	50	0
<b>Opponents</b>	59	1,063	18.0	66	0

#### **PUNTING**

	No.	Yds.	Avg.	TB:	In20	Lg	Blk.
Horne (St.L.)	24	971	40.5	3	4	51	0
Cater	39	1,470	37.7	2	10	68	1
Royals	6	222	37.0	0	2	46	0
Team	69 2	2,663	38.6	5	16	68	1
<b>Opponents</b>	743	,049	41.2	6	18	63	0

#### **FIELD GOALS**

1-1920-29 30-3940-4950+										
Del Greco (G.B)	0-0	1-2	2-4	2-4	0-0					
Del Greco (St.	L.)0-0	2-3	2-2	0-0	0-0					
Gallery	0-0	4-5	2-7	3-7	0-0					
Staurovsky	0-0	1-2	0-0	0-1	0-0					
Team	0-0	7-10	4-9	3-8	0-0					
Opponents	0-0	7-7	2-3	2-6	0-2					

#### **USUAL STARTING LINEUP**

Defense
LE Freddie Joe Nunn
LTBob Clasby
RT Steve Alvord
Mark Duda
<b>RE</b> Curtis Greer
David Galloway
LLB Anthony Bell
MLBNiko Noga
RLB E.J. Junior
LCB Carl Carter
RCBCedric Mack
SS Leonard Smith
FS Lonnie Young
P Greg Horne

#### **NOTES**

Final season in St. Louis ... 21-16 loss in season finale at Dallas completes 7-8 record to deprive club of first playoff berth in five seasons ... Cards defeat defending Super Bowl champ N.Y. Giants 27-24 in final appearance in Busch Stadium Dec. 13 ... players' strike mandates playing three games with replacement rosters ... Cards launch greatest fourth-quarter comeback in NFL history in 31-28 win over Tampa Bay Nov. 8, rallying from a 28-3 deficit after three periods ... QB Neil Lomax completes 10 of 16 passes for 164 and three touchdowns in the fourth quarter as Cards score 28 unanswered points ... WR J.T. Smith breaks own club mark of 80 pass receptions with league-high 91 catches (1,117 yards) ... Ram RB Charles White sets Card opponent record with 213 rushing yards Nov. 15.

## FINAL NFC EAST STANDINGS W | T | Pct. Pts. OP

Team	W	L	T	Pct.	Pts.	OP
Washington	11	4	0	.733	379	285
Dallas	7	8	0	.467	340	348
St. Louis	7	8	0	.467	362	368
Philadelphia	7	8	0	.467	337	380
N.Y. Giants	6	9	0	.400	280	312

PASSING												
	Att.	Comp.	Yds.	Comp. %	Yds./Att.	TD	TD%	Int.	Int. %	Long	Sack/Lost	Rating
Lomax	463	275	3,387	59.4	7.32	24	5.2	12	2.6	57	48/350	88.5
Halloran	42	18	263	42.9	6.26	0	0.0	1	2.4	49	5/34	54.0
Garza	20	11	183	55.0	9.15	1	5.0	2	10.0	38t	1/13	63.1
Mitchell	3	1	17	33.3	5.67	0	0.0	0	0.0	17	0/0	53.5
Stoudt	1	0	0	0.0	0.00	0	0.0	0	0.0	0	0/0	39.6
Team	529	305	3,850	57.6	7.27	25	4.7	15	2.8	57	54/397	84.4
Onnonents	490	276	3 668	56.3	7.49	30	6.1	14	2.9	881	41/285	88.7



#### 1988 (7-9) HEAD COACH GENE STALLINGS

#### (First season in Arizona)

Sept. 4	At Cincinnati	L	14-21	50,404
Sept. 12	Dallas	Ĺ		67,139
Sept. 18	At Tampa Bay	W	30-24	35,034
Sept. 25	Washington	W	30-21	61,973
Oct. 2	At L.A. Rams	W	41-27	49,830
Oct. 9	Pittsburgh	W	31-14	53,278
Oct. 16	At Washington	L	17-33	54,402
Oct. 23	Cleveland	L	21-29	61,261
Oct. 30	At Dallas	W	16-10	42,196
Nov. 6	San Francisco	W	24-23	64,544
Nov. 6 Nov. 13	San Francisco N.Y. Giants	W W		64,544 65,324
			24-17	,
Nov. 13	N.Y. Giants	W	<b>24–17</b> 20–38	65,324
<b>Nov. 13</b> Nov. 20	N.Y. Giants At Houston	W	<b>24–17</b> 20–38 21–31	<b>65,324</b> 43,843
Nov. 13 Nov. 20 Nov. 27	N.Y. Giants At Houston At Philadelphia	W L	24-17 20-38 21-31 7-44	<b>65,324</b> 43,843 57,918
Nov. 13 Nov. 20 Nov. 27 Dec. 4	N.Y. Giants At Houston At Philadelphia At N.Y. Giants	W L L L	24-17 20-38 21-31 7-44 17-23	<b>65,324</b> 43,843 57,918 73,438
Nov. 13 Nov. 20 Nov. 27 Dec. 4 Dec. 10	N.Y. Giants At Houston At Philadelphia At N.Y. Giants Philadelphia	W L L L	24-17 20-38 21-31 7-44 17-23	<b>65,324</b> 43,843 57,918 73,438 <b>54,832 44,586</b>

#### TEAM STATISTICS

TEAM STATIST	ICS	
	Cards	Opp.
Total First Downs	336	301
Rushing	122	110
Passing	195	171
Penalty	19	20
Total Net Yards	5807	5169
Avg. Per Game	362.9	323.1
Total Plays	1,102	1,014
Avg. Per Play	5.3	
Net Yards Rushing	2027	1925
Avg. Per Game	126.7	120.3
Total Rushes	480	467
Net Yards Passing		
Avg. Per Game	236.3	
Sacked/Yards Lost	40/411	
Gross Yards	4,191	
Att./Comp./Pct.562/	/322/57.3	
Had Intercepted	19	16
Punts/Average		
Penalties/Yards		
Fumbles/Lost		
Touchdowns	44	
Rushing	15	19
Passing	26	30
Returns	3	2

#### **SCORE BY PERIOD**

	Q1	Q2	Q3	Q4	OT.	Pts.
Team	67	114	51	112	0	344
Onnonents	101	106	84	107	0	398

#### SCORING

3001111	•							
	TD	R	P	R	PAT	FG	S	Pts.
Del Greco	0	0	0	0	42/44	12/21	0	78
Ferrell	9	7	2	0	0/0	0/0	0	54
Green	7	0	7	0	0/0	0/0	0	42
S. Mitchell	5	4	1	0	0/0	0/0	0	30
J.T. Smith	5	0	5	0	0/0	0/0	0	30
Awalt	4	0	4	0	0/0	0/0	0	24
Novacek	4	0	4	0	0/0	0/0	0	24
Jordan	3	3	0	0	0/0	0/0	0	18
Jones	3	0	3	0	0/0	0/0	0	18
Junior	1	0	0	1	0/0	0/0	0	6
Lomax	1	1	0	0	0/0	0/0	0	6
Mack	1	0	0	1	0/0	0/0	0	6
Saddler	1	0	0	1	0/0	0/0	0	6
Harvey	0	0	0	0	0/0	0/0	1	2
Team			26		42/44			
Opponents	51	19	30	2	47/51	13/22	3	398

#### **SACKS**

Nunn 14, Harvey 6, Clasby 5, Alvord 2, Galloway 2, Junior 2, Mc Donald 2, Saddler 2, Bell 1, Curtis 1, Hunley 1, Noga 1. Team 39, Opponents 60

#### **RUSHING**

	_				
	No.	Yds.	Avg.	Long	TD
Ferrell	202	924	4.6	47	7
S. Mitchell	164	726	4.4	47	4
Jordan	61	160	2.6	12	3
Stoudt	14	57	4.1	14	0
Lomax	17	55	3.2	13	1
Wolfley	9	43	4.8	20	0
Horne	3	20	6.7	20	0
J.T. Smith	1	15	15.0	15	0
Novacek	1	10	10.0	10	0
Del Greco	1	8	8.0	8	0
Jeffery	3	8	2.7	9	0
Green	4	1	0.3	18	0
Team	480	2,027	4.2	47	15
<b>Opponents</b>	467	1,925	4.1	52	19

#### **RECEIVING**

	No.	Yds.	Avg.	Long	TD
J. Smith	83	986	11.9	29	5
Green	68	1,097	16.1	52	7
Awalt	39	454	11.6	52t	4
Novacek	38	569	15.0	42t	4
Ferrell	38	315	8.3	30	2
S. Mitchell	25	214	8.6	28	1
Jones	23	496	21.6	93t	3
Jordan	4	24	6.0	12	0
Wolfley	2	11	5.5	8	0
Moore	1	15	15.0	15	0
Holmes	1	10	10.0	10	0
Team	322	4,191	13.0	93t	26
<b>Opponents</b>	264	3,539	13.4	61t	30

#### **INTERCEPTIONS**

INTERCEPTIONS								
	No.	Yds.	Avg.	Long	TD			
Mack	3	33	11.0	12	0			
Carter	3	0	0.0	0	0			
McDonald	2	11	5.5	11	0			
Lyles	2	0	0.0	0	0			
Curtis	1	18	18.0	18	0			
Le. Smith	1	15	15.0	15	0			
Clasby	1	7	7.0	7	0			
Junior	1	2	2.0	2	0			
Young	1	2	2.0	2	0			
R. Mitchell	1	0	0.0	0	0			
Team	16	88	5.5	18	0			
Opponents	19	264	13.9	39	0			

#### **PUNT RETURNS**

	Ret.	FC	Yds.	Avg.	Long	TD		
Sikahema	33	8	341	10.3	28	0		
J. Smith	17	2	119	7.0	15	0		
Hunley	1	0	3	3.0	3	0		
McAdoo	1	0	0	0.0	0	0		
McDonald	0	1	0	0.0	0	0		
Team	52	11	463	8.9	28	0		
<b>Opponents</b>	41	11	416	10.1	63t	1		

#### **KICKOFF RETURNS**

	No.	Yds.	Avg.	Long	TD
Sikahema	23	475	20.7	39	0
McAdoo (TB)	13	311	23.9	32	0
McAdoo	9	203	22.6	32	0
Jones	11	147	13.4	22	0
S. Mitchell	10	221	22.1	41	0
Clark	2	10	5.0	7	0

#### **KICKOFF RETURNS (CONT.)**

	No.	Yds.	Avg.	Long	TD
Ferrell	2	25	12.5	14	0
leffery	1	11	11.0	11	0
Phillips	1	4	4.0	4	0
Schillinger	1	10	10.0	10	0
Геат	60	1,106	18.4	41	0
Opponents	65	1,379	21.2	92t	1

#### **PUNTING**

	No.	Yds.	Avg.	TB.	ln20	Lg I	Blk.
Horne	79	3,228	40.9	-9	16	66	1
Team	80	3,228	40.3	9	16	66	1
Opponents	83	3.414	41.1	10	18	62	0

#### **FIELD GOALS**

	1-19	20-29	30-39	40-49	50+
Del Greco	1-1	4-6	3-3	3-9	1-2
Team	1-1	4-6	3-3	3-9	1-2
Onnonents	0_0	5_6	4_5	4_11	0_0

#### **USUAL STARTING LINEUP**

Defense
LERod Saddler
David Galloway
LT Bob Clasby
RTRod Saddler
Steve Alvord
RE. Freddie Joe Nunn
LLB Anthony Bell
MLB Niko Noga
RLB E.J. Junior
LCB Carl Carter
RCB Cedric Mack
SS Tim McDonald
FSLonnie Young
PGreg Horne

#### **NOTES**

After 18 seasons in St. Louis (1960-87), Cards relocate to Arizona to play in Sun Devil Stadium at Arizona State University ... Hall of Famer Larry Wilson named vice president and general manager ... victories over three most recent Super Bowl champions—N.Y. Giants, Washington, and San Francisco—and 7-4 start (best since 1976) overshadowed by five consecutive losses to end season ... signature victory by overcoming 23-0 thirdquarter deficit to down San Francisco 24–23 on a touchdown pass from QB Neil Lomax to WR Roy Green with three seconds left ... a national "Monday Night Football" audience and capacity Sun Devil Stadium crowd witness the Cards' inaugural regular-season game in Arizona, a 17-14 Dallas victory ... Cards gain first home victory in new venue with 30-21 upset of defending Super Bowl champion Washington Sept. 25.

### FINAL NFC EAST STANDINGS

Team	W	L	T	Pct.	Pts.	0P
Philadelphia	10	6	0	.625	379	319
N.Y. Giants	10	6	0	.625	359	304
Washington	7	9	0	.438	345	387
Phoenix	7	9	0	.438	344	398
Dallas	3	13	0	.188	265	381

	Att.	Comp.	Yds.	Comp. %	Yds./Att.	TD	TD%	Int.	Int. %	Long	Sack/Lost	Rating
Lomax	443	255	3,395	57.6	7.66	20	4.5	11	2.5	93t	46/315	86.7
Stoudt	113	63	747	55.8	6.61	6	5.3	8	7.1	52t	13/85	64.3
Tupa	6	4	49	66.7	8.17	0	0.0	0	0.0	22	1/11	91.7
Team	562	322	4,191	57.3	7.46	26	4.6	19	3.4	93t	60/411	82.2
Opponents	508	264	3,539	52.0	6.97	30	5.9	16	3.1	61t	39/295	81.0



### 1989 (5-11) **HEAD COACH GENE STALLINGS** (11 GAMES)

**HEAD COACH HANK KUHLMANN** (5 GAMES)

,,,,,,,,,,,,,,,,,,,,,,,,,,,,,,,,,,,,,,,	,		
Sept. 10	At Detroit	W	16-13 36,735
Sept. 17	At Seattle	W	34-24 60,444
Sept. 24	At N.Y. Giants	L	7-35 75,742
0ct. 1	San Diego	L	13-24 44,201
Oct. 8	At Washington	L	28-30 53,335
Oct. 15	Philadelphia	L	5-17 42,620
Oct. 22	Atlanta	W	34-20 33,894
Oct. 29	At Dallas	W	19-10 44,431
Nov. 5	N.Y. Giants	L	13-20 46,588
Nov. 12	Dallas	W	24-20 49,657
Nov. 19	At L.A. Rams	L	14-37 53,176
Nov. 26	Tampa Bay	L	13-14 33,297
Dec. 3	Washington	L	10-29 38,870
Dec. 10	At L.A. Raiders	L	14-16 41,785
Dec. 17	Denver	L	0-37 56,071
Dec. 24	At Philadelphia	a L	14-31 43,287
			258-377
Home: 2-	-6 (345,198). A	way	: 3-5 (408,935).

#### TEAM STATISTICS

IEAM SIAIISI	ICS	
	Cards	Opp.
Total First Downs	263	329
Rushing	83	113
Passing	157	185
Penalty	22	31
Total Net Yards	4641	5877
Avg. Per Game	290.1	367.3
Total Plays	986	1,100
Avg. Per Play	4.7	5.3
Net Yards Rushing	1361	2302
Avg. Per Game	85.1	143.9
Total Rushes	407	539
Net Yards Passing	3280	3575
Avg. Per Game	205.0	223.4
Sacked/Yards Lost	56/379	30/219
Gross Yards	3,659	3,794
Att./Comp./Pct.523/	/279/53.3	3531/286/53.9
Had Intercepted		16
Punts/Average8	32/43.6	76/41.5
Penalties/Yards 1	13/856	106/916
Fumbles/Lost	24/14	18/11
Touchdowns	29	41
Rushing	10	12
Passing	17	24
Returns	2	5

#### **SCORE BY PERIOD**

	Q1	Q2	Q3	Q4	OT	Pts.	
Team	43	76	51	88	0	258	
Opponents	68	99	90	120	0	377	

### SCORING

	ΙD	R	P	ĸ	PAT	FG	S	Pts.
Del Greco	0	0	0	0	28/29	18/26	0	82
Green	7	0	7	0	0/0	0/0	0	42
Ferrell	6	6	0	0	0/0	0/0	0	36
J.T. Smith	5	0	5	0	0/0	0/0	0	30
Jones	3	0	3	0	0/0	0/0	0	18
Jordan	2	2	0	0	0/0	0/0	0	12
Hogeboom	1	1	0	0	0/0	0/0	0	6
Holmes	1	0	1	0	0/0	0/0	0	6
McDonald	0	0	0	1	0/0	0/0	0	6
Novacek	1	0	1	0	0/0	0/0	0	6
Wolfey	1	1	0	0	0/0	0/0	0	6
Zordich	0	0	0	1	0/0	0/0	0	6
Wilson	0	0	0	0	0/0	0/0	1	2
Team	27	10	17	2	28/29	18/26	1	258
<b>Opponents</b>	36	12	24	5	40/41	29/40	2	377

#### SACKS

Harvey 7.0, Galloway 5.5, Nunn 5.0, Saddler 3.5, Bell 2.0, Clasby 2.0, Hill 1.0, Mack 1.0, Wahler 1.0, Wilson 1.0, Zordich 1.0. Team 30.0, Opponents 56.0

#### RUSHING

	_				
	No.	Yds.	Avg.	Long	TD
Ferrell	149	502	3.4	44t	6
Jordan	83	211	2.5	15	2
S. Mitchell	43	165	3.8	14	0
Sikahema	38	145	3.8	27	0
Hogeboom	27	89	3.3	15	1
Tupa	15	75	5.0	13	0
Clark	10	42	4.2	9	0
Wolfey	13	36	2.8	5t	1
Baker	20	31	1.6	6	0
Rosenbach	6	26	4.3	8	0
J.T. Smith	2	21	10.5	11	0
Jones	1	18	18.0	18	0
Team	407	1,361	3.3	44t	10
<b>Opponents</b>	539	2,302	4.3	51	12

#### **RECEIVING**

	NO.	Yas.	Avg.	Long	עו
J.T. Smith	62	778	12.5	31	5
Jones	45	838	18.6	72t	3
Green	44	703	16.0	59t	7
Awalt	33	360	10.9	28	0
Sikahema	23	245	10.7	37	0
Novacek	23	225	9.8	30	1
Ferrell	18	122	6.8	25	0
Holmes	13	271	20.8	77t	1
Jordan	6	20	3.3	8	0
Wolfey	5	38	7.6	22	0
Baker	2	18	9.0	9	0
McConkey	2	18	9.0	10	0
S. Mitchell	1	10	10.0	10	0
Usher	1	8	8.0	8	0
Reeves	1	5	5.0	5	0
Team	279	3,659	13.1	77t	17
Opponents	286	3,794	13.3	75t	24

#### **INTERCEPTIONS**

	No.	Yds.	Avg.	Long	TD
McDonald	7	170	24.3	53t	1
Mack	4	15	3.8	9	0
Downs	1	37	37.0	37	0
Young	1	32	32.0	32	0
Zordich	1	16	16.0	16t	1
Wahler	1	5	5.0	5	0
Carter	1	0	0.0	0	0
Team	16	275	17.2	53t	2
Opponents	30	327	10.9	59t	3

#### **PUNT RETURNS**

	Ret.	FC	Yds.	Avg.	Long	TD
Sikahema	37	13	433	11.7	53	0
Usher(Phx.)	1	0	10	10.0	10	0
Jones	1	0	13	13.0	13	0
McConkey	1	0	13	13.0	13	0
Team	40	13	469	11.7	53	0
<b>Opponents</b>	46	18	371	8.1	20	0

#### **KICKOFF RETURNS**

	No.	Yds.	Avg.	Long	TD
Sikahema	43	874	20.3	52	0
Usher(S.D./Phx.)	27	506	18.7	33	0
Usher(Phx.)	17	347	20.4	33	0
Baker	11	245	22.3	33	0
Jones	7	124	17.7	27	0
McConkey	2	40	20.0	21	0
Carr	1	15	15.0	15	0
Clark	1	0	0.0	0	0

#### **KICKOFF RETURNS (CONT.)**

	No.	Yds.	Avg.	Long	TD
Reeves	1	5	5.0	5	0
Team	83	1,650	19.9	52	0
<b>Opponents</b>	57	1,193	20.9	49	0

PUNTING								
	No.	Yds.	Avg.	Net	TB	In20	) Lg	Blk.
Tupa	6	280	46.7	39.8	0	2	51	0
Camarillo	76	3,298	43.4	37.5	6	21	58	0
Team	823	,578	43.6	37.6	6	23	58	0
Opponents	763	,155	41.5	33.8	6	22	64	1

### FIELD GOALS

	1–19	20-29	30–39	<u>40–49</u>	50+
Del Greco	0-0	7-7	5-6	5-11	1-2
Team	0-0	7–7	5-6	5-11	1-2
<b>Opponents</b>	0-0	9-9	17-19	3-11	0-1

#### **USUAL STARTING LINEUP**

Offense	Defense
WR J.T. Smith	LE . Freddie Joe Nunn
LT Luis Sharpe	LTRod Saddler
LG Mike Zandofsky	RTJim Wahler
Joe Wolf	REDavid Galloway
CDerek Kennard	Karl Wilson
RG Lance Smith	LLB Anthony Bell
RT Tootie Robbins	MLB Eric Hill
Joe Wolf	RLB Ken Harvey
TE Rob Awalt	LCB Cedric Mack
WR Roy Green	RCB Carl Carter
QBGary Hogeboom	SS Tim McDonald
RBTony Jordan	FS Michael Zordich
Stump Mitchell	Lonnie Young
FBEarl Ferrell	PRich Camarillo
K Al Del Greco	

#### **NOTES**

After a 2–0 start and 5–5 mark after 10 games, Head Coach Gene Stallings resigns after 37-14 loss to L.A. Rams dips Cards' slate to 5-6 ... Cards lose next five games under interim head coach Hank Kuhlmann ... QB Neil Lomax forced to sidelines for entire season due to careerending arthritic condition in left hip ... only four Cardinals start all 16 games as 21 players who started at least one game miss playing time ... Cards sweep first season series against Cowboys since 1970 with 19-10 win at Dallas and 24-20 victory in Arizona ... FB Ron Wolfley named to unprecedented fourth consecutive Pro Bowl for kamikaze-like play on special teams.

#### **FINAL NFC EAST STANDINGS**

Геат	W	L	Т	Pct.	Pts.	0P
N.Y. Giants	12	4	0	.750	348	252
Philadelphia*	11	5	0	.688	342	274
Washington	10	6	0	.625	386	308
Phoenix	5	11	0	.313	258	377
Dallas	1	15	0	.063	204	393
*Wild-card play	off a	uali	fier			

FASSINO												
	Att.	Comp.	Yds.	Comp. %	Yds./Att.	TD	TD%	Int.	Int. %	Long	Sack/Lost	Rating
Hogeboom	364	204	2,591	56.0	7.12	14	3.8	19	5.2	59t	40/266	69.5
Tupa	134	65	973	48.5	7.26	3	2.2	9	6.7	77t	14/94	52.2
Rosenbach	22	9	95	40.9	4.32	0	0.0	1	4.5	24	2/19	35.2
Awalt	1	0	0	0.0	0.00	0	0.0	1	100.0	0	0/0	0.0
Camarillo	1	1	0	100.0	0.00	0	0.0	0	0.0	0	0/0	79.2
Sikahema	1	0	0	0.0	0.00	0	0.0	0	0.0	0	0/0	39.6
Team	523	279	3,659	53.3	7.00	17	3.3	30	5.7	77t	56/379	62.6
Opponents	531	286	3.794	53.9	7.15	24	4.5	16	3.0	75t	30/219	79.2



## **1990 (5-11)**HEAD COACH JOE BUGEL

Sept. 9	At Washington	L	0-31 52,649
Sept. 16	At Philadelphia	aW	23-21 64,396
Sept. 23	At New Orleans	s L	7-28 61,110
Sept. 30	Washington	L	10-38 49,303
0ct. 7	Open Date		
Oct. 14	Dallas	W	20-3 45,235
Oct. 21	At N.Y. Giants	L	19-20 76,518
Oct. 28	Chicago	L	21-31 71,233
Nov. 4	At Miami	L	3-23 54,924
Nov. 11	At Buffalo	L	14-45 74,904
Nov. 18	Green Bay	L	21-24 46,878
Nov. 25	New England	W	34-14 30,110
Dec. 2	Indianapolis	W	20-17 31,885
Dec. 9	At Atlanta	W	24-13 36,222
Dec. 16	At Dallas	L	10-41 60,190
Dec. 23	N.Y. Giants	L	21-24 41,212
Dec. 29	Philadelphia	L	<u>21-23</u> 31,796
			268-396
Home: 3-	-5 (347,652). A	way	: 2-6 (480,913).

#### **TEAM STATISTICS**

IEAM STATIST	ICS	
	Cards	Opp.
Total First Downs	270	306
Rushing	115	140
Passing	135	146
Penalty	20	20
Total Net Yards	4742	5216
Avg. Per Game	296.4	326.0
Total Plays	935	959
Avg. Per Play	5.1	5.4
Net Yards Rushing	1912	2318
Avg. Per Game	119.5	144.9
Total Rushes	452	521
Net Yards Passing	2833	2898
Avg. Per Game	177.1	181.1
Sacked/Yards Lost	43/285	36/232
Gross Yards	3,118	3,130
Att./Comp./Pct.439,	/238/54.2	2402/233/58.0
Had Intercepted	18	16
Punts/Average	57/42.8	63/43.6
Penalties/Yards	96/883	96/834
Fumbles/Lost	25/14	28/11
Touchdowns	31	50
Rushing	13	20
Passing	16	29
Returns	2	1

#### **SCORE BY PERIOD**

	Q1	Q2	Q3	Q4	OT	Pts.	
Team	27	81	65	95	0	268	
Opponents	88	113	79	116	0	396	

#### SCORING

	TD	R	P	R	PAT	FG	S	Pts.
Del Greco	0	0	0	0	31/31	17/2	70	82
Johnson	5	5	0	0	0/0	0/0	0	30
Green	4	0	4	0	0/0	0/0	0	24
Jones	4	0	4	0	0/0	0/0	0	24
Proehl	4	0	4	0	0/0	0/0	0	24
Thompson	4	4	0	0	0/0	0/0	0	24
Rosenbach	3	3	0	0	0/0	0/0	0	18
Flagler	2	1	1	0	0/0	0/0	0	12
J.T. Smith	2	0	2	0	0/0	0/0	0	12
Turner	2	0	0	2	0/0	0/0	0	12
Sharpe	1	0	1	0	0/0	0/0	0	6
Team	31	13	16	2	31/31	17/2	70	268
<b>Opponents</b>	50	20	29	1	48/50	16/2	00	396

#### SACKS

Harvey 10.0, Nunn 9.0, Saddler 4.0, Bell 3.0, Jax 3.0, Wahler 2.5, Hill 1.5, Hairston 1.0, Mack 1.0, Osborne 1.0.

Team 36.0, Opponents 43.0

#### RUSHING

RUSHING								
	No.	Yds.	Avg.	Long	TD			
Johnson	234	926	4.0	41	5			
Rosenbach	86	470	5.5	25	3			
Thompson	106	390	3.7	40	4			
Flagler	13	85	6.5	29t	1			
Jones	4	33	8.3	15	0			
Sikahema	3	8	2.7	4	0			
Proehl	1	4	4.0	4	0			
J.T. Smith	1	4	4.0	4	0			
Wolfley	2	3	1.5	2	0			
Tupa	1	0	0.0	0	0			
Camarillo	1	-11-	-11.0	-11	0			
Team	452	1,912	4.2	41	13			
<b>Opponents</b>	521	2,318	4.4	43	20			

#### **RECEIVING**

	No.	Yds.	Avg.	Long	TD
Proehl	56	802	14.3	45t	4
Green	53	797	15.0	54	4
Jones	43	724	16.8	68t	4
Johnson	25	241	9.6	35	0
J.T. Smith	18	225	12.5	45t	2
Reeves	18	126	7.0	16	0
Flagler	13	130	10.0	21	1
Sikahema	7	51	7.3	13	0
Thompson	2	11	5.5	6	0
Jorden	2	10	5.0	6	0
Sharpe	1	1	1.0	1t	1
Team	238	3,118	13.1	68t	16
Opponents	233	3,130	13.4	67t	29

#### **INTERCEPTIONS**

	No.	Yds.	Avg.	Long	TD
McDonald	4	63	15.8	38	0
Taylor	3	50	16.7	34	0
Mack	2	53	26.5	39	0
Young	2	8	4.0	5	0
Jax	2	5	2.5	4	0
Turner	1	70	70.0	47t	2
Zordich	1	25	25.0	25	0
Bell	1	0	0.0	0	0
Team	16	274	17.1	47t	2
<b>Opponents</b>	18	201	11.2	57t	1

### **PUNT RETURNS**

	Ret.	FC	Yds.	Avg.	Long	TD
Sikahema	36	6	306	8.5	20	0
J.T. Smith	3	0	34	11.3	16	0
Proehl	1	1	2	2.0	2	0
Team	40	7	342	8.6	20	0
<b>Opponents</b>	41	11	258	6.3	27	0

#### **KICKOFF RETURNS**

	No.	Yds.	Avg.	Long	TD
Sikahema	27	544	20.1	32	0
Centers	16	272	17.0	26	0
Flagler	10	167	16.7	27	0
Proehl	4	53	13.3	15	0
Jax	2	17	8.5	9	0
Green	1	15	15.0	15	0
Team	60	1,068	17.8	32	0
Opponents	56	1,060	18.9	39	0

#### **PUNTING**

	No.	Yds.	Avg.	Net	TB	In20	Lg	Blk.
Camarillo	67	2,865	42.8	37.4	5	16	63	0
Team	67	2,865	42.8	37.4	5	16	63	0
<b>Opponents</b>	63	2,747	43.6	36.3	6	16	60	0

#### FIELD GOALS

	1-19	20-29	30-39	40-49	50+
Del Greco	1-1	4-4	7-10	3-6	2-6
Team	1-1	4-4	7-10	3-6	2-6
<b>Opponents</b>	2-2	7-7	3-3	4-6	0-2

#### **USUAL STARTING LINEUP**

<b>Offense</b>	Defense
WR J.T. Smith	LE. Freddie Joe Nunn
Ernie Jones	NGJim Wahler
LT Luis Sharpe	RERod Saddler
LGDerek Kennard	LOLB Anthony Bell
C Bill Lewis	LILB Garth Jax
RG Lance Smith	RILB Eric Hill
RT Tootie Robbins	ROLB Ken Harvey
TE Walter Reeves	LCBJay Taylor
WR Roy Green	RCB Cedric Mack
QB Timm Rosenbach	SS Tim McDonald
H-B Tim Jorden	FSLonnie Young
RBJohnny Johnson	PRich Camarillo
K Al Del Greco	

#### NOTES

Long-time Washington Redskin offensive line coach Joe Bugel named head coach ... team moves into 94,000-square-foot training facility in south Tempe, Arizona ... despite Cards' 5–11 mark, rookie RB Johnny Johnson earns Pro Bowl berth and second-year QB Timm Rosenbach takes all 1,001 snaps from center ... new WR Ricky Proehl catches 56 passes to become first rookie to lead Cards in receiving in 40 years ... franchise-record crowd of 71,233 sees Cards fall 31–21 to Chicago Bears on Oct. 28 ... WR Roy Green becomes club's franchise leader with career total of 522 pass receptions for 8,497 yards.

## FINAL NFC EAST STANDINGS

Team	W	L	Τ	Pct.	Pts.	0P
N.Y. Giants	13	3	0	.813	335	211
Philadelphia*	10	6	0	.625	396	299
Washington*	10	6	0	.625	381	301
Dallas	7	9	0	.438	244	308
Phoenix	5	11	0	.313	268	396
*Wild-card play	off q	uali	fier	'S		

PASSING												
	Att.	Comp.	Yds.	Comp. %	Yds./Att.	TD	TD%	Int.	Int. %	Long	Sack/Lost	Rating
Rosenbach	437	237	3,098	54.2	7.09	16	3.7	17	3.9	68t	43/285	72.8
Green	1	1	20	100.0	20.00	0	0.0	0	0.0	20	0/0	118.8
Johnson	1	0	0	0.0	0.00	0	0.0	1	100.0	0	0/0	0.0
Team	439	238	3,118	54.2	7.10	16	3.6	18	4.1	68t	43/285	71.9
Opponents	402	233	3.130	58.0	7.79	29	7.2	16	4.0	67t	36/232	90.3



## **1991 (4-12)**HEAD COACH JOE BUGEL

		_		_
Sept. 1	At L.A. Rams	W	24-14	47,069
Sept. 8	At Philadelphi	aW	26-10	63,818
Sept. 15	At Washington	L	0-34	54,662
Sept. 22	Dallas	L	9-17	68,814
Sept. 29	New England	W	24-10	26,043
Oct. 6	At N.Y. Giants	L	9-20	75,891
Oct. 13	At Minnesota	L	7-34	51,209
Oct. 20	Atlanta	W	16-10	29,804
Oct. 27	Minnesota	L	0-28	45,447
Nov. 3	At Dallas	L	7-27	61,190
Nov. 10	N.Y. Giants	L	14-21	50,048
Nov. 17	At San Francisc	o L	10-14	50,180
Nov. 24	Philadelphia	L	14-34	32,568
Dec. 1	Open Date			
Dec. 8	Washington	L	14-20	48,373
Dec. 15	At Denver	L	19-24	74,098
Dec. 22	New Orleans	L	3-27	30,928
			196-344	
Home: 2-	-6 (332,025). A	way	2-6 (47	8,117).

#### TEAM STATISTICS

TEAM STATIST	163	
	Cards	Opp.
Total First Downs	237 .	301
Rushing	73	132
Passing	143	156
Penalty	21	13
Total Net Yards	3962 .	5052
Avg. Per Game	247.6	315.8
Total Plays	926	965
Avg. Per Play	4.3	5.2
Net Yards Rushing	1295 .	2136
Avg. Per Game	80.9	133.5
Total Rushes	391	493
Net Yards Passing	2667 .	2916
Avg. Per Game	166.7	182.3
Sacked/Yards Lost	43/372	25/153
Gross Yards	3,039	3,069
Att./Comp./Pct.492/	/254/51.6	
	25	17
Punts/Average	77/44.7 .	71/45.2
Penalties/Yards	78/661.	94/734
Fumbles/Lost	31/14 .	37/21
Touchdowns	19 .	43
Rushing	6	27
Passing	10	12
Returns	3	4

#### **SCORE BY PERIOD**

	Q1	Q2	Q3	Q4	OT.	Pts.
Team	43	68	32	53	0	196
Onnonents	93	87	84	80	0	344

#### SCORING

	TD	R	P	R	PAT	FG	S	Pts.
G. Davis	0	0	0	0	19/19	21/30	0	82
Johnson	6	4	2	0	0/0	0/0	0	36
E. Jones	4	0	4	0	0/0	0/0	0	24
Proehl	2	0	2	0	0/0	0/0	0	12
E. Hill	0	0	0	1	0/0	0/0	0	6
R. Hill	1	0	1	0	0/0	0/0	0	6
Lynch	0	0	0	1	0/0	0/0	0	6
Saddler	0	0	0	1	0/0	0/0	0	6
Thompson	1	1	0	0	0/0	0/0	0	6
Tupa	1	1	0	0	0/0	0/0	0	6
W. Williams	1	0	1	0	0/0	0/0	0	6
Team	16	6	10	3	19/19	21/30	0	196
Opponents	39	27	12	4	41/43	15/23	0	344

#### **SACKS**

Harvey 9, Nunn 7, Swann 4, Faulkner 2, Braxton 1, E.Hill 1, Wahler 1.

Team 25, Opponents 43

### RUSHING

	No.	Yds.	Avg.	Long	TD
Johnson	196	666	3.4	21	4
Thompson	126	376	3.0	22	1
Chandler	26	111	4.3	12	0
Chandler(Phx)	8	32	4.0	12	0
Tupa	28	97	3.5	17	1
Centers	14	44	3.1	8	0
E. Jones	5	24	4.8	9	0
Gelbaugh	9	23	2.6	13	0
Proehl	3	21	7.0	17	0
Flagler	1	7	7.0	7	0
Kupp	1	5	5.0	5	0
Team	391	1,295	3.3	22	6
<b>Opponents</b>	493	2,136	4.3	60t	27

#### **RECEIVING**

	No.	Yds.	Avg.	Long	TD
E. Jones	61	957	15.7	53	4
Proehl	55	766	13.9	62t	2
R. Hill	43	495	11.5	31t	1
Johnson	29	225	7.8	51t	2
Centers	19	176	9.3	23	0
Jorden	15	127	8.5	19	0
Jackson	8	108	13.5	30	0
Flagler	8	85	10.6	17	0
Reeves	8	45	5.6	13	0
Thompson	7	52	7.4	14	0
W.Williams	1	3	3.0	3t	1
Team	254	3,039	12.0	62t	10
Opponents	268	3,069	11.5	43	12

#### **INTERCEPTIONS**

	No.	Yds.	Avg.	Long	TD
McDonald	4	63	15.8	38	0
A. Williams	6	60	10.0	32	0
McDonald	5	36	7.2	13	0
Lynch	3	59	19.7	35t	1
Zordich	1	27	27.0	27	0
Duerson	1	5	5.0	5	0
Fain (Cin-Phx.)	1	1	1.0	1	0
Fain (Phx.)	0	0	0	0	0
Patterson	1	0	0.0	0	0
Team	17	187	11.0	35t	1
Opponents	25	399	16.0	79	1

#### **PUNT RETURNS**

	Ret.	FC	Yds.	Avg.	Long	TD
Jackson	31	3	244	7.9	19	0
Centers	5	2	30	6.0	12	0
Proehl	4	0	26	6.5	14	0
Edwards	1	1	7	7.0	7	0
Team	41	6	307	7.5	19	0
Opponents	48	12	313	6.5	24	0

#### **KICKOFF RETURNS**

	No.	Yds.	Avg.	Long	TD
Centers	16	330	20.6	39	0
Edwards	13	261	20.1	36	0
Flagler	12	208	17.3	32	0
R. Hill(Miami)	9	146	16.2	33	0
R. Hill (Phx.)	8	113	14.1	25	0
Jackson	2	41	20.5	21	0
Lomack	1	19	19.0	19	0
Team	52	972	18.7	39	0
<b>Opponents</b>	42	958	22.8	99t	1

#### **PUNTING**

	No.	Yds.	Avg.	Net	TB	In20	Lg	Blk.
Camarillo	76 3	,445	45.3	38.9	7	19	60	1
Team	773,	445	44.7	38.9	7	19	60	1
<b>Opponents</b>	713,	207	45.2	37.7	11	24	65	0

#### **FIELD GOALS**

	1-19	20-29	30-39	40-49 50+	
G. Davis	0-0	6-6	7-7	5-10 3-7	,
Team	0-0	6-6	7-7	5-10 3-7	
Opponents	1-1	6-6	3-4	5-11 0-1	

#### **USUAL STARTING LINEUP**

Offense	Defense
WR Ernie Jones	LEJeff Faulkner
LTLuis Sharpe	NGJim Wahler
LGJoe Wolf	RE Craig Patterson
Vernice Smith	LOLB.Freddie Joe Nunn
C Bill Lewis	LILBGarth Jax
RGLance Smith	RILBEric Hill
RT Tootie Robbins	ROLB Ken Harvey
<b>TE</b> Walter Reeves	LCB Aeneas Williams
<b>WR</b> Ricky Proehl	Lorenzo Lynch
<b>QB</b> Tom Tupa	RCB Lorenzo Lynch
H-BTim Jorden	Aeneas Williams
RB Johnny Johnson	SSTim McDonald
K Greg Davis	FS Michael Zordich
	P Rich Camarillo

#### **NOTES**

Encouragement from 4-0 preseason record and 2-0 start to regular season quickly dissipates as Cards drop 12 of next 14 games to finish 4-12, the most losses in franchise history ... QB **Timm** Rosenbach suffers ruptured anterior cruciate ligament in right knee in noncontact drill during evening practice Aug. 21 and misses season after reconstructive surgery  $\dots$  Cards gamble in first round of NFL Draft by selecting DT Eric Swann despite no college playing experience ... little-known Southern University walkon CB Aeneas Williams, picked in third round, starts 15 of 16 games and his six interceptions share NFC lead, making him the first rookie cornerback to achieve the feat since the Cowboys' Everson Walls (11) in 1991 ... LB Eric Hill returns a fumble 85 yards for a touchdown in season-opener at L.A. Rams Sept. 1, one of a team-record five Card fumble recoveries.

## FINAL NFC EAST STANDINGS

Team	W	L	T	Pct.	Pts.	OP.		
Washington#	14	2	0	.875	485	224		
Dallas*	11	5	0	.688	342	310		
Philadelphia	10	6	0	.625	285	244		
N.Y. Giants	8	8	0	.500	281	297		
Phoenix	4	12	0	.250	196	344		
#Top NFC playoff seed								
*Wild-card play	*Wild-card playoff qualifiers							

	Att.	Comp.	Yds.	Comp. %	Yds./Att.	TD	TD%	Int.	Int. %	Long	Sack/Lost	Rating
Tupa	315	165	2,053	52.3	6.5	6	1.9	13	4.1	62	25/200	62.0
Gelbaugh	118	61	674	51.6	5.7	3	2.5	10	8.4	34+	9/90	42.1
Chandler	50	25	289	50.0	5.7	1	2.0	2	4.0	45+	7/58	57.8
Kupp	7	3	23	42.9	3.2	0	0.0	0	0.0	11	2/23	51.5
Thompson	1	0	0	0.0	0.0	0	0.0	0	0.0	0	0/0	39.6
Team	491	254	3,039	51.6	6.1	10	2.0	25	5.0	62	43/372	56.4
Opponent	447	268	3,069	60.0	6.8	12	2.7	17	3.8	43	25/153	73.8



#### 1992 (4-12) HEAD COACH JOE BUGEL

		_		_
Sept. 6	At Tampa Bay	L	7-23	41,315
Sept. 13	Philadelphia	L	14-31	42,533
Sept. 20	At Dallas	L	20-31	62,575
Sept. 27	Open Date			
Oct. 4	Washington	W	27-24	34,488
Oct. 11	At N.Y. Giants	L	21-31	70,042
Oct. 18	New Orleans	L	21-30	27,735
Oct. 25	At Phila.	L	3-7	64,676
Nov. 1	San Francisco	W	24-14	47,642
Nov. 8	At L.A. Rams	W	20-14	40,788
Nov. 15	At Atlanta	L	17-20	58,477
Nov. 22	Dallas	L	10-16	72,439
Nov. 29	At Washington	L	3-41	53,541
Dec. 6	San Diego	L	21-27	26,880
Dec. 12	N.Y. Giants	W	19-0	28,452
Dec. 20	At Indy	L	13-16	46,763
Dec. 27	Tampa Bay	L	<u>3-7</u>	29,645
			243-332	2
Home: 3-	5 (309,814). A	way:	1-7 (4	38,177).

#### **TEAM STATISTICS**

I LAM STATIST	103	
	Cards	Opp.
Total First Downs	277	281
Rushing	88	101
Passing	161	163
Penalty	28	17
Total Net Yards	4577	5126
Avg. Per Game	286.1	320.4
Total Plays	948	915
Avg. Per Play	4.8	5.6
Net Yards Rushing	1491	1635
Avg. Per Game	93.2	102.2
Total Rushes	395	436
Net Yards Passing	3086	3491
Avg. Per Game	192.9	218.2
Sacked/Yards Lost	36/258	27/196
Gross Yards	3,344	3,687
Att./Comp./Pct.517,	/298/57.6	452/276/61.1
Had Intercepted	24	16
Punts/Average	58/42.8	62/42.8
Penalties/Yards	85/722	101/826
Fumbles/Lost	26/18	25/12
Touchdowns	29	40
Rushing	11	13
Passing	15	24
Returns	3	3
6660E BV BE	2100	

#### **SCORE BY PERIOD**

	Q1	Q2	Q3	Q4	OT.	Pts.
Team	58	70	43	72	0	243
Opponents	62	108	88	74	0	332

#### SCORING

	TD	R	PR	PAT	FG	S	Pts.
G. Davis	0	0	0 0	28/28	13/2	60	67
Johnson	6	6	0 0	0/0	0/0	0	36
E. Jones	4	0	4 0	0/0	0/0	0	24
R. Hill	3	0	3 0	0/0	0/0	0	18
Massey	3	0	0 3	0/0	0/0	0	18
Proehl	3	0	3 0	0/0	0/0	0	18
Bailey	2	1	1 0	0/0	0/0	0	12
Brown	2	2	0 0	0/0	0/0	0	12
Centers	2	0	2 0	0/0	0/0	0	12
Chandler	1	1	0 0	0/0	0/0	0	6
Edwards	1	0	1 0	0/0	0/0	0	6
Jackson	1	0	1 0	0/0	0/0	0	6
Thompson	1	1	0 0	0/0	0/0	0	6
Swann	0	0	0 0	0/0	0/0	1	2

#### **SCORING (CONT.)**

	TD	R	P	R	PAT	FG	S	Pts.
Camarillo	0	0	0	0	0/1	0/0	0	0
Team	29	11	15	3	28/29	13/2	61	243
<b>Opponents</b>	40	13	24	3	38/40	18/2	80	332

#### **SACKS**

Harvey, 6.0; M. Jones, 6.0; Nunn, 4.0; Bankston, 2.0; R. Davis 2.0; Rucket 2.0; Swann 2.0; Hyche 1.0; J.Jones 1.0; Faulkner 0.5; McDonald 0.5.

Team 27.0, Opponents 36.0

#### **RUSHING**

	_				
	No.	Yds.	Avg.	Long	TD
Johnson	178	734	4.1	42t	6
Bailey	52	233	4.5	15	1
Brown	68	194	2.9	13	2
Chandler	36	149	4.1	18	1
Centers	37	139	3.8	28	0
Proehl	3	23	7.7	10	0
Rosenbach	9	11	1.2	10	0
Thompson	8	8	1.0	6	1
R. Hill	1	4	4.0	4	0
Blount	1	-1	-1.0	-1	0
E. Jones	2	-3	-1.5	1	0
Team	395	1,491	3.8	42t	11
<b>Opponents</b>	436	1,635	3.8	63t	13

#### **RECEIVING**

	No.	Yds.	Avg.	Long	TD
Proehl	60	774	12.4	63t	3
R. Hill	58	861	14.8	49	3
Centers	50	417	8.3	26	2
E. Jones	38	559	14.7	72t	4
Bailey	33	331	10.0	34	1
Edwards	14	147	10.5	25t	1
Johnson	14	103	7.4	26	0
Rolle	13	64	4.9	12	0
Brown	7	54	7.7	18	0
Reeves	6	28	4.7	12	0
Blount	3	18	6.0	18	0
Ware	1	13	13.0	13	0
Jackson	1	5	5.0	5t	1
Team	298	3,344	11.2	72t	15
<b>Opponents</b>	276	3,687	13.4	87t	24

#### **INTERCEPTIONS**

	No.	Yds.	Avg.	Long	TD
Massey	5	147	29.4	46t	3
Zordich	3	37	12.3	23	0
A. Williams	3	25	8.3	23	0
McDonald	2	35	17.5	20	0
D. Davis	2	27	13.5	27	0
J. Jones	1	27	27.0	27	0
Team	16	298	18.6	46t	3
Opponents	24	279	11.6	65	1

#### **PUNT RETURNS**

	Ret.	FC	Yds.	Avg.	Long	TD
Bailey	20	8	263	13.2	65	0
Blount	13	4	101	7.8	16	0
Team	33	12	364	11.0	65	0
Opponents	22	11	141	6.4	26	0

#### **KICKOFF RETURNS**

	No.	Yds.	Avg.	Long	TD
Bailey	28	690	24.6	63	0
Blount	11	251	22.8	52	0
Edwards	8	143	17.9	24	0
Jackson	1	17	17.0	17	0
Rolle	1	10	10.0	10	0
L. Smith	2	16	8.0	13	0
Team	51	1,127	22.1	63	0
<b>Opponents</b>	42	767	18.3	43	0

#### **PUNTING**

	No.	Yds.	Avg.	Net	TB	In20	Lg	Blk.
Camarillo	54	2,317	42.9	39.6	2	23	73	0
G. Davis	4	167	41.8	36.8	1	0	52	0
Team	58	2,484	42.8	39.4	3	23	73	0
<b>Opponents</b>	62	2,656	42.8	34.7	7	13	62	0

#### **FIELD GOALS**

	1-19	20-29	30-39	40-49	50+
G. Davis	0-0	6-10	3-4	4-9	0-3
Team	0-0	6-10	3-4	4-9	0-3
<b>Opponents</b>	1-1	6-6	5-9	4-9	2-3

#### **USUAL STARTING LINEUP**

Offense	Defense
WR Randal Hill	LEJeff Faulkner
Ernie Jones	Eric Swann
LT Luis Sharpe	DT Jim Wahler
LGMark May	Michael Bankston
CDanny Villa	DT Mike Jones
Bill Lewis	Keith Rucker
RG Lance Smith	RE. Freddie Joe Nunn
RT Rick Cunningham	Reuben Davis
Danny Villa	ILB Tyronne Stowe
TE Walter Reeves	ILB Eric Hill
WR Ricky Proehl	OLB Ken Harvey
QB Timm Rosenbach	LB/DB Lorenzo Lynch
Chris Chandler	LCB Robert Massey
H-B Butch Rolle	RCB. Aeneas Williams
RBJohnny Johnson	SS Tim McDonald
Ivory Lee Brown	FS Michael Zordich
KGreg Davis	PRich Camarillo

#### **NOTES**

Despite considerable improvement on both offense and defense, Cards lose six games by six points or less to post a second consecutive 4–12 season ... defense allows fewest rushing yards (1,635) in 24 seasons (1,558, 1968) and fewest points (332) since 1978 (296) ... CB Robert Massey becomes 17th player in NFL history to return two interceptions for touchdowns in one game (31 and 41 yards in fourth quarter Oct. 4 vs. Washington) ... Pro Bowl P Rich Camarillo narrowly misses becoming the first player in NFL history to achieve a 40-yard net punting average with a 39.6-yard net mark.

## FINAL NFC EAST STANDINGS

Team	W	L	Τ	Pct.	Pts.	OP_
Dallas*	13	3	0	.813	409	243
Philadelphia*	11	5	0	.688	354	245
Washington*	9	7	0	.563	300	255
N.Y. Giants	6	10	0	.375	306	367
Phoenix	4	12	0	.250	243	332
*Wild-card play	off q	uali	fier	rs		

	Att.	Comp.	Yds.	Comp. %	Yds./Att.	TD	TD%	Int.	Int. %	Long	Sack/Lost	Rating
Chandler	413	245	2,832	59.3	6.86	15	3.6	15	3.6	72t	29/226	77.1
Rosenbach	92	49	483	53.3	5.25	0	0.0	6	6.5	45	7/32	41.2
Sacca	11	4	29	36.4	2.64	0	0.0	2	18.2	16	0/0	5.3
Proehl	1	0	0	0.0	0.00	0	0.0	1	100.0	0	0/0	0.0
Team	517	298	3,344	57.6	6.47	15	2.9	24	4.6	72t	36/258	67.4
Opponents	452	276	3.687	61.1	8.16	24	5.3	16	3.5	87t	27/196	89.9



#### 1993 (7-9) HEAD COACH JOE BUGEL

				•
Sept. 5	At Philadelphia	L	17-23	59,831
Sept. 12	At Washington	W	17-10	53,525
Sept. 19	Dallas	L	10-17	73,025
Sept. 26	At Detroit	L	20-26	57,180
Oct. 3	Open Date			
Oct. 10	New England	L	21-23	36,115
Oct. 17	Washington	W	36-6	48,143
Oct. 24	At San Francisco	L	14-28	62,020
Oct. 31	New Orleans	L	17-20	36,778
Nov. 7	Philadelphia	W	16-3	41,634
Nov. 14	At Dallas	L	15-20	64,224
Nov. 21	Open Date			
Nov. 28	At N.Y. Giants	L	17-19	59,979
Dec. 5	L.A. Rams	W	38-10	33,964
Dec. 12	Detroit	L	14-21	39,393
Dec. 19	At Seattle	W	30-27 (OT	) 45,737
Dec. 26	N.Y. Giants	W	17-6	53,414
Jan. 2	At Atlanta	W	<u>27-10</u>	44,360
			326-269	
Home: 4	-4 (362,466). <i>I</i>	Away	: 3-5 (446	6,856).

#### TEAM STATISTICS

TEAM STATISTICS								
	Cards	Opp.						
Total First Downs	295	278						
Rushing	107	106						
Passing	173	158						
Penalty	15	14						
Total Net Yards	5213	5167						
Avg. Per Game	325.8	322.9						
Total Plays	1,007	962						
Avg. Per Play	5.2	5.4						
Net Yards Rushing	1809	1861						
Avg. Per Game	113.1	116.3						
Total Rushes	452	433						
Net Yards Passing	3404	3306						
Avg. Per Game	212.8	206.6						
Sacked/Yards Lost	33/231	34/205						
Gross Yards	3,635							
Att./Comp./Pct. 522/	310/59.4	495/281/56.8						
Had Intercepted	20	9						
Punts/Average	73/43.7	78/42.7						
Penalties/Yards	77/644	95/730						
Fumbles/Lost	23/11	27/17						
Touchdowns								
Rushing	12	13						
Passing	21	14						
Returns	4	0						

### SCORE BY PERIOD

	Q1	Q2	Ų3	Ų4	UΙ	Pts.	
Team	54	98	79	92	3	326	
Opponents	58	84	53	74	0	269	

#### Scoring

	TD	R	P	R	PAT	FG	S	Pts.
G. Davis	0	0	0	0		21/28	0	100
Moore	9	9	0	0	0/0	0/0	0	54
Proehl	7	0	7	0	0/0	0/0	0	42
Clark	4	0	4	0	0/0	0/0	0	24
R. Hill	4	0	4	0	0/0	0/0	0	24
Centers	3	0	3	0	0/0	0/0	0	18
Bailey	2	1	0	1	0/0	0/0	0	12
Williams	2	0	0	2	0/0	0/0	0	12
Blount	1	1	0	0	0/0	0/0	0	6
Edwards	1	0	1	0	0/0	0/0	0	6
Hearst	1	1	0	0	0/0	0/0	0	6
Lynch	1	0	0	1	0/0	0/0	0	6
Reeves	1	0	1	0	0/0	0/0	0	6
Rolle	1	0	1	0	0/0	0/0	0	6
Swann	0	0	0	0	0/0	0/0	1	2
Team	37	12	21		37/37			
<b>Opponents</b>	27	13	14	0	27/27	26/35	1	269

#### **SACKS**

Harvey 9.5, Nunn 6.5, Swann 3.5, Bankston 3, Booty 3, M. Jones 3, Stowe 1.5, R. Davis 1, E. Hill 1, Lynch 1, Oldham 1.

Team 34.0, Opponents 33.0

#### cam 54.0, opponents

#### **RUSHING**

	No.	Yds.	Avg.	Long	TD
Moore	263	1,018	3.9	20	9
Hearst	76	264	3.5	57	1
Bailey	49	253	5.2	31	1
Centers	25	152	6.1	33	0
Proehl	8	47	5.9	17	0
Beuerlein	22	45	2.0	20	0
Blount	5	28	5.6	7	1
Chandler	3	2	0.7	1	0
Camarillo	1	0	0.0	0	0
Team	452	1,809	4.0	57	12
Opponents	433	1,861	4.3	48	13

#### **RECEIVING**

	No.	Yds.	Avg.	Long	TD
Centers	66	603	9.1	29	3
Proehl	65	877	13.5	51t	7
Clark	63	818	13.0	55	4
R. Hill	35	519	14.8	58t	4
Bailey	32	243	7.6	30	0
Edwards	13	326	25.1	65t	1
Rolle	10	67	6.7	22	1
Reeves	9	67	7.4	18	1
Hearst	6	18	3.0	9	0
Blount	5	36	7.2	9	0
Ware	3	45	15.0	27	0
Moore	3	16	5.3	6	0
Team	310	3,635	11.7	65t	21
Opponents	281	3,511	12.5	86	14

### INTERCEPTIONS

	No.	Yds.	Avg.	Long	TD
Lynch	3	13	4.3	13	0
Williams	2	87	43.5	46t	1
Booty	2	24	12.0	19	0
Oldham	1	0	0.0	0	0
Zordich	1	0	0.0	0	0
Team	9	124	13.8	46t	1
Opponents	20	143	7.2	37	0

#### **PUNT RETURNS**

	Ret.	FC	Yds.	Avg.	Long	TD
Bailey	35	5	282	8.1	58t	1
Blount	9	3	90	10.0	25	0
Edwards	3	3	12	4.0	11	0
Team	47	11	384	8.2	58t	1
Opponents	30	19	267	8.9	33	0

#### **KICKOFF RETURNS**

	No.	Yds.	Avg.	Long	TD
Bailey	31	699	22.5	48	0
Blount	8	163	20.4	27	0
Edwards	3	51	17.0	20	0
Lofton	1	18	18.0	18	0
Smith	1	11	11.0	11	0
Moore	1	9	9.0	9	0
Team	45	951	21.1	48	0
Opponents	51	994	19.5	61	0

#### **PUNTING**

	No.	Yds.	Avg.	Net	TB	In20	Lg	Blk.
Camarillo	73 3	,189	43.7	37.8	8	23	61	0
Team	733,	189	43.7	37.8	8	23	61	0
<b>Opponents</b>	783,	333	42.7	36.8	4	23	62	1

#### **FIELD GOALS**

	1-19	20-29	30-39	40-49	50+
G. Davis	1-1	11-11	1-1	4-10	4-5
Team	1-1	11-11	1-1	4-10	4-5
<b>Opponents</b>	1-1	11-12	7-10	6-9	1-3

#### **USUAL STARTING LINEUP**

Offense	Defense
WR Gary Clark	LE. Michael Bankston
Randal Hill	Freddie Joe Nunn
LT Luis Sharpe	LT Eric Swann
LG Mark May	RT Keith Rucker
Joe Wolf	REReuben Davis
C Ed Cunningham	Freddie Joe Nunn
RG Lance Smith	ILB Eric Hill
RT Rick Cunningham	ILB Tyronne Stowe
TE Walter Reeves	Ken Harvey
WR Ricky Proehl	LCB . Aeneas Williams
<b>QB</b> Steve Beuerlein	RCBRobert Massey
H-B Larry Centers	SDave Duerson
Butch Rolle	Lorenzo Lynch
RBRonald Moore	SS John Booty
Garrison Hearst	FSChuck Cecil
<b>K</b> Greg Davis	Lorenzo Lynch
	PRich Camarillo

#### NOTES

A 5-3 record and three consecutive victories to finish season 7-9 are not enough to save Head Coach Joe Bugel's job ... rushing offense improves from 26th (1992) to sixth overall and scoring jumps from 24th to fourth ... defensively, six opponents held to 10 points or less, a Cardinal first since 1936 ... first-round draft pick RB Garrison Hearst suffers season-ending knee injury in sixth game  $\dots$ Pittsburg (Kan.) State rookie RB Ronald Moore rushes for 1,018 yards and leads all NFL rookies with nine touchdowns ... Moore becomes only fifth rookie in NFL history to tally four rushing touchdowns in one game (vs. L.A. Rams, Dec. 5) ... franchise-record crowd of 73,025 sees Cards lose 17-10 to Dallas on Sept. 19 ... Cards snap 14-game losing streak at R.F.K. Stadium with a 17-10 victory Sept. 12, their first success at Washington since 1978.

## FINAL NFC EAST STANDINGS

Team	W	L	T	Pct.	Pts.	OP.
Dallas#	12	4	0	.750	376	229
N.Y. Giants*	11	5	0	.688	288	205
Philadelphia	8	8	0	.500	293	315
Phoenix	7	9	0	.438	326	269
Washington	4	12	0	.250	230	345
#Top NFC playof	ff see	ed				
*Wild-card play	off q	uali	fier	r		

#### DASSING

PASSING												
	Att.	Comp.	Yds.	Comp. %	Yds./Att.	TD	TD%	Int.	Int. %	Long	Sack/Lost	Rating
Beuerlein	418	258	3,164	61.7	7.57	18	4.3	17	4.1	65t	29/206	82.5
Chandler	103	52	471	50.5	4.57	3	2.9	2	1.9	27t	4/25	64.8
Hearst	1	0	0	0.0	0.00	0	0.0	1	100.0	0	0/0	0.0
Team	522	310	3,635	59.4	6.96	21	4.0	20	3.8	65t	33/231	78.0
Opponents	495	281	3.511	56.8	7.09	14	2.8	9	1.8	86	34/205	80.8



#### 1994 (8-8) **HEAD COACH BUDDY RYAN**

Sept. 4	At L.A. Rams	L	12-14	32,969
Sept. 11	N.Y. Giants	L	17-20	60,066
Sept. 18	At Cleveland	L	0-32	62,818
Sept. 25	Open Date			
Oct. 2	Minnesota	W	17-7	67,950
Oct. 9	At Dallas	L	3-38	64,518
Oct. 16	At Washington	W	19-16	(OT) 50,019
Oct. 23	Dallas	L	21-28	71,023
Oct. 30	Pittsburgh	W	20-17	(OT)65,690
Nov. 6	At Phila.	L	7-17	64,952
Nov. 13	At N.Y. Giants	W	10-9	71,719
Nov. 20	Philadelphia	W	12-6	62,779
Nov. 27	Chicago	L	16-19	(OT)65,922
Dec. 4	At Houston	W	30-12	39,821
Dec. 11	Washington	W	17-15	53,790
Dec. 18	Cincinnati	W	28-7	50,110
Dec. 24	At Atlanta	L	6-10	35,311
			235-26	7
Home: 5	-3 (497,330).	Away	y: 3-5 (	(422,127).

#### **TEAM STATISTICS**

I EATT STATES		
	Cards	Opp.
Total First Downs	287	245
Rushing	90	71
Passing	169	144
Penalty	28	30
Total Net Yards	4607	4408
Avg. Per Game	287.9	275.5
Total Plays	1,052	909
Avg. Per Play	4.4	4.8
Net Yards Rushing	1560	1370
Avg. Per Game	97.5	85.6
Total Rushes	480	409
Net Yards Passing	3047	3038
Avg. Per Game	190.4	189.9
Sacked/Yards Lost	34/237	35/272
Gross Yards	3,284	3,310
Att./Comp./Pct. 538/	287/53.3	465/234/50.3
Had Intercepted	19	23
Punts/Average	98/40.8	90/40.9
Penalties/Yards . 12		
Fumbles/Lost		
Touchdowns		
Rushing	12	7
Passing	11	19
		_

#### **SCORE BY PERIOD**

	Q1	Q2	Q3	Q4	OT.	Pts.	
Геат	41	66	18	104	6	235	
Opponents	74	83	62	45	3	267	

#### **SCORING**

Returns

	TD	R	P	R	PAT	FG	S	Pts.
Davis	0	0	0	0	17/17	20/26	50	77
Centers	7	5	2	0	0/0	0/0	0	42
Moore	5	4	1	0	0/0	0/0	0	32
Proehl	5	0	5	0	0/0	0/0	0	30
Peterson	0	0	0	0	4/4	2/4	0	10
Beuerlein	1	1	0	0	0/0	0/0	0	6
Clark	1	0	1	0	0/0	0/0	0	6
Hearst	1	1	0	0	0/0	0/0	0	6
McCants*	1	0	0	1	0/0	0/0	0	6
McCants**	1	0	0	1	0/0	0/0	0	6
Reeves	1	0	1	0	0/0	0/0	0	6
Ware**	1	0	1	0	0/0	0/0	0	6
Swann	0	0	0	0	0/0	0/0	1	2
Team	24				21/23			
<b>Opponents</b>				5	28/29	15/2	43	267
*NFL **0	ard	ina	ls					

2-Pt. Conversions: Moore. Team 1/3, Opponents 1/2

#### **SACKS**

Swann 7, Bankston 7, Joyner 6, Simmons 6, Miller 3, E. Hill 1.5, Hoage 1, Marshall 1, McCants (NFL) 1, McCants (Cardinals) 1, Wilson (NFL) 1, Wilson (Cardinals) 1, Lynch 0.5.

Team 35.0, Opponents 34.0

#### RUSHING

KOSIIII	•				
	No.	Yds.	Avg.	Long	TD
Moore	232	780	3.4	24	4
Centers	115	336	2.9	17	5
Higgs (NFL)	62	195	3.1	21	0
Higgs (AZ)	43	127	3.0	16	0
Hearst	37	169	4.6	36	1
Schroeder	16	59	3.7	16	0
Beuerlein	22	39	1.8	19	1
McMahon	6	32	5.3	17	0
Levy	3	15	5.0	22	0
Feagles	2	8	4.0	12	0
Samuels	1	1	1.0	1	0
Reeves	1	-1	-1.0	-1	0
McAfee (AZ)	2	-5	-2.5	2t	1
Team	480	1,560	3.3	36	12
Opponents	409	1,370	3.3	26	7

RECEIVE	NG				
	No.	Yds.	Avg.	Long	TD
Centers	77	647	8.4	36	2
Proehl	51	651	12.8	63	5
Clark	50	771	15.4	45	1
R.Hill	38	544	14.3	51	0
Ware	17	171	10.1	33	1
Reeves	14	202	14.4	33	1
Fann	12	96	8.0	16	0
Samuels	8	57	7.1	17	0
Moore	8	52	6.5	18	1
Hearst	6	49	8.2	29	0
Levy	4	35	8.8	15	0
Robinson	1	5	5.0	5	0
McAfee(AZ)	1	4	4.0	4	0
Team	287	3,284	11.4	63	11
<b>Opponents</b>	234	3,310	14.1	85t	19

#### **INTERCEPTIONS**

	No.	Yds.	Avg.	Long	TD
A. Williams	9	89	9.9	43	0
J. Williams	4	48	12.0	29	0
Hoage	3	64	21.3	41	0
Joyner	3	2	0.7	2	0
Lynch	2	35	17.5	23	0
McCants (NFL)	1	46	46.0	46t	1
McCants (AZ)	1	46	46.0	46t	1
Swann	1	0	0.0	0	0
Marshall	0	13	0.0	13	0
Team	23	297	12.9	46t	1
Opponents	19	262	13.8	93t	3

#### **PUNT RETURNS**

	Ret.	FC	Yds.	Avg.	Long	TD
Robinson	41	12	285	7.0	23	0
Reeves	1	1	1	1.0	1	0
Team	42	13	286	6.8	23	0
<b>Opponents</b>	40	22	270	6.8	16	0

#### **KICKOFF RETURNS**

No.	Yds.	Avg.	Long	TD
26	513	19.7	31	0
12	231	19.3	33	0
7	113	16.1	29	0
6	108	18.0	25	0
3	83	27.7	53	0
2	25	12.5	17	0
	26 12 7 6 3	26 513 12 231 7 113 6 108 3 83	26 513 19.7 12 231 19.3 7 113 16.1 6 108 18.0 3 83 27.7	26 513 19.7 31 12 231 19.3 33 7 113 16.1 29 6 108 18.0 25 3 83 27.7 53

#### **KICKOFF RETURNS (CONT.)**

	No.	Yds.	Avg.	Long	TD
Higgs (AZ)	2	25	12.5	17	0
Samuels	1	6	6.0	6	0
Team	57	1,079	18.9	53	0
Opponents	53	1,214	22.9	87t	1

PUNTING									
	No.	Yds.	Avg.	Net	TB	In2(	) Lg	Blk.	
Feagles	983	,997	40.8	36.0	10	33	54	0	
Team	983	,997	40.8	36.0	10	33	54	0	
<b>Opponent</b>	s 903	,677	40.9	35.7	9	29	58	1	

#### **FIELD GOALS**

	1-19	20-29	30-39	40–49	50+
Davis	0-0	10-11	3-4	6-7	1-4
Peterson	0-0	1-1	1-1	0-2	0-0
Team	0-0	11-12	4-5	6-9	1-4
Opponents	1-1	5-6	8-10	0-5	1-2

#### **USUAL STARTING LINEUP**

Offense WRRandal Hill LTLuis Sharpe Ben Coleman LGErnest Dye CEd Cunningham RGBen Coleman Anthony Redmon RT. Rick Cunningham Joe Wolf TEDerek Ware WRRicky Proehl QBSteve Beuerlein Jay Schroeder FBLarry Centers RBRonald Moore	Defense LE .Michael Bankston LT
RB Ronald Moore KGreg Davis	

#### **NOTES**

Colorful **Buddy Ryan** named head coach and general manager ... season-ticket sales nearly double to over 48,000 ... Sun Devil Stadium sells out three times and Cards establish franchise single-season attendance mark of 497,330, an average of 62,166 ... saddled with 0-3 start, Cards win five of last seven games to finish 8-8, their first non-losing record since 1984  $\dots$ defense ranks third in league—highest in 25 years—and Cards' 36 takeaways lead  $\operatorname{NFC}^{\text{-}}\ldots$  offense leads league in time of possession but 23 touchdowns are fewest in NFL ... 10-game losing streak in Giants Stadium snapped with 10-9 win Nov. 13 ... team changes name to Arizona Cardinals ... CB Aeneas Williams earns first Pro Bowl berth.

#### **FINAL NFC EAST STANDINGS**

Team	W	L	T	Pct.	Pts.	0P
Dallas	12	4	0	.750	414	248
N.Y. Giants	9	7	0	.563	279	305
Arizona	8	8	0	.500	235	267
Philadelphia	7	9	0	.438	308	308
Washington	3	13	0	.188	320	412

	Att.	Comp.	Yds.	Comp. %	Yds./Att.	TD	TD%	Int.	Int. %	Long	Sack/Lost	Rating
Beuerlein	255	130	1,545	51.0	6.06	5	2.0	9	3.5	63	20/129	61.6
Schroeder	238	133	1,510	55.9	6.34	4	1.7	7	2.9	48t	11/85	68.4
McMahon	43	23	219	53.5	5.09	1	2.3	3	7.0	33	3/23	46.6
Hearst	1	1	10	100.0	10.00	1	100.0	0	0.0	10t	0/0	147.9
Moore	1	0	0	0.0	0.00	0	0.0	0	0.0	0	0/0	39.6
Team	538	287	3,284	53.3	6.10	11	2.0	19	3.5	63	34/237	64.1
Opponents	465	234	3,310	50.3	7.12	19	4.1	23	4.9	85t	35/272	66.7



#### 1995 (4-12) HEAD COACH BUDDY RYAN

HEAD	COACH	שטפ	אוע	IAN
Sept. 3	At Washington	L	7-27	52,731
Sept. 10	Philadelphia	L	19-31	45,004
Sept. 17	At Detroit	W	20-17	58,727
Sept. 24	At Dallas	L	20-34	64,560
Oct. 1	Kansas City	L	3-24	50,211
Oct. 8	At N.Y. Giants	L	21-27	(OT) 68,463
Oct. 15	Washington	W	24-20	42,370
Oct. 22	Open Date			
Oct. 29	Seattle	W	20-14	(0T)39,600
Nov. 5	At Denver	L	6-38	71,488
Nov. 12	Minnesota	L	24-30	(OT) 51,342
Nov. 19	At Carolina	L	7-27	49,582
Nov. 26	Atlanta	W	40-37	(OT) 35,147
Nov. 30	N.Y. Giants	L	6-10	44,246
Dec. 9	At San Diego	L	25-28	55,258
Dec. 17	At Philadelphia	ı L	20-21	62,076
Dec. 25	Dallas	L	13-37	72,394
		2	275-422	2
Home: 3	-5 (380,314).	Away	: 1-7 (	482,885).
				,

#### TEAM STATISTICS

TEAM STATISTIC	CS	
	Cards	Opp.
Total First Downs	285 .	310
Rushing	65	105
Passing	184	180
Penalty	36	25
Total Net Yards	4866 .	5704
Avg. Per Game	304.1	356.5
Total Plays	1,002	995
Avg. Per Play	4.9	5.7
Net Yards Rushing	1363 .	2249
Avg. Per Game	85.2	140.6
Total Rushes	387	503
Net Yards Passing	3503 .	3455
Avg. Per Game	218.9	215.9
Sacked/Yards Lost	55/390	31/200
Gross Yards	3,893	3,655
Att./Comp./Pct.560/	/327/58.4	
461/264/57.3		
Had Intercepted	24	19
Punts/Average	72/43.8 .	62/43.5
Penalties/Yards 1		
Fumbles/Lost	41/19 .	39/23
Touchdowns	26 .	53
Rushing	3	14
Passing	17	33
Returns	6	6

#### **SCORE BY PERIOD**

	Q1	Q2	Q3	Q4	OT	Pts.
Team	35	108	53	70	9	275
Onnonents	75	136	109	90	12	422

#### **SCORING**

	TD	R	PR	PAT	FG	S	Pts.
G. Davis	0	0	0 0	19/19	30/39	0	109
Moore	5	0	5 0	0/0	0/0	0	32
Centers	4	2	2 0	0/0	0/0	0	24
Williams	3	0	0 3	0/0	0/0	0	18
Sanders	2	0	2 0	0/0	0/0	0	16
Edwards	2	0	2 0	0/0	0/0	0	12
Gaines	2	0	2 0	0/0	0/0	0	12
Hearst	2	1	1 0	0/0	0/0	0	12
McBride	2	0	2 0	0/0	0/0	0	12
Anderson	1	0	1 0	0/0	0/0	0	10
Lynch	1	0	0 1	0/0	0/0	0	6

#### **SCORING (CONT.)**

	TD	R	P	R	PAT	FG	S	Pts.
McCants	1	0	0	1	0/0	0/0	0	6
Simmons	1	0	0	1	0/0	0/0	0	6
Team					19/19			
<b>Opponents</b>	53	14	33	6	50/51	18/25	50	422
2-Pt. Conversions: Anderson 2, Sanders 2, Moore 1.								
Team 5/ 6, Opponents 0/ 0								

#### **SACKS**

Simmons 11, Swann 8.5, Bankston 2.0, Hill 2.0, Hoage 1.0, Irving 1.0, Joyner 1.0, Lynch 1.0, Miller 1.0, Wilson 1.0, Alexander 0.5, C. Brown 0.5, McCants 0.5.

#### Team 31.0, Opponents 55.0

#### **RUSHING**

	No.	Yds.	Avg.	Long	TD
Hearst	284	1,070	3.8	38	1
Centers	78	254	3.3	20	2
Krieg	19	29	1.5	17	0
Case	1	4	4.0	4	0
Feagles	2	4	2.0	4	0
Lassiter	1	1	1.0	1	0
Sanders	1	1	1.0	1	0
Buck	1	0	0.0	0	0
Johnson	2	-2	-1.0	0	0
Team	387	1,363	3.5	38	3
Opponents	503	2,249	4.5	76t	14

#### **RECEIVING**

	No.	Yds.	Avg.	Long	TD
Centers	101	962	9.5	32	2
Moore	63	907	14.4	45	5
Sanders	52	883	17.0	48	2
Edwards	29	417	14.4	28t	2
Hearst	29	243	8.4	39	1
Gaines	14	117	8.4	22t	2
McBride	13	112	8.6	24	2
Dowdell	10	96	9.6	23	0
Reeves	6	62	10.3	22	0
Fann	5	41	8.2	13	0
Anderson	3	34	11.3	18	1
Samuels	2	19	9.5	12	0
Team	327	3,893	11.9	48	17
Opponents	264	3,655	13.8	73t	33

#### **INTERCEPTIONS**

	No.	Yds.	Avg.	Long	TD
Williams	6	86	14.3	48t	2
Joyner	3	9	3.0	11	0
Hunter	2	21	10.5	21	0
Alexander	2	14	7.0	14	0
Hoage	2	0	0.0	0	0
Lynch	1	72	72.0	72t	1
Bankston	1	28	28.0	28	0
Simmons	1	25	25.0	25t	1
Paul	1	4	4.0	4	0
Team	19	259	13.6	72t	4
Opponents	24	307	12.8	58t	4

#### **PUNT RETURNS**

	Ret.	FC	Yds.	Avg.	Long	TD
Edwards	18	11	131	7.3	16	0
Reeves	4	0	41	10.3	14	0
Dowdell	1	0	0	0.0	0	0
Team	23	11	172	7.5	16	0
<b>Opponents</b>	32	14	242	7.6	25	0

#### KICKOFF RETURNS

No.	Yds.	Avg.	Long	TD
37	808	21.8	53	0
18	344	19.1	28	0
11	259	23.5	70	0
11	259	23.5	70	0
3	50	16.7	24	0
	37 18 11 11	37 808 18 344 11 259 11 259	37 808 21.8 18 344 19.1 11 259 23.5 11 259 23.5	37 808 21.8 53 18 344 19.1 28 11 259 23.5 70 11 259 23.5 70

#### **KICKOFF RETURNS (CONT.)**

	No.	Yds.	Avg.	Long	TD
Higgs	2	26	13.0	17	0
Anderson	1	17	17.0	17	0
Centers	1	15	15.0	15	0
Team	73	1,519	20.8	70	0
Opponents	65	1,593	24.5	92t	2

#### **PUNTING**

	No.	Yds.	Avg.	Net	TB	In20	Lg	Blk.
Feagles	72 3	,150	43.8	38.2	8	20	60	0
Team	723,	150	43.8	38.2	8	20	60	0
Opponents	622.	694	43.5	38.1	8	21	65	0

#### **FIELD GOALS**

	1-19	20-29	30-39	40-49	50+
Davis	1-1	13-14	9-10	6-8	1-6
Team	1-1	13-14	9-10	6-8	1-6
Opponents	0-0	8-8	5-7	3-7	2-3

#### **USUAL STARTING LINEUP**

Offense WRRob Moore LTErnest Dye Larry Tharpe LGDuval Love CEd Cunningham Jamie Dukes RGAnthony Redmon Bernard Dafney RTLarry Tharpe Rob Selby TEWendall Gaines Oscar McBride WRFrank Sanders QBDave Krieg FBLarry Centers	Defense LE . Michael Bankston LT

#### **NOTES**

Cards lose seven of final eight games to drop to 4-12, costing Head Coach **Buddy** Ryan his job ... defense ranks last against the run and in scoring defense despite league highs of 42 takeaways and 23 fumble recoveries ... Arizona's offense leads NFL with 43 turnovers (24 interceptions, 19 lost fumbles) ... low light of season at expansion Carolina Nov. 19 as Cards gain just 96 total yards, their lowest output in 40 years ... FB Larry Centers earns first Pro Bowl honor as first running back in league history to eclipse 100-pass reception plateau with 101 catches, a franchise record ... Garrison Hearst owns dubious distinction of becoming first running back in NFL history to score only one rushing touchdown during a 1,000-yard (1,070) season.

## FINAL NFC EAST STANDINGS

Team	W	L	T	Pct.	Pts.	0P
Dallas#	12	4	0	.750	435	291
Philadelphia*	10	6	0	.625	318	338
Washington	6	10	0	.375	326	359
N.Y. Giants	5	11	0	.313	290	340
Arizona	4	12	0	.250	275	422
#Top NFC playoff seed						
*Wild-card playo	r					

	Att.	Comp.	Yds.	Comp. %	Yds./Att.	TD	TD%	Int.	Int. %	Long	Sack/Lost	Rating
Krieg	521	304	3,554	58.3	6.82	16	3.1	21	4.0	48	53/380	72.6
Buck	32	20	271	62.5	8.47	1	3.1	0	0.0	28	2/10	99.9
Case	2	1	19	50.0	9.50	0	0.0	1	50.0	19	0/0	43.8
Hearst	2	1	16	50.0	8.00	0	0.0	0	0.0	16	0/0	77.1
Moore	2	1	33	50.0	16.50	0	0.0	1	50.0	33	0/0	56.3
Centers	1	0	0	0.0	0.00	0	0.0	1	100.0	0	0/0	0.0
Team	560	327	3,893	58.4	6.95	17	3.0	24	4.3	48	55/390	72.0
Opponents	461	264	3.655	57.3	7.93	33	7.2	19	4.1	73t	31/200	89.5



#### 1996 (7-9) **HEAD COACH VINCE TOBIN** Sept. 1 At Indianapolis L 13-20 48,133 Sept. 8 Miami L 10-38 55,444 Sept. 15 At New England L 0-31 59.118 Sept. 22 At New Orleans W 28-14 34,316 Sept. 29 St. Louis W 31-28 (OT)33,116 Oct. 6 Open Date Oct. 13 At Dallas L 3-17 64,096 Oct. 20 Tampa Bay W 13-9 27,738 Oct. 27 New York Jets L 21-31 28,088 Nov. 3 At N.Y. Giants L 8-16 68,262 Nov. 10 At Washington W 37-34 (OT) 51,929 Nov. 17 N.Y. Giants W 31-23 34,924 Nov. 24 Philadelphia W 36-30 36,175 Dec. 1 At Minnesota L 17-41 45,767 Dec. 8 Dallas L 6-10 70,763 Dec. 15 Washington W 27-26 34,260 Dec. 22 At Philadelphia L <u>19–29</u> 63,658 300-397 Home: 5-3 (320,508). Away: 2-6 (435,279).

#### TEAM STATISTICS

TEAM STATISTIC	CS	
	Cards	Opp.
Total First Downs	308	336
Rushing	70	120
Passing	214	192
Penalty	24	24
Total Net Yards	5190	5361
Average Per Game	324.4	335.1
Total Plays	1,050	1,062
Average Per Play	4.9	5.0
Net Yards Rushing	1502	1862
Average Per Game	93.9	116.4
Total Rushes	401	514
Net Yards Passing	3688	3499
Average Per Game	230.5	
Sacked/Yards Lost	36/229	28/185
Gross Yards	3,917	
Att./Comp./Pct.613,	/336/54.8	3
520/311/59.8		
Had Intercepted	21	11
Punts/Average	77/43.2	69/43.8
Penalties/Yards 1	06/873	104/841
Fumbles/Ball Lost	29/14	24/14
Touchdowns	33	44
Rushing	8	18
Passing	23	21
Returns	2	5

### SCORE BY PERIOD

	цı	ų۷	Ų3	Ų4	υı	Lr2.
Team	39	70	51	134	6	300
<b>Opponents</b>	56	130	90	121	0	397

#### SCORING

	TD	R	PR	PAT	FG	S	Pts.
Butler	0	0	0 0	17/19	14/17	0	59
Centers	9	2	7 0	0/0	0/0	0	54
Davis	0	0	0 0	12/12	9/14	0	39
R. Moore	4	0	4 0	0/0	0/0	0	26
L. Johnson	4	3	1 0	0/0	0/0	0	24
Sanders	4	0	4 0	0/0	0/0	0	24
Dowdell	2	0	2 0	0/0	0/0	0	12
McElroy	2	1	1 0	0/0	0/0	0	12
Smith	2	1	1 0	0/0	0/0	0	12
Esiason	1	1	0 0	0/0	0/0	0	8
Carter	1	0	1 0	0/0	0/0	0	6
Edwards	1	0	1 0	0/0	0/0	0	6
McWilliams	1	0	1 0	0/0	0/0	0	6

#### SCORING (CONT.)

	TD	R	P	R	PAT	FG	S	Pts.	
Miller	1	0	0	1	0/0	0/0	0	6	
Williams	1	0	0	1	0/0	0/0	0	6	
Team	33	8	23	2	29/31	23/31	10	300	
<b>Opponents</b>	44	18	21	5	41/43	30/37	70	397	
2-Pt. Conversions: Esiason, Moore. Team 2/2,									
Opponents 1/ 1									

#### **SACKS**

Rice 12.5, Joyner 5.0, Swann 5.0, Miller 1.0, Ottis 1.0, B. Smith 1.0, Williams 1.0, Wilson 1.0, Bankston 0.5.

Team 28.0, Opponents 36.0

#### **RUSHING**

	No.	Yds.	Avg.	Long	TD
L. Johnson	141	634	4.5	70t	3
Centers	116	425	3.7	24	2
McElroy	89	305	3.4	32	1
K. Graham	21	87	4.1	19	0
Esiason	15	52	3.5	13	1
C. Smith	14	15	1.1	3	1
Feagles	1	0	0.0	0	0
McKinnon	1	-4	-4.0	-4	0
Sanders	2	-4	-2.0	1	0
Edwards	1	-8	-8.0	-8	0
Team	401	1,502	3.7	70t	8
Opponents	514	1.862	3.6	78	18

#### **RECEIVING**

	No.	Yds.	Avg.	Long	TD
Centers	99	766	77	39	7
Sanders	69	813	11.8	34	4
R. Moore	58	1,016	17.5	69	4
Edwards	29	311	10.7	31	1
Carter	26	329	12.7	36	1
Dowdell	20	318	15.9	64t	2
L. Johnson	15	176	11.7	35	1
McWilliams	7	80	11.4	21	1
McElroy	5	41	8.2	22t	1
Anderson	4	64	16.0	19	0
C. Smith	3	3	1.0	2	1
Terry	1	0	0.0	0	0
Team	336	3,896	11.6	69	23
<b>Opponents</b>	311	3,684	11.8	55	21

#### **INTERCEPTIONS**

	No.	Yds.	Avg.	Long	TD
Williams	6	89	14.8	65t	1
Alexander	2	3	1.5	3	0
Lassiter	1	20	20.0	20	0
Joyner	1	10	10.0	10	0
Bradford	1	0	0.0	0	0
Team	11	122	11.1	65t	1
<b>Opponents</b>	21	186	8.9	33	0

#### **PUNT RETURNS**

	Ret.	FC	Yds.	Avg.	Long	TU
Dowdell	34	8	297	8.7	35	0
Edwards	5	1	46	9.2	20	0
Team	39	9	343	8.8	35	0
Opponents	37	19	403	10.9	66t	1

#### **KICKOFF RETURNS**

	No.	Yds.	Avg.	Long	TD
McElroy	54	1,148	21.3	92	0
L. Johnson	10	198	19.8	27	0
Dowdell	5	122	24.4	31	0
Terry	4	84	21.0	30	0
McCleskey (N.0	.) 1	18	18.0	18	0
McDonald	1	16	16.0	16	0
C. Smith	1	14	14.0	14	0
Team	75	1,582	21.1	92	0
<b>Opponents</b>	61	1,290	21.1	95t	1

#### **PUNTING**

	No.	Yds.	Avg.	Net	TB	In20	Lg	Blk.
Feagles	76 3	,328	43.8	36.4	6	23	68	1
Team	773,	328	43.2	36.4	6	23	68	1
Opponents	693,	022	43.8	36.2	9	26	63	0

#### **FIELD GOALS**

	1-19	20–29	30–39	40–49	50+
Butler	1-1	6-6	5-8	2-2	0-0
Davis	0-0	7-9	1-2	1-3	0-0
Team	1-1	13-15	6-10	3-5	0-0
Onnonents	0_0	14_14	10_11	5_10	1_2

#### **USUAL STARTING LINEUP**

Offense	Defense
WRRob Moore	LE. Michael Bankston
LT Lomas Brown	LT Eric Swann
LG Duval Love	RTBernard Wilson
Rob Selby	RE Simeon Rice
C Mike Devlin	LLB Seth Joyner
Aaron Graham	MLB Eric Hill
RG Anthony Redmon	RLBJamir Miller
RT Joe Wolf	LCB . Aeneas Williams
TEPat Carter	RCB. Ronnie Bradford
WR Frank Sanders	SS Matt Darby
QBBoomer Esiason	FS Brent Alexander
Kent Graham	PJeff Feagles
FB Larry Centers	
RB Leeland McElroy	
LeShon Johnson	
K Kevin Butler	
Greg Davis	

#### **NOTES**

Improvement from 4-12 to 7-9 record, underscored by an offense that jumps from 24th to 12th and a defense from  $\,$ 26th to 21st, highlight Vince Tobin's first season as head coach  $\dots$  RB **LeShon** Johnson bursts for runs of 56 and 70 yards Sept. 22 at New Orleans—believed to be the longest touchdown runs on consecutive carries in NFL history-en route to franchise single-game rushing mark of 214 yards ... QB Boomer Esiason passes for 522 yards (third most in league history) in 37-34 overtime win at R.F.K. Stadium against Washington on Nov. 10 ... 0-8 N.Y. Jets secure the only victory of their 1-15 season with 31-21 win at Arizona Oct. 27 ... first-round draft pick, Illinois DE Simeon Rice, sets Cardinal mark and equals then league rookie record with 12.5 quarterback sacks.

## FINAL NFC EAST STANDINGS

Team	W	L	Τ	Pct.	Pts.	0P
Dallas	10	6	0	.625	286	250
Philadelphia*	10	6	0	.625	363	341
Washington	9	7	0	.563	364	312
Arizona	7	9	0	.438	300	397
N.Y. Giants	6	10	0	.375	242	297
*Wild-card play	off a	uali	fier			

	Att.	Comp.	Yds.	Comp. %	Yds./Att.	TD	TD%	Int.	Int. %	Long	Sack/Lost	Rating
Esiason	339	190	2,293	56.0	6.76	11	3.2	14	4.1	64t	17/109	70.6
K. Graham	274	146	1,624	53.3	5.93	12	4.4	7	2.6	69	19/120	75.1
Team	613	336	3,917	54.8	6.39	23	3.8	21	3.4	69	36/229	72.6
<b>Opponents</b>	520	311	3,684	59.8	7.08	21	4.0	11	2.1	55	28/185	86.1



#### 1997 (4-12) **HEAD COACH VINCE TOBIN**

Aug. 31	At Cincinnati	L	21-24	53,644
Sept. 7	Dallas	W	25-22	(OT) 70,060
Sept. 14	At Washington	L	13-19	(OT) 78,270
Sept. 21	Open Date			
Sept. 28	At Tampa Bay	L	18-19	53,804
Oct. 5	Minnesota	L	19-20	43,987
Oct. 12	N.Y. Giants	L	13-27	36,943
Oct. 19	At Philadelphia	L	10-13	(OT) 66,860
Oct. 26	Tennessee	L	14-41	42,333
Nov. 2	Philadelphia	W	31-21	35,850
Nov. 9	At Dallas	L	6-24	64,302
Nov. 16	At N.Y. Giants	L	10-19	68,316
Nov. 23	At Baltimore	W	16-13	
Nov. 30	Pittsburgh	L	20-26	(OT) 64,322
Dec. 7	Washington	L	28-38	35,848
Dec. 14	At New Orleans	L	10-27	45,517
Dec. 21	Atlanta	W	<u>29-26</u>	25,273
			283-379	
Home: 3	-5 (354,616).	Away	: 1-7 (	484,689).

#### TEAM STATISTICS

TEAM STATISTIC	25	
	Cards	Opp.
Total First Downs	295	298
Rushing	79	112
Passing	186	167
Penalty	30	19
Total Net Yards	4713	5426
Average Per Game	294.6	339.1
Total Plays	1,075	1,049
Average Per Play	4.4	5.2
Net Yards Rushing	1255	2180
Average Per Game	78.4	136.3
Total Rushes	395	524
Net Yards Passing	3458	3246
Average Per Game	216.1	
Sacked/Yards Lost	78/495	34/215
Gross Yards	3,953	3,461
Att./Comp./Pct.602/	/317/52.7	491/279/56.8
Had Intercepted	22	15
Punts/Average9		
Penalties/Yards		
Fumbles/Ball Lost		
Touchdowns	32	42
Rushing	9	13
Passing	19	23
Returns	4	6

#### **SCORE BY PERIOD**

	Q1	Q2	Q3	Q4	OT	Pts.
Team	44	67	85	84	3	283
Onnonents	63	101	83	117	15	379

#### **SCORING**

	TD	R	P R	PAT	FG	S	Pts.
Nedney	0	0	0 0	19/19	11/17	0	52
Rob Moore	8	0	8 0	0/0	0/0	0	50
Butler	0	0	0 0	9/10	8/12	0	33
Sanders	4	0	4 0	0/0	0/0	0	26
Gedney	4	0	4 0	0/0	0/0	0	24
Plummer	2	2	0 0	0/0	0/0	0	14
Centers	2	1	1 0	0/0	0/0	0	12
K. Graham	2	2	0 0	0/0	0/0	0	12
McElroy	2	2	0 0	0/0	0/0	0	12
A. Wiliams	2	0	0 2	0/0	0/0	0	12
Bennett	1	0	0 1	0/0	0/0	0	6
Carter	1	0	1 0	0/0	0/0	0	6
Case	1	1	0 0	0/0	0/0	0	6
Ron Moore	1	1	0 0	0/0	0/0	0	6

#### SCORING (CONT.)

	TD	R	P	R	PAT	FG	S	Pts.
C. Smith	1	1	0	0	0/0	0/0	0	6
K. Williams	1	0	1	0	0/0	0/0	0	6
Wilson	1	0	0	1	0/0	0/0	0	6
Team	Team 32 9 19 4 28/2919/29 0 283							
<b>Opponents</b>	42	13	23	6	35/37	30/35	0	379
2-Pt. Conversions: Rob Moore, Plummer,								
Sanders. Team 3/3, Opponents 1/3								

#### SACKS

Swann 7.5, M. Smith 6.0, Miller 5.5, Rice 5.0, Lassiter 3.0, Bankston 2.0, Caldwell 2.0, Howard 1.0, McCleskey 1.0, McKinnon 1.0. Team 34.0, Opponents 78.0

RUSHING					
	No.	Yds.	Avg.	Long	TD
McElroy	135	424	3.1	18	2
Ron Moore (NF	L) 81	278	3.4	27t	1
Ron Moore (AZ	.) 57	175	3.1	16	0
Centers	101	276	2.7	14	1
Plummer	39	216	5.5	31	2
Johnson	23	81	3.5	11	0
Bouie	11	26	2.4	6	0
K. Graham	13	23	1.8	10	2
Gedney	1	15	15.0	15	0
Case	7	8	1.1	3	1
Sanders	1	5	5.0	5	0
C. Smith	4	5	1.3	2	1
McKinnon	1	3	3.0	3	0
Feagles	0	0	0.0	0	0
Swann	1	0	0.0	0	0
K. Williams	1	-2	-2.0	-2	0
Team	395 1	1,255	3.2	31	9
<b>Opponents</b>	524 2	2,180	4.2	44	13

#### **RECEIVING**

	No.	Yds.	Avg.	Long	TD
Rob Moore	97	1,584	16.3	47t	8
Sanders	75	1,017	13.6	70t	4
Centers	54	409	7.6	29	1
Gedney	23	261	11.3	37	4
K. Williams	20	273	13.7	31t	1
Edwards	20	203	10.2	33	0
McWilliams	7	75	10.7	15	0
Carter	7	44	6.3	15	1
McElroy	7	32	4.6	17	0
Ron Moore	4	34	8.5	13	0
Johnson	3	4	1.3	7	0
C Smith	2	20	10.0	18	0
Brock	1	29	29.0	29	0
Plummer	1	2	2.0	2	0
Wilson	0	0	0.0	0	0
Team	317	3,953	12.5	70t	19
Onnonents	270	3 461	12 4	60	23

#### **INTERCEPTIONS**

	No.	Yds.	Avg.	Long	TD
A. Williams	6	95	15.8	42t	2
McKinnon	3	40	13.3	17	0
Wilson	1	66	66.0	66t	1
McCleskey	1	15	15.0	15	0
Lassiter	1	10	10.0	10	0
Caldwell	1	5	5.0	5	0
Bennett	1	0	0.0	0	0
Rice	1	0	0.0	0	0
Team	15	231	15.4	66t	3
Opponents	22	289	13.1	41	2

#### **PUNT RETURNS**

	Ret.	FC	Yds.	Avg.	Long	TD
K. Williams	40	15	462	11.6	50	0
Edwards	1	1	-1	-1.0	-1	0
Team	41	16	461	11.2	50	0
<b>Opponents</b>	40	27	441	11.0	50	0

#### **KICKOFF RETURNS**

	No.	Yds.	Avg.	Long	TD
K. Williams	59	1,458	24.7	63	0
Bouie	6	136	22.7	27	0
C. Smith	3	50	16.7	21	0
Gedney	2	26	13.0	16	0
Ron Moore	1	17	17.0	17	0
Johnson	0	26		26	0
Team	71	1,696	24.2	63	0
Opponents	42	945	22.5	42	1

#### **PUNTING**

	No.	Yds.	Avg.	Net	TB	In20	Lg	Blk.
Feagles	91 4	,028	44.3	36.8	10	24	62	1
Team	924	,028	44.3	36.8	10	24	62	1
Opponents	944	130	43.9	35.6	16	26	66	2

#### FIELD GOALS

	1-19	20-29	30-39	40-49	50+
Nedney	1-1	3-3	4-4	3-7	0-2
Butler	0-0	4-4	2-4	2-4	0-0
Team	1-1	7-7	6-8	5-11	0-2
Opponents	1-1	9-9	12-13	7-9	1-3

#### **USUAL STARTING LINEUP**

#### **NOTES**

Cards go 3-6 in nine games decided in final minute or overtime (four), including the first five ... QB Jake Plummer sets team rookie passing records by completing 157 of 296 passes (53 percent) for 2,203 yards and 15 touchdowns ... his 388 yards Nov. 15 at the Giants set NFL rookie single-game passing mark ... WR Rob Moore sets club single-season record with NFL-leading 1,555 receiving yards ... Moore (97 rec.) and WR Frank Sanders (75 rec., 1,017 yards) become the first pair of Card wide receivers to each better 1,000 yards in same season ... 66-yard interception return for a touchdown by T Bernard Wilson Nov. 2 vs. Eagles the longest in team history by a defensive lineman ... Cards snap 13-game Dallas series winning streak.

#### **FINAL NFC EAST STANDINGS**

Team	W	L	T	Pct.	Pts.	0P
N.Y. Giants	10	5	1	.656	307	265
Washington	8	7	1	.531	327	289
Philadelphia	6	9	1	.406	317	372
Dallas	6	10	0	.375	304	314
Arizona	4	12	0	.250	283	379

#### DASSING

PASSING												
	Att.	Comp.	Yds.	Comp. %	Yds./Att.	TD	TD%	Int.	Int. %	Long	Sack/Lost	Rating
Plummer	296	157	2,203	53.0	7.44	15	5.1	15	5.1	70t	52/291	73.1
K. Graham	250	130	1,408	52.0	5.63	4	1.6	5	2.0	47	16/115	65.9
Case	55	29	316	52.7	5.75	0	0.0	2	3.6	30	10/89	54.8
Sanders	1	1	26	100.0	26.00	0	0.0	0	0.0	26	0/0	118.8
Team	602	317	3,953	52.7	6.57	19	3.2	22	3.7	70t	78/495	68.6
Onnonents	401	270	3 461	56.8	7.05	23	4.7	15	3 1	69	34/215	81 7



1998	3 (9-7)			
	COACH V	INC	CE TO	DBIN
Sept. 6	At Dallas	L	10-38	63,602
Sept. 13		L		57,678
	Philadelphia	W	17-3	36,717
Sept. 27		W	20-17	55,832
Oct. 4	<b>Oakland</b>	Ĺ	20-23	
Oct. 11	Chicago	W	20-7	47,860
Oct. 18		Ĺ	7-34	
Oct. 25	Open Date			,
Nov. 1	At Detroit	W	17-15	66,087
Nov. 8	Washington	W	29-27	
Nov. 15	Dallas	L	28-35	69,923
Nov. 22	At Washington	W	45-42	66,435
Nov. 29	At Kansas City	L	24-34	69,613
Dec. 6	N.Y. Giants	L	19-23	46,128
Dec. 13	At Philadelphia	W	20-17	(OT) 62,176
Dec. 20	New Orleans	W	19-17	51,617
Dec. 27	San Diego	W	16-13	71,670
	_		325-378	3
Home: 5-	-3 (419,252). Aw	ay:	4-4 (51	1,879).
NFC Wild	Card Playoff			
Jan. 2	At Dallas	W	20-7	62,969
NFC Divi	sional Playoff			
Jan. 10	At Minnesota	L	21-41	63,760
			/1_/2	

TEAM STATISTICS									
	Cards	Opp.							
Total First Downs	315	321							
Rushing	98	117							
Passing	179	177							
Penalty	38	27							
3rd Down: Made/At	t.76/218	78/210							
3rd Down Pct.	34.9	37.1							
4th Down: Made At	t. 10/18	11/18							
4th Down Pct.	55.6	61.1							
Possession Average.	29:15	30:45							
Total Net Yards	5109	5265							
Avg. Per Game	319.3	329.1							
Total Plays	1052	1049							
Avg. Per Play	4.9	5.0							
Net Yards Rushing	1627	1989							
Avg. Per Game	101.7	124.3							
Total Rushes	450	492							
Net Yards Passing	3482	3276							
Avg. Per Game	217.6								
Sacked/Yards Lost	50/286	39/250							
Gross Yards	3768								
Att./Completions	552/326	518/299							
Completion Pct.	59.1	57.7							
Had Intercepted	20	20							
Punts/Average									
Net Punting Average	e82/35.9	75/38.7							
Penalties/Yards	.88/758	114/954							
Fumbles/Balls Lost.	30/16	31/19							
Touchdowns									
Rushing	18	18							
Passing	17	21							
Returns	1	5							

### **SCORE BY PERIOD**

	Q1	Q2	Q3	Q4	OΤ	Pts.	
Team	61	99	69	93	3	325	
Opponents	61	127	68	122	0	378	

#### SCORING

	TD	R	PR	PAT	FG	S	Pts
Nedney	0	0	0 0	30/30	13/19	0	69
Murrell	10	8	2 0	0/0	0/0	0	60
Bates	6	6	0 0	0/0	0/0	0	36
Jacke	0	0	0 0	6/6	10/14	0	36
Moore	5	0	5 0	0/0	0/0	0	30
McWilliams	4	0	4 0	0/0	0/0	0	24
Plummer	4	4	0 0	0/0	0/0	0	24

### SCORING (CONT.)

	עו	K	۲	ĸ	PAI	ru	2	Pts.
Sanders	3	0	3	0	0/0	0/0	0	18
Centers	2	0	2	0	0/0	0/0	0	12
Bennett	1	0	0	1	0/0	0/0	0	6
Gedney	1	0	1	0	0/0	0/0	0	6
Team	36	18	17	1	36/36	23/33	3 2	325
<b>Opponents</b>	44	18	21	5	40/41	24/30	0 (	378
2-Pt. Conversions: Team 0/0, Opponents 0/0								

#### **SACKS**

Rice 10.0, M. Smith 9.0, Wadsworth 5.0, Swann 4.0, Miller 3.0, McKinnon 2.0, Knight 1.0, Maddox 1.0, Sapp 1.0, Tillman 1.0, Williams 1.0, Wilson 1.0. Team 39.0, Opponents 50.0

#### **RUSHING**

	No.	Yds.	Avg.	Long	TD
Murrell	274	1,042	3.8	32	8
Plummer	51	217	4.3	27	4
Bates	60	165	2.8	15	6
Centers	31	110	3.5	14	0
Pittman	29	91	3.1	11	0
D. Brown	1	2	2.0	2	0
Sanders	4	0	0.0	7	0
Team	450	1,627	3.6	32	18
<b>Opponents</b>	492	1,989	4.0	30t	18

#### **RECEIVING**

	No.	Yds.	Avg.	Long	TD
Sanders	89	1,145	12.9	42	3
Centers	69	559	8.1	54	2
Moore	67	982	14.7	57	5
Metcalf	31	324	10.5	29	0
McWilliams	26	284	10.9	26	4
Gedney	22	271	12.3	32	1
Murrell	18	169	9.4	30	2
Brock	2	12	6.0	7	0
Bates	1	14	14.0	14	0
Anderson	1	8	8.0	8	0
Team	326	3,768	11.6	57	17
Opponents	299	3,526	11.8	87t	21

#### **INTERCEPTIONS**

	No.	Yds.	Avg.	Long	TD
Lassiter	8	80	10.0	29	0
McKinnon	5	25	5.0	17	0
Bennett	2	100	50.0	70t	1
Chavous	2	0	0.0	0	0
Williams	1	15	15.0	15	0
McCombs	1	14	14.0	14	0
McCleskey	1	1	1.0	1	0
Team	20	235	11.8	70t	1
Opponents	20	373	18.7	56t	4

#### **PUNT RETURNS**

	Ret.	FC	Yds.	Avg.	Long	TD
Metcalf	43	7	295	6.9	24	0
Team	43	7	295	6.9	24	0
<b>Opponents</b>	38	21	313	8.2	43	0

#### KICKOFF RETURNS

	No.	Yds.	Avg.	Long	TD
Metcalf	57	1,218	21.4	59	0
Pittman	4	84	21.0	22	0
Gedney	2	12	6.0	7	0
Team	63	1,314	20.9	59	0
Opponents	56	1,200	21.4	62	0

#### **PUNTING**

	No.	Yds.	Avg.	Net	ТВ	In20	) Lg	Blk.
Player	81 3	3,378	41.7	35.9	6	12	67	1
Team	823	,378	41.2	35.9	6	12	67	1
<b>Opponents</b>	753	,296	43.9	38.7	5	26	64	0

FIELD GOALS										
	1-19	20-29	30-39	40-49	50+					
Nedney	0-0	6-6	1-1	5-8	1-4					
Jacke	0-0	3-3	5-6	1-3	1-2					
Team	0-0	9-9	6-7	6-11	2-6					
Opponents	2-2	8-8	5-8	4-5	5-7					

#### **USUAL STARTING LINEUP**

Offense	Defense
WRRob Moore	LE Andre Wadsworth
LT Lomas Brown	LTEric Swann
<b>LG</b> Chris Dishman	Rashod Swinger
C Aaron Graham	RT Mark Smith
RG Lester Holmes	RESimeon Rice
RT James Dexter	<b>LLB</b> Jamir MIller
<b>TE</b> Johnny McWilliams	MLBRonald McKinnon
WRFrank Sanders	RLB Tony McCombs
<b>QB</b> Jake Plummer	LCB Aeneas Williams
FBLarry Centers	RCB Corey Chavous
<b>RB</b> Adrian Murrell	Tom Knight
KJoe Nedney	J.B. Brown
Chris Jacke	SS Tommy Bennett
	FSKwamie Lassiter
	Pat Tillman
	P Scott Player

#### **NOTES**

First postseason appearance since 1982, ending the NFL's longest playoff drought at 15 years ... first postseason berth in a non-strike season since 1975, first postseason victory since 1947, and first winning season and first 10-win campaign since 1984 ... eight NFC victories most since 1976 ... NFL record seven victories by three points or less, winning four on game-ending field goals ... seven of nine victories by 18 combined points earns "Wild Cards" nickname ... 45-point outburst at Washington Nov. 22 the Cards' best scoring output in 21 years ... seven of nine victories are QB Jake Plummer-led comebacks ... Plummer's three rushing touchdowns at Washington Nov. 22 the most by an NFL quarterback since the Saints' Archie Manning in 1977 ... RB Adrian Murrell becomes sixth player in NFL history to rush for over 1,000 yards for different teams in consecutive seasons ... WR Frank Sanders leads NFC (NFL runner-up) with 89 receptions ... FB Larry Centers becomes the Cardinals' career receiving leader ... eight defensive takeaways Oct. 11 vs. Chicago tie Seattle for NFL season best ... final three games provide largest viewing audiences in the history of three Phoenix television stations—the CBS, ABC, and FOX affiliates, respectively.

#### **FINAL NFC EAST STANDINGS**

Team	W	L	T	Pct.	Pts.	OP.				
Dallas	10	6	0	.625	381	275				
Arizona*	9	7	0	.563	325	378				
N.Y. Giants	8	8	0	.500	287	309				
Washington	6	10	0	.375	319	421				
Philadelphia	3	10	0	.188	161	344				
*Wild-card playoff qualifier										

	Att.	Comp.	Yds.	Comp. %	Yds./Att.	TD	TD%	Int.	Int. %	Long	Sack/Lost	Rating
Plummer	547	324	3,737	59.2	6.83	17	3.1	20	3.7	57	49/280	75.0
D. Brown	5	2	31	40.0	6.20	0	0.0	0	0.0	19	1/6	61.3
Team	552	326	3,768	59.1	6.83	17	3.1	20	3.6	57	50/286	74.9
Opponents	518	299	3,526	57.7	6.81	21	4.1	20	3.9	87t	39/250	76.0



#### 1999 (6-10) **HEAD COACH VINCE TOBIN**

	•••••			
Sept. 12	At Philadelphia	W	25-24	64,113
Sept. 19	At Miami	L	16-19	73,618
Sept. 27	San Francisco	L	10-24	70,993
Oct. 3	At Dallas	L	7-35	64,169
Oct. 10	N.Y. Giants	W	14-3	43,968
Oct. 17	Washington	L	10-24	51,789
Oct. 24	Open Date			
Oct. 31	New England	L	3-27	47,030
Nov. 7	At N.Y. Jets	L	7-12	77,857
Nov. 14	Detroit	W	23-19	41,924
Nov. 21	Dallas	W	13-9	64,773
Nov. 28	At N.Y. Giants	W	34-24	77,809
Dec. 5	Philadelphia	W	21-17	41,187
Dec. 12	At Washington	L	3-28	75,851
Dec. 19	Buffalo	L	21-31	59,509
Dec. 26	At Atlanta	L	14-37	47,074
Jan. 2	At Green Bay	L	24-49	59,818
		- 1	245–382	2
Home: 4-	-4 (421,173). Aw	ay:	2-6 (54	10,309).

#### **TEAM STATISTICS**

TEAM STATISTI	CS	
	Cards	Opp.
Total First Downs	254	301
Rushing	77	128
Passing	150	157
Penalty	27	16
3rd Down: Made/A		
3rd Down Pct.	32.6	40.5
4th Down: Made A	tt. 4/17	4/15
4th Down Pct.	23.5	26.7
Possession Average	27:10	32:51
Total Net Yards	4010	5422
Avg. Per Game	250.6	338.9
Total Plays	999	1,068
Total Plays Avg. Per Play Net Yards Rushing	4.0	5.1
Net Yards Rushing	1,207	2265
Avg. Per Game	5.4	141.6 542
Total Rushes	396	542
Net Yards Passing.	2803	3157
Avg. Per Game		
Sacked/Yards Lost		
Gross Yards	3.085	
Att./Completions	558/287	
Completion Pct.	51.4	59.6
Had Intercepted	30	17
Punts/Average	.94/42.0	89/42.4
Net Punting Averag	ie94/36.7	89/34.2
Penalties/Yards		
Fumbles/Balls Lost		
Touchdowns		
Rushing	13	17
Passing	11	
Returns	3	6
	_	O
SCORE BY PER		./ OT Dtc

	Q1	Q2	Ų3	Ų4	ΟI	Pts.
Team	19	97	50	79	0	245
Opponents	118	97	56	111	0	382

орронения			٠,		50 1.			502		
SCORING										
	TD	R	P	R	PAT	FG	S	Pts.		
Jacke	0	0	0	0	26/26	19/27	0	83		
Bates	9	9	0	0	0/0	0/0	0	54		
Moore	5	0	5	0	0/0	0/0	0	30		
Boston	2	0	2	0	0/0	0/0	0	12		
Pittman	2	2	0	0	0/0	0/0	0	12		
Plummer	2	2	0	0	0/0	0/0	0	12		
Cody	1	0	1	0	0/0	0/0	0	6		
Fredrickson	1	0	0	1	0/0	0/0	0	6		
Lassiter	1	0	0	1	0/0	0/0	0	6		
Makovicka	1	0	1	0	0/0	0/0	0	6		

#### **SCORING (CONT.)**

	TD	R	P	R	PAT	FG	S	Pts.
McWilliams	1	0	1	0	0/0	0/0	0	6
Sanders	1	0	1	0	0/0	0/0	0	6
Swann	1	0	0	1	0/0	0/0	0	6
Team	27	13	11	3	26/26	19/27	70	245
Opponents								382
2-Pt. Conversions: Team 0/ 1, Opponents 0/ 3								

#### SACKS

Rice 16.5, Swann 4, Burke 2.5, Fredrickson 2, Wadsworth 2, Drake 1, McKinnon 1, Ottis 1, Sapp 1, Swinger 1, Walz 1.

Team 33, Opponents 45

#### **RUSHING**

	No.	Yds.	Avg.	Long	TD
Murrell	193	553	2.9	22	0
Pittman	64	289	4.5	58t	2
Bates	72	202	2.8	16	9
Plummer	39	121	3.1	17	2
Brown	13	49	3.8	10	0
Makovicka	8	7	0.9	7	0
Tillman	1	4	4.0	4	0
Boston	5	0	0.0	7	0
Player	1	-18	-18.0	-18	0
Team	396	1,207	3.0	58t	13
Opponents	542	2,265	4.2	68t	17

#### RECEIVING

	No.	Yds.	Avg.	Long	TD
Sanders	79	954	12.1	63	1
Murrell	49	335	6.8	23	0
Boston	40	473	11.8	43	2
Moore	37	621	16.8	71	5
Hardy	30	222	7.4	23	0
Pittman	16	196	12.3	46	0
McWilliams	11	71	6.5	11	1
Makovicka	10	70	7.0	15	1
Cody	6	60	10.0	16	1
Bates	5	34	6.8	18	0
McCullough	3	45	15.0	31	0
McKinley	1	4	4.0	4	0
Геат	287	3,085	10.7	71	11
Opponents	294	3,386	11.5	77t	25

#### **INTERCEPTIONS**

	No.	Yds.	Avg.	Long	TD
Lassiter	2	110	55.0	78t	1
Fredrickson	2	57	28.5	34t	1
Knight	2	16	8.0	16	0
Tillman	2	7	3.5	6	0
Williams	2	5	2.5	8	0
Swann	1	42	42.0	42t	1
Wadsworth	1	23	23.0	23	0
Bennett	1	13	13.0	13	0
McCleskey	1	2	2.0	2	0
Chavous	1	1	1.0	1	0
Drake	1	0	0.0	0	0
McKinnon	1	0	0.0	0	0
Team	17	276	16.2	78t	3
Opponents	30	336	11.2	59t	2

### PUNT RETURNS

	Ret.	FC	Yds.	Avg.	Long	TD
Cody	32	12	373	11.7	31	0
Boston	7	0	62	8.9	43	0
Pittman	4	0	16	4.0	7	0
Knight	3	1	38	12.7	27	0
McCleskey	1	0	0	0.0	0	0
Team	47	13	489	10.4	43	0
<b>Opponents</b>	53	16	340	6.4	36	0

#### **KICKOFF RETURNS**

	No.	Yds.	Avg.	Long	TD
Bates	52	1,231	23.7	68	0
Cody	4	76	19.0	29	0
Tillman	3	33	11.0	18	0
Pittman	2	31	15.5	22	0
Dishman	1	9	9.0	9	0
Lassiter	1	13	13.0	13	0
Makovicka	1	10	10.0	10	0
Team	64	1,403	21.9	68	0
<b>Opponents</b>	59	1,224	20.7	88t	2

#### **PUNTING**

	No.	Yds.	Avg.	Net	TB	In20	Lg	Blk.
Player	94 3	,948	42.0	36.7	8	18	60	0
Team	943,	948	42.0	36.7	8	18	60	0
<b>Opponents</b>	893.	775	42.4	34.2	12	23	69	0

FIELD GOALS									
	1-19	20-29	30-39	40-49	50+				
Jacke	0-0	5-5	10-12	4-7	0-3				
Team	0-0	5-5	10-12	4-7	0-3				
Opponents	0-0	5-7	6-6	4-8	1-3				

#### **USUAL STARTING LINEUP**

Offense .	Defense
WRRob Moore	LE . Andre Wadsworth
LT Matt Joyce	Brad Ottis
L.J. Shelton	LTRashod Swinger
LGChris Dishman	RTJerry Drake
Matt Joyce	RE Simeon Rice
CAaron Graham	LLB. Rob Fredrickson
RGLester Holmes	MLBRonald McKinnon
RT Anthony Clement	RLBZack Walz
TETerry Hardy	LCB . Aeneas Williams
WR Frank Sanders	RCB Tom Knight
QB Jake Plummer	SSTommy Bennett
FBJoel Makovicka	FS Kwamie Lassiter
RB Adrian Murrell	PScott Player
KChris Jacke	3

#### **NOTES**

RB Mario Bates' nine rushing touchdowns a team best since 1993 ... K Chris Jacke's 31-yard game-winning field goal in season-opener at Philadelphia makes him the first NFL kicker to win four consecutive regular-season games with walk-off three-pointers ... Mac Cody's 11.7-yard punt-return average leads NFC ... WR Frank Sanders' 13 receptions in finale at Green Bay most by a Card since 1962 ... RB Michael Pittman logs 133 rushing yards against Detroit in first career start ... MLB Ronald McKinnon becomes first Cardinal to crack 200-tackle plateau (223 total stops) ... OLB Rob Fredrickson sets franchise modern-day record with 22 total tackles vs. N.Y. Jets and becomes first Card linebacker to return an interception for a touchdown since 1987.

#### **FINAL NFC EAST** STANDINGS

SIMIDIN								
Team	W	L	Т	Pct.	Pts.	0P		
Washington	10	6	0	.625	443	377		
Dallas*	8	8	0	.500	352	276		
N.Y. Giants	7	9	0	.438	299	358		
Arizona	6	10	0	.375	245	382		
Philadelphia	5	11	0	.313	272	357		
*Wild-card playoff qualifier								

	Att.	Comp.	Yds.	Comp. %	Yds./Att.	TD	TD%	Int.	Int. %	Long	Sack/Lost	Rating
Plummer	381	201	2,111	52.8	5.54	9	2.4	24	6.3	63	27/152	50.8
Brown	169	84	944	49.7	5.59	2	1.2	6	3.6	71	18/130	55.9
Greisen	6	1	4	16.7	0.67	0	0.0	0	0.0	4	0/0	39.6
Pittman	1	1	26	100.0	26.00	0	0.0	0	0.0	26	0/0	118.8
Sanders	1	0	0	0.0	0.00	0	0.0	0	0.0	0	0/0	39.6
Team	558	287	3,085	51.4	5.53	11	2.0	30	5.4	71	45/282	52.2
Opponents	493	294	3,386	59.6	6.87	25	5.1	17	3.4	77t	33/229	82.9



# 2000 (3-13) HEAD COACH VINCE TOBIN (7 GAMES) HEAD COACH DAVE MCGINNIS

(9 GA	MES)		
Sept. 3	At N.Y. Giants	L	16-21 77,434
Sept. 10	Dallas	W	32-3158,303
Sept. 17	Open Date		
Sept. 24	Green Bay	L	3-2969,568
0ct. 1	At San Francisco	L	20-27 66,985
Oct. 8	Cleveland	W	29-2139,148
Oct. 15	Philadelphia	L	14-3336,590
Oct. 22	At Dallas	L	7-48 62,981
Oct. 29	New Orleans	L	10-2135,016
Nov. 5	Washington	W	16-1544,723
Nov. 12	At Minnesota	L	14-31 64,223
Nov. 19	At Philadelphia	L	9-34 65,356
Nov. 26	N.Y. Giants	L	7-3138,909
Dec. 3	At Cincinnati	L	13-24 50,289
Dec. 10	At Jacksonville	L	10-44 53,472
Dec. 17	Baltimore	L	7-1337,452
Dec. 24	At Washington	L	3-20 65,711
			210-443
Home: 3-	-5 (359,709). Awa	ay:	0-8 (506,451).

#### **TEAM STATISTICS**

TEAM STATISTIC	S	
	Cards	Opp.
Total First Downs	253	345
Rushing	71	149
Passing	156	
Penalty 3rd Down: Made/Att.	26	21
3rd Down: Made/Att.	75/199	105/222
3rd Down Pct.	37.7	47.3
4th Down: Made Att.	8/27	10/15
4th Down Pct.	29.6	66.7
4th Down Pct. Possession Average	. 26:32	33:28
Total Net Yards	. 4,528	5,737
Average Per Game	283.0	358.6
Total Plays	932	
Average Per Play		
Net Yards Rushing		
Average Per Game	79.9	163.1
Total Rushes	343	
Net Yards Passing		
Average Per Game		
Sacked/Yards Lost		
Gross Yards	3,478	3,263
Att./Comp./Pct.554/3		
Had Intercepted		10
Punts/Average6	5/44.2	59/41.1
Penalties/Yards9		
Fumbles/Ball Lost		
Touchdowns		
Rushing	6	29
Passing	16	19
Returns	2	4
SCORE BY PERIO	DD	

#### **SCORE BY PERIOD**

	Q1	Q2	Q3	<b>Q</b> 4	OT.	Pts.
Team	30	48	57	75	0	210
Opponents	114	130	95	104	0	443

#### SCORING

	TD	R	P	R	PAT	FG	S	Pts.
Blanchard	0	0	0	0	18/19	16/23	0	66
Boston	7	0	7	0	0/0	0/0	0	42
Pittman	6	4	2	0	0/0	0/0	0	36
Sanders	6	0	6	0	0/0	0/0	0	36
Jones	2	2	0	0	0/0	0/0	0	12
Hardy	1	0	1	0	0/0	0/0	0	6
Jenkins	1	0	0	1	0/0	0/0	0	6
Team	24				18/19			
<b>Opponents</b>	52	29	19	4	50/51	27/34	0	443
2-Pt. Conversions: Team 0/5, Opponents 0/1								

#### SACKS

Rice 7.5, McKinnon 4, Smith 3, Folston 2, Maddox 1.5, Tillman 1.5, Fredrickson 1, Issa 1, Knight 1, Ottis 1, Wadsworth 1, Davis 0.5.

Team 25.0, Opponents 35.0

#### RUSHING

1100111110	•				
	No.	Yds.	Avg.	Long	TD
Pittman	184	719	3.9	29	4
Jones	112	373	3.3	29	2
Plummer	37	183	4.9	24	0
Boston	3	9	3.0	24	0
Makovicka	3	8	2.7	7	0
Greisen	1	1	1.0	1	0
Dave Brown	1	0	0.0	0	0
Jenkins	1	-4	-4.0	-4	0
Player	1	-11	-11.0	-11	0
Team	343	1,278	3.7	29	6
<b>Opponents</b>	579	2,609	4.5	78t	29

#### **RECEIVING**

	No.	Yds.	Avg.	Long	TD
Pittman	73	579	7.9	36t	2
Boston	71	1,156	16.3	70t	7
Sanders	54	749	13.9	53t	6
Jones	32	208	6.5	20	0
Hardy	27	160	5.9	13	1
Jenkins	17	219	12.9	34	0
Cody	17	212	12.5	24	0
Gedney	10	75	7.5	24	0
Makovicka	6	18	3.0	5	0
Mitchell	5	80	16.0	42	0
McKinley	2	13	6.5	9	0
C. Williams	1	5	5.0	5	0
Team	316	3,478	11.0	70t	16
<b>Opponents</b>	295	3,263	11.1	65t	19

#### **INTERCEPTIONS**

	No.	Yds.	Avg.	Long	TD
A. Williams	5	102	20.4	48	0
Tillman	1	30	30.0	27	0
Lassiter	1	11	11.0	11	0
Fredrickson	1	8	8.0	8	0
Chavous	1	0	0.0	0	0
Walz	1	0	0.0	0	0
Team	10	151	15.1	48	0
Opponents	24	383	16.0	45	2

#### **PUNT RETURNS**

	Ret.	FC	Yds.	Avg.	Long	TD
Cody	31	11	222	7.2	25	0
Jenkins	1	0	1	1.0	1	0
Team	32	11	223	7.0	25	0
<b>Opponents</b>	37	18	347	9.4	64t	2

#### **KICKOFF RETURNS**

	No.	Yds.	Avg.	Long	TD
Jenkins	82	2,186	26.7	98t	1
Bennett	1	17	17.0	17	0
Cody	1	18	18.0	18	0
McKinley	1	20	20.0	20	0
McKinnon	1	9	9.0	9	0
Barrett	0	46	0.0	41	0
Team	86	2,296	26.7	98t	1
Opponents	46	827	18.0	40	

#### **PUNTING**

	No.	Yds.	Avg.	Net	TB	In20	) Lg	Blk.
Player	65 2	,871	44.2	37.3	5	17	55	0
Team	652,	871	44.2	37.3	5	17	55	0
<b>Opponents</b>	592,	422	44.1	35.2	6	15	61	0

#### **FIELD GOALS**

	1-19	20-29	30-39	40-49	50+
Blanchard	1-1	2-2	9-11	2-5	2-4
Team	1-1	2-2	9-11	2-5	2-4
Opponents	0-0	7-7	10-12	8-12	2-3

#### **USUAL STARTING LINEUP**

Defense
LE Brad Ottis
Andre Wadsworth
LT Russell Davis
Tony McCoy
RT Mark Smith
Mao Tosi
RE Simeon Rice
LLB Ray Thompson
MLB Ronald McKinnon
RLB Rob Fredrickson
LCB Aeneas Williams
RCB Tom Knight
SSPat Tillman
FS Kwamie Lassiter
KScott Player

#### **NOTES**

Defensive coordinator Dave McGinnis replaces Head Coach Vince Tobin on an interim basis after seven games ... McGinnis is named permanent head coach Dec. 18 ... Maricopa Co. voters approve new multipurpose stadium on Election Day, Nov. 7 ... 109 starter games lost by injuries to 17 players ... fewest victories and lowest winning percentage since 1959 ... CB Aeneas Williams appears in 160th consecutive game to end season, the longest streak by a position player in franchise history ... he also authors a 104-yard fumble return for a touchdown Nov. 5 vs. Washington to equal the NFL record ... SS Pat Tillman (224) and middle MLB Ronald McKinnon (208) become the first pair of Cards to crack 200 single-season total tackles ... McKinnon also becomes the first Card to register 200plus total tackles in consecutive seasons ... WR MarTay Jenkins sets NFL single-season records with 82 kickoff returns for 2,186 yards ... Jenkins posts Cards' first kickoff return for a touchdown in 21 years Nov. 12 at Minnesota ... QB Jake Plummer becomes the fastest Cardinal to 10,000 career passing yards in his 47th NFL game Nov. 5 vs. Washington.

### FINAL NFC EAST STANDINGS

Team	W	L	Τ	Pct.	Pts.	0P			
N.Y. Giants#	12	4	0	.750	328	246			
Philadelphia*	11	5	0	.688	351	245			
Washington	8	8	0	.500	281	269			
Dallas	5	11	0	.313	294	361			
Arizona	3	13	0	.188	210	443			
#Top NFL playoff seed									
*Wild-card playe	*Wild-card playoff qualifier								

	Att.	Comp.	Yds.	Comp. %	Yds./Att.	TD	TD%	Int.	Int. %	Long	Sack/Lost	Rating
Plummer	475	270	2,946	56.8	6.20	13	2.7	21	4.4	70t	22/151	66.0
Brown	69	40	467	58.0	6.77	2	2.9	3	4.3	44t	10/53	70.1
Greisen	10	6	65	60.0	6.50	1	100.0	0	0.0	26t	3/24	112.5
Player	0	0	0	0.0	0.0	0	0.0	0	0.0	0	1/11	0.0
Team	554	316	3,478	57.0	6.28	16	2.9	24	4.3	70t	36/239	67.4
Opponents	458	295	3.263	64.4	7.12	19	4.1	10	2.2	65t	36/239	90.2



### 2001 (7-9)

#### **HEAD COACH DAVE MCGINNIS**

Sept. 9 Open Date
Sept. 16 At Washington (Postponed to 1/6/02.

3cpt. 10	At Mashington (		tponcu t	.0 1/0/02,
	national tragedy)	)		
Sept. 23	<b>Denver Broncos</b>	L	17-38	47,239
Sept. 30	Atlanta Falcons	L	14-34	23,790
Oct. 7	At Philadelphia	W	21-20	66,360
Oct. 14	At Chicago	L	13-20	66,944
Oct. 21	Kansas City	W	24-16	29,983
Oct. 28	At Dallas	L	3-17	63,114
Nov. 4	Philadelphia	L	7-21	27,290
Nov. 11	<b>New York Giants</b>	i L	10-17	33,107
Nov. 18	Detroit Lions	W	45-38	24,363
Nov. 25	At San Diego	W	20-17	49,398
Dec. 2	At Oakland	W	34-31	(OT) 46,601
Dec. 9	Washington	L	10-20	36,642
Dec. 15	At N.Y. Giants	L	13-17	77,913
Dec. 23	Dallas	W	17-10	40,881
Dec. 30	At Carolina	W	30-7	72,025
Jan. 6	At Washington	L	17-20	61,721
	-		295-343	3
Home: 3-	5 (263,295). Awa	ıy:	4-4 (50	4,076).

#### TEAM STATISTICS

5	
Cards	Opp.
277	319
77	124
177	179
23	16
10/20	12/24
50.0	50.0
	32:15
4898	5685
306.1	355.3
955	1,071
1449	2087
90.6	130.4
3449	3598
215.6	224.9
29/204	19/128
3,653	3,726
04/57.8	556/337/60.6
14	17
7/41.0	75/43.3
72/620	110/980
.26/13	27/7
33	39
10	10
18	26
5	3
	277 77 77 77 77 77 23 .57/196 29.1 10/20 50.0 . 27:45 4898 306.1 955 5.1 1449 90.6 400 3449 215.6 29/204 3,653 804/57.8 14 7/41.0 72/620 33 10 18

#### **SCORE BY PERIOD**

	Q1	Q2	Q3	<b>Q</b> 4	OT.	Pts.
Team	51	110	30	101	3	295
Opponents	57	114	72	100	0	343

#### **SCORING**

	TD	R	PR	PAT	FG	S	Pts.
Gramatica	0	0	0 0	25/25	16/20	0	73
Boston	8	0	8 0	0/0	0/0	0	48
Jones	5	5	0 0	0/0	0/0	0	30
Pittman	5	5	0 0	0/0	0/0	0	30
Oglesby	0	0	0 0	7/7	5/6	0	22
Jenkins	3	0	3 0	0/0	0/0	0	18
Hardy	2	0	2 0	0/0	0/0	0	12
McKinnon	2	0	0 2	0/0	0/0	0	12
Mitchell	2	0	2 0	0/0	0/0	0	12
Sanders	2	0	2 0	0/0	0/0	0	12
Makovicka	1	0	1 0	0/0	0/0	0	6
Vanden Bosch	1	0	0 1	0/0	0/0	0	6
Wakefield	1	0	0 1	0/0	0/0	0	6
Wilson	1	0	0 1	0/0	0/0	0	6

#### **SCORING (CONT.)**

	TD	R	P	R	PAT	FG	S	Pts.
Plummer	0	0	0	0	0/0	0/0	0	2
Team	33	10	18	5	32/32	21/26	50	295
Opponents	39	10	26	3	36/36	23/32	20	343
2-Pt. Conver	sion	s: P	lum	ımı	er. Tean	ı 1/ 1	,	
Opponents 2	/ 3					,		

#### **SACKS**

Fredrickson 4.0, Wakefield 2.5, Burke 2.0, R. Davis 2.0, McKinnon 2.0, Lassister 1.0, Sanyika 1.0, Tosi 1.0, Walz 1.0, Bell 0.5, Hill 0.5, Thompson 0.5, Vanden Bosch 0.5, Wilson 0.5. Team 19.0, Opponents 29.0

#### **RUSHING**

1100111110					
	No.	Yds.	Avg.	Long	TD
Pittman	241	846	3.5	42	5
Jones	112	380	3.4	21	5
Plummer	35	163	4.7	21	0
Boston	5	35	7.0	17	0
Makovicka	1	19	19.0	19	0
Jenkins	3	4	1.3	16	0
Gruttadauria	1	1	1.0	1	0
McKinley	1	1	1.0	1	0
Player	1	0	0.0	0	0
Team	400	1,449	3.6	42	10
Opponents	496	2,087	4.2	41	10

### RECEIVING

No.	Yds.	Avg.	Long	TD
98	1,598	16.3	61t	8
42	264	6.3	27	0
41	618	15.1	68t	2
32	518	16.2	53	3
25	196	7.8	24t	2
21	151	7.2	18	0
16	95	5.9	25	1
11	79	7.2	13	2
9	44	4.9	16	0
8	80	10.0	16	0
1	10	10.0	10	0
304	3,653	12.0	68t	18
337	3,726	11.1	79t	26
	98 42 41 32 25 21 16 11 9 8 1	98 1,598 42 264 41 618 32 518 25 196 21 151 16 95 11 79 9 44 8 80 1 10 304 3,653	98 1,598 16.3 42 264 6.3 41 618 15.1 32 518 16.2 25 196 7.8 21 151 7.2 16 95 5.9 11 79 7.2 9 44 4.9 8 80 10.0 1 10 10.0 304 3,653 12.0	98 1,598 16.3 61t 42 264 6.3 27 41 618 15.1 68t 32 518 16.2 53 25 196 7.8 24t 21 151 7.2 18 16 95 5.9 25 11 79 7.2 13 9 44 4.9 16 8 80 10.0 16 1 10 10.0 10 304 3,653 12.0 68t

#### **INTERCEPTIONS**

	No.	Yds.	Avg.	Long	TD
Lassiter	9	80	8.9	25	0
Wilson	2	97	48.5	61t	1
Barrett	2	30	15.0	23	0
Knight	1	43	43.0	43	0
McKinnon	1	24	24.0	24	1
Wakefield	1	20	20.0	20	1
Chavous	1	0	0.0	0	0
Team	17	294	17.3	61t	3
Opponents	14	157	11.2	43	1

#### **PUNT RETURNS**

	Ret.	FC	Yds.	Avg.	Long	TD
Jackson	40	0	461	11.5	55	0
Lassiter	3	1	11	3.7	10	0
Team	43	1	472	11.0	55	0
Opponents	48	17	481	10.0	45	0

#### **KICKOFF RETURNS**

	No.	Yds.	Avg.	Long	TD
Jenkins	49	1,120	22.9	70	0
Pittman	6	161	26.8	44	0
Shipp	6	118	19.7	26	0
Jackson	2	46	23.0	24	0
Burke	1	15	15.0	15	0
Bush	1	9	9.0	9	0
Makovicka	1	7	7.0	7	0
McKinley	1	11	11.0	11	0
Team	67	1,487	22.2	70	0
<b>Opponents</b>	53	967	18.2	94t	1

#### **PUNTING**

	No.	Yds.	Avg.	Net	TB:	[n20	Lg	Blk.
Player	67 2	,779	41.5	33.8	7	17	58	0
Stanley	19	751	39.5	34.2	1	4	54	0
Gramatica	1	41	41.0	19.0	0	0	41	0
Team	873	,571	41.0	33.7	8	21	58	0
<b>Opponents</b>	753	,251	43.3	34.1	11	22	64	0

#### **FIELD GOALS**

044----

	1-19	20-29	30-39	40-49	50+
Gramatica	1-1	7–7	3-4	4-7	1-1
Oglesby	1-1	2-2	1-2	1-1	0-0
Team	2-2	9-9	4-6	5-8	1-1
Opponents	0-0	7-9	8-9	7-12	1-2

Defense

#### **USUAL STARTING LINEUP**

Offense	Defense
WR David Boston	LEFred Wakefield
LTL.J. Shelton	Jabari Issa
LG Pete Kendall	LTRussell Davis
Chris Dishman	RT Barron Tanner
C Mike Gruttadauria	RE Thomas Burke
RG Leonard Davis	Kyle Vanden Bosch
RT Anthony Clement	LLBRay Thompson
TE Steve Bush	MLB Ronald McKinnon
Terry Hardy	RLB Rob Fredrickson
Tywan Mitchell	LCB David Barrett
WRFrank Sanders	Tom Knight
QBJake Plummer	RCB Corey Chavous
FB Joel Makovicka	SS Pat Tillman
RB Michael Pittman	Justin Lucas
	FSKwamie Lassiter

#### **NOTES**

Dave McGinnis fields NFL's youngest team and its largest offensive line in first season as head coach ... national tragedy Sept. 11 delays season opening ... 17 points separate Arizona from 8-0 second-half record ... 3-1 vs. AFC equals franchise best ... 45 points Nov. 18 vs. Detroit a 332-game high (1977) ... 29 quarterback sacks allowed the franchise's second fewest in 16-game season (1978) ... WR David Boston leads NFL and sets Arizona single-season records with 1,598 receiving yards and nine 100-yard games and becomes second youngest NFL player to eclipse 1,500 receiving yards ... QB Jake Plummer posts 13th, 14th, 15th, and 16th career comebacks  $\dots$  Plummer and Giant Kerry Collins the only NFL signal-callers to take every snap ... WR Frank Sanders makes 100th NFL start ... 14 different starting combinations on defense ... 343 opponent points fewest allowed since 1994 (267) ... Cards' defense scores five touchdowns for fifth time since 1960 (1995, '87, '64, '61) ... MLB Ronald McKinnon becomes first Card in 178 games to record defensive touchdowns in consecutive contests ... FS Kwamie Lassiter's nine interceptions lead NFL safeties ... rookie K Bill Gramatica sets team rookie records with 14 field goals and 50-yard three-pointer.

#### **FINAL NFC EAST** STANDINGS

Team	W	L	T	Pct.	Pts.	0P
Philadelphia	11	5	0	.688	343	208
Washington	8	8	0	.500	256	303
N.Y. Giants	7	9	0	.438	294	321
Dallas	7	9	0	.438	295	343
Arizona	5	11	0	.313	246	338

PASSING	Att.	Comp.	Yds.	Comp. %	Yds./Att.	TD	TD%	Int.	Int. %	Long	Sack/Lost	Rating
Plummer	525	304	3,653	57.9	6.96	18	3.4	14	2.7	68t	29/204	79.6
Sanders	1	0	0	0.0	0.0	0	0.0	0	0.0	0	0/0	39.6
Team	526	304	3,653	57.8	6.94	18	3.4	14	2.7	68t	29/204	79.5
Opponents	556	337	3,726	60.6	6.70	26	4.7	17	3.1	79t	19/128	83.4



### 2002 (5-11)

## HEAD COACH DAVE MCGINNIS Sept. 8 At Washington L 23-31 85,140 Sept. 15 At Seattle W 24-13 63 104

Sept. 15 At Seattle W 24-13 63,104 Sept. 22 San Diego L 15-23 26,827 Sept. 29 N.Y. Giants W 21-7 23,312 Oct. 6 At Carolina W 16-13 72,286 Oct. 13 Open Date W 9-6 (OT) 56,956 Oct. 20 Dallas Oct. 27 At San Francisco L 28–38

Nov. 3 St. Louis L 14–27 67,173 43,654

Nov. 10 Seattle L 6-27 **25,435** 64,990 Nov. 17 At Phila. L 14-38 Nov. 24 Oakland L 20-41 52,501 Dec. 1 At Kansas City 0-49 77,809 Dec. 8 Detroit W 23-20 (OT)21,292 Dec. 15 At St. Louis L 28-30 65,939

L 14-17

L <u>7-37</u>

262-417

39,439

75,164

Home: 3-5 (289,416). Away: 2-6 (571,605).

#### **TEAM STATISTICS**

Dec. 21 San Francisco

Dec. 29 At Denver

	Cards	Opp.
Total First Downs	274	335
Rushing	94	117
Passing	148	196
Penalty	32	22
3rd Down Made/Att.	99/230	90/212
3rd Down Pct.	43.0	46.7
4th Down: Made/Att	t. 4/13	7/15
4th Down Pct. Possession Avg	28:41	31:19
Total Net Yards	4563	6020
	285.2	
Total Plays	1,003	1,046
Avg. Per Play	4.5	
Net Yards Rushing		
	113.9	134.1
Total Rushes	414	
Net Yards Passing		
Avg. Per Game	171.3	
Sacked/Yards Lost		
Gross Yards	3,038	
Att./Completions 5		
Completion Pct.	53.1	
Had Intercepted	22	17
Punts/Average8	39/43.4	65/42.0
Net Punting Average	89/35.0	0 65/36.8
Penalties/Yards		
Fumbles/Ball Lost		
Touchdowns		
Rushing	10	17
Passing	18	29
Returns	3	4

#### **SCORE BY PERIOD**

	Q1	Q2	Q3	Q4	OT	Pts.
Team	40	85	41	90	6	262
Opponents	109	158	70	80	0	417

#### **SCORING**

	TD	R	PR	PAT	FG	S	Pts
Gramatica	0	0	0 0	29/29	15/21	. 0	74
Shipp	9	6	3 0	0/0	0/0	0	54
Kasper	3	0	3 0	0/0	0/0	0	18
Makovicka	3	0	3 0	0/0	0/0	0	18
Sanders	2	0	2 0	0/0	0/0	0	14
Jenkins	2	0	1 1	0/0	0/0	0	12
T. Jones	2	2	0 0	0/0	0/0	0	12
Lucas	2	0	0 2	0/0	0/0	0	12
Plummer	2	2	0 0	0/0	0/0	0	12
Boston	1	0	1 0	0/0	0/0	0	6
Bush	1	0	1 0	0/0	0/0	0	6
Jackson	1	0	1 0	0/0	0/0	0	6
F. Jones	1	0	1 0	0/0	0/0	0	6
McAddley	1	0	1 0	0/0	0/0	0	6

#### **SCORING (CONT.)**

	TD	R	P	R	PAT	FG	S	Pts.
Poole	1	0	1	0	0/0	0/0	0	6
Team	31	10	18	3	29/29	15/21	Ι0	262
<b>Opponents</b>	50	17	29	4	49/49	22/29	1 (	417
2-Pt. Conver	2-Pt. Conversions: Sanders.							
Team 1/2.0	)nnc	ner	nts (	١/	1			

#### SACKS

Vanden Bosch 3.5, Thompson 2, Bell 2, R. Davis 2, Tanner 2, Wakefield 2, Bryant 1.5, Wilson 1.5, Fredrickson 1, Hill 1, Woods 0.5.

Team 21, Opponents 41

#### RUSHING

1100111110					
	No.	Yds.	Avg.	Long	TD
Shipp	188	834	4.4	56	6
T. Jones	138	511	3.7	58t	2
Plummer	46	283	6.2	34t	2
Anderson	24	65	2.7	14	0
Makovicka	5	54	10.8	22	0
Boston	2	29	14.5	22	0
McCown	1	20	20.0	20	0
Kasper	3	19	6.3	9	0
Jenkins	3	6	2.0	10	0
Sanders	3	2	0.7	5	0
Player	1	0	0.0	0	0
Team	414	1,823	4.4	58t	10
Opponents	490	2,146	4.4	59	17

#### RECEIVING

RECEIVING										
	No.	Yds.	Avg.	Long	TD					
F. Jones	44	358	8.1	24	1					
Shipp	38	413	10.9	80t	3					
Sanders	34	400	11.8	37	2					
Boston	32	512	16.0	34	1					
McAddley	25	362	14.5	42	1					
Jenkins	21	250	11.9	65t	1					
T. Jones	20	113	5.7	17	0					
Bush	19	121	6.4	13	1					
Kasper	15	180	12.0	24	3					
Makovicka	15	81	5.4	17	3					
Poole	13	108	8.3	15	1					
Jackson	5	42	8.4	11t	1					
Soliday	4	39	9.8	16	0					
Andrson	3	36	12.0	12	0					
Gilmore	1	14	14.0	14	0					
Starkey	1	7	7.0	7	0					
Plummer	1	2	2.0	2	0					
Team	291	3,038	10.4	80t	18					
Opponents	335	4,005	12.0	78t	29					

#### **INTERCEPTIONS**

	No.	Yds.	Avg.	Long	TD
Wilson	4	35	8.8	35	0
Barrett	3	40	13.3	22	0
Lucas	2	80	40.0	38t	2
Lassiter	2	7	3.5	7	0
Hill	2	4	3.5	7	0
Starks	2	4	2.0	3	0
Tanner	1	17	17.0	17	0
Rhinehart	1	0	0.0	0	0
Team	17	186	10.9	38t	2
Opponents	22	303	13.8	50	1

#### **PUNT RETURNS**

	Ret.	FC	Yds.	Avg.	Long	TD
Jackson	31	4	182	5.9	22	0
Lassiter	4	0	21	5.3	10	0
Rhinehart	1	0	18	18.0	18	0
Team	36	4	221	6.1	22	0
<b>Opponents</b>	42	18	547	13.0	90t	3

#### **KICKOFF RETURNS**

	No.	Yds.	Avg.	Long	TD
Kasper (NFL)	55	1,300	23.6	56	0
Kasper (AZ)	32	722	22.6	40	0
Jenkins `	20	559	28.0	95t	1
Anderson	12	227	18.9	27	0
Shipp	6	120	20.0	29	0
Bush	2	24	12.0	13	0
Makovicka	2	30	15.0	18	0

#### **KICKOFF RETURNS (CONT.)**

	No.	Yds.	Avg.	Long	TD
McAddley	2	45	22.5	25	0
Young	2	22	11.0	12	0
Banks	1	18	18.0	18	0
Burke	1	15	15.0	15	0
Morgan	1	15	15.0	15	0
Team	81	1,797	22.2	95t	1
Opponents	58	1,407	24.3	55	0

#### **PUNTING**

	No.	Yds.	Avg.	Net	TB	In20	Lg	Blk.
Player	88 3	,864	43.9	35.0	10	28	58	1
Team	883	,864	43.9	35.0	10	28	58	1
<b>Opponents</b>	652	730	42.0	36.8	6	25	65	0

#### **FIELD GOALS**

	1-19	20-29	30-39	40-49	50+
Gramatica	0-0	6-7	2-2	6-8	1-4
Team	0-0	6-7	2-2	6-8	1-4
Onnonents	1_1	8-8	6-7	5-10	2-3

#### **USUAL STARTING LINEUP**

Offense	Defense
WR David Boston	LE Fred Wakefield
Jason McAddley	LT Russell Davis
LTL.J. Shelton	RT Barron Tanner
LG Pete Kendall	Marcus Bell
CMike Gruttadauria	Wendell Bryant
Jason Starkey	RE. Kyle Vanden Bosch
RGChris Dishman	LLB Ray Thompson
RT Leonard Davis	MLB Ronald McKinnon
TE Freddie Jones	RLBRob Fredrickson
WR Frank Sanders	LCB Duane Starks
Kevin Kasper	Renaldo Hill
QB Jake Plummer	RCB David Barrett
FBSteve Bush	SS Adrian Wilson
RB Thomas Jones	FS Kwamie Lassiter
Marcel Shipp	PScott Player
	•

#### NOTES

K...... Bill Gramatica

Cards join NFC West Division after 32 seasons in the NFC East ... first 3-2 start since 1991, first 4-2 getaway since 1988 precede injury siege ... 95 starter and replacement starter games lost to injury, most on offense ... 41 players start games ... Freddie Jones first tight end to lead team in receptions since 1973 ... RB Marcel Shipp rushing leader (834 yards) in only six starts plus 80-yard touchdown reception at St. Louis, Cards' longest play from scrimmage since 1988 ... MLB Ronald McKinnon leads Arizona in tackles for fourth consecutive season ... FS Adrian Wilson intercepts three passes against Dallas to share NFL single-game high ... Arizona beats Dallas 9-6 without a touchdown, a franchise first in 123 games ... the Cards' 49-0 loss at Kansas City the most one-sided setback in franchise history, their first shutout in 105 games, and the largest margin in the NFL since 1989 ... final political hurdles cleared to begin construction of new stadium in Glendale in west suburban Maricopa County ... S Pat Tillman declines new multi-year contract offer to join U.S. Army and enter Army Ranger training.

## FINAL NFC WEST STANDINGS

ieam	VV	L	- 1	PCT.	Pts.	U٢	
San Francisco	10	6	0	.625	367	351	
St. Louis	7	9	0	.438	316	369	
Seattle	7	9	0	.438	355	369	
Arizona	5	11	0	.313	262	417	

	Att.	Comp.	Yds.	Comp. %	Yds./Att.	TD	TD%	Int.	Int. %	Long	Sack/Lost	Rating
Plummer	530	284	2,972	53.6	5.61	18	3.4	20	3.8	80t	36/248	65.7
McCown	18	7	66	38.9	3.67	0	0.0	2	1.1	26	5/50	10.2
Team	548	291	3,038	53.1	5.54	18	3.3	22	4.0	80t	41/298	63.7
Opponents	535	335	4,005	62.6	7.49	29	5.4	17	3.2	78t	21/131	90.3



### 2003 (4-12) HEAD COACH DAVE MCGINNIS

HEAD	COACH DA	•••		0111110
Sept. 7	At Detroit	L	24-42	60,691
Sept. 14	Seattle	L	0-38	23,127
Sept. 21	Green Bay	W	20-13	58,784
Sept. 28	At St. Louis	L	13-37	65,758
Oct. 5	At Dallas	L	7-24	63,601
Oct. 12	Baltimore	L	18-26	24,193
Oct. 19	Open Date			
Oct. 26	San Francisco	W	16-13	(OT) 40,824
Nov. 2	Cincinnati	W	17-14	23,531
Nov. 9	At Pittsburgh	L	15-28	59,520
Nov. 16	At Cleveland	L	6-44	72,908
Nov. 23	St. Louis	L	27-30	(OT) 42,089
Nov. 30	At Chicago	L	3-28	61,550
Dec. 7	At San Francisco	L	14-50	66,975
Dec. 14	Carolina	L	17-20	23,217
Dec. 21	At Seattle	L	10-28	64,899
Dec. 29	Minnesota	W	18-17	52,734
			225-452	)
Home: 4-	-4 (288,499). Aw	ay:	0-8 (51	15,902).
		_		

#### **TEAM STATISTICS**

TEAM STATISTIC	CS	
	Cards	Opp.
Total First Downs	256	326
Rushing	80	120
Passing	147	184
Penalty	29	22
3rd Down Made/Att	. 83/222	92/199
3rd Down Pct.	37.4	46.2
4th Down: Made/At	tt. 10/22	3/8
4th Down Pct.	45.5	37.5
4th Down Pct. Possession Avg	29:41	30:19
Total Net Yards	4490	5504
Avg. Per Game	280.6	344.0
Total Plays	981	993
Avg. Per Play	4.6	5.5
Net Yards Rushing.	1531	1915
Avg. Per Game	95.7	119.7
Total Rushes	403	
Net Yards Passing	2959	3589
Avg. Per Game	184.9	224.3
Sacked/Yards Lost	44/306	21/97
Gross Yards	3,265	3,686
Att./Completions	534/303	497/311
Completion Pct.	56.7	62.6
Had Intercepted	22	13
Punts/Average	83/42.3	67/40.0
Net Punting Average	e83/34.4	4 67/36.4
Penalties/Yards	.98/761	86/754
Fumbles/Ball Lost.	29/14	21/10
Touchdowns	25	55
Rushing	5	17
Passing	18	29
Returns	2	9

### SCORE BY PERIOD Q1 Q2 Q3 Q4 QT Pts.

	L D	ų۷	Ų,	Ų+	VI.	1 13.
Team	55	55	52	60	3	225
Opponents -	117	117	99	116	3	452

#### **SCORING**

	TD	R	PR	PAT	FG	S	Pts.
Boldin	8	0	8 0	0/0	0/0	0	48
Rackers	0	0	0 0	8/8	9/12	0	35
Duncan	0	0	0 0	5/6	6/10	0 (	23
Jones	3	0	3 0	0/0	0/0	0	18
Gramatica	0	0	0 0	6/6	3/4	0	15
Blake	2	2	0 0	0/0	0/0	0	14
Gilmore	2	0	2 0	0/0	0/0	0	12
Hodgins	2	0	2 0	0/0	0/0	0	12
Smith	2	2	0 0	0/0	0/0	0	12
Bush	1	0	1 0	0/0	0/0	0	6
Hill	1	0	0 1	0/0	0/0	0	6
B. Johnson	1	0	1 0	0/0	0/0	0	6
McCown	1	1	0 0	0/0	0/0	0	6

#### **SCORING (CONT.)**

	TD	R	P	R	PAT	FG	S	Pts
Poole	1	0	1	0	0/0	0/0	0	6
Scobey	1	0	0	1	0/0	0/0	0	6
Team	25	5	18	2	19/20	18/26	50	225
<b>Opponents</b>	55	17	29	9	53/53	21/28	33	452
Two-Point Conversions:				Βl	ake.			
Team 1-5, Opp: 0-2.								

#### **SACKS**

D. Johnson 3.0, Thompson 3.0, Darling 2.0, Hill 2.0, King 2.0, McKinnon 2.0, Bell 1.0, R. Davis 1.0, Fisher 1.0, Pace 1.0, Tanner 1.0, Wakefield 1.0, Woods 1.0.

Team 21, Opponents 44.

#### **RUSHING**

No.	Yds.	Avg.	Long	TD
228	830	3.6	36	0
90	256	2.8	22	2
30	177	5.9	19	2
28	158	5.6	16t	1
18	68	3.8	17	0
5	40	8.0	23	0
2	6	3.0	3	0
1	0	0.0	0	0
1	-4	-4.0	-4	0
403	1,531	3.8	36	5
475	1,935	4.0	52	17
	228 90 30 28 18 5 2 1 1 403	228 830 90 256 30 177 28 158 18 68 5 40 2 6 1 0 1 -4 403 1,531	228 830 3.6 90 256 2.8 30 177 5.9 28 158 5.6 18 68 3.8 5 40 8.0 2 6 3.0 1 0 0.0 1 -4 -4.0 403 1,531 3.8	228 830 3.6 36 90 256 2.8 22 30 177 5.9 19 28 158 5.6 16t 18 68 3.8 17 5 40 8.0 23 2 6 3.0 3 1 0 0.0 0 1 -4 -4.0 -4 403 1,531 3.8 36

#### **RECEIVING**

	No.	Yds.	Avg.	Long	TD
Boldin	101	1,377	13.6	71t	8
Jones	55	517	9.4	34	3
B. Johnson	35	438	12.5	54t	1
Shipp	30	184	6.1	34	0
Gilmore	17	208	12.2	32	2
Smith	14	107	7.6	36	0
Hodgins	14	58	4.1	9	2
Poole	13	177	13.6	37	1
Bush	11	71	6.5	14	1
Anderson	6	36	6.0	11	0
McAddley	4	53	13.3	25	0
Kasper	1	23	23.0	23	0
Scobey	1	9	9.0	9	0
Foster	1	7	7.0	7	0
Team	303	3,265	10.8	71t	18
Opponents	311	3,686	12.0	68t	29

#### **INTERCEPTIONS**

	No.	Yds.	Avg.	Long	TD
Jackson	6	122	20.3	30	0
Hill	5	119	23.8	70t	1
Barrett	1	25	25.0	25	0
Rhinehart	1	5	5.0	5	0
Team	13	271	20.8	70t	1
Opponents	22	418	19.0	83t	4

#### **PUNT RETURNS**

	Ret.	FC	Yds.	Avg.	Long	TD
Boldin	20	12	130	6.5	19	0
Goss	1	0	7	7.0	7	0
B. Johnson	1	3	3	3.0	3	0
Team	22	15	140	6.4	19	0
Opponents	41	12	472	11.5	57t	2

#### KICKOFF RETURNS

KICKOFF					
	No.	Yds.	Avg.	Long	TD
Scobey	73	1,684	23.1	100t	1
Kasper	5	136	27.2	37	0
Anderson	2	31	15.5	16	0
Garcia	1	17	17.0	17	0
Hodgins	1	13	13.0	13	0
Team	82	1,881	22.9	100t	1
<b>Opponents</b>	48	1,042	21.7	47	0

#### **PUNTING**

	No.	Yds.	Avg.	Net	TB	In20	) Lg	Blk.
Player	82 3	,511	42.8	34.4	9	19	64	1
Team	833	,511	42.3	34.4	9	19	64	1
<b>Opponents</b>	672	,679	40.0	36.4	5	21	59	1

#### **FIELD GOALS**

	1-19	20-29	30-39	40-49	50+
Rackers	0-0	5-5	1-4	3-3	0-0
Duncan	0-0	2-2	2-4	1-2	1-2
Gramatica	0-0	1-1	2-2	0-0	0-1
Team	0-0	8-8	5-10	4-5	1-3
<b>Opponents</b>	0-0	8-9	7-9	5-9	1-1
Rackers:()	() ()	() ()	() ()	() (420	G,26G)
(22G,27G)					
(32G) () (35	N,44G)	(49G,3	8N,33N	l) (22G,	26G)
Duncan: ()	() () ()	() (46)	ā)		,

#### **USUAL STARTING LINEUP**

Offense WRBryan Gilmore	Defense LE Fred Wakefield
Bryant Johnson	Dennis Johnson
LTL.J. Shelton	LTWendell Bryant
LGCameron Spikes	Marcus Bell
C Pete Kendall	RT Russell Davis
RG Leonard Davis	RECalvin Pace
RT Anthony Clement	LLB Ray Thompson
TE Freddie Jones	MLB Ronald McKinnon
WRAnguan Boldin	RLBLevar Fisher
QB Jeff Blake	LCB Renaldo Hill
Josh McCown	RCB David Barrett
FBJames Hodgins	SS Adrian Wilson
RBMarcel Shipp	FS Dexter Jackson
Emmitt Smith	PScott Player
K Neil Rackers	,
Tim Duncan	

#### **NOTES**

Second-round draft choice Anguan Boldin becomes most prolific rookie receiver in NFL history with 101 receptions, while his 1,377 receiving yards most by NFL rookie in 43 years ... 217 receiving yards in season opener at Detroit most by player in first NFL game ... Emmitt Smith, the NFL's all-time rushing leader, signs two-year contract with Cardinals but a shoulder injury limits him to just six starting roles ... Super Bowl MVP Dexter Jackson lured from Tampa Bay as free agent and leads team with six interceptions ... Cards forge 4-4 mark at home, but 0-8 road record results in 4-12 finish and dismissal of third-year Head Coach Dave McGinnis ... Josh McCown handed quarterback duties late in season and guides Arizona to 18-17 victory in season finale vs. Minnesota with 28-yard touchdown pass to Nate Poole, knocking Vikings out of playoffs ... construction begins on new stadium in Glendale in west suburban Maricopa County.

### 

Team	W	L	T	Pct.	Pts.	OP
St. Louis	12	4	0	.750	447	328
Seattle	10	6	0	.625	404	327
San Francisco	7	9	0	.438	384	337
Arizona	4	12	0	.250	225	452

Acomo	Att.	Comp.	Yds.	Comp. %	Yds./Att.	TD	TD%	Int.	Int. %	Long	Sack/Lost	
Rating	7.000	торт		COpt 70						-09	544.7 2555	
Blake	367	208	2,247	56.7	6.12	13	.035	15	.041	71t	19/132	69.6
McCown	166	95	1,018	57.2	6.13	5	.030	6	.036	60t	25/174	70.3
Boldin	1	0	0	0.0	0.00	0	.000	1	1.000	0	0/0	0.0
Team	534	303	3,265	56.7	5.61	18	.034	22	.038	71t	44/306	68.9
Opponents	497	311	3,686	62.6	7.42	29	.058	13	.026	68t	21/97	93.7



#### 2004 (6-10)

### HEAD COACH DENNIS GREEN Sept. 12 At St. Louis L 10-17 65.53

3ept. 12	AL SL. LOUIS	L	10-17	00,000
Sept. 19	New England	L	12-23	51,557
Sept. 26	At Atlanta	L	3-6	70,534
Oct. 3	New Orleans	W	34-10	28,109
Oct. 10	At San Francisco	L	28-31	(OT) 62,836
Oct. 17	Open Date			
Oct. 24	Seattle	W	25-17	35,695
Oct. 31	At Buffalo	L	14-38	65,887
Nov. 7	At Miami	W	24-23	72,612
Nov. 14	N.Y. Giants	W	17-14	42,297
Nov. 21	At Carolina	L	10-35	72,796
Nov. 28	N.Y. Jets	L	3-13	35,820
Dec. 5	At Detroit	L	12-26	62,262
Dec. 12	San Francisco	L	28-31	(OT)35,069
Dec. 19	St. Louis	W	31-7	40,070
Dec. 26	at Seattle	L	21-24	65,825
Jan. 2	Tampa Bay	W	<u>12-7</u>	31,650
			284-322	2

Home: 5-3 (300,267). Away: 1-7 (538,290)

TEAM STATISTIC	CS	
	Cards	Opp.
Total First Downs	280	282
Rushing	86	101
Passing	152	153
Penalty	42	28
3rd Down: Made/At		66/209
3rd Down Pct.	34.9	31.6
4th Down: Made/At		8/14
4th Down Pct.	41.7	57.1
Possession Avg	30:53	29:07
Total Net Yards		
Avg. Per Game	284.4	
Total Plays Avg. Per Play	1047 4.3	
Net Yards Rushing		
Avg. Per Game	104.3	131.6
Total Rushes	475	
Net Yards Passing		
Avg. Per Game	180.1	
Sacked/Yards Lost		
Gross Yards	3202	3265
Att./Completions	533/299	505/271
Completion Pct.	56.1	53.7
Had Intercepted	18	15
Punts/Average	99/42.7	97/41.9
Net Punting Avg	99/36.4	97/35.8
Penalties/Yards 1	24/948	. 139/1121
Fumbles/Ball Lost	34/11	32/15
Touchdowns		
Rushing	15	12
Passing	14	18
Returns	2	5

#### **SCORE BY PERIOD**

	Q1	Q2	Q3	<b>Q</b> 4	0t	Pts
Team	40	78	57	109	0	284
Opponents	64	100	63	89	6	322

#### **SCORING**

SCORIIN	•							
	TD	Ru	Pa	Rt	K-PAT	FG	S	Pts.
Rackers	0	0	0	0	28/28	22/29	0	94
E. Smith	9	9	0	0	0/0	0/0	0	54
Fitzgerald	8	0	8	0	0/0	0/0	0	48
Ayanbadejo	4	3	1	0	0/0	0/0	0	24
McCown	2	2	0	0	0/0	0/0	0	14
Hambrick	2	1	1	0	0/0	0/0	0	12
Jones	2	0	2	0	0/0	0/0	0	12
Boldin	1	0	1	0	0/0	0/0	0	6
Johnson	1	0	1	0	0/0	0/0	0	6
Starks	1	0	0	1	0/0	0/0	0	6
Wilson	1	0	0	1	0/0	0/0	0	6
Hayes	0	0	0	0	0/0	0/0	1	2
Team					28/28			
Opponents	35	12	18	5	29/30	25/26	0	322
2-pt. Conv	ersi	ons:		Мс	Cown.	Team	1	1/3,

Opponents 4/5

**SACKS** 

Berry 14.5, Dansby 5.0, Pace 4.5, Dockett 3.5, Zellner 2.0, Darling 1.0, R. Davis 1.0, Harris 1.0, Hill 1.0, Kolodziej 1.0, Starks 1.0, Thompson 1.0, Wilson 1.0, Macklin 0.5. Team 38.0, Opponents 39

#### **RUSHING**

	No.	Yds	Avg	Long	TD
E. Smith	267	937	3.5	29t	9
Hambrick	63	283	4.5	62	1
Ayanbadejo	30	122	4.1	23	3
McCown	36	112	3.1	12	2
Scobey	27	89	3.3	10	0
Croom	29	76	2.6	20	0
S. King	9	30	3.3	16	0
Fitzgerald	8	14	1.8	10	0
Williams	2	6	3.0	3	0
Boldin	1	3	3.0	3	0
Anderson	1	2	2.0	2	0
Johnson	2	-6	-3.0	1	0
Team	475	1668	3.5	62	15
Opponents	450	2105	4.7	74	12

### RECEIVING

	No.	Yds	Avg	Long	TD
Fitzgerald	58	780	13.4	48	8
Boldin	56	623	11.1	31t	1
Johnson	49	537	11.0	40	1
Jones	45	426	9.5	40	2
Ayanbadejo	19	171	9.0	21t	1
Williams	18	197	10.9	33	0
Scobey	18	191	10.6	42	0
E. Smith	15	105	7.0	18	0
Poole	5	70	14.0	24	0
Edwards	5	51	10.2	19	0
Hambrick	4	16	4.0	9	1
Diamond	3	19	6.3	8	0
Croom	2	16	8.0	8	0
Newhouse	1	5	5.0	5	0
McCown	1	-5	-5.0	-5	0
Team	299	3202	10.7	48	14
<b>Opponents</b>	271	3265	12.0	75t	18

#### **INTERCEPTIONS**

	No.	Yds	Avg	Long	TD
Macklin	4	18	4.5	16	0
Wilson	3	62	20.7	27	0
Starks	3	46	15.3	41t	1
Darling	1	65	65.0	65	0
Dockett	1	20	20.0	20	0
Dansby	1	2	2.0	2	0
Hill	1	2	2.0	2	0
Harris	1	-1	-1.0	-1	0
Team	15	214	14.3	65	1
Opponents	18	263	14.6	76	1

10	10 203 14.0		4.0	70	1
ΓUR	NS				
Ret	Fc	Yds	Avg	Long	TD
42	12	286	6.8	38	0
7	1	43	6.1	15	0
0	1	0			0
49 56	14 16	329 486	6.7 8.7	38 71t	0
	Ret 42 7 0 49	Ret Fc 42 12 7 1 0 1 49 14	FURNS           Ret         Fc         Yds           42         12         286           7         1         43           0         1         0           49         14         329	FURNS           Ret         Fc         Yds         Avg           42         12         286         6.8           7         1         43         6.1           0         1         0            49         14         329         6.7	FURNS           Ret         Fc         Yds         Avg         Long           42         12         286         6.8         38           7         1         43         6.1         15           0         1         0             49         14         329         6.7         38

### KICKOFF RETURNS

	NO.	Yas	AVg	Long	עו
Scobey	32	723	22.6	71	0
Croom	16	314	19.6	35	0
Johnson	6	135	22.5	47	0
Ayanbadejo	3	50	16.7	21	0
Edwards	3	40	13.3	14	0
Hayes	3	6	2.0	6	0
Vanden Bosch	1	7	7.0	7	0
Williams	1	18	18.0	18	0
Team	65	1293	19.9	71	0
Opponents	46	1017	22.1	87t	1
DUNTING					

#### PUNTING

	No.	Yds	Avg	Net	Tb	In	Lg	В
Player	98	4230	43.2	36.4	7	32	57	1
Team	99	4230	42.7	36.4	7	32	57	1
<b>Opponents</b>	97	4064	41.9	35.8	13	25	68	1

#### **FIELD GOALS**

	1-19	20-29	30-39	40-49	50+
Rackers	0-0	6-6	5-7	6-7	5-9
Team	0-0	6-6	5-7	6-7	5-9
Opponents	0-0	13-13	7-7	3-4	2-2

Defense

#### **USUAL STARTING LINEUP**

### Offense WR...Larry Fitzgerald LT..... Leonard Davis LG ......Reggie Wells C....Alex Stepanovich RG....Cameron Spikes

Jeremy Bridges RT .. Anthony Clement
L.J. Shelton TE ..... Freddie Jones WR....Anguan Boldin Bryant Johnson QB......Josh McCown FB. Obafemi Ayanbadejo RB..... Emmitt Smith

LE ...... Peppi Zellner NT...... Russell Davis UT.... Darnell Dockett RE..... Bertrand Berry SLB .... Karlos Dansby MLB.. Ronald McKinnon WLB ... James Darling LCB ..... Renaldo Hill RCB .... David Macklin SS ..... Adrian Wilson FS .... Ifeanyi Ohalete P.....Scott Player K..... Neil Rackers

#### **NOTES**

Team's first season under head coach Dennis Green was one of transition but also promise and opportunity...team entered week 16 of the regular season with a playoff berth and division title in reach before a threepoint road loss at Seattle ended postseason hopes...Cardinals won two games by 24 points (something that they'd not done in over a decade) and also finished 5-3 at home for the first time since last playoff season of 1998...strategic but aggressive approach to free agency yielded several new starters, most notably DE Bertrand Berry who would prove to become the best free agent pick-up in team history by leading the NFC in sacks (14.5) and earning his first career Pro Bowl berth....an outstanding '04 draft class produced four full-time starters in WR Larry Fitzgerald, LB Karlos Dansby, DT Darnell Dockett and C Alex Stepanovich ...defense improved its overall rank from 26th at the end of '03 to 12th and didn't allow a touchdown in three games while allowing just one TD in three others...the offense was bitten early by injuries as RB Marcel Shipp suffered a broken leg in training camp that ended his season and all-pro WR Anquan Boldin suffered a training camp knee injury that caused him to miss the regular season's first six games....in his second season in Arizona, Emmitt Smith led the team with 937 rushing yards and 9 rushing TDs...the offense struggled to find consistency and that led to numerous lineup changes throughout the year including three different starting QBs....S Pat Tillman, who left the Cardinals to join U.S. Army and enter Army Ranger training prior to 2002 season, is killed April 22 in Afghanistan.

#### **FINAL NFC WEST STANDINGS**

Team	W	L	Τ	Pct.	Pts.	0P
Seattle	9	7	0	.562	371	373
St. Louis	8	8	0	.500	319	392
Arizona	6	10	0	.375	284	322
San Francisco	2	14	0	.125	259	452

1 7001110												
	Att.	Comp.	Yds	Cmp%	Yds/Att.	Td	Td%	Int	Int%	Long	Sack/Lost	
Rating		-		-	•					_	-	
McCown	408	233	2511	57.1	6.15	11	2.7	10	2.5	48	31/263	74.1
S. King	84	47	502	56.0	5.98	1	1.2	4	4.8	40	6/42	57.7
Navarre	40	18	168	45.0	4.20	1	2.5	4	10.0	33t	1/8	25.8
E. Smith	1	1	21	100.0	21.00	1	100.0	0	0.0	21t	0/0	158.3
Fitzgerald	0	0	0			0		0			1/7	
Team	533	299	3202	56.1	6.01	14	2.6	18	3.4	48	39/320	68.5
Opponents	505	271	3265	53.7	6.47	18	3.6	15	3.0	75t	38/229	73.2



2005	5 (5-11)			
HEAD	<b>COACH DEI</b>	N١	IIS GI	REEN
Sept. 11	At New York Giant	s L	19-42	78,387
	St. Louis			
Sept. 25	At Seattle	L	12-37	64,843
Oct. 2	San Francisco	W	31-14:	103,467
Oct. 9	Carolina	L	20-24	38,809
Oct. 16	Open Date			
	Tennessee	W	20-10	39,482
Oct. 30	At Dallas		13-34	62,068
Nov. 6	Seattle	L	19-33	43,542
Nov. 13	At Detroit	L	21-29	61,091
Nov. 20	At St. Louis	W	38-28	65,760
Nov. 27	Jacksonville	L	17-24	39,198
Dec. 4	At San Francisco	W	17-10	60,439
Dec. 11	Washington	L	13-17	46,654
Dec. 18	At Houston	L	19-30	70,024
Dec. 24	Philadelphia	W	27-21	44,723
Jan. 1	At Indianapolis	L	13-17	57,211
			311-38	7
Home: 3-	-5 (401,035). Aw	ay:	2-6 (5	19,823).

#### **TEAM STATISTICS**

IEAM STATIS	HCS	
	Cards	Opp.
Total First Downs	304	272
Rushing	58	83
Passing	224	158
Penalty	22	31
3rd Down: Made/A	tt 91/239	67/196
3rd Down Pct.	38.1	34.2
4th Down: Made/A		
4th Down Pct. Possession Avg	31.3	36.4
Possession Avg	31:20	28:40
Total Net Yards	5575	4729
Avg. Per Game		
Total Plays		
Avg. Per Play	5.2	5.1
Net Yards Rushing	1138	1632
Avg. Per Game	71.1	102.0
Total Rushes	360	411
Net Yards Passing	4437	3097
Avg. Per Game	277.3	193.6
Sacked/yards Lost	45/286	37/217
Gross Yards	4723	3314
Att./completions	670/419	488/301
Completion Pct.	62.5	61.7
Had Intercepted	21	15
Punts/Average	74/43.3	85/44.1
Net Punting Avg	74/37.0	85/37.8
Penalties/Yards 1	45/1184	103/819
Fumbles/Ball Lost	26/16	24/11
Touchdowns		
Rushing	2	22
Passing	21	17
Returns	3	7

## SCORE BY PERIOD

	ŲI	Ų2	Ų3	Ų4	UI	112	
Team	27	111	74	99	0	311	
Opponents	87	105	103	92	0	387	

#### SCORING

JUNITU									
	TD	RU	PA	RT	K-PAT	FG	S	PTS	
Rackers	0	0	0	0	20/20		0	140	
Fitzgerald	10	0	10	0	0/0	0/0	0	60	
Bolďin	7	0	7	0	0/0	0/0	0	44	
Novak (Was	0 (	0	0	0	15/15	8/10	0	39	
Novak (Ari)	0	0	0	0	0/0	3/3	0	9	
Arrington '	2	2	0	0	0/0	0/0	0	12	
Dansby	2	0	0	2	0/0	0/0	0	12	
Bergen	1	0	1	0	0/0	0/0	0	6	
Edwards	1	0	1	0	0/0	0/0	0	6	
B. Johnson	1	0	1	0	0/0	0/0	0	6	
Macklin	1	0	0	1	0/0	0/0	0	6	
McCov	1	0	1	0	0/0	0/0	0	6	
Ayanbadejo	0	0	0	0	0/0	0/0	0	4	
Team	26	2	21	3	20/204	43/45	0	311	
<b>Opponents</b>	46	22	17	7	44/452	21/24	1	387	
2-Pt. Conve	rsio	ns:	Ayaı	nba	dejo 2,	Bóldin			
Team 3/6,									

#### **SACKS**

Wilson 8, Okeafor 7.5, Berry 6, Dansby 4, Kolodziej 3, Smith 3, Blackstock 1, Darling 1, Huff 1, Moore 1, Pace 1, Dockett 0.5. Team 37.0, Opponents 45.0

#### **RUSHING**

No.	Yds	Avg	Long	TD
157	451	2.9	19	0
112	370	3.3	32	2
29	139	4.8	12	0
22	46	2.1	11	0
12	45	3.8	11	0
8	41	5.1	15	0
13	28	2.2	13	0
4	11	2.8	3	0
2	7	3.5	6	0
1	0	0.0	0	0
360	1138	3.2	32	2
411	1632	4.0	88t	22
	157 112 29 22 12 8 13 4 2 1	157 451 112 370 29 139 22 46 12 45 8 41 13 28 4 11 2 7 1 0 360 1138	157 451 2.9 112 370 3.3 29 139 4.8 22 46 2.1 12 45 3.8 8 41 5.1 13 28 2.2 4 11 2.8 2 7 3.5 1 0 0.0 360 1138 3.2	157     451     2.9     19       112     370     3.3     32       29     139     4.8     12       22     46     2.1     11       12     45     3.8     11       8     41     5.1     15       13     28     2.2     13       4     11     2.8     3       2     7     3.5     6       1     0     0.0     0       360     1138     3.2     32

#### **RECEIVING**

	No.	Yds	Avg	Long	TD
Fitzgerald	103	1409	13.7	47	10
Boldin	102	1402	13.7	54t	7
B. Johnson	40	432	10.8	41	1
Shipp	35	255	7.3	28	0
Ayanbadejo	34	231	6.8	18	0
Bergen	28	270	9.6	32	1
Arrington	25	139	5.6	15	0
McCoy	18	191	10.6	24	1
Edwards	12	133	11.1	63	1
Lee	11	152	13.8	49	0
Newhouse	4	45	11.3	17	0
T. Johnson	3	29	9.7	13	0
Jackson	2	31	15.5	19	0
Baxter	1	4	4.0	4	0
Warner	1	0	0.0	0	0
Team	419	4723	11.3	63	21
Opponents	301	3314	11.0	65t	17

#### **INTERCEPTIONS**

INTERCEPTIONS										
No.	Yds	Avg	Long	TD						
3	31	10.3	18t	2						
2	79	39.5	60t	1						
2	47	23.5	25	0						
2	22	11.0	15	0						
1	36	36.0	36	0						
1	29	29.0	29	0						
1	14	14.0	14	0						
1	13	13.0	13	0						
1	11	11.0	11	0						
1	3	3.0	3	0						
15	285	19.0	60t	3						
21	334	15.9	71	1						
	3 2 2 2 1 1 1 1 1 1 1	3 31 2 79 2 47 2 22 1 36 1 29 1 14 1 13 1 11 1 3	3 31 10.3 2 79 39.5 2 47 23.5 2 22 11.0 1 36 36.0 1 29 29.0 1 14 14.0 1 13 13.0 1 11 11.0 1 3 3.0 15 285 19.0	3 31 10.3 18t 2 79 39.5 60t 2 47 23.5 25 2 22 11.0 15 1 36 36.0 36 1 29 29.0 29 1 14 14.0 14 1 13 13.0 13 1 11 11.0 11 1 3 3.0 3 15 285 19.0 60t						

#### **PUNT RETURNS**

	ĸet	ΓL	tus	Avg	Long	עו	
Swinton	42	14	334	8.0	32	0	
Moses	7	0	40	5.7	12	0	
B. Johnson	1	2	9	9.0	9	0	
Team	50	16	383	7.7	32	0	
Opponents -	39	14	328	8.4	52t	1	

#### **KICKOFF RETURNS**

	No.	Yds	Avg	Long	TD
Swinton	63	1456	23.1	90	0
Moses	7	177	25.3	35	0
B. Johnson	2	45	22.5	24	0
Anderson	1	7	7.0	7	0
Ayanbadejo	1	16	16.0	16	0
Green	1	4	4.0	4	0
Jackson	1	14	14.0	14	0
Team	76	1719	22.6	90	0
<b>Opponents</b>	60	1700	28.3	95t	3

#### **PUNTING**

	No.	Yds	Avg	Net	TB	In	Lg	В
Player	73	3206	43.9	37.0	7	18	60	1
Team	74	3206	43.3	37.0	7	18	60	1
<b>Opponents</b>	85	3752	44.1	37.8	8	26	58	0

#### **FIELD GOALS**

		1-19	20-29	30-39	40-49	50+
Rackers		0/0	11/11	10/10	13/14	6/7
Novak	LG	1/1	1/1	5/7	1/1	0/0
Novak	TM	1/1	0/0	2/2	0/0	0/0
Team		1/1	11/11	12/12	13/14	6/7
Opponer	nts	0/0	10/10	3/4	7/7	1/3

#### **USUAL STARTING LINEUP**

Offense WRLarry Fitzgerald LTLeonard Davis LGReggie Wells CNick Leckey RGElton Brown	Def LE . NT . UT . RE .
RTOliver Ross	SLB
TE Eric Edwards	MLE
WRAnguan Boldin	WL
QBKurt Warner	LCB
TE Adam Bergen	RCB
RB Marcel Shipp	SS.
	EC

	Defense
	LE Chike Okeafor
,	NT Ross Kolodziej
,	UTDarnell Dockett
1	RE Bertrand Berry/
	Antonio Smith
,	SLB Karlos Dansby
,	MLBJames Darling
	WLB Orlando Huff
•	LCB Robert Tate
	RCB David Macklin
)	SS Adrian Wilson
	FS Robert Griffith
	PScott Player
	K Neil Rackers

#### **NOTES**

The team's second season under head coach Dennis Green was marked by close games (six losses by a TD or less) and plagued by injuries (NFL-high 15 players on injured reserve list) ... Neil Rackers set the NFL record with 40 field goals in the season en route to a Pro Bowl selection ... WR Larry Fitzgerald set the club record for receptions in a season with 103 and also had a team-high 1,409 yards en route to his first Pro Bowl ... Anguan Boldin also recorded 102 receptions and 1,402 yards ... Boldin and Fitzgerald became only the second pair of teammates in NFL history to record 100+ receptions and 1,400+ yards in a season ...in his first year as a Cardinal, Kurt Warner completed 242 of 375 passes to set the club mark for completion percentage with 64.5% ... FS Adrian Wilson led the team with 8.0 sacks, the most ever by an NFL defensive back since sacks became an official statistic in 1982...Arizona finished with the league's #1 passing offense (first time in team history) and ranked 8th in both overall offense and defense (the only NFL team in the top 10 in both)...the team played in the NFL's first-ever regular season game outside of the U.S. and defeated the 49ers in Mexico City in front of an NFL record crowd of 103,467...2005 was the team's 18th and final season at Sun Devil Stadium.

## FINAL NFC WEST STANDINGS

Team	W	L	T	Pct.	Pts.	0P
Seattle	13	3	0	.812	452	271
St. Louis	6	10	0	.375	363	429
Arizona	5	11	0	.312	311	387
San Francisco	4	12	0	.250	239	428

PASSING	Att.	Comp.	Yds.	Comp. %	Yds./Att.	TD	TD%	Int.	Int. %	Long	Sack/Lost	Rating
Warner	375	242	2713	64.5	7.23	11	2.9	9	2.4	63	23/158	85.8
McCown	270	163	1836	60.4	6.80	9	3.3	11	4.1	49	18/101	74.9
Navarre	24	14	174	58.3	7.25	1	4.2	1	4.2	43	4/27	77.4
Boldin	1	0	0	0.0	0.00	0	0.0	0	0.0	0	0/0	39.6
Team	670	419	4723	62.5	7.05	21	3.1	21	3.1	63	45/286	81.0
<b>Opponents</b>	488	301	3314	61.7	6.79	17	3.5	15	3.1	65t	37/217	80.6



#### 2006 (5-11)

#### HEAD COACH DENNIS GREEN Sept. 10 San Francisco W 34-27 63,407

Sept. 10	San Francisco	W	34-27	63,407
Sept. 17	At Seattle	L	10-21	67,470
Sept. 24	St. Louis	L	14-16	63,278
0ct. 1	At Atlanta	L	10-32	68,981
Oct. 8	Kansas City	L	20-23	63,445
Oct. 16	Chicago	L	23-24	63,977
Oct. 22	At Oakland	L	9-22	61,595
Oct. 29	At Green Bay	L	14-31	70,809
Nov. 5	Open Date			
Nov. 12	Dallas	L	10-27	63,926
Nov. 19	Detroit	W	17-10	63,348
Nov. 26	At Minnesota	L	26-31	63,483
Dec. 3	At St. Louis	W	34-20	65,612
Dec. 10	Seattle	W	27-21	63,603
Dec. 17	Denver	L	20-37	63,845
Dec. 24	At San Francisco	W	26-20	67,751
Dec. 31	At San Diego	L	20-27	66,492
	-		314-389	)

#### TEAM STATISTICS

Home: 3-5 (508,829). Away: 2-6 (532,193)

Ţ	EΑ	М	ST	AT	IST	ICS

,	Cards	
Total First Downs	298	331
Rushing	84	114
Passing	187	186
Penalty	27	31
Penalty 3rd Down: Made/Att	83/212	83/201
3rd Down Pct.	39.2	41.3
4th Down: Made/At	t 10/15	7/15
4th Down Pct. Possession Avg	. 29:59	30:01
Total Net Yards	. 5000	5591
Avg. Per Game	312.5	349.4
Total Plays	999	1018
Avg. Per Play	5.0	5.5
Net Yards Rushing	1338	1897
Avg. Per Game	83.6	118.6
Total Rushes	419	458
Net Yards Passing	3662	3694
Avg. Per Game	228.9	230.9
Sacked/Yards Lost	35/262	38/238
Gross Yards	3924	3932
Att./Completions !	545/322	
Completion Pct.	59.1	61.5
Had Intercepted	17	16
Punts/Average		
Net Punting Avg		
Penalties/Yards 1		
Fumbles/Ball Lost	31/13	29/17
Touchdowns		
Rushing	12	16
Passing	17	
Returns	4	5

#### **SCORE BY PERIOD**

	Q1	Q2	Q3	Ų4	UΙ	PIS
Team	104	81	46	83	0	314
Onnonents	84	100	100	105	0	389

#### **SCORING**

	TD	Ru	Pa	Rt	K-PAT	FG	S	Pts.
Rackers	0	0	0	0	32/32	28/37	0	116
Fitzgerald	6	0	6	0	0/0	0/0	0	36
James	6	6	0	0	0/0	0/0	0	36
Boldin	4	0	4	0	0/0	0/0	0	24
Bry. Johnson	4	0	4	0	0/0	0/0	0	24
Shipp	4	4	0	0	0/0	0/0	0	24
Leinart	2	2	0	0	0/0	0/0	0	12
Walters	2	0	2	0	0/0	0/0	0	12
Wilson	2	0	0	2	0/0	0/0	0	12
Arrington	1	0	0	1	0/0	0/0	0	6
Bergen	1	0	1	0	0/0	0/0	0	6
Smith	1	0	0	1	0/0	0/0	0	6
Team	33	12	17	4	32/32	28/37	0	314
<b>Opponents</b>	42	16	21	5	42/42	31/34	1	389

2-Pt. Conversions: Team 0/1, Opponents 0/0

#### **SACKS**

Okeafor 8.5, Dansby 8, Berry 6, Wilson 5, Smith 2.5, Cooper LG 2, Cooper TM 2, Dockett 2, Clancy 1, Hayes 1, Pace 1, Watson 1. Team 38.0, Opponents 35.0

#### RUSHING

1703111140					
	No.	Yds	Avg	Long	TD
James	337	1159	3.4	18	6
Leinart	22	49	2.2	14	2
Shipp	17	41	2.4	9t	4
Ayanbadejo	9	37	4.1	11	0
Boldin	5	28	5.6	18	0
Arrington	14	19	1.4	9	0
Schable	1	5	5.0	5	0
Warner	13	3	0.2	9	0
Fitzgerald	0	0	_	_	0
Bry. Johnson	1	-3	-3.0	-3	0
Team	419	1338	3.2	18	12
Opponents	458	1897	4.1	78t	16

#### **RECEIVING**

	No.	Yds	Avg	Long	TD
Boldin	83	1203	14.5	64	4
Fitzgerald	69	946	13.7	57	6
Bry. Johnson	40	740	18.5	58	4
James	38	217	5.7	14	0
Walters	23	209	9.1	26	2
Ayanbadejo	17	139	8.2	27	0
Pope	16	161	10.1	33	0
Bergen	15	111	7.4	17	1
Arrington	8	58	7.3	19	0
Shipp	6	60	10.0	22	0
Spurlock	4	31	7.8	15	0
Wakefield	2	24	12.0	19	0
Bronson	1	25	25.0	25	0
Team	322	3924	12.2	64	17
Opponents	321	3932	12.2	78	21

#### INTERCEPTIONS

INTERCE		13			
	No.	Yds	Avg	Long	TD
Wilson	4	146	36.5	99t	1
Griffith	3	30	10.0	23	0
Hayes	3	24	8.0	24	0
Francisco	2	61	30.5	44	0
Macklin	1	56	56.0	56	0
Rolle	1	23	23.0	23	0
Beisel	1	11	11.0	11	0
Dockett	1	-1	-1.0	-1	0
Team	16	350	21.9	99t	1
Opponents	17	110	6.5	37t	1

#### **PUNT RETURNS**

	Ret	FC	Yds	Avg	Long	TD
Walters	24	12	250	10.4	37	0
Bry. Johnson	1	1	0	0.0	0	0
Team	25	13	250	10.0	37	0
Opponents	44	6	562	12.8	83t	1

#### **KICKOFF RETURNS**

	No.	Yds	Avg	Long	TD
Arrington	67	1520	22.7	99t	1
Spurlock	3	54	18.0	21	0
Bry. Johnson	2	29	14.5	16	0
Wakefield	1	7	7.0	7	0
Team	73	1610	22.1	99t	1
Opponents	58	1481	25.5	64	0

#### **PUNTING**

	No.	Yds	Avg	Net	TB	In	Lg	В
Player	66	2965	44.9	34.5	3	18	58	2
Team	68	2965	43.6	34.5	3	18	58	2
Opponents	58	2596	44.8	37.7	8	18	66	0

#### **FIELD GOALS**

	1-19	20-29	30-39	40-49	50+
Rackers	0/0	11/11	9/9	7/10	1/7
Team	0/0	11/11	9/9	7/10	1/7
<b>Opponents</b>	1/1	9/9	11/13	9/9	1/2

#### **USUAL STARTING LINEUP**

Offen:	se Larry Fitzgerald
	Leonard Davis
	Milford Brown
C	Nick Leckey
RG	Deuce Lutui
	Reggie Wells
	Leonard Pope
	Anquan Boldin
	Matt Leinart
	Bryant Johnson
RB	Edgerrin James

Defense
<b>LE</b> Chike Okeafor
NT Kendrick Clancy
UT Darnell Dockett
REBertrand Berry/
Antonio Smith
<b>SLB</b> Karlos Dansby
MLB Gerald Hayes
WLBOrlando Huff
LCB Antrel Rolle
RCB David Macklin
SS Adrian Wilson
<b>FS</b> Robert Griffith
PScott Player
<b>K</b> Neil Rackers

#### **NOTES**

The Cardinals opened up State Farm Stadium with a game against San Francisco on September 10, the team's first season opening contest at home since moving to Arizona in 1988 ... rookie QB Matt Leinart takes over the starting role in October and starts 11 games, setting the franchise record for passing yards by a rookie with 2,547 and becoming the first Cardinals quarterback since 2001 to have three games in a season with a 100+ quarterback rating ... Adrian Wilson selected to first Pro Bowl after scoring a pair of 99-yard TDs (fumble and interception) to become first player in NFL history with two defensive TDs of 99 yards ... Anquan Boldin selected to second Pro Bowl after recording third 1,000-yard season of fouryear career, also becoming fastest NFL player to reach 330 career receptions at Oakland ... DE Chike Okeafor ties career high with 8.5 sacks, recording 7.5 of them in final seven games of season ... RB Edgerrin James becomes first RB to rush for over 1,000 yards since 1998 finishing with 1,159 yards on franchise record 337 carries ... team sets new season attendance record with 508,829 fans and sells out every home game including first MNF game since 1999.

## FINAL NFC WEST STANDINGS

W	L	Τ	Pct.	Pts.	OP.
9	7	0	.562	335	341
8	8	0	.500	367	381
7	9	0	.438	298	412
5	11	0	.312	314	389
	9 8 7	9 7 8 8 7 9	9 7 0 8 8 0 7 9 0	9 7 0 .562 8 8 0 .500 7 9 0 .438	8 8 0 .500 367 7 9 0 .438 298

	Att.	Comp.	Yds	Cmp%	Yds/Att.	Td	Td%	Int	Int%	Long	Sack/Lost	Rating
Leinart	377	214	2547	56.8	6.76	11	2.9	12	3.2	58	21/158	74.0
Warner	168	108	1377	64.3	8.20	6	3.6	5	3.0	64	14/104	89.3
Team	545	322	3924	59.1	7.20	17	3.1	17	3.1	64	35/262	78.7
<b>Opponents</b>	522	321	3932	61.5	7.53	21	4.0	16	3.1	78	38/238	85.4



2007 (8-8)	
<b>HEAD COACH KEN WHISE</b>	NHU
Sont 10 At San Francisco   17-20	6

IILAD	COACH IVE	• •	VIII DE	
Sept. 10	At San Francisco	L	17-20	68,111
Sept. 16	Seattle	W	23-20	64,542
Sept. 23	At Baltimore	L	23-26	71,372
Sept. 30	Pittsburgh	W	21-14	64,844
0ct. 7	At St. Louis	W	34-31	61,788
Oct. 14	Carolina	L	10-25	64,403
Oct. 21	At Washington	L	19-21	85,640
Oct. 28	Open Date			
Nov. 4	At Tampa Bay	L	10-17	65,267
Nov. 11	Detroit	W	31-21	64,753
Nov. 18	At Cincinnati	W	35-27	65,403
Nov. 25	San Francisco	L	31-37	(OT) 64,483
Dec. 2	Cleveland	W	27-21	64,791
Dec. 9	At Seattle	L	21-42	68,193
Dec. 16	At New Orleans	L	24-31	70,007
Dec. 23	Atlanta	W	30-27	(0T)64,159
Dec. 30	St. Louis	W	48-19	64,671
			404-39	9

Home: 6-2 (516,646). Away: 2-6 (555,781).

<b>TEAM STATIST</b>	<b>ICS</b>	
	Cards	
Total First Downs	308	298
Rushing	70	90
Passing	210	185
Penalty	28	23
Penalty 3rd Down: Made/At	t 75/203	87/218
3rd Down Pct	36 9%	39 9%
4th Down: Made/At 4th Down Pct. Possession Avg	t 12/14	7/15
4th Down Pct.	85.7%	46.7%
Possession Avg	30:10	29:50
Total Net Yards	5505	5283
Avg. Per Game Total Plays	344.1	330.2
Total Plays	1016	1013
Ava Dor Dlav	E /	E 2
Net Yards Rushing	1440	1567
Avg. Per Game Total Rushes	90.0	97.9
Total Rushes	402	407
Net Yards Passing	4065	3716
Avg. Per Game	254.1	232.3
Sacked/Yards Lost	24/163	36/242
Avg. Per Game Sacked/Yards Lost Gross Yards Att./Completions	4228	3958
Att./Completions	590/356	570/361
Completion Pct.	60.3%	63.3%
Had Intercepted	24	18
Punts/Average Net Punting Avg	80/40.0	73/43.6
Net Punting Avg	32.0	37.1
Penalties/Yards 13	7/1128	118/881
Fumbles/Ball Lost	27/12	23/11
Touchdowns		
Rushing	9	13
Passing	32	
Returns	8	6
SCORE BY PEI	RIOD	

	ŲI	Ų2	Ų3	Ų4	UI	112
Team	57	148	65	131	3	404
Opponents 0	88	114	99	92	6	399

#### **SCORING**

200111		•						
	TD	RU	PA	RT	K-PAT	FG	S	PTS
Rackers	0	0	0	0	47/48	21/30	0	110
Fitzgerald	10	0	10	0	0/0	0/0	0	60
Boldin	9	0	9	0	0/0	0/0	0	54
James	7	7	0	0	0/0	0/0	0	42
Pope	5	0	5	0	0/0	0/0	0	30
Rolle	3	0	0	3	0/0	0/0	0	18
Johnson	2	0	2	0	0/0	0/0	0	12
Hood	2	0	0	2	0/0	0/0	0	12
Urban	2	0	2	0	0/0	0/0	0	12
Patrick	2	0	2	0	0/0	0/0	0	12
Wells	1	0	0	1	0/0	0/0	0	6
Hayes	1	0	0	1	0/0	0/0	0	6
Warner	1	1	0	0	0/0	0/0	0	6
Shipp	1	1	0	0	0/0	0/0	0	6
Breaston	1	0	0	1	0/0	0/0	0	6
Arrington	1	0	1	0	0/0	0/0	0	6
Bienemann	1	0	1	0	0/0	0/0	0	6
Team	49	9	32	8	47/48	21/30	00	404
<b>Opponents</b>			26	6	39/39			
2-Pt. Conve	ersi	ons:	Tea	m 0,	/ 1, Opp	onent	S 2	2/5

#### **SACKS**

Dockett 9.0, Pace 6.5, Smith 5.5, Hayes 4.0, Dansby 3.5, Blackstock 3.0, Berry 2.5, Tafoya 2.0. Team:36.0, Opponents 24.0

#### RUSHING

170311114	•				
	No.	Yds	Avg	Long	TD
James	324	1222	3.8	27	7
Arrington	26	78	3.0	12	0
Leinart	11	42	3.8	20	0
Shipp	15	41	2.7	14	1
Warner	17	15	0.9	9	1
Boldin	1	14	14.0	14	0
Morey	1	13	13.0	13	0
Breaston	2	8	4.0	10	0
Rattay	2	5	2.5	5	0
Smith	1	3	3.0	3	0
Berger	1	0	0.0	0	0
Hasselbeck	1	-1	-1.0	-1	0
Team	402	1440	3.6	27	9
Opponents	407	1567	3.9	75	13

#### **RECEIVING**

	No.	Yds	Avg	Long	TD
Fitzgerald	100	1409	14.1	48t	10
Boldin	71	853	12.0	44t	9
Johnson	46	528	11.5	30	2
Arrington	29	241	8.3	32	1
James	24	204	8.5	26	0
Pope	23	238	10.3	31	5
Urban	22	329	15.0	42	2
Morey	8	131	16.4	62	0
Breaston	8	92	11.5	22	0
Patrick	7	73	10.4	21	2
Smith	7	59	8.4	16	0
Bienemann	7	46	6.6	13	1
Shipp	4	25	6.3	9	0
Team	356	4228	11.9	62	32
Opponents	361	3958	11.0	74t	26

#### **INTERCEPTIONS**

	No.	Yds	Avg	Long	TD
Rolle	5	231	46.2	57	3
Hood	5	196	39.2	71t	2
Dansby	3	55	18.3	28	0
Wilson	2	20	10.0	20	0
Hayes	1	30	30.0	30t	1
Pace	1	14	14.0	14	0
Brown	1	5	5.0	5	0
Team	18	551	30.6	71t	6
Opponents	24	380	15.8	84t	3

#### **PUNT RETURNS**

	Ret	FC	Yds	Avg	Long	TD
S.Breaston	42	6	395	9.4	73t	1
Team	42	6	395	9.4	73t	1
Opponents	38	15	496	13.1	75t	11

#### **KICKOFF RETURNS**

	No.	Yds	Avg	Long	TD
Breaston	62	1391	22.4	59	0
Arrington	11	251	22.8	56	0
Morey	1	40	40.0	40	0
Team	74	1682	22.7	59	0
Onnonents	60	1389	23.2	80	0

#### **PUNTING**

	No.	Yds	Avg	Net	TB	In	Lg	В
Barr	59	2385	40.4	31.7	5	15	61	1
Berger	20	813	40.7	33.0	2	6	56	0
Team	79	3198	40.0	32.0	7	21	61	1
Opponents	73	3181	43.6	37.1	4	20	60	0

#### **FIELD GOALS**

	1-19	20-29	30-39	40-49	50+
Rackers	2/2	5/5	6/8	5/6	3/9
Team	2/2	5/5	6/8	5/6	3/9
<b>Opponents</b>	1/1	9/10	10/10	8/10	0/2

#### **USUAL STARTING LINEUP**

Offense	Defense
WRLarry Fitzgerald	LE Antonio Smith
LT Mike Gandy	NT Gabe Watson
<b>LG</b> Reggie Wells	DT Darnell Dockett
CAl Johnson	RE Bertrand Berry
RGDeuce Lutui	WLB Karlos Dansby
RTLevi Brown	MLB Gerald Hayes
TE Leonard Pope	SLB Calvin Pace
WRAnquan Boldin	LCB Rod Hood
QBKurt Warner	RCB Eric Green
FB Terrelle Smith	SS Adrian Wilson
RB Edgerrin James	FSTerrence Holt

#### **NOTES**

Under first year head coach Ken Whisenhunt, the Cardinals finished the season with an 8-8 record, their best finish since 1998 ... the team finished with a home record of 6-2, their best home record since they finished 6-1 in 1976 ... Kurt Warner took over as the starting QB in week six after Matt Leinart injured his shoulder and throws for 27 touchdowns, the second-highest passing TD total in team history ... Larry Fitzgerald earned his second Pro Bowl nod after leading the NFC in both receptions (100) and receiving yards (1,409) and he also tied the franchise record with TD receptions in five consecutive games ... Edgerrin James rushed for 1,222 yards on the season, joining Ottis Anderson as the only Cardinal running backs to record a season with 1,200+ yards rushing while the two are also the only ones with back-to-back 1,000-yard seasons ... Anquan Boldin became the fastest receiver in NFL history to reach 400 receptions (doing so in his 67th career game) while also establishing a new career-high with nine touchdown receptions ... Antrel Rolle's three interception returns for touchdowns in led the NFL and tied for the second-most in NFL history for a single-game while his two interceptions returns in week 11 at Cincinnati tied the NFL record for a single game ... Darnell Dockett collected nine sacks on the year, tying the franchise record for sacks by a defensive tackle and led the NFL among interior defensive linemen ... for the second season in a row the team sold out every home game and set a new season attendance record with 516,646 fans attending a regular season game.

#### **FINAL NFC WEST** STANDINGS

Team	W	L	T	Pct.	Pts.	0P
Seattle	10	6	0	.625	393	291
Arizona	8	8	0	.500	404	399
San Francisco	5	11	0	.312	219	364
St Louis	3	13	Λ	188	263	//38

PASSING	Att.	Comp.	Yds.	Comp. %	Yds./Att.	TD	TD%	Int.	Int. %	Long	Sack/Lost	Rating
Warner	451	281	3417	62.3%	7.6	27	6.0%	17	3.8%	62	20/140	89.8
Leinart	112	60	647	53.6%	5.8	2	1.8%	4	3.6%	40	4/23	61.9
Rattay	27	15	164	55.6%	6.1	3	11.1%	3	11.1%	42	0/0	71.2
Boldin	0	0	0	0.0%	0.0%	0	0.0%	0	0.0%	0	0/0	0.0
Team	590	356	4228	60.3%	7.2	32	5.4%	24	4.1%	62	24/163	83.4
Opponents	570	361	3958	63.3%	6.9	26	4.6%	18	3.2%	74t	36/242	85.8



200	8 (9-7)			
HEAD	COACH KEN	١V	VHISE	NHUNT
Sep. 7	At San Francisco	W	23-13	67,186
Sep. 14	Miami	W	31-10	63,445
Sep. 21	At Washington	L	17-24	90,060
Sep. 28	At NY Jets	L	35-56	78,222
Oct. 5	Buffalo	W	41-17	63,830
Oct. 12	Dallas	W	30-24	(OT)64,389
Oct. 19	Open Date			` '
Oct. 26	At Carolina	L	23-27	72,010
Nov. 2	At St. Louis	W	34-13	61,303
Nov. 10	San Francisco	W	29-24	64,519
Nov. 16	At Seattle	W	26-20	67,616
Nov. 23	NY Giants	L	29-37	64,541
Nov. 27	At Philadelphia	L	20-48	69,144
Dec. 7	St. Louis	W	34-10	
Dec. 14	Minnesota	L	14-35	64,457
Dec. 21	At New England	L	7-47	68,756
Dec. 28	Seattle	W	<u>34-21</u>	63,874
			427-426	
	·2 (512,775). Awa	ıy: 3	3-5 (574	,297)
	l Card Game			
Jan. 3		W	30-24	62,848
	sional Playoff			
Jan. 10		W	33-13	73,695
	mpionship Game			
	Philadelphia	W	32-25	70,650
Super Bo				
Feb. 1	Pittsburgh		<u>23–27</u>	70,774
			118–89	

#### **TEAM STATISTICS**

IEAM STATIST	ICS	
	Cards	Opp.
Total First Downs	328	312
Rushing	72	117
Passing	231	172
Penalty	25	23
3rd Down: Made/At	t 83/198	92/207
3rd Down Pct.	41.9%	44.4%
4th Down: Made/At	t 8/16	13/17
4th Down Pct. Possession Avg	50.0%	76.5%
Possession Avg	30:09	29:51
Total Net Yards	5852	5304
Avg. Per Game	365.8	331.5
Total Plays	998	993
Avg. Per Play	5.9	
Net Yards Rushing	1178	1764
	73.6	
Total Rushes	340	445
Net Yards Passing	4674	3540
	292.1	
Sacked/Yards Lost	28/201	31/191
Gross Yards	4875	3731
Att./Completions	630/418	517/323
Completion Pct.		
Had Intercepted	15	13
Punts/Average Net Punting Avg	60/41.8	61/45.5
Net Punting Avg	34.1	40.0
Penalties/Yards 1	07/781	98/816
Fumbles/Ball Lost		
Touchdowns		
Rushing	14	13
Passing	31	36
Returns	6	3
	· ·	,

#### **SCORE BY PERIOD**

	Q1	Q2	Q3	Ų4	UΙ	PIS
Team	64	117	154	86	6	427
Opponents	84	150	81	111	0	426

#### SCORING

	TD	RU	PA	RT	K-PAT	FG	S	PTS
Rackers	0	0	0	0	44/44	25/28	0	119
Fitzgerald	12	0	12	0	0/0	0/0	0	72
Boldin	11	0	11	0	0/0	0/0	0	66
Hightower	10	10	0	0	0/0	0/0	0	60
Urban	4	0	4	0	0/0	0/0	0	24
James	3	3	0	0	0/0	0/0	1	20
Arrington	3	1	1	1	0/0	0/0	0	18
Breaston	3	0	3	0	0/0	0/0	0	18
R-Cromartie	1	0	0	1	0/0	0/0	0	6

### SCORING (CONT.)

	TD I	RU	PA	RT	K-PAT	FG	S	PTS	
Dockett	1	0	0	1	0/0	0/0	0	6	
Rolle	1	0	0	1	0/0	0/0	0	6	
Beisel	1	0	0	1	0/0	0/0	0	6	
Hood	1	0	0	1	0/0	0/0	0	6	
Team	51	ا 1	431	6	44/442	5/28	1	427	
Opponents	52	2 1:	3 3 6	3	49/492	1/27	1	426	
2-Pt Conve	2-Pt Conversions: Team 1/6 Opponents 1/3								

#### **SACKS**

Berry 5.0, Okeafor 4.5, Dansby 4.0, Dockett 4.0, LaBoy 4.0, Smith 3.5, Wilson 2.5, C.Haggans 1.0, Robinson 1.0, Watson 1.0, Hayes 0.5.

Team 31.0, Opponents 27.0

#### **RUSHING**

	No.	Yds	Avg	Long	TD
James	133	514	3.9	35	3
Hightower	143	399	2.8	30t	10
Arrington	31	187	6.0	30	1
Boldin	9	67	7.4	30	0
Breaston	2	8	4.0	4	0
Leinart	4	5	1.3	8	0
Warner	18	-2	-0.1	11	0
Team	340	1178	3.5	35	14
<b>Opponents</b>	445	1764	4.0	41t	13
DECEN					

#### **RECEIVING**

	No.	Yds	Avg	Long	TD
Fitzgerald	96	1431	14.9	78t	12
Boldin	89	1038	11.7	79t	11
Breaston	77	1006	13.1	58	3
Urban	34	448	13.2	56t	4
Hightower	34	237	7.0	26	0
Arrington	29	255	8.8	35	1
Doucet	14	90	6.4	12	0
James	12	85	7.1	16	0
Patrick	11	104	9.5	19	0
Pope	9	77	8.6	25	0
Castille	4	11	2.8	5	0
Tuman	3	41	13.7	18	0
Smith	2	24	12.0	18	0
Spach	2	15	7.5	8	0
Rolle	1	9	9.0	9	0
Brown	1	4	4.0	4	0
Campbell	0	0	0	0	0
Team	418	4875	11.7	79t	31
Opponents	323	3731	11.6	87t	36

#### INTERCEPTIONS

	No.	Yds	Avg	Long	TD
Rodgers-Cromartie	4	157	39.3	99t	1
Dansby	2	47	23.5	34	0
Wilson	2	37	18.5	28	0
Rolle	1	40	40.0	40t	1
Okeafor	1	39	39.0	39	0
Green	1	1	1.0	1	0
Brown	1	0	0.0	0	0
Hood	1	0	0.0	0	0
Team	13	321	24.7	99t	2
Opponents .	15	276	18.4	58	1

#### **PUNT RETURNS**

	Ket	FC	Yas	Avg	Long	עו
Breaston	33	10	237	7.2	25	0
Team	33	10	237	7.2	25	0
Opponents	29	13	381	13.1	82t	1

#### **KICKOFF RETURNS**

	No.	Yds	Avg	Long	TD
Arrington	36	923	25.6	93t	1
Breaston	33	667	20.2	38	0
Morey	2	23	11.5	15	0
Campbell	2	16	8.0	16	0
Urban	2	1	0.5	1	0
Team	75	1630	21.7	93t	1
Opponents	69	1724	25.0	104t	1

#### **PUNTING**

	No.	Yds	Avg	Net	TB	In	Lg	В
Johnson	40	1670	41.8	35.2	4	13	59	0
Graham	20	839	42.0	32.0	0	7	59	0
Team	60	2509	41.8	34.1	4	20	59	0
Opponents	60	2777	45.5	40.0	5	20	63	1

#### **FIELD GOALS**

	1-19	20-29	30-39	40-49	50+
N. Rackers	0/0	9/9	9/11	6/6	1/2
Team	0/0	9/9	9/11	6/6	1/2
<b>Opponents</b>	0/0	4/4	9/11	5/8	3/4

#### **USUAL STARTING LINEUP**

Offense	Defense
WRLarry Fitzgerald	LEAntonio Smith
LT Mike Gandy	NT Bryan Robinson
LGReggie Wells	DT Darnell Dockett
CLyle Sendlein	RE Travis LaBoy
RGDeuce Lutui	WLB Karlos Dansby
RTLevi Brown	MLBGerald Hayes
TE Leonard Pope	SLB Chike Okeafor
WRAnquan Boldin	LCB Rod Hood
QBKurt Warner	RCBD. Rodgers-Cromartie
FB Terrelle Smith	SSAdrian Wilson
RBEdgerrin James/	FS Antrel Rolle
Tim Hightower	

#### **NOTES**

The Cardinals capped 2008 season with a memorable playoff run, winning the NFC Championship game pagoin Tun, winning the NFC Championship game against Philadelphia and playing in Super Bowl XLIII vs. Pittsburgh ... won their frist division title since 1975, winning the NFC West with a perfect 6-0 division record and finishing the regular season 9-7 overall ... under second-year head coach **Ken Whisenhunt**, Cardinals with the coach season 9-1 overall ... under second-year season 9-1 overall ... under second-year head coach **Ken Whisenhunt**, Cardinals made first playoff appearance since 1998 in Wild Card game vs. Falcons, and earned second road playoff win in franchise history with victory at Carolina ... became first #4 seed to host a conference championship game and first #4 seed to advance to Super Bowl ... Cardinals recorded 12 wins on the season, the most in a singleseason in franchise history and they won more playoff games in 2008 (3) than they had in their total playoff history (2) ... finished the regular season with an 8-2 home record and improved record at State Farm Stadium to 14-4 under Whisenhunt ... **Kurt Warner** sets franchise record with 30 TD passes while also earning his fourth Pro Bowl selection ... Warner also sets team marks for attempts, completions, completion percentage, passer rating and finished second in passing yards ... Larry Fitzgerald earned his second consecutive Pro Bowl selection and third overall after once again leading the NFC in both receptions (96) and receiving yards (1,431) while also collecting a career high 12 touchdowns.

Fitzgerald set single postseason records for receptions (30), yards (546), and receiving touchdowns (7) while also collecting over 100 receiving yards in all four postseason games ... Anquan Boldin earned his third trip to the Pro Bowl after becoming the first receiver in team history to have four 1,000 yard receiving seasons. to go along with a career high 11 TDs ... reached 500 receptions in 80th game, reaching the milestone in fewer games than any other receiver in NFL history ... also set franchise mark with 24 100-yard receiving games ... Tim Hightower's 10 rushing TDs during the regular season set a franchise record for rookie ... Rookie **Dominique** Rodgers-Cromartie led the team with four INT's during the regular season including tying the franchise record for longest INT return with a 99-yard return for a touchdown against St. Louis... for the third season in a row, the team sold out every home game including both playoff contests.

## FINAL NFC WEST STANDINGS W 1 T Pct. Pts. 0P

W	L	- 1	PCT.	Pts.	UP
9	7	0	.563	427	426
7	9	0	.438	339	381
4	12	0	.250	294	392
2	14	0	.125	232	465
	7	7 9 4 12	7 9 0 4 12 0	9 7 0 .563 7 9 0 .438 4 12 0 .250	7 9 0 .438 339 4 12 0 .250 294

PASSING	Att.	Comp.	Yds.	Comp. %	Yds./Att.	TD	TD%	Int.	Int. %	Long	Sack/Lost	Rating
Warner	598	401	4583	67.1%	7.7	30	5.0%	14	2.3%	79t	26/182	96.9
Leinart	29	15	264	51.7%	9.1	1	3.4%	1	3.4%	78t	2/19	80.2
Urban	1	1	18	100.0%	18.0	0	0.0%	0	0.0%	18	0/0	118.8
Johnson	1	1	10	100.0%	10.0	0	0.0%	0	0.0%	10	0/0	108.3
Arrington	1	0	0	0.0%	0.0	0	0.0%	0	0.0%	0	0/0	39.6
Team	630	418	4875	66.3%	7.7	31	4.9%	15	2.4%	79t	28/201	96.1
Opponents	517	323	3731	62.5%	7.2	36	7.0%	13	2.5%	87t	31/191	97.0



	9 (10-0)			
HEAD	COACH KEN	١V	VHISE	NHUNT
Sept. 13	San Francisco	L	16-20	61,981
Sept. 20	At Jacksonville	W	31-17	46,520
Sept. 27	Indianapolis	L	10-31	62,692
0ct. 4	Open Date			
Oct. 11	Houston	W	28-21	61,819
Oct. 18	At Seattle	W	27-3	67,588
Oct. 25	At NY Giants	W	24-17	78,299
Nov. 1	Carolina	L	21-34	62,031
Nov. 8	At Chicago	W	41-21	62,309
Nov. 15	Seattle	W	31-20	62,278
Nov. 22	At St. Louis	W	21-13	59,839
Nov. 29	At Tennessee	L	17-20	69,149
Dec. 6	Minnesota	W	30-17	64,121
Dec. 14	At San Francisco	L	9-24	69,732
Dec. 20	At Detroit	W	31-24	40,577
Dec. 27	St. Louis	W	31-10	62,624
Jan. 3	Green Bay	L	7-33	67,597
	•		375-325	;
Home: 4-	4 (505,143). Away	ı: 6-	-2 (494,0	013)
NFC Wild	Card Game		•	•
Jan. 10	Green Bay	W	51-45	(OT) 61,926
NFC Divis	sional Playoff			

2009 (10-6)

#### **TEAM STATISTICS**

Jan. 16 At New Orleans L 14-45

TEAM STATIST	rics	
	Cards	Opp.
Total First Downs	317	289
Rushing	77	81
Passing	215	188
Penalty	25	20
3rd Down: Made/At	t 69/190	82/232
3rd Down Pct.	36.3%	35.3%
4th Down: Made/A	tt 5/9	12/24
4th Down Pct.	55.6%	12/24 50.0%
4th Down Pct. Possession Avg	29:52	30:08
Total Net Yards	5510	5543
Avg. Per Game	344.4	346.4
Total Plays	985	
Avg. Per Play	5.6	
Net Yards Rushing.	1494	1804
Avg. Per Game	93.4	
Total Rushes	365	
Net Yards Passing		
Avg. Per Game	251.0	
Sacked/Yards Lost	26/184	
Gross Yards	4200	
Att./Completions		593/346
Completion Pct.	66.0%	
Had Intercepted	18	21
Punts/Average	86/47.0	84/44.9
Net Punting Avg	40.6	39.4
Penalties/Yards:	108/886	104/840
Fumbles/Ball Lost. Touchdowns	32/18	20/8
Rushing	16	13
Passing	27	22
Returns	3	3
SCORE BY PE	RIOD	

#### SCORE BY PERIOD 01 02 03 04 0T PTS

	4.1	ų.	ų,	чT	٠.	
Team	76	132	82	85	0	375
<b>Opponents</b>	67	101	62	95	0	325

#### SCORING

3001(1140										
	TD	RU	PA	RT	K-PAT	FG	S	PTS		
Rackers	0	0	0	0	37/38	16/17	0	85		
Fitzgerald	13	0	13	0	0/0	0/0	0	78		
Hightower	8	8	0	0	0/0	0/0	0	48		
Wells	7	7	0	0	0/0	0/0	0	42		
Boldin	5	1	4	0	0/0	0/0	0	30		
Breaston	3	0	3	0	0/0	0/0	0	18		
Nugent	0	0	0	0	8/8	2/2	0	14		
S-Howling	2	0	1	1	0/0	0/0	0	12		
Patrick	2	0	2	0	0/0	0/0	0	12		
Wright	2	0	2	0	0/0	0/0	0	12		
Rolle	1	0	0	1	0/0	0/0	0	6		
R-Cromartie	1	0	0	1	0/0	0/0	0	6		
Doucet	1	0	1	0	0/0	0/0	0	6		
Becht	1	0	1	0	0/0	0/0	0	6		
Team	46	16	27	3	45/46					
Opponents	38	13	22	3	38/38	19/25	50	325		
2-Pt. Conve	ersio	ons:	Tear	m 0/	/ 0. Opi	onent	:s (	0 \0		

#### SACKS

Dockett 7.0, Campbell 7.0, Berry 6.0, Haggans 5.0, Okeafor 4.5, Branch 2.0, Wilson 2.0, Iwebema 2.0, Davis 2.0, Rolle 1.5, Robinson 1.0, Banks 1.0, Dansby 1.0. Team 42.0, Opponents 26.0

#### **RUSHING**

	No.	Yds	Avg	Long	TD
Wells	176	793	4.5	33	7
Hightower	143	598	4.2	50	8
Breaston	2	44	22.0	25	0
Wright	3	17	5.7	8	0
S-Howling	6	15	2.5	5	0
Boldin	3	12	4.0	5t	1
Warner	21	10	0.5	10	0
Rolle	1	9	9.0	9	0
St. Pierre	1	2	2.0	2	0
Leinart	9	-6	-0.7	1	0
Team	365	1494	4.1	50	16
<b>Opponents</b>	402	1804	4.5	85t	13
DECEIVE	NC				

#### **RECEIVING**

70,149

65-90

	No.	Yds	Avg	Long	TD
Fitzgerald	97	1092	11.3	34t	13
Boldin	84	1024	12.2	44	4
Hightower	63	428	6.8	23	0
Breaston	55	712	12.9	45	3
Urban	18	186	10.3	40	0
Doucet	17	214	12.6	29	1
Patrick	12	146	12.2	28	2
Wells	12	143	11.9	25	0
S-Howling	10	83	8.3	15	1
Wright	9	53	5.9	10	2
Becht	7	61	8.7	16	1
Spach	4	38	9.5	22	0
Kreider	4	20	5.0	8	0
Team	392	4200	10.7	45	27
Opponents	346	3998	11.6	72	22

#### **INTERCEPTIONS**

	No.	Yds	Avg	Long	TD
R-Cromartie	6	77	12.8	49t	1
Wilson	5	56	11.2	41	0
Rolle	4	71	17.8	29	0
Brown	1	85	85.0	80	0
Nare	1	18	18.0	18	0
Adams	1	17	17.0	17	0
Dansby	1	11	11.0	11	0
Dockett	1	3	3.0	3	0
Toler	1	0	0.0	0	0
Геат	21	338	16.1	80	1
Opponents	18	312	17.3	101t	3

#### **PUNT RETURNS**

	κeτ	ΓL	Yas	Avg	Long	עו
Breaston	38	11	253	6.7	64	0
Rolle	6	2	55	9.2	27	0
Toler	1	0	0	0.0	0	0
Team	45	13	308	6.8	64	0
Opponents	47	14	493	10.5	62	0

#### **KICKOFF RETURNS**

	No.	Yds	Avg	Long	TD
S-Howling	52	1257	24.2	99t	1
Wright	2	27	13.5	18	0
Team	54	1284	23.8	99t	1
<b>Opponents</b>	61	1248	20.5	63	0

#### **PUNTING**

	No.	Yds	Avg	Net	TB	In	Lg	В
Graham	86	4045	47.0	40.6	3	42	64	0
Team	86	4045	47.0	40.6	3	42	64	0
<b>Opponents</b>	84	3774	44.9	39.4	8	30	64	0

#### **FIELD GOALS**

	1-19	20-29	30-39	40-49	50+
Rackers	0/0	4/4	6/6	6/7	0/0
Nugent	1/1	0/0	0/0	1/1	0/0
Team	1/1	4/4	6/6	7/8	0/0
<b>Opponents</b>	0/0	8/8	8/10	1/3	2/4

#### **USUAL STARTING LINEUP**

Defense
<b>DE</b> Calais Campbell
NTBryan Robinson
DT Darnell Dockett
ROLB Chike Okeafor
ILB Karlos Dansby
ILBGerald Hayes
L <b>OLB</b> Clark Haggans
RCBBryant McFadden
LCB D. Rodgers-Cromartie
SS Adrian Wilson
FS Antrel Rolle

#### **NOTES**

The Cardinals earned their first back-toback division titles since 1974-75 with a 10-6 regular season record, their best record since the NFL went to a 16-game schedule in 1978 ... hosted a playoff game for the second straight season and beat the Green Bay Packers 51-45 an overtime thriller that was the highest scoring game in NFL postseason history ... improved the Cardinals record to 4-0 all-time in home postseason games and gave the team postseason wins in back-to-back seasons for first time ever ... avoided the Super Bowl curse by becoming just the third team since 1999 to return to the postseason after finishing as Super Bowl runner-up ... thirdyear head coach Ken Whisenhunt led the Cardinals to their second straight division title ... first time since 1976 that the Cardinals have posted 10+ wins in a regular season ... the Cardinals were 6-2 on the road, the most road wins in a single season since 1963 (6) ... for the first time since 1975, the Cardinals went without back-toback losses in a single season; they were the only NFL team in 2009 to accomplish the feat ... Kurt Warner became first quarterback in team history to throw for 3,000+ yards and 20+ touchdowns in three consecutive seasons ... Larry Fitzgerald earned his third consecutive Pro Bowl selection and fourth overall after leading the NFL for a second consecutive season with a career-high 13 touchdown receptions ... Anguan Boldin reached 586 receptions for his career and passed Larry Centers (535) to become the franchise's all-time leader in receptions ... Adrian Wilson had two sacks and five interceptions to become the 10th player in NFL history with 20 sacks and 20 interceptions in their career while also earning third Pro Bowl selection and All-Pro first team honors ... Ben Graham tied NFL record with 42 punts inside the 20-yard line ... Dominique Rodgers-Cromartie, Antrel Rolle and Darnell Dockett selected to Pro Bowl along with Wilson and Fitzgerald... for the fourth season in a row, the team sold out every home game including the Wild Card Playoff contest.

### FINAL NFC WEST STANDINGS

ream	VV	L		PCT.	Pts.	UP
Arizona	10	6	0	.625	375	325
San Francisco	8	8	0	.500	330	281
Seattle	5	11	0	.313	280	390
St. Louis	1	15	0	.063	175	436

PASSING	Att.	Comp.	Yds.	Comp. %	Yds./Att.	TD	TD%	Int.	Int. %	Long	Sack/Lost	Rating
Warner	513	339	3753	66.1%	7.3	26	5.1%	14	2.7%	45	24/172	93.2
Leinart	77	51	435	66.2%	5.6	0	0.0%	3	3.9%	28	2/12	64.6
St. Pierre	4	2	12	50.0%	3.0	1	25.0%	1	25.0%	9	0/0	56.3
Team	594	392	4200	66.0%	7.1	27	4.5%	18	3.0%	45	26/184	89.1
Opponents	593	346	3998	58.3%	6.7	22	3.7%	21	3.5%	72	43/259	76.4



#### 2010 (5-11) **HEAD COACH KEN WHISENHUNT** Sept. 12 At St. Louis W 17-13 52,440 Sept. 19 At Atlanta L 7-41 66,824 Sept. 26 Oakland W 24-23 62,439 Oct. 3 At San Diego L 10-41 63,189 Oct. 10 New Orleans W 30-20 62,621 Oct. 17 Open Date Oct. 24 At Seattle L 10-22 67,038 L 35-38 Oct. 31 Tampa Bay 61,857 Nov. 7 At Minnesota L 24-27 (OT) 64,120 Nov. 14 Seattle L 18-36 61,904 Nov. 21 At Kansas City L 13-31 66,247 Nov. 29 San Francisco L 6-27 63,208 L 6-19 Dec. 5 St. Louis 61,874 W 43-13 Dec. 12 Denver 62,223 Dec. 19 At Carolina L 12-19 71,849 Dec. 25 Dalllas W 27-26 63,971 Jan. 2 At San Francisco L 7-38 69,732

289-434

Home 4-4 (500,097). Away 1-7 (521,439).

#### **TEAM STATISTICS**

ILAN SIANSI	163	
	Cards	Opp.
Total First Downs	241	339
Rushing	67	123
Passing	154	178
Penaltv	20	38
Penalty 3rd Down: Made/Att	58/209	87/233
3rd Down Pct.	27.8%	37.3%
4th Down: Made/At		
4th Down Pct.		52.9%
Possession Avg	26:14	33:46
Total Net Yards	4309	5977
Avg. Per Game	260 3	373 6
Total Plays Avg. Per Play <b>Net Yards Rushing</b>	4.6	5.5
Net Yards Rushing	1388	2323
Avg. Per Game	86.8	145.2
Total Rushes	320	
		_ ::::
Avg. Per Game Sacked/Yards Lost Gross Yards	182.6	228 /
Sacked Wards Lost	50/3/3	22/227
Gross Yards	3264	3881
Gross Yards Att./Completions	3204	2001
Completion Pct.	501/200	555/524
Had Intercepted	14/42	64/47.0
Punts/Average	14/43.4	04/47.9
Net Punting Avg	50.0	400/00/
Penalties/Yards 1	08/8/0	108/894
Fumbles/Ball Lost	33/10	22/13
Touchdowns		
Rushing	9	19
Passing	10	
Returns	12	4
SCORE BY PER	RIODS	
Q1 Q2	Q3 (	4 OT Pts

	ųı	ų۷	Ų,	ų+	V I	1 63
Team	53	98	44	94	0	289
Opponents	87	149	102	93	3	434
	_					

#### **SCORING**

	TD	Ru	Pa	Rt	PAT	FG2	Pt	Pts
Feely	1	1	0	0	29/29		0	107
Fitzgerald	6	0	6	0	0/0	0/0	1	38
Hightower	5	5	0	0	0/0	0/0	0	30
S-Howling	3	1	0	2	0/0	0/0	0	18
Wells	2	2	0	0	0/0	0/0	0	12
Roberts	2	0	2	0	0/0	0/0	0	12
R-Cromartie	2	0	0	2	0/0	0/0	0	12
Rhodes	2	0	0	2	0/0	0/0	0	12
Breaston	2	0	1	1	0/0	0/0	0	12
Adams	1	0	0	1	0/0	0/0	0	6
L.Brown	1	0	0	1	0/0	0/0	0	6
Dockett	1	0	0	1	0/0	0/0	0	6
Hayes	1	0	0	1	0/0	0/0	0	6
Doucet	1	0	1	0	0/0	0/0	0	6
Toler	1	0	0	1	0/0	0/0	0	6
Team	31	9	10	12	29/29	24/27	1	289
<b>Opponents</b>	45	19	22	4	44/45	40/51	0	434
2-Pt. Conve	rsio	ns:	Tean	n 1/	2, Opp	onents	0,	0 /

C.Campbell 6.0, J.Porter 5.0, C.Haggans 5.0, D.Dockett 5.0, O.Schofield 2.0, P.Lenon 2.0, A.Branch 2.0, A.Wilson 2.0, W.Davis 1.0, G.Toler 1.0, D.Washington 1.0, K.Rhodes 1.0. Team 33.0, Opponents 50.0

#### RUSHING

170211114	•				
	No.	Yds	Avg	Long	TD
Hightower	153	736	4.8	80t	5
Wells	116	397	3.4	24	2
S-Howling	23	113	4.9	30t	1
Skelton	10	49	4.9	16	0
Breaston	3	35	11.7	17	0
Wright	6	28	4.7	10	0
Anderson	5	25	5.0	11	0
Doucet	2	5	2.5	3	0
Feely	1	5	5.0	5t	1
Hall	1	-5	-5.0	-5	0
Team	320	1388	4.3	80t	9
<b>Opponents</b>	526	2323	4.4	48	19

#### **RECEIVING**

	No.	Yds	Avg	Long	TD
Fitzgerald	90	1137	12.6	41	6
Breaston	47	718	15.3	37	1
Doucet	26	291	11.2	36	1
Roberts	24	307	12.8	74t	2
Hightower	21	136	6.5	20	0
S-Howling	16	111	6.9	13	0
Patrick	15	123	8.2	21	0
Komar	12	117	9.8	20	0
S.Williams	9	101	11.2	17	0
Wright	8	42	5.3	9	0
Spach	7	40	5.7	14	0
Wells	5	74	14.8	43	0
Dray	3	47	15.7	24	0
Maui'a	2	20	10.0	10	0
Johnson	0	0	0	0	0
Team	285	3264	11.5	74t	10
Opponents	324	3881	12.0	70	22

#### **INTERCEPTIONS**

	No.	Yds	Avg	Long	TD
Rhodes	4	174	43.5	66	0
R-Cromartie	3	86	28.7	32t	2
Toler	2	66	33.0	66t	1
Adams	2	36	18.0	36	0
Lenon	2	12	6.0	10	0
Wilson	2	4	2.0	4	0
Washington	1	39	39.0	39	0
Johnson	1	7	7.0	7	0
Team Opponents	17 19	424 389	24.9 20.5	66t 62t	3 4

#### **PUNT RETURNS**

	Ret	FC	Yds	Avg	Long	TD
Roberts	35	8	263	7.5	25	0
Komar	5	0	31	6.2	9	0
Ware	1	0	0	0.0	0	0
R-Cromartie	1	0	0	0.0	0	0
Team	42	8	294	7.0	25	0
Opponents	35	20	458	13.1	48	0

#### **KICKOFF RETURNS**

	No.	Yds	Avg	Long	TD
S-Howling	57	1548	27.2	102t	2
Roberts	14	326	23.3	47	0
Breaston	7	162	23.1	27	0
Spach	2	26	13.0	15	0
Wright	2	8	4.0	8	0
S.Williams	1	14	14.0	14	0
Obiozor	1	0	0.0	0	0
Team	84	2084	24.8	102t	2
<b>Opponents</b>	51	1234	24.2	51	0
	_				

#### **PUNTING**

	NO	tus	Avg	net	ΙD	ΤΠ	Lg	D	
Graham	94	4080	43.4	36.6	9	29	65	0	
Team	94	4080	43.4	36.6	9	29	65	0	
<b>Opponents</b>	64	3064	47.9	41.4	6	21	67	0	

#### **FIELD GOALS**

	1-19	20-29	30-39	40-49	50+
Feely	0/0	8/8	6/6	8/ 10	2/3
Team	0/0	8/8	6/6	8/ 10	2/3
<b>Opponents</b>	2/2	17/19	10/14	7/ 10	4/6

#### USUAL STARTING LINEUP

Offense	Defense
WRLarry Fitzgerald	<b>DE</b> Calais Campbell
LT Levi Brown	NTBryan Robinson
<b>LG</b> Alan Faneca	DT Darnell Dockett
C Lyle Sendlein	ROLB Joey Porter
$\mathbf{RG}$ Deuce Lutui	ILB Paris Lenon
RTBrandon Keith/	ILB Daryl Washington
Jeremy Bridges	LOLBClark Haggans
TE Stephen Spach	RCB Greg Toler
WRSteve Breaston	LCB D. Rodgers-Cromartie
QB Derek Anderson	SS Adrian Wilson
FB Reagan Maui'a	FS Kerry Rhodes
RB Tim Hightower	

#### **NOTES**

The Cardinals totaled 12 return TDs to lead the NFL, which also marked the second highest single season total in league history (Seattle, 13, 1998) ... their seven fumble recovery TDs established an NFL record ... fourth-year head coach **Ken Whisenhunt** became first head coach in franchise history to have a .500 or better record at home in first four seasons ... reached 36 victories as head coach, the third-highest total in franchise history behind Jim Hanifan (39) and Don Coryell (42) ... Larry Fitzgerald reached 613 career catches and passed Anquan Boldin (586) to become the franchise's all-time leader in receptions ... earned fifth career Pro Bowl selection (fourth in a row) and became first player in NFL history to have 90+ receptions five times in first seven seasons and just one of five players to do it in four consecutive seasons ... became youngest player to reach 600 career receptions and first player in franchise history with four consecutive 1,000 yard receiving seasons ... Jay Feely scored 25 points against Denver, the second highest point total in NFL history by a kicker (Rob Bironas, 26) and scored a TD on a five-yard run on a fake field goal ... Darnell Dockett selected to third career Pro Bowl after collecting five sacks and three fumble recoveries ... Adrian Wilson had a career high 118 tackles in 10th season and earned fourth Pro Bowl selection ... LaRod Stephens-Howling led the NFL with 1,548 kickoff return yards despite missing three games due to injury and his 27.2 yard avg. was fourth best in league ... Russ Grimm, the Cardinals assistant head coach, was inducted in the Pro Football Hall of Fame prior to the season ... Max Hall and John Skelton start at QB for the Cardinals, the first time in the NFL since 1994 that a team had two different rookie QBs start a game in a single season ... for the fifth season in a row, the team sold out every home game, marking 53 consecutive sellouts since the team began play at State Farm Stadium in 2006.

#### **FINAL NFC WEST STANDINGS**

Team	W	L	Τ	Pct.	Pts.	0P
Seattle	7	9	0	.438	310	407
St. Louis	7	9	0	.438	289	328
San Francisco	6	10	0	.375	305	346
Arizona	5	11	0	.313	289	434

P	٩S	SI	N	G

FASSING	Att	Cmp	Yds	Cmp%	Yds/Att	TD	TD%	Int	Int%	Long	Sack/Lost	Rating
Anderson	327	169	2065	51.7%	6.3	7	2.1%	10	3.1%	43	25/176	65.9
Skelton	126	60	662	47.6%	5.3	2	1.6%	2	1.6%	74t	9/65	62.3
Hall	78	39	370	50.0%	4.7	1	1.3%	6	7.7%	26	14/90	35.7
Bartel	28	16	150	57.1%	5.4	0	0.0%	1	3.6%	31	2/12	57.1
Breaston	2	1	17	50.0%	8.5	0	0.0%	0	0.0%	17	0/0	79.2
Team	561	285	3264	50.8%	5.8	10	1.8%	19	3.4%	74t	50/343	60.5
Opponents .	533	324	3881	60.8%	7.3	22	4.1%	17	3.2%	70	33/227	83.5



2011	(8-8)			
HEAD	<b>COACH KEN</b>	١V	VHISE	NHUNT
Sept. 11	Carolina	W	28-21	60,62
Sept. 18	At Washington	L	21-22	76,33
Sept. 25	At Seattle	L	10-13	66,19
Oct. 2	NY Giants	L	27-31	60,49
Oct. 9	At Minnesota	L	10-34	62,47
Oct. 16	Open Date			
Oct. 23	Pittsburgh	L	20-32	62,47
Oct. 30	At Baltimore	L	27-30	71,02
Nov. 6	St. Louis	W	19-13	(OT) 60,628
Nov. 13	At Philadelphia	W	21-17	69,14
Nov. 20	At San Francisco	L	7-23	69,73
Nov. 27	At St. Louis	W	23-20	56,02
Dec. 4	Dallas	W	19-13	(OT) 62,180
Dec. 11	San Francisco	W	21-19	60,80
Dec. 18	Cleveland	W	20-17	(OT) 60,443
Dec. 24	At Cincinnati	L	16-23	41,27
Jan. 1	Seattle	W	23-20	(OT) 61,798
			312-348	3

#### **TEAM STATISTICS**

Home 6-2 (489,455). Away 2-6 (512,208).

TEAM STATIST	<b>ICS</b>	
	Cards	Opp.
Total First Downs	286	333
Rushing	83	118
Passing	175	174
Penalty	28	41
3rd Down: Made/At	t 66/205	71/226
	32.2%	
4th Down: Made/At	t 9/15	
4th Down Pct.	60.0%	50.0%
Possession Avg	28:11	31:49
Total Net Yards		
Avg. Per Game	324.5	355.1
Total Plays	993	1095
Avg. Per Play	5.2	5.2
Net Yards Rushing	1625	1986
Avg. Per Game	101.6	124.1
Total Rushes	389	
Net Yards Passing		
Avg. Per Game	222.9	
Sacked/Yards Lost		
Gross Yards	3954	
Att./Completions	550/307	
Completion Pct.	55.8%	
Had Intercepted	23	10
Punts/Average		
Net Punting Avg		
Penalties/Yards 10		
Fumbles/Ball Lost		
Touchdowns		
Rushing	12	15
Passing	21	17
Returns	4	2

#### **SCORE BY PERIODS**

	Q1	Q2	Q3	Q4	OT	Pts
Team	36	68	79	111	18	312
Opponents	81	107	85	75	0	348

#### **SCORING**

	TD	Ru	Pa	Rt	PAT	FG	2Pt	Pts
Feely	0	0	0	0	33/33	19/24	0	90
Wells	10	10	0	0	0/0	0/0	0	60
Fitzgerald	8	0	8	0	0/0	0/0	0	48
Doucet	5	0	5	0	0/0	0/0	0	30
Peterson	4	0	0	4	0/0	0/0	0	24
King	3	0	3	0	0/0	0/0	0	18
S-Howling	2	0	2	0	0/0	0/0	0	12
Roberts	2	0	2	0	0/0	0/0	0	12
Smith	1	1	0	0	0/0	0/0	0	6
Heap	1	0	1	0	0/0	0/0	0	6
Taylor	1	1	0	0	0/0	0/0	0	6
Team	37	12	21	4	33/33	19/24	0	312
<b>Opponents</b>	34	15	17	2	33/33	35/48	0	348
2-Pt. Conv	ersi	ons:	Tea	am (	0/ 2, 0	pponen	ts 0	/ 1

#### SACKS

Campbell 8.0, Acho 7.0, Washington 5.0, Schofield 4.5, Dockett 3.5, Haggans 3.0, Lenon 3.0, Rhodes 2.0, Marshall 2.0, Carter 1.0, Porter 1.0, Eason 1.0, Peterson 1.0. Team 42.0, Opponents 54.0

#### **RUSHING**

	No.	Yds	Avg	Long	TD
Wells	245	1047	4.3	71	10
S-Howling	43	167	3.9	39	0
Skelton	28	128	4.6	14	0
Smith	30	102	3.4	12	1
Taylor	20	77	3.9	34	1
Kolb	17	65	3.8	17	0
Roberts	3	27	9.0	12	0
Bartel	1	9	9.0	9	0
Sherman	1	3	3.0	3	0
Peterson	1	0	0.0	0	0
Team	389	1625	4.2	71	12
<b>Opponents</b>	475	1986	4.2	48t	15

#### RECEIVING

	No.	Yds	Avg	Long	TD
itzgerald	80	1411	17.6	73t	8
Doucet	54	689	12.8	70t	5
Roberts	51	586	11.5	45	2
King	27	271	10.0	48t	3
Неар	24	283	11.8	28	1
Taylor	14	91	6.5	17	0
S-Howling	13	234	18.0	73t	2
Housler	12	133	11.1	21	0
Wells	10	52	5.2	10	0
Sherman	8	72	9.0	19	0
Stuckey	4	39	9.8	12	0
Sampson	3	36	12.0	15	0
Smith	3	21	7.0	13	0
Oray	2	25	12.5	20	0
√aui′a	1	12	12.0	12	0
Peterson	1	-1	-1.0	-1	0
Team .	307	3954	12.9	73t	21
Opponents	340	4000	11.8	95t	17

#### INTERCEPTIONS

	NO.	Yas	Avg	Long	עו
Marshall	3	83	27.7	49	0
Washington	2	16	8.0	16	0
Peterson	2	1	0.5	1	0
Wilson	1	17	17.0	17	0
Campbell	1	0	0.0	0	0
Jefferson	1	0	0.0	0	0
Team	10	117	11.7	49	0
<b>Opponents</b>	23	296	12.9	52	1

#### **PUNT RETURNS**

	Ret	FC	Yds	Avg	Long	TD
Peterson	44	22	699	15.9	99t	4
Roberts	2	0	-3	-1.5	-1	0
Team	46	22	696	15.1	99t	4
<b>Opponents</b>	50	20	610	12.2	88t	1

### KICKOFF RETURNS

	NO.	Yas	Avg	Long	עו
S-Howling	36	857	23.8	37	0
Jefferson	14	356	25.4	51	0
Roberts	2	33	16.5	21	0
Team	52	1246	24.0	51	0
<b>Opponents</b>	52	1300	25.0	69	0
	_				

#### PUNTING

	NO	tus	Avg	net	ΙD	TII	Lg	D
Zastudil	87	3929	45.2	37.5	5	24	66	0
Graham	5	212	42.4	33.4	0	2	55	0
Team	92	4141	45.0	37.3	5	26	66	0
<b>Opponents</b>	92	4087	44.4	36.2	3	39	66	0

#### **FIELD GOALS**

	1-19	20-29	30-39	40-49	50+
Feely	0/0	9/9	4/6	5/7	1/2
Team	0/0	9/9	4/6	5/7	1/2
<b>Opponents</b>	0/0	12/13	9/12	11/17	3/6

#### **USUAL STARTING LINEUP**

Offense	Defense
WRLarry Fitzgerald	DECalais Campbell
LT Levi Brown	NTDan Williams
LG Daryn Colledge	DT Darnell Dockett
C Lyle Sendlein	ROLBSam Acho
RG Rex Hadnot	ILB Paris Lenon
RT Brandon Keith	ILB Daryl Washington
TEJeff King	LOLBClark Haggans
WRAndre Roberts	RCB Patrick Peterson
QB Kevin Kolb/	LCB . Richard Marshall/
John Skelton	A.J. Jefferson
FB . Anthony Sherman	SS Adrian Wilson
RB Beanie Wells	FS Rashad Johnson

#### **NOTES**

After a 1-6 start, the Cardinals finished the season winning seven of their final nine games to finish at 8-8 ... they set an NFL record with four overtime victories and had six fourth-quarter comeback victories, one shy of the NFL single-season record (Indianapolis, 7, 2009) ... they led the NFL with five blocked FGs in 2011, the third straight season the Cardinals have led the league in that category ... fifth-year head coach Ken Whisenhunt reached 44 career wins, becoming the franchise's all-time leader in week 15 with a 20-17 OT victory over Cleveland ... rookie Patrick Peterson tied an NFL single-season record with four punt return TDs and established an NFL rookie record with 699 punt return yards ... he became the first player in NFL history with four punt return TDs of 80+ yards in a season, was selected to the Pro Bowl as a kick returner and was the lone rookie to be named to the Associated Press All-Pro first team  $\dots$  Larry Fitzgerald became the franchise's all-time leader with 9,615 receiving yards, 73 receiving TDs and 32 100-yard receiving games ... he earned his sixth career Pro Bowl selection (fifth in a row) and became just the fourth player in NFL history to record at least 1,400 yards receiving four times in their career ... Beanie Wells became the first player in franchise history to rush for more than 1,000 yards and 10 TDs in a single season ... established a franchise single-game record with 228 rushing yards in week 12 at St. Louis ... Adrian Wilson earned his fifth career Pro Bowl selection (fourth in a row) after starting all 16 games and recording a career-high 16 passes defensed ... Calais Campbell had a team-high eight sacks and tied for the NFL lead with three blocked FGs ... Daryl Washington led the team with a career-high 111 tackles and was one of five players in the NFL with at least five sacks and two INTs in 2011 ... John Skelton had a 5-2 record as a starter (6-2 when appearing in a game) while filling in for injured starter Kevin Kolb ... for the sixth consecutive season, the team sold out every home game, bringing the streak to 63 consecutive sellouts dating back to 2006.

## FINAL NFC WEST STANDINGS

Team	W	L	Τ	Pct.	Pts.	0P
San Francisco	13	3	0	.813	380	229
Arizona	8	8	0	.500	312	348
Seattle	7	9	0	.438	321	315
St. Louis	2	14	0	.125	193	407

PASSING	Att	Стр	Yds	Cmp%	Yds/Att	TD	TD%	Int	Int%	Long	Sack/Lost	Rating
K.Kolb	253	146	1955	57.7%	7.7	9	3.6%	8	3.2%	73t	30/219	81.0
J.Skelton	275	151	1913	54.9%	7.0	11	4.0%	14	5.1%	60t	23/162	68.9
R.Bartel	22	10	86	45.5%	3.9	1	4.5%	1	4.5%	23t	1/6	52.5
Team	550	307	3954	55.8%	7.2	21	3.8%	23	4.2%	73t	54/387	73.9
Opponents .	578	340	4000	58.8%	6.9	17	2.9%	10	1.7%	95t	42/304	82.5



2012	(5-11)			
	COACH KEN	١V	VHISE	NHUNT
Sept. 9	Seattle	W	20-16	60,032
Sept. 16	At New England	W	20-18	68,756
Sept. 23	Philadelphia	W	27-6	60,436
Sept. 30	Miami	W	24-21	(OT) 60,183
Oct. 4	At St. Louis	L	3-17	54,653
Oct. 14	Buffalo	L	16-19	(OT) 60,385
Oct. 21	At Minnesota	L	14-21	61,068
Oct. 29	San Francisco	L	3-24	62,810
Nov. 4	At Green Bay	L	17-31	70,504
Nov. 11	Open Date			
Nov. 18	At Atlanta	L	19-23	69,630
Nov. 25	St. Louis	L	17-31	60,062
Dec. 2	At NY Jets	L	6-7	79,088
Dec. 9	At Seattle	L	0-58	67,685
Dec. 16	Detroit	W	38-10	60,483
Dec. 23	Chicago	L	13-28	62,734
Dec. 30	At San Francisco	L	13-27	69,732
			250-357	7
Home 4-4	4 (487,125). Away	1-	7 (541,	116).

#### **TEAM STATISTICS**

IEAM STATIS	IICS	
	Cards	Opp.
Total First Downs	246	288
Rushing	58	107
Passing	168	160
Penalty	20	21
3rd Down: Made/At	tt 58/230	73/222
3rd Down Pct.	25.2%	32.9%
4th Down: Made/A	tt 10/24	4/9
4th Down Pct.	41.7%	44.4%
Possession Avg	29:01	30:59
Total Net Yards	4209	5405
Avg. Per Game	263.1	337.8
Total Plays	1018	1041
Avg. Per Play	4.1	5.2
Net Yards Rushing.	1204	2192
Avg. Per Game	75.3	137.0
Total Rushes	352	506
Net Yards Passing	3005	3213
Avg. Per Game	187.8	200.8
Sacked/Yards Lost	58/378	38/228
Gross Yards	3383	
Att./Completions	608/337	
Completion Pct.	55.4%	54.3%
Had Intercepted	21	22
Punts/Average 1	12/46.5	93/44.8
Net Punting Avg		
Penalties/Yards:		
Fumbles/Ball Lost.	25/13	17/11
Touchdowns	25	40
Rushing	10	12
Passing	11	20
Returns	4	8
CCCDE DV DE		

#### **SCORE BY PERIODS**

	Q1	Q2	Q3	Q4	OT	Pts
Team	51	85	36	75	3	250
Opponents	60	136	97	61	3	357

#### **SCORING**

DACCINIC

	TD	Ru	Pa	Rt	PAT	FG	2Pt	Pts	
Feely	0	0	0	0	25/25	25/28	0	100	
Wells	5	5	0	0	0/0	0/0	0	30	
Roberts	5	0	5	0	0/0	0/0	0	30	
Fitzgerald	4	0	4	0	0/0	0/0	0	24	
Howling	4	4	0	0	0/0	0/0	0	24	
Floyd	2	0	2	0	0/0	0/0	0	12	
Sanders	1	0	0	1	0/0	0/0	0	6	
Kolb	1	1	0	0	0/0	0/0	0	6	
Toler	1	0	0	1	0/0	0/0	0	6	
Bethel	1	0	0	1	0/0	0/0	0	6	
Johnson	1	0	0	1	0/0	0/0	0	6	
Team	25	10	11	4	25/25	25/28	0	250	
<b>Opponents</b>	40	12	20	8	38/38	25/35	1	357	
2-Pt. Conv	2-Pt. Conversions: Team 0/0, Opponents 1/2								

#### **SACKS**

D.Washington 9.0, C.Campbell 6.5, 0.Schofield 4.0, Q.Groves 4.0, S.Acho 4.0, A.Wilson 3.0, P.Lenon 2.0, D.Dockett 1.5, W.Gay 1.0, N.Eason 1.0, K.Rhodes 1.0, R.Talley 1.0. Team 38.0, Opponents 58.0

#### RUSHING

KUSHIN	G				
	No.	Yds	Avg	Long	TD
Howling	110	356	3.2	52	4
Wells	88	234	2.7	31t	5
Powell	60	217	3.6	17	0
Williams	58	164	2.8	25	0
Kolb	16	100	6.3	22	1
Johnson	2	64	32.0	40	0
Roberts	4	29	7.3	15	0
Peterson	2	13	6.5	17	0
Doucet	2	9	4.5	6	0
Lindley	4	7	1.8	8	0
Hoyer	1	6	6.0	6	0
Skelton	4	5	1.3	2	0
Feely	1	0	0.0	0	0
Team	352	1204	3.4	52	10
Opponents	506	2192	4.3	46	12

#### **RECEIVING**

	No.	Yds	Avg	Long	TD
Fitzgerald	71	798	11.2	37t	4
Roberts	64	759	11.9	46t	5
Floyd	45	562	12.5	53	2
Housler	45	417	9.3	33	0
Doucet	28	207	7.4	18	0
Powell	19	132	6.9	25	0
King	17	129	7.6	27	0
Howling	17	106	6.2	24	0
Heap	8	94	11.8	28	0
Williams	7	44	6.3	12	0
Sherman	5	39	7.8	19	0
Peterson	3	11	3.7	7	0
Smith	2	21	10.5	13	0
Dray	2	15	7.5	12	0
Wells	1	24	24.0	24	0
Kelemete	1	10	10.0	10	0
Byrd	1	8	8.0	8	0
Maui'a	1	7	7.0	7	0
Team	337	3383	10.0	53	11
<b>Opponents</b>	270	3441	12.7	80t	20

#### INTERCEPTIONS

	No.	Yds	Avg	Long	TD
Peterson	7	64	9.1	31	0
Rhodes	4	39	9.8	30	0
Toler	2	102	51.0	102t	1
Johnson	2	87	43.5	53t	1
Gay	2	7	3.5	6	0
Acho	2	2	1.0	2	0
Washington	1	7	7.0	7	0
Lenon	1	0	0.0	0	0
Wilson	1	-2	-2.0	-2	0
Team	22	306	13.9	102t	2
Opponents	21	379	18.0	45	5

#### **PUNT RETURNS**

	Ret	FC	Yds	Avg	Long	TD
Peterson	51	14	426	8.4	26	0
Roberts	3	0	15	5.0	10	0
Team	54	14	441	8.2	26	0
<b>Opponents</b>	48	36	415	8.6	52	0

#### **KICKOFF RETURNS**

	No.	Yds	Avg	Long	TD
Powell	21	507	24.1	65	0
Howling	18	405	22.5	38	0
Doucet	1	18	18.0	18	0
Team	40	930	23.3	65	0
Opponents	32	846	26.4	83	0

#### **PUNTING**

	No	Yds	Avg	Net	TB	In	Lg	В	
Zastudil	112	5209	46.5	41.4	8	46	70	0	
Team	112	5209	46.5	41.4	8	46	70	0	
Opponents	92	4166	44.8	39.2	4	30	68	1	

#### **FIELD GOALS**

	1-19	20-29	30-39	40-49	50+
J.Feely	0/0	6/6	9/ 10	8/ 10	2/2
Team	0/0	6/6	9/ 10	8/ 10	2/2
<b>Opponents</b>	1/1	6/7	7/8	7/12	4/7

### USUAL STARTING LINEUP

Ullelise	Detelise
WRLarry Fitzgerald	DE Calais Campbell
LT Nate Potter	NTDan Williams
<b>LG</b> Daryn Colledge	DT Darnell Dockett
C Lyle Sendlein	ROLBSam Acho
	ILB Paris Lenon
<b>RT</b> Bobby Massie	ILB Daryl Washington
	LOLB . O'Brien Schofield
<b>WR</b> Andre Roberts	RCB Patrick Peterson
<b>QB</b> Kevin Kolb	LCB William Gay
<b>FB</b> . Anthony Sherman	SS Adrian Wilson
RB Beanie Wells	FS Kerry Rhodes

#### NOTE

After starting the season 4-0 for the first time since 1974, the Cardinals endured a nine-game winless streak and finished the season 5-11 ... the offense was derailed by mounting injuries, with 17 different players on that side of the ball combining to miss 103 total games (9 on injured reserve) ... in Week 4 vs. Miami, the Cardinals earned their 500th all-time regular season win, becoming the ninth team in NFL history to reach 500 victories ... the Cardinals posted the NFL's 5th ranked pass defense and finished second in the NFL with 22 INTs ... Larry Fitzgerald became the youngest player in NFL history to reach 700 career receptions (29 years, 23 days) ... earned his seventh trip to the Pro Bowl, the most by any offensive player in franchise history ... Adrian Wilson became just the sixth player in NFL history to record at least 25 sacks and 25 INTs in their career .... Patrick Peterson finished fourth in the NFL with seven INTs and was named to the 2013 NFC Pro Bowl squad at CB, his second career Pro Bowl berth ... Daryl Washington became the first Cardinals LB named to the Pro Bowl since Seth Joyner in 1994 after leading the team with 140 tackles ... his nine sacks were the most for an NFL ILB since Bart Scott posted 9.5 sacks in 2006 for the Ravens... Dave Zastudil established an NFL single-season record with 46 punts inside the 20-yard line in 2012 ... Calais Campbell posted his third straight season with at least 60 tackles and six sacks despite missing three games with a calf injury ... Jay Feely totaled 100 points for the season, his eighth career 1,000-point campaign and fourth in the last five years ... for the seventh consecutive season, the team sold out every home game, bringing the streak to 73 consecutive sellouts dating back to 2006.

## FINAL NFC WEST STANDINGS

Team	W	L	Т	Pct.	Pts.	0P
San Francisco	11	4	1	.719	397	273
Seattle	11	5	0	.688	412	245
St. Louis	7	8	1	.469	299	348
Arizona	5	11	0	.313	250	357

PASSING	Att	Cmp	Yds	Cmp%	Yds/Att	TD	TD%	Int	Int%	Long	Sack/Lost	Rating
K.Kolb	183	109	1169	59.6%	6.4	8	4.4%	3	1.6%	46t	27/159	86.1
J.Skelton	201	109	1132	54.2%	5.6	2	1.0%	9	4.5%	40	15′/98	55.4
R.Lindley	171	89	752	52.0%	4.4	0	0.0%	7	4.1%	28	12/91	46.7
B.Hoyer a	53	30	330	56.6%	6.2	1	1.9%	2	3.8%	53	4/30	65.8
Team Opponents	608 497	337 270	3383 3441	55.4% 54.3%	5.6 6.9	11 20	1.8% 4.0%	21 22	3.5% 4.4%	53 80t	58/378 38/228	63.1 71.2



#### 2013 (10-6) **HEAD COACH BRUCE ARIANS**

Sept. 8	At St. Louis	L	24-27	55,279
Sept. 15	Detroit	W	25-21	60,034
Sept. 22	At New Orleans	L	7-31	73,057
Sept. 29	At Tampa Bay	W	13-10	44,956
Oct. 6	Carolina	W	22-6	60,426
Oct. 13	At San Francisco	L	20-32	69,732
Oct. 17	Seattle	L	22-34	61,200
Oct. 27	Atlanta	W	27-13	60,671
Nov. 3	Open Date			
Nov. 10	Houston	W	27-24	60,845
Nov. 17	At Jacksonville	W	27-14	59,862
Nov. 24	Indianapolis	W	40-11	60,882
Dec. 1	At Philadelphia	L	21-24	69,144
Dec. 8	St. Louis	W	30-10	60,643
Dec. 15	At Tennessee	W	37-34 (OT)	69,143
Dec. 22	At Seattle	W	17-10	68,266
Dec. 29	San Francisco	L	20-23	63,570
			379-324	
Home 6-2	2 (488,271). Away	14-	4 (509,439)	

TEAM STATISTICS									
	Cards	Opp.							
Total First Downs	329	309							
Rushing	84	68							
Passing	205	208							
Penalty	40	33							
3rd Down: Made/A	tt9374/21	0 78/221							
3rd Down Pct.	35.2%	35.3%							
4th Down: Made/A	tt 5/9								
4th Down Pct.	55.6%	37.5%							
Possession Avg	30:51	29:09							
Total Net Yards	5542	5079							
	346.4								
Total Plays	1037								
Avg. Per Play	5.3								
Net Yards Rushing .									
Avg. Per Game	96.3	84.4							
Total Rushes	422								
Net Yards Passing									
Avg. Per Game	250.1								
Sacked/Yards Lost		47/337							
Gross Yards	4291								
Att./Completions	574/363								
Completion Pct.	63.2%	58.7%							
Had Intercepted	22	20							
Punts/Average	78/45.7	88/46.4							
Net Punting Avg	40.1	42.3							
Penalties/Yards									
Fumbles/Ball Lost.									
Touchdowns									
Rushing	12	5							
Passing	24	29							
Returns	5	1							

### SCORE BY PERIODS

	Q1	Q2	Q3	Q4	OT	Pts
Team	49	122	93	112	3	379
Opponents	94	89	41	100	0	324

#### SCORING

SCORING								
	TD	Ru	Pa	Rt	PAT	FG2	Pt	Pts
Feely	0	0	0	0	37/37	30/36	0	127
Fitzgerald	10	0	10	0	0/0	0/0	0	60
Mendenhal	l 8	8	0	0	0/0	0/0	1	50
Floyd	5	0	5	0	0/0	0/0	0	30
Ellington	4	3	1	0	0/0	0/0	0	24
Roberts	2	0	2	0	0/0	0/0	0	12
Dray	2	0	2	0	0/0	0/0	0	12
Dansby	2	0	0	2	0/0	0/0	0	12
Ballarď	2	0	2	0	0/0	0/0	0	12
Smith	1	1	0	0	0/0	0/0	0	6
Shaughness	y 1	0	0	1	0/0	0/0	0	6
Cason	1	0	0	1	0/0	0/0	0	6
Williams	1	0	0	1	0/0	0/0	0	6
Housler	1	0	1	0	0/0	0/0	0	6
Brown	1	0	1	0	0/0	0/0	0	6
Campbell	0	0	0	0	0/0	0/0	0	2
Abraham	0	0	0	0	0/0	0/0	0	2
Team	41	12	24			30/36	1	379
Opponents 35 5 29 1 33/33 25/32 2 324							324	
2-Pt. Conv	ersi	ons:	Tea	am :	1/4,0	pponent	s 2	/ 2

#### **SACKS**

Abraham 11.5, Campbell 9.0, Dansby 6.5, Dockett 4.5, Shaughnessy 3.0, Washington 3.0, Benard 2.5, Williams 1.0, Bell 1.0, Rucker 1.0, Mathieu 1.0, Moch 1.0, Acho 1.0, Arenas 1.0. Team 47.0, Opponent 41.0

#### **RUSHING**

	No.	Yds	Avg	Long	TD
Mendenhall	217	687	3.2	28	8
Ellington	118	652	5.5	80t	3
S. Taylor	36	115	3.2	15	0
Smith	18	54	3.0	21	1
Peterson	4	21	5.3	12	0
Fitzgerald	2	8	4.0	4	0
Palmer	27	3	0.1	10	0
Team	422	1540	3.6	80t	12
<b>Opponents</b>	370	1351	3.7	56	5
DECEIVI	NG				

#### **RECEIVING**

	No.	Yds	Avg	Long	TD					
Fitzgerald	82	954	11.6	75t	10					
Floyd	65	1041	16.0	91t	5					
Roberts	43	471	11.0	34t	2					
Housler	39	454	11.6	31	1					
Ellington	39	371	9.5	38	1					
Dray	26	215	8.3	18	2					
Mendenhall	18	134	7.4	24	0					
Brown	11	140	12.7	32	1					
Smith	10	68	6.8	10	0					
S. Taylor	8	71	8.9	29	0					
Ballard	7	75	10.7	29	2					
Peterson	6	54	9.0	19	0					
Golden	4	136	34.0	63	0					
K. Taylor	3	40	13.3	17	0					
Williams	1	51	51.0	51	0					
Sperry	1	16	16.0	16	0					
Team	363	4291	11.8	91t	24					
Opponents	367	4065	11.1	72t	29					
INTERC	NTERCEPTIONS									

	No.	Yds	Avg	Long	TD			
Dansby	4	48	12.0	23t	0			
Peterson	3	59	19.7	43	0			
Johnson	3	35	11.7	18	1			
Washington	2	49	24.5	41	1			
Cason	2	36	18.0	20t	0			
Mathieu	2	7	3.5	7	0			
Bell	2	6	3.0	6	0			
Powers	1	9	9.0	9	0			
Williams	1	2	2.0	2t	0			
Team	20	251	12.6	43	4			
<b>Opponents</b>	22	399	18.1	66t	1			
PUNT RETURNS								
	Ret	FC Yds	Avg	Long	TD			

	ĸet	ΓL	rus	Avg	Long	עו
Peterson	33	22	198	6.0	22	0
Arenas	1	0	0	0.0	0	0
Mathieu	0	1	0	0.0	0	0
Team	34	23	198	5.8	22	0
<b>Opponents</b>	36	20	321	8.9	29	0

#### **KICKOFF RETURNS**

	NO.	TUS	Avy	Long	עו
Arenas	23	493	21.4	46	0
Mathieu	2	8	4.0	13	0
Ellington	1	21	21.0	21	0
Peterson	1	18	18.0	18	0
Team	27	540	20.0	46	0
Opponents	54	1298	24.0	59	0

### **PUNTING**

	No	Yas	Avg	Net	IR	In	Lg	R
Zastudil	78	3566	45.7	40.1	6	35	60	0
Team	78	3566	45.7	40.1	6	35	60	0
<b>Opponents</b>	88	4084	46.4	42.3	8	33	69	0

#### **FIELD GOALS**

	1-19	20-29	30-39 40-49	50+
J.Feely	0/0	9/ 11	7/ 811/ 12	3/5
Team	0/0	9/11	7/ 811/ 12	3/5
<b>Opponents</b>	0/0	8/ 10	6/ 6 7/ 10	4/ 6

#### **USUAL STARTING LINEUP**

Uttense	Detense
WRLarry Fitzgerald	DE Calais Campbell
LT Bradley Sowell	NTDan Williams
<b>LG</b> Daryn Colledge	DT Darnell Dockett
<b>C</b> Lyle Sendlein	WLB John Abraham
<b>RG</b> Paul Fanaika	ILB Karlos Dansby
RT Eric Winston	ILB Daryl Washington
<b>WR</b> Michael Floyd	SLB Matt Shaughnessy
TE Jim Dray	RCB Patrick Peterson
TERob Housler	LCB Jerraud Powers
<b>QB</b> Carson Palmer	SS Yeremiah Bell
<b>RB</b> Rashard Mendenhall	FS Tyrann Mathieu

#### **NOTES**

The Cardinals won 7 of their final 9 games to finish 10-6, the seventh 10-win season in franchise history and first since 2009 ... head coach Bruce Arians joined Norm Barry (11, 1925) as the only coaches in team history to win 10+ games in his first season with the team ... Carson Palmer became the first QB in NFL history to throw for 4,000+ yards with three different teams as he passed for a careerhigh 4,274 yards ... Larry Fitzgerald became the youngest player in NFL history to reach 11,000 career receiving yards (30 years, 85 days) and was selected to his eighth career Pro Bowl (seventh consecutive), tying Hall of Fame safety Larry Wilson for the most selections in team history ... Michael Floyd led the team with 1,041 receiving yards, becoming the 12th player in franchise history to record 1,000 receiving yards in a season ... Andre Ellington totaled 1,023 yards from scrimmage (652 rushing, 371 receiving) and led all NFL players (min. 100 attempts) with a 5.53 yards per carry average ... Karlos Dansby earned second-team All-Pro honors after leading the team with a career-high 135 tackles and four INTs ... John Abraham led the Cardinals with 11.5 sacks (franchise record for an LB) to move into ninth place in NFL history with 133.5 career sacks and was selected to his fifth career Pro Bowl ... Patrick Peterson was voted to his third straight Pro Bowl and named firstteam All-Pro at CB ... Calais Campbell had a career-high 9.0 sacks and became the first Cardinal ever with 50+ tackles and 6.0+ sacks in five different seasons ... Tyrann Mathieu was NFL Defensive Rookie of the Month for October after totaling 21 tackles, two tackles for loss, a sack and an INT ... Justin Bethel earned first career Pro Bowl selection as special teamer after posting team-high 21 special teams tackles, two blocked FGs and a fumble recovery  $\dots$  for the eighth consecutive season, the team sold out every home game, bringing the streak to 83 consecutive sellouts dating back to 2006 ... surpassed 5 million mark in total attendance at State Farm Stadium.

#### **FINAL NFC WEST STANDINGS**

Team	W	L	T	Pct.	Pts.	0P
Seattle	13	3	0	.813	417	231
San Francisco	12	4	0	.750	406	272
Arizona	10	6	0	.625	379	324
C+ Louis	7	٥	Λ	//20	2/0	26/

PASSING	•		,									
PASSING	Att	Cmp	Yds	Cmp%	Yds/Att	TD	TD%	Int	Int%	Long	Sack/Lost	Rating
C. Palmer	572	362	4274	63.3%	7.5	24	4.2%	22	3.8%	91t	41/289	83.9
P. Peterson	1	1	17	100.0%	17.0	0	0.0%	0	0.0%	17	0′/0	118.8
L. Fitzgerald	1	0	0	0.0%	0.0	0	0.0%	0	0.0%	0	0/0	39.6
Team Opponents	574 625	363 367	4291 4065	63.2% 58.7%	7.5 6.5	24 29	4.2% 4.6%	22 20	3.8% 3.2%	91t 72t	41/289 47/337	83.9 80.2



2014	(11-5)			
HEAD	<b>COACH BRI</b>	UCI	E ARIA	NS
Sept. 8	San Diego	W	18-17	61,292
Sept. 14	At NY Giants	W	25-14	78,344
Sept. 21	San Francisco	W	23-14	61,572
Sept. 28	Open Date			
0ct. 5	At Denver	L	20-41	76,895
Oct. 12	Washington	W	30-20	61,139
Oct. 19	At Oakland	W	24-13	52,101
Oct. 26	Philadelphia	W	24-20	61,789
Nov. 2	At Dallas	W	28-17	85,688
Nov. 9	St. Louis	W	31-14	61,363
Nov. 16	Detroit	W	14-6	62,487
Nov. 23	At Seattle	L	3-19	68,327
Nov. 30	At Atlanta	L	18-29	69,557
Dec. 7	Kansas City	W	17-14	62,387
Dec. 11	At St. Louis	W	12-6	55,880
Dec. 21	Seattle	L	6-35	63,806
Dec. 28	At San Francisco	L	<u>17-20</u>	70,699
			310-299	
	l (495,835). Awa <b>l Card Game</b>	y 4-	4 (557,4	91).
Jan. 3	At Carolina	L	16-27	61,926

#### TEAM STATISTICS

TEAM STATIST	ΓICS	
	Cards	Opp.
Total First Downs	302	300
Rushing	67	77
Passing	191	195
Penalty	44	28
3rd Down: Made/At	tt 90/224	81/215
3rd Down Pct.	40.2%	37.7%
4th Down: Made/A	tt 3/4	5/13
4th Down Pct.	75.0%	38.5%
Possession Avg	29:48	30:12
Total Net Yards		5891
Avg. Per Game	319.8	368.2
Total Plays	993	1010
Avg. Per Play	5.2	5.8
Net Yards Rushing.		1739
Avg. Per Game	81.8	108.7
Total Rushes	397	396
Net Yards Passing	3808	4152
Avg. Per Game	238.0	259.5
Sacked/Yards Lost	28/182	35/244
Gross Yards	3990	4396
Att./Completions	568/320	579/365
Completion Pct.	56.3%	63.0%
Had Intercepted	12	18
Punts/Average	92/41.5	78/45.4
Net Punting Avg		39.8
Penalties/Yards	.91/707	130/1192
Fumbles/Ball Lost.	16/5	13/7
Touchdowns		32
Rushing	6	9
Passing	21	22
Returns	5	1

#### SCORE BY PERIODS Q1 Q2 Q3 Q

	Q1	Q2	Q3	Q4	OT	Pts
Team	57	96	55	102	0	310
Opponents	78	100	57	64	0	299

#### **SCORING**

**PASSING** 

	TD	Ru	Pa	Rt	PAT	FG	2Pt	Pt:	
Catanzaro	0	0	0	0	27/27		0	114	
Floyd	6	0	6	0	0/0	0/0	0	36	
Ellington	5	3	2	0	0/0	0/0	0	30	
Jo. Brown	5	0	5	0	0/0	0/0	0	30	
Taylor	4	1	3	0	0/0	0/0	1	26	
Ja. Brown	2	0	2	0	0/0	0/0	0	12	
Fitzgerald	2	0	2	0	0/0	0/0	0	12	
Johnson	2	0	0	2	0/0	0/0	0	12	
Carlson	1	0	1	0	0/0	0/0	1	8	
Grice	1	1	0	0	0/0	0/0	0	6	
Dwyer	1	1	0	0	0/0	0/0	0	6	
Peterson	1	0	0	1	0/0	0/0	0	6	
Cromartie	1	0	0	1	0/0	0/0	0	6	
Ginn	1	0	0	0	0/0	0/0	0	- 6	
Team	32	6	21		27/27			310	
Opponents	32	9	22	1	32/32	25/32	0	299	
2-Pt. Conversions: Team 2/5, Opponents 0/0									

#### SACKS

Okafor 8.0, Campbell 7.0, Rucker 5.0, Bucannon 2.0, Foote 2.0, Acho 1.0, Benard 1.0, Jefferson 1.0, Johnson 1.0, D.Williams 1.0, Martin 1.0, Powers 1.0, Kelly 1.0, Alexander 1.0, Minter 1.0, P.Peterson 1.0. Team 35.0, Opponent 28.0

#### RUSHING

KO3IIII4	•				
	No.	Yds	Avg	Long	TD
Ellington	201	660	3.3	22	3
K. Williams	53	246	4.6	19	0
Taylor	63	208	3.3	21	1
Stanton	25	63	2.5	13	0
Dwyer	16	51	3.2	20	1
Grice	15	41	2.7	8	1
Palmer	8	25	3.1	12	0
Hughes	7	11	1.6	5	0
Ginn	3	6	2.0	4	0
Floyd	1	2	2.0	2	0
Housler	1	1	1.0	1	0
Team	397	1308	3.3	22	6
<b>Opponents</b>	396	1739	4.4	79t	9

#### **RECEIVING**

	No.	Yds	Avg	Long	TD
Fitzgerald	63	784	12.4	80t	2
Jo. Brown	48	696	14.5	75t	5
Floyd	47	841	17.9	63	6
Ellington	46	395	8.6	81t	2
Carlson	33	350	10.6	32	1
Ja. Brown	22	229	10.4	26t	2
Ginn	14	190	13.6	27	0
Taylor	11	79	7.2	18	3
Housler	9	129	14.3	27	0
Hughes	8	140	17.5	49	0
Grice	7	29	4.1	15	0
Fells	5	71	14.2	24	0
Niklas	3	38	12.7	17	0
K.Williams	2	11	5.5	6	0
Dwyer	2	8	4.0	5	0
Team	320	3990	12.5	81t	21
Opponents	365	4396	12.0	86t	22

#### **INTERCEPTIONS**

	No.	Yds	Avg	Long	TD			
Johnson	4	146	36.5	88t	2			
Cromartie	3	65	21.7	40	0			
Peterson	3	30	10.0	30t	1			
Powers	3	19	6.3	12	0			
0kafor	1	26	26.0	26	0			
Campbell	1	23	23.0	23	0			
Mathieu	1	9	9.0	9	0			
Acho	1	3	3.0	3	0			
Foote	1	0	0.0	0	0			
Team	18	321	17.8	88t	3			
Opponents	12	272	22.7	58t	1			

### **PUNT RETURNS**

	Ret	FC	Yds	Avg	Long	TD
Ginn	26	24	277	10.7	71t	1
Team	26	24	277	10.7	71t	1
Opponents	32	37	284	8.9	68	0

#### **KICKOFF RETURNS**

	No.	Yds	Avg	Long	TD
Ginn	22	417	19.0	43	0
Team	22	417	19.0	43	0
Opponents	37	967	26.1	39	0

#### **PUNTING**

	No	Yds	Avg	Net	TB	In	Lg	В
Butler	79	3328	42.1	36.8	5	34	67	2
Zastudil	11	487	44.3	39.0	1	1	53	0
Team	92	3815	41.5	37.1	6	35	67	2
<b>Opponents</b>	78	3544	45.4	39.8	8	29	62	0
			_					

#### FIELD GOALS

		_			
	1-19	20-29	30-39	40-49	50+
Catanzaro	0/0	5/5	12/14	10/11	2/3
Team	0/0	5/5	12/14	10/11	2/3
Opponents	1/1	10/10	3/4	5/8	6/9

#### **USUAL STARTING LINEUP**

Offense	Defense
WRLarry Fitzgerald	<b>DE</b> Calais Campbell
LT Jared Veldheer	NTDan Williams
LG Ted Larsen	DTTommy Kelly
C Lyle Sendlein	WLB . Matt Shaughnessy
<b>RG</b> Paul Fanaika	ILBLarry Foote
RT Bobby Massie	ILBKevin Minter
WRMichael Floyd	SLB Alex Okafor
<b>TE</b> John Carlson	<b>RCB</b> . Antonio Cromartie
<b>TE</b> Rob Housler	LCB Patrick Peterson
QB Carson Palmer	SS Tony Jefferson
RB Andre Ellington	<b>FS</b> Rashad Johnson

#### NOTES

The Cardinals posted an 11-5 record, tying the franchise record for wins in a season (1975, '49 and '25) ... earned ninth playoff berth in team history and third in seven seasons ... finished 7-1 at home, the most home wins in a single season since 1925 (11) ... nine come-from-behind wins were the most in a single season in franchise history ... had 21 different players miss a combined 109 games due to injury ... head coach Bruce Arians was named AP Coach of the Year for the second time in three years (Colts, 2012) and his 21 wins are the most in franchise history for a coach in his first 32 games with the team  $\dots$ GM Steve Keim was named the Sporting News Executive of the Year after putting together a roster that tied the franchise record for wins in a season (11) ... Larry Fitzgerald became the youngest player in NFL history to reach 900 career receptions (31 years, 102 days) ... Carson Palmer won all six of his starts before suffering a season-ending knee injury ... **Drew Stanton** posted a 5-3 record as a starter in place of the injured Palmer, including 3-0 at home  $\dots$  Michael Floyd had a career-high six TD catches and ranked second in the NFL at 17.9 yards per catch ... Andre Ellington totaled 1,055 yards in 2014 (660 rushing, 395 receiving) despite missing the last four games with an injury ... Calais Campbell earned his first career Pro Bowl selection and was second-team All-Pro after totaling 59 tackles and 7.0 sacks ... Patrick Peterson was voted to his fourth straight Pro Bowl and fellow CB Antonio Cromartie also earned Pro Bowl honors ... Rashad Johnson led the team with four INTs and had a career-high 92 tackles ... Justin Bethel was selected to his second straight Pro Bowl as a special teamer ... rookie Chandler Catanzaro tied the NFL record for most consecutive FGs made to begin a career (17) ... for the ninth consecutive season, the team sold out every home game, bringing the streak to 93 consecutive sellouts dating back to the opening of State Farm Stadium in 2006.

### FINAL NFC WEST STANDINGS

Team	W	L	T	Pct.	Pts.	OP
Seattle	12	4	0	.750	394	254
Arizona	11	5	0	.688	310	299
San Francisco	8	8	0	.500	306	340
St. Louis	6	10	0	.375	324	354

	Att	Cmp	Yds	Cmp%	Yds/Att	TD	TD%	Int	Int%	Long	Sack/Lost	Rating
D.Stanton	240	132	1711	55.0%	7.1	7	2.9%	5	2.1%	49	11/ 66	78.7
C.Palmer	224	141	1626	62.9%	7.3	11	4.9%	3	1.3%	80t	9/ 59	95.6
R.Lindley	93	45	562	48.4%	6.0	2	2.2%	4	4.3%	41t	6/ 46	56.8
L.Thomas	9	1	81	11.1%	9.0	1	11.1%	0	0.0%	81t	2/ 11	101.6
T.Ginn	1	1	10	100.0%	10.0	0	0.0%	0	0.0%	10	0/ 0	108.3
M.Grice	1	0	0	0.0%	0.0	0	0.0%	0	0.0%	0	0/ 0	39.6
Team	568	320	3990	56.3%	7.0	21	3.7%	12	2.1%	81t	28/ 182	81.8
<b>Opponents</b>	579	365	4396	63.0%	7.6	22	3.8%	18	3.1%	86t	35/ 244	86.0



2015	(15-5)			
HEAD	<b>COACH BR</b>	UC	E ARIA	NS
Sept. 13	New Orleans	W	31-19	62
	AL CL:	147	10.00	-

001F /17 7\

Sept. 13	New Orleans	W	31-19	62,903
Sept. 20	At Chicago	W	48-23	62,351
Sept. 27	San Francisco	W	47-7	63,663
Oct. 4	St. Louis	L	22-24	63,146
Oct. 11	At Detroit	W	42-17	60,816
Oct. 18	At Pittsburgh	L	13-25	63,846
Oct. 26	Baltimore	W	26-18	64,722
Nov. 1	At Cleveland	W	34-20	67,431
Nov. 8	Open Date			
Nov. 15	At Seattle	W	39-32	69,005
Nov. 22	Cincinnati	W	34-31	64,745
Nov. 29	At San Francisco	W	19-13	70,799
Dec. 6	At St. Louis	W	27-3	51,115
Dec. 10	Minnesota	W	23-20	64,784
Dec. 20	At Philadelphia	W	40-17	69,569
Dec. 27	Green Bay	W	38-8	64,878
Jan. 3	Seattle	L	<u>6-36</u>	64,546
			489-313	

Home 6-2 (513,487). Away 7-1 (514,959). **NFC Divisional Playoff Game** 

 Jan. 16
 vs. Green Bay
 W
 26-20 (0T) 65,089

 NFC Championship Game
 Jan. 24
 At Carolina
 L
 15-49
 74,294

#### **TEAM STATISTICS**

IEAM STATIS	1163	
	Cards	Opp.
Total First Downs	373	284
Rushing	92	79
Passing	237	177
Penalty	44	28
3rd Down: Made/A	tt 93/198	75/210
3rd Down Pct.	47.0%	35.7%
4th Down: Made/A	tt 4/9	8/17
4th Down Pct.	44.4%	47.1%
Possession Avg	32:04	27:56
Total Net Yards	6533	5147
Avg. Per Game	408.3	321.7
Total Plays	1041	
Avg. Per Play	6.3	5.2
Net Yards Rushing	1917	1460
Avg. Per Game	119.8	91.3
Total Rushes	452	373
Net Yards Passing.	4616	3687
Avg. Per Game	288.5	230.4
Sacked/Yards Lost	27/159	36/270
Gross Yards	4775	3957
Att./Completions	562/353	573/343
Completion Pct.	62.8%	59.9%
Had Intercepted	13	19
Punts/Average Net Punting Avg	61/42.2	78/46.9
Net Punting Avg	35.4	42.5
Penalties/Yards	94/758	. 130/1202
Fumbles/Ball Lost	23/11	31/14
Touchdowns	58	34
Rushing	16	9
Passing	35	24
Returns	7	1

### SCORE BY PERIODS

	цIJ	Ų۷	Ų3	Ų4	UI	rts
Team	86	153	142	108	0	489
Opponents	61	100	62	90	0	313

#### SCORING

SCORIF	A(	خ						
1	ΓD	Ru	Pa	Rt	PAT	FG	2Pt	Pts
C.Catanzaro	0	0	0	0	53/58		0	137
D.Johnson	13	8	4	1	0/0	0/0	0	78
L.Fitzgerald	9	0	9	0	0/0	0/0	0	54
J.Brown	7	0	7	0	0/0	0/0	0	42
M.Floyd	6	0	6	0	0/0	0/0	0	36
D.Fells	3	0	3	0	0/0	0/0	0	18
A.Ellington	3	3	0	0	0/0	0/0	0	18
C.Johnson	3	3	0	0	0/0	0/0	0	18
T.Niklas	2	0	2	0	0/0	0/0	0	12
J.Nelson	2	0	2	0	0/0	0/0	0	12
T.Mathieu	1	0	0	1	0/0	0/0	0	6
D.Bucannon	1	0	0	1	0/0	0/0	0	6
K.Williams	1	1	0	0	0/0	0/0	0	6
T.Jefferson	1	0	0	1	0/0	0/0	0	6
Ja.Brown	1	0	1	0	0/0	0/0	0	6
J.Powers	1	0	0	1	0/0	0/0	0	6
J.Gresham	1	0	1	0	0/0	0/0	0	6
J.Bethel	1	0	0	1	0/0	0/0	0	6

C.Palmer	1	1	0	0	0/0	0/0	0	6
C.Redding	1	0	0	1	0/0	0/0	0	6
F.Rucker	0	0	0	0	0/0	0/0	0	2
K.Minter	0	0	0	0	0/0	0/0	0	2
Team						28/31		
<b>Opponents</b>								
2-Pt. Conv	ersi	ons	: Tea	am	0/ 0, 0	pponen	ts:	2/5

#### **SACKS**

D.Freeney 8.0, C.Campbell 5.0, M.Golden 4.0, F.Rucker 3.0, D.Bucannon 3.0, T.Jefferson 2.0, A.Okafor 2.0, K.Martin 1.5, R.Gunter 1.0, T.Mathieu 1.0, L.Woodley 1.0, J.Mauro 1.0, E.Stinson 1.0, J.Powers 1.0, K.Minter 0.5 Team: 35.0, Opponents: 27.0

#### RUSHING

	No.	Yds	Avg	Long	TD
C.Johnson	196	814	4.2	62	3
D.Johnson	125	581	4.6	47t	8
A.Ellington	45	289	6.4	63t	3
K.Williams	27	142	5.3	35t	1
S.Taylor	17	58	3.4	16	0
C.Palmer	25	24	1.0	12	1
J.Brown	3	22	7.3	13	0
J.Nelson	1	0	0.0	0	0
D.Stanton	13	-13	-1.0	-1	0
Team	452	1917	4.2	63t	16
<b>Opponents</b>	373	1460	3.9	52	9
<b>RECEIVI</b>	NG				
	MI.	V.1-	Α	1	TD

### No. Yds Avg L L.Fitzgerald 109 1215 11.1

Opponents	343	3957	11.5	88t	24
Team	353	4775	13.5	68	35
S.Taylor	1	4	4.0	4	0
B.Golden	1	5	5.0	5	0
M.Iupati	1	10	10.0	10	0
K.Williams	2	16	8.0	12	0
T.Niklas	4	33	8.3	13	2
C.Johnson	6	58	9.7	40	0 2 1 0 2 0
Ja.Brown	11	144	13.1	39	1
J.Nelson	11	299	27.2	64t	2
A.Ellington	15	148	9.9	32	0
J.Gresham	18	223	12.4	22	4 3 1
D.Fells	21	311	14.8	48	3
D.Johnson	36	457	12.7	55t	4
M.Floyd	52	849	16.3	60t	6
J.Brown	65	1003	15.4	68	7

#### **INTERCEPTIONS**

	No.	Yds	Avg	Long	TD
T.Mathieu	5	92	18.4	33t	1
R.Johnson	5	14	2.8	11	0
P.Peterson	2	41	20.5	40	0
T.Jefferson	2	26	13.0	26t	1
J.Bethel	2	21	10.5	21t	1
D.Bucannon	1	39	39.0	39t	1
C.Redding	1	30	30.0	30	0
J.Powers	1	0	0.0	0	0
Team	19	263	13.8	40	4
Opponents	13	87	6.7	40	0

### PUNT RETURNS

	ĸet	ΓL	rus	Avg	Long	עו
P.Peterson	32	17	260	8.1	38	0
J.Nelson	4	4	13	3.3	11	0
B.Golden	3	1	16	5.3	10	0
Team	39	22	289	7.4	38	0
<b>Opponents</b>	25	19	295	11.8	66	0

#### KICKOFF RETURNS

	No.	Yas	Avg	Long	עו
D.Johnson	22	598	27.2	108t	1
K.Williams	8	126	15.8	24	0
P.Peterson	2	46	23.0	24	0
Team	32	770	24.1	108t	1
<b>Opponents</b>	49	1191	24.3	58	0
	_				

#### **PUNTING**

D.Butler	60	2575	42.9	35.4	6	22	58	1
Team	61	2575	42.2	35.4	6	22	58	1
<b>Opponents</b>	78	3661	46.9	42.5	3	31	79	0

Yds Avg Net TB In Lg B

#### **FIELD GOALS**

	1-19	20-29	30-39	40-49	50+
Catanzaro	1/1	12/12	9/9	6/7	0/2
Team	1/1	12/12	9/9	6/7	0/2
<b>Opponents</b>	0/0	3/3	8/8	9/10	6/6

#### **USUAL STARTING LINEUP**

Offense	Defense
WR Larry Fitzgerald	DT Calais Campbell
LT Jared Veldheer	NT Rodney Gunter
LG Mike Iupati	DT Frostee Rucker
C Lyle Sendlein	SAM Markus Golden
RG Ted Larsen	\$LB Deone Bucannon
	ILB Kevin Minter
	WILL Alex Okafor
	CB Patrick Peterson
	<b>CB</b> Jerraud Powers
	SSRashad Johnson
RB C.Johnson/D.Johnson	FS Tyrann Mathieu

#### **NOTES**

The Cardinals posted a 13-3 record, setting a new franchise record for wins in a season a new franchise record for wins in a season ... earned first postseason bye in team history and made second ever NFC Championship Game appearance ... marked 10th playoff berth in team history and fourth in the last eight seasons ... established franchise single-season records for points (489), TDs (59), TD passes (35), total net yards (6,533) and first downs (373) ... had the #1 offense in the NFL for the first time in franchise history and finished season ranked #5 on defense, marking the first time since 1963 the Cardinals ranked in the too five of both the Cardinals ranked in the top five of both categories in a season ... established franchise records for road wins (7) and points on the road (262) ... had 19 different players score at least one TD, which set a franchise record and led the NFL ... tied franchise record with seven players selected to the Pro Bowl ... head coach **Bruce Arians** improved record to 34-14 in three years with Arizona, and his 34 wins ranks sixth in franchise hisand his 34 wins ranks sixth in franchise history ... Carson Palmer established franchise single-season records with 4,671 passing yards, 35 TD passes and a 104.6 passer rating and was named second-team All-Pro while earning third career Pro Bowl honor ... Larry Fitzgerald earned ninth career Pro Bowl selection after catching franchise single-season record 109 passes and became the youngest player in NFL history to reach 1,000 career receptions (32 years, 97 days) ... John Brown totaled 1,003 yards receiving, giving the Cardinals multiple 1,000-yard receivers for just the fifth time in team history ... **David Johnson** totaled 1,636 all-purpose yards and set a franchise rookie record with 13 TDs (eight rushing, four receiving and one KO return) ... Mike Iupati was named second-team All-Pro and chosen to fourth straight Pro Bowl in his debut season with the Cardinals ... Calais Campbell earned second consecutive Pro Bowl selection and moved into fourth on franchise all-time sacks list with 48.5 ... Patrick Peterson was voted to his fifth straight Pro Bowl and named first-team All-Pro for the third time (second as a CB) ... Tyrann Mathieu was the NFC Defensive Player of the Month for November and joined Peterson in earning first-team All-Pro honors while being chosen for his first career Pro Bowl ... Deone Bucannon started every game at dollar linebacker and led the team with 127 tackles ... **Dwight Freeney** had a team-high 8.0 sacks despite not signing with the team until Week 6 ... **Justin Bethel** was selected to his third straight Pro Bowl as a special teamer after leading the team with 14 special teams tackles ... **Chandler Catanzaro** ranked third in the NFL with 137 points, the secondhighest total in franchise history ... for the 10th consecutive season, the team sold out every home game, bringing the streak to 104 consecutive sellouts dating back to 2006.

### FINAL NFC WEST STANDINGS

Team	W	L	1	Pct.	Pts.	OP
Arizona	13	3	0	.813	489	313
Seattle	10	6	0	.625	423	277
St. Louis	7	9	0	.438	280	330
San Francisco	5	11	0	.313	238	387

	Att	Cmp	Yds	Cmp%	Yds/Att	TD	TD%	Int	Int%	Long	Sack/Lost	Rating
C.Palmer	537	342	4671	63.7%	8.7	35	6.5%	11	2.0%	68	25/ 151	104.6
D.Stanton	25	11	104	44.0%	4.2	0	0.0%	2	8.0%	21	2/8	22.8
Team	562	353	4775	62.8%	8.5	35	6.2%	13	2.3%	68	27/ 159	101.0
Opponents	573	343	3957	59.9%	6.9	24	4.2%	19	3.3%	88t	36/ 270	80.9



#### 2016 (7-8-1)

#### **HEAD COACH BRUCE ARIANS**

Sept. 11	New England	L	21-23	64,864
Sept. 18	Tampa Bay	W	40-7	64,230
Sept. 25	At Buffalo	L	18-33	68,647
Oct. 2	Los Angeles	L	13-17	64,622
Oct. 6	At San Francisco	W	33-21	70,178
Oct. 17	NY Jets	W	28-3	64,709
Oct. 23	Seattle	Τ	6-6 (OT)	65,089
Oct. 30	At Carolina	L	20-30	74,088
Nov. 6	Open Date			
Nov. 13	San Francisco	W	23-20	65,127
Nov. 20	At Minnesota	L	24-30	66,808
Nov. 27	At Atlanta	L	19-38	69,233
Dec. 4	Washington	W	31-23	64,939
Dec. 11	At Miami	L	23-26	65,750
Dec. 18	New Orleans	L	41-48	65,072
Dec. 24	At Seattle	W	34-31	69,050
Jan. 1	At Los Angeles	W	<u>44-6</u>	80,279
			418-362	
Home 4-3	3-1 (518,652). Aw	ay	3-5 (564,03	3).

TEAM STATIS	TICS	
	Cards	Opp.
Total First Downs	368	293
Rushing	97	90
Passing	229	175
Penalty	42	
3rd Down: Made/A	tt 87/214	85/219
3rd Down Pct.	40.7%	38.8%
4th Down: Made/A		7/15
4th Down Pct.		
Possession Avg	30:25	29:35
Total Net Yards		
Avg. Per Game		
Total Plays	1086	
Avg. Per Play	5.4	
Net Yards Rushing	1732	1518
Avg. Per Game	108.3	
Total Rushes	399	
Net Yards Passing		
Avg. Per Game	258.5	
Sacked/Yards Lost		
Gross Yards	4425	3739
Att./Completions	646/383	547/344
Completion Pct.		
Had Intercepted		14
Punts/Average	.80/40.9	80/45.4
Net Punting Avg	30.5	42.0
Penalties/Yards	104/889	. 123/1010
Fumbles/Ball Lost . Touchdowns	51	30/14
Rushing	20	16
Passing	28	21
Returns	3	4
CCODE DV DE	DIADE	

#### **SCORE BY PERIODS**

	Q1	Q2	Q3	<b>Q</b> 4	OT.	Pts
Team	58	140	81	136	3	418
Opponents	72	99	91	97	3	362

#### **SCORING**

	TD	Ru	Pa	Rt	PAT	FG2	Pt	Pts
D.Johnson	20	16	4	0	0/0	0/0	1	122
C.Catanzaro	0 (	0	0	0	43/47	21/28	0	106
J.Nelson	7	1	6	0	0/0	0/0	0	42
L.Fitzgerald	6	0	6	0	0/0	0/0	0	36
M.Floyd	4	0	4	0	0/0	0/0	0	24
K.Williams	2	2	0	0	0/0	0/0	0	12
J.Brown	2	0	2	0	0/0		0	12
J.Gresham	2	0	2	0	0/0	0/0	0	12
C.Campbell	1	0	0	1	0/0	0/0	0	8
C.Johnson	1	1	0	0	0/0	0/0	0	6
J.Ross	1	0	1	0	0/0		0	6
B.Golden	1	0	1	0	0/0	0/0	0	6
J.Bethel	1	0	0	1	0/0	0/0	0	6
M.Cooper	1	0	0	1	0/0	0/0	0	6
Ja.Brown	1	0	1	0	0/0	0/0	0	6
D.Fells	1	0	1	0	0/0	0/0	0	6
C.Peters	0	0	0	0	0/0	0/0	0	2
Team	51	20	28	3	43/47	21/28	1	418
<b>Opponents</b>					37/40			362
2-Pt. Conve	ersio	ons:	Tea	m 1	/4, Opp	onents:	1/	1

#### **SACKS**

M.Golden 12.5, C.Jones 11.0, C.Campbell 8.0, A.Okafor 3.5, K.Minter 3.5, T.Jefferson 2.0, D.Swearinger 2.0, R.Gunter 1.5, T.Mathieu 1.0, K.Martin 1.0 Team: 46.0, Opponents: 40.0

#### RUSHING

	No.	Yds	Avg	Long	TD
D.Johnson	293	1239	4.2	58t	16
K.Williams	18	157	8.7	49t	2
A.Ellington	34	96	2.8	13	0
C.Johnson	25	95	3.8	18	1
J.Nelson	4	83	20.8	56t	1
C.Palmer	14	38	2.7	16	0
S.Taylor	4	12	3.0	12	0
J.Brown	1	10	10.0	10	0
L.Fitzgerald	2	5	2.5	4	0
D.Butler	1	0	0.0	0	0
D.Stanton	3	-3	-1.0	-1	0
Team	399	1732	4.3	58t	20
<b>Opponents</b>	424	1518	3.6	49	16

#### **RECEIVING**

1/202141					
	No.	Yds	Avg	Long	TD
L.Fitzgerald	107	1023	9.6	32	6
D.Johnson	80	879	11.0	58	4
J.Brown	39	517	13.3	30t	2
J.Gresham	37	391	10.6	34	2
J.Nelson	34	568	16.7	80t	6
M.Floyd	33	446	13.5	39	4
D.Fells	14	154	11.0	37t	1
A.Ellington	12	85	7.1	16	0
Ja.Brown	11	187	17.0	51t	1
B.Golden	8	82	10.3	22	1
J.Ross	4	37	9.3	15	1
I.Momah	2	50	25.0	27	0
K.Williams	1	6	6.0	6	0
T.Niklas	1	0	0.0	0	0
H.Valles	0	0	0	0	0
C.Johnson	0	0	0	0	0
Team	383	4425	11.6	80t	28
Opponents	344	3739	10.9	71	21

#### **INTERCEPTIONS**

	No.	Yds	Avg	Long	TD
M.Cooper	4	95	23.8	60t	1
P.Peterson	3	27	9.0	25	0
D.Swearinger	3	13	4.3	12	0
J.Bethel	1	66	66.0	66t	1
H.Miller	1	52	52.0	52	0
T.Mathieu	1	9	9.0	5	0
C.Campbell	1	1	1.0	1	0
Team	14	263	18.8	66t	2
<b>Opponents</b>	17	226	13.3	100t	1

#### **PUNT RETURNS**

	Ret	FC	Yds	Avg	Long	TD
J.Brown	17	11	119	7.0	32	0
P.Peterson	13	12	81	6.2	17	0
B.Golden	7	0	30	4.3	8	0
C.Jones	1	0	0	0.0	0	0
J.Ross	0	1	0	0	0	0
Team	38	24	230	6.1	32	0
<b>Opponents</b>	33	29	310	9.4	47	0

#### **KICKOFF RETURNS**

	No.	Yds	Avg	Long	TD
B.Golden	11	266	24.2	49	0
A.Ellington	10	163	16.3	25	0
J.Nelson	2	53	26.5	39	0
J.Brown	1	51	51.0	51	0
P.Peterson	1	11	11.0	11	0
Team	25	544	21.8	51	0
Opponents	29	671	23.1	104t	1

#### **PUNTING**

F 014111	$\cdot$								
				Net					
R.Quigley	34	1416	41.6	37.2	2	13	55	1	
D.Butler	32	1350	42.2	35.6	0	10	62	0	
M.Wile	10	437	43.7	37.5	0	2	59	1	
C.Catanzaro	2	66	33.0	33.0	0	0	47	0	
Team	80	3269	40.9	36.5	2	25	62	2	
Opponents	80	3633	45.4	42.0	2	23	73	0	
FIELD COALC									

I ILLD O	I ILLD COALS									
	1-19	20-29	30-39	40-49	50+					
C.Catanzaro	1/1	5/6			3/6					
Team	1/1	5/6	6/7		3/6					
Opponents	1/1	6/7	7/7	7/9	4/4					

#### **USUAL STARTING LINEUP**

Offense	Defense
WR Larry Fitzgerald	DT Calais Campbell
LT Jared Veldheer	NT Corey Peters
LG Mike Iupati	DT Josh Mauro
C A.Q Shipley	SAM Chandler Jones
RG Earl Watford	\$LB Deone Bucannon
RT D.J. Humphries	ILB Kevin Minter
WRJohn Brown	<b>DB</b> D.J. Swearinger
WR J.J. Nelson	CB Patrick Peterson
TE . Jermaine Gresham	CB Marcus Cooper
QB Carson Palmer	SS Tony Jefferson
RB David Johnson	FS Tyrann Mathieu

#### **NOTES**

The Cardinals finished 7-8-1, second in the WFC West ... had the #2 ranked defense and #9 ranked offense in the NFL, marking the second consecutive season ranking in the top 10 on both sides of the ball ... led the NFL with 48 sacks, the second time in franchise history the team lead the NFL in sacks finished the season with 4.19 points. ... finished the season with 418 points, the fourth-best total in franchise history ... went 4-1-1 against the NFC West, including 3-0 on the road for the second straight sea-son ... head coach **Bruce Arians** moved up to third on franchise all-time wins list with 41 ... David Johnson earned first-team All-Pro and Pro Bowl honors after leading the NFL and establishing new franchise records with 2,118 scrimmage yards (1,239 rushing, 879 receiving) and 20 total TDs ... Johnson also became the first player in NFL history with 100+ scrimmage in each of the first 15 games of a season ... Larry Fitzgerald earned 10th career Pro Bowl selection after leading the NFL with 107 receptions ... Fitzgerald moved into third on NFL's all-time receptions with 1,125 and surpassed 200 career games played and 100 career TD receptions ... Carson Palmer threw for 4,233 yards and 26 TDs, marking his third 4,000-yard season with the Cardinals and joining Kurt Warner (3 times, 2007-09) as only QBs in franchise history with 25+ TD passes in multiple seasons ... J.J. Nelson set career highs with 34 receptions for 568 yards and seven total TDs, with all seven TDs coming in the final nine games of the season ... Patrick Peterson was selected to his sixth consecutive Pro Bowl (fifth to his sixth consecutive Pro Bowl (fifth at CB), joining Hall of Famers Jim Brown, Barry Sanders and Emmitt Smith as only players in NFL history with six Pro Bowls before their 27th birthday ... Markus Golden led the team with 12.5 sacks and 16 tackles for loss; his 12.5 sacks ranked third in the NFL and marked the highest total by a linebacker in frankies history. total by a linebacker in franchise history ... Chandler Jones recorded 11.0 sacks in his first season in Arizona, giving the Cardinals multiple players with double-digit sacks in a season for just the third time (1983, 1984) ... Calais Campbell was second-team All-Pro and moved into second on the franchise's all-time sacks list with 56.5 after recording 8.0 on the year, his seventh season with six or more sacks ... Tony Jefferson established career highs with 92 tackles and 13 tackles for loss, which led all NFL defensive backs ... **Deone Bucannon** led the team with 100 tackles despite missing the last three games after being placed on IR with an ankle injury ... for the 11th consecutive season, the team sold out every home game, bringing the streak to 114 consecutive sellouts dating back to 2006.

#### **FINAL NFC WEST STANDINGS**

Team	W	L	Τ	Pct.	Pts.	OP
Seattle	10	5	1	.656	354	292
Arizona	7	8	1	.469	418	362
Los Angeles	4	12	0	.250	224	394
San Francisco	2	14	0	.125	309	480

.,	Att	Cmp	Yds	Cmp%	Yds/Att	TD	TD%	Int	Int%	Long	Sack/Lost	Rating
C.Palmer	597	364	4233	61.0%	7.1	26	4.4%	14	2.3%	80t	40/281	87.2
D.Stanton	48	19	192	39.6%	4.0	2	4.2%	3	6.3%	29t	1/8	39.6
L.Fitzgerald	1	0	0	0.0%	0.0	0	0.0%	0	0.0%	0	0/0	39.6
Team	646	383	4425	59.3%	6.8	28	4.3%	17	2.6%	80t	41/289	83.5
Opponents	547	344	3739	62.9%	6.8	21	3.8%	14	2.6%	71	48/374	85.1



#### 2017 (8-8) HEAD COACH BRUCE ARIANS

		_		_
Sept. 10	At Detroit	L	23-35	60,957
Sept. 17	At Indianapolis	W	16-13	63,137
Sept. 25	Dallas	L	17-28	65,102
Oct. 1	San Francisco	W	18-15	64,121
Oct. 8	At Philadelphia	L	7-34	69,596
Oct. 15	Tampa Bay	W	38-33	63,999
Oct. 22	At LA Rams (London)	L	0-33	73,736
Oct. 29	Open Date			
Nov. 5	At San Francisco	W	20-10	70,133
Nov. 9	Seattle	L	16-22	64,639
Nov. 19	At Houston	L	21-31	71,680
Nov. 26	Jacksonville	W	27-24	63,891
Dec. 3	LA Rams	L	16-32	63,986
Dec. 10	Tennessee	W	12-7	64,153
Dec. 17	At Washington	L	15-20	71,026
Dec. 24	NY Giants	W	23-0	63,850
Dec. 31	At Seattle	W	<u>26-24</u>	69,078
			295-361	
Home 5-3	(513,741). Away	3-	5 (549,343)	١.

#### **TEAM STATISTICS**

IEAM STATIS		
	Cards	Opp.
Total First Downs	310	283
Rushing	66	68
Passing	200	187
Penalty	44	
3rd Down: Made/At	t 82/233	80/224
3rd Down Pct.		
4th Down: Made/A	tt 7/16	7/16
4th Down Pct. Possession Avg	43.8%	43.8%
Possession Avg	30:47	29:13
Total Net Yards		
Avg. Per Game	314.1	310.9
Total Plays	1059	
Avg. Per Play	4.7	4.9
Net Yards Rushing		
	86.6	
Total Rushes	409	
Net Yards Passing		
Avg. Per Game	227.5	
Sacked/Yards Lost		37/255
Gross Yards	3979	
Att./Completions		564/343
	56.7%	
Had Intercepted		
Punts/Average		
Net Punting Avg		
Penalties/Yards		
Fumbles/Ball Lost		
Touchdowns		
Rushing	6	12
Passing	21	24
Returns	2	5
<b>SCORE BY PE</b>	RIODS	

## Opponents 74 **SCORING**

Team

	TD	Ru	Pa	Rt	PAT	FG2	Pt	Pts
P.Dawson	0	0	0	0	23/26	32/40	0	119
L.Fitzgerald	1 6	0	6	0	0/0	0/0	1	38
Ja.Brown	4	0	4	0	0/0	0/0	0	24
R.Seals-Jone	es 3	0	3	0	0/0	0/0	0	18
Jo.Brown	3	0	3	0	0/0	0/0	0	18
J.Nelson	2	0	2	0	0/0	0/0	0	12
E.Penny	2	2	0	0	0/0	0/0	0	12
A.Peterson	2	2	0	0	0/0	0/0	0	12
J.Gresham	2	0	2	0	0/0	0/0	0	12
J.Bethel	1	0	0	1	0/0	0/0	0	6
K.Williams	1	1	0	0	0/0	0/0	0	6
A.Ellington	1	1	0	0	0/0	0/0	0	6
T.Niklas	1	0	1	0	0/0	0/0	0	6
R.Nkemdich	e 1	0	0	1	0/0	0/0	0	6
Team	29	6	21	2	23/26	32/40	1	295
<b>Opponents</b>	41	12	24	5	33/34	26/29	1	361
2-Pt. Conv	ersio	ons:	Tea	m 1	/2, Opp	onents	1/	7
PASSI	٧G							

02

100 55

80

Q3 Q4 OT

76 128

Pts

295

3

#### **SACKS**

C.Jones 17.0, 0.Pierre 5.5, H.Reddick 2.5, F.Rucker 1.5, A.Bethea 1.0, J.Mauro 1.0, K.Dansby 1.0, B.Baker 1.0, D.Bucannon 1.0, R.Gunter 1.0, K.Martin 1.0, C.Peters 1.0, T.Mathieu 1.0, J.Bynes 1.0, X.Williams 0.5 Teams 37.0, 0pponents: 51.0

#### **RUSHING**

	No.	Yds	Avg	Long	TD
A.Peterson	129	448	3.5	27t	2
K.Williams	120	426	3.6	25	1
E.Penny	31	124	4.0	14	2
C.Johnson	45	114	2.5	11	0
B.Gabbert	22	82	3.7	12	0
A.Ellington	15	53	3.5	14	1
J.Nelson	3	37	12.3	16	0
C.Williams	2	33	16.5	33	0
D.Johnson	11	23	2.1	6	0
D.Foster	6	19	3.2	5	0
C.Palmer	14	12	0.9	4	0
Jo.Brown	1	10	10.0	10	0
D.Stanton	9	7	0.8	5	0
B.Hill	1	-2	-2.0	-2	0
Team	409	1386	3.4	33	6
<b>Opponents</b>	406	1434	3.5	37	12

#### **RECEIVING**

	No.	Yds	Avg	Long	TD
L.Fitzgerald	109	1156	10.6	37	6
J.Gresham	33	322	9.8	21	2
A.Ellington	33	297	9.0	24	0
Ja.Brown	31	477	15.4	52t	4
J.Nelson	29	508	17.5	46	2
Jo.Brown	21	299	14.2	52	3
D.Foster	17	133	7.8	20	0
R.Seals-Jones	12	201	16.8	29t	3
T.Niklas	11	132	12.0	21	1
K.Williams	10	93	9.3	25	0
A.Peterson	9	66	7.3	13	0
D.Johnson	6	67	11.2	24	0
B.Golden	5	70	14.0	29	0
C.Johnson	5	43	8.6	15	0
E.Penny	4	38	9.5	18	0
C.Williams	3	31	10.3	15	0
I.Momah	1	46	46.0	46	0
G.Holmes	0	0	0	0	0
Team	339	3979	11.7	52t	21
Opponents	343	3796	11.1	72t	24

#### INTERCEPTIONS

	No.	Yds	Avg	Long	TD
A.Bethea	5	51	10.2	21	0
T.Mathieu	2	16	8.0	15	0
T.Williams	2	12	6.0	12	0
J.Bethel	1	82	82.0	82t	1
D.Bucannon	1	39	39.0	39	0
J.Bynes	1	25	25.0	25	0
P.Peterson	1	22	22.0	22	0
K.Martin	1	7	7.0	7	0
K.Dansby	1	4	4.0	4	0
Team	15	258	17.2	82t	1
<b>Opponents</b>	18	306	17.0	46	2

#### **PUNT RETURNS**

	Ret	FC	Yds	Avg	Long	TD
K.Williams	21	20	137	6.5	20	0
P.Peterson	13	9	88	6.8	19	0
B.Golden	7	1	63	9.0	15	0
Team	41	30	288	7.0	20	0
Opponents	48	13	506	10.5	76	0

### KICKOFF RETURNS

	No.	Yds	Avg	Long	TD
K.Williams	16	326	20.4	28	0
D.Foster	8	184	23.0	55	0
B.Golden	4	81	20.3	26	0
T.Niklas	1	1	1.0	1	0
Team	29	592	20.4	55	0
Opponents	40	880	22.0	99t	1
	_				

#### PUNTING

	NO	tus	Avg	net	ΙD	TII	Lg	D
A.Lee	88	4159	47.3	39.7	8	29	63	0
Team	88	4159	47.3	39.7	8	29	63	0
<b>Opponents</b>	95	4433	46.7	42.6	5	32	70	0

#### **FIELD GOALS**

	1-19	20-29	30-39	40-49	50+
P.Dawson	1/1	7/7	10/14	10/13	4 5
Team	1/1	7/7	10/14	10/13	4/5
Opponents	0/0	7/7	7/8	9/10	3/4

#### **USUAL STARTING LINEUP**

Offense	Defense
WR Larry Fitzgerald	DL Josh Mauro
LT D.J. Humphries	<b>DL</b> Corey Peters
LG Alex Boone	<b>DL</b> Frostee Rucker
C A.Q Shipley	SAM Chandler Jones
RG Earl Watford	\$LB Deone Bucannon
RT Jared Veldheer	ILB Karlos Dansby
WR Jaron Brown	WILL Kareem Martin
WR J.J. Nelson	CB Patrick Peterson
TEJermaine Gresham	CB Tramon Williams
<b>QB</b> Carson Palmer	SSTyvon Branch
RB Adrian Peterson	FS Tyrann Mathieu

#### **NOTES**

The Cardinals endured 179 combined missed games by 31 different injured players, including 15 on injured reserve, to finish 8-8 ... posted a 5-3 record at State Farm Stadium, marking a franchise-record five consecutive seasons with franchise-record five consecutive seasons with a winning record at home ... had the NFL's #6 ranked defense (310.9 ypg), marking the first three-year stretch since the 1970 NFL-AFL merger in which Arizona has had top-10 defenses (#2 in 2016 and #5 in 2015) ... won both overtime contests to improve Arizona's NFL-best OT win percentage to .611 (26-16-3) ... became the first team since 2007 (Bears and Panthers) to have three QBs win multiple games: Carson Palmer (three), Drew Stanton (three) and Blaine Gabbert (two) ... head coach Bruce **Arians** announced his retirement after claiming his franchise-record 50th win (including postseason) in the season finale ... Arizona's 50 wins during the Arians era (2013-17) marked the most victories during any five-year stretch in club history ... **Chandler Jones** led the NFL with a franchise record 17 sacks, 28 tackles for loss and 38 QB hits, earning Pro Bowl and first-team All-Pro recognition ... Larry Fitzgerald earned his franchise record 11th career Pro Bowl selection after matching his own single-season team record with 109 receptions, becoming the oldest player in NFL history to collect 100+catches in a season ... Palmer announced his retirement after a five-year Cardinals tenure in which he totaled a 38-21-1 record (.642) as a starter and became just the fourth QB in NFL history to throw at least 100 TD passes with multiple teams: Arizona (105) and Cincinnati (154) ... Patrick Peterson joined Hall of Famers Jim Brown and Barry Sanders as the only NFL players to be chosen to seven Pro Bowls before their 28th birthday ... Arizona's second-round selection, Budda Baker, was named first-team All-Pro as a special teamer and became the first Cardinals rookie since Peterson in 2011 to earn a Pro Bowl invite ... **Antoine Bethea** completed his 12th NFL season, first with the Cardinals, with a team-leading and career-high five INTs ... Karlos Dansby returned for his third stint with the Cardinals and recorded a team-high 106 tackles (his 10th-career 100-tackle campaign) and his 20th-career INT, making him just the fifth player in NFL history to collect 20+ INTs and 40+ sacks ... Andy Lee established a single-season franchise record with a 47.3-yard punting average ... for the 12th consecutive season, the team sold out every home game, bringing the streak to 124 consecutive sellouts dating back to 2006.

### FINAL NFC WEST STANDINGS

Team	W	L	Τ	Pct.	Pts.	OP.
Los Angeles	11	5	0	.688	478	329
Seattle	9	7	0	.563	366	332
Arizona	8	8	0	.500	295	361
San Francisco	6	10	0	.375	331	383

PASSING	Att	Cmp	Yds	Cmp%	Yds/Att	TD	TD%	Int	Int%	Long	Sack/Lost	Rating
C.Palmer	267	164	1978	61.4%	7.4	9	3.4%	7	2.6%	46	22/150	84.5
B.Gabbert	171	95	1086	55.6%	6.4	6	3.5%	6	3.5%	52t	23/149	71.9
D.Stanton	159	79	894	49.7%	5.6	6	3.8%	5	3.1%	52	7/40	66.4
L.Fitzgerald	1	1	21	100.0%	21.0	0	0.0%	0	0.0%	21	0/0	118.8
Team	598	339	3979	56.7%	6.7	21	3.5%	18	3.0%	52t	52/339	76.2
Onnonents	564	343	3796	60.8%	6.7	24	4.3%	15	2.7%	72t	37/255	83.9



2018	(3-13)			
HEAD	<b>COACH STE</b>	VE	WILK	S
Sept. 9	Washington	L	6-24	61,613
Sept. 16	At LA Rams	L	0-34	66,515
Sept. 23	Chicago	L	14-16	62,163
Sept. 30	Seattle	L	17-20	61,845
0ct. 7	At San Francisco	W	28-18	68,337
Oct. 14	At Minnesota	L	17-27	66,801
Oct. 18	Denver	L	10-45	62,359
Oct. 28	San Francisco	W	18-15	61,923
Nov. 4	Open Date			
Nov. 11	At Kansas City	L	14-26	76,712
Nov. 18	<b>Oakland</b>	L	21-23	62,435
Nov. 25	At LA Chargers	L	10-45	25,343
Dec. 2	At Green Bay	W	20-17	77,234
Dec. 9	Detroit	L	3-17	62,014
Dec. 16	At Atlanta	L	14-40	72,084
Dec. 23	LA Rams	L	9-31	61,759
Dec. 30	At Seattle	L	24-27	68,990
			225-425	
Home 1-	7 (496,111). Away	/ 2-	6 (522,0	16).

#### TEAM STATISTICS

IEAM STATIS	1105							
	Cards	Opp.						
Total First Downs	239	357						
Rushing	76	139						
Passing	137	186						
Penalty	26							
3rd Down: Made/A	tt 58/199	78/205						
3rd Down Pct.	29.1%	38.0%						
4th Down: Made/A	tt 6/16	8/13						
4th Down Pct.	37.5%	61.5%						
4th Down Pct. Possession Avg	26:33	33:27						
Total Net Yards								
Avg. Per Game	241.6							
Total Plays	902	1065						
Avg. Per Play	4.3							
Net Yards Rushing	1342	2479						
Avg. Per Game	83.9	154.9						
Total Rushes	355							
Net Yards Passing.	2523	3262						
Avg. Per Game	157.7	203.9						
Sacked/Yards Lost	52/361	49/333						
Gross Yards	2884	3595						
Att./Completions	495/283	506/342						
Completion Pct.	57.2%	67.6%						
Had Intercepted	18	7						
Punts/Average								
Net Punting Avg	42.6	39.3						
Penalties/Yards	101/786	100/790						
Fumbles/Ball Lost	23/10	20/9						
Touchdowns	27	50						
Rushing	9	25						
Passing	15	21						
Returns	3	4						
SCORE BY PERIODS								

#### Opponents 87 158 100

Q1 Q2 Q3 Q4 OT

SCORI	N	3						
	TD	Ru	Pa	Rt	PAT	FG	2Pt	Pts
D.Johnson	10	7	3	0	0/0	0/0	1	62
L.Fitzgerald	1 6	0	6	0	0/0	0/0	1	38
P.Dawson	0	0	0	0	15/15	5/8	0	30
Z.Gonzalez	0	0	0	0	5/6	7/9	0	26
C.Kirk	3	0	3	0	0/0	0/0	0	18
C.Edmonds	2	2	0	0	0/0	0/0	0	12
T.Sherfield	1	0	1	0	0/0	0/0	0	6
B.Baker	1	0	0	1	0/0	0/0	0	6
C.Williams	1	0	1	0	0/0	0/0	0	6
D.Gardeck	1	0	0	1	0/0	0/0	0	6
J.Bynes	1	0	0	1	0/0	0/0	0	6
R.Seals-Jone	es 1	0	1	0	0/0	0/0	0	6
M.McCrane	0	0	0	0	3/3	0/0	0	3
Team	27	9	15	3	23/24		2	225
<b>Opponents</b>	50	25	21	4	42/42	25/31	3	425

2-Pt. Conversions: Team 2/3, Opponents: 3/8

32

80 0

0 225

#### SACKS

C.Jones 13.0, R.Gunter 4.5, R.Nkemdiche 4.5, H.Reddick 4.0, B.Mayowa 4.0, Z.Moore 3.5, A.Bethea 3.0, M.Golden 2.5, C.Peters 2.5, J.Bynes 2.0, B.Baker 2.0, D.Bucannon 1.0, C.Malveaux 1.0, P.Peterson 1.0, B.Benwikere 0.5 Team: 49.0, Opponents: 52.0

#### RUSHING

110011111	•				
	No.	Yds	Avg	Long	TD
D.Johnson	258	940	3.6	53	7
C.Edmonds	60	208	3.5	29	2
J.Rosen	23	138	6.0	33	0
C.Kirk	3	35	11.7	23	0
C.Williams	1	9	9.0	9	0
S.Bradford	2	7	3.5	8	0
D.Coleman	2	3	1.5	2	0
T.Logan	2	2	1.0	5	0
J.Nelson	4	0	0.0	8	0
Team	355	1342	3.8	53	9
<b>Opponents</b>	510	2479	4.9	65	25

#### RECEIVING

No.	Yds	Avg	Long	TD
69	734	10.6	37	6
50	446	8.9	40	3
43	590	13.7	75t	3
34	343	10.1	40	1
20	103	5.2	13	0
19	210	11.1	21	1
17	171	10.1	22t	1
9	94	10.4	26	0
7	64	9.1	17	0
7	37	5.3	17	0
3	38	12.7	24	0
3	37	12.3	15	0
2	17	8.5	12	0
283	2884	10.2	75t	15
342	3595	10.5	64t	21
	50 43 34 20 19 17 9 7 7 7 3 3 2	69 734 50 446 43 590 34 343 20 103 19 210 17 171 9 94 7 64 7 37 3 38 3 37 2 17 <b>283 2884</b>	69 734 10.6 50 446 8.9 43 590 13.7 34 343 10.1 20 103 5.2 19 210 11.1 17 171 10.1 9 94 10.4 7 64 9.1 7 37 5.3 3 38 12.7 3 37 12.3 2 17 8.5 288 2884 10.2	69 734 10.6 37 50 446 8.9 40 43 590 13.7 75t 34 343 10.1 40 20 103 5.2 13 19 210 11.1 21 17 171 10.1 22t 9 94 10.4 26 7 64 9.1 17 7 37 5.3 17 3 38 12.7 24 3 37 12.3 12 2 17 8.5 12 288 2884 10.2 75t

#### **INTERCEPTIONS**

	No.	Yds	Avg	Long	TD
T.Boston	3	9	3.0	9	0
P.Peterson	2	0	0.0	0	0
D.Amerson	1	25	25.0	25	0
B.Benwikere	1	21	21.0	21	0
Team	7	55	7.9	25	0
<b>Opponents</b>	18	298	16.6	67t	4

#### **PUNT RETURNS**

	Ret	FC	Yds	Avg	Long	TD
C.Kirk	21	17	164	7.8	44	0
P.Peterson	9	4	64	7.1	16	0
P.Cooper	6	0	67	11.2	45	0
Team	36	21	295	8.2	45	0
<b>Opponents</b>	44	24	420	9.5	60	0

#### KICKOFF RETURNS

	No.	Yds	Avg	Long	TD
T.Logan	12	296	24.7	36	0
B.Williams	10	192	19.2	29	0
C.Edmonds	3	48	16.0	18	0
Team	25	536	21.4	36	0
Opponents	27	583	21.6	40	0

#### **PUNTING**

	No	Yds	Avg	Net	TB	In	Lg	В
A.Lee	94	4568	48.6	42.6	7	32	64	0
Team	94	4568	48.6	42.6	7	32	64	0
<b>Opponents</b>	80	3638	45.5	39.3	10	29	65	1

#### **FIELD GOALS**

1-19	20-29	30-39	40-49	50+
0/0	1/1	2/2	2/2	2/4
0/0	2/2	2/2	1/3	0/1
0/0	3/3	4/4	3/5	2/5
0/0	7/7	7/8	10/13	1/3
	0/0 0/0 <b>0/0</b>	0/0 1/1 0/0 2/2 0/0 3/3	0/0 1/1 2/2 0/0 2/2 2/2 0/0 3/3 4/4	0/0 1/1 2/2 2/2 0/0 2/2 2/2 1/3 0/0 3/3 4/4 3/5

#### **USUAL STARTING LINEUP**

Offense	Defense
WR Larry Fitzgerald	DE Markus Golden
LT D.J. Humphries	DT Corey Peters
LG Mike İupati	DTRodney Gunter
C Mason Cole	<b>DE</b> Chandler Jones
RG Justin Pugh	LB Josh Bynes
RT Andre Smith	LB Haason Reddick
WRChristian Kirk	S Tre Boston
WR Chad Williams	CB Patrick Peterson
TE . Jermaine Gresham	CB Bené Benwikere
QB Josh Rosen	SS Budda Baker
RB David Johnson	FS Antoine Bethea

#### **NOTES**

The Cardinals finished 3-13 with an injurystricken roster that underwent 307 transactions and featured an NFL-high 77 different players who appeared in at least one game for the team ... had 17 players finish the season on injured reserve, including 10 who were placed on IR in final five weeks ... played 14 different rookies, eight of whom started at least one game, and four appeared in all 16 contests ... started 10 different combinations along the offensive line, including a different starting five in seven consecutive games (Weeks 7-14) ... had an NFL-high 11 players record multiple sacks (1.5 or more) and tied for fifth in the league with 49 sacks, the fourth-highest single-season total in franchise history ... swept the season series against San Francisco for the fourth consecutive season, extending the NFL's longest active winning streak against a division opponent to eight ... won a 20-17 road battle over the Packers in Week 13, giving Arizona its first-ever win at Lambeau Field and first road win against Green Bay since 1949 ... Larry Fitzgerald finished his 15th NFL season with 16,279 career receiving yards and 1,303 career receptions, ranking second and third in league history, respectively ... passed Hall of Famer Jerry Ricc (1,281 with the 49ers) for the most receptions with a single team in NFL history ... tied Jim Bakken for the most games played in franchise history with 234 ... Patrick Peterson joined Hall of Famers Jim Brown and Barry Sanders as the only NFL players to be chosen to eight Pro Bowls before their 29th birthday ... he allowed stricken roster that underwent 307 transactions and featured an NFL-high 77 different players Hall of Famers Jim Brown and Barry Sanders as the only NFL players to be chosen to eight Pro Bowls before their 29th birthday ... he allowed the NFL's fewest receptions (30) among cornerbacks who played at least 80 percent of defensive snaps, according to PFF ... Chandler Jones recorded 13.0 sacks, becoming the first player in franchise history with at least 10.0 sacks in three consecutive seasons (17.0 in 2017 and three consecutive seasons (17.0 in 2017 and 11.0 in 2016) ... David Johnson had his third season with at least 10 TDs (seven rushing and three receiving), joining Fitzgerald (five) as the only players in team history with at least three such campaigns ... Antoine Bethea played his 13th NFL season and had his 10th-carer 100-tackle season with a team-leading 133 stops ... Josh Rosen became the youngest quarterback to start (21 years, 232 days) and win (21 years, 239 days) a game in team history ... also became the youngest Super Bowl era quarterback (21 years, 260 days) to lead a double-digit fourth-quarter comeback win (Week 8 against the 49ers) ... Budda Baker was one of just three NFL safeties with at least 100 tackles, 2.0 sacks and eight tackles for loss in 2018 ... Mason Cole was the only Cardinal in 2018 ... Mason Cole was the only Cardinal and one of just three rookie offensive lineman in the NFL to play every offensive snap ... Christian Kirk ranked second and third among rookie receivers, respectively, with 43 receptions and 590 receiving yards through Week 13 before suffering a season-ending injury ... **Andy Lee** led the NFL and broke his own singleseason franchise record with a 48.6-yard gross punting average ... for the 13th consecutive season, the team sold out every home game, bringing the streak to 134 consecutive sellouts at State Farm Stadium dating back to 2006.

### FINAL NFC WEST

#### **STANDINGS**

Team	W	L	Τ	Pct.	Pts.	0P
Los Angeles	13	3	0	.813	527	384
Seattle	10	6	0	.625	428	347
San Francisco	4	12	0	.250	342	435
Arizona	3	13	0	.188	225	425

	Att	Cmp	Yds	Cmp%	Yds/Att	TD	TD%	Int	Int%	Long	Sack/Lost	Rating
J.Rosen	393	217	2278	55.2%	5.8	11	2.8%	14	3.6%	75t	45/320	66.7
S.Bradford	80	50	400	62.5%	5.0	2	2.5%	4	5.0%	35t	6/33	62.5
M.Glennon	21	15	174	71.4%	8.3	1	4.8%	0	0.0%	26	1/8	112.0
L.Fitzgerald	1	1	32	100.0%	32.0	1	100.0%	0	0.0%	32t	0/0	158.3
Team	495	283	2884	57.2%	5.8	15	3.0%	18	3.6%	75t	52/361	69.0
Opponents	506	342	3595	67.6%	7.1	21	4.2%	7	1.4%	64t	49/333	96.1



# 2019 (5-10-1)

HEAD	COACH KLII	ŦF	KING	SBURY
Sept. 8	Detroit	Т	27-27	(OT) 60,687
Sept. 15	At Baltimore	L	17-23	70,126
Sept. 22	Carolina	L	20-38	60,104
Sept. 29	Seattle	L	10-27	60,500
Oct. 6	At Cincinnati	W	26-23	46,012
Oct. 13	Atlanta	W	34-33	60,140
Oct. 20	At NY Giants	W	27-21	73,577
Oct. 27	At New Orleans	L	9-31	73,064
Oct. 31	San Francisco	L	25-28	60,986
Nov. 10	At Tampa Bay	L	27-30	40,038
Nov. 17	At San Francisco	L	26-36	69,419
Nov. 24	Onen Date			

Dec. 29 At LA Rams L 24-31 68,665 361-442 Home 2-5-1 (490,586). Away 3-5 (509,923).

L 17-23

W 38-24

W 27-13

63,880 63,345

69.022

# EAM STATISTICS

Dec. 1 LA Rams Pittsburgh

Dec. 15 Cleveland

Dec. 22 At Seattle

Dec. 8

CS	
Cards	Opp.
314	375
109	94
176	243
29	
71/197	100/214
36.0%	46.7%
13/20	3/14
65.0%	21.4%
. 27:24	32:36
	6432
341.7	402.0
1000	1080
5.5	6.0
1990	1922
124.4	120.1
396	
3477	4510
217.3	281.9
50/320	40/275
3797	
54/355	601/421
64.1%	
12	7
	58/43.5
	40.3
	. 114/1041
	23/10
38	52
18	9
20	38
0	5
	Cards 314 109 176 29 71/197 36.0% 13/20 65.0% .27:24 5467 341.7 1000 5.5 1990 124.4 396 3477 217.3 50/320 3797 54/355 64.1% 12 0/47.0 41.5 21/95638 18

# **SCORE BY PERIODS Q1 Q2 Q3 Q4 0T** 77 95 67 119 3

# Opponents 64 159 79 137 3 442

# **SCORING**

	TD	Ru	Pa	Rt	PAT	FG 2	?Pt	Pts	
Z.Gonzalez	0	0	0	0	34/35	31/35	0	127	
K.Drake	8	8	0	0	0/0	0/0	1	50	
D.Johnson	6	2	4	0	0/0	0/0	0	36	
C.Edmonds	5	4	1	0	0/0	0/0	0	30	
K.Murray	4	4	0	0	0/0	0/0	0	24	
L.Fitzgerald	4	0	4	0	0/0	0/0	0	24	
C.Kirk	3	0	3	0	0/0	0/0	1	20	
D.Arnold	2	0	2	0	0/0	0/0	0	12	
K.Johnson	1	0	1	0	0/0	0/0	1	8	
A.Isabella	1	0	1	0	0/0	0/0	0	6	
P.Cooper	1	0	1	0	0/0	0/0	0	6	
C.Clay	1	0	1	0	0/0	0/0	0	6	
M.Williams	1	0	1	0	0/0	0/0	0	6	
D.Byrd	1	0	1	0	0/0	0/0	0	6	
Team	38	18	20	0	34/35	31/35	3	361	
<b>Opponents</b>	52	9	38	5	49/50	27/32	0	442	
2-Pt. Conversions: Team 3/3, Opponents: 0/1									

# **SACKS**

C.Jones 19.0, T.Suggs 5.5, R.Gunter 3.0, C.Peters 2.5, C.Marsh 2.5, J.Hicks 1.5, J.Bullard 1.5, P.Peterson 1.0, B.Reed 1.0, T.Vallejo 1.0, H.Reddick 1.0, B.Baker 0.5 Team: 40.0, Opponents: 48.0

KUSHIN	G				
	No.	Yds	Avg	Long	TD
K.Drake	123	643	5.2	80t	8
K.Murray	93	544	5.8	35	4
D.Johnson	94	345	3.7	18	2
C.Edmonds	60	303	5.1	37t	4
C.Kirk	10	93	9.3	28	0
B.Hundley	7	41	5.9	14	0
A.Isabella	4	15	3.8	6	0
A.Morris	1	4	4.0	4	0
K.Johnson	1	3	3.0	3	0
P.Cooper	1	2	2.0	2	0
Z.Zenner	2	-3	-1.5	0	0
Team Opponents	396 439	1990 1922	5.0 4.4	80t 76t	18 9
орронения	733		7.7	, 00	-

## **RECEIVING**

	No.	Yds	Avg	Long	TD
L.Fitzgerald	75	804	10.7	54	4
C.Kirk	68	709	10.4	69t	3
D.Johnson	36	370	10.3	31	4
D.Byrd	32	359	11.2	58	1
K.Drake	28	171	6.1	21	0
P.Cooper	25	243	9.7	28	1
K.Johnson	21	187	8.9	31	1
C.Clay	18	237	13.2	47	1
M.Williams	15	202	13.5	28	1
C.Edmonds	12	105	8.8	31	1
A.Isabella	9	189	21.0	88t	1
D.Arnold	6	102	17.0	37	2
T.Sherfield	4	80	20.0	38	0
M.Crabtree	4	22	5.5	9	0
Z.Zenner	1	13	13.0	13	0
D.Daniels	1	4	4.0	4	0
Team	355	3797	10.7	88t	20
Opponents	421	4785	11.4	57	38

## **INTERCEPTIONS**

	No.	Yds	Avg	Long	TD
J.Hicks	3	64	21.3	48	0
P.Peterson	2	0	0.0	0	0
J.Thompson	1	18	18.0	18	0
B.Murphy	1	0	0.0	0	0
Team	7	82	11.7	48	0
Opponents	12	131	10.9	31t	2

# **PUNT RETURNS**

	Ret	FC	Yds	Avg	Long	TD
P.Cooper	17	14	129	7.6	29	0
C.Kirk	7	6	39	5.6	20	0
Team	24	20	168	7.0	29	0
Opponents	35	16	284	8.1	85t	1

# **KICKOFF RETURNS**

	No.	Yds	Avg	Long	10
P.Cooper	25	561	22.4	39	0
A.Isabella	5	105	21.0	32	0
D.Byrd	4	59	14.8	23	0
D.Johnson	1	24	24.0	24	0
T.Sherfield	1	15	15.0	15	0
Team	36	764	21.2	39	0
<b>Opponents</b>	36	743	20.6	52	0

## **PUNTING**

	No	Yas	Avg	Net	ΙR	In	Lg	В
A.Lee	61	2913	47.8	41.2	4	21	64	1
R.Winslow	6	291	48.5	44.2	1	2	55	0
Z.Gonzalez	2	84	42.0	42.0	0	0	44	0
Team	70	3288	47.0	41.5	5	23	64	1
<b>Opponents</b>	58	2523	43.5	40.3	1	24	69	0

#### **FIELD GOALS**

	1-19	20-29	30-39	40-49	50+
Z.Gonzalez	0/0	12/12	12/13	5/8	2/2
Team	0/0	12/12	12/13	5/8	2/2
<b>Opponents</b>	0/0	8/8	9/10	7/11	3/3

# **USUAL STARTING LINEUP**

Offense	Defense
WR Larry Fitzgerald	DE Rodney Gunter
LT D.J. Humphries	NT Corey Peters
LG Justin Pugh	<b>DE</b> Jonathan Bullard
C A.Q. Shipley	SAM Chandler Jones
RG J.R. Sweezy	ILB Jordan Hicks
RT Justin Murray	ILB Joe Walker
WRChristian Kirk	WILL Terrell Suggs
TE Charles Clay	CB Patrick Peterson
TE Maxx Williams	CB Byron Murphy Jr.
QB Kyler Murray	SSJalen Thompson
RB Kenyan Drake	FS Budda Baker

#### **NOTES**

Under first-year NFL head coach Kliff Kingsbury the Cardinals improved dramatically from the 2018 season with a 60.4% increase in points scored and a 91.7% jump in the number of scoring drives in 2019
... established a single-season franchise record and
ranked second in the NFL with a 5.03-yard rushing average ... had a top-10 rushing attack that ing average ... had a top-10 rushing attack that gained 1,990 yards, the team's highest mark since 1998 (2,027 yards) ... scored 25 or more points in nine games, gained at least 400 net yards four times and did not commit a turnover in a franchise-record seven contests ... ranked top-10 in the NFL over the season's final four games by allowing 5.1 yards per play (eighth), two rushing TDs (fifth) and 205.0 passing yards per game (eighth) ... claimed its eighth win at CenturyLink Field, the most by any visiting team, with a 27-13 victory over the Seahawks in Week 16 ... Larry Fitzgerald passed Hall of Famer Tony Gonzalez for second on the NFL's all-time receptions list, finishing the season ranked second in league history in both receptions (1,378) and receiving yards (17,083) ... capped his 16th season with his franchise-record 250th career game in the season finale, becoming the 13th NFL player and first WR to play at 250 games with one paluer and first WR to play at 250 games with one team ... Kyler Murray earned Associated Press NFL Offensive Rookie of the Year, Pro Bowl alternate status and PFWA All-Rookie team honors ... established Tranchise rookie records for passing yards (3,772), TD passes (20), completions (349), pass attempts (542) and completion percentage (64.4) ... became the sixth NFL QB and second rookie (Cam Newton) with 3,500+ passing yards and 500+ rushing yards ... Chandler Jones received first-team All-Pro and Pro Bowl accolades with a single-season franchise-record 19.0 sacks (second in NFL), eight forced fumbles (tied for first) and seven strip-sacks (first) ... joined Robert Mathis (19.5 sacks and 10 forced fumbles in 2013) as the only NFL players with at least 19.0 sacks and eight forced fumbles in a season ... Budda sacks and eight forced fumbles in a season ... Budda Baker was selected to the Pro Bowl after leading all NFL DBs with 147 tackles (fourth overall), including a league-high 104 solo tackles ... Kenyan Drake led the team with 643 rushing yards and eight rushing TDs after joining the Cardinals in a Week 9 trade with the Dolphins ... had more 100-yard rushing performances in eight games with Arizona (three) than in 54 games with Mämi (two) ... Jordan Hicks played all 1,132 defensive snaps, which led the league, and ranked third in the NFL with a career and team-high 150 tackles. had at least 10 tackles in ping games ranked third in the NFL with a career and team-high 150 tackles ... had at least 10 tackles in nine games, which tied for the league lead ... Zane Gonzalez, a Pro Bowl alternate, ranked fourth in the NFL with 31 made FGs and 127 total points, which rank third and tied for third in team history, respectively ... D.J. Humphries, Justin Pugh, A.Q. Shipley and J.R. Sweezy started all 16 games, marking the first time Arizona had at least four offensive lineman start every game since 2014 ... for the 14th consecutive season, the team sold out every home game, bringing the streak to 144 consecutive sellouts at State Farm Stadium dating back to 2006. Farm Stadium dating back to 2006.

#### **FINAL NFC WEST STANDINGS**

Геат	W	L	Т	Pct.	Pts.	0P
San Francisco	13	3	0	.813	479	310
Seattle	11	5	0	.688	405	398
Los Angeles	9	7	0	.563	394	364
Arizona	5	10	1	.344	361	442

# DACCING

PASSING	Att	Cmp	Yds	Cmp%	Yds/Att	TD	TD%	Int	Int%	Long	Sack/Lost	Rating
K.Murray	542	349	3722	64.4%	6.9	20	3.7%	12	2.2%	88t	48/309	87.4
B.Hundley	11	5	49	45.5%	4.4	0	0.0%	0	0.0%	28	2/11	58.5
A.Lee	1	1	26	100.0%	26.0	0	0.0%	0	0.0%	26	0/0	118.8
Team	554	355	3797	64.1%	6.8	20	3.6%	12	2.2%	88t	50/320	87.0
Opponents .	601	421	4785	70.0%	8.0	38	6.3%	7	1.2%	57	40/275	109.8



#### 2020 (8-8) **HEAD COACH KLIFF KINGSBURY** Sept. 13 At San Francisco W 24-20 Sept. 20 Washington W 30-15 Sept. 27 Detroit L 23-26 Oct. 4 At Carolina L 21-31 5,120 Oct. 11 At NY Jets W 30-10 Oct. 19 At Dallas W 38-10 25,174 Oct. 25 Seattle W 37-34 (OT) 1,200 Open Date Nov. 8 Miami L 31-34 4,200 Nov. 15 Buffalo W 32-30 4,200

L 21-28

L 28-38

W 26-7

W 33-26

L 12-20

17-20

0

0

0

0

Jan. 3 At LA Rams L <u>7-18</u> 410-367 Home 4-4 (9,600). Away 4-4 (30,294).

## **TEAM STATISTICS**

Nov. 19 At Seattle

Dec. 6 LA Rams

Dec. 13 At NY Giants

Dec. 20 Philadelphia

Dec. 26 San Francisco

Nov. 29 At New England

	Cards	Opp.
Total First Downs	381	363
Rushing	136	118
Passing	211	207
Penalty	34	38
3rd Down: Made/At	tt 80/202	80/202
3rd Down Pct.	39.6%	39.6%
4th Down: Made/A		
4th Down Pct.	68.0%	66.7%
Possession Avg	28:46	31:14
Total Net Yards	6153	
Avg. Per Game	384.6	
Total Plays	1083	
Avg. Per Play	5.7	
Net Yards Rushing.		2008
Avg. Per Game	139.8	125.5
Total Rushes	479	436
Net Yards Passing		
Avg. Per Game	244.8	
Sacked/Yards Lost	29/186	
Gross Yards	4102	3949
Att./Completions	575/387	570/365
Completion Pct.	67.3%	64.0%
Had Intercepted	13	11
Punts/Average	58/44.8	67/44.6
Net Punting Avg	39.6	40.1
Penalties/Yards:	113/868	104/841
Fumbles/Ball Lost.		
Touchdowns	49	42
Rushing	22	13
Passing	27	26
Returns	0	3

#### **SCORE BY PERIODS**

	Q1	Q2	Q3	Q4	OT.	Pts
Team	98	109	90	110	3	410
Opponents	72	128	70	97	0	367

#### **SCORING**

	TD	Ru	Pa	Rt	PAT	FG 2	Pt.	Pts
Z.Gonzalez	0	0	0	0	38/39	16/22	0	86
K.Murray	11	11	0	0	0/0	0/0	0	66
K.Drake	10	10	0	0	0/0	0/0	0	60
D.Hopkins	6	0	6	0	0/0	0/0	0	36
C.Kirk	6	0	6	0	0/0	0/0	0	36
C.Edmonds	5	1	4	0	0/0	0/0	0	30
M.Nugent	0	0	0	0	7/7	7/8	0	28
D.Arnold	4	0	4	0	0/0	0/0	0	24
A.Isabella	2	0	2	0	0/0	0/0	0	12
J.Ward	1	0	1	0	0/0	0/0	0	6
J.Thomas	1	0	1	0	0/0	0/0	0	6
D.Daniels	1	0	1	0	0/0	0/0	0	6
L.Fitzgerald	1	0	1	0	0/0	0/0	0	6
M.Williams	1	0	1	0	0/0	0/0	0	6
Team	49	22	27	0	45/46	23/30	0	410
<b>Opponents</b>	42	13	26	3	36/38	25/30	0	367
2-Pt. Conve	ersi	ons:	Tea	m 0	/3, Opp	onents	: 0/	4
PASSIN	١G	i				_		

# SACKS:

H.Reddick 12.5, D.Gardeck 7.0, M.Golden 3.0, D.Kennard 3.0, A.Blackson 2.5, B.Baker 2.0, C.Peters 2.0, Z.Allen 2.0, D.Campbell 2.0, I.Simmons 2.0, J.Phillips 2.0, B.Murphy 2.0, J.Mauro 1.0, L.Fotu 1.0, C.Jones 1.0, M.Dogbe 1.0, T.Coley 1.0, T.Vallejo 1.0 Team: 48.0, Opponents: 29.0

#### **RUSHING**

	No.	Yds	Avg	Long	TD
K.Drake	239	955	4.0	69t	10
K.Murray	133	819	6.2	48	11
C.Edmonds	97	448	4.6	32	1
C.Streveler	4	15	3.8	12	0
C.Kirk	2	3	1.5	3	0
D.Foster	2	2	1.0	2	0
D.Hopkins	1	1	1.0	1	0
A.Isabella	1	-6	-6.0	-6	0
Team	479	2237	4.7	69t	22
<b>Opponents</b>	436	2008	4.6	38t	13

#### **RECEIVING**

	No.	Yds	Avg	Long	TD
D.Hopkins	115	1407	12.2	60	6
L.Fitzgerald	54	409	7.6	18	1
C.Edmonds	53	402	7.6	30	4
C.Kirk	48	621	12.9	80t	6
D.Arnold	31	438	14.1	59t	4
K.Drake	25	137	5.5	18	0
A.Isabella	21	224	10.7	54	2
K.Johnson	15	173	11.5	45	0
M.Williams	8	102	12.8	42	1
D.Daniels	8	92	11.5	31	1
T.Sherfield	5	50	10.0	26	0
E.Turner	1	26	26.0	26	0
J.Ward	1	11	11.0	11t	1
D.Foster	1	7	7.0	7	0
J.Thomas	1	3	3.0	3t	1
S.DeValve	0	0	0.0	0	0
Team	387	4102	10.6	80t	27
Opponents	365	3949	10.8	76t	26

# **INTERCEPTIONS**

	No.	Yds	Avg	Long	TD
D.Kirkpatrick	3	13	4.3	13	0
P.Peterson	3	7	2.3	7	0
B.Baker	2	90	45.0	90	0
I.Simmons	1	12	12.0	12	0
J.Hicks	1	6	6.0	6	0
M.Golden	1	1	1.0	1	0
Team	11	129	11.7	90	0
<b>Opponents</b>	13	229	17.6	84t	2

# **PUNTING**

	NO	rus	Avg	net	ΙD	ΤΠ	Lg	D
A.Lee	58	2600	44.8	39.6	5	21	61	0
Team	58	2600	44.8	39.6	5	21	61	0
<b>Opponents</b>	67	2985	44.6	40.1	8	25	66	2

# **PUNT RETURNS**

Ket	FL	Yas	Avg	Long	Iυ
22	10	132	6.0	24	0
2	1	3	1.5	3	0
1	4	1	1.0	1	0
25	15	136	5.4	24	0
22	20	201	9.1	58	0
	2 1 <b>25</b>	22 10 2 1 1 4	22 10 132 2 1 3 1 4 1 25 15 136	22 10 132 6.0 2 1 3 1.5 1 4 1 1.0 25 15 136 5.4	22 10 132 6.0 24 2 1 3 1.5 3 1 4 1 1.0 1 25 15 136 5.4 24

#### **KICKOFF RETURNS**

	No.	Yds	Avg	Long	TD
C.Edmonds	18	417	23.2	54	0
D.Foster	2	49	24.5	28	0
A.Isabella	2	30	15.0	15	0
C.Kirk	1	20	20.0	20	0
D.Daniels	1	9	9.0	9	0
Team	24	525	21.9	54	0
<b>Opponents</b>	46	895	19.5	53	0

#### **FIELD GOALS**

	1-19	20-29	30-39	40-49	50+
Z.Gonzalez	0/0	4/4	2/2	8/ 13	2/3
M.Nugent	0/0	1/ 1	4/5	2/2	0/0
Team	0/0	5/5	6/7	10/ 15	2/3
Opponents	0/0	9/9	6/8	3/5	7/8

# USUAL STARTING LINEUP Offense Defense

UTTELISE	Detelise
WR Larry Fitzgerald	DTJordan Phillips
LT D.J. Humphries	NT Corey Peters
LG Justin Pugh	DTZach Allen
C Mason Cole	SAM Haason Reddick
RG Justin Murray	ILB Jordan Hicks
RT Kelvin Beachum	ILB DeVondre Campbell
TE Maxx Williams	WILL Markus Gölden
WR DeAndre Hopkins	CB Patrick Peterson
WRChristian Kirk	CB Dre Kirkpatrick
QB Kyler Murray	SSJalen Thompson
RB Kenyan Drake	FS Budda Baker

NOTES

In a season defined by a COVID-19 pandemic that changed the sports landscape throughout the world, the Cardinals showed yet more growth under second-year head coach Kliff Kingsbury while flighting through a missed offseason, no preseason and mostly empty stadiums around the country ... with fans barred from attending games at most NFL venues, Arizona's streak of 144 consecutive sellouts at State Farm Stadium was halted ... on the field, the Cardinals finished top-10 in total offense (#6), rushing yards/game (#7), rushing TDs (#4) and offensive TDs (#10) ... team's 6,153 total net yards were the third-most in franchise history, its 410 points the fifth-most in team history and for just the sixth time in team annals the Cardinals posted 2,000+ rushing yards and 20+ rushing TDs in a single season ... had a streak of five consecutive games in which they put up 30+ points and 400+ net yards of offense, the longest such streak in franchise history ... despite 20 different players combining to miss 100 games on the defensive side of the ball, ended the year ranked in the top-10 in sacks (#4), tackles for loss (#8), yards allowed/play (#8) and pass defense (#10) ... had an NFL-high 12 players who recorded at least 1.0 sack in 2020 and an NFL-high 12 players who recorded at least 1.0 sack in 2020 and an NFL-high 12 players who recorded at least 1.0 sack in 2020 and an NFL-high 12 players who recorded at least 1.0 sack in 2020 and an NFL-high 12 players who recorded at least 1.0 sack in 2020 and an NFL-high 12 players who recorded at least 1.0 sack in 2020 and an NFL-high 12 players who recorded at least 1.0 sack in 2020 and an NFL-high 12 players who recorded at least 1.0 sack in 2020 and an NFL-high 12 players who recorded at least 1.0 sack in 2020 and an NFL-high 12 players who recorded at least 1.0 sack in 2020 and an NFL-high 12 players who recorded 3.0+ sacks ... Larry Fitzgerald started all 13 games played and finished with 54 receptions, marking his 17th consecutive season with 50+ fits of the NFL fits of

with 118 tackles including 84 solo stops, which led all DBs ... Haason Reddick was the player in the NFL who ranked in the top-5 in sacks (#4 - 12.5), tackles for loss (#3 - 15) and forced fumbles (#2 - 6) in 2020 ... D.J. Humphries was named a team captain and received the fifth-highest overall grade (88.3) and third-best run-blocking grade (90.8) among offensive tackles by Pro Football Focus, who credited him with just 3.0 sacks allowed on 695 pass-blocking snaps ... Dennis Gardeck was named a team captain for the first time in his career and had 7.0 sacks, 7 TFL and 10 QB hitts in just 93 defensive snaps.

and received 2nd-team All-Pro honors after posting a franchise record 115 receptions (#2 in the NFL) for 1,407 yards (#3 in the NFL) and six TDs during his first season in Arizona ... Budda Baker was selected to his third Pro Bowl as a starter (second consecutive at safety) and received 1st-team All-Pro recognition after recording a team-high-tying 118 tackles, 7 TFL, 2.0 sacks, 3 QB hits, 2 INTs, 6 PD and a FF in 15 games (all starts) ... tied for the NFL lead among DBs with 118 tackles including 84 cale after which lead

# FINAL NFC WEST STANDINGS

w	L		Pct.	Pts.	UP	
12	4	0	.750	459	371	
10	6	0	.625	372	296	
8	8	0	.500	410	367	
6	10	0	.375	376	390	
	12 10 8	12 4 10 6 8 8	12 4 0 10 6 0 8 8 0	12 4 0 .750 10 6 0 .625 8 8 0 .500	12 4 0 .750 459 10 6 0 .625 372 8 8 0 .500 410	12 4 0 .750 459 371 10 6 0 .625 372 296 8 8 0 .500 410 367

	Att	Cmp	Yds	Cmp%	Yds/Att	TD	TD%	Int	Int%	Long	Sack/Lost	Rating
K.Murray	558	375	3971	67.2%	7.1	26	4.7%	12	2.2%	80t	27/176	94.3
C.Streveler	16	11	105	68.8%	6.6	1	6.3%	1	6.3%	19	2/10	81.5
A.Lee	1	1	26	100.0%	26.0	0	0.0%	0	0.0%	26	0/0	118.8
Team	575	387	4102	67.3%	7.1	27	4.7%	13	2.3%	80t	29/186	94.1
<b>Opponents</b>	570	365	3949	64.0%	6.9	26	4.6%	11	1.9%	76t	48/326	91.5

2021	(11-6	)		
<b>HEAD</b>	<b>COACH</b>	<b>KLIFF</b>	KINGS	BURY

IILAD	COACH KEII		KII10	JUURI
Sept. 12	At Tennessee	W	38-13	67,216
Sept. 19	Minnesota	W	34-33	61,264
Sept. 26	At Jacksonville	W	31-19	58,012
Oct. 3	At LA Rams	W	37-20	70,003
Oct. 10	San Francisco	W	17-10	62,716
Oct. 17	At Cleveland	W	37-14	67,431
Oct. 24	Houston	W	31-5	60,297
Oct. 28	Green Bay	L	21-24	63,696
Nov. 7	At San Francisco	W	31-17	59,012
Nov. 14	Carolina	L	10-34	62,400
Nov. 21	At Seattle	W	23-13	68,833
Nov. 28	Open Date			
Dec. 5	At Chicago	W	33-22	60,803
Dec. 13	LA Rams	L	23-30	63,999
Dec. 19	At Detroit	L	12-30	45,211
Dec. 25	Indianapolis	L	16-22	63,900
Jan. 2	At Dallas	W	25-22	93,459
Jan. 9	Seattle	L	30-38	63,858
				449-366
	(502,130). Away	8-	1 (589,9	80).
NFC Wild	Card Game			

L 11-34

70,625

Jan. 17 At LA Rams

<b>TEAM STATIST</b>	ICS	
	Cards	Opp.
Total First Downs	367	336
Rushing	127	109
Passing	214	192
Penalty	26	35
Penalty 3rd Down: Made/At	t100/221	79/207
3rd Down Pct.	45.2%	38.2%
4th Down: Made/At		
4th Down Pct.	58.6%	46.7%
Possession Avg	31:15	28:45
Total Net Yards	6352	5597
Avg. Per Game	373.6	329.2
Total Plays	1126 5.6	1028
Avg. Per Play	5.6	5.4
Net Yards Rushing	2076	1952
Avg. Per Game	122.1	
Total Rushes	496	
Net Yards Passing		
Avg. Per Game	251.5	
Sacked/Yards Lost		41/227
Gross Yards	4619	3872
Att./Completions	591/415	561/367
	70.2%	
Had Intercepted	11	13
Punts/Average!		
Net Punting Avg		
Penalties/Yards 1		
Fumbles/Ball Lost	30/4	28/14
Touchdowns		
Rushing	23	10
Passing	27	30
Returns	2	2
SCODE BY DE	PIODS	

# SCORE BY PERIODS

	Q1	Q2	Q3	Q4	OT	Pts
Team	106	123	128	92	0	449
Opponents 0	60	133	87	86	0	366

# **SCORING**

	TD	Ru	Pa	Rt	PAT	FG2	Pt	Pts		
M.Prater	0	0	0	0	47/49	30/37	0	137		
J.Conner	18	15	3	0	0/0	0/0	0	108		
D.Hopkins	8	0	8	0	0/0	0/0	0	48		
C.Kirk	5	0	5	0	0/0	0/0	0	30		
K.Murray	5	5	0	0	0/0	0/0	0	30		
A.Wesley	3	0	3	0	0/0	0/0	0	18		
A.Green	3	0	3	0	0/0	0/0	0	18		
Z.Ertz	3	0	3	0	0/0	0/0	0	18		
C.Edmonds	2	2	0	0	0/0	0/0	0	12		
M.Williams	1	0	1	0	0/0	0/0	0	6		
B.Murphy	1	0	0	1	0/0	0/0	0	6		
Z.Allen	1	0	0	1	0/0	0/0	0	6		
E.Benjamin	1	1	0	0	0/0	0/0	0	6		
R.Moore	1	0	1	0	0/0	0/0	0	6		
Team	52	23	27	2		30/37	0	449		
Opponents	42	10	30	2	35/39	23/28	3	366		
2-Pt. Conve	2-Pt. Conversions: Team 0/3, Opponents: 3/3									

#### **SACKS**

M.Golden 11.0, C.Jones 10.5, J.Hicks 4.0, Z.Allen 4.0, J.Phillips 3.0, B.Baker 2.0, I.Simmons 1.5, M.Dogbe 1.0, J.Watt 1.0, J.Mauro 1.0, B.Murphy 0.5, T.Vallejo 0.5 Team: 40.0, Opponents: 39.0

#### **RUSHING**

	No.	Yds	Avg	Long	TD
J.Conner	202	752	3.7	35	15
C.Edmonds	116	592	5.1	54	2
K.Murray	88	423	4.8	57	5
E.Benjamin	34	118	3.5	21t	1
R.Moore	18	76	4.2	26	0
C.McCoy	22	37	1.7	11	0
J.Ward	9	33	3.7	7	0
G.Dortch	1	24	24.0	24	0
C.Kirk	1	11	11.0	11	0
C.Streveler	3	6	2.0	4	0
Z.Ertz	1	4	4.0	4	0
A.Lee	1	0	0.0	0	0
Team	496	2076	4.2	57	23
<b>Opponents</b>	426	1952	4.6	62t	10

# **RECEIVING**

	NO.	Yas	Avg	Long	עו
C.Kirk	77	982	12.8	50	5
Z.Ertz	56	574	10.3	47t	3
A.Green	54	848	15.7	42	3
R.Moore	54	435	8.1	77t	1
C.Edmonds	43	311	7.2	36	0
D.Hopkins	42	572	13.6	55	8
J.Conner	37	375	10.1	45t	3
A.Wesley	19	208	10.9	33	3
M.Williams	16	193	12.1	34	1
E.Benjamin	6	42	7.0	12	0
J.Ward	3	34	11.3	23	0
G.Dortch	3	15	5.0	10	0
D.Harris	3	10	3.3	7	0
A.Isabella	1	13	13.0	13	0
D.Daniels	1	0	0.0	0	0
K.Murray	0	7	0.0	7	0
Team	415	4619	11.1	77t	27
Opponents	367	3872	10.6	64t	30

## **INTERCEPTIONS**

	No.	Yds	Avg	Long	TD
B.Murphy	4	49	12.3	29t	1
B.Baker	3	101	33.7	77	0
J.Thompson	3	49	16.3	33	0
Z.Allen	1	25	25.0	25	0
R.Alford	1	23	23.0	23	0
I.Simmons	1	0	0.0	0	0
Team Opponents	13 11	247 228	19.0 20.7	77 50	1

# **PUNTING**

	No	Yds	Avg	Net	TB	In	Lg	В
A.Lee	51	2501	49.0	41.9	5	12	62	0
R.Winslow	1	39	39.0	39.0	0	0	39	0
Team	52	2540	48.8	41.8	5	12	62	0
Opponents	58	2714	46.8	42.0	2	25	69	0

# PUNT RETURNS

	κeτ	ŀι	Yas	Avg	Long	עו
R.Moore	21	10	171	8.1	27	0
G.Dortch	3	0	24	8.0	17	0
B.Murphy	1	0	48	48.0	48	0
C.Kirk	1	6	-5	-5.0	0	0
Team	26	16	238	9.2	48	0
Opponents	30	8	265	8.8	27	0

## **KICKOFF RETURNS**

	No.	Yds	Avg	Long	TD
R.Moore	13	291	22.4	32	0
E.Benjamin	7	162	23.1	29	0
G.Dortch	4	79	19.8	31	0
D.Harris	2	26	13.0	14	0
A.Isabella	1	31	31.0	31	0
J.Ward	1	16	16.0	16	0
D.Daniels	1	6	6.0	6	0
Team	29	611	21.1	32	0
<b>Opponents</b>	20	421	21.1	35	0

# **FIELD GOALS**

	1-19	20-29	30-39	40-49 50+
M.Prater	0/0	11/11	9/11	3/5 7/10
Team Opponents	0/0	11/11 6/6	9/11	3/57/10 8/11 4/5
opponents	0/0	0/0	5/0	0/11 4/3

# **USUAL STARTING LINEUP**

Offense	Defense
WR DeAndre Hopkins	DEJ.J. Watt
LT D.J. Humphries	NT Corey Peters
LG Justin Pugh	DTZach Allen
C Rodney Hudson	<b>OLB</b> Chandler Jones
RG Max Garcia	ILB Jordan Hicks
RT Kelvin Beachum	<b>ILB</b> Isaiah Simmons
TEZach Ertz	OLB Markus Golden
WRChristian Kirk	CB Byron Murphy, Jr.
WRA.J. Green	CB Marco Wilson
QB Kyler Murray	SSJalen Thompson
RB James Conner	FS Budda Baker

#### **NOTES**

Under third-year head coach Kliff Kingsbury, the Cardinals posted an 11-6 record and made their first postseason appearance since 2015 ... after posting an NFL-low three wins in 2018, Arizona has now improved NFL-low three wins in 2018, Arizona has now improved its win total by multiple games in each of Kingsbury's first three seasons: 5 in 2019, 8 in 2020 and 11 in 2021 ... Cardinals started season with a 7-0 record, tying the franchise record for wins to open a season (also had 7 in 1974) ... with fans back in stadiums across the country, the Cardinals sold out all eight games played at State Farm Stadium ... Arizona also led the NFL with an 9.1 hope record in 2021, each of th actioss the country, the Cardinals solut out at eight games played at State Farm Stadium ... Arizona also led the NFL with an 8-1 home record in 2021, establishing a franchise record for road wins in a season ... the Cardinals ranked #1 in the NFL in in points scored (267), total TDs (31), rushing TDs (12), passer rating (111.2), turnover margin (+18), forced fumbles (14) and fumble recoveries (11) on the road ... Arizona (7 in 2021) joined San Francisco (7 in 1984) and Dallas (7 in 1968) as the only teams in NFL history to win seven consecutive road games by 10+ points ... Cardinals 15 turnovers were the fewest in a season in franchise history and their four fumbles lost were the fewest in team annals ... team finished with 4,276 net passing yards and 2,076 rushing yards, marking just second time in team history (1984) with 4,000+ passing yards and 2,000+ rushing yards in a season ... highly successful season came despite a rash of injuries, particularly on offense, as the starting unit in Week 1 played just three games together all season ... Kyler Murray was voted a team captain for the second injuries, particularly on offense, as the starting unit in Week 1 played just three games together all season ... Kyler Murray was voted a team captain for the second time and earned his second straight Pro Bowl selection, becoming the first QB in franchise history named to multiple Pro Bowls in his first three NFL seasons ... became the first player in NFL history with 70+ passing TDs and 20+ rushing TDs in his first three seasons ... established a franchise single-season record with a 69.2 completion percentage, best his mark of 67.2% in 2020 ... at 24 years, 120 old he became the fourth-youngest player in NFL history to reach 10,000 career passing yards ... Murray (110.6) joined Carson Palmer (104.6 in 2015) as the only QBs in franchise history to post a 100.0+ passer rating for a full season ... Budda Baker was selected to his fourth Pro Bowl as a starter (third straight at safety) and received 2nd-team All Pro honors ... James Conner earned his second career Pro Bowl selection after scoring 18 TDs (15 rushing; 3 receiving), the second-highest single-season total in franchise history ... his 15 rushing TDs ranked second in the NFL and marked the second-highest season total in team history ... Zach Ertz, despite playing just 11 games in Arizona after being acquired in an in-season trade, caught 56 passes for 574 yards and three TDs, tying the franchise single-season record for receptions by a TE ... DeAndre Hopkins, despite missing seven games due to injury, led the team with eight TD receptions ... Matt Prater scored 137 points (30 FG, 47 PAT), the second-highest single-season total in team history ... connected on a franchise record FG, 47 PAT), the second-highest single-season total in team history ... connected on a franchise record 62-yard FG in Week 2 vs. Minnesota and set a team season record with seven FGs of 50+ yards ... Andy Lee established a franchise single-season record with 40 Aural opening agreement. a 49.0-yard punting average.

#### **FINAL NFC WEST STANDINGS**

Team	W	L	Τ	Pct.	Pts.	OP.
Los Angeles	12	5	0	.706	460	372
Arizona	11	6	0	.647	449	366
San Francisco	10	7	0	.588	427	365
Seattle	7	10	0	.412	395	366

PASSING												
PASSING	Att	Cmp	Yds	Cmp%	Yds/Att	TD	TD%	Int	Int%	Long	Sack/Lost	Rating
K.Murray	481	333	3787	69.2%	7.9	24	5.0%	10	2.1%	77t	31/286	100.5
C.McCov	99	74	740	74.7%	7.5	3	3.0%	1	1.0%	50	6/40	101.4
C.Streveler	9	6	36	66.7%	4.0	0	0.0%	0	0.0%	17	2/17	74.3
C.Kirk	1	1	33	100.0%	33.0	0	0.0%	0	0.0%	33	0′/0	118.8
C.Banjo	1	1	23	100.0%	23.0	0	0.0%	0	0.0%	23	0′/0	118.8
A.Lee	0	0	0	0.0%	0.0	0	0.0%	0	0.0%	0	0/0	0.0
Team	591	415	4619	70.2%	7.8	27	4.6%	11	1.9%	77t	39/343	100.6
Opponents	561	367	3872	65.4%	6.9	30	5.3%	13	2.3%	64t	41/227	93.5



1061 (	L-45				1070 (	7-21			
<b>1961 (</b> 1 Aug. 2	At Toronto	W	36-7	24,376	<b>1970 (</b> 3 Aug. 15	At Denver	L	16-26	36,327
rag. L	(Vs. CFL Argonauts)		30 7	L4,570	Aug. 22	Cincinnati	W	41-20	15,864
Aug. 18	Green Bay	L	10-31	31,056	Aug. 29	Chicago Bears	W	24-3	38,888
Aug. 26	Pittsburgh	L	14-24	13,090	Sept. 5	San Diego (At Cleveland, Ohio)	L	27-38	83,043
Sept. 1	(At Jacksonville, Fla.) At Detroit	L	7-20	12,621	Sept. 12	Kansas City	W	34-24	50,661
Sept. 1	Philadelphia	L	0-27	13,392	1971 (2	)_2_1)			
	(At Hershey, Pa.)	_		,	Aug. 14	Houston	W	16-14	40,993
1000 /	1 7 1\				Aug. 21	At Washington	L	13-20	40,228
<b>1962 (</b> Aug. 11	N.Y. Giants	Т	21-21	15,000	Aug. 28	At Cincinnati	L	21-22	55,493
Aug. 11	(At Canton, Ohio)	'	21-21	13,000	Sept. 4	At Kansas City	T	17-17	36,743
Aug. 18	Green Bay	L	14-21	21,622	Sept. 10	Cleveland	W	27-13	46,171
	(At Jacksonville, Fla.)				1972 (4	4-2)			
Aug. 25 Sept. 1	At Minnesota Detroit	W L	24-21 14-19	15,500 13,319	Aug. 4	At Buffalo	W	27-10	38,338
Sept. 1	(At Omaha, Neb.)	_	14-19	13,319	Aug. 12	At Kansas City	L	14-24	78,190
Sept. 7	Detroit	L	0-14	32,439	Aug. 19	Denver	W	17-13	34,506
1067 (	2 2)				Aug. 24	At Houston	L	24-33	38,596
<b>1963 (</b> Aug. 16	San Francisco	W	24-22	19,038	Sept. 2	At Green Bay	W	31-10	56,263
Aug. 10	(At Salt Lake City, Utah)		24-22	19,030	Sept. 9	Chicago Bears	W	33–14	48,112
Aug. 24	Detroit	L	17-22	14,400	1973 (2	2-3)			
	(At Omaha, Neb.)		.=		Aug. 11	At San Diego	W	17-13	40,447
Aug. 31 Sept. 6	At Chicago Bears Minnesota	W L	17-14 0-35	60,884 30,842	Aug. 18	At Denver	L	17-38	39,088
sept. 0	Milliesota	_	0-35	30,642	Aug. 25	N.Y. Jets At Chicago Bears	W L	13-10 20-31	41,040
1964 (	3-2)				Sept. 1 Sept. 7	Kansas City	L	7-16	55,701 49,486
Aug. 8	Green Bay	W	20-7	63,000	эсри 7	Ransas city	-	, 10	43,400
Aug. 15	(At New Orleans, La.) Minnesota	L	10-24	10,500	1974 (3	•			
Aug. 13	(At Atlanta, Ga.)	L	10-24	10,500	July 27	Buffalo (At Canton, Ohio)	W	17–13	17,286
Aug. 21	Baltimore	W	30-21	32,069	Aug. 3	Chicago (At Champaign, Ill.)	W	10-0	12,877
Aug. 28	At Chicago Bears	W	7-3	50,173	Aug. 10	Green Bay (At Milwaukee, Wis.	) I	0-13	43,000
Sept. 5	Washington (At Norfolk, Va.)	L	10–17	20,642	Aug. 17	San Diego, (At Seattle, Wash.	,	48-14	5,383
	(At Norrott, va.)				Aug. 23	N.Y. Jets	L	7-20	39,643
1965 (	1-3-1)				Aug. 31	Minnesota	L	10-14	38,040
Aug. 14	Baltimore	L	10-22	75,229	Sept. 6	At Kansas City	L	16-31	46,067
Aug. 21	(At New Orleans, La.) Washington	L	7–13	19,000	1975 (3	3-3)			
Aug. 21	(At Richmond, Va.)	L	7-13	19,000	Aug. 9	At Kansas City	W	10-3	40,081
Aug. 27	San Francisco	T	17-17	29,831	Aug. 16	N.Y. Jets	L	13-14	41,265
Sept. 3	At Chicago Bears	W	25-3	52,648	Aug. 23	Chicago	L	13-14	19,127
Sept. 11	At Green Bay	L	13-31	50,858	Aug 20	(At Champaign, Ill.) San Diego	W	1/ 0	27 /60
1966 (	2-3)				Aug. 30 Sept. 6	At Minnesota	W	14-9 13-6	37,468 46,975
Aug. 6	Atlanta	W	20-10	34,303	Sept. 14	At Denver	L	17-21	45,631
Aug. 11	At Detroit	W	28-14	24,011					•
Aug. 19 Aug. 27	Baltimore At L.A. Rams	L L	7-33 14-32	28,304 33,172	1976 (4	*	147	12 10	16 160
Sept. 2	At Chicago Bears	Ĺ	20-22	58,620	July 31 Aug. 7	N.Y. Jets Oakland	W L	13–12 9–20	16,168 33,216
					Aug. 7	(At Tempe, Ariz.)	_	J 20	33,210
1967 (	New Orleans		14-23	20 500	Aug. 16	San Diego	W	20-10	38,000
Aug. 12	(At Shreveport, La.)	L	14-23	28,500		(At Tokyo)			
Aug. 21	Baltimore	W	9-5	34,054	Aug. 21	At Chicago Bears	W	20-14	55,755
Aug. 26	Pittsburgh	L	13-24	10,376	Aug. 28 Sept. 3	Denver Kansas City	L W	17-21 31-14	39,808 42,997
Camb 1	(At Nashville, Tenn.)		1/ /2	(1.070	Бери. 5	Kalisas City	vv	31-14	42,337
Sept. 1 Sept. 8	At Chicago Bears Detroit	L L	14-42 7-21	41,079 18,083	1977 (1	*			
•		-	,	10,003	Aug. 6	Atlanta	L	0-3	24,667
1968 (		147	04.7	06.044	Aug. 13 Aug. 19	At Denver At Cleveland	L L	7-15 10-19	44,001 31,308
Aug. 9 Aug. 17	Pittsburgh At Kansas City	W L	24-7 10-13	26,811 47,462	Aug. 13 Aug. 27	Cincinnati	Ĺ	9-33	44,876
Aug. 17 Aug. 25	N.Y. Giants	W	18-10	53,776	Sept. 2	Chicago Bears	W	23-14	45,074
J. ==	(At New Haven, Conn.)			,	Sept. 10	At Kansas City	L	20-37	38,480
Sept. 1	Minnesota	W	31-28	25,233	1978 (2	2-21			
Sept. 6	At Chicago Bears	L	17–19	59,681	Aug. 5	At Miami	L	7–28	46,657
1969 (	4-2)				Aug. 12	At Chicago Bears	W	26-14	52,732
Aug. 9	N.Y. Jets	W	13-6	50,372	Aug. 19	At Green Bay	L	17-23	50,423
Aug. 16	Pittsburgh	W	27-13	13,815	Aug. 26	At Kansas City	W	12-7	40,884
Aug. 23	(At Norfolk, Va.) Minnesota	L	13-41	34,416	1979 (2	2-2)			
rug. LJ	(At Memphis, Tenn.)	_	15 41	J7,+10	Aug. 2	At Houston	L	7-9	46,252
Aug. 29	Kansas City	L	21-31	48,006	Aug. 9	Atlanta	W	42-17	39,705
Sept. 7	At San Francisco	W	21-10	32,506	Aug. 18	At Kansas City	L	3-20	43,214
Sept. 21	At Chicago Bears	W	37–31	61,227	Aug. 25	Chicago Bears	W	10-7	43,541

1980 (	•				1993 (3-1)			
Aug. 9	At New Orleans	L	13-17	57,923	Aug. 7 L.A. Rams	W	24-13	36,803
Aug. 16	At Tampa Bay	W	21-14	68,384	Aug. 14 At Chicago	W	11-10	51,748
Aug. 23	Kansas City	L	10-20	41,687	Aug. 21 At San Diego	L	3-10	52,309
Aug. 30	At Chicago Bears	W	21–13	56,866	Aug. 27 Denver	W	34–9	44,207
1981 (3	•				1994 (1-3)	147	47.7	64.640
Aug. 8	At San Diego	W	12-10	49,234	Aug. 5 San Francisco Aug. 13 Chicago	W L	17-7 0-16	61,619 52,502
Aug. 14	At Seattle	W	30-21	55,520	Aug. 19 At Detroit	L	16-24	40,657
Aug. 22	At Kansas City	W	16-3	42,550	Aug. 25 At Denver	Ĺ	21–30	70,075
Aug. 29	Chicago Bears	L	27–31	48,793	3	-	50	, 0,0.5
1982 (1	1-3)				<b>1995 (3-1)</b> Aug. 5 At Houston	W	16-13	39,899
Aug. 13	At Seattle	L	0-14	55,525	Aug. 11 Kansas City	W	22–17	37,622
Aug. 21	At San Francisco	L	13-16	51,931	Aug. 20 At Chicago	W	17-16	52,116
Aug. 28	At Chicago Bears Kansas City	W L	10-3 6-10	62,078	Aug. 25 Cleveland	L	17-31	40,903
Sept. 4	Railsas City	L	0-10	39,926	1996 (1-3)			
1983 (1	•				Aug. 2 Oakland	L	3-26	36,869
Aug. 6	Minnesota (At London)	L	10-28	32,847	Aug. 10 Cincinnati	W	13-10	22,490
Aug. 13	Chicago Bears (OT)	W	27-24	31,375	Aug. 17 At San Diego	L	10-32	49,442
Aug. 20 Aug. 27	At Kansas City Green Bay	L L	16-17 27-39	34,070 33,041	Aug. 23 At Atlanta	L	30-31	29,306
Aug. 27	diceil bay	L	27-33	33,041	1997 (1-3)			
1984 (					Aug. 2 At Seattle	L	6-34	49,445
Aug. 4	At Chicago Bears	W	19-10	34,399	Aug. 8 At. St. Louis	L	0-12	56,799
Aug. 10	Kansas City	W	14-10	30,223	Aug. 17 At Chicago	L	10-22	22,331
Aug. 17	At Seattle	L	7-17	53,772	Aug. 22 Oakland	W	15–13	30,584
Aug. 24	Minnesota	W	31–0	31,210	1998 (2-2)			
1985 (	2-2)				Aug. 7 At Detroit (OT)	L	10-13	46,331
Aug. 9	Chicago Bears	W	10-3	36,305	Aug. 14 Chicago	W	27-24	30,983
Aug. 15	At L.A. Rams	L	7-39	40,518	Aug. 22 Seattle	L	24-31	32,683
Aug. 23	Pittsburgh	W	14-6	36,237	Aug. 29 At Oakland	W	21–14	31,858
Aug. 31	At Kansas City	L	13–17	38,618	1999 (1-3)			
1986 (	2-3)				Aug. 14 At Denver	L	7-38	67,941
Aug. 2	New England (At Canton, OH)	L	16-21	22,739	Aug. 20 Tennessee	W	27-17	39,641
Aug. 9	At Tampa Bay	W	26-10	31,550	Aug. 28 At Seattle	L	7-41	66,277
Aug. 16	Kansas City	L	26-27	30,305	Sept. 3 Oakland	L	7-43	42,076
Aug. 23	At Chicago Bears	W	14-7	66,030	2000 (1-3)			
Aug. 29	At San Diego	L	17–24	44,744	Aug. 5 Denver	L	17-31	37,781
1987 (	2-2)				Aug. 12 Seattle	W	21-3	34,774
Aug. 15	At Cleveland	L	16-31	78,650	Aug. 18 At Minnesota	L	17-35	63,563
Aug. 22	Seattle	W	28-21	25,309	Aug. 25 At San Diego	L	20–24	42,403
Aug. 31	At Chicago Bears	W	20-16	66,030	2001 (3-1)			
Sept. 6	Kansas City (OT)	L	10-13	62,353	Aug. 11 Oakland	L	7-10	33,482
	(At Memphis, Tenn.)				Aug. 18 At Seattle (OT)	W	16-13	47,553
1988 (1	1-3)				Aug. 25 At Chicago	W	24-20	66,944
Aug. 4	At Seattle	L	7-21	54,778	Aug. 31 San Diego	VV	16-3	27,301
Aug. 12	New Orleans*	Ĺ	28-33		2002 (3-1)			
Aug. 21	Minnesota (OT)	L	16-19	46,249	Aug. 10 At San Diego	W	24-17	39,537
Aug. 25	At Kansas City	W	41-21	36,883	Aug. 17 Green Bay	L	21-29	35,716
*First gam	ne in Arizona as Phoenix Cardi	nals			Aug. 24 Denver Aug. 29 At Oakland	L L	13-19 3-31	26,736 35,738
1989 (	1-3)				-	L	2-31	35,738
Aug. 11	Seattle	L	10-16	37,158	2003 (4-0)			
Aug. 21	At L.A. Rams	Ĺ	20-23	39,666	Aug. 9 Dallas	W	13-0	23,838
Aug. 26	Cleveland	W	21-7	36,667	Aug. 16 At San Diego	W	16-10	41,267
Sept. 1	At San Diego	L	20-21	41,453	Aug. 22 Chicago Aug. 28 At Minnesota	W W	27–17 31–27	22,968 63,473
1990 (	0-4)				_	••	/	-5,.75
Aug. 11	Seattle	L	9-34	31,316	2004 (1-3)	,	6 00	62.650
Aug. 18	Chicago	Ĺ	9-17	42,016	Aug. 15 At Minnesota Aug.21 San Diego	L L	6-23	63,658 23,654
Aug. 25	At L.A. Rams	Ĺ	7–27	44,134	Aug.21 San Diego Aug. 28 Oakland	L	13-38 16-17	23,654 35,070
Aug. 31	At Denver	L	14-25	71,082	Sept. 2 At Denver	W	33-21	71,986
1991 (4	1-0)				2005 (7-1)			
Aug. 3	At Seattle	W	31-13	49,448	<b>2005 (3–1)</b> Aug. 13 Dallas	W	13-11	36,787
Aug. 11	At Chicago	W	12-10	55,513	Aug. 13 Dallas Aug. 20 At Kansas City	W	24–17	76,173
Aug. 17	New England	W	46-0	51,070	Aug. 26 At Oakland	W	17-16	36,408
Aug. 23	Denver	W	34-10	38,372	Sept. 2 Denver	Ĺ	21-30	40,888
1992 (	3-1)				2006 (2-2)			
Aug. 8	San Diego	W	35-14	28,298	Aug. 12 Pittsburgh	W	21-13	63,400
Aug. 15	Chicago	W	20-17	47,026	Aug. 19 At New England	Ľ	3-30	68,756
Aug. 22	At Seattle	L	10-17	51,007	Aug. 25 At Chicago	W	23-16	60,828
Aug. 26	At Denver	W	21-17	66,743	Aug. 31 Denver	L	23-29	62,937



2007	(0-4)				2014 (	(1-3)			
Aug. 11	At Oakland	L	23-27	39,911	Aug. 9	Houston	W	32-0	60,540
Aug. 18	Houston	L	20-33	64,405	Aug. 16	at Minnesota	L	28-30	51,763
Aug. 25	San Diego	L	31-33	64,216	Aug. 24	Cincinnati	L	13-19	60,580
Aug. 30	At Denver	L	3-21	73,282	Aug. 28	At San Diego	L	9-12	51,489
2008	(2-2)				2015 (	•			
Aug. 7	New Orleans	L	10-24	63,109	Aug. 15	Kansas City	L	19-34	62,313
Aug. 16	At Kansas City	W	27-17	70,203	Aug. 22	San Diego	L	19-22	62,295
Aug. 23	At Oakland	W	24-0	39,331	Aug. 30	At Oakland	W	30-23	50,500
Aug. 29	Denver	L	14-28	63,215	Sept. 3	At Denver	W	22–20	75,032
2009	(0-4)				2016 (	•			
Aug. 13	At Pittsburgh	L	10-20	58,330	Aug. 12	Oakland	L	10-31	64,853
Aug. 13 Aug. 22	San Diego	Ĺ	6-17	61,681	Aug. 19	At San Diego	L	3-19	46,524
Aug. 22 Aug. 28	Green Bay	Ĺ	37-44	61,753	Aug. 28	At Houston	L W	24-34	71,515
Sept. 3	At Denver	Ĺ	0-19	72,088	Sept. 1	Denver	VV	38–17	64,551
Sept. 5	At Deliver		0-19	72,000	2017 (	•			
2010 (	(3-1)				Aug. 3	Dallas	L	18-20	21,126
Aug. 14	Houston	W	19-16	61,489		(At Canton, Ohio)			
Aug. 23	At Tennessee	L	10-24	69,143	Aug. 12	Oakland	W	20-10	64,183
Aug. 28	At Chicago	W	14-9	60,834	Aug. 19	Chicago	L	23-24	64,016
Sept. 2	Washington	W	20-10	61,509	Aug. 26	At Atlanta	W	24-14	70,237
2011 (	2.20				Aug. 31	At Denver	L	2-30	75,347
2011 (	<b>Z-Z)</b> At Oakland	W	0/ 10	05.600	2018 (				
Aug. 11			24-18	25,699	Aug. 11	L.A. Chargers	W	24-17	61,328
Aug. 23	At Green Bay	L L	20-28	67,688	Aug. 17	At New Orleans	W	20-15	73,065
Aug. 27	San Diego	W	31-34 26-7	60,041	Aug. 26	At Dallas	W	27-3	85,546
Sept. 1	Denver	VV	20-7	59,910	Aug. 30	Denver	L	10-21	61,661
2012 (	1-4)				2019 (				
Aug. 5	New Orleans	L	10-17	18,100	Aug. 8	L.A. Chargers	W	17-13	60,146
	(At Canton, Ohio)				Aug. 15	Oakland	L	26-33	60,221
Aug. 10	At Kansas City	L	17-27	64,212	Aug. 24	At Minnesota	L	9-20	66,698
Aug. 17	Oakland	W	31-27	59,605	Aug. 29	At Denver	L	7-20	72,328
Aug. 23	At Tennessee	L	27-32	69,143	2020				
Aug. 30	Denver	L	13-16	59,773		due to COVID-19 pandemic			
2013 (	3-1)				2021 (	(1-1)			
Aug. 9	At Green Bay	W	17-0	73,738	Aug. 13	Dallas	W	19-16	59,954
Aug. 17	Dallas	W	12-7	59,698	Aug. 20	Kansas City	L	10-17	56,271
Aug. 24	San Diego	L	7-24	59,773	Aug. 28	At New Orleans		celled due	
Aug. 29	At Denver	W	32-24	75,465	3		Hurr	icane Ida	
		DDE	CEAC	ON DE	STIIIS	(1970-21)			

# PRESEASON RESULTS (1970-21)

							Sin	ce	1970 •	Team-By-Team									
				Last					Last					Last					Last
Opponent	W	L	T	Meeting	Opponent	W	L	Т	Meeting	Opponent	W	L	Т	Meeting	Opponent	W	L	T	Meeting
Atlanta	2	2	0	2017	Detroit	0	2	0	1998	New England	1	2	0	2006	Seattle	5	9	0	2001
Buffalo	2	0	0	1974	Green Bay	2	6	0	2013	New Orleans	1	4	0	2018	Tampa Bay	2	0	0	1986
Chicago	22	7	0	2017	Houston	2	2	0	2016	New York Jets	2	2	0	1976	Tennessee/Houston	3	4	0	2012
Cincinnati	2	3	0	2014	Kansas City	10	14	1	2021	0akland	8	9	0	2019	Washington	2	0	0	2010
Cleveland	2	3	0	1995	L.A./St. Louis	1	4	0	1997	Pittsburgh	2	1	0	2009					
Dallas	5	1	0	2021	Miami	0	1	0	1978	San Diego/L.A.	11	14	0	2019					
Denver	9	19	0	2019	Minnesota	3	7	0	2019	San Francisco	1	1	0	1994					

# STEVE SCHOENFELD MEMORIAL PRESS BOX



The press box at State Farm Stadium is named in honor of Steve Schoenfeld, who covered the team and the NFL for The Arizona Republic from 1988 until 2000 when he was killed by a hit-and-run driver.

Schoenfeld worked in Tulsa and Dallas before coming to Arizona and spent the last few months of his life covering the NFL for CBS SportsLine. A tough, but fair, reporter and an eloquent writer, he was president of the Pro Football Writers Association from 1997-99, and his untimely death stunned the league.

Steve was a loving family man as well. He was devoted to his wife, Robin, and was a loving son, brother and uncle. He cared deeply about his friends, and he seemed to have thousands of them.

Said Republic colleague and current sports columnist Kent Somers, "Steve never met a stranger. He not only knew everyone, he had phone numbers for them, too – and didn't hesitate to call them. It's fitting the press box is named in honor of Steve, because to him there was no better place to be on a Sunday afternoon."





T	EAM-BY-TEAM RESULT	S
	2008 Cardinals A *33–13	1953 Cardinals A 24–17
	2009 Panthers H 34–21	1954 Bears H 29–7
	2010 Panthers A 19–12	1955 Cardinals H 53–14
ATLANTA FALCONS	2011 Cardinals H 28–21	1956 Bears A 10-3
(17-15)	2013 Cardinals H 22-6	1957 Bears H 14–6
1966 Falcons A 16-10	2014 Panthers A*27-16	1958 Bears A 30–14
1968 Cardinals H 17–12	2015 Panthers A*49-15	1959 Bears H 31–7
1971 Cardinals A 26-9	2016 Panthers A30-20	1965 Bears A 34–13
1973 Cardinals A 32-10	2019 Panthers H38-20	1966 Cardinals H 24–17
1975 Cardinals H 23–20	2020 Panthers A31-21	1967 Bears A 30–3
1978 Cardinals H 42–21	2021 Panthers H 31-17	1969 Cardinals H 20-17
1980 Falcons (OT) H 33-27	*Postseason Game	1972 Bears H 27–10
1981 Falcons A 41–20		1975 Cardinals A 34–20
1982 Cardinals A 23–20	_	1977 Cardinals H 16–13 1978 Bears A 17–10
1986 Falcons A 33-13	CHICAGO BEARS	1979 Bears A 42–6
1987 Cardinals A 34–21		1982 Cardinals A 10–7
1989 Cardinals H 34–20	(29-57-6)	1984 Cardinals H 38–21
1990 Cardinals A 24–13	1920 Cardinals A 7-6	1990 Bears H 31–21
1991 Cardinals H 16–10	Bears H 10–0 1921 Tie H 0–0	1994 Bears (OT) H 19–16
1992 Falcons A 20–17	1922 Cardinals H 6–0	1998 Cardinals H 20-7
1993 Cardinals A 27–10	Cardinals A 9–0	2001 Bears A 20–13
1994 Falcons A 10-6	1923 Bears A 3-0	2003 Bears A 28–3
1995 Cardinals (OT) H 40-37 1997 Cardinals H 29-26	1924 Bears A6-0	2006 Bears H 24–23
1997 Caldillats 29–20 1999 Falcons A 37–14	Bears H 21–0	2009 Cardinals A 41–21
2001 Falcons H 34–14	1925 Cardinals H 9–0	2012 Bears H 28–13
2004 Falcons A 6–3	Tie A 0-0	2015 Cardinals A 48-23
2006 Falcons A 32–10	1926 Bears H 16–0	2018 Bears H 16-14
2007 Cardinals (OT) H 30–27	Bears A 10-0	2021 Cardinals A33-22
2008 Cardinals H *30–24	Tie A 0-0	
2010 Falcons A 41–7	1927 Bears H 9–0	
2012 Falcons A 23-19	Cardinals A 3-0	CINCINNATI BENGALS
2013 Cardinals H27-13	1928 Bears H 15–0	(6-6)
2014 Falcons A29-18	Bears A 34–0	1973 Bengals A 42-24
2016 Falcons A38-19	1929 Tie A 0-0	1979 Bengals A 34–28
2018 Falcons A 40-14	Cardinals H 40–6	1985 Cardinals H 41–27
2019 Cardinals H34-33	1930 Bears H 32–6 Bears A 6–0	1988 Bengals A 21–14
*Wild Card Playoff	1931 Bears A 26–13	1994 Cardinals H 28–7
B	Bears H 18–7	1997 Bengals A 24–21
	1932 Tie A0-0	2000 Bengals A 24–13
BALTIMORE RAVENS	Bears H 34–0	2003 Cardinals H 17–14
(2-5)	1933 Bears H 12–9	2007 Cardinals A 35–27
1997 Cardinals A 16-13	Bears A 22–6	2011 Bengals A 23–16 2015 Cardinals H 34–31
2000 Ravens H 13-7	1934 Bears A 20–0	2019 Cardinals A26-23
2003 Ravens H 26–18	Bears A 17–6	2013 FFF Gallamates FFF (A)
2007 Ravens A 26–23	1935 Tie A 7–7	
2011 Ravens A 30–27	Bears H 13-0	
2015 Cardinals H 26–18	1936 Bears A7-3	CLEVELAND BROWNS
2019 Ravens A23-17	Cardinals H 14-7 1937 Bears A 16-7	(16-33-3)
	Bears H 42–28	1950 Browns A 34–24
	1938 Bears H 16–13	Browns H 10–7
BUFFALO BILLS	Bears A 34–28	1951 Browns H 34–17
(5-7)	1938 Bears A 44–7	Browns A 49–28 1952 Browns A 28–13
1971 Cardinals A 28–23	Bears H 48–7	Browns H 10-0
1975 Bills H 32-14	1940 Cardinals H 21–7	1953 Browns H 27–7
1981 Cardinals H 24-0	Bears A 31–23	Browns A 27–16
1984 Cardinals H 37-7	1941 Bears A 53–7	1954 Browns A 31–7
1986 Bills A 17-10	Bears H 34–24	Browns H 35–3
1990 Bills A 45–14	1942 Bears A 41–14	1955 Browns H 26–20
1999 Bills H 31–21	Bears H 21–7	Browns A 35–24
2004 Bills A 38–14	1943 Bears A 20–0	1956 Cardinals H 9-7
2008 Cardinals H 41–17	Bears H 35–24	Cardinals A 24-7
2012 Bills (OT) H 19–16	1945 Cardinals A 16-7 Bears H 28-20	1957 Browns H 17–7
2016 Bills A33-18 2020 Cardinals H32-30	1946 Bears H 28–20	Browns A 35–28
2020 Caldillats Fi 32-30	Cardinals A 35–28	1958 Browns A 35–28 Browns H 38–24
	1947 Cardinals H 31–7	1959BrownsH 34–7
	Cardinals A 30–21	Browns A 17–7
CAROLINA PANTHERS	1948 Bears H 28–17	1960 Browns A 28–27
(5-14)	Cardinals A 24–21	Tie H 17–17
1995 Panthers A 27–7	1949 Bears H 17–7	1961 Browns A 20–17
2001 Cardinals A 30-7	Bears A 52–21	Browns H 21–10
2002 Cardinals A 16–13	1950 Bears A 27–6	1962 Browns H 34–7
2003 Panthers H 20–17	Cardinals H 20–10	Browns A 38–14
2004 Panthers A 35–10	1951 Cardinals H 28–14	1963 Cardinals A 20–14
2005 Panthers H 24–20 2007 Panthers H 25–10	Cardinals A 24–14 1952 Cardinals H 21–10	Browns H 24–10 1964 Tie A 33–33
2008 Panthers A 27–23	Bears A 10–7	Cardinals H 28–19
		1



1965 Cardinals A 49–13	1990 Cardinals H 20–3	1943 Lions A 35–17
Browns H 27–24	Cowboys A 41–10	Lions H 7–0
1966 Cardinals A 34-28	1991 Cowboys H 17–9	1944 Lions H 27–6
Browns H 38–10	Cowboys A 27–7	Lions A 21–7
1967 Browns A 20–16	1992 Cowboys A 31–20	1945 Lions H 10–0
Browns H 20–16	Cowboys H 16–10	Lions A 26–0
1968 Cardinals A 27–21 Cardinals H 27–16	1993 Cowboys H 17–10 Cowboys A 20–15	1946 Cardinals H 34–14
1969 Tie A 21–21	1994Cowboys A 38–3	Cardinals A 36–14
Browns H 27–21	Cowboys H 28–21	1947 Cardinals H 45–21 Cardinals A 17–7
1974 Cardinals H 29-7	1995 Cowboys A 34–20	1948 Cardinals H 56–20
1979 Browns H 38–20	Cowboys H 37–13	Cardinals A 28–14
1985 Cardinals (OT) A 27-24	1996 Cowboys A 17–3	1949Lions H 24–7
1988 Browns H 29–21	Cowboys H 10-6	Cardinals A 42–19
1994 Browns A 32–0	1997 Cardinals (OT) H 25–22	1959 Lions A 45–21
2000 Cardinals H 29–21 2003 Browns A 44–6	1998 Cowboys A 38–10	1961 Lions 45–14
2007 Cardinals H 27–21	Cowboys H 35–28	1967 Cardinals H 38–28
2011 Cardinals (OT) H 20–17	Cardinals A **20-7	1969LionsA 20–0
2015 Cardinals A 34–20	1999 Cowboys A 35–7	1970LionsA16–3
2019 Cardinals H38-24	Cardinals H 13–9	1973 Lions H 20–16 1975 Cardinals A 24–13
2021 Cadinals A37-14	2000 Cardinals H 32–31 Cowboys A 48–7	1978 Cardinals H 24–13
	2001 Cowboys A 46-7	1980 Lions A 20–7
	Cardinals H 17–10	Cardinals H 24–23
DALLAS COWBOYS	2002 Cardinals H 9-6	1989 Cardinals A 16–13
(34-56-1)	2003 Cowboys A 24–7	1993 Lions A 26–20
1960 Cardinals H 12–10	2005 Cowboys A 34–13	Lions 21–14
1961 Cardinals A 31-17	2006 Cowboys H 27–10	1995 Cardinals A 20–17
Cardinals H 31–13	2008 Cardinals (OT) H 30-24 2010 Cardinals H 27-26	1998 Cardinals A 17–15
1962 Cardinals A 28–24	2011 Cardinals (OT) H 19–13	1999 Cardinals H 23–19
Cardinals H 52–20	2014 Cardinals A28-17	2001 Cardinals H 45–38 2002 Cardinals H 23–20
1963 Cardinals A 34–7 Cowboys H 28–24	2017 Cowboys H28-17	2003LionsA42–24
1964 Cardinals A 16–6	2020 Cardinals A38-10	2004Lions A 26–12
Cowboys H 31–13	2021 Cardinals A25-22	2005 Lions A 29–21
1965 Cardinals H 20–13	*First regular-season game in Arizona **Wild Card Playoff	2006 Cardinals H 17-10
Cowboys A 27–13	""Wild Card Playoff	2007 Cardinals H 31–21
1966 Tie H 10–10		2009 Cardinals A 31–24
Cowboys A 31–17		2012 Cardinals H 38–10
1967 Cowboys A 46–21 1968 Cowboys H 27–10	DENVER BRONCOS	2013 Cardinals H 25-21 2014 Cardinals H 14-6
	(1_0_1)	
1969 Cowbovs A 24–3	(1-9-1)	
1969 Cowboys A 24–3 1970 Cardinals H 20–7	1973 Tie H 17–17	2015 Cardinals A42-17 2017 Lions A35-23
1970 Cardinals H 20-7 Cardinals A 38-0	1973 Tie H 17–17 1977 Broncos A 7–0	2015 Cardinals A42-17
1970 Cardinals H 20–7 Cardinals A 38–0 1971 Cowboys H 16–13	1973. Tie	2015 Cardinals       A       .42-17         2017 Lions       A       .35-23         2018 Lions       H       .17-3         2019 Tie (OT)       H       .27-27
1970 Cardinals H 20–7 Cardinals A 38–0 1971 Cowboys H 16–13 Cowboys A 31–13	1973 Tie       H       17-17         1977 Broncos       A       7-0         1989 Broncos       H       37-0         1991 Broncos       A       24-19         1995 Broncos       A       38-6	2015 Cardinals       A       .42-17         2017 Lions       A       .35-23         2018 Lions       H       .17-3         2019 Tie (OT)       H       .27-27         2020 Lions       H       .26-23
1970       Cardinals       H        20-7          Cardinals       A        38-0         1971       Cowboys       H        16-13          Cowboys       A        31-13         1972       Cowboys       A        33-24	1973.       Tie       H       17-17         1977.       Broncos       A       .7-0         1989.       Broncos       H       .37-0         1991.       Broncos       A       .24-19         1995.       Broncos       A       .38-6         2001.       Broncos       H       .38-17	2015 Cardinals       A       .42-17         2017 Lions       A       .35-23         2018 Lions       H       .17-3         2019 Tie (OT)       H       .27-27
1970       Cardinals       H        .20-7          Cardinals       A        .38-0         1971       Cowboys       H        .16-13          Cowboys       A        .31-13         1972       Cowboys       A        .33-24          Cowboys       H        .27-6	1973.     Tie     H     17-17       1977.     Broncos     A     .7-0       1989.     Broncos     H     .37-0       1991.     Broncos     A     .24-19       1995.     Broncos     A     .38-6       2001.     Broncos     H     .38-17       2002.     Broncos     A     .37-7	2015 Cardinals       A       .42-17         2017 Lions       A       .35-23         2018 Lions       H       .17-3         2019 Tie (OT)       H       .27-27         2020 Lions       H       .26-23
1970.       Cardinals       H       .20-7         .       Cardinals       A       .38-0         1971.       Cowboys.       H       .16-13         .       Cowboys.       A       .31-13         1972.       Cowboys.       A       .33-24         .       Cowboys.       H       .27-6         1973.       Cowboys.       A       .45-10	1973.       Tie       H       17-17         1977.       Broncos       A       .7-0         1989.       Broncos       H       .37-0         1991.       Broncos       A       .24-19         1995.       Broncos       A       .38-6         2001.       Broncos       H       .38-17         2002.       Broncos       A       .37-7         2006.       Broncos       H       .37-20	2015 Cardinals       A       .42-17         2017 Lions       A       .35-23         2018 Lions       H       .17-3         2019 Tie (OT)       H       .27-27         2020 Lions       H       .26-23
1970.       Cardinals       H       .20-7          Cardinals       A       .38-0         1971.       Cowboys.       H       .16-13          Cowboys.       A       .31-13         1972.       Cowboys.       A       .33-24          Cowboys.       H       .27-6         1973.       Cowboys.       A       .45-10          Cowboys.       H       .30-3         1974.       Cardinals       H       .31-28	1973.       Tie       H       17-17         1977.       Broncos       A       .7-0         1989.       Broncos       H       .37-0         1991.       Broncos       A       .24-19         1995.       Broncos       A       .38-6         2001.       Broncos       H       .38-17         2002.       Broncos       A       .37-7         2006.       Broncos       H       .37-20         2010.       Cardinals       H       .43-13	2015
1970.       Cardinals       H       .20-7         .       Cardinals       A       .38-0         1971.       Cowboys.       H       .16-13         .       Cowboys.       A       .31-13         1972.       Cowboys.       A       .32-24         .       Cowboys.       H       .27-6         1973.       Cowboys.       A       .45-10         .       Cowboys.       H       .30-3         1974.       Cardinals       H       .31-28         .       Cowboys.       A       .17-14	1973.     Tie     H     17-17       1977.     Broncos     A     7-0       1989.     Broncos     H     37-0       1991.     Broncos     A     24-19       1995.     Broncos     A     38-6       2001.     Broncos     H     38-17       2002.     Broncos     A     37-7       2006.     Broncos     H     37-20       2010.     Cardinals     H     43-13       2014.     Broncos     A     41-20	2015 Cardinals
1970.       Cardinals       H       .20-7         .       Cardinals       A       .38-0         1971.       Cowboys       H       .16-13         .       Cowboys       A       .31-13         1972.       Cowboys       A       .33-24         .       Cowboys       H       .27-6         1973.       Cowboys       A       .45-10         .       Cowboys       H       .30-3         1974.       Cardinals       H       .31-28         .       Cowboys       A       .17-14         1975.       Cowboys (0T)       A       .37-31	1973.       Tie       H       17-17         1977.       Broncos       A       .7-0         1989.       Broncos       H       .37-0         1991.       Broncos       A       .24-19         1995.       Broncos       A       .38-6         2001.       Broncos       H       .38-17         2002.       Broncos       A       .37-7         2006.       Broncos       H       .37-20         2010.       Cardinals       H       .43-13	2015
1970.       Cardinals       H       .20-7         .       Cardinals       A       .38-0         1971.       Cowboys.       H       .16-13         .       Cowboys.       A       .31-13         1972.       Cowboys.       A       .33-24         .       Cowboys.       H       .27-6         1973.       Cowboys.       A       .45-10         .       Cowboys.       H       .30-3         1974.       Cardinals       H       .31-28         .       Cowboys.       A       .17-14         1975.       Cowboys (OT)       A       .37-31         .       Cardinals       H       .31-17	1973.     Tie     H     17-17       1977.     Broncos     A     7-0       1989.     Broncos     H     37-0       1991.     Broncos     A     24-19       1995.     Broncos     A     38-6       2001.     Broncos     H     38-17       2002.     Broncos     A     37-7       2006.     Broncos     H     37-20       2010.     Cardinals     H     43-13       2014.     Broncos     A     41-20	2015 Cardinals . A
1970.       Cardinals       H       .20-7         .       Cardinals       A       .38-0         1971.       Cowboys       H       .16-13         .       Cowboys       A       .31-13         1972.       Cowboys       A       .33-24         .       Cowboys       H       .27-6         1973.       Cowboys       A       .45-10         .       Cowboys       H       .30-3         1974.       Cardinals       H       .31-28         .       Cowboys       A       .17-14         1975.       Cowboys (0T)       A       .37-31         .       Cardinals       H       .31-17         1976.       Cardinals       H       .21-17	1973. Tie H 17–17 1977. Broncos A 7–0 1989. Broncos H 37–0 1991. Broncos A 24–19 1995. Broncos A 38–6 2001. Broncos H 38–17 2002. Broncos A 37–7 2006. Broncos H 37–20 2010. Cardinals H 43–13 2014. Broncos A 41–20 2018. Broncos H 45–10	2015 Cardinals . A42-17 2017 Lions . A35-23 2018 Lions . H . 17-3 2019 Tie (OT) . H27-27 2020 Lions . H26-23 2021 Lions . A30-12  GREEN BAY PACKERS (26-46-4) 1921 Tie . H3-3 1922 Cardinals . H . 16-3 1924 Cardinals . H3-0
1970.       Cardinals       H       20-7         .       Cardinals       A       38-0         1971.       Cowboys.       H       16-13         .       Cowboys.       A       31-13         1972.       Cowboys.       A       33-24         .       Cowboys.       H       27-6         1973.       Cowboys.       A       45-10         .       Cowboys.       H       30-3         1974.       Cardinals       H       31-28         .       Cowboys.       A       17-14         1975.       Cowboys (OT)       A       37-31         .       Cardinals       H       31-17         1976.       Cardinals       H       21-17         .       Cowboys.       A       19-14	1973. Tie H 17–17 1977. Broncos A 7–0 1989. Broncos H 37–0 1991. Broncos A 24–19 1995. Broncos A 38–6 2001. Broncos H 38–17 2002. Broncos A 37–7 2006. Broncos H 37–20 2010. Cardinals H 43–13 2014. Broncos A 41–20 2018. Broncos H 45–10	2015 Cardinals . A
1970.       Cardinals       H       .20-7         .       Cardinals       A       .38-0         1971.       Cowboys       H       .16-13         .       Cowboys       A       .31-13         1972.       Cowboys       A       .33-24         .       Cowboys       H       .27-6         1973.       Cowboys       A       .45-10         .       Cowboys       H       .30-3         1974.       Cardinals       H       .31-28         .       Cowboys       A       .17-14         1975.       Cowboys (0T)       A       .37-31         .       Cardinals       H       .31-17         1976.       Cardinals       H       .21-17	1973. Tie H 17–17 1977. Broncos A 7–0 1989. Broncos H 37–0 1991. Broncos A 24–19 1995. Broncos A 38–6 2001. Broncos H 38–17 2002. Broncos A 37–7 2006. Broncos H 37–20 2010. Cardinals H 43–13 2014. Broncos A 41-20 2018. Broncos H 45–10  DETROIT LIONS (28–35–6)	2015. Cardinals A
1970.       Cardinals       H       .20-7         .       Cardinals       A       .38-0         1971.       Cowboys.       H       .16-13         .       Cowboys.       A       .31-13         1972.       Cowboys.       A       .32-24         .       Cowboys.       H       .27-6         1973.       Cowboys.       A       .45-10         .       Cowboys.       H       .30-3         1974.       Cardinals       H       .31-28         .       Cowboys.       A       .17-14         1975.       Cowboys (OT)       A       .37-31         .       Cardinals       H       .31-17         1976.       Cardinals       H       .21-17         .       Cowboys.       A       .19-14         1977.       Cowboys.       H       .30-24	1973. Tie H 17–17 1977. Broncos A 7–0 1989. Broncos H 37–0 1991. Broncos A 24–19 1995. Broncos A 38–6 2001. Broncos H 38–17 2002. Broncos A 37–7 2006. Broncos H 37–20 2010. Cardinals H 43–13 2014. Broncos A 41–20 2018. Broncos H 45–10	2015. Cardinals A
1970.       Cardinals       H       .20-7         .       Cardinals       A       .38-0         1971.       Cowboys.       H       .16-13         .       Cowboys.       A       .31-13         1972.       Cowboys.       A       .33-24         .       Cowboys.       A       .45-10         .       Cowboys.       A       .45-10         .       Cowboys.       H       .30-3         1974.       Cardinals       H       .31-28         .       Cowboys.       A       .17-14         1975.       Cowboys (OT)       A       .37-31         .       Cardinals       H       .21-17         .       Cowboys.       A       .19-14         1977.       Cowboys.       A       .19-14         1977.       Cowboys.       A       .19-14         1977.       Cowboys.       H       .30-24         .       Cardinals       A       .24-17         1978.       Cowboys.       A       .24-17         1978.       Cowboys.       A       .21-12         .       Cowboys.       A       .21-12	1973. Tie H 17-17 1977. Broncos A 7-0 1989. Broncos H 37-0 1991. Broncos A 24-19 1995. Broncos A 38-6 2001. Broncos H 38-17 2002. Broncos A 37-7 2006. Broncos H 37-20 2010. Cardinals H 43-13 2014. Broncos A 41-20 2018. Broncos H 45-10  DETROIT LIONS (28-35-6) 1930. Tie A 0-0	2015. Cardinals A
1970.       Cardinals       H       20-7         .       Cardinals       A       38-0         1971.       Cowboys.       H       16-13         .       Cowboys.       A       31-13         1972.       Cowboys.       A       33-24         .       Cowboys.       H       27-6         1973.       Cowboys.       A       45-10         .       Cowboys.       H       30-3         1974.       Cardinals       H       31-28         .       Cowboys.       A       17-14         1975.       Cowboys.       A       17-14         1975.       Cowboys (OT)       A       37-31         .       Cardinals       H       31-17         1976.       Cardinals       H       21-17         .       Cowboys.       A       19-14         1977.       Cowboys.       H       30-24         .       Cardinals       A       24-17         1978.       Cowboys.       A       21-12         .       Cowboys.       H       24-21         1979.       Cowboys.       H       22-21	1973. Tie H 17–17 1977. Broncos A 7–0 1989. Broncos H 37–0 1991. Broncos A 24–19 1995. Broncos A 38–6 2001. Broncos H 38–17 2002. Broncos A 37–7 2006. Broncos H 37–20 2010. Cardinals H 43–13 2014. Broncos A 41–20 2018. Broncos H 45–10  DETROIT LIONS (28–35–6) 1930. Tie A 0–0 Cardinals H 23–0 1931. Spartans. A 13–3 Cardinals H 20–19	2015. Cardinals A
1970.       Cardinals       H       .20-7          Cardinals       A       .38-0         1971.       Cowboys.       H       .16-13          Cowboys.       A       .31-13         1972.       Cowboys.       A       .32-24          Cowboys.       H       .27-6         1973.       Cowboys.       A       .45-10          Cowboys.       H       .30-3         1974.       Cardinals       H       .31-28          Cowboys.       A       .17-14         1975.       Cowboys.       A       .37-31          Cardinals       H       .31-17         1976.       Cardinals       H       .21-17          Cowboys.       A       .19-14         1977.       Cowboys.       H       .30-24          Cardinals       A       .24-17         1978.       Cowboys.       A       .21-12          Cowboys.       A       .21-12          Cowboys.       H       .22-21          Cowboys.       H       .22-21	1973. Tie H 17-17 1977. Broncos A 7-0 1989. Broncos H 37-0 1991. Broncos A 24-19 1995. Broncos A 38-6 2001. Broncos H 38-17 2002. Broncos A 37-7 2006. Broncos H 37-20 2010. Cardinals H 43-13 2014. Broncos A 41-20 2018. Broncos H 45-10  DETROIT LIONS (28-35-6)  1930. Tie A 0-0 Cardinals H 23-0 1931. Spartans A 13-3 Cardinals H 20-19 1932. Tie A 7-7	2015. Cardinals A
1970.       Cardinals       H       .20-7         .       Cardinals       A       .38-0         1971.       Cowboys       H       .16-13         .       Cowboys       A       .31-13         1972.       Cowboys       A       .33-24         .       Cowboys       H       .27-6         1973.       Cowboys       A       .45-10         .       Cowboys       H       .30-3         1974.       Cardinals       H       .31-28         .       Cowboys       A       .17-14         1975.       Cowboys       A       .17-14         1975.       Cowboys       OW Jane 1       .37-31         .       Cardinals       H       .31-17         1976.       Cardinals       H       .21-17         .       Cowboys       A       .19-14         1977.       Cowboys       H       .30-24         .       Cardinals       A       .24-17         1978.       Cowboys       H       .24-21         .       Cowboys       H       .22-21         .       Cowboys       H       .22-21 <td< td=""><td>1973. Tie H 17–17 1977. Broncos A 7–0 1989. Broncos H 37–0 1991. Broncos A 24–19 1995. Broncos A 38–6 2001. Broncos A 38–6 2001. Broncos H 37–7 2006. Broncos H 37–2 2010. Cardinals H 43–13 2014. Broncos A 41-20 2018. Broncos H 45–10  DETROIT LIONS (28–35–6)  1930. Tie A 0–0 Cardinals H 23–0 1931. Spartans A 13–3 Cardinals H 20–19 1932. Tie A 7–7 1933. Spartans A 7–6</td><td>2015. Cardinals A</td></td<>	1973. Tie H 17–17 1977. Broncos A 7–0 1989. Broncos H 37–0 1991. Broncos A 24–19 1995. Broncos A 38–6 2001. Broncos A 38–6 2001. Broncos H 37–7 2006. Broncos H 37–2 2010. Cardinals H 43–13 2014. Broncos A 41-20 2018. Broncos H 45–10  DETROIT LIONS (28–35–6)  1930. Tie A 0–0 Cardinals H 23–0 1931. Spartans A 13–3 Cardinals H 20–19 1932. Tie A 7–7 1933. Spartans A 7–6	2015. Cardinals A
1970.       Cardinals       H       .20-7         .       Cardinals       A       .38-0         1971.       Cowboys       H       .16-13         .       Cowboys       A       .31-13         1972.       Cowboys       A       .33-24         .       Cowboys       H       .27-6         1973.       Cowboys       A       .45-10         .       Cowboys       H       .30-3         1974.       Cardinals       H       .31-28         .       Cowboys       A       .17-14         1975.       Cowboys       A       .17-14         1975.       Cowboys       A       .17-14         1975.       Cowboys       A       .17-14         1976.       Cardinals       H       .31-17         1976.       Cardinals       H       .21-17         .       Cowboys       A       .19-14         1977.       Cowboys       A       .24-17         1978.       Cowboys       A       .21-12         .       Cowboys       H       .24-21         1979.       Cowboys       H       .22-21         <	1973. Tie H 17-17 1977. Broncos A 7-0 1989. Broncos H 37-0 1991. Broncos A 24-19 1995. Broncos A 38-6 2001. Broncos H 38-17 2002. Broncos A 37-7 2006. Broncos H 37-20 2010. Cardinals H 43-13 2014. Broncos A 41-20 2018. Broncos H 45-10  DETROIT LIONS (28-35-6) 1930. Tie A 0-0 Cardinals H 23-0 1931. Spartans A 13-3 Cardinals H 20-19 1932. Tie A 7-7 1933. Spartans A 7-6 1934. Lions A 6-0	2015. Cardinals A
1970.       Cardinals       H       .20-7         .       Cardinals       A       .38-0         1971.       Cowboys       H       .16-13         .       Cowboys       A       .31-13         1972.       Cowboys       A       .33-24         .       Cowboys       H       .27-6         1973.       Cowboys       A       .45-10         .       Cowboys       H       .30-3         1974.       Cardinals       H       .31-28         .       Cowboys       A       .17-14         1975.       Cowboys       A       .17-14         1975.       Cowboys       OW Jane 1       .37-31         .       Cardinals       H       .31-17         1976.       Cardinals       H       .21-17         .       Cowboys       A       .19-14         1977.       Cowboys       H       .30-24         .       Cardinals       A       .24-17         1978.       Cowboys       H       .24-21         .       Cowboys       H       .22-21         .       Cowboys       H       .22-21 <td< td=""><td>1973. Tie H 17-17 1977. Broncos A 7-0 1989. Broncos H 37-0 1991. Broncos A 24-19 1995. Broncos A 38-6 2001. Broncos H 38-17 2002. Broncos A 37-7 2006. Broncos H 37-20 2010. Cardinals H 43-13 2014. Broncos A 41-20 2018. Broncos H 45-10  DETROIT LIONS (28-35-6)  1930. Tie A 0-0 Cardinals H 23-0 1931. Spartans A 13-3 Cardinals H 20-19 1932. Tie A 7-7 1933. Spartans A 7-6 1934. Lions A 6-0 Lions H 17-13</td><td>2015. Cardinals A</td></td<>	1973. Tie H 17-17 1977. Broncos A 7-0 1989. Broncos H 37-0 1991. Broncos A 24-19 1995. Broncos A 38-6 2001. Broncos H 38-17 2002. Broncos A 37-7 2006. Broncos H 37-20 2010. Cardinals H 43-13 2014. Broncos A 41-20 2018. Broncos H 45-10  DETROIT LIONS (28-35-6)  1930. Tie A 0-0 Cardinals H 23-0 1931. Spartans A 13-3 Cardinals H 20-19 1932. Tie A 7-7 1933. Spartans A 7-6 1934. Lions A 6-0 Lions H 17-13	2015. Cardinals A
1970. Cardinals H	1973. Tie H 17-17 1977. Broncos A 7-0 1989. Broncos H 37-0 1991. Broncos A 24-19 1995. Broncos A 38-6 2001. Broncos A 38-6 2001. Broncos H 37-20 2010. Cardinals H 43-13 2014. Broncos A 41-20 2018. Broncos H 45-10  DETROIT LIONS (28-35-6)  1930. Tie A 0-0 Cardinals H 23-0 1931. Spartans A 13-3 Cardinals H 20-19 1932. Tie A 7-7 1933. Spartans A 7-6 1934. Lions A 6-0 Lions H 17-13 1935. Tie A 10-10 Lions H 7-6	2015. Cardinals A
1970.         Cardinals         H         .20-7            Cardinals         A         .38-0           1971.         Cowboys         H         .16-13            Cowboys         A         .31-13           1972.         Cowboys         A         .33-24            Cowboys         H         .27-6           1973.         Cowboys         A         .45-10            Cowboys         H         .30-3           1974.         Cardinals         H         .31-28            Cowboys         A         .17-14           1975.         Cowboys         A         .17-14           1975.         Cowboys         (OW Dy         A         .37-31            Cardinals         H         .31-17            Cowboys         A         .19-14           1976.         Cardinals         H         .21-17            Cowboys         A         .21-17            Cowboys         A         .21-12            Cowboys         A         .21-12            Cowboys	1973. Tie H 17-17 1977. Broncos A 7-0 1989. Broncos H 37-0 1991. Broncos A 24-19 1995. Broncos A 38-6 2001. Broncos H 38-17 2002. Broncos H 38-17 2006. Broncos H 37-20 2010. Cardinals H 43-13 2014. Broncos A 41-20 2018. Broncos H 45-10  DETROIT LIONS (28-35-6) 1930. Tie A 0-0 Cardinals H 23-0 1931. Spartans A 13-3 Cardinals H 20-19 1932. Tie A 7-7 1933. Spartans A 7-6 1934. Lions A 6-0 Lions H 17-13 1955. Tie A 10-10 Lions H 7-6 1936. Lions A 39-0	2015. Cardinals A
1970.         Cardinals         H         20-7           .         Cardinals         A         38-0           1971.         Cowboys         H         16-13           .         Cowboys         A         31-13           1972.         Cowboys         A         33-24           .         Cowboys         H         .27-6           1973.         Cowboys         A         45-10           .         Cowboys         H         .30-3           1974.         Cardinals         H         .31-28           .         Cowboys         A         .17-14           1975.         Cowboys         A         .17-14           1975.         Cowboys         A         .17-14           1975.         Cowboys         A         .17-14           1976.         Cardinals         H         .31-17           1976.         Cardinals         H         .21-17           .         Cowboys         A         .19-14           1977.         Cowboys         A         .19-14           1977.         Cowboys         A         .21-12           .         Cowboys         A         .21-	1973. Tie H 17-17 1977. Broncos A 7-0 1989. Broncos H 37-0 1991. Broncos A 24-19 1995. Broncos A 38-6 2001. Broncos H 38-17 2002. Broncos H 38-17 2006. Broncos H 37-20 2010. Cardinals H 43-13 2014. Broncos A 41-20 2018. Broncos H 45-10  DETROIT LIONS (28-35-6) 1930. Tie A 0-0 Cardinals H 23-0 1931. Spartans A 13-3 Cardinals H 20-19 1932. Tie A 7-7 1933. Spartans A 7-6 1934. Lions A 6-0 Lions H 17-13 1935. Tie A 10-10 Lions H 7-6 1936. Lions A 39-0 Lions A 39-0 Lions A 39-0 Lions A 39-0 Lions H 17-7	2015. Cardinals A
1970.         Cardinals         H         20-7           .         Cardinals         A         38-0           1971.         Cowboys         H         16-13           .         Cowboys         A         31-13           1972.         Cowboys         A         33-24           .         Cowboys         H         27-6           1973.         Cowboys         A         45-10           .         Cowboys         H         30-3           1974.         Cardinals         H         31-28           .         Cowboys         A         17-14           1975.         Cowboys         A         17-14           1975.         Cowboys (OT)         A         37-31           .         Cardinals         H         31-17           1976.         Cardinals         H         31-17           .         Cowboys         A         19-14           1977.         Cowboys         H         30-24           .         Cardinals         A         24-17           1978.         Cowboys         A         21-12           .         Cowboys         A         22-21 </td <td>1973. Tie H 17-17 1977. Broncos A 7-0 1989. Broncos H 37-0 1991. Broncos A 24-19 1995. Broncos A 38-6 2001. Broncos H 38-17 2002. Broncos A 37-7 2006. Broncos H 37-20 2010. Cardinals H 43-13 2014. Broncos A 41-20 2018. Broncos H 45-10  DETROIT LIONS (28-35-6)  1930. Tie A 0-0 Cardinals H 23-0 1931. Spartans A 13-3 Cardinals H 20-19 1932. Tie A 7-7 1933. Spartans A 7-6 1934. Lions A 6-0 Lions H 17-13 1935. Tie A 10-10 Lions H 7-6 1936. Lions A 39-0 Lions H 7-6 1936. Lions A 39-0 Lions H 14-7 1937. Lions H 14-7</td> <td>2015. Cardinals A</td>	1973. Tie H 17-17 1977. Broncos A 7-0 1989. Broncos H 37-0 1991. Broncos A 24-19 1995. Broncos A 38-6 2001. Broncos H 38-17 2002. Broncos A 37-7 2006. Broncos H 37-20 2010. Cardinals H 43-13 2014. Broncos A 41-20 2018. Broncos H 45-10  DETROIT LIONS (28-35-6)  1930. Tie A 0-0 Cardinals H 23-0 1931. Spartans A 13-3 Cardinals H 20-19 1932. Tie A 7-7 1933. Spartans A 7-6 1934. Lions A 6-0 Lions H 17-13 1935. Tie A 10-10 Lions H 7-6 1936. Lions A 39-0 Lions H 7-6 1936. Lions A 39-0 Lions H 14-7 1937. Lions H 14-7	2015. Cardinals A
1970.         Cardinals         H         20-7            Cardinals         A         38-0           1971.         Cowboys.         H         16-13            Cowboys.         A         31-13           1972.         Cowboys.         A         33-24            Cowboys.         H         27-6           1973.         Cowboys.         A         45-10            Cowboys.         H         30-3           1974.         Cardinals.         H         31-28            Cowboys.         A         17-14           1975.         Cowboys.         A         17-14           1975.         Cowboys.         A         17-14           1975.         Cowboys.         A         17-14           1975.         Cowboys.         A         19-14           1976.         Cardinals.         H         21-17            Cowboys.         A         19-14           1977.         Cowboys.         A         21-12            Cowboys.         A         21-12            Cowboys.         A	1973. Tie H 17-17 1977. Broncos A 7-0 1989. Broncos H 37-0 1991. Broncos A 24-19 1995. Broncos A 38-6 2001. Broncos H 38-17 2002. Broncos A 37-7 2006. Broncos H 37-20 2010. Cardinals H 43-13 2014. Broncos A 41-20 2018. Broncos H 45-10  DETROIT LIONS (28-35-6) 1930. Tie A 0-0 Cardinals H 23-0 1931. Spartans A 13-3 Cardinals H 20-19 1932. Tie A 7-7 1933. Spartans A 7-6 1934. Lions A 6-0 Lions H 17-13 1935. Tie A 10-10 Lions H 7-6 1936. Lions A 39-0 Lions H 7-6 1936. Lions A 39-0 Lions H 14-7 1937. Lions A 16-7 Lions H 16-7	2015. Cardinals A
1970.         Cardinals         H         .20-7            Cardinals         A         .38-0           1971.         Cowboys         H         .16-13            Cowboys         A         .31-13           1972.         Cowboys         A         .33-24            Cowboys         H         .27-6           1973.         Cowboys         A         .45-10            Cowboys         H         .30-3           1974.         Cardinals         H         .30-3           1974.         Cardinals         H         .31-28            Cowboys         A         .17-14           1975.         Cowboys         A         .19-14           1975.         Cowboys         A         .19-14           1977.         Cowboys         A<	1973. Tie H 17-17 1977. Broncos A 7-0 1989. Broncos H 37-0 1991. Broncos A 24-19 1995. Broncos A 38-6 2001. Broncos H 38-17 2002. Broncos A 37-7 2006. Broncos H 37-20 2010. Cardinals H 43-13 2014. Broncos A 41-20 2018. Broncos H 45-10  DETROIT LIONS (28-35-6)  1930. Tie A 0-0 Cardinals H 23-0 1931. Spartans A 13-3 Cardinals H 20-19 1932. Tie A 7-7 1933. Spartans A 7-6 1934. Lions A 6-0 Lions H 17-13 1935. Tie A 10-10 Lions H 7-6 1936. Lions A 39-0 Lions H 7-6 1936. Lions A 39-0 Lions H 14-7 1937. Lions H 14-7	2015. Cardinals A
1970.         Cardinals         H         20-7            Cardinals         A         38-0           1971.         Cowboys.         H         16-13            Cowboys.         A         31-13           1972.         Cowboys.         A         33-24            Cowboys.         H         27-6           1973.         Cowboys.         A         45-10            Cowboys.         H         30-3           1974.         Cardinals.         H         31-28            Cowboys.         A         17-14           1975.         Cowboys.         A         17-14           1975.         Cowboys.         A         17-14           1975.         Cowboys.         A         17-14           1975.         Cowboys.         A         19-14           1976.         Cardinals.         H         21-17            Cowboys.         A         19-14           1977.         Cowboys.         A         21-12            Cowboys.         A         21-12            Cowboys.         A	1973. Tie H 17-17 1977. Broncos A 7-0 1989. Broncos H 37-0 1991. Broncos A 24-19 1995. Broncos A 38-6 2001. Broncos A 38-6 2001. Broncos H 38-17 2002. Broncos A 37-7 2006. Broncos H 37-20 2010. Cardinals H 43-13 2014. Broncos A 41-20 2018. Broncos H 45-10  DETROIT LIONS (28-35-6) 1930. Tie A 0-0 Cardinals H 23-0 1931. Spartans. A 13-3 Cardinals H 20-19 1932. Tie A 7-7 1933. Spartans. A 7-6 1934. Lions A 6-0 Lions H 17-13 1935. Tie A 10-10 Lions H 7-6 1936. Lions A 39-0 Lions H 7-6 1936. Lions A 39-0 Lions H 14-7 1937. Lions A 16-7 Lions H 16-7 1938. Lions A 10-0	2015. Cardinals A
1970.         Cardinals         H         20-7           .         Cardinals         A         38-0           1971.         Cowboys.         H         16-13           .         Cowboys.         A         31-13           1972.         Cowboys.         A         33-24           .         Cowboys.         H         .27-6           1973.         Cowboys.         A         45-10           .         Cowboys.         H         .30-3           1974.         Cardinals.         H         31-28           .         Cowboys.         A         17-14           1975.         Cowboys.         A         17-14           1975.         Cowboys.         A         17-14           1975.         Cowboys.         A         17-17           1976.         Cardinals.         H         21-17           1976.         Cardinals.         H         21-17           1977.         Cowboys.         A         21-12           Cowboys.         A         21-12           Cowboys.         A         21-12           Cowboys.         A         21-12           Cowboys.	1973. Tie H 17-17 1977. Broncos A 7-0 1989. Broncos H 37-0 1991. Broncos A 24-19 1995. Broncos A 38-6 2001. Broncos H 38-17 2002. Broncos A 37-7 2006. Broncos H 37-20 2010. Cardinals H 43-13 2014. Broncos A 41-20 2018. Broncos H 45-10  DETROIT LIONS (28-35-6)  1930. Tie A 0-0 Cardinals H 23-0 1931. Spartans. A 13-3 Cardinals H 20-19 1932. Tie A 7-7 1933. Spartans. A 7-6 1934. Lions A 6-0 Lions H 17-13 1935. Tie A 10-10 Lions H 7-6 1936. Lions A 39-0 Lions H 7-6 1937. Lions H 14-7 1937. Lions H 16-7 1938. Lions A 16-7 Lions H 16-7 1938. Lions A 10-0 Lions H 16-7 1938. Lions A 10-0 Lions H 16-7 1938. Lions A 10-0 Lions H 16-7 1938. Lions A 21-13 Lions H 7-3	2015. Cardinals A
1970.         Cardinals         H         20-7            Cardinals         A         38-0           1971.         Cowboys.         H         16-13            Cowboys.         A         31-13           1972.         Cowboys.         A         33-24            Cowboys.         H         .27-6           1973.         Cowboys.         A         45-10            Cowboys.         H         .30-3           1974.         Cardinals.         H         .31-28            Cowboys.         A         .17-14           1975.         Cowboys.         A         .19-14           1975.         Cowboys.         A         .19-14           1977.         Cowboys.         A         .21-17           1977.         Cowboys.	1973. Tie H 17-17 1977. Broncos A 7-0 1989. Broncos H 37-0 1991. Broncos A 24-19 1995. Broncos A 38-6 2001. Broncos A 38-6 2001. Broncos H 38-17 2002. Broncos A 37-7 2006. Broncos H 37-20 2010. Cardinals H 43-13 2014. Broncos A 41-20 2018. Broncos H 45-10  DETROIT LIONS (28-35-6)  1930. Tie A 0-0 Cardinals H 23-0 1931. Spartans A 13-3 Cardinals H 20-19 1932. Tie A 7-7 1933. Spartans A 7-6 1934. Lions A 6-0 Lions H 17-13 1935. Tie A 10-10 Lions H 7-6 1936. Lions A 39-0 Lions H 14-7 1937. Lions A 16-7 1938. Lions A 16-7 1938. Lions A 16-7 1938. Lions A 10-0 Lions H 16-7 1938. Lions A 10-0 Lions H 7-3 1939. Lions A 10-0 Lions H 7-3 1939. Lions A 21-13 Lions H 7-3 1940. Tie H 0-0	2015. Cardinals A
1970.         Cardinals         H         20-7           .         Cardinals         A         38-0           1971.         Cowboys.         H         16-13           .         Cowboys.         A         31-13           1972.         Cowboys.         A         33-24           .         Cowboys.         H         .27-6           1973.         Cowboys.         A         45-10           .         Cowboys.         H         .30-3           1974.         Cardinals.         H         .30-3           1974.         Cardinals.         H         .31-28           .         Cowboys.         A         .17-14           1975.         Cowboys.         A         .19-14           1977.         Cowboys.         A	1973. Tie H 17-17 1977. Broncos A 7-0 1989. Broncos H 37-0 1991. Broncos A 24-19 1995. Broncos A 38-6 2001. Broncos H 38-17 2002. Broncos H 38-17 2006. Broncos H 37-20 2010. Cardinals H 43-13 2014. Broncos A 41-20 2018. Broncos H 45-10  DETROIT LIONS (28-35-6) 1930. Tie A 0-0 Cardinals H 23-0 1931. Spartans A 13-3 Cardinals H 20-19 1932. Tie A 7-7 1933. Spartans A 7-6 1934. Lions A 6-0 Lions H 17-13 1935. Tie A 10-10 Lions H 7-6 1936. Lions A 39-0 Lions H 14-7 1937. Lions A 16-7 Lions H 16-7 1938. Lions A 10-0 Lions H 16-7 1938. Lions A 10-0 Lions H 7-3 1939. Lions A 21-13 Lions H 7-3 1940. Tie H 0-0 Lions H 17-3 1940. Tie H 0-0 Lions H 17-3 1940. Tie H 0-0 Lions H 17-3 1940. Tie H 0-0 Lions H 17-3 1940. Tie H 0-0	2015. Cardinals A
1970.         Cardinals         H         .20-7            Cardinals         A         .38-0           1971.         Cowboys.         H         .16-13            Cowboys.         A         .31-13           1972.         Cowboys.         A         .33-24            Cowboys.         A         .45-10            Cowboys.         A         .45-10            Cowboys.         H         .30-3           1974.         Cardinals         H         .31-28            Cowboys.         A         .17-14           1975.         Cowboys.         A         .19-14           1976.         Cardinals	1973. Tie H 17-17 1977. Broncos A 7-0 1989. Broncos H 37-0 1991. Broncos A 24-19 1995. Broncos A 38-6 2001. Broncos H 38-17 2002. Broncos H 37-20 2010. Cardinals H 43-13 2014. Broncos A 41-20 2018. Broncos H 45-10  DETROIT LIONS (28-35-6) 1930. Tie A 0-0 Cardinals H 23-0 1931. Spartans A 13-3 Cardinals H 20-19 1932. Tie A 7-7 1933. Spartans A 7-6 1934. Lions A 6-0 Lions H 17-13 1935. Tie A 10-10 Lions H 7-6 1936. Lions A 39-0 Lions H 14-7 1937. Lions A 16-7 1938. Lions A 39-0 Lions H 14-7 1937. Lions H 16-7 1938. Lions A 10-0 Lions H 16-7 1938. Lions A 10-0 Lions H 7-3 1939. Lions A 21-13 Lions H 7-3 1940. Tie H 0-0 Lions H 17-3 1940. Tie H 0-0 Lions A 43-14 1941. Tie H 14-14	2015. Cardinals A
1970.         Cardinals         H         20-7            Cardinals         A         38-0           1971.         Cowboys.         H         16-13            Cowboys.         A         31-13           1972.         Cowboys.         A         33-24            Cowboys.         A         45-10            Cowboys.         A         45-10            Cowboys.         A         17-14           1975.         Cowboys.         A         17-14           1975.         Cowboys (OT)         A         37-31            Cardinals         H         31-17           1976.         Cardinals         H         31-17            Cowboys.         A         19-14           1977.         Cowboys.         H         30-24            Cardinals         H         21-17            Cowboys.         A         21-12            Cowboys.         A         21-12            Cowboys.         A         22-13            Cowboys.         A	1973. Tie H 17-17 1977. Broncos A 7-0 1989. Broncos H 37-0 1991. Broncos A 24-19 1995. Broncos A 38-6 2001. Broncos H 38-17 2002. Broncos A 37-7 2006. Broncos H 37-20 2010. Cardinals H 43-13 2014. Broncos A 41-20 2018. Broncos H 45-10  DETROIT LIONS (28-35-6)  1930. Tie A 0-0 . Cardinals H 23-0 1931. Spartans A 13-3 . Cardinals H 20-19 1932. Tie A 7-7 1933. Spartans A 7-6 1934. Lions A 6-0 . Lions H 17-13 1935. Tie A 10-10 . Lions H 7-6 1936. Lions A 39-0 . Lions H 14-7 1937. Lions A 39-0 . Lions H 14-7 1938. Lions A 16-7 . Lions H 16-7 1938. Lions A 16-7 . Lions H 16-7 1938. Lions A 10-0 . Lions H 7-3 1939. Lions A 10-0 . Lions H 7-3 1939. Lions A 21-13 . Lions H 7-3 1940. Tie H 0-0 . Lions H 7-3 1940. Tie H 0-0 . Lions A 43-14 1941. Tie H 14-14 . Lions A 21-3	2015. Cardinals A
1970.         Cardinals         H         .20-7            Cardinals         A         .38-0           1971.         Cowboys.         H         .16-13            Cowboys.         A         .31-13           1972.         Cowboys.         A         .33-24            Cowboys.         A         .45-10            Cowboys.         A         .45-10            Cowboys.         H         .30-3           1974.         Cardinals         H         .31-28            Cowboys.         A         .17-14           1975.         Cowboys.         A         .19-14           1976.         Cardinals	1973. Tie H 17-17 1977. Broncos A 7-0 1989. Broncos H 37-0 1991. Broncos A 24-19 1995. Broncos A 38-6 2001. Broncos H 38-17 2002. Broncos H 37-20 2010. Cardinals H 43-13 2014. Broncos A 41-20 2018. Broncos H 45-10  DETROIT LIONS (28-35-6) 1930. Tie A 0-0 Cardinals H 23-0 1931. Spartans A 13-3 Cardinals H 20-19 1932. Tie A 7-7 1933. Spartans A 7-6 1934. Lions A 6-0 Lions H 17-13 1935. Tie A 10-10 Lions H 7-6 1936. Lions A 39-0 Lions H 14-7 1937. Lions A 16-7 1938. Lions A 39-0 Lions H 14-7 1937. Lions H 16-7 1938. Lions A 10-0 Lions H 16-7 1938. Lions A 10-0 Lions H 7-3 1939. Lions A 21-13 Lions H 7-3 1940. Tie H 0-0 Lions H 17-3 1940. Tie H 0-0 Lions A 43-14 1941. Tie H 14-14	2015. Cardinals A

1027 Candinala A 1/7		
		1970 Rams A 34–13
1937 Cardinals A 14-7		
Packers A 34–13		1972 Cardinals H 24–14
1938 Packers A 28-7		1975 Rams A *35-23
Packers H 24–22		1976 Cardinals A 30-28
	JACKSONVILLE JAGUARS	
1939 Packers A 14–10	(4-2)	1979 Rams A 21–0
Packers A 27–20	2000 Jaguars A 44–10	1980 Rams H 21–13
1940 Packers A 31-6		1984 Rams H 16–13
	2005 Jaguars H 24–17	
Packers H 28–7	2009 Cardinals A 31–17	1985 Rams A 46-14
1941 Packers A 14–13	2013 Cardinals A27-14	1986 Rams H 16–10
Packers A 17–9		1987 Rams H 27-24
	2017 Cardinals H27-24	
1942 Packers H 17–13	2021 Cardinals A31-18	1988 Cardinals A 41–27
Packers A 55–24		1989 Rams A 37–14
1943 Packers H 28-7		1991 Cardinals A 24–14
Packers A 35–14		1992 Cardinals A 20-14
1945 Packers A 33–14	KANSAS CITY CHIEFS	1993 Cardinals H 38-10
1946 Packers H 19-7	(3-9-1)	1994 Rams A 14–12
Cardinals A 24-6	1970 Tie A 6–6	1996 Cardinals (OT) H 31–28
1947 Cardinals A 14-10	1974 Chiefs H 17–13	1998 Cardinals A 20-17
Cardinals H 21–20	1980 Chiefs H 21–13	2002 Rams H 27-14
1948 Cardinals A 17–7	1983 Chiefs A 38–14	Rams A 30–28
Cardinals H 42–7	1986 Cardinals H 23–14	2003 Rams A 37–13
1949 Cardinals A 39-17	1995 Chiefs H 24–3	Rams (OT) H 30-27
Cardinals H 41-21		2004 Rams A 17–10
	1998 Chiefs A 34–24	
1955 Packers A 31–14	2001 Cardinals H 24–16	Cardinals H 31–7
1956 Packers H 24–21	2002 Chiefs A 49–0	2005 Rams H 17-12
1962 Packers A 17-0	2006 Chiefs H 23–20	Cardinals A 38-28
1963 Packers H 30–7	2010 Chiefs A 31–13	2006 Rams H 16–14
1967 Packers H 31–23	2014 Cardinals H17-14	Cardinals A 34-20
1969 Packers A 45-28	2018 Chiefs A 26-14	2007 Cardinals A 34-31
1971 Tie H 16–16	2010: CINCIS	Cardinals H 48–19
1973 Packers A 25–21		2008 Cardinals A 34–13
1976 Cardinals H 29-0		Cardinals H 34–10
1982 Packers A +41–16	LOS ANGELES CHARGERS	2009 Cardinals A 21-13
1984 Packers A 24–23	(4-10)	Cardinals H 31–10
1985 Cardinals H 43–28	1971 Chargers A 20–17	2010 Cardianals A 17–13
1988 Packers H 26-17	1976 Chargers A 43–24	Rams H 19-6
1990 Packers H 24–21		
	1983 Cardinals H 44–14	2011 Cardinals (OT) H 19–13
1999 Packers A 49–24	1987 Chargers A 28–24	Cardinals A 23–20
2000 Packers H 29-3	1989 Chargers H 24–13	2012 Rams A 17-3
2003 Cardinals H 20-13		Rams H 31–17
	1992 Chargers H 27–21	
2006 Packers A 31–14	1995 Chargers A 28–25	2013 Rams A27-24
2009 Packers H 33-7	1998 Cardinals H 16-13	Cardinals H30-10
Cardinals (OT) H *51–45	2001 Cardinals A 20–17	2014 Cardinals H31-14
2012 Packers A 31–17	2002 Chargers H 23–15	Cardinals A 12-6
2015 Cardinals H 38–8	2006 Chargers A 27–20	2015 Rams H 24-22
2015 Cardinals (OT) H *26_20		Cardinals △ 27-3
2015 Cardinals (OT) H *26–20	2010 Chargers A 41–10	Cardinals A 27-3
2018 Cardinals A20-17	2010 Chargers A 41–10 2014 Cardinals H18-17	2016 Rams H17-13
2018 Cardinals A20-17 2021 Packers H24-21	2010 Chargers A 41–10	
2018 Cardinals A20-17 2021 Packers H24-21	2010 Chargers A 41–10 2014 Cardinals H18-17	2016 Rams H17-13 Cardinals A 44–6
2018 Cardinals A20-17 2021 Packers H24-21 +First Round, Super Bowl Tournament	2010 Chargers A 41–10 2014 Cardinals H18-17	2016       Rams       H       .17-13          Cardinals       A       .44-6         2017       Rams       A       .#33-0
2018 Cardinals A20-17 2021 Packers H24-21	2010 Chargers A 41–10 2014 Cardinals H18-17	2016       Rams       H       .17-13          Cardinals       A       .44-6         2017       Rams       A       .#33-0          Rams       H       .32-16
2018 Cardinals A20-17 2021 Packers H24-21 +First Round, Super Bowl Tournament	2010 Chargers	2016.       Rams       H       .17-13          Cardinals       A       .44-6         2017.       Rams       A       .#33-0          Rams       H       .32-16         2018.       Rams       A       .34-0
2018 Cardinals A20-17 2021 Packers H24-21 +First Round, Super Bowl Tournament	2010 Chargers A 41–10 2014 Cardinals H18-17	2016       Rams       H       .17-13          Cardinals       A       .44-6         2017       Rams       A       .#33-0          Rams       H       .32-16
2018 Cardinals A20-17 2021 Packers H24-21 +First Round, Super Bowl Tournament	2010 Chargers A 41–10 2014 Cardinals H 18-17 2018 Chargers A 45-10 LOS ANGELES RAMS	2016.       Rams       H       .17-13          Cardinals       A       .44-6         2017.       Rams       A       .43-0          Rams       H       .32-16         2018.       Rams       A       .34-0          Rams       H       .31-9
2018 Cardinals A 20-17 2021 Packers H 24-21 +First Round, Super Bowl Tournament *Postseason Game	2010 Chargers A 41–10 2014 Cardinals H 18-17 2018 Chargers A 45-10 LOS ANGELES RAMS (39–47–2)	2016.       Rams       H       .17-13          Cardinals       A       .44-6         2017.       Rams       A       .#33-0          Rams       H       .32-16         2018.       Rams       A       .34-0          Rams       H       .31-9         2019.       Rams       H       .34-7
2018 Cardinals A 20-17 2021 Packers H 24-21 +First Round, Super Bowl Tournament *Postseason Game  HOUSTON TEXANS	2010 Chargers A 41–10 2014 Cardinals H 18-17 2018 Chargers A 45-10 LOS ANGELES RAMS (39–47–2) 1937 Cardinals A 6–0	2016.       Rams       H       .17-13          Cardinals       A       .44-6         2017.       Rams       A       .#33-0          Rams       H       .32-16         2018.       Rams       A       .34-0          Rams       H       .31-9         2019.       Rams       H       .34-7          Rams       A       .31-24
2018 Cardinals A 20-17 2021 Packers H 24-21 +First Round, Super Bowl Tournament *Postseason Game	2010 Chargers A 41–10 2014 Cardinals H 18-17 2018 Chargers A 45-10 LOS ANGELES RAMS (39–47–2)	2016.       Rams       H       .17-13          Cardinals       A       .44-6         2017.       Rams       A       .#33-0          Rams       H       .32-16         2018.       Rams       A       .34-0          Rams       H       .31-9         2019.       Rams       H       .34-7
2018 Cardinals A 20-17 2021 Packers H 24-21 +First Round, Super Bowl Tournament *Postseason Game  HOUSTON TEXANS	2010	2016.       Rams       H       .17-13          Cardinals       A       .44-6         2017.       Rams       A       .#33-0          Rams       H       .32-16         2018.       Rams       A       .34-0          Rams       H       .31-9         2019.       Rams       H       .34-7          Rams       A       .31-24
2018 Cardinals A 20-17 2021 Packers H 24-21 +First Round, Super Bowl Tournament *Postseason Game  HOUSTON TEXANS (3-2) 2005 Texans A 30-19	2010	2016.       Rams       H       .17-13          Cardinals       A       .44-6         2017.       Rams       A       .#33-0          Rams       H       .32-16         2018.       Rams       A       .34-0          Rams       H       .31-9         2019.       Rams       H       .34-7          Rams       A       .31-24         2020.       Rams       H       .38-28          Rams       A       .18-7
2018 Cardinals A 20-17 2021 Packers H 24-21 +First Round, Super Bowl Tournament *Postseason Game  HOUSTON TEXANS (3-2) 2005. Texans A 30-19 2009 Cardinals H 28-21	2010. Chargers. A . 41–10 2014. Cardinals H . 18-17 2018. Chargers. A . 45-10 LOS ANGELES RAMS (39–47–2) 1937. Cardinals A . 6–0 Cardinals H . 13–7 1938. Cardinals A . 7–6 Cardinals H . 31–17	2016.       Rams       H       .17-13          Cardinals       A       .44-6         2017.       Rams       A       .32-16         2018.       Rams       A       .34-0          Rams       H       .31-9         2019.       Rams       H       .34-7          Rams       A       .31-24         2020.       Rams       H       .38-28          Rams       A       .18-7         2021.       Cardinals       A       .37-20
2018 Cardinals A 20-17 2021 Packers H 24-21 +First Round, Super Bowl Tournament *Postseason Game  HOUSTON TEXANS (3-2) 2005. Texans A 30-19 2009 Cardinals H 28-21 2013 Cardinals H 27-24	2010. Chargers. A . 41–10 2014. Cardinals . H . 18-17 2018. Chargers. A . 45-10 LOS ANGELES RAMS (39–47–2) 1937. Cardinals . A . 6–0 Cardinals . H . 13–7 1938. Cardinals . A . 7–6 Cardinals . H . 31–17 1939. Rams . H . 24–0	2016.       Rams       H       .17-13          Cardinals       A       .44-6         2017.       Rams       A       .43-0          Rams       H       .32-16         2018.       Rams       A       .34-0          Rams       H       .31-9         2019.       Rams       H       .34-7          Rams       A       .31-24         2020.       Rams       H       .38-28          Rams       A       .18-7         2021.       Cardinals       A       .37-20          Rams       H       .30-23
2018 Cardinals A 20-17 2021 Packers H 24-21 +First Round, Super Bowl Tournament *Postseason Game  HOUSTON TEXANS (3-2) 2005 Texans A 30-19 2009 Cardinals H 28-21 2013 Cardinals H 27-24 2017 Texans A 31-21	2010. Chargers. A 41–10 2014. Cardinals H 18–17 2018. Chargers. A 45–10  LOS ANGELES RAMS (39–47–2)  1937. Cardinals A 6–0 Cardinals H 13–7 1938. Cardinals A 7–6 Cardinals H 31–17 1939. Rams H 24–0 Rams A 14–0	2016.       Rams       H       .17-13          Cardinals       A       .44-6         2017.       Rams       A       .32-16         2018.       Rams       A       .34-0          Rams       H       .31-9         2019.       Rams       H       .34-7          Rams       A       .31-24         2020.       Rams       H       .38-28          Rams       A       .18-7         2021.       Cardinals       A       .37-20
2018 Cardinals A 20-17 2021 Packers H 24-21 +First Round, Super Bowl Tournament *Postseason Game  HOUSTON TEXANS (3-2) 2005. Texans A 30-19 2009 Cardinals H 28-21 2013 Cardinals H 27-24	2010. Chargers. A . 41–10 2014. Cardinals . H . 18-17 2018. Chargers. A . 45-10 LOS ANGELES RAMS (39–47–2) 1937. Cardinals . A . 6–0 Cardinals . H . 13–7 1938. Cardinals . A . 7–6 Cardinals . H . 31–17 1939. Rams . H . 24–0	2016.       Rams       H       .17-13          Cardinals       A       .44-6         2017.       Rams       A       .43-0          Rams       H       .32-16         2018.       Rams       A       .34-0          Rams       H       .31-9         2019.       Rams       H       .34-7          Rams       A       .31-24         2020.       Rams       H       .38-28          Rams       A       .18-7         2021.       Cardinals       A       .37-20          Rams       H       .30-23
2018 Cardinals	2010. Chargers. A 41–10 2014. Cardinals H 18-17 2018. Chargers. A 45–10  LOS ANGELES RAMS (39–47–2)  1937. Cardinals A 6–0 Cardinals H 13–7 1938. Cardinals A 7–6 Cardinals H 31–17 1939. Rams. H 24–0 Rams. A 14–0 1940. Rams. A 26–14	2016.       Rams       H       .17-13          Cardinals       A       .44-6         2017.       Rams       A       .#33-0          Rams       H       .32-16         2018.       Rams       A       .34-0          Rams       H       .31-9         2019.       Rams       H       .34-7          Rams       A       .31-24         2020.       Rams       H       .38-28          Rams       A       .18-7         2021.       Cardinals       A       .37-20          Rams       H       .30-23          Rams       H       .30-23          Rams       A       .34-11         *Postseason Game       #London
2018 Cardinals A 20-17 2021 Packers H 24-21 +First Round, Super Bowl Tournament *Postseason Game  HOUSTON TEXANS (3-2) 2005 Texans A 30-19 2009 Cardinals H 28-21 2013 Cardinals H 27-24 2017 Texans A 31-21	2010. Chargers. A 41–10 2014. Cardinals H 18-17 2018. Chargers. A 45–10  LOS ANGELES RAMS (39–47–2)  1937. Cardinals A 6–0 Cardinals H 13–7 1938. Cardinals A 7–6 Cardinals H 31–17 1939. Rams H 24–0 Rams A 14–0 1940. Rams A 26–14 Cardinals H 17–7	2016.       Rams       H       .17-13          Cardinals       A       .44-6         2017.       Rams       A       .#33-0          Rams       H       .32-16         2018.       Rams       A       .34-0          Rams       H       .34-7          Rams       H       .34-24         2020.       Rams       H       .38-28          Rams       A       18-7         2021.       Cardinals       A       .37-20          Rams       H       .30-23          Rams       H       .30-23          Rams       A       *34-11
2018 Cardinals	2010. Chargers. A 41–10 2014. Cardinals H 18–17 2018. Chargers. A 45–10  LOS ANGELES RAMS (39–47–2)  1937. Cardinals A 6–0 . Cardinals H 13–7 1938. Cardinals H 31–17 1939. Rams H 24–0 . Rams A 14–0 1940. Rams A 26–14 . Cardinals H 17–7 1941. Rams A 10–6	2016.       Rams       H       .17-13          Cardinals       A       .44-6         2017.       Rams       A       .#33-0          Rams       H       .32-16         2018.       Rams       A       .34-0          Rams       H       .31-9         2019.       Rams       H       .34-7          Rams       A       .31-24         2020.       Rams       H       .38-28          Rams       A       .18-7         2021.       Cardinals       A       .37-20          Rams       H       .30-23          Rams       H       .30-23          Rams       A       *34-11         *Postseason Game       #London
2018 Cardinals	2010. Chargers. A 41–10 2014. Cardinals H 18-17 2018. Chargers. A 45–10  LOS ANGELES RAMS (39–47–2)  1937. Cardinals A 6–0 Cardinals H 13–7 1938. Cardinals A 7–6 Cardinals H 31–17 1939. Rams H 24–0 Rams A 14–0 1940. Rams A 26–14 Cardinals H 17–7	2016. Rams H 17-13 Cardinals A 44-6 2017. Rams A #33-0 Rams H 32-16 2018. Rams A 34-0 Rams H 31-9 2019. Rams H 34-7 Rams A 31-24 2020. Rams A 31-24 2020. Rams A 18-7 Rams A 18-7 Rams A 18-7 Rams A 18-7 2021. Cardinals A 37-20 Rams H 30-23 Rams A *34-11 *Postseason Game #London
2018 Cardinals	2010. Chargers. A 41–10 2014. Cardinals H 18-17 2018. Chargers. A 45–10  LOS ANGELES RAMS (39–47–2)  1937. Cardinals A 6–0 Cardinals H 13–7 1938. Cardinals A 7–6 Cardinals H 31–17 1939. Rams H 24–0 Rams A 14–0 1940. Rams A 26–14 Cardinals H 17–7 1941. Rams A 10–6 Cardinals H 7–0	2016. Rams H 17-13 Cardinals A 44-6 2017. Rams A #33-0 Rams H 32-16 2018. Rams A 34-0 Rams H 31-9 2019. Rams H 34-7 Rams A 31-24 2020. Rams A 31-24 2020. Rams A 18-7 Rams A 18-7 Rams A 18-7 Rams A 18-7 2021. Cardinals A 37-20 Rams H 30-23 Rams A *34-11 *Postseason Game #London
2018 Cardinals	2010. Chargers. A 41–10 2014. Cardinals H 18–17 2018. Chargers. A 45–10  LOS ANGELES RAMS (39–47–2)  1937. Cardinals A 6–0 Cardinals H 13–7 1938. Cardinals A 7–6 Cardinals H 31–17 1939. Rams H 24–0 Rams A 14–0 1940. Rams A 26–14 Cardinals H 17–7 1941. Rams A 10–6 Cardinals H 7–0 1942. Cardinals H 7–0	2016. Rams H 17-13 Cardinals A 44-6 2017. Rams A #33-0 Rams H 32-16 2018. Rams A 34-0 Rams H 31-9 2019. Rams H 34-7 Rams A 31-24 2020. Rams H 38-28 Rams A 18-7 2021. Cardinals A 37-20 Rams H 30-23 Rams A *34-11 *Postseason Game #London
2018. Cardinals	2010. Chargers. A 41–10 2014. Cardinals H 18-17 2018. Chargers. A 45–10  LOS ANGELES RAMS (39–47–2)  1937. Cardinals A 6–0 Cardinals H 13–7 1938. Cardinals A 7–6 Cardinals H 31–17 1939. Rams H 24–0 Rams A 14–0 1940. Rams A 14–0 1941. Rams A 10–6 Cardinals H 17–7 1941. Rams A 10–6 Cardinals H 7–0 1942. Cardinals H 7–0 1942. Cardinals H 7–0 1942. Cardinals H 7–0 1942. Cardinals H 7–0 1942. Cardinals H 7–0 1942. Cardinals H 7–0 1942. Cardinals H 7–0 1942. Cardinals H 7–0	2016. Rams H 17-13 Cardinals A 44-6 2017. Rams A #33-0 Rams H 32-16 2018. Rams A 34-0 Rams H 31-9 2019. Rams H 34-7 Rams A 31-24 2020. Rams H 38-28 Rams A 18-7 2021. Cardinals A 37-20 Rams H 30-23 Rams A *34-11 *Postseason Game #London  LAS VEGAS RAIDERS (4-6)
2018 Cardinals	2010. Chargers. A 41–10 2014. Cardinals H 18–17 2018. Chargers. A 45–10  LOS ANGELES RAMS (39–47–2)  1937. Cardinals A 6–0 Cardinals H 13–7 1938. Cardinals A 7–6 Cardinals H 31–17 1939. Rams H 24–0 Rams A 14–0 1940. Rams A 26–14 Cardinals H 17–7 1941. Rams A 10–6 Cardinals H 7–0 1942. Cardinals H 7–0	2016. Rams H 17-13 Cardinals A 44-6 2017. Rams A #33-0 Rams H 32-16 2018. Rams A 34-0 Rams H 31-9 2019. Rams H 34-7 Rams A 31-24 2020. Rams H 38-28 Rams A 18-7 2021. Cardinals A 37-20 Rams H 30-23 Rams A *34-11 *Postseason Game #London
2018. Cardinals	2010. Chargers. A 41–10 2014. Cardinals H 18-17 2018. Chargers. A 45–10  LOS ANGELES RAMS (39–47–2)  1937. Cardinals A 6–0 Cardinals H 13–7 1938. Cardinals A 7–6 Cardinals H 31–17 1939. Rams H 24–0 Rams A 14–0 1940. Rams A 14–0 1941. Rams A 10–6 Cardinals H 17–7 1941. Rams A 10–6 Cardinals H 7–0 1942. Cardinals H 7–0 1942. Cardinals H 7–0 1942. Cardinals H 7–0 1942. Cardinals H 7–0 1942. Cardinals H 7–0 1942. Cardinals H 7–0 1942. Cardinals H 7–0 1942. Cardinals H 7–0	2016. Rams H 17-13 Cardinals A 44-6 2017. Rams A #33-0 Rams H 32-16 2018. Rams A 34-0 Rams H 31-9 2019. Rams H 34-7 Rams A 31-24 2020. Rams H 38-28 Rams A 18-7 2021. Cardinals A 37-20 Rams H 30-23 Rams A *34-11 *Postseason Game #London  LAS VEGAS RAIDERS (4-6)
2018. Cardinals	2010. Chargers. A 41–10 2014. Cardinals H 18-17 2018. Chargers. A 45–10  LOS ANGELES RAMS (39–47–2)  1937. Cardinals A 6–0 . Cardinals H 13–7 1938. Cardinals H 31–17 1939. Rams H 24–0 . Rams A 14–0 1940. Rams A 26–14 . Cardinals H 17–7 1941. Rams A 10–6 . Cardinals H 7–0 1942. Cardinals H 7–0 1942. Cardinals H 7–0 1942. Cardinals H 7–0 1942. Cardinals H 7–0 1945. Rams A 7–3 1945. Rams A 21–0 . Rams A 21–0 . Rams A 21–0 . Rams A 21–0 . Rams A 35–21	2016. Rams H 17-13 Cardinals A 44-6 2017. Rams A #33-0 Rams H 32-16 2018. Rams A 34-0 Rams H 31-9 2019. Rams H 34-7 Rams A 31-24 2020. Rams H 38-28 Rams A 18-7 2021. Cardinals A 37-20 Rams A 18-7 2021. Cardinals A 37-20 Rams H 30-23 Rams A *34-11 *Postseason Game #London  LAS VEGAS RAIDERS (4-6) 1973. Raiders H 17-10 1983. Cardinals A 34-24
2018 Cardinals	2010.   Chargers	2016. Rams H 17-13 Cardinals A 44-6 2017. Rams A #33-0 Rams H 32-16 2018. Rams A 34-0 Rams H 31-9 2019. Rams H 34-7 Rams A 31-24 2020. Rams A 31-24 2020. Rams A 18-7 2021. Cardinals A 37-20 Rams H 30-23 Rams A 18-7 2021. Cardinals A 37-20 Rams H 30-23 Rams H 30-23 Rams A 18-7 2021. Cardinals A 34-21 *Postseason Game #London  **LAS VEGAS RAIDERS (4-6) 1973. Raiders. H 17-10 1983. Cardinals A 34-24 1989. Raiders. A 16-14
2018 Cardinals	2010. Chargers. A 41–10 2014. Cardinals H 18–17 2018. Chargers. A 45–10  LOS ANGELES RAMS (39–47–2)  1937. Cardinals A 6–0 . Cardinals H 13–7 1938. Cardinals A 7–6 . Cardinals H 31–17 1939. Rams. H 24–0 . Rams. A 14–0 1940. Rams. A 26–14 . Cardinals H 17–7 1941. Rams. A 10–6 . Cardinals H 7–0 1942. Cardinals H 7–0 1942. Cardinals H 7–0 . Rams. A 21–0 . Rams. A 21–0 . Rams. A 21–0 . Rams. H 35–21 1946. Cardinals H 34–10 . Rams. H 35–21 1946. Cardinals H 34–10 . Rams. A 17–14	2016. Rams H 17-13 Cardinals A 44-6 2017. Rams A #33-0 Rams H 32-16 2018. Rams A 34-0 Rams H 31-9 2019. Rams H 34-7 Rams A 31-24 2020. Rams A 31-24 2020. Rams H 38-28 Rams A 18-7 2021. Cardinals A 37-20 Rams H 30-23 Rams H 30-23 Rams H 30-23 Rams A *34-11 *Postseason Game #London  **Postseason Game #London  **LAS VEGAS RAIDERS (4-6)  1973. Raiders H 17-10 1983. Cardinals A 34-24 1989. Raiders A 16-14 1998. Raiders H 23-20
2018 Cardinals	2010.   Chargers	2016. Rams H 17-13 Cardinals A 44-6 2017. Rams A #33-0 Rams H 32-16 2018. Rams A 34-0 Rams H 31-9 2019. Rams H 34-7 Rams A 31-24 2020. Rams A 31-24 2020. Rams A 18-7 2021. Cardinals A 37-20 Rams H 30-23 Rams A 18-7 2021. Cardinals A 37-20 Rams H 30-23 Rams H 30-23 Rams A 18-7 2021. Cardinals A 34-21 *Postseason Game #London  **LAS VEGAS RAIDERS (4-6) 1973. Raiders. H 17-10 1983. Cardinals A 34-24 1989. Raiders. A 16-14
2018. Cardinals . A20-17 2021. Packers . H24-21 +First Round, Super Bowl Tournament *Postseason Game  HOUSTON TEXANS (3-2) 2005. Texans . A . 30-19 2009. Cardinals . H . 28-21 2013. Cardinals . H27-24 2017. Texans . A31-21 2021. Cardinals . H31-5  INDIANAPOLIS COLTS (8-9)  1961. Colts . A . 16-0 1964. Colts . A . 47-27 1968. Colts . A . 27-0 1972. Cardinals . A . 10-3 1976. Cardinals . H . 24-17	2010. Chargers. A 41–10 2014. Cardinals H 18–17 2018. Chargers. A 45–10  LOS ANGELES RAMS (39–47–2)  1937. Cardinals A 6–0 Cardinals H 13–7 1938. Cardinals A 7–6 Cardinals H 31–17 1939. Rams. H 24–0 Rams. A 14–0 1940. Rams. A 26–14 Cardinals H 17–7 1941. Rams. A 10–6 Cardinals H 7–0 1942. Cardinals H 7–0 1942. Cardinals H 7–0 Rams. A 21–0 Rams. A 21–0 Rams. H 35–21 1946. Cardinals H 34–10 Rams. H 35–21 1946. Cardinals H 34–10 Rams. A 17–14 1947. Rams. A 27–7	2016. Rams H 17-13 Cardinals A 44-6 2017. Rams A #33-0 Rams H 32-16 2018. Rams A 34-0 Rams H 31-9 2019. Rams H 34-7 Rams A 31-24 2020. Rams H 38-28 Rams A 18-7 2021. Cardinals A 37-20 Rams A 18-7 2021. Cardinals A 37-20 Rams H 30-23 Rams H 30-23 Rams A 14-11 *Postseason Game #London  LAS VEGAS RAIDERS (4-6) 1973. Raiders H 17-10 1983. Cardinals A 34-24 1989. Raiders A 16-14 1998. Raiders H 23-20 2001. Cardinals (0T) A 34-31
2018. Cardinals . A20-17 2021. Packers . H24-21 +First Round, Super Bowl Tournament *Postseason Game  HOUSTON TEXANS (3-2) 2005. Texans . A . 30-19 2009. Cardinals . H . 28-21 2013. Cardinals . H27-24 2017. Texans . A31-21 2021. Cardinals . H31-5  INDIANAPOLIS COLTS (8-9)  1961. Colts . A . 16-0 1964. Colts . A . 47-27 1968. Colts . A . 27-0 1972. Cardinals . A . 10-3 1976. Cardinals . H . 24-17 1978. Colts . H . 30-17	2010. Chargers. A 41–10 2014. Cardinals H 18-17 2018. Chargers. A 45–10  LOS ANGELES RAMS (39–47–2)  1937. Cardinals A 6–0 Cardinals H 13–7 1938. Cardinals A 7–6 Cardinals H 31–17 1939. Rams H 24–0 Rams A 14–0 1940. Rams A 26–14 Cardinals H 17–7 1941. Rams A 10–6 Cardinals H 7–0 1942. Cardinals H 7–0 1942. Cardinals H 7–0 1945. Rams A 21–0 Rams A 21–0 Rams A 21–0 Rams A 21–0 Rams A 21–0 Rams A 21–0 Rams A 21–0 Rams A 21–0 Rams A 21–0 Rams A 21–0 Rams A 21–0 Rams A 21–0 Rams A 21–0 Rams A 27–7 Cardinals H 34–10 Rams A 17–14	2016. Rams H 17-13 Cardinals A 44-6 2017. Rams A #33-0 Rams H 32-16 2018. Rams A 34-0 Rams H 31-9 2019. Rams H 34-7 Rams A 31-24 2020. Rams H 38-28 Rams A 18-7 2021. Cardinals A 37-20 Rams A 18-7 2021. Cardinals A 37-20 Rams H 30-23 Rams H 30-23 Rams A *34-11 *Postseason Game #London  LAS VEGAS RAIDERS (4-6)  1973. Raiders H 17-10 1983. Cardinals A 34-24 1989. Raiders H 23-20 2001. Cardinals (0T) A 34-31 2002. Raiders H 41-20
2018. Cardinals . A20-17 2021. Packers . H24-21 +First Round, Super Bowl Tournament *Postseason Game  HOUSTON TEXANS (3-2) 2005. Texans . A . 30-19 2009. Cardinals . H . 28-21 2013. Cardinals . H27-24 2017. Texans . A31-21 2021. Cardinals . H31-5  INDIANAPOLIS COLTS (8-9)  1961. Colts . A . 16-0 1964. Colts . A . 47-27 1968. Colts . A . 27-0 1972. Cardinals . A . 10-3 1976. Cardinals . A . 10-3 1976. Cardinals . H . 24-17 1978. Colts . H . 30-17 1980. Cardinals . A . 17-10	2010. Chargers. A 41–10 2014. Cardinals H 18–17 2018. Chargers. A 45–10  LOS ANGELES RAMS (39–47–2)  1937. Cardinals A 6–0 Cardinals H 13–7 1938. Cardinals H 31–17 1939. Rams H 24–0 Rams A 14–0 1940. Rams A 26–14 Cardinals H 17–7 1941. Rams A 10–6 Cardinals H 7–0 1942. Cardinals H 7–0 1942. Cardinals H 7–0 1942. Cardinals H 7–0 1943. Rams A 7–3 1944. Rams A 7–3 1945. Rams A 7–3 1946. Cardinals H 36–21 1946. Cardinals H 34–10 Rams A 7–1 1946. Cardinals H 34–10 Rams A 17–14 1947. Rams A 27–7 Cardinals H 17–10 1948. Cardinals H 17–10	2016. Rams H 17-13 Cardinals A 44-6 2017. Rams A #33-0 Rams H 32-16 2018. Rams A 34-0 Rams H 31-9 2019. Rams H 34-7 Rams A 31-24 2020. Rams H 38-28 Rams A 18-7 2021. Cardinals A 37-20 Rams H 30-23 Rams H 30-23 Rams H 30-23 Rams A 18-7 2021. Cardinals A 37-20 Rams H 30-23 Rams A 18-7 2021. Cardinals A 34-11 *Postseason Game #London  **Postseason Game #London  LAS VEGAS RAIDERS (4-6) 1973. Raiders H 17-10 1983. Cardinals A 34-24 1989. Raiders A 16-14 1998. Raiders H 23-20 2001. Cardinals (0T) A 34-31 2002. Raiders H 41-20 2006. Raiders H 41-20
2018. Cardinals . A20-17 2021. Packers . H24-21 +First Round, Super Bowl Tournament *Postseason Game  HOUSTON TEXANS (3-2) 2005. Texans . A . 30-19 2009. Cardinals . H . 28-21 2013. Cardinals . H27-24 2017. Texans . A31-21 2021. Cardinals . H31-5  INDIANAPOLIS COLTS (8-9)  1961. Colts . A16-0 1964. Colts . A47-27 1968. Colts . A27-0 1972. Cardinals . A10-3 1976. Cardinals . H24-17 1978. Colts . H . 30-17 1980. Cardinals . A17-10 1981. Cardinals . A35-24	2010.   Chargers	2016. Rams H 17-13 Cardinals A 44-6 2017. Rams A #33-0 Rams H 32-16 2018. Rams A 34-0 Rams H 31-9 2019. Rams H 34-7 Rams A 31-24 2020. Rams A 31-24 2020. Rams H 38-28 Rams A 18-7 2021. Cardinals A 37-20 Rams A 18-7 2021. Cardinals A 37-20 Rams H 30-23 Rams A *34-11 *Postseason Game #London  **LAS VEGAS RAIDERS (4-6) 1973. Raiders H 17-10 1983. Cardinals A 34-24 1989. Raiders H 16-14 1998. Raiders H 23-20 2001. Cardinals (0T) A 34-31 2002. Raiders H 41-20 2006. Raiders A 22-9 2010. Cardinals H 24-23
2018. Cardinals . A20-17 2021. Packers . H24-21 +First Round, Super Bowl Tournament *Postseason Game  HOUSTON TEXANS (3-2) 2005. Texans . A . 30-19 2009. Cardinals . H . 28-21 2013. Cardinals . H27-24 2017. Texans . A31-21 2021. Cardinals . H31-5  INDIANAPOLIS COLTS (8-9)  1961. Colts . A . 16-0 1964. Colts . A . 47-27 1968. Colts . A . 27-0 1972. Cardinals . A . 10-3 1976. Cardinals . A . 10-3 1976. Cardinals . H . 24-17 1978. Colts . H . 30-17 1980. Cardinals . A . 17-10	2010. Chargers. A 41–10 2014. Cardinals H 18–17 2018. Chargers. A 45–10  LOS ANGELES RAMS (39–47–2)  1937. Cardinals A 6–0 Cardinals H 13–7 1938. Cardinals H 31–17 1939. Rams H 24–0 Rams A 14–0 1940. Rams A 26–14 Cardinals H 17–7 1941. Rams A 10–6 Cardinals H 7–0 1942. Cardinals H 7–0 1942. Cardinals H 7–0 1942. Cardinals H 7–0 1943. Rams A 7–3 1944. Rams A 7–3 1945. Rams A 7–3 1946. Cardinals H 36–21 1946. Cardinals H 34–10 Rams A 7–1 1946. Cardinals H 34–10 Rams A 17–14 1947. Rams A 27–7 Cardinals H 17–10 1948. Cardinals H 17–10	2016. Rams H 17-13 Cardinals A 44-6 2017. Rams A #33-0 Rams H 32-16 2018. Rams A 34-0 Rams H 31-9 2019. Rams H 34-7 Rams A 31-24 2020. Rams H 38-28 Rams A 18-7 2021. Cardinals A 37-20 Rams H 30-23 Rams H 30-23 Rams H 30-23 Rams A 18-7 2021. Cardinals A 37-20 Rams H 30-23 Rams A 18-7 2021. Cardinals A 34-11 *Postseason Game #London  **Postseason Game #London  LAS VEGAS RAIDERS (4-6) 1973. Raiders H 17-10 1983. Cardinals A 34-24 1989. Raiders A 16-14 1998. Raiders H 23-20 2001. Cardinals (0T) A 34-31 2002. Raiders H 41-20 2006. Raiders H 41-20
2018. Cardinals . A20-17 2021. Packers . H24-21 +First Round, Super Bowl Tournament *Postseason Game  HOUSTON TEXANS (3-2) 2005. Texans . A . 30-19 2009. Cardinals . H . 28-21 2013. Cardinals . H27-24 2017. Texans . A . 31-21 2021. Cardinals . H31-5  INDIANAPOLIS COLTS (8-9)  1961. Colts . A16-0 1964. Colts . A27-0 1972. Cardinals . A27-0 1972. Cardinals . H24-17 1978. Colts . A10-3 1976. Cardinals . H24-17 1978. Cots . H30-17 1980. Cardinals . A17-10 1981. Cardinals . A35-24 1984. Cardinals . A34-33	2010.   Chargers	2016. Rams H 17-13 Cardinals A 44-6 2017. Rams A #33-0 Rams H 32-16 2018. Rams A 34-0 Rams H 31-9 2019. Rams H 34-7 Rams A 31-24 2020. Rams H 38-28 Rams A 18-7 2021. Cardinals A 37-20 Rams A 18-7 2021. Cardinals A 37-20 Rams A 18-7 2021. Cardinals A 37-20 Rams A 18-7 2021. Cardinals A 37-20 Rams A 34-11 *Postseason Game #London  LAS VEGAS RAIDERS (4-6) 1973. Raiders H 17-10 1983. Cardinals A 34-24 1989. Raiders A 16-14 1998. Raiders H 23-20 2001. Cardinals (0T) A 34-31 2002. Raiders H 23-20 2006. Raiders A 22-9 2010. Cardinals H 24-23 2014. Cardinals A 24-13
2018. Cardinals . A20-17 2021. Packers . H24-21 +First Round, Super Bowl Tournament *Postseason Game  HOUSTON TEXANS (3-2) 2005. Texans . A . 30-19 2009. Cardinals . H . 28-21 2013. Cardinals . H27-24 2017. Texans . A . 31-21 2021. Cardinals . H31-5  INDIANAPOLIS COLTS (8-9)  1961. Colts . A . 16-0 1964. Colts . A . 47-27 1968. Colts . A . 47-27 1968. Colts . A . 27-0 1972. Cardinals . A . 10-3 1976. Cardinals . H . 24-17 1978. Colts . H . 30-17 1980. Cardinals . A . 17-10 1981. Cardinals . A . 35-24 1984. Cardinals . A . 35-24 1984. Cardinals . A . 34-33 1990. Cardinals . H . 20-17	2010.   Chargers	2016. Rams H 17-13 Cardinals A 44-6 2017. Rams A #33-0 Rams H 32-16 2018. Rams A 34-0 Rams H 31-9 2019. Rams H 34-7 Rams A 31-24 2020. Rams A 31-24 2020. Rams H 38-28 Rams A 18-7 2021. Cardinals A 37-20 Rams A 18-7 2021. Cardinals A 37-20 Rams H 30-23 Rams A *34-11 *Postseason Game #London  **LAS VEGAS RAIDERS (4-6) 1973. Raiders H 17-10 1983. Cardinals A 34-24 1989. Raiders H 16-14 1998. Raiders H 23-20 2001. Cardinals (0T) A 34-31 2002. Raiders H 41-20 2006. Raiders A 22-9 2010. Cardinals H 24-23
2018. Cardinals . A20-17 2021. Packers . H24-21 +First Round, Super Bowl Tournament *Postseason Game  HOUSTON TEXANS (3-2) 2005. Texans . A . 30-19 2009. Cardinals . H . 28-21 2013. Cardinals . H27-24 2017. Texans . A31-21 2021. Cardinals . H31-5  INDIANAPOLIS COLTS (8-9)  1961. Colts . A . 16-0 1964. Colts . A27-0 1972. Cardinals . A10-3 1976. Cardinals . H24-17 1978. Colts . H30-17 1980. Cardinals . A17-10 1981. Cardinals . A35-24 1984. Cardinals . A35-24 1984. Cardinals . A34-33 1990. Cardinals . H . 20-17 1992. Colts . A . 16-13	2010.   Chargers	2016. Rams H 17-13 Cardinals A 44-6 2017. Rams A #33-0 Rams H 32-16 2018. Rams A 34-0 Rams H 31-9 2019. Rams H 34-7 Rams A 31-24 2020. Rams H 38-28 Rams A 18-7 2021. Cardinals A 37-20 Rams A 18-7 2021. Cardinals A 37-20 Rams A 18-7 2021. Cardinals A 37-20 Rams A 18-7 2021. Cardinals A 37-20 Rams A 34-11 *Postseason Game #London  LAS VEGAS RAIDERS (4-6) 1973. Raiders H 17-10 1983. Cardinals A 34-24 1989. Raiders A 16-14 1998. Raiders H 23-20 2001. Cardinals (0T) A 34-31 2002. Raiders H 23-20 2006. Raiders A 22-9 2010. Cardinals H 24-23 2014. Cardinals A 24-13
2018. Cardinals . A20-17 2021. Packers . H24-21 +First Round, Super Bowl Tournament *Postseason Game  HOUSTON TEXANS (3-2) 2005. Texans . A . 30-19 2009. Cardinals . H . 28-21 2013. Cardinals . H27-24 2017. Texans . A . 31-21 2021. Cardinals . H31-5  INDIANAPOLIS COLTS (8-9)  1961. Colts . A . 16-0 1964. Colts . A . 47-27 1968. Colts . A . 47-27 1968. Colts . A . 27-0 1972. Cardinals . A . 10-3 1976. Cardinals . H . 24-17 1978. Colts . H . 30-17 1980. Cardinals . A . 17-10 1981. Cardinals . A . 35-24 1984. Cardinals . A . 35-24 1984. Cardinals . A . 34-33 1990. Cardinals . H . 20-17	2010.   Chargers	2016. Rams H 17-13 Cardinals A 44-6 2017. Rams A #33-0 Rams H 32-16 2018. Rams A 34-0 Rams H 31-9 2019. Rams H 34-7 Rams A 31-24 2020. Rams H 38-28 Rams A 18-7 2021. Cardinals A 37-20 Rams A 18-7 2021. Cardinals A 37-20 Rams A 18-7 2021. Cardinals A 37-20 Rams A 18-7 2021. Cardinals A 37-20 Rams A 34-11 *Postseason Game #London  LAS VEGAS RAIDERS (4-6) 1973. Raiders H 17-10 1983. Cardinals A 34-24 1989. Raiders A 16-14 1998. Raiders H 23-20 2001. Cardinals (0T) A 34-31 2002. Raiders H 23-20 2006. Raiders A 22-9 2010. Cardinals H 24-23 2014. Cardinals A 24-13
2018. Cardinals . A20-17 2021. Packers . H24-21 +First Round, Super Bowl Tournament *Postseason Game  HOUSTON TEXANS (3-2) 2005. Texans . A . 30-19 2009. Cardinals . H . 28-21 2013. Cardinals . H27-24 2017. Texans . A31-21 2021. Cardinals . H31-5  INDIANAPOLIS COLTS (8-9)  1961. Colts . A . 16-0 1964. Colts . A27-0 1972. Cardinals . A10-3 1976. Cardinals . H . 24-17 1978. Colts . H . 30-17 1980. Cardinals . A17-10 1981. Cardinals . A35-24 1984. Cardinals . A35-24 1984. Cardinals . A35-24 1984. Cardinals . A34-33 1990. Cardinals . A34-33 1990. Cardinals . H . 20-17 1992. Colts . A16-13 1996. Colts . A16-13	2010.   Chargers	2016. Rams H 17-13 Cardinals A 44-6 2017. Rams A #33-0 Rams H 32-16 2018. Rams A 34-0 Rams H 31-9 2019. Rams H 34-7 Rams A 31-24 2020. Rams H 38-28 Rams A 18-7 2021. Cardinals A 37-20 Rams A 18-7 2021. Cardinals A 37-20 Rams A 18-7 2021. Cardinals A 37-20 Rams A 18-7 2021. Cardinals A 37-20 Rams A 34-11 *Postseason Game #London  LAS VEGAS RAIDERS (4-6) 1973. Raiders H 17-10 1983. Cardinals A 34-24 1989. Raiders A 16-14 1998. Raiders H 23-20 2001. Cardinals (0T) A 34-31 2002. Raiders H 23-20 2006. Raiders A 22-9 2010. Cardinals H 24-23 2014. Cardinals A 24-13
2018. Cardinals . A20-17 2021. Packers . H24-21 +First Round, Super Bowl Tournament *Postseason Game  HOUSTON TEXANS (3-2) 2005. Texans . A . 30-19 2009. Cardinals . H . 28-21 2013. Cardinals . H27-24 2017. Texans . A31-21 2021. Cardinals . H31-5  INDIANAPOLIS COLTS (8-9)  1961. Colts . A16-0 1964. Colts . A27-0 1972. Cardinals . A10-3 1976. Cardinals . H24-17 1978. Colts . H . 30-17 1980. Cardinals . H24-17 1978. Colts . H30-17 1981. Cardinals . A35-24 1984. Cardinals . A35-24 1984. Cardinals . A34-33 1990. Cardinals . H20-17 1992. Colts . A36-13 1996. Colts . A20-13 2005. Colts . A20-13	2010.   Chargers	2016. Rams H 17-13 Cardinals A 44-6 2017. Rams A #33-0 Rams H 32-16 2018. Rams A 34-0 Rams H 31-9 2019. Rams H 34-7 Rams A 31-24 2020. Rams H 38-28 Rams A 18-7 2021. Cardinals A 37-20 Rams A 18-7 2021. Cardinals H 30-23 Rams A *34-11 *Postseason Game #London  LAS VEGAS RAIDERS (4-6) 1973. Raiders H 17-10 1983. Cardinals A 34-24 1989. Raiders A 16-14 1998. Raiders A 16-14 1998. Raiders H 23-20 2001. Cardinals (0T) A 34-31 2002. Raiders H 23-20 2006. Raiders A 22-9 2010. Cardinals H 24-23 2014. Cardinals A 24-13 2018. Raiders H 23-21
2018. Cardinals A20-17 2021. Packers H24-21 +First Round, Super Bowl Tournament *Postseason Game  HOUSTON TEXANS (3-2)  2005. Texans A . 30-19 2009. Cardinals H28-21 2013. Cardinals H27-24 2017. Texans A31-21 2021. Cardinals H31-5  INDIANAPOLIS COLTS (8-9)  1961. Colts A16-0 1964. Colts A27-0 1972. Cardinals H24-17 1978. Colts A27-0 1972. Cardinals H24-17 1978. Colts H30-17 1980. Cardinals A17-10 1981. Cardinals A35-24 1984. Cardinals A35-24 1984. Cardinals A35-24 1984. Cardinals A34-33 1990. Cardinals H20-17 1992. Colts A16-13 1996. Colts A20-13 2005. Colts A20-13 2005. Colts A17-13 2009. Colts A17-13	2010.   Chargers	2016. Rams H 17-13 Cardinals A 44-6 2017. Rams A #33-0 Rams H 32-16 2018. Rams A 34-0 Rams H 31-9 2019. Rams H 34-7 Rams A 31-24 2020. Rams H 38-28 Rams A 18-7 2021. Cardinals A 37-20 Rams A 18-7 2021. Cardinals A 37-20 Rams A 18-7 2021. Cardinals A 37-20 Rams A 18-7 2021. Cardinals A 37-20 Rams A 18-7 2021. Cardinals A 34-21  **Postseason Game #London  **LAS VEGAS RAIDERS (4-6)  1973. Raiders. H 17-10 1983. Cardinals A 34-24 1989. Raiders. A 16-14 1998. Raiders. H 23-20 2001. Cardinals (0T) A 34-31 2002. Raiders. H 23-20 2006. Raiders. H 24-23 2014. Cardinals H 24-23 2014. Cardinals A 24-13 2018. Raiders. H 23-21
2018. Cardinals . A20-17 2021. Packers . H24-21 +First Round, Super Bowl Tournament *Postseason Game  HOUSTON TEXANS (3-2) 2005. Texans . A . 30-19 2009. Cardinals . H . 28-21 2013. Cardinals . H27-24 2017. Texans . A31-21 2021. Cardinals . H31-5  INDIANAPOLIS COLTS (8-9)  1961. Colts . A16-0 1964. Colts . A27-0 1972. Cardinals . A10-3 1976. Cardinals . H24-17 1978. Colts . H . 30-17 1980. Cardinals . H24-17 1978. Colts . H30-17 1981. Cardinals . A35-24 1984. Cardinals . A35-24 1984. Cardinals . A34-33 1990. Cardinals . H20-17 1992. Colts . A36-13 1996. Colts . A20-13 2005. Colts . A20-13	2010.   Chargers	2016. Rams H 17-13 Cardinals A 44-6 2017. Rams A #33-0 Rams H 32-16 2018. Rams A 34-0 Rams H 31-9 2019. Rams H 34-7 Rams A 31-24 2020. Rams H 38-28 Rams A 18-7 2021. Cardinals A 37-20 Rams H 30-23 Rams A *34-11 *Postseason Game #London  LAS VEGAS RAIDERS (4-6) 1973. Raiders H 17-10 1983. Cardinals A 34-24 1989. Raiders A 16-14 1998. Raiders A 16-14 1998. Raiders H 23-20 2001. Cardinals (0T) A 34-31 2002. Raiders H 23-20 2006. Raiders H 24-23 2014. Cardinals A 24-13 2018. Raiders H 24-23
2018. Cardinals A20-17 2021. Packers H24-21 +First Round, Super Bowl Tournament *Postseason Game  HOUSTON TEXANS (3-2) 2005. Texans A . 30-19 2009. Cardinals H . 28-21 2013. Cardinals H27-24 2017. Texans A . 31-21 2021. Cardinals H31-5  INDIANAPOLIS COLTS (8-9)  1961. Colts A . 16-0 1964. Colts A27-0 1972. Cardinals A . 10-3 1976. Cardinals H . 24-17 1978. Colts H . 30-17 1980. Cardinals A . 17-10 1981. Cardinals A . 17-10 1981. Cardinals A35-24 1984. Cardinals A35-24 1984. Cardinals A35-24 1984. Cardinals A35-24 1984. Cardinals A35-24 1986. Colts A36-13 1990. Cardinals H20-17 1992. Colts A16-13 1996. Colts A20-13 2005. Colts A20-13 2005. Colts A20-13 2009. Colts H31-10 2013. Cardinals H40-11	2010.   Chargers	2016. Rams H 17-13 Cardinals A 44-6 2017. Rams A #33-0 Rams H 32-16 2018. Rams A 34-0 Rams H 31-9 2019. Rams H 34-7 Rams A 31-24 2020. Rams H 38-28 Rams A 18-7 2021. Cardinals A 37-20 Rams A 18-7 2021. Cardinals A 37-20 Rams A 18-7 2021. Cardinals A 37-20 Rams A 18-7 2021. Cardinals A 37-20 Rams A 18-7 2021. Cardinals A 34-21 1*Postseason Game #London  LAS VEGAS RAIDERS (4-6)  1973. Raiders. H 17-10 1983. Cardinals A 34-24 1989. Raiders. H 123-20 2001. Cardinals (0T) A 34-31 2002. Raiders. H 23-20 2006. Raiders. H 23-20 2006. Raiders. H 24-23 2014. Cardinals H 24-23 2014. Cardinals H 24-23 2014. Cardinals H 24-23 2014. Cardinals H 24-23 2014. Raiders. H 23-21
2018. Cardinals A20-17 2021. Packers H24-21 +First Round, Super Bowl Tournament *Postseason Game  HOUSTON TEXANS (3-2)  2005. Texans A . 30-19 2009. Cardinals H28-21 2013. Cardinals H27-24 2017. Texans A31-21 2021. Cardinals H31-5  INDIANAPOLIS COLTS (8-9)  1961. Colts A16-0 1964. Colts A27-0 1972. Cardinals H24-17 1978. Colts A27-0 1972. Cardinals H24-17 1978. Colts H30-17 1980. Cardinals A17-10 1981. Cardinals A35-24 1984. Cardinals A35-24 1984. Cardinals A35-24 1984. Cardinals A34-33 1990. Cardinals H20-17 1992. Colts A16-13 1996. Colts A20-13 2005. Colts A20-13 2005. Colts A17-13 2009. Colts A17-13	2010.   Chargers	2016. Rams H 17-13 Cardinals A 44-6 2017. Rams A #33-0 Rams H 32-16 2018. Rams A 34-0 Rams H 31-9 2019. Rams H 34-7 Rams A 31-24 2020. Rams H 38-28 Rams A 18-7 2021. Cardinals A 37-20 Rams A 18-7 2021. Cardinals A 37-20 Rams A 18-7 2021. Cardinals A 37-20 Rams A 18-7 2021. Cardinals A 37-20 Rams A 18-7 2021. Cardinals A 34-21  **Postseason Game #London  **LAS VEGAS RAIDERS (4-6)  1973. Raiders. H 17-10 1983. Cardinals A 34-24 1989. Raiders. A 16-14 1998. Raiders. H 23-20 2001. Cardinals (0T) A 34-31 2002. Raiders. H 23-20 2006. Raiders. H 24-23 2014. Cardinals H 24-23 2014. Cardinals A 24-13 2018. Raiders. H 23-21



1978 Dolphins A 24-10	1984 Saints A 34–24	Giants H 34–17
	1985 Cardinals H 28–16	
1981 Dolphins H 20–7	1	1971 Giants H 21–20
1984 Dolphins H 36-28	1986 Saints H 16-7	Cardinals A 24–7
1990 Dolphins A 23-3	1987 Cardinals H 24–19	1972 Giants A 27–21
1996 Dolphins H 38-10	1990 Saints A 28-7	Giants H 13–7
1999 Dolphins A 19-16	1991 Saints H 27-3	1973 Cardinals H 35-27
2004 Cardinals A 24–23	1992 Saints H 30–21	Giants A 24–13
2008 Cardinals H31-10	1993 Saints H 20–17	1974 Cardinals A 23–21
2012 Cardinals (OT) H24-21	1996 Cardinals A 28-14	Cardinals H 26–14
2016 Dolphins A26-23	1997 Saints A 27–10	1975 Cardinals H 26–14
2020 Dolphins H34-31	1998 Cardinals H 19-17	Cardinals A 20-13
·	2000 Saints H 21–10	1976 Cardinals H 27–21
THE STATE OF THE S		
	2004 Cardinals H 34-10	Cardinals A 17–14
MA CA VIIA	2007 Saints A 31–24	1977 Cardinals H 28–0
MINNESOTA VIKINGS	2009 Saints A *45–14	Giants A 27–7
(12-17)	2010 Cardinals H 30-20	1978 Cardinals H 20-10
1963 Cardinals A 56-14	2013 Saints A 31-7	Giants A 17-0
1967 Cardinals A 34–24	2015 Cardinals H31-19	1979 Cardinals A 27–14
1969 Vikings H 27–10	2016 Saints H48-41	Cardinals H 29–20
1972 Cardinals A 19-17	2019 Saints A 31-9	1980 Giants H 41–35
1974 Vikings H 28-24	*Divisional Playoff Game	Cardinals A 23–7
Vikings A *30–14		1981 Giants A 34–14
1977 Cardinals A 27–7		Giants H 20–10
1979 Cardinals H 37–7		1982 Cardinals H 24–21
1981 Cardinals H 30-17	NEW YORK GIANTS	1983 Tie (OT) H 20–20
1983 Cardinals H 41-31	(46-80-2)	Cardinals A 10-6
1991 Vikings A 34–7	1926 Giants A 20-0	1984 Giants A 16–10
Vikings H 28–0	1927 Giants A 28–7	Cardinals H 31–21
1994 Cardinals H 17-7	1929 Giants A 24–21	1985 Giants A 27–17
1995 Vikings (OT) H 30–24	1930 Giants A 25–12	Giants H 34–3
1996 Vikings A 41–17	Giants H 13–7	1986 Giants H 13-6
1997 Vikings H 20–19	1935 Cardinals A 14-13	Giants A 27–7
1998 Vikings A *41–21	1936 Giants A 14-6	1987 Giants A 30–7
	1938 Giants A 6-0	
2000 Vikings A 31–14		Cardinals H 27–24
2003 Cardinals H 18–17	1939 Giants A 17-7	1988 Cardinals H 24–17
2006 Vikings A 31–26	1941 Cardinals A 10-7	Giants A 44–7
2008 Vikings H 35–14	1942 Giants A 21–7	1989 Giants A 35-7
2009 Cardinals H 30-17	1943 Giants A 24–13	Giants H 20–13
2010 Vikings (0T) A 27–24	1946 Giants A 28–24	1990 Giants A 20–19
2011 Vikings A 34–10	1947 Giants A 35–31	Giants H 24–21
2012 Vikings A 21–14	1948 Cardinals A 63–35	1991 Giants A 20–9
2012 Vikings A 21–14 2015 Cardinals H 23–20	1948 Cardinals A 63-35 1949 Giants H 41-38	1991 Giants A 20–9 H 21–14
2015 Cardinals H 23–20	1949 Giants H 41–38	Giants H 21–14
2015 Cardinals H 23–20 2016 Vikings A30-24	1949 Giants H 41–38 1950 Cardinals H 17–3	Giants H 21–14 1992 Giants A 31–21
2015       Cardinals       H       23-20         2016       Vikings       A       .30-24         2018       Vikings       A       .27-17	1949 Giants H 41–38 1950 Cardinals H 17–3 Giants A 51–21	Giants H 21–14 1992 Giants A 31–21 Cardinals H 19–0
2015       Cardinals       H       23-20         2016       Vikings       A       .30-24         2018       Vikings       A       .27-17         2021       Cardinals       H       .34-33	1949       Giants       H       41–38         1950       Cardinals       H       17–3          Giants       A       51–21         1951       Giants       A       28–17	Giants H 21–14 1992 Giants A 31–21 Cardinals H 19–0 1993 Giants A 19–17
2015       Cardinals       H       23-20         2016       Vikings       A       .30-24         2018       Vikings       A       .27-17	1949       Giants       H       41–38         1950       Cardinals       H       17–3          Giants       A       51–21         1951       Giants       A       28–17          Giants       H       10–0	Giants H 21–14 1992 Giants A 31–21 Cardinals H 19–0 1993 Giants A 19–17 Cardinals H 16–7
2015       Cardinals       H       23-20         2016       Vikings       A       .30-24         2018       Vikings       A       .27-17         2021       Cardinals       H       .34-33	1949.       Giants       H       41–38         1950.       Cardinals       H       17–3          Giants       A       51–21         1951.       Giants       A       28–17          Giants       H       10–0         1952.       Cardinals       A       24–23	Giants H 21–14 1992 Giants A 31–21 Cardinals H 19–0 1993 Giants A 19–17 Cardinals H 16–7 1994 Giants H 20–17
2015       Cardinals       H       23-20         2016       Vikings       A       .30-24         2018       Vikings       A       .27-17         2021       Cardinals       H       .34-33	1949.       Giants       H       41–38         1950.       Cardinals       H       .17–3         .       Giants       A       .51–21         1951.       Giants       A       .28–17         .       Giants       H       .10–0         1952.       Cardinals       A       .24–23         .       Giants       H       .28–6	Giants H 21–14 1992 Giants A 31–21 Cardinals H 19–0 1993 Giants A 19–17 Cardinals H 16–7 1994 Giants H 20–17 Cardinals A 10–9
2015CardinalsH23–20 2016VikingsA30-24 2018VikingsA27-17 2021CardinalsH34-33 *NFC Divisional Playoff	1949.       Giants       H       41–38         1950.       Cardinals       H       17–3          Giants       A       51–21         1951.       Giants       A       28–17          Giants       H       10–0         1952.       Cardinals       A       24–23	Giants H 21–14 1992 Giants A 31–21 Cardinals H 19–0 1993 Giants A 19–17 Cardinals H 16–7 1994 Giants H 20–17 Cardinals A 10–9
2015CardinalsH23–20 2016VikingsA30-24 2018VikingsA27-17 2021CardinalsH34-33 *NFC Divisional Playoff	1949.       Giants       H       41–38         1950.       Cardinals       H       .17–3         .       Giants       A       .51–21         1951.       Giants       A       .28–17         .       Giants       H       .10–0         1952.       Cardinals       A       .24–23         .       Giants       H       .28–6         1953.       Giants       A       .21–7	Giants H 21–14 1992 Giants A 31–21 Cardinals H 19–0 1993 Giants A 19–17 Cardinals H 16–7 1994 Giants H 20–17 Cardinals A 10–9 1995 Giants (OT) A 27–21
2015 Cardinals	1949.       Giants       H       41–38         1950.       Cardinals       H       .17–3         .       Giants       A       .51–21         1951.       Giants       A       .28–17         .       Giants       H       .10–0         1952.       Cardinals       A       .24–23         .       Giants       H       .28–6         1953.       Giants       A       .21–7         .       Giants       H       .23–20	Giants H 21–14 1992 Giants A 31–21 Cardinals H 19–0 1993 Giants A 19–17 Cardinals H 16–7 1994 Giants H 20–17 Cardinals A 10–9 1995 Giants (0T) A 27–21 Giants H 10–6
2015 Cardinals	1949.     Giants     H     41-38       1950.     Cardinals     H     17-3        Giants     A     51-21       1951.     Giants     A     28-17        Giants     H     10-0       1952.     Cardinals     A     24-23        Giants     H     28-6       1953.     Giants     A     21-7        Giants     H     23-20       1954.     Giants     H     41-10	Giants H 21–14 1992 Giants A 31–21 Cardinals H 19–0 1993 Giants A 19–17 Cardinals H 16–7 1994 Giants H 20–17 Cardinals A 10–9 1995 Giants (OT) A 27–21 Giants H 10–6 1996 Giants A 16–8
2015 Cardinals	1949.     Giants     H     41-38       1950.     Cardinals     H     17-3        Giants     A     51-21       1951.     Giants     A     28-17        Giants     H     10-0       1952.     Cardinals     A     24-23        Giants     H     28-6       1953.     Giants     A     21-7        Giants     H     23-20       1954.     Giants     H     41-10        Giants     A     31-17	Giants H 21–14 1992 Giants A 31–21 Cardinals H 19–0 1993 Giants A 19–17 Cardinals H 16–7 1994 Giants H 20–17 Cardinals A 10–9 1995 Giants (OT) A 27–21 Giants H 10–6 1996 Giants A 16–8 Cardinals A 16–8 Cardinals H 31–23
2015. Cardinals H 23–20 2016. Vikings A 30-24 2018. Vikings A 27–17 2021. Cardinals H 34–33 *NFC Divisional Playoff  NEW ENGLAND PATRIOTS (7–8) 1970. Cardinals H 31–0 1975. Cardinals H 31–0	1949.     Giants     H     41-38       1950.     Cardinals     H     17-3       Giants     A     51-21       1951.     Giants     A     28-17       Giants     H     10-0       1952.     Cardinals     A     24-23       Giants     H     28-6       1953.     Giants     A     21-7       Giants     H     23-20       1954.     Giants     H     41-10       Giants     A     31-17       1955.     Cardinals     H     28-17	Giants H 21–14 1992 Giants A 31–21 Cardinals H 19–0 1993 Giants A 19–17 Cardinals H 16–7 1994 Giants H 20–17 Cardinals A 10–9 1995 Giants (OT) A 27–21 Giants H 10–6 1996 Giants A 16–8 Cardinals H 31–23 1997 Giants H 27–13
2015. Cardinals H 23–20 2016. Vikings. A 30-24 2018. Vikings. A 27-17 2021. Cardinals H 34-33 *NFC Divisional Playoff  NEW ENGLAND PATRIOTS (7–8) 1970. Cardinals H 31–0 1975. Cardinals H 24–17 1978. Patriots H 16–6	1949.       Giants       H       41–38         1950.       Cardinals       H       17–3         Giants       A       51–21         1951.       Giants       A       28–17         Giants       H       10–0         1952.       Cardinals       A       24–23         Giants       H       28–6         1953.       Giants       A       21–7         Giants       H       23–20         1954.       Giants       H       41–10         Giants       A       31–17         1955.       Cardinals       H       28–17         Giants       A       10–0	Giants H 21–14 1992. Giants A 31–21 Cardinals H 19–0 1993. Giants A 19–17 Cardinals H 16–7 1994. Giants H 20–17 Cardinals A 10–9 1995. Giants (OT) A 27–21 Giants H 10–6 1996. Giants A 16–8 Cardinals H 31–23 1997. Giants H 31–23 1997. Giants A 19–10
2015. Cardinals H 23–20 2016. Vikings A 30-24 2018. Vikings A 27–17 2021. Cardinals H 34–33 *NFC Divisional Playoff  NEW ENGLAND PATRIOTS (7–8) 1970. Cardinals H 31–0 1975. Cardinals H 31–0	1949.     Giants     H     41-38       1950.     Cardinals     H     17-3       Giants     A     51-21       1951.     Giants     A     28-17       Giants     H     10-0       1952.     Cardinals     A     24-23       Giants     H     28-6       1953.     Giants     A     21-7       Giants     H     23-20       1954.     Giants     H     41-10       Giants     A     31-17       1955.     Cardinals     H     28-17	Giants H 21–14 1992 Giants A 31–21 Cardinals H 19–0 1993 Giants A 19–17 Cardinals H 16–7 1994 Giants H 20–17 Cardinals A 10–9 1995 Giants (OT) A 27–21 Giants H 10–6 1996 Giants A 16–8 Cardinals H 31–23 1997 Giants H 27–13
2015. Cardinals H 23–20 2016. Vikings. A 30-24 2018. Vikings. A 27-17 2021. Cardinals H 34-33 *NFC Divisional Playoff  NEW ENGLAND PATRIOTS (7–8) 1970. Cardinals H 31–0 1975. Cardinals H 24–17 1978. Patriots H 16–6	1949.       Giants       H       41–38         1950.       Cardinals       H       17–3         Giants       A       51–21         1951.       Giants       A       28–17         Giants       H       10–0         1952.       Cardinals       A       24–23         Giants       H       28–6         1953.       Giants       A       21–7         Giants       H       23–20         1954.       Giants       H       41–10         Giants       A       31–17         1955.       Cardinals       H       28–17         Giants       A       10–0	Giants H 21–14 1992. Giants A 31–21 Cardinals H 19–0 1993. Giants A 19–17 Cardinals H 16–7 1994. Giants H 20–17 Cardinals A 10–9 1995. Giants (OT) A 27–21 Giants H 10–6 1996. Giants A 16–8 Cardinals H 31–23 1997. Giants H 31–23 1997. Giants A 19–10
2015. Cardinals H 23–20 2016. Vikings. A .30-24 2018. Vikings. A .27-17 2021. Cardinals H .34-33 *NFC Divisional Playoff  NEW ENGLAND PATRIOTS (7–8)  1970. Cardinals H .31–0 1975. Cardinals H .24–17 1978. Patriots H .16–6 1981. Cardinals A .27–20 1984. Cardinals A .33–10	1949.     Giants     H     41–38       1950.     Cardinals     H     17–3        Giants     A     51–21       1951.     Giants     A     28–17        Giants     H     10–0       1952.     Cardinals     A     24–23        Giants     H     28–6       1953.     Giants     A     21–7        Giants     H     23–20       1954.     Giants     H     41–10        Giants     A     31–17       1955.     Cardinals     H     28–17        Giants     A     10–0       1956.     Cardinals     H     35–27        Giants     A     23–10	Giants H 21–14 1992 Giants A 31–21 Cardinals H 19–0 1993 Giants A 19–17 Cardinals H 16–7 1994 Giants H 20–17 Cardinals A 10–9 1995 Giants (T) A 27–21 Giants H 10–6 1996 Giants H 10–6 1996 Giants H 31–23 1997 Giants H 27–13 Giants A 19–10 1998 Giants A 34–7 Giants A 34–7 Giants H 23–19
2015. Cardinals H 23–20 2016. Vikings. A .30-24 2018. Vikings. A .27-17 2021. Cardinals H .34-33 *NFC Divisional Playoff  NEW ENGLAND PATRIOTS (7–8)  1970. Cardinals H .31–0 1975. Cardinals H .24–17 1978. Patriots H .16–6 1981. Cardinals A .27–20 1984. Cardinals A .33–10 1990. Cardinals H .34–14	1949.     Giants     H     41-38       1950.     Cardinals     H     17-3        Giants     A     51-21       1951.     Giants     A     28-17        Giants     H     10-0       1952.     Cardinals     A     24-23        Giants     H     28-6       1953.     Giants     A     21-7        Giants     H     23-20       1954.     Giants     H     41-10        Giants     H     31-17       1955.     Cardinals     H     28-17        Giants     A     10-0       1956.     Cardinals     H     35-27        Giants     A     23-10       1957.     Giants     A     27-14	Giants H 21–14 1992 Giants A 31–21 Cardinals H 19–0 1993 Giants A 19–17 Cardinals H 16–7 1994 Giants H 20–17 Cardinals H 20–17 Cardinals A 10–9 1995 Giants (OT) A 27–21 Giants H 10–6 1996 Giants A 16–8 Cardinals H 31–23 1997 Giants H 27–13 Giants A 19–10 1998 Giants A 34–7 Giants H 23–19 1999 Cardinals H 23–19
2015. Cardinals H 23–20 2016. Vikings. A 30-24 2018. Vikings. A .27–17 2021. Cardinals H .34–33 *NFC Divisional Playoff  NEW ENGLAND PATRIOTS (7–8)  1970. Cardinals H .31–0 1975. Cardinals H .24–17 1978. Patriots H .16–6 1981. Cardinals A .27–20 1984. Cardinals A .33–10 1990. Cardinals H .34–14 1991. Cardinals H .34–14	1949.       Giants       H       41-38         1950.       Cardinals       H       17-3          Giants       A       51-21         1951.       Giants       A       28-17          Giants       H       10-0         1952.       Cardinals       A       24-23          Giants       H       28-6         1953.       Giants       A       21-7          Giants       H       23-20         1954.       Giants       H       41-10          Giants       A       31-17         1955.       Cardinals       H       28-17          Giants       A       10-0         1956.       Cardinals       H       35-27          Giants       A       23-10         1957.       Giants       A       27-14          Giants       A       27-14          Giants       H       28-21	Giants         H         21-14           1992         Giants         A         31-21           Cardinals         H         19-0           1993         Giants         A         19-17           Cardinals         H         16-7           1994         Giants         H         20-17           Cardinals         A         10-9           1995         Giants (OT)         A         27-21           Giants         H         10-6           1996         Giants         A         16-8           Cardinals         H         31-23           1997         Giants         H         27-13           Giants         A         19-10           1998         Giants         A         34-7           Giants         H         23-19           1999         Cardinals         H         14-3           Cardinals         H         24-24
2015. Cardinals H 23–20 2016. Vikings. A 30-24 2018. Vikings. A .27–17 2021. Cardinals H .34–33 *NFC Divisional Playoff  NEW ENGLAND PATRIOTS (7–8)  1970. Cardinals H .31–0 1975. Cardinals H .24–17 1978. Patriots H .16–6 1981. Cardinals A .27–20 1984. Cardinals A .33–10 1990. Cardinals H .34–14 1991. Cardinals H .34–14 1991. Cardinals H .24–10 1993. Patriots H .23–21	1949.         Giants         H         41–38           1950.         Cardinals         H         17–3           Giants         A         51–21           1951.         Giants         A         28–17           Giants         H         10–0           1952.         Cardinals         A         24–23           Giants         H         28–6           1953.         Giants         A         21–7           Giants         H         23–20           1954.         Giants         H         41–10           Giants         A         31–17           1955.         Cardinals         H         28–17           Giants         A         10–0           1956.         Cardinals         H         35–27           Giants         A         23–10           1957.         Giants         A         27–14           Giants         H         28–21           1958.         Giants         H         37–7	Giants H 21–14 1992 Giants A 31–21 Cardinals H 19–0 1993 Giants A 19–17 Cardinals H 16–7 1994 Giants H 20–17 Cardinals H 20–17 Cardinals A 10–9 1995 Giants H 27–21 Giants H 10–6 1996 Giants H 10–6 1996 Giants A 16–8 Cardinals H 31–23 1997 Giants H 27–13 Giants H 27–13 Giants H 27–13 Giants H 23–19 1998 Giants A 34–7 Giants H 23–19 1999 Cardinals H 14–3 Cardinals H 31–23
2015. Cardinals H 23–20 2016. Vikings. A .30-24 2018. Vikings. A .27-17 2021. Cardinals H .34-33 *NFC Divisional Playoff  NEW ENGLAND PATRIOTS (7-8)  1970. Cardinals H .31–0 1975. Cardinals H .24–17 1978. Patriots H .16-6 1981. Cardinals A .27–20 1984. Cardinals A .33–10 1990. Cardinals H .34–14 1991. Cardinals H .34–14 1991. Cardinals H .34–14 1991. Cardinals H .24–10 1993. Patriots H .23–21 1996. Patriots A .31–0	1949.         Giants         H         41–38           1950.         Cardinals         H         17–3            Giants         A         51–21           1951.         Giants         A         28–17            Giants         H         10–0           1952.         Cardinals         A         24–23            Giants         H         28–6           1953.         Giants         H         23–20           1954.         Giants         H         41–10            Giants         H         41–10            Giants         H         28–17            Giants         H         28–17            Giants         H         28–17            Giants         H         35–27            Giants         H         35–27            Giants         A         27–14            Giants         A         27–14            Giants         H         38–21           1957.         Giants         H         28–21	Giants H 21–14 1992 Giants A 31–21 Cardinals H 19–0 1993 Giants A 19–17 Cardinals H 16–7 1994 Giants H 20–17 Cardinals H 20–17 Cardinals A 10–9 1995 Giants (OT) A 27–21 Giants H 10–6 1996 Giants A 16–8 Cardinals H 31–23 1997 Giants H 27–13 Giants A 19–10 1998 Giants A 34–7 Giants H 23–19 1999 Cardinals H 31–3 1999 Cardinals H 34–3 Cardinals A 34–2 2000 Giants A 33–14 Giants A 33–14 Giants H 31–7
2015. Cardinals H 23–20 2016. Vikings. A .30-24 2018. Vikings. A .27-17 2021. Cardinals H .34-33 *NFC Divisional Playoff  NEW ENGLAND PATRIOTS (7–8)  1970. Cardinals H .31–0 1975. Cardinals H .24–17 1978. Patriots H .16–6 1981. Cardinals A .27-20 1984. Cardinals A .33–10 1990. Cardinals H .34–14 1991. Cardinals H .34–14 1991. Cardinals H .34–14 1991. Cardinals H .24–10 1993. Patriots H .23–21 1996. Patriots H .23–21 1996. Patriots A .31–0 1999. Patriots H .27–3	1949.         Giants         H         41–38           1950.         Cardinals         H         17–3            Giants         A         51–21           1951.         Giants         A         28–17            Giants         H         10–0           1952.         Cardinals         A         24–23            Giants         H         28–6           1953.         Giants         A         21–7            Giants         H         23–20           1954.         Giants         H         41–10            Giants         A         31–17           1955.         Cardinals         H         28–17            Giants         A         10–0           1956.         Cardinals         H         35–27            Giants         A         23–10           1957.         Giants         A         27–14            Giants         A         27–14            Giants         H         35–27            Giants         H         37–7 <t< td=""><td>Giants H 21–14 1992 Giants A 31–21 Cardinals H 19–0 1993 Giants A 19–17 Cardinals H 16–7 1994 Giants H 20–17 Cardinals H 20–17 Cardinals A 10–9 1995 Giants (T) A 27–21 Giants H 10–6 1996 Giants H 31–23 1997 Giants H 37–31 Giants H 27–13 Giants H 27–13 Giants H 27–13 Giants H 27–13 Giants H 27–13 Giants A 34–7 Giants H 23–19 1999 Cardinals H 34–3 Cardinals H 34–2 2000 Giants A 34–2 2000 Giants A 33–14 Giants H 31–7 2001 Giants H 31–7</td></t<>	Giants H 21–14 1992 Giants A 31–21 Cardinals H 19–0 1993 Giants A 19–17 Cardinals H 16–7 1994 Giants H 20–17 Cardinals H 20–17 Cardinals A 10–9 1995 Giants (T) A 27–21 Giants H 10–6 1996 Giants H 31–23 1997 Giants H 37–31 Giants H 27–13 Giants H 27–13 Giants H 27–13 Giants H 27–13 Giants H 27–13 Giants A 34–7 Giants H 23–19 1999 Cardinals H 34–3 Cardinals H 34–2 2000 Giants A 34–2 2000 Giants A 33–14 Giants H 31–7 2001 Giants H 31–7
2015. Cardinals H 23–20 2016. Vikings. A .30-24 2018. Vikings. A .27-17 2021. Cardinals H .34-33 *NFC Divisional Playoff  NEW ENGLAND PATRIOTS (7-8)  1970. Cardinals H .31–0 1975. Cardinals H .24–17 1978. Patriots H .16-6 1981. Cardinals A .27–20 1984. Cardinals A .33–10 1990. Cardinals H .34–14 1991. Cardinals H .34–14 1991. Cardinals H .34–14 1991. Cardinals H .24–10 1993. Patriots H .23–21 1996. Patriots A .31–0	1949.         Giants         H         41–38           1950.         Cardinals         H         17–3            Giants         A         51–21           1951.         Giants         A         28–17            Giants         H         10–0           1952.         Cardinals         A         24–23            Giants         H         28–6           1953.         Giants         H         28–6           1953.         Giants         H         23–20           1954.         Giants         H         41–10            Giants         H         41–10            Giants         H         28–17            Giants         H         28–17            Giants         H         28–17            Giants         H         28–17            Giants         A         10–0           1956.         Cardinals         H         35–27            Giants         A         23–10           1957.         Giants         A         27–14	Giants H 21–14 1992 Giants A 31–21 Cardinals H 19–0 1993 Giants A 19–17 Cardinals H 16–7 1994 Giants H 20–17 Cardinals H 20–17 Cardinals A 10–9 1995 Giants (OT) A 27–21 Giants H 10–6 1996 Giants A 16–8 Cardinals H 31–23 1997 Giants H 27–13 Giants A 19–10 1998 Giants A 34–7 Giants H 23–19 1999 Cardinals H 31–3 1999 Cardinals H 34–3 Cardinals A 34–2 2000 Giants A 33–14 Giants A 33–14 Giants H 31–7
2015. Cardinals H 23–20 2016. Vikings. A .30-24 2018. Vikings. A .27-17 2021. Cardinals H .34-33 *NFC Divisional Playoff  NEW ENGLAND PATRIOTS (7–8)  1970. Cardinals H .31–0 1975. Cardinals H .24–17 1978. Patriots H .16–6 1981. Cardinals A .27-20 1984. Cardinals A .33–10 1990. Cardinals H .34–14 1991. Cardinals H .34–14 1991. Cardinals H .34–14 1991. Cardinals H .24–10 1993. Patriots H .23–21 1996. Patriots H .23–21 1996. Patriots A .31–0 1999. Patriots H .27–3	1949.         Giants         H         41–38           1950.         Cardinals         H         17–3            Giants         A         51–21           1951.         Giants         A         28–17            Giants         H         10–0           1952.         Cardinals         A         24–23            Giants         H         28–6           1953.         Giants         A         21–7            Giants         H         23–20           1954.         Giants         H         41–10            Giants         A         31–17           1955.         Cardinals         H         28–17            Giants         A         10–0           1956.         Cardinals         H         35–27            Giants         A         23–10           1957.         Giants         A         27–14            Giants         A         27–14            Giants         H         35–27            Giants         H         37–7 <t< td=""><td>Giants H 21–14 1992 Giants A 31–21 Cardinals H 19–0 1993 Giants A 19–17 Cardinals H 16–7 1994 Giants H 20–17 Cardinals H 20–17 Cardinals A 10–9 1995 Giants (T) A 27–21 Giants H 10–6 1996 Giants H 31–23 1997 Giants H 37–31 Giants H 27–13 Giants H 27–13 Giants H 27–13 Giants H 27–13 Giants H 27–13 Giants A 34–7 Giants H 23–19 1999 Cardinals H 34–3 Cardinals H 34–2 2000 Giants A 34–2 2000 Giants A 33–14 Giants H 31–7 2001 Giants H 31–7</td></t<>	Giants H 21–14 1992 Giants A 31–21 Cardinals H 19–0 1993 Giants A 19–17 Cardinals H 16–7 1994 Giants H 20–17 Cardinals H 20–17 Cardinals A 10–9 1995 Giants (T) A 27–21 Giants H 10–6 1996 Giants H 31–23 1997 Giants H 37–31 Giants H 27–13 Giants H 27–13 Giants H 27–13 Giants H 27–13 Giants H 27–13 Giants A 34–7 Giants H 23–19 1999 Cardinals H 34–3 Cardinals H 34–2 2000 Giants A 34–2 2000 Giants A 33–14 Giants H 31–7 2001 Giants H 31–7
2015. Cardinals H 23–20 2016. Vikings. A 30-24 2018. Vikings. A .27–17 2021. Cardinals H .34–33 *NFC Divisional Playoff  NEW ENGLAND PATRIOTS (7–8)  1970. Cardinals H .31–0 1975. Cardinals H .24–17 1978. Patriots H .16–6 1981. Cardinals A .27–20 1984. Cardinals A .33–10 1990. Cardinals H .34–14 1991. Cardinals H .34–14 1991. Cardinals H .24–10 1993. Patriots H .23–21 1996. Patriots A .31–0 1999. Patriots H .27–3 2004. Patriots H .27–3 2008. Patriots H .23–12	1949.         Giants         H         41–38           1950.         Cardinals         H         17–3            Giants         A         51–21           1951.         Giants         A         28–17            Giants         H         10–0           1952.         Cardinals         A         24–23            Giants         H         28–6           1953.         Giants         A         21–7            Giants         H         23–20           1954.         Giants         H         41–10            Giants         H         28–17            Giants         H         28–17            Giants         A         10–0           1955.         Cardinals         H         28–17            Giants         A         23–10           1956.         Cardinals         H         35–27            Giants         A         23–10           1957.         Giants         A         27–14            Giants         H         35–27      <	Giants         H         21-14           1992         Giants         A         31-21           Cardinals         H         19-0           1993         Giants         A         19-17           Cardinals         H         16-7           1994         Giants         H         20-17           Cardinals         A         10-9           1995         Giants (OT)         A         27-21           Giants         H         10-6           1996         Giants         A         16-8           Cardinals         H         31-23           1997         Giants         H         27-13           Giants         A         19-10           1998         Giants         A         34-7           Giants         H         23-19           1999         Cardinals         H         14-3           Cardinals         A         34-24           2000         Giants         A         33-14           Giants         H         31-7           2001         Giants         H         17-10           Giants         A         17-13           200
2015. Cardinals H 23–20 2016. Vikings. A 30-24 2018. Vikings. A .27–17 2021. Cardinals H .34–33 *NFC Divisional Playoff  NEW ENGLAND PATRIOTS (7–8)  1970. Cardinals H .31–0 1975. Cardinals H .24–17 1978. Patriots H .16–6 1981. Cardinals A .27–20 1984. Cardinals A .33–10 1990. Cardinals H .34–14 1991. Cardinals H .34–14 1991. Cardinals H .24–10 1993. Patriots H .23–21 1996. Patriots H .23–21 1996. Patriots H .27–3 2004. Patriots H .27–3 2008. Patriots H .23–12 2008. Patriots A .47–7 2012. Cardinals A .20–18	1949.         Giants         H         41–38           1950.         Cardinals         H         17–3           Giants         A         51–21           1951.         Giants         A         28–17           Giants         H         10–0           1952.         Cardinals         A         24–23           Giants         H         28–6           1953.         Giants         A         21–7           Giants         H         23–20           1954.         Giants         H         41–10           Giants         H         41–10           Giants         A         31–17           1955.         Cardinals         H         28–17           Giants         A         10–0           1956.         Cardinals         H         35–27           Giants         A         23–10           1957.         Giants         A         27–14           Giants         A         27–14           Giants         H         38–27           L         Giants         H         37–7           Cardinals         A         23–6           1959	Giants         H         21-14           1992         Giants         A         31-21           Cardinals         H         19-0           1993         Giants         A         19-17           Cardinals         H         16-7           1994         Giants         H         20-17           Cardinals         A         10-9           1995         Giants         A         27-21           Giants         H         10-6           1996         Giants         A         16-8           Cardinals         H         27-13           Giants         H         27-13           Giants         A         34-7           Giants         A         34-7           Giants         H         23-19           1999         Cardinals         H         14-3           Cardinals         A         34-24           2000         Giants         A         33-14           Giants         H         31-7           2001         Giants         H         31-7           2001         Giants         A         37-1           2002         Cardinals </td
2015. Cardinals H 23–20 2016. Vikings. A .30-24 2018. Vikings. A .27-17 2021. Cardinals H .34-33 *NFC Divisional Playoff  NEW ENGLAND PATRIOTS (7-8)  1970. Cardinals H .31–0 1975. Cardinals H .24–17 1978. Patriots H .16-6 1981. Cardinals A .27–20 1984. Cardinals A .33–10 1990. Cardinals H .34–14 1991. Cardinals H .34–14 1991. Cardinals H .24–10 1993. Patriots H .23–21 1996. Patriots H .23–21 1996. Patriots H .23–21 2004. Patriots H .23–12 2008. Patriots A .47–7 2012. Cardinals A .20–18 2016. Patriots H .23–21	1949.         Giants         H         41–38           1950.         Cardinals         H         17–3            Giants         A         51–21           1951.         Giants         A         28–17            Giants         H         10–0           1952.         Cardinals         A         24–23            Giants         H         28–6           1953.         Giants         A         21–7            Giants         H         23–20           1954.         Giants         H         41–10            Giants         A         31–17           1955.         Cardinals         H         28–17            Giants         A         10–0           1956.         Cardinals         H         35–27            Giants         A         23–10           1957.         Giants         A         27–14            Giants         H         28–21           1958.         Giants         H         37–7            Cardinals         A         23–6	Giants H 21–14 1992 Giants A 31–21 Cardinals H 19–0 1993 Giants A 19–17 Cardinals H 16–7 1994 Giants H 20–17 Cardinals H 20–17 Cardinals A 10–9 1995 Giants H 20–17 Giants H 10–6 1996 Giants H 10–6 1996 Giants H 31–23 1997 Giants H 27–13 Giants H 27–13 Giants H 27–13 Giants H 27–13 Giants H 23–19 1998 Giants A 34–7 Giants H 23–19 1999 Cardinals H 34–3 Cardinals H 34–2 2000 Giants A 33–14 Giants H 31–7 2001 Giants H 31–7 2001 Giants H 31–7 2001 Giants H 31–7 2002 Cardinals H 17–10 Giants H 27–13 2002 Cardinals H 21–7 2004 Cardinals H 21–7 2004 Cardinals H 21–7 2005 Giants A 42–19
2015. Cardinals H 23–20 2016. Vikings. A 30-24 2018. Vikings. A .27-17 2021. Cardinals H .34-33 *NFC Divisional Playoff  NEW ENGLAND PATRIOTS (7-8)  1970. Cardinals H .31–0 1975. Cardinals H .24–17 1978. Patriots H .16–6 1981. Cardinals A .27-20 1984. Cardinals A .33–10 1990. Cardinals H .34–14 1991. Cardinals H .34–14 1991. Cardinals H .34–14 1991. Cardinals H .24–10 1993. Patriots H .23–21 1996. Patriots H .23–21 1996. Patriots H .27–3 2004. Patriots H .27–3 2004. Patriots H .23–12 2008. Patriots A .47–7 2012. Cardinals A .20–18 2016. Patriots H .23–21 2020. Patriots H .23–21 2020. Patriots H .23–21 2020. Patriots H .23–21 2020. Patriots H .23–21 2020. Patriots H .23–21 2020. Patriots H .23–21 2020. Patriots H .23–21 2020. Patriots H .23–21 2020. Patriots H .23–21	1949.         Giants         H         41–38           1950.         Cardinals         H         17–3            Giants         A         51–21           1951.         Giants         A         28–17            Giants         H         10–0           1952.         Cardinals         A         24–23            Giants         H         28–6           1953.         Giants         A         21–7            Giants         H         23–20           1954.         Giants         H         41–10            Giants         A         31–17           1955.         Cardinals         H         28–17            Giants         A         10–0           1956.         Cardinals         H         28–27            Giants         A         23–10           1957.         Giants         A         27–14            Giants         H         28–21           1958.         Giants         H         37–7            Cardinals         A         23–6	Giants H 21–14 1992 Giants A 31–21 Cardinals H 19–0 1993 Giants A 19–17 Cardinals H 16–7 1994 Giants H 20–17 Cardinals H 20–17 Cardinals A 10–9 1995 Giants (OT) A 27–21 Giants H 10–6 1996 Giants H 31–23 1997 Giants H 27–13 Cardinals H 31–23 1997 Giants H 27–13 Giants H 27–13 Giants H 27–13 Giants H 27–13 Giants H 27–13 Giants H 27–13 Giants H 27–13 Giants H 31–24 2000 Giants H 34–7 2001 Giants H 31–2 2002 Cardinals H 31–7 2001 Giants H 31–7 2001 Giants H 31–7 2001 Giants H 31–7 2001 Giants H 31–7 2002 Cardinals H 17–10 Giants H 17–10 Giants H 17–10 Giants H 17–10 Giants H 17–10 Giants H 17–14 2005 Giants A 42–19 2008 Giants H 37–29
2015. Cardinals H 23–20 2016. Vikings. A .30-24 2018. Vikings. A .27-17 2021. Cardinals H .34-33 *NFC Divisional Playoff  NEW ENGLAND PATRIOTS (7-8)  1970. Cardinals H .31–0 1975. Cardinals H .24–17 1978. Patriots H .16-6 1981. Cardinals A .27–20 1984. Cardinals A .33–10 1990. Cardinals H .34–14 1991. Cardinals H .34–14 1991. Cardinals H .24–10 1993. Patriots H .23–21 1996. Patriots H .23–21 1996. Patriots H .23–21 2004. Patriots H .23–12 2008. Patriots A .47–7 2012. Cardinals A .20–18 2016. Patriots H .23–21	1949.         Giants         H         41–38           1950.         Cardinals         H         17–3            Giants         A         51–21           1951.         Giants         A         28–17            Giants         H         10–0           1952.         Cardinals         A         24–23            Giants         H         28–6           1953.         Giants         H         28–6           1953.         Giants         H         23–20           1954.         Giants         H         43–17           1955.         Cardinals         H         28–17            Giants         A         31–17           1955.         Cardinals         H         28–17            Giants         A         10–0           1956.         Cardinals         H         35–27            Giants         A         23–10           1957.         Giants         A         27–14            Giants         H         28–21           1958.         Giants         H         23–6 <td>Giants H 21–14 1992 Giants A 31–21 Cardinals H 19–0 1993 Giants A 19–17 Cardinals H 16–7 1994 Giants H 20–17 Cardinals H 20–17 Cardinals A 10–9 1995 Giants (OT) A 27–21 Giants H 10–6 1996 Giants H 31–23 1997 Giants H 27–13 Cardinals H 31–23 1997 Giants A 16–8 Cardinals H 31–23 1997 Giants H 27–13 Giants H 27–13 Giants H 23–19 1998 Giants A 34–7 Giants H 23–19 1999 Cardinals H 14–3 Cardinals H 31–2 2000 Giants A 34–24 2000 Giants H 31–7 2001 Giants H 31–7 2001 Giants H 31–7 2001 Giants H 31–7 2002 Cardinals H 17–10 Giants H 31–7 2004 Cardinals H 21–7 2004 Cardinals H 21–7 2004 Cardinals H 21–7 2005 Giants A 42–19 2008 Giants H 37–29 2009 Cardinals H 37–29</td>	Giants H 21–14 1992 Giants A 31–21 Cardinals H 19–0 1993 Giants A 19–17 Cardinals H 16–7 1994 Giants H 20–17 Cardinals H 20–17 Cardinals A 10–9 1995 Giants (OT) A 27–21 Giants H 10–6 1996 Giants H 31–23 1997 Giants H 27–13 Cardinals H 31–23 1997 Giants A 16–8 Cardinals H 31–23 1997 Giants H 27–13 Giants H 27–13 Giants H 23–19 1998 Giants A 34–7 Giants H 23–19 1999 Cardinals H 14–3 Cardinals H 31–2 2000 Giants A 34–24 2000 Giants H 31–7 2001 Giants H 31–7 2001 Giants H 31–7 2001 Giants H 31–7 2002 Cardinals H 17–10 Giants H 31–7 2004 Cardinals H 21–7 2004 Cardinals H 21–7 2004 Cardinals H 21–7 2005 Giants A 42–19 2008 Giants H 37–29 2009 Cardinals H 37–29
2015. Cardinals H 23–20 2016. Vikings. A 30-24 2018. Vikings. A .27-17 2021. Cardinals H .34-33 *NFC Divisional Playoff  NEW ENGLAND PATRIOTS (7-8)  1970. Cardinals H .31–0 1975. Cardinals H .24–17 1978. Patriots H .16–6 1981. Cardinals A .27-20 1984. Cardinals A .33–10 1990. Cardinals H .34–14 1991. Cardinals H .34–14 1991. Cardinals H .34–14 1991. Cardinals H .24–10 1993. Patriots H .23–21 1996. Patriots H .23–21 1996. Patriots H .27–3 2004. Patriots H .27–3 2004. Patriots H .23–12 2008. Patriots A .47–7 2012. Cardinals A .20–18 2016. Patriots H .23–21 2020. Patriots H .23–21 2020. Patriots H .23–21 2020. Patriots H .23–21 2020. Patriots H .23–21 2020. Patriots H .23–21 2020. Patriots H .23–21 2020. Patriots H .23–21 2020. Patriots H .23–21 2020. Patriots H .23–21	1949.         Giants         H         41–38           1950.         Cardinals         H         17–3            Giants         A         51–21           1951.         Giants         A         28–17            Giants         H         10–0           1952.         Cardinals         A         24–23            Giants         H         28–6           1953.         Giants         A         21–7            Giants         H         23–20           1954.         Giants         H         41–10            Giants         H         28–17            Giants         H         28–17            Giants         A         31–17           1955.         Cardinals         H         28–17            Giants         A         10–0           1956.         Cardinals         H         35–27            Giants         A         23–10           1957.         Giants         A         23–10           1957.         Giants         H         35–27	Giants H 21–14 1992 Giants A 31–21 Cardinals H 19–0 1993 Giants A 19–17 Cardinals H 16–7 1994 Giants H 20–17 Cardinals H 20–17 Cardinals A 10–9 1995 Giants A 10–9 1995 Giants (OT) A 27–21 Giants H 31–26 1996 Giants A 16–8 Cardinals H 31–23 1997 Giants H 27–13 Giants H 27–13 Giants H 27–13 Giants H 23–19 1998 Giants A 34–2 1999 Cardinals H 23–19 1999 Cardinals H 31–2 2000 Giants A 33–14 Giants H 31–2 2001 Giants H 31–2 2002 Cardinals H 17–10 Giants H 31–7 2001 Giants H 17–10 Giants H 17–10 Giants H 17–13 2002 Cardinals H 21–7 2004 Cardinals H 21–7 2004 Cardinals H 37–29 2009 Cardinals H 37–29 2009 Cardinals H 37–29 2000 Cardinals H 37–29 2000 Cardinals H 37–29 2000 Cardinals H 37–29
2015. Cardinals H 23–20 2016. Vikings. A .30-24 2018. Vikings. A .27-17 2021. Cardinals H .34-33 *NFC Divisional Playoff  NEW ENGLAND PATRIOTS (7-8)  1970. Cardinals H .31–0 1975. Cardinals H .24–17 1978. Patriots H .16–6 1981. Cardinals A .27-20 1984. Cardinals A .33–10 1990. Cardinals H .34–14 1991. Cardinals H .34–14 1991. Cardinals H .34–14 1991. Cardinals H .24–10 1993. Patriots H .23–21 1996. Patriots H .23–21 1999. Patriots H .27–3 2004. Patriots H .27–3 2004. Patriots H .23–12 2008. Patriots A .47–7 2012. Cardinals A .20–18 2016. Patriots H .23–21 2020. Patriots H .23–21 2020. Patriots H .23–21 2020. Patriots H .23–21 2020. Patriots H .23–21 2020. Patriots H .23–21 2020. Patriots H .23–21 2020. Patriots H .23–21 2020. Patriots H .23–21	1949.         Giants         H         41–38           1950.         Cardinals         H         17–3            Giants         A         51–21           1951.         Giants         A         28–17            Giants         H         10–0           1952.         Cardinals         A         24–23            Giants         H         28–6           1953.         Giants         H         28–17            Giants         H         42–20           1954.         Giants         H         41–10            Giants         H         41–10            Giants         H         23–20           1954.         Giants         H         28–17            Giants         H         28–17            Giants         H         28–17            Giants         A         20–10           1956.         Cardinals         H         25–27            Giants         A         27–14            Giants         A         27–14	Giants H 21–14 1992 Giants A 31–21 Cardinals H 19–0 1993 Giants A 19–17 Cardinals H 16–7 1994 Giants H 20–17 Cardinals H 20–17 Cardinals H 20–17 Cardinals H 20–17 Giants H 20–17 Giants H 27–21 Giants H 10–6 1996 Giants A 16–8 Cardinals H 31–23 1997 Giants H 27–13 Giants H 27–13 Giants H 27–13 Giants H 23–19 1998 Giants A 34–7 Giants H 23–19 1999 Cardinals H 34–24 2000 Giants A 33–14 Cardinals H 31–27 2001 Giants H 31–7 2001 Giants H 31–7 2001 Giants H 31–7 2001 Giants H 31–7 2001 Giants H 31–7 2001 Giants H 31–7 2006 Giants H 37–19 2008 Giants A 42–19 2008 Giants A 37–29 2009 Cardinals H 37–29 2009 Cardinals H 31–27 2014 Cardinals A 34–21 2008 Giants H 37–29 2009 Cardinals H 31–27 2011 Giants H 31–27 2011 Giants H 31–27 2014 Cardinals A 25–14
2015. Cardinals H 23–20 2016. Vikings. A 30-24 2018. Vikings. A .27-17 2021. Cardinals H .34-33 *NFC Divisional Playoff  NEW ENGLAND PATRIOTS (7-8)  1970. Cardinals H .31–0 1975. Cardinals H .24–17 1978. Patriots H .16–6 1981. Cardinals A .27-20 1984. Cardinals A .33–10 1990. Cardinals H .34–14 1991. Cardinals H .34–14 1991. Cardinals H .34–14 1991. Cardinals H .24–10 1993. Patriots H .23–21 1996. Patriots H .23–21 1996. Patriots H .27–3 2004. Patriots H .27–3 2004. Patriots H .23–12 2008. Patriots A .47–7 2012. Cardinals A .20–18 2016. Patriots H .23–21 2020. Patriots H .23–21 2020. Patriots H .23–21 2020. Patriots H .23–21 2020. Patriots H .23–21 2020. Patriots H .23–21 2020. Patriots H .23–21 2020. Patriots H .23–21 2020. Patriots H .23–21 2020. Patriots H .23–21	1949.         Giants         H         41–38           1950.         Cardinals         H         17–3            Giants         A         51–21           1951.         Giants         A         28–17            Giants         H         10–0           1952.         Cardinals         A         24–23            Giants         H         28–6           1953.         Giants         A         21–7            Giants         H         23–20           1954.         Giants         H         41–10            Giants         H         28–17            Giants         H         28–17            Giants         A         31–17           1955.         Cardinals         H         28–17            Giants         A         10–0           1956.         Cardinals         H         35–27            Giants         A         23–10           1957.         Giants         A         23–10           1957.         Giants         H         35–27	Giants H 21–14 1992 Giants A 31–21 Cardinals H 19–0 1993 Giants A 19–17 Cardinals H 16–7 1994 Giants H 20–17 Cardinals H 20–17 Cardinals A 10–9 1995 Giants A 10–9 1995 Giants (OT) A 27–21 Giants H 31–26 1996 Giants A 16–8 Cardinals H 31–23 1997 Giants H 27–13 Giants H 27–13 Giants H 27–13 Giants H 23–19 1998 Giants A 34–2 1999 Cardinals H 23–19 1999 Cardinals H 31–2 2000 Giants A 33–14 Giants H 31–2 2001 Giants H 31–2 2002 Cardinals H 17–10 Giants H 31–7 2001 Giants H 17–10 Giants H 17–10 Giants H 17–13 2002 Cardinals H 21–7 2004 Cardinals H 21–7 2004 Cardinals H 37–29 2009 Cardinals H 37–29 2009 Cardinals H 37–29 2000 Cardinals H 37–29 2000 Cardinals H 37–29 2000 Cardinals H 37–29
2015. Cardinals H 23–20 2016. Vikings. A .30-24 2018. Vikings. A .27-17 2021. Cardinals H .34-33 *NFC Divisional Playoff  NEW ENGLAND PATRIOTS (7-8)  1970. Cardinals H .31–0 1975. Cardinals H .24–17 1978. Patriots H .16–6 1981. Cardinals A .27-20 1984. Cardinals A .33–10 1990. Cardinals H .34–14 1991. Cardinals H .34–14 1991. Cardinals H .34–14 1991. Cardinals H .24–10 1993. Patriots H .23–21 1996. Patriots H .23–21 1996. Patriots H .23–21 2004. Patriots H .27–3 2004. Patriots H .27–3 2004. Patriots H .23–12 2008. Patriots A .47–7 2012. Cardinals A .20–18 2016. Patriots H .23–21 2020. Patriots H .23–21 2020. Patriots A .20–17	1949.         Giants         H         41–38           1950.         Cardinals         H         17–3            Giants         A         51–21           1951.         Giants         A         28–17            Giants         H         10–0           1952.         Cardinals         A         24–23            Giants         H         28–6           1953.         Giants         A         21–7            Giants         H         23–20           1954.         Giants         H         41–10            Giants         H         41–10            Giants         A         31–17            Giants         A         10–0           1955.         Cardinals         H         28–17            Giants         A         23–10           1956.         Cardinals         H         23–27            Giants         A         27–14            Giants         A         27–14            Giants         H         28–21 <tr< td=""><td>Giants H 21–14 1992 Giants A 31–21 Cardinals H 19–0 1993 Giants A 19–17 Cardinals H 16–7 1994 Giants H 20–17 Cardinals H 20–17 Cardinals H 20–17 Cardinals A 10–9 1995 Giants H 20–17 Giants H 10–6 1996 Giants H 10–6 1996 Giants H 31–23 1997 Giants H 27–13 Giants H 27–13 Giants H 27–13 Giants H 23–19 1998 Cardinals H 34–7 Giants H 23–19 1999 Cardinals H 34–3 Cardinals H 34–2 2000 Giants A 33–14 Giants H 31–7 2001 Giants H 31–7 2001 Giants H 31–7 2001 Giants H 31–7 2002 Cardinals H 17–10 Giants H 31–7 2004 Cardinals H 21–7 2005 Giants A 37–29 2009 Cardinals H 37–29 2009 Cardinals H 37–29 2009 Cardinals H 37–29 2009 Cardinals H 37–29 2009 Cardinals H 37–29 2009 Cardinals H 37–29 2009 Cardinals H 37–27 2014 Cardinals H 31–27 2014 Cardinals H 31–27 2014 Cardinals H 32–27 2014 Cardinals H 37–29</td></tr<>	Giants H 21–14 1992 Giants A 31–21 Cardinals H 19–0 1993 Giants A 19–17 Cardinals H 16–7 1994 Giants H 20–17 Cardinals H 20–17 Cardinals H 20–17 Cardinals A 10–9 1995 Giants H 20–17 Giants H 10–6 1996 Giants H 10–6 1996 Giants H 31–23 1997 Giants H 27–13 Giants H 27–13 Giants H 27–13 Giants H 23–19 1998 Cardinals H 34–7 Giants H 23–19 1999 Cardinals H 34–3 Cardinals H 34–2 2000 Giants A 33–14 Giants H 31–7 2001 Giants H 31–7 2001 Giants H 31–7 2001 Giants H 31–7 2002 Cardinals H 17–10 Giants H 31–7 2004 Cardinals H 21–7 2005 Giants A 37–29 2009 Cardinals H 37–29 2009 Cardinals H 37–29 2009 Cardinals H 37–29 2009 Cardinals H 37–29 2009 Cardinals H 37–29 2009 Cardinals H 37–29 2009 Cardinals H 37–27 2014 Cardinals H 31–27 2014 Cardinals H 31–27 2014 Cardinals H 32–27 2014 Cardinals H 37–29
2015. Cardinals H 23–20 2016. Vikings. A .30-24 2018. Vikings. A .27-17 2021. Cardinals H .34-33 *NFC Divisional Playoff  NEW ENGLAND PATRIOTS (7-8)  1970. Cardinals H .31-0 1975. Cardinals H .24-17 1978. Patriots H .16-6 1981. Cardinals A .27-20 1984. Cardinals H .34-14 1991. Cardinals H .34-14 1991. Cardinals H .34-14 1991. Cardinals H .24-10 1993. Patriots H .24-10 1993. Patriots H .23-21 1996. Patriots H .23-21 1996. Patriots H .23-21 2004. Patriots H .23-12 2008. Patriots H .23-12 2008. Patriots H .23-12 2008. Patriots H .23-12 2008. Patriots H .23-12 2009. Patriots H .23-12 2000. Patriots H .23-21 2000. Patriots H .23-21 2000. Patriots H .23-21 2000. Patriots H .23-21 2000. Patriots H .23-21 2020. Patriots H .23-21	1949.         Giants         H         41–38           1950.         Cardinals         H         17–3            Giants         A         51–21           1951.         Giants         A         28–17            Giants         H         10–0           1952.         Cardinals         A         24–23            Giants         H         28–6           1953.         Giants         H         28–6           1953.         Giants         H         23–20           1954.         Giants         H         23–20           1954.         Giants         H         41–10            Giants         H         41–10            Giants         A         31–17           1955.         Cardinals         H         28–17            Giants         A         10–0           1956.         Cardinals         H         35–27            Giants         A         27–14            Giants         A         27–14            Giants         H         37–7	Giants H 21–14 1992 Giants A 31–21 Cardinals H 19–0 1993 Giants A 19–17 Cardinals H 16–7 1994 Giants H 20–17 Cardinals H 20–17 Cardinals H 20–17 Cardinals A 10–9 1995 Giants (OT) A 27–21 Giants H 10–6 1996 Giants H 31–23 1997 Giants H 31–23 1997 Giants H 27–13 Giants H 27–13 Giants H 27–13 Giants H 27–13 Giants H 27–13 Giants H 27–13 Giants H 27–13 Giants H 23–19 1999 Cardinals H 34–2 2000 Giants H 34–2 2000 Giants H 31–2 2001 Giants H 31–7 2001 Giants H 31–7 2001 Giants H 31–7 2001 Giants H 31–7 2002 Cardinals H 17–10 Giants H 31–7 2004 Cardinals H 17–14 2005 Giants H 31–7 2006 Giants H 31–7 2007 Cardinals H 21–7 2008 Giants H 37–29 2009 Cardinals H 31–27 2010 Giants H 37–29 2009 Cardinals H 31–27 2011 Giants H 37–29 2009 Cardinals A 24–17 2011 Giants H 31–27 2014 Cardinals A 25–14 2017 Cardinals H 31–27 2014 Cardinals H 31–27 2014 Cardinals H 31–27 2015 Cardinals H 32–0
2015. Cardinals H 23–20 2016. Vikings. A .30-24 2018. Vikings. A .27-17 2021. Cardinals H .34-33 *NFC Divisional Playoff  NEW ENGLAND PATRIOTS (7-8)  1970. Cardinals H .31–0 1975. Cardinals H .24–17 1978. Patriots H .16–6 1981. Cardinals A .27–20 1984. Cardinals A .33–10 1990. Cardinals H .34–14 1991. Cardinals H .34–14 1991. Cardinals H .24–10 1993. Patriots H .24–10 1993. Patriots H .23–21 1996. Patriots A .31–0 1999. Patriots H .27–3 2004. Patriots H .27–3 2004. Patriots H .23–12 2008. Patriots H .23–12 2008. Patriots H .23–21 2008. Patriots H .23–21 2009. Patriots H .23–21 2009. Patriots H .23–21 2009. Patriots H .23–21 2009. Patriots H .23–21 2009. Patriots H .23–21 2009. Patriots H .23–21 2009. Patriots H .23–21 2009. Patriots H .23–21 2009. Patriots H .23–21 2009. Patriots H .23–21 2009. Patriots H .23–21 2009. Patriots H .23–21 2009. Patriots H .23–21 2009. Patriots H .23–21 2009. Patriots H .23–21 2009. Patriots H .23–21 2009. Patriots H .23–21 2009. Patriots H .23–21 2009. Patriots H .23–21	1949.         Giants         H         41–38           1950.         Cardinals         H         17–3            Giants         A         51–21           1951.         Giants         A         28–17            Giants         H         10–0           1952.         Cardinals         A         24–23            Giants         H         28–6           1953.         Giants         H         28–6           1953.         Giants         H         23–20           1954.         Giants         H         43–17            Giants         H         41–10            Giants         H         24–17            Giants         H         28–17            Giants         H         28–17            Giants         A         10–0           1956.         Cardinals         H         23–10           1957.         Giants         A         27–14            Giants         H         28–21           1958.         Giants         H         28–21 <t< td=""><td>Giants H 21–14 1992 Giants A 31–21 Cardinals H 19–0 1993 Giants A 19–17 Cardinals H 16–7 1994 Giants H 20–17 Cardinals H 20–17 Cardinals A 10–9 1995 Giants (OT) A 27–21 Giants H 10–6 1996 Giants H 31–23 1997 Giants H 31–23 1997 Giants H 27–13 Giants H 27–13 Giants H 27–13 Giants H 27–13 Giants H 27–13 Giants H 27–13 Giants H 27–13 Giants H 23–19 1999 Cardinals H 34–2 2000 Giants H 33–1 2001 Giants H 31–2 2000 Giants H 31–2 2000 Giants H 31–7 2001 Giants H 31–7 2001 Giants H 31–7 2001 Giants H 31–7 2002 Cardinals H 17–10 Giants H 31–7 2004 Cardinals H 31–7 2005 Giants H 31–7 2006 Giants H 37–29 2009 Cardinals H 37–29 2009 Cardinals H 37–29 2009 Cardinals H 37–29 2009 Cardinals A 24–17 2011 Giants H 31–27 2014 Cardinals A 25–14 2017 Cardinals H 31–27 2014 Cardinals A 25–14 2017 Cardinals A 25–14 2017 Cardinals A 27–21 2020 Cardinals A 27–21 2020 Cardinals A 27–21</td></t<>	Giants H 21–14 1992 Giants A 31–21 Cardinals H 19–0 1993 Giants A 19–17 Cardinals H 16–7 1994 Giants H 20–17 Cardinals H 20–17 Cardinals A 10–9 1995 Giants (OT) A 27–21 Giants H 10–6 1996 Giants H 31–23 1997 Giants H 31–23 1997 Giants H 27–13 Giants H 27–13 Giants H 27–13 Giants H 27–13 Giants H 27–13 Giants H 27–13 Giants H 27–13 Giants H 23–19 1999 Cardinals H 34–2 2000 Giants H 33–1 2001 Giants H 31–2 2000 Giants H 31–2 2000 Giants H 31–7 2001 Giants H 31–7 2001 Giants H 31–7 2001 Giants H 31–7 2002 Cardinals H 17–10 Giants H 31–7 2004 Cardinals H 31–7 2005 Giants H 31–7 2006 Giants H 37–29 2009 Cardinals H 37–29 2009 Cardinals H 37–29 2009 Cardinals H 37–29 2009 Cardinals A 24–17 2011 Giants H 31–27 2014 Cardinals A 25–14 2017 Cardinals H 31–27 2014 Cardinals A 25–14 2017 Cardinals A 25–14 2017 Cardinals A 27–21 2020 Cardinals A 27–21 2020 Cardinals A 27–21
2015. Cardinals H 23–20 2016. Vikings. A 30-24 2018. Vikings. A .27-17 2021. Cardinals H .34-33 *NFC Divisional Playoff  NEW ENGLAND PATRIOTS (7–8)  1970. Cardinals H .31–0 1975. Cardinals H .24–17 1978. Patriots H .16–6 1981. Cardinals A .27–20 1984. Cardinals A .33–10 1990. Cardinals H .34–14 1991. Cardinals H .34–14 1991. Cardinals H .24–10 1993. Patriots H .23–21 1996. Patriots A .31–0 1999. Patriots H .23–21 2004. Patriots H .27–3 2004. Patriots H .27–3 2004. Patriots H .23–12 2008. Patriots H .23–21 2008. Patriots H .23–21 2008. Patriots H .23–21 2009. Patriots H .23–21 2000. Patriots H .23–21 2000. Patriots H .23–21 2000. Patriots H .23–21 2000. Patriots H .23–21 2000. Patriots H .23–21 2000. Patriots H .23–21 2000. Patriots H .23–21 2000. Patriots H .23–21 2000. Patriots H .23–21 2000. Patriots H .23–21 2000. Patriots H .23–21 2000. Patriots H .23–21	1949.         Giants         H         41–38           1950.         Cardinals         H         17–3            Giants         A         51–21           1951.         Giants         A         28–17            Giants         H         10–0           1952.         Cardinals         A         24–23            Giants         H         28–6           1953.         Giants         H         28–6           1953.         Giants         H         23–20           1954.         Giants         H         23–20           1954.         Giants         H         41–10            Giants         H         41–10            Giants         H         24–17            Giants         H         28–17            Giants         A         10–1           1956.         Cardinals         H         28–17            Giants         A         27–14            Giants         H         28–21           1957.         Giants         H         28–21 <t< td=""><td>Giants H 21–14 1992 Giants A 31–21 Cardinals H 19–0 1993 Giants A 19–17 Cardinals H 16–7 1994 Giants H 20–17 Cardinals H 20–17 Cardinals H 20–17 Cardinals A 10–9 1995 Giants (OT) A 27–21 Giants H 10–6 1996 Giants H 31–23 1997 Giants H 31–23 1997 Giants H 27–13 Giants H 27–13 Giants H 27–13 Giants H 27–13 Giants H 27–13 Giants H 27–13 Giants H 27–13 Giants H 23–19 1999 Cardinals H 34–2 2000 Giants H 34–2 2000 Giants H 31–2 2001 Giants H 31–7 2001 Giants H 31–7 2001 Giants H 31–7 2001 Giants H 31–7 2002 Cardinals H 17–10 Giants H 31–7 2004 Cardinals H 17–14 2005 Giants H 31–7 2006 Giants H 31–7 2007 Cardinals H 21–7 2008 Giants H 37–29 2009 Cardinals H 31–27 2010 Giants H 37–29 2009 Cardinals H 31–27 2011 Giants H 37–29 2009 Cardinals A 24–17 2011 Giants H 31–27 2014 Cardinals A 25–14 2017 Cardinals H 31–27 2014 Cardinals H 31–27 2014 Cardinals H 31–27 2015 Cardinals H 32–0</td></t<>	Giants H 21–14 1992 Giants A 31–21 Cardinals H 19–0 1993 Giants A 19–17 Cardinals H 16–7 1994 Giants H 20–17 Cardinals H 20–17 Cardinals H 20–17 Cardinals A 10–9 1995 Giants (OT) A 27–21 Giants H 10–6 1996 Giants H 31–23 1997 Giants H 31–23 1997 Giants H 27–13 Giants H 27–13 Giants H 27–13 Giants H 27–13 Giants H 27–13 Giants H 27–13 Giants H 27–13 Giants H 23–19 1999 Cardinals H 34–2 2000 Giants H 34–2 2000 Giants H 31–2 2001 Giants H 31–7 2001 Giants H 31–7 2001 Giants H 31–7 2001 Giants H 31–7 2002 Cardinals H 17–10 Giants H 31–7 2004 Cardinals H 17–14 2005 Giants H 31–7 2006 Giants H 31–7 2007 Cardinals H 21–7 2008 Giants H 37–29 2009 Cardinals H 31–27 2010 Giants H 37–29 2009 Cardinals H 31–27 2011 Giants H 37–29 2009 Cardinals A 24–17 2011 Giants H 31–27 2014 Cardinals A 25–14 2017 Cardinals H 31–27 2014 Cardinals H 31–27 2014 Cardinals H 31–27 2015 Cardinals H 32–0
2015. Cardinals H 23–20 2016. Vikings. A .30-24 2018. Vikings. A .27-17 2021. Cardinals H .34-33 *NFC Divisional Playoff  NEW ENGLAND PATRIOTS (7-8)  1970. Cardinals H .31–0 1975. Cardinals H .24–17 1978. Patriots H .16–6 1981. Cardinals A .27–20 1984. Cardinals A .33–10 1990. Cardinals H .34–14 1991. Cardinals H .34–14 1991. Cardinals H .24–10 1993. Patriots H .23–21 1996. Patriots H .23–21 1996. Patriots H .23–21 2004. Patriots H .27–3 2004. Patriots H .27–3 2004. Patriots H .23–12 2008. Patriots A .47–7 2012. Cardinals A .20–18 2016. Patriots A .20–17  NEW ORLEANS SAINTS (15–16) 1967. Cardinals H .31–20 1968. Cardinals H .31–20 1968. Cardinals A .21–20 Cardinals H .31–17	1949.         Giants         H         41–38           1950.         Cardinals         H         17–3            Giants         A         51–21           1951.         Giants         A         28–17            Giants         H         10–0           1952.         Cardinals         A         24–23            Giants         H         28–6           1953.         Giants         H         28–17            Giants         H         23–20           1954.         Giants         H         41–10            Giants         H         41–10            Giants         H         23–20           1954.         Giants         H         23–10           1955.         Cardinals         H         28–17            Giants         A         10–0           1955.         Cardinals         H         23–10           1956.         Cardinals         H         23–10           1957.         Giants         A         27–14            Giants         H         28–21 <td>Giants H 21–14 1992 Giants A 31–21 Cardinals H 19–0 1993 Giants A 19–17 Cardinals H 16–7 1994 Giants H 20–17 Cardinals H 20–17 Cardinals A 10–9 1995 Giants (OT) A 27–21 Giants H 10–6 1996 Giants H 31–23 1997 Giants H 31–23 1997 Giants H 27–13 Giants H 27–13 Giants H 27–13 Giants H 27–13 Giants H 27–13 Giants H 27–13 Giants H 27–13 Giants H 23–19 1999 Cardinals H 34–2 2000 Giants H 33–1 2001 Giants H 31–2 2000 Giants H 31–2 2000 Giants H 31–7 2001 Giants H 31–7 2001 Giants H 31–7 2001 Giants H 31–7 2002 Cardinals H 17–10 Giants H 31–7 2004 Cardinals H 31–7 2005 Giants H 31–7 2006 Giants H 37–29 2009 Cardinals H 37–29 2009 Cardinals H 37–29 2009 Cardinals H 37–29 2009 Cardinals A 24–17 2011 Giants H 31–27 2014 Cardinals A 25–14 2017 Cardinals H 31–27 2014 Cardinals A 25–14 2017 Cardinals A 25–14 2017 Cardinals A 27–21 2020 Cardinals A 27–21 2020 Cardinals A 27–21</td>	Giants H 21–14 1992 Giants A 31–21 Cardinals H 19–0 1993 Giants A 19–17 Cardinals H 16–7 1994 Giants H 20–17 Cardinals H 20–17 Cardinals A 10–9 1995 Giants (OT) A 27–21 Giants H 10–6 1996 Giants H 31–23 1997 Giants H 31–23 1997 Giants H 27–13 Giants H 27–13 Giants H 27–13 Giants H 27–13 Giants H 27–13 Giants H 27–13 Giants H 27–13 Giants H 23–19 1999 Cardinals H 34–2 2000 Giants H 33–1 2001 Giants H 31–2 2000 Giants H 31–2 2000 Giants H 31–7 2001 Giants H 31–7 2001 Giants H 31–7 2001 Giants H 31–7 2002 Cardinals H 17–10 Giants H 31–7 2004 Cardinals H 31–7 2005 Giants H 31–7 2006 Giants H 37–29 2009 Cardinals H 37–29 2009 Cardinals H 37–29 2009 Cardinals H 37–29 2009 Cardinals A 24–17 2011 Giants H 31–27 2014 Cardinals A 25–14 2017 Cardinals H 31–27 2014 Cardinals A 25–14 2017 Cardinals A 25–14 2017 Cardinals A 27–21 2020 Cardinals A 27–21 2020 Cardinals A 27–21
2015. Cardinals H 23–20 2016. Vikings. A .30-24 2018. Vikings. A .27-17 2021. Cardinals H .34-33 *NFC Divisional Playoff  NEW ENGLAND PATRIOTS (7-8)  1970. Cardinals H .31–0 1975. Cardinals H .24–17 1978. Patriots H .16–6 1981. Cardinals A .27-20 1984. Cardinals H .34-14 1991. Cardinals H .34-14 1991. Cardinals H .34-14 1991. Cardinals H .24–10 1993. Patriots H .23–21 1996. Patriots H .23–21 1996. Patriots H .27–3 2004. Patriots H .27–3 2004. Patriots H .27–3 2004. Patriots H .23–12 2008. Patriots A .47–7 2012. Cardinals A .20–18 2016. Patriots A .20–18 2016. Patriots H .23–21 2020. Patriots H .23–21 2020. Patriots H .23–21 2020. Patriots H .23–21 2020. Patriots H .31–20 1967. Cardinals A .20–17	1949.         Giants         H         41–38           1950.         Cardinals         H         17–3            Giants         A         51–21           1951.         Giants         A         28–17            Giants         H         10–0           1952.         Cardinals         A         24–23            Giants         H         28–6           1953.         Giants         H         28–6           1953.         Giants         H         23–20           1954.         Giants         H         23–20           1954.         Giants         H         41–10            Giants         H         41–10            Giants         H         24–17            Giants         H         28–17            Giants         A         10–1           1956.         Cardinals         H         28–17            Giants         A         27–14            Giants         H         28–21           1957.         Giants         H         28–21 <t< td=""><td>Giants H 21–14 1992 Giants A 31–21 Cardinals H 19–0 1993 Giants A 19–17 Cardinals H 16–7 1994 Giants H 20–17 Cardinals H 20–17 Cardinals A 10–9 1995 Giants (T) A 27–21 Giants H 10–6 1996 Giants A 16–8 Cardinals H 31–23 1997 Giants H 27–13 Giants H 27–13 Giants H 27–13 Giants H 27–13 Giants H 23–19 1999 Cardinals H 34–2 2000 Giants A 34–7 Giants H 23–19 1999 Cardinals H 31–2 2000 Giants A 34–24 2000 Giants H 31–7 2001 Giants H 31–7 2001 Giants H 31–7 2001 Giants H 31–7 2001 Giants H 31–7 2002 Cardinals H 21–7 2004 Cardinals H 21–7 2004 Cardinals H 21–7 2006 Giants H 37–29 2009 Cardinals H 31–27 2009 Cardinals H 21–7 2010 Giants H 37–29 2009 Cardinals H 31–27 2011 Giants H 37–29 2009 Cardinals A 25–14 2017 Cardinals A 25–14 2017 Cardinals A 25–14 2019 Cardinals A 27–21 2020 Cardinals A 27–21 2020 Cardinals A 26–7</td></t<>	Giants H 21–14 1992 Giants A 31–21 Cardinals H 19–0 1993 Giants A 19–17 Cardinals H 16–7 1994 Giants H 20–17 Cardinals H 20–17 Cardinals A 10–9 1995 Giants (T) A 27–21 Giants H 10–6 1996 Giants A 16–8 Cardinals H 31–23 1997 Giants H 27–13 Giants H 27–13 Giants H 27–13 Giants H 27–13 Giants H 23–19 1999 Cardinals H 34–2 2000 Giants A 34–7 Giants H 23–19 1999 Cardinals H 31–2 2000 Giants A 34–24 2000 Giants H 31–7 2001 Giants H 31–7 2001 Giants H 31–7 2001 Giants H 31–7 2001 Giants H 31–7 2002 Cardinals H 21–7 2004 Cardinals H 21–7 2004 Cardinals H 21–7 2006 Giants H 37–29 2009 Cardinals H 31–27 2009 Cardinals H 21–7 2010 Giants H 37–29 2009 Cardinals H 31–27 2011 Giants H 37–29 2009 Cardinals A 25–14 2017 Cardinals A 25–14 2017 Cardinals A 25–14 2019 Cardinals A 27–21 2020 Cardinals A 27–21 2020 Cardinals A 26–7
2015. Cardinals H 23–20 2016. Vikings. A .30-24 2018. Vikings. A .27-17 2021. Cardinals H .34-33 *NFC Divisional Playoff  NEW ENGLAND PATRIOTS (7-8)  1970. Cardinals H .31–0 1975. Cardinals H .24–17 1978. Patriots H .16–6 1981. Cardinals A .27–20 1984. Cardinals A .33–10 1990. Cardinals H .34–14 1991. Cardinals H .34–14 1991. Cardinals H .24–10 1993. Patriots H .23–21 1996. Patriots H .23–21 1996. Patriots H .23–21 2004. Patriots H .27–3 2004. Patriots H .27–3 2004. Patriots H .23–12 2008. Patriots A .47–7 2012. Cardinals A .20–18 2016. Patriots A .20–17  NEW ORLEANS SAINTS (15–16) 1967. Cardinals H .31–20 1968. Cardinals H .31–20 1968. Cardinals A .21–20 Cardinals H .31–17	1949.         Giants         H         41–38           1950.         Cardinals         H         17–3            Giants         A         51–21           1951.         Giants         A         28–17            Giants         H         10–0           1952.         Cardinals         A         24–23            Giants         H         28–6           1953.         Giants         H         28–17            Giants         H         23–20           1954.         Giants         H         41–10            Giants         H         41–10            Giants         H         23–20           1954.         Giants         H         23–10           1955.         Cardinals         H         28–17            Giants         A         10–0           1955.         Cardinals         H         23–10           1956.         Cardinals         H         23–10           1957.         Giants         A         27–14            Giants         H         28–21 <td>Giants H 21–14 1992 Giants A 31–21 Cardinals H 19–0 1993 Giants A 19–17 Cardinals H 16–7 1994 Giants H 20–17 Cardinals H 20–17 Cardinals A 10–9 1995 Giants (OT) A 27–21 Giants H 10–6 1996 Giants H 31–23 1997 Giants H 31–23 1997 Giants H 27–13 Giants H 27–13 Giants H 27–13 Giants H 27–13 Giants H 27–13 Giants H 27–13 Giants H 27–13 Giants H 23–19 1999 Cardinals H 34–2 2000 Giants H 33–1 2001 Giants H 31–2 2000 Giants H 31–2 2000 Giants H 31–7 2001 Giants H 31–7 2001 Giants H 31–7 2001 Giants H 31–7 2002 Cardinals H 17–10 Giants H 31–7 2004 Cardinals H 31–7 2005 Giants H 37–29 2009 Cardinals H 37–29 2009 Cardinals H 37–29 2009 Cardinals H 37–29 2009 Cardinals H 37–29 2009 Cardinals H 31–27 2014 Cardinals H 31–27 2014 Cardinals H 31–27 2014 Cardinals H 32–01 2019 Cardinals H 32–01 2019 Cardinals H 32–01 2019 Cardinals H 32–01</td>	Giants H 21–14 1992 Giants A 31–21 Cardinals H 19–0 1993 Giants A 19–17 Cardinals H 16–7 1994 Giants H 20–17 Cardinals H 20–17 Cardinals A 10–9 1995 Giants (OT) A 27–21 Giants H 10–6 1996 Giants H 31–23 1997 Giants H 31–23 1997 Giants H 27–13 Giants H 27–13 Giants H 27–13 Giants H 27–13 Giants H 27–13 Giants H 27–13 Giants H 27–13 Giants H 23–19 1999 Cardinals H 34–2 2000 Giants H 33–1 2001 Giants H 31–2 2000 Giants H 31–2 2000 Giants H 31–7 2001 Giants H 31–7 2001 Giants H 31–7 2001 Giants H 31–7 2002 Cardinals H 17–10 Giants H 31–7 2004 Cardinals H 31–7 2005 Giants H 37–29 2009 Cardinals H 37–29 2009 Cardinals H 37–29 2009 Cardinals H 37–29 2009 Cardinals H 37–29 2009 Cardinals H 31–27 2014 Cardinals H 31–27 2014 Cardinals H 31–27 2014 Cardinals H 32–01 2019 Cardinals H 32–01 2019 Cardinals H 32–01 2019 Cardinals H 32–01
2015. Cardinals H 23–20 2016. Vikings. A .30-24 2018. Vikings. A .27-17 2021. Cardinals H .34-33 *NFC Divisional Playoff  NEW ENGLAND PATRIOTS (7-8)  1970. Cardinals H .31-0 1975. Cardinals H .24-17 1978. Patriots H .16-6 1981. Cardinals A .27-20 1984. Cardinals H .34-14 1990. Cardinals H .34-14 1991. Cardinals H .34-14 1991. Cardinals H .24-10 1993. Patriots H .23-21 1996. Patriots H .23-21 1996. Patriots H .27-3 2004. Patriots H .27-3 2004. Patriots H .23-12 2008. Patriots H .23-12 2008. Patriots H .23-12 2008. Patriots H .23-12 2008. Patriots H .23-12 2009. Patriots H .23-21 2000. Patriots H .23-21 2000. Patriots H .23-21 2000. Patriots H .23-21 2000. Patriots H .23-21 2000. Patriots H .23-21 2000. Patriots H .23-21 2000. Patriots H .23-21 2000. Patriots H .23-21 2000. Patriots H .23-21 2000. Patriots H .31-17 1969. Saints H .31-17 1969. Saints H .51-42 1970. Cardinals H .24-17	1949.         Giants         H         41–38           1950.         Cardinals         H         17–3            Giants         A         51–21           1951.         Giants         A         28–17            Giants         H         10–0           1952.         Cardinals         A         24–23            Giants         H         28–6           1953.         Giants         H         22–20           1954.         Giants         H         23–20           1954.         Giants         H         41–10            Giants         H         41–10            Giants         H         42–20           1954.         Giants         H         41–10            Giants         H         41–10            Giants         H         28–17            Giants         H         28–17            Giants         A         23–10           1955.         Cardinals         A         23–10           1957.         Giants         A         23–10	Giants H 21–14 1992 Giants A 31–21 Cardinals H 19–0 1993 Giants A 19–17 Cardinals H 16–7 1994 Giants H 20–17 Cardinals H 20–17 Cardinals A 10–9 1995 Giants (OT) A 27–21 Giants H 10–6 1996 Giants A 16–8 Cardinals H 31–23 1997 Giants H 27–13 Giants H 27–13 Giants H 27–13 Giants H 27–13 Giants H 23–19 1998 Giants A 34–7 Giants H 23–19 1999 Cardinals H 14–3 Cardinals H 31–23 1900 Giants H 33–19 1909 Cardinals H 14–3 Cardinals H 31–27 2001 Giants H 31–7 2001 Giants H 31–7 2001 Giants H 31–7 2001 Giants H 31–7 2001 Giants H 31–7 2004 Cardinals H 21–7 2004 Cardinals H 21–7 2004 Cardinals H 21–7 2004 Cardinals H 31–27 2008 Giants H 37–29 2009 Cardinals A 24–17 2011 Giants H 37–29 2009 Cardinals A 24–17 2011 Giants H 31–27 2014 Cardinals A 25–14 2017 Cardinals A 25–14 2019 Cardinals A 27–21 2020 Cardinals A 27–21 2020 Cardinals A 27–21
2015. Cardinals H 23–20 2016. Vikings. A .30-24 2018. Vikings. A .27-17 2021. Cardinals H .34-33 *NFC Divisional Playoff  NEW ENGLAND PATRIOTS (7–8)  1970. Cardinals H .31–0 1975. Cardinals H .24–17 1978. Patriots H .16–6 1981. Cardinals A .27–20 1984. Cardinals H .34–14 1991. Cardinals H .34–14 1991. Cardinals H .34–14 1991. Cardinals H .24–10 1993. Patriots H .23–21 1996. Patriots A .31–0 1999. Patriots A .31–0 1999. Patriots A .31–0 1999. Patriots H .27–3 2004. Patriots H .27–3 2004. Patriots H .23–12 2008. Patriots H .23–12 2008. Patriots H .23–12 2008. Patriots H .23–21 2009. Patriots H .23–21 2000. Patriots H .23–21 2000. Patriots H .23–21 2000. Patriots H .23–21 2001. Patriots H .23–21 2002. Cardinals A .20–17  NEW ORLEANS SAINTS (15–16)  1967. Cardinals H .31–20 1968. Cardinals H .31–20 1968. Cardinals H .31–17 1969. Saints H .51–42 1970. Cardinals H .24–17 1974. Saints A .14–0	1949.         Giants         H         41–38           1950.         Cardinals         H         17–3            Giants         A         51–21           1951.         Giants         A         28–17            Giants         H         10–0           1952.         Cardinals         A         24–23            Giants         H         28–6           1953.         Giants         H         28–6           1953.         Giants         H         23–20           1954.         Giants         H         42–20           1954.         Giants         H         41–10            Giants         H         42–17            Giants         H         24–17            Giants         H         28–17            Giants         H         28–17            Giants         A         23–10           1955.         Cardinals         H         28–21           1956.         Cardinals         A         27–14            Giants         H         28–21	Giants H 21–14 1992 Giants A 31–21 Cardinals H 19–0 1993 Giants A 19–17 Cardinals H 16–7 1994 Giants H 20–17 Cardinals A 10–9 1995 Giants (OT) A 27–21 Giants H 10–6 1996 Giants A 16–8 Cardinals H 31–23 1997 Giants H 27–13 Giants A 19–10 1998 Giants A 19–10 1998 Giants A 19–10 1998 Giants A 34–7 Giants H 23–19 1999 Cardinals H 31–23 1999 Cardinals H 34–24 2000 Giants A 33–14 Giants H 33–17 2001 Giants H 31–7 2001 Giants H 31–7 2001 Giants H 31–7 2001 Giants H 31–7 2001 Giants H 31–7 2001 Giants H 31–7 2001 Giants H 31–7 2001 Giants H 31–7 2001 Giants H 31–7 2001 Giants H 31–7 2001 Giants H 31–7 2001 Giants H 31–7 2004 Cardinals H 21–7 2004 Cardinals H 21–7 2004 Cardinals H 37–29 2009 Cardinals A 24–17 2011 Giants H 37–29 2009 Cardinals A 24–17 2011 Giants H 31–27 2014 Cardinals A 25–14 2017 Cardinals A 25–14 2017 Cardinals A 25–14 2017 Cardinals A 27–21 2020 Cardinals A 27–21 2020 Cardinals A 27–21 2020 Cardinals A 27–21 2020 Cardinals A 27–21 2020 Cardinals A 27–21 2020 Cardinals A 27–21 2020 Cardinals A 26–7
2015. Cardinals H 23–20 2016. Vikings. A .30-24 2018. Vikings. A .27-17 2021. Cardinals H .34-33 *NFC Divisional Playoff  NEW ENGLAND PATRIOTS (7-8)  1970. Cardinals H .31–0 1975. Cardinals H .24–17 1978. Patriots H .16–6 1981. Cardinals A .27–20 1984. Cardinals H .34–14 1991. Cardinals H .34–14 1991. Cardinals H .24–10 1993. Patriots H .23–21 1996. Patriots H .23–21 1996. Patriots H .27–3 2004. Patriots H .27–3 2004. Patriots H .27–3 2004. Patriots H .23–12 2008. Patriots H .23–12 2008. Patriots H .23–12 2008. Patriots H .23–12 2009. Patriots H .23–21 2010. Patriots H .23–21 2011. Cardinals A .20–18 2011. Cardinals A .20–18 2012. Cardinals A .20–17  NEW ORLEANS SAINTS (15–16) 1967. Cardinals H .31–20 1968. Cardinals H .31–17 1969. Saints H .31–17 1969. Saints H .31–17 1970. Cardinals H .31–17 1971. Saints A .14–0 1977. Cardinals H .49–31	1949.         Giants         H         41–38           1950.         Cardinals         H         17–3            Giants         A         51–21           1951.         Giants         A         28–17            Giants         H         10–0           1952.         Cardinals         A         24–23            Giants         H         28–6           1953.         Giants         H         28–17            Giants         H         23–20           1954.         Giants         H         41–10            Giants         H         41–10            Giants         H         41–10            Giants         H         23–20           1954.         Giants         H         23–10           1955.         Cardinals         H         28–17            Giants         A         10–0           1956.         Cardinals         H         25–27            Giants         A         27–14            Giants         A         27–14	Giants H 21–14 1992 Giants A 31–21 Cardinals H 19–0 1993 Giants A 19–17 Cardinals H 16–7 1994 Giants H 20–17 Cardinals H 20–17 Cardinals H 20–17 Cardinals H 20–17 Giants H 20–17 Giants H 10–6 1996 Giants A 16–8 Cardinals H 31–23 1997 Giants H 27–13 Giants H 27–13 Giants H 27–13 Giants H 23–19 1998 Giants A 34–7 Giants H 23–19 1999 Cardinals H 31–23 2000 Giants H 31–2 2000 Giants H 31–7 2001 Giants H 31–7 2001 Giants H 31–7 2001 Giants H 31–7 2001 Giants H 31–7 2001 Giants H 31–7 2001 Giants H 31–7 2001 Giants H 31–7 2001 Giants H 31–7 2001 Giants H 31–7 2001 Giants H 31–7 2001 Giants H 31–7 2001 Giants H 31–27 2004 Cardinals H 21–7 2005 Giants A 42–19 2008 Giants A 42–19 2009 Cardinals H 37–29 2009 Cardinals H 37–29 2009 Cardinals H 31–27 2014 Cardinals H 31–27 2014 Cardinals A 25–14 2017 Cardinals A 25–14 2017 Cardinals A 27–21 2020 Cardinals A 27–21 2020 Cardinals A 27–21 2020 Cardinals A 27–21
2015. Cardinals H 23–20 2016. Vikings. A .30-24 2018. Vikings. A .27-17 2021. Cardinals H .34-33 *NFC Divisional Playoff  NEW ENGLAND PATRIOTS (7-8)  1970. Cardinals H .31–0 1975. Cardinals H .24–17 1978. Patriots H .16-6 1981. Cardinals A .27–20 1984. Cardinals A .33–10 1990. Cardinals H .34–14 1991. Cardinals H .34–14 1991. Cardinals H .24–10 1993. Patriots H .23–21 1996. Patriots H .23–21 1996. Patriots H .23–21 2004. Patriots H .27–3 2004. Patriots H .23–12 2008. Patriots A .47–7 2012. Cardinals A .20–18 2016. Patriots H .23–21 2020. Patriots H .23–21 2020. Patriots H .23–21 2020. Patriots H .23–21 2020. Patriots H .23–21 2020. Patriots H .23–21 2020. Patriots H .23–21 2020. Patriots H .23–21 2020. Patriots H .23–21 2020. Patriots H .23–21 2020. Patriots H .23–21 2020. Patriots H .23–21 2020. Patriots H .23–21 2020. Patriots H .23–21 2020. Patriots H .23–21 2020. Patriots H .24–17 1969. Saints H .31–17 1969. Saints H .31–17 1974. Saints A .44–0 1977. Cardinals H .44–3 1980. Cardinals H .49–3 1 1980. Cardinals H .49–3 1	1949.         Giants         H         41–38           1950.         Cardinals         H         17–3            Giants         A         51–21           1951.         Giants         A         28–17            Giants         H         10–0           1952.         Cardinals         A         24–23            Giants         H         28–6           1953.         Giants         A         21–7            Giants         H         23–20           1954.         Giants         H         42–20           1954.         Giants         H         41–10            Giants         H         41–10            Giants         H         23–20           1954.         Giants         H         28–17            Giants         H         23–20           1954.         Giants         H         28–17            Giants         H         28–17            Giants         H         28–21           1955.         Cardinals         H         23–10      <	Giants H 21–14 1992 Giants A 31–21 Cardinals H 19–0 1993 Giants A 19–17 Cardinals H 16–7 1994 Giants H 20–17 Cardinals H 20–17 Cardinals A 10–9 1995 Giants (OT) A 27–21 Giants H 10–6 1996 Giants A 16–8 Cardinals H 31–23 1997 Giants H 27–13 Giants A 19–10 1998 Giants A 34–7 Giants H 23–19 1999 Cardinals H 34–3 Cardinals H 34–24 2000 Giants A 33–14 Giants H 31–7 2001 Giants H 31–7 2001 Giants H 31–7 2001 Giants H 31–7 2002 Cardinals H 31–7 2004 Cardinals H 31–7 2005 Giants A 33–14 Giants H 31–7 2006 Cardinals H 37–29 2009 Cardinals H 37–29 2009 Cardinals H 37–29 2009 Cardinals H 37–29 2009 Cardinals H 37–29 2009 Cardinals H 31–27 2011 Giants H 31–27 2014 Cardinals H 37–29 2009 Cardinals H 37–29 2009 Cardinals H 37–29 2009 Cardinals H 37–29 2019 Cardinals H 23–0 2019 Cardinals H 23–0 2019 Cardinals H 23–0 2019 Cardinals H 23–0 2019 Cardinals A 25–14 2017 Cardinals H 23–0 2019 Cardinals H 23–0 2019 Cardinals H 23–0 2019 Cardinals H 23–0 2019 Cardinals H 23–0 2019 Cardinals H 23–0 2019 Cardinals H 23–0 2019 Cardinals H 23–0 2019 Cardinals H 23–0 2019 Cardinals H 23–0 2019 Cardinals H 23–0 2019 Cardinals H 23–0 2019 Cardinals H 23–0 2019 Cardinals H 23–0 2019 Cardinals H 23–0 2019 Cardinals H 23–0 2019 Cardinals H 23–0
2015. Cardinals H 23–20 2016. Vikings. A .30-24 2018. Vikings. A .27-17 2021. Cardinals H .34-33 *NFC Divisional Playoff  NEW ENGLAND PATRIOTS (7-8)  1970. Cardinals H .31–0 1975. Cardinals H .24–17 1978. Patriots H .16–6 1981. Cardinals A .27-20 1984. Cardinals H .34-14 1991. Cardinals H .34-14 1991. Cardinals H .24–10 1993. Patriots H .23–21 1996. Patriots H .23–21 1996. Patriots H .27–3 2004. Patriots H .27–3 2004. Patriots H .23–12 2008. Patriots H .23–12 2008. Patriots A .47–7 2012. Cardinals A .20–18 2016. Patriots A .20–18 2016. Patriots H .23–21 2020. Patriots H .23–21 2020. Patriots H .23–21 2020. Patriots H .23–21 2020. Patriots H .23–21 2020. Patriots H .23–21 2020. Patriots H .23–21 2020. Patriots H .23–21 2020. Patriots H .23–21 2020. Patriots H .23–21 2020. Patriots H .23–21 2020. Patriots H .23–21 2020. Patriots H .24–17 1969. Saints H .31–17 1969. Saints H .31–17 1969. Saints H .31–17 1974. Saints A .40–7 1977. Cardinals H .49–31 1980. Cardinals H .49–31 1980. Cardinals H .49–31 1980. Cardinals A .40–7 1981. Cardinals H .30–3	1949.         Giants         H         41–38           1950.         Cardinals         H         17–3            Giants         A         51–21           1951.         Giants         A         28–17            Giants         H         10–0           1952.         Cardinals         A         24–23            Giants         H         28–6           1953.         Giants         A         21–7            Giants         H         23–20           1954.         Giants         H         23–20           1954.         Giants         H         23–20           1954.         Giants         H         23–20           1955.         Cardinals         H         28–17            Giants         A         11–10            Giants         H         28–17            Giants         A         20–1           1955.         Cardinals         H         28–21           1956.         Cardinals         H         28–21           1957.         Giants         A         27–14 </td <td>Giants H 21–14 1992 Giants A 31–21 Cardinals H 19–0 1993 Giants A 19–17 Cardinals H 16–7 1994 Giants H 20–17 Cardinals H 20–17 Cardinals A 10–9 1995 Giants (OT) A 27–21 Giants H 10–6 1996 Giants A 16–8 Cardinals H 31–23 1997 Giants H 27–13 Giants H 27–13 Giants A 19–10 1998 Giants A 34–7 Giants H 23–19 1999 Cardinals H 31–23 1999 Cardinals H 34–2 2000 Giants A 34–2 2000 Giants A 34–2 2000 Giants H 31–7 2001 Giants H 31–7 2001 Giants H 31–7 2001 Giants H 31–7 2001 Giants H 31–7 2002 Cardinals H 21–7 2004 Cardinals H 21–7 2004 Cardinals H 21–7 2005 Giants A 42–19 2008 Giants A 42–19 2008 Giants H 37–29 2009 Cardinals A 25–14 2017 Cardinals A 25–14 2017 Cardinals A 25–14 2017 Cardinals A 25–14 2017 Cardinals A 25–14 2017 Cardinals A 25–14 2017 Cardinals A 25–14 2017 Cardinals A 25–14 2017 Cardinals A 25–14 2017 Cardinals A 25–14 2017 Cardinals A 25–14 2019 Cardinals A 25–14 2017 Cardinals A 25–14 2017 Cardinals A 25–14 2017 Cardinals A 25–14 2019 Cardinals A 27–21 2020 Cardinals A 37–6 1971 Cardinals A 37–6 1978 Jets A 23–10</td>	Giants H 21–14 1992 Giants A 31–21 Cardinals H 19–0 1993 Giants A 19–17 Cardinals H 16–7 1994 Giants H 20–17 Cardinals H 20–17 Cardinals A 10–9 1995 Giants (OT) A 27–21 Giants H 10–6 1996 Giants A 16–8 Cardinals H 31–23 1997 Giants H 27–13 Giants H 27–13 Giants A 19–10 1998 Giants A 34–7 Giants H 23–19 1999 Cardinals H 31–23 1999 Cardinals H 34–2 2000 Giants A 34–2 2000 Giants A 34–2 2000 Giants H 31–7 2001 Giants H 31–7 2001 Giants H 31–7 2001 Giants H 31–7 2001 Giants H 31–7 2002 Cardinals H 21–7 2004 Cardinals H 21–7 2004 Cardinals H 21–7 2005 Giants A 42–19 2008 Giants A 42–19 2008 Giants H 37–29 2009 Cardinals A 25–14 2017 Cardinals A 25–14 2017 Cardinals A 25–14 2017 Cardinals A 25–14 2017 Cardinals A 25–14 2017 Cardinals A 25–14 2017 Cardinals A 25–14 2017 Cardinals A 25–14 2017 Cardinals A 25–14 2017 Cardinals A 25–14 2017 Cardinals A 25–14 2019 Cardinals A 25–14 2017 Cardinals A 25–14 2017 Cardinals A 25–14 2017 Cardinals A 25–14 2019 Cardinals A 27–21 2020 Cardinals A 37–6 1971 Cardinals A 37–6 1978 Jets A 23–10
2015. Cardinals H 23–20 2016. Vikings. A .30-24 2018. Vikings. A .27-17 2021. Cardinals H .34-33 *NFC Divisional Playoff  NEW ENGLAND PATRIOTS (7-8)  1970. Cardinals H .31–0 1975. Cardinals H .24–17 1978. Patriots H .16-6 1981. Cardinals A .27–20 1984. Cardinals A .33–10 1990. Cardinals H .34–14 1991. Cardinals H .34–14 1991. Cardinals H .24–10 1993. Patriots H .23–21 1996. Patriots H .23–21 1996. Patriots H .23–21 2004. Patriots H .27–3 2004. Patriots H .23–12 2008. Patriots A .47–7 2012. Cardinals A .20–18 2016. Patriots H .23–21 2020. Patriots H .23–21 2020. Patriots H .23–21 2020. Patriots H .23–21 2020. Patriots H .23–21 2020. Patriots H .23–21 2020. Patriots H .23–21 2020. Patriots H .23–21 2020. Patriots H .23–21 2020. Patriots H .23–21 2020. Patriots H .23–21 2020. Patriots H .23–21 2020. Patriots H .23–21 2020. Patriots H .23–21 2020. Patriots H .23–21 2020. Patriots H .24–17 1969. Saints H .31–17 1969. Saints H .31–17 1974. Saints A .44–0 1977. Cardinals H .44–3 1980. Cardinals H .49–3 1 1980. Cardinals H .49–3 1	1949.         Giants         H         41–38           1950.         Cardinals         H         17–3            Giants         A         51–21           1951.         Giants         A         28–17            Giants         H         10–0           1952.         Cardinals         A         24–23            Giants         H         28–6           1953.         Giants         A         21–7            Giants         H         23–20           1954.         Giants         H         42–20           1954.         Giants         H         41–10            Giants         H         41–10            Giants         H         23–20           1954.         Giants         H         28–17            Giants         H         23–20           1954.         Giants         H         28–17            Giants         H         28–17            Giants         H         28–21           1955.         Cardinals         H         23–10      <	Giants H 21–14 1992 Giants A 31–21 Cardinals H 19–0 1993 Giants A 19–17 Cardinals H 16–7 1994 Giants H 20–17 Cardinals H 20–17 Cardinals A 10–9 1995 Giants (OT) A 27–21 Giants H 10–6 1996 Giants A 16–8 Cardinals H 31–23 1997 Giants H 27–13 Giants A 19–10 1998 Giants A 34–7 Giants H 23–19 1999 Cardinals H 34–3 Cardinals H 34–24 2000 Giants A 33–14 Giants H 31–7 2001 Giants H 31–7 2001 Giants H 31–7 2001 Giants H 31–7 2002 Cardinals H 31–7 2004 Cardinals H 31–7 2005 Giants A 33–14 Giants H 31–7 2006 Cardinals H 37–29 2009 Cardinals H 37–29 2009 Cardinals H 37–29 2009 Cardinals H 37–29 2009 Cardinals H 37–29 2009 Cardinals H 31–27 2011 Giants H 31–27 2014 Cardinals H 37–29 2009 Cardinals H 37–29 2009 Cardinals H 37–29 2009 Cardinals H 37–29 2019 Cardinals H 23–0 2019 Cardinals H 23–0 2019 Cardinals H 23–0 2019 Cardinals H 23–0 2019 Cardinals A 25–14 2017 Cardinals H 23–0 2019 Cardinals H 23–0 2019 Cardinals H 23–0 2019 Cardinals H 23–0 2019 Cardinals H 23–0 2019 Cardinals H 23–0 2019 Cardinals H 23–0 2019 Cardinals H 23–0 2019 Cardinals H 23–0 2019 Cardinals H 23–0 2019 Cardinals H 23–0 2019 Cardinals H 23–0 2019 Cardinals H 23–0 2019 Cardinals H 23–0 2019 Cardinals H 23–0 2019 Cardinals H 23–0 2019 Cardinals H 23–0
2015. Cardinals H 23–20 2016. Vikings. A .30-24 2018. Vikings. A .27-17 2021. Cardinals H .34-33 *NFC Divisional Playoff  NEW ENGLAND PATRIOTS (7-8)  1970. Cardinals H .31–0 1975. Cardinals H .24–17 1978. Patriots H .16–6 1981. Cardinals A .27-20 1984. Cardinals H .34-14 1991. Cardinals H .34-14 1991. Cardinals H .24–10 1993. Patriots H .23–21 1996. Patriots H .23–21 1996. Patriots H .27–3 2004. Patriots H .27–3 2004. Patriots H .23–12 2008. Patriots H .23–12 2008. Patriots A .47–7 2012. Cardinals A .20–18 2016. Patriots A .20–18 2016. Patriots H .23–21 2020. Patriots H .23–21 2020. Patriots H .23–21 2020. Patriots H .23–21 2020. Patriots H .23–21 2020. Patriots H .23–21 2020. Patriots H .23–21 2020. Patriots H .23–21 2020. Patriots H .23–21 2020. Patriots H .23–21 2020. Patriots H .23–21 2020. Patriots H .23–21 2020. Patriots H .24–17 1969. Saints H .31–17 1969. Saints H .31–17 1969. Saints H .31–17 1974. Saints A .40–7 1977. Cardinals H .49–31 1980. Cardinals H .49–31 1980. Cardinals H .49–31 1980. Cardinals A .40–7 1981. Cardinals H .30–3	1949.         Giants         H         41–38           1950.         Cardinals         H         17–3            Giants         A         51–21           1951.         Giants         A         28–17            Giants         H         10–0           1952.         Cardinals         A         24–23            Giants         H         28–6           1953.         Giants         A         21–7            Giants         H         23–20           1954.         Giants         H         23–20           1954.         Giants         H         23–20           1954.         Giants         H         23–20           1955.         Cardinals         H         28–17            Giants         A         11–10            Giants         H         28–17            Giants         A         20–1           1955.         Cardinals         H         28–21           1956.         Cardinals         H         28–21           1957.         Giants         A         27–14 </td <td>Giants H 21–14 1992 Giants A 31–21 Cardinals H 19–0 1993 Giants A 19–17 Cardinals H 16–7 1994 Giants H 20–17 Cardinals H 20–17 Cardinals A 10–9 1995 Giants (OT) A 27–21 Giants H 10–6 1996 Giants A 16–8 Cardinals H 31–23 1997 Giants H 27–13 Giants H 27–13 Giants A 19–10 1998 Giants A 34–7 Giants H 23–19 1999 Cardinals H 31–23 1999 Cardinals H 34–2 2000 Giants A 34–2 2000 Giants A 34–2 2000 Giants H 31–7 2001 Giants H 31–7 2001 Giants H 31–7 2001 Giants H 31–7 2001 Giants H 31–7 2002 Cardinals H 21–7 2004 Cardinals H 21–7 2004 Cardinals H 21–7 2005 Giants A 42–19 2008 Giants A 42–19 2008 Giants H 37–29 2009 Cardinals A 25–14 2017 Cardinals A 25–14 2017 Cardinals A 25–14 2017 Cardinals A 25–14 2017 Cardinals A 25–14 2017 Cardinals A 25–14 2017 Cardinals A 25–14 2017 Cardinals A 25–14 2017 Cardinals A 25–14 2017 Cardinals A 25–14 2017 Cardinals A 25–14 2019 Cardinals A 25–14 2017 Cardinals A 25–14 2017 Cardinals A 25–14 2017 Cardinals A 25–14 2019 Cardinals A 27–21 2020 Cardinals A 37–6 1971 Cardinals A 37–6 1978 Jets A 23–10</td>	Giants H 21–14 1992 Giants A 31–21 Cardinals H 19–0 1993 Giants A 19–17 Cardinals H 16–7 1994 Giants H 20–17 Cardinals H 20–17 Cardinals A 10–9 1995 Giants (OT) A 27–21 Giants H 10–6 1996 Giants A 16–8 Cardinals H 31–23 1997 Giants H 27–13 Giants H 27–13 Giants A 19–10 1998 Giants A 34–7 Giants H 23–19 1999 Cardinals H 31–23 1999 Cardinals H 34–2 2000 Giants A 34–2 2000 Giants A 34–2 2000 Giants H 31–7 2001 Giants H 31–7 2001 Giants H 31–7 2001 Giants H 31–7 2001 Giants H 31–7 2002 Cardinals H 21–7 2004 Cardinals H 21–7 2004 Cardinals H 21–7 2005 Giants A 42–19 2008 Giants A 42–19 2008 Giants H 37–29 2009 Cardinals A 25–14 2017 Cardinals A 25–14 2017 Cardinals A 25–14 2017 Cardinals A 25–14 2017 Cardinals A 25–14 2017 Cardinals A 25–14 2017 Cardinals A 25–14 2017 Cardinals A 25–14 2017 Cardinals A 25–14 2017 Cardinals A 25–14 2017 Cardinals A 25–14 2019 Cardinals A 25–14 2017 Cardinals A 25–14 2017 Cardinals A 25–14 2017 Cardinals A 25–14 2019 Cardinals A 27–21 2020 Cardinals A 37–6 1971 Cardinals A 37–6 1978 Jets A 23–10

2004 Jets H 13–3	1983 Cardinals A 14–11	Steelers A 38–21
2008 Jets A 56–35	Cardinals H 31–7	1959 Cardinals H 45-24
2012 Jets A 7-6	1984 Cardinals A 34–14	Steelers A 35–20
2016 Cardinals H 28-3	Cardinals H 17–16	1960 Steelers A 27–14
2020 Cardinals A30-10	1985 Eagles A 30–7	Cardinals H 38-7
	Eagles H 24–14	1961 Steelers A 30-27
	1986 Cardinals H 13-10	Cardinals H 20–0
	Tie (OT) A 10–10	1962 Steelers H 26-17
PHILADELPHIA EAGLES	1987 Eagles H 28–23	Steelers A 19-7
(60-56-5)	Cardinals A 31–19	1963 Steelers A 23–10
1935 Cardinals H 12–3	1988 Eagles A 31–21	Cardinals H 24–23
1936 Cardinals H 13-0	Eagles H 23–17	1964 Cardinals H 34–30
1937 Tie A 6-6	1989 Eagles H 17–5	Cardinals A 21–20
1938 Eagles H 7–0	Eagles A 31–14	1965 Cardinals A 20-7
5		
1941 Eagles A 21–14	1990 Cardinals A 23–21	Cardinals H 21–17
1945 Eagles A 21–6	Eagles H 23–21	1966 Steelers A 30-9
1947 Cardinals A 45-21	1991 Cardinals A 26-10	Cardinals A 6-3
Cardinals H +28-21	Eagles H 34–14	1967 Cardinals A 28-14
1948 Cardinals H 21–14	1992 Eagles H 31–14	Tie H 14-14
		1968 Tie H 28–28
Eagles A +7-0	Eagles A 7–3	1900 Tile II 20-20
1949 Eagles A 28–3	1993 Eagles A 23–17	Cardinals A 20-10
1950 Eagles H 45–7	Cardinals H 16-3	1969 Cardinals A 27–14
Cardinals A 14-10	1994 Eagles A 17–7	Cardinals H 47–10
1951 Eagles H 17–14	Cardinals H 12-6	1972 Steelers H 25–19
1952 Eagles A 10–7	1995 Eagles H 31–19	1979 Steelers H 24–21
Cardinals H 28–22	Eagles A 21–20	1985 Steelers A 23–10
1953 Eagles H 56–17	1996 Cardinals H 36-30	1988 Cardinals H 31–14
Eagles A 38–0	Eagles A 29–19	1994 Cardinals (OT) H 20-17
1954 Eagles H 35–16	1997 Eagles (OT) A 13–10	1997 Steelers (OT) H 26-20
Eagles A 30–14	Cardinals H 31-21	2003 Steelers A 28–15
1955 Tie H 24–24	1998 Cardinals H 17–3	2007 Cardinals H 21-14
Eagles A 27–3	Cardinals (OT) A 20–17	2008 Steelers H**27–23
1956 Cardinals A 20-6	1999 Cardinals A 25–24	2011 Steelers H 32–20
Cardinals H 28–17	Cardinals H 21–17	2015 Steelers A 25–13
1957 Eagles H 38–21	2000 Eagles H 33–14	2019 Steelers H23-17
Cardinals A 31–27	Eagles A 34–9	**Super Bowl XLIII
1958 Tie H 21–21	2001 Cardinals A 21–20	Super Some NEXT
Eagles A 49–21	Eagles H 21–7	
1959 Eagles H 28–24	2002 Eagles A 38–14	
Eagles A 27–17	2005 Cardinals H 27–21	SAN FRANCISCO 49ERS
1960 Eagles A 31–27	2008 Eagles A 48–20	(29-32)
Eagles H 20-6		
Eagles H 20–6	Cardinals H**32–25	1951 Cardinals A 27-21
1961 Cardinals A 30-27	Cardinals H**32–25 2011 Cardinals A 21–17	1951 Cardinals A 27–27 1957 Cardinals A 20–10
1961 Cardinals A 30–27 Eagles H 20–7	Cardinals H**32–25 2011 Cardinals A 21–17 2012 Cardinals H 27–6	1951 Cardinals A 27-2: 1957 Cardinals A 20-10 1962 49ers H 24-17
1961 Cardinals A 30–27 Eagles H 20–7 1962 Cardinals A 27–21	Cardinals H**32–25 2011 Cardinals A 21–17 2012 Cardinals H 27–6 2013 Eagles A 24-21	1951 Cardinals A 27-2: 1957 Cardinals A 20-10: 1962 49ers H 24-1: 1964 Cardinals A 23-1:
1961       Cardinals       A       30-27          Eagles       H       20-7         1962       Cardinals       A       27-21          Cardinals       H       45-35	Cardinals H**32–25 2011 Cardinals A 21–17 2012 Cardinals H 27–6 2013 Eagles A 24-21 2014 Cardinals H 24-20	1951       Cardinals       A       27-21         1957       Cardinals       A       20-10         1962       49ers       H       24-17         1964       Cardinals       A       23-12         1968       49ers       A       35-17
1961 Cardinals A 30–27 Eagles H 20–7 1962 Cardinals A 27–21	Cardinals H**32–25 2011 Cardinals A 21–17 2012 Cardinals H 27–6 2013 Eagles A 24-21	1951.       Cardinals       A       27-21         1957.       Cardinals       A       20-10         1962.       49ers       H       24-11         1964.       Cardinals       A       23-13         1968.       49ers       A       35-11         1971.       49ers       H       26-14
1961.       Cardinals       A       30-27         .       Eagles       H       20-7         1962.       Cardinals       A       27-21         .       Cardinals       H       45-35         1963.       Cardinals       A       28-24	Cardinals H**32–25 2011 Cardinals A 21–17 2012 Cardinals H 27–6 2013 Eagles A 24-21 2014 Cardinals H 24-20	1951.       Cardinals       A       27-21         1957.       Cardinals       A       20-10         1962.       49ers       H       24-11         1964.       Cardinals       A       23-13         1968.       49ers       A       35-11         1971.       49ers       H       26-14
1961. Cardinals . A . 30–27 Eagles	Cardinals       H       **32-25         2011.       Cardinals       A       21-17         2012.       Cardinals       H       27-6         2013.       Eagles       A       24-21         2014.       Cardinals       H       24-20         2015.       Cardinals       A       40-17         2017.       Eagles       A       34-7	1951.       Cardinals       A       27-21         1957.       Cardinals       A       20-10         1962.       49ers       H       24-11         1964.       Cardinals       A       23-12         1968.       49ers       A       35-17         1971.       49ers       H       26-14         1974.       Cardinals       A       34-9
1961. Cardinals . A . 30–27 Eagles . H . 20–7 1962. Cardinals . A . 27–21 Cardinals . H . 45–35 1963. Cardinals . A . 28–24 Cardinals . H . 38–14 1964. Cardinals . A . 38–13	Cardinals       H       **32-25         2011.       Cardinals       A       21-17         2012.       Cardinals       H       27-6         2013.       Eagles       A       24-21         2014.       Cardinals       H       24-20         2015.       Cardinals       A       40-17         2017.       Eagles       A       34-7         2020.       Cardinals       H       .33-26	1951.       Cardinals       A       27-2:         1957.       Cardinals       A       20-10:         1962.       49ers       H       24-1:         1964.       Cardinals       A       23-1:         1968.       49ers       A       35-1:         1971.       49ers       H       26-14         1974.       Cardinals       A       34-6:         1976.       Cardinals       (OT)       H       23-20:
1961.       Cardinals       A       30-27          Eagles       H       .20-7         1962.       Cardinals       A       .27-21          Cardinals       H       .45-35         1963.       Cardinals       A       .28-24          Cardinals       H       .38-14         1964.       Cardinals       A       .38-13          Cardinals       H       .36-34	Cardinals H **32-25 2011. Cardinals A 21-17 2012. Cardinals H 27-6 2013. Eagles A 24-21 2014. Cardinals H 24-20 2015. Cardinals A 40-17 2017. Eagles A 34-7 2020. Cardinals H 33-26 **NFC Championship Game	1951.       Cardinals       A       27-2:         1957.       Cardinals       A       20-10:         1962.       49ers       H       24-11:         1964.       Cardinals       A       23-1:         1968.       49ers       A       35-11:         1971.       49ers       H       26-14:         1974.       Cardinals       A       34-6:         1976.       Cardinals       O(T)       H       23-20:         1978.       Cardinals       A       16-10:
1961.       Cardinals       A       30–27          Eagles       H       .20–7         1962.       Cardinals       A       .27–21          Cardinals       H       .45–35         1963.       Cardinals       A       .28–24          Cardinals       H       .38–14         1964.       Cardinals       A       .38–13          Cardinals       H       .36–34         1965.       Eagles       A       .34–27	Cardinals       H       **32-25         2011.       Cardinals       A       21-17         2012.       Cardinals       H       27-6         2013.       Eagles       A       24-21         2014.       Cardinals       H       24-20         2015.       Cardinals       A       40-17         2017.       Eagles       A       34-7         2020.       Cardinals       H       .33-26	1951.       Cardinals       A       27-21         1957.       Cardinals       A       20-10         1962.       49ers       H       24-11         1964.       Cardinals       A       23-11         1968.       49ers       A       35-11         1971.       49ers       H       26-14         1974.       Cardinals       A       34-5         1976.       Cardinals (0T)       H       23-20         1978.       Cardinals       A       16-10         1979.       Cardinals       H       13-10
1961. Cardinals A 30–27 . Eagles H 20–7 1962. Cardinals A 27–21 . Cardinals H 45–35 1963. Cardinals A 28–24 . Cardinals H 38–14 1964. Cardinals A 38–13 . Cardinals H 36–34 1965. Eagles A 34–27 . Eagles H 28–24	Cardinals H **32–25 2011. Cardinals A 21–17 2012. Cardinals H 27–6 2013. Eagles A 24-21 2014. Cardinals H 24-20 2015. Cardinals A 40-17 2017. Eagles A 34-7 2020. Cardinals H 33-26 **NFC Championship Game +NFL Championship Game	1951. Cardinals A 27-21 1957. Cardinals A 20-11 1962. 49ers. H 24-11 1964. Cardinals A 23-11 1968. 49ers. A 35-11 1971. 49ers. H 26-14 1974. Cardinals A 34-6 1976. Cardinals (OT) H 23-20 1978. Cardinals A 16-10 1979. Cardinals H 13-11 1980. 49ers (OT) A 24-21
1961.       Cardinals       A       30-27         Eagles       H       20-7         1962.       Cardinals       A       27-21         Cardinals       H       45-35         1963.       Cardinals       A       28-24         Cardinals       H       38-14         1964.       Cardinals       A       38-13         Cardinals       H       36-34         1965.       Eagles       A       34-27         Eagles       H       28-24         1966.       Cardinals       H       16-13	Cardinals H **32-25 2011. Cardinals A 21-17 2012. Cardinals H 27-6 2013. Eagles A 24-21 2014. Cardinals H 24-20 2015. Cardinals A 40-17 2017. Eagles A 34-7 2020. Cardinals H 33-26 **NFC Championship Game	1951.       Cardinals       A       27-21         1957.       Cardinals       A       20-10         1962.       49ers       H       24-11         1964.       Cardinals       A       23-12         1968.       49ers       A       35-11         1971.       49ers       H       26-14         1974.       Cardinals       A       34-9         1976.       Cardinals       OT)       H       23-20         1978.       Cardinals       A       16-10         1979.       Cardinals       H       13-10         1980.       49ers       OT)       A       24-22         1982.       49ers       H       31-20
1961. Cardinals A 30–27 . Eagles H 20–7 1962. Cardinals A 27–21 . Cardinals H 45–35 1963. Cardinals A 28–24 . Cardinals H 38–14 1964. Cardinals A 38–13 . Cardinals H 36–34 1965. Eagles A 34–27 . Eagles H 28–24	Cardinals H **32-25 2011. Cardinals A 21-17 2012. Cardinals H 27-6 2013. Eagles A 24-21 2014. Cardinals H .24-20 2015. Cardinals A .40-17 2017. Eagles A 34-7 2020. Cardinals H .33-26 **NFC Championship Game +NFL Championship Game  Steelers	1951. Cardinals A 27-21 1957. Cardinals A 20-11 1962. 49ers. H 24-11 1964. Cardinals A 23-11 1968. 49ers. A 35-11 1971. 49ers. H 26-14 1974. Cardinals A 34-6 1976. Cardinals (OT) H 23-20 1978. Cardinals A 16-10 1979. Cardinals H 13-11 1980. 49ers (OT) A 24-21
1961.       Cardinals       A       30-27         Eagles       H       20-7         1962.       Cardinals       A       27-21         Cardinals       H       45-35         1963.       Cardinals       A       28-24         Cardinals       H       38-14         1964.       Cardinals       A       38-13         Cardinals       H       36-34         1965.       Eagles       A       34-27         Eagles       H       28-24         1966.       Cardinals       H       16-13	Cardinals H **32–25 2011. Cardinals A 21–17 2012. Cardinals H 27–6 2013. Eagles A 24-21 2014. Cardinals H 24-20 2015. Cardinals A 40-17 2017. Eagles A 34-7 2020. Cardinals H 33-26 **NFC Championship Game +NFL Championship Game	1951.       Cardinals       A       27-21         1957.       Cardinals       A       20-10         1962.       49ers       H       24-11         1964.       Cardinals       A       23-12         1968.       49ers       A       35-11         1971.       49ers       H       26-14         1974.       Cardinals       A       34-9         1976.       Cardinals       OT)       H       23-20         1978.       Cardinals       A       16-10         1979.       Cardinals       H       13-10         1980.       49ers       OT)       A       24-22         1982.       49ers       H       31-20
1961.       Cardinals       A       30–27          Eagles       H       20–7         1962.       Cardinals       A       27–21          Cardinals       H       45–35         1963.       Cardinals       A       28–24          Cardinals       H       38–14         1964.       Cardinals       A       38–13          Cardinals       H       36–34         1965.       Eagles       A       34–27          Eagles       H       28–24         1966.       Cardinals       H       16–13          Cardinals       A       41–10         1967.       Cardinals       H       48–14	Cardinals H **32-25 2011. Cardinals A 21-17 2012. Cardinals H 27-6 2013. Eagles A 24-21 2014. Cardinals H 24-20 2015. Cardinals A 40-17 2017. Eagles A 34-7 2020. Cardinals H 33-26 **NFC Championship Game +NFL Championship Game  **PTTSBURGH STEELERS	1951.       Cardinals       A       27-21         1957.       Cardinals       A       20-10         1962.       49ers.       H       24-11         1964.       Cardinals       A       23-11         1968.       49ers.       A       35-11         1971.       49ers.       H       26-14         1974.       Cardinals       A       34-6         1976.       Cardinals (0T)       H       23-26         1978.       Cardinals       A       16-10         1979.       Cardinals       H       13-10         1980.       49ers (0T)       A       24-22         1982.       49ers       H       31-20         1983.       49ers       H       42-27         1986.       49ers       A       43-11
1961       Cardinals       A       30-27         Eagles       H       20-7         1962       Cardinals       A       27-21         Cardinals       H       45-35         1963       Cardinals       A       28-24         Cardinals       H       38-14         1964       Cardinals       A       38-13         Cardinals       H       36-34         1965       Eagles       A       34-27         Eagles       H       28-24         1966       Cardinals       H       16-13         Cardinals       A       41-10         1967       Cardinals       H       48-14         1968       Cardinals       A       45-17	Cardinals H **32-25 2011. Cardinals A 21-17 2012. Cardinals H 27-6 2013. Eagles A 24-21 2014. Cardinals H 24-20 2015. Cardinals A 40-17 2017. Eagles A 34-7 2020. Cardinals H 33-26 **NFC Championship Game  Steelers  PITTSBURGH STEELERS (23-35-3)	1951.       Cardinals       A       27-21         1957.       Cardinals       A       20-10         1962.       49ers.       H       24-11         1964.       Cardinals       A       23-11         1968.       49ers.       A       35-11         1971.       49ers.       H       26-14         1974.       Cardinals       A       34-5         1976.       Cardinals (OT)       H       23-20         1978.       Cardinals       A       16-11         1979.       Cardinals       H       13-10         1980.       49ers (OT)       A       24-22         1982.       49ers       H       31-20         1983.       49ers       H       42-27         1986.       49ers       A       43-11         1987.       49ers       A       34-28         1987.       49ers       A       34-28
1961.       Cardinals       A       30-27         .       Eagles       H       20-7         1962.       Cardinals       A       27-21         .       Cardinals       H       45-35         1963.       Cardinals       A       28-24         .       Cardinals       H       38-14         1964.       Cardinals       A       38-13         .       Cardinals       H       36-34         1965.       Eagles       A       34-27         .       Eagles       A       34-27         .       Eagles       H       28-24         1966.       Cardinals       H       16-13         .       Cardinals       A       41-10         1967.       Cardinals       H       48-14         1968.       Cardinals       A       45-17         1969.       Eagles       H       34-30	Cardinals H **32-25 2011. Cardinals A 21-17 2012. Cardinals H 27-6 2013. Eagles A 24-21 2014. Cardinals H 24-20 2015. Cardinals A 40-17 2017. Eagles A 34-7 2020. Cardinals H 33-26 **NFC Championship Game +NFL Championship Game  Steelers  PITTSBURGH STEELERS (23-35-3) 1933. Steelers H 14-13	1951.       Cardinals       A       27-21         1957.       Cardinals       A       20-10         1962.       49ers.       H       24-11         1964.       Cardinals       A       23-11         1968.       49ers.       A       35-11         1971.       49ers.       H       26-14         1974.       Cardinals       A       34-6         1976.       Cardinals (OT)       H       23-20         1978.       Cardinals       A       16-10         1979.       Cardinals       H       13-11         1980.       49ers (OT)       A       24-22         1982.       49ers.       H       31-20         1983.       49ers.       H       42-21         1986.       49ers.       A       34-21         1987.       49ers.       A       34-21         1988.       Cardinals       H       24-22
1961       Cardinals       A       30-27         Eagles       H       20-7         1962       Cardinals       A       27-21         Cardinals       H       45-35         1963       Cardinals       A       28-24         Cardinals       H       38-14         1964       Cardinals       A       38-13         Cardinals       H       36-34         1965       Eagles       A       34-27         Eagles       H       28-24         1966       Cardinals       H       16-13         Cardinals       A       41-10         1967       Cardinals       H       48-14         1968       Cardinals       H       45-17         1969       Eagles       H       34-30         1970       Cardinals       A       35-20	Cardinals H **32-25 2011. Cardinals A 21-17 2012. Cardinals H 27-6 2013. Eagles A 24-21 2014. Cardinals H 24-20 2015. Cardinals A 40-17 2017. Eagles A 34-7 2020. Cardinals H 33-26 **NFC Championship Game +NFL Championship Game  Steelers  PITTSBURGH STEELERS (23-35-3) 1933. Steelers H 14-13 1935. Steelers A 17-13	1951. Cardinals A 27-22 1957. Cardinals A 20-10 1962. 49ers H 24-12 1964. Cardinals A 23-13 1968. 49ers A 35-12 1971. 49ers H 26-14 1974. Cardinals A 34-9 1976. Cardinals (OT) H 23-20 1978. Cardinals (OT) H 23-20 1978. Cardinals H 13-10 1979. Cardinals H 13-11 1980. 49ers (OT) A 24-22 1982. 49ers H 31-20 1983. 49ers H 42-22 1986. 49ers A 43-17 1987. 49ers A 34-28 1988. Cardinals H 24-22 1988. Cardinals H 24-22 1988. Cardinals H 24-22
1961       Cardinals       A       30-27         Eagles       H       20-7         1962       Cardinals       A       27-21         Cardinals       H       45-35         1963       Cardinals       A       28-24         Cardinals       H       38-14         1964       Cardinals       A       38-13         Cardinals       H       36-34         1965       Eagles       A       34-27         Eagles       H       28-24         1966       Cardinals       H       16-13         Cardinals       A       41-10         1967       Cardinals       H       48-14         1968       Cardinals       A       45-17         1969       Eagles       H       34-30         1970       Cardinals       A       35-20         Cardinals       H       23-14	Cardinals H **32-25 2011. Cardinals A 21-17 2012. Cardinals H 27-6 2013. Eagles A 24-21 2014. Cardinals H 24-20 2015. Cardinals A 40-17 2017. Eagles A 34-7 2020. Cardinals H 33-26 **NFC Championship Game +NFL Championship Game +NFL Championship Game  Steelers  PITTSBURGH STEELERS (23-35-3) 1933. Steelers H 14-13 1935. Steelers A 17-13 1936. Cardinals H 14-6	1951.       Cardinals       A       27-21         1957.       Cardinals       A       20-10         1962.       49ers.       H       24-11         1964.       Cardinals       A       23-13         1968.       49ers.       A       35-11         1971.       49ers.       H       26-14         1974.       Cardinals       A       34-9         1976.       Cardinals       A       16-10         1979.       Cardinals       H       13-10         1979.       Cardinals       H       13-10         1980.       49ers (OT)       A       24-22         1982.       49ers       H       31-20         1983.       49ers       H       42-21         1986.       49ers       A       43-11         1987.       49ers       A       34-21         1988.       Cardinals       H       24-22         1991.       49ers       A       34-21         1992.       Cardinals       H       24-21         1992.       Cardinals       H       24-21
1961.       Cardinals       A       30-27          Eagles       H       20-7         1962.       Cardinals       A       27-21          Cardinals       H       45-35         1963.       Cardinals       A       28-24          Cardinals       H       38-14         1964.       Cardinals       A       38-13          Cardinals       H       36-34         1965.       Eagles       A       34-27          Eagles       A       34-27          Cardinals       H       16-13          Cardinals       H       16-13          Cardinals       H       48-14         1968.       Cardinals       H       48-14         1968.       Cardinals       A       45-17         1969.       Eagles       H       34-30         1970.       Cardinals       A       35-20          Cardinals       H       23-14         1971.       Eagles       H       37-20	Cardinals H **32-25 2011. Cardinals A 21-17 2012. Cardinals H 27-6 2013. Eagles A 24-21 2014. Cardinals H 24-20 2015. Cardinals A 40-17 2017. Eagles A 34-7 2020. Cardinals H 33-26 **NFC Championship Game +NFL Championship Game +NFL Steelers H 14-13 1935. Steelers H 14-13 1936. Cardinals H 14-6 1937. Cardinals H 13-7	1951.         Cardinals         A         27-21           1957.         Cardinals         A         20-10           1962.         49ers.         H         24-11           1964.         Cardinals         A         23-11           1968.         49ers.         A         35-17           1971.         49ers.         H         26-14           1974.         Cardinals         A         34-6           1976.         Cardinals (OT)         H         23-26           1978.         Cardinals         A         16-11           1979.         Cardinals         H         13-10           1980.         49ers (OT)         A         24-22           1982.         49ers         H         42-21           1983.         49ers         H         42-21           1986.         49ers         A         43-11           1987.         49ers         A         34-28           1988.         Cardinals         H         24-22           1991.         49ers         A         14-10           1992.         Cardinals         H         24-21           1993.         49ers         A </th
1961       Cardinals       A       30-27         Eagles       H       20-7         1962       Cardinals       A       27-21         Cardinals       H       45-35         1963       Cardinals       A       28-24         Cardinals       H       38-14         1964       Cardinals       A       38-13         Cardinals       H       36-34         1965       Eagles       A       34-27         Eagles       H       28-24         1966       Cardinals       H       16-13         Cardinals       A       41-10         1967       Cardinals       H       48-14         1968       Cardinals       A       45-17         1969       Eagles       H       34-30         1970       Cardinals       A       35-20         Cardinals       H       23-14	Cardinals H **32-25 2011. Cardinals A 21-17 2012. Cardinals H 27-6 2013. Eagles A 24-21 2014. Cardinals H 24-20 2015. Cardinals A 40-17 2017. Eagles A 34-7 2020. Cardinals H 33-26 **NFC Championship Game +NFL Championship Game +NFL Championship Game  Steelers  PITTSBURGH STEELERS (23-35-3) 1933. Steelers H 14-13 1935. Steelers A 17-13 1936. Cardinals H 14-6 1937. Cardinals H 14-6 1937. Cardinals A 13-7 1939. Cardinals A 10-0	1951.       Cardinals       A       27-21         1957.       Cardinals       A       20-10         1962.       49ers.       H       24-11         1964.       Cardinals       A       23-13         1968.       49ers.       A       35-11         1971.       49ers.       H       26-14         1974.       Cardinals       A       34-9         1976.       Cardinals       A       16-10         1979.       Cardinals       H       13-10         1979.       Cardinals       H       13-10         1980.       49ers (OT)       A       24-22         1982.       49ers       H       31-20         1983.       49ers       H       42-21         1986.       49ers       A       43-11         1987.       49ers       A       34-21         1988.       Cardinals       H       24-22         1991.       49ers       A       34-21         1992.       Cardinals       H       24-21         1992.       Cardinals       H       24-21
1961.       Cardinals       A       30-27          Eagles       H       20-7         1962.       Cardinals       A       27-21          Cardinals       H       45-35         1963.       Cardinals       A       28-24          Cardinals       H       38-14         1964.       Cardinals       A       38-13          Cardinals       H       36-34         1965.       Eagles       A       34-27          Eagles       A       34-27          Cardinals       H       16-13          Cardinals       H       16-13          Cardinals       H       48-14         1968.       Cardinals       H       48-14         1968.       Cardinals       A       45-17         1969.       Eagles       H       34-30         1970.       Cardinals       A       35-20          Cardinals       H       23-14         1971.       Eagles       H       37-20	Cardinals H **32-25 2011. Cardinals A 21-17 2012. Cardinals H 27-6 2013. Eagles A 24-21 2014. Cardinals H 24-20 2015. Cardinals A 40-17 2017. Eagles A 34-7 2020. Cardinals H 33-26 **NFC Championship Game +NFL Championship Game +NFL Steelers H 14-13 1935. Steelers H 14-13 1936. Cardinals H 14-6 1937. Cardinals H 13-7	1951.         Cardinals         A         27-21           1957.         Cardinals         A         20-10           1962.         49ers.         H         24-11           1964.         Cardinals         A         23-11           1968.         49ers.         A         35-17           1971.         49ers.         H         26-14           1974.         Cardinals         A         34-6           1976.         Cardinals (OT)         H         23-26           1978.         Cardinals         A         16-11           1979.         Cardinals         H         13-10           1980.         49ers (OT)         A         24-22           1982.         49ers         H         42-21           1983.         49ers         H         42-21           1986.         49ers         A         43-11           1987.         49ers         A         34-28           1988.         Cardinals         H         24-22           1991.         49ers         A         14-10           1992.         Cardinals         H         24-21           1993.         49ers         A </th
1961         Cardinals         A         30-27           Eagles         H         20-7           1962         Cardinals         A         27-21           Cardinals         H         45-35           1963         Cardinals         A         28-24           Cardinals         H         38-14           1964         Cardinals         A         38-13           Cardinals         H         36-34           1965         Eagles         A         34-27           Eagles         A         34-27           Eagles         H         28-24           1966         Cardinals         H         16-13           Cardinals         A         41-10           1967         Cardinals         A         45-17           1968         Cardinals         H         48-14           1969         Eagles         H         34-30           1970         Cardinals         A         35-20           Cardinals         H         23-14           1971         Eagles         H         37-20           Eagles         A         19-7           1972         Tie         A	Cardinals H **32-25 2011. Cardinals A 21-17 2012. Cardinals H 27-6 2013. Eagles A 24-21 2014. Cardinals H 24-20 2015. Cardinals A 40-17 2017. Eagles A 34-7 2020. Cardinals H 33-26 **NFC Championship Game +NFL Championship Game  Steelers  PITTSBURGH STEELERS (23-35-3) 1933. Steelers H 14-13 1935. Steelers A 17-13 1936. Cardinals H 14-6 1937. Cardinals H 14-6 1937. Cardinals A 13-7 1939. Cardinals A 10-0 1940. Tie A 7-7	1951.         Cardinals         A         27-22           1957.         Cardinals         A         20-10           1962.         49ers.         H         24-11           1964.         Cardinals         A         23-12           1968.         49ers.         A         35-11           1971.         49ers.         H         26-14           1974.         Cardinals         A         34-2           1976.         Cardinals         A         16-10           1978.         Cardinals         A         16-10           1979.         Cardinals         H         13-11           1980.         49ers         H         31-21           1980.         49ers         H         31-22           1982.         49ers         H         42-22           1983.         49ers         H         42-22           1986.         49ers         A         43-11           1987.         49ers         A         34-28           1988.         Cardinals         H         24-22           1991.         49ers         A         14-10           1992.         Cardinals         H
1961         Cardinals         A         30-27           Eagles         H         20-7           1962         Cardinals         A         27-21           Cardinals         H         45-35           1963         Cardinals         A         28-24           Cardinals         H         38-14           1964         Cardinals         A         38-13           Cardinals         H         36-34           1965         Eagles         A         34-27           Eagles         H         28-24           1966         Cardinals         H         16-13           Cardinals         A         41-10           1967         Cardinals         H         48-14           1968         Cardinals         H         48-14           1969         Eagles         H         34-30           1970         Cardinals         A         35-20           Cardinals         H         23-14           1971         Eagles         H         37-20           Eagles         H         37-20           Eagles         A         19-7           1972         Tie         A	Cardinals H **32-25 2011. Cardinals A 21-17 2012. Cardinals H 27-6 2013. Eagles A 24-21 2014. Cardinals H 24-20 2015. Cardinals A 40-17 2017. Eagles A 34-7 2020. Cardinals H 33-26 **NFC Championship Game +NFL Championship Game +NFL Championship Game  Steelers  PITTSBURGH STEELERS (23-35-3)  1933. Steelers H 14-13 1935. Steelers A 17-13 1936. Cardinals H 14-6 1937. Cardinals H 14-6 1937. Cardinals A 13-7 1939. Cardinals A 10-0 1940. Tie A 7-7 1942. Steelers A 19-3	1951.         Cardinals         A         27-22           1957.         Cardinals         A         20-10           1962.         49ers.         H         24-17           1964.         Cardinals         A         23-12           1968.         49ers.         A         35-11           1971.         49ers.         H         26-14           1974.         Cardinals         A         34-9           1976.         Cardinals         A         16-10           1979.         Cardinals         H         13-11           1980.         49ers         H         13-20           1982.         49ers         H         31-20           1983.         49ers         H         42-21           1986.         49ers         A         43-11           1987.         49ers         A         43-11           1988.         Cardinals         H         24-22           1991.         49ers         A         14-10           1992.         Cardinals         H         24-21           1993.         49ers         A         14-10           1993.         49ers         A <t< th=""></t<>
1961         Cardinals         A         30-27           Eagles         H         20-7           1962         Cardinals         A         27-21           Cardinals         H         45-35           1963         Cardinals         A         28-24           Cardinals         H         38-14           1964         Cardinals         A         38-13           Cardinals         H         36-34           1965         Eagles         A         34-27           Eagles         H         28-24           1966         Cardinals         H         16-13           Cardinals         A         41-10           1967         Cardinals         H         48-14           1968         Cardinals         H         48-14           1969         Eagles         H         34-30           1970         Cardinals         A         35-20           Cardinals         H         23-14           1971         Eagles         H         37-20           Eagles         A         19-7           1972         Tie         A         6-6           Cardinals	Cardinals H **32-25 2011. Cardinals A 21-17 2012. Cardinals H 27-6 2013. Eagles A 24-21 2014. Cardinals H 24-20 2015. Cardinals H 24-20 2015. Cardinals A 40-17 2017. Eagles A 34-7 2020. Cardinals H 33-26 **NFC Championship Game +NFL Championship Game +NFL Championship Game  Steelers H 14-13 1935. Steelers H 14-13 1936. Cardinals H 14-6 1937. Cardinals H 14-6 1937. Cardinals A 13-7 1939. Cardinals A 10-0 1940. Tie A 7-7 1942. Steelers A 19-3 1945. Steelers A 23-0	1951. Cardinals A 27-2: 1957. Cardinals A 20-1( 1962. 49ers H 24-1; 1964. Cardinals A 23-1; 1968. 49ers A 35-1; 1971. 49ers H 26-14 1974. Cardinals A 34-9; 1976. Cardinals (OT) H 23-2( 1978. Cardinals A 16-1( 1979. Cardinals H 13-1( 1979. Cardinals H 13-1( 1980. 49ers (OT) A 24-2; 1982. 49ers H 31-2( 1983. 49ers A 43-1; 1987. 49ers A 43-1; 1987. 49ers A 34-2; 1988. Cardinals H 24-2; 1988. Cardinals H 24-2; 1991. 49ers A 14-1( 1992. Cardinals H 24-2; 1991. 49ers A 14-1( 1993. 49ers A 28-14 1993. 49ers A 28-14 1999. 49ers A 28-14 1999. 49ers A 28-14 1999. 49ers A 28-2002. 49ers A 38-28 149ers A 38-28 149ers A 38-28 149ers A 38-28 149ers A 38-28 149ers A 38-28 149ers A 38-28 149ers A 38-28 149ers A 38-28 149ers A 38-28
1961.         Cardinals         A         30-27            Eagles         H         20-7           1962.         Cardinals         A         27-21            Cardinals         H         45-35           1963.         Cardinals         A         28-24            Cardinals         H         38-14           1964.         Cardinals         A         38-13            Cardinals         H         36-34           1965.         Eagles         A         34-27            Eagles         A         34-27            Eagles         H         28-24           1966.         Cardinals         H         16-13            Cardinals         H         16-13            Cardinals         H         41-10           1967.         Cardinals         H         48-14           1968.         Cardinals         H         45-17           1969.         Eagles         H         34-30           1970.         Cardinals         A         35-20            Cardinals         A	Cardinals H **32-25 2011. Cardinals A 21-17 2012. Cardinals H 27-6 2013. Eagles A 24-21 2014. Cardinals H 24-20 2015. Cardinals A 40-17 2017. Eagles A 34-7 2020. Cardinals H 33-26 **NFC Championship Game +NFL Championship Game +NFL Championship Game  Steelers H 14-13 1935. Steelers A 17-13 1936. Cardinals H 14-6 1937. Cardinals H 14-6 1937. Cardinals A 10-0 1940. Tie A 7-7 1942. Steelers A 19-3 1945. Steelers A 23-0 1946. Steelers A 23-0	1951.         Cardinals         A         27-22           1957.         Cardinals         A         20-10           1962.         49ers.         H         24-11           1964.         Cardinals         A         23-12           1968.         49ers.         A         35-17           1971.         49ers.         H         26-14           1974.         Cardinals         A         34-6           1976.         Cardinals (OT)         H         23-26           1978.         Cardinals         A         16-11           1979.         Cardinals         H         13-10           1980.         49ers (OT)         A         24-22           1982.         49ers         H         42-21           1983.         49ers         H         42-21           1984.         49ers         A         43-12           1987.         49ers         A         34-28           1991.         49ers         A         14-10           1992.         Cardinals         H         24-21           1993.         49ers         A         28-14           1999.         49ers         A
1961 Cardinals A 30–27     Eagles H 20–7 1962 Cardinals A 27–21     Cardinals H 45–35 1963 Cardinals H 38–14 1964 Cardinals H 38–14 1964 Cardinals H 38–14 1965 Eagles A 34–27     Eagles H 28–24 1966 Cardinals H 16–13     Cardinals H 48–14 1967 Cardinals H 48–14 1968 Cardinals H 36–34 1967 Cardinals H 36–34 1967 Cardinals H 36–34 1968 Cardinals H 36–30 1970 Cardinals H 48–14 1968 Cardinals H 48–14 1969 Eagles H 34–30 1970 Cardinals H 37–20     Cardinals H 23–14 1971 Eagles H 37–20     Cardinals H 23–14 1971 Eagles H 37–20     Cardinals H 24–23 1973 Cardinals H 24–23 1973 Cardinals H 24–23 1973 Cardinals A 34–23     Cardinals A 34–33     Eagles H 27–24 1974 Cardinals H 27–24	Cardinals H **32-25 2011. Cardinals A 21-17 2012. Cardinals H 27-6 2013. Eagles A 24-21 2014. Cardinals H 24-20 2015. Cardinals A 40-17 2017. Eagles A 34-7 2020. Cardinals H 33-26 **NFC Championship Game +NFL Championship Game  Steelers  PITTSBURGH STEELERS (23-35-3)  1933. Steelers H 14-13 1935. Steelers A 17-13 1936. Cardinals H 14-6 1937. Cardinals H 14-6 1937. Cardinals A 13-7 1939. Cardinals A 13-7 1940. Tie A 7-7 1942. Steelers A 19-3 1945. Steelers A 23-0 1946. Steelers A 23-0 1946. Steelers A 14-7 1948. Cardinals A 24-7	1951. Cardinals A 27-2: 1957. Cardinals A 20-1( 1962. 49ers. H 24-1; 1964. Cardinals A 23-1: 1968. 49ers. A 35-1: 1971. 49ers. H 26-14 1974. Cardinals A 34-6 1976. Cardinals (OT) H 23-2( 1978. Cardinals H 13-1( 1979. Cardinals H 13-1( 1979. Cardinals H 13-1( 1980. 49ers (OT) A 24-2: 1982. 49ers. H 31-2( 1983. 49ers. H 42-2: 1984. 49ers. A 34-2( 1985. A 43-1: 1987. 49ers. A 34-2( 1988. Cardinals H 24-2: 1991. 49ers. A 34-2( 1991. 49ers. A 14-1( 1992. Cardinals H 24-1( 1992. Cardinals H 24-1( 1993. 49ers. A 28-1( 1999. 49ers. A 28-1( 1999. 49ers. A 28-1( 1999. 49ers. A 38-2( 1999. 49ers. A 38-2( 1900. 49ers. A 38-2( 1900. 49ers. H 17-1( 1900. Cardinals (OT) H 16-1( 1901. 49ers. H 17-1( 1903. Cardinals (OT) H 16-1( 1903. Cardinals (OT) H 16-1( 1903. Cardinals (OT) H 16-1( 1903. Cardinals (OT) H 16-1( 1903. Cardinals (OT) H 16-1( 1904. 1905. A 50-14
1961 Cardinals A 30–27     Eagles H 20–7 1962 Cardinals A 27–21     Cardinals H 45–35 1963 Cardinals H 38–14 1964 Cardinals H 38–14 1964 Cardinals H 38–13     Cardinals H 36–34 1965 Eagles A 34–27     Eagles H 28–24 1966 Cardinals H 16–13     Cardinals H 36–13     Cardinals H 36–34 1968 Cardinals H 36–34 1969 Cardinals H 36–34 1967 Cardinals H 36–13     Cardinals H 36–13     Cardinals H 36–13     Cardinals H 36–14 1968 Cardinals H 34–10 1967 Cardinals H 34–30 1970 Cardinals H 34–30 1970 Cardinals H 35–20     Cardinals H 37–20     Cardinals H 34–33 1971 Eagles H 37–20     Cardinals H 37–20     Eagles H 37–20     Eagles H 37–20     Cardinals H 24–23 1973 Cardinals H 24–23 1973 Cardinals H 24–23 1974 Cardinals H 7–3     Cardinals H 7–3     Cardinals H 7–3     Cardinals H 7–3     Cardinals H 7–3	Cardinals H **32-25 2011. Cardinals A 21-17 2012. Cardinals H 27-6 2013. Eagles A 24-21 2014. Cardinals H 24-20 2015. Cardinals A 40-17 2017. Eagles A 34-7 2020. Cardinals H 33-26 **NFC Championship Game +NFL Championship Game  Steelers  PITTSBURGH STEELERS (23-35-3)  1933. Steelers H 14-13 1936. Cardinals H 14-6 1937. Cardinals H 14-6 1937. Cardinals H 14-6 1937. Cardinals A 13-7 1939. Cardinals A 13-7 1940. Tie A 7-7 1942. Steelers A 19-3 1945. Steelers A 23-0 1946. Steelers A 23-0 1946. Steelers A 14-7 1948. Cardinals A 24-7 1950. Steelers H 28-17	1951. Cardinals A 27-2: 1957. Cardinals A 20-1( 1962. 49ers. H 24-1; 1964. Cardinals A 23-1: 1968. 49ers. A 35-1: 1971. 49ers. H 26-14 1974. Cardinals A 34-6 1976. Cardinals (OT) H 23-2( 1978. Cardinals A 16-1( 1979. Cardinals H 13-1( 1980. 49ers (OT) A 24-2: 1982. 49ers. H 31-2( 1983. 49ers. H 42-2: 1986. 49ers. A 43-1; 1987. 49ers. A 43-1; 1988. Cardinals H 24-2: 1988. Cardinals H 24-2: 1991. 49ers. A 14-1( 1993. 49ers. A 14-1( 1993. 49ers. A 14-1( 1993. 49ers. A 28-14 1999. 49ers. A 28-14 1999. 49ers. H 24-1( 2000. 49ers. A 38-2( 2002. 49ers. A 38-2( 2002. 49ers. A 38-2( 2003. Cardinals (OT) H 16-13 2003. Cardinals (OT) H 16-13 2004. 49ers. A 50-12 2004. 49ers. A 50-12
1961 Cardinals A 30–27     Eagles H 20–7 1962 Cardinals A 27–21     Cardinals H 45–35 1963 Cardinals H 38–14 1964 Cardinals H 38–14 1964 Cardinals H 38–14 1965 Eagles A 34–27     Eagles H 28–24 1966 Cardinals H 16–13     Cardinals H 48–14 1967 Cardinals H 48–14 1968 Cardinals H 36–34 1967 Cardinals H 36–34 1967 Cardinals H 36–34 1968 Cardinals H 36–30 1970 Cardinals H 48–14 1968 Cardinals H 48–14 1969 Eagles H 34–30 1970 Cardinals H 37–20     Cardinals H 23–14 1971 Eagles H 37–20     Cardinals H 23–14 1971 Eagles H 37–20     Cardinals H 24–23 1973 Cardinals H 24–23 1973 Cardinals H 24–23 1973 Cardinals A 34–23     Cardinals A 34–33     Eagles H 27–24 1974 Cardinals H 27–24	Cardinals H **32-25 2011. Cardinals A 21-17 2012. Cardinals H 27-6 2013. Eagles A 24-21 2014. Cardinals H 24-20 2015. Cardinals A 40-17 2017. Eagles A 34-7 2020. Cardinals H 33-26 **NFC Championship Game +NFL Championship Game  Steelers  PITTSBURGH STEELERS (23-35-3)  1933. Steelers H 14-13 1935. Steelers A 17-13 1936. Cardinals H 14-6 1937. Cardinals H 14-6 1937. Cardinals A 13-7 1939. Cardinals A 13-7 1940. Tie A 7-7 1942. Steelers A 19-3 1945. Steelers A 23-0 1946. Steelers A 23-0 1946. Steelers A 14-7 1948. Cardinals A 24-7	1951. Cardinals A 27-2: 1957. Cardinals A 20-1( 1962. 49ers. H 24-1; 1964. Cardinals A 23-1: 1968. 49ers. A 35-1: 1971. 49ers. H 26-14 1974. Cardinals A 34-6 1976. Cardinals (OT) H 23-2( 1978. Cardinals H 13-1( 1979. Cardinals H 13-1( 1979. Cardinals H 13-1( 1980. 49ers (OT) A 24-2: 1982. 49ers. H 31-2( 1983. 49ers. H 42-2: 1984. 49ers. A 34-2( 1985. A 43-1: 1987. 49ers. A 34-2( 1988. Cardinals H 24-2: 1991. 49ers. A 34-2( 1991. 49ers. A 14-1( 1992. Cardinals H 24-1( 1992. Cardinals H 24-1( 1993. 49ers. A 28-1( 1999. 49ers. A 28-1( 1999. 49ers. A 28-1( 1999. 49ers. A 38-2( 1999. 49ers. A 38-2( 1900. 49ers. A 38-2( 1900. 49ers. H 17-1( 1900. Cardinals (OT) H 16-1( 1901. 49ers. H 17-1( 1903. Cardinals (OT) H 16-1( 1903. Cardinals (OT) H 16-1( 1903. Cardinals (OT) H 16-1( 1903. Cardinals (OT) H 16-1( 1903. Cardinals (OT) H 16-1( 1904. 1905. A 50-14
1961         Cardinals         A         30–27           Eagles         H         20–7           1962         Cardinals         A         27–21           Cardinals         H         45–35           1963         Cardinals         A         28–24           Cardinals         H         38–14           1964         Cardinals         H         38–13           Cardinals         H         36–34           1965         Eagles         A         34–27           Eagles         H         28–24           1966         Cardinals         H         16–13           Cardinals         A         41–10           1967         Cardinals         H         46–13           Cardinals         H         48–14           1968         Cardinals         H         45–17           1969         Eagles         H         34–20           Cardinals         H         23–14           1970         Cardinals         A         35–20           Cardinals         H         23–14           1971         Eagles         H         37–20           Eagles         H	Cardinals H **32-25 2011. Cardinals A 21-17 2012. Cardinals H 27-6 2013. Eagles A 24-21 2014. Cardinals H 24-20 2015. Cardinals A 40-17 2017. Eagles A 34-7 2020. Cardinals H 33-26 **NFC Championship Game +NFL Championship Game  Steelers  PITTSBURGH STEELERS (23-35-3)  1933. Steelers H 14-13 1936. Cardinals H 14-6 1937. Cardinals H 14-6 1937. Cardinals H 14-6 1937. Cardinals A 13-7 1939. Cardinals A 13-7 1940. Tie A 7-7 1942. Steelers A 19-3 1945. Steelers A 23-0 1946. Steelers A 23-0 1946. Steelers A 14-7 1948. Cardinals A 24-7 1950. Steelers H 28-17	1951. Cardinals A 27-2: 1957. Cardinals A 20-1( 1962. 49ers. H 24-1; 1964. Cardinals A 23-1: 1968. 49ers. A 35-1: 1971. 49ers. H 26-14 1974. Cardinals A 34-6 1976. Cardinals (OT) H 23-2( 1978. Cardinals A 16-1( 1979. Cardinals H 13-1( 1980. 49ers (OT) A 24-2: 1982. 49ers. H 31-2( 1983. 49ers. H 42-2: 1986. 49ers. A 43-1; 1987. 49ers. A 43-1; 1988. Cardinals H 24-2: 1988. Cardinals H 24-2: 1991. 49ers. A 14-1( 1993. 49ers. A 14-1( 1993. 49ers. A 14-1( 1993. 49ers. A 28-14 1999. 49ers. A 28-14 1999. 49ers. H 24-1( 2000. 49ers. A 38-2( 2002. 49ers. A 38-2( 2002. 49ers. A 38-2( 2003. Cardinals (OT) H 16-13 2003. Cardinals (OT) H 16-13 2004. 49ers. A 50-12 2004. 49ers. A 50-12
1961         Cardinals         A         30-27           Eagles         H         20-7           1962         Cardinals         A         27-21           Cardinals         H         45-35           1963         Cardinals         A         28-24           Cardinals         H         38-14           1964         Cardinals         A         38-13           Cardinals         H         36-34           1965         Eagles         A         34-27           Eagles         H         28-24           1966         Cardinals         H         16-13           Cardinals         A         41-10           1967         Cardinals         H         48-14           1968         Cardinals         H         48-14           1968         Cardinals         H         45-17           1969         Eagles         H         34-30           1970         Cardinals         A         35-20           Cardinals         H         23-14           1971         Eagles         H         37-20           Eagles         H         37-20           Cardinals	Cardinals H **32-25 2011. Cardinals A 21-17 2012. Cardinals H 27-6 2013. Eagles A 24-21 2014. Cardinals H 24-20 2015. Cardinals A 40-17 2017. Eagles A 34-7 2020. Cardinals H 33-26 **NFC Championship Game +NFL Championship Game +NFL Championship Game  **Steelers H 14-13 1935. Steelers A 17-13 1936. Cardinals H 14-6 1937. Cardinals H 14-6 1937. Cardinals H 14-6 1937. Cardinals A 13-7 1939. Cardinals A 13-7 1939. Cardinals A 10-0 1940. Tie A 7-7 1942. Steelers A 19-3 1945. Steelers A 19-3 1946. Steelers A 23-0 1946. Steelers A 23-0 1948. Cardinals A 24-7 1950. Steelers H 28-17 . Steelers H 28-17 . Steelers A 28-7 1951. Steelers A 28-7	1951. Cardinals A 27-2: 1957. Cardinals A 20-1( 1962. 49ers. H 24-1; 1964. Cardinals A 23-1: 1968. 49ers. A 35-1; 1971. 49ers. H 26-14 1974. Cardinals A 34-6; 1976. Cardinals (OT) H 23-2( 1978. Cardinals A 16-1( 1979. Cardinals H 13-1( 1980. 49ers (OT) A 24-2; 1982. 49ers. H 31-2( 1983. 49ers. H 42-2; 1986. 49ers. A 43-1; 1987. 49ers. A 34-28; 1988. Cardinals H 24-2; 1988. Cardinals H 24-2; 1991. 49ers. A 34-28; 1992. Cardinals H 24-2; 1991. 49ers. A 14-1( 1992. Cardinals H 24-12; 1993. 49ers. A 28-14; 1999. 49ers. A 28-14; 1999. 49ers. A 28-14; 1900. 49ers. A 28-14; 1900. 49ers. A 38-28; 1999. 49ers. A 38-28
1961         Cardinals         A         30-27            Eagles         H         20-7           1962         Cardinals         A         27-21            Cardinals         H         45-35           1963         Cardinals         A         28-24            Cardinals         H         38-14           1964         Cardinals         A         38-13            Cardinals         H         36-34           1965         Eagles         A         34-27            Eagles         A         34-27            Eagles         H         28-24           1966         Cardinals         H         16-13            Cardinals         H         16-13            Cardinals         H         48-14           1968         Cardinals         H         48-14           1969         Eagles         H         34-30           1970         Cardinals         A         35-20            Cardinals         A         35-20            Cardinals         H         2	Cardinals H **32-25 2011. Cardinals A 21-17 2012. Cardinals H 27-6 2013. Eagles A 24-21 2014. Cardinals H 24-20 2015. Cardinals A 40-17 2017. Eagles A 34-7 2020. Cardinals H 33-26 **NFC Championship Game +NFL Championship Game  Steelers  PITTSBURGH STEELERS (23-35-3) 1933. Steelers H 14-13 1935. Steelers A 17-13 1936. Cardinals H 14-6 1937. Cardinals H 14-6 1937. Cardinals A 13-7 1940. Tie A 7-7 1942. Steelers A 19-3 1945. Steelers A 19-3 1946. Steelers A 23-0 1946. Steelers A 23-0 1946. Steelers A 24-7 1950. Steelers H 28-17 . Steelers A 28-7 1951. Steelers H 28-14 1952. Steelers H 28-14	1951. Cardinals A 27-2: 1957. Cardinals A 20-1( 1962. 49ers. H 24-1; 1964. Cardinals A 23-1: 1968. 49ers. A 35-1; 1971. 49ers. H 26-14 1974. Cardinals A 34-6 1976. Cardinals (OT) H 23-2( 1978. Cardinals A 16-1( 1979. Cardinals H 13-1( 1980. 49ers (OT) A 24-2; 1982. 49ers. H 31-2( 1983. 49ers. H 42-2; 1984. 49ers. A 34-2( 1985. A 49ers. A 34-2( 1986. 49ers. A 34-2( 1987. 49ers. A 34-2( 1988. Cardinals H 24-2; 1991. 49ers. A 34-2( 1991. 49ers. A 34-2( 1991. 49ers. A 34-2( 1991. 49ers. A 34-2( 1992. Cardinals H 24-1( 1993. 49ers. A 28-1( 1999. 49ers. A 28-1( 1999. 49ers. A 28-1( 1999. 49ers. A 28-1( 1999. 49ers. A 38-2( 1999. 49ers. A
1961         Cardinals         A         30-27           Eagles         H         20-7           1962         Cardinals         A         27-21           Cardinals         H         45-35           1963         Cardinals         A         28-24           Cardinals         H         38-14           1964         Cardinals         H         38-13           Cardinals         H         36-34           1965         Eagles         A         34-27           Eagles         A         34-27           Eagles         H         28-24           1966         Cardinals         H         16-13           Cardinals         A         41-10           1967         Cardinals         H         16-13           Cardinals         H         46-14           1968         Cardinals         H         45-17           1969         Eagles         H         34-30           1970         Cardinals         A         35-20           Cardinals         A         35-20           Cardinals         H         23-14           1971         Eagles         A	Cardinals H **32-25 2011. Cardinals A 21-17 2012. Cardinals H 27-6 2013. Eagles A 24-21 2014. Cardinals H 24-20 2015. Cardinals A 40-17 2017. Eagles A 34-7 2020. Cardinals H 33-26 **NFC Championship Game +NFL Championship Game +NFL Championship Game  Steelers H 14-13 1935. Steelers A 17-13 1936. Cardinals H 14-6 1937. Cardinals H 14-6 1937. Cardinals A 13-7 1939. Cardinals A 13-7 1940. Tie A 7-7 1942. Steelers A 19-3 1945. Steelers A 23-0 1946. Steelers A 23-0 1946. Steelers A 24-7 1948. Cardinals A 24-7 1950. Steelers H 28-17 Steelers A 28-7 1951. Steelers H 28-14 1952. Steelers H 28-14 1952. Steelers H 34-28 Steelers H 34-28 Steelers H 34-28 Steelers H 34-28 Steelers H 34-28 Steelers H 34-28 Steelers H 34-28	1951. Cardinals A 27-2: 1957. Cardinals A 20-1( 1962. 49ers. H 24-1; 1964. Cardinals A 23-1: 1968. 49ers. A 35-1: 1971. 49ers. H 26-14 1974. Cardinals A 34-6 1976. Cardinals (OT) H 23-2( 1978. Cardinals H 13-1( 1979. Cardinals H 13-1( 1980. 49ers (OT) A 24-2: 1982. 49ers. H 31-2( 1983. 49ers. H 42-2; 1984. 49ers. A 34-2( 1985. A 43-1; 1987. 49ers. A 34-2( 1988. Cardinals H 24-2( 1988. Cardinals H 24-2( 1991. 49ers. A 14-1( 1992. Cardinals H 24-1( 1992. Cardinals H 24-1( 1993. 49ers. A 28-1( 1999. 49ers. A 28-1( 1999. 49ers. A 28-1( 1999. 49ers. A 28-1( 1999. 49ers. A 38-2( 1999. 49ers. A 38-2( 1999. 49ers. A 38-2( 1999. 49ers. A 38-2( 1999. 49ers. A 38-2( 1990. 49ers. A 38-2( 1990. 49ers. A 38-2( 1990. 49ers. A 38-2( 1990. 49ers. A 38-2( 1990. 49ers. A 31-2( 2001. 49ers. A 50-1( 2002. 49ers. A 50-1( 2003. Cardinals (OT) H 16-1( 1990. 49ers (OT) H 31-2( 2004. 49ers (OT) H 31-2( 2005. Cardinals H* 31-1( 2006. Cardinals H* 31-1( 2006. Cardinals H* 34-2( 2006.
1961         Cardinals         A         30-27           Eagles         H         20-7           1962         Cardinals         A         27-21           .         Cardinals         H         45-35           1963         Cardinals         A         28-24           .         Cardinals         H         38-14           1964         Cardinals         A         38-13           .         Cardinals         H         36-34           1965         Eagles         A         34-27           .         Eagles         A         34-27           .         Eagles         H         28-24           1966         Cardinals         H         16-13           .         Cardinals         H         16-13           .         Cardinals         A         41-10           1967         Cardinals         H         45-17           1968         Cardinals         H         45-17           1969         Eagles         H         34-30           1970         Cardinals         A         35-20           .         Cardinals         H         23-14	Cardinals H **32-25 2011. Cardinals A 21-17 2012. Cardinals H 27-6 2013. Eagles A 24-21 2014. Cardinals H 24-20 2015. Cardinals A 40-17 2017. Eagles A 34-7 2020. Cardinals H 33-26 **NFC Championship Game +NFL Championship Game  Steelers  PITTSBURGH STEELERS (23-35-3)  1933. Steelers H 14-13 1935. Steelers A 17-13 1936. Cardinals H 14-6 1937. Cardinals H 14-6 1937. Cardinals A 13-7 1939. Cardinals A 13-7 1940. Tie A 7-7 1942. Steelers A 19-3 1945. Steelers A 19-3 1945. Steelers A 23-0 1946. Steelers A 14-7 1948. Cardinals A 24-7 1950. Steelers H 28-17 Steelers H 28-17 Steelers H 28-14 1952. Steelers H 34-28 Steelers H 34-28 Steelers H 34-28 Steelers A 17-14 1953. Steelers A 17-14 1953. Steelers A 17-14	1951. Cardinals A 27-2: 1957. Cardinals A 20-1( 1962. 49ers. H 24-1; 1964. Cardinals A 23-1; 1968. 49ers. A 35-1; 1971. 49ers. H 26-14 1974. Cardinals A 34-6; 1976. Cardinals (OT) H 23-2( 1978. Cardinals A 16-1( 1979. Cardinals H 13-1( 1980. 49ers (OT) A 24-2; 1982. 49ers. H 31-2( 1983. 49ers. H 31-2( 1983. 49ers. A 34-2; 1986. 49ers. A 34-2; 1988. Cardinals H 24-2; 1988. Cardinals H 24-2; 1991. 49ers. A 14-1( 1992. Cardinals H 24-2; 1991. 49ers. A 14-1( 1993. 49ers. A 28-14 1999. 49ers. A 28-14 1999. 49ers. H 24-1( 2000. 49ers. A 38-2; 2002. 49ers. A 38-2; 38-2; 39-2; 39-3; 30-3; 30-4; 30-4; 30-4; 30-6;
1961         Cardinals         A         30-27           Eagles         H         20-7           1962         Cardinals         A         27-21           Cardinals         H         45-35           1963         Cardinals         A         28-24           Cardinals         H         38-14           1964         Cardinals         H         38-13           Cardinals         H         36-34           1965         Eagles         A         34-27           Eagles         H         28-24           1966         Cardinals         H         16-13           Cardinals         H         16-13           Cardinals         H         16-13           Cardinals         H         16-13           Cardinals         H         41-10           1967         Cardinals         H         45-17           1968         Cardinals         H         45-17           1969         Eagles         H         34-20           Cardinals         H         23-14           1970         Cardinals         H         23-14           1971         Eagles         H	Cardinals H **32-25 2011. Cardinals A 21-17 2012. Cardinals H 27-6 2013. Eagles A 24-21 2014. Cardinals H 24-20 2015. Cardinals A 40-17 2017. Eagles A 34-7 2020. Cardinals H 33-26 **NFC Championship Game +NFL Championship Game +NFL Championship Game  Steelers H 14-13 1935. Steelers A 17-13 1936. Cardinals H 14-6 1937. Cardinals H 14-6 1937. Cardinals A 13-7 1939. Cardinals A 13-7 1940. Tie A 7-7 1942. Steelers A 19-3 1945. Steelers A 19-3 1946. Steelers A 19-3 1946. Steelers A 14-7 1948. Cardinals A 24-7 1948. Cardinals A 24-7 1950. Steelers A 28-7 1951. Steelers H 28-17 Steelers H 28-17 Steelers H 28-17 1952. Steelers H 34-28 Steelers A 31-28 Steelers A 31-28 Steelers A 31-28 Steelers A 31-28 Steelers A 31-28 Steelers A 31-28 Steelers A 31-28 Steelers A 31-28 Steelers A 31-28 Steelers A 31-28	1951. Cardinals A 27-2: 1957. Cardinals A 20-1( 1962. 49ers. H 24-1; 1964. Cardinals A 23-1: 1968. 49ers. A 35-1; 1971. 49ers. H 26-1; 1974. Cardinals A 34-6; 1976. Cardinals (OT) H 23-2; 1979. Cardinals A 16-1( 1979. Cardinals H 13-1( 1980. 49ers (OT) A 24-2; 1982. 49ers. H 31-2( 1983. 49ers. A 43-1; 1987. 49ers. A 43-1; 1988. Cardinals H 24-2; 1988. Cardinals H 24-2; 1988. Cardinals H 24-2; 1991. 49ers. A 34-28; 1998. Cardinals H 24-2; 1991. 49ers. A 28-1; 1991. 49ers. A 28-1; 1992. Cardinals H 24-1; 1993. 49ers. A 28-1; 1999. 49ers. A 28-1; 1999. 49ers. A 28-1; 1999. 49ers. A 28-1; 2000. 49ers. A 38-28; 49ers. A 38-28; 49ers. A 38-28; 49ers. A 38-28; 49ers. A 38-28; 49ers. A 38-28; 49ers. A 38-28; 49ers. A 38-28; 49ers. A 38-28; 49ers. A 38-28; 49ers. A 38-28; 49ers. A 38-28; 49ers. A 38-28; 49ers. A 38-28; 49ers. A 31-24; 2003. Cardinals (OT) H 16-1; 49ers. A 31-24; 2004. 49ers (OT) A 31-28; 2005. Cardinals H* 31-24; Cardinals H* 31-24; Cardinals H* 34-27; Cardinals H* 34-27; Cardinals H* 34-27; Cardinals H* 34-27; Cardinals H* 34-27; Cardinals A 26-26; 2007. 49ers. A 20-17;
1961         Cardinals         A         30-27           Eagles         H         20-7           1962         Cardinals         A         27-21           .         Cardinals         H         45-35           1963         Cardinals         A         28-24           .         Cardinals         H         38-14           1964         Cardinals         A         38-13           .         Cardinals         H         36-34           1965         Eagles         A         34-27           .         Eagles         A         34-27           .         Eagles         H         28-24           1966         Cardinals         H         16-13           .         Cardinals         H         16-13           .         Cardinals         A         41-10           1967         Cardinals         H         45-17           1968         Cardinals         H         45-17           1969         Eagles         H         34-30           1970         Cardinals         A         35-20           .         Cardinals         H         23-14	Cardinals H **32-25 2011. Cardinals A 21-17 2012. Cardinals H 27-6 2013. Eagles A 24-21 2014. Cardinals H 24-20 2015. Cardinals A 40-17 2017. Eagles A 34-7 2020. Cardinals H 33-26 **NFC Championship Game +NFL Championship Game  Steelers  PITTSBURGH STEELERS (23-35-3)  1933. Steelers H 14-13 1935. Steelers A 17-13 1936. Cardinals H 14-6 1937. Cardinals H 14-6 1937. Cardinals A 13-7 1939. Cardinals A 13-7 1940. Tie A 7-7 1942. Steelers A 19-3 1945. Steelers A 19-3 1945. Steelers A 23-0 1946. Steelers A 14-7 1948. Cardinals A 24-7 1950. Steelers H 28-17 Steelers H 28-17 Steelers H 28-14 1952. Steelers H 34-28 Steelers H 34-28 Steelers H 34-28 Steelers A 17-14 1953. Steelers A 17-14 1953. Steelers A 17-14	1951. Cardinals A 27-2: 1957. Cardinals A 20-1( 1962. 49ers. H 24-1; 1964. Cardinals A 23-1: 1968. 49ers. A 35-1; 1971. 49ers. H 26-14 1974. Cardinals A 34-6; 1976. Cardinals (OT) H 23-2( 1978. Cardinals A 16-1( 1979. Cardinals H 13-1( 1980. 49ers (OT) A 24-2; 1982. 49ers. H 31-2( 1983. 49ers. A 43-1; 1987. 49ers. A 43-1; 1988. Cardinals H 22-2; 1988. Cardinals H 22-2; 1988. Cardinals H 24-2; 1991. 49ers. A 34-28; 1991. 49ers. A 34-28; 1991. 49ers. A 28-14 1992. Cardinals H 24-1; 1993. 49ers. A 28-14 1999. 49ers. A 28-14 1999. 49ers. A 28-14 1999. 49ers. A 28-14 1999. 49ers. A 27-2( 2002. 49ers. A 38-28; 2004. 49ers. A 38-28; 2004. 49ers. A 31-24; 2004. 49ers. A 31-24; 2004. 49ers. A 31-24; 2005. Cardinals (OT) H 16-13; 2006. Cardinals H* 31-14; 2006. Cardinals A 17-11 2006. Cardinals A 17-11 2006. Cardinals A 17-11 2006. Cardinals A 17-11 2006. Cardinals A 17-11 2007. 49ers. A 26-2( 2007. 49ers. A 26-2( 2007. 49ers. A 26-2( 2007. 49ers. A 20-11; 2008. 2007. 49ers. A 20-11; 2009. 49ers. A 20-11; 2
1961         Cardinals         A         30–27           Eagles         H         20–7           1962         Cardinals         A         27–21            Cardinals         H         45–35           1963         Cardinals         A         28–24            Cardinals         H         38–14           1964         Cardinals         H         38–13            Cardinals         H         36–34           1965         Eagles         A         34–27            Eagles         A         34–27            Eagles         H         28–24           1966         Cardinals         H         16–13            Cardinals         H         16–13            Cardinals         H         41–10           1967         Cardinals         H         48–14           1968         Cardinals         H         45–17           1969         Eagles         H         34–30           1970         Cardinals         A         35–20            Cardinals         H         23–14	Cardinals H **32-25 2011. Cardinals A 21-17 2012. Cardinals H 27-6 2013. Eagles A 24-21 2014. Cardinals H 24-20 2015. Cardinals A 40-17 2017. Eagles A 34-7 2020. Cardinals H 33-26 **NFC Championship Game +NFL Championship Game +NFL Championship Game  **NFC Cardinals H 14-13 1935. Steelers H 14-13 1935. Steelers A 17-13 1936. Cardinals H 14-6 1937. Cardinals H 14-6 1937. Cardinals H 14-6 1937. Cardinals H 14-6 1937. Cardinals A 10-0 1940. Tie A 7-7 1942. Steelers A 19-3 1945. Steelers A 19-3 1946. Steelers A 14-7 1954. Cardinals A 24-7 1950. Steelers H 28-17 Steelers H 28-17 Steelers H 28-17 1951. Steelers H 28-14 1952. Steelers H 28-14 1952. Steelers H 28-14 1953. Steelers H 28-14 1953. Steelers H 34-28 Steelers H 31-28 Steelers H 21-17 1954. Cardinals H 17-14	1951. Cardinals A 27-2: 1957. Cardinals A 20-1( 1962. 49ers. H 24-1; 1964. Cardinals A 23-1: 1968. 49ers. A 35-1; 1971. 49ers. H 26-14 1974. Cardinals A 34-6; 1976. Cardinals (OT) H 23-2( 1978. Cardinals A 16-1( 1979. Cardinals H 13-1( 1980. 49ers (OT) A 24-2; 1982. 49ers. H 31-2( 1983. 49ers. A 43-1; 1987. 49ers. A 43-1; 1988. Cardinals H 22-2; 1988. Cardinals H 22-2; 1988. Cardinals H 24-2; 1991. 49ers. A 34-28; 1991. 49ers. A 34-28; 1991. 49ers. A 28-14 1992. Cardinals H 24-1; 1993. 49ers. A 28-14 1999. 49ers. A 28-14 1999. 49ers. A 28-14 1999. 49ers. A 28-14 1999. 49ers. A 27-2( 2002. 49ers. A 38-28; 2004. 49ers. A 38-28; 2004. 49ers. A 31-24; 2004. 49ers. A 31-24; 2004. 49ers. A 31-24; 2005. Cardinals (OT) H 16-13; 2006. Cardinals H* 31-14; 2006. Cardinals A 17-11 2006. Cardinals A 17-11 2006. Cardinals A 17-11 2006. Cardinals A 17-11 2006. Cardinals A 17-11 2007. 49ers. A 26-2( 2007. 49ers. A 26-2( 2007. 49ers. A 26-2( 2007. 49ers. A 20-11; 2008. 2007. 49ers. A 20-11; 2009. 49ers. A 20-11; 2
1961         Cardinals         A         30-27           Eagles         H         20-7           1962         Cardinals         A         27-21           Cardinals         H         45-35           1963         Cardinals         A         28-24           Cardinals         H         38-14           1964         Cardinals         H         36-34           1965         Eagles         A         34-27           Eagles         A         34-27           Eagles         H         28-24           1966         Cardinals         H         16-13           Cardinals         H         16-13           Cardinals         H         48-14           1968         Cardinals         H         48-14           1969         Eagles         H         34-30           1970         Cardinals         A         35-20           Cardinals         H         23-14           1971         Eagles         H         37-20           Eagles         H         37-20           Eagles         H         37-20           Eagles         H         37-21	Cardinals H **32-25 2011. Cardinals A 21-17 2012. Cardinals H 27-6 2013. Eagles A 24-21 2014. Cardinals H 24-20 2015. Cardinals A 40-17 2017. Eagles A 34-7 2020. Cardinals H 33-26 **NFC Championship Game  Steelers  PITTSBURGH STEELERS (23-35-3)  1933. Steelers H 14-13 1935. Steelers A 17-13 1936. Cardinals H 14-6 1937. Cardinals H 14-6 1937. Cardinals A 10-0 1940. Tie A 7-7 1942. Steelers A 19-3 1945. Steelers A 19-3 1946. Steelers A 23-0 1946. Steelers A 23-0 1946. Steelers A 24-7 1950. Steelers H 28-17 Steelers H 28-17 Steelers H 28-17 Steelers H 28-14 1952. Steelers H 28-14 1953. Steelers H 28-14 1953. Steelers H 34-28 Steelers H 31-28 Steelers H 31-28 Steelers H 31-28 Steelers H 31-28 Steelers H 31-28 Steelers H 21-17 1954. Cardinals H 17-14 Steelers H 21-17	1951.         Cardinals         A         27-22           1957.         Cardinals         A         20-10           1962.         49ers.         H         24-11           1964.         Cardinals         A         35-11           1968.         49ers.         A         35-12           1971.         49ers.         H         26-14           1974.         Cardinals         A         34-5           1976.         Cardinals (OT)         H         23-26           1978.         Cardinals         H         13-10           1980.         49ers (OT)         A         24-22           1980.         49ers (OT)         A         24-22           1982.         49ers         H         31-20           1983.         49ers         H         42-21           1984.         49ers         A         34-28           1988.         Cardinals         H         24-23           1988.         Cardinals         H         24-23           1991.         49ers         A         34-28           1992.         Cardinals         H         24-21           1992.         Cardinals
1961         Cardinals         A         30-27           Eagles         H         20-7           1962         Cardinals         A         27-21           .         Cardinals         H         45-35           1963         Cardinals         A         28-24           .         Cardinals         H         38-14           1964         Cardinals         A         38-13           .         Cardinals         H         36-34           1965         Eagles         A         34-27           .         Eagles         H         28-24           1966         Cardinals         H         16-13           .         Cardinals         H         16-13           .         Cardinals         H         41-10           1967         Cardinals         H         45-17           1968         Cardinals         A         45-17           1969 <th>Cardinals H **32-25 2011. Cardinals A 21-17 2012. Cardinals H 27-6 2013. Eagles A 24-21 2014. Cardinals H 24-20 2015. Cardinals A 40-17 2017. Eagles A 34-7 2020. Cardinals H 33-26 **NFC Championship Game +NFL Championship Game +NFL Championship Game  Steelers H 14-13 1935. Steelers A 17-13 1936. Cardinals H 14-6 1937. Cardinals H 14-6 1937. Cardinals A 13-7 1940. Tie A 7-7 1942. Steelers A 19-3 1945. Steelers A 19-3 1946. Steelers A 23-0 1946. Steelers A 24-7 1950. Steelers H 28-17 Steelers H 28-17 Steelers H 28-17 Steelers H 28-14 1952. Steelers H 28-14 1953. Steelers H 34-28 Steelers H 34-28 Steelers H 31-34 1953. Steelers H 31-34 1954. Cardinals H 17-14 1955. Steelers H 21-17 1954. Cardinals H 17-14 1955. Steelers H 20-17 1955. Steelers H 20-17 1955. Steelers H 20-17 1955. Steelers H 20-17 1955. Steelers H 20-17 1955. Steelers H 20-17 1955. Steelers H 20-17</th> <th>1951.         Cardinals         A         27-22           1957.         Cardinals         A         20-10           1962.         49ers.         H         24-11           1964.         Cardinals         A         35-11           1968.         49ers.         A         35-12           1971.         49ers.         H         26-14           1974.         Cardinals         A         34-2           1976.         Cardinals         A         16-10           1978.         Cardinals         A         16-10           1979.         Cardinals         H         13-11           1980.         49ers (OT)         A         24-22           1982.         49ers         H         31-20           1983.         49ers         H         42-21           1986.         49ers         A         34-21           1987.         49ers         A         34-21           1988.         Cardinals         H         24-22           1988.         Cardinals         H         24-22           1991.         49ers         A         14-11           1992.         Cardinals         H</th>	Cardinals H **32-25 2011. Cardinals A 21-17 2012. Cardinals H 27-6 2013. Eagles A 24-21 2014. Cardinals H 24-20 2015. Cardinals A 40-17 2017. Eagles A 34-7 2020. Cardinals H 33-26 **NFC Championship Game +NFL Championship Game +NFL Championship Game  Steelers H 14-13 1935. Steelers A 17-13 1936. Cardinals H 14-6 1937. Cardinals H 14-6 1937. Cardinals A 13-7 1940. Tie A 7-7 1942. Steelers A 19-3 1945. Steelers A 19-3 1946. Steelers A 23-0 1946. Steelers A 24-7 1950. Steelers H 28-17 Steelers H 28-17 Steelers H 28-17 Steelers H 28-14 1952. Steelers H 28-14 1953. Steelers H 34-28 Steelers H 34-28 Steelers H 31-34 1953. Steelers H 31-34 1954. Cardinals H 17-14 1955. Steelers H 21-17 1954. Cardinals H 17-14 1955. Steelers H 20-17 1955. Steelers H 20-17 1955. Steelers H 20-17 1955. Steelers H 20-17 1955. Steelers H 20-17 1955. Steelers H 20-17 1955. Steelers H 20-17	1951.         Cardinals         A         27-22           1957.         Cardinals         A         20-10           1962.         49ers.         H         24-11           1964.         Cardinals         A         35-11           1968.         49ers.         A         35-12           1971.         49ers.         H         26-14           1974.         Cardinals         A         34-2           1976.         Cardinals         A         16-10           1978.         Cardinals         A         16-10           1979.         Cardinals         H         13-11           1980.         49ers (OT)         A         24-22           1982.         49ers         H         31-20           1983.         49ers         H         42-21           1986.         49ers         A         34-21           1987.         49ers         A         34-21           1988.         Cardinals         H         24-22           1988.         Cardinals         H         24-22           1991.         49ers         A         14-11           1992.         Cardinals         H
1961         Cardinals         A         30-27           Eagles         H         20-7           1962         Cardinals         A         27-21           .         Cardinals         H         45-35           1963         Cardinals         A         28-24           .         Cardinals         H         38-14           1964         Cardinals         H         38-13           .         Cardinals         H         36-34           1965         Eagles         A         34-27           .         Eagles         A         34-27           .         Eagles         H         28-24           1966         Cardinals         H         16-13           .         Cardinals         H         16-13           .         Cardinals         H         41-10           1967         Cardinals         H         45-17           1968         Cardinals         H         45-17           1969         Eagles         H         34-30           1970         Cardinals         A         35-20           .         Cardinals         H         23-14	Cardinals H **32-25 2011. Cardinals A 21-17 2012. Cardinals H 27-6 2013. Eagles A 24-21 2014. Cardinals H 24-20 2015. Cardinals A 40-17 2017. Eagles A 34-7 2020. Cardinals H 33-26 **NFC Championship Game +NFL Championship Game +NFL Championship Game  Steelers H 14-13 1935. Steelers A 17-13 1936. Cardinals H 14-6 1937. Cardinals H 14-6 1937. Cardinals A 13-7 1939. Cardinals A 13-7 1940. Tie A 7-7 1942. Steelers A 19-3 1945. Steelers A 19-3 1946. Steelers A 14-7 1948. Cardinals A 24-7 1950. Steelers A 24-7 1950. Steelers H 28-17 Steelers H 28-14 1952. Steelers H 28-17 Steelers H 34-28 Steelers H 34-28 Steelers H 34-28 Steelers A 31-28 Steelers H 21-17 1954. Cardinals H 17-14 Steelers A 20-17 1955. Steelers A 20-17 1955. Steelers A 20-17 1955. Steelers A 20-17 1955. Steelers A 20-17 1955. Steelers A 20-17 1955. Steelers A 20-17 1955. Steelers A 20-17 1955. Steelers A 20-17 1955. Steelers A 20-17	1951.         Cardinals         A         27-22           1957.         Cardinals         A         20-10           1962.         49ers.         H         24-11           1964.         Cardinals         A         23-12           1968.         49ers.         A         35-11           1971.         49ers.         H         26-14           1974.         Cardinals         A         34-2           1976.         Cardinals (OT)         H         23-20           1978.         Cardinals         A         16-10           1979.         Cardinals         H         13-11           1980.         49ers (OT)         A         24-22           1982.         49ers.         H         31-20           1983.         49ers.         H         42-21           1986.         49ers.         A         34-21           1987.         49ers.         A         34-21           1988.         Cardinals         H         24-22           1991.         49ers.         A         14-11           1992.         Cardinals         H         24-22           1991.         49ers.         <
1961         Cardinals         A         30–27           Eagles         H         20–7           1962         Cardinals         A         27–21            Cardinals         H         45–35           1963         Cardinals         A         28–24            Cardinals         H         38–14           1964         Cardinals         A         38–13            Cardinals         H         36–34           1965         Eagles         A         34–27            Eagles         H         28–24           1966         Cardinals         H         16–13            Cardinals         H         16–13            Cardinals         H         16–13            Cardinals         H         45–17           1966         Cardinals         H         45–17           1967         Cardinals         H         45–17           1968         Cardinals         H         45–17           1969         Eagles         H         34–20            Cardinals         H         23–14 <th>Cardinals H **32-25 2011. Cardinals A 21-17 2012. Cardinals H 27-6 2013. Eagles A 24-21 2014. Cardinals H 24-20 2015. Cardinals A 40-17 2017. Eagles A 34-7 2020. Cardinals H 33-26 **NFC Championship Game +NFL Championship Game +NFL Championship Game  **NFC Championship Game  **NFC Championship Game  **NFC Championship Game  **NFC Championship Game  **NFC Championship Game  **NFC Championship Game  **NFL Championship Game  **NFC Championship Game  **NFC Championship Game  **NFL Championship Game  ***********************************</th> <th>1951. Cardinals A 27-2: 1957. Cardinals A 20-1( 1962. 49ers. H 24-1; 1964. Cardinals A 23-1: 1968. 49ers. A 35-1; 1971. 49ers. H 26-1; 1974. Cardinals A 34-6; 1976. Cardinals (OT) H 23-2( 1978. Cardinals A 16-1( 1979. Cardinals H 13-1( 1980. 49ers (OT) A 24-2; 1982. 49ers. H 31-2( 1983. 49ers. H 42-2; 1986. 49ers. A 34-2; 1987. 49ers. A 34-2; 1988. Cardinals H 24-2; 1988. Cardinals H 24-2; 1991. 49ers. A 14-1( 1992. Cardinals H 24-2; 1991. 49ers. A 14-1( 1992. Cardinals H 24-1; 1993. 49ers. A 28-1; 1999. 49ers. A 28-1; 1999. 49ers. A 28-1; 1999. 49ers. A 28-1; 2000. 49ers. A 38-2;49ers. A 38-2;49ers. A 38-2;49ers. A 31-2; 2004. 49ers (OT) A 31-2; 2005. Cardinals H* 31-1;49ers (OT) H 16-1;49ers (OT) H 31-2; 2006. Cardinals H* 31-1;49ers (OT) H 31-2; 2006. Cardinals H* 34-2;49ers (OT) H 31-2; 2006. Cardinals H* 34-2;49ers (OT) H 37-3; 2008. Cardinals A 26-2( 2007. 49ers. A 20-1;49ers (OT) H 37-3; 2008. Cardinals H 29-2;Cardinals	Cardinals H **32-25 2011. Cardinals A 21-17 2012. Cardinals H 27-6 2013. Eagles A 24-21 2014. Cardinals H 24-20 2015. Cardinals A 40-17 2017. Eagles A 34-7 2020. Cardinals H 33-26 **NFC Championship Game +NFL Championship Game +NFL Championship Game  **NFC Championship Game  **NFC Championship Game  **NFC Championship Game  **NFC Championship Game  **NFC Championship Game  **NFC Championship Game  **NFL Championship Game  **NFC Championship Game  **NFC Championship Game  **NFL Championship Game  ***********************************	1951. Cardinals A 27-2: 1957. Cardinals A 20-1( 1962. 49ers. H 24-1; 1964. Cardinals A 23-1: 1968. 49ers. A 35-1; 1971. 49ers. H 26-1; 1974. Cardinals A 34-6; 1976. Cardinals (OT) H 23-2( 1978. Cardinals A 16-1( 1979. Cardinals H 13-1( 1980. 49ers (OT) A 24-2; 1982. 49ers. H 31-2( 1983. 49ers. H 42-2; 1986. 49ers. A 34-2; 1987. 49ers. A 34-2; 1988. Cardinals H 24-2; 1988. Cardinals H 24-2; 1991. 49ers. A 14-1( 1992. Cardinals H 24-2; 1991. 49ers. A 14-1( 1992. Cardinals H 24-1; 1993. 49ers. A 28-1; 1999. 49ers. A 28-1; 1999. 49ers. A 28-1; 1999. 49ers. A 28-1; 2000. 49ers. A 38-2;49ers. A 38-2;49ers. A 38-2;49ers. A 31-2; 2004. 49ers (OT) A 31-2; 2005. Cardinals H* 31-1;49ers (OT) H 16-1;49ers (OT) H 31-2; 2006. Cardinals H* 31-1;49ers (OT) H 31-2; 2006. Cardinals H* 34-2;49ers (OT) H 31-2; 2006. Cardinals H* 34-2;49ers (OT) H 37-3; 2008. Cardinals A 26-2( 2007. 49ers. A 20-1;49ers (OT) H 37-3; 2008. Cardinals H 29-2;Cardinals
1961         Cardinals         A         30-27           Eagles         H         20-7           1962         Cardinals         A         27-21           Cardinals         H         45-35           1963         Cardinals         A         28-24           Cardinals         H         38-14           1964         Cardinals         H         36-34           1965         Eagles         A         34-27           Eagles         H         28-24           1966         Cardinals         H         16-13           Cardinals         H         16-13           Cardinals         H         48-14           1966         Cardinals         H         48-14           1966         Cardinals         H         48-14           1967         Cardinals         H         48-17           1968         Cardinals         H         48-17           1969         Eagles         H         34-30           1970         Cardinals         A         35-20           Cardinals         H         23-14           1971         Eagles         H         37-20	Cardinals H **32-25 2011. Cardinals A 21-17 2012. Cardinals H 27-6 2013. Eagles A 24-21 2014. Cardinals H 24-20 2015. Cardinals A 40-17 2017. Eagles A 34-7 2020. Cardinals H 33-26 **NFC Championship Game +NFL Championship Game +NFL Championship Game  Steelers H 14-13 1935. Steelers A 17-13 1936. Cardinals H 14-6 1937. Cardinals H 14-6 1937. Cardinals H 14-6 1937. Cardinals A 10-0 1940. Tie A 7-7 1942. Steelers A 19-3 1945. Steelers A 19-3 1946. Steelers A 19-3 1946. Steelers A 23-0 1946. Steelers A 24-7 1950. Steelers H 28-17 Steelers H 28-17 Steelers H 28-14 1952. Steelers H 28-17 1951. Steelers H 28-14 1952. Steelers H 28-14 1952. Steelers H 28-14 1953. Steelers H 28-14 1954. Cardinals H 17-14 Steelers H 21-17 1954. Cardinals H 17-14 Steelers A 20-17 1955. Steelers A 20-17 1955. Steelers A 20-17 1955. Steelers A 20-17 1955. Steelers A 20-17 1955. Steelers A 20-17 1955. Steelers A 20-17 1955. Steelers A 20-17 1955. Steelers A 20-17 1955. Steelers A 20-17 1955. Steelers A 20-17 1955. Steelers A 20-17 1955. Steelers A 20-17 1955. Steelers A 14-7 Cardinals H 27-13 1956. Steelers A 14-7 Cardinals H 27-13	1951.         Cardinals         A         27-22           1957.         Cardinals         A         20-10           1962.         49ers.         H         24-11           1964.         Cardinals         A         35-11           1968.         49ers.         A         35-12           1971.         49ers.         H         26-14           1974.         Cardinals         A         34-5           1976.         Cardinals (OT)         H         23-26           1978.         Cardinals         A         16-11           1979.         Cardinals         H         13-12           1980.         49ers (OT)         A         24-22           1982.         49ers         H         31-20           1983.         49ers         H         42-21           1984.         49ers         A         43-11           1987.         49ers         A         43-12           1988.         Cardinals         H         24-22           1988.         Cardinals         H         24-21           1991.         49ers         A         28-14           1992.         49ers         A </th
1961         Cardinals         A         30-27            Eagles         H         20-7           1962         Cardinals         A         27-21            Cardinals         H         45-35           1963         Cardinals         A         28-24            Cardinals         H         38-14           1964         Cardinals         A         38-13            Cardinals         H         36-34           1965         Eagles         A         34-27            Eagles         A         34-27            Eagles         A         34-27            Eagles         A         34-27            Eagles         H         28-24           1966         Cardinals         H         16-13            Cardinals         H         16-13            Cardinals         H         48-14           1968         Cardinals         A         45-17           1969         Eagles         H         34-30           1970         Cardinals         A         35-20 </th <th>Cardinals H **32-25 2011. Cardinals A 21-17 2012. Cardinals H 27-6 2013. Eagles A 24-21 2014. Cardinals H 24-20 2015. Cardinals A 40-17 2017. Eagles A 34-7 2020. Cardinals H 33-26 **NFC Championship Game  **NFC Championship Game  Steelers H 14-13 1935. Steelers H 14-13 1936. Cardinals H 14-6 1937. Cardinals H 14-6 1937. Cardinals A 10-0 1940. Tie A 7-7 1942. Steelers A 19-3 1945. Steelers A 19-3 1946. Steelers A 14-7 1948. Cardinals A 24-7 1950. Steelers H 28-17 Steelers H 28-17 Steelers H 28-17 Steelers H 28-17 Steelers H 28-17 Steelers H 28-14 1952. Steelers H 28-17 Steelers H 28-17 Steelers H 28-17 Steelers H 28-17 Steelers H 28-17 1951. Steelers H 28-17 Steelers H 28-17 1952. Steelers H 28-17 1953. Steelers H 28-14 1953. Steelers H 28-17 1954. Cardinals H 17-14 Steelers H 21-17 1955. Steelers A 20-17 1955. Steelers A 14-7 Cardinals H 17-14 Steelers A 20-17 1955. Steelers A 14-7 Cardinals H 27-13 1956. Steelers A 14-7 Cardinals H 27-13 1956. Steelers A 14-7 Cardinals H 38-27 1957. Steelers A 29-20</th> <th>1951.         Cardinals         A         27-22           1957.         Cardinals         A         20-10           1962.         49ers.         H         24-11           1964.         Cardinals         A         35-11           1968.         49ers.         A         35-12           1971.         49ers.         H         26-14           1974.         Cardinals         A         34-5           1976.         Cardinals (OT)         H         23-26           1978.         Cardinals         H         13-10           1979.         Cardinals         H         13-11           1980.         49ers (OT)         A         24-22           1982.         49ers         H         31-20           1983.         49ers         H         42-21           1984.         49ers         A         34-21           1985.         49ers         A         34-21           1986.         49ers         A         34-21           1987.         49ers         A         34-21           1988.         Cardinals         H         24-22           1991.         49ers         A</th>	Cardinals H **32-25 2011. Cardinals A 21-17 2012. Cardinals H 27-6 2013. Eagles A 24-21 2014. Cardinals H 24-20 2015. Cardinals A 40-17 2017. Eagles A 34-7 2020. Cardinals H 33-26 **NFC Championship Game  **NFC Championship Game  Steelers H 14-13 1935. Steelers H 14-13 1936. Cardinals H 14-6 1937. Cardinals H 14-6 1937. Cardinals A 10-0 1940. Tie A 7-7 1942. Steelers A 19-3 1945. Steelers A 19-3 1946. Steelers A 14-7 1948. Cardinals A 24-7 1950. Steelers H 28-17 Steelers H 28-17 Steelers H 28-17 Steelers H 28-17 Steelers H 28-17 Steelers H 28-14 1952. Steelers H 28-17 Steelers H 28-17 Steelers H 28-17 Steelers H 28-17 Steelers H 28-17 1951. Steelers H 28-17 Steelers H 28-17 1952. Steelers H 28-17 1953. Steelers H 28-14 1953. Steelers H 28-17 1954. Cardinals H 17-14 Steelers H 21-17 1955. Steelers A 20-17 1955. Steelers A 14-7 Cardinals H 17-14 Steelers A 20-17 1955. Steelers A 14-7 Cardinals H 27-13 1956. Steelers A 14-7 Cardinals H 27-13 1956. Steelers A 14-7 Cardinals H 38-27 1957. Steelers A 29-20	1951.         Cardinals         A         27-22           1957.         Cardinals         A         20-10           1962.         49ers.         H         24-11           1964.         Cardinals         A         35-11           1968.         49ers.         A         35-12           1971.         49ers.         H         26-14           1974.         Cardinals         A         34-5           1976.         Cardinals (OT)         H         23-26           1978.         Cardinals         H         13-10           1979.         Cardinals         H         13-11           1980.         49ers (OT)         A         24-22           1982.         49ers         H         31-20           1983.         49ers         H         42-21           1984.         49ers         A         34-21           1985.         49ers         A         34-21           1986.         49ers         A         34-21           1987.         49ers         A         34-21           1988.         Cardinals         H         24-22           1991.         49ers         A
1961         Cardinals         A         30-27           Eagles         H         20-7           1962         Cardinals         A         27-21           Cardinals         H         45-35           1963         Cardinals         A         28-24           Cardinals         H         38-14           1964         Cardinals         H         36-34           1965         Eagles         A         34-27           Eagles         H         28-24           1966         Cardinals         H         16-13           Cardinals         H         16-13           Cardinals         H         48-14           1966         Cardinals         H         48-14           1966         Cardinals         H         48-14           1967         Cardinals         H         48-17           1968         Cardinals         H         48-17           1969         Eagles         H         34-30           1970         Cardinals         A         35-20           Cardinals         H         23-14           1971         Eagles         H         37-20	Cardinals H **32-25 2011. Cardinals A 21-17 2012. Cardinals H 27-6 2013. Eagles A 24-21 2014. Cardinals H 24-20 2015. Cardinals A 40-17 2017. Eagles A 34-7 2020. Cardinals H 33-26 **NFC Championship Game +NFL Championship Game +NFL Championship Game  Steelers H 14-13 1935. Steelers A 17-13 1936. Cardinals H 14-6 1937. Cardinals H 14-6 1937. Cardinals H 14-6 1937. Cardinals A 10-0 1940. Tie A 7-7 1942. Steelers A 19-3 1945. Steelers A 19-3 1946. Steelers A 19-3 1946. Steelers A 23-0 1946. Steelers A 24-7 1950. Steelers H 28-17 Steelers H 28-17 Steelers H 28-14 1952. Steelers H 28-17 1951. Steelers H 28-14 1952. Steelers H 28-14 1952. Steelers H 28-14 1953. Steelers H 28-14 1954. Cardinals H 17-14 Steelers H 21-17 1954. Cardinals H 17-14 Steelers A 20-17 1955. Steelers A 20-17 1955. Steelers A 20-17 1955. Steelers A 20-17 1955. Steelers A 20-17 1955. Steelers A 20-17 1955. Steelers A 20-17 1955. Steelers A 20-17 1955. Steelers A 20-17 1955. Steelers A 20-17 1955. Steelers A 20-17 1955. Steelers A 20-17 1955. Steelers A 20-17 1955. Steelers A 14-7 Cardinals H 27-13 1956. Steelers A 14-7 Cardinals H 27-13	1951.         Cardinals         A         27-22           1957.         Cardinals         A         20-10           1962.         49ers.         H         24-11           1964.         Cardinals         A         35-11           1968.         49ers.         A         35-12           1971.         49ers.         H         26-14           1974.         Cardinals         A         34-5           1976.         Cardinals (OT)         H         23-26           1978.         Cardinals         A         16-11           1979.         Cardinals         H         13-12           1980.         49ers (OT)         A         24-22           1982.         49ers         H         31-20           1983.         49ers         H         42-21           1984.         49ers         A         43-11           1987.         49ers         A         43-12           1988.         Cardinals         H         24-22           1988.         Cardinals         H         24-21           1991.         49ers         A         28-14           1992.         49ers         A </th
1961         Cardinals         A         30-27            Eagles         H         20-7           1962         Cardinals         A         27-21            Cardinals         H         45-35           1963         Cardinals         A         28-24            Cardinals         H         38-14           1964         Cardinals         A         38-13            Cardinals         H         36-34           1965         Eagles         A         34-27            Eagles         A         34-27            Eagles         A         34-27            Eagles         A         34-27            Eagles         H         28-24           1966         Cardinals         H         16-13            Cardinals         H         16-13            Cardinals         H         48-14           1968         Cardinals         A         45-17           1969         Eagles         H         34-30           1970         Cardinals         A         35-20 </th <td>Cardinals H **32-25 2011. Cardinals A 21-17 2012. Cardinals H 27-6 2013. Eagles A 24-21 2014. Cardinals H 24-20 2015. Cardinals A 40-17 2017. Eagles A 34-7 2020. Cardinals H 33-26 **NFC Championship Game  **NFC Championship Game  Steelers H 14-13 1935. Steelers H 14-13 1936. Cardinals H 14-6 1937. Cardinals H 14-6 1937. Cardinals A 10-0 1940. Tie A 7-7 1942. Steelers A 19-3 1945. Steelers A 19-3 1946. Steelers A 14-7 1948. Cardinals A 24-7 1950. Steelers H 28-17 Steelers H 28-17 Steelers H 28-17 Steelers H 28-17 Steelers H 28-17 Steelers H 28-14 1952. Steelers H 28-17 Steelers H 28-17 Steelers H 28-17 Steelers H 28-17 Steelers H 28-17 1951. Steelers H 28-17 Steelers H 28-17 1952. Steelers H 28-17 1953. Steelers H 28-14 1953. Steelers H 28-17 1954. Cardinals H 17-14 Steelers H 21-17 1955. Steelers A 20-17 1955. Steelers A 14-7 Cardinals H 17-14 Steelers A 20-17 1955. Steelers A 14-7 Cardinals H 27-13 1956. Steelers A 14-7 Cardinals H 27-13 1956. Steelers A 14-7 Cardinals H 38-27 1957. Steelers A 29-20</td> <td>1951.         Cardinals         A         27-22           1957.         Cardinals         A         20-10           1962.         49ers.         H         24-11           1964.         Cardinals         A         35-11           1968.         49ers.         A         35-12           1971.         49ers.         H         26-14           1974.         Cardinals         A         34-5           1976.         Cardinals (OT)         H         23-26           1978.         Cardinals         H         13-10           1979.         Cardinals         H         13-11           1980.         49ers (OT)         A         24-22           1982.         49ers         H         31-20           1983.         49ers         H         42-21           1984.         49ers         A         34-21           1985.         49ers         A         34-21           1986.         49ers         A         34-21           1987.         49ers         A         34-21           1988.         Cardinals         H         24-22           1991.         49ers         A</td>	Cardinals H **32-25 2011. Cardinals A 21-17 2012. Cardinals H 27-6 2013. Eagles A 24-21 2014. Cardinals H 24-20 2015. Cardinals A 40-17 2017. Eagles A 34-7 2020. Cardinals H 33-26 **NFC Championship Game  **NFC Championship Game  Steelers H 14-13 1935. Steelers H 14-13 1936. Cardinals H 14-6 1937. Cardinals H 14-6 1937. Cardinals A 10-0 1940. Tie A 7-7 1942. Steelers A 19-3 1945. Steelers A 19-3 1946. Steelers A 14-7 1948. Cardinals A 24-7 1950. Steelers H 28-17 Steelers H 28-17 Steelers H 28-17 Steelers H 28-17 Steelers H 28-17 Steelers H 28-14 1952. Steelers H 28-17 Steelers H 28-17 Steelers H 28-17 Steelers H 28-17 Steelers H 28-17 1951. Steelers H 28-17 Steelers H 28-17 1952. Steelers H 28-17 1953. Steelers H 28-14 1953. Steelers H 28-17 1954. Cardinals H 17-14 Steelers H 21-17 1955. Steelers A 20-17 1955. Steelers A 14-7 Cardinals H 17-14 Steelers A 20-17 1955. Steelers A 14-7 Cardinals H 27-13 1956. Steelers A 14-7 Cardinals H 27-13 1956. Steelers A 14-7 Cardinals H 38-27 1957. Steelers A 29-20	1951.         Cardinals         A         27-22           1957.         Cardinals         A         20-10           1962.         49ers.         H         24-11           1964.         Cardinals         A         35-11           1968.         49ers.         A         35-12           1971.         49ers.         H         26-14           1974.         Cardinals         A         34-5           1976.         Cardinals (OT)         H         23-26           1978.         Cardinals         H         13-10           1979.         Cardinals         H         13-11           1980.         49ers (OT)         A         24-22           1982.         49ers         H         31-20           1983.         49ers         H         42-21           1984.         49ers         A         34-21           1985.         49ers         A         34-21           1986.         49ers         A         34-21           1987.         49ers         A         34-21           1988.         Cardinals         H         24-22           1991.         49ers         A



2012 49ers H 24–3	1985 Buccaneers A 16-0	1964 Cardinals A 23–17
49ers A 27–13	1986 Cardinals A 21–17	Cardinals H 38-24
2013 49ers A 32–20	Cardinals H 30–19	1965 Cardinals A 37-16
49ers H 23–20	1987 Cardinals H 31–28	Washington H 24–20
2014 Cardinals H23-14	Cardinals A 31–14	1966 Cardinals H 23–7
49ers A 20-17	1988 Cardinals A 30–24	Washington A 26–20
2015 Cardinals H 47-7	1989 Buccaneers H 14–13	1967 Cardinals A 27–21
Cardinals A19-13	1992 Buccaneers A 23–7	1968 Cardinals H 41–14
2016 Cardinals A33-21	Buccaneers H 7–3	1969 Washington A 33–17
Cardinals H23-20	1996 Cardinals H 13-9	1970 Cardinals H 27–17
2017 Cardinals (OT) . H 18-15	1997 Buccaneers A 19–18	Washington A 28–27
	2004 Cardinals H 12–7	1971 Washington H 24–17
Cardinals A20-10		
2018 Cardinals A28-18	2007 Buccaneers A 17–10	Washington A 20–0
Cardinals H18-15	2010 Buccaneers H 38–35	1972 Washington A 24–10
2019 49ers H28-25	2013 Cardinals A13-10	Washington H 33–3
49ers A36-26	2016 Cardinals H 40-7	1973 Cardinals H 34–27
2020 Cardinals A24-20	2017 Cardinals H38-33	Washington A 31–13
49ers H20-12	2019 Buccaneers A30-27	1974 Cardinals A 17–10
2021 Cardinals H17-10	20131111 Buddanders 11111 A 1111 ISO 27	Cardinals H 23–20
		1975 Washington A 27–17
Cardinals A31-17		Cardinals (OT) H 20–17
+First regular season game at State Farm	TENNIESSEE TITANIS	
Stadium	TENNESSEE TITANS	1976 Washington A 20–10
*Mexico City	(8-4)	Washington H 20–16
	1970 Cardinals H 44–0	1977 Washington A 24–14
	1974 Cardinals A 31–27	Washington H 26–20
	1979 Cardinals A 24–17	1978 Washington H 28–10
SEATTLE SEAHAWKS	1985 Oilers H 20–10	Cardinals A 27–17
(22-23-1)	1988 Oilers A 38–20	1979 Washington H 17–7
1976 Cardinals A 30–24	1994 Cardinals A 30–12	Washington A 30–28
		1980 Washington A 23–0
1983 Cardinals H 33–28	1997 Oilers H 41–14	Washington H 31–7
1989 Cardinals A 34–24	2005 Cardinals H 20-10	1981 Cardinals H 40–30
1993 Cardinals (OT) A 30-27	2009 Titans A 20–17	Washington A 42–21
1995 Cardinals (OT) H 20–14	2013 Cardinals (OT) A37-34	5
1998 Seahawks A 33–14	2017 Cardinals H 12-7	1982 Washington H 12–7
2002 Cardinals A 27–14	2021 Cardinals A38-13	Washington A 28–0
Seahawks H 27–6		1983 Washington H 38–14
2003 Seahawks H 38–0		Washington A 45–7
Seahawks A 28–10		1984 Cardinals H 26–24
2004 Cardinals H 25–17	WASHINGTON COMMANDERS	Washington A 29–27
Seahawks A 24–21	(47-76-2)	1985 Washington A 27–10
2005 Seahawks A 37–12	1932 Cardinals A 9–0	Washington H 27–16
		1006 111 11 1 00 01
		1986 Washington A 28–21
Seahawks H 33–19	Braves H 8–6	Washington H 20–17
Seahawks H 33–19 2006 Seahawks A 21–10	Braves H 8–6 1933 Washington H 10–0	Washington H 20–17 1987 Washington A 28–21
Seahawks H 33–19 2006. Seahawks A 21–10 Cardinals H 27–21	Braves H 8–6 1933 Washington H 10–0 Tie A 0–0	Washington H 20–17 1987 Washington A 28–21 Washington H 34–17
Seahawks H 33–19 2006. Seahawks A 21–10 Cardinals H 27–21 2007. Cardinals H 23–20	Braves H 8–6 1933 Washington H 10–0 Tie A 0–0 1934 Washington A 9–0	Washington H 20–17 1987 Washington A 28–21 Washington H 34–17 1988 Cardinals H 30–21
Seahawks H 33–19 2006 Seahawks A 21–10 Cardinals H 27–21 2007 Cardinals H 23–20 Seahawks A 42–21	Braves H 8–6 1933 Washington H 10–0 Tie A 0–0 1934 Washington A 9–0 1935 Cardinals A 6–0	
Seahawks H 33–19 2006 Seahawks A 21–10 Cardinals H 27–21 2007 Cardinals H 23–20 Seahawks A 42–21 2008 Cardinals A 26–20		Washington. H 20–17 1987 Washington. A 28–21 Washington. H 34–17 1988 Cardinals H 30–21 Washington. A 33–17 1989 Washington. A 30–28
Seahawks H 33–19 2006. Seahawks A 21–10 Cardinals H 27–21 2007. Cardinals H 23–20 Seahawks A 42–21 2008. Cardinals A 26–20 Cardinals H 34–21	Braves H 8–6 1933 Washington H 10–0 Tie A 0–0 1934 Washington A 9–0 1935 Cardinals A 6–0 1936 Washington A 13–10 1937 Cardinals A 21–14	
Seahawks H 33–19 2006. Seahawks A 21–10 Cardinals H 27–21 2007. Cardinals H 23–20 Seahawks A 42–21 2008. Cardinals A 26–20 Cardinals H 34–21 2009. Cardinals A 27–3	Braves H 8–6 1933 Washington H 10–0 Tie A 0–0 1934 Washington A 9–0 1935 Cardinals A 6–0 1936 Washington A 13–10 1937 Cardinals A 21–14 1939 Washington A 28–7	Washington. H 20–17 1987 Washington. A 28–21 Washington. H 34–17 1988 Cardinals H 30–21 Washington. A 33–17 1989 Washington. A 30–28
Seahawks H 33–19 2006. Seahawks A 21–10 Cardinals H 27–21 2007. Cardinals H 23–20 Seahawks A 42–21 2008. Cardinals A 26–20 Cardinals H 34–21 2009. Cardinals A 27–3 Cardinals H 31–20	Braves H 8–6 1933 Washington H 10–0 Tie A 0–0 1934 Washington A 9–0 1935 Cardinals A 6–0 1936 Washington A 13–10 1937 Cardinals A 21–14 1939 Washington A 28–7 1940 Washington A 28–21	Washington. H 20–17 1987 Washington. A 28–21 Washington. H 30–21 Washington. H 30–21 Washington. A 33–17 1989 Washington. A 30–28 Washington. H 29–10 Washington. A 31–0 Washington. H 38–10
Seahawks H 33–19 2006 Seahawks A 21–10 Cardinals H 27–21 2007 Cardinals H 23–20 Seahawks A 42–21 2008 Cardinals A 26–20 Cardinals H 34–21 2009 Cardinals A 27–3 Cardinals H 31–20 2010 Seahawks A 22–10	Braves . H . 8–6  1933 . Washington . H . 10–0 Tie A . 0–0  1934 . Washington . A . 9–0  1935 . Cardinals . A . 6–0  1936 . Washington . A . 13–10  1937 . Cardinals . A . 21–14  1939 . Washington . A . 28–7  1940 . Washington . A . 28–21  1942 . Washington . A . 28–0	Washington. H 20–17 1987 Washington. A 28–21 Washington. H 30–21 Washington. H 30–21 Washington. A 33–17 1989 Washington. A 30–28 Washington. H 29–10 Washington. A 31–0 Washington. H 38–10
Seahawks H 33–19 2006 Seahawks A 21–10 Cardinals H 27–21 2007 Cardinals H 23–20 Seahawks A 42–21 2008 Cardinals A 26–20 Cardinals H 34–21 2009 Cardinals A 27–3 Cardinals H 31–20 2010 Seahawks A 22–10 Seahawks H 36–18	Braves . H . 8–6  1933 . Washington . H . 10–0 Tie . A . 0–0  1934 . Washington . A . 9–0  1935 . Cardinals . A . 6–0  1936 . Washington . A . 13–10  1937 . Cardinals . A . 21–14  1939 . Washington . A . 28–7  1940 . Washington . A . 28–21  1942 . Washington . A . 28–0  1943 . Washington . A . 28–0	Washington. H 20–17 1987 Washington. A 28–21 Washington. H 30–21 1988 Cardinals H 30–21 Washington. A 33–17 1989 Washington. A 30–28 Washington. H 29–10 1990 Washington. A 31–0 Washington. H 38–10 1991 Washington. A 34–0
Seahawks H 33–19 2006. Seahawks A 21–10 Cardinals H 27–21 2007. Cardinals H 23–20 Seahawks A 42–21 2008. Cardinals A 26–20 Cardinals H 34–21 2009. Cardinals H 34–21 2009. Cardinals H 31–20 2010. Seahawks A 22–10 Seahawks H 36–18 2011. Seahawks A 13–10	Braves       H       8-6         1933       Washington       H       10-0         Tie       A       0-0         1934       Washington       A       9-0         1935       Cardinals       A       6-0         1936       Washington       A       13-10         1937       Cardinals       A       21-14         1939       Washington       A       28-7         1940       Washington       A       28-21         1942       Washington       A       28-0         1943       Washington       A       13-7         1945       Washington       A       24-21	Washington. H 20–17 1987 Washington. A 28–21 Washington. H 34–17 1988 Cardinals H 30–21 Washington. A 33–17 1989 Washington. A 30–28 Washington. H 29–10 1990 Washington. H 38–10 Washington. H 38–10 1991 Washington. A 34–0 Washington. H 34–0 Washington. H 20–14
Seahawks H 33–19 2006. Seahawks A 21–10 Cardinals H 27–21 2007. Cardinals H 23–20 Seahawks A 42–21 2008. Cardinals A 26–20 Cardinals H 34–21 2009. Cardinals H 34–21 2009. Cardinals H 31–20 2010. Seahawks A 22–10 Seahawks H 36–18 2011. Seahawks A 13–10 Cardinals (0T) H 23–20	Braves       H       8-6         1933       Washington       H       10-0         .       Tie       A       0-0         1934       Washington       A       9-0         1935       Cardinals       A       6-0         1936       Washington       A       13-10         1937       Cardinals       A       21-14         1939       Washington       A       28-7         1940       Washington       A       28-21         1942       Washington       A       28-0         1943       Washington       A       13-7         1945       Washington       A       24-21         1947       Washington       A       45-21	Washington. H 20–17 1987 Washington. A 28–21 Washington. H 34–17 1988 Cardinals H 30–21 Washington. A 33–17 1989 Washington. A 30–28 Washington. H 29–10 1990 Washington. A 31–0 Washington. H 38–10 Washington. H 38–10 Washington. H 34–0 Washington. H 34–0 Washington. H 20–14 1992 Cardinals H 27–24
Seahawks H 33–19 2006. Seahawks A 21–10 Cardinals H 27–21 2007. Cardinals H 23–20 Seahawks A 42–21 2008. Cardinals A 26–20 Cardinals H 34–21 2009. Cardinals H 34–21 2009. Cardinals H 31–20 2010. Seahawks A 22–10 Seahawks H 36–18 2011. Seahawks A 13–10	Braves       H       8-6         1933       Washington       H       10-0         Tie       A       0-0         1934       Washington       A       9-0         1935       Cardinals       A       6-0         1936       Washington       A       13-10         1937       Cardinals       A       21-14         1939       Washington       A       28-7         1940       Washington       A       28-21         1942       Washington       A       28-0         1943       Washington       A       13-7         1945       Washington       A       24-21	Washington. H 20–17 1987 Washington. A 28–21 Washington. H 34–17 1988 Cardinals. H 30–21 Washington. A 33–17 1989 Washington. A 30–28 Washington. H 29–10 1990 Washington. A 31–0 Washington. H 38–10 1991 Washington. H 38–10 1991 Washington. H 20–14 1992 Cardinals. H 20–14 1992 Cardinals. H 27–24 Washington. A 41–3
Seahawks H 33–19 2006. Seahawks A 21–10 Cardinals H 27–21 2007. Cardinals H 23–20 Seahawks A 42–21 2008. Cardinals A 26–20 Cardinals H 34–21 2009. Cardinals H 34–21 2009. Cardinals H 31–20 2010. Seahawks A 22–10 Seahawks H 36–18 2011. Seahawks A 13–10 Cardinals (0T) H 23–20	Braves       H       8-6         1933       Washington       H       10-0         .       Tie       A       0-0         1934       Washington       A       9-0         1935       Cardinals       A       6-0         1936       Washington       A       13-10         1937       Cardinals       A       21-14         1939       Washington       A       28-7         1940       Washington       A       28-21         1942       Washington       A       28-0         1943       Washington       A       13-7         1945       Washington       A       24-21         1947       Washington       A       45-21	Washington. H 20–17 1987 Washington. A 28–21 Washington. H 30–21 1988 Cardinals H 30–21 Washington. A 33–17 1989 Washington. A 30–28 Washington. A 31–0 Washington. H 29–10 1990 Washington. H 38–10 1991 Washington. H 38–10 1991 Washington. H 20–14 1992 Cardinals H 27–24 Washington. A 41–3 1993 Cardinals A 17–10
Seahawks H 33–19 2006. Seahawks A 21–10 Cardinals H 27–21 2007. Cardinals H 23–20 Seahawks A 42–21 2008. Cardinals A 26–20 Cardinals H 34–21 2009. Cardinals H 34–21 2009. Cardinals H 34–21 2009. Cardinals H 31–20 2010. Seahawks A 22–10 Seahawks H 36–18 2011. Seahawks A 13–10 Cardinals (0T) H 23–20 2012. Cardinals H 20–16	Braves       H       8-6         1933       Washington       H       10-0         Tie       A       0-0         1934       Washington       A       9-0         1935       Cardinals       A       6-0         1936       Washington       A       13-10         1937       Cardinals       A       21-14         1939       Washington       A       28-7         1940       Washington       A       28-21         1942       Washington       A       28-0         1943       Washington       A       13-7         1945       Washington       A       24-21         1947       Washington       A       45-21         1949       Cardinals       H       38-7	Washington. H 20–17 1987 Washington. A 28–21 Washington. H 34–17 1988 Cardinals H 30–21 Washington. A 33–17 1989 Washington. A 30–28 Washington. H 29–10 1990 Washington. H 38–10 1991 Washington. H 38–10 1991 Washington. H 38–10 1991 Washington. H 20–14 1992 Cardinals H 27–24 Washington. A 41–3 1993 Cardinals A 17–10 Cardinals H 36–6
Seahawks H 33–19 2006 Seahawks A 21–10 Cardinals H 27–21 2007 Cardinals H 23–20 Seahawks A 42–21 2008 Cardinals A 26–20 Cardinals H 34–21 2009 Cardinals H 34–21 2009 Cardinals H 34–21 2009 Cardinals H 31–20 2010 Seahawks A 22–10 Seahawks H 36–18 2011 Seahawks A 13–10 Cardinals (OT) H 23–20 2012 Cardinals H 20–16 Seahawks A 58–0	Braves . H . 8–6  1933 . Washington . H . 10–0 Tie A . 0–0  1934 . Washington . A . 9–0  1935 . Cardinals . A . 6–0  1936 . Washington . A . 13–10  1937 . Cardinals . A . 21–14  1939 . Washington . A . 28–7  1940 . Washington . A . 28–21  1942 . Washington . A . 28–21  1943 . Washington . A . 28–0  1943 . Washington . A . 13–7  1945 . Washington . A . 24–21  1947 . Washington . A . 24–21  1947 . Washington . A . 38–21  1949 . Cardinals . H . 38–7  1950 . Cardinals . A . 38–28	Washington. H 20–17 1987 Washington. A 28–21 Washington. H 34–17 1988 Cardinals H 30–21 Washington. A 33–17 1989 Washington. A 30–28 Washington. H 29–10 1990 Washington. H 38–10 1991 Washington. A 34–0 Washington. H 38–10 1991 Washington. H 20–14 1992 Cardinals H 27–24 Washington. A 41–3 1993 Cardinals A 17–10 Cardinals H 36–6 1994 Cardinals (0T) A 19–16
Seahawks H 33–19 2006 Seahawks A 21–10 Cardinals H 27–21 2007 Cardinals H 23–20 Seahawks A 42–21 2008 Cardinals A 26–20 Cardinals H 34–21 2009 Cardinals H 34–21 2009 Cardinals H 34–21 2000 Cardinals H 31–20 Cardinals H 31–20 Seahawks A 22–10 Seahawks H 36–18 2011 Seahawks A 13–10 Cardinals (0T) H 23–20 2012 Cardinals H 20–16 Seahawks A 58–0 2013 Seahawks H 34–22 Cardinals H 34–22 Cardinals H 34–22	Braves         H         8-6           1933         Washington         H         10-0           Tie         A         0-0           1934         Washington         A         9-0           1935         Cardinals         A         6-0           1936         Washington         A         13-10           1937         Cardinals         A         21-14           1939         Washington         A         28-7           1940         Washington         A         28-21           1942         Washington         A         28-0           1943         Washington         A         13-7           1945         Washington         A         24-21           1947         Washington         A         45-21           1949         Cardinals         H         38-7           1950         Cardinals         H         38-28           1951         Washington         H         7-3           Washington         A         20-17	Washington. H 20–17 1987 Washington. A 28–21 Washington. H 34–17 1988 Cardinals H 30–21 Washington. A 33–17 1989 Washington. A 30–28 Washington. H 29–10 1990 Washington. A 31–0 Washington. H 38–10 Washington. H 38–10 Washington. H 20–14 1991 Washington. A 34–0 Washington. H 20–14 1992 Cardinals H 27–24 Washington. A 41–3 1993 Cardinals A 17–10 Cardinals H 36–6 1994 Cardinals (OT) A 19–16 Cardinals H 17–15
Seahawks H 33–19 2006. Seahawks A 21–10 Cardinals H 27–21 2007. Cardinals H 23–20 Seahawks A 42–21 2008. Cardinals A 26–20 Cardinals H 34–21 2009. Cardinals H 34–21 2009. Cardinals H 34–21 2009. Cardinals H 31–20 2010. Seahawks A 22–10 Seahawks A 36–18 2011. Seahawks A 13–10 Cardinals (OT) H 23–20 2012. Cardinals H 20–16 Seahawks A 58–0 2013. Seahawks A 58–0 2013. Seahawks H 34–22 Cardinals A 17–10 2014. Seahawks A 19–3	Braves         H         8-6           1933         Washington         H         10-0           Tie         A         0-0           1934         Washington         A         9-0           1935         Cardinals         A         6-0           1936         Washington         A         13-10           1937         Cardinals         A         21-14           1939         Washington         A         28-7           1940         Washington         A         28-21           1942         Washington         A         28-0           1943         Washington         A         13-7           1945         Washington         A         24-21           1947         Washington         A         45-21           1949         Cardinals         H         38-7           1950         Cardinals         A         38-28           1951         Washington         H         7-3           Washington         A         20-17           1952         Washington         H         23-7	Washington. H 20–17 1987 Washington. A 28–21 Washington. H 30–21 Washington. H 30–21 Washington. A 33–17 1989 Washington. A 30–28 Washington. A 30–28 Washington. H 29–10 Washington. H 38–10 1990 Washington. H 38–10 Washington. H 38–10 1991 Washington. H 20–14 1992 Cardinals H 27–24 Washington. A 41–3 1993 Cardinals H 27–24 Washington. A 41–3 1993 Cardinals H 36–6 1994 Cardinals H 36–6 1994 Cardinals H 19–16 Cardinals H 19–16 Cardinals H 17–15 1995 Washington. A 27–7
Seahawks H 33–19 2006 Seahawks A 21–10 Cardinals H 27–21 2007 Cardinals H 23–20 Seahawks A 42–21 2008 Cardinals A 26–20 Cardinals H 34–21 2009 Cardinals H 34–21 2009 Cardinals H 31–20 2010 Seahawks A 22–10 Seahawks H 36–18 2011 Seahawks H 36–18 2011 Seahawks A 13–10 Cardinals (OT) H 23–20 2012 Cardinals H 20–16 Seahawks H 34–22 2013 Seahawks H 34–22 Cardinals A 17–10 2014 Seahawks A 19–3 Seahawks A 19–3 Seahawks H 34–22 Cardinals A 17–10 2014 Seahawks A 19–3 Seahawks H 35–6	Braves	Washington. H 20–17 1987 Washington. A 28–21 Washington. H 30–21 1988 Cardinals H 30–21 Washington. A 33–17 1989 Washington. A 30–28 Washington. H 29–10 1990 Washington. H 38–10 1991 Washington. A 31–0 Washington. H 38–10 1991 Washington. H 38–10 1991 Cardinals. H 20–14 1992 Cardinals H 27–24 Washington. A 41–3 1993 Cardinals H 36–6 1994 Cardinals H 36–6 1994 Cardinals H 36–6 1994 Cardinals H 17–15 Cardinals H 17–15 1995 Washington. A 27–7 Cardinals H 24–20
Seahawks H 33–19 2006 Seahawks A 21–10 Cardinals H 27–21 2007 Cardinals H 23–20 Seahawks A 42–21 2008 Cardinals A 26–20 Cardinals H 34–21 2009 Cardinals H 34–21 2009 Cardinals H 34–21 2009 Cardinals H 31–20 2010 Seahawks A 22–10 Seahawks H 36–18 2011 Seahawks A 13–10 Cardinals H 23–20 2012 Cardinals H 23–20 2012 Cardinals H 20–16 Seahawks H 36–20 2013 Seahawks H 34–22 Cardinals H 20–16 Seahawks H 34–22 Cardinals H 34–22 Cardinals H 34–22 Cardinals H 34–22 Cardinals H 35–6 2015 Seahawks H 35–6 2015 Cardinals H 35–6	Braves         H         8-6           1933         Washington         H         10-0           .         Tie         A         0-0           1934         Washington         A         9-0           1935         Cardinals         A         6-0           1936         Washington         A         13-10           1937         Cardinals         A         21-14           1939         Washington         A         28-7           1940         Washington         A         28-21           1942         Washington         A         28-0           1943         Washington         A         13-7           1945         Washington         A         24-21           1947         Washington         A         45-21           1949         Cardinals         H         38-7           1950         Cardinals         H         38-7           1950         Cardinals         A         38-28           1951         Washington         H         20-17           1952         Washington         H         23-7           Cardinals         A         17-6	Washington. H 20–17 1987 Washington. A 28–21 Washington. H 34–17 1988 Cardinals H 30–21 Washington. A 33–17 1989 Washington. A 30–28 Washington. H 29–10 1990 Washington. H 29–10 1990 Washington. A 31–0 Washington. A 34–0 Washington. H 38–10 1991 Washington. H 20–14 1992 Cardinals H 27–24 Washington. A 41–3 1993 Cardinals H 27–24 Washington. A 17–10 Cardinals H 36–6 1994 Cardinals (0T) A 19–16 Cardinals H 17–15 1995 Washington. A 27–7 Cardinals H 24–20 1996 Cardinals H 24–20
Seahawks H 33–19 2006 Seahawks A 21–10 Cardinals H 27–21 2007 Cardinals H 23–20 Seahawks A 42–21 2008 Cardinals A 26–20 Cardinals H 34–21 2009 Cardinals H 34–21 2009 Cardinals H 31–20 2010 Seahawks A 22–10 Seahawks H 36–18 2011 Seahawks A 13–10 Cardinals (OT) H 23–20 2012 Cardinals H 20–16 Seahawks H 36–18 2011 Seahawks A 13–10 Cardinals (OT) H 20–16 Seahawks H 34–22 2012 Cardinals H 34–22 Cardinals H 34–22 Cardinals A 17–10 2014 Seahawks H 34–22 Cardinals A 17–10 2014 Seahawks H 35–6 2015 Cardinals A 39–32 Seahawks H 35–6	Braves         H         8-6           1933         Washington         H         10-0           .         Tie         A         0-0           1934         Washington         A         9-0           1935         Cardinals         A         6-0           1936         Washington         A         13-10           1937         Cardinals         A         21-14           1939         Washington         A         28-7           1940         Washington         A         28-21           1942         Washington         A         28-0           1943         Washington         A         13-7           1945         Washington         A         24-21           1947         Washington         A         24-21           1949         Cardinals         H         38-7           1950         Cardinals         H         38-28           1951         Washington         H         7-3           Washington         A         20-17           1952         Washington         H         23-7           Cardinals         A         17-6           1953	Washington. H 20–17 1987 Washington. A 28–21 Washington. H 34–17 1988 Cardinals H 30–21 Washington. A 33–17 1989 Washington. A 30–28 Washington. H 29–10 1990 Washington. H 29–10 1990 Washington. A 31–0 Washington. A 34–0 Washington. H 20–14 1991 Washington. H 20–14 1992 Cardinals H 27–24 Washington. A 41–3 1993 Cardinals H 27–24 Washington. A 17–10 Cardinals H 36–6 1994 Cardinals (0T) A 19–16 Cardinals H 17–15 1995 Washington. A 27–7 Cardinals H 24–20 1996 Cardinals H 24–20 1996 Cardinals (0T) A 37–34 Cardinals (0T) A 37–34 Cardinals (0T) A 37–34
Seahawks H 33–19 2006 Seahawks A 21–10 Cardinals H 27–21 2007 Cardinals H 23–20 Seahawks A 42–21 2008 Cardinals A 26–20 Cardinals H 34–21 2009 Cardinals H 34–21 2009 Cardinals H 34–21 2009 Cardinals H 31–20 2010 Seahawks A 22–10 Seahawks H 36–18 2011 Seahawks A 13–10 Cardinals (OT) H 23–20 2012 Cardinals (OT) H 23–20 2012 Cardinals H 20–16 Seahawks H 36–18 2013 Seahawks H 34–22 Cardinals H 20–16 Seahawks H 34–22 Cardinals A 17–10 2014 Seahawks H 34–22 Cardinals A 17–10 2014 Seahawks H 35–6 2015 Cardinals A 39–32 Seahawks H 35–6 2015 Cardinals A 39–32 Seahawks H 36–6	Braves         H         8-6           1933         Washington         H         10-0            Tie         A         0-0           1934         Washington         A         9-0           1935         Cardinals         A         6-0           1936         Washington         A         13-10           1937         Cardinals         A         21-14           1939         Washington         A         28-7           1940         Washington         A         28-21           1942         Washington         A         28-0           1943         Washington         A         24-21           1947         Washington         A         24-21           1947         Washington         A         45-21           1949         Cardinals         H         38-7           1950         Cardinals         H         38-7           Washington         H         20-17           1952         Washington         H         23-7           Washington         H         23-7           Cardinals         A         17-6           1953         Washington <td> Washington. H 20–17 1987 Washington. A 28–21 Washington. H 34–17 1988 Cardinals H 30–21 Washington. A 33–17 1989 Washington. A 30–28 Washington. A 30–28 Washington. H 29–10 1990 Washington. A 31–0 Washington. H 38–10 Washington. H 20–14 1991 Washington. A 34–0 Washington. H 20–14 1992 Cardinals H 27–24 Washington. A 41–3 1993 Cardinals H 27–24 Washington. A 17–10 Cardinals H 36–6 1994 Cardinals (0T) A 19–16 Cardinals H 17–15 1995 Washington. A 27–7 Cardinals H 24–20 1996 Cardinals (0T) A 37–34 Cardinals H 27–26 1997 Washington (0T) A 19–13</td>	Washington. H 20–17 1987 Washington. A 28–21 Washington. H 34–17 1988 Cardinals H 30–21 Washington. A 33–17 1989 Washington. A 30–28 Washington. A 30–28 Washington. H 29–10 1990 Washington. A 31–0 Washington. H 38–10 Washington. H 20–14 1991 Washington. A 34–0 Washington. H 20–14 1992 Cardinals H 27–24 Washington. A 41–3 1993 Cardinals H 27–24 Washington. A 17–10 Cardinals H 36–6 1994 Cardinals (0T) A 19–16 Cardinals H 17–15 1995 Washington. A 27–7 Cardinals H 24–20 1996 Cardinals (0T) A 37–34 Cardinals H 27–26 1997 Washington (0T) A 19–13
Seahawks H 33–19 2006. Seahawks A 21–10 Cardinals H 27–21 2007. Cardinals H 23–20 Seahawks A 42–21 2008. Cardinals A 26–20 Cardinals H 34–21 2009. Cardinals H 34–21 2009. Cardinals H 31–20 2010. Seahawks A 22–10 Seahawks A 36–18 2011. Seahawks H 36–18 2011. Seahawks H 36–18 2012. Cardinals (OT) H 23–20 2012. Cardinals H 20–16 Seahawks A 15–10 Cardinals H 20–16 Seahawks H 36–20 2012. Cardinals H 20–16 Seahawks H 34–22 Cardinals H 34–22 Cardinals H 34–22 Cardinals A 17–10 2014. Seahawks H 34–22 Cardinals A 39–32 Seahawks H 35–6 2015. Cardinals A 39–32 Seahawks H 36–6 2016. Tie H 6–6 2016. Tie H 6–6 Cardinals A 34–31	Braves         H         8-6           1933         Washington         H         10-0            Tie         A         0-0           1934         Washington         A         9-0           1935         Cardinals         A         6-0           1936         Washington         A         13-10           1937         Cardinals         A         21-14           1939         Washington         A         28-7           1940         Washington         A         28-21           1942         Washington         A         28-0           1943         Washington         A         24-21           1947         Washington         A         24-21           1947         Washington         A         45-21           1949         Cardinals         H         38-7           1950         Cardinals         A         38-28           1951         Washington         H         20-17           1952         Washington         H         20-17           1952         Washington         H         23-7           Cardinals         A         17-6	Washington. H 20–17 1987 Washington. A 28–21 Washington. H 30–21 Washington. H 30–21 Washington. A 33–17 1989 Washington. A 30–28 Washington. A 30–28 Washington. A 31–0 Washington. H 38–10 1990 Washington. A 31–0 Washington. H 38–10 1991 Washington. A 34–0 Washington. H 20–14 1992 Cardinals H 27–24 Washington. A 41–3 1993 Cardinals H 36–6 1994 Cardinals H 36–6 1994 Cardinals H 36–6 1994 Cardinals H 17–15 1995 Washington. A 27–7 Cardinals H 24–20 1996 Cardinals (0T) A 37–34 Cardinals H 27–26 1996 Washington. A 37–34 Cardinals H 27–26 1997 Washington (0T) A 19–13 Cardinals H 37–34 Cardinals H 37–34 Cardinals H 37–34 Cardinals H 37–34 Cardinals H 37–34 Cardinals H 37–34 Cardinals H 37–28
Seahawks H 33–19 2006 Seahawks A 21–10 Cardinals H 27–21 2007 Cardinals H 23–20 Seahawks A 42–21 2008 Cardinals A 26–20 Cardinals H 34–21 2009 Cardinals H 34–21 2009 Cardinals H 34–21 2009 Cardinals H 31–20 2010 Seahawks A 22–10 Seahawks H 36–18 2011 Seahawks A 13–10 Cardinals (OT) H 23–20 2012 Cardinals H 20–16 Seahawks A 58–0 2013 Seahawks H 34–22 Cardinals H 34–22 Cardinals H 20–16 Seahawks H 34–22 Cardinals A 17–10 2014 Seahawks A 19–3 Seahawks H 35–6 2015 Cardinals A 39–32 Seahawks H 35–6 2015 Cardinals A 39–32 Seahawks H 36–6 2016 Tie H 6–6 Cardinals A 34–31 2017 Seahawks H 34–31	Braves	Washington. H 20–17 1987 Washington. A 28–21 Washington. H 34–17 1988 Cardinals H 30–21 Washington. A 33–17 1989 Washington. A 30–28 Washington. A 30–28 Washington. H 29–10 1990 Washington. A 31–0 Washington. A 34–0 Washington. A 34–0 Washington. H 20–14 1991 Washington. H 20–14 1992 Cardinals H 27–24 Washington. A 41–3 1993 Cardinals H 27–26 1994 Cardinals (OT) A 19–16 Cardinals H 17–15 1995 Washington. A 27–7 Cardinals H 24–20 1996 Cardinals (OT) A 37–34 Cardinals H 24–20 1996 Cardinals (OT) A 37–34 Cardinals H 27–26 1997 Washington (OT) A 19–13 Cardinals H 27–26 1997 Washington (OT) A 19–13 Washington (OT) A 19–13 Washington (OT) A 19–13 Washington (OT) A 19–13 Washington (OT) A 38–28
Seahawks H 33–19 2006 Seahawks A 21–10 Cardinals H 27–21 2007 Cardinals H 23–20 Seahawks A 42–21 2008 Cardinals A 26–20 Cardinals H 34–21 2009 Cardinals H 34–21 2009 Cardinals H 31–20 2010 Seahawks A 22–10 Seahawks H 36–18 2011 Seahawks H 36–18 2011 Seahawks A 13–10 Cardinals H 23–20 2012 Cardinals H 23–20 2012 Cardinals H 30–16 Seahawks H 36–18 2011 Seahawks A 13–10 Cardinals H 20–16 Seahawks H 34–22 Cardinals H 20–16 Seahawks H 34–22 Cardinals H 34–22 Cardinals A 17–10 2014 Seahawks H 35–6 2015 Cardinals A 39–32 Seahawks H 35–6 2016 Tie H 6–6 Cardinals A 34–31 2017 Seahawks H 34–31 2017 Seahawks H 22–16 Cardinals A 34–31 2017 Seahawks H 22–16 Cardinals A 34–31	Braves	Washington. H 20–17 1987 Washington. A 28–21 Washington. H 34–17 1988 Cardinals H 30–21 Washington. A 33–17 1989 Washington. A 30–28 Washington. A 30–28 Washington. H 29–10 1990 Washington. H 38–10 1991 Washington. A 34–0 Washington. H 38–10 1991 Washington. H 20–14 1992 Cardinals H 27–24 Washington. A 41–3 1993 Cardinals A 17–10 Cardinals H 36–6 1994 Cardinals (OT) A 19–16 Cardinals H 17–15 1995 Washington. A 27–7 Cardinals H 24–20 1996 Cardinals (OT) A 37–34 Cardinals H 24–20 1996 Cardinals (OT) A 37–34 Cardinals H 27–26 1997 Washington (OT) A 19–13 Washington (OT) A 19–13 Washington (OT) A 19–13 Washington (OT) A 19–13 Washington (OT) A 19–13 Washington (OT) A 19–13 Washington (OT) A 19–13 Washington (OT) A 19–13 Washington (OT) A 19–26
Seahawks H 33–19 2006 Seahawks A 21–10 Cardinals H 27–21 2007 Cardinals H 23–20 Seahawks A 42–21 2008 Cardinals A 26–20 Cardinals H 34–21 2009 Cardinals H 31–20 2010 Seahawks A 22–10 Seahawks A 22–10 Seahawks H 36–18 2011 Seahawks A 13–10 Cardinals (OT) H 23–20 2012 Cardinals H 20–16 Seahawks H 36–18 2011 Seahawks A 13–10 Cardinals (OT) H 23–20 2012 Cardinals H 20–16 Seahawks H 34–22 Cardinals H 34–22 Cardinals A 17–10 2014 Seahawks H 34–22 Cardinals A 39–32 Seahawks H 35–6 2015 Cardinals A 39–32 Seahawks H 36–6 2016 Tie H 6–6 Cardinals A 34–31 2017 Seahawks H 34–21 2014 Seahawks H 35–6 2015 Cardinals A 39–32 Seahawks H 36–6 2016 Tie H 6–6 Cardinals A 34–31 2017 Seahawks H 22–16 Cardinals A 34–31	Braves         H         8-6           1933         Washington         H         10-0           .         Tie         A         0-0           1934         Washington         A         9-0           1935         Cardinals         A         6-0           1936         Washington         A         13-10           1937         Cardinals         A         21-14           1939         Washington         A         28-7           1940         Washington         A         28-21           1942         Washington         A         28-0           1943         Washington         A         13-7           1945         Washington         A         24-21           1947         Washington         A         24-21           1949         Cardinals         H         38-7           1950         Cardinals         H         38-28           1951         Washington         H         7-3           Washington         H         20-17           1952         Washington         H         23-7           Cardinals         A         17-6           1953	Washington. H 20–17 1987 Washington. A 28–21 Washington. H 34–17 1988 Cardinals H 30–21 Washington. A 33–17 1989 Washington. A 30–28 Washington. H 29–10 1990 Washington. H 29–10 1990 Washington. A 34–0 Washington. A 34–0 Washington. H 20–14 1991 Washington. H 20–14 1992 Cardinals H 27–24 Washington. A 41–3 1993 Cardinals H 27–24 Washington. A 17–10 Cardinals H 36–6 1994 Cardinals (0T) A 19–16 Cardinals H 17–15 1995 Washington. A 27–7 Cardinals H 17–15 1995 Washington. A 27–7 Cardinals H 24–20 1996 Cardinals (0T) A 37–34 Cardinals H 27–26 1997 Washington H 38–28 1998 Cardinals H 29–27 1998 Cardinals H 29–27 Cardinals H 29–27 Cardinals H 29–27 1998 Cardinals H 29–27 Cardinals H 29–27 Cardinals H 29–27 Cardinals H 29–27 Cardinals H 29–27 Cardinals H 29–27 Cardinals H 29–27 Cardinals H 29–27 Cardinals H 29–27 Cardinals A 45–42
Seahawks H 33–19 2006. Seahawks A 21–10 Cardinals H 27–21 2007. Cardinals H 23–20 Seahawks A 42–21 2008. Cardinals A 26–20 Cardinals H 34–21 2009. Cardinals H 34–21 2009. Cardinals H 34–21 2009. Cardinals H 31–20 Cardinals H 31–20 Seahawks A 22–10 Seahawks A 31–20 2010. Seahawks A 36–18 2011. Seahawks A 13–10 Cardinals (OT) H 23–20 2012. Cardinals (OT) H 23–20 2012. Cardinals H 20–16 Seahawks H 34–22 Cardinals A 17–10 2014. Seahawks H 34–22 Cardinals A 17–10 2014. Seahawks H 35–6 2015. Cardinals A 19–3 Seahawks H 35–6 2016. Tie H 6–6 Cardinals A 39–32 Seahawks H 36–6 2016. Tie H 6–6 Cardinals A 34–31 2017. Seahawks H 32–16 Cardinals A 34–31 2017. Seahawks H 22–16 Cardinals A 26–24 2018. Seahawks H 20–17 Seahawks H 20–17 Seahawks H 20–17	Braves	Washington. H 20–17 1987 Washington. A 28–21 Washington. H 30–21 Washington. H 30–21 Washington. A 33–17 1989 Washington. A 30–28 Washington. A 30–28 Washington. A 31–0 Washington. H 38–10 1990 Washington. A 31–0 Washington. H 38–10 1991 Washington. A 34–0 Washington. H 20–14 1992 Cardinals H 27–24 Washington. A 41–3 1993 Cardinals H 36–6 1994 Cardinals H 36–6 1994 Cardinals H 36–6 1995 Washington. A 27–7 Cardinals H 17–15 1995 Washington. A 27–7 Cardinals H 24–20 1996 Cardinals H 24–20 1996 Cardinals H 27–26 1997 Washington. H 37–34 Cardinals H 27–26 1997 Washington. H 38–28 1998 Cardinals H 29–27 Cardinals H 29–27 Cardinals H 29–27 Cardinals H 29–27 Cardinals H 29–27 Cardinals H 29–27 Cardinals H 29–27 Cardinals H 29–27 Cardinals H 29–27 Cardinals H 29–27 Cardinals A 45–42 1999 Washington. H 24–10 Washington. H 24–10
Seahawks	Braves	Washington. H 20–17 1987 Washington. A 28–21 Washington. H 34–17 1988 Cardinals H 30–21 Washington. A 33–17 1989 Washington. A 30–28 Washington. H 29–10 1990 Washington. H 29–10 1990 Washington. A 34–0 Washington. A 34–0 Washington. H 20–14 1991 Washington. H 20–14 1992 Cardinals H 27–24 Washington. A 41–3 1993 Cardinals H 27–24 Washington. A 17–10 Cardinals H 36–6 1994 Cardinals (0T) A 19–16 Cardinals H 17–15 1995 Washington. A 27–7 Cardinals H 17–15 1995 Washington. A 27–7 Cardinals H 24–20 1996 Cardinals (0T) A 37–34 Cardinals H 27–26 1997 Washington H 38–28 1998 Cardinals H 29–27 1998 Cardinals H 29–27 Cardinals H 29–27 Cardinals H 29–27 1998 Cardinals H 29–27 Cardinals H 29–27 Cardinals H 29–27 Cardinals H 29–27 Cardinals H 29–27 Cardinals H 29–27 Cardinals H 29–27 Cardinals H 29–27 Cardinals H 29–27 Cardinals A 45–42
Seahawks	Braves	Washington. H 20–17 1987 Washington. A 28–21 Washington. H 30–21 Washington. H 30–21 Washington. A 33–17 1989 Washington. A 30–28 Washington. A 30–28 Washington. A 31–0 Washington. H 38–10 1990 Washington. A 31–0 Washington. H 38–10 1991 Washington. A 34–0 Washington. H 20–14 1992 Cardinals H 27–24 Washington. A 41–3 1993 Cardinals H 36–6 1994 Cardinals H 36–6 1994 Cardinals H 36–6 1995 Washington. A 27–7 Cardinals H 17–15 1995 Washington. A 27–7 Cardinals H 24–20 1996 Cardinals H 24–20 1996 Cardinals H 27–26 1997 Washington. H 37–34 Cardinals H 27–26 1997 Washington. H 38–28 1998 Cardinals H 29–27 Cardinals H 29–27 Cardinals H 29–27 Cardinals H 29–27 Cardinals H 29–27 Cardinals H 29–27 Cardinals H 29–27 Cardinals H 29–27 Cardinals H 29–27 Cardinals H 29–27 Cardinals A 45–42 1999 Washington. H 24–10 Washington. H 24–10
Seahawks	Braves	Washington. H 20–17 1987 Washington. A 28–21 Washington. H 34–17 1988 Cardinals H 30–21 Washington. A 33–17 1989 Washington. A 30–28 Washington. A 30–28 Washington. H 29–10 1990 Washington. A 31–0 Washington. A 34–0 Washington. A 34–0 Washington. H 20–14 1991 Washington. H 20–14 1992 Cardinals H 27–24 Washington. A 41–3 1993 Cardinals H 36–6 1994 Cardinals H 36–6 1994 Cardinals H 36–6 1994 Cardinals H 17–15 Cardinals H 17–15 1995 Washington. A 27–7 Cardinals H 24–20 1996 Cardinals (OT) A 37–34 Cardinals (OT) A 37–34 Cardinals H 27–26 1997 Washington. H 38–28 1998 Cardinals H 29–27 Cardinals H 29–27 Cardinals H 29–27 Cardinals H 29–27 Cardinals H 29–27 Cardinals A 45–42 1999 Washington. H 38–28 1999 Washington. H 24–10 Washington. H 24–10 Washington. H 24–10 Washington. H 24–10 Washington. H 24–10 Washington. H 24–10 Washington. H 24–10 Washington. H 24–10 Washington. A 28–3 2000 Cardinals H 16–15
Seahawks	Braves	Washington. H 20–17 1987 Washington. A 28–21 Washington. H 34–17 1988 Cardinals H 30–21 Washington. A 33–17 1989 Washington. A 30–28 Washington. A 30–28 Washington. H 29–10 1990 Washington. A 31–0 Washington. A 34–0 Washington. H 38–10 1991 Washington. H 20–14 1992 Cardinals H 27–24 Washington. A 41–3 1993 Cardinals H 27–24 Washington. A 17–10 Cardinals H 36–6 1994 Cardinals (OT) A 19–16 Cardinals H 17–15 1995 Washington. A 27–7 Cardinals H 24–20 1996 Cardinals (OT) A 37–34 Cardinals H 27–26 1997 Washington (OT) A 37–34 Cardinals H 27–26 1997 Washington (OT) A 19–13 Washington. H 38–28 1998 Cardinals H 29–27 Cardinals H 29–27 Cardinals H 29–27 Cardinals H 29–27 Washington. H 38–28 1999 Washington. H 24–10 Washington. A 28–3 2000 Cardinals H 16–15 Washington. A 20–3
Seahawks	Braves	Washington. H 20–17 1987 Washington. A 28–21 Washington. H 30–21 Washington. H 30–21 Washington. A 33–17 1989 Washington. A 30–28 Washington. A 30–28 Washington. A 31–0 Washington. H 38–10 1990 Washington. A 31–0 Washington. H 38–10 1991 Washington. A 34–0 Washington. H 20–14 1992 Cardinals H 27–24 Washington. A 41–3 1993 Cardinals H 27–24 Washington. A 41–3 1993 Cardinals H 36–6 1994 Cardinals H 36–6 1994 Cardinals H 17–15 1995 Washington. A 27–7 Cardinals H 24–20 1996 Cardinals H 24–20 1996 Cardinals H 27–26 1997 Washington. A 27–7 Cardinals H 27–26 1997 Washington. H 24–20 1998 Cardinals H 27–26 1997 Washington. H 38–28 1998 Cardinals H 29–27 Cardinals H 29–27 Cardinals H 29–27 Cardinals H 29–27 Washington. H 38–28 1998 Cardinals H 29–27 Cardinals H 29–27 Cardinals H 29–27 Washington. H 24–10 Washington. A 28–3 2000 Cardinals H 16–15 Washington. A 20–3 2001 Washington. H 20–10 Washington. H 20–10 Washington. H 20–10 Washington. H 20–10 Washington. H 20–10 Washington. H 20–10 Washington. H 20–10 Washington. H 20–10 Washington. H 20–10
Seahawks H 33–19 2006 Seahawks A 21–10 Cardinals H 27–21 2007 Cardinals H 23–20 Seahawks A 42–21 2008 Cardinals A 26–20 Cardinals H 34–21 2009 Cardinals H 34–21 2009 Cardinals H 34–21 2009 Cardinals H 31–20 2010 Seahawks A 22–10 Seahawks H 36–18 2011 Seahawks H 36–18 2011 Seahawks A 13–10 Cardinals (OT) H 23–20 2012 Cardinals H 20–16 Seahawks H 36–20 2012 Cardinals H 20–16 Seahawks H 34–22 2013 Seahawks H 34–22 Cardinals H 20–16 Seahawks H 36–20 2013 Seahawks H 34–22 Cardinals H 20–16 Seahawks H 36–20 2015 Cardinals A 19–3 Seahawks H 35–6 2016 Tie H 6–6 Cardinals A 39–32 Seahawks H 36–6 2016 Tie H 6–66 Cardinals A 34–31 2017 Seahawks H 22–16 Cardinals A 34–31 2017 Seahawks H 22–16 Cardinals A 34–31 2017 Seahawks H 22–16 Cardinals A 26–24 2018 Seahawks H 27–10 Seahawks H 27–10 Cardinals A 27–13 2020 Cardinals A 27–13	Braves	Washington.         H         20-17           1987.         Washington.         A         28-21           .         Washington.         H         30-21           .         Washington.         A         33-17           1989.         Washington.         A         30-28           .         Washington.         A         31-0           .         Washington.         A         34-0           .         Washington.         A         27-4           .         Cardinals.         H         27-2           .         Cardinals.         H         17-15
Seahawks	Braves	Washington. H 20–17 1987 Washington. A 28–21 Washington. H 34–17 1988 Cardinals H 30–21 Washington. A 33–17 1989 Washington. A 30–28 Washington. A 30–28 Washington. H 29–10 1990 Washington. A 31–0 Washington. A 34–0 Washington. H 38–10 1991 Washington. A 34–0 Washington. H 20–14 1992 Cardinals H 27–24 Washington. A 41–3 1993 Cardinals H 36–6 1994 Cardinals (OT) A 19–16 Cardinals H 36–6 1994 Cardinals (OT) A 19–16 Cardinals H 24–20 1996 Cardinals (OT) A 37–34 Cardinals H 24–20 1996 Cardinals (OT) A 37–34 Cardinals H 27–26 1997 Washington. H 38–28 1998 Cardinals H 29–27 Cardinals H 29–27 Cardinals H 29–27 Cardinals H 29–27 Cardinals H 29–27 Cardinals H 29–27 Cardinals H 29–27 Cardinals H 29–27 Cardinals H 29–27 Cardinals H 29–27 Cardinals H 29–27 Cardinals H 29–27 Cardinals H 29–27 Cardinals H 29–27 Washington. H 38–28 1998 Cardinals H 29–27 Cardinals H 29–27 Cardinals H 29–10 Washington. A 28–3 2000 Cardinals H 16–15 Washington. A 20–3 2001 Washington. A 31–21 2002 Washington. A 31–21 2005 Washington. A 31–21 2005 Washington. A 31–21
Seahawks H 33–19 2006 Seahawks A 21–10 Cardinals H 27–21 2007 Cardinals H 23–20 Seahawks A 42–21 2008 Cardinals A 26–20 Cardinals H 34–21 2009 Cardinals H 34–21 2009 Cardinals H 34–21 2009 Cardinals H 31–20 2010 Seahawks A 22–10 Seahawks H 36–18 2011 Seahawks H 36–18 2011 Seahawks A 13–10 Cardinals (OT) H 23–20 2012 Cardinals H 20–16 Seahawks H 36–20 2012 Cardinals H 20–16 Seahawks H 34–22 2013 Seahawks H 34–22 Cardinals H 20–16 Seahawks H 36–20 2013 Seahawks H 34–22 Cardinals H 20–16 Seahawks H 36–20 2015 Cardinals A 19–3 Seahawks H 35–6 2016 Tie H 6–6 Cardinals A 39–32 Seahawks H 36–6 2016 Tie H 6–66 Cardinals A 34–31 2017 Seahawks H 22–16 Cardinals A 34–31 2017 Seahawks H 22–16 Cardinals A 34–31 2017 Seahawks H 22–16 Cardinals A 26–24 2018 Seahawks H 27–10 Seahawks H 27–10 Cardinals A 27–13 2020 Cardinals A 27–13	Braves	Washington.         H         20-17           1987.         Washington.         A         28-21            Washington.         H         30-21           1988.         Cardinals         H         30-21            Washington.         A         33-17           1989.         Washington.         A         30-28            Washington.         H         29-10           1990.         Washington.         H         38-10           1991.         Washington.         H         38-10           1991.         Washington.         H         20-14           1992.         Cardinals.         H         27-24            Washington.         H         27-24            Washington.         A         41-3           1992.         Cardinals.         H         27-24            Washington.         A         41-3           1992.         Cardinals.         H         27-24            Washington.         A         17-10            Cardinals.         H         17-16
Seahawks H 33–19 2006 Seahawks A 21–10 Cardinals H 27–21 2007 Cardinals H 23–20 Seahawks A 42–21 2008 Cardinals A 26–20 Cardinals H 34–21 2009 Cardinals H 34–21 2009 Cardinals H 31–20 2010 Seahawks A 22–10 Seahawks A 36–18 2011 Seahawks H 36–18 2011 Seahawks A 13–10 Cardinals (OT) H 23–20 2012 Cardinals H 20–16 Seahawks H 34–22 2012 Cardinals H 20–16 Seahawks H 34–22 2013 Seahawks H 34–22 2014 Seahawks H 34–22 Cardinals A 17–10 2014 Seahawks H 35–6 2015 Cardinals A 19–3 Seahawks H 35–6 2015 Cardinals A 39–32 Seahawks H 35–6 2016 Tie H 6–6 Cardinals A 34–31 2017 Seahawks H 22–16 Cardinals A 34–31 2017 Seahawks H 22–16 Cardinals A 34–31 2017 Seahawks H 22–16 Cardinals A 34–31 2017 Seahawks H 22–16 Cardinals A 34–31 2017 Seahawks H 22–16 Cardinals A 37–24 2019 Seahawks H 27–10 Cardinals A 27–13 2020 Cardinals A 27–13 2020 Cardinals A 23–13 Seahawks A 23–13 Seahawks A 23–13 Seahawks A 23–13	Braves	Washington. H 20–17 1987 Washington. A 28–21 Washington. H 30–21 Washington. A 33–17 1988 Cardinals H 30–21 Washington. A 33–17 1989 Washington. A 30–28 Washington. A 31–0 Washington. H 38–10 1990 Washington. A 31–0 Washington. A 34–0 Washington. H 20–14 1991 Washington. A 34–0 Washington. A 4–13 1993 Cardinals H 27–24 Washington. A 41–3 1993 Cardinals H 36–6 1994 Cardinals H 36–6 1994 Cardinals H 36–6 1995 Washington. A 27–7 Cardinals H 24–20 1996 Cardinals H 24–20 1996 Cardinals H 27–26 1997 Washington. A 27–7 Cardinals H 27–26 1997 Washington. H 24–20 1998 Cardinals H 27–26 1997 Washington (0T) A 19–13 Washington. H 38–28 1998 Cardinals H 29–27 Cardinals H 29–27 Cardinals H 29–27 Cardinals H 29–27 Cardinals H 29–27 Cardinals H 29–27 Cardinals H 29–27 Cardinals H 29–27 Cardinals H 29–27 Cardinals H 29–27 Cardinals H 29–27 Washington. H 24–10 Washington. A 28–3 2000 Cardinals H 16–15 Washington. A 28–3 2001 Washington. A 17–10 2002 Washington. A 31–21 2005 Washington. A 31–21 2005 Washington. A 21–19 2008 Washington. A 21–19
Seahawks H 33–19 2006 Seahawks A 21–10 Cardinals H 27–21 2007 Cardinals H 23–20 Seahawks A 42–21 2008 Cardinals A 26–20 Cardinals H 34–21 2009 Cardinals H 34–21 2009 Cardinals H 31–20 2010 Seahawks A 22–10 Seahawks A 36–18 2011 Seahawks H 36–18 2011 Seahawks A 13–10 Cardinals (OT) H 23–20 2012 Cardinals H 20–16 Seahawks H 34–22 2012 Cardinals H 20–16 Seahawks H 34–22 2013 Seahawks H 34–22 2014 Seahawks H 34–22 Cardinals A 17–10 2014 Seahawks H 35–6 2015 Cardinals A 19–3 Seahawks H 35–6 2015 Cardinals A 39–32 Seahawks H 35–6 2016 Tie H 6–6 Cardinals A 34–31 2017 Seahawks H 22–16 Cardinals A 34–31 2017 Seahawks H 22–16 Cardinals A 34–31 2017 Seahawks H 22–16 Cardinals A 34–31 2017 Seahawks H 22–16 Cardinals A 34–31 2017 Seahawks H 22–16 Cardinals A 37–24 2019 Seahawks H 27–10 Cardinals A 27–13 2020 Cardinals A 27–13 2020 Cardinals A 23–13 Seahawks A 23–13 Seahawks A 23–13 Seahawks A 23–13	Braves         H         8-6           1933         Washington         H         10-0           .         Tie         A         0-0           1934         Washington         A         9-0           1935         Cardinals         A         6-0           1936         Washington         A         13-10           1937         Cardinals         A         21-14           1939         Washington         A         28-7           1940         Washington         A         28-21           1942         Washington         A         28-0           1943         Washington         A         28-0           1943         Washington         A         24-21           1945         Washington         A         24-21           1947         Washington         A         24-21           1949         Cardinals         H         38-7           1950         Cardinals         H         38-7           1950         Cardinals         A         38-28           1951         Washington         H         23-7           .         Washington         H         23-7     <	Washington. H 20–17 1987 Washington. A 28–21 Washington. H 30–21 Washington. H 30–21 Washington. A 33–17 1988 Cardinals H 30–21 Washington. A 33–17 1989 Washington. A 30–28 Washington. H 29–10 Washington. H 38–10 1990 Washington. A 31–0 Washington. H 38–10 1991 Washington. A 34–0 Washington. A 4–20 Washington. H 20–14 1992 Cardinals H 27–24 Washington. A 41–3 1993 Cardinals H 36–6 1994 Cardinals H 36–6 1994 Cardinals H 36–6 1995 Washington. A 27–7 Cardinals H 24–20 1996 Cardinals H 24–20 1996 Cardinals H 24–20 1996 Cardinals H 27–26 1997 Washington. A 27–7 Cardinals H 27–26 1997 Washington (0T) A 19–13 Washington (0T) A 19–13 Washington H 38–28 1998 Cardinals H 29–27 Cardinals H 29–27 Cardinals H 29–27 Cardinals H 29–27 Washington. H 38–28 1999 Washington. H 24–10 Washington. A 28–3 2000 Cardinals H 16–15 Washington. A 20–3 2001 Washington. A 17–10 2002 Washington. A 17–10 2002 Washington. A 17–10 2002 Washington. A 17–10 2005 Washington. A 17–10 2007 Washington. A 21–19 2008 Washington. A 21–19 2008 Washington. A 24–17 2001 Washington. A 24–17 2001 Washington. A 22–21
Seahawks H 33–19 2006 Seahawks A 21–10 Cardinals H 27–21 2007 Cardinals H 23–20 Seahawks A 42–21 2008 Cardinals A 26–20 Cardinals H 34–21 2009 Cardinals H 34–21 2009 Cardinals H 31–20 2010 Seahawks A 22–10 Seahawks H 36–18 2011 Seahawks A 13–10 Cardinals (OT) H 23–20 2012 Cardinals H 20–16 Seahawks H 34–22 2012 Cardinals H 20–16 Seahawks H 34–22 2013 Seahawks H 34–22 Cardinals H 20–16 Seahawks H 34–20 2014 Seahawks H 34–20 2015 Cardinals A 17–10 2014 Seahawks H 35–6 2015 Cardinals A 19–3 Seahawks H 35–6 2015 Cardinals A 39–32 Seahawks H 36–6 2016 Tie H 6–66 Cardinals A 34–31 2017 Seahawks H 22–16 Cardinals A 34–31 2017 Seahawks H 22–16 Cardinals A 34–31 2017 Seahawks H 22–16 Cardinals A 26–24 2018 Seahawks H 27–10 Cardinals A 27–13 2020 Cardinals A 27–13 2020 Cardinals A 27–13 2020 Cardinals A 23–13 Seahawks H 37–34 Seahawks H 27–10 Cardinals A 27–13 2020 Cardinals A 23–13 Seahawks H 38–30	Braves	Washington. H 20–17 1987 Washington. A 28–21 Washington. H 34–17 1988 Cardinals H 30–21 Washington. A 33–17 1989 Washington. A 30–28 Washington. A 30–28 Washington. A 31–0 1990 Washington. A 31–0 1991 Washington. A 34–0 Washington. H 38–10 1991 Washington. H 20–14 1992 Cardinals H 27–24 Washington. A 41–3 1993 Cardinals H 36–6 1994 Cardinals H 36–6 1994 Cardinals H 36–6 1994 Cardinals H 17–15 Cardinals H 24–20 1996 Cardinals H 24–20 1997 Washington. A 27–7 Cardinals H 24–20 1998 Cardinals (OT) A 37–34 Cardinals H 24–20 1997 Washington. H 38–28 1998 Cardinals H 29–27 Cardinals H 24–10 Washington. A 22–3 2000 Cardinals H 16–15 Washington. A 22–3 2000 Washington. A 31–21 2005 Washington. A 31–21 2005 Washington. A 22–21 2008 Washington. A 22–21 2014 Cardinals H 30–20
Seahawks	Braves	Washington. H 20–17 1987 Washington. A 28–21 Washington. H 34–17 1988 Cardinals H 30–21 Washington. A 33–17 1989 Washington. A 30–28 Washington. A 30–28 Washington. H 29–10 1990 Washington. A 31–0 Washington. A 34–0 Washington. H 38–10 1991 Washington. H 20–14 1992 Cardinals H 27–24 Washington. A 41–3 1993 Cardinals H 27–24 Washington. A 17–10 Cardinals H 36–6 1994 Cardinals (OT) A 19–16 Cardinals (OT) A 19–16 Cardinals H 24–20 1996 Cardinals (OT) A 37–34 Cardinals H 27–26 1997 Washington. A 27–7 Cardinals H 27–26 1997 Washington. H 24–20 1996 Cardinals (OT) A 37–34 Cardinals H 27–26 1997 Washington. H 38–28 1998 Cardinals H 29–27 Cardinals H 29–27 Washington. H 38–28 1998 Cardinals H 29–27 Washington. H 38–28 1999 Washington. H 24–10 Washington. A 28–3 2000 Cardinals H 16–15 Washington. A 20–3 2001 Washington. A 31–21 2002 Washington. A 31–21 2005 Washington. A 31–21 2007 Washington. A 31–21 2008 Washington. A 21–19 2008 Washington. A 24–17 2011 Washington. A 24–17 2011 Washington. A 22–21 2014 Cardinals H 30–20 2016 Cardinals H 30–20
Seahawks H 33–19 2006. Seahawks A 21–10 Cardinals H 27–21 2007. Cardinals H 23–20 Seahawks A 42–21 2008. Cardinals A 26–20 Cardinals H 34–21 2009. Cardinals H 31–20 2010. Seahawks A 22–10 Seahawks A 22–10 Seahawks H 36–18 2011. Seahawks A 13–10 Cardinals (OT) H 23–20 2012. Cardinals H 20–16 Seahawks A 58–0 2013. Seahawks H 34–22 Cardinals H 34–22 Cardinals H 30–16 Seahawks A 58–0 2013. Seahawks H 34–22 Cardinals H 30–16 Seahawks H 34–22 Cardinals H 35–6 2015. Cardinals A 17–10 2014. Seahawks H 35–6 2015. Cardinals A 39–32 Seahawks H 35–6 2016. Tie H 6–6 Cardinals A 39–32 Seahawks H 36–6 2016. Tie H 6–6 Cardinals A 34–31 2017. Seahawks H 22–16 Cardinals A 34–31 2017. Seahawks H 22–16 Cardinals A 26–24 2018. Seahawks H 22–16 Cardinals A 27–24 2019. Seahawks H 20–17 Seahawks H 27–10 Seahawks H 27–10 Cardinals A 27–24 2019. Seahawks H 27–10 Cardinals A 27–13 2020. Cardinals (OT) H 37–34 Seahawks H 23–13 Seahawks H 38–30  TAMPA BAY BUCCANEERS (11–10)  1977. Buccaneers A 17–7	Braves	Washington.         H         20-17           1987         Washington.         A         28-21            Washington.         H         30-21           1988         Cardinals         H         30-21            Washington.         A         33-17           1989         Washington.         A         30-28            Washington.         H         29-10           1990         Washington.         H         38-10           1990         Washington.         H         38-10           1991         Washington.         H         38-10           1991         Washington.         H         20-14           1991         Washington.         H         20-14           1992         Cardinals         H         27-24           1992         Cardinals         H         27-24           1992         Cardinals         H         36-6           1994         Cardinals         OT         19-16           Cardinals         H         27-7           Cardinals         H         27-7           Cardinals         H         27-26
Seahawks	Braves	Washington. H 20–17 1987 Washington. A 28–21 Washington. H 34–17 1988 Cardinals H 30–21 Washington. A 33–17 1989 Washington. A 30–28 Washington. A 30–28 Washington. H 29–10 1990 Washington. A 31–0 Washington. A 34–0 Washington. H 38–10 1991 Washington. H 20–14 1992 Cardinals H 27–24 Washington. A 41–3 1993 Cardinals H 27–24 Washington. A 17–10 Cardinals H 36–6 1994 Cardinals (OT) A 19–16 Cardinals (OT) A 19–16 Cardinals H 24–20 1996 Cardinals (OT) A 37–34 Cardinals H 27–26 1997 Washington. A 27–7 Cardinals H 27–26 1997 Washington. H 24–20 1996 Cardinals (OT) A 37–34 Cardinals H 27–26 1997 Washington. H 38–28 1998 Cardinals H 29–27 Cardinals H 29–27 Washington. H 38–28 1998 Cardinals H 29–27 Washington. H 38–28 1999 Washington. H 24–10 Washington. A 28–3 2000 Cardinals H 16–15 Washington. A 20–3 2001 Washington. A 31–21 2002 Washington. A 31–21 2005 Washington. A 31–21 2007 Washington. A 31–21 2008 Washington. A 21–19 2008 Washington. A 24–17 2011 Washington. A 24–17 2011 Washington. A 22–21 2014 Cardinals H 30–20 2016 Cardinals H 30–20

ANNUAL STATISTICAL LEADERS

				<u> </u>	
SC	ORING				
Year	Player	TDs	PAT	FG	Pts.
1945	Leo Cantor	5	0	0	30
1946	Ward Cuff	2	28-30	5-12	55
1947	Pat Harder	7	39-40	7-10	102
1948	Pat Harder	6	*53-53	7-17	110
1949	Pat Harder	8	45-47	3-5	102
1950	Bob Shaw	12	0	0	72
1951	Billy Cross	6	0	0	36
1952	Ollie Matson	9	0	0	54
1953	Pat Summerall	0	23-23	9-24	50
1954	Ollie Matson	9	0	0	54
1955	Pat Summerall	1	23-25	8-19	53
1956	Pat Summerall	0	30-30	10-18	60
1957	Ollie Matson	9	0	0	54
1958	Ollie Matson	10	0	0	60
1959	Bobby Joe Conrad	6	30-31	6-9	84
1960	Sonny Randle	15	0	0	90
1961	Sonny Randle	9	0	0	54
1962	John David Crow	17	0	0	102
1963	Jim Bakken	0	44-44	11-21	77
1964	Jim Bakken	0	40-40	25-38	115
1965	Jim Bakken	0	33-33	21-31	96
1966	Jim Bakken	0	27–28	23-40	96
1967	Jim Bakken	0	36-36	27-39	117
1968	Jim Bakken	0	40-40	15-24	85
1969	Jim Bakken	0	38-40	12-24	74
1970	Jim Bakken	0	37–38	20-32	97
1971	Jim Bakken Jim Bakken	0	24-24	21-32	87 61
1972 1973	Jim Bakken	0	19-21 31-31	14-22 23-32	100
1973	Jim Bakken	0	31-31	23-32 13-22	69
1974	Jim Bakken	0	30-36 40-41	19-24	97
1975	Jim Bakken	0	33-35	20-27	97
1970	Jim Bakken	0	35-36	7-16	56
1977	Jim Bakken	0	27-31	11-22	60
1978	Ottis Anderson	10	0	0	60
1979	Ottis Anderson	9	0	0	54
1980	Neil O'Donoghue	0	36-37	19-32	93
1981	Neil O'Donoghue	0	15-16	8-13	39
1982	Neil O'Donoghue	0	45-47	15-29	90
1703	Helt o bollogilae		73-47	13,23	

Year		TDs	PAT	FG	Pts.
1984	Neil O'Donoghue	0	48-51	23-35	117
1985	Stump Mitchell	10	0	0	60
1986	John Lee	0	14-17	8-13	38
1987	Jim Gallery	0	30-31	9-19	57
1988	Al Del Greco	0	42-44	12-21	78
1989	Al Del Greco	0	28-29	18-26	82
1990	Al Del Greco	0	31–31	17-27	82
1991	Greg Davis	0	19-19	21–30	82
1992	Greg Davis	0	28-28	13-26	67
1993	Greg Davis	0	37–37	21–28	100
1994	Greg Davis	0	17–17	20-26	77
1995	Greg Davis	0	19-19	30-39	109
1996	Kevin Butler	0	17–19	14-17	59
1997	Joe Nedney	0	19-19	11–17	52
1998	Joe Nedney	0	30-30	13-19	69
1999	Chris Jacke	0	26-26	19-27	83
2000	Cary Blanchard	0	18-19	16-23	66
2001	Bill Gramatica	0	25-25	16-20	73
2002	Bill Gramatica	0	29-29	15-21	74
2003	Anquan Boldin	8	0	0	48
2004	Neil Rackers	0	28-28	22-29	94
2005	Neil Rackers	0	20-20	*40-*42	*140
2006	Neil Rackers	0	32-32	28-37	116
2007	Neil Rackers	0	47-48	21–30	110
2008	Neil Rackers	0	44-44	25-28	119
2009	Neil Rackers	0	37-38	16-17	85
2010	Jay Feely	1	29-29	24-27	107
2011	Jay Feely	0	33-33	19-24	90
2012	Jay Feely	0	25-25	25-28	100
2013	Jay Feely	0	37-37	30-36	127
2014	Chandler Catanzaro	0	27-27	29-33	114
2015	Chandler Catanzaro	0	*53-*58	28-31	137
2016	David Johnson	*20	0	0	122
2017	Phil Dawson	0	23-26	32-40	119
2018	David Johnson	10	0	0	62
2019	Zane Gonzalez	0	34-35	31-35	127
2020	Zane Gonzalez	0	38/39	16-22	86
2021	Matt Prater	0	47-49	30-37	137
*Cardir	nal record				

# RUSHING Year Player

ΚU	эпійо					
Year	Player	Att.	Yards	Avg.	Long	TDs
1945	Frank Seno	93	355	3.0	47	2
1946	Pat Harder	106	545	5.1	55	4
1947	Elmer Angsman	110	412	3.7	18	7
1948	Charley Trippi	128	690	5.4	50	6
1949	Elmer Angsman	125	674	5.4	82t	6
1950	Pat Harder	99	454	4.6	22	1
1951	Charley Trippi	78	501	6.4	32	4
1952	Charley Trippi	72	350	4.9	59	4
1953	Charley Trippi	97	443	4.5	21	0
1954	Ollie Matson	101	506	5.0	79	4
1955	Ollie Matson	109	475	4.3	54	1
1956	Ollie Matson	192	924	4.8	79	5
1957	Ollie Matson	134	577	4.3	57	6
1958	Ollie Matson	129	505	3.9	55	5
1959	John David Crow	140	666	4.8	73t	3
1960	John David Crow	183	1,071	*5.9	57	6
1961	Prentice Gautt	129	523	4.1	54t	3
1962	John David Crow	192	751	3.9	35	14
1963	Joe Childress	174	701	4.0	28	2
1964	John David Crow	163	554	3.4	57	7
1965	Bill Triplett	174	617	3.5	59t	6
1966	Johnny Roland	192	695	3.6	50	5
1967	Johnny Roland	234	876	3.7	70	10
1968	Willis Crenshaw	203	813	4.0	66t	6
1969	Cid Edwards	107	504	4.7	48	3
1970	MacArthur Lane	206	977	4.7	75	11
1971	MacArthur Lane	150	592	3.9	40	3
1972	Donny Anderson	153	536	3.5	19	4
1973	Donny Anderson	167	679	4.1	54	10
1974	Terry Metcalf	152	718	4.7	75	6
1975	Jim Otis	269	1,076	4.0	30	5
1976	Jim Otis	233	891	3.8	23	2
1977	Terry Metcalf	149	739	5.0	62	4
1978	Jim Otis	197	664	3.4	17	8
1979	Ottis Anderson	331	*1,605	4.8	76	8
1980	Ottis Anderson	301	1,352	4.5	52	9
1981	Ottis Anderson	328	1,376	4.2	28	9
1982	Ottis Anderson	145	587	4.0	64	3
1983	Ottis Anderson	29	6 1,270	4.3	43	5

Year	Player	Att.	Yards	Avg.	Long	TDs
1984	Ottis Anderson	289	1.174	4.1	24	6
1985	Stump Mitchell	183	1.006	5.5	64	7
1986	Stump Mitchell	174	800	4.6	44	5
1987	Stump Mitchell	203	781	3.8	42	3
1988	Earl Ferrell	202	924	4.6	47	7
1989	Earl Ferrell	149	502	3.4	44t	6
1990	Johnny Johnson	234	924	4.0	41	5
1991	Johnny Johnson	196	666	3.4	21	4
1992	Johnny Johnson	178	734	4.1	42t	6
1993	Ronald Moore	263	1,018	3.9	20	9
1994	Ronald Moore	232	780	3.4	24	4
1995	Garrison Hearst	284	1,070	3.8	38	1
1996	LeShon Johnson	141	634	4.5	70t	3
1997	Leeland McElroy	135	424	3.1	18	2
1998	Adrian Murrell	274	1,042	3.8	32	8
1999	Adrian Murrell	193	553	2.9	22	0
2000	Michael Pittman	184	719	3.9	29	4
2001	Michael Pittman	241	846	3.5	42	5
2002	Marcel Shipp	188	834	4.4	56	6
2003	Marcel Shipp	228	830	3.6	36	0
2004	Emmitt Smith	267	937	3.5	29t	9
2005	Marcel Shipp	157	451	2.9	19	0
2006	Edgerrin James	*337	1,159	3.4	18	6
2007	Edgerrin James	324	1,222	3.8	27	7
2008	Edgerrin James	133	514	3.9	35	3
2009	Beanie Wells	176	793	4.5	33	
2010	Tim Hightower	153	736	4.8	80t	5
2011	Beanie Wells	245	1,047	4.3	71	10
2012	LaRod Stephens-Howling	110	356	3.2	52	4
2013	Rashard Mendenhall	217	687	3.2	28	8
2014	Andre Ellington	201	660	3.3	22	3
2015	Chris Johnson	196	814	4.2	62	3
2016	David Johnson	293	1,239	4.2	58t	*16
2017	Adrian Peterson	129	448	3.5	27t	2
2018	David Johnson	258	940	3.6	53	7
2019	Kenyan Drake	123	643	5.2	80t	8
2020	Kenyan Drake	239	955	4.0	69t	10
2021	James Conner inal record	202	752	3.7	35	15
"card	inat record					

# **PASSING**

Vari			C	Det	Vanda	Lana	TD.	Tm4	Datina
<b>Year</b> 1945	Player Paul Christman	Att. 219	<b>Comp.</b> 89	Pct. 40.6	Yards 1,147	<b>Long</b> 70	<b>TDs</b> 5	<u>Int.</u> 12	Rating 42.5
1946	Paul Christman	229	100	43.7	1,656	82t	13	18	54.7
1947	Paul Christman	301	138	45.8	2.191	80	17	22	59.1
1948	Ray Mallouf	143	73	51.0	1,160	54t	13	6	91.2
1949	Paul Christman	151	75 75	49.7	1,015	50t	11	13	60.0
1950	Jim Hardy	257	117	45.5	1,636	58t	17	24	49.8
1951	Charley Trippi	191	88	46.1	1,191	80t	8	13	52.1
1952	Charley Trippi	181	84	46.4	890	56t	5	13	40.5
1953	Jim Root	192	80	41.9	1,149	77	8	11	52.1
1954	Lamar McHan	255	105	41.2	1,475	70	6	22	32.6
1955	Lamar McHan	207	78	38.8	1,085	74t	11	19	35.5
1956	Lamar McHan	152	72	47.4	1,159	75	10	8	73.3
1957	Lamar McHan	200	87	43.5	1,568	83t	11	15	58.0
1958	M.C. Reynolds	195	105	53.8	1,422	91t	11	11	72.6
1959	King Hill	181	82	45.3	1,015	31t	7	13	46.2
1960	John Roach	188	87	46.3	1,423	57t	17	18	62.6
1961	Sam Etcheverry	196	96	48.9	1,275	78	14	11	70.3
1962	Charley Johnson	308	150	48.7	2,440	86t	16	20	65.9
1963	Charley Johnson	423	222	52.5	3,280	78t	28	21	79.3
1964	Charley Johnson	420	223	53.1	3,045	78t	21	24	69.4
1965 1966	Charley Johnson	322 205	155 103	48.1 50.2	2,439	78t 69t	18 10	15 11	72.8 64.8
1967	Charley Johnson Jim Hart	397	192	48.4	1,334 3,008	76t	19	*30	
1967	Jim Hart	316	140	44.3	2.059	80t	15	18	58.3 58.4
1969	Charley Johnson	260	131	50.4	1,847	84t	13	13	69.5
1970	Jim Hart	373	171	45.8	2,574	79	14	18	61.6
1971	Jim Hart	243	110	45.3	1,626	57t	8	14	54.5
1972	Gary Cuozzo	158	69	43.7	897	68t	5	11	43.6
1973	Jim Hart	320	178	55.6	2,223	69t	15	10	80.1
1974	Jim Hart	388	200	51.6	2,411	80t	20	8	79.5
1975	Jim Hart	345	182	52.8	2,507	80t	19	19	71.8
1976	Jim Hart	388	218	56.2	2,946	77t	18	13	81.7
1977	Jim Hart	354	185	52.3	2,534	69	13	20	64.5
1978	Jim Hart	477	240	50.3	3,121	74	16	18	66.7
1979	Jim Hart	378	194	51.3	2,218	48	9	20	55.2
1980	Jim Hart	425	228	53.7	2,946	69t	16	20	68.8
1981	Jim Hart	241	134	55.6	1,694	58t	11	14	70.1
1982	Neil Lomax	205	109	53.2	1,367	42	5	6	70.4
1983	Neil Lomax	354	209	59.0	2,636	71t	24	11	92.0
1984	Neil Lomax	560	345	61.6	4,614	83t	28	16	92.5
1985	Neil Lomax	471	266	56.5	3,214	47	18	12	79.9
1986	Neil Lomax	421	240	57.0	2,583	48t	13	12	73.4
1987	Neil Lomax	463	275	59.4	3,387	57	24	12	88.5
1988	Neil Lomax	443	255	57.6	3,395	93t	20	11	86.7
1989	Gary Hogeboom	364	204	56.0	2,591	59t	14	19	69.5
1990	Timm_Rosenbach	437	237	54.2	3,098	68t	16	17	72.8
1991	Tom Tupa	315	165	52.4	2,053	65t	6	13	62.0
1992	Chris Chandler	413	245	59.3	2,832	72t	15	15	77.1
1993 1994	Steve Beuerlein	418 255	258 130	61.7	3,164	65t 63	18 5	17 9	82.5
1994	Steve Beuerlein Dave Krieg	255 521	304	51.0 58.3	1,545 3,554	48	16	21	61.6 72.6
1995	Boomer Esiason	339	190	56.0	2,293	48 64t	10	14	70.6
1990	Jake Plummer	296	157	53.0	2,293	70t	15	15	73.1
1997	Jake Plummer	547	324	59.2	3,737	70t 57	17	20	75.0
1999	Jake Plummer	381	201	52.8	2.111	63	9	24	50.8
2000	Jake Plummer	475	270	56.8	2,946	70t	13	21	66.0
2001	Jake Plummer	525	304	57.9	3,653	68t	18	14	79.6
2002	Jake Plummer	530	284	53.6	2,972	80t	18	20	65.7
2003	Jeff Blake	367	208	56.7	2,247	71t	13	15	69.6
2004	Josh McCown	408	233	57.1	2.511	48	11	10	74.1
2005	Kurt Warner	375	242	64.5	2,713	63	11	9	85.8
2006	Matt Leinart	377	214	56.8	2,547	57	11	12	74.0
2007	Kurt Warner	451	281	62.3	3,417	62	27	17	89.8
2008	Kurt Warner	*598	*401	67.1	4,583	79t	30	14	96.9
2009	Kurt Warner	513	339	66.1	3,753	45	26	14	93.2
2010	Derek Anderson	327	169	51.7	2,065	43	7	10	65.9
2011	Kevin Kolb	253	146	57.7	1,955	73t	9	8	81.0
2012	Kevin Kolb	183	109	59.6	1,169	46t	8	3	86.1
2013	Carson Palmer	572	362	63.3	4,274	91t	24	22	83.9
2014	Drew Stanton	240	132	55.0	1,711	49	7	5	78.7
2015	Carson Palmer	537	342	63.7	*4,671	68	*35	11	*104.6
2016	Carson Palmer	597	364	61.0	4,233	80t	26	14	87.2
2017	Carson Palmer	267	164	61.4	1,978	46	9	. 7	84.4
2018	Josh Rosen	393	217	55.2	2,278	75t	11	14	66.7
2019	Kyler Murray	542	349	64.4	3,722	88t	20	12	87.4
2020	Kyler Murray	558	375	67.2	3,971	80t	26	12	94.3
2021	Kyler Murray	481	333	*69.2	3,787	77t	24	10	100.5
*Cardinal	recora								

# **QUARTERBACK SACKS (OFFICIAL STATISTIC BEGAN IN 1982)**

G U I	TICLE CONCIN SHORES (OF	LICIAL	9171	ISTIC DECAMENT 150	<i>,_,</i>
Year	Player, Position	Total	Year	Player, Position	Total
1970	Chuck Walker, DE	9.0	1998	Simeon Rice, DE	
1971	Bob Rowe, DT		1999	Simeon Rice, DE	
1972	Ron Yankowski, DE	6.0	2000	Simeon Rice, DE	7.5
1973	Bob Rowe, DT	6.5	2001	Rob Fredrickson, LB	4.0
1974	Ron Yankowski, DE	9.0	2002	Kyle Vanden Bosch, DE	4.0
1975	Bob Bell, DE	6.0	2003	Dennis Johnson, DE	3.0
1976	John Zook, DE	9.5		Ray Thompson, LB	3.0
1977	Mike Dawson, DT	8.0	2004	Bertrand, Berry, DE	
1978	Mike Dawson, DT	9.0	2005	Adrian Wilson, SS	
1979	Bob Pollard, DE	9.0	2006	Chike Okefor, DE	8.5
1980	Curtis Greer, DE	6.5	2007	Darnell Dockett, DT	9.0
1981	Curtis Greer, DE	12.5	2008	Bertrand Berry, DE	5.0
1982	Curtis Greer, DE		2009	Darnell Dockett, DT	
1983	Curtis Greer, DE			Calais Campbell, DE	
1984	Curtis Greer, DE	14.0	2010	Calais Campbell, DE	6.0
1985	Curtis Greer, DE	7.0	2011	Calais Campbell, DE	8.0
1986	Al Baker, DE	10.0	2012	Daryl Washington, LB	9.0
1987	Freddie Joe Nunn, DE	11.0	2013	John Abraham, LB	
1988	Freddie Joe Nunn, DE	14.0	2014	Alex Okafor, LB	8.0
1989	Ken Harvey, LB	7.0	2015	Dwight Freeney, LB	8.0
1990	Ken Harvey, LB	10.0	2016	Markus Golden, LB	
1991	Ken Harvey, LB	9.0	2017	Chandler Jones, LB	++17.0
1992	Ken Harvey, LB	6.0	2018	Chandler Jones, DE	
1993	Ken Harvey, LB	9.5	2019	Chandler Jones, LB	*19.0
1994	Eric Swann, DT	7.0	2020	Haason Reddick, LB	
1995	Clyde Simmons, DE	11.0	2021	Markus Golden, LB	
1996	Simeon Rice, DE	12.5	*Cardina	al record ^NFL record for DB ++NF	L leader
1997	Eric Swann, DT	7.5			
			•		



# RECEIVING

Year	Player	No.	Yards	Avg.	Long	TDs
1945	Billy Dewell	26	370	14.2	70	1
1946	Billy Dewell	27	643	*23.8	82t	7
	Mal Kutner	27	634	23.5	63	5
1947	Mal Kutner	43	994	21.9	70	7
1948	Mal Kutner	41	943	23.0	71	14
1949	Charley Trippi	34	484	14.1	49	6
1950	Bob Shaw	48	971	20.2	65	12
1951	Fran Polsfoot	57	796	14.0	80t	4
1952	Don Stonesifer	54	617	11.4	26	0
1953	Don Stonesifer	56	684	12.2	46	2
1954	Don Stonesifer	44	607	13.8	39	3
1955	Don Stonesifer	28	330	11.8	28	5
1956	Don Stonesifer	22	320	14.5	58	2
1957	Gern Nagler	27	475	17.6	83t	4
1958	Woodley Lewis	46	690	15.0	64	4
1959	Woodley Lewis	34	534	15.7	85t	3_
1960	Sonny Randle	62	892	14.4	57	*15
1961	Sonny Randle	44	591	13.4	41	9
1962	Sonny Randle	63	1,158	18.4	86t	7
1963	Bobby Joe Conrad	73	967	13.2	48	10
1964	Bobby Joe Conrad	61	780	12.8	53	6
1965	Bobby Joe Conrad	58	909	15.7	71	5
1966	Jackie Smith	45	810	18.0	69	3
1967	Jackie Smith	56	1,205	21.5	76t	9
1968	Jackie Smith	49	789	16.1	65	2
1969	Dave Williams	56	702	12.5	61	7_
1970	John Gilliam	45	952	21.1	79	5
1971	John Gilliam	42	837	19.9	54	3 2
1972	Johnny Roland	38	321	8.4	27	
1973	Jackie Smith	41	600	14.6	42	1
	Donny Anderson	41	409	10.0	44	3
1974	Terry Metcalf	50	377	7.5	22	1
1975	Mel Gray	48	926	19.3	74	11
1976	Ike Harris	52	782	15.0	40	1
1977	Ike Harris	40	547	13.7	38	3
1978	Pat Tilley	62	900	14.5	43	3
1979	Pat Tilley	57	938	16.4	51t	6_
1980	Pat Tilley	68	966	14.2	60t	6
1981	Pat Tilley	66	1,040	15.7	75	3
1982	Pat Tilley	36	465	14.5	34	2

Year	Player	No.	Yards	Ava.	Long	TDs
1983	Roy Green	78	1,227	15.7	71t	14
1984	Roy Green	78	1,555	19.9	83t	12
1985	Roy Green	50	693	13.9	47	5
1986	J.T. Smith	80	1,014	12.7	45	6
1987	J.T. Smith	91	1,117	12.3	38	8
1988	J.T. Smith	83	986	11.9	29	5
1989	J.T. Smith	62	778	12.5	31	5
1990	Ricky Proehl	56	802	14.3	45t	4
1991	Ernie Jones	61	957	15.7	53	4
1992	Ricky Proehl	60	744	12.4	63t	3
1993	Larry Centers	66	603	9.1	29	3
1994	Larry Centers	77	647	8.4	36	2
1995	Larry Centers	101	962	9.5	32	2
1996	Larry Centers	99	766	7.7	39	7
1997	Rob Moore	97	1,584	16.3	47t	8
1998	Frank Sanders	89	1,145	12.9	42	3
1999	Frank Sanders	79	954	12.1	63	1_
2000	Michael Pittman	73	579	7.9	36t	2
2001	David Boston	98+	+*1,598	16.3	63t	8
2002	Freddie Jones	44	358	8.1	24	1
2003	Anquan Boldin	101	1,377	13.6	71t	8
2004	Larry Fitzgerald	58	780	13.4	48	8
2005	Larry Fitzgerald	++103	1,409	13.7	47	10
2006	Anquan Boldin	83	1,203	14.5	64	4
2007	Larry Fitzgerald	+100	+1,409	14.1	48t	10
2008	Larry Fitzgerald	+96	+1,431	14.9	78t	++12
2009	Larry Fitzgerald	97	1,092	11.3	34t	++13
2010	Larry Fitzgerald	90	1,137	12.6	41	6
2011	Larry Fitzgerald	80	1,411	17.6	73t	8
2012	Larry Fitzgerald	71	798	11.2	37t	4
2013	Larry Fitzgerald	82	954	11.6	75t	10
2014	Larry Fitzgerald	63	784	12.4	80t	2
2015	Larry Fitzgerald	109	1,215	11.1	44	9
2016	Larry Fitzgerald	++107	1,023	9.6	32	6
2017	Larry Fitzgerald	+109	1,156	10.6	37	6
2018	Larry Fitzgerald	69	734	10.6	37	6
2019	Larry Fitzgerald	75	804	10.7	54	4
2020	DeAndre Hopkins	*115	1,407	12.2	60	6
2021	Christian Kirk	77	982	12.8	50	5
*Cardin	al record ++NFL	Leader	+NFC Le	ader		

# **PUNTING**

Year	Player	No.	Avg.	Long	Blocked
1945	James Reynolds	38	36.4	48	0
1946	William Blackburn	35	41.9	60	0
1947	Ray Mallouf	43	39.9	62	0
1948	Ray Mallouf	45	39.0	61	0
1949	John Cochran	52	42.0	66	0
1950	Jim Hardy	56	39.4	76	0
1951	Fran Polsfoot	47	40.7	56	0
1952	Frank Tripucka	35	37.5	57	0
1953	Charley Trippi	54	42.8	63	0
1954	Charley Trippi	59	39.1	62	0
1955	Dave Mann	43	40.0	60	0
1956	Dave Mann	36	37.4	58	1
1957	Dave Mann	59	42.5	67	0
1958	Bobby Gordon	55	38.0	66	0
1959	Jerry Norton	59	44.9	60	0
1960	Jerry Norton	39	45.6	62	0
1961	Jerry Norton	85	44.7	78	1
1962	Sam Etcheverry	59	38.3	61	1
1963	Jerry Stovall	65	40.7	69	0
1964	Jackie Smith	41	40.4	64	0
1965	Jackie Smith	39	39.3	62	1
1966	Jackie Smith	47	37.9	56	1
1967	Chuck Latourette	62	40.8	67	0
1968	Chuck Latourette	65	41.6	55	0
1969	King Hill	73	37.6	57	1
1970	Chuck Latourette	65	40.9	59	0
1971	Chuck Latourette	56	38.5	55	1
1972	Donny Anderson	72	39.5	61	0
1973	Gary Kiethley	66	37.5	55	1
1974	Hal Roberts	81	38.7	57	0
1975	Jeff West	64	37.7	58	1
1976	Terry Joyce	64	36.4	54	2
1977	Duane Carrell	49	35.9	53	0
1978	Mike Wood	51	37.6	*81	0
1979	Steve Little	80	38.2	56	2
1980	Larry Swider	99	41.5	66	1
1981	Carl Birdsong	69	41.8	75	0
1982	Carl Birdsong	54	43.8	65	0
1983	Carl Birdsong	85	41.5	59	0

Year	Player	No.	Avg.	Long	Blocked
1984	Carl Birdsong	67	38.7	59	1
1985	Carl Birdsong	85	41.7	67	2
1986	Greg Cater	61	37.2	52	1
1987	Greg Horne	24	40.5	51	0
1988	Greg Horne	79	40.9	66	1
1989	Rich Camarillo	76	43.4	58	0
1990	Rich Camarillo	67	42.8	63	0
1991	Rich Camarillo	76	45.3	60	1
1992	Rich Camarillo	54	42.9	73	0
1993	Rich Camarillo	73	43.7	61	0
1994	Jeff Feagles	98	40.8	54	0
1995	Jeff Feagles	72	43.8	60	0
1996	Jeff Feagles	76	43.8	68	1
1997	Jeff Feagles	91	44.3	62	1
1998	Scott Player	81	41.7	67	1
1999	Scott Player	94	42.0	60	0
2000	Scott Player	65	44.2	55	0
2001	Scott Player	67	41.5	58	0
2002	Scott Player	88	43.9	58	1
2003	Scott Player	82	42.8	64	1
2004	Scott Player	98	43.2	57	1
2005	Scott Player	73	43.9	60	1
2006	Scott Player	66	44.9	58	2
2007	Mike Barr	59	40.4	61	1
2008	Dirk Johnson	40	41.8	59	0
2009	Ben Graham	86	47.0	64	0
2010	Ben Graham	94	43.4	65	0
2011	Dave Zastudil	87	45.2	66	0
2012	Dave Zastudil	*112	46.5	70	0
2013	Dave Zastudil	78	45.7	60	0
2014	Drew Butler	79	42.1	67	2
2015	Drew Butler	60	42.9	58	1
2016	Ryan Quigley	34	41.6	55	1
2017	Andy Lee	88	47.3	63	0
2018	Andy Lee	94	++48.6	64	0
2019	Andy Lee	61	47.8	64	1
2020	Andy Lee	58	44.8	61	0
2021	Andy Lee	51	*49.0	62	0
*Cardi	nal record ++NFL	Leader			

# **PUNT RETURNS**

ГОІ	11 KETOKI					
Year	Player	No.	Yards	Avg.	Long	TDs
1945	Frank Seno	10	103	10.3	25	0
1946	Frank Seno	17	176	10.3	21	0
1947	John Cochran	10	147	14.7	31	0
1948	Jerry Davis	16	334	*20.9	70t	2
1949	John Cochran	15	314	*20.9	71t	2
1950	Don Paul	18	194	10.8	82	1
1951	Don Paul	19	143	7.5	23	0
1952	Billy Cross	21	177	8.4	38	0
1953	Charley Trippi	21	239	11.4	38	0
1954	Ollie Matson	11	100	9.1	59	1
1955	Ollie Matson	13	245	18.8	78	2
1956	Frank Bernardi	18	217	12.1	95t	1
1957	Woodley Lewis	24	175	7.3	31	0
1958	Bobby Joe Conrad	19	129	6.8	16	0
1959	Bill Stacy	29	281	9.7	74	2
1960	Bill Stacy	14	62	4.4	24	0
1961	Willie West	11	98	8.9	28	0
1962	Norm Beal	7	46	6.6	14	0
1963	Billy Gambrell	11	111	10.0	49	0
1964	Billy Gambrell	12	126	10.5	36	0
	Jim Burson	12	125	10.4	68t	1
1965	Abe Woodson	17	7	0.4	13	0
1966	Johnny Roland	20	221	11.1	86t	1
1967	Phil Spiller	15	124	8.3	33	0
1968	Chuck Latourette	28	345	12.3	86t	1
1969	Roger Wehrli	13	65	5.0	25	0
1970	Chuck Latourette	30	171	5.7	16	0
1971	Larry Willingham	10	84	8.4	34	0
1972	Larry Willingham	9	41	4.6	13	0
1973	Gary Hammond	11	80	7.3	51	0
1974	Terry Metcalf	26	340	13.1	43	0
1975	Terry Metcalf	23	285	12.4	69t	1
1976	Terry Metcalf	17	188	11.1	39	0
1977	Terry Metcalf	14	108	7.7	23	0
1978	Willard Harrell	21	196	9.3	70t	1
1979	Willard Harrell	32	205	6.4	68	0
1980	Mark Bell	22	195	8.9	54	0
1981	Stump Mitchell	42	445	10.6	50t	1
1982	Stump Mitchell	27	165	6.1	15	0
1983	Stump Mitchell	38	337	8.9	34	0

Year	Player	No.	Yards	Avg.	Long	TDs
1984	Stump Mitchell	38	333	8.8	39	0
1985	J.T. Smith	26	283	10.9	31	0
1986	Vai Sikahema	43	522	12.1	71t	2
1987	Vai Sikahema	44	550	12.5	76t	1
1988	Vai Sikahema	33	341	10.3	28	0
1989	Vai Sikahema	37	433	11.7	53	0
1990	Vai Sikahema	36	306	8.5	20	0
1991	John Jackson	31	244	7.9	19	0
1992	Johnny Bailey	20	263	13.2	65	0
1993	Johnny Bailey	35	282	8.1	58t	1
1994	Patrick Robinson	41	285	7.0	23	0
1995	Anthony Edwards	18	131	7.3	16	0
1996	Marcus Dowdell	34	297	8.7	35	0
1997	Kevin Williams	40	462	11.6	50	0
1998	Eric Metcalf	43	295	6.9	24	0
1999	Mac Cody	32	373	11.7	31	0
2000	Mac Cody	31	222	7.2	25	0
2001	Arnold Jackson	40	461	11.5	55	0
2002	Arnold Jackson	31	182	5.9	22	0
2003	Anquan Boldin	20	130	6.5	19	0
2004	Karl Williams	42	286	6.8	38	0
2005	Reggie Swinton	42	334	8.0	32	0
2006	Troy Walters	24	250	10.4	37	0
2007	Steve Breaston	42	395	9.4	73t	1
2008	Steve Breaston	33	237	7.2	25	0
2009	Steve Breaston	38	253	6.7	64	0
2010	Andre Roberts	35	263	7.5	25	0
2011	Patrick Peterson	44	***699	15.9	*99t	**4
2012	Patrick Peterson	*51	426	8.4	26	0
2013	Patrick Peterson	33	198	6.0	22	0
2014	Ted Ginn, Jr.	26	277	10.7	71t	1
2015	Patrick Peterson	32	260	8.1	38	0
2016	John Brown	17	119	7.0	32	0
2017	Kerwynn Williams	21	137	6.5	20	0
2018	Christian Kirk	21	164	7.8	44	0
2019	Pharoh Cooper	17	129	7.6	29	0
2020	Christian Kirk	22	132	6.0	24	0
2021	Rondale Moore					
*Cardir	*Cardinal record **NFL Record ***NFL rookie record					

# KICKOFF RETURNS

	MOII KEI	J 1 1 1 1	-								
Year	Player	No.	Yards	Avg.	Long	TDs	Year	Player	No.	Yards	Avg
1945	Frank Seno	19	408	21.4	31	0	1983	Stump Mitchell	36	778	21.
1946	Frank Seno	13	408	31.3	105t	1	1984	Stump Mitchell	35	804	23.
1947	Charley Trippi	15	321	21.4	33	0	1985	Clyde Duncan	28	550	19.
1948	Jerry Davis	15	437	29.2	83	0	1986	Vai Sikahema	37	847	22.
1949	Charley Trippi	18	427	23.7	48	0	1987	Vai Sikahema	34	761	22.
1950	Don Paul	28	693	24.7	46	0	1988	Vai Sikahema	23	475	20.
1951	Emil Stiko	17	429	25.2	41	0	1989	Vai Sikahema	43	874	20.
1952	Ollie Matson	20	623	31.2	100t	*2	1990	Vai Sikahema	27	544	20.
1953	Billy Cross	12	257	21.4	39	0	1991	Larry Centers	16	330	20.
1954	Les Goble	27	749	27.7	94t	*2	1992	Johnny Bailey	28	690	24.
1955	Ollie Matson	15	368	24.5	37	0	1993	Johnny Bailey	31	699	22.
1956	Ollie Matson	13	362	27.7	105t	1	1994	Chuck Levy	26	513	19.
1957	Woodley Lewis	26	682	26.2	52	0	1995	Ryan Terry	37	808	21.
1958	Ollie Matson	14	497	*35.5	101t	*2	1996	Leeland McElroy	54	1,148	21.
1959	Bobby Joe Conrad	18	388	21.7	33	0	1997	Kevin Williams	59	1,458	24.
1960	Willie West	13	370	28.5	87	0	1998	Eric Metcalf	57	1,218	21.
1961	Pat Fischer	17	426	25.1	53	0	1999	Mario Bates	52	1,231	23.
1962	Bill Triplett	24	608	25.3	49	0	2000	MarTay Jenkins '	**82	**2,186	26.
1963	Jerry Stovall	15	419	27.9	55	0	2001	MarTay Jenkins	49	1,120	22.
1964	Jerry Stovall	24	566	23.6	47	0	2002	Kevin Kasper	32	722	22.
1965	Abe Woodson	27	665	24.6	65	0	2003	Josh Scobey	73	1,684	23.
1966	Roy Shivers	27	762	28.2	94t	1	2004	Josh Scobey	32	723	22.
1967	Bobby Williams	24	583	24.3	38	0	2005	Reggie Swinton	63	1,456	23.
1968	Chuck Latourette	46	1,237	26.9	75	0	2006	J.J. Arrington	66	1,503	22.
1969	MacArthur Lane	20	523	26.2	69	0	2007	Steve Breaston	62	1,391	22.
1970	Chuck Latourette	13	254	19.5	24	0	2008	J.J. Arrington	36	923	25.
1971	Mel Gray	30	740	24.7	65	0	2009	LaRod Stephens-Howling	52	1,257	24.
1972	Bobby Moore	20	437	21.9	37	0	2010	LaRod Stephens-Howling	57	++1,548	27.
1973	Les Shy	16	445	27.8	97t	1	2011	LaRod Stephens-Howling	36	857	23.
1974	Terry Metcalf	20	623	31.2	94t	1	2012	William Powell	21	507	24.
1975	Terry Metcalf	35	960	27.4	93t	1	2013	Javier Arenas	23	493	21.
1976	Jerry Latin	16	357	22.3	39	0	2014	Ted Ginn, Jr.	22	417	19.
	Terry Metcalf	16	325	20.3	33	0	2015	David Johnson	22	598	27.
1977	Terry Metcalf	32	772	24.1	51	0	2016	Brittan Golden	11	266	24.
1978	Willard Harrell	19	389	20.5	32	0	2017	Kerwynn Williams	16	326	20.
1979	Roy Green	41	1,007	24.6	106t	1	2018	T.J. Logan	12	296	24.
1980	Roy Green	32	745	23.3	37	0	2019	Pharoh Cooper	25	561	22.
1980	Roy Green	32	745	23.3	37	0	2020	Chase Edmonds	18	417	23.
1981	Stump Mitchell	55	1,292	23.5	67	0	2021	Rondale Moore	13	291	22.
1982	Stump Mitchell	16	364	22.8	33	0	*Cardi	nal record **NFL reco	rd	++NFL Lea	ader

Year	Player	No.	Yards	Avg.	Long	TDs
1983	Stump Mitchell	36		21.6	66	0
1984	Stump Mitchell	35	804	23.0	56	0
1985	Clyde Duncan	28	550	19.6	34	0
1986	Vai Sikahema	37	847	22.9	44	0
1987	Vai Sikahema	34	761	22.4	50	0
1988	Vai Sikahema	23	475	20.7	39	0
1989	Vai Sikahema	43	874	20.3	52	0
1990	Vai Sikahema	27		20.1	32	0
1991	Larry Centers	16	330	20.6	39	0
1992	Johnny Bailey	28	690	24.6	63	0
1993	Johnny Bailey	31	699	22.5	48	0
1994	Chuck Levy	26		19.7	31	0
1995	Ryan Terry	37		21.8	53	0
1996	Leeland McElroy	54		21.3	92	0
1997	Kevin Williams	59		24.7	63	0
1998	Eric Metcalf	57	1,218	21.4	59	0
1999	Mario Bates	52	1,231	23.7	68	0
2000		*82	**2,186	26.7	98t	1
2001	MarTay Jenkins	49	1,120	22.9	70	0
2002	Kevin Kasper	32	722	22.6	40	0
2003	Josh Scobey	73	1,684	23.1	100t	1
2004	Josh Scobey	32	723	22.6	71	0
2005	Reggie Swinton	63		23.1	90	0
2006	J.J. Arrington	66		22.8	99t	1
2007	Steve Breaston	62	1,391	22.7	59	0
2008	J.J. Arrington	36		25.6	93t	1
2009	LaRod Stephens-Howling	52	1,257	24.2	99t	1
2010	LaRod Stephens-Howling		++1,548	27.2	102t	*2
2011	LaRod Stephens-Howling	36	857	23.8	37	0
2012	William Powell	21	507	24.1	65	0
2013	Javier Arenas	23	493	21.4	46	0
2014	Ted Ginn, Jr.	22	417	19.0	43	0
2015	David Johnson	22		27.2	*108t	1
2016	Brittan Golden	11	266	24.2	49	0
2017	Kerwynn Williams	16		20.4	28	0
2018	T.J. Logan	12		24.7	36	0
2019	Pharoh Cooper	25	561	22.4	39	0
2020	Chase Edmonds	18		23.2	54	0
2021	Rondale Moore	13	291	22.4	32	0



# **FIELD GOALS**

Year	Player	Att.	Made	Pct.	Long
1945	Conway Baker	1	0	.000	_
1946	Ward Cuff	12	5	.417	42
1947	Pat Harder	10	7	.700	35
1948	Pat Harder	17	7	.412	36
1949	Ventan Yablonski	6	5	.833	34
1950	Pat Harder	9	4	.444	47
1951	Cliff Patton	8	5 2	.625	27
1952	Joe Geri	18		.111	40
1953	Pat Summerall	24	9	.375	49
1954	Pat Summerall	19	8	.421	50
1955	Pat Summerall	19	8	.421	42
1956	Pat Summerall	22	10	.455	42
1957	Pat Summerall	17	6	.353	34
1958	Bobby Joe Conrad	17	6	.353	45
1959	Bobby Joe Conrad	9	6	.667	37
1960	Gerry Perry	20	13	.650	44
1961	Gerry Perry	16	7	.438	38
1962	Gerry Perry	12	5	.417	42
1963	Jim Bakken	21	11	.524	45
1964	Jim Bakken	38	25	.659	51
1965	Jim Bakken	31	21	.677	45
1966	Jim Bakken	40	23	.575	47
1967	Jim Bakken	39	27	.692	47
1968	Jim Bakken	24	15	.625	47
1969	Jim Bakken	24	12	.500	46
1970	Jim Bakken	32	20	.625	49
1971	Jim Bakken	32	21	.656	45
1972	Jim Bakken	22	14	.636	49
1973	Jim Bakken	32	23	.719	46
1974	Jim Bakken	22	13	.591	47
1975	Jim Bakken	24	19	.792	47
1976	Jim Bakken	27	20	.741	43
1977	Jim Bakken	16	7	.438	49
1978	Jim Bakken	22	11	.500	45
1979	Steve Little	19	10	.526	51
1980	Neil O'Donoghue	15	11	.733	43
1981	Neil O'Donoghue	32	19	.594	47
1982	Neil O'Donoghue	13	8	.615	48
1983	Neil O'Donoghue	29	15	.517	52

Year	Player	Att.	Made	Pct.	Long
1984	Neil O'Donoghue	35	23	.657	52
1985	Neil O'Donoghue	18	10	.556	49
1986	John Lee	13	8	.615	47
1987	Jim Gallery	19	9	.474	48
1988	Al Del Greco	21	12	.571	51
1989	Al Del Greco	26	18	.692	50
1990	Al Del Greco	27	17	.629	50
1991	Greg Davis	30	21	.700	52
1992	Greg Davis	26	13	.500	49
1993	Greg Davis	28	21	.750	55
1994	Greg Davis	26	20	.769	51
1995	Greg Davis	39	30	.769	55
1996	Kevin Butler	17	14	.824	41
1997	Joe Nedney	17	11	.647	45
1998	Joe Nedney	19	13	.684	53
1999	Chris Jacke	27	19	70.4	49
2000	Cary Blanchard	23	16	.696	54
2001	Bill Gramatica	20	16	.800	50
2002	Bill Gramatica	21	15	.714	50
2003	Neil Rackers	12	9	.750	49
2004	Neil Rackers	29	22	.758	55
2005	Neil Rackers	*42	*40	*.952	54
2006	Neil Rackers	37	28	.757	50
2007	Neil Rackers	30	21	.700	52
2008	Neil Rackers	28	25	.893	54
2009	Neil Rackers	17	16	.941	48
2010	Jay Feely	27	24	.888	55
2011	Jay Feely	24	19	.792	51
2012	Jay Feely	28	25	.893	61
2013	Jay Feely	36	30	.833	52
2014	Chandler Catanzaro	33	29	.879	51
2015	Chandler Catanzaro	31	28	.903	47
2016	Chandler Catanzaro	28	21	.750	60
2017	Phil Dawson	32	40	. 800	57
2018	Zane Gonzalez	9	7	.778	55
2019	Zane Gonzalez	35	31	.886	54
2020	Zane Gonazlez	22	16	.727	56
2021	Matt Prater	37	30	.811	*62
*Cardin	al record				

INT	ERCEPTIO	NS				
Year	Player	No.	Yards	Avg.	Long	TDs
1945	Leo Cantor	5	70	14.0	26	0
1946	Mal Kutner	5	29	5.8	24	0
1947	John Cochran	8	122	15.3	39	0
1948 1949	John Cochran	7 *12	111 157	15.9	32	0
1949	Bob Nussbaumer Jerry Davis	9	40	13.1 4.4	68 15	0
1951	S.J. Whitman	7	102	14.6	31	0
1952	Roy Barni	6	70	11.7	38	0
1953	Ray Ramsey	10	*237	23.7	46	1
1954	Dick Lane	10	181	18.1	64	0
1955	Dick Lane	6	69	11.5	31	Ō
1956	Lindon Crow	11	170	15.5	0	0
1957	Jim Hill	3	52	17.3	0	0
1958	Dick Nolan	5	30	6.0	0	0
1959	Billy Stacy	5	114	22.8	0	0
1960	Jerry Norton	10	96	9.6	0	0
1961	Jerry Norton	7	136	19.4	47t	2
1962 1963	Bill Stacy Pat Fischer	6 8	72 169	12.0 21.1	53 55	0
1964	Pat Fischer	10	164	16.4	39t	2
1965	Larry Wilson	6	153	25.5	96t	1
1966	Larry Wilson	10	180	18.0	91t	2
1967	Pat Fischer	4	85	21.3	69t	1
	Larry Wilson	4	75	18.8	44	Ō
	Jerry Stovall	4	6	1.5	6	0
1968	Larry Wilson	4	14	3.5	8	0
1969	Bob Atkins	3	74	24.7	42	0
4070	Roger Wehrli	3	44	14.7	44	0_
1970	Roger Wehrli	6 4	50	8.3	41	0
1971	Larry Wilson Norm Thompson	4	46 45	11.5 11.3	23 25	0
1972	Larry Wilson	3	35	11.7	24	0
19/2	Miller Farr	3	21	7.0	21	0
1973	Jim Tolbert	3	34	17.0	26	0
1373	Clarence Duren	2	13	6.5	13	Ö
1974	Norm Thompson	6	190	31.7	56t	i
1975	Norm Thompson	7	141	20.1	61t	1
1976	Norm Thompson	4	83	20.8	38	0
1976	Mike Sensibaugh	4	60	15.0	35t	1
	Roger Wehrli	4	31	7.8	26	0
1977	Roger Wehrli	5 9	44	8.8	41	0
1978	Ken Stone	9 6	139	15.4	33	0
1979 1980	Ken Stone Ken Stone	<u> </u>	70 63	11.6 12.6	30 20	0
1980	Ken Greene	5 7	111	15.9	20 47	0
1982	Benny Perrin	1	35	35.0	35	0
1702	Jeff Griffin	1	8	8.0	8	ő
	Lee Nelson	ī	7	7.0	7	Ö
	Ken Greene	1	2	2.0	2	Ō
	Carl Allen	1	0	0.0	0	0
	Mike Dawson	1	0	0.0	0	0

1983	Year	Player	No.	Yards	Avq.	Long	TDs
1984	1983						
1985         E.J. Junior         5         109         21.8         53         0           1986         Cedric Mack         4         42         10.5         24         0           1987         Travis Curtis         5         65         13.0         31         0           1988         Cedric Mack         3         33         11.0         12         0           1989         Tim McDonald         7         170         24.3         53t         1           1990         Tim McDonald         4         63         15.8         38         0           1991         Aeneas Williams         6         60         10.0         32         0           1992         Robert Massey         5         147         29.4         46t         *3           1993         Lorenzo Lynch         3         13         4.3         13         0           1994         Aeneas Williams         6         86         14.3         48t         2           1995         Aeneas Williams         6         89         14.8         65t         1           1997         Aeneas Williams         6         95         15.8         42t				42	8.4		Ō
1986   Cedric Mack   4   42   10.5   24   0   1987   Travis Curtis   5   65   13.0   31   0   1988   Cedric Mack   3   33   11.0   12   0   Carl Carter   3   0   0.0   0   0   1989   Tim McDonald   7   170   24.3   53t   1   1990   Tim McDonald   4   63   15.8   38   0   1991   Aeneas Williams   6   60   10.0   32   0   1992   Robert Massey   5   147   29.4   46t   *3   1993   Lorenzo Lynch   3   13   4.3   13   0   1994   Aeneas Williams   9   89   9.9   43   0   1995   Aeneas Williams   6   86   14.3   48t   2   1996   Aeneas Williams   6   86   14.3   48t   2   1997   Aeneas Williams   6   89   14.8   65t   1   1997   Aeneas Williams   6   89   14.8   65t   1   1997   Aeneas Williams   6   89   15.8   42t   2   1998   Kwamie Lassiter   8   80   10.0   29   0   1999   Kwamie Lassiter   2   110   *55.0   78t   1   Rob Fredrickson   2   57   28.5   34t   1   Tom Knight   2   16   8.0   16   0   Pat Tillman   2   7   3.5   6   0   Aeneas Williams   5   102   20.4   48   0   2001   Kwamie Lassiter   9   80   8.9   25   0   2001   Kwamie Lassiter   9   80   8.9   25   0   2001   Kwamie Lassiter   9   80   8.9   25   0   2002   Adrian Wilson   4   35   8.8   35   0   2003   Dexter Jackson   6   122   20.3   30   0   2004   David Macklin   4   18   4.5   16   0   2005   Karlos Dansby   3   31   10.3   18   2   2006   Adrian Wilson   4   146   36.5   99t   1   2007   Antrel Rolle   5   231   46.2   57   *3   2008   D. Rodgers-Cromartie   6   77   12.8   49t   1   2010   Kerry Rhodes   4   174   43.5   660   0   2011   Richard Marshall   3   83   27.7   49   0   2012   Patrick Peterson   7   64   9.1   31   0   2013   Karlos Dansby   4   48   12.0   23t   2   2014   Rashad Johnson   5   14   2.8   11   0   2016   Marcus Cooper   4   95   23.8   60t   1   2017   Antoine Bethea   5   51   10.2   21   0   2018   Tre Boston   3   9   3.0   9   0   2019   Jordan Hicks   3   64   21.3   48   0   2020   Patrick Peterson   7   7   7   7   7   7   2021   Byron Murphy, Jr.   4   9   12.3   29t   1				109		53	
1987         Travis Curtis         5         65         13.0         31         0           1988         Cedric Mack         3         33         11.0         12         0           1989         Tim McDonald         7         170         24.3         53t         1           1990         Tim McDonald         4         63         15.8         38         0           1991         Aeneas Williams         6         60         10.0         32         0           1992         Robert Massey         5         147         29.4         46t         *3           1992         Robert Massey         5         147         29.4         46t         *3           1993         Lorenzo Lynch         3         13         4.3         13         0           1994         Aeneas Williams         6         86         14.3         48t         2           1995         Aeneas Williams         6         85         14.8         65t         1           1997         Aeneas Williams         6         95         15.8         42t         2           1998         Kwamie Lassiter         2         10         *55.0							
1988         Cedric Mack Carl Carter         3         33         11.0         12         0           1989         Tim McDonald         7         170         24.3         53t         1           1990         Tim McDonald         4         63         15.8         38         0           1991         Aeneas Williams         6         60         10.0         32         0           1992         Robert Massey         5         147         29.4         46t         *3           1993         Lorenzo Lynch         3         13         4.3         13         0           1994         Aeneas Williams         9         89         9.9         43         0           1995         Aeneas Williams         6         86         14.3         48t         2           1996         Aeneas Williams         6         95         15.8         42t         2           1997         Aeneas Williams         6         95         15.8         42t         2           1998         Kwamie Lassiter         8         0         10.0         29         0           1999         Kwamie Lassiter         2         16         8.0							
1989   Tim McDonald   7   170   24.3   53t   1   1990   Tim McDonald   4   63   15.8   38   0   1991   Aeneas Williams   6   60   10.0   32   0   1992   Robert Massey   5   147   29.4   46t   *3   1993   Lorenzo Lynch   3   13   4.3   13   0   1994   Aeneas Williams   9   89   9.9   43   0   1995   Aeneas Williams   6   86   14.3   48t   2   1996   Aeneas Williams   6   86   14.3   48t   2   1996   Aeneas Williams   6   89   14.8   65t   1   1997   Aeneas Williams   6   95   15.8   42t   2   1998   Kwamie Lassiter   8   80   10.0   29   0   1999   Kwamie Lassiter   2   110   *55.0   78t   1   Tom Knight   2   16   8.0   16   0   Pat Tillman   2   7   3.5   6   0   Aeneas Williams   5   102   20.4   48   0   2000   Aeneas Williams   2   5   2.5   8   0   2000   Aeneas Williams   5   102   20.4   48   0   2001   Kwamie Lassiter   9   80   8.9   25   0   2002   Adrian Wilson   4   35   8.8   35   0   2004   David Macklin   4   18   4.5   16   0   0   0   0   0   0   0   0   0			3				-
1989   Tim McDonald   7   170   24.3   53t   1   1990   Tim McDonald   4   63   15.8   38   0   1991   Aeneas Williams   6   60   10.0   32   0   1992   Robert Massey   5   147   29.4   46t   *3   1993   Lorenzo Lynch   3   13   4.3   13   0   1994   Aeneas Williams   9   89   9.9   43   0   1995   Aeneas Williams   6   86   14.3   48t   2   1996   Aeneas Williams   6   86   14.3   48t   2   1996   Aeneas Williams   6   89   14.8   65t   1   1997   Aeneas Williams   6   95   15.8   42t   2   1998   Kwamie Lassiter   8   80   10.0   29   0   1999   Kwamie Lassiter   2   110   *55.0   78t   1   Tom Knight   2   16   8.0   16   0   Pat Tillman   2   7   3.5   6   0   Aeneas Williams   2   5   2.5   8   0   2000   Aeneas Williams   2   5   2.5   8   0   2000   Aeneas Williams   2   5   2.5   8   0   2001   Kwamie Lassiter   9   80   8.9   25   0   2002   Adrian Wilson   4   35   8.8   35   0   2002   Adrian Wilson   4   35   8.8   35   0   2005   Arlos Dansby   3   31   10.3   18   2   2005   Arlos Dansby   3   31   10.3   18   2   2006   Adrian Wilson   4   146   36.5   99t   1   2007   Antrel Rolle   5   231   46.2   57   *3   2006   Adrian Wilson   4   146   36.5   99t   1   2007   Antrel Rolle   5   231   46.2   57   *3   2008   D. Rodgers-Cromartie   4   129   32.3   99t   1   2010   Kerry Rhodes   4   174   43.5   66   0   2011   Richard Marshall   3   83   27.7   49   0   2012   Patrick Peterson   7   64   9.1   31   0   2013   Karlos Dansby   4   48   12.0   23t   2   2014   Rashad Johnson   5   144   2.8   11   0   2016   Marcus Cooper   4   95   23.8   60t   1   2016   Marcus Cooper   4   95   23.8   60t   1   2017   Antoine Bethea   5   51   10.2   21   0   2018   Tre Boston   3   9   3   0   9   0   2019   Jordan Hicks   3   64   21.3   48   0   2021   Byron Murphy, Jr.   4   49   12.3   29t   1   2021   2021   Byron Murphy, Jr.   4   9   12.3   29t   1   2021   2021   Byron Murphy, Jr.   4   9   12.3   29t   1   2021   2021   2021   2021   2021   2021   2021   2021   2021   2022   2022   2022   2022	1300		3				
1990   Tim McDonald	1020		7				
1991         Aeneas Williams         6         60         10.0         32         0           1992         Robert Massey         5         147         29.4         46t         *3           1993         Lorenzo Lynch         3         13         4.3         13         0           1994         Aeneas Williams         9         89         9.9         43         0           1995         Aeneas Williams         6         86         14.3         48t         2           1996         Aeneas Williams         6         95         15.8         42t         2           1997         Aeneas Williams         6         95         15.8         42t         2           1998         Kwamie Lassiter         8         80         10.0         29         0           1999         Kwamie Lassiter         2         10         *55.0         78t         1           Rob Fredrickson         2         57         28.5         34t         1           Tom Kriight         2         16         8.0         16         0           Pat Tillman         2         7         3.5         6         0           Aeneas Wil							
1992         Robert Massey         5         147         29.4         46t         *3           1993         Lorenzo Lynch         3         13         4.3         13         0           1994         Aeneas Williams         9         89         9.9         43         0           1995         Aeneas Williams         6         86         14.3         48t         2           1996         Aeneas Williams         6         95         15.8         42t         2           1997         Aeneas Williams         6         95         15.8         42t         2           1998         Kwamie Lassiter         8         0         10.0         29         0           1999         Kwamie Lassiter         2         110         *55.0         78t         1           Rob Fredrickson         2         57         28.5         34t         1           Tom Knight         2         16         8.0         16         0           Pat Tillman         2         7         3.5         6         0           2000         Aeneas Williams         5         102         20.4         48         0           2001							-
1993         Lorenzo Lynch         3         13         4.3         13         0           1994         Aeneas Williams         9         89         9.9         43         0           1995         Aeneas Williams         6         86         14.3         48t         2           1996         Aeneas Williams         6         89         14.8         65t         1           1997         Aeneas Williams         6         95         15.8         42t         2           1998         Kwamie Lassiter         8         0         10.0         29         0           1999         Kwamie Lassiter         2         110         *55.0         78t         1         Rob Fredrickson         2         57         228.5         34t         1         Rob Rob Fredrickson         2         57         228.5         34t         1         Rob Rob Fredrickson         1         2         16         8.0         16         0         0         0         6         0         2         25         2.25.8         8         0         0         0         0         4         4         8         0         2         25         0         2         2							
1994         Aeneas Williams         9         89         9.9         43         0           1995         Aeneas Williams         6         86         14.3         48t         2           1996         Aeneas Williams         6         89         14.8         65t         1           1997         Aeneas Williams         6         95         15.8         42t         2           1998         Kwamie Lassiter         8         0         10.0         29         0           1999         Kwamie Lassiter         2         17         28.5         34t         1           Rob Fredrickson         2         57         28.5         34t         1           Tom Knight         2         16         8.0         16         0           Pat Tillman         2         7         3.5         6         0           Aeneas Williams         5         102         20.4         48         0           2001         Kamie Lassiter         9         80         8.9         25         0           2001         Kamie Lassiter         9         80         8.9         25         0           2001         Autral Macklin							
1995         Aeneas Williams         6         86         14.3         48t         2           1997         Aeneas Williams         6         89         14.8         65t         1           1997         Aeneas Williams         6         95         15.8         42t         2           1998         Kwamie Lassiter         8         0         10.0         29         0           1999         Kwamie Lassiter         2         110         *55.0         78t         1           Rob Fredrickson         2         57         28.5         34t         1         1           Tom Knight         2         16         8.0         16         0							
1996   Aeneas Williams   6   89							
1997   Aeneas Williams							
1998         Kwamie Lassiter         8         80         10.0         29         0           1999         Kwamie Lassiter         2         110         *55.0         78t         1           Rob Fredrickson         2         57         28.5         34t         1           Tom Knight         2         16         8.0         16         0           Pat Tillman         2         7         3.5         6         0           Aeneas Williams         5         102         20.4         48         0           2000         Aeneas Williams         5         102         20.4         48         0           2001         Kwamie Lassiter         9         80         8.9         25         0           2002         Adrian Wilson         4         35         8.8         35         0           2005         Karlos Dansby         3         31         10.3         18         2           2005         Arlos Dansby         3         31         10.3         18         2           2005         Arlos Oansby         3         31         10.3         18         2           2005         Arlos Oansby							
1999							
Rob Fredrickson							
Tom Knight	1999		2				
Pat Tillman         2         7         3.5         6         0           Aeneas Williams         2         5         2.5         8         0           2000         Aeneas Williams         5         102         20.4         48         0           2001         Kwamie Lassiter         9         80         8.9         25         0           2002         Adrian Wilson         4         35         8.8         35         0           2004         David Macklin         4         18         4.5         16         0           2005         Karlos Dansby         3         31         10.3         18         2           2006         Adrian Wilson         4         146         36.5         99t         1           2007         Antrel Rolle         5         231         46.2         57         *3           Rod Hood         5         196         39.2         71t         2           2008         D. Rodgers-Cromartie         6         77         12.8         49t         1           2010         Kerry Rhodes         4         174         43.5         66         0           2011 <td< td=""><td></td><td></td><td></td><td></td><td></td><td></td><td></td></td<>							
Aeneas Williams   2   5   2.5   8   0			2				
2000         Aeneas Williams         5         102         20.4         48         0           2001         Kwamie Lassiter         9         80         8.9         25         0           2002         Adrian Wilson         4         35         8.8         35         0           2003         Dexter Jackson         6         122         20.3         30         0           2005         Karlos Dansby         3         31         10.3         18         2           2006         Adrian Wilson         4         146         36.5         99t         1           2007         Antrel Rolle         5         231         46.2         57         *3           Rod Hood         5         196         39.2         71t         2           2008         D. Rodgers-Cromartie         4         129         32.3         99t         1           2010         Kerry Rhodes         4         174         43.5         66         0           2011         Richard Marshall         3         83         27.7         49         0           2012         Patrick Peterson         7         64         9.1         31							
2001         Kwamie Lassiter         9         80         8.9         25         0           2002         Adrian Wilson         4         35         8.8         35         0           2003         Dexter Jackson         6         122         20.3         30         0           2004         David Macklin         4         18         4.5         16         0           2005         Karlos Dansby         3         31         10.3         18         2           2006         Adrian Wilson         4         146         36.5         99t         1           2007         Antrel Rolle         5         231         46.2         57         *3           Rod Hood         5         196         39.2         71t         2         2008         D. Rodgers-Cromartie         4         129         32.3         99t         1           2010         Kerry Rhodes         4         174         43.5         66         0           2011         Richard Marshall         3         83         27.7         49         0           2012         Patrick Peterson         7         64         9.1         31         0 <t< td=""><td>2000</td><td></td><td></td><td></td><td></td><td></td><td></td></t<>	2000						
2002         Adrian Wilson         4         35         8.8         35         0           2003         Dexter Jackson         6         122         20.3         30         0           2004         David Macklin         4         18         4.5         16         0           2005         Karlos Dansby         3         31         10.3         18         2           2006         Adrian Wilson         4         146         36.5         99t         1           2007         Antrel Rolle         5         231         46.2         57         *3           Rod Hood         5         196         39.2         71t         2         2008         D. Rodgers-Cromartie         4         129         32.3         99t         1         2009         D. Rodgers-Cromartie         6         77         12.8         49t         1         2010         Kerry Rhodes         4         174         43.5         66         0           2011         Richard Marshall         3         83         27.7         49         0         2012         Patrick Peterson         7         64         9.1         31         0         0         2013         karlos Dansby							-
2003         Dexter Jackson         6         122         20.3         30         0           2004         David Macklin         4         18         4.5         16         0           2005         Karlos Dansby         3         31         10.3         18         2           2006         Adrian Wilson         4         146         36.5         99t         1           2007         Antrel Rolle         5         231         46.2         57         *3           Rod Hood         5         196         39.2         71t         2           2008         D. Rodgers-Cromartie         4         129         32.3         99t         1           2010         Kerry Rhodes         4         174         43.5         66         0           2011         Richard Marshall         3         83         27.7         49         0           2012         Patrick Peterson         7         64         9.1         31         0           2013         Karlos Dansby         4         48         12.0         23t         2           2014         Rashad Johnson         4         146         36.5         88t							
2004         David Macklin         4         18         4.5         16         0           2005         Karlos Dansby         3         31         10.3         18         2           2006         Adrian Wilson         4         146         36.5         99t         1           2007         Antrel Rolle         5         231         46.2         57         *3           Rod Hood         5         196         39.2         71t         2         2008         D. Rodgers-Cromartie         4         129         32.3         99t         1         2009         D. Rodgers-Cromartie         6         77         12.8         49t         1         2010         Kerry Rhodes         4         174         43.5         66         0							
2005         Karlos Dansby         3         31         10.3         18         2           2006         Adrian Wilson         4         146         36.5         99t         1           2007         Antrel Rolle         5         231         46.2         57         *3           Rod Hood         5         196         39.2         71t         2           2008         D. Rodgers-Cromartie         4         129         32.3         99t         1           2019         D. Rodgers-Cromartie         6         77         12.8         49t         1           2010         Kerry Rhodes         4         174         43.5         66         0           2011         Richard Marshall         3         83         27.7         49         0           2012         Patrick Peterson         7         64         9.1         31         0           2013         Karlos Dansby         4         48         12.0         23t         2           2014         Rashad Johnson         4         146         36.5         88t         2           2015         Tyrann Mathieu         5         92         18.4         33t							
2006         Adrian Wilson         4         146         36.5         99t         1           2007         Antrel Rolle         5         231         46.2         57         *3           Rod Hood         5         196         39.2         71t         2           2008         D. Rodgers-Cromartie         4         129         32.3         99t         1           2010         Kerry Rhodes         4         174         43.5         66         0           2011         Richard Marshall         3         83         27.7         49         0           2012         Patrick Peterson         7         64         9.1         31         0           2013         Karlos Dansby         4         48         12.0         23t         2           2014         Rashad Johnson         4         146         36.5         88t         2           2015         Tyrann Mathieu         5         92         18.4         33t         1           Rashad Johnson         5         14         2.8         11         0           2016         Marcus Cooper         4         95         23.8         60t         1							
2007         Antrel Rolle Rod Hood         5         231         46.2         57         *3           Rod Hood         5         196         39.2         71t         2           2008         D. Rodgers-Cromartie         4         129         32.3         99t         1           2009         D. Rodgers-Cromartie         6         77         12.8         49t         1           2010         Kerry Rhodes         4         174         43.5         66         0           2011         Richard Marshall         3         83         27.7         49         0           2012         Patrick Peterson         7         64         9.1         31         0           2013         Karlos Dansby         4         48         12.0         23t         2           2014         Rashad Johnson         4         146         36.5         88t         2           2015         Tyrann Mathieu         5         92         18.4         33t         1           Rashad Johnson         5         14         2.8         11         0           2015         Tyrann Mathieu         5         92         18.4         33t         1 <td></td> <td></td> <td>3</td> <td></td> <td></td> <td></td> <td></td>			3				
Rod Hood         5         196         39.2         71t         2           2008         D. Rodgers-Cromartie         4         129         32.3         99t         1           2009         D. Rodgers-Cromartie         6         77         12.8         49t         1           2010         Kerry Rhodes         4         174         43.5         66         0           2011         Richard Marshall         3         83         27.7         49         0           2012         Patrick Peterson         7         64         9.1         31         0           2013         Karlos Dansby         4         48         12.0         23t         2           2014         Rashad Johnson         4         146         36.5         88t         2           2015         Tyrann Mathieu         5         92         18.4         33t         1           Rashad Johnson         5         14         2.8         11         0           2015         Tyrann Mathieu         5         92         18.4         33t         1           Rashad Johnson         5         14         2.8         11         0 <t< td=""><td></td><td></td><td></td><td></td><td></td><td></td><td></td></t<>							
2008         D. Rodgers-Cromartie         4         129         32.3         99t         1           2009         D. Rodgers-Cromartie         6         77         12.8         49t         1           2010         Kerry Rhodes         4         174         43.5         66         0           2011         Richard Marshall         3         83         27.7         49         0           2012         Patrick Peterson         7         64         9.1         31         0           2013         Karlos Dansby         4         48         12.0         23t         2           2014         Rashad Johnson         4         146         36.5         88t         2           2015         Tyrann Mathieu         5         92         18.4         33t         1           Rashad Johnson         5         14         2.8         11         0           2016         Marcus Cooper         4         95         23.8         60t         1           2018         Tre Boston         3         9         3.0         9         0           2018         Tre Boston         3         64         21.3         48 <td< td=""><td>2007</td><td></td><td></td><td></td><td></td><td></td><td></td></td<>	2007						
2009         D. Rodgers-Cromartie         6         77         12.8         49t         1           2010         Kerry Rhodes         4         174         43.5         66         0           2011         Richard Marshall         3         83         27.7         49         0           2012         Patrick Peterson         7         64         9.1         31         0           2013         Karlos Dansby         4         48         12.0         23t         2           2014         Rashad Johnson         4         146         36.5         88t         2           2015         Tyrann Mathieu         5         92         18.4         33t         1           Rashad Johnson         5         14         2.8         11         0           2016         Marcus Cooper         4         95         23.8         60t         1           2017         Antoine Bethea         5         51         10.2         21         0           2018         Tre Boston         3         9         3.0         9         0           2019         Jordan Hicks         3         64         21.3         48         0 <td></td> <td></td> <td></td> <td></td> <td></td> <td></td> <td></td>							
2010         Kerry Rhodes         4         174         43.5         66         0           2011         Richard Marshall         3         83         27.7         49         0           2012         Patrick Peterson         7         64         9.1         31         0           2013         Karlos Dansby         4         48         12.0         23t         2           2014         Rashad Johnson         4         146         36.5         88t         2           2015         Tyrann Mathieu         5         92         18.4         33t         1           Rashad Johnson         5         14         2.8         11         0           2016         Marcus Cooper         4         95         23.8         60t         1           2017         Antoine Bethea         5         51         10.2         21         0           2018         Tre Boston         3         9         3.0         9         0           2019         Jordan Hicks         3         64         21.3         48         0           2020         Patrick Peterson         3         7         2.3         7         0 </td <td></td> <td></td> <td></td> <td></td> <td></td> <td></td> <td></td>							
2011         Richard Marshall         3         83         27.7         49         0           2012         Patrick Peterson         7         64         9.1         31         0           2013         Karlos Dansby         4         48         12.0         23t         2           2014         Rashad Johnson         4         146         36.5         88t         2           2015         Tyrann Mathieu         5         92         18.4         33t         1           Rashad Johnson         5         14         2.8         11         0           2016         Marcus Cooper         4         95         23.8         60t         1           2017         Antoine Bethea         5         51         10.2         21         0           2018         Tre Boston         3         9         3.0         9         0           2019         Jordan Hicks         3         64         21.3         48         0           2020         Patrick Peterson         3         7         2.3         7         0           Dre Kirkpatrick         3         13         4.3         13         0							
2012         Patrick Peterson         7         64         9.1         31         0           2013         Karlos Dansby         4         48         12.0         23t         2           2014         Rashad Johnson         4         146         36.5         88t         2           2015         Tyrann Mathieu         5         92         18.4         33t         1           Rashad Johnson         5         14         2.8         11         0           2016         Marcus Cooper         4         95         23.8         60t         1           2017         Antoine Bethea         5         51         10.2         21         0           2018         Tre Boston         3         9         3.0         9         0           2019         Jordan Hicks         3         64         21.3         48         0           2020         Patrick Peterson         3         7         2.3         7         0           Dre Kirkpatrick         3         13         4.3         13         0           2021         Byron Murphy, Jr.         4         49         12.3         29t         1							
2013         Karlos Dansby         4         48         12.0         23t         2           2014         Rashad Johnson         4         146         36.5         88t         2           2015         Tyrann Mathieu         5         92         18.4         33t         1           Rashad Johnson         5         14         2.8         11         0           2016         Marcus Cooper         4         95         23.8         60t         1           2017         Antoine Bethea         5         51         10.2         21         0           2018         Tre Boston         3         9         3.0         9         0           2019         Jordan Hicks         3         64         21.3         48         0           2020         Patrick Peterson         3         7         2.3         7         0           Dre Kirkpatrick         3         13         4.3         13         0           2021         Byron Murphy, Jr.         4         49         12.3         29t         1							
2014     Rashad Johnson     4     146     36.5     88t     2       2015     Tyrann Mathieu     5     92     18.4     33t     1       Rashad Johnson     5     14     2.8     11     0       2016     Marcus Cooper     4     95     23.8     60t     1       2017     Antoine Bethea     5     51     10.2     21     0       2018     Tre Boston     3     9     3.0     9     0       2019     Jordan Hicks     3     64     21.3     48     0       2020     Patrick Peterson     3     7     2.3     7     0       Dre Kirkpatrick     3     13     4.3     13     0       2021     Byron Murphy, Jr.     4     49     12.3     29t     1							
2015         Tyrann Mathieu         5         92         18.4         33t         1           Rashad Johnson         5         14         2.8         11         0           2016         Marcus Cooper         4         95         23.8         60t         1           2017         Antoine Bethea         5         51         10.2         21         0           2018         Tre Boston         3         9         3.0         9         0           2019         Jordan Hicks         3         64         21.3         48         0           2020         Patrick Peterson         3         7         2.3         7         0           Dre Kirkpatrick         3         13         4.3         13         0           2021         Byron Murphy, Jr.         4         49         12.3         29t         1							
Rashad Johnson         5         14         2.8         11         0           2016         Marcus Cooper         4         95         23.8         60t         1           2017         Antoine Bethea         5         51         10.2         21         0           2018         Tre Boston         3         9         3.0         9         0           2019         Jordan Hicks         3         64         21.3         48         0           2020         Patrick Peterson         3         7         2.3         7         0           Dre Kirkpatrick         3         13         4.3         13         0           2021         Byron Murphy, Jr.         4         49         12.3         29t         1							
2016     Marcus Cooper     4     95     23.8     60t     1       2017     Antoine Bethea     5     51     10.2     21     0       2018     Tre Boston     3     9     3.0     9     0       2019     Jordan Hicks     3     64     21.3     48     0       2020     Patrick Peterson     3     7     2.3     7     0       Dre Kirkpatrick     3     13     4.3     13     0       2021     Byron Murphy, Jr.     4     49     12.3     29t     1	2015						
2017         Antoine Bethea         5         51         10.2         21         0           2018         Tre Boston         3         9         3.0         9         0           2019         Jordan Hicks         3         64         21.3         48         0           2020         Patrick Peterson         3         7         2.3         7         0           Dre Kirkpatrick         3         13         4.3         13         0           2021         Byron Murphy, Jr.         4         49         12.3         29t         1							
2018     Tre Boston     3     9     3.0     9     0       2019     Jordan Hicks     3     64     21.3     48     0       2020     Patrick Peterson     3     7     2.3     7     0       Dre Kirkpatrick     3     13     4.3     13     0       2021     Byron Murphy, Jr.     4     49     12.3     29t     1							_
2019         Jordan Hicks         3         64         21.3         48         0           2020         Patrick Peterson         3         7         2.3         7         0           Dre Kirkpatrick         3         13         4.3         13         0           2021         Byron Murphy, Jr.         4         49         12.3         29t         1	2017		5				
2020       Patrick Peterson       3       7       2.3       7       0         Dre Kirkpatrick       3       13       4.3       13       0         2021       Byron Murphy, Jr.       4       49       12.3       29t       1	2018						-
Dre Kirkpatrick 3 13 4.3 13 0 2021 Byron Murphy, Jr. 4 49 12.3 29t 1	2019			64		48	
2021 Byron Murphy, Jr. 4 49 12.3 29t 1	2020			7		7	
		Dre Kirkpatrick		13	4.3	13	0
*Cardinal record	2021	Byron Murphy, Jr.	4	49	12.3	29t	1
	*Cardina	al record					

		ANNUAL	TURNOV	ER DIFFEREN	ITIALS		
		Giveaways			Takeaways		
Year	INTs	Fumbles/Lost	Total	INTs	Fumbles/Lost	Total	Net
2021 2020	11 13	30/4 22/8	15 21	13 11	28/14 19/10	27 21	+12 Even
2019	12	9/6	18	7	23/10	17	-1
2018	18	23/10	28	7	20/9	16	-12
2017	18	19/7	25	15	20/6	21	-4
2016	17	27/11	28	14	30/14	28	Even
2015	13	23/11	24	19	31/14	33	+9
2014 2013	12 22	16/5 22/9	17 31	18 20	13/7 20/10	25 30	+8 -1
2013	21	25/13	34	22	17/11	33	-1
2011	23	24/9	32	10	15/9	19	-13
2010	19	33/16	35	17	22/13	30	-5
2009	18	32/18	36	21	20/8	29	7
2008	15	27/15	30	13	26/17	30	Even
2007 2006	24 17	27/12 31/13	36 30	18 16	23/11 29/17	29 33	-7 +3
2005	21	26/16	37	15	24/11	26	-11
2004	18	34/11	29	15	32/15	30	+1
2003	22	29/14	36	13	21/10	23	-13
2002	22	26/13	35	17	15/8	25	-10
2001	14	26/13	27	17	27/7	24	-3
2000	24	32/20	44	10	17/10	20	-24
1999 1998	30 20	31/10 30/16	40 36	17 20	28/10 31/19	27 39	-13 +3
1996	22	27/20	42	20 15	16/5	20	+3 -22
1996	21	29/14	35	11	24/14	25	-10
1995	24	41/19	43	19	39/23	42	-1
1994	19	25/10	29	23	28/13	36	+7
1993	20	23/11	31	9	27/17	26	-5
1992	24	26/18	42	16	25/12	28	-14
1991 1990	25 18	31/14 25/14	39 32	17 16	37/21 28/11	38 27	-1 -5
1989	30	24/14	44	16	18/11	27	-17
1988	19	34/16	35	16	27/13	29	-6
1987	15	23/12	27	14	34/19	33	+6
1986	19	25/10	29	10	40/12	22	-7
1985	18	36/16	34	13	28/14	27	-7
1984	16 21	32/20	36 48	21 28	20/12	33 48	-3 Even
1983 1982	6	50/27 17/10	16	6	32/20 14/9	46 15	-1
1981	24	34/21	45	21	33/16	37	-8
1980	24	24/13	37	20	27/14	34	-3
1979	24	42/21	45	18	40/19	37	-8
1978	21	28/14	35	26	33/16	42	+7
1977	21	30/16	37	19	19/12	31	-6
1976 1975	13 20	44/24 33/19	37 39	19 22	32/20 26/15	39 37	+2 -2
1974	8	27/9	17	16	24/9	25	+8
1973	15	37/14	29	10	31/17	27	-2
1972	23	43/16	39	11	31/16	27	-12
1971	26	35/20	46	17	28/16	33	-13
1970	19	24/15	34	21	20/14	35	+1
1969	25	24/10	35 21	15 12	19/12	27	-8 10
1968 1967	20 35	24/11 23/11	31 46	13 19	19/8 19/13	21 32	-10 -14
1966	19	26/18	37	21	20/10	31	-14 -6
1965	25	15/7	32	17	29/15	32	Even
964	24	29/16	40	25	24/14	39	-1
1963	21	29/18	39	18	32/18	36	-3
.962	30	37/21	51	16	23/15	31	-20
961	23 25	39/18 43/21	41 46	24 21	36/20 35/23	44 44	+3 -2
1960 1959	19	43/21 48/36	40 55	15	35/23 25/15	30	-25
1958	27	37/21	48	15	29/16	31	-23 -17
1957	22	22/15	37	12	27/13	25	-12
956	14	29/21	35	33	23/12	45	+10
.955	25	35/20	45	29	23/18	47	+2
.954	30	32/22	52 / 8	24	30/19	43	-9 12
.953 .952	27 22	39/21 33/23	48 45	24 25	23/12 30/18	36 43	-12 -2
.952 .951	22 24	33/23 26/20	45 44	25 27	30/18 21/16	43 43	-2 -1
.950	31	25/14	44 45	22	37/24	45 46	+1
.949	26	20/16	42	33	26/21	54	+12
.948	12	21/16	28	23	30/24	47	+19
.947	25	32/16	41	27	25/18	45	+4
.946	20	44/29	49	25	39/20	45	-4
.945	18	35/13	31	12	26/12	24	-7
.944	41	30/12	53	16	23/12	28	-25
1943	39 20	17/5 25/11	44 40	16 25	19/12	28	-16 -7
1942 1941	29 20	25/11 19/12	40 32	25 16	19/8 27/15	33 31	−7 −1
1741	20	19/12	36	10	21/13	21	-1

ALL-TIME CARDINAL SHUTOUTS								
Date	Opponent Score	Date	Opponent	Score				
Dec. 24, 2017	N.Y. Giants	Nov. 10, 1929	Minneapolis Red Jackets	8-0				
Dec. 12, 1992	N.Y. Giants 19–0	Nov. 6, 1929	At Providence Steam Roller					
Nov. 15, 1981 Oct. 31, 1977	Buffalo Bills.       24-0         N.Y. Giants       28-0	0ct. 20, 1929 0ct. 7, 1928	At Chicago Bears					
Sept. 19, 1976	Green Bay Packers 29–0	Nov. 24, 1927	At Chicago Bears					
Nov. 16, 1970	At Dallas Cowboys 38–0	Oct. 9, 1927	Dayton Triangles					
Nov. 8, 1970	Boston Patriots	Nov. 25, 1926	At Chicago Bears					
Nov. 1, 1970 Dec. 17, 1961	Houston Oilers	Oct. 3, 1926 Sept. 26, 1926	Racine Tornadoes					
Oct. 22, 1961	At Washington 24–0	Sept. 19, 1926	Columbus Tigers					
Oct. 18, 1942	At Detroit Lions 7–0	Dec. 10, 1925	Milwaukee Badgers					
Sept. 20, 1942	Detroit Lions	Nov. 29, 1925	Rock Island Independents					
Sept. 13, 1942 Nov. 23, 1941	Cleveland Rams (at Buffalo)7-0 At Cleveland Rams7-0	Nov. 26, 1925 Nov. 22, 1925	At Chicago Bears					
Sept. 15, 1940	Detroit Lions (at Buffalo) 0-0	Oct. 25, 1925	Chicago Bears					
Sept. 24, 1939	At Pittsburgh Pirates 10-0	Oct. 14, 1925	Milwaukee Badgers	24-0				
Oct. 3, 1937	At Cleveland Rams 6-0	Nov. 16, 1924	Akron Indians					
Dec. 6, 1936 Nov. 8, 1936	Green Bay Packers	Nov. 9, 1924 Oct. 12, 1924	Dayton Triangles					
Nov. 24, 1935	At Boston 6-0	Oct. 5, 1924	Green Bay Packers					
Oct. 13, 1935	At Green Bay Packers 3–0	Nov. 18, 1923	Duluth Kelleys	10-0				
Nov. 29, 1934	Green Bay Packers 6-0	Nov. 11, 1923	Hammond Pros					
Nov. 18, 1934 Nov. 6, 1934	At Green Bay Packers 9–0 At Brooklyn Dodgers 21–0	0ct. 21, 1923 0ct. 14, 1923	Minneapolis Marines					
Oct. 7, 1934	At Cincinnati Reds 16–0	Oct. 7, 1923	Rochester Jeffersons					
Sept. 23, 1934	At Cincinnati Reds 9–0	Sept. 30, 1923	Buffalo All-Americans					
Dec. 3, 1933 Oct. 8, 1933	Boston	Dec. 10, 1922	Chicago Bears					
Oct. 16, 1932	At Boston Braves	Nov. 30, 1922 Nov. 12, 1922	Akron Pros					
Oct. 9, 1932	Chicago Bears 0-0	Oct. 22, 1922	Minneapolis Marines					
Nov. 28, 1931	Cleveland Indians 21-0	Oct. 1, 1922	Milwaukee Badgers					
Nov. 2, 1930	Frankford Yellow Jackets 6-0	Dec. 18, 1921	At Chicago Staleys					
Oct. 8, 1930 Oct. 5, 1930	At Newark Tornadoes	Nov. 6, 1921 Oct. 2, 1921	Hammond Pros					
Dec. 8, 1929	At Orange Tornadoes	Oct. 31, 1920	Detroit Heralds					
Nov. 24, 1929	Dayton Triangles 19–0	Oct. 10, 1920	At Chicago Tigers	0-0				
	ALL-TIME OPPOR	NENT SHUT	OUTS					
Date	Opponent Score	Date	Opponent	Score				
Sept. 16, 2018	At Los Angeles Rams0-34	Dec. 6, 1937	Green Bay Packers					
Oct. 22, 2017	Los Angeles Rams (at London) 0-33	Oct. 25, 1936	At Brooklyn Dodgers	0-9				
Dec. 9, 2012	At Seattle Seahawks 0–58	Oct. 4, 1936	At Green Bay Packers	0-24				
Dec. 9, 2012 Sept. 14, 2003 Dec. 1, 2002	At Seattle Seahawks		At Green Bay Packers	0-24 0-39 0-13				
Dec. 9, 2012 Sept. 14, 2003 Dec. 1, 2002 Sept. 15, 1996	At Seattle Seahawks       0-58         Seattle Seahawks       0-38         At Kansas City Chiefs       0-49         At New England Patriots       0-31	Oct. 4, 1936 Sept. 28, 1936 Dec. 8, 1935 Oct. 28, 1934	At Green Bay Packers	0-24 0-39 0-13 0-9				
Dec. 9, 2012 Sept. 14, 2003 Dec. 1, 2002 Sept. 15, 1996 Sept. 18, 1994	At Seattle Seahawks       0-58         Seattle Seahawks       0-38         At Kansas City Chiefs       0-49         At New England Patriots       0-31         At Cleveland Browns       0-32	Oct. 4, 1936 Sept. 28, 1936 Dec. 8, 1935 Oct. 28, 1934 Oct. 21, 1934	At Green Bay Packers At Detroit Lions Chicago Bears At Boston At Green Bay Packers	0-24 0-39 0-13 0-9				
Dec. 9, 2012 Sept. 14, 2003 Dec. 1, 2002 Sept. 15, 1996 Sept. 18, 1994 Oct. 27, 1991 Sept. 15, 1991	At Seattle Seahawks . 0–58 Seattle Seahawks . 0–38 At Kansas City Chiefs . 0–49 At New England Patriots . 0–31 At Cleveland Browns . 0–32 Minnesota Vikings . 0–28 At Washington . 0–34	Oct. 4, 1936 Sept. 28, 1936 Dec. 8, 1935 Oct. 28, 1934	At Green Bay Packers	0-24 0-39 0-13 0-9 0-15				
Dec. 9, 2012 Sept. 14, 2003 Dec. 1, 2002 Sept. 15, 1996 Sept. 18, 1994 Oct. 27, 1991 Sept. 15, 1991 Sept. 9, 1990	At Seattle Seahawks       0-58         Seattle Seahawks       0-38         At Kansas City Chiefs       0-49         At New England Patriots       0-31         At Cleveland Browns       0-32         Minnesota Vikings       0-28         At Washington       0-34         At Washington       0-31	Oct. 4, 1936 Sept. 28, 1936 Dec. 8, 1935 Oct. 28, 1934 Oct. 21, 1934 Oct. 14, 1934 Sept. 30, 1934 Dec. 3, 1933	At Green Bay Packers At Detroit Lions Chicago Bears At Boston At Green Bay Packers At Chicago Bears At Detroit Lions Boston	0-24 0-39 0-13 0-9 0-15 0-20 0-6				
Dec. 9, 2012 Sept. 14, 2003 Dec. 1, 2002 Sept. 15, 1996 Sept. 18, 1994 Oct. 27, 1991 Sept. 15, 1991 Sept. 9, 1990 Dec. 17, 1989	At Seattle Seahawks       0-58         Seattle Seahawks       0-38         At Kansas City Chiefs       0-49         At New England Patriots       0-31         At Cleveland Browns       0-32         Minnesota Vikings       0-28         At Washington       0-34         At Washington       0-31         Denver Broncos       0-37	Oct. 4, 1936 Sept. 28, 1936 Dec. 8, 1935 Oct. 28, 1934 Oct. 21, 1934 Oct. 14, 1934 Sept. 30, 1934 Dec. 3, 1933 Nov. 19, 1933	At Green Bay Packers At Detroit Lions Chicago Bears At Boston At Green Bay Packers At Chicago Bears At Detroit Lions Boston Brooklyn Dodgers	0-24 0-39 0-13 0-9 0-15 0-20 0-6 0-0				
Dec. 9, 2012 Sept. 14, 2003 Dec. 1, 2002 Sept. 15, 1996 Sept. 18, 1994 Oct. 27, 1991 Sept. 15, 1991 Sept. 9, 1990	At Seattle Seahawks       0-58         Seattle Seahawks       0-38         At Kansas City Chiefs       0-49         At New England Patriots       0-31         At Cleveland Browns       0-32         Minnesota Vikings       0-28         At Washington       0-34         At Washington       0-31	Oct. 4, 1936 Sept. 28, 1936 Dec. 8, 1935 Oct. 28, 1934 Oct. 21, 1934 Oct. 14, 1934 Sept. 30, 1934 Dec. 3, 1933 Nov. 19, 1933 Oct. 29, 1933	At Green Bay Packers At Detroit Lions Chicago Bears At Boston At Green Bay Packers At Chicago Bears At Detroit Lions Boston Brooklyn Dodgers At Brooklyn Dodgers	0-24 0-39 0-9 0-15 0-20 0-6 0-0				
Dec. 9, 2012 Sept. 14, 2003 Dec. 1, 2002 Sept. 15, 1996 Sept. 18, 1994 Oct. 27, 1991 Sept. 9, 1990 Dec. 17, 1989 Nov. 10, 1985 Jan. 2, 1983 Dec. 20, 1981	At Seattle Seahawks       0-58         Seattle Seahawks       0-38         At Kansas City Chiefs       0-49         At New England Patriots       0-31         At Cleveland Browns       0-32         Minnesota Vikings       0-28         At Washington       0-34         At Washington       0-31         Denver Broncos       0-37         At Tampa Bay Buccaneers       0-16         At Washington       0-28         At Philadelphia Eagles       0-38	Oct. 4, 1936 Sept. 28, 1936 Dec. 8, 1935 Oct. 28, 1934 Oct. 21, 1934 Oct. 14, 1934 Sept. 30, 1934 Dec. 3, 1933 Nov. 19, 1933	At Green Bay Packers At Detroit Lions Chicago Bears At Boston At Green Bay Packers At Chicago Bears At Detroit Lions Boston Brooklyn Dodgers	0-24 0-39 0-9 0-15 0-20 0-6 0-0 0-3 0-7				
Dec. 9, 2012 Sept. 14, 2003 Dec. 1, 2002 Sept. 15, 1996 Sept. 18, 1994 Oct. 27, 1991 Sept. 9, 1990 Dec. 17, 1989 Nov. 10, 1985 Jan. 2, 1983 Dec. 20, 1981 Oct. 19, 1980	At Seattle Seahawks       0-58         Seattle Seahawks       0-38         At Kansas City Chiefs       0-49         At New England Patriots       0-31         At Cleveland Browns       0-32         Minnesota Vikings       0-28         At Washington       0-34         At Washington       0-31         Denver Broncos       0-37         At Tampa Bay Buccaneers       0-16         At Washington       0-28         At Philadelphia Eagles       0-38         At Washington       0-23	Oct. 4, 1936 Sept. 28, 1936 Dec. 8, 1935 Oct. 28, 1934 Oct. 21, 1934 Oct. 14, 1934 Sept. 30, 1934 Dec. 3, 1933 Nov. 19, 1933 Oct. 29, 1933 Oct. 22, 1933 Nov. 24, 1932 Nov. 13, 1932	At Green Bay Packers At Detroit Lions Chicago Bears At Boston At Green Bay Packers At Chicago Bears At Detroit Lions Boston Brooklyn Dodgers At Brooklyn Dodgers At Boston At Chicago Bears At Brooklyn Dodgers At Brooklyn Dodgers	0-24 0-39 0-13 0-9 0-15 0-6 0-6 0-3 0-7 0-10 0-34 0-3				
Dec. 9, 2012 Sept. 14, 2003 Dec. 1, 2002 Sept. 15, 1996 Sept. 18, 1994 Oct. 27, 1991 Sept. 9, 1990 Dec. 17, 1989 Nov. 10, 1985 Jan. 2, 1983 Dec. 20, 1981 Oct. 19, 1980 Sept. 30, 1979	At Seattle Seahawks       0-58         Seattle Seahawks       0-38         At Kansas City Chiefs       0-49         At New England Patriots       0-31         At Cleveland Browns       0-22         Minnesota Vikings       0-28         At Washington       0-34         Denver Broncos       0-37         At Tampa Bay Buccaneers       0-16         At Washington       0-28         At Philadelphia Eagles       0-38         At Washington       0-23         At Usashington       0-23         At L.A. Rams       0-21	Oct. 4, 1936 Sept. 28, 1936 Dec. 8, 1935 Oct. 28, 1934 Oct. 21, 1934 Oct. 14, 1934 Sept. 30, 1934 Dec. 3, 1933 Nov. 19, 1933 Oct. 29, 1933 Oct. 22, 1933 Nov. 24, 1932 Nov. 13, 1932 Oct. 9, 1932	At Green Bay Packers At Detroit Lions Chicago Bears At Boston At Green Bay Packers At Chicago Bears At Detroit Lions Boston Brooklyn Dodgers At Brooklyn Dodgers At Boston At Chicago Bears At Hoston At Chicago Bears At Brooklyn Dodgers At Boston At Chicago Bears At Brooklyn Dodgers	0-24 0-39 0-13 0-9 0-15 0-20 0-6 0-0 0-3 0-7 0-34 0-3 0-3				
Dec. 9, 2012 Sept. 14, 2003 Dec. 1, 2002 Sept. 15, 1996 Sept. 18, 1994 Oct. 27, 1991 Sept. 19, 1990 Dec. 17, 1989 Nov. 10, 1985 Jan. 2, 1983 Dec. 20, 1981 Oct. 19, 1980 Sept. 30, 1979 Dec. 10, 1978 Sept. 18, 1977	At Seattle Seahawks 0-58 Seattle Seahawks 0-38 At Kansas City Chiefs 0-49 At New England Patriots 0-31 At Cleveland Browns 0-32 Minnesota Vikings 0-28 At Washington 0-34 At Washington 0-31 Denver Broncos 0-37 At Tampa Bay Buccaneers 0-16 At Washington 0-28 At Philadelphia Eagles 0-38 At Washington 0-28 At Philadelphia Eagles 0-38 At Washington 0-23 At L.A. Rams 0-21 At N.Y. Giants 0-17 At Denver Broncos 0-7	Oct. 4, 1936 Sept. 28, 1936 Dec. 8, 1935 Oct. 28, 1934 Oct. 21, 1934 Oct. 14, 1934 Sept. 30, 1934 Dec. 3, 1933 Nov. 19, 1933 Oct. 29, 1933 Oct. 22, 1933 Nov. 24, 1932 Nov. 13, 1932 Oct. 9, 1932 Nov. 27, 1930	At Green Bay Packers At Detroit Lions Chicago Bears At Boston At Green Bay Packers At Chicago Bears At Detroit Lions Boston Brooklyn Dodgers At Brooklyn Dodgers At Boston At Chicago Bears At Boston At Chicago Bears At Brooklyn Dodgers At Brooklyn Dodgers At Brooklyn Dodgers At Chicago Bears At Chicago Bears	0-24 0-39 0-13 0-9 0-6 0-6 0-7 0-7 0-10 0-34 0-3 0-0 0-0				
Dec. 9, 2012 Sept. 14, 2003 Dec. 1, 2002 Sept. 15, 1996 Sept. 18, 1994 Oct. 27, 1991 Sept. 15, 1991 Sept. 9, 1990 Dec. 17, 1989 Nov. 10, 1985 Jan. 2, 1983 Dec. 20, 1981 Oct. 19, 1980 Sept. 30, 1979 Dec. 10, 1978 Sept. 18, 1977 Dec. 8, 1974	At Seattle Seahawks 0-58 Seattle Seahawks 0-38 At Kansas City Chiefs 0-49 At New England Patriots 0-31 At Cleveland Browns 0-32 Minnesota Vikings 0-28 At Washington 0-34 At Washington 0-31 Denver Broncos 0-37 At Tampa Bay Buccaneers 0-16 At Washington 0-28 At Washington 0-28 At Washington 0-27 At Tampa Bay Buccaneers 0-16 At Washington 0-28 At Washington 0-28 At Hiladelphia Eagles 0-38 At Washington 0-23 At L.A. Rams 0-21 At N.Y. Giants 0-17 At Denver Broncos 0-7 At New Orleans Saints 0-14	Oct. 4, 1936 Sept. 28, 1936 Dec. 8, 1935 Oct. 28, 1934 Oct. 21, 1934 Oct. 14, 1934 Sept. 30, 1934 Dec. 3, 1933 Nov. 19, 1933 Oct. 29, 1933 Oct. 22, 1933 Nov. 24, 1932 Nov. 13, 1932 Oct. 9, 1932	At Green Bay Packers At Detroit Lions Chicago Bears At Boston At Green Bay Packers At Chicago Bears At Detroit Lions Boston Brooklyn Dodgers At Brooklyn Dodgers At Boston At Chicago Bears At Hoston At Chicago Bears At Brooklyn Dodgers At Boston At Chicago Bears At Brooklyn Dodgers	0-24 0-39 0-13 0-9 0-20 0-6 0-0 0-3 0-7 0-10 0-3 0-3 0-3				
Dec. 9, 2012 Sept. 14, 2003 Dec. 1, 2002 Sept. 15, 1996 Sept. 18, 1994 Oct. 27, 1991 Sept. 15, 1991 Sept. 15, 1991 Sept. 17, 1989 Nov. 10, 1985 Jan. 2, 1983 Dec. 20, 1981 Oct. 19, 1980 Sept. 30, 1979 Dec. 10, 1978 Sept. 18, 1977 Dec. 8, 1974 Oct. 17, 1971	At Seattle Seahawks 0-58 Seattle Seahawks 0-38 At Kansas City Chiefs 0-49 At New England Patriots 0-31 At Cleveland Browns 0-32 Minnesota Vikings 0-28 At Washington 0-34 At Washington 0-31 Denver Broncos 0-37 At Tampa Bay Buccaneers 0-16 At Washington 0-28 At Philadelphia Eagles 0-38 At Washington 0-28 At Philadelphia Eagles 0-38 At Washington 0-21 At N.Y. Giants 0-21 At N.Y. Giants 0-17 At Denver Broncos 0-7 At New Orleans Saints 0-14 At Washington 0-20	Oct. 4, 1936 Sept. 28, 1936 Dec. 8, 1935 Oct. 28, 1934 Oct. 21, 1934 Oct. 14, 1934 Sept. 30, 1934 Dec. 3, 1933 Nov. 19, 1933 Oct. 29, 1933 Oct. 22, 1933 Nov. 24, 1932 Nov. 13, 1932 Oct. 9, 1932 Nov. 27, 1930 Oct. 5, 1930 Sept. 21, 1930 Nov. 17, 1929	At Green Bay Packers At Detroit Lions Chicago Bears At Boston At Green Bay Packers At Chicago Bears At Detroit Lions Boston Brooklyn Dodgers At Brooklyn Dodgers At Boston At Chicago Bears At Hrooklyn Dodgers At Brooklyn Spartans At Green Bay Packers Green Bay Packers	0-24 0-39 0-13 0-9 0-15 0-20 0-6 0-7 0-7 0-3 0-7 0-3 0-9 0-6 0-6 0-0				
Dec. 9, 2012 Sept. 14, 2003 Dec. 1, 2002 Sept. 15, 1996 Sept. 18, 1994 Oct. 27, 1991 Sept. 15, 1991 Sept. 9, 1990 Dec. 17, 1989 Nov. 10, 1985 Jan. 2, 1983 Dec. 20, 1981 Oct. 19, 1980 Sept. 30, 1979 Dec. 10, 1978 Sept. 18, 1977 Dec. 8, 1974	At Seattle Seahawks 0-58 Seattle Seahawks 0-38 At Kansas City Chiefs 0-49 At New England Patriots 0-31 At Cleveland Browns 0-32 Minnesota Vikings 0-28 At Washington 0-34 At Washington 0-31 Denver Broncos 0-37 At Tampa Bay Buccaneers 0-16 At Washington 0-28 At Washington 0-28 At Washington 0-27 At Tampa Bay Buccaneers 0-16 At Washington 0-28 At Washington 0-28 At Hiladelphia Eagles 0-38 At Washington 0-23 At L.A. Rams 0-21 At N.Y. Giants 0-17 At Denver Broncos 0-7 At New Orleans Saints 0-14	Oct. 4, 1936 Sept. 28, 1936 Dec. 8, 1935 Oct. 28, 1934 Oct. 21, 1934 Oct. 14, 1934 Sept. 30, 1933 Nov. 19, 1933 Oct. 29, 1933 Oct. 22, 1933 Nov. 24, 1932 Nov. 13, 1932 Oct. 9, 1932 Nov. 27, 1930 Oct. 5, 1930 Sept. 21, 1930 Nov. 17, 1929	At Green Bay Packers At Detroit Lions Chicago Bears At Boston At Green Bay Packers At Chicago Bears At Detroit Lions Boston Brooklyn Dodgers At Brooklyn Dodgers At Boston At Chicago Bears At Chicago Bears At Chicago Bears At Brooklyn Dodgers At Brooklyn Dodgers At Brooklyn Dodgers At Gricago Bears At Chicago Bears At Chicago Bears At Chicago Bears At Chicago Bears At Chicago Bears At Chicago Bears At Portsmouth Spartans At Green Bay Packers Green Bay Packers At Frankford Yellow Jackets	0-24 0-39 0-13 0-9 0-15 0-20 0-3 0-7 0-10 0-34 0-3 0-0 0-6 0-0 0-14 0-12 0-14				
Dec. 9, 2012 Sept. 14, 2003 Dec. 1, 2002 Sept. 15, 1996 Sept. 18, 1994 Oct. 27, 1991 Sept. 15, 1991 Sept. 19, 1990 Dec. 17, 1989 Nov. 10, 1985 Jan. 2, 1983 Dec. 20, 1981 Oct. 19, 1980 Sept. 30, 1979 Dec. 10, 1978 Sept. 18, 1977 Dec. 8, 1974 Oct. 17, 1971 Nov. 17, 1968 Sept. 23, 1962 Nov. 19, 1961	At Seattle Seahawks 0-58 Seattle Seahawks 0-38 At Kansas City Chiefs 0-49 At New England Patriots 0-31 At Cleveland Browns 0-32 Minnesota Vikings 0-28 At Washington 0-34 At Washington 0-31 Denver Broncos 0-37 At Tampa Bay Buccaneers 0-16 At Washington 0-28 At Whilder 0-28 At Washington 0-21 At Nashington 0-23 At Lampa Bay Buccaneers 0-16 At Washington 0-28 At Washington 0-28 At Philadelphia Eagles 0-38 At Washington 0-21 At N.Y. Giants 0-17 At New Orleans Saints 0-17 At Baltimore Colts 0-27 At Green Bay Packers 0-17 At Baltimore Colts 0-16	Oct. 4, 1936 Sept. 28, 1936 Dec. 8, 1935 Oct. 28, 1934 Oct. 21, 1934 Sept. 30, 1934 Dec. 3, 1933 Nov. 19, 1933 Oct. 29, 1933 Oct. 22, 1933 Nov. 24, 1932 Nov. 13, 1932 Oct. 9, 1932 Nov. 27, 1930 Oct. 5, 1930 Sept. 21, 1930 Nov. 17, 1929 Nov. 2, 1929	At Green Bay Packers At Detroit Lions Chicago Bears At Boston At Green Bay Packers At Chicago Bears At Detroit Lions Boston Brooklyn Dodgers At Brooklyn Dodgers At Brooklyn Dodgers At Brooklyn Dodgers At Chicago Bears At Chicago Bears At Chicago Bears At Green Bay Packers Green Bay Packers At Frankford Yellow Jackets At Chicago Bears	0-24 0-39 0-13 0-9 0-5 0-20 0-6 0-7 0-10 0-3 0-3 0-0 0-6 0-0 0-14 0-12 0-12				
Dec. 9, 2012 Sept. 14, 2003 Dec. 1, 2002 Sept. 15, 1996 Sept. 18, 1994 Oct. 27, 1991 Sept. 15, 1991 Sept. 15, 1991 Sept. 17, 1989 Nov. 10, 1985 Jan. 2, 1983 Dec. 20, 1981 Oct. 19, 1980 Sept. 30, 1979 Dec. 10, 1978 Sept. 18, 1977 Dec. 8, 1974 Oct. 17, 1968 Sept. 23, 1962 Nov. 19, 1961 Dec. 1, 1957	At Seattle Seahawks 0-58 Seattle Seahawks 0-38 At Kansas City Chiefs 0-49 At New England Patriots 0-31 At Cleveland Browns 0-32 Minnesota Vikings 0-28 At Washington 0-34 At Washington 0-31 Denver Broncos 0-37 At Tampa Bay Buccaneers 0-16 At Washington 0-28 At Philadelphia Eagles 0-38 At Washington 0-28 At Philadelphia Eagles 0-38 At Washington 0-28 At Philadelphia Eagles 0-38 At Washington 0-21 At N.Y. Giants 0-21 At N.Y. Giants 0-17 At Denver Broncos 0-7 At New Orleans Saints 0-14 At Washington 0-20 At Baltimore Colts 0-27 At Green Bay Packers 0-17 At Baltimore Colts 0-16 At Cleveland Browns 0-31	Oct. 4, 1936 Sept. 28, 1936 Dec. 8, 1935 Oct. 28, 1934 Oct. 21, 1934 Oct. 14, 1934 Sept. 30, 1933 Nov. 19, 1933 Oct. 29, 1933 Oct. 22, 1933 Nov. 24, 1932 Nov. 13, 1932 Oct. 9, 1932 Nov. 27, 1930 Oct. 5, 1930 Sept. 21, 1930 Nov. 17, 1929	At Green Bay Packers At Detroit Lions Chicago Bears At Boston At Green Bay Packers At Chicago Bears At Detroit Lions Boston Brooklyn Dodgers At Brooklyn Dodgers At Boston At Chicago Bears At Chicago Bears At Chicago Bears At Brooklyn Dodgers At Brooklyn Dodgers At Brooklyn Dodgers At Gricago Bears At Chicago Bears At Chicago Bears At Chicago Bears At Chicago Bears At Chicago Bears At Chicago Bears At Portsmouth Spartans At Green Bay Packers Green Bay Packers At Frankford Yellow Jackets	0-24 0-39 0-13 0-9 0-15 0-20 0-6 0-3 0-7 0-10 0-3 0-3 0-6 0-0 0-6 0-0 0-14 0-12 0-8 0-8 0-12				
Dec. 9, 2012 Sept. 14, 2003 Dec. 1, 2002 Sept. 15, 1996 Sept. 18, 1994 Oct. 27, 1991 Sept. 15, 1991 Sept. 15, 1991 Sept. 19, 1990 Dec. 17, 1989 Nov. 10, 1985 Jan. 2, 1983 Dec. 20, 1981 Oct. 19, 1980 Sept. 30, 1979 Dec. 10, 1978 Sept. 18, 1977 Dec. 8, 1974 Oct. 17, 1971 Nov. 17, 1968 Sept. 23, 1962 Nov. 19, 1961 Dec. 1, 1957 Nov. 20, 1955	At Seattle Seahawks 0-58 Seattle Seahawks 0-38 At Kansas City Chiefs 0-49 At New England Patriots 0-31 At Cleveland Browns 0-32 Minnesota Vikings 0-28 At Washington 0-34 At Washington 0-31 Denver Broncos 0-37 At Tampa Bay Buccaneers 0-16 At Washington 0-28 At Whilder 0-28 At Washington 0-21 At Nashington 0-23 At Lampa Bay Buccaneers 0-16 At Washington 0-28 At Washington 0-28 At Philadelphia Eagles 0-38 At Washington 0-21 At N.Y. Giants 0-17 At New Orleans Saints 0-17 At Baltimore Colts 0-27 At Green Bay Packers 0-17 At Baltimore Colts 0-16	Oct. 4, 1936 Sept. 28, 1936 Dec. 8, 1935 Oct. 28, 1934 Oct. 21, 1934 Oct. 14, 1934 Sept. 30, 1934 Dec. 3, 1933 Nov. 19, 1933 Oct. 29, 1933 Oct. 22, 1933 Nov. 24, 1932 Nov. 13, 1932 Oct. 9, 1932 Nov. 27, 1930 Oct. 5, 1930 Nov. 17, 1929 Nov. 2, 1929 Nov. 2, 1929 Nov. 2, 1929 Nov. 29, 1928 Nov. 25, 1928 Nov. 24, 1929	At Green Bay Packers At Detroit Lions Chicago Bears At Boston At Green Bay Packers At Chicago Bears At Detroit Lions Boston Brooklyn Dodgers At Brooklyn Dodgers At Brooklyn Dodgers At Brooklyn Dodgers At Chicago Bears At Portsmouth Spartans At Green Bay Packers Green Bay Packers At Frankford Yellow Jackets At Chicago Bears At Chicago Bears At Chicago Bears At Hortsmouth Spartans At Green Bay Packers Green Bay Packers At Chicago Bears At Chicago Bears At Chicago Bears At Frankford Yellow Jackets At Chicago Bears At Chicago Bears At Chicago Bears At Chicago Bears At Chicago Bears At Chicago Bears At Chicago Bears At Chicago Bears At Chicago Bears At Chicago Bears At Chicago Bears At Frankford Yellow Jackets	0-24 0-39 0-13 0-9 0-6 0-0 0-6 0-7 0-10 0-34 0-3 0-0 0-14 0-12 0-8 0-0 0-12 0-19				
Dec. 9, 2012 Sept. 14, 2003 Dec. 1, 2002 Sept. 15, 1996 Sept. 18, 1994 Oct. 27, 1991 Sept. 15, 1991 Sept. 15, 1991 Sept. 15, 1991 Sept. 19, 1990 Dec. 17, 1989 Nov. 10, 1985 Jan. 2, 1983 Dec. 20, 1981 Oct. 19, 1980 Sept. 30, 1979 Dec. 10, 1978 Sept. 18, 1977 Dec. 8, 1974 Oct. 17, 1968 Sept. 23, 1962 Nov. 19, 1961 Dec. 1, 1957 Nov. 20, 1955 Oct. 16, 1955 Nov. 21, 1953	At Seattle Seahawks 0-58 Seattle Seahawks 0-38 At Kansas City Chiefs 0-49 At New England Patriots 0-31 At Cleveland Browns 0-32 Minnesota Vikings 0-28 At Washington 0-34 At Washington 0-31 Denver Broncos 0-37 At Tampa Bay Buccaneers 0-16 At Washington 0-28 At Philadelphia Eagles 0-38 At Washington 0-28 At Philadelphia Eagles 0-38 At Washington 0-21 At N.Y. Giants 0-17 At Denver Broncos 0-7 At Denver Broncos 0-7 At Rew Orleans Saints 0-14 At Washington 0-20 At Baltimore Colts 0-27 At Green Bay Packers 0-17 At Baltimore Colts 0-16 At Cleveland Browns 0-31 Washington 0-31 Washington 0-31 Washington 0-31 At N.Y. Giants 0-10 At Philadelphia Eagles 0-38	Oct. 4, 1936 Sept. 28, 1936 Dec. 8, 1935 Oct. 28, 1934 Oct. 21, 1934 Sept. 30, 1934 Dec. 3, 1933 Nov. 19, 1933 Oct. 29, 1933 Oct. 22, 1933 Nov. 24, 1932 Nov. 13, 1932 Oct. 9, 1932 Nov. 27, 1930 Oct. 5, 1930 Sept. 21, 1930 Nov. 17, 1929 Nov. 27, 1929 Nov. 29, 1928 Nov. 29, 1928 Nov. 24, 1929 Oct. 14, 1928	At Green Bay Packers At Detroit Lions Chicago Bears At Boston At Green Bay Packers At Chicago Bears At Detroit Lions Boston Brooklyn Dodgers At Brooklyn Dodgers At Brooklyn Dodgers At Brooklyn Dodgers At Brooklyn Dodgers At Chicago Bears At Chicago Bears At Chicago Bears At Portsmouth Spartans At Green Bay Packers Green Bay Packers At Chicago Bears At Chicago Bears At Chicago Bears At Frankford Yellow Jackets At Chicago Bears	0-24 0-39 0-13 0-9 0-15 0-20 0-6 0-7 0-10 0-34 0-3 0-0 0-14 0-12 0-8 0-0 0-14 0-19 0-19 0-19 0-20				
Dec. 9, 2012 Sept. 14, 2003 Dec. 1, 2002 Sept. 15, 1996 Sept. 18, 1994 Oct. 27, 1991 Sept. 15, 1991 Sept. 15, 1991 Sept. 15, 1991 Sept. 9, 1990 Dec. 17, 1989 Nov. 10, 1985 Jan. 2, 1983 Dec. 20, 1981 Oct. 19, 1980 Sept. 30, 1979 Dec. 10, 1978 Sept. 18, 1977 Dec. 8, 1974 Oct. 17, 1968 Sept. 23, 1962 Nov. 19, 1961 Dec. 1, 1957 Nov. 20, 1955 Oct. 16, 1955 Nov. 21, 1953 Nov. 25, 1951	At Seattle Seahawks 0-58 Seattle Seahawks 0-38 At Kansas City Chiefs 0-49 At New England Patriots 0-31 At Cleveland Browns 0-32 Minnesota Vikings 0-28 At Washington 0-34 At Washington 0-31 Denver Broncos 0-37 At Tampa Bay Buccaneers 0-16 At Washington 0-28 At Philadelphia Eagles 0-38 At Washington 0-28 At Philadelphia Eagles 0-38 At Washington 0-27 At N.Y. Giants 0-17 At Denver Broncos 0-7 At New Orleans Saints 0-17 At Denver Broncos 0-7 At New Orleans Saints 0-14 At Washington 0-20 At Baltimore Colts 0-27 At Green Bay Packers 0-17 At Baltimore Colts 0-31 Washington 0-31 Washington 0-31 Washington 0-31 At N.Y. Giants 0-10 At Philadelphia Eagles 0-38 N.Y. Giants 0-10	Oct. 4, 1936 Sept. 28, 1936 Dec. 8, 1935 Oct. 28, 1934 Oct. 21, 1934 Oct. 14, 1934 Sept. 30, 1934 Dec. 3, 1933 Nov. 19, 1933 Oct. 29, 1933 Nov. 24, 1932 Nov. 13, 1932 Oct. 9, 1932 Nov. 27, 1930 Oct. 5, 1930 Sept. 21, 1930 Nov. 17, 1929 Nov. 2, 1929 Nov. 2, 1929 Nov. 29, 1928 Nov. 29, 1928 Nov. 24, 1929 Oct. 20, 1929 Nov. 29, 1928 Nov. 24, 1929 Oct. 14, 1928 Sept. 23, 1928	At Green Bay Packers At Detroit Lions Chicago Bears At Boston At Green Bay Packers At Chicago Bears At Detroit Lions Boston Brooklyn Dodgers At Brooklyn Dodgers At Brooklyn Dodgers At Brooklyn Dodgers At Brooklyn Dodgers At Chicago Bears At Chicago Bears At Chicago Bears At Green Bay Packers Green Bay Packers Green Bay Packers At Frankford Yellow Jackets At Chicago Bears At Chicago Bears At Chicago Bears At Frankford Yellow Jackets At Chicago Bears At N.Y. Yankees At Frankford Yellow Jackets At Frankford Yellow Jackets At Frankford Yellow Jackets At Frankford Yellow Jackets At Chicago Bears At N.Y. Yankees At Frankford Yellow Jackets At Green Bay Packers Chicago Bears At Ohicago Bears At N.Y. Yankees At Green Bay Packers Chicago Bears Chicago Bears	0-24 0-39 0-13 0-9 0-15 0-20 0-6 0-7 0-10 0-3 0-7 0-10 0-3 0-0 0-14 0-12 0-8 0-0 0-34 0-19 0-19 0-19 0-20 0-14				
Dec. 9, 2012 Sept. 14, 2003 Dec. 1, 2002 Sept. 15, 1996 Sept. 18, 1994 Oct. 27, 1991 Sept. 19, 1990 Dec. 17, 1989 Nov. 10, 1985 Jan. 2, 1983 Dec. 20, 1981 Oct. 19, 1980 Sept. 30, 1979 Dec. 10, 1978 Sept. 18, 1977 Dec. 8, 1974 Oct. 17, 1971 Nov. 17, 1968 Sept. 23, 1962 Nov. 19, 1961 Dec. 1, 1957 Nov. 20, 1955 Oct. 16, 1955 Nov. 21, 1953 Nov. 25, 1951 Nov. 11, 1945	At Seattle Seahawks 0-58 Seattle Seahawks 0-38 At Kansas City Chiefs 0-49 At New England Patriots 0-31 At Cleveland Browns 0-32 Minnesota Vikings 0-28 At Washington 0-34 At Washington 0-31 Denver Broncos 0-37 At Tampa Bay Buccaneers 0-16 At Washington 0-28 At Philadelphia Eagles 0-38 At Washington 0-28 At Philadelphia Fagles 0-38 At Washington 0-23 At L.A. Rams 0-21 At N.Y. Giants 0-17 At Denver Broncos 0-7 At New Orleans Saints 0-14 At Washington 0-20 At Baltimore Colts 0-27 At Green Bay Packers 0-17 At Baltimore Colts 0-27 At Baltimore Colts 0-27 At Baltimore Colts 0-17 At Beltimore Colts 0-27 At Seen Bay Packers 0-17 At Blatimore Colts 0-27 At Green Bay Packers 0-17 At Blatimore Colts 0-27 At Green Bay Packers 0-17 At Blatimore Colts 0-20 At Pilladelphia Eagles 0-31 Washington 0-31 At N.Y. Giants 0-10 At Philadelphia Eagles 0-38 N.Y. Giants 0-10 At Pittsburgh Steelers 0-23	Oct. 4, 1936 Sept. 28, 1936 Dec. 8, 1935 Oct. 28, 1934 Oct. 21, 1934 Sept. 30, 1934 Dec. 3, 1933 Nov. 19, 1933 Oct. 29, 1933 Oct. 22, 1933 Nov. 24, 1932 Nov. 13, 1932 Oct. 9, 1932 Nov. 27, 1930 Oct. 5, 1930 Sept. 21, 1930 Nov. 17, 1929 Nov. 27, 1929 Nov. 29, 1928 Nov. 29, 1928 Nov. 24, 1929 Oct. 14, 1928	At Green Bay Packers At Detroit Lions Chicago Bears At Boston At Green Bay Packers At Chicago Bears At Detroit Lions Boston Brooklyn Dodgers At Brooklyn Dodgers At Brooklyn Dodgers At Brooklyn Dodgers At Brooklyn Dodgers At Chicago Bears At Chicago Bears At Chicago Bears At Portsmouth Spartans At Green Bay Packers Green Bay Packers At Chicago Bears At Chicago Bears At Chicago Bears At Frankford Yellow Jackets At Chicago Bears	0-24 0-39 0-13 0-9 0-15 0-20 0-6 0-7 0-10 0-3 0-7 0-10 0-44 0-12 0-8 0-0 0-34 0-19 0-19 0-20 0-15 0-10				
Dec. 9, 2012 Sept. 14, 2003 Dec. 1, 2002 Sept. 15, 1996 Sept. 18, 1994 Oct. 27, 1991 Sept. 15, 1991 Sept. 15, 1991 Sept. 15, 1991 Sept. 9, 1990 Dec. 17, 1989 Nov. 10, 1985 Jan. 2, 1983 Dec. 20, 1981 Oct. 19, 1980 Sept. 30, 1979 Dec. 10, 1978 Sept. 18, 1977 Dec. 8, 1974 Oct. 17, 1968 Sept. 23, 1962 Nov. 19, 1961 Dec. 1, 1957 Nov. 20, 1955 Oct. 16, 1955 Nov. 21, 1953 Nov. 25, 1951	At Seattle Seahawks 0-58 Seattle Seahawks 0-38 At Kansas City Chiefs 0-49 At New England Patriots 0-31 At Cleveland Browns 0-32 Minnesota Vikings 0-28 At Washington 0-34 At Washington 0-31 Denver Broncos 0-37 At Tampa Bay Buccaneers 0-16 At Washington 0-28 At Philadelphia Eagles 0-38 At Washington 0-28 At Philadelphia Eagles 0-38 At Washington 0-27 At N.Y. Giants 0-17 At Denver Broncos 0-7 At New Orleans Saints 0-17 At Denver Broncos 0-7 At New Orleans Saints 0-14 At Washington 0-20 At Baltimore Colts 0-27 At Green Bay Packers 0-17 At Baltimore Colts 0-31 Washington 0-31 Washington 0-31 Washington 0-31 Washington 0-31 At N.Y. Giants 0-10 At Philadelphia Eagles 0-38 N.Y. Giants 0-10	Oct. 4, 1936 Sept. 28, 1936 Dec. 8, 1935 Oct. 28, 1934 Oct. 21, 1934 Sept. 30, 1934 Dec. 3, 1933 Nov. 19, 1933 Oct. 22, 1933 Nov. 24, 1932 Nov. 13, 1932 Oct. 9, 1932 Nov. 27, 1930 Oct. 5, 1930 Sept. 21, 1930 Nov. 17, 1929 Nov. 27, 1930 Nov. 17, 1929 Nov. 29, 1928 Nov. 29, 1928 Nov. 24, 1929 Oct. 20, 1929 Nov. 24, 1929 Nov. 25, 1928 Nov. 24, 1929 Oct. 14, 1928 Sept. 23, 1928 Oct. 16, 1927 Sept. 25, 1927 Nov. 25, 1926	At Green Bay Packers At Detroit Lions Chicago Bears At Boston At Green Bay Packers At Chicago Bears At Detroit Lions Boston Brooklyn Dodgers At Brooklyn Dodgers At Brooklyn Dodgers At Brooklyn Dodgers At Brooklyn Dodgers At Brooklyn Dodgers At Chicago Bears At Chicago Bears At Chicago Bears At Portsmouth Spartans At Green Bay Packers Green Bay Packers At Chicago Bears At Chicago Bears At Chicago Bears At Chicago Bears At Chicago Bears At Chicago Bears At Chicago Bears At Chicago Bears At Chicago Bears At Chicago Bears At Green Bay Packers Chicago Bears At Green Bay Packers Chicago Bears At Green Bay Packers Chicago Bears At Green Bay Packers Chicago Bears At Green Bay Packers Chicago Bears At Chicago Bears At Green Bay Packers Chicago Bears At Chicago Bears	0-24 0-39 0-13 0-9 0-15 0-20 0-6 0-7 0-10 0-34 0-3 0-0 0-14 0-12 0-8 0-0 0-14 0-12 0-8 0-0 0-15 0-13 0-9 0-15 0-13				
Dec. 9, 2012 Sept. 14, 2003 Dec. 1, 2002 Sept. 15, 1996 Sept. 18, 1994 Oct. 27, 1991 Sept. 15, 1991 Sept. 15, 1991 Sept. 15, 1991 Sept. 19, 1990 Dec. 17, 1989 Nov. 10, 1985 Jan. 2, 1983 Dec. 20, 1981 Oct. 19, 1980 Sept. 30, 1979 Dec. 10, 1978 Sept. 18, 1977 Dec. 8, 1974 Oct. 17, 1968 Sept. 23, 1962 Nov. 19, 1961 Dec. 1, 1957 Nov. 20, 1955 Oct. 16, 1955 Nov. 21, 1953 Nov. 25, 1951 Nov. 11, 1945 Oct. 21, 1945 Sept. 23, 1945	At Seattle Seahawks 0-58 Seattle Seahawks 0-38 At Kansas City Chiefs 0-49 At New England Patriots 0-31 At Cleveland Browns 0-32 Minnesota Vikings 0-28 At Washington 0-34 At Washington 0-31 Denver Broncos 0-37 At Tampa Bay Buccaneers 0-16 At Washington 0-28 At Philadelphia Eagles 0-38 At Washington 0-28 At Philadelphia Eagles 0-38 At Washington 0-23 At L.A. Rams 0-21 At N.Y. Giants 0-17 At Denver Broncos 0-7 At New Orleans Saints 0-14 At Washington 0-20 At Baltimore Colts 0-27 At Green Bay Packers 0-17 At Baltimore Colts 0-27 At Baltimore Colts 0-27 At Baltimore Colts 0-27 At Baltimore Colts 0-31 Washington 0-31 Washington 0-31 Washington 0-31 At N.Y. Giants 0-10 At Philadelphia Eagles 0-38 N.Y. Giants 0-10 At Pritsburgh Steelers 0-23 At Detroit Lions 0-26 At Cleveland Rams 0-21 Detroit Lions (at Milwaukee) 0-10	Oct. 4, 1936 Sept. 28, 1936 Dec. 8, 1935 Oct. 28, 1934 Oct. 21, 1934 Sept. 30, 1934 Dec. 3, 1933 Nov. 19, 1933 Oct. 29, 1933 Oct. 22, 1933 Nov. 24, 1932 Nov. 13, 1932 Oct. 9, 1932 Nov. 27, 1930 Oct. 5, 1930 Sept. 21, 1930 Nov. 17, 1929 Nov. 2, 1929 Nov. 2, 1929 Nov. 29, 1928 Nov. 24, 1929 Nov. 29, 1928 Nov. 24, 1929 Nov. 29, 1928 Nov. 24, 1929 Oct. 14, 1928 Sept. 23, 1928 Oct. 16, 1927 Sept. 25, 1927 Nov. 25, 1926 Nov. 11, 1926	At Green Bay Packers At Detroit Lions Chicago Bears At Boston At Green Bay Packers At Chicago Bears At Detroit Lions Boston Brooklyn Dodgers At Brooklyn Dodgers At Brooklyn Dodgers At Brooklyn Dodgers At Brooklyn Dodgers At Brooklyn Dodgers At Chicago Bears At Chicago Bears At Chicago Bears At Chicago Bears At Chicago Bears At Chicago Bears At Chicago Bears At Chicago Bears At Frankford Yellow Jackets At Chicago Bears At N.Y. Yankees At Frankford Yellow Jackets At Green Bay Packers Chicago Bears At N.Y. Yankees At Frankford Yellow Jackets At Green Bay Packers Chicago Bears At Green Bay Packers Chicago Bears At Green Bay Packers Chicago Bears At Green Bay Packers Chicago Bears At Chicago Bears At Chicago Bears At Chicago Bears At Chicago Bears	0-24 0-39 0-13 0-9 0-15 0-20 0-6 0-7 0-10 0-3 0-7 0-10 0-44 0-12 0-8 0-0 0-14 0-19 0-19 0-15 0-13 0-9 0-10 0-10				
Dec. 9, 2012 Sept. 14, 2003 Dec. 1, 2002 Sept. 15, 1996 Sept. 18, 1994 Oct. 27, 1991 Sept. 19, 1990 Dec. 17, 1989 Nov. 10, 1985 Jan. 2, 1983 Dec. 20, 1981 Oct. 19, 1980 Sept. 30, 1979 Dec. 10, 1978 Sept. 18, 1977 Dec. 8, 1974 Oct. 17, 1971 Nov. 17, 1968 Sept. 23, 1962 Nov. 19, 1961 Dec. 1, 1957 Nov. 20, 1955 Oct. 16, 1955 Nov. 21, 1953 Nov. 25, 1951 Nov. 11, 1945 Sept. 30, 1945 Sept. 30, 1945 Sept. 31, 1945 Sept. 31, 1945 Sept. 33, 1945 Sept. 31, 1945 Sept. 31, 1945 Sept. 33, 1945 Sept. 33, 1945 Sept. 33, 1945 Sept. 31, 1945 Sept. 31, 1945 Sept. 33, 1945 Sept. 33, 1945 Sept. 33, 1945 Sept. 23, 1945 Sept. 23, 1945	At Seattle Seahawks 0-58 Seattle Seahawks 0-38 At Kansas City Chiefs 0-49 At New England Patriots 0-31 At Cleveland Browns 0-32 Minnesota Vikings 0-28 At Washington 0-34 At Washington 0-31 Denver Broncos 0-37 At Tampa Bay Buccaneers 0-16 At Washington 0-28 At Philadelphia Eagles 0-38 At Washington 0-28 At Philadelphia Eagles 0-38 At Washington 0-23 At L.A. Rams 0-21 At N.Y. Giants 0-17 At Denver Broncos 0-7 At New Orleans Saints 0-14 At Washington 0-20 At Baltimore Colts 0-27 At Green Bay Packers 0-17 At Baltimore Colts 0-27 At Baltimore Colts 0-27 At Baltimore Colts 0-27 At Seen Bay Packers 0-17 At N.Y. Giants 0-31 Washington 0-31 At N.Y. Giants 0-31 At N.Y. Giants 0-31 At N.Y. Giants 0-31 At N.Y. Giants 0-31 At N.Y. Giants 0-10 At Pittsburgh Steelers 0-23 At Detroit Lions 0-26 At Cleveland Rams 0-21 Detroit Lions (at Milwaukee) 0-10 At Detroit Lions (at Milwaukee) 0-10	Oct. 4, 1936 Sept. 28, 1936 Dec. 8, 1935 Oct. 28, 1934 Oct. 21, 1934 Oct. 14, 1934 Sept. 30, 1934 Dec. 3, 1933 Nov. 19, 1933 Oct. 29, 1933 Nov. 24, 1932 Nov. 13, 1932 Oct. 9, 1932 Nov. 27, 1930 Oct. 5, 1930 Sept. 21, 1930 Nov. 17, 1929 Nov. 27, 1929 Oct. 20, 1929 Nov. 29, 1928 Nov. 29, 1928 Nov. 24, 1929 Oct. 14, 1928 Sept. 23, 1928 Oct. 14, 1927 Sept. 25, 1927 Nov. 25, 1926 Nov. 11, 1926 Nov. 7, 1926	At Green Bay Packers At Detroit Lions Chicago Bears At Boston At Green Bay Packers At Chicago Bears At Detroit Lions Boston Brooklyn Dodgers At Brooklyn Dodgers At Brooklyn Dodgers At Brooklyn Dodgers At Brooklyn Dodgers At Brooklyn Dodgers At Brooklyn Dodgers At Brooklyn Dodgers At Chicago Bears At Chicago Bears At Chicago Bears At Chicago Bears At Chicago Bears At Green Bay Packers Green Bay Packers Green Bay Packers At Frankford Yellow Jackets At Chicago Bears At N.Y. Yankees At Frankford Yellow Jackets At Green Bay Packers Chicago Bears At Green Bay Packers Chicago Bears At Green Bay Packers Chicago Bears At Green Bay Packers Chicago Bears At Chicago Bears At Chicago Bears At Chicago Bears At Chicago Bears At Chicago Bears At Chicago Bears At Chicago Bears At Chicago Bears At Chicago Bears At N.Y. Giants	0-24 0-39 0-13 0-9 0-15 0-20 0-6 0-7 0-10 0-3 0-7 0-10 0-44 0-12 0-8 0-0 0-14 0-12 0-8 0-0 0-15 0-13 0-19 0-19 0-20 0-10				
Dec. 9, 2012 Sept. 14, 2003 Dec. 1, 2002 Sept. 15, 1996 Sept. 18, 1994 Oct. 27, 1991 Sept. 15, 1991 Sept. 19, 1990 Dec. 17, 1989 Nov. 10, 1985 Jan. 2, 1983 Dec. 20, 1981 Oct. 19, 1980 Sept. 30, 1979 Dec. 10, 1978 Sept. 18, 1977 Dec. 8, 1974 Oct. 17, 1971 Nov. 17, 1968 Sept. 23, 1962 Nov. 19, 1961 Dec. 1, 1957 Nov. 20, 1955 Oct. 16, 1955 Nov. 21, 1953 Nov. 25, 1951 Nov. 11, 1945 Sept. 21, 1945 Sept. 23, 1945 Nov. 12, 1944 Nov. 5, 1944	At Seattle Seahawks 0-58 Seattle Seahawks 0-38 At Kansas City Chiefs 0-49 At New England Patriots 0-31 At Cleveland Browns 0-32 Minnesota Vikings 0-28 At Washington 0-31 Denver Broncos 0-37 At Tampa Bay Buccaneers 0-16 At Washington 0-28 At Philadelphia Eagles 0-38 At Washington 0-28 At Washington 0-27 At Tampa Bay Buccaneers 0-16 At Washington 0-28 At Philadelphia Eagles 0-38 At Washington 0-23 At L.A. Rams 0-21 At N.Y. Giants 0-17 At Denver Broncos 0-7 At New Orleans Saints 0-14 At Washington 0-20 At Baltimore Colts 0-27 At Green Bay Packers 0-17 At Baltimore Colts 0-27 At Green Bay Packers 0-17 At Baltimore Colts 0-27 At Green Bay Packers 0-17 At Baltimore Colts 0-27 At Green Bay Packers 0-17 At Baltimore Colts 0-27 At Green Bay Packers 0-17 At Baltimore Colts 0-31 At N.Y. Giants 0-31 At N.Y. Giants 0-10 At Phitsburgh Steelers 0-23 At Detroit Lions 0-26 At Cleveland Rams 0-21 Detroit Lions (at Milwaukee) 0-10 At Petroit Lions (at Milwaukee) 0-10 Detroit Lions (at Pittsburgh) 0-27	Oct. 4, 1936 Sept. 28, 1936 Dec. 8, 1935 Oct. 28, 1934 Oct. 21, 1934 Sept. 30, 1934 Dec. 3, 1933 Nov. 19, 1933 Oct. 29, 1933 Oct. 22, 1933 Nov. 24, 1932 Nov. 13, 1932 Oct. 9, 1932 Nov. 27, 1930 Oct. 5, 1930 Sept. 21, 1930 Nov. 17, 1929 Nov. 2, 1929 Nov. 2, 1929 Nov. 29, 1928 Nov. 24, 1929 Nov. 29, 1928 Nov. 24, 1929 Nov. 29, 1928 Nov. 24, 1929 Oct. 14, 1928 Sept. 23, 1928 Oct. 16, 1927 Sept. 25, 1927 Nov. 25, 1926 Nov. 11, 1926	At Green Bay Packers At Detroit Lions Chicago Bears At Boston At Green Bay Packers At Chicago Bears At Detroit Lions Boston Brooklyn Dodgers At Brooklyn Dodgers At Brooklyn Dodgers At Brooklyn Dodgers At Brooklyn Dodgers At Brooklyn Dodgers At Chicago Bears At Chicago Bears At Chicago Bears At Chicago Bears At Chicago Bears At Chicago Bears At Chicago Bears At Chicago Bears At Frankford Yellow Jackets At Chicago Bears At N.Y. Yankees At Frankford Yellow Jackets At Green Bay Packers Chicago Bears At N.Y. Yankees At Frankford Yellow Jackets At Green Bay Packers Chicago Bears At Green Bay Packers Chicago Bears At Green Bay Packers Chicago Bears At Green Bay Packers Chicago Bears At Chicago Bears At Chicago Bears At Chicago Bears At Chicago Bears	0-24 0-39 0-13 0-9 0-15 0-20 0-6 0-0 0-3 0-7 0-10 0-34 0-3 0-0 0-14 0-12 0-8 0-0 0-19 0-19 0-20 0-15 0-13 0-9 0-0 0-10 0-10 0-10 0-10 0-20 0-10 0-10 0-20 0-10 0-20 0-10 0-20 0-10 0-20 0-10 0-20 0-10 0-20 0-3				
Dec. 9, 2012 Sept. 14, 2003 Dec. 1, 2002 Sept. 15, 1996 Sept. 18, 1994 Oct. 27, 1991 Sept. 19, 1990 Dec. 17, 1989 Nov. 10, 1985 Jan. 2, 1983 Dec. 20, 1981 Oct. 19, 1980 Sept. 30, 1979 Dec. 10, 1978 Sept. 18, 1977 Dec. 8, 1974 Oct. 17, 1971 Nov. 17, 1968 Sept. 23, 1962 Nov. 19, 1961 Dec. 1, 1957 Nov. 20, 1955 Oct. 16, 1955 Nov. 21, 1953 Nov. 25, 1951 Nov. 11, 1945 Sept. 30, 1945 Sept. 30, 1945 Sept. 31, 1945 Sept. 31, 1945 Sept. 33, 1945 Sept. 31, 1945 Sept. 31, 1945 Sept. 33, 1945 Sept. 33, 1945 Sept. 33, 1945 Sept. 31, 1945 Sept. 31, 1945 Sept. 33, 1945 Sept. 33, 1945 Sept. 33, 1945 Sept. 23, 1945 Sept. 23, 1945	At Seattle Seahawks 0-58 Seattle Seahawks 0-38 At Kansas City Chiefs 0-49 At New England Patriots 0-31 At Cleveland Browns 0-32 Minnesota Vikings 0-28 At Washington 0-34 At Washington 0-31 Denver Broncos 0-37 At Tampa Bay Buccaneers 0-16 At Washington 0-28 At Philadelphia Eagles 0-38 At Washington 0-28 At Philadelphia Eagles 0-38 At Washington 0-23 At L.A. Rams 0-21 At N.Y. Giants 0-17 At Denver Broncos 0-7 At New Orleans Saints 0-14 At Washington 0-20 At Baltimore Colts 0-27 At Green Bay Packers 0-17 At Baltimore Colts 0-27 At Baltimore Colts 0-27 At Baltimore Colts 0-27 At Seen Bay Packers 0-17 At N.Y. Giants 0-31 Washington 0-31 At N.Y. Giants 0-31 At N.Y. Giants 0-31 At N.Y. Giants 0-31 At N.Y. Giants 0-31 At N.Y. Giants 0-10 At Pittsburgh Steelers 0-23 At Detroit Lions 0-26 At Cleveland Rams 0-21 Detroit Lions (at Milwaukee) 0-10 At Detroit Lions (at Milwaukee) 0-10	Oct. 4, 1936 Sept. 28, 1936 Dec. 8, 1935 Oct. 28, 1934 Oct. 21, 1934 Sept. 30, 1934 Dec. 3, 1933 Nov. 19, 1933 Oct. 29, 1933 Nov. 24, 1932 Nov. 13, 1932 Oct. 9, 1932 Nov. 27, 1930 Oct. 5, 1930 Sept. 21, 1930 Nov. 17, 1929 Nov. 2, 1929 Nov. 2, 1929 Nov. 29, 1928 Nov. 29, 1928 Nov. 29, 1928 Nov. 24, 1929 Nov. 29, 1928 Nov. 24, 1929 Nov. 29, 1928 Nov. 24, 1929 Nov. 29, 1928 Nov. 24, 1929 Nov. 21, 1928 Nov. 24, 1929 Nov. 25, 1928 Nov. 25, 1926 Nov. 11, 1926 Nov. 7, 1926 Oct. 31, 1926 Oct. 31, 1926 Oct. 17, 1926 Nov. 26, 1935	At Green Bay Packers At Detroit Lions Chicago Bears At Boston At Green Bay Packers At Chicago Bears At Detroit Lions Boston Brooklyn Dodgers At Brooklyn Dodgers At Brooklyn Dodgers At Brooklyn Dodgers At Brooklyn Dodgers At Brooklyn Dodgers At Chicago Bears At Chicago Bears At Chicago Bears At Chicago Bears At Portsmouth Spartans At Green Bay Packers Green Bay Packers At Frankford Yellow Jackets At Chicago Bears At N.Y. Yankees At Frankford Yellow Jackets At Green Bay Packers Chicago Bears At N.Y. Yankees At Green Bay Packers Chicago Bears At Chicago Bears At Chicago Bears At Chicago Bears At Chicago Bears At Chicago Bears At Chicago Bears At Chicago Bears At Chicago Bears At Chicago Bears At Chicago Bears At Chicago Bears At Chicago Bears At Chicago Bears At Chicago Bears At Chicago Bears At Chicago Bears At Chicago Bears At Chicago Bears At Chicago Bears	0-24 0-39 0-13 0-9 0-15 0-20 0-6 0-7 0-10 0-3 0-7 0-10 0-44 0-12 0-8 0-0 0-14 0-19 0-19 0-19 0-10				
Dec. 9, 2012 Sept. 14, 2003 Dec. 1, 2002 Sept. 15, 1996 Sept. 18, 1994 Oct. 27, 1991 Sept. 15, 1991 Sept. 19, 1990 Dec. 17, 1989 Nov. 10, 1985 Jan. 2, 1983 Dec. 20, 1981 Oct. 19, 1980 Sept. 30, 1979 Dec. 10, 1978 Sept. 18, 1977 Dec. 8, 1974 Oct. 17, 1971 Nov. 17, 1968 Sept. 23, 1962 Nov. 19, 1961 Dec. 1, 1957 Nov. 20, 1955 Oct. 16, 1955 Nov. 21, 1953 Nov. 25, 1951 Nov. 11, 1945 Sept. 30, 1945 Sept. 30, 1945 Sept. 31, 1945 Sept. 31, 1945 Sept. 31, 1945 Nov. 12, 1944 Nov. 5, 1944 Nov. 5, 1944 Nov. 5, 1944 Nov. 7, 1943 Oct. 17, 1943	At Seattle Seahawks 0-58 Seattle Seahawks 0-38 At Kansas City Chiefs 0-49 At New England Patriots 0-31 At Cleveland Browns 0-32 Minnesota Vikings 0-28 At Washington 0-34 At Washington 0-31 Denver Broncos 0-37 At Tampa Bay Buccaneers 0-16 At Washington 0-28 At Philadelphia Eagles 0-38 At Washington 0-28 At Philadelphia Eagles 0-38 At Washington 0-23 At L.A. Rams 0-21 At N.Y. Giants 0-17 At Denver Broncos 0-7 At New Orleans Saints 0-14 At Washington 0-20 At Baltimore Colts 0-27 At Green Bay Packers 0-17 At Baltimore Colts 0-27 At Green Bay Packers 0-17 At Beltimore Colts 0-27 At Revel Browns 0-31 At N.Y. Giants 0-10 At Philadelphia Eagles 0-38 N.Y. Giants 0-10 At Philadelphia Eagles 0-33 At Devel Baltimore Colts 0-26 At Cleveland Browns 0-31 At N.Y. Giants 0-10 At Phitsburgh Steelers 0-23 At Detroit Lions 0-26 At Cleveland Rams 0-21 Detroit Lions (at Milwaukee) 0-10 At Detroit Lions (at Milwaukee) 0-10 At Detroit Lions (at Pittsburgh) 0-27 At N.Y. Giants 0-23 At Brooklyn Dodgers 0-7 Detroit Lions (at Buffalo) 0-7	Oct. 4, 1936 Sept. 28, 1936 Dec. 8, 1935 Oct. 28, 1934 Oct. 21, 1934 Oct. 14, 1934 Sept. 30, 1934 Dec. 3, 1933 Nov. 19, 1933 Oct. 29, 1933 Nov. 24, 1932 Nov. 21, 1930 Oct. 5, 1930 Sept. 21, 1930 Nov. 17, 1929 Nov. 27, 1929 Oct. 20, 1929 Nov. 29, 1928 Nov. 29, 1928 Nov. 29, 1928 Nov. 24, 1929 Oct. 14, 1928 Sept. 23, 1928 Oct. 14, 1928 Oct. 16, 1927 Sept. 25, 1927 Nov. 25, 1926 Nov. 11, 1926 Oct. 31, 1926 Oct. 31, 1926 Oct. 31, 1926 Oct. 17, 1926 Nov. 7, 1926 Oct. 17, 1926 Nov. 26, 1935 Nov. 26, 1935 Nov. 27, 1924	At Green Bay Packers At Detroit Lions Chicago Bears At Boston At Green Bay Packers At Chicago Bears At Detroit Lions Boston Brooklyn Dodgers At Brooklyn Dodgers At Brooklyn Dodgers At Brooklyn Dodgers At Brooklyn Dodgers At Brooklyn Dodgers At Brooklyn Dodgers At Chicago Bears At Chicago Bears At Chicago Bears At Chicago Bears At Chicago Bears At Chicago Bears At Chicago Bears At Chicago Bears At Chicago Bears At Frankford Yellow Jackets At Frankford Yellow Jackets At Chicago Bears At N.Y. Yankees At Frankford Yellow Jackets At Green Bay Packers Chicago Bears At Chicago Bears At Chicago Bears At Chicago Bears At Chicago Bears At Chicago Bears At Chicago Bears At Chicago Bears At Chicago Bears At Chicago Bears At N.Y. Giants Green Bay Packers At Chicago Bears At Chicago Bears At Chicago Bears At Chicago Bears At Chicago Bears At Chicago Bears At Chicago Bears At Chicago Bears At Chicago Bears At Chicago Bears At Chicago Bears At Chicago Bears At Chicago Bears At Chicago Bears	0-24 0-39 0-13 0-9 0-15 0-20 0-6 0-7 0-10 0-3 0-7 0-10 0-44 0-12 0-8 0-0 0-14 0-19 0-19 0-19 0-19 0-10 0-10 0-10 0-10 0-10 0-10 0-10 0-10 0-10 0-10 0-10 0-10 0-10 0-10 0-10 0-10 0-10 0-10 0-20 0-3				
Dec. 9, 2012 Sept. 14, 2003 Dec. 1, 2002 Sept. 15, 1996 Sept. 18, 1994 Oct. 27, 1991 Sept. 15, 1991 Sept. 15, 1991 Sept. 15, 1991 Sept. 15, 1991 Sept. 19, 1990 Dec. 17, 1989 Nov. 10, 1985 Jan. 2, 1983 Dec. 20, 1981 Oct. 19, 1980 Sept. 30, 1979 Dec. 10, 1978 Sept. 18, 1977 Dec. 8, 1974 Oct. 17, 1968 Sept. 23, 1962 Nov. 19, 1961 Dec. 1, 1957 Nov. 20, 1955 Oct. 16, 1955 Nov. 21, 1953 Nov. 25, 1951 Nov. 11, 1945 Sept. 23, 1945 Sept. 23, 1945 Sept. 23, 1945 Nov. 12, 1944 Nov. 7, 1944 Oct. 22, 1944 Nov. 7, 1943 Oct. 17, 1943 Oct. 17, 1943 Oct. 17, 1943 Oct. 17, 1943 Oct. 17, 1943 Oct. 17, 1943 Oct. 17, 1943 Oct. 17, 1943 Oct. 17, 1943 Oct. 17, 1943	At Seattle Seahawks 0-58 Seattle Seahawks 0-38 At Kansas City Chiefs 0-49 At New England Patriots 0-31 At Cleveland Browns 0-32 Minnesota Vikings 0-28 At Washington 0-34 At Washington 0-31 Denver Broncos 0-37 At Tampa Bay Buccaneers 0-16 At Washington 0-28 At Philadelphia Eagles 0-38 At Washington 0-28 At Philadelphia Eagles 0-38 At Washington 0-21 At N.Y. Giants 0-17 At Denver Broncos 0-77 At Denver Broncos 0-77 At Green Bay Packers 0-17 At Washington 0-20 At Baltimore Colts 0-27 At Green Bay Packers 0-17 At At Hashington 0-31 Washington 0-31 Washington 0-31 Washington 0-31 At N.Y. Giants 0-16 At Cleveland Browns 0-31 Washington 0-31 At N.Y. Giants 0-10 At Philadelphia Eagles 0-38 N.Y. Giants 0-10 At Pritsburgh Steelers 0-23 At Detroit Lions (at Milwaukee) 0-10 At Detroit Lions (at Milwaukee) 0-10 Detroit Lions (at Milwaukee) 0-27 At N.Y. Giants 0-27 At N.Y. Giants 0-27 At N.Y. Giants 0-27 At Detroit Lions (at Milwaukee) 0-10 Detroit Lions (at Milwaukee) 0-10 Detroit Lions (at Pittsburgh) 0-27 At N.Y. Giants 0-23 At Brooklyn Dodgers 0-7 Detroit Lions (at Buffalo) 0-7 Chicago Bears 0-20	Oct. 4, 1936 Sept. 28, 1936 Dec. 8, 1935 Oct. 28, 1934 Oct. 21, 1934 Sept. 30, 1934 Dec. 3, 1933 Nov. 19, 1933 Oct. 22, 1933 Nov. 19, 1932 Nov. 24, 1932 Nov. 13, 1932 Oct. 9, 1932 Nov. 27, 1930 Oct. 5, 1930 Sept. 21, 1930 Nov. 17, 1929 Nov. 27, 1930 Nov. 17, 1929 Nov. 29, 1928 Nov. 29, 1928 Nov. 25, 1928 Nov. 24, 1929 Oct. 14, 1928 Sept. 23, 1928 Oct. 16, 1927 Sept. 25, 1927 Nov. 25, 1926 Nov. 11, 1926 Nov. 7, 1926 Oct. 31, 1926 Oct. 31, 1926 Oct. 31, 1926 Nov. 27, 1924 Nov. 27, 1925 Nov. 27, 1924 Nov. 27, 1926 Nov. 27, 1926 Nov. 27, 1926 Nov. 27, 1926 Nov. 27, 1926 Nov. 27, 1926 Nov. 27, 1926 Nov. 27, 1927 Nov. 27, 1926 Nov. 27, 1926 Nov. 27, 1926 Nov. 27, 1926 Nov. 27, 1926 Nov. 27, 1927 Nov. 27, 1924 Oct. 19, 1924	At Green Bay Packers At Detroit Lions Chicago Bears At Boston At Green Bay Packers At Chicago Bears At Detroit Lions Boston Brooklyn Dodgers At Brooklyn Dodgers At Brooklyn Dodgers At Brooklyn Dodgers At Brooklyn Dodgers At Chicago Bears At Portsmouth Spartans At Green Bay Packers Green Bay Packers At Chicago Bears At Chicago Bears At Portsmouth Spartans At Green Bay Packers Green Bay Packers At Chicago Bears At Chicago Bears At Chicago Bears At Chicago Bears At Chicago Bears At Chicago Bears At Chicago Bears At N.Y. Yankees At Green Bay Packers Chicago Bears At Chicago Bears	0-24 0-39 0-13 0-9 0-15 0-20 0-6 0-0 0-3 0-7 0-10 0-34 0-3 0-0 0-14 0-12 0-8 0-0 0-15 0-13 0-9 0-10				
Dec. 9, 2012 Sept. 14, 2003 Dec. 1, 2002 Sept. 15, 1996 Sept. 18, 1994 Oct. 27, 1991 Sept. 15, 1991 Sept. 19, 1990 Dec. 17, 1989 Nov. 10, 1985 Jan. 2, 1983 Dec. 20, 1981 Oct. 19, 1980 Sept. 30, 1979 Dec. 10, 1978 Sept. 18, 1977 Dec. 8, 1974 Oct. 17, 1971 Nov. 17, 1968 Sept. 23, 1962 Nov. 19, 1961 Dec. 1, 1957 Nov. 20, 1955 Oct. 16, 1955 Nov. 21, 1953 Nov. 25, 1951 Nov. 11, 1945 Sept. 30, 1945 Sept. 30, 1945 Sept. 31, 1945 Sept. 31, 1945 Sept. 31, 1945 Nov. 12, 1944 Nov. 5, 1944 Nov. 5, 1944 Nov. 5, 1944 Nov. 7, 1943 Oct. 17, 1943	At Seattle Seahawks 0-58 Seattle Seahawks 0-38 At Kansas City Chiefs 0-49 At New England Patriots 0-31 At Cleveland Browns 0-32 Minnesota Vikings 0-28 At Washington 0-34 At Washington 0-31 Denver Broncos 0-37 At Tampa Bay Buccaneers 0-16 At Washington 0-28 At Philadelphia Eagles 0-38 At Washington 0-28 At Philadelphia Eagles 0-38 At Washington 0-23 At L.A. Rams 0-21 At N.Y. Giants 0-17 At Denver Broncos 0-7 At New Orleans Saints 0-14 At Washington 0-20 At Baltimore Colts 0-27 At Green Bay Packers 0-17 At Baltimore Colts 0-27 At Green Bay Packers 0-17 At Beltimore Colts 0-27 At Revel Browns 0-31 At N.Y. Giants 0-10 At Philadelphia Eagles 0-38 N.Y. Giants 0-10 At Philadelphia Eagles 0-33 At Devel Baltimore Colts 0-26 At Cleveland Browns 0-31 At N.Y. Giants 0-10 At Phitsburgh Steelers 0-23 At Detroit Lions 0-26 At Cleveland Rams 0-21 Detroit Lions (at Milwaukee) 0-10 At Detroit Lions (at Milwaukee) 0-10 At Detroit Lions (at Pittsburgh) 0-27 At N.Y. Giants 0-23 At Brooklyn Dodgers 0-7 Detroit Lions (at Buffalo) 0-7	Oct. 4, 1936 Sept. 28, 1936 Dec. 8, 1935 Oct. 28, 1934 Oct. 21, 1934 Oct. 14, 1934 Sept. 30, 1934 Dec. 3, 1933 Nov. 19, 1933 Oct. 29, 1933 Nov. 24, 1932 Nov. 21, 1930 Oct. 5, 1930 Sept. 21, 1930 Nov. 17, 1929 Nov. 27, 1929 Oct. 20, 1929 Nov. 29, 1928 Nov. 29, 1928 Nov. 29, 1928 Nov. 24, 1929 Oct. 14, 1928 Sept. 23, 1928 Oct. 14, 1928 Oct. 16, 1927 Sept. 25, 1927 Nov. 25, 1926 Nov. 11, 1926 Oct. 31, 1926 Oct. 31, 1926 Oct. 31, 1926 Oct. 17, 1926 Nov. 7, 1926 Oct. 17, 1926 Nov. 26, 1935 Nov. 26, 1935 Nov. 27, 1924	At Green Bay Packers At Detroit Lions Chicago Bears At Boston At Green Bay Packers At Chicago Bears At Detroit Lions Boston Brooklyn Dodgers At Brooklyn Dodgers At Brooklyn Dodgers At Brooklyn Dodgers At Brooklyn Dodgers At Brooklyn Dodgers At Brooklyn Dodgers At Chicago Bears At Chicago Bears At Chicago Bears At Chicago Bears At Chicago Bears At Chicago Bears At Chicago Bears At Chicago Bears At Chicago Bears At Frankford Yellow Jackets At Frankford Yellow Jackets At Chicago Bears At N.Y. Yankees At Frankford Yellow Jackets At Green Bay Packers Chicago Bears At Chicago Bears At Chicago Bears At Chicago Bears At Chicago Bears At Chicago Bears At Chicago Bears At Chicago Bears At Chicago Bears At Chicago Bears At N.Y. Giants Green Bay Packers At Chicago Bears At Chicago Bears At Chicago Bears At Chicago Bears At Chicago Bears At Chicago Bears At Chicago Bears At Chicago Bears At Chicago Bears At Chicago Bears At Chicago Bears At Chicago Bears At Chicago Bears At Chicago Bears	0-24 0-39 0-13 0-9 0-15 0-20 0-6 0-7 0-10 0-3 0-7 0-10 0-6 0-0 0-14 0-12 0-8 0-0 0-15 0-10 0-10 0-20 0-16 0-0 0-10 0-20 0-34				
Dec. 9, 2012 Sept. 14, 2003 Dec. 1, 2002 Sept. 15, 1996 Sept. 18, 1994 Oct. 27, 1991 Sept. 15, 1991 Sept. 19, 1990 Dec. 17, 1989 Nov. 10, 1985 Jan. 2, 1983 Dec. 20, 1981 Oct. 19, 1980 Sept. 30, 1979 Dec. 10, 1978 Sept. 18, 1977 Dec. 8, 1974 Oct. 17, 1971 Nov. 17, 1968 Sept. 23, 1962 Nov. 19, 1961 Dec. 1, 1957 Nov. 20, 1955 Oct. 16, 1955 Nov. 21, 1953 Nov. 21, 1953 Nov. 25, 1951 Nov. 11, 1945 Sept. 30, 1945 Sept. 13, 1944 Nov. 5, 1944 Nov. 7, 1943 Oct. 10, 1943 Nov. 8, 1942 Sept. 15, 1940 Nov. 5, 1939	At Seattle Seahawks 0-58 Seattle Seahawks 0-38 At Kansas City Chiefs 0-49 At New England Patriots 0-31 At Cleveland Browns 0-32 Minnesota Vikings 0-28 At Washington 0-34 At Washington 0-31 Denver Broncos 0-37 At Tampa Bay Buccaneers 0-16 At Washington 0-28 At Philadelphia Eagles 0-38 At Washington 0-23 At L.A. Rams 0-21 At N.Y. Giants 0-17 At Denver Broncos 0-7 At New Orleans Saints 0-14 At Washington 0-23 At L.A. Rams 0-21 At N.Y. Giants 0-17 At Denver Broncos 0-7 At New Orleans Saints 0-14 At Washington 0-20 At Baltimore Colts 0-27 At Green Bay Packers 0-17 At Baltimore Colts 0-27 At Green Bay Packers 0-17 At Baltimore Colts 0-27 At Green Bay Packers 0-17 At Blatimore Colts 0-27 At Green Bay Packers 0-17 At Blatimore Colts 0-27 At Roy, Giants 0-31 At N.Y. Giants 0-31 At N.Y. Giants 0-31 At N.Y. Giants 0-31 At N.Y. Giants 0-10 At Phitsburgh Steelers 0-23 At Detroit Lions 0-26 At Cleveland Rams 0-21 Detroit Lions (at Milwaukee) 0-10 At Detroit Lions (at Milwaukee) 0-10 At Detroit Lions (at Pittsburgh) 0-27 At N.Y. Giants 0-28 At Brooklyn Dodgers 0-7 Detroit Lions (at Pittsburgh) 0-27 At N.Y. Giants 0-28 Detroit Lions (at Buffalo) 0-7 Chicago Bears 0-20 At Washington 0-28 Detroit Lions (at Buffalo) 0-0 At Cleveland Rams 0-14	Oct. 4, 1936 Sept. 28, 1936 Dec. 8, 1935 Oct. 28, 1934 Oct. 21, 1934 Sept. 30, 1934 Dec. 3, 1933 Nov. 19, 1933 Oct. 29, 1933 Oct. 22, 1933 Nov. 24, 1932 Nov. 13, 1932 Oct. 9, 1932 Nov. 27, 1930 Oct. 5, 1930 Sept. 21, 1930 Nov. 17, 1929 Nov. 27, 1929 Nov. 29, 1929 Nov. 29, 1928 Nov. 29, 1928 Nov. 24, 1929 Oct. 14, 1928 Sept. 23, 1928 Oct. 16, 1927 Sept. 25, 1927 Nov. 25, 1926 Nov. 11, 1926 Nov. 11, 1926 Nov. 17, 1926 Oct. 31, 1926 Oct. 31, 1926 Oct. 31, 1926 Oct. 17, 1926 Nov. 26, 1935 Nov. 27, 1924 Oct. 19, 1924 Nov. 29, 1923 Nov. 19, 1922 Dec. 18, 1921	At Green Bay Packers At Detroit Lions Chicago Bears At Boston At Green Bay Packers At Chicago Bears At Detroit Lions Boston Brooklyn Dodgers At Brooklyn Dodgers At Brooklyn Dodgers At Brooklyn Dodgers At Brooklyn Dodgers At Chicago Bears At Portsmouth Spartans At Chicago Bears At Portsmouth Spartans At Green Bay Packers Green Bay Packers At Frankford Yellow Jackets At Chicago Bears At Chicago Bears At Chicago Bears At Chicago Bears At Chicago Bears At Chicago Bears At Chicago Bears At Chicago Bears At Chicago Bears At Chicago Bears At N.Y. Yankees At Frankford Yellow Jackets At Green Bay Packers Chicago Bears At Chicago Staleys	0-24 0-39 0-13 0-9 0-15 0-20 0-6 0-7 0-10 0-34 0-3 0-6 0-0 0-14 0-12 0-8 0-0 0-19 0-19 0-19 0-10				
Dec. 9, 2012 Sept. 14, 2003 Dec. 1, 2002 Sept. 15, 1996 Sept. 18, 1994 Oct. 27, 1991 Sept. 15, 1991 Sept. 15, 1991 Sept. 15, 1991 Sept. 16, 1991 Sept. 19, 1990 Dec. 17, 1989 Nov. 10, 1985 Jan. 2, 1983 Dec. 20, 1981 Oct. 19, 1980 Sept. 30, 1979 Dec. 10, 1978 Sept. 18, 1977 Dec. 8, 1974 Oct. 17, 1968 Sept. 23, 1962 Nov. 19, 1961 Dec. 1, 1957 Nov. 20, 1955 Oct. 16, 1955 Nov. 21, 1953 Nov. 25, 1951 Nov. 11, 1945 Oct. 21, 1945 Sept. 30, 1945 Sept. 30, 1945 Sept. 30, 1945 Sept. 23, 1945 Nov. 12, 1944 Nov. 5, 1944 Nov. 5, 1944 Oct. 22, 1944 Nov. 7, 1943 Oct. 17, 1943 Oct. 17, 1943 Nov. 8, 1942 Sept. 15, 1940 Nov. 8, 1942 Sept. 15, 1940 Nov. 5, 1939 Oct. 22, 1939	At Seattle Seahawks 0-58 Seattle Seahawks 0-38 At Kansas City Chiefs 0-49 At New England Patriots 0-31 At Cleveland Browns 0-32 Minnesota Vikings 0-28 At Washington 0-31 Denver Broncos 0-37 At Tampa Bay Buccaneers 0-16 At Washington 0-28 At Philadelphia Eagles 0-38 At Washington 0-28 At Philadelphia Eagles 0-38 At Washington 0-21 At N.Y. Giants 0-17 At Denver Broncos 0-7 At New Orleans Saints 0-17 At Denver Broncos 0-7 At New Orleans Saints 0-14 At Washington 0-20 At Baltimore Colts 0-27 At Green Bay Packers 0-17 At Baltimore Colts 0-16 At Cleveland Browns 0-31 Washington 0-31 At N.Y. Giants 0-10 At Philadelphia Eagles 0-38 N.Y. Giants 0-10 At Pittsburgh Steelers 0-31 At N.Y. Giants 0-10 At Pittsburgh Steelers 0-23 At Detroit Lions 0-20 At Baltimore Colts 0-38 N.Y. Giants 0-10 At Pittsburgh Steelers 0-23 At Detroit Lions (at Milwaukee) 0-10 At Detroit Lions (at Milwaukee) 0-10 Detroit Lions (at Milwaukee) 0-10 Detroit Lions (at Buffalo) 0-7 Chicago Bears 0-20 At Washington 0-28 Detroit Lions (at Buffalo) 0-7 Chicago Bears 0-20 At Washington 0-28 Detroit Lions (at Buffalo) 0-0 At Cleveland Rams 0-14 Cleveland Rams 0-14 Cleveland Rams 0-24	Oct. 4, 1936 Sept. 28, 1936 Dec. 8, 1935 Oct. 28, 1934 Oct. 21, 1934 Sept. 30, 1934 Dec. 3, 1933 Nov. 19, 1933 Oct. 22, 1933 Nov. 19, 1933 Oct. 22, 1933 Nov. 24, 1932 Nov. 13, 1932 Oct. 9, 1932 Nov. 27, 1930 Oct. 5, 1930 Sept. 21, 1930 Nov. 17, 1929 Nov. 27, 1930 Nov. 17, 1929 Nov. 29, 1928 Nov. 29, 1928 Nov. 24, 1929 Oct. 14, 1928 Sept. 23, 1928 Oct. 16, 1927 Sept. 25, 1927 Nov. 25, 1926 Nov. 11, 1926 Nov. 7, 1926 Oct. 31, 1926 Oct. 31, 1926 Oct. 31, 1926 Oct. 31, 1926 Oct. 31, 1926 Oct. 31, 1926 Oct. 31, 1926 Oct. 31, 1926 Oct. 31, 1926 Oct. 19, 1924 Nov. 29, 1923 Nov. 19, 1922 Dec. 18, 1921 Dec. 4, 1921	At Green Bay Packers At Detroit Lions Chicago Bears At Boston At Green Bay Packers At Chicago Bears At Detroit Lions Boston Brooklyn Dodgers At Brooklyn Dodgers At Brooklyn Dodgers At Brooklyn Dodgers At Brooklyn Dodgers At Brooklyn Dodgers At Chicago Bears At Protsmouth Spartans At Green Bay Packers Green Bay Packers At Chicago Bears At Chicago Bears At Chicago Bears At Portsmouth Spartans At Green Bay Packers Green Bay Packers At Frankford Yellow Jackets At Chicago Bears At Chicago Bears At Chicago Bears At Chicago Bears At Chicago Bears At Green Bay Packers Chicago Bears At Chicago Staleys Akron Pros.	0-24 0-39 0-13 0-9 0-15 0-20 0-6 0-7 0-10 0-34 0-3 0-9 0-14 0-12 0-8 0-0 0-15 0-13 0-9 0-10 0-10 0-20 0-15 0-10 0-20 0-10 0-20 0-10 0-20 0-10 0-20 0-10 0-20 0-10 0-20 0-10 0-20 0-10 0-20 0-10 0-20 0-10 0-20 0-10 0-20 0-10 0-20 0-10 0-20 0-10 0-20 0-20 0-20 0-3				
Dec. 9, 2012 Sept. 14, 2003 Dec. 1, 2002 Sept. 15, 1996 Sept. 18, 1994 Oct. 27, 1991 Sept. 15, 1991 Sept. 15, 1991 Sept. 15, 1991 Sept. 17, 1989 Nov. 10, 1985 Jan. 2, 1983 Dec. 20, 1981 Oct. 19, 1980 Sept. 30, 1979 Dec. 10, 1978 Sept. 18, 1977 Dec. 8, 1974 Oct. 17, 1968 Sept. 23, 1962 Nov. 19, 1961 Dec. 1, 1957 Nov. 20, 1955 Oct. 16, 1955 Nov. 21, 1953 Nov. 25, 1951 Nov. 11, 1945 Oct. 21, 1945 Sept. 23, 1945 Nov. 12, 1944 Nov. 5, 1944 Nov. 5, 1944 Nov. 5, 1944 Nov. 7, 1943 Oct. 10, 1943 Nov. 8, 1942 Sept. 15, 1940 Nov. 5, 1939 Nov. 6, 1938 Nov. 6, 1938	At Seattle Seahawks 0-58 Seattle Seahawks 0-38 At Kansas City Chiefs 0-49 At New England Patriots 0-31 At Cleveland Browns 0-32 Minnesota Vikings 0-28 At Washington 0-34 At Washington 0-31 Denver Broncos 0-37 At Tampa Bay Buccaneers 0-16 At Washington 0-28 At Philadelphia Eagles 0-38 At Washington 0-28 At Philadelphia Eagles 0-38 At Washington 0-23 At L.A. Rams 0-21 At N.Y. Giants 0-17 At Denver Broncos 0-7 At New Orleans Saints 0-14 At Washington 0-20 At Baltimore Colts 0-27 At Green Bay Packers 0-17 At Baltimore Colts 0-17 At Baltimore Colts 0-27 At Green Bay Packers 0-17 At Baltimore Colts 0-16 At Cleveland Browns 0-31 Washington 0-31 At N.Y. Giants 0-10 At Philadelphia Eagles 0-38 N.Y. Giants 0-10 At Pittsburgh Steelers 0-23 At Detroit Lions 0-26 At Cleveland Rams 0-21 Detroit Lions (at Milwaukee) 0-10 At Detroit Lions (at Milwaukee) 0-10 At Detroit Lions (at Milwaukee) 0-10 At Detroit Lions (at Milwaukee) 0-7 Detroit Lions (at Buffalo) 0-7 Chicago Bears 0-20 At Washington 0-28 Detroit Lions (at Buffalo) 0-7 Chicago Bears 0-20 At Cleveland Rams 0-24 At N.Y. Giants 0-24 At N.Y. Giants 0-24 At N.Y. Giants 0-24 At N.Y. Giants 0-24 At N.Y. Giants 0-24 At N.Y. Giants 0-24 At N.Y. Giants 0-24 At N.Y. Giants 0-24 At N.Y. Giants 0-24 At N.Y. Giants 0-24 At N.Y. Giants 0-24 At N.Y. Giants 0-24	Oct. 4, 1936 Sept. 28, 1936 Dec. 8, 1935 Oct. 28, 1934 Oct. 21, 1934 Oct. 14, 1934 Sept. 30, 1934 Dec. 3, 1933 Nov. 19, 1933 Oct. 22, 1933 Nov. 24, 1932 Nov. 13, 1932 Oct. 9, 1932 Nov. 27, 1930 Oct. 5, 1930 Sept. 21, 1930 Nov. 17, 1929 Nov. 2, 1929 Nov. 29, 1928 Nov. 29, 1928 Nov. 25, 1928 Nov. 24, 1929 Oct. 14, 1928 Sept. 23, 1928 Oct. 16, 1927 Sept. 25, 1927 Nov. 25, 1926 Nov. 11, 1926 Nov. 7, 1926 Oct. 31, 1926 Oct. 31, 1926 Oct. 17, 1926 Nov. 27, 1924 Oct. 19, 1924 Nov. 29, 1923 Nov. 19, 1922 Dec. 18, 1921 Dec. 4, 1921 Dec. 4, 1921 Dec. 4, 1921 Dec. 4, 1921 Dec. 4, 1921 Dec. 4, 1921 Dec. 4, 1921 Dec. 4, 1921 Dec. 4, 1921 Dec. 4, 1921	At Green Bay Packers At Detroit Lions Chicago Bears At Boston At Green Bay Packers At Chicago Bears At Detroit Lions Boston Brooklyn Dodgers At Brooklyn Dodgers At Brooklyn Dodgers At Brooklyn Dodgers At Brooklyn Dodgers At Brooklyn Dodgers At Brooklyn Dodgers At Brooklyn Dodgers At Chicago Bears At Chicago Bears At Brooklyn Dodgers Chicago Bears At Portsmouth Spartans At Green Bay Packers Green Bay Packers At Frankford Yellow Jackets At Chicago Bears At Chicago Bears At Chicago Bears At Chicago Bears At Green Bay Packers Chicago Bears At Green Bay Packers Chicago Bears At Chicago Staleys Akron Pros. Akron Pros.	0-24 0-39 0-13 0-9 0-15 0-20 0-6 0-7 0-10 0-3 0-7 0-10 0-6 0-6 0-0 0-14 0-12 0-8 0-0 0-14 0-12 0-8 0-0 0-14 0-12 0-8 0-0 0-16 0-0 0-17 0-18 0-19 0-19 0-10				
Dec. 9, 2012 Sept. 14, 2003 Dec. 1, 2002 Sept. 15, 1996 Sept. 18, 1994 Oct. 27, 1991 Sept. 15, 1991 Sept. 15, 1991 Sept. 15, 1991 Sept. 16, 1991 Sept. 19, 1990 Dec. 17, 1989 Nov. 10, 1985 Jan. 2, 1983 Dec. 20, 1981 Oct. 19, 1980 Sept. 30, 1979 Dec. 10, 1978 Sept. 18, 1977 Dec. 8, 1974 Oct. 17, 1968 Sept. 23, 1962 Nov. 19, 1961 Dec. 1, 1957 Nov. 20, 1955 Oct. 16, 1955 Nov. 21, 1953 Nov. 25, 1951 Nov. 11, 1945 Oct. 21, 1945 Sept. 30, 1945 Sept. 30, 1945 Sept. 30, 1945 Sept. 23, 1945 Nov. 12, 1944 Nov. 5, 1944 Nov. 5, 1944 Oct. 22, 1944 Nov. 7, 1943 Oct. 17, 1943 Oct. 17, 1943 Nov. 8, 1942 Sept. 15, 1940 Nov. 8, 1942 Sept. 15, 1940 Nov. 5, 1939 Oct. 22, 1939	At Seattle Seahawks 0-58 Seattle Seahawks 0-38 At Kansas City Chiefs 0-49 At New England Patriots 0-31 At Cleveland Browns 0-32 Minnesota Vikings 0-28 At Washington 0-31 Denver Broncos 0-37 At Tampa Bay Buccaneers 0-16 At Washington 0-28 At Philadelphia Eagles 0-38 At Washington 0-28 At Philadelphia Eagles 0-38 At Washington 0-21 At N.Y. Giants 0-17 At Denver Broncos 0-7 At New Orleans Saints 0-17 At Denver Broncos 0-7 At New Orleans Saints 0-14 At Washington 0-20 At Baltimore Colts 0-27 At Green Bay Packers 0-17 At Baltimore Colts 0-16 At Cleveland Browns 0-31 Washington 0-31 At N.Y. Giants 0-10 At Philadelphia Eagles 0-38 N.Y. Giants 0-10 At Pittsburgh Steelers 0-31 At N.Y. Giants 0-10 At Pittsburgh Steelers 0-23 At Detroit Lions 0-20 At Baltimore Colts 0-38 N.Y. Giants 0-10 At Pittsburgh Steelers 0-23 At Detroit Lions (at Milwaukee) 0-10 At Detroit Lions (at Milwaukee) 0-10 Detroit Lions (at Milwaukee) 0-10 Detroit Lions (at Buffalo) 0-7 Chicago Bears 0-20 At Washington 0-28 Detroit Lions (at Buffalo) 0-7 Chicago Bears 0-20 At Washington 0-28 Detroit Lions (at Buffalo) 0-0 At Cleveland Rams 0-14 Cleveland Rams 0-14 Cleveland Rams 0-24	Oct. 4, 1936 Sept. 28, 1936 Dec. 8, 1935 Oct. 28, 1934 Oct. 21, 1934 Sept. 30, 1934 Dec. 3, 1933 Nov. 19, 1933 Oct. 22, 1933 Nov. 19, 1933 Oct. 22, 1933 Nov. 24, 1932 Nov. 13, 1932 Oct. 9, 1932 Nov. 27, 1930 Oct. 5, 1930 Sept. 21, 1930 Nov. 17, 1929 Nov. 27, 1930 Nov. 17, 1929 Nov. 29, 1928 Nov. 29, 1928 Nov. 24, 1929 Oct. 14, 1928 Sept. 23, 1928 Oct. 16, 1927 Sept. 25, 1927 Nov. 25, 1926 Nov. 11, 1926 Nov. 7, 1926 Oct. 31, 1926 Oct. 31, 1926 Oct. 31, 1926 Oct. 31, 1926 Oct. 31, 1926 Oct. 31, 1926 Oct. 31, 1926 Oct. 31, 1926 Oct. 31, 1926 Oct. 19, 1924 Nov. 29, 1923 Nov. 19, 1922 Dec. 18, 1921 Dec. 4, 1921	At Green Bay Packers At Detroit Lions Chicago Bears At Boston At Green Bay Packers At Chicago Bears At Detroit Lions Boston Brooklyn Dodgers At Brooklyn Dodgers At Brooklyn Dodgers At Brooklyn Dodgers At Brooklyn Dodgers At Brooklyn Dodgers At Chicago Bears At Protsmouth Spartans At Green Bay Packers Green Bay Packers At Chicago Bears At Chicago Bears At Chicago Bears At Portsmouth Spartans At Green Bay Packers Green Bay Packers At Frankford Yellow Jackets At Chicago Bears At Chicago Bears At Chicago Bears At Chicago Bears At Chicago Bears At Green Bay Packers Chicago Bears At Chicago Staleys Akron Pros.					

# ALL-TIME TWO-POINT CONVERSIONS

# **ANNUAL RESULTS**

Year Ro	esults	Year	Results	Year	Results
1994	1–3	2003	1-5	2013	1-4
1995	5-6	2004	1-3	2014	2-5
1996	2-2	2005	3-5	2015	0-0
1997	3-3	2006	0-1	2016	1-4
1998	0-0	2007	0-1	2017	1-2
1999	0-1	2008	1-3	2018	1-2
2000	0-5	2009	0-0	2019	3-3
2001	1-1	2010	1-2	2020	0-3
2002	1-2	2011	0-2	2021	0-3
2003	1–5	2012	0-0	Overall	30-70

# **SUCCESSFUL CONVERSIONS**

SUCCESSFUL CONVERSIONS					
Date	Opponent	Play	Outcome, Score		
Oct. 31, 2019	San Francisco	Kenyan Drake pass from Kyler Murray	L, 25-28		
Sept. 15, 2019	pt. 15, 2019 At Baltimore KeeSean Johnson pass from Kyler Murray		L, 17-23		
Sept. 8, 2019	Detroit	Christian Kirk pass from Kyler Murray	T, 27-27		
Dec. 30, 2018	At Seattle	David Johnson run	L, 24-27		
Oct. 28, 2018	San Francisco	Larry Fitzgerald pass from Josh Rosen	W, 18-15		
Nov. 26, 2017	Jacksonville	Larry Fitzgerald pass from Blaine Gabbert	W, 27-24		
Dec. 11, 2016	At Miami	David Johnson pass from Carson Palmer	L, 23-26		
Dec. 7, 2014	Kansas City	John Carlson pass from Drew Stanton	W, 17-14		
Nov. 30, 2014	At Atlanta	Stepfan Taylor run	L, 18-29		
Dec. 22, 2013	At Seattle	Rashard Mendenhall run	W, 17-10		
Nov. 14, 2010	Seattle	Larry Fitzgerald pass from Derek Anderson	L, 18-36		
Sept. 28, 2008	At N.Y. Jets	Edgerrin James run	L, 35-56		
Dec. 4, 2005	At San Francisco	Obafemi Ayanbadejo run	W, 17-10		
Nov. 20, 2005	At St. Louis	Anquan Boldin pass from Kurt Warner	W, 38-28		
Nov. 13, 2005	At Detroit	Obafemi Ayanbadejo run	L, 21-29		
Dec. 12, 2004	San Francisco	Josh McCown run	L (OT), 28-31		
Oct. 2, 2003	Baltimore	Jeff Blake run	L, 18-26		
Sept. 22, 2002	San Diego	Frank Sanders pass from Jake Plummer	L, 15-23		
Dec. 2, 2001	At Oakland	Jake Plummer run	W (OT), 34-31		
Dec. 21, 1997	Atlanta	Jake Plummer run	W, 29-26		
Sept. 28, 1997	At Tampa Bay	Frank Sanders pass from Kent Graham	L, 18-19		
Sept. 7, 1997	Dallas	Rob Moore pass from Kent Graham	W, 25-22		
Nov. 3, 1996	At N.Y. Giants	Boomer Esiason run	L, 8-16		
Sept. 22, 1996	At New Orleans	Rob Moore pass from Kent Graham	W, 28-14		
Dec. 17, 1995	At Philadelphia	Stevie Anderson pass from Dave Krieg	L, 20-21		
Dec. 9, 1995	At San Diego	Stevie Anderson pass from Dave Krieg	L, 25-28		
Nov. 12, 1995	Minnesota	Rob Moore pass from Dave Krieg	L, 24-30		
Oct. 8, 1995	At N.Y. Giants	Frank Sanders pass from Dave Krieg	L, 21-27		
Sept. 17, 1995	At Detroit	Frank Sanders pass from Dave Krieg	W, 20-17		
Dec. 4, 1994	At Houston	Ronald Moore run	W, 30-12		
Note: Two-point conversion rule instituted in NFL in 1994.					

# CARDINALS ALL-TIME OPPONENTS

Akron Indians	Cincinnati Celts	Hammond Pros	Minneanelie Marines	Providence Steam Rollers
Akron Pros	Cincinnati Reds	Houston Oilers	Minneapolis Marines Minneapolis Red Jackets	Racine American Legion
Atlanta Falcons	Cleveland Browns	Houston Texans	Minnesota Vikings	Racine Legion
Baltimore Colts	Cleveland Bulldogs	Indianapolis Colts	Moline Athletics	Racine Tornadoes
Baltimore Ravens	Cleveland Indians	Indianapolis Indians	New England Patriots	Rochester Jeffersons
Battle Creek Maroons	Cleveland Rams	Jacksonville Jaguars	New Orleans Saints	Rock Island Independents
Berkeley Giants	College All-Stars	Kansas City Blues	New York Bulldogs	San Diego Chargers
Boston Braves	Columbus Panhandles	Kansas City Chiefs	New York Giants	San Francisco 49ers
Boston	Columbus Tigers	Kansas City Cowboys	New York Jets	Seattle Seahawks
Boston Yankees	Dallas Cowboys	Kenosha Cardinals	New York Yanks	Southern CA Maroons
Brooklyn Dodgers	Dallas Texans	LaCrosse Lagers	New York Yankees	St. Louis Gunners
Buffalo All-Americans	Dayton Triangles	Lansing Oldsmobile	Newark Bears	St. Louis Rams
Buffalo Bills	Decatur Staleys	Los Angeles Buccaneers	Oakland Raiders	Stanford Braves
Buffalo Bisons	Denver Broncos	Los Angeles Bulldogs	Oorang Indians	Staten Island Stapletons
Camp Polk	Detroit Heralds	Los Angeles Raiders	Orange Tornadoes	Tampa Bay Buccaneers
Canton Bulldogs	Detroit Lions	Los Angeles Chargers	PCFL All-Stars	Tennessee Titans
Carolina Panthers	Duluth Kelleys	Los Angeles Rams	Philadelphia Eagles	Toronto Argonauts
Chicago Bears	Frankford Yellow Jackets	Maplewood Rovers	PhilaPitt. Steagles	Tulsa Oilers
Chicago Staleys	Freeport Lions	Memphis Tigers	Pittsburgh Pirates	Washington Commanders
Chicago Stayms	Gary Elks	Miami Dolphins	Pittsburgh Steelers	Western Army All-Stars
Chicago Tigers	Green Bay Packers	Milwaukee Badgers	Portsmouth Spartans	Wichita Aero Commanders
Cincinnati Bengals	Greensboro Generals	Milwaukee Nighthawks	Pottsville Maroons	Wilkes-Barre Barons

1960-2021		EFENSIVE TOUCHDOWNS	
1960-2021 Date	Opponent	Play	Outcome, Score
an. 9, 2022	Seattle	Zach Allen 16-yard fumble return	L, 30-38
ept. 26, 2021 ct. 14, 2018	At Jacksonville At Minnesota	Byron Murphy, Jr. 29-yard interception return Budda Baker 36-yard fumble return	<u>W, 31-19</u> L, 17-27
ct. 7, 2018	At San Francisco	Josh Bynes 23-yard fumble return	W, 28-18
ec. 24, 2017	N.Y. Giants	Robert Nkemdiche 21-yard fumble return	W, 23-0
ept. 10, 2017 an. 1, 2017	At Detroit At LA Rams	Justin Bethel 82-yard interception return Justin Bethel 66-yard interception return	L, 23-35 W, 44-6
ec. 18, 2016	New Orleans	Calais Campbell 53-yard fumble return	L, 41-48
ept. 18, 2016 ec. 27, 2015	Tampa Bay	Marcus Cooper 60-yard interception return Cory Redding 36-yard fumble return	W, 40-7 W. 38-8
ec. 27, 2015 ec. 27, 2015	Green Bay Green Bay	Jerraud Powers 7-yard fumble return	W, 38-8
ec. 20, 2015	At Philadelphia	Deone Bucannon 39-yard interception return	W, 40-17
ept. 27, 2015 ept. 27, 2015	San Francisco San Francisco	Tyrann Mathieu 33-yard interception return Justin Bethel 21-yard interception return	W, 47-7 W, 47-7
ept. 20, 2015	At Chicago	Tony Jefferson 26-yard interception return	W, 47-7 W, 48-23
ov. 30, 2014	At Atlanta	Rashad Johnson 88-yard interception return	L, 18-29
ov. 9, 2014 ov. 9, 2014	St. Louis St. Louis	Antonio Cromartie 14-yard fumble return Patrick Peterson 30-yard interception return	W, 31-14 W, 31-14
ct. 12, 2014	Washington	Rashad Johnson 28-yard interception return	W, 30-20
ec. 15, 2013	At Tennessee	Antoine Cason 20-yard interception return	W, 37-34 (OT)
ec. 8, 2013 ov. 24, 2013	St. Louis Indianapolis	Karlos Dansby 23-yard interception return Karlos Dansby 22-yard interception return	W, 30-10 W, 40-11
ov. 10, 2013	Houston	Matt Shaughnessy 6-yard fumble return	W, 27-24
ept. 8, 2013	At St. Louis	Dan Williams 2-yard interception return	L, 24-27
ec. 16, 2012 ec. 16, 2012	Detroit	Greg Toler 102-yard interception return Rashad Johnson 53-yard interception return	W, 38-10 W, 38-10
ec. 16, 2012 ept. 23, 2012	Detroit Philadelphia	James Sanders 93-yard fumble return	W, 27-6
ec. 25, 2010	Dallas	Greg Toler 66-yard interception return	W, 27-26
ec. 25, 2010 ct. 31, 2010	Dallas Tampa Bay	Dominique Rodgers-Cromartie 32-yard interception return Gerald Hayes 21-yard fumble return	W, 27-26 L, 35-38
ct. 10, 2010	New Orleans	Dominique Rodgers-Cromartie 28-yard interception return	W, 30-20
ct. 10, 2010	New Orleans	Kerry Rhodes 27-yard fumble return	W, 30-20
ct. 3, 2010 an. 10, 2010	At San Diego Green Bay*	Kerry Rhodes 42-yard fumble return Karlos Dansby 17-yard fumble return in OT	L, 10-41 W, 51-45 (OT)
ct. 11, 2009	Houston	Dominique Rodgers-Cromartie 49-yard interception return	W, 51-45 (01) W, 28-21
an. 3, 2009	Atlanta*	Antrel Rolle 27-yard fumble return	W, 30-24
Jec. 7, 2008 Jec. 7, 2008	St. Louis St. Louis	Dominique Rodgers-Cromartie 99-yard interception return Darnell Dockett 11-yard fumble return	W, 34-10 W, 34-10
lov. 2, 2008	At St. Louis	Antrel Rolle 40-yard interception return	W, 34-10 W, 34-13
ec. 30, 2007	St. Louis	Gerald Hayes 30-yard interception return	W, 48-19
ec. 30, 2007 ec. 2, 2007	St. Louis Cleveland	Antrel Rolle 47-yard interception return Rod Hood 71-yard interception return	W, 48-19 W, 27-21
ov. 18, 2007	At Cincinnati	Antrel Rolle 54-yard interception return	W, 27-21 W, 35-27
ov. 18, 2007	At Cincinnati	Antrel Rolle 55-yard interception return	W, 35-27
lct. 7, 2007 lec. 17, 2006	At St. Louis Denver	Rod Hood 68-yard interception return Antonio Smith 4-yard fumble return	W, 34-31 L, 20-37
lov. 26, 2006	At Minnesota	Adrian Wilson 99-yard fumble return	L, 26-31
ct. 1, 2006	At Atlanta	Adrian Wilson 99-yard interception return	L, 10-32
lec. 24, 2005 lct. 23, 2005	Philadelphia Tennessee	Karlos Dansby 11-yard interception return David Macklin 60-yard interception return	W, 27-21 W, 20-10
ept. 11, 2005	At N.Y. Giants	Karlos Dansby 18-yard interception return	L, 19-42
lov. 7, 2004	At Miami	Duane Starks 41-yard interception return	W, 24-23
ct. 3, 2004 lov. 23, 2003	New Orleans St. Louis	Adrian Wilson 35-yard fumble return	W, 34-10 L, 27-30 (OT)
lov. 3, 2002	St. Louis	Renaldo Hill 70-yard interception return Justin Lucas 35-yard return with lateral from interception	L, 27-30 (01) L, 14-27
ept. 29, 2002	N.Y. Giants	Justin Lucas 38-yard interception return	W, 21-7
an. 6, 2002 lec. 30, 2001	At Washington At Carolina	Adrian Wilson 61-yard interception return	L, 17-20 W, 30-7
ec. 23, 2001	Dallas	Ronald McKinnon 25-yard fumble return Ronald McKinnon 24-yard interception return	W, 30-7 W, 17-10
ov. 18, 2001	Detroit	Fred Wakefield 20-yard interception return	W, 45-38
ct. 7, 2001 lov. 5, 2000	At Philadelphia Washington	Kyle Vanden Bosch 9-yard fumble return Aeneas Williams 103-yard fumble return	W, 21-20 W, 16-15
ec. 5, 1999	Philadelphia	Kwamie Lassiter 78-yard interception return	W, 21-17
ov. 28, 1999	At N.Y. Giants	Eric Swann 42-yard interception return	W, 34-24
ept. 19, 1999 lec. 13, 1998	At Miami At Philadelphia	Rob Fredrickson 34-yard interception return	L, 16-19 W, 20-17
lov. 2, 1997	Philadelphia	Tommy Bennett 70-yard interception return Bernard Wilson 66-yard interception return	W, 20-17 W, 31-21
ct. 12, 1997	N.Y. Giants	Aeneas Williams 30-yard interception return	L, 13-27
ept. 28, 1997 lec. 22, 1996	At Tampa Bay At Philadelphia	Aeneas Williams 42-yard interception return Aeneas Williams 65-yard interception return	L, 18–19 L. 19–29
ec. 15, 1996	Washington	Jamir Miller 26-yard return with lateral from fumble	W, 27-26
ec. 25, 1995	Dallas	Aeneas Williams 48-yard interception return	L, 13-37
ec. 9, 1995 ct. 29, 1995	At San Diego Seattle	Clyde Simmons 25-yard interception return Lorenzo Lynch 72-yard interception return	L, 25-28 W, 20-14
ct. 29, 1995	Seattle	Keith McCants 5-yard fumble return	W, 20-14
ct. 15, 1995	Washington	Aeneas Williams 28-yard interception return	W, 24-20
ov. 27, 1994 ct. 31, 1993	Chicago New Orleans	Keith McCants 46-yard interception return Aeneas Williams 20-yard fumble return	L, 16–19 L, 17–20
ct. 31, 1993	New Orleans	Aeneas Williams 46-yard interception return	L, 17–20 L, 17–20
ept. 5, 1993	At Philadelphia	Lorenzo Lynch 55-yard fumble return	L, 17-23
ov. 15, 1992 ct. 4, 1992	At Atlanta Washington	Robert Massey 46-yard interception return Robert Massey 31-yard interception return	L, 17-20 W, 27-24
ct. 4, 1992	Washington	Robert Massey 41-yard interception return	W, 27-24
ov. 24, 1991	Philadeľphia	Lorenzo Lynch 35-yard intercention return	L, 14-34
ept. 8, 1991 ept. 1, 1991	At Philadelphia At L.A. Rams	Rod Saddler 7-yard fumble return Eric Hill 85-yard fumble return	W, 26-10 W, 24-14
ept. 1, 1991 lec. 9, 1990	At L.A. Kams At Atlanta	Marcus Turner 47-yard interception return	W, 24-14 W, 24-13
ec. 2, 1990	Indianapolis	Marcus Turner 21-yard return with lateral from interception	W, 20-17
ov. 12, 1989	Dallas At Dallas	Tim McDonald 53-yard interception return	W, 24-20 W 10 10
ct. 29, 1989 lec. 10, 1988	At Dallas Philadelphia	Michael Zordich 16-yard interception return E.J. Junior 36-yard fumble return	W, 19-10 L, 17-23
ct. 25, 1988	Washington	Cedric Mack 47-yard fumble return	W, 30-21
ct. 2, 1988	At L.A. Rams	Rod Saddler 16-yard fumble return	W, 41-27
ov. 8, 1987 ct 11 1987	Tampa Bay New Orleans	Niko Noga 23-yard fumble return	W, 31-28 W, 24-19
ct. 11, 1987 ct. 11, 1987	New Orleans	Mark Jackson 77-yard fumble return Leonard Smith 29-yard fumble return	W, 24-19
ct. 4, 1987	At Washington	Peter Noga 60-yard interception return	L, 21-28
ept. 8, 1985	At Cleveland At New England	Lionel Washington 48-yard interception return Thomas Howard 29-yard fumble return	W, 27-24 W, 33-10

Date	Opponent	Play	Outcome, Score
Sept. 16, 1984	At Indianapolis	Leonard Smith 25-yard interception return	W, 34-33
Dec. 11, 1983	At L.A. Raiders	Elois Grooms 40-yard fumble return	W, 34-24
Oct. 24, 1983	N.Y. Giants	Benny Perrin 32-yard fumble return	T, 20–20
Oct. 2, 1983	At Kansas City	Lee Nelson 36-yard fumble return	L, 14-38
Nov. 25, 1981	At Baltimore	Dave Ahrens 14-yard interception return	W, 35-24
Sept. 28, 1980	Philadelphia	Eric Allen 70-yard interception return	W, 24-14
Nov. 4, 1979	Minnesota	Roger Wehrli 9-yard interception return	W, 24-14 W, 37-7
Oct. 28, 1979	Cleveland	Steve Neils 72-yard fumble return	L, 20-38
Sept. 9, 1979	At N.Y. Giants	Mark Arneson 29-yard fumble return	W, 27-14
Oct. 31, 1977	N.Y. Giants	Mike Sensibaugh 79-yard interception return	W, 28-0
Oct. 9, 1977	Dallas	Charlie Davis 36-yard fumble return	L, 24–30
Oct. 3, 1976	N.Y. Giants	Mike Sensibaugh 35-yard interception return	W, 27-21
Nov. 23, 1975	At N.Y. Jets	Norm Thompson 61-yard interception return	W, 37-6
Oct. 27, 1974	Washington	Roger Wehrli 53-yard interception return	W, 23-20
Sept. 29, 1974	Cleveland	Norm Thompson 56-yard interception return	W, 29-7
Sept. 23, 1974 Sept. 22, 1974	At Washington	Ron Yankowski 71-yard fumble return	W, 29-7 W, 17-10
	L.A. Rams		W, 17-10 W, 24-14
Dec. 10, 1972		Norm Thompson 58-yard fumble return	
Nov. 28, 1971	At N.Y. Giants	Larry Stallings 26-yard interception return	W, 24-7
Dec. 20, 1970	At Washington	Chuck Latourette 32-yard fumble return	L, 27–28
Nov. 1, 1970	Houston	Don Parish 41-yard interception return	W, 44-0
Sept. 27, 1970	Washington	Miller Farr 19-yard interception return	W, 27-17
Dec. 21, 1969	At Green Bay	Larry Wilson 88-yard fumble return	L, 28-45
Oct. 19, 1969	Minnesota	Bob Rowe 18-yard interception return	L, 10-27
Sept. 28, 1969	Chicago	Larry Stallings 62-yard fumble return	W, 20-17
Sept. 22, 1968	At San Francisco	Don Brumm 17-yard fumble return	L, 17-35
Oct. 22, 1967	Philadelphia	Pat Fischer 69-yard interception return	W, 48-14
Oct. 31, 1966	Chicago	Larry Wilson 29-yard interception return	W, 24-17
Oct. 2, 1966	At Philadelphia	Jerry Stovall 18-yard interception return	W, 41-10
Oct. 2, 1966	At Philadelphia	Larry Wilson 91-yard interception return	W, 41-10
Dec. 18, 1965	Cleveland	Larry Wilson 95-yard interception return	L, 24–27
Nov. 28, 1965	Philadelphia	Larry Stallings 17-yard fumble return	L, 24–28
Sept. 26, 1965	At Cleveland	Don Brumm 10-yard fumble return	W, 49-13
Dec. 13, 1964	Philadelphia	Jerry Stovall 31-yard interception return	W, 36-24
Nov. 29, 1964	At Pittsburgh	Pat Fischer 49-yard fumble return	W, 21-20
Nov. 22, 1964	At Philadelphia	Larry Wilson 42-yard interception return	W, 38-13
Nov. 8, 1964	Pittsburgh	Dale Meinert 18-yard interception return	W, 34-30
Oct. 18, 1964	Washington	Pat Fischer 39-yard interception return	W, 38-24
0ct. 4, 1964	At Washington	Pat Fischer 33-yard interception return	W, 23-17
Dec. 8, 1963	Philadelphia	Larry Wilson 42-yard fumble return	W, 32-14
Oct. 6, 1963	At Minnesota	John Symank 31-yard interception return	W, 56-14
Sept. 14, 1963	At Dallas	Jimmy Hill 58-yard interception return	W, 34-7
0ct. 28, 1962	At Dallas	Larry Wilson 57-yard interception return	W, 28-24
Dec. 17, 1961	Pittsburgh	Billy Stacy 25-yard fumble return after lateral from Joe Robb	W, 20-0
Nov. 26, 1961	At Pittsburgh	Jerry Norton 47-yard interception return	L, 27–30
Nov. 26, 1961	At Pittsburgh	Jerry Norton 37-yard interception return	L, 27-30
Nov. 5, 1961	At Dallas	Billy Stacy 31-yard interception return	W, 31–17
Nov. 5, 1961	At Dallas	Billy Stacy 34-yard interception return	W, 31-17
Oct. 22, 1961	At Washington	Jimmy Hill 35-yard interception return	W, 24-0
Sept. 17, 1961	At N.Y. Giants	William West fumble recovery in end zone	W, 21-10
Oct. 30, 1960	At N.Y. Giants	Billy Stacy 33-yard fumble return	W, 20-13
* Postseason		J - J	,

#### **SPECIAL TEAMS TOUCHDOWNS** 1960-2021 Opponent At Seattle At Chicago At N.Y. Giants Dec. 30, 2018 Outcome, Score L, 24-27 W, 48-23 Play Dennis Gardeck blocked punt recovery in end zone Sept. 20, 2015 Sept. 14, 2014 Dec. 23, 2012 Nov. 27, 2011 David Johnson 108-yard kickoff return Ted Ginn, Jr. 71-yard punt return Justin Bethel 82-yard return of blocked Adrian Wilson field goal Patrick Peterson 80-yard punt return W, 25-14 Chicago At St. Louis L. 13-28 W, 23-20 Patrick Peterson 99-yard punt return Patrick Peterson 82-yard punt return Nov. 6, 2011 Oct. 30, 2011 W, 19-13 (OT) St. Louis L, 27-30 W. 28-21 At Baltimore Patrick Peterson 82-yard punt return Patrick Peterson 89-yard punt return Michael Adams 30-yard fumble return LaRod Stephens-Howling 96-yard kickoff return LaRod Stephens-Howling 102-yard kickoff return LaRod Stephens-Howling 99-yard kickoff return Antrel Rolle 83-yard return of blocked Calais Campbell field goal Rod Hood 68-yard return of blocked D. Rodgers-Cromartie field goal Monty Beisel three-yard return of Sean Morey blocked punt in OT J.J. Arrington 93-yard kickoff return TD to begin game Steve Breaston 73-yard punt return Sept. 11, 2011 Carolina L, 24-27 (OT) L, 24-27 (OT) Nov. 7, 2010 Nov. 7, 2010 At Minnesota At Minnesota Sept. 26, 2010 Nov. 29, 2009 W, 24-23 L, 17-20 Oakland At Tennessee Sept. 20, 2009 At Jacksonville W, 31–17 L. 14-35 Dec. 14, 2008 Minnesota Oct. 12, 2008 Oct. 12, 2008 W, 30-24 (OT) W, 30-24 (OT) Dallas Dallas Sept. 30, 2007 Nov. 26, 2006 Pittsburgh At Minnesota Steve Breaston 73-yard punt return J.J. Arrington 99-yard kickoff return W, 21-14 L, 26-31 Josh Scobey 100-yard kickoff return MarTay Jenkins 95-yard kickoff return MarTay Jenkins 98-yard kickoff return Tommy Bennett blocked punt recovery in end zone Sept. 28, 2003 At St. Louis L. 13-37 W. 24-13 Sept. 15, 2002 At Seattle Nov. 12, 2000 Sept. 14, 1997 L, 14-31 L, 13-19 At Minnesota At Washington Tommy Bennett Dicked pult recovery in end zone Aeneas Williams 72-yard return of blocked field goal Johnny Bailey 58-yard punt return Vai Sikahema 76-yard punt return Vai Sikahema 60-yard punt return Stump Mitchell 50-yard punt return Stump Mitchell 50-yard punt return Nov. 19, 1995 At Carolina Ĺ, 7-27 Sept. 12, 1993 Dec. 13, 1987 At Washington N.Y. Giants W, 17-10 W 27-24 W, 21-17 Tampa Bay Dec. 21, 1986 Dec. 21, 1986 Sept. 20, 1981 Tampa Bay W, 21-17 Washington L, 10-30 Dec. 7, 1980 Oct. 21, 1979 Nov. 19, 1978 Oct. 13, 1975 Roy Green 57-yard punt return Roy Green 106-yard kickoff return Willard Harrell 70-yard punt return Terry Metcalf 93-yard kickoff return Detroit At Dallas W, 24-23 L, 13-22 W, 27-17 L, 17-27 At Washington At Washington Nov. 2, 1975 Dec. 21, 1975 New England At Detroit Terry Metcalf 69-yard punt return Dwayne Crump 64-yard return of blocked field goal W, 24-17 W, 24-13 Sept. 29, 1974 Sept. 23, 1973 Cleveland Washington Terry Metcalf 94-yard kickoff return Don Shy 97-yard kickoff return W, 29-7 W, 34-27 Norm Thompson 8-yard return of blocked punt George Hoey 103-yard kickoff return Oct. 1, 1972 Nov. 21, 1971 Pittsburgh Philadelphia L, 19-25 L, 20-37 Nov. 16, 1970 Dec. 21, 1969 Sept. 29, 1968 Sept. 25, 1966 At Dallas At Green Bay Johnny Roland 74-yard punt return John Gilliam 100-yard kickoff return W, 38-0 L, 28-45 At New Orleans At Cleveland Chuck Latourette 86-yard punt return Roy Shivers 94-yard kickoff return W, 21-20 W, 34-28 Oct. 2, 1966 Sept. 27, 1964 Oct. 15, 1961 At Philadelphia At San Francisco Johnny Roland 86-yard punt return Jim Burson 68-yard punt return W. 41-10 W, 23-13 Philadelphia Bobby Joe Conrad 73-yard punt return L, 7-20

# CARDINALS QUARTERBACKS

# STARTING QUARTERBACK WON-LOSS (1960-2021)

	. =	000 (1000 =0=1)	
Player Record	Player Record	Player Record	Player Record
Derek Anderson2-7	Stan Gelbaugh0-3	Kevin Kolb6-8	Carson Palmer38-21-1
Pete Beathard2-3	Kent Graham5-10	Dave Kreig4–12	Steve Pisarkiewicz2-2
Steve Beuerlein9-12	Ralph Gugliemi3-2	Charley Johnson36-28-5	Jake Plummer 30-52
Jeff Blake3-10	Shawn Halloran1-1	Matt Leinart7-10	John Roach 4-5-1
Sam Bradford0-3	Max Hall1-2	Ryan Lindley1–5	Josh Rosen 3-10
Dave Brown3-4	Jim Hart87-87-5	Neil Lomax47-53-2	Timm Rosenbach5-15
Stoney Case0-1	King Hill0-1	Mike Loyd0-1	Jay Schroeder5-3
Chris Chandler5-12	Gary Hogeboom5-8	Josh McCown 10-12	John Skelton8-9
Gary Cuozzo1-5	Brian Hoyer0-1	Colt McCoy2-1	Drew Stanton9-4
Boomer Esiason3-5	Buddy Humphrey0-3	Jim McMahon0-1	Cliff Stoudt0-4
Sam Etcheverry5-8	George Izo1-0	Kyler Murray22-23-1	Tom Tupa4-9
Blaine Gabbert2-3	Gary Keithley1-1	John Navarre0-1	Tim Van Galder 1–3–1
Sammy Garza0-1	Shaun King0-2	Terry Nofsinger1–4	Kurt Warner 27–30

# STARTING QUARTERBACKS (1960-2021)

9 I F	KKIINO GOAKIEKBACKS (1300-	202	. 1 /
Year	Quarterbacks	Year	Quarterbacks
2021	Kyler Murray (9-5), Colt McCoy (2-1)	1990	Timm Rosenbach (5–11)
2020	Kyler Murray (8-8)	1989	Gary Hogeboom (5–8), Tom Tupa (0–2), Timm Rosenbach (0–1)
2019	Kyler Murray (5-10-1)	1988	Neil Lomax (7–7), Cliff Stoudt (0–2)
2018	Josh Rosen (3-10), Sam Bradford (0-3)	1987	Neil Lomax (6–6), Shawn Halloran (1–1), Sammy Garza (0–1)
2017	Carson Palmer (3-4), Drew Stanton (3-1), Blaine Gabbert (2-3)	1986	Neil Lomax (4–9–1), Cliff Stoudt (0–2)
2016	Carson Palmer (6-8-1), Drew Stanton (1-0)	1985	Neil Lomax (5–11)
2015	Carson Palmer (13-3)	1984	Neil Lomax (9-7)
2014	Carson Palmer (6-0), Drew Stanton (5-3), Ryan Lindley (0-2)	1983	Neil Lomax (7–6–1), Jim Hart (1–1)
2013	Carson Palmer (10-6)	1982	Neil Lomax (5-4)
2012	John Skelton (1-5), Kevin Kolb (3-2), Ryan Lindley (1-3),	1981	Jim Hart (3–6), Neil Lomax (4–3)
	Brian Hoyer (0-1)	1980	Jim Hart (5–10), Mike Loyd (0–1)
2011	Kevin Kolb (3-6), John Skelton (5-2)	1979	Jim Hart (3–10), Steve Pisarkiewicz (2–1)
2010	Derek Anderson (2-7), John Skelton (2-2), Max Hall (1-2)	1978	Jim Hart (6–9), Steve Pisarkiewicz (0–1)
2009	Kurt Warner (10-5), Matt Leinart (0-1)	1977	Jim Hart (7–7)
2008	Kurt Warner (9–7)	1976	Jim Hart (10-4)
2007	Kurt Warner (5–6), Matt Leinart (3–2)	1975	Jim Hart (11–3)
2006	Matt Leinart (4–7), Kurt Warner (1–4)	1974	Jim Hart (10–4)
2005	Kurt Warner (2–8), Josh McCown (3–3)	1973	Jim Hart (3–8–1), Gary Keithley (1–1)
2004	Josh McCown (6–7), Shaun King (0–2), John Navarre (0–1).	1972	Tim Van Galder (1–3–1), Gary Cuozzo (1–5), Jim Hart (2–1)
2003	Jeff Blake (3-10), Josh McCown (1-2)	1971	Jim Hart (2-6-1), Pete Beathard (2-3)
2002	Jake Plummer (5–11)	1970	Jim Hart (8–5–1)
2001	Jake Plummer (7–9)	1969	Charley Johnson (2–6–1), Jim Hart (2–3)
2000	Jake Plummer (3-11), Dave Brown (0-2)	1968	Jim Hart (8–3–1), Charley Johnson (1–1)
1999	Jake Plummer (3-8), Dave Brown (3-2)	1967	Jim Hart (6–7–1)
1998	Jake Plummer (9-7)	1966	Charley Johnson (7-1-1), Terry Nofsinger (1-4)
1997	Kent Graham (1–5), Stoney Case (0–1), Jake Plummer (3–6)	1965	Charley Johnson (5-6), Buddy Humphre (0-3)
1996	Boomer Esiason (3-5), Kent Graham (4-4)	1964	Charley Johnson (9-3-2)
1995	Dave Krieg (4–12)	1963	Charley Johnson (9–5)
1994	Steve Beuerlein (3–4), Jim McMahon (0–1), Jay Schroeder (5–3)	1962	Sam Etcheverry (1–3), Charley Johnson (3–6–1)
1993	Steve Beuerlein (6–8), Chris Chandler (1–1)	1961	Sam Etcheverry (4–5), Ralph Gugliemi (3–2)
1992	Timm Rosenbach (0-3), Chris Chandler (4-9)	1960	King Hill (1-0), John Roach (4-5-1), George Izo (1-0)
1991	Tom Tupa (4–7), Stan Gelbaugh (0–3), Chris Chandler (0–2)		
	= : : :		

```
Timm Rosenbach (0-3), Chris Chandler (4-9)
Tom Tupa (4-7), Stan Gelbaugh (0-3), Chris Chandler (0-2)

QUARTERBACKS ON ROSTER (1988–2021)

Year
Starter (Games)

Xyler Murray (14), Kott McCoy (3)
Xyler Murray (16)
Suns Rosen (13), Sam Bradford (3)
Sosh Rosen (13), Sam Bradford (3)
Carson Palmer (17), Drew Stanton (1)
Carson Palmer (16)
Drew Stanton (8), Carson Palmer (16)
Carson Palmer (16)
Drew Stanton (8), Carson Palmer (16)
Carson Palmer (16)
Drew Stanton (8), Carson Palmer (16)
Dohn Skelton (6), Ryan Lindley (2)
Carson Palmer (16)
Dohn Skelton (6), Kevin Kolb (5),
Ryan Lindley (4), Brian Hoyer (1)
Revin Kolb (9), John Skelton (7)
Derek Anderson (9), John Skelton (4), Max Hall (3)
Kurt Warmer (16)
Matt Leinart (11), Kurt Warner (5)
Chris Streveler (2), Trace McSorley
Chris Streveler (2), Trace McSorley
Chris Streveler (5), Brett Hundley
Brett Hundley (3), Drew Anderson, *Kyle Sloter
Mike Glenon (2), Charles Kanoff
Matt Barkley, *Mike Bercovici
Zac Dysert
Drew Stanton (7), Matt Barkley
Logan Thomas (2), *Dennis Dixon, *Jeff Mathews
Drew Stanton, Ryan Lindley
None

Richard Bartel (2)
Richard Bartel (2)
Richard Bartel (1)
Brian St. Pierre
Tim Rattay (4), Tim Hasselbeck (1)
John Navarre (1), Shane Boyd
John Navarre (1), Shane Boyd
John Navarre (1), Shane Boyd
John Navarre (1), Shane Boyd
John Navarre (1), Shane Boyd
John Navarre (1), Shane Boyd
John Navarre (1), Shane Boyd
John Navarre (1), Shane Boyd
John Navarre (1), Shane Boyd
John Navarre (1), Shane Revenum
Sherdrick Bonner, Chris Greisen
Chris Greisen (2), *Sean Keenan
Sherdrick Bonner, Chris Greisen (2)
Dave Brown (1), Stoney Case (1), Jake Plummer (9)
Bowe Brown, Chris Greisen
Chris Greisen (2), *Sean Keenan
Sherdrick Bonner, Chris Greisen (2)
Dave Brown (1), Stoney Case (2)
Chris Swartz
Will Furrer, Tony Sacca
Tony Sacca (2), Erik Wilhelm
Craig Kupp (1)
*Craig Kupp (1)
*Craig Kupp (1)
*Craig Kupp (1)
*Craig Kupp (1)
*Craig Kupp (1)
*Craig Kupp (1)
*Craig Kupp (1)
*Craig Kupp (1)
*Craig Kupp (1)
*Craig Kupp (1)
*Craig Kupp (1)
*Craig Kupp (1)
*Craig Kupp (1
                                                                                                                                                                                                                                                                                                                                                                                                                                                                                                                                                                                                                                                                                                                                                                                                                                                                   Matt Barkley, Pinke Bercovic.
Zac Dysert
Drew Stanton (7), Matt Barkley
Logan Thomas (2), *Dennis Dixon, *Jeff Mathews
Drew Stanton, Ryan Lindley
                                                                                                                                                                                                                                                                                                                                                                                                                                                                                                                                                                                                                                                                                                                                                                                                                                                                     Tom Tupa (2)
#Injured Reserve
             1988 Neil Lo
*Practice squad only
```

# PRIME TIME GAMES

# **MONDAY NIGHT FOOTBALL**

Date	Site/Opponent	Result	Att.
Dec. 13, 2021	Los Angeles Rams	L, 30-23	63,999
Oct. 19, 2020	at Dallas	W, 38-10	25,174
Sept. 25, 2017	Dallas	L, 28-17	65,102
Oct. 17, 2016	New York Jets	W, 28-3	64,709
Oct. 26, 2015	Baltimore	W, 26-18	64,722
Sept. 8, 2014	San Diego	W, 18-17	61,292
Oct. 29, 2012	San Francisco	L, 24-3	62,810
Nov. 29, 2010	San Francisco	L, 27–6	63,208
Dec. 14, 2009	at San Francisco	L, 24-9	69,732
Nov. 10, 2008	San Francisco	W, 29-24	64,519
Sept. 10, 2007	at San Francisco	L, 20–17	68,111
Oct. 16, 2006	Chicago	L, 24–23	63,977
Sept. 27, 1999	San Francisco	L, 24-10	70,993
Dec. 25, 1995	Dallas	L, 37–13	72,394
Sept. 12, 1988	Dallas	L, 17-14	67,139
Sept. 29, 1986	Dallas	L, 31-7	49,077
Nov. 4, 1985	Dallas	W, 21-10	49,337
Oct. 7, 1985	at Washington	L, 27–10	53,134
Oct. 24, 1983	New York Giants	T, 20-20	45,530
Nov. 14, 1977	at Dallas	W, 24-17	63,038
Oct. 31, 1977	New York Giants	W, 28-0	50,323
Oct. 25, 1976	at Washington	L, 20-10	48,325
Oct. 13, 1975	at Washington	L, 27–17	54,693
Nov. 11, 1974	Minnesota	L, 28–24	50,183
Nov. 27, 1972	at Miami	L, 31-10	80,010
Nov. 15, 1971	at San Diego	L, 20–17	46,486
Sept. 27, 1971	New York Jets	W, 17-10	50,358
Nov. 16, 1970	at Dallas	W, 38-0	69,232
Overall: 10-17-1 (Home: 7-10-	1; Away: 3–7)		

# SUNDAY-THURSDAY NIGHT FOOTBALL

Date	Site/Opponent	Result	Att.
*0ct. 28, 2021	Green Bay	L, 24-21	63,696
*Nov. 19, 2020	at Seattle	L, 28-21	0
Oct. 25, 2020	Seattle	W, 37-34 (OT)	1,200
*0ct. 31, 2019	San Francisco	L, 28-25	60,986
*0ct. 18, 2018	Denver	L, 45-10	62,359
*Nov. 9, 2017	Seattle	L, 22-16	64,639
Oct. 23, 2016	Seattle	T, 6-6	65,089
*0ct. 6, 2016	at San Francisco	Ŵ, 33-21	70,178
Sept. 11, 2016	New England	L, 23-21	64,864
&Dec. 20, 2015	at Philadelphia	W, 40-17	69,596
*Dec. 10, 2015	Minnesota	W, 23-20	64,784
&Nov. 22, 2015	Cincinnati	W, 34-31	64,745
Nov. 15, 2015	at Seattle	W, 39-32	69,005
Dec. 21, 2014	Seattle	L, 35-6	63,806
*Dec. 11, 2014	at St. Louis	W, 12-6	55,880
*0ct. 17, 2013	Seattle	L. 34-22	61,200
*0ct. 4, 2012	at St. Louis	L, 17-3	54,653
&Dec. 6, 2009	Minnesota	₩. 30–17	64,121
Oct. 25, 2009	at New York Giants	W. 24-17	78,299
Sept. 27, 2009	Indianapolis	L, 31-10	62,692
*Nov. 27, 2008	at Philadelphia	L. 48-20	69,144
**0ct. 2, 2005	San Francisco	Ŵ, 31−14	+103,467
Dec. 15, 2002	at St. Louis	L, 30-28	65,939
Sept. 23, 2001	Denver	L, 38-17	47,239
Nov. 26, 2000	New York Giants	Ĺ, 31–7	38,909
Sept. 10, 2000	Dallas	Ŵ, 32−31	58,303
Dec. 19, 1999	Buffalo	L, 31-21	59,509
Oct. 17, 1999	Washington	L, 24-10	51,789
Sept. 20, 1998	Philadelphia	Ŵ. 17−3	36,717
Sept. 7, 1997	Dallas	W, 25-22 (OT)	70,060
Sept. 8, 1996	Miami	L, 38–10	55,444
*Nov. 30, 1995	New York Giants	L, 10-6	44,246
Sept. 10, 1995	Philadelphia	Ĺ, 31–19	45,004
Oct. 30, 1994	Pittsburgh	W, 20-17 (OT)	65,690
Sept. 11, 1994	New York Giants	L, 20–17	60,066
Sept. 19, 1993	Dallas	Ľ, 17–10	73,025
Sept. 13, 1992	Philadelphia	L, 31–14	42,533
Sept. 22, 1991	Dallas	Ĺ, 17-9	68,814
Sept. 30, 1990	Washington	L, 38–10	49,303
Overall: 14-24-1 (Home:			,



The Cardinals and 49ers made history by playing the NFL's first regular-season game outside the United States. The two teams played at Estadio Azteca in Mexico City in front of 103,467 fans on 10/2/05.



# HOTTEST/COLDEST (1960-2021)

L, 3-0

W, 6-0

at Chicago Bears

Chicago Bears

# **HOTTEST GAMES**

Nov. 29, 1923

Nov. 30, 1922 Overall: 6-15-2

Kickoff Temperature	Opponent, Site	Date	Result
104°	Atlanta, Sun Devil Stadium	Sept. 30, 2001	L, 34-14
103°	Denver, Sun Devil Stadium	Sept. 23, 2001	L, 38-17
102°	Green Bay, Sun Devil Stadium	Sept. 21, 2003	W, 20-13
101°	Dallas, Sun Devil Stadium	Sept. 7, 1997	W, 25-22
101°	Miami, Sun Devil Stadium	Sept. 8, 1996	L, 38-10
100°	San Diego, Sun Devil Stadium	Sept. 22, 2002	L, 23-15
100°	Dallas, Sun Devil Stadium	Sept. 10, 2000	W, 32-31
100°	Philadelphia, Sun Devil Stadium	Sept. 13, 1992	L, 31-14
99°	Philadelphia, Sun Devil Stadium	Sept. 10, 1995	L, 31-19
99°	Dallas, Texas Stadium	Sept. 20, 1992	L, 31-20
98°	Seattle, Sun Devil Stadium	Sept. 14, 2003	L, 38-0
98°	Philadelphia, Sun Devil Stadium	Sept. 20, 1998	W, 17-3
98°	N.Y. Giants, Sun Devil Stadium	Sept. 11, 1994	L, 20-17
98°	Dallas, Sun Devil Stadium	Sept. 12, 1988	L, 17-14
98°	Dallas, Texas Stadium	Sept. 13, 1981	L, 30-17

# **COLDEST GAMES**

Kickoff Temperature	Opponent, Site	Date	Result
10°	Philadelphia, Busch Stadium	Dec. 18, 1983	W, 31-7
14°	Washington, Busch Stadium	Dec. 10, 1977	L, 26-20
15°	Philadelphia, Veterans Stadium	Dec. 24, 1989	L, 14-31
15°	L.A. Rams, Busch Stadium	Dec. 10, 1972	W, 24-14
16°	Dallas, Busch Stadium	Dec. 15, 1963	L, 28-24
17°	Cleveland, Busch Stadium	Dec. 14, 1968	W, 27-16
*20°	At Green Bay, Lambeau Field	Jan. 8, 1983	L, 41-16
20°	At Chicago, Soldier Field	Dec. 16, 1979	L, 42-6
21°	Washington, Busch Stadium	Dec. 21, 1980	L, 31-7
22°	Washington, Busch Stadium	Dec. 12, 1982	L, 12-7
22°	Dallas, Busch Stadium	Dec. 16, 1973	L, 30-3
24°	Washington, Busch Stadium	Dec. 21, 1985	L, 27-16
*Postseason			

13,500

14,000

HEAD COACHES								
			Regular &	l		Regular &	I	
		Coach			oach	Postseason Record		Coach
	1920	Marshall :	Smith 3–2–1	1953-54J	oe Stydah	ar 3-20-1	2018	Steve Wil
	1921-22	John "Pa	ddy" Driscoll .11-6-2	1955-57R	ay Richard	ds 14–21–1	2019	Kliff King
	1923-24	Arnie Hor	ween 13–8–1	1958-61F	rank "Pop'	′ Ivy****15–31–2		
	1925-26	Norm Bar	ry 16–8–2	1961C	huck Druli	s2-0-0	1	
	1927	Guy Chan	berlin 3–7–1		ay Procha	ska	-5-	
	1928	Fred Gilli	es1-5-0		ay Willsey	+	1418	
	1929	Dewey Sc	anlon 6-6-1	1962-65W	ally Lemn	1 27–26–3		
	1930	Ernie Nev	ers 5-6-2	1966-70C	harley Wir	nner 35–30–5		
	1931	LeRoy An	drews* 0-1-0	1971-72B	ob Hollwa	y 8–18–2		U .
	1931	Ernie Nev	ers5-3-0			42–29–1		SP N
			rigny2–6–2			son++ 9–20–0		tying
	1933-34	Paul Schi	ssler 6–15–1			n 2-1-0	7	1 A
			ighton 16-26-4			n39-50-1		
			ers1–10–0			ngs+++ 23-34-1	11	
			nzelman 8–22–3			nann0-5	1	
	1943-45	Phil Hand	ller** 1–29–0	1990–93J	oe Bugel	20–44		
			nzelman 27–10–0			1 12–20	(100)	
	1949		ller 2-4-0	1996-2000V	ince Tobir	1^29-44		The second
		Buddy Pa				nnis^^ 17–40	Kliff I	Kingsbury
			rker 4-1-1	2004-06D	ennis Gre	en 16-32		of the Ari
			y" Lambeau8–16–0			nhunt 49–53		
	1952	.Joe Kuha	rich 4–8–0	2013-17B	ruce Ariar	ıs 50-32-1	Januar	y 8, 2019 <b>.</b>

- \* Resigned after one game in 1931
  \*\* Co-coach with Walt Kiesling of 1944 Card-Pitt. team \*\*\* Co-head coaches for first six games in 1949

  \*\*\*\* Resigned after 12 games in 1961

# **HEAD COACHES**

	Regular &
	ch Postseason Record
1953-54Joe	Stydahar 3–20–1
1955–57Ray	Richards 14–21–1
1958-61Fran	k "Pop" Ivy****15-31-2
1961 Chuc	ck Drulis2-0-0
	Prochaska
	Willsey+
1962-65Wall	y Lemm 27–26–3
1966-70Char	ley Winner35-30-5
	Hollway 8-18-2
	Coryell
	Wilkinson++ 9-20-0
	y Wilson 2–1–0
	Hanifan39-50-1
1986–89Gene	e Stallings+++ 23–34–1
1989Han	k Kuhlmann0-5
	Bugel 20–44
	dy Ryan 12-20
1996–2000 Vinc	e Tobin^29-44
	e McGinnis^^ 17-40
	nis Green 16–32
	Whisenhunt 49–53
2012 17 Drug	o Arianc 50 22 1

- + Co-head coaches for final two games in 1961 ++ Released after 13 games in 1979
- +++ Released after 11 games in 1989
  A Released after seven games in 2000

Regular & 
 Years
 Coach
 Postseason Record

 2018.
 Steve Wilks
 3-13

 2019 Kliff Kingsbury
 24-25-1



Kliff Kingsbury was named head coach of the Arizona Cardinals on

^^ Interim head coach for eight games in 2000; named permanent head coach prior to season finale

Dowhower, Rod..... Offensive Coordinator .................. 1983–84

# **ASSISTANT COACHES (1936-2020)**

A
Achuff, Chris Defensive Line
Asistant Defensive Line
Aiken Ron Defensive Line
Alosi, Pete Asst. Strength & Conditioning 2010–14
Atkins, Bill Defensive Secondary 1980-81 Atkins, Dave Offensive Coordinator 1994-95
Atkins, Dave Offensive Coordinator
Austin, Bill Offensive Line/Running Game
В
Banker, Chuck Offensive Backfield
Special Teams/Defensive Assistant 1983–84 Special Teams
Badovinac, Peter Assistant Wide Receivers 2019
Bell, Kenny Chief of Staff/Offensive Assistant 2022-
Bennett, Leeman Offensive Backs
Bettcher, James Defensive Coordinator
Outside Linebackers 2013–14
Bettis, Tom Defensive Coordinator
Blevins, Anthony Coaching Assistant/Special Teams 2013–17 Blue, Ken Linebackers
Booker, Ronald Defensive Assistant 2021-
Bowles, Todd Defensive Coordinator 2013–14
Braden, Marv Special Teams
Brooks, Dan Special Assignments
Brooks, Larry Defensive Line 2006 Brown, Don Flexibility and Strength 1979–84
Brown, Don Flexibility and Strength
Buckner, Brentson Defensive Line2013–17; 2020-21
Bullen, Charlie Outside Linebackers 2020-
Assistant Linebackers
Burke, Matt Derensive Line
C
Caldwell, Mike Linebackers
Capretta, Ryan Asst. Strength and Conditioning 2003–2005
Carpenter, Lew Offensive Coordinator/Receivers
Caruthers, LeBaron Strength and Conditioning
Cavanaugh Matt Quarterbacks 1995
Champion, Jim Defensive Line
Christophel Rick Tight Ends 2013–17
Champion, Jim         Defensive Line.         1966, 1974–75           Chiurco, Mike         Defensive Asst./Asst. DBs         2015–17           Christophel, Rick         Tight Ends         2013–17           Chryst, Geep         Quarterbacks         1998, 2001–03
Tight Ends/Quality Control 1996-97
Cioffi, Louie         Defensive Backs         2011–12           Clark, Sam         Intern         1991–92
Clements, Tom Pass Game Coordinator/QBs 2019-20
Cochran, Red Offensive Backs 1968–69
Cottrell, TedLinebackers
Defensive Line
D
Daddio, Bill Assistant Coach
Davis, Bill Linebackers
Linebackers/Defensive Coordinator 2007–10 Devlin, Mike Asst. Off. Line/Off. Quality Control 2000–03
Dewell, Billy Ends
Diaz-Infante, David . Offensive Assistant

Quarterbacks and Receivers	13
Drake, Darryl Wide Receivers. 2013–1 Dray, Jim. Offensive Quality Control. 2020-2 Drulis, Chuck Defensive Coordinator/Linebackers 197	21
Detensive Backs 197	/ 1
Defensive Coach	70
Defensive Coach         1962–7           Assistant Coach         1958–6           Defensive Line         1956–5	) I 57
E	
Elliott, Pete Offensive Backfield	8
Evans, Dick Assistant Coach	52
	)9
Fassel, Jim Offensive Coordinator	16
Feldman, Rudy Linebackers	35
Feldman, RudyLinebackers1982-8Feldman, RudyDefensive Line1978-8FitzGerald, JeffLinebackers2001-0	31 13
Quality Control	)()
Fitzsimmons, Devin Assistant Special Teams	1- 18
Foote, Larry         Linebackers         201           Inside Linebackers         2015-1           Ford, Robert         Wide Receivers         200	17
Forzano, Rick Offensive Backs/Game Scouting 1966–6	)4 57
G	
Galbraith, Marty Tight Ends	
Garrett John Quarterbacks 1999–200	nn
Garver, Kevin Wide Receivers. 201 Offensive Asst./Asst. WRs 2013–1 Gibbs, Joe Offensive Backs 1973–7	l8 17
Gibbs, Joe Offensive Backs 1973–7	77
Gilmer, Harry Quarterbacks	32 30
Glick, Fred Defensive Secondary	79
Goldberg, Marshall Assistant Coach/Chief Scout	13 49
Goodwin, HaroldOffensive Coordinator	17
Grimm, Chad Offensive Quality Control 2009–1	12
Glitmer, Harry Quarterbacks 1967–69, 81–8 Quarterbacks and Receivers 1975–8 Glick, Fred Defensive Secondary 1978–7 Godette, Cary Defensive Line Assistant 200 Goldberg, Marshall Assistant Coach/Chief Scout 194 Goodwin, Harold Offensive Coordinator 2013–1 Greene, Joe Defensive Line 1996–200 Grimm, Chad Offensive Quality Control 2009–1 Grimm, Russ Asst. Head Coach/Offensive Line/ Run Game Coordinator 2007–1	12
Grosso, Rob Defensive Quality Control 2019	
H	
Haley, Todd Offensive Coordinator	75
Defensive Line	73
Handler, Phil Line 1946–48, 50–5	1
Assistant Coach	i2 78
Harbison, Charlie Assisant Defensive Backs 201	18
Hargrave, Carl Offensive Consultant	)4 )6
Tight Ends	9-
Assistant Offensive Line 201 Asst. Special Teams/Asst. Tight Ends 2013-1 Henderson, Donnie Defensive Backs 2014 Henke, Ed Player-Coach (Defensive Line) 196	17
Henderson, Donnie Defensive Backs	10 53
Hoener, Pete Offensive Line	)3
Hoener, Pete	36
Hogan, Jordan Bill Bidwill Fellowship/QBs 2020-2 Holcomb, Al. Defensive Coordinator 201	21
Horton, Ray Defensive Coordinator	12

Isbell, Cecil Backfield
J
Jackson, Bobby Running Backs 1992–93 Jamieson, Dick Offensive Coordinator 1985, 1997 Offensive Backfield 1980–84 Jefferson, Shawn Associate Head Coach/Wide Receivers 2022-
Johnson, Don         Sr. Asst./Defensive Line         2021           Johnson, Jim         Defensive Backs         1990–93
Wide Receivers         2021           Johnson, Don         Sr. Asst./Defensive Line         2018           Johnson, Jim         Defensive Backs         1990–93           Defensive Line         1986–89           Jones, Amos         Special Teams Coordinator         2013–17           Jones, Ronnie         Defensive Coordinator         1994–95           Jorge, Ernie         Line         1953–54           Joseph, Vance         Defensive Coordinator         2019-
Keane, Tom Assistant Coach
Lanham, Paul. Special Teams
Marmie, Larry. Defensive Coordinator. 2001–03  Defensive Backs. 1996–2009  Martinez George Running Backs 1998
Marmie, Larry Defensive Coordinator 2001–03 Defensive Backs 1996–2000 Martinez, George Running Backs 1995 Quality Control 1994 Matsko, John Offensive Line 1992–93 Mauck, Carl Offensive Line 1996–97 McCoy, Mike Offensive Line 1996–97 McCoy, Mike Offensive Coordinator 2018 McCray, Randall Assistant Special Teams 2018-19 McGaniel, LeCharls Wide Receivers 1998 McGinnis, Dave Defensive Coordinator 1996–2000 McKinney, Rusty Defensive Assistant 2019 McLaughlin, Leon Special Assistant/Quality Control 1986–88 Special Assistant to the Head Coach 1980–85 Special Assistant 1 1979 McMillan, Ernie Offensive Line 1985
McNulty, John Quarterbacks/Wide Receivers 2009-12 Merritt, Sr., Dave Defensive Backs 2018 Michael, Jason Tight Ends 2018 Miller, Chris Quarterbacks 2009-11 Miller, Mike Wide Receivers/Passing Game Coordinator/ 2007-12
McMillan, Ernie. Offensive Line McMillan, Ernie. Offensive Line McMillan, Ernie. Offensive Line 1986 McNulty, John Quarterbacks/Wide Receivers 2009–12 Merritt, Sr., Dave Defensive Backs. 2018 Michael, Jason Tight Ends 2018 Miller, Chris Quarterbacks 2009–11 Miller, Mike Wide Receivers/Passing Game Coordinator/. 2007–12 Offensive Coordinator Miller, Red. Offensive Line 1966–70 Miller, Red. Offensive Line 1966–70 Miller, Red. Offensive Backs. 2013–16 Mitchell, Stump Running Backs. 2013–16 Modkins, Curtis. Running Backs. 2009 Moore, Mal. Wide Receivers. 1986–89 Moore, Tom Assistant Head Coach/Offense 2013–17 Morris, Buddy Strength & Conditioning 2014 Morriss, Guy Offensive Line Assistant 1994 Muha, Joe Backfield 1954 Murphy, Mike Inside Linebackers/Quality Control 1991–93 Defensive Assistant/Quality Control 1991–93
Natkin, Brian Assistant Offensive Line 2019- Naylor, Mark Assistant Strength & Conditioning 2020- Neal, Dan Offensive Line 1994-95 Nixon, Mike Assistant Coach 1952 Nowaskey, Bob Ends 1954-57, 1956
O'Dea, Kevin. Special Teams 2004–05 Olson, Rich Offensive Coordinator 2001–02
Parker, Buddy Special Assistant
Assistant Coach   1943, 1945–48
1991   1991
Putnam, Duane Offensive Line

Raich, Matt Defensive Assistant/Linebackers 2007–12 Raih, David Wide Receivers 2019-20 Ramsey, Buster Player-Coach (Defense) 1951
Raill, David Wide Receivers
Ramsey Keyin Defensive Racks 2001_02
Ranone Nick Defensive Backs 2013–17
Rapp, Vic Wide Receivers
Ramsey, Wevin Defensive Backs. 2001–02 Rapone, Nick Defensive Backs. 2013–17 Rapp, Vic. Wide Receivers. 1996–2000 Reich, Frank. Wide Receivers. 2012 Renfro, Mel Defensive Backs. 1986–87 Rhome, Jerry Offensive Coordinator 1990–93 Richards, Ray Assistant Coach 1954 Roberts, Al. Special Teams 1994–95 Robertson, Marcus Defensive Backs 2019– Robinson, Tommie Running Backs 2010–12 Rodgers, Jeff Special Teams 1994–95 Rodriguez, Pete Special Teams 1990–93 Rodriguez, Pete Special Teams 1990–93 Rogucki, Bob Strength and Conditioning 1990–2003 Roland, Johnny Running Backs 1997–2003 Roland, Johnny Running Backs 1997–2003 Ross, Kevin Cornerbacks. 2013–17 Rothenbuhler Offensive Quality Control. 2018
Rentro, Mel Detensive Backs
Rhome, Jerry Offensive Coordinator
Roherts Al Special Teams 1994–95
Robertson, Marcus Defensive Backs
Robinson, Tommie Running Backs 2010–12
Rodgers, Jeff Special Teams Coordinator/Asst. Head Coach . 2019-
Special Teams Coordinator2018
Roanguez, Pete Special leams
Roland Johnny Running Backs 1997–2003
Ross, Kevin Cornerbacks
Rothenbuhler Offensive Quality Control 2018
Rothenbuhler Offensive Quality Control. 2018 Rowen, Keith Offensive Coordinator 2005–06 Rutledge, Jeff Quarterbacks 2007–08 Ryan, Rex Linebackers. 1995
Rutledge, Jeft
Nefensive Line 1995
Defensive Line
S
6   5   11   12   13   14   15   15   15   15   15   15   15
Savon James Running Racks 2010-17
Schlinkman, Walt Defensive Backs
Assistant Coach
Senger, Conner Bill Bidwill Fellowship/Quarterbacks 2022-
Sevier, Wayne Special Assignments 1974–75
Sanders, Bob Linebackers 2015–17. Saxon, James Running Backs 2019 Schlinkman, Walt Defensive Backs 1964 Assistant Coach 1959 Senger, Conner Bill Bidwill Fellowship/Quarterbacks 2022- Sevier, Wayne Special Assignments 1974–75 Shipp, Ken Receivers/Game Scouting 1968–70 Shofner, Jim Offensive Coordinator 1986–89 Shroyer, Don Linebackers 1966–69 Defensive Backs 1966
Shrover, Don Linebackers
Offensive Packs 1062
Shumpert, Don Offensive Assistant 2020-
Shumpert, Don . Offensive Assistant
Simpson Jackie Defensive Racks 1073
Simpson, Jackie Defensive Backs
Slowik, Ryan Outside Linebackers/Def. Quality Control
Detensive Asst./Asst. Detensive Backs 2009-14
Smith, Jerry. Special Teams
Solamon Pichard Defensive Packs 2004 06
Spencer, Joe Offensive Line
Spencer, Kevin Special Teams
Stahley, Skip Backfield
Stanley, Jim Defensive Line
Stephens, Vernon Assisant Strength and Conditioning 2018-19
Studer, Ade Assistant/lalent Scout
Assistant Couline Tame Official Assistant
Offensive Coordinator
Spencer, Kevin         Special Teams         2007-12           Stahley, Skip         Backfield         1963           Stanley, Jim         Defensive Line         1995           Stephens, Vernon         Assisant Strength and Conditioning         .2018-19           Stuber, Abe         Assistant/Talent Scout         1958-67           Assistant Coach         1958           Sullivan, Jerry         Offensive Assistant         .2019-21           Offensive Coordinator         .2003           Wide Receivers         .2001-02
Sweeney, Jim Offensive Backfield
Sweeney, Jim Offensive Backfield
Sweeney, Jim. Offensive Backfield. 1979 Swinton II, Derius Assistant Special Teams. 2020  T Thurman, Dennis. Defensive Backs. 1988-89 Thompson, Jerry. Special Teams 1978-79 Thompson, Tommy Backfield 1955 Thomas, Emmitt Receivers 1981-85 Thornton, Bill. Running Backs 1972 Tolbert, Tyke Wide Receivers. 2003 Townsend, Deshea Asst. Defensive Backs 2011-12 Trestman, Marc. Offensive Coordinator 1998-2000
Sweeney, Jim. Offensive Backfield. 1979 Swinton II, Derius Assistant Special Teams. 2020  Thurman, Dennis. Defensive Backs. 1988–89 Thompson, Jerry. Special Teams 1978–79 Thompson, Tommy Backfield 1955 Thomas, Emmitt Receivers 1981–85 Thornton, Bill. Running Backs 1972 Tolbert, Tyke Wide Receivers 2003 Townsend, Deshea Asst. Defensive Backs 2011–12 Trestman, Marc. Offensive Coordinator 1998–2000 Trippi, Charley Offensive Backs 1963–65
Sweeney, Jim. Offensive Backfield. 1979 Swinton II, Derius Assistant Special Teams. 2020  T Thurman, Dennis. Defensive Backs. 1988-89 Thompson, Jerry Special Teams 1978-79 Thompson, Tommy Backfield 1955 Thomas, Emmitt Receivers 1981-85 Thornton, Bill. Running Backs. 1972 Tolbert, Tyke Wide Receivers 2003 Townsend, Deshea Asst. Defensive Backs 2011-12 Trestman, Marc Offensive Coordinator 1998-2000 Trippi, Charley Offensive Backs 1963-65 Assistant Coach 1956-57
Sweeney, Jim. Offensive Backfield. 1979 Swinton II, Derius Assistant Special Teams. 2020  T Thurman, Dennis. Defensive Backs. 1988-89 Thompson, Jerry Special Teams 1978-79 Thompson, Tommy Backfield 1955 Thomas, Emmitt Receivers 1981-85 Thornton, Bill. Running Backs 1972 Tolbert, Tyke Wide Receivers 2003 Townsend, Deshea Asst. Defensive Backs 2011-12 Trestman, Marc Offensive Coordinator 1998-2000 Trippi, Charley Offensive Backs 1963-65 Assistant Coach 1956-57 Turner, Cameron Co-Pass Game Coordinator/Quarterbacks 2022-
Sweeney, Jim. Offensive Backfield. 1979 Swinton II, Derius Assistant Special Teams. 2020  T Thurman, Dennis. Defensive Backs. 1988-89 Thompson, Jerry Special Teams 1978-79 Thompson, Tommy Backfield 1955 Thomas, Emmitt Receivers 1981-85 Thornton, Bill. Running Backs 1972 Tolbert, Tyke Wide Receivers. 2003 Townsend, Deshea Asst. Defensive Backs 2011-12 Trestman, Marc. Offensive Coordinator 1998-2000 Trippi, Charley Offensive Backs 1963-65 Assistant Coach 1956-57 Turner, Cameron Co-Pass Game Coordinator/Quarterbacks 2022-
Sweeney, Jim. Offensive Backfield. 1979 Swinton II, Derius Assistant Special Teams. 2020  T Thurman, Dennis. Defensive Backs. 1988–89 Thompson, Jerry Special Teams 1978–79 Thompson, Tommy Backfield 1955 Thomas, Emmitt Receivers 1981–85 Thornton, Bill. Running Backs. 1972 Tolbert, Tyke Wide Receivers. 2003 Townsend, Deshea Asst. Defensive Backs 2011–12 Trestman, Marc Offensive Coordinator 1998–2000 Trippi, Charley Offensive Backs 1963–65 Assistant Coach 1956–57 Turner, Cameron Co-Pass Game Coordinator/Quarterbacks 2022– Quarterbacks 2021–20 Offensive Asst./Asst. Quarterbacks 2018–20
Sweeney, Jim. Offensive Backfield. 1979 Swinton II, Derius Assistant Special Teams. 2020  T Thurman, Dennis. Defensive Backs. 1988-89 Thompson, Jerry Special Teams 1978-79 Thompson, Tommy Backfield 1955 Thomas, Emmitt Receivers 1981-85 Thornton, Bill. Running Backs 1972 Tolbert, Tyke Wide Receivers 2003 Townsend, Deshea Asst. Defensive Backs 2011-12 Irestman, Marc Offensive Coordinator 1998-2000 Trippi, Charley Offensive Backs 1963-65 Assistant Coach 1956-57 Turner, Cameron Co-Pass Game Coordinator/Quarterbacks 2022- Quarterbacks 2021 Offensive Asst./Asst. Quarterbacks 2018-20
Sweeney, Jim. Offensive Backfield. 1979 Swinton II, Derius Assistant Special Teams. 2020  T Thurman, Dennis. Defensive Backs. 1988-89 Thompson, Jerry Special Teams 1978-79 Thompson, Tommy Backfield 1955 Thomas, Emmitt Receivers 1981-85 Thornton, Bill. Running Backs 1972 Tolbert, Tyke Wide Receivers 2003 Townsend, Deshea Asst. Defensive Backs 2011-12 Irestman, Marc Offensive Coordinator 1998-2000 Trippi, Charley Offensive Backs 1963-65 Assistant Coach 1956-57 Turner, Cameron Co-Pass Game Coordinator/Quarterbacks 2022- Quarterbacks 2021 Offensive Asst./Asst. Quarterbacks 2018-20
Sweeney, Jim. Offensive Backfield. 1979 Swinton II, Derius Assistant Special Teams. 2020  T Thurman, Dennis. Defensive Backs. 1988-89 Thompson, Jerry Special Teams 1978-79 Thompson, Tommy Backfield 1955 Thomas, Emmitt Receivers 1981-85 Thornton, Bill. Running Backs 1972 Tolbert, Tyke Wide Receivers 2003 Townsend, Deshea Asst. Defensive Backs 2011-12 Irestman, Marc Offensive Coordinator 1998-2000 Trippi, Charley Offensive Backs 1963-65 Assistant Coach 1956-57 Turner, Cameron Co-Pass Game Coordinator/Quarterbacks 2022- Quarterbacks 2021 Offensive Asst./Asst. Quarterbacks 2018-20
Sweeney, Jim. Offensive Backfield. 1979 Swinton II, Derius Assistant Special Teams. 2020  T Thurman, Dennis. Defensive Backs. 1988-89 Thompson, Jerry Special Teams 1978-79 Thompson, Tommy Backfield 1955 Thomas, Emmitt Receivers 1981-85 Thornton, Bill. Running Backs 1972 Tolbert, Tyke Wide Receivers 2003 Townsend, Deshea Asst. Defensive Backs 2011-12 Irestman, Marc Offensive Coordinator 1998-2000 Trippi, Charley Offensive Backs 1963-65 Assistant Coach 1956-57 Turner, Cameron Co-Pass Game Coordinator/Quarterbacks 2022- Quarterbacks 2021 Offensive Asst./Asst. Quarterbacks 2018-20
Sweeney, Jim. Offensive Backfield. 1979 Swinton II, Derius Assistant Special Teams. 2020  T Thurman, Dennis. Defensive Backs. 1988–89 Thompson, Jerry. Special Teams 1978–79 Thompson, Tommy Backfield 1955 Thomas, Emmitt Receivers 1981–85 Thornton, Bill. Running Backs. 1972 Tolbert, Tyke Wide Receivers. 2003 Townsend, Deshea Asst. Defensive Backs 2011–12 Trestman, Marc. Offensive Coordinator 1998–2000 Trippi, Charley Offensive Backs 1963–65 Assistant Coach 1956–57 Turner, Cameron Co-Pass Game Coordinator/Quarterbacks 2022– Quarterbacks 2021– Quarterbacks 2022 Offensive Asst./Asst. Quarterbacks 2018-20  V Van Zandt, Lance Defensive Backfield 1985 Versaci, Tony Special Teams/Special Assignments 1971 Voris, Dick Defensive Coordinator/Linebackers 1971 Defensive Line 1968–70  W
Sweeney, Jim. Offensive Backfield. 1979 Swinton II, Derius Assistant Special Teams. 2020  T Thurman, Dennis. Defensive Backs. 1988–89 Thompson, Jerry. Special Teams 1978–79 Thompson, Tommy Backfield 1955 Thomas, Emmitt Receivers 1981–85 Thornton, Bill. Running Backs. 1972 Tolbert, Tyke Wide Receivers. 2003 Townsend, Deshea Asst. Defensive Backs 2011–12 Trestman, Marc. Offensive Coordinator 1998–2000 Trippi, Charley Offensive Backs 1963–65 Assistant Coach 1956–57 Turner, Cameron Co-Pass Game Coordinator/Quarterbacks 2022– Quarterbacks 2021– Quarterbacks 2022 Offensive Asst./Asst. Quarterbacks 2018-20  V Van Zandt, Lance Defensive Backfield 1985 Versaci, Tony Special Teams/Special Assignments 1971 Voris, Dick Defensive Coordinator/Linebackers 1971 Defensive Line 1968–70  W
Sweeney, Jim. Offensive Backfield. 1979 Swinton II, Derius Assistant Special Teams. 2020  T Thurman, Dennis. Defensive Backs. 1988–89 Thompson, Jerry. Special Teams 1978–79 Thompson, Tommy Backfield 1955 Thomas, Emmitt Receivers 1981–85 Thornton, Bill. Running Backs. 1972 Tolbert, Tyke Wide Receivers. 2003 Townsend, Deshea Asst. Defensive Backs 2011–12 Trestman, Marc. Offensive Coordinator 1998–2000 Trippi, Charley Offensive Backs 1963–65 Assistant Coach 1956–57 Turner, Cameron Co-Pass Game Coordinator/Quarterbacks 2022– Quarterbacks 2021– Quarterbacks 2022 Offensive Asst./Asst. Quarterbacks 2018-20  V Van Zandt, Lance Defensive Backfield 1985 Versaci, Tony Special Teams/Special Assignments 1971 Voris, Dick Defensive Coordinator/Linebackers 1971 Defensive Line 1968–70  W
Sweeney, Jim. Offensive Backfield. 1979 Swinton II, Derius Assistant Special Teams. 2020  T Thurman, Dennis. Defensive Backs. 1988–89 Thompson, Jerry. Special Teams 1978–79 Thompson, Tommy Backfield 1955 Thomas, Emmitt Receivers 1981–85 Thornton, Bill. Running Backs. 1972 Tolbert, Tyke Wide Receivers. 2003 Townsend, Deshea Asst. Defensive Backs 2011–12 Trestman, Marc. Offensive Coordinator 1998–2000 Trippi, Charley Offensive Backs 1963–65 Assistant Coach 1956–57 Turner, Cameron Co-Pass Game Coordinator/Quarterbacks 2022– Quarterbacks 2021– Quarterbacks 2022 Offensive Asst./Asst. Quarterbacks 2018-20  V Van Zandt, Lance Defensive Backfield 1985 Versaci, Tony Special Teams/Special Assignments 1971 Voris, Dick Defensive Coordinator/Linebackers 1971 Defensive Line 1968–70  W
Sweeney, Jim. Offensive Backfield. 1979 Swinton II, Derius Assistant Special Teams. 2020  T Thurman, Dennis. Defensive Backs. 1988–89 Thompson, Jerry. Special Teams 1978–79 Thompson, Tommy Backfield 1955 Thomas, Emmitt Receivers 1981–85 Thornton, Bill. Running Backs. 1972 Tolbert, Tyke Wide Receivers. 2003 Townsend, Deshea Asst. Defensive Backs 2011–12 Trestman, Marc. Offensive Coordinator 1998–2000 Trippi, Charley Offensive Backs 1963–65 Assistant Coach 1956–57 Turner, Cameron Co-Pass Game Coordinator/Quarterbacks 2022– Quarterbacks 2021– Quarterbacks 2022 Offensive Asst./Asst. Quarterbacks 2018-20  V Van Zandt, Lance Defensive Backfield 1985 Versaci, Tony Special Teams/Special Assignments 1971 Voris, Dick Defensive Coordinator/Linebackers 1971 Defensive Line 1968–70  W
Sweeney, Jim. Offensive Backfield. 1979 Swinton II, Derius Assistant Special Teams. 2020  T Thurman, Dennis. Defensive Backs. 1988–89 Thompson, Jerry. Special Teams 1978–79 Thompson, Tommy Backfield 1955 Thomas, Emmitt Receivers 1981–85 Thornton, Bill. Running Backs 1972 Tolbert, Tyke Wide Receivers. 2003 Townsend, Deshea. Asst. Defensive Backs 2011–12 Trestman, Marc. Offensive Coordinator 1998–2000 Trippi, Charley Offensive Backs 1963–65 Assistant Coach 1956–57 Turner, Cameron Co-Pass Game Coordinator/Quarterbacks 2022-Quarterbacks 2022 Quarterbacks 2021 Offensive Asst./Asst. Quarterbacks 2018-20  V Van Zandt, Lance Defensive Backfield 1985 Versaci, Tony Special Teams/Special Assignments 1971 Voris, Dick Defensive Coordinator/Linebackers 1971 Defensive Coordinator/Linebackers 1971 Defensive Coordinator/Linebackers 1971 Walsh, Charles Assistant Coach 1940–41 Ward, Dedric. Offensive Quality Control. 2007–08 Warhop, George Offensive Line 1998–02 Weber, Chuck Defensive Backs 1976–77 Wetzel, Steve Strength and Conditioning 2004–06
Sweeney, Jim. Offensive Backfield. 1979 Swinton II, Derius Assistant Special Teams. 2020  T Thurman, Dennis. Defensive Backs. 1988–89 Thompson, Jerry Special Teams 1978–79 Thompson, Jommy Backfield 1955 Thomas, Emmitt Receivers 1981–85 Thornton, Bill. Running Backs. 1972 Tolbert, Tyke Wide Receivers. 2003 Townsend, Deshea Asst. Defensive Backs 2011–12 Trestman, Marc Offensive Coordinator 1998–2000 Trippi, Charley Offensive Backs 1963–65 Assistant Coach 1956–57 Turner, Cameron Co-Pass Game Coordinator/Quarterbacks 2022– Quarterbacks 2021– Offensive Asst./Asst. Quarterbacks 2018-20  V Van Zandt, Lance Defensive Backfield 1985 Versaci, Tony Special Teams/Special Assignments 1971 Voris, Dick Defensive Coordinator/Linebackers 1971 Defensive Line 1968–70  W Walsh, Charles Assistant Coach 1940–41 Ward, Dedric. Offensive Quality Control. 2007–08 Warhop, George Offensive Line 1998–02 Weber, Chuck Defensive Backs 1976–77 Wetzel, Steve Strength and Conditioning 2004–06 Whipple, Spencer Co-Pass Game Coordinator 2002–04 Whipple, Spencer Co-Pass Game Coordinator 2002–04 Whipple, Spencer Co-Pass Game Coordinator 2002–04 Whipple, Spencer Co-Pass Game Coordinator 2002–04 Whipple, Spencer Co-Pass Game Coordinator 2002–04 Whipple, Spencer Co-Pass Game Coordinator 2002–04 Whipple, Spencer Co-Pass Game Coordinator 2002–04 Whipple, Spencer Co-Pass Game Coordinator 2002–04
Sweeney, Jim. Offensive Backfield. 1979 Swinton II, Derius Assistant Special Teams. 2020  T Thurman, Dennis. Defensive Backs. 1988–89 Thompson, Jerry. Special Teams 1978–79 Thompson, Tommy Backfield 1955 Thomas, Emmitt Receivers 1981–85 Thornton, Bill. Running Backs. 1972 Tolbert, Tyke Wide Receivers. 2003 Townsend, Deshea Asst. Defensive Backs 2011–12 Trestman, Marc. Offensive Coordinator 1998–2000 Trippi, Charley Offensive Backs 1963–65 Assistant Coach 1956–57 Turner, Cameron Co-Pass Game Coordinator/Quarterbacks 2022– Quarterbacks 2021–20 Offensive Asst./Asst. Quarterbacks 2018-20  V Van Zandt, Lance Defensive Backfield 1985 Versaci, Tony Special Teams/Special Assignments 1971 Voris, Dick Defensive Coordinator/Linebackers 1971 Defensive Line 1998–00  W Walsh, Charles Assistant Coach 1940–41 Ward, Dedric. Offensive Quality Control. 2007–08 Ward, Dedric. Offensive Backs 1976–77 Wetzel, Steve Strength and Conditioning 2004–06 Whipple, Spencer Co-Pass Game Coordinator 2012 Assistant Wide Receivers 20202–1 Grensive Backs 1911 Offensive Outforld 2019
Sweeney, Jim. Offensive Backfield. 1979 Swinton II, Derius Assistant Special Teams. 2020  Thurman, Dennis. Defensive Backs. 1988–89 Thompson, Jerry Special Teams 1978–79 Thompson, Tommy Backfield 1955 Thomas, Emmitt Receivers 1981–85 Thornton, Bill. Running Backs. 1972 Tolbert, Tyke Wide Receivers. 2003 Townsend, Deshea Asst. Defensive Backs 2011–12 Trestman, Marc. Offensive Coordinator 1998–2000 Trippi, Charley Offensive Backs 1963–65 Assistant Coach 1956–57 Turner, Cameron Co-Pass Game Coordinator/Quarterbacks 2022– Quarterbacks 2018–20  V Van Zandt, Lance Defensive Backfield 1985 Versaci, Tony Special Teams/Special Assignments 1971 Voris, Dick Defensive Coordinator/Linebackers 1971 Defensive Line 1968–70  W Walsh, Charles Assistant Coach 1940–41 Ward, Dedric. Offensive Quality Control. 2007–08 Warhop, George Offensive Line 1998–02 Weber, Chuck Defensive Back 1976–77 Wetzel, Steve Strength and Conditioning 2004–06 Whipple, Spencer Co-Pass Game Coordinator 2022– Assistant Wide Receivers 2020–21 Offensive Quality Control. 2019 Williams Greg Correlacks 2019
Sweeney, Jim. Offensive Backfield. 1979 Swinton II, Derius Assistant Special Teams. 2020  Thurman, Dennis. Defensive Backs. 1988–89 Thompson, Jerry Special Teams 1978–79 Thompson, Tommy Backfield 1955 Thomas, Emmitt Receivers 1981–85 Thornton, Bill. Running Backs. 1972 Tolbert, Tyke Wide Receivers. 2003 Townsend, Deshea Asst. Defensive Backs 2011–12 Trestman, Marc. Offensive Coordinator 1998–2000 Trippi, Charley Offensive Backs 1963–65 Assistant Coach 1956–57 Turner, Cameron Co-Pass Game Coordinator/Quarterbacks 2022– Quarterbacks 2018–20  V Van Zandt, Lance Defensive Backfield 1985 Versaci, Tony Special Teams/Special Assignments 1971 Voris, Dick Defensive Coordinator/Linebackers 1971 Defensive Line 1968–70  W Walsh, Charles Assistant Coach 1940–41 Ward, Dedric. Offensive Quality Control. 2007–08 Warhop, George Offensive Line 1998–02 Weber, Chuck Defensive Back 1976–77 Wetzel, Steve Strength and Conditioning 2004–06 Whipple, Spencer Co-Pass Game Coordinator 2022– Assistant Wide Receivers 2020–21 Offensive Quality Control. 2019 Williams Greg Correlacks 2019
Sweeney, Jim. Offensive Backfield. 1979 Swinton II, Derius Assistant Special Teams. 2020  Thurman, Dennis. Defensive Backs. 1988–89 Thompson, Jerry Special Teams 1978–79 Thompson, Tommy Backfield 1955 Thomas, Emmitt Receivers 1981–85 Thornton, Bill. Running Backs. 1972 Tolbert, Tyke Wide Receivers. 2003 Townsend, Deshea Asst. Defensive Backs 2011–12 Trestman, Marc. Offensive Coordinator 1998–2000 Trippi, Charley Offensive Backs 1963–65 Assistant Coach 1956–57 Turner, Cameron Co-Pass Game Coordinator/Quarterbacks 2022– Quarterbacks 2018–20  V Van Zandt, Lance Defensive Backfield 1985 Versaci, Tony Special Teams/Special Assignments 1971 Voris, Dick Defensive Coordinator/Linebackers 1971 Defensive Line 1968–70  W Walsh, Charles Assistant Coach 1940–41 Ward, Dedric. Offensive Quality Control. 2007–08 Warhop, George Offensive Line 1998–02 Weber, Chuck Defensive Back 1976–77 Wetzel, Steve Strength and Conditioning 2004–06 Whipple, Spencer Co-Pass Game Coordinator 2022– Assistant Wide Receivers 2020–21 Offensive Quality Control. 2019 Williams Greg Correlacks 2019
Sweeney, Jim. Offensive Backfield. 1979 Swinton II, Derius Assistant Special Teams. 2020  T Thurman, Dennis. Defensive Backs. 1988–89 Thompson, Jerry. Special Teams 1978–79 Thompson, Tommy Backfield 1955 Thomas, Emmitt Receivers 1981–85 Thornton, Bill. Running Backs 1972 Tolbert, Tyke Wide Receivers. 2003 Townsend, Deshea Asst. Defensive Backs 2011–12 Trestman, Marc. Offensive Coordinator 1998–2000 Trippi, Charley Offensive Backs 2011–12 Trestman, Marc. Offensive Coordinator 1998–2000 Trippi, Charley Offensive Backs 1963–65 Assistant Coach 1956–57 Turner, Cameron Co-Pass Game Coordinator/Quarterbacks 2022-Quarterbacks 2021 Offensive Asst./Asst. Quarterbacks 2018-20  V Van Zandt, Lance Defensive Backfield 1985 Versaci, Tony Special Teams/Special Assignments 1971 Voris, Dick Defensive Coordinator/Linebackers 1971 Defensive Line 1988–70  Walsh, Charles Assistant Coach 1940–41 Ward, Dedric. Offensive Quality Control. 2007–08 Warhop, George Offensive Line 1998–02 Weber, Chuck Defensive Backs 1976–77 Wetzel, Steve Strength and Conditioning 2004–06 Whipple, Spencer Co-Pass Game Coordinator 2022-Assistant Wide Receivers 2020-21 Offensive Quality Control. 2019 Willsey, Ray Defensive Coordinator 1973–77 Assistant Coach 1960–61 Wilson, Kirby Running Backs 2004–06 (1973–77 Assistant Coach 1972
Sweeney, Jim. Offensive Backfield. 1979 Swinton II, Derius Assistant Special Teams. 2020  T Thurman, Dennis. Defensive Backs. 1988–89 Thompson, Jerry Special Teams 1978–79 Thompson, Tommy Backfield 1955 Thomas, Emmitt Receivers 1981–85 Thornton, Bill. Running Backs. 1972 Tolbert, Tyke Wide Receivers. 2003 Townsend, Deshea Asst. Defensive Backs 2011–12 Trestman, Marc Offensive Coordinator 1998–2000 Trippi, Charley Offensive Backs 1963–65 Assistant Coach 1956–57 Turner, Cameron Co-Pass Game Coordinator/Quarterbacks 2022–Quarterbacks 2015 Offensive Asst./Asst. Quarterbacks 2018-20  V Van Zandt, Lance Defensive Backfield 1985 Versaci, Tony Special Teams/Special Assignments 1971 Voris, Dick Defensive Coordinator/Linebackers 1971 Defensive Line 1968–70  W Walsh, Charles Assistant Coach 1940–41 Ward, Dedric Offensive Quality Control 2007–08 Wardnop, George Offensive Line 1998–02 Weber, Chuck Defensive Backs 1976–77 Wetzel, Steve Strength and Conditioning 2004–06 Whipple, Spencer Co-Pass Game Coordinator 2019 Williams, Greg Cornerbacks 2019 Williams, Greg Cornerbacks 2019 Williams, Greg Cornerbacks 2019 Williams, Greg Cornerbacks 2019 Williams, Greg Cornerbacks 2019 Williams, Riph Riph Riph Riph Riph Riph Riph Riph
Sweeney, Jim. Offensive Backfield. 1979 Swinton II, Derius Assistant Special Teams. 2020  T Thurman, Dennis. Defensive Backs. 1988–89 Thompson, Jerry. Special Teams 1978–79 Thompson, Tommy Backfield 1955 Thomas, Emmitt Receivers 1981–85 Thornton, Bill. Running Backs 1972 Tolbert, Tyke Wide Receivers 2003 Townsend, Deshea Asst. Defensive Backs 2011–12 Trestman, Marc Offensive Coordinator 1998–2000 Trippi, Charley Offensive Backs 1963–65 Assistant Coach 1956–57 Turner, Cameron Co-Pass Game Coordinator/Quarterbacks 2022–Quarterbacks 2015–20  V Van Zandt, Lance Defensive Backfield 1985 Versaci, Tony Special Teams/Special Assignments 1971 Voris, Dick Defensive Coordinator/Linebackers 1971 Defensive Coordinator/Linebackers 1971 Defensive Coordinator/Linebackers 1971 Defensive Line 1968–70  W Walsh, Charles Assistant Coach 1940–41 Ward, Dedric. Offensive Quality Control. 2007–08 Warhop, George Offensive Line 1998–02 Weber, Chuck Defensive Backs 1976–77 Wetzel, Steve Strength and Conditioning 2004–06 Whipple, Spencer Co-Pass Game Coordinator 2022– Assistant Wide Receivers 2002–21 Offensive Quality Control. 2019 Williams, Greg Cornerbacks. 2019– Willson, Kirby Running Backs 2004–06 Wilson, Kirby Running Backs 2005–06 Wide Receivers 2005–06 Wide Receivers 2005–06 Wide Receivers 2005–06 Wide Receivers 2005–06 Wide Receivers 2005–06
Sweeney, Jim. Offensive Backfield. 1979 Swinton II, Derius Assistant Special Teams. 2020  T Thurman, Dennis. Defensive Backs. 1988–89 Thompson, Jerry. Special Teams 1978–79 Thompson, Tommy Backfield 1955 Thomas, Emmitt Receivers 1981–85 Thornton, Bill. Running Backs 1972 Tolbert, Tyke Wide Receivers 2003 Townsend, Deshea Asst. Defensive Backs 2011–12 Trestman, Marc. Offensive Coordinator 1998–2000 Trippi, Charley Offensive Backs 1963–65 Assistant Coach 1956–57 Turner, Cameron Co-Pass Game Coordinator/Quarterbacks 2022-Quarterbacks 2018–20  V Van Zandt, Lance Defensive Backfield 1985 Versaci, Tony Special Teams/Special Assignments 1971 Voris, Dick Defensive Coordinator/Linebackers 1971 Defensive Line 1968–70  W Walsh, Charles Assistant Coach 1968–70 W Walsh, Charles Assistant Coach 1998–02 Weber, Chuck Defensive Backs 1976–77 Wetzel, Steve Strength and Conditioning 2004–06 Whipple, Spencer Co-Pass Game Coordinator 2022-Assistant Wide Receivers 2020–21 Milliams, Greg Cornerbacks 2019 Williams, Greg Cornerbacks 2019 Williams, Greg Cornerbacks 2004–06 Wilson, Kirby Running Backs 2004–06 Wilson, Kirby Running Backs 2004–06 Wilson, Mike Tight Ends 2005–06 Wide Receivers 2005–06 Wood, Alex 0ffensive Coordinator 2005–06 Wood, Alex 0ffensive Coordinator 2005–06 Wood, Alex 0ffensive Coordinator 2005–06
Sweeney, Jim. Offensive Backfield. 1979 Swinton II, Derius Assistant Special Teams. 2020  T Thurman, Dennis. Defensive Backs. 1988–89 Thompson, Jerry. Special Teams 1978–79 Thompson, Tommy Backfield 1955 Thomas, Emmitt Receivers 1981–85 Thornton, Bill. Running Backs 1972 Tolbert, Tyke Wide Receivers 2003 Townsend, Deshea Asst. Defensive Backs 2011–12 Trestman, Marc. Offensive Coordinator 1998–2000 Trippi, Charley Offensive Backs 1963–65 Assistant Coach 1956–57 Turner, Cameron Co-Pass Game Coordinator/Quarterbacks 2022-Quarterbacks 2018–20  V Van Zandt, Lance Defensive Backfield 1985 Versaci, Tony Special Teams/Special Assignments 1971 Voris, Dick Defensive Coordinator/Linebackers 1971 Defensive Line 1968–70  W Walsh, Charles Assistant Coach 1940–41 Ward, Dedric. Offensive Quality Control. 2007–08 Ward, Dedric. Offensive Backs 1976–77 Wetzel, Steve Strength and Conditioning 2004–06 Whipple, Spencer Co-Pass Game Coordinator 2022-Assistant Wide Receivers 2020–21 Offensive Quality Control. 2019 Williams, Greg Cornerbacks 2019 Williams, Greg Cornerbacks 2019 Williams, Greg Cornerbacks 2004–06 Wilson, Kirby Running Backs 2004–06 Wilson, Kirby Running Backs 2004–06 Wilson, Kirby Running Backs 2004–06 Wilson, Alex Offensive Coordinator 2004 Wide Receivers 2005–06 Wood, Alex Offensive Line 2004 Wide Receivers 2005–06 Wood, Alex Offensive Line 2004
Sweeney, Jim. Offensive Backfield. 1979 Swinton II, Derius Assistant Special Teams. 2020  T Thurman, Dennis. Defensive Backs. 1988–89 Thompson, Jerry Special Teams 1978–79 Thompson, Tommy Backfield 1955 Thomas, Emmitt Receivers 1981–85 Thornton, Bill. Running Backs. 1972 Tolbert, Tyke Wide Receivers. 2003 Townsend, Deshea Asst. Defensive Backs 2011–12 Trestman, Marc. Offensive Coordinator 1998–2000 Trippi, Charley Offensive Backs 1963–65 Assistant Coach 1956–57 Turner, Cameron Co-Pass Game Coordinator/Quarterbacks 2022– Quarterbacks 2018–20  V Van Zandt, Lance Defensive Backfield 1985 Versaci, Tony Special Teams/Special Assignments 1971 Voris, Dick Defensive Coordinator/Linebackers 1971 Defensive Line 1968–70  W Walsh, Charles Assistant Coach 1940–41 Ward, Dedric. Offensive Quality Control. 2007–08 Warhop, George Offensive Line 1998–02 Weber, Chuck Defensive Backs 1976–77 Wetzel, Steve Strength and Conditioning 2004–06 Whipple, Spencer Co-Pass Game Coordinator 2019 Williams, Greg Cornerbacks. 2019 Williams,
Sweeney, Jim. Offensive Backfield. 1979 Swinton II, Derius Assistant Special Teams. 2020  T Thurman, Dennis. Defensive Backs. 1988–89 Thompson, Jerry. Special Teams 1978–79 Thompson, Tommy Backfield 1955 Thomas, Emmitt Receivers 1981–85 Thornton, Bill. Running Backs 1972 Tolbert, Tyke Wide Receivers 2003 Townsend, Deshea Asst. Defensive Backs 2011–12 Trestman, Marc. Offensive Coordinator 1998–2000 Trippi, Charley Offensive Backs 1963–65 Assistant Coach 1956–57 Turner, Cameron Co-Pass Game Coordinator/Quarterbacks 2022-Quarterbacks 2018–20  V Van Zandt, Lance Defensive Backfield 1985 Versaci, Tony Special Teams/Special Assignments 1971 Voris, Dick Defensive Coordinator/Linebackers 1971 Defensive Line 1968–70  W Walsh, Charles Assistant Coach 1940–41 Ward, Dedric. Offensive Quality Control. 2007–08 Ward, Dedric. Offensive Backs 1976–77 Wetzel, Steve Strength and Conditioning 2004–06 Whipple, Spencer Co-Pass Game Coordinator 2022-Assistant Wide Receivers 2020–21 Offensive Quality Control. 2019 Williams, Greg Cornerbacks 2019 Williams, Greg Cornerbacks 2019 Williams, Greg Cornerbacks 2004–06 Wilson, Kirby Running Backs 2004–06 Wilson, Kirby Running Backs 2004–06 Wilson, Kirby Running Backs 2004–06 Wilson, Alex Offensive Coordinator 2004 Wide Receivers 2005–06 Wood, Alex Offensive Line 2004 Wide Receivers 2005–06 Wood, Alex Offensive Line 2004

# **CARDINALS RING OF HONOR**



# **ERNIE NEVERS**

Pro Football Hall of Fame Class of 1963 Fullback 6-0, 204 (Stanford) 1926-27 Duluth Eskimos, 1929-31 Chicago Cardinals

Ernest Alonzo Nevers ... Stanford all-America, 1925 Rose Bowl hero ... Lured from pro baseball career by Eskimos ... Truly a do-everything iron man, playing 1,714 of 1,740 minutes in 29-game 1926 season ... Missed 1928 with injuries, returned with Cardinals, 1929 ... Scored NFL-record 40 points (six touchdowns, four conversions) in one game against Bears on Thanksgiving Day, 1929 ... All-league all five NFL seasons ...

Player-coach one year in Duluth, two in Chicago ... Born June 11, 1903 in Willow River, Minnesota ... Died May 3, 1976, at age of 72 ... Inducted into ROH in 2006.



## JIMMY CONZELMAN

Pro Football Hall of Fame Class of 1964

Quarterback 6-0, 175 Coach-Owner (Washington University-St. Louis)
1920 Decatur Staleys, 1921-22 Rock Island Independents, 1922-24 Milwaukee Badgers,
1925-26 Detroit Panthers, 1927-30 Providence Steam Roller, 1940-42, 1946-48 Chicago
Cardinals

James Gleason Conzelman ... Multi-talented, athlete, editor, executive, songwriter, orator ... Began NFL career with Staleys, 1920 ... Player-coach of four NFL teams in the 1920s, including 1928 champion Providence ...

Player-coach-owner of Detroit, 1925-26 ... Knee injury ended 10-year playing career, 1929 ... Coached Cardinals to 1947 NFL Championship, 1948 Western Division crown ... Born March 6, 1898 in St. Louis, Missouri ... Died July 31, 1970, at age of 72 ... Inducted into ROH in 2006.



# JOHN (PADDY) DRISCOLL

Pro Football Hall of Fame Class of 1965 Quarterback 5-11, 160 (Northwestern)

1919 Hammond Pros (pre-NFL), 1920-25 Chicago Cardinals, 1926-29 Chicago Bears

John Leo Driscoll ... Triple-threat on attack, flawless on defense ... Led Cardinals to 1925 NFL Championship ... Dropkicked record four field goals in one game, 1925 ... Dropkicked 50-yard field goal, 1924 ... Scored 27 points in one game, 1923 ... 23 precision punts stymied Red Grange's NFL debut, 1925 ... Traded by Cardinals to Bears, 1926, to thwart signing with rival AFL ... Sparked Bears for four years ... All-NFL six times ... Born

January 11, 1896, in Evanston, Illinois ... Died June 29, 1968, at age 72 ... Inducted into ROH in 2006.



#### CHARLES W. BIDWILL. SR.

Pro Football Hall of Fame Class of 1967 Owner-Administrator (Loyola-Chicago) 1933-1947 Chicago Cardinals

Charles W. Bidwill, Sr. ... Purchased Cardinals' franchise, 1933 ... Staunch faith in professional football stood as guiding light during dark depression years ... Dealt rival All-America Football Conference most stunning blow with \$100,000 signing of two-time Georgia all-America halfback Charley Trippi, 1947 ... Built famous "Dream Backfield" but died before it could bring him a Cardinals' championship ... Financial help saved

Bears' ownership for George Halas, 1932 ... Born September 16, 1895, in Chicago, Illinois ... Died April 19, 1947, at age of 51 ... Inducted into ROH in 2006.



# **CHARLEY TRIPPI**

Pro Football Hall of Fame Class of 1968 Halfback, Quarterback 6-0, 186 (Georgia) 1947-1955 Chicago Cardinals

Charles Louis Trippi ... Cards' No. 1 future draft pick, 1945 ... Georgia all-America, 1946 ... Played in four Chicago All-Star games as collegian ... \$100,000 signee during AAFC-NFL war, 1947 ... Final link in Cards' famed "Dream Backfield" ... Scored two touchdowns in 1947 NFL Championship Game as Cardinals defeated Philadelphia 28-21 ... All-NFL, 1948 ... Extremely versatile—played halfback five years, quarterback two years,

defense two years ... Gained nearly 10,000 yards and accounted for 53 touchdowns during Cardinal career ... Born December 14, 1922 in Pittston, Pennsylvania ... Inducted into ROH in 2006.



# **OLLIE MATSON**

Pro Football Hall of Fame Class of 1972 Halfback 6-2, 220 (San Francisco)

1952, 1954-58 Chicago Cardinals, 1959-62 Los Angeles Rams, 1963 Detroit Lions, 1964-66 Philadelphia Eagles

Ollie Genoa Matson ... San Francisco all-America ... U.S. Olympic medalist in track, 1952 ... No. 1 draft pick, 1952 ... All-NFL 1954-57 ... In six seasons with Cards, did not miss a game ... Rushed for 3,331 yards and 24 touchdowns, caught 130 passes for 2,150 yards and 24 touchdowns ... Added nine touchdowns

on kick returns ... Traded to Rams for nine players, 1959 ... Career ledger: 12,844 combined yards, 5,173 yards rushing, 222 receptions, 438 points ... Elected to six Pro Bowls ... MVP in 1956 Pro Bowl ... Born May 1, 1930 in Trinity, Texas ... Inducted into ROH in 2006.



**DICK (NIGHT TRAIN) LANE** 

Pro Football Hall of Fame Class of 1974 Cornerback 6-1, 194 (Scottsbluff - NE Junior College)

1952-53 Los Angeles Rams, 1954-59 Chicago Cardinals, 1960-65 Detroit Lions

Richard Lane ... Joined Rams as free agent after four years in Army ... Set NFL interceptions record (14) as rookie, 1952 ... All-NFL six years ... Named to seven Pro Bowls ... Selected all-time NFL cornerback, 1969 ... Career interception record: 68 for 1,207 yards, five touchdowns ... Averaged more than 20 yards on 30 interception returns for Cardinals, 1960-65 ... Gambler on field, spectacular playmaker ... Deadly open-field tackler ... Very

fast, agile, aggressive ... Born April 16, 1928 in Austin, Texas ... Died January 29, 2002, at age of 73 ... Inducted into ROH in 2006.



# MARSHALL GOLDBERG

Halfback, Defensive Back 5-11, 190 (Pittsburgh) 1939-1948 Chicago Cardinals

Marshall "Biggie" Goldberg ... Two-time all-America at Pittsburgh ... All-around performer starred as ball carrier, defensive back, and return specialist ... Played with Cardinals 1939-43, 1946-48 ... Earned second-team All-Pro notice in 1941 when, at midseason, led the league in rushing, punt and kickoff returns, and interceptions ... Key member of Cards' 1947 NFL Championship team ... Original member of Cards' "Dream Backfield" of Paul Chrisman, Pat Harder, Charley Trippi, Elmer Angsman, and Goldberg ... Born October 25, 1917 in Elkins, West

Virginia ... Died April 3, 2006, at age of 88 ... Inducted into ROH in 2006.



# **DAN DIERDORF**

Pro Football Hall of Fame Class of 1996 Tackle 6-3, 275 (Michigan) 1971-1983 St. Louis Cardinals

Daniel Lee Dierdorf ... No. 2 draft pick, 1971 ... Michigan all-America ... Possessed size, speed, quickness, discipline, intelligence, consistency ... Equally effective as pass protector, run blocker ... Right tackle, anchored offensive line which led the NFL three years, NFC five years in fewest quarterback sacks allowed ... All-Pro five times, played in six Pro Bowls ... Named best blocker three years by NFL Players Association ... Born June 19,

1949 in Canton, Ohio ... Inducted into ROH in 2006.



# **PAT TILLMAN**

Safety 5-11, 202 (Arizona State) 1998-2001 Arizona Cardinals

Patrick Daniel Tillman ... Seventh round selection (226th overall) in 1998 NFL Draft out of Arizona State ... Former college linebacker converted to safety ... Was a fierce competitor who defied odds to become a three-year starting safety that set a franchise single-season record with 224 tackles in 2000 ... Finished four-year career with 478 tackles (247 solos) ... Tillman turned down a three-year contract and left the Cardinals prior to the 2002 season to enlist in the U.S. Army and become a member of the elite Army Ranger unit ... He was killed

in action on April 22, 2004 in Afghanistan ... His jersey #40 became the fifth retired number in team history ... Born November 6, 1976 in Fremont, California ... Inducted into ROH in 2006.



# **LARRY WILSON**

Pro Football Hall of Fame Class of 1978 Free Safety 6-0, 190 (Utah) 1960-1972 St. Louis Cardinals

Lawrence Frank Wilson ... Two-way star at Utah, No. 7 draft pick, 1960 ... Cat-like defender, exceptional team leader ... Became NFL's top free safety, made "safety blitz" famous ... All-NFL six times, played in eight Pro Bowls ... Interceptions in seven straight games, led NFL with 10 thefts, 1966 ... In 1965 vs. Pittsburgh, with casts on two broken hands, intercepted a pass to set up go-ahead touchdown in 21-17 victory ... 52 career

interceptions, 800 return yards, five touchdowns ... Career as Cardinal stretched from 1960 rookie season through retirement as team vice president in 2003 ... Born May 24, 1938, in Rigby, Idaho ... Inducted into ROH in 2006.



# **ROGER WEHRLI**

Pro Football Hall of Fame Class of 2007 Cornerback 6-0, 190 (Missouri) 1969-1982 St. Louis Cardinals

Roger Russel Wehrli ... Missouri all-America and Cardinals' first-round draft choice in 1969 ... Day-one starter as a rookie ... Flawless technician in pass coverage ... Appeared in 193 games and amassed 40 career interceptions, franchise record-tying 19 fumble recoveries ... Named to NFL's All-Decade Team of the 1970s ... Selected to seven Pro Bowls, named All-Pro five times ... Defensive cornerstone for the exciting Cardinals teams of

the mid-70s that forged a three-year record of 31-11 (10-4, 11-3, 10-4) from 1974-76 ... Born November 26, 1947 in New Point, Missouri ... Inducted into ROH in 2007.



### **AENEAS WILLIAMS**

Pro Football Hall of Fame Class of 2014 Cornerback 5-11, 200 (Southern) 1991-2000 Arizona Cardinals, 2001-04 St. Louis Rams

Aeneas Demetrius Williams ... Third round selection (59th overall) in the 1991 NFL Draft out of Southern University ... Played in every game as a Cardinal, including 157 consecutive starts ... Named to NFL team of the 1990's ... Was a six-time Pro Bowler (1994-99), including the first four as a starter ... Held or shared the NFC interception lead among cornerbacks three-times

(1991-4, 1994-9, 1997-4) ... Seven-time Cardinal interceptions leader or co-leader 1991, '94-97, '99-00) ... Second on Cards all-time interception list with 46 ... Holds franchise record with six career interception returns for touchdowns ... Born January 29, 1968 in New Orleans, Louisiana ... Inducted into ROH in 2008.



**KURT WARNER** 

Pro Football Hall of Fame Class of 2017 Quarterback 6-2, 214 (Northern Iowa)

1998-03 St. Louis Rams, 2004 New York Giants, 2005-09 Arizona Cardinals

Kurtis Eugene Warner ... Author of one of the NFL's most unique success stories, went undrafted after attending college at Northern Iowa and went on to a Hall of Fame career following a three-year stint in the Arena Football League ... Played for the Cardinals from 2005-09, leading the team to back-to-back division titles in 2008 and '09 and the franchise's first-ever Super Bowl appear-

ance (2008) ... In 2008, set franchise single-season records for pass attempts (598), completions (401), completion percentage (67.1%), passer rating (96.9, since broken) and TD passes (30, since broken) ... One of just three QBs in NFL history (Peyton Manning and Craig Morton) to take two different teams to the Super Bowl ... One of the greatest postseason performers in NFL history, Warner owns three of the top-six passing totals in Super Bowl history ... Born June 22, 1971 in Burlington, Iowa ... Inducted into ROH in 2014.



ADRIAN WILSON
Safety 6-3, 230 (North Carolina State)
2001-12 Arizona Cardinals

Adrian Lemar Wilson ... Third round selection (64th overall) in the 2001 NFL Draft out of North Carolina State University ... A five-time Pro Bowl selection and three-time All-Pro selection, played in 181 games (162 starts) with the Cardinals and finished his career with 987 tackles, 25.5 sacks, 27 INTs, 106 passes defensed, 15 forced fumbles, eight fumble recoveries and four touchdowns ... Five-time team captain and one of just six players in NFL history with at least 25 sacks and 25

INTs ... His eight sacks in 2005 remain and NFL single-season record for a defensive back ... Born October 12, 1979 in High Point, North Carolina ... Inducted into the ROH in 2015.



**ROY GREEN** 

Wide Receiver, Defensive Back 6-0, 195 (Henderson State) 1979-87 St. Louis Cardinals, 1988-90 Phoenix Cardinals, 1991-92 Philadelphia Eagles

Roy Calvin Green ... NAIA All-American at Henderson State and the Cardinals fourth round selection (89th overall) in the 1979 NFL Draft ... Two-time Pro Bowler and two-time first-team All-Pro selection, played 168 games (127 starts) with the Cardinals while starring on offense, defense and special teams ... Finished his Cardinals career with 522 receptions for 8,496 yards and 66 touchdowns ... Returned 84 kickoffs for 1,932 yards (23.0 average) and one touchdown, had 27

punt returns for 230 yards and one touchdown and had 140 yards and one touchdown on 23 rushes ... Also played defensive back with the Cards and had four interceptions and four fumble recoveries ... Ranks second in Cardinals history in career touchdowns (69), third in all-purpose yards (10,798) and his 26 touchdowns scored between 1983-84 are the most by any player in franchise history over a two-year span ... Born June 30, 1957 in Magnolia, Arkansas ... Inducted into the ROH in 2016.



**JIM HART** 

Quarterback 6-2, 206 (Southern Illinois) 1966-83 St. Louis Cardinals, 1984 Washington

James Warren Hart ... Played 18 of his 19 NFL seasons with the Cardinals after joining the team as an undrafted rookie free agent out of Southern Illinois in 1966 ... Selected to four consecutive Pro Bowls (1974-77) and named NFC Player of the Year in 1974 ... Established franchise records for attempts (5,069), completions (2,590), passing yards (34,639), passing touchdowns (209) and wins by a quarterback (87) ... Played 199 games for the Cardinals, more

than all but two players in franchise history – Jim Bakken (234) and Larry Fitzgerald (218) ... One of six players in NFL history to have spent 18 or more seasons with one club and the only player in Cardinals history to have accomplished that feat ... Led team to back-to-back division titles (1974-75) and directed 10 game-winning drives during the 'Cardiac Cards' three consecutive 10-win seasons (1974-76) ... Born April 29, 1944 in Evanston, Illinois ... Inducted into the ROH in 2017.



**CARSON PALMER** 

Quarterback 6-5, 235 (Southern California)

2003-10 Cinncinnati Bengals, 2011-12 Oakland Raiders, 2013-17 Arizona Cardinals

Carson Hilton Palmer ... The first overall pick in the 2003 NFL Draft by Cincinnati, spent 10 seasons with the Bengals (2003-10) and Raiders (2011-12) before spending his final five seasons (2013-17) in Arizona ... acquired by Arizona in a trade with Oakland in 2013 in which the Cardinals gave up a sixth-round pick ... Started 60 games for the Cardinals, completing 1,373-of-2,197 pass attempts (62.5%) for 16,782 yards, 105 TDs, 57 INTs and a 91.1 passer rat-

ing while posting a 38-21-1 record as a starter ... His .642 winning percentage is the best for a starting QB in Cardinals history ... Holds franchise's single-season records for passing yards (4,671), TDs (35) and passer rating (104.6), all of which he set in 2015 when he led the Cardinals to a franchise record 13 wins and an appearance in the NFC Championship Game ... Born December 27, 1979 in Fresno, California ... Inducted into the ROH in 2019.



(Year represents the season for which they were selected, not the year the game was played)

- 1938 . . Gaynell Tinsley, E 1939 . . Tony Blazine, T; Phil Dougherty, C; Jimmy Lawrence, HB; Bill Smith, E 1940 . . Ki Aldrich, C; John Shirk, E
- 1941 . . Ray Apolskis, C; Bill Dewell, E; Joe Kuharich, G 1942 . . Frank Ivy, E
- 1950 . . Elmer Angsman, HB; Bob Dove, E; Bill Fischer, G; Pat
- Bill Fischer, G; Fran Polsfoot, E; Tom Wham, E Bill Fischer, G; Glie Matson, HB; Charley Trippi, QB-HB Johnny Olszewski, FB; Don Paul, HB-S; Bill Svoboda, HB; 1953
- Charley Trippi, QB-HB Jerry Groom, T; Dick Lane, DB; Ollie Matson, HB 1954 . 1955 . . Dick Lane, DB; Ollie Matson, HB; Jerry Olszewski, FB;
- Fred Wallner, G Lindon Crow, DB; Ollie Matson, HB; Dick Lane, DB; Leo Sanford, LB-C; Jack Simmons, C 1956
- 1957 . Lindon Crow, DB; Ollie Matson, HB; Leo Sanford, LB-C 1958 . Dick Lane, DB; Ollie Matson, HB; Gern Nagler, E; Leo Sugar, DE 1959 . John David Crow, HB; Frank Fuller, T; Jerry Norton, S; Ken Panfil, T
- 1960
- 1961 . .
- John David Crow, HB; Jimmy Hill, DB; Leo Sugar, DE; Jerry Norton, S; Sonny Randle, SE Ken Gray, G; Jimmy Hill, DB; Jerry Norton, S; Sonny Randle, SE; Billy Stacy, DB
  John David Crow, HB; Jimmy Hill, DB; Bill Koman, DE; Sonny Randle, SE; Larry Wilson, S
  Bob DeMarco, C; Ken Gray, G; Charley Johnson, QB; 1962 ..
- Dale Meinert, LB; Larry Wilson, S
  Bobby Joe Conrad, FL; Pat Fischer, CB; Irv Goode, G; Ken
  Gray, G; Bill Koman, DE
  Jim Bakken, K; Bob DeMarco, C; Pat Fischer, CB; Ernie 1964 . .
- McMillan, T; Dale Meinert, LB; Sonny Randle, SE; Sam Silas, DT; Larry Wilson, S
- Ken Gray, G; Bob Reynolds, T; Joe Robb, DE; Johnny Roland, HB; Jackie Smith, TE; Jerry Stovall, DB; Chuck Walker, DT;
- Larry Wilson, S

  1967 . Jim Bakken, K; Ken Gray, G; Bob DeMarco, C; Irv Goode, G; Ernie McMillan, T; Dale Meinert, LB; Johnny Roland, HB\*; Jackie Smith, TE; Jerry Stovall, DB; Larry Wilson, S

  1968 . Don Brumm, DE; Ken Gray, G; Bob Reynolds, T; Bob Rowe, DT; Jackie Smith, TE; Larry Wilson, S

  1969 . Ernie McMillan, T; Bob Reynolds, T; Jackie Smith, TE; Larry Wilson, S

- Jerry Stovall, DB; Larry Wilson, S MacArthur Lane, RB; Ernie McMillan, T; Jackie Smith, TE; Larry Stallings, LB; Roger Wehrli, DB; Larry Wilson, DB
- 1971 . . Roger Wehrli, DB 1974 . . Dan Dierdorf, T; Mel Gray, WR; Jim Hart, QB; Terry Metcalf, RB; Roger Wehrli, CB
- Jim Bakken, K; Tom Banks, C; Dan Dierdorf, T; Conrad Dobler, G; Mel Gray, WR; Jim Hart, QB; Terry Metcalf, RB; Jim Otis, RB; Roger Wehrli, CB 1976 . Jim Bakken, K; Tom Banks, C; Leo Brooks, DT; Dan
- Dierdorf, T; Conrad Dobler, G; Mel Gray, WR; Jim Hart, QB;
- Roger Wehrli, CB Tom Banks, C; Conrad Dobler, G; Dan Dierdorf, T; Mel Gray, WR; Jim Hart, QB; Terry Metcalf, RB; Roger Wehrli, CB

- 1978 . . Tom Banks, C; Dan Dierdorf, T; Bob Young, G 1979 . . Ottis Anderson, RB; Roger Wehrli, CB; Bob Young, G 1980 . . Ottis Anderson, RB; Dan Dierdorf, T; Pat Tilley, WR\*
- 1983
- Carl Birdsong, P; Roy Green, WR Roy Green, WR; E.J. Junior, ILB; Neil Lomax, QB E.J. Junior, ILB 1984
- 1985 . .
- Vai Sikahema, PR; Ron Wolfley, ST
- Neil Lomax, QB; Luis Sharpe, T; Vai Sikahema, KR; Ron
- Wolfley, ST 1988 . . Luis Sharpe, T; Ron Wolfley, ST; J.T. Smith, WR
- Rich Camarillo, P; Tim McDonald, SS; Luis Sharpe, T; 1989 . . Ron Wolfley, ST

- 1990 . . Johnny Johnson, RB
  1991 . . Rich Camarillo, P; Tim McDonald, SS\*
  1992 . . Johnny Bailey, KR; Rich Camarillo, P; Robert Massey, CB; Tim McDonald, SS
- 1993 . . Rich Camarillo, P.
- 1994
- Aeneas Williams, CB; Seth Joyner, OLB Aeneas Williams, CB; Eric Swann, DT; Larry Centers, FB; Jeff Feagles, P
- Lomas Brown, T; Larry Centers, FB; Eric Swann, DT; Aeneas Williams, CB 1996
  - Rob Moore, WR; Aeneas Williams, CB
- 1998
- Aeneas Williams, CB Simeon Rice, DE; Aeneas Williams, CB 1999 . .
- 2000 . . Scott Player, P
- 2001 David Boston, WR
- 2003 Anquan Boldin, WR 2004 .
- Bertrand Berry, DE Larry Fitzgerald, WR; Neil Rackers, K
- Anquan Boldin, WR; Adrian Wilson, SS 2007
- Darnell Dockett, DT; Larry Fitzgerald, WR Anquan Boldin, WR; Larry Fitzgerald, WR; Sean Morey, ST; 2008 . Kurt Warner, QB; Adrian Wilson, SS
- 2009
- Darnell Dockett, DT; Larry Fitzgerald, WR; Dominique Rodgers-Cromartie, CB; Antrel Rolle, FS; Adrian Wilson, SS Darnell Dockett, DT; Larry Fitzgerald, WR; Adrian 2010 . .
- Wilson, SS
- Larry Fitzgerald, WR; Patrick Peterson, KR; Adrian Wilson, SS 2012 . .
- Larry Fitzgerald, WR; Patrick Peterson, CB; Daryl Washington, LB
- John Abraham, LB; Justin Bethel, ST; Larry Fitzgerald, WR; Patrick Peterson, CB Justin Bethel, ST; Calais Campbell, DE; Antonio Cromartie,
- CB; Patrick Peterson, CB
- Justin Bethel, ST; Calais Campbell, DT; Larry Fitzgerald, WR; Mike Iupati, G; Tyrann Mathieu, S; Carson Palmer, QB;
- Patrick Peterson, CB

  2016 . . Larry Fitzgerald, WR; David Johnson, RB; Patrick Peterson, CB Budda Baker, ST; Larry Fitzgerald, WR; Chandler Jones, LB;
- Patrick Peterson, CB **2018** . . . Patrick Peterson, CB
- 2019 . . . Budda Baker, S; Chandler Jones, LB 2020 . . . Budda Baker, S; DeAndre Hopkins, WR; Kyler Murray, QB
- 2021 . . . Budda Baker, S; James Conner, RB; D.J. Humphries, T: Chandler Jones, LB; Kyler Murray, QB

# YEAR-BY-YEAR LEAGUE OFFENSIVE RANKINGS SINCE 1970 MERGER

Year	Total	Rush	Pass	Year	Total	Rush	Pass
2021	8	10	10	1995	24	29	17
2020	6	7	17	1994	25	17	21
2019	21	10	24	1993	8	11	9
2018	32	32	32	1992	17	26	13
2017	22	30	15	1991	27	26	26
2016	9	18	9	1990	18	12	19
2015	1	8	2	1989	25	26	15
2014	24	31	14	1988	4	13	5
2013	12	23	13	1987	6	15	6
2012	32	32	28	1986	26	14	9 13 26 19 15 5 6 22 18 3
2011	19	24	17	1985	17	15	18
2010	31	32	31	1984	3	9	3
2009	14	28	12	1983	17	7	24 26
2008	4	32	2	1982	23	7	26
2007	12	29	5	1981	19	9	22 25
2006	18	30	10	1980	22	9	25
2005	8	32	1	1979	10	3	20
2004	27	22	24	1978	7	25	4
2003	27	29	23	1977	7	12	4 2 5 6
2002	27	15	29	1976	3	8	5
2001	18	27	13	1975	5t	6	6
2000	24	27	17	1974	10	13	7
1999	29	29	27	1973	12	22	5
1998	13	21	8	1972	25	26	18t
1997	24	30	10	1971	14	21	5
1996	13	25	6	1970	3	6	9

Name				ALPHABETICAL	PRO BOW	LERS		
John Abraham	Name	Pos S	Selections				Selections	Year
Öttis Anderson         RB         2         1979-80         Tyrann Mathieu         S         1         2015*           Elmer Angman         HB         1         1950         Ollie Matson         HB         6         1952, 1954-58           Ray Apolskis         C         1         1941         Tim McDonald         S         3         1989, 1991*, 1992.           Budda Baker         K         4         1955, 1967, 1975-76         Fer McMillan         T         4         1965, 1967, 199-70           Budda Baker         K         4         1955, 1967, 1975-76         Fer McMillan         T         4         1965, 1967, 1975-77         Fer McMillan         T         4         1997-77-75, 1977           Bertrand Berry         DE         1         2004         2         2002-21         2004         2005         2008         2008         2009	John Abraham	LB	1	2013				
Elmer Angsman   HB					Robert Massey		1	1992
Ray Apolòxis   C					Tyrann Mathieu			2015*
Johnny Bailey					Ollie Matson		6	1952, 1954-58
Johnny Bailey					Tim McDonald	S	3	1989, 1991*, 1992
Jim Bakken   K					Eric McMillan			1965, 1967, 1969-70
Tom Banks		21/2		2017, 2019-21	Dale Meinert	LB		1963, 1965, 1967
Bertrand Berry   DE					Terry Metcalf			1974-75, 1977
Justin Bethel ST 3 2013-15   Seal Moley ST 1 2008   Cart Birdsong P 1 1983   Gern Roaler Earl Bridsong P 1 1993   Gern Roaler Earl Bridsong P 1 1993   Gern Roaler E 1 1993   Gern Roaler E 1 1994   Gern Roaler E 1 1995   Gern Roal					Rob Moore			1997
Carl Birdsong					Sean Morey			2008
Tony Blazine         T         1         1939         Uern Wagler         E         1         1988         Jerry Norton         S         3         1959-61         Jambol Board         Jambol Board         Jambol Board         Jerry Norton         S         3         1959-15         June 1973         June 1974         June 1973         June 1974         June 1974         June 1973         June 1974         June 1973         June 1974         June 1973         June 1973         June 1974         Ju					Kyler Murray			2020-21
Anguan Boldin					Gern Nagler			1958
David Boston   WR					Jerry Norton			1959-61
Leo Brooks					Johnny Olszewski			1953, 1955
Lomas Brown   T   1   1996								1975
Don Brumm					Carson Palmer	QB	1	2015*
Rich Camarillo						T		1959
Calais Campbell         DE/DT         2         2014-2015         Patrick Peterson         KR/CB         8         2011-14, 15*, 16-18           Larry Centrers         FB         2         1995*, 1996         Fran Polsfoot         E         1         2000           James Conner         RB         1         2021         Fran Polsfoot         E         1         1951           Bobby Joe Conrad         FL         1         1964         Nell Rackers         K         1         2005           Antonio Cromatie         CB         1         2014         Sonny Randle         5E         4         1966-1968           John David Crow         BB         2         1956-57         Bob Reynolds         T         3         1966, 1968-69           Lindon Crow         DB         2         1965, 1967*         Joe Robb         De Robb         De Robe         DE         1         1966, 1968-69           Bill Dewell         E         1         1947-78, 1980         Johnny Roland         HB         2         1966, 1968-69           Damell Dockett         DT         3         2007, 2009-10         Bob Rowe         DT         1         1968           Damell Dockett         DT         3								1953
Larry Centers					Patrick Peterson	KR/CB	8	2011-14, 15*, 16-18
James Conner								2000
Bobby Joe Conrad					Fran Polsfoot	E	1	1951
Antonio Cromartie CB 1 2014   Sonny Randle SE 4 1960-62, 1965   John David Crow DB 2 1956-57   Simeon Rice DE 1 1999   Simeon Rice DE 1 1999   Simeon Rice DE 1 1999   Simeon Rice DE 1 1996   Simeon Rice DE 1 1980   Simeon					Neil Rackers		1	2005
John David Crow   HB   3   1959-60, 1962   Bob Reynolds   T   3   1966, 1968-69					Sonny Randle	SE	4	1960-62, 1965
Lindon Crow   DB   2   1956-57   3   1963, 1965, 1967*   3   1963   1965, 1967*   3   1963, 1965, 1967*   3   1963, 1965, 1967*   3   1975-77   1979   1966   1966   1966   1967*   1966   1966   1966   1967*   1966   1		НВ		1959-60, 1962	Bob Řeynolds	T	3	
Bill Dewell         E         1         1941         Dominique Rodgers-Cromartie         CB         1         2009*           Dan Dierdorf         T         6         1974-78, 1980         Johnny Roland         HB         2         1966, 1967*           Conrad Dobler         G         3         1975-77         Antrel Rolle         FS         1         2009           Dambierty         C         1         1939         Leo Sanford         LB-C         2         1956-57           Bob Dove         E         1         1950         Luis Sharpe         T         3         1987-89           Jeff Feagles         P         1         1995         Bob Rowe         E         1         1950           Jeff Feagles         P         1         1995         Bob Shrik         E         1         1950           Jeff Feagles         P         1         1995         Bob Shrik         E         1         1950           Bill Fischer         G         B         2         1964-65         Luis Sharpe         T         1         1950           Ken Gray         G         6         1961, 1963-64, 1966-68         Jim Gray         Bill Sixhit         E         1 <td>Lindon Crow</td> <td>DB</td> <td>2</td> <td></td> <td>Simeon Rice</td> <td>DE</td> <td>1</td> <td>1999</td>	Lindon Crow	DB	2		Simeon Rice	DE	1	1999
Dan Dierdorf         T         6         1974-78, 1980         Johnny Roland         HB         2         1966, 1967*           Conrad Dobler         G         3         1975-77         Antrel Rolle         FS         1         2009           Damell Dockett         DT         1         1958         P         1         1939         Leo Sanford         LB-C         2         1956-57           Bob Dowe         E         1         19950         Luis Sharpe         T         3         1887-89           Jeff Feagles         P         1         1995         Bob Shaw         E         1         1950           Jeff Feagles         P         1         1995-52         John Shirk         E         1         1950           Jeff Feagles         WR         11         2005, 07-08, 09*, 10-13, 15-17*         Bob Shaw         E         1         1940           Pat Fischer         CB         2         1964-65         Lary Shalema         KR         2         1986-87           Lary Fitzgerald         WR         11         2005, 07-08, 09*, 10-13, 15-17*         Sam Silas         DT         1         1966           Irv Goode         G         6         1961, 1963-64, 196	Bob DeMarco			1963, 1965, 1967*	Joe Robb	DE		1966
Conrad Dobler					Dominique Rodgers-	Cromartie	CB	1 2009*
Darnell Dockett   DT   3   2007, 2009-10   Bob Rowe   DT   1   1968   Phil Dougherty   C   1   1939   Leo Sanford   LB-C   2   1956-57   Leo Sanford   LB-C   2   1958   LB-C   2   1958   LB-C   2   1958   LB-C   2   1958   LB-C   2   1958   LB-C   2   1958   LB-C   2   1958   LB-C   2   1958   LB-C   2   1958   LB-C   2   1958   LB-C   2   1958   LB-C   2   1958   LB-C   2   1958   LB-C   2   1958   LB-C   2   1958   LB-				1974-78, 1980	Johnny Roland	HB	2	1966, 1967*
Phil Dougherty					Antrel Rolle			2009
Bob Dove         E         1         1950         Luis Sharpe         T         3         1987-89           Jeff Feagles         P         1         1995         Bob Shaw         E         1         1950           Bill Fischer         G         3         1950-52         Bob Shaw         E         1         1940           Pat Fischer         CB         2         1964-65         Bob Shaw         E         1         1940           Larry Fitzgerald         WR         1         2005, 07-08, 09*, 10-13, 15-17*         Frank Fuller         T         1         1959           Iv Goode         G         2         1964, 1967         Bill Simb         E         1         1996           Ken Gray         WR         4         1974-77         Bill Smith         E         1         1939           Mel Gray         WR         2         1983-84         Bill Stacy         DB         1         1966-70           Jerry Groom         T         1         1954         Larry Stallings         LB         1         1970           Jack Esmith         TE         5         1966-70         1981         1961         1967         1981           Jerry					Bob Rowe			1968
Deff Feagles					Leo Sanford			1956-57
Bill Fischer								
Pat Fischer								1950
Larry Fitzgerald         WR         11         2005, 07-08, 09*, 10-13, 15-17*         Sam Silas         DT         1         1965           Frank Fuller         T         1         1959         Adrian         1         1966         1964, 1967         1         1956         1964         1967         1         1956         1966         1967         1         1956         1         1956         1         1956         1         1956         1         1950         1         1956         1         1939         1         1939         1         1939         1         1939         1         1988         1         1988         1         1988         1         1988         1         1988         1         1960         1         1950         1         1961         1         1950         1         1961         1         1960         1         1961         1         1960         1         1970         1         1960         1         1960         1         1961         1         1960         1         1961         1         1960         1         1960         1         1960         1         1960         1         1960         1         1960         1 <td></td> <td></td> <td>3</td> <td></td> <td></td> <td></td> <td></td> <td></td>			3					
Frank Fuller T 1 1959								
Irv Goode					Sam Silas	DT		1965
Ren Gray					Jack Simmons		1	1956
Mel Gray         WR         4         1974-77         J.S. Smith         RRW         1         1988           Roy Green         WR         2         1983-84         Jackie Smith         TE         5         1966-70           Jerry Groom         T         1         1954         Billy Stacy         DB         1         1961           Pat Harder         FB         1         1950         Larry Stallings         LB         1         1970           Jim Hardy         QB         1         1950         Jerry Stovall         DB         3         1966-67, 1969           Jim Hart         QB         4         1974-77         Leo Sugar         DE         2         1958, 1960           Jim Hart         QB         4         1974-77         Leo Sugar         DE         2         1958, 1960           Jimmy Hill         DB         3         1960-62         Bill Svoboda         HB         1         1953           DeAndre Hopkins         WR         1         2020         Eric Swann         IL         2         1995-96           D.J. Humphries         T         1         2021         Pat Tilley         WR         1         1980* <t< td=""><td></td><td></td><td></td><td></td><td>Bill Smith</td><td>E</td><td></td><td>1939</td></t<>					Bill Smith	E		1939
Roy Green         WR         2         1983-84         Jackle Smith         IE         5         1960-70           Jerry Groom         T         1         1954         Billy Stacy         DB         1         1961           Pat Harder         FB         1         1950         Jerry Stallings         LB         1         1970           Jim Hardy         QB         1         1950         Jerry Stovall         DB         3         1966-67, 1969           Jim Hart         QB         4         1974-77         Leo Sugar         DE         2         1958, 1960           Jim Hart         QB         3         1960-62         Bill Svoboda         HB         1         1953           DeAndre Hopkins         WR         1         2020         Eric Swann         IL         2         1995-96           D.J. Humphries         T         1         2021         Pat Tilley         WR         1         1980*           Mike Iupati         G         1         2015*         Gaynell Tinsley         E         1         1938*           Frank Ivy         E         1         1942         Charley Tirppi         QB-HB         2         1952-53								
Jerry Groom								
Pat Harder         FB         1         1950         Larry Stallings         LB         1         1970           Jim Hardy         QB         1         1950         Jerry Stallings         LB         1         1970           Jim Hart         QB         4         1974-77         Leo Sugar         DE         2         1958, 1960           Jim Hart         QB         3         1960-62         Bill Svoboda         HB         1         1953           DeAndre Hopkins         WR         1         2020         Eric Swann         IL         2         1995-96           D.J. Humphries         T         1         2021         Pat Tilley         WR         1         1980*           Mike Iupati         G         1         2015*         Gaynell Tinsley         E         1         1938           Frank Ivy         E         1         1942         Charley Trippi         QB-HB         2         1952-53           Charley Johnson         QB         1         1963         Chuck Walker         DT         1         1966           David Johnson         RB         1         2016*         Fred Wallner         G         1         1955 <t< td=""><td></td><td></td><td></td><td></td><td></td><td></td><td></td><td></td></t<>								
Jim Hardy         QB         1         1950         Jerry Stovall         DB         3         1966-67, 1969           Jim Hart         QB         4         1974-77         Leo Sugar         DE         2         1958, 1960           Jimmy Hill         DB         3         1960-62         Bill Svoboda         HB         1         1953           DeAndre Hopkins         WR         1         2020         Eric Swann         IL         2         1995-96           D.J. Humphries         T         1         2021         Pat Tilley         WR         1         1980*           Mike Iupati         G         1         2015*         Gaynell Tinsley         E         1         1938           Frank Ivy         E         1         1942         Charley Tirppi         QB-HB         2         1952-53           Charley Johnson         QB         1         1963         Chuck Walker         DT         1         1966           David Johnson         RB         1         2016*         Fred Wallner         G         1         1955           Johnson         RB         1         1990         Kurt Warner         QB         1         2008								
Jim Hart         QB         4         1974-77         Leo Sugar         DE         2         1958, 1960           Jimmy Hill         DB         3         1960-62         Bill Svoboda         HB         1         1953           D-J. Humphries         T         1         2020         Eric Swann         IL         2         1995-96           D.J. Humphries         T         1         2021         Pat Tilley         WR         1         1980*           Mike Jupati         G         1         2015*         Gaynell Tinsley         E         1         1980*           Frank Ivy         E         1         1942         Charley Trippi         0B-HB         2         1952-53           Charley Johnson         QB         1         1963         Chuck Walker         DT         1         1966           David Johnson         RB         1         2016*         Fred Waltner         G         1         1955-           Johnny Johnson         RB         1         1990         Kurt Warner         QB         1         2008           Chandler Jones         LB         3         2017, 2019, 2021         Daryl Washington         LB         1         2012								
Jimmy Hill         DB         3         1960-62         Bill Svoboda         HB         1         1953           DeAndre Hopkins         WR         1         2020         Eric Swann         IL         2         1995-96           D.J. Humphries         T         1         2021         Pat Tilley         WR         1         1980*           Mike Iupati         G         1         2015*         Gaynell Tinsley         E         1         1938           Frank Ivy         E         1         1942         Charley Tirippi         QB-HB         2         1952-53           Charley Johnson         QB         1         1963         Chuck Walker         DT         1         1966           David Johnson         RB         1         2016*         Fred Wallner         G         1         1955           Johnny Johnson         RB         1         1990         Kurt Warner         QB         1         2008           Chandler Jones         LB         3         2017, 2019, 2021         Daryl Washington         LB         1         2012           Seth Joyner         LB         1         1994         Roger Wehrli         CB         7         1970-71, 1974-77, 197								
DeAndre Hopkins         WR         1         2020         Eric Swann         IL         2         1995-96           D.J. Humphries         T         1         2021         Pat Tilley         WR         1         1980*           Mike Iupati         G         1         2015*         Gaynell Tinsley         E         1         1938           Frank Ivy         E         1         1942         Charley Trippi         QB-HB         2         1952-53           Charley Johnson         QB         1         1963         Chuck Walker         DT         1         1966           David Johnson         RB         1         2016*         Fred Wallner         G         1         1955           Johnny Johnson         RB         1         1990         Kurt Warner         QB         1         2008           Chandler Jones         LB         3         2017, 2019, 2021         Daryl Washington         LB         1         2012           Seth Joyner         LB         1         1994         Roger Wehrli         CB         7         1970-71, 1974-77, 1979           E.J. Junior         LB         2         1982-85         Tom Wham         E         1         1995 <td></td> <td></td> <td>3</td> <td></td> <td></td> <td></td> <td></td> <td></td>			3					
D.J. Humphries     T     1     2021     Pat Tilley     WR     1     1980*       Mike Jupati     G     1     2015*     Gaynell Tinsley     E     1     1938       Frank Ivy     E     1     1942     Charley Trippi     QB-HB     2     1952-53       Charley Johnson     QB     1     1963     Chuck Walker     DT     1     1966       David Johnson     RB     1     2016*     Fred Wallner     G     1     1955       Johnny Johnson     RB     1     1990     Kurt Warner     QB     1     2008       Chandler Jones     LB     3     2017, 2019, 2021     Daryl Washington     LB     1     2012       Seth Joyner     LB     1     1994     Roger Wehrli     CB     7     1970-71, 1974-77, 1979       E.J. Junior     LB     2     1984-85     Tom Wham     E     1     1951       Bill Koman     DE     2     1962, 1964     Aeneas Williams     CB     6     1994-99       Joek kuharich     G     1     1941     Adrian Wilson     SS     5     2006, 08, 09*, 10-11       Dick Lane     DB     4     1954-56, 1958     Larry Wilson     S     8     1962-63,		WR						
Frank Ivy         E         1         1942 (harley Trippi         QB-HB         2         1952-53           Charley Johnson         QB         1         1963 (huck Walker)         DT         1         1966 (huck Walker)         DT         1         1966 (huck Walker)         DT         1         1952-53         1         1966 (huck Walker)         DT         1         1966 (huck Walker)         DT         1         1966 (huck Walker)         DT         1         1995 (huck Walker)         DT         1         1975 (huck Walker)         DT         1         1975 (huck Walker)         DR         1         2008 (huck Walker)         DR         1         2008 (huck Walker)         DR         1         2008 (huck Walker)         DR         1         2008 (huck Walker)         DR         1         2008 (huck Walker)         DR         1         2008 (huck Walker)         DR         1         2008 (huck Walker)         DR         2008 (huck Walker)         DR         2008 (huck Walker)         DR         2008 (huck Walker)         DR         2012 (huck Walker)         DR         2012 (huck Walker)         DR         2012 (huck Walker)         DR         2012 (huck Walker)         DR         2012 (huck Walker)         DR         2012 (huck Walker)         DR         2012 (huck Walker) <t< td=""><td></td><td>T</td><td></td><td>2021</td><td></td><td></td><td></td><td></td></t<>		T		2021				
Charley Johnson         QB         1         1963         Chuck Walker         DT         1         1966           David Johnson         RB         1         2016*         Fred Walther         G         1         1955           Johnny Johnson         RB         1         1990         Kurt Warner         QB         1         2008           Chandler Jones         LB         3         2017, 2019, 2021         Daryl Washington         LB         1         2012           Seth Joyner         LB         1         1994         Roger Wehrli         CB         7         1970-71, 1974-77, 1979           E.J. Junior         LB         2         1984-85         Tom Wham         E         1         1951           Bill Koman         DE         2         1962, 1964         Aeneas Williams         CB         6         1994-99           Joe Kuharich         G         1         1941         Adrian Wilson         SS         5         2006, 08, 09*, 10-11           Dick Lane         DB         4         1954-56, 1958         Larry Wilson         S         8         1962-63, 1965-70           MacArthur Lane         RB         1         1970         Ron Wolfley         ST	Mike Iupati	G	1	2015*				
David Johnson         RB         1         2016*         Fred Wallner         G         1         1955           Johnny Johnson         RB         1         1990         Kurt Warner         QB         1         2008           Chandler Jones         LB         3         2017, 2019, 2021         Daryl Washington         LB         1         2012           Seth Joyner         LB         1         1994         Roger Wehrli         CB         7         1970-71, 1974-77, 1979           E.J. Junior         LB         2         1984-85         Tom Wham         E         1         1951           Bill Koman         DE         2         1962, 1964         Aeneas Williams         CB         6         1994-99           Joe Kuharich         G         1         1941         Adrian Wilson         SS         5         2006, 08, 09*, 10-11           Dick Lane         DB         4         1954-56, 1958         Larry Wilson         S         8         1962-63, 1965-70           MacArthur Lane         RB         1         1970         Ron Wolfley         ST         4         1986-89	Frank Ivy	Ε	1	1942				
Johnny Johnson         RB         1         1990         Kurt Warner         QB         1         2008           Chandler Jones         LB         3         2017, 2019, 2021         Daryl Washington         LB         1         2012           Seth Joyner         LB         1         1994         Roger Wehrli         CB         7         1970-71, 1974-77, 1979           E.J. Junior         LB         2         1984-85         Tom Wham         E         1         1951           Bill Koman         DE         2         1962, 1964         Aeneas Williams         CB         6         1994-99           Joe Kuharich         G         1         1941         Adrian Wilson         SS         5         2006, 08, 09*, 10-11           Dick Lane         DB         4         1954-56, 1958         Larry Wilson         S         8         1962-63, 1965-70           MacArthur Lane         RB         1         1970         Ron Wolfley         ST         4         1986-89	Charley Johnson			1963				
Chandler Jones         LB         3         2017, 2019, 2021         Daryl Washington         LB         1         2012           Seth Joyner         LB         1         1994         Roger Wehrli         CB         7         1970-71, 1974-77, 1979           E.J. Junior         LB         2         1984-85         Tom Wham         E         1         1951           Bill Koman         DE         2         1962, 1964         Aeneas Williams         CB         6         1994-99           Joe Kuharich         G         1         1941         Adrian Wilson         SS         5         2006, 08, 09*, 10-11           Dick Lane         DB         4         1954-56, 1958         Larry Wilson         S         8         1962-63, 1965-70           MacArthur Lane         RB         1         1970         Ron Wolfley         ST         4         1986-89								
Seth Joyner         LB         1         1994         Roger Wehrli         CB         7         1970-71, 1974-77, 1979           E.J. Junior         LB         2         1984-85         Tom Wham         E         1         1951           Bill Koman         DE         2         1962, 1964         Aeneas Williams         CB         6         1994-99           Joe Kuharich         G         1         1941         Adrian Wilson         SS         5         2006, 08, 09*, 10-11           Dick Lane         DB         4         1954-56, 1958         Larry Wilson         S         8         1962-63, 1965-70           MacArthur Lane         RB         1         1970         Ron Wolfley         ST         4         1986-89		RB						
E.J. Junior LB 2 1984-85 Tom Wham E 1 1951 Bill Koman DE 2 1962, 1964 Aeneas Williams CB 6 1994-99 Joe Kuharich G 1 1941 Adrian Wilson SS 5 2006, 08, 09*, 10-11 Dick Lane DB 4 1954-56, 1958 Larry Wilson S 8 1962-63, 1965-70 MacArthur Lane RB 1 1970 Ron Wolfley ST 4 1986-89								
Bill Koman         DE         2         1962, 1964         Aeneas Williams         CB         6         1994-99           Joe Kuharich         G         1         1941         Adrian Wilson         SS         5         2006, 08, 09*, 10-11           Dick Lane         DB         4         1954-56, 1958         Larry Wilson         S         8         1962-63, 1965-70           MacArthur Lane         RB         1         1970         Ron Wolfley         ST         4         1986-89								
Joe Kuharich         G         1         1941         Adrian Wilson         SS         5         2006, 08, 09*, 10-11           Dick Lane         DB         4         1954-56, 1958         Larry Wilson         S         8         1962-63, 1965-70           MacArthur Lane         RB         1         1970         Ron Wolfley         ST         4         1986-89								
Dick Lane         DB         4         1954-56, 1958         Larry Wilson         S         8         1962-63, 1965-70           MacArthur Lane         RB         1         1970         Ron Wolfley         ST         4         1986-89								
MacArthur Lane RB 1 1970 Ron Wolfley ST 4 1986-89								
Non-workey 31 4 1900 05								
Jimmy Lawrence HB 1 1939 Bob Young G 2 1978-79	Jimmy Lawrence	HB	1	1939	Bob Young	G	2	1978-79

\* Selected but did not play
Note: The year listed indicates the season for which a player was selected and not the year in which the game was played

	YEAR-B			E DEFEN O MERG	NSIVE RANK SER	(INGS	
Year	Total	Rush	Pass	Year	Total	Rush	Pass
2021	11	20	7	1995	26	30	15
2020	13	22	10	1994	3	4	4
2019	32	24	31	1993	21	19	19
2018	20	32	4	1992	24	10	27
2017	6	6	14	1991	16	26	7
2016	2	6 9 6	4	1990	18	26	8 22
2015	5	6	8	1989	26	27	22
2014	24	13	29	1988	14	16	12
2013	6	1	14	1987	25	19	25
2012	12	28	5	1986	4	25	1
2011	18	21	17	1985	15	24	8 9
2010	29	30	23	1984	8	14	9
2009	20	17	23	1983	6	8	14
2008	19	16	22	1982	14t	12	7
2007	17	9	28	1981	23	25	16
2006	29	16	30	1980	19	16	20
2005	8	10	12	1979	16	14	16
2004	12	27	9	1978	13	19t	7t
2003	26	19	29	1977	24	22	26
2002	29	30	28	1976	12	12	15
2001	28	24	26	1975	18	10	24
2000	30	30	11	1974	17	15	19
1999	22	30	10	1973	26	17	26
1998	21	20	17	1972	25	20	25
1997	27	27	15	1971	20	18	21
1996	21	21	21	1970	10	16	7

1024			Antrel Rolle	Defensive	Nov 18 at Cincinnati (Mook 11)
<b>1984</b> Neil Lomax Ottis Anderson	Offensive Offensive	Oct. 7 at Dallas (Week 6) Nov. 18 at N.Y. Giants (Week 12)	Antrel Rolle	Defensive Defensive	Nov. 18 at Cincinnati (Week 11) Dec. 30 vs. St. Louis (Week 17)
E.J. Junior Neil Lomax <b>1985</b>	Defensive Offensive	Nov. 25 vs. Philadelphia (Week 13) Dec. 16 at Washington (Week 16)	2008 Kurt Warner Sean Morey Antrel Rolle	Offensive Special Teams Defensive	Sept. 14 vs. Miami (Week 2) Oct. 12 vs. Dallas (Week 6) Nov. 2 at St. Louis (Week 9)
Leonard Smith Lonnie Young	Defensive Defensive	Nov. 4 vs. Dallas (Week 9) Dec. 8 vs. New Orleans (Week 14)	Neil Rackers Gerald Hayes	Special Teams Defensive	Nov. 16 at Seattle (Week 11) Dec. 7 vs. St. Louis (Week 14)
1986 Leonard Smith 1987	Defensive	Dec. 7 at Philadelphia (Week 14)	2009 Calais Campbell Dominique Rodgers-Cromartie	Special Teams Defensive	Sept. 20 at Jacksonville (Week Oct. 11 vs. Houston (Week 5)
Curtis Greer Neil Lomax 1988	Defensive Offensive	Sept. 13 at Dallas (Week 1) Dec. 20 at Tampa Bay (Week 15)	Adrian Wilson Kurt Warner LaRod Stephens-Howling	Defensive Offensive Special Teams	Oct. 25 at New York Giants (Week Nov. 8 at Chicago (Week 9) Nov. 29 at Tennessee (Week 12)
Neil Lomax Freddie Joe Nunn Roy Green	Offensive Defensive Offensive	Oct. 2 at L.A. Rams (Week 5) Oct. 30 at Dallas (Week 9) Nov. 13 vs. N.Y. Giants (Week 11)	Kurt Warner Ben Graham 2010	Offensive Special Teams	Dec. 6 vs. Minnesota (Week 13) Dec. 20 at Detroit (Week 15)
1989 Tim McDonald	Defensive	Nov. 12 vs. Dallas (Week 10)	Adrian Wilson Jay Feely	Defensive Special Teams	Sept. 12 at St. Louis (Week 1) Dec. 12 vs. Denver (Week 14)
<b>1991</b> Tim McDonald <b>1992</b>	Defensive	Oct. 20 vs. Atlanta (Week 8)	2011 Patrick Peterson Larry Fitzgerald	Special Teams Offensive	Nov. 6 vs. St. Louis (Week 9) Nov. 13 at Philadelphia (Week 1
Robert Massey Johnny Johnson	Defensive Offensive	Oct. 4 vs. Washington (Week 5) Nov. 8 at L.A. Rams (Week 10)	Patrick Peterson  2012	Special Teams	Nov. 27 at St. Louis (Week 12) Sept. 16 at New England (Week
<b>1993</b> Johnny Bailey Eric Swann	Special Teams Defensive	Sept. 12 at Washington (Week 2) Oct. 17 vs. Washington (Week 7)	Calais Campbell Larry Fitzgerald 2013	Defensive Offensive	Sept. 16 at New England (Week Sept. 23 vs. Philadelphia (Week
Ron Moore Ron Moore <b>1994</b>	Offensive Offensive	Dec. 5 vs. L.A. Rams (Week 14) Dec. 26 vs. N.Y. Giants (Week 17)	Patrick Peterson Carson Palmer John Abraham	Defensive Offensive Defensive	Sept. 29 at Tampa Bay (Week 4) Nov. 24 vs. Indianapolis (Week 2) Dec. 8 vs. St. Louis (Week 14)
Aeneas Williams Seth Joyner 1995	Defensive Defensive	Oct. 16 at Washington (Week 7) Nov. 20 vs. Philadelphia (Week 12)	Jay Feely  2014 Ted Ginn, Jr.	Special Teams Special Teams	Dec. 15 at Tennessee (Week 15)  Sept. 14 at New York Giants (Week
Jeff Feagles 1996	Special Teams	Nov. 26 vs. Atlanta (Week 13)	Chandler Catanzaro Larry Fitzgerald Justin Bethel	Special Teams Offensive Special Teams	Oct. 12 vs. Washington (Week 6 Oct. 26 vs. Philadelphia (Week 8 Nov. 2 at Dallas (Week 9)
LeShon Johnson Kent Graham Boomer Esiason Boomer Esiason	Offensive Offensive Offensive Offensive	Sept. 22 at New Orleans (Week 4) Sept. 29 vs. St. Louis (Week 5) Nov. 10 at Washington (Week 11) Nov. 24 vs. Philadelphia (Week 13)	Patrick Peterson Chandler Catanzaro	Defensive Special Teams	Nov. 9 vs. St. Louis (Week 10) Dec. 11 at St. Louis (Week 15)
1997 Aeneas Williams 1998	Defensive	Sept. 7 vs. Dallas (Week 2)	Larry Fitzgerald David Johnson Tyrann Mathieu Chandler Catanzaro	Offensive Special Teams Defensive Special Teams	Sept. 20 at Chicago (Week 2) Sept. 20 at Chicago (Week 2) Sept. 27 vs. San Francisco (Week Dec. 10 vs. Minnesota (Week 14)
Simeon Rice Ronald McKinnon Joe Nedney	Defensive Defensive Special Teams	Sept. 20 vs. Philadelphia (Week 3) Oct. 11 vs. Chicago (Week 6) Nov. 8 vs. Washington (Week 10)	Deone Bucannon Dwight Freeney	Defensive Defensive	Dec. 10 vs Minnesota (Week 14) Dec. 20 at Philadelphia (Week 1 Dec. 27 vs Green Bay (Week 16)
Tommy Bennett Chris Jacke Kwamie Lassiter	Defensive Special Teams Defensive	Dec. 13 at Philadelphia (Week 15) Dec. 20 vs. New Orleans (Week 16) Dec. 27 vs. San Diego (Week 17)	Marcus Cooper David Johnson David Johnson	Defensive Offensive	Sept. 18 vs. Tampa Bay (Week 2) Oct. 6 at San Francisco (Week 5) Dec. 4 vs. Washington (Week 13)
1999 Chris Jacke 2000	Special Teams	Sept. 12 at Philadelphia (Week 1)	2017 J.J. Nelson Adrian Peterson	Offensive Offensive	Sept. 17 at Indianapolis (Week 2) Oct. 15 vs. Tampa Bay (Week 6)
Jake Plummer Aeneas Williams	Offensive Defensive	Sept. 10 vs. Dallas (Week 2) Nov. 5 vs. Washington (Week 10)	Karlos Dansby Phil Dawson	Defensive Special Teams	Nov. 5 at San Francisco (Week 9) Nov. 26 vs. Jacksonville (Week 1
2 <b>001</b> Bill Gramatica Bill Gramatica	Special Teams Special Teams	Nov. 18 vs. Detroit (Week 11) Nov. 25 at San Diego (Week 12)	2018 Chandler Jones	Defensive	Oct. 7 at San Francisco (Week 5)
2002 MarTay Jenkins Bill Gramatica Adrian Wilson	Special Teams Special Teams Defensive	Sept. 15 at Seattle (Week 2) Oct. 6 at Carolina (Week 5) Oct. 20 vs. Dallas (Week 7)	<b>2019</b> Kyler Murray Chandler Jones Patrick Peterson Chandler Jones	Offensive Defensive Defensive	Oct. 13 vs. Atlanta (Week 6) Oct. 20 at N.Y. Giants (Week 7) Dec. 15 vs. Cleveland (Week 15) Dec. 22 at Seattle (Week 16)
2003 Dexter Jackson 2004	Defensive	Sept. 21 vs. Green Bay (Week 3)	2020 Kyler Murray	Offensive	Oct. 11 at N.Y. Jets (Week 5)
Adrian Wilson Neil Rackers Bertrand Berry 2005	Defensive Special Teams Defensive	Oct. 3 vs. New Orleans (Week 4) Oct. 24 vs. Seattle (Week 7) Nov. 14 vs. N.Y. Giants (Week 10)	Budda Baker Kyler Murray DeAndre Hopkins Haason Reddick Kyler Murray	Defensive Offensive Offensive Defensive Offensive	Oct. 19 at Dallas (Week 6) Oct. 25 vs. Seattle (Week 7) Nov. 15 vs. Buffalo (Week 10) Dec. 13 at N.Y. Giants (Week 14) Dec. 20 vs. Philadelphia (Week 15)
Kurt Warner Neil Rackers	Offensive Special Teams	Nov. 20 at St. Louis (Week 11) Oct. 2 vs. San Francisco (Week 4)	2021 Chandler Jones Kyler Murray	Defensive Offensive	Sept. 12 at Tennessee (Week 1) Sept. 19 vs. Minnesota (Week 2)
2006 Kurt Warner 2007	Offensive	Sept. 10 vs. San Francisco (Week 1)	Byron Murphy, Jr. Matt Prater Chandler Jones	Defensive Special Teams Defensive	Sept. 26 at Jacksonville (Week 3) Oct. 17 at Cleveland (Week 6)
Steve Breaston Rod Hood Karlos Dansby	Special Teams Defensive Defensive	Sept. 30 vs. Pittsburgh (Week 4) Oct. 7 at St. Louis (Week 5) Nov. 11 vs. Detroit (Week 10)	Jordan Hicks Matt Prater	Defensive Special Teams	Nov. 21 at Seattle (Week 11) Dec. 5 at Chicago (Week 13) Jan. 2, 2022 at Dallas (Week 17)

#### OVERTIME GAMES (REGULAR AND POSTSEASON) Total OT Games: . . . . . . . . . 49 Home: .....21-9-3 Winning the Toss: ..... 14-9-4 Record: ......29-16-4 Road: .....8-7-1 Losing the Toss: ............15-7 Opponent Result Game-winning score **Coin Toss** 48-yard Zane Gonzalez FG (0:15) Sun., Oct. 25, 2020\* W, 37-34 Seattle Lost Sun., Sept. 8, 2019 Detroit T. 27-27 Won Sun., Oct. 1, 2017 San Francisco W, 18-15 19-yard TD pass, Carson Palmer to Larry Fitzgerald (0:32) Lost Sun., Sept. 17, 2017 at Indianapolis W, 16-13 30-yard Phil Dawson FG (8:02) Lost Sun., Oct. 23, 2016 Seattle Seahawks T, 6-6 Won Sat., Jan. 16, 2016 Green Bay Packers W. 26-20 5-yard TD pass, Carson Palmer to Larry Fitzgerald (13:55) Won Sun., Dec. 15, 2013 at Tennessee Titans W, 37-34 41-yard Jay Feely FG (10:18) Lost Sun., Oct. 14, 2012 Buffalo Bills L, 16-19 25-yard Rian Lindell FG (11:10) Lost Sun., Sept. 30, 2012 Miami Dolphins W. 24-21 46-yard Jay Feely FG (8:29) Won 28-yard Jay Feely FG (5:59) Sun., Jan. 1, 2012 Seattle Seahawks W. 23-20 Lost Sun., Dec. 18, 2011 Cleveland Browns W, 20-17 22-yard Jay Feely FG (10:56) Lost W, 19-13 52-yard TD pass, Kevin Kolb to LaRod Stephens-Howling Sun., Dec. 4, 2011 Dallas Cowboys Won Sun., Nov. 6, 2011 St. Louis Rams W, 19-13 99-yard Patrick Peterson punt return TD Lost at Minnesota Vikings L. 24-27 35-yard Ryan Longwell FG (9:49) Sun., Nov. 7, 2010 Won Sun., Jan. 10, 2010 Green Bay Packers W. 51-45 Dansby 17-yard TD on fumble caused by M. Adams sack (13:42) Lost Sun., Oct. 12, 2008 Dallas Cowboys W, 30-24 M. Beisel 3-yard TD return on S. Morey blocked punt (14:05) Lost W, 30-27 Sun., Dec. 23, 2007 Atlanta Falcons 31-vard Neil Rackers FG (9:30) Won Sun., Nov. 25, 2007 San Francisco 49ers L. 31-37 Banta-Cain fumble recovery in endzone (4:56) Won Sun., Dec. 12, 2004 San Francisco 49ers L, 28-31 31-yard Todd Peterson FG (6:22) Lost Sun., Oct. 10, 2004 at San Francisco 49ers L, 28-31 32-yard Todd Peterson FG (3:23) Lost L, 27-30 49-yard Jeff Wilkins FG (3:38) Sun., Nov. 30, 2003 St. Louis Rams Lost Sun., Oct. 26, 2003 San Francisco 49ers W. 16-13 39-yard Tim Duncan FG (4:59) Won Sun., Dec. 8, 2002 Detroit Lions W, 23-20 42-yard Bill Gramatica FG (4:12) Won Sun., Oct. 20, 2002 Dallas Cowboys W, 9-6 40-yard Bill Gramatica FG (11:45) Lost W, 34-31 36-yard Bill Gramatica FG (7:29) Sun., Dec. 2, 2001 at Oakland Raiders Lost W, 20-17 Sun., Dec. 13, 1998 at Philadelphia Eagles 32-yard Chris Jacke FG (4:30) Sun., Nov. 30, 1997 Pittsburgh Steelers L. 20-26 10-yard Jerome Bettis TD run (5:34) Won Sun., Oct. 19, 1997 at Philadelphia Eagles 24-yard Chris Boniol FG (4:02) Won L, 10-13 Sun., Sept. 14, 1997 at Washington L, 13-19 40-yard TD pass, Gus Frerotte to Michael Westbrook (1:36) Won Sun., Sept. 7, 1997\* Dallas Cowboys W. 25-22 20-vard Kevin Butler FG (8:30) Lost Sun., Nov. 10, 1996 at Washington W, 37-34 32-yard Kevin Butler FG (14:27) Won Sun., Sept. 29, 1996 St. Louis Rams W, 31-28 24-yard Greg Davis FG (1:54) Won Sun., Nov. 26, 1995 Atlanta Falcons 28-yard Greg Davis FG (1:43) W. 40-37 Lost 50-yard TD pass, Warren Moon to Qadry Ismail (2:16) Sun., Nov. 12, 1995 Minnesota Vikings L. 24-30 Lost Sun., Oct. 29, 1995 Seattle Seahawks W, 20-14 72-yard Lorenzo Lynch INT return (11:16) Won Sun., Oct. 8, 1995 at New York Giants L, 21-27 58-yard Jessie Armstead INT return (4:05) Won Sun., Nov. 27, 1994 Chicago Bears 27-yard Kevin Butler FG (8:11) L, 16-19 Won Sun., Oct. 30, 1994 Pittsburgh Steelers W. 20-17 51-yard Greg Davis FG (1:40) Lost Sun., Oct. 16, 1994 at Washington W, 19-16 29-yard Todd Peterson FG (10:00) Lost Sun., Dec. 19, 1993 at Seattle Seahawks W, 30-27 41-yard Greg Davis FG (6:45) Won Sun., Dec. 7, 1986 at Philadelphia Eagles T. 10-10 None Won Sun., Sept. 8, 1985 at Cleveland Browns W, 27-24 35-yard Neil O'Donoghue FG (5:27) Won Mon., Oct. 24, 1983 New York Giants T, 20-20 None Won Sun., Nov. 9, 1980 Atlanta Falcons L, 27-33 21-yard Ray Strong TD run (4:20) Lost Sun., Sept. 14, 1980 at San Francisco 49ers 33-yard Ray Wersching FG (4:12) L, 21-24 Won 27-yard Rafael Septien FG (3:28) Sun., Oct. 15, 1978 Dallas Cowbovs L. 21-24 Lost Sun., Oct. 31, 1976 San Francisco 49ers W, 23-20 21-yard Jim Bakken FG (6:42) Won Sun., Nov. 16, 1975 Washington W, 20-17 37-yard Jim Bakken FG (7:00) Won Sun., Sept. 28, 1975 at Dallas Cowboys L, 31-37 3-yard TD pass, Roger Staubach, to Billy Jo DuPree (7:53) \* Sunday Night Football

# **ALL-NFL/POSTSEASON AWARDS**

## 1960

All-Pro

Jerry Norton, S (AP, UPI) Sonny Randle, E (AP, UPI)

# 1961

All-Pro

Jimmy Hill, DHB (NEA) Jerry Norton, S (NEA)

## 1963

All-Pro

Bobby Joe Conrad, FL (AP, UPI) Len Gray, G (UPI) Larry Wilson, S (UPI)

#### 1964

All-Pro

Bob DeMarco, C (NEA) Pat Fischer, DB (AP, NEA, UPI) Ken Gray, G (AP, UPI) Dale Meinert, LB (NEA)

### 1965

All-Pro

Ken Gray, G (UPI)

#### 1966

All-Pro

Larry Wilson, S (AP, NEA, UPI)

# 1967

All-Pro

Bob DeMarco, C (AP) Ernie McMillan, T (NEA) Jackie Smith, TE (UPI) Larry Wilson, S (AP, NEA)

#### 1968

All-Pro

Larry Wilson, S (AP, NEA, UPI)

# 1969

All-Pro

Larry Wilson, S (AP, NEA, UPI)

# 1970

All-Pro

MacArthur Lane, RB (NEA) Roger Wehrli, CB (NEA) Larry Wilson, S (PFWA)

All-NFC

MacArthur Lane, RB (UPI) Ernie McMillan, T (UPI) Larry Stallings, LB (UPI) Roger Wehrli, CB (UPI) Larry Wilson, S (AP, UPI)

# 1971

All-NFC

Ernie McMillan, T (UPI) Roger Wehrli, CB (UPI)

# 1974

All-Pro

Mel Gray, WR (NEA) Roger Wehrli, CB (NEA)

All-NFC

Jim Hart, QB (AP, UPI, Sporting News) Roger Wehrli, CB (AP, UPI, Sporting News)

NFC Player-of-the-Year

Jim Hart, QB (UPI)

Terry Metcalf, RB (New York PFWA)

NFL Coach-of-the-Year

Don Coryell (AP, Sporting News)

## NFC Coach-of-the-Year

Don Coryell (UPI, PFWA)

(Note: Metcalf was runner-up for NFL MVP by AP and NFC player-of-the-year by UPI.)

# 1975

All-Pro

Jim Bakken, K (AP, NEA, PFWA, Pro Football Weekly, N.Y. News) Dan Dierdorf, T (PFWA, N.Y. News) Mel Gray, WR (AP, PFWA, N.Y. News, Pro Football Weekly, Football News) Terry Metcalf, KR (Football News)

Roger Wehrli, CB (AP, PFWA, N.Y. News, Pro Football Weekly)

#### All-NFC

Jim Bakken, K (AP, Inside Football Report, Pro Football Weekly, Sporting News) Tom Banks, C (Pro Football Weekly)

Dan Dierdorf, T (AP, UPI, Inside Football Report, Pro Football Weekly, N.Y. News)

Mel Gray, WR (AP, UPI, Inside Football Report, Pro Football Weekly, N.Y. News, Sporting News)

Terry Metcalf, RB (AP, UPI, Inside Football Report, Pro Football Weekly, N.Y. News, Sporting News); (Pro Football Weekly as KR)

Roger Wehrli, CB (AP, UPI, Inside Football Report, Pro Football Weekly, N.Y. News, Sporting News)

#### NFL MVP

Terry Metcalf, RB (N.Y. News)

#### NFC Coach-of-the-Year

Don Coryell (Inside Football Report)

# 1976

All-Pro

Jim Bakken, K (AP, NEA, PFWA, Pro Football Weekly)

Tom Banks, C (AP, Football Digest)
Dan Dierdorf, T (AP, NEA, PFWA, N.Y. News,
N.Y. Post)

Conrad Dobler, G (NEA)

Roger Wehrli, CB (AP, PFWA)

All-Pro (Second Team)

Tom Banks, C (NEA, PFWA)

Conrad Dobler, G (AP)

### All-NFC

Jim Bakken, K (AP, UPI, Sporting News, N.Y. News, Pro Football Weekly) Conrad Dobler, G (AP, UPI, Sporting News) Mel Gray, WR (AP, Sporting News) Roger Wehrli, CB (AP, UPI, Sporting News, Pro Football Weekly, N.Y. News)

Bob Young, G (N.Y. News)

NFC Offensive Lineman-of-the-Year

Dan Dierdorf, T (NFC players)

# 1977

All-Pro

Dan Dierdorf, T (AP, PFWA, NEA) Roger Wehrli, CB (AP, NEA)

All-Pro (Second Team)

Tom Banks, C (AP)

### All-NFC

Tom Banks, C (UPI, Sporting News)
Dan Dierdorf, T (UPI, Sporting News)
Bob Young, G (Sporting News)

NFC Offensive Lineman-of-the-Year Dan Dierdorf, T (NFC players)

# 1978

All-Pro

Dan Dierdorf, T (AP, NEA, PFWA, *Pro Football Weekly*)

# All-NFC

Dan Dierdorf, T (Sporting News, UPI)
Tom Banks, C (Sporting News, UPI, Pro
Football Weekly)

Bob Young, G (Sporting News, Pro Football Weekly)

# Honorable Mention All-NFC

Ken Stone, S (UPI)

Pat Tilley, WR (UPI)

Roger Wehrli, CB (UPI)

#### All-Rookie NFC

Ken Greene, S (UPI, Pro Football Weekly)

NFC Offensive Lineman-of-the-Year

Dan Dierdorf, T (NFC players)

# 1979

All-Pro

Ottis Anderson, RB (AP, PFWA) Bob Young, G (AP, *Pro Football Weekly*) **All-NFC** 

Ottis Anderson, RB (UPI, Sporting News,

Pro Football Weekly)
Tom Banks, C (UPI, Sporting News)

Roy Green, KR (Sporting News, Pro Football Weekly)

Roger Wehrli, CB (UPI, Sporting News, Pro Football Weekly)

Bob Young, G (UPI, Sporting News, Pro Football Weekly)

# NFL All-Rookie

Ottis Anderson, RB (*Pro Football Weekly,* UPI, *Football Digest*)

Joe Bostic, T (Football Digest)

NFL Player-of-the-Year

Ottis Anderson, RB (AP, UPI, Sporting News, Pro Football Weekly, PFWA, Football Digest. Offense-N.Y. News)

NFC Rookie-of-the-Year

Ottis Anderson, RB (UPI, Sporting News)

# 1980

All-Pro

Pat Tilley, WR *(Sports Illustrated)*Dan Dierdorf, T (NEA)

NFL All-Rookie

Rush Brown, T (UPI, Pro Football Weekly,

Football Digest)

All-NFC (Second Team)
Ottis Anderson, RB (AP, UPI)

Dan Dierdorf, T (AP. UPI) Pat Tilley, WR (UPI)

# 1981

All-Pro

Roy Green, WR/DB (Sports Illustrated)

All-NFC

Roy Green, WR/DB (Pro Football Weekly)

NFL All-Rookie

Neil Lomax, QB (UPI, PFWA, Football Digest, Pro Football Weekly)

E.J. Junior, LB (UPI, Football Digest, Pro Football Weekly)

Carl Pirdsona D (UDI)

Carl Birdsong, P (UPI) Stump Mitchell, RB (*Pro Football Weekly*) Greg LaFleur, TE (PFWA, *Football Digest*)

# 1982

NFL All-Rookie

Luis Sharpe, T (*Pro Football Weekly*, PFWA, Football Digest)

Tootie Robbins, T (Football Digest, Pro Football Weekly, PFWA)

Benny Perrin, S (Pro Football Weekly, PFWA)

# 1983

All-Pro

Roy Green, WR (AP, NEA, PFWA, Football Digest, Pro Football Weekly, Sporting News, College & Pro Football Newsweekly, Football Digest)

#### All-NFC

Carl Birdsong, P (UPI, *Pro Football Weekly*) Roy Green, WR (UPI, *Pro Football Weekly*)

Roy Green, WR (AP, NEA, PFWA, Sporting News, College & Pro Football Newsweekly, Pro Football Weekly, Football Digest, Seagram Sports Award) E.J. Junior, ILB (AP, NEA, PFWA, Football

Digest)

All-NFC Roy Green, WR (UPI, Pro Football Weekly)

E.J. Junior, ILB (UPI)

Curtis Greer, DE (UPI)

Stump Mitchell, KR (Pro Football Weekly)

Randy Clark, C (NEA) Luis Sharpe, T (UPI)

Neil Lomax, QB (UPI)

#### 1985

#### All-NFC

E.J. Junior, ILB (UPI)

#### All-Rookie

Lance Smith, T (UPI)

Freddie Joe Nunn, OLB (UPI, Football Digest) Lonnie Young, S (UPI, Football Digest)

#### 1986

#### All-Pro (Second Team)

Leonard Smith, SS (AP, UPI, NEA) Vai Sikahema, PR-KR (AP)

#### ALL-NFC

Vai Sikahema, PR-KR (Pro Football Weekly) Ron Wolfley, Special Teams (PFWA)

#### All-Rookie

Gene Chilton, C (Pro Football Weekly) Vai Sikahema, PR-KR (Pro Football Weekly) John Lee, K (PFWA, Pro Football Weekly)

#### 1987

#### All-Pro

J.T. Smith, WR (Pro Football Weekly, Sporting News)

Ron Wolfley, special teams (Pro Football Weekly)

Vai Sikahema, KR (AP)

#### All-Pro (Second Team)

Robert Awalt, TE (NEA)

Luis Sharpe, T (UPI)

J.T. Smith, WR (AP, Sporting News)

#### NFL All-Rookie

Robert Awalt, TE (UPI, PFWA, Pro Football Weekly, Football Digest)

Todd Peat, G (UPI, PFWA, Pro Football Weekly, Football Digest)

#### All-NFC

Leonard Smith, SS (Football News)

J.T. Smith, WR (UPI)

# All-NFC (Second Team)

Neil Lomax, QB (UPI)

#### NFL Rookie-of-the-Year

Robert Awalt, TE (Sporting News)

NFC Rookie-of-the-Year

Robert Awalt, TE (UPI)

# All-Pro (Second Team)

Luis Sharpe, T (AP)

#### All-Pro (Honorable Mention)

Derek Kennard, C (AP) Freddie Joe Nunn, DE (AP) Lonnie Young, FS (AP)

#### All-NFC

Luis Sharpe, T (UPI)

# All-NFC (Second Team)

Freddie Joe Nunn, DE (UPI)

#### 1989

#### All-Pro (Second Team)

Rich Camarillo, P (AP)

Tim McDonald, S (UPI, Pro Football Weekly) Ron Wolfley, special teams (Pro Football Weeklv)

#### All-NFC Second Team

Rich Camarillo, P (UPI)

#### All-Rookie

Eric Hill, LB (UPI, Pro Football Newsweekly, Pro Football Weekly, Football Digest) Joe Wolf, T (UPI, Pro Football Newsweekly,

Pro Football Weekly, Football Digest) Jim Wahler, DT (Pro Football Newsweekly, Pro Football Weekly)

#### All-Pro (Second Team)

Luis Sharpe, T (AP)

Rich Camarillo, P (UPI)

### NFL Rookie-of-the-Year

Johnny Johnson, RB (Football Digest)

# NFL Offensive Rookie-of-the-Year

Johnny Johnson, RB (College & Pro Football Newsweekly)

#### NFL All-Rookie

Johnny Johnson, RB (UPI, PFWA, Pro Football Weekly, College & Pro Football Newsweekly, Football Digest, Football News)

Ricky Proehl, WR (UPI, PFWA, Pro Football Weekly, College & Pro Football Newsweekly, Football Digest)

#### 1991

#### All-Pro

Tim McDonald, SS (AP)

### All-Pro (Second Team)

Tim McDonald, SS (NEA)

#### NFL All-Rookie Team

Aeneas Williams, CB (PFWA, College & Pro Football Newsweekly, Pro Football Weekly, Football News, Football Digest)

Rich Camarillo, P (UPI, Pro Football Weekly) Tim McDonald, SS (Pro Football Weekly, Football News)

## 1992

#### All-Pro

Rich Camarillo, P (PFWA, Pro Football Weekly, AP)

Tim McDonald, SS (NEA)

#### All-Pro (Second Team)

Rich Camarillo, P (NEA)

Tim McDonald, SS (AP, College & Pro Football Newsweekly)

#### ALL-NFC

Rich Camarillo, P (UPI)

Johnny Bailey, KR (UPI)

#### Golden Toe Award

Rich Camarillo, P

#### 1993

# All-Pro (Second Team)

Rich Camarillo, P (AP, College & Pro Football Newsweekly)

#### AII-NFC

Rich Camarillo, P (UPI, Football News)

#### 1994

## All-Pro

Aeneas Williams, CB (Sports Illustrated, USA Today)

Jeff Feagles, P (USA Today)

# All-Pro (Second Team)

Aeneas Williams, CB (AP, College & Pro Football Newsweekly, Football Digest)

#### All-NFC

Aeneas Williams, CB (Football News, UPI)

# All-NFC (Second Team)

Seth Joyner, LB (UPI)

#### All-Rookie

Anthony Redmon, G (Football News, Pro Football Weekly, PFWA)

### 1995

Larry Centers, RB (Sports Illustrated) Eric Swann, DT (The Sporting News) Aeneas Williams, CB (AP, College & Pro Football Newsweekly, Pro Football Weekly, PFWA, The Sporting News, USA Today)

#### All-Pro (Second Team)

Larry Centers, RB (College & Pro Football Newsweekly)

Jeff Feagles, P (Football Digest)

Eric Hill, LB (Football Digest)

Aeneas Williams, CB (Football Digest)

### AII-NFC

Jeff Feagles, P (Football News, UPI) Aeneas Williams, CB (Football News, UPI)

#### All-NFC (Second Team)

Eric Swann, DT (UPI)

#### All-Pro

Larry Centers, FB (AP, Football Digest, Sports Illustrated)

Eric Swann, DT (College & Pro Football Newsweekly)

Aeneas Williams, CB (Pro Football Weekly/ PFWA)

# All-Pro (Second Team)

Aeneas Williams, CB (Football Digest)

#### All-NFC

Lomas Brown, T (Football News)

Aeneas Williams, CB (Football News, UPI)

# All-NFC (Second Team)

Seth Joyner, LB (UPI) Simeon Rice, DE (UPI)

# Eric Swann, DT (UPI)

All-Rookie Simeon Rice, DE (College & Pro Football Newsweekly, Football News, Pro

Football Weekly/PFWA) Aaron Graham, C (Pro Football Weekly/PFWA)

# Defensive Rookie-of-the-Year

Simeon Rice, DE (AP, Pro Football Weekly/ PFWA, College & Pro Football Newsweekly)

# NFC Rookie-of-the-Year

Simeon Rice, DE (UPI)

#### 1997 All-Pro

Aeneas Williams, CB (AP, Sports Illustrated, Pro Football Weekly, The Sporting News, Football Digest, USA

Today) Rob Moore, WR (AP, Sports Illustrated, Pro Football Weekly, College & Pro Football Weekly, Football Digest)

# All-Pro (Second Team)

Aeneas Williams, CB (College & Pro Football Weekly)

Rob Moore, WR (Pro Football Weekly) Aeneas Williams, CB (Pro Football Weekly, Football News)

#### All-Rookie

Jake Plummer, QB (Pro Football Weekly, College & Pro Football Weekly, Football News)

Mark Smith, DT (College & Pro Football



All-Pro (Second Team)

Kwamie Lassiter, FS (College & Pro Football Weekly)

#### All-Rookie

Andre Wadsworth, DE (College & Pro Football Newsweekly, Pro Football Weekly, Football Digest)

Corey Chavous, CB (College & Pro Football Newsweekly)

#### 1999

All-Pro (Second Team)

Simeon Rice, DE (AP, Football Digest)

# 2000

All-Pro

Pat Tillman, S (Sports Illustrated) All-Pro (Second Team)

Scott Player, P (Pro Football Weekly)

MarTay Jenkins, KR (Football Digest) All-NFL (First Team)

Scott Player, P (Football News)

# 2001

All-Pro

David Boston, WR (Associated Press, Sports Illustrated, Pro Football Weekly, The Sporting News)

All-Pro (Second Team)

David Boston, WR (Football Digest, College & Pro Football Newsweekly)

All-Rookie (First Team)

Leonard Davis, G (Pro Football Weekly, Football News)

Arnold Jackson, PR (Football News)

All-NFC (First Team)

David Boston, WR (Pro Football Weekly, Football News)

#### 2003

Offensive Rookie-of-the-Year

Anquan Boldin, WR (Associated Press, Pro Football Weekly/PFWA, Football Digest)

Rookie-of-the-Year

Anquan Boldin, WR (The Sporting News, Sports Illustrated)

All-Pro

Anguan Boldin, WR (Associated Press, Sports Illustrated, Pro Football Weekly, The Sporting News)

All-Rookie (First Team)

Anquan Boldin, WR (Pro Football Weekly)

#### 2004

All-Pro (Second Team)

Bertrand Berry, DE (Associated Press, College & Pro Football Weekly)

All-Conference

Bertrand Berry, DE (Pro Football Weekly) All-Rookie

Karlos Dansby (Pro Football Weekly) Darnell Dockett (Pro Football Weekly) Alex Stepanovich (Pro Football Weekly)

### 2005

Neil Rackers, K (Associated Press, Sports Illustrated, Pro Football Weekly, Sporting News)

All-Conference

Neil Rackers, K (Pro Football Weekly) All-NFL

Neil Rackers, K (Associated Press, Pro Football Weekly)

#### 2006

All-Pro (Second Team)

Adrian Wilson, SS (AP)

All-NFL

Adrian Wilson, SS (PFW) (The Sporting News)

#### All Conference

Adrian Wilson, SS (PFW)

All-Pro (First Team)

Larry Fitzgerald, (AP) (The Sporting News)
All-Pro (Second Team)

Adrian Wilson, (AP) All-NFL

Larry Fitzgerald, (PFW/PFWA)

#### All-NFC

Larry Fitzgerald, (PFW/PFWA)

Adrian Wilson, (PFW/PFWA)

Sean Morey, (PFW/PFWA)

#### All-Rookie

Dominique Rodgers-Cromartie (The Sporting News) (PFW/PFWA)

#### 2008

All-Pro (First Team)

Larry Fitzgerald, WR (AP) (The Sporting News)

All-Pro (Second Team)

Adrian Wilson, SS (AP)

All-NFL

Larry Fitzgerald, WR (PFW/PFWA)

All-NFC

Larry Fitzgerald, WR (PFW/PFWA) Adrian Wilson, SS (PFW/PFWA) Sean Morey, ST (PFW/PFWA)

All-Rookie

Dominique Rodgers-Cromartie, CB (The Sporting News) (PFW/PFWA)

#### 2009

All-Pro (First Team)

Adrian Wilson, SS (AP)

All-Pro (Second Team)

Larry Fitzgerald, WR (AP) Darnell Dockett, DT (AP)

All-Pro (Sporting News)

Larry Fitzgerald, WR, Darnell Dockett, DT All-NFL

Adrian Wilson, SS (PFW/PFWA)

All-Rookie

Beanie Wells, RB (PFWA)

LaRod Stephens-Howling, ST (PFWA)

All-Pro (First Team)

Patrick Peterson, KR (AP) All-Pro (Second Team)

Larry Fitzgerald, WR (AP)

All-NFL

Patrick Peterson, PR (PFW/PFWA)

All-Rookie

Patrick Peterson, CB/PR (PFW/PFWA)

All-Pro (Sporting News)

Patrick Peterson, PR

All-Pro (Second Team)

Daryl Washington, LB (AP)

All-Pro (First Team)

Patrick Peterson, CB (AP) All-Pro (Second Team)

Karlos Dansby, LB (AP)

All-NFL

Patrick Peterson, CB (PFWA) Justin Bethel, ST (PFWA)

ALL-NFC

Patrick Peterson, CB (PFWA) Justin Bethel, ST (PFWA)

All-Rookie Tyrann Mathieu, CB (PFWA)

Daryl Washington, LB (AP) Executive of the Year

Steve Keim (Pro Football Talk)

All-Pro (Second Team)

Calais Campbell, DE (AP)

AII-NFC

Justin Bethel, ST (PFWA)

Calais Campbell, DE (PFWA)

All-Rookie

Deonne Bucannon, S (PFWA)

Executive of the Year

Steve Keim (Sporting News, Pro Football Talk)

Coach of the Year

Bruce Arians (AP, PFWA, Sporting News)

All-Pro (First Team)

Tyrann Mathieu, S (ÁP)

Patrick Peterson, CB (AP) All-Pro (Second Team)

Mike Iupati, G (AP) Carson Palmer, QB (AP)

All-NFL

Justin Bethel, ST (PFWA)

Tvrann Mathieu, S (PFWA) Patrick Peterson, CB (PFWA)

All-NFC Justin Bethel, ST (PFWA)

Tyrann Mathieu, S (PFWA) Patrick Peterson, CB (PFWA)

Comeback Player of the Year Carson Palmer, QB (Sporting News)

FedEx Air Player of the Year

Carson Palmer, QB

### 2016

All-Pro (First Team)

David Johnson, Flex (AP)

All-Pro (Second Team) Calais Campbell, DT (AP)

All-NFL

David Johnson, RB (PFWA)

All-NFC

David Johnson, RB (PFWA) Patrick Peterson, CB (PFWA)

# 2017

All-Pro (First Team)

Chandler Jones, LB (AP, Sporting News)

Budda Baker, ST (AP)

All-NFL

Chandler Jones, OLB (PFWA) Budda Baker, ST (PFWA)

#### All-Rookie Budda Baker, ST (PFWA)

2018

All-Rookie Zeke Turner, ST (PFWA)

Offensive Rookie of the Year

Kyler Murray, QB (Associated Press) All-Rookie

Kyler Murray, QB (PFWA)

All-Pro (First Team) Chandler Jones, Edge (AP)

All-NFL

# Chandler Jones (PFWA, Sporting News)

2020 All-Pro (First Team)

Budda Baker, S (Associated Press)

All-Pro (Second Team) DeAndre Hopkins, WR (Associated Press)

All-Rookie Isaiah Simmons, LB (PFWA)

# 2021

All-Pro (Second Team)

Budda Baker, S (Associated Press)

			DRAFT				
	CA				DRAFT CHOICES		
Year	Player (overall pick)	Posit	ion School		Player (overall pick)	Position	
2022	Traded	LD	Tulaa	1978	Ken Greene (19)	DB	Washington State
2021	Zaven Collins (16)	LB	Tulsa	1977	Steve Pisarkiewicz (19)	QB	Missouri
2020	Isaiah Simmons (8)	LB	Clemson	1976	Mike Dawson (22)	DT	Arizona
2019	Kyler Murray (1)	QB	Oklahoma	1975	Tim Gray (21)	CB	Texas A&M
2018	Josh Rosen (10)	QB	UCLA	1974	J.V. Cain (7)	TE	Colorado
2017	Haason Reddick (13)	LB	Temple	1973	Dave Butz (5)	DT	Purdue
2016	Robert Nkemdiche (29)	DT	Mississippi	1972	Bobby Moore (4)	WR	Oregon
2015	D.J. Humphries (24)	Ţ	Florida	1971	Norm Thompson (17)	DB	Utah
2014	Deone Bucannon (27)	S	Washington State	1970	Larry Stegent (8)	RB	Texas A&M
2013	Jonathan Cooper (7)	G	North Carolina	1969	Roger Wehrli (19)	DB	Missouri
2012	Michael Floyd (13)	WR	Notre Dame	1968	MacArthur Lane (13)	RB	Utah State
2011	Patrick Peterson (5)	CB	Louisiana State	1967	Dave Williams (16)	WR	Washington
2010	Dan Williams (26)	DT	Tennessee	1966	Carl McAdams (8)	LB	Oklahoma
2009	Beanie Wells (31)	RB	Ohio State	1965	Joe Namath (12)	QB	Alabama
2008	Dominique Rodgers-Cromartie (16)	CB	Tennessee State	1964	Ken Kortas (9)	T	Louisville
2007	Levi Brown (5)	T	Penn State	1963	Jerry Stovall (2)	HB	Louisiana State
2006	Matt Leinart (10)	QB	Southern California		Don Brumm (13)	E	Purdue
2005	Antrel Rolle (8)	CB	Miami (Fla.)	1962	Fate Echlos (6)	T	Northwestern
2004	Larry Fitzgerald (3)	WR	Pittsburgh		Irv Goode (12)	C	Kentucky
2003	Bryant Johnson (17)	WR	Penn State	1961	Ken Rice (8)	Ť	Auburn
	Calvin Pace (18)	DE	Wake Forest	1960	George Izo (2)	QB	Notre Dame
2002	Wendell Bryant (12)	DT	Wisconsin	1959	Billy Stacy (3)	В	Mississippi State
2001	Leonard Davis (2)	T	Texas	1958	King Hill (bonus choice)	QВ	Rice
2000	Thomas Jones (7)	RB	Virginia	1330	John David Crow (1)	В	Texas A&M
1999	David Boston (8)	WR	Ohio State	1957	Jerry Tubbs (9)	Č	Oklahoma
	L.J. Shelton (21)	T	Eastern Michigan	1956	Joe Childress (6)	В	Auburn
1998	Andre Wadsworth (3)	DE	Florida State	1955	Max Boydston (1)	Ë	Oklahoma
1997	Tom Knight (9)	CB	Iowa	1955	Lamar McHan (1)	QB	Arkansas
1996	Simeon Rice (3)	DE	Illinois				
1995	Traded			1953	Johnny Olszewski	В	California
1994	Jamir Miller (10)	OLB	UCLA	1952	Ollie Matson (2)	В	San Francisco
1993	Garrison Hearst (3)	RB	Georgia	1951	Jerry Groom (5)	С	Notre Dame
	Ernest Dye (18)	T	South Carolina	1950	Choice to L.A. Rams		
1992	Traded			1949	Bill Fischer	G	Notre Dame
1991	Eric Swann (6)	DL	None	1948	Jim Spavital	В	Oklahoma State
1990	None			1947	DeWitt "Tex" Coulter (6)	Ţ	Army
1989	Eric Hill (10)	LB	Louisiana State	1946	Dub Jones (1)	В	Tulane
	Joe Wolf (17)	0L	Boston College	1945	Charley Trippi (1)	В	Georgia
1988	Ken Harvey (12)	OLB	California	1944	Pat Harder (2)	В	Wisconsin
1987	Kelly Stouffer (6)	QB	Colorado State	1943	Glenn Dobbs (3)	В	Tulsa
1986	Anthony Bell (5)	LB	Michigan State	1942	Steve Lach (4)	G	Duke
1985	Freddie Joe Nunn (18)	LB	Mississippi		Lloyd Cheatham (14)	В	Auburn
1984	Clyde Duncan (17)	WR	Tennessee	1941	John Kimbrough (2)	В	Texas A&M
1983	Leonard Smith (17)	CB	McNeese State	1940	George Cafego (1)	В	Tennessee
1982	Luis Sharpe (16)	T	UCLA	1939	Ki Aldrich (1)	С	Texas Christian
1982	E.J. Junior (5)	LB	Alabama	1938	Jack Robbins (5)	В	Arkansas
1980	Curtis Greer (6)	DE	Michigan		Milt Popovich (15)	В	Montana
1979	Ottis Anderson (8)	RB	Miami (Fla.)	1937	Ray "Buzz" Buivid (3)	В	Marguette
1979	Steve Little (15)	P/K	Arkansas	4000	Jim Lawrence (5)	В	Texas Christian
19/0	Steve Little (15)	r/K	AIRdIISdS			_	

- Traded to Ravens for Marquise Brown, WR
- 2. Trey McBride, TE, Colorado State (55)
- 3a. Cameron Thomas, LB, San Diego State (87)
- 3b. Myjai Sanders, LB, Cincinnati (100)
- 6a. Keaontay Ingram, RB, USC (201)
- 6b. Lecitus Smith, OL, Virginia Tech (215)
- 7a. Christian Matthew, CB, Valdosta State (244)
- 7b. Jesse Luketa, LB, Penn State (256)
- 7c. Marquis Hayes, OL, Oklahoma (257)

#### 2021

- 1. Zaven Collins, LB, Tulsa (16)
- Rondale Moore, WR, Purdue (49)
- Marco Wilson, CB, Florida (136)
- 6a. Victor Dimukeje, LB, Duke (210) 6b. Tay Gowan, CB, Central Florida (223)
- 7a. James Wiggins, S, Cincinnati (243)
- 7b. Michal Menet, OL, Penn State (247)

## 2020

- Isaiah Simmons, LB, Clemson (8) 1.
- Josh Jones, OL, Houston (72)
- 4a. Leki Fotu, DL, Utah (114)
- 4b. Rashard Lawrence, DL, Louisiana State (131)
- Evan Weaver, LB, California (202)
- 7. Eno Benjamin, RB, Arizona State (222)

### 2019

- 1. Kyler Murray, QB, Oklahoma (1)
- 2a. Byron Murphy, CB, Washington (33)
- 2b. Andy Isabella, WR, Massachusetts (62)
- 3. Zach Allen, DL, Boston College (65)

# Round - Name, Position, School (Overall)

- 4. Hakeem Butler, WR, Iowa State (103) 5. Deionte Thompson, S, Alabama (139)
- 6a. KeeSean Johnson, WR, Fresno State (174)
- 6b. Lamont Gaillard, OL, Georgia (179)
- 7a. Josh Miles, OL, Morgan State (248)
- 7b. Michael Dogbe, DL, Temple (249)
- 7c. Caleb Wilson, TE, UCLA (254)

#### 2018

- 1. Josh Rosen, QB, UCLA (10)
- Christian Kirk, WR, Texas A&M (47)
- Mason Cole, OL, Michigan (97)
- Chase Edmunds, RB, Fordham (134)
- Chris Campbell, CB, Penn State (182)
- Korey Cunningham, OL, Cincinnati (254)

### 2017

- Haason Reddick, LB, Temple (13)
- Budda Baker, S, Washington (36)
- Chad Williams, WR, Grambling St. (98)
- Dorian Johnson, G, Pittsburgh (115) 5a. Will Holden, T, Vanderbilt (157)
- 5b. T.J. Logan, RB, North Carolina (179)6. Rudy Ford, CB, Auburn (208)

#### 2016

- Robert Nkemdiche, DT, Mississippi (29)
- Brandon Williams, CB, Texas A&M (92)
- Evan Boehm, C, Missouri (128)
- 5a. Marqui Christian, S, Midwestern State (167)
- 5b. Cole Toner, G, Harvard (170)
- Harlan Miller, CB, SE Louisiana (205)

- 2015
  1. D.J. Humphries, T, Florida (24)
  2. Markus Golden, OLB, Missouri (58)
  3. David Johnson, RB, Northern Iowa (86)
- Rodney Gunter, DE, Delaware State (116)
- 5a. Shaq Riddick, OLB, West Virginia (158) 5b. J.J. Nelson, WR, Alabama-Birmingham (159)
- Gerald Christian, TE, Louisville (256)

# 2014

- Deone Bucannon, S, Washington State (27)
- Troy Niklas, TE, Notre Dame (52)
- Kareem Martin, DE, North Carolina (84) John Brown, WR, Pittsburg State (91) 3b.
- Logan Thomas, QB, Virginia Tech (120)
- Ed Stinson, DE, Alabama (160)
- Walt Powell, WR, Murray State (196)

### 2013

- Jonathan Cooper, G, North Carolina (7) Kevin Minter, LB, Louisiana State (45)
- Tyrann Mathieu, S, Louisiana State (69)
- Alex Okafor, LB, Texas (103) Earl Watford, G, James Madison (116) 4b.
- Stepfan Taylor, RB, Stanford (140) Ryan Swope, WR, Texas A&M (174)
- 6b. Andre Ellington, RB, Clemson (187)
- D.C. Jefferson, TE, Rutgers (219)

#### 2012

- Michael Floyd, WR, Notre Dame (13) 1.
- Jamell Fleming, CB, Oklahoma (80)
- Bobby Massie, T, Mississippi (112)
- Senio Kelemete, G, Washington (151) Justin Bethel, S, Presbyterian (177)
- Ryan Lindley, QB, San Diego State (185)
- Nate Potter, T, Boise State (221)

- Patrick Peterson, CB, Louisiana State (5)
- Ryan Williams, RB, Virginia Tech (38)
- Rob Housler, TE, Florida Atlantic (69)
- Sam Acho, LB, Texas (103)
- Anthony Sherman, FB, UConn (136)
- 6a. Quan Sturdivant, LB, North Carolina (171) 6b. David Carter, DE, UCLA (184)
- 7. DeMarco Sampson, WR, San Diego State (249)

#### 2010

- 1. Dan Williams, DT, Tennessee (26)
- 2. Daryl Washington, LB, Texas Christian (47)
- Andre Roberts, WR, The Citadel (88)
- O'Brien Schofield, OLB, Wisconsin (130)
- John Skelton, QB, Fordham (155)
- Jorrick Calvin, CB, Troy (201) 7.

#### Jim Dray, TE, Stanford (233) 2009

- Beanie Wells, RB, Ohio State (31)
- 2. Cody Brown, OLB, UConn (63)
- Rashad Johnson, S, Alabama (95) Greg Toler, CB, Saint Paul's College (131)
- Herman Johnson, G, Louisiana State (167)
- Will Davis, OLB, Illinois (204)
- LaRod Stephens-Howling, RB, Pittsburgh (240)
- 7b. Trevor Canfield, G, Cincinnati (254)

#### 2008

- Dominique Rodgers-Cromartie, CB, 1. Tennessee State (16)
- Calais Campbell, DE, Miami (Fla.) (50)
- Early Doucet, WR, Louisiana State (81)
- Kenny Iwebema, DE, Iowa (116)
- Tim Hightower, RB, Richmond (149)
- Chris Harrington, LB, Texas A&M (185)
- Brandon Keith, T, Northern Iowa (225) 7.

#### 2007

- Levi Brown, T, Penn State (5) 1.
- Alan Branch, DT, Michigan (33)
- Buster Davis, LB, Florida State (69)
- Steve Breaston, WR, Michigan (142)
- 7. Ben Patrick, TE, Delaware (215)

#### 2006

- Matt Leinart, QB, Southern California (10) Deuce Lutui, G, Southern California (41)
- Leonard Pope, TE, Georgia (72)
- Gabe Watson, DT, Michigan (107)
- Brandon Johnson, OLB, Louisville (142)
- Jonathan Lewis, DT, Virginia Tech (177)
- Todd Watkins, WR, Brigham Young (218) 7.

#### 2005

- Antrel Rolle, CB, Miami (Fla.) (8)
- J.J. Arrington, RB, California (44)
- 3a. Eric Green, CB, Virginia Tech (75)
- 3b. Darryl Blackstock, LB, Virginia (95) Elton Brown, G, Virginia (111)
- Lance Mitchell, LB, Oklahoma (168) 5.
- LeRon McCoy, WR, Indiana (Pa.) (226) 7.

#### 2004

- Larry Fitzgerald, WR, Pittsburgh (3)
- Karlos Dansby, LB, Auburn (33)
- Darnell Dockett, DT, Florida State (64)
- Alex Stepanovich, C, Ohio State (100)
- Antonio Smith, DE, Oklahoma State (135)
- Nick Leckey, G, Kansas State (167)
- John Navarre, QB, Michigan (202)

#### 2003

- 1a. Bryant Johnson, WR, Penn State (17)
- 1b. Calvin Pace, DE, Wake Forest (18)
- Anquan Boldin, WR, Florida State (54)
- Gerald Hayes, LB, Pittsburgh (70)
- 5. Kenny King, DE, Alabama (141) 6a. Reggie Wells, T, Clarion (177)
- 6b. Tony Gilbert, LB, Georgia (210)
- Traded to Detroit for WR Larry Foster 7.

### 2002

- Wendell Bryant, DT, Wisconsin (12)
- Levar Fisher, LB, North Carolina State (49)
- 3a. Josh McCown, QB, Sam Houston State (81) 3b. Dennis Johnson, DE, Kentucky (98)
- Nate Dwyer, DT, Kansas (113)

- Jason McAddley, WR, Alabama (149)
- Josh Scobey, RB, Kansas State (185) Mike Banks, TE, Iowa State (223)
- 7.

#### 2001

- Leonard Davis, T, Texas (2) 1.
- Kyle Vanden Bosch, DE, Nebraska (34)
- 2b. Michael Stone, CB, Memphis (54)
- Adrian Wilson, S, North Carolina State (64) Bill Gramatica, K, South Florida (98)
- 4b. Marcus Bell, DT, Memphis (123)
- Mario Fatafehi, DT, Kansas State (133)
- Bobby Newcombe, WR, Nebraska (166)
- 7a. Renaldo Hill, CB, Michigan State (202) 7b. Tevita Ofahengaue, TE, Brigham Young (246)

## 2000

- Thomas Jones, RB, Virginia (7)
- Ray Thompson, OLB, Tennessee (41) Darwin Walker, DT, Tennessee (71) 2.
- David Barrett, CB, Arkansas (102)
- Mao Tosi, DL, Idaho (136) 5a. 5b. Jay Tant, TE, Northwestern (164)
- Jabari Issa, DL, Washington (176)
- Sékou Sanyika, OLB, California (215)

#### 1999

- 1a. David Boston, WR, Ohio State (8)
- 1b. L.J. Shelton, T, Eastern Michigan (21)
- Johnny Rutledge, LB, Florida (51)
- Thomas Burke, DE, Wisconsin (83)
- Joel Makovicka, FB, Nebraska (116)
- Paris Johnson, S, Miami (Ohio) (155) 5a.
- 5b. Yusuf Scott, G, Arizona (168)
- 6a. Coby Rhinehart, CB, S. Methodist (190)
- 6b. Melvin Bradley, LB, Arkansas (202)
- 6c. Dennis McKinley, FB, Mississippi St. (206)
- 7. Chris Greisen, QB, N.W. Missouri St. (239)

#### 1998

- Andre Wadsworth, DE, Florida State (3)
- Corey Chavous, DB, Vanderbilt (33)
- Anthony Clement, T, S.W. Louisiana (36)
- Michael Pittman, RB, Fresno State (95)
- Terry Hardy, TE, Southern Mississippi (125) Zack Walz, LB, Dartmouth (158)
- Phil Savoy, WR, Colorado (193)
- 7b. Jomo Cousins, DE, Florida A&M (209)
- 7c. Pat Tillman, LB/DB, Arizona State (226)
- 7d. Ron Janes, FB, Missouri (233)
- 1997 Tom Knight, CB, Iowa (9) 1.
- Jake Plummer, QB, Arizona State (42)
- Ty Howard, CB, Ohio State (84)
- Chris Dishman, OL, Nebraska (106)
- Chad Carpenter, WR, Washington State (139) 6a. Rod Brown, FB, North Carolina State (175)
- Tony McCombs, LB, Eastern Kentucky (188)
- Mark Smith, DE, Auburn (212)

# 1996

- Simeon Rice, DE, Illinois (3)
- Leeland McElroy, RB, Texas A&M (32)
- Johnny McWilliams, TE, Southern California (64)
- Aaron Graham, C, Nebraska (112)
- James Dexter, T, South Carolina (137) 5a. Harry Stamps, T, Oklahoma (161) 5b.
- 5c. Dell McGee, CB, Auburn (162)
- Mike Foley, DT, New Hampshire (169)
- Jarius Hayes, TE, North Alabama (212)

#### 1995

- Traded to Jets for Rob Moore, WR 1.
- Frank Sanders, WR, Auburn (47)
- Stoney Case, QB, New Mexico (80) Traded to Jets for Rob Moore, WR
- Cedric Davis, CB, Tennessee State (150)
- Lance Scott, C, Utah (165) 5c. Tito Paul, DB, Ohio State (167)
- Anthony Bridges, CB, North Texas State (205)
- 7a. Billy Williams, WR, Tennessee (212) 7b. Wesley Leasy, LB, Mississippi State (224)
- 7c. Chad Eaton, DT, Washington State (241)

- Jamir Miller, OLB, UCLA (10)
- Chuck Levy, RB, Arizona (38)

- 3a. Rich Braham, G, West Virginia (76)
- 3b. Eric England, DE, Texas A&M (89) 4a. Perry Carter, CB, Southern Mississippi (107)
- 4b. John Reece, CB, Nebraska (113)
- 4c. Terry Irving, OLB, McNeese State (115) Anthony Redmon, G, Auburn (139)
- Terry Samuels, TE, Kentucky (172)
- 7. Frank Harvey, FB, Georgia (204)

#### 1993

- 1a. Garrison Hearst, RB, Georgia (3) 1b. Ernest Dye, T, South Carolina (18)
- 2. Ben Coleman, T, Wake Forest (32)
- Ronald Moore, RB, Pittsburg State (Kan.) (87)
- Brett Wallerstedt, LB, Arizona State (143) Will White, S, Florida (172)
- 8a. Chadrick Brown, DE, Mississippi (199) 8b. Stevie Anderson, WR, Grambling State (215)

# 1992

- 1. Traded to Miami Dolphins Sept. 3, 1991 for
- Randal Hill, WR.
- Tony Sacca, QB, Penn State (46)
- Ed Cunningham, C, Washington (61) 4a. Jeff Christy, OL, Pittsburgh (91)
- 4b. Michael Bankston, NG, Sam Houston St. (100)
- Traded to New Orleans Saints with G Derek
- Kennard for Robert Massey, CB.
- Brian Brauninger, T, Oklahoma (146) Derek Ware, TE, Central State (Okla.) (175)
- Eric Blount, WR, North Carolina (202)
- 9a. David Henson, NG, Arkansas Central (229)
- 9b. Tyrone Williams, WR, Western Ontario (239)
- 10. Reggie Yarbrough, FB, Calif. St.-Fullerton (259)
- 11. Rob Baxley, T, Iowa (286) 12. Lance Wilson, NG, Texas (313)

- 1. Eric Swann, DL, None (6)
- Mike Jones, DT, North Carolina State (32) 2.
- Aeneas Williams, CB, Southern (59)
- Dexter Davis, CB, Clemson (86) Vance Hammond, DT, Clemson (117)
- Ed Vega, T, Memphis State (144) Ivory Lee Brown, RB, Arkansas-Pine Bluff (171)
- 8a. Greg Amsler, RB, Tennessee (198)
- 8b. Jerry Evans, TE, Toledo (204)
- 8c. Scott Evans, DE, Oklahoma (209) 9. None
- 10. Herbie Anderson, CB, Texas A&I (255)
- 11. Nathan LaDuke, S, Arizona State (282)

# 12. Jeff Bridewell, QB, California-Davis (309)

- None. (Exercised in July, 1989 supplemental
- draft for Timm Rosenbach, QB) Anthony Thompson, RB, Indiana (31)
- Ricky Proehl, WR, Wake Forest (58)
- Travis Davis, DL, Michigan State (85) Larry Centers, RB, Stephen F. Austin (115)
- Tyrone Shavers, WR, Lamar (142)
- Johnny Johnson, RB, San Jose State (169) Mickey Washington, CB, Texas A&M (199)
- David Bavaro, LB, Syracuse (225)
- 10. David Elle, TE, South Dakota (252) 11. Dempsey Norman, WR, St. Francis (IL) (282)
- 12a. Donnie Riley, RB, Central Michigan (308)

# 12b. Ken McMichel, LB, Oklahoma (330)

6.

- 1989
- 1a. Eric Hill, LB, Louisiana State (10)
- 1b. Joe Wolf, OL, Boston College (17) Walter Reeves, TE, Auburn (40)
- Jim Wahler, DL, UCLA (94) 5a. Richard Tardits, OB, Georgia (123)
- 5b. David Edeen, DE. Wyoming (128)

Mike Zandofsky, OL, Washington (67)

- Jay Taylor, CB, San Jose State (150) Rickey Royal, CB, Sam Houston State (177)
- John Burch, RB, Tennessee-Martin (207) Kendall Trainor, K, Arkansas (234)
- 10. Chris Becker, P, Texas Christian (261) 11. Jeff Hunter, DE, Albany State (Ga.) (291)
- 12. Todd Nelson, OL, Wisconsin (318)

- Ken Harvey, OLB, California (12)
- Tony Jeffery, RB, Texas Christian (38)
- Tom Tupa, QB/P, Ohio State (68)
- Michael Brim, CB, Virginia Union (95)
- Chris Gaines, ILB, Vanderbilt (120) Tony Jordan, RB, Kansas State (132)
- Jon Phillips, G, Oklahoma (148) Ernie Jones, WR, Indiana (179)
- Tim Moore, OLB, Michigan State (206) 8
- Scott Dill, G, Memphis State (233)
- 10. Andy Schillinger, WR, Miami (Ohio) (260)
- 11. Keith McCoy, DB, Fresno State (291)
- 12. Chris Carrier, S, Louisiana State (318)

#### 1987

- 1. Kelly Stouffer, QB, Colorado State (6)
- Tim McDonald, DB, Southern California (34)
- 3a. Robert Awalt, TE, San Diego State (62)
- 3b. Colin Scotts, DE, Hawaii (70) Rod Saddler, DT, Texas A&M (90)
- George Swarn, RB, Miami (Ohio) (118)
- 5b. John Bruno, P, Penn State (126)
- Ilia Jarostchuk, LB, New Hampshire (127)
- Mark Garalczyk, DT, Western Michigan (146) 6.
- Tim Peoples, DB, Washington (174)
- 7b. William Harris, TE, Bishop (Texas) (195)
- Steve Alvord, DT, Washington (201)
- Wayne Davis, LB, Alabama (229)
- 10. Charles Wright, DB, Tulsa (257) 11. Todd Peat, G, Northern Illinois (285)

#### 1986

- Anthony Bell, LB, Michigan State (5)
- John Lee, K, UCLA (32)
- Gene Chilton, C, Texas (59)
- Carl Carter, CB, Texas Tech (89)
- Jeff Tupper, DE, Oklahoma (116)
- Eric Swanson, WR, Tennessee (170) Ray Brown, OL, Arkansas State (201) 8.
- Kent Kafentzis, S, Hawaii (227)
- 10a. Vai Sikahema, FB, Brigham Young (254) 10b. Wes Smith, WR, East Texas State (255)
- 11. Wayne Dillard, LB, Alcorn State (281)
- 12. Kent Austin, QB, Mississippi (312)
- 1985
- Freddie Joe Nunn, LB, Mississippi (18)
- Scott Bergold, T, Wisconsin (51) Lance Smith, G, Louisiana State (72)
- Ron Wolfley, RB, West Virginia (104)
- K.D. Dunn, TE, Clemson (116)
- 5b. Louis Wong, T, Brigham Young (131)
- Jay Novacek, WR, Wyoming (158)
- Rob Monaco, T, Vanderbilt (212) Scott Williams, TE, Georgia (244)
- 10. Dennis Williams, RB, Furman (271) 11. Ricky Anderson, K. Vanderbilt (298)
- 12. Lonnie Young, DB, Michigan State (325)

### 1984

- Clyde Duncan, WR, Tennessee (17) 1.
- 2. Doug Dawson, G, Texas (45)
- Rick McIvor, QB, Texas (80)
- Martin Bayless, S, Bowling Green (101)
- Jeff Leiding, LB, Texas (129)
- John Goode, TE, Youngstown State (136)
- Rod Clark, LB, Southwest Texas State (157)
- Quentin Walker, RB, Virginia (185)
- 8a. Falaniko Noga, LB, Hawaii (201) 8b. Bob Paulling, K, Clemson (213)
- John Walker, RB, Texas (241)
- 10. Mark Smythe, DT, Indiana (269) 11. Kyle Mackey, QB, East Texas State (296)
- 12. Paul Parker G, Oklahoma (325)
- 1983
- Leonard Smith, CB, McNeese State (17) 1.
- Cedric Mack, CB, Baylor (44)
- Ramsey Dardar, DT, Louisiana State (71) 3.
- Mark Duda, DT, Maryland (96)
- Lionel Washington, DB, Tulane (103)
- Steve Bird, WR, Eastern Kentucky (130)
- George Schmitt, CB, Delaware (157)
- Carlos Scott, C, Texas (184)
- Bob Harris, S, Auburn (211)

- 9. Otis Brown, RB, Jackson State (242)
- 10. Tim Lucas, LB, California (269)
- 11. Aaron Williams, RB, Washington (296)
- 12. James Lane, LB, Alabama State (323)

#### 1982

- Luis Sharpe, T, UCLA (16)
- David Galloway, DE, Florida (38)
- Benny Perrin, DB, Alabama (65)
- 3b. Rusty Guilbeau, DE, McNeese State (73)
- Tootie Robbins, T, East Carolina (90)
- 5a. Vance Bedford, DB, Texas (119)
- Earl Ferrell, RB, E. Tennessee State (125)
- Craig Shaffer, LB, Indiana State (150) 6.
- Bob Sebro, T, Colorado (178)
- Chris Lindstrom, DT, Boston University (205)
- Darnell Dailey, LB, Maryland (232) 10. Eddie McGill, TE, Western Carolina (259)
- 11. James Williams, DE, North Carolina A&T (290)
- 12. Bob Atha, K, Ohio State (317)

- E.J. Junior, LB, Alabama (5)
- Neil Lomax, QB, Portland State (33)
- Jeff Griffin, DB, Utah (61)
- Steve Rhodes, WR, Oklahoma (88)
- John Gillen, LB, Illinois (116)
- Dave Ahrens, LB, Wisconsin (143)
- Kevin Donnalley, DB, North Dakota State (171)
- Mike Fisher, WR, Baylor (198)
- Stump Mitchell, RB, Citadel (226)
- 10a. James Mallard, WR, Alabama (253)
- 10b. Jim Joiner, WR. Miami (263)
- 11. Mike Sherrod, TE, Illinois (281)
- 12. Joe Adams, G, Nebraska (309)

### 1980

- Curtis Greer, DE, Michigan (6)
- Doug Marsh, TE, Michigan (33)
- John Sinnott, RT, Brown (60)
- 3b. Charles Baker, LB, New Mexico (81) Rusty Lisch, QB, Notre Dame (89)
- (Traded to Kansas City)
- Bill Acker, DT, Texas (142)
- Ben Apuna, LB, Arizona State (171)
- 8a. Dupree Branch, DB, Colorado State (198)
- 8b. Grant Hudson, DT, Virginia (211)
- Stafford Mays, DE, Washington (225)
- Rush Brown, DT, Ball State (255)
- 11. Delrick Brown, DB, Houston (282) 12. Tyrone Gray, WR, Washington State (309)

### 1979

- 1. Ottis Anderson, RB, Miami (8)
- Theotis Brown, RB, UCLA (35)
- 2b. Calvin Favron, LB, Southeast Louisiana (46)
- Joe Bostic, T, Clemson (64)
- Roy Green, WR, Henderson State (89)
- Steve Henry, DB, Emporia State (118) Mark Bell, WR, Colorado State (130)
- Thomas Lott, RB, Oklahoma (144)
- Kirk Gibson, WR, Michigan State (173)
- Larry Miller, LB, Brigham Young (199)
- Bob Rozier, DE, California (228)
- 10. Jerry Holloway, TE, Western Illinois (255) 11. Nate Henderson, T, Florida State (283)
- 12. Rick McBride, LB, Georgia (309)

# 1978

- 1a. Steve Little, P/K, Arkansas (15)
- Ken Greene, DB, Washington State (19) John Barefield, LB, Texas A&I (42)
- Doug Greene, DB, Texas A&I (69)
- 4a. George Collins, G, Georgia (96)
- Jim Childs, WR, Calif. Poly-San Luis Obispo (97) 4b. Earl Carr, RB, Florida (124) 5.
- Jack Williams, DE, Bowling Green (151)
- Dave Stief, WR, Portland State (181) Joe Mosley, TE, Central State (Ohio) (235)
- Randy Gill, LB, San Jose State (265) 12. Anthony Clay, LB, South Carolina State (319)

# 1977

- 1a. Traded to Atlanta
- 1b. Steve Pisarkiewicz, QB, Missouri (19)
- George Franklin, RB, Texas A&I (47)

- 3a. Kurt Allerman, LB, Penn State (78)
- Terdell Middleton, RB, Memphis State (80)
- Traded to Cincinnati
- Ernest Lee, DT, Texas (131)
- 5b. Andy Spiva, LB, Tennessee (135)
- Traded to Philadelphia
- Traded to Cleveland
- Eric Williams, LB, Southern California (216)
- Johnny Jackson, DT, Southern (243)
- Jim LeJay, WR, San Jose State (270) 10.
- 11. Greg Lee, DB, Western Illinois (301)
- 12. Rick Fenlaw, LB, Texas (328)

# 1976

- Mike Dawson, DT, Arizona (22)
- Traded To Buffalo
- Brad Oates, T, Brigham Young (83)
- Pat Tilley, WR, Louisiana Tech (114)
- Wayne Morris, RB, Southern Methodist(141) 5.
- Traded to San Francisco Phil Rogers, RB, Virginia Tech (203)
- Randall Burks, WR, S.E. Oklahoma State (233)
- Traded to Denver
- Randy Walker, RB, Bethune-Cookman (285)
- Marty Atkins, S, Texas (315)
- 12. Traded to Miami
- Greg Brewton, T, Michigan State (369) 13.
- Raymond Crosier, DE, Abilene Christian (399)
- 15. Lee Nelson, S, Florida State (420)
- 16. Cecil Beaird, WR, Fisk (453) 17. Dan Myers, S, Georgia Tech (483)

- 1975
- Tim Gray, CB, Texas A&M (21) Jim Germany, RB, New Mexico State (46)
- Traded to San Francisco
- Traded to New Orleans
- Harvey Goodman, T, Colorado (124) Larry Jameson, DT, Indiana (152)
- Steve Beaird, RB, Baylor (177)
- John Adams, DT, West Virginia (188)
- Louis Lauriano, CB, Long Beach State (202) Traded to San Francisco
- Mike McGraw, LB, Wyoming (255)
- Jerry Latin, RB, Northern Illinois (280) 11.
- Ben Jones, WR, Louisiana State (308)
- Steve Lindgren, DT, Hamline (Minn) (333) 14. Ritch Bahe, WR, Nebraska (358)
- 15. Ron Franklin, DT, Boise State (386) 16. Mark Miller, WR, Missouri (411)

- 17. Ken Monroe, RB, Indiana State (436) 1974
- J.V. Cain, TE, Colorado (7)
- Greg Kindle, T, Tennessee State (33)
- Steve George, T, Houston (60) Durwood Keeton, DB, Oklahoma (85)
- Ike Harris, WR, Iowa State (91) 4h.
- Steve Neils, LB, Minnesota (111)
- Traded to N.Y. Jets
- Traded to Cleveland
- Sergio Albert, K, U.S. International (189)
- Reggie Harrison, RB, Cincinnati (215) 10. Greg Hartle, LB, Newberry (S.C.) (251)
- Traded to N.Y. Jets 12. Roger Wallace, WR, Bowling Green (293)
- 13. Jimmy Poulis, RB, Georgia (319)
- 14. Charles Smith, RB, Yankton (SD) (345) 15. Vincent Ancell, DB, Arkansas State (371)

#### 16. Alonzo Emery, RB, Arizona State (397) 17. John Moseley, DB, Missouri (423)

1973 Dave Butz, DT, Purdue (5)

Traded to San Diego

- Gary Keithley, QB, Texas-El Paso (45)
- Fred Sturt, G, Bowling Green (59) Terry Metcalf, RB, Long Beach State (63) 3h.
- Tom Brahaney, C, Oklahoma (109) Dwayne Crump, DB, Fresno State (137)
- 6b. Phil Andre, DB, Washington (148) Ken Jones, T, Oklahoma (164)
- Ken Garrett, RB, Wake Forest (188) Ken King, LB, Kentucky (213)

- 10. Bonnie Sloan, DT, Austin-Peay (242)
- 11. Dan Sanspree, DE, Auburn (267)
- 12. Dean Unruh, T, Oklahoma (292)
- 13. Ed Robinson, DB, Lamar (317)
- 14. Dan Peiffer, G, Southeast Missouri State (346)
- 15. Mel Parker, LB, Duke (371)
- 16. Jim Hann, LB, Montana (396)
- 17. Eric Crone, QB, Harvard (421)

- 1. Bobby Moore, WR, Oregon (4)
- 2. Mark Arneson, LB, Arizona (32)
- Tom Beckman, DE, Michigan (57)
- 4a. Jeff Lynam, LB, Brigham Young (82)
- 4b. Martin Imhof, DT, San Diego State (84)
- Conrad Dobler, G, Wyoming (110)
- Don Heater, RB, Montana Tech (135) 6.
- Council Rudolph, DE, Kentucky State (160)
- Bob Wicks, WR, Utah State (188)
- Gene Macken, C, South Dakota (213)
- 10a. Eric Washington, DB, Texas-El Paso (238)
- 10b. Mike Franks, QB, E. New Mexico (250)
- 11. Ron Jones, LB, Arkansas (265)
- 12. Tommy Gay, DT, Arkansas AM&N (291)
- 13. Tom Campana, DB, Ohio State (316) 14. Pat McTeer, K, New Mexico State (344)
- 15. Mark Herman, TE, Yankton (S.D.) (369)
- 16. Henry Alford, DE, Pittsburgh (394)
- 17. Kent Carter, LB, Southern California (422)

#### 1971

- 1. Norm Thompson, DB, Utah (17)
- 2. Dan Dierdorf, T, Michigan (43)
- Jim Livesay, WR, Richmond (61)
- Larry Willingham, DB, Auburn (95)
- Rocky Wallace, LB, Missouri (121)
- Mel Grav, WR, Missouri (147)
- Jim Cooch, DB, Colorado (173)
- Ron Yankowski, DE, Kansas State (199)
- Mike Savoy, WR, Black Hills (S.D.) (225)
- 10. Ron Miller, T, McNeese State (251)
- 11. Rick Ogle, LB, Colorado (277)
- 12. Tim Von Dulm, QB, Portland State (303)
- 13. Jeff Allen, DB, Iowa State (329)
- 14. Doug Klausen, T, Arizona (355)
- 15. Ted Heiskell, RB, Houston (381) 16. Lawrence Brame, LB, Western Kentucky (407)
- 17. Preston Watkins, WR, Bluefield State (W.V.) (433)

- 1. Larry Stegent, RB, Texas A&M (8)
- Jim Corrigall, LB, Kent State (33)
- 2b. Chuck Hutchison, G, Ohio State (38)
- 3a. Charlie Pittman, RB, Penn State (58)
- 3b. Eric Harris, DB, Colorado (69)
- 4a. Greg Lens, DT, Trinity (Texas) (86)
- 4b. Don Parish, LB, Stanford (91)
- 5a. Tom Lloyd, T, Bowling Green (111)
- 5b. Barry Pierson, DB, Michigan (127) 6. James Manuel, T, Toledo (136)
- Jim McFarland, TE, Nebraska (164)
- 8a. Tom Banks, C, Auburn (189)
- 8b. Mike Holmgren, QB, Southern California (201)
- 9. Paul White, RB, Texas-El Paso (214)
- 10. Tony Plummer, DB, Pacific (242)
- 11. Mike Siwek, DT, Western Michigan (267)
- 12. Charles Collins, WR, Kansas State (292)
- 13. Jack Thomas, G, Mississippi State (320)
- 14. Ray Groth, WR, Utah (345)
- 15. Ron Wilson, WR, Illinois (370)
- 16. Gary Fowler, RB, California (398)
- 17. Cliff Powell, LB, Arkansas (423)

#### 1969

- 1. Roger Wehrli, DB, Missouri (19)
- Rolf Kruger, DT, Texas A&M (35) 2.
- 3a. Chip Healy, LB, Vanderbilt (71)
- Terry Brown, DB, Oklahoma State (73)
- Bill Rhodes, G, Florida State (97)
- Walter Shockley, RB, San Jose State (108)
- 5b. Gene Huey, FL, Wyoming (123)
- Amos Van Pelt, RB, Ball State (149)
- Traded to Pittsburgh

- Wayne Mulligan, C, Clemson (201)
- Cal Snowden, DE, Indiana (227)
- 10. Gerald Warren, K, North Carolina State (252)
- 11. Gary Kerl, LB, Utah (279)
- 12. Howard Taylor, RB, New Mexico State (305) 13. Richard Heinz, DT, Santa Barbara (331)
- 14. Ed Roseborough, QB, Arizona State (357)
- 15. Fritz Latham, T, Tuskegee (Ala.) (383)
- 16. Junior Riggins, RB, Kansas (409)
- 17. George Hummer, C, Arizona State (435)

#### 1968

- 1. MacArthur Lane, RB, Utah State (13)
- 2a. Fred Hyatt, FL, Auburn (40)
- 2b. Robert Atkins, DB, Grambling (42)
- Traded to Green Bay
- Don Fitzgerald, RB, Kent State (87) 4b. Joe Schmiesing, LB, New Mexico State (96)
- Rocky Rosema, LB, Michigan (123)
- Frank Lane, LB, Stephen F. Austin (151)
- Frank Henry, FL, Wake Forest (177) 7.
- Jerry Daanen, FL, Miami (Fla.) (205) 8.
- Billy Sinkule, DE, Central Michigan (231)
- Tom Busch, FL/K, Iowa State (259)
- 11. Larry Slagle, G, UCLA (285)
- 12. Vern Emerson, T, Minnesota-Duluth (313)
- 13. Mack Sauls, DB, Southwest Texas (339)
- 14. Vic Bender, C, N.W. Louisiana State (367)
- 15. Dave Lovich, DE, Northwest Louisiana (393)
- 16. Dan Lankas, LB, Kansas State (421) 17. Robert Lee, FL, Minnesota (447)

# 1967

- Dave Williams, E, Washington (16) 1.
- Bob Rowe, DE, Western Michigan (43)
- Vidal Carlin, QB, North Texas State (69)
- Mike Barnes, DB, Arlington State (97)
- Andy Bowling, LB, Virginia Tech (105)
- Jamie Rivers, TE, Bowling Green (123) Mike Campbell, HB, Lenoir-Rhyne (150)
- 7. Joe Randall, K, Brown (175)
- Mike Gold, T, Utah State (193) 8.
- q Ted Wheeler, TE, West Texas State (227)
- 10. Lavern Barrs, DB, Furman (254) 11. Ed Marcontell, G, Lamar Tech (279)
- 12. Steve Dundas, FL, Pomona (305)
- 13. Bob Duncum, T, West Texas State (331)
- 14. Bo Hickey, FB, Maryland (357) 15. Phil Wosilius, LB, Syracuse (383)
- 16. Phil Spiller, DB, Los Angeles State (410)
- 17. Terry Bacigalupo, DE, Oklahoma State (435)

## 1966

- Carl McAdams, LB, Oklahoma (8)
- Harold Lucas, T, Michigan State (23) 2.
- Dave Long, DE, Iowa (43)
- Gary Snook, OB, Iowa (58)
- Jack Clancy, FL, Michigan (73) \*6. Tim Van Galder, QB, Iowa State (88)
- \*7. Charles Artwright, T, Georgia (102)
- \*8. Dan Goich, E, California (121)
- Charles Bryant, FL, Allen (S.C.) (135)
- 10. Mike Ringer, HB, Oklahoma (149)
- 11. Bobby Williams, HB, Central State (Okla.) (163)
- 12. Rickey Johnson, T, Clemson (177)
- 13. James Brown, G, Nebraska (196) \*14. LaVerle Pratt, LB, Idaho (210)
- 15. Darryl Alleman, E, Wyoming (224)
- 16. Dick Kasperek, C, Iowa State (238)
- \*17. Benny Russell, QB, Louisville (252)
- 18. Willie Jones, DE, Kansas State (271) 19. Tony Golmont, HB, North Carolina State (285)
- 20. Tom Gallagher, DE, Indiana (299)

### 1965

- 1. Joe Namath, QB, Alabama (12)
- Dave Simmons, LB, Georgia Tech (26) \*3. Ray Ogden, E, Alabama (40)
- Johnny Roland, RB, Missouri (54) Bob Bonds, HB, San Jose State (68)
- \*6. Glenn Hines, T, Arkansas (82) Frank Roy, E, Utah (96)
- John Meyer, LB, Notre Dame (110)

- \*9. Jimmy Heidel, HB, Mississippi (124)
- \*10. Chuck Drulis, Jr., E, Duke (138)
- 11. Bud French, HB, Alabama (152)
- 12. Glen Sasser, E, North Carolina State (166)
- 13. Steve Murphy, HB, Northwestern (180)
- 14. Mike Alford, C, Auburn (194)
- 15. Harlan Lane, HB, Baylor (208)
- 16. Carl Silvestri, HB, Wisconsin (222)
- 17. Mike Melinkovich, T, Grays Harbor J.C. (Wash.) (236)
- 18. Ed McQuarters, G, Oklahoma (250)
- \*19. Roy Shivers, HB, Utah State (264)
- 20. Anthony Giacobazzi, E, Iowa (278)

# 1964

- 1. Ken Kortas, T, Louisville (9)
- Herschel Turner, G, Kentucky (24)
- \*3. Remi Prudhomme, T, Louisiana State (37)
- Traded to N.Y. Giants \*5. Charles Brooks, E, Michigan State (65)
- 6. Richard Bowman, E, Syracuse (80)
- \*7. Jerry Lamb, E, Arkansas (93)
- 8a. Robert Johnson, E, Wisconsin (104)
- 8b. George Bednar, G, Notre Dame (108)
- 9. Willie Ross, HB, Nebraska (121)
- \*10. Anthony Lawrence, T, Bowling Green (136)
- 11. Richard Hard, T, Wenatchee Valley J.C. (Wash.) (149) 12. Rick Sortun, G, Washington (164)
- 13. Jake Adams, E, Virginia Tech (177)
- 14. Leonard Slaby, C, Syracuse (192)
- 15. Clifford Stallings, HB, New Mexico (205)
- 16. Jack Anderson, RB, Ripon (Wisc.) (220)
- \*17. John Evans, T, Memphis (233) 18. Dave Hoover, HB, Iowa State (248) \*19. Bob Young, T, Howard Payne (261)

# 20. Ralph Kubinski, G, Missouri (276)

- 1963
- 1a. Jerry Stovall, HB, Louisiana State (2) 1b. Don Brumm, E, Purdue (13)
- 2. Bob Reynolds, T, Bowling Green (17)
- Dan Brabham, DE, Arkansas (30) \*3b. Mike Fracchia, HB, Alabama (33)
- Don Estes, T, Louisiana State (45) Bill Thornton, HB, Nebraska (58)
- Bob Paremore, HB, Florida A&M (73)
- Jim Moss, T, South Carolina (86)
- Jim Cook, G, Oklahoma (101) \*9. Willis Crenshaw, HB, Kansas State (114)
- 10. Jackie Smith, E, Northwest Louisiana (129)
- 11. Jim Burson, HB, Auburn (142)
- \*12. Chuck Walker, G, Duke (157) 13. Alex Zyskowski, HB, Wichita State (170)
- 14. Paul Lea, HB, Oklahoma (185) 15. Ed Scrutchins, E, Toledo (198)
- 16. John Slafkosky, T, Notre Dame (213)
- 17. Dave Meggyesy, LB, Syracuse (226)

#### 18. Larry Stallings, LB, Georgia Tech (241) 19. Darnell Haney, T, Utah State (254)

# \*20. Bill Clay, E, Arkansas (269)

- 1962
- 1a. Fate Echols, T, Northwestern (6)
- 1b. Irv Goode, C, Kentucky (12)
- 2. Robert Jackson, FB, New Mexico State (19)
- Charley Bryant, E, Ohio State (34) \*4. Roger Kochman, HB, Penn State (47)
- 5. Bill Rice, E, Alabama (69) John Elwell, E, Purdue (75)
- 7. Bill Kirchiro, G, Maryland (90)
- \*8. George Cross, T, Auburn (103) Wilburn Hollis, QB, Iowa (118)
- 10. George Francovitch, G, Syracuse (131)
- 11. James Saxton, HB, Texas (146) 12. Bob O'Billovich, HB, Montana State (159)
- 13. Bill Diamond, G, Miami (Fla.) (174) 14. George Mans, E, Michigan (187)
- 15. Dick Barlund, E, Maryland (202) 16. Bill Wegener, G, Missouri (215)
- 17. Don Kasso, HB, Oregon State (230) 18. Don Donatelli, C, Florida State (243)
- 19. Don Smith, HB, Langston (Okla.) (258) 20. Judge Dickson, HB, Minnesota (271)
  - 2022 ARIZONA CARDINALS MEDIA GUIDE

- 1. Ken Rice, T, Auburn (8)
- Fred Arbanas, E, Michigan State (22)
- \*3. Billy Wilson, T, Auburn (31)
- Ron McDole, T, Nebraska (50)
- Glenn Bass, WR, East Carolina (64)
- 6a. Dale Evans, HB, Kansas State (78)
- \*6b. Dick Thornton, QB, Northwestern (83)
- \*7a. George Hultz, T, Southern Mississippi (92)
- 7b. Al Bemiller, C, Syracuse (94)
- 8. Marshall Starks, HB, Illinois (106)
- \*9. Charles Graning, HB, Georgia Tech (120)
- \*10.Jim King, T, Clemson (134)
- 11. Bill Kinnune, G, Washington (148)
- 12. Mike Stock, HB, Northwestern (162)
- 13. Ernie McMillan, T, Eastern Illinois (176)
- 14. Bob Elliot, FB, North Carolina (190)
- 15. Mel West, HB, Missouri (204)
- 16. Jake Bradley, T, Florida A&M (218)
- 17. Pat Fischer, HB, Nebraska (232)
- 18. Art Browning, G, Duke (246)
- 19. Dick Schnell, T, Wyoming (260)
- 20. Leo Reed, E, Colorado State (274)

#### 1960

- 1. George Izo, QB, Notre Dame (2)
- 2a. Harold Olson, T, Clemson (13)
- 2b. Mike McGee, G, Duke (14)
- 3a. Hugh McInnis, E. Southern Mississippi (26)
- 3b. Charles Ellzey, C, Southern Mississippi (29)
- 4a. Willie West, HB, Oregon (37)
- 4b. Silas Woods, E, Marquette (38)
- 5a. Bill Burrell, LB, Illinois (50)
- 5b. George Phelps, HB, Cornell (54)
- 5c. Ed Mazurek, T, Xavier (Ohio) (60)
- 6. Jack Lee, QB, Cincinnati (61)
- Larry Wilson, HB, Utah (74)
- Wayne Crow, HB, California (85) Dewitt Hoopes, T, Northwestern (98)
- \*10a. Charley Johnson, QB, New Mexico State (109)
- 10b. Paul Oglesby, T, UCLA (113)
- 11. Robert Towns, HB, Georgia (122)
- 12. Tom Chapman, E, Detroit (133)
- 13. Vic Jones, HB, Indiana (146)
- \*14. Bob DeMarco, T, Dayton (157)
- 15. Frank Mestnik, HB, Marquette (170)
- 16. Jim Hunt, T, Prairie View (181)
- 17. Joe Davis, T, The Citadel (194)
- 18. Bob Haas, HB, Missouri (205)
- 19. Herman Alexander, T, Findlay (Ohio) (218)
- 20. Thomas Day, G, North Carolina A&T (229)

#### 1959

- 1. Billy Stacy, B, Mississippi State (3)
- Jerry Wilson, E, Auburn (14)
- Jimmy Butler, B. Vanderbilt (27) 3.
- Ken Beck, T, Texas A&M (38) 5a. Maury Schleicher, E, Penn State (50)
- 5.b Ted Bates, T, Oregon State (from Wash.) (52)
- 6a. Tom Redmond, T, Vanderbilt (63)
- 6b. Mac Lewis, T, Iowa (from Detroit) (64)
- Choice to San Francisco
- Choice to Cleveland 8.
- Gary Ferguson, T, Southern Methodist (98)
- 10. Emil DeCantis, B, North Carolina (111)
- 11. Floyd Faucette, B, Georgia Tech (122)
- 12. Ted Edmondson, E, Hardin-Simmons (135)
- 13. Pat Lamberti, E, Richmond (146)
- 14. Bob Bobo, T, Texas-El Paso (159)
- 15. John Schroeder, E, North Carolina (170)
- 16. John Dingens, T, Detroit (183) 17. Pete Hart, B, Hardin-Simmons (194)
- 18. Darrell DeDecker, T, Illinois (207)
- 19. Billy Dunn, B, Southern Methodist (218)
- 20. Jerry Lee Murphy, T, Ohio State (231)
- 21. Dale Memmelaar, G, Wyoming (242)
- 22. Glenn Shamblin, B, West Virginia (255)
- 23. Freddie Glick, B, Colorado State (266)
- 24. Jim Reed, G, East Texas State (279)
- 25. Jim Jeffrey, T, Auburn (290)
- 26. Joe Chuha, C, Southern California (303)
- 27. Bob Corrigan, G, Indiana (314)

- 28. Don Fleming, B, Florida (327)
- 29. Jim O'Connor, C, Marshall (338) 30. Rabe Walton, B, North Carolina (351)
- 1958
- King Hill, QB, Rice (1) (bonus choice)
- John David Crow, B, Texas A&M (2)
- 2a. Jim McCusker, T, Pittsburgh (14)
- 2b. Bobby Jack Oliver, T, Baylor (from Detroit) (21)
- Larry Cowart, C, Baylor (26)
- Choice to L.A. Rams
- Choice to Baltimore
- Bobby Gordon, B, Tennessee (63)
- Jon Jelacic, E, Minnesota (74)
- Choice to San Francisco
- John Keelan, T, Kansas State (98) 10. Gil Robertshaw, T, Brown (111)
- 11. Dean Philpott, B, Fresno State (122)
- 12. Bill Hinton, G, Louisiana Tech (135)
- 13. Charlie Jackson, B, Southern Methodist (146)
- 14. Bob Schmidt, T, Minnesota (159) 15. Ray Dunlap, B, Marshall (170)
- 16. Wade Patterson, E, Idaho (183)
- 17. Mac Starnes, C, Abilene Christian (194)
- 18. Mario Cheppo, E, Louisville (207)
- 19. Sonny Randle, B, Virginia (218) 20. Jim Matheny, C. UCLA (231)
- 21. Ray Toole, B, North Texas State (242)
- 22. Tony Aloisio, E, Indiana (255)
- 23. John Harbour, T, S.E. Missouri State (266) Eric Soesbe, T, Vanderbilt (279)
- 25. J.C. Riekenberg, B, Northwestern St. (La.) (290)
- 26. Ray Masters, B, Southern Methodist (303)
- 27. Will Lewis, B, Tennessee-Chattanooga (314) 28. Gale McGinty, B, West Texas State (327)
- 29. Ken Irby, T, Mississippi State (338)

# 1957

- Jerry Tubbs, C, Oklahoma (10)
- Tom Maentz, E, Michigan (22)
- Bill Hudson, T, Clemson (34)
- Choice to San Francisco
- Wayne Bock, T, Illinois (58)
- Choice to Green Bay Choice to Cleveland through N.Y. Giants
- Choice to L.A. Rams
- Don McCumby, T, Washington (106) 10. Don Carothers, E, Bradley (118)
- 11. Bob Kraus, G, Kansas (130)
- 12. Bob Derrick, B, Oklahoma (142)
- 13. Ed Ritt, T, Montana State (154)
- 14. Bob Fee, B, Indiana (166)
- 15. Bill Livingston, C, Southern Methodist (178)
- 16. Terry Hurley, E, Montana (190)
- Buddy Terry, T, Houston (202)
- 18. Hal Smith, B, UCLA (214)
- 19. Paul Barrington, G, Minnesota (226)
- 20. Tom Homer, T, Kansas (238)
- 21. Joe Kopniksy, E, West Virginia (250) 22. Don Sizemore, B, Hardin-Simmons (262)
- 23. Milt Konicek, T, Duke (274)
- 24. Ron Klim, C, West Virginia (286)
- 25. Ray Volz, B, Denison (298)
- 26. Ted Rohde, B, Kansas (310)
- 27. Bob Butorovich, T, Montana State (322)
- 28. Hugh Husser, E, Southwestern Louisiana (334)
- 29. Lee Corso, B, Florida State (346)
- 30. Frank Gibson, T, Kansas (357)

- 1956 1. Joe Childress, B, Auburn (7)
- Norm Masters, T, Michigan State (18)
- John Roach, QB, Southern Methodist (31)
- Sam Salerno, T, Colorado (42)
- Choice to L.A. Rams
- 6a. Charlie Dupre, B, Baylor (66)
- 6b. John Dittrich, G, Wisconsin (70)
- Bob Konovsky, T, Wisconsin (77)
- Dave Lunceford, T, Baylor (90) Bob Lovely, T, Tampa (101)
- 10. Willis Towne, E, Wichita State (114) 11. Fob James, B, Auburn (125)
- 12. Jerry Walker, T, Texas Tech (138) 13. Bo Bolinger, G, Oklahoma (149)

- 14. Carnell Neuman, B, Illinois (162)
- 15a.Charley Anderson, E, Louisiana Tech (173)
- 15b. Tom Spiers, QB, Ark. St. (from Wash.) (179) 16. George Welsh, QB, Navy (186)
- 17. Ron Beagle, E, Navy (197)
- 18. Jim Brown, G, UCLA (210)
- 19. Ray Zagar, B, Marquette (221)
- 20. Dickie Mattison, B, Georgia Tech (234)
- Ronnie Herr, B, Texas Tech (245)
- 22. Jim Murphy, T, Stephen F. Austin (258)
- 23. Tony Branoff, B, Michigan (269)
- 24. Orville Trask, T, Rice (282)
- Bill Wheeler, T, Kentucky (293)
- 26. Chuck Zickefoose, E, Kansas State (306) Jack Hutchinson, T, Oklahoma State (317)
- 28. Jim Miller, QB, Wisconsin (330)
- Jim Troglio, B, Northwestern (341)

# 30. Bill Kucera, T, Colorado (353)

- 1955
- Max Boydston, E, Oklahoma (2) Lindon Crow, B, Southern California (14)
- Mal Hammack, B, Florida (26)
- Tony Pasquesi, T, Notre Dame (from N.Y. Giants) (32)
- Frank Bernardi, B, Colorado (38)
- Mario DaRe, T, Southern California (50)
- Jack Bowersox, G, Maryland (62)
- Dave Leggett, B, Ohio State (74)
- Sam Irvine, C, Maryland (89)
- Charlie McGinty, E, North Texas State (98)
- Frank Scaffidi, T, Marquette (110) 10. Tom Pepsin, C, Miami (Fla.) (121)
- 12. Dale Sandstrom, B, Concordia (Minn.) (134)
- 13. Tom McLuckie, G, Maryland (146) 14. Gordy Brown, E, Louisiana Tech (158)
- 15. Dick Brubaker, E, Ohio State (170)
- 16a. Bob Herndon, B, Oklahoma (182) 16b. Al Dennis, E, Middlebury (from Chicago) (191)
- 17. Larry White, C, New Mexico (194)
- 18. Fred Campbell, T, Duke (206)
- 19. Dick Coy, T, St. John's (Minn.) (218) 20. Jim Burst, B, Washington (Mo.) (230)
- Howie Wright, B, Virginia Tech (242)
- 22. Vic Berra, E, Montana State (254)
- 23. Karl Bays, T, Eastern Kentucky (266) 24. Max Pierce, B, Utah (278)
- Bob Scott, E, Evansville (290)
- 26. Billy Hooper, B, Baylor (302)
- Bruce Schwager, T, Merchant Marine (314)
- 28. Bob Ems, B, Southern Illinois (326)

#### Gene Renzi, T, Northeastern (338)

- 30. Bob Sweet, B, Trinity (Tex.) (350) 1954
- Lamar McHan, QB, Arkansas (2)
- Gary Knafelc, E, Colorado (14)
- Bobby Cavazos, B, Texas Tech (26) Bill Bredde, B, Oklahoma State (38)
- Don Dohoney, E, Michigan State (50)
- Tom McHugh, B, Notre Dame (62) Dave Mann, B, Oregon State (74)
- Paul Larson, B, California (86)
- Dean Chambers, T, Washington (98) Tommy Lewis, B, Alabama (110)
- 11. Homer Smith, B, Princeton (122)
- 12. Howard Pitt, E, Duke (134)
- 13. Les Goble, B. Alfred (146) 14. Sammy Dumas, G, Arkansas (158)
- 15. Cecil Harp, E, Pacific (170)
- 16. Al Kilgore, T, Kent State (182)
- 17. Jack Troxell, B, Arkansas (194) 18. Dick Young, B, Tennessee-Chattanooga (206)
- 19. Jerry Sazio, T, William & Mary (218)
- 20. Stan Huntsman, B, Wabash (230) 21. Jim Stander, T, Colorado (242)
- 22. Ledio Fanucchi, T, Fresno State (254) 23. Charley Oakley, B, Louisiana State (266)
- 24. Lou Sawchik, E, Ohio (278) 25. Jerry Marchand, B, Louisiana State (290)
- 26. Ralph Carrigan, C, Alabama (302) John Culver, B, Harvard (314) 28. Tom Koller, B, William & Mary (326)
- 29. Bill Albrecht, B, Washington (338) 30. Alex Burl, B, Colorado State (350)

- 1. Johnny Olszewski, B, California (4)
- Jim Psaltis, B. Southern California (15)
- Dale Samuels, QB, Purdue (28)
- Buck Martin, E, Georgia Tech (39)
- Bill Shalosky, G, Cincinnati (52)
- Tony Curcillo, B, Ohio State (63)
- Tom Higgins, T, N. Carolina (from Phila.) (70)
- Choice to Philadelphia
- 8. Jerry Watford, G, Alabama (87)
- 9a. Ed Husmann, G, Nebraska (from Wash.) (99))
- 9b. Avatus Stone, B, Syracuse (100)
- 10. Charley Berndt, T, Wisconsin (111)
- 11. Ed Woodsum, E, Yale (124))
- 12. Chuck Spaulding, B, Wyoming (135)
- 13a. Frank McPhee, E, Princeton (from Wash.) (147)
- 13b.Ronnie Morris, B, Tulsa (148)
- 14. Dick Sprague, B, Washington (159)
- 15. Nick Chickillo, G. Miami (172)
- 16. Jimmy Lear, B, Mississippi (183)
- 17. Earl Heninger, B, Purdue (196)
- 18. Joe Yukica, E, Penn State (207)
- 19. Tom Donahue, C, Wake Forest (220)
- 20. Len D'Errico, G, Boston (231)
- 21. Joe Curtis, E. Alabama (244)
- 22. Hal Lokovsek, T, Washington State (255)
- 23. Jim Root, B, Miami (Ohio) (268)
- 24. Brad Glass, G, Princeton (279)
- 25. Haywood Sullivan, B, Florida (292)
- 26. Don Ringe, T, Idaho (303)
- 27. C.O. Brocato, C. Baylor (316)
- 28. Mike Prokopiak, B, New Mexico (327)
- 29. Earl Wrightenberry, T, Clemson (340)
- 30. Bill Gaudreau, B, Notre Dame (351)

#### 1952

- Ollie Matson, B, San Francisco (3) 1.
- Johnny Karras, B. Illinois (16) Darrell (Pete) Brewster, E, Purdue (from Detroit) (21)
- Choice to San Francisco
- Choice to L.A. Rams
- Dick Fugler, T, Tulane (51)
- John Hancock, G, Baylor (64) 6.
- Harry Jabbusch, C, South Carolina (75)
- Don Coleman, G, Michigan State (88)
- 9. Malcolm Cook, B, Georgia (99)
- 10. John Feltch, T, Holy Cross (112)
- 11. Leo Sugar, E, Purdue (123)
- 12. Joe Masnaghetti, T, Marquette (136) 13. Mel Massucco, B, Holy Cross (147)
- 14. Tom Tofaute, C, North Carolina State (160)
- 15. John Davis, B, Indiana (171)
- 16. Mike Mergen, G, San Francisco (184)
- 17. Darrell Crawford, B, Georgia Tech (195)
- 18. Bill Pyron, T, Mississippi State (208)
- 19. Ed Listopad, T, Wake Forest (219)
- 20. Frank Fischel, E, Arkansas (232
- 21. Wade Musgrove, G, Hardin-Simmons (243)
- 22. Glenn Lippman, B, Texas A&M (256)
- 23. Louis (Red) Stephens, G, San Francisco (267)
- 24. E.J. Moore, G, Abilene Christian (280)
- 25. Cliff Anderson, E, Indiana (291) 26. Charley Fry, T, Maryland (304)
- 27. Sam Moses, T, Texas A&M (315)
- 28. Harold Lutz, E, Alabama (328)
- 29. Don Kasperan, B. Purdue (339)
- 30. Will Stolk, B, Miami (352)

- 1. Jerry Groom, C, Notre Dame (6)
- 2. Don Joyce, T, Tulane (18)
- Don Stonesifer, E, Northwestern (30)
- Dick Doyne, B, Lehigh (42)
- Lynn Lynch, G, Illinois (from Wash.) (51)
- Ed Jasonek, B, Furman (66)
- Dick Punches, T, Colorado (78)
- Leo Sanford, C, Louisiana Tech (90)
- Neil Schmidt, B, Purdue (102)
- 10. Ken Cooper, G, Vanderbilt (from Balt.) (115)
- 11. Tom Bienemann, E, Drake (127)
- 12. Jack Landry, B, Notre Dame (139)

- 13. Volney Peters, T, Southern California (151) | 1948
- 14. Bill Leskovar, B, Kentucky (163)
- 15. John Simcic, G, Wisconsin (175)
- 16. Gene Miller, B, Northwestern (187)
- 17. Henry May, C, Southwest Missouri State (199)
- 18. Russ Pomeroy, T, Stanford (211)
- 19. Gene Ackerman, E, Missouri (223)
- 20. Fred Wallner, G, Notre Dame (235)
- 21. Dick Bunting, E, Drake (247)
- 22. S.J. Whitman, B, Tulsa (259)
- 23. Jim Owens, E, Oklahoma (from Balt.) (271)
- 24. Billy Cross, B, West Texas State (283)
- 25. Vernon Quick, G, Wofford (295)
- 26. Jeff Fleischmann, B, Cornell (307)
- 27. Ken Huxhold, T, Wisconsin (319) 28. Dick Martin, B, Kentucky (331)
- 29. Bob Livingston, B, Notre Dame (from Balt.) (343) 30. Leon Root, B, Rutgers (355)

#### 1950

- Choice to L.A. Rams 1.
- Jack Jennings, T, Ohio State (21)
- Bill Svoboda, B, Tulane (from N.Y. Bulldogs) (29)
- Fran Polsfoot, E, Washington State (35)
- Don Paul, B, Washington State (47)
- Carl Kiilsgaard, T, Idaho (61) Warren Wood, G, Puget Sound (73)
- Billy Gay, B, Notre Dame (from N.Y. Giants) (85)
- Eddie Badgon, G, Michigan State (87)
- John Hock, T, Santa Clara (99)
- Vito Ragazzo, E, William & Mary (113)
- 10. Walt Grothaus, C, Notre Dame (125)
- 10. Milt Lavigne, B, S.E. La. (from Pitt.) (126)
- 11. J.D. Ison, E, Baylor (139)
- 12. Frank Wallheiser, E. Western Kentucky (151)
- 12. Bob Sharpe, G, Davidson (from Pitt.) (152)
- 13. Jerry Hennessey, E, Santa Clara (165)
- 14. Dee Andros, G, Oklahoma (177) 15. Al Langford, B, Howard Payne (191)
- 16. Harry Bierman, E, Furman (203)
- 17. Tom Palmer, T, Wake Forest (217)
- 18. Ray Espenan, E, Notre Dame (229)
- 19. Loran Day, B, Northwestern (243) 20. Webb Halbert, B, Iowa State (255)
- 21. Howard Blumhardt, B, South Dakota (269)
- 22. Jim Lipinski, T, Fairmont State (281)
- 23. Bill Montgomery, B, Fresno State (295)
- 24. Bob Gambold, B, Washington State (307)
- 25. Lee Truman, B. Kentucky (321) 26. Jim Pittman, B, Mississippi State (333)
- 27. Tom Bienemann, E, Drake (347)
- 28. Sonny Jones, B, Wyoming (359)
- 29. Bill Montagne, B, California (373) 30. Vic Banonis, C, Georgetown (Wash., D.C.) (385)

### 1949

- 1. Bill Fischer, G, Notre Dame (10)
- Dick McKissack, B, Southern Methodist (21)
- Choice to Boston
- John Goldsberry, T, Indiana (40)
- Tom Wham, E, Furman (50)
- Bernie Hanula, T, Wake Forest (60)
- Myrl Greathouse, B, Oklahoma (from Det.) (62) Jim Cain, E, Alabama (70)
- Joe E. Brown, B, Georgia Tech (80)
- Hal Herring, C, Auburn (90) 10. Bob Hecker, B, Baldwin-Wallace (100)
- 11. Stan Flowers, E, Redlands (110)
- 12. Billy Stone, B, Bradley (120)
- 13. Bob Todd, T, Louisville (130)
- 14. Tony Klimek, E, Illinois (140)
- 15. Bob McQuade, B, Xavier (150)
- 16. Tom Murdock, B, Appalachian State (160) 17. Eddie Rupp, B, Denison (170)
- 18. Webb Halbert, B. Iowa (180)
- 19. Dean Laun, E, Iowa State (190) 20. Earl Rowan, T, Hardin-Simmons (200)
- 21. Leon Joslin, B, Texas Christian (210)
- 22. Bill Sprang, C, Purdue (220) 23. Bob Cox, E, North Carolina (230)
- 24. Stan Szymakowski, B, Lehigh (240) 25. Choice to N.Y. Giants

- 1. Jim Spavital, B, Oklahoma State (11)
- Bill Smith, T, North Carolina (23)
- Jay Smith, E, Southern Mississippi (35)
- Choice to Pittsburgh
- Jim Cason, B, Louisiana State (55)
- Jim Camp, B, North Carolina (65)
- Choice to N.Y. Giants
- Carl Weisner, E, St. Louis (85)
- Gene Corum, G, West Virginia (95)
- 10. Clarence Self, B, Wisconsin (105)
- 11. John Hollar, B, Appalachian State (115)
- 12. Bob Hanlon, B, Loras (125)
- 13. George Petrovich, T, Texas (135)
- 14. Jim Still, B, Georgia Tech (145) 15. Clay Davis, C, Oklahoma State (155)
- 16. Harry Caughron, T, William & Mary (165)
- 17. Jerry Davis, B, Southeastern Louisiana (175)
- 18. Gene Dwyer, E, St. Ambrose (185)
- 19. Harry Waters, B, Colorado College (195) 20. Dick Monroe, C, Kansas (205)
- 21. H.M. (Hindu) Reynolds, E, S. Mississippi (215)
- 22. Dick Wedel, G, Wake Forest (225)
- 23. Paul Shoults, B, Miami (Ohio) (235)
- 24. Fred Wendt, B, Texas-El Paso (245) 25. Doug Belden, B, Florida (255)
- 26. Ray Stackhouse, T, Xavier (265)
- 27. Bernie Reid, G, Georgia (275)
- 28. Jim Powell, E, Tennessee (285) 29. Bob Polidor, B, Villanova (293)

# 30. Bill Fischer, G, Notre Dame (300)

- 1947
- 1. DeWitt (Tex) Coulter, T, Army (7)
- Ermal Allen, B, Kentucky (18) Choice to Chicago Bears
- Ben Raimondi, B, Indiana (41)
- Howard Turner, B, North Carolina State (50)
- George Maddock, T, Northwestern (60)
- Art Dufelmeier, B, Illinois (70) Ray Ramsey, B, Bradley (82)
- Dave Wallace, B, Oklahoma (90) 10. Charley Sarratt, B, Oklahoma (101)
- 11. Hardin Cooper, T. Tulsa (112)
- 12. Carl Russ, B, Rice (120) 13. Buddy Mulligan, B, Duke (131)
- 14. Charlie Smith, B, Georgia (142)
- 15. Bob Ravensberg, E, Indiana (150)
- 16. Barney Barnett, E, N.E. Oklahoma (162)
- 17. Scotty Deeds, B, Brigham Young (171) 18. Clarence Esser, T, Wisconsin (180)
- 19. Shelton Ballard, C, Louisiana State (192)
- 20. Wade Walker, T, Oklahoma (201) 21. Tom Carroll, T, Minnesota (210)
- 22. Tom Dorsey, B, Brown (222) 23. Otto Schnellbacher, E. Kansas (231)
- 24. Larry Joe, B, Penn State (240)
- 25. Dick Abrams, B, Washington State (252) 26. Joe Smith, E, Texas Tech (260)
- 27. Tony Rotunno, B, St. Ambrose (270)
- 28. Clyde Lindsey, E, Louisiana State (282) 29. Bob Callahan, C. Michigan (289)

#### 30. Johnny Karamigios, B, Denver (296)

- 1946
- 1. Dub Jones, B, Tulane (2)
- Mac Wenskunas, C, Illinois (11) Elmer Angsman, B, Notre Dame (16)
- Ham Nichols, G, Rice (26)
- Joe Golding, B, Oklahoma (31) Len Dickey, T, Texas A&M (41)
- Pat Lenshan, E, Tennessee (51) Phil Tinsley, E, Alabama (61)
- J.C. Colhouer, G, Oklahoma State (71)
- 10. Tom Barber, T, Tennessee-Chattanooga (81) 11. Dick Loepfe, T, Wisconsin (91)
- 12. Venton Yablonski, B, Columbia (101) 13. Lee Lewis, B, Washington (111) 14. Bob Russell, B, Miami (Ohio) (121)
- 15. Fred Rovai, G, Notre Dame (131) 16. Ray Evans, T, Texas-El Paso (141)
  - 2022 ARIZONA CARDINALS MEDIA GUIDE



- 17. Bob Loubie, B, Miami (Ohio) (151)
- 18. Frank Irwin, T, Duke (161)
- 19. Pride Ratteree, G, Wake Forest (171) 20. Bill Heywood, B, Notre Dame (181)
- 21. Al Traught, B, Miami (Ohio) (191)
- 22. Clem Andrulewicz, T, Villanova (201)
- 23. Adam Rakowski, E. Pennsylvania (211)
- 24. Jack McKenzie, B. Northwestern (221)
- 25. Tom Worthington, T, Tulsa (231)
- 26. Jim Vugrin, G, Tennessee (241)
- 27. Jesse Herschberger, E, S. Methodist (251)
- 28. Newman Ledbetter, T, Texas Tech (261)
- 29. Alton Baldwin, E, Arkansas (271)
- 30. Jim LaRue, B, Duke (281)

- 1. Charley Trippi, B, Georgia (1) Paul Collins, B, Missouri (14)
- Walt Watt, B, Miami (18)
- Bob Dobelstein, G, Tennessee (28) Zeke Chronister, E, Texas Christian (35)
- Corwin Clatt, B, Notre Dame (45)
- Ziggy Czarobski, T, Notre Dame (55) John Harrington, E, Marquette (68)
- Gene Meeks, B, Kentucky (78)
- Bill Huber, E, Notre Dame (88)
- Halley Heard, T, Louisiana State (101)
- 10. Bob Cowan, B, Indiana (111)
- 11. Elmore (Buddy) Luper, B, Duke (121)
- 12. Solon (Bobo) Barnett, G, Baylor (134)
- 13. Gordon Carver, B, Duke (144)
- 14. John Cannady, B, Indiana (154)
- 15. Ben Cittadino, E, Duke (167)
- 16. Ralph Strayhorn, G, North Carolina (177)
- 17. John Andretich, B, Purdue (187)
- 18. John Kramer, T, Marquette (200)
- 19. J.D. (Red) Cheek, G, Baylor (210)
- 20. Fred Grant, B, Wake Forest (220)
- 21. Johnny Cook, B, Georgia (233)
- 22. Ardie McClure, T, Georgia (243)
- 23. Hugo Norige, B, Wooster (253)
- Gene (Red) Knight, B, Louisiana State (266)
- 25. Don Fambrough, B, Texas (276)
- 26. Garland (Bulldog) Williams, T, Duke (286)
- 27. Ed Dusek, B, Texas A&M (299)
- 28. Otto Payne, B, Texas A&M (309)
- 29. Did not draft
- 30. Did not draft

#### 1944

- 1. Pat Harder, B, Wisconsin (2)
- Paul Mitchell, T, Minnesota (12) Saxon Judd, E, Tulsa (17)
- Jack Tavener, C, Indiana (28) Bill Blackburn, C, Rice (33)
- Bill Garnaas, B, Minnesota (44)
- Rodger Smith, B, Texas Tech (55)
- John (Red) Cochran, B, Wake Forest (66)
- Frank Scanlan, B, Loyola (Calif.) (77)
- Lou Saban, B, Indiana (88)
- Fran Griffin, T, Holy Cross (99)
- 10. Leo Daniels, B, Texas A&M (110)
- 11. Bobby Dodds, B, Tulsa (121)
- 12. Van Hall, B, Texas Christian (132)
- 13. Jack Carpenter, T, Missouri (143)
- 14. Charley Csuri, T, Ohio State (154)
- 15. Joe Magliolo, B, Texas (165)
- 16. Walt Szot, T, Bucknell (176)
- 17. Jack Adams, E, Presbyterian (187)
- 18. Ray Kuffel, E, Marquette (198)
- 19. Jack West, E, Texas (209)
- 20. Jack Esorcia, B, Illinois State (220) 21. Don Buffmire, B, Northwestern (231)
- 22. Bob Nanni, T, Duke (242)
- 23. John McGinnis, E, Notre Dame (253)
- 24. Warren Hodges, T. Kansas (264)
- 25. Bill Earley, B, Notre Dame (275)
- 26. Bob Davis, G, Oregon (286)
- 27. Vince DiFrancesca, T, Northwestern (297)
- 28. Lloyd Ott, C, North Carolina State (308)
- 29. Did not draft
- 30. Did not draft

#### 1943

- 1. Glenn Dobbs, B, Tulsa (3)
- Johnny Grigas, B, Holy Cross (14) Don Currivan, E, Boston College (18)
- Al Hust, E, Tennessee (29)
- George Hecht, G, Alabama (33)
- Al Klug, T, Marquette (44)
- Stan Mauldin, T, Texas (53)
- Bill Godwin, C, Georgia (64)
- Moffatt Storer, B. Duke (73)
- Fondren Mitchell, B, Florida (84) Emil Lussow, E, Dubuque (93)
- 10. Paul Hirsbrunner, T, Wisconsin (104)
- 11. Bill Baumgartner, E, Minnesota (113)
- 12. Gerard (Buster) Ramsey, G, Wm. & Mary (124) 13. Earl Doloway, B, Indiana (133)
- 14. Nick Burke, G, Northwestern (144)
- 15. Bill Campbell, B, Oklahoma (153)
- 16. Clarence Booth, T, Southern Methodist (164) 17. Elvis (Boots) Simmons, E, Texas A&M (173)
- 18. Roy Ericson, G, Villanova (184)
- 19. George (Locomotive) Smith, B, Villanova (193)
- 20. George Sutch, B, Temple (204) 21. Cliff Kinsey, B, Georgia (213)
- 22. Weldon Humble, G. Rice (224)
- 23. Cal Purdin, B, Tulsa (233)
- 24. Eddie McGovern, B, Illinois (244)
- 25. Al Drulis, G, Temple (253)
- 26. Ken MacDonald, C, Rutgers (264)
- 27. Bill Edwards, G, Louisiana State (273)
- 28. Pete Hecomovich, B, Idaho (284) 29. Did not draft
- 30. Did not draft

#### 1942

- Steve Lach, B, Duke (4)
- Lloyd Cheatham, B, Auburn (14)
- Wilson (Bud) Schwenk, B, Wash. (Mo.) (19) Vince Banonis, C, Detroit (29)
- Bob Reinhard, T, California (34)
- Chal Daniel, G, Texas (44)
- Rupe Thornton, G, Santa Clara (54)
- Doug Renzel, B, Marquette (64)
- Chet Wetterlund, B, Illinois Wesleyan (74) Jud Ringer, E, Minnesota (84)
- Jim Fitzharris, E, St. Thomas (Minn.) (94)
- 10. Dick Brye, T, Marquette (104)
- 11. Charley Givler, G, Wake Forest (114)
- 12. Hugh Swink, T. Oklahoma State (124)
- 13. Marv Harshman, B, Pacific Lutheran (134) 14. George Arabian, B, St. Mary's (Calif.) (144)
- 15. Jackie Crain, B, Texas (154)
- 16. Carl Suntheimer, C, North Carolina (164)
- 17. Jimmy Nelson, B, Alabama (174)
- 18. Norvell Wallach, T, Missouri (184)
- 19. Did not draft
- 20. Did not draft

# 1941

- 1. John Kimbrough, B, Texas A&M (2)
- Paul Christman, QB, Missouri (13)
- Bob Foxx, B, Tennessee (17) John Clement, B, Southern Methodist (28)
- Ray Apolskis, C, Marquette (32)
- Marshall Robnett, G, Texas A&M (43) 6.
- John Kuzman, T, Fordham (52)
- George Kracum, B, Pittsburgh (63)
- Tom Vargo, E, Penn State (72)
- 10. Ray Mallouf, B, Southern Methodist (83) 11. Jack Sommers, C, UCLA (92)
- 12. Charley Armstrong, B, Mississippi College (103)

18. Fred Harris, T, Southern Methodist (163)

- 13. Wayne Pitts, B. Arizona State (112)
- 14. Joe Lokanc, G, Northwestern (123)
- 15. Claude White, C, Ohio State (132)
- 16. Gates Kimball, T, North Carolina (143) 17. Ray Schultz, G, Missouri (152)
- 19. Mel Aussieker, B, St. Louis (172)
- 20. Frank Platt, T, Penn State (183)

# 1940

- 1. George Cafego, B, Tennessee (1)
- George (Snuffy) Stirnweiss, B, North Carolina (11)
- Lloyd Madden, B, Colorado Mines (16)
- Cecil (Jack) Shirk, E, Oklahoma (26)
- Marty Christiansen, B, Minnesota (31)
- Vic Reginato, E, Oregon (41)
- Andy Chisick, C, Villanova (51)
- Ben Kish, B, Pittsburgh (61)
- Luke Pappas, T, Utah (71)
- 10. Jack Roche, B, Santa Clara (81)
- 11. Bill Davis, T, Texas Tech (91)
- 12. Stan Anderson, T, Stanford (101)
- 13. Alton Coppage, E, Oklahoma (111) 14. Judson Hudson, B. Davis & Elkins (122)
- 15. Joe Ziemba, E, St. Benedict (131) 16. Beryl Clark, B, Oklahoma (141)
- 17. Ralph Foster, T, Oklahoma A&M (151) 18. Lowell Bryant, B, Clemson (161)
- 19. Russ Buckley, B, Gustavus-Adolphus (171)
- 20. Rupert Pate, T, Wake Forest (181)

# 1939

- Ki Aldrich, C, Texas Christian (1)
- Marshall (Biggie) Goldberg, B, Pittsburgh (12)
- Alvord Wolff, T, Santa Clara (16)
- Hal (Curly) Stebbins, B, Pittsburgh (27)
- Bill Daddio, E, Pittsburgh (31) George Faust, B, Minnesota (42)
- Bill Dwyer, B, New Mexico (51)
- Sherm Hinkebein, C, Kentucky (62)
- Earl Brown, E, Notre Dame (71) 10. Earl Crowder, QB, Oklahoma (82)
- 11. Bowden Wyatt, E, Tennessee (91)
- 12. Jim Thomas, G, Oklahoma (102) 13. Andy Sabados, G, The Citadel (111)
- 14. Blase Miatovich, T, San Francisco (122)
- 15. Russ Clarke, G. Santa Clara (131)
- 16. Gus Goins, E, Clemson (142) 17. Everett Elkins, B, Marshall (151)
- 18. Frank Huffman, E, Marshall (162)
- 19. Mike Kochel, G, Fordham (171) 20. Tom Rice, T, San Francisco (182)
- 1938 Jack Robbins, B, Arkansas (5)
- Milt Popovich, B. Montana (15)
- Frank Patrick, B, Pittsburgh (20)
- Bob Herwig, C, California (30) Al Barbatsky, T, Fordham (35)
- Joe Brunansky, T. Duke (45)
- Ed Cherry, B, Hardin-Simmons (55) Leon Lavington, E, Colorado (65)
- Phil Dougherty, C, Santa Clara (75)
- Dwight Sloan, B, Arkansas (85) Bob Kenderdine, E. Indiana (95)

# 10. Bob Mauther, C, Holy Cross (105)

1936

- 1937
- Ray (Buzz) Buivid, B, Marquette (3) 1. Gaynell Tinsley, E, Louisiana State (12)
- Art Guepe, B, Marquette (23)
- H.K. (Bucky) Bryan, B, Tulane (32) Harn Harmon, C, Tulsa (43)
- Phil Dickens, B, Tennessee (52)
- Herm Dickerson, B, Virginia Tech (63)
- John Reynolds, C, Baylor (72)
- Dwight Hafeli, E, Washington (Mo.) (83) 10. Middleton Fitzsimmons, G, Georgia Tech (92)
- Jim Lawrence, B, Texas Christian (5) Gomer Jones, C, Ohio State (15)
- Eddie Erdelalz, E, St. Mary's (Calif.) (23) Ed Brett, E, Washington State (33)
- Stan Riordan, E, Oregon (41) Ettore Antonini, E, Indiana (51) Tack Dennis, B, Tulsa (59)
- Ross Carter, G, Oregon (69) Niels Larsen, T, Stanford (77)
- \*Future draft choice





### **ABOUT STATE FARM STADIUM**


State Farm Stadium is a prime example of sophisticated engineering, technology, and design. Regarded as one of the finest venues in sports, it features both a retractable roof and retractable natural grass playing field, setting an industry standard for design excellence and providing the ultimate in fan comfort. The field allows flexibility to transform State Farm Stadium from a football-ready field

to an unrestricted stadium floor in just over an hour at the push of a button.

Opened in 2006, the stadium was designed to host Super Bowls, blockbuster concerts, NCAA tournaments, and numerous other entertainment events and activities. The world-class venue attracts sellout crowds for the franchise while also serving as the site of two of the mostwatched Super Bowls in history - Super Bowl XLII between the New York Giants and the New England Patriots and Super Bowl XLIX between the Patriots and Seattle Seahawks. In 2019, the stadium experienced its largest crowd to date when 77,653 fans attended the Garth Brooks concert. State Farm Stadium also plays host to the annual Fiesta Bowl and has hosted the BCS National Championship game twice.

In May of 2018, the league announced that the biggest event in American sports is returning to State Farm Stadium for the third time, as Arizona was selected to host Super Bowl LVII that will be played on February 12, 2023 to cap the upcoming 2022 season.

In July of 2018, the NCAA announced that the 2024 Men's Final Four will be held at State Farm Stadium.



**RENOVATING THE NEST:** By the time Arizona hosts Super Bowl LVII, over \$150 million in recent renovations will have occurred in and around State Farm Stadium.

"We want to make sure the building constantly feels fresh," team owner Michael Bidwill said of the fan experience. "This is what the game is about. It's about the fans." Among the upgrades at State Farm Stadium:

**STADIUM CLUB AREA RENOVATION (\$28 MILLION):** In 2017, the Cardinals revealed the first part of a two-phase expansion and renovation of the Club areas on the east and west sides of the stadium.

In addition to enhancing and expanding the pre-existing areas, the project included the creation of "Flight Lounge" which provides an intimate bar setting and features different brands of wine each week. Another major addition was the high-end "Bubble Lounge," a full-service bar that specializes in champagne and wine and features a ticketed pregame brunch experience through kickoff and an upscale a la carte menu beginning with the second quarter.

That phase also included the renovation of the bar areas on the Club level, going from six







beer taps to 16. The primary 50-Yard lounges now include large (12' x 60') videoboards to easily permit viewing of eight games at one time.

Completed in 2018, phase two entailed completely renovating the balance of the Club level. A highlight of phase two was "The Tail Feather," a new speakeasy style lounge and full-service bar that offers fans an electric, Art Deco atmosphere. Located on the northeast side of the stadium, "The Tail Feather rivals the "Bubble Lounge" on the west side.

The phase two renovation also included new bars and food service areas in all four corners, new flooring and lighting, additional TVs, a new sound system and all new furniture.

A specialty lounge area, the "Bird's Nest," also has a new bar and food buffet, extensive millwork finishes and new furniture. Finally, all restrooms were completely renovated with new flooring, ceilings, lighting, wall tile, and a stone vanity.

New Parking Lot, Pedestrian Tunnel & Bridge, Security Structures (\$28 million): The "Black Lot" which features 4,015 additional parking spaces, opened prior to the 2018 season. Located between 95th and 91st avenues along Cardinals Way, the lot has access to the stadium grounds via a pedestrian underpass and a pedestrian bridge.

The tailgating areas were also upgraded and permanent shaded structures were built for security checkpoints.

\$\$\frac{\text{stadium Loft Renovations}}{\text{(\$17 MILLION):}}\$ In 2021, the Cardinals completed a two-year renovation of all 88 private lofts at State Farm Stadium. The improvements include enhanced cabinetry, flooring, furniture, appliances and finishes that complement the recently renovated Club spaces. The Loft level concourse was also improved with new flooring, restroom renovations, redesigned loft entryways and the addition of Arizona themed artwork sourced by local area artists.

ARCHITECTURE: World-renowned architect Peter Eisenman, in partnership with HOK Sport and Hunt Construction Group, created a state-of-the-art design that has already become a distinctive Arizona landmark. The stadium's exterior skin takes its design cue from the barrel cactus and features alternating sections of shimmering metal panels intended to reflect the shifting desert light alongside 21 magnificent vertical glass slots allowing fans a spectacular view of the horizon from any level of the interior.

RETRACTABLE FIELD: State Farm Stadium also features a unique rollout natural grass playing field, contained in a single tray weighing 18.9 million pounds (234 feet wide, 403 feet long). The first completely retractable field in the United States, it is positioned inside the stadium on game days to offer the preferred natural-grass playing surface for football and outside the stadium for the remaining days of the year to receive sunlight and watering. The field tray is powered by electric motors mounted on steel wheels riding on tracks embedded in the concrete floor and takes approximately 70 minutes to move completely. The flexibility of this unique design allows State Farm Stadium to serve as a true multipurpose venue featuring a 164,000 square-foot event floor for other events.

RETRACTABLE ROOF: Atop the stadium roof are two large retractable panels that open and close on an arc. The panels and much of the roof are made of a translucent fabric called Birdair that enables light to penetrate and gives the venue an open, airy feel. When closed it also allows for an air-conditioned environment during the hot months, but the roof can be opened during cooler times of the year to take advantage of Arizona's patented sunshine. The roof takes about 12 minutes to open or close.

INFORMATION TECHNOLOGY: All telecommunications services at State Farm Stadium for Internet, WiFi, voice, data, and video





broadcast distribution are provided by COX Business Services and are provided via redundant services to the Stadium. In addition, the Stadium WiFi System is 'Powered by COX'. State Farm Stadium has an IP infrastructure that supports telecommunications throughout the Stadium. All voice and data communication network infrastructure is built entirely on Cisco equipment.

In 2022 the Stadium Wi-Fi System Powered by COX was completely upgraded. The equipment running the network and the WiFi equipment on it was upgraded with 1,500 new Cisco APs and antennas were installed in existing and new locations throughout the stadium.

In 2022 the Stadium DAS system was upgraded with Crown Castle as the neutral host of the system. The upgrade added Verizon 5G service

both inside and in the parking lots, as well as T-Mobile 5G and AT&T 5G. These upgrades provide better coverage and capacity for fans in all areas of the stadium using Verizon, AT&T, T-Mobile/Sprint, including coverage for the event floor and events taking place there.

The Stadium provides up to 100Gb of Internet bandwidth, which can be adjusted as needed to support any technology requests that come to the stadium, and additional bandwidth can be requested in advance to increase the capacity as needed. The stadium supports a redundant telephone system supported on a SIP backbone.

**MULTI-PURPOSE:** Because of the truly unique multi-purpose nature of the facility, State Farm Stadium is able to host far more than just Cardinals home games. Since opening in August of 2006, the building has hosted a pair

	BY THE N	IUMBER	RS
1.7 million	Square footage of stadium	740	Approximate number of feet the field must move to get into the stadium
154	Number of sellouts (including preseason and postseason) in the first 16 seasons	18.9 million	Weight (in pounds) of the retractable field
	at State Farm Stadium (which is every non-pandemic game played there)	21	Number of vertical slots on the exterior wall of stadium
2	Super Bowls held at State Farm Stadium - XLII in 2008 (Giants over Patriots) and XLIX in 2015 (Patriots over Seahawks)	30	Height in feet of the giant numbers designating the three main entrances to the stadium
False starts for Cardinals opponents at State Farm Stadium since it opened in		10	Number of elevators for public use in stadium
	2006. That is the most in the NFL during that span.		Number of escalators for public use in stadium
2017	Year the stadium played host to Arizona's first-ever NCAA Men's Basketball Final Four	8,000	Tons of cooling used by the stadium's air conditioning
4-0 Cardinals record at home in the postsea- son since beginning play at State Farm		454,785	Votes in favor of Proposition 302 stadium legislation in 2000
71-55-2	Stadium  Home record at State Farm Stadium	1,218	Days between the stadium groundbreaking (4/12/03) and the inaugural game at
18	Current members in Ring of Honor	16,340	the stadium (8/12/06)  Total number of jobs created by
1.3 billion	•		Proposition 302; overall economic impact is \$1.95 billion
Football National Championship Gam and the NCAA Men's Final Four during 26-month stretch in 2015-17.		2.6 million	Total number of hours put in by workers during construction project
150 million			Length in miles of a sidewalk that could be made from the amount of concrete used on the stadium (roughly the dis- tance from Phoenix to San Francisco)
10	Bowl LVII in February of 2023.  Approximate number of minutes it takes	10,000	Approximate number of individual Crown Coor panels that make up the metallic
10	to open/close the roof	77.652	skin of the stadium's exterior
18.5 million	Approximate weight (in pounds) of the roof	77,653	Attendance for the Garth Brooks concert held at State Farm Stadium in March of 2019. It was the largest crowd for any
70	Approximate number of minutes to roll the field into the stadium		event held at the venue since it opened in 2006.

# **MISCELLANEOUS**





of Super Bowls, the 2015 Pro Bowl, the first-ever BCS National Championship game (Florida-Ohio State), Fiesta Bowls, international soccer matches, high school football championships, high school proms, monster truck and motocross events, trade shows and conventions, the West Regionals of the NCAA men's basketball tournament, and numerous other events.

In December of 2016, State Farm Stadium hosted its 11th Fiesta Bowl and for the first time ever the game served as one of two College Football Playoff Semi-Final contests. Ohio State and Clemson met on New Year's Eve for a chance to play in the BCS National Championship Game. In December of 2019, State Farm Stadium again served as the site of a BCS semi-final as the Buckeyes and Tigers held a Fiesta Bowl rematch.

State Farm Stadium hosted Arizona's largest international soccer match in history as Haiti and Mexico took the pitch for the 2019 Concacaf Gold Cup Semifinal.

During the COVID-19 outbreak, State Farm Stadium has served a number of important function as the site of numerous blood drives, PPE (Personal Protective Equipment) drives, testing drives and as one of the nation's first, and most successful, vaccination sites. Early in the pandemic, one area hit particularly hard by the COVID-19 crisis was the local blood donation community, where the supply reached critically low levels. The stadium's size and the event's operational set-up ensured adherence to the necessary physical and social distancing quidelines while still accommodating the greatest possible number of donors. In April of 2020, the Cardinals and Project C.U.R.E hosted a PPE drive at State Farm Stadium to help meet the pressing need within the local healthcare community. On two separate occasions in May, the Cardinals and Dignity Health participated in the state's drive-through COVID-19 testing blitz in Orange Lot at State Farm Stadium.

In 2021, State Farm Stadium was also host to one of the first, and most successful, vaccination sites in the nation. Between January and April, more than 800,000 COVID-19 vaccines were administered at State Farm Stadium, which accounted for nearly 20% of the total doses

administered in Arizona during that period. The site was so successful that President Joe Biden and Vice President Kamala Harris participated in a virtual tour on February 8 and the administration called the operation "an incredible model." Biden told Arizona Department of Health Services Director Dr. Cara Christ during the tour; "I got a call during the Super Bowl from the commissioner of football (Roger Goodell) offering us, the federal government, the 30 major stadiums. They're going to be coming to you to look at how you did it because you're doing such a great job."

In a given year, ASM Global (the building's operator) successfully books 225+ event days for gatherings large, small and in between. Among those events have been concerts featuring some of the world's most popular artists, including The Rolling Stones, U2, Garth Brooks, Guns N'Roses and Metallica.

OTHER FEATURES: In addition to its high-design architecture and innovative design, the stadium also sets new standards for stadium comfort. Its layout provides for excellent site lines, comfortable seats, abundant restrooms and concession stands, spacious end-zone viewing decks, and wide concourses with an open design allowing for an unobstructed view of the field from both the lower and upper concourses. It is also aligned along a slight northwest to southeast axis to offer the maximum sun exposure for the grass field and maximum shade for stadium patrons. State Farm Stadium includes 88 luxury lofts - know elsewhere as "suites" - that are unlike any others in the sports industry. Featuring a bold, modern interior design, loft amenities include preferred parking, an exclusive entrance, private restrooms, multiple televisions, and in-loft catering. In addition to the lofts, a luxurious Club Level features wider seats, preferred parking, private entrances, and a climate-controlled Club Lounge with multiple two-story spaces, comfortable lounge seating, plentiful TV monitors, upgraded food and beverage offerings and dedicated restrooms. State Farm Stadium is owned by the Arizona Sports and Tourism Authority.



### HERITAGE AT SPORTSMAN'S PARK

"Heritage at Sportsman's Park" opened during the 2021 football season and was a \$12M project as part of the \$150M in renovations that will have taken place between SB49 and SB57 and part of continued investment to make State Farm Stadium the most fan-friendly environment in the nation.

On game days, fans can purchase tickets for the "Cardinals Tailgate Party at Heritage Pavilion" and the venue is able to host additional events at Great Lawn on non-gamedays.



The Heritage Pavilion is a multi-level structure that provides fan comfort and convenience, featuring:

- Exclusive setting in private, shaded space
- Outdoor beer garden
- All-inclusive, high-end menu
- Beer, wine, well-liquor and signature cocktails
- Numerous TVs to catch "early game" action
- Private restrooms







### BETMGM SPORTSBOOK OPENS AT STATE FARM STADIUM

BetMGM, a leading sports betting and iGaming operator, and the Arizona Cardinals partnered on the nearly 17,000-square-foot BetMGM Sportsbook scheduled to open on the State Farm Stadium campus in time for kickoff of

the 2022 football season. The milestone opening will mark the first sportsbook at an NFL stadium.

The two-story sports and entertainment destination that will operate on both event and non-event days. The BetMGM Sportsbook, located on the north side of The Great Lawn, combines the energy and viewing options of a state-of-the-art sportsbook with the amenities of a world-class sports bar. Featuring dual entrances from both sides of The Great Lawn, guests will experience a massive video wall to watch games, enhanced gameday parking options, as well as both indoor and outdoor din-



ing options. Sports fans can also place wagers at trading windows or utilize user-friendly betting kiosks conveniently placed throughout the space.

"The Arizona Cardinals and BetMGM are both committed

to enhancing the gameday experience for fans in new and creative ways," said BetMGM CEO Adam Greenblatt. "The BetMGM Sportsbook at State Farm Stadium will be one of the most unique and innovative additions to a venue that the sports and entertainment industry has ever seen."

The BetMGM Sportsbook at State Farm Stadium will complement the BetMGM mobile app that launched statewide in Arizona in September 2021. The BetMGM Sportsbook is the latest phase of BetMGM's exclusive partnership with the Arizona Cardinals.

# BETMGM SPORTSBOOK AT STATE FARM STADIUM

- Size: 16,800-square-feet
- Betting Kiosks: More than 25
- TVs: 265-square-foot Video Wall and 38 TVs
- Capacity: 500



### SPORTSMAN'S PARK

The area that surrounds and encompasses State Farm Stadium is known as Sportsman's Park. The 160-acre footprint includes carparks, grass areas and an abundance of trees and other landscape native to the area.

On-site parking accommodates 14,000 cars as

part of an innovative site plan designed to create a truly unique tailgating experience for fans.

A tree-lined expanse of grass covering eight



acres, the Great Lawn extends west from 95th Avenue to the Loop 101. The lawn stretches over 1,000 feet and 4.61 acres total, which is designed for use by fans while tailgating at games or to use during other activities outside the stadium. Surrounding the Great Lawn is a 50-

foot wide promenade. In addition to the uninterrupted expanse of grass, the Great Lawn includes areas for vendors and musicians.

# PAT TILLMAN MEMORIAL

The plaza surrounding State Farm Stadium is known as the Pat Tillman Freedom Plaza, in honor of the former Cardinals safety who was killed in action on April 22, 2004 while serving his country as a member of the elite Army Ranger unit.

Fans attending home games can visit the Pat Tillman Memorial located at the northwest side of the plaza. The memorial includes a large bronze sculpture of Tillman

on the eastern side and a circular reflection pond on its western side.

The sculpture is approximately eight-feet tall, weighs over 500 pounds, and took nearly nine months to complete. After an extensive search, the Cardinals selected artists Omri Amrany and Gary Tillery to create the sculpture. The sculptors con-



sulted with the team and Pat's wife, Marie, who worked to select the image of Tillman that would best convey his character and spirit. Serving as a backdrop to the sculpture is a nine-foot tall curved wall made of concrete that measures 42 feet across, symbolic of Tillman's jersey number at Arizona State.

The brimming pool of water on the western side consists of a large 60-foot circular pond made

of black concrete and stainless steel. Intended to create a pool of tranquility, it has a surface area of 2,300 square feet.

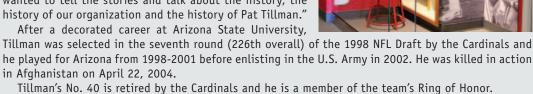
To the west of the memorial is a grove of 40 Oak trees that symbolizes the jersey number Tillman wore as an Arizona Cardinal and the entire area is surrounded by a grove of Ash and Oak trees.

# CARDINALS PRESERVE PAT TILLMAN'S LOCKER AT TEMPE FACILITY

On September 11, 2015, the 14th anniversary of the 9/11 terrorist attacks, the Cardinals unveiled the locker of former safety Pat Tillman at the team's Tempe Training Facility.

A new locker room was built as part of a two-year, \$15 million renovation of the facility, but Tillman's locker was preserved to display in a glass enclosure between the weight room and cafeteria. Included in the locker are Tillman's jersey, helmet, shoulder pads and draft card, along with a description of his life and career.

"We've decided to preserve Pat Tillman's locker, and tell his story," team owner Michael Bidwill said at the unveiling ceremony. "Many of our future players, and even current players, may not know the stories of the Cardinals. But we wanted to tell the stories and talk about the history, the history of our organization and the history of Pat Tillman."







### STATE FARM SECURES STADIUM NAMING RIGHTS

In September of 2018, the Cardinals and State Farm announced an 18-year naming rights commitment that resulted in the team's home venue becoming State Farm Stadium.

"We were intent on finding a relationship that was an ideal fit with our organization and this community in terms of values, priorities and culture," said Cardinals Owner Michael Bidwill. With State Farm, we absolutely did that.

While this is a comprehensive marketing agreement, there will be a major focus on community programs that will have a positive impact across our state. State Farm is one of the most-respected and recognizable brands in the world and Phoenix is fortunate

to be one of its three hub markets."

"State Farm is committed to making a difference and so are the Arizona Cardinals," said State Farm Chairman and Chief Executive Officer Michael Tip-

sord. "Working with them gives us the chance to build even stronger communities in Arizona and helps us build our brand nationally."

Arizona is home to one of three of State Farm regional hubs. State Farm is an active member of the

local community employing approximately 7,000 individuals. State Farm prides itself on activating its workforce in the communities they reside. Over the past four years, State Farm staff has volunteered over 2 million hours in their respective communities.

### **CARDINALS HOME GAMES WITH ROOF OPEN**

The Cardinals are 21-24 all-time in games played with the roof open at State Farm Stadium. Below are the results of the games played with the roof retracted during the first 15 seasons at State Farm Stadium:

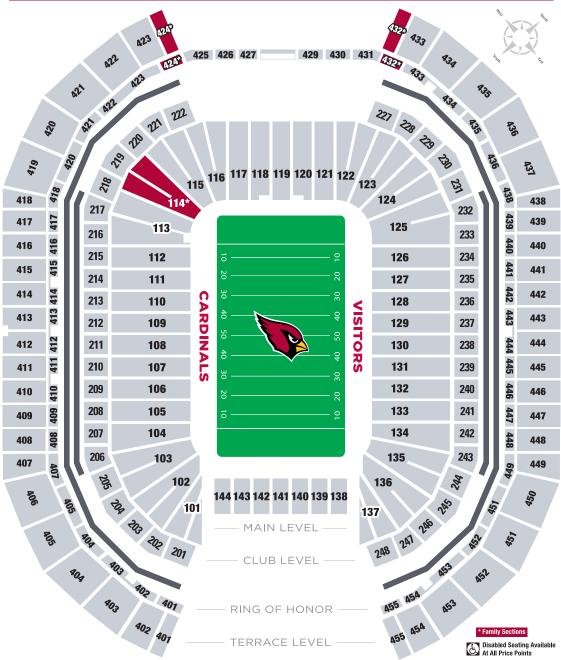
Date	Opponent	Result	Conditions
1/9/22	Seattle	L, 30-38	Temperature: 72 degrees; Humidity: 22%; Wind: ENE 1 mph
12/13/21	LA Rams*	L, 23-30	Temperature: 65 degrees; Humidity: 37%; Wind: NNW 3 mph
10/28/21	Green Bay**	L, 21-24	Temperature: 86 degrees; Humidity: 15%; Wind: NE 7 mph
12/26/20	San Francisco	L, 12-20	Temperature: 69 degrees; Humidity: 14%; Wind: S 4 mph
12/20/20	Philadelphia	W, 33-26	Temperature: 66 degrees; Humidity: 21%; Wind: WSW 2 mph
12/6/20	LA Rams	L, 28-38	Temperature: 71 degrees; Humidity: 12%; Wind: S 2mph
11/15/20	Buffalo	W, 32-30	Temperature: 78 degrees; Humidity: 11%; Wind: NNW 3 mph
11/8/20	Miami	L, 31-34	Temperature: 66 degrees; Humidity: 34%; Wind: SW 11 mph
10/25/20	Seattle***	W, 37-34 (OT)	Temperature: 84 degrees; Humidity: 33%; Wind: WSW 16 mph
12/15/19	Cleveland	W, 38-24	Temperature: 66 degrees; Humidity: 24%; Wind: WSW 11 mph
12/1/19	LA Rams	L, 7-34	Temperature: 64 degrees; Humidity: 26%; Wind: ENE 3 mph
10/31/19	San Francisco**	L, 25-28	Temperature: 75 degrees; Humidity: 5%; Wind: N 5 mph
12/23/18	LA Rams	L, 9-31	Temperature: 72 degrees; Humidity: 22%; Wind: 0 mph
12/9/18	Detroit	L, 3-17	Temperature: 72 degrees; Humidity: 41%; Wind: W 2 mph
11/18/18	Oakland	L, 21-23	Temperature: 70 degrees; Humidity: 41%, Wind: W 2 inph Temperature: 72 degrees; Humidity: 20%; Wind: SE 3 mph
' . ' .			
10/18/18	Denver**	L, 10-45	Temperature: 82 degrees; Humidity: 27%; Wind: N 6 mph
11/9/17	Seattle**	L, 16-22	Temperature: 79 degrees; Humidity: 32%; Wind: 0 mph
12/10/17	Tennessee	W, 12-7	Temperature: 79 degrees; Humidity: 7%; Wind: NE 10 mph
12/24/17	NY Giants	W, 23-0	Temperature: 71 degrees; Humidity: 14%; Wind: SE 3 mph
12/18/16	New Orleans	L, 41-48	Temperature: 62 degrees; Humidity: 20%; Wind: W 2 mph
12/4/16	Washington	W, 31-23	Temperature: 68 degrees; Humidity: 13%; Wind: Calm
12/10/15	Minnesota**	W, 23-20	Temperature: 68 degrees; Humidity: 26%; Wind: W 1 mph
11/22/15	Cincinnati***	W, 34-31	Temperature: 72 degrees; Humidity: 22%; Wind: NE 7 mph
12/29/13	San Francisco	L, 23-20	Temperature: 64 degrees; Humidity: 28%; Wind: N 5 mph
12/8/13	St. Louis	W, 30-10	Temperature: 56 degrees; Humidity: 29%; Wind: SSW 12 mph
10/17/13	Seattle**	L, 34-22	Temperature: 82 degrees; Humidity: 13%; Wind: S 7 mph
12/23/12	Chicago	L, 28-13	Temperature: 62 degrees; Humidity: 34%; Wind: Calm
12/16/12	Detroit	W, 38-10	Temperature: 57 degrees; Humidity: 52%; Wind: NW 3.5 mph
10/29/12	San Francisco*	L, 24-3	Temperature: 90 degrees; Humidity: 11%; Wind: W 5 mph
12/11/11	San Francisco	W, 21-19	Temperature: 66 degrees; Humidity: 27%; Wind: ESE 8 mph
12/4/11	Dallas	W, 19-13 (OT)	Temperature: 53 degrees; Humidity: 43%; Wind: SW 5 mph
11/6/11	St. Louis	W, 19-13 (OT)	Temperature: 64 degrees; Humidity: 34%; Wind: SE 5 mph
12/25/10	Dallas	W, 27-26	Temperature: 64 degrees; Humidity: 30%; Wind: ENE 7 mph
12/5/10	St. Louis	L, 19-6	Temperature: 67 degrees; Humidity: 20%; Wind: Calm
12/27/09	St. Louis	W, 31-10	Temperature: 58 degrees; Humidity: 19%; Wind: WNW 2 mph
12/14/08	Minnesota	L, 35-14	Temperature: 54 degrees; Humidity: 22%; Wind: W 10 mph
12/7/08	St. Louis	W, 34-10	Temperature: 63 degrees; Humidity: 31%; Wind: NE 5 mph
11/10/08	San Francisco*	W, 29-24	Temperature: 62 degrees; Humidity: 35%; Wind: SSW 4 mph
12/30/07	St. Louis	W, 48-19	Temperature: 60 degrees; Humidity: 20%; Wind: Variable 3 mph
12/23/07	Atlanta	W, 30-27 (OT)	Temperature: 58 degrees; Humidity: 17%; Wind: NW 3 mph
12/2/07	Cleveland	W, 27-21	Temperature: 62 degrees; Humidity: 34%; Wind: SSW 3 mph
11/25/07	San Francisco	L, 37-31 (OT)	Temperature: 65 degrees; Humidity: 21%; Wind: Variable 3 mph
12/17/06	Denver	L, 37-20	Temperature: 60 degrees; Humidity: 26%; Wind: W 12 mph
11/12/06	Dallas	L, 27-10	Temperature: 75 degrees; Humidity: 17%; Wind: W 4 mph
10/16/06	Chicago*	L, 24-23	Temperature: 81 degrees; Humidity: 22%; Wind: SW 5 mph
*Monday Nig	-		
	tht Football		

<sup>\*\*</sup>Thursday Night Football

<sup>\*\*\*</sup>Sunday Night Football







### CARDINALS PRIMARY HOME STADIUMS

Since the NFL was founded in 1920, the following venues have served as the primary site for Cardinals home games:

```
1920-1921... Normal Park, Chicago *
1922-1925... Comiskey Park, Chicago 1960-1965... Busch Stadium, St. Louis ***
1926-1928... Normal Park, Chicago *
1929-1930... Comiskey Park, Chicago 1988-2005... Busch Memorial Stadium, St. Louis 1988-2005... Sun Devil Stadium, Tempe 2006-.... State Farm Stadium
```

- \*\*\* Normal Park was also known as Normal Field
- \*\*\* In 1944, the Cardinals and Steelers merged during WWII and home games were split between Comiskey Park and Pittsburgh's Forbes Field
- \*\*\* Busch Stadium was known as Sportsman's Park from 1909-1952; the Cardinals moved to the newly-opened Busch Memorial Stadium in 1966







### **CARDINALS CHARITIES**

Founded in 1990, Cardinals Charities mission is to support programs designed to improve the quality of life and enhance opportunities for children, women, and minorities in Arizona.

Cardinals Charities grants are awarded on an annual basis in response to applications from qualified non-profit organizations whose goals and programs meet the mission statement.

Cardinals Charities also continued its involvement with a wide range of organizations focused on women and children's issues in Arizona. Cardinals



Charities supported these programs through grants awarded to the Sojourner Center, Helping Hands for Single Moms, the Ronald McDonald House, Communities in Schools, The Wellness Community and UMOM New Day Centers.

One of the biggest programs that financially support Cardinals Charities is the sale

of Cardinals specialty license plates sold through the Arizona Department of Transportation (ADOT). Drivers who purchase a Cardinals specialty plate pay \$25 per year with \$17 going to Cardinals Charities each year.

# **GENERAL GUIDELINES FOR BENEFICIARIES**

- Organizations must be exempt under 501 (c) (3) of the Internal Revenue Service code.
- At least 75 percent of funding must be spent in Arizona.
- Grant application will be limited to once each year; however, organizations may reapply each year. Proposals for \$5,000 or less are preferred.

# **APPLICATION PROCESS**

Interested organizations must request an application in writing by mail on their 501 (c) (3) letter-head. Deadline for submission of application is July 1. Grant notification will be made within 180 days following filing deadline.

Address correspondence to:

Cardinals Charities P.O. Box #888 Phoenix, AZ 85001–0888

Cardinals Charities hosts four signature annual events during the course of each year – the Kickoff Luncheon, Celebrity Golf Classic, Kingpin Challenge and Celebrity Golf Challenge.









# CARDINALS COMPLETE ANOTHER SUCCESSFUL YEAR IN THE COMMUNITY

The 2021 season marked another successful year for the Arizona Cardinals Football Club and its various community-based activities.

Cardinals players, coaches, cheerleaders, mascot Big Red, alumni and front office staff continued the organization's ongoing efforts of being a champion in the community. Throughout

the 2021 season, 56 different Players, Alumni, Cardinals Jr. Training Camps, USA Football's League Excellence Cheerleaders and members of the Cardinals Women's Club took part in over 115 different community events and



appearances that impacted over 75,000 adults and children. The Cardinals also donated more than 600 pieces of merchandise and memorabilia throughout the past year.

The Cardinals four signature community programs during the 2021 season - the SRP and Albertsons/Safeway Milk and Cookies Program, Gatorade

program and the NFL Flag Football program - continued last year and will all be back in 2022.

### SRP/SAFEWAY MILK AND COOKIES PROGRAM

- Entering its 21st consecutive season.
- Each Tuesday during the season, a Cardinals player, Cardinals Cheerleaders and team mascot Big Red read to students at various elementary schools throughout the Valley and distributed backpacks, milk, and cookies provided by Albertsons and Safeway.

Over the course of the 2021 season, 45 Cardinals Cheerleaders and Alumni visited 15 schools, 12 cities and read to approx. 750 students.

#### **GATORADE JR. TRAINING CAMPS**

■ Entering its 25th consecutive season. Current and former Cardinals players and Big Red provide football instruction and quidance for students while hosting kids camps at Valley elementary schools and at State Farm Stadium. The players and Big Red also help promote the NFL's Play 60 message to encourage kids to receive 60 minutes of daily exercise.

# NFL FLAG FOOTBALL PROGRAM

- Entering its 20th consecutive season and presented by Albertsons and Safeway.
- 5-on-5 non-contact flag football league for boys and girls to provide basic fundamentals of football throughout the southwest with teams in Arizona and New Mexico. The Cardinals NFL Flag Football Program has developed into one of the league's largest.
- In 2021 the tournament hosted over 500 athletes from 8 states participating throughout the weekend. Since its inception, 31 teams from the Cardinals NFL Flag program have been crowned as national champions.

The Cardinals also continued their involvement with Arizona high school football with the weekly "High School Coach-of-the-Week" and "High School Player-of-the-Week" awards during the 2021 season. Both programs are back for the 2022 season.

#### "HIGH SCHOOL COACH-OF-THE-WEEK"

- Starting its 28th consecutive season.
- Every week during the high school football season, a local panel selects a High School Coach of the Week and awards him a certificate signed by team President Michael Bidwill and Head Coach Kliff Kingsbury in addition to a \$2,000 check to the coach's school on behalf of Cardinals Charities.
- In 2021, 10 coaches were selected and a total of \$10,000 was awarded to Arizona high school football programs.
- A "Coach-of-the-Year" was selected following the 2021 high school season and Jake Barro from Casa Grande H.S. was awarded an additional \$2,000 for his school.

### "HIGH SCHOOL PLAYER-OF-THE-WEEK"

- Starting its 20th consecutive season.
- Every week during the high school football season, a local panel selects a High School Player of the Week who receives a football trophy acknowledging the award at the players' school during an awards ceremony.
- In 2021, 10 players were selected and each was awarded at their school in front of their peers with team mascot Big Red and an alumni player.
- A "Player-of-the-Year" was selected following the high school season and quarterback Angel Flores from Casa Grande H.S. was given a customized Cardinals jersey and a football trophy engraved with his season stats. Flores will be attending Northern Arizona University.

The Cardinals also remained busy during the holidays giving back to those less fortunate. They hosted game day toy drives with Desert Financial to benefit Arizona Helping Hands and other local food banks. Along with game day activations, two marquee programs that the Cardinals participate in during the holiday season are "Help Feed the Hungry" and "Shop With a Jock".

# HELP FEED THE HUNGRY

- Last year, Cardinals players and their families along with owner Michael Bidwill, front office personnel, cheerleaders and Big Red helped serve Thanksgiving dinner at the Phoenix Rescue Mission for more than 500 people.
- The 2021 season marked the 19th consecutive year of working with the Phoenix Rescue Mission during Thanksgiving.

### SHOP WITH A JOCK

■ To celebrate the holiday season, the Arizona Cardinals hosted their annual Shop With A Jock event (twice) with Desert Financial and Verizon. Arizona Cardinals Alumni, Cheerleaders and Big Red took 75 underprivileged children on a shopping spree with pre-paid gift cards that totaled \$32,500.

In addition to being active throughout the community with various player appearances and events, the Cardinals also gave back to the people of Arizona with donations of merchandise and memorabilia.

# CARDINALS DONATIONS

- The Cardinals donated over 50,000 items of signed merchandise (signed footballs, jerseys, pants, shoes and hats) to non-profit organizations in 2021 raising over \$200,000 for local charities.
- Finally, during a sold out season at State Farm Stadium last year, over 10,000 game tickets were distributed to worthwhile organizations throughout the Valley.



### CARDINALS BROADCASTING

# **CARDINALS ON THE RADIO**

The Cardinals are pleased to continue their partnership with Bonneville and 98.7 FM Arizona Sports Station in 2022. Arizona Sports has been the flagship radio station for the Cardinals since 2005.

# **GAME-DAY RADIO PROGRAMMING**

In 2022, Cardinals games will air on 98.7 FM Arizona's Sports station. 98.7 FM Arizona's Sports station will also air pre-game and postgame programming for every contest.

Calling the play-by-play for his 21st season with the Cardinals is Dave Pasch. He joined the team in 2002 after three seasons as the football and basketball voice of Syracuse University. In addition to Cardinals broadcasts, Pasch can be seen on ESPN calling NBA action as well as college football and basketball.

Joining Pasch for his 18th year as radio analyst is Ron Wolfley, former player and four-time Pro Bowl selection and special-teams standout with the Cardinals, who selected him in the fourth round of the 1985 draft. One-half of the "Wolf and Luke Show" on 98.7 FM Arizona's Sports station, the Buffalo, NY native played collegiately at West Virginia before enjoying a 10-year NFL career with the Cardinals (1985-91), Browns (1992-93) and Rams (1995).

For the 18th consecutive season, Cardinals reporter Paul Calvisi will provide sideline commentary during the game broadcasts.

Game-day programming begins four-and-a-half hours prior to kickoff on 98.7 FM Arizona Sports station with "Cardinals Early Bird," a half-hour look at the week of preparation including exclusive features, game previews and interviews with head coach Kliff Kingsbury and his players.

Three hours prior to kickoff is "The Arizona Cardinals NFL Kickoff Show" hosted by Cardinals digital correspondent Craig Grialou. Grialou is joined by azcardinals.com insider Darren Urban and team reporter Dani Sureck. The show spotlights the upcoming Cardinals matchup and the latest game day news from around the NFL.

# IZONA

Name

KTAR . . . . 98.7 FM. .

KATO ...1230 AM.

KAZM ... 780 AM..

KNTR ... 980 AM..

KDDL ... 94.3 FM/1

KQNA ...1130 AM/







**Ron Wolfley** 



Paul Calvisi

Two hours prior to kickoff, Calvisi will be joined by former Cardinals quarterback Drew Stanton, former linebacker Rob Fredrickson and former defensive end Kyle Vanden Bosch for the "Arizona Cardinals Pre-Game Huddle." A 13-year NFL veteran, Stanton played for the Cardinals from 2013-2017. In 2020, he finished his career with Tampa Bay, winning Super Bowl LV with the Buccaneers. Fredrickson was with the Cardinals from 1999-2002 during his nine-year career while Vanden Bosch made three Pro Bowls during his 12 NFL seasons which included time in Arizona from 2001-04.

"Cardinal Talk," a post-game fan-interactive program, can be heard immediately following each contest on 98.7 FM Arizona's Sports station. Hosted by Grialou, "Cardinal Talk" allows fans to give their opinion on each game and hear expert analysis from Stanton, Fredrickson and Vanden Bosch.

# WEEKDAY RADIO **PROGRAMMING**

Grialou hosts "The Cardinals Red Sea Report," a one-hour show airing each Tuesday at 11:00 AM on ESPN 620 AM. The program reviews the previous Cardinals game, provides NFL updates and features analysis from Stanton and Vanden Bosch.

Back for its 22nd year is "The Big Red Rage presented by San Tan Ford." The hour-long show is co-hosted by Paul Calvisi and Ron Wolfley, who will be joined by players each week during the season. The show airs from 6:00-7:00 PM on Thursday evenings throughout the season on 98.7 FM Arizona's Sports station. If there is a scheduling conflict with a Diamondbacks or Suns game, the show will air on ESPN 620 AM. Check www.azcardinals.com or @AZCardinals on Twitter for date and time updates.

Call Letters	<b>Station City</b>	Name	<b>Call Letters</b>	<b>Station City</b>
. 98.7 FM	Phoenix	KIKO	1340 AM	Miami
.1230 AM	Safford	KGMN	100.1 FM	Kingman
. 780 AM	Sedona	KWRK/KCA	Z96.1 FM	. Window Rock
. 980 AM	Lake Havasu	KCAZ	99.5 FM	. Window Rock
. 94.3 FM/100.7 FM	Prescott Valley	KEBC	1560 AM	Oklahoma City
. 1130 AM/		KYAL	97.1 FM	Tulsa
99.9 FM/95.5 FM	Prescott Valley			

CARDINALS RADIO AFFILIATES

KTZR 1450 AM Tucson	KHOV (Spanish)105.1 FM Phoenix
KVNA600 AM/104.7 FMFlagstaff	KQMR (Spanish) 100.3 FM Phoenix
KZUA92.1 FM Holbrook	Toño (Spanish) 92.5 FM Tucson
KNKI 106.7 FM Show Low	



# **SPANISH RADIO**

Over the last 22 seasons, the Cardinals have connected with its Spanish language speaking fans by becoming the first professional team in Arizona to offer all games on Spanish radio (2000). The team has Spanish-language social media accounts on Instagram (@azcardenales) and Twitter (@azcardenales).

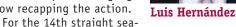
Mexico City native Luis Hernández will handle the play-by-play call for the Cardinals, his third season in that role and his 14th season in a broadcast capacity with the club.

The Cardinals Spanish-language game broadcast airs locally in Phoenix on Latino Mix 100.3 FM and 105.1 FM TUDN (formerly Univision Deportes). Games can also be heard in Tucson and surrounding areas on Toño 92.5 FM.

In addition to the game broadcasts, Latino Mix 100.3 FM and 105.1 FM TUDN Radio also air two pregame shows – Primera Y Diez (First & 10), a Spanish-language pregame show summarizing everything happening around the NFL as well as Conteo Progresivo (Countdown), a Spanish-lan-

guage pregame show focusing specifically on the Cardinals and their upcoming opponent.

Following each Cardinals game, Latino Mix 100.3 FM and 105.1 FM TUDN Radio will also broadcast the team's postgame show, Punto Extra (Extra Point), a 15-minute Spanish-language show recapping the action.



son, the Cardinals will also bring the Spanish language broadcast to fans in Mexico.



DN®

# **CARDINALS ON TELEVISION**

# **PRE-SEASON TV**

The Cardinals are pleased to continue their partnership with KPNX 12 News, the exclusive home for preseason television and other Cardinals programs. 12 News will carry two preseason telecasts in 2022. Dave Pasch (play-by-play) will be joined by Ron Wolfley (analyst) on the call.

### **TEAM SHOWS**

There will be three Cardinals TV programs available throughout the 2022 season and into next year: "Cardinals In Focus," "Cardinals Game Plan with Head Coach Kliff Kingsbury," and "Cardinals Locker Room." The programs can be found on NBC 12 News (KPNX-TV), and FOX 11 (KMSB-TV) in Tucson.

"Cardinals In Focus" is a weekly half-hour program dedicated to providing a close-up view of the team, on and off the field. Each week, Emmyaward winning segments such as the popular "Wired" tell the story of the season and shed light



on the personalities within the team. The show is hosted by Paul Calvisi and Dani Sureck (NBC 12 News, Saturday 6:30 PM)

"Cardinals Game Plan with Head Coach Kliff Kingsbury" allows viewers to see and hear the inside story straight from the man in charge. Co-hosted by Calvisi and Ron Wolfley, the show will feature an in-depth look at key plays from the previous week's game with an eye on the upcoming opponent and the Cardinals plan for victory (NBC 12 News, Friday 6:30 PM)

"Cardinals Locker Room" will air immediately following Sunday Night Football on NBC and will provide all of the highlights and analysis from the Cardinals game as well as around the NFL. The program will include appearances from Cardinals players and coaches following the game (NBC 12 News, Sunday evenings following SNF\*)

\*Check weekly local listings for specific times or log on to www.azcardinals.com for up-to-date showtimes.

# **CARDINALS PODCASTS**

Cardinals podcasts are available for download via Apple Podcasts, Spotify, Google Podcasts and Stitcher. Episodes of Cardinals Underground, The Dave Pasch Podcast, Cardinals Cover 2, The Big Red Rage, The Cardinals Red Sea Report, Cardinals Folktales and more can be found on your preferred podcast provider or by visiting www.azcardinals.com/podcasts.



# **CARDINALS CHEERLEADERS**

Whether it's performing at all Arizona Cardinals home games, community service involvement, appearances at other sporting and civic events, or just

signing autographs, the Arizona Cardinals Cheerleaders are recognized throughout the country for their talent,



exciting dance routings and professionalism.

The cheerleaders have performed throughout the United States, Mexico, and Canada.

At the invitation of the Pentagon, the cheerleaders also have entertained U.S. military troops in Saudi Arabia, Kuwait, Bosnia, Egypt, Greenland, Kosovo, Bahrain and China.

Through their talent, showmanship, enthusiasm and dedication to

their community and

country, the cheerleaders have established themselves as an integral part of the Cardinals organization.



# **BIG RED**

# **Biography**

**Hatched:** October 4, 1998 **Home:** State Farm Stadium

**Height:** 6'-4"

Wingspan: Seven feet

**Position:** Center (of attention!)

Favorite Foods: Bird seed and gummy worms

(no chicken wings)

Favorite Song: "Bird Is The Word"

Off The Field: Big Red can be found throughout Arizona at schools, charity events, and birth-

day parties.





# **MISCELLANEOUS**



INDEX				
100-Yard Receiving Games	Offensive Rankings, Year-By-Year354			
100-Yard Rushing Games	Overtime Games357			
1947 Championship Team	Participation, 2021			
2021 Final Statistics	Passing Yards, Single-Game Best			
300-Yard Passing Games	PFWA Awards, 202171			
Adele Harris Scholarship102	Player Bios, 202255-168			
All-Time Roster, Alpha & Numerical	Player/Rookie of the Month, All-Time129			
Assistant Coaches, All-Time	Player of the Week, All-Time356			
Assistant Coaches (Bios)11-37	Player Personnel (Bios)38-48			
Athletic Training/Equipment/Video (Bios)49-50	Playoffs, All-Time			
Attendance Records, Game/Season	Postseason Records, Individual/Team			
Awards (All-NFL/Postseason)	PR Contacts (Cardinals)			
Bidwill, Michael J. (Bio)	Preseason Results, All-Time			
Bidwill Coaching Fellowship	Primetime Games, All-Time347			
Big Red382	Pro Bowlers, Alphabetical355			
Birthdays, Cardinals Players & Coaches	Pro Bowlers, By Year354			
Broadcasting Info	Quarterbacks, 1960-2021			
Charities	Radio Affiliates			
Cheerleaders	Receiving Yards, Single-Game Best			
Community Involvement	Records, Individual			
Daylight Saving145	Records, Team			
Defensive Rankings, Year-By-Year355	Results, Year-By-Year			
Defensive Statistics, 2021	Retired Jerseys262			
Defensive Touchdowns, 1960-2021	Ring of Honor Inductees			
Directory, Cardinals Staff	Rushing Yards, Single-Game Best217			
Draft History 361-367	Sacks, Single-Game Bests221			
Game Summaries, 2021	Schoenfeld Memorial Press Box329			
Game Summaries, Postseason in Arizona 234-238	Shutouts, All-Time342			
Game-By-Game Stats, 2021	Spanish Broadcasts381			
Greatest Comebacks, All-Time	Special Teams Touchdowns, 1960-2021345			
Hall of Fame Cardinals	State Farm Stadium, By The Numbers371			
Hard Knocks In Season166	State Farm Stadium, Info			
Head Coaches, All-Time349	State Farm Stadium, Naming Rights375			
Headshots, Administrative Staff51-53	State Farm Stadium, Parking			
History of Franchise 241-245	State Farm Stadium, Seating			
Home Stadiums67	Statistical Leaders, Year-By-Year			
Keim, Steve (Bio) 6-7	Team-By-Team Results, NFL			
Kingsbury, Kliff (Bio) 8-10	Thanksgiving Games348			
Longest Plays	Tillman Locker at Training Facility			
Longevity Records, Individual223	Tillman Memorial374			
Mexico City Return/Cardinals International Game History56	Turnover Differentials, Year-By-Year341			
Miscellaneous Records, Team230	Two-Point Conversions, All-Time			
Miscellaneous Stats, 2021				

# CARDINALS MEDIA RELATIONS CONTACTS

Direct Phone	Senior vice President, Media Relation 602/379–1720 mdalton@cardinals.nfl.ne
Direct Phone	Senior Director, Media Relation
Direct Phone	Senior Manager, Media Relation 602/379–164 mhelm@cardinals.nfl.ne
Direct Phone	Manager, Corporate Communication 
	Media Relations Coordinato

E-mail.....isuber@cardinals.nfl.net

2022 Media Guide Credits: Written and edited by the Arizona Cardinals Media Relations department: Mark Dalton, Chris Melvin, Mike Helm, Jeffrey Sanders and Imani Suber, with special acknowledgement to all past Cardinals public and media relations staff members who have contributed to this publication through the years. Primary photography provided by Caitlyn Epes, Derrick Spencer, Gene Lower and Peter Vander Stoep. Special editorial and statistical assistance provided by Santo Labombarda and the Elias Sports Bureau as well as Pete Fierle and the Pro Football Hall of Fame. Additional editorial assistance from T.J. Troup and Michael Brenner.

Design Assistance: Mike Chavez.

