



## STRENGTH IN NUMBERS.

## We're the trusted choice of over 200,000 patients each year.

Every 75 seconds a patient trusts us with their care. Whether you're a pro athlete or a weekend warrior, we're here to help after an injury strikes. Walk-in urgent care locations are open 8-8 daily. You don't need a referral or appointment. And, we accept all major health insurance. There's strength in numbers, and the numbers are undeniable.

Urgent Care
Open 8-8 Daily









### NAMING RIGHTS





### FOUNDING PARTNERS















### SIGNIFICANT PARTNERS






































# MINNESOTA VIKINGS AT A GLANCE Founded January 28, 1960 First Season 1961 Team Facility Twin Cities Orthopedics Performance Center 2600 Vikings Circle, Eagan, MN 55121 Stadium U.S. Bank Stadium, Minneapolis, MN Capacity 66,202 Playing Surface ActGlobal Speed 55 Super Bowl Appearances Super Bowl IV, VIII, IX, XI Division Championships (19) 1968, 1969, 1970, 1971, 1973, 1974, 1975, 1976, 1977, 1978, 1980, — 1989, 1992, 1994, 1998, 2000, 2008, 2009, 2015, 2017 Playoff Appearances (30) 1968, 1969, 1970, 1971, 1973, 1974, 1975, 1976, 1977, 1978, 1984, 1982, 1987, 1988, 1989, 1992, 1993, 1994, 1999, 2000, 2004, 2008, 2009, 2012, 2015, 2017, 2019 All-Time Record (regular season 6 playoffs) 524-451-11

### **2022 MINNESOTA VIKINGS**

### **OFFICIAL TEAM GUIDE**

Kickoff 2022	
Vikings Social Justice	4
Vikings Project Success	5
Vikings Foundation	6
Vikings in the Community	7-8
Vikings Legends	9
Vikings Museum	10
Youth Football	11-13
U.S. Bank Stadium	14-19
TCO Performance Center	20-21
Vikings Cheerleaders	22
Executives	
Zygi Wilf	24
Mark Wilf	25
Leonard Wilf	26
Ownership Partners	27
Ownership	
Vikings Executives	

Vikings Staff Directory	39-4
Coaching Staff  Head Coach Kevin O'Connell  Assistant Coaches and Staff	
Players Veterans	96-30
Rookies	303-315
Records and History Records	318-41
Extra Points	420-432

### **CLUB HISTORY**

### From the 1961 Minnesota Vikings Radio, TV and Press Guide -

Twin Cities football enthusiasts began their quest for professional football some 12 years ago, and it was on January 28, 1960, that their efforts culminated with the announcement – from Miami, Florida, where the National Football League owners were in session – that Minnesota was being granted a franchise for 1961.

At the same meeting, Dallas was accepted to start play in 1960.

The franchise was granted just 10 days after E. William Boyer, president of the Minneapolis Chamber of Commerce, had made an official presentation to the league on behalf of statewide Minnesota interests.

Besides Boyer in the founding group were the following: Max Winter, promoter and restauranteur, H.P. Skoglund, president of North American Life and Casualty Company; Ole Haugsrud, Duluth businessman, and the Northwest Publications, Inc., publishers of the *St. Paul Dispatch* and *Pioneer Press*, through its president, Bernard H. Ridder, Jr.



They decided to start with an original outlay of \$1 million dollars, of which the Minneapolis sources would put up \$600,000; St. Paul \$300,000, and Duluth, representing the rest of the state \$100,000.

Upon acquiring a franchise, the group hired Joe Thomas, former scout with the Los Angeles Rams, to scout the country in preparation for the 1961 draft meeting, and went on a nationwide search to find a general manager. This ended with the selection of Bert E. Rose, who was at the time the public relations director for the Rams.

**The Minnesota Vikings 2022 Official Team Guide** is a production of the Minnesota Vikings Public Relations Department. Cover and inside page design by Caitlin Tanzer, Erin Swartz, Alicia Dreyer and Taylar Sievert. Editors - Sam Newton, Tim Wiemann and Taylor Garner. Editorial Assistants - Tom West, Bob Hagan, Jeff Anderson, Jon Ekstrom, Carly Bonk, Ryan Galbierz, Lindsey Young, Craig Peters, and Keith Grinde.

### **HOW THE VIKINGS GOT THEIR NAME**

### From the 1961 Minnesota Vikings Radio, TV and Press Guide —

When Bert Rose was selected as General Manager, one of the first steps he took was to recommend to the Board of Directors that the club be nicknamed the "Vikings."

A nickname should serve a dual purpose, he said. First, it should represent an aggressive person or animal imbued with the will to win. Secondly, if possible, it is desirable to have it connote the region that the particular team represents.

"Vikings" scores well on both points. Certainly, the Nordic Vikings were a fearless race. Following many years of victories in the British Isles and France, under Erik the Red, they sailed in open boats across the North Atlantic seeking new peoples to conquer. Their entire history is punctuated with the aggressive desire and will to win

While Minnesota is populated by the descendants of settlers from many nations, the area has a rich Nordic lore, perhaps due to the mythology of Paul Bunyan and his Blue Ox, perhaps due to the preponderance of the "sons" and "sens" in the phone book. The Vikings, too, were Nordics; hence the name represents in a large part the solid stock of people who call Minnesota their home.









The expansion Minnesota Vikings took the field in 1961 with a name that matched the region they would call home. General Manager Bert Rose (middle right) helped come up with the name, and the club was immediately embraced by the community.

## KICKOFF



### MINNESOTA VIKINGS SOCIAL JUSTICE

### INSPIRE CHANGE

Following the murder of George Floyd on May 25, 2020, the Minnesota Vikings and the Wilf family announced a \$5 million donation to social justice causes throughout the United States. Owners Zygi and Mark Wilf met with the team's Social justice Committee in June 2020 and agreed that \$1 million in contributions from the fund would be determined in collaboration with Vikings players and directed toward local organizations fighting hate, racism and inequality.

"We continue to be inspired by these players as they advocate for transformational change in this very challenging moment," said Vikings Owner/President Mark Wilf. "We are proud of their efforts to use their platform in an effort to end deep-seated social injustices. Their thoughtful approach and our conversations with them have deeply moved us, certainly in large part because of our family's history and long-standing commitment to human rights, but also because of their steadfast dedication to not sit idly by when they have the ability to make a difference."

The Vikings endowed the George Floyd Legacy Scholarship with a \$125 initial establishing gift that will generate \$5,000 annually to benefit Black graduating seniors in Minneapolis-St. Paul who are pursuing post-secondary education. The team also expanded its existing commitments to All Square, a local nonprofit that invests in the minds and lives of formerly incarcerated individuals, and to Everfi, a digital platform that brings African American history curriculum to schools. Since 2016, the Vikings have partnered with Everfi, and in 2020, the partnership expanded the curriculum to 24 Minnesota schools and now reaches thousands of students.

The 2020 donations built on the Wilf's previous \$500,000 commitment to the Social Justice Committee over the previous two years, dollars that were directed toward scholarships for low-income students, school supplies, legal aid for disadvantaged and underrepresented populations and law enforcement relations.

"Our organization has shown a commitment to these causes over the last several years, but we know we need to and can do more," said Vikings Owner/Chairman Zygi Wilf. "We want this investment to support the many diverse and meaningful social justice efforts throughout our country, but it can only be one piece of our overall work toward having a sustainable impact. Our actions within our communities will be the driving force for creating profound change."

Following a series of meetings throughout the 2021 season to determine the continuation of active engagement and commitment to various social justice causes, the Minnesota Vikings Social Justice Committee and the Wilf family announced an additional \$1 million in contributions toward the expansion and/or launch of multiple initiatives in the following focus areas: 1) reducing socioeconomic disparities; 2) expanding the adoption of educational curriculum on racial equality and Black history; and 3) advocating for law enforcement reform and criminal justice reform. Social justice donations from the team and the Wilfs now total \$6.5 million since 2018.

The Vikings delivered a message of unity and change entering the 2020 season as the team came together in a call for justice. The organization believes in creating meaningful dialogue and being agents for positive, transformational and sustainable change.





### **MINNESOTA VIKINGS - PROJECT SUCCESS**

### **PROJECT SUCCESS**

Project Success, in partnership with the Vikings and Delta, recently brought 15 Minneapolis high school students to visit the historic, political and cultural center that is Washington, D.C. The group visited Howard University, the National Museum of African American History and Culture (NMAAHC) and important monuments and sites in the city.

Vikings players LB Eric Kendricks, DT Harrison Phillips, DT T.Y. McGill and TE Irv Smith, Jr. were in attendance, as well as Vikings Legends: former FB Tony Richardson, TE Visanthe Shiancoe and TE Steve Jordan.

Each of the 15 students on the trip was surprised with a \$1,000 scholarship courtesy of Delta.









### MINNESOTA VIKINGS FOUNDATION

The Minnesota Vikings Foundation advances the well-being of youth through engaging health and education initiatives. The Foundation is able to make a measurable impact in the lives who need it most by enlisting the support of Vikings players, staff, donors and the community.

The Vikings Table food truck program has been on the road since 2019. Vikings Table powered by Xcel Energy is a custom-built food truck that has served more than 30,000 free, healthy meals and nutrition education across the Greater Twin Cities. The vehicle includes an interactive experience room where youth can learn about healthy eating habits from video clips and educational materials and capture their experience in the High Energy Photo Booth.

Vikings Table partners with nonprofit organizations to help reach youth and families that are facing food insecurity. Smart Energy Snacks powered by Xcel Energy is a new addition to the program, providing healthy supplemental meal options to enjoy at home. Local companies like Land O' Lakes, Inc. and Winnebago Industries Foundation have stepped up to support our mission.

We invite you to have a seat at our Vikings Family Table! You can find your favorite food truck at Vikings events and home games with proceeds supporting the mission of the program. Vikings Table is available for catering through contact@vikingstable.com.

To learn more about the Minnesota Vikings Foundation, follow us on Twitter and Instagram @vikingstable, visit Vikings.com/Foundation or email at foundation@vikings.nfl.net.









### FOUNDATION

FORGE AHEAD TOGETHER

### VIKINGS IN THE COMMUNITY

### THE MINNESOTA VIKINGS "ON THE FIELD AND IN THE COMMUNITY - YOUR SPECIAL TEAM"

The Minnesota Vikings are more than a football team. The coaches, players, alumni and staff are your neighbors. Their wives or husbands may be your co-workers. Their children attend school with your children. The Vikings are a part of our community. Many schools, hospital charities and civic groups have been impacted by player involvement, staff participation and family volunteerism. The Vikings organization is your neighbor too, as a corporate citizen actively involved in policy and service to Minnesota.

### **VIKINGS IN THE COMMUNITY**

CLOCKWISE FROM BELOW: The Vikings partnered with sleep number to build a home for a Twin Cities Habitat for Humanity family. During the week-long project, Vikings players and Legends Scott Studwell and Ben Leber volunteered to help build a home that fit the family's needs. The buyer of the home was then invited to U.S. Bank Stadium for a game day experience...Vikings players and staff participated in a Team Smile event during the 2021 season. The Delta Sky360° Club at U.S. Bank Stadium was transformed into a dental office suitable for children to receive free dental care. Afterwards, players and children were able to take photos and play football on the field...In partnership with Scheels, S Camryn Bynum, T Brian O'Neill and WR Justin Jefferson each took a family in need around SCHEELS in Eden Prairie on a shopping spree as part of the Toys for Tots shopping event...Vikings and SCHEELS partnered to host a back-to-school shopping event where current players surprised each child with a custom back-to-school box filled with new clothes from SCHEELS at TCO Stadium.











### VIKINGS IN THE COMMUNITY

CLOCKWISE FROM ABOVE: Vikings players DL Harrison Phillips and DE Kenny Willekes visited Falcon Ridge Middle School and spent time with students who are a part of the Best Buddies program...Vikings Head Coach Kevin O'Connell and current Vikings players hosted a ...U.S. Bank Stadium and Twin Cities Orthopedics Performance Center served as public vaccination sites during the spring of 2021. Over 26,000 people took part in the events at the two homes of the Vikings...The Vikings put their feet to work during the 2021 season as part of the annual "My Cause My Cleats" intitative. The team had 45 players involved in the program wearing specially painted cleats to represent a respective cause of the players' choice.







### MINNESOTA VIKINGS LEGENDS

### MINNESOTA VIKINGS LEGENDS MISSION STATEMENT

Embracing the players and coaches who built the Minnesota Vikings into the proud franchise it is today and honoring their legacy is the mission of the Vikings Legends program. Serving Vikings alumni and preserving their place in team history connects the past with the present and future.

The objectives of the Minnesota Vikings Legends Department is to preserve the interests of the Vikings organization by maintaining our rich history and traditions. Additionally, the Department strives to support our retired players by keeping them engaged in community outreach events and build upon the foundation they have set for the organization.

Pictured: More than 30 Vikings Legends attended the 2022 Minnesota Vikings Foundation Golf Tournament...Vikings Legends Paul Krause and Joey Browner spending time with safeties Lewis Cine and Harrison Smith after practice...In 2021, Vikings Legend Kevin Williams was inducted into the Vikings Ring of Honor.









### MINNESOTA VIKINGS MUSEUM

### RELIVE THE GREATEST MOMENTS IN VIKINGS HISTORY

The Vikings Museum is a place for Vikings fans and Legends alike to experience the comprehensive history of the Minnesota Vikings and football in Minnesota. With a 360-degree video theater, multiple interactive exhibits and hundreds of historical artifacts, fans can learn the fascinating stories and insider details of the franchise's first six decades in fun and unique ways.

### VIKINGS MUSEUM

2645 Vikings Circle, Eagan, MN 55121

651-452-2626

Please visit Vikings.com/museum for open hours, admission prices, group rates, and more.

Do you have an important artifact or Vikings memorabilia you would like to donate to the Vikings Museum? Visit Vikings.com/museum and tell us more.













### **VIKINGS YOUTH FOOTBALL - GIRLS FLAG FOOTBALL**

### INSPIRING THE NEXT GENERATION

The Minnesota Vikings pledged \$75,000 and partnered with Minneapolis Public Schools to launch a new MPS Girls Flag Football program in May 2022. The league featured three teams from middle schools in the Minneapolis area, with its inaugural season lasting three weeks.

With this launch, the Vikings joined several NFL teams that have partnered to establish girls flag football leagues in their local areas. The team hopes to expand the initiative to schools across the state in future years and ultimately make girls flag football a sanctioned high school sport in Minnesota.

The final games of the inaugural season were played in the indoor practice field of Twin Cities Orthopedics Performance Center, Vikings staff and players interacted with the girls flag teams.









### VIKINGS YOUTH FOOTBALL - TEACH. PLAY. GROW.

The Vikings Youth Football mission statement is to grow, support and promote youth football through fair play, health/safety and academics. Innovative programs reach youngsters through the High School Player Development 7-on-7 Tournament, youth football camps, USA Football Coaching School, equipment and field grants, the Vikings All-State Football Team, Minnesota Mr. Football, the High School Coach of the Week Program and the High School Coach of the Year. In 2018 the Vikings started hosting high school games at TCO Stadium in the Vikings Prep Spotlight series, playing five regular-season games and three state quarterfinal playoff contests since.









The Vikings connect with youth football programs across the state though clinics, camps and encouraging participation and safety. Teaching youth coaches proper techniques and how to play the game safely gives players the best chance for success and a positive experience. Growing our great game at the grass roots level has been an emphasis for the organization, resulting in expanded programs, recognition for top players and coaches and building strong community bonds in youth football.



### VIKINGS YOUTH FOOTBALL - TEACH. PLAY. GROW.

### VIKINGS PREP SPOTLIGHT GAMES

### 2018 (\*state quarterfinal playoffs)


September 28..........Farmington 41, Eagan 28
October 12.......Lakeville North 38, Prior Lake 3
November 9\*...Lakeville North 35, St. Michael/Albertville 8
November 10\*.......Owatonna 42, Chaska 27
November 10\*........Elk River 23, Spring Lake Park 21

### 2019

September 20......Eden Prairie 14, Shakopee 6 September 27......Chaska 21, Apple Valley 0 September 28.....Mankato West 58, Rochester Mayo 21

### 2021

September 10 ......Robbinsdale Cooper 14, Waconia 20 September 17 ...... Saint Thomas 21, Cretin-Derham 14












### **U.S. BANK STADIUM SETS THE STANDARD**



Following more than a dozen years of discussion at the state capitol and four years of design and construction, the Vikings and the Minnesota Sports Facilities Authority officially opened U.S. Bank Stadium on July 22, 2016, marking the completion of the largest construction project in state history and the celebration of a true public-private partnership that has helped reshape the East Town neighborhood in Minneapolis.

The stadium, from design to completion, was built with three key principles in mind: developing an unprecendented design, establishing a true public-private partnership and guaranteeing a best-in-class fan experience.

Unprecedented Design – Featuring the first ethylene-tetrafluoro-ethylene (ETFE) roof on a sports facility in the United States and the world's largest pivoting glass doors, U.S. Bank Stadium exemplifies an unprecedented design. The 60% transparent roof combined with nearly 200,000 square feet of glass throughout the building provides a true indoor-outdoor experience, giving fans the best of both worlds. The use of ETFE is now being replicated around the country (Atlanta, Los Angeles, Las Vegas), changing the game for sports facilities in the United States. With its slanted roof to shed snow, the authentic design also responds to the climate like a true Nordic structure.

Public-Private Partnership – U.S. Bank Stadium serves as a prime example of a public-private partnership that has helped reshape a community. The team/private contribution of \$609 million, a \$132 million increase from the original \$477 million commitment, covered 55% of the total \$11 billion cost of the publicly-owned, multi-use stadium. More than 300 Minnesota businesses contributed to the design and construction of the stadium with approximately 90% of the construction dollars going back to Minnesotans. The stadium has spurred more than \$1 billion in surrounding development in Minneapolis' East Town neighborhood, and nearly 1,000 non-Vikings events and community programs were held within the first two years.

Best-in-Class Fan Experience – The Vikings consistent focus has been on creating an unforgettable stadium experience for all fans. U.S. Bank Stadium boasts some of the closest seats and suites in the NFL amid a variety of seating options, including 6 clubs, 4 group cabins and 2 membership bars. Two of the NFL's highest-quality and best-positioned LED video boards flank the end zones, and the stadium has 2,000 televisions. A robust art collection, an interactive Vikings Voyage fan space and 1,300 Wi-Fi access points are just a few of the overall fan amenities. The stadium was also the first to open with LED sports lighting, allowing for color temperature adjustment and providing natural and more uniform light.

### PUTTING MINNESOTA BUSINESSES FIRST:

- \* Nearly 90% of the contract dollars went back to Minnesota companies
- \* More than 300 Minnesota businesses were involved in the project, led by Minnesota-based general contractor Mortenson
- \* Nearly 1,500 workers were on-site at U.S. Bank Stadium at the peak of construction, and local materials were prioritized

### DYNAMIC DESIGN:

- \* Dallas-based HKS Architects led design of U.S. Bank Stadium
- Four points of emphasis: climate, geography, history/quality of civic structure and technology
- Evokes images of ice floes colliding, frozen lakes, jagged geology and traditional Nordic roof structures designed to shed snow
- Responds to climate rather than works against it, using features such as slanted roofs and snow gutters

### FANTASTIC FEATURES:

- \* More than 1.75 million square feet
- \* 270 feet high at its West peak, slopes down to 205 feet on East end
- \* First transparent ETFE roof on a sports facility in the United State
- Five entry gates- Legacy (West), Polaris (Northwest), Ecolab (North), East and Pentair (South)
- Legacy Gate is signature feature, made up of 5 of the world's largest pivoting doors of 75 to 95 feet in height and 55 feet wide doors each weigh 57,000 pounds and contain 10 smaller doors used for inclement weather when pivoting doors are closed
- \* 131 suites and 9,000 club seats, including field-level suites
- \* Seven levels connected by stairs, ramp, 33 escalators and 11 elevators
- \* Two concourses with 360-degree circulation and six views into the bowl
- \* Highest quality HD video boards located in east and west end zones, totaling 12,560 square feet
- 2,000 HD televisions located throughout the stadium
- \* Light rail station directly outside stadium and stadium is connected to Minneapolis' skyway with 10 miles of enclosed walkways
- Accessibility for people with disabilities

### **U.S. BANK STADIUM DETAILS MAKE DIFFERENCE**

### DIGITAL LED/HD TECHNOLOGY SHINES

- \* Highest-quality and best-positioned LED video boards in the NFL are above each end zone
- \* Video boards are strategically placed as low as possible in natural sight lines
- \* Vikings are among small group of NFL teams using 13HD technology for the video boards and ribbon boards
- \* West video board 120' x 68' (8,160 square feet), East video board 88' x 50' (4,400 square feet), ribbon boards- 3,000+ linear feet
- \* More than 2,000 HD television displays

### ART COLLECTION CAPTURES CREATIVE SPIRIT

- \* More than 350 original pieces of fine art, 250 photographs and 2 concourse murals from over 40 artists- 36 from Minnesota
- \* Collection spans 8 mediums and 3 themes, including celebrating the State of Minnesota, honoring Minnesota sports moments and saluting Vikings past and present
- \* Artists include 3 former Vikings players Matt Blair, Jim Marshall and Carl Eller
- \* Collection and artists profiles can be viewed on Vikings.com and the Vikings Mobile App
- \* An installation honoring all of the Minnesota high school football teams with their helmets on the East end of the stadium

### VIKINGS VOYAGE

- \* More than 10,000 square foot interactive experience includes virtual reality, RFID system and unique historic memorabilia
- \* Free for fans to participate in scouting combine events including catching passes while wearing a virtual reality helmet, running drills against a player's pace, measuring jumps and tackling force
- \* Nearly 10-yard projection screen showing historic Vikings footage, life-sized Purple People Eaters, suspended chrome footballs celebrating Hall of Fame WR Cris Carter's 1,000+ receptions, Bud Grant's first coaching headset and revolving displays of team history











### **U.S. BANK STADIUM HOSTS THE BIGGEST EVENTS**

Since opening in 2016, U.S. Bank Stadium has welcomed the world for the biggest events in sports and entertainment, including the followine:

### 2016:

7/22-24 – U.S. Bank Stadium Grand Opening/Public Open Houses 8/3 – Guinness International Champions Cup – A.C. Milan vs. Chelsea F.C.

8/19 - Luke Bryan Concert

8/20 - Metallica Concert

10/23 - U.S. Women's National Soccer Team vs. Switzerland

11/11-13 - Minneapolis Holiday Boutique

12/10-11 - Monster lam

### 2017:

1/27-29 - Minneapolis Home and Remodeling Show

2/11 - Monster Jam

2/18 - Monster Energy AMA Supercross

3/3-6 - University of Minnesota Baseball "DQ Classic"

3/17-19 - World of Wheels Car Show

3/30-4/2 - Spring RV Show 7/13-16 - ESPN X Games

7/30 – Guns N' Roses Concert

8/12 - Coldplay Concert

9/8 - U2 Concert

11/12-14 - Minneapolis Holiday Boutique

12/2 - Monster Jam

### 2018

1/14 - NFC Divisional Playoff - Vikings defeat Saints 29-24

2/4 - Super Bowl LII - Eagles defeat Patriots 41-33

2/16-18 - Minneapolis Home and Remodeling Show

3/2-5 - University of Minnesota Baseball "DQ Classic"

3/16-18 - Spring RV Show

3/23-25 - World of Wheels Car Show

4/7 - Monster Jam

5/5 - Kenny Chesney Concert

5/18 - Pulse Momentum Concert

7/19-22 - ESPN X Games

7/31 – International Champions Cup – Tottenham vs. A.C. Milan 8/8 – OTR II Tour – Jay-Z & Beyonce

8/31-9/1 - Taylor Swift reputation Stadium Tour

10/20 - Ed Sheeran North American Stadium Tour

11/9-11 - Minneapolis Holiday Boutique

11/30-12/1 – U.S. Bank Stadium Basketball Classic

### 2019:

1/25-27 - Minneapolis Home and Remodeling Show

1/31-2/3 - Spring RV Show

2/9 - Monster Energy AMA Supercross

2/16 - Monster Jam

4/6-8 - NCAA Men's Final Four

5/3-4 - Garth Brooks Stadium Tour

7/11-14 - Lutheran Church Missouri Synod National Youth Gathering

8/1-4 - ESPN X Games

11/8-10 - Minneapolis Holiday Boutique

12/14 - Monster Jam

### 2020: (COVID-19 Pandemic)

1/24-26 - Minneapolis Home and Remodeling Show

2/15 - Monster Jam

2/28-3/1 - University of Minnesota Baseball "Cambria Classic"

### 2021: (COVID-19 Pandemic)

March 2021 - University of Minnesota/Big Ten Baseball

4/12-14 - Vaccination Clinic (Minnesota Department of Health)

10/24 - The Rolling Stones Concert

11/13 - George Strait/Chris Stapleton Concert

### 2022:

2/4-6 - Minneapolis Home and Remodeling Show

2/12 - Monster Jam

2/19 - Monster Energy AMA Supercross

3/4-6 - University of Minnesota Baseball "Cambria Classic"

3/18-20 - Spring RV Show

5/20-22 - VeeCon

6/11 - Eric Church with Morgan Wallen Concert

6/22-23 - Green Sports Alliance Summit



Photos courtesy U.S. Bank Stadium & Joe Lemke Photography















### U.S. BANK STADIUM BY THE NUMBERS

33

11

U.J. DF	ANK STADIOM BY THE NOMBERS
1.75 million	Total square footage of the footprint of the building. U.S. Bank Stadium is twice the size of the Metrodome that once stood on the same spot.
5	World's largest pivoting doors on the stadium's west side, ranging in size from 75 to 95 feet high and 55 feet wide.
200,000	Square footage of glass used throughout the stadium, including the large glass wall on the stadium's west side that gives fans an excellent view of the downtown Minneapolis skyline.
240,000	Square footage of ETFE, the durable transparent material that makes up 60 percent of the stadium's roof.
66,202	Stadium's seating capacity for events and Vikings home games. The stadium can accomodate up to 70,000 people for larger events.
12,560	Combined square footage of east and west video boards.
2,000	High-definition televisions are spread throughout the stadium, ensuring viewing capabilities for fans at all times.
1,300	Wi-Fi access points scattered within the stadium. "Clam shell" access points are located within the hand rails of stadium sections connecting all fans even in the seating bowl.
\$1.1 billion	Total cost of U.S. Bank Stadium. The Vikings contributed \$609 million - including more than \$132 million in in additional funding from the original team/private \$477 million commitment. The State of Minnesota and City of Minneapolis combined to contibute \$498 million to the project.
41	Feet from the sidelines to the closest seats in the house, bringing fans extremely close to the action.
30	Months of construction from start to finish. Ground was broken on the new building on December 3, 2013, and the keys to the building were delivered from Minnesota-based Mortenson Construction on June 17, 2016, six weeks ahead of schedule.
272	Feet to the tallest point of the building. Standing nearly 30 stories tall, U.S. Bank Stadium peaks at the stadium's west prow.
\$1 billion	Development in no less than 20 projects announced in the area surrounding U.S. Bank Stadium generated following the unveiling of the stadium's design.
1,500	Workers on site at the peak of the construction process. Nearly $8,000$ construction workers contributed to the construction of U.S. Bank Stadium.
350	Pieces of commissioned artwork on display inside U.S. Bank Stadium, including two large murals on the north and south walls of the main concourse. In addition, 250 framed photographs are hung throughout the building.
40	Artists from the state of Minnesota commisioned to be a part of the stadium's high-quality art collection. Included in the collection are three former players - Matt Blair, Carl Eller and Jim Marshall - and legendary head coach Bud Grant.
300	Minnesota-based companies involved in the construction of U.S. Bank Stadium, led by construction manager Mortenson Construction. Approximately 90 percent of the companies that had a hand in building the new stadium were Minnesota-based.



Escalators located throughout the building, connecting fans to the seven levels of the stadium.

Elevators allowing fans to seamlessly transition between the seven levels of U.S. Bank Stadium.

### **U.S. BANK STADIUM TIMELINE**

May 10, 2012
Following years of discussion at the state capitol, the Minnesota State Legislature approved the bill for the Minnesota Vikings new stadium located in downtown Minneapolis. The public-private partnership that was agreed to was made official just days later when Gov. Mark Dayton signed the bill.

May 13, 2013

Almost one year exactly after the stadium bill passed at the capitol, the Minnesota Sports Facilities
Authority (MSFA), the Vikings and HKS Sports & Entertainment Group together unveiled the stadium design
that featured the country's largest ETFE roof and the world's largest pivoting glass doors.

Dec. 3, 2013

The Minnesota Sports Facilities Authority (MSFA) and the Minnesota Vikings, in partnership with Mortenson Construction and project associate Thor Construction, broke ground on the 66,860 seat, 1.7 million square-foot facility. In total, approximately 9 million work hours and 8,000 workers contributed to the project during the 30-month construction process.

May 20, 2014 More than two years prior to the opening of U.S. Bank Stadium, the downtown Minneapolis facility was awarded Super Bowl LII. The game will mark the second time the Super Bowl will be played in Minnesota (Jan. 26, 1992). The Super Bowl is annually the most watched television program in the world.

Sept. 17, 2015

After 21 months of construction, Mortenson Construction, the MSFA, and the Vikings celebrated the "topping out" of U.S. Bank Stadium. More than 11,000 tons of steel help make up the U.S. Bank Stadium roof, including the 989 foot-long, 1,700-ton ridge truss, which stands 214 feet above the playing field.

July 22, 2016

Gov. Mark Dayton and Vikings Owner/President Mark Wilf officially opened U.S. Bank Stadium with a ceremonial ribbon-cutting inside the downtown facility. After 30 months of construction, the Minnesota Vikings and their fans now had their new home. More than 150,000 fans visited U.S. Bank Stadium during its opening weekend.

August 3, 2016 The first major event was held inside U.S. Bank Stadium with an international soccer match. Chelsea FC defeated AC Milan 3-1 in front of 64,101 fans during the International Champions Cup match.

**August 28, 2016** The Vikings played their first game in their new home during a Sunday afternoon prseason contest against the San Diego Chargers broadcast nationally on FOX.

**Sept. 18, 2016** The Minnesota Vikings defeated NFC North rival Green Bay 17-14 in front of 66,813 in the first regular-season game at U.S. Bank Stadium.

January 14, 2018 The Vikings hosted the first playoff game at U.S. Bank Stadium, and it was a game for the ages with the New Orleans Saints. The thriller ended with a 61-yard walkoff TD reception by Stefon Diggs in a 29-24 win, forever to be known as "the Minneapolis Miracle."

February 4, 2018 The sports world watched Philadelphia top New England 41-33 in Super Bowl LII. Attendance for the game was 67,612 and featured Justin Timberlake performing at halftime. More than 103 million viewers in the United States tuned into the NBC broadcast.

April 6-8, 2019 The NCAA Men's Basketball Final Four featured Auburn, Michigan State, Texas Tech and Virginia, with the Cavaliers taking the title 85-77 over Tech in front of a crowd of more than 72,000.



### TCO PERFORMANCE CENTER IS VIKINGS HOME FIELD

TWIN CITIES ORTHOPEDICS PERFORMANCE CENTER BY THE NUMBERS



WINTER PARK	FACT	TCO PERFORMANCE
1981	Year Opened	2018
14 months	Construction time	18 months
138,000 square feet	Total Square Feet	277,000 square feet
50,000 square feet	Office Space	184,000 square feet
88,000 square feet	Field House Area	93,000 square feet
73 feet	Field House Height	98 feet
14.5 acres	Campus Area	40 acres
2	Outdoor Grass Fields	4
Yes (added in 1991)	Indoor Practice Facility	Yes
No	Outdoor Stadium	Yes (6,500 capacity)
90 lockers	Locker Room	95 lockers
4,300 square feet		6,500 square feet
5,800 square feet	Weight Room	6,100 square feet
No	Cardio Mezzanine	Yes (1,500 square feet)
1,800 square feet	Training Room	6,700 square feet
8	Treatment / Training Tables	16
470 square feet	Hydrotherapy Center	1,919 square feet
1	Treadmill Pool	1



### TCO PERFORMANCE CENTER TIMELINE

### June 21, 2016 - Eagan City Council Approves Plans for Headquarters and Practice Facility

The Eagan City Council unanimously approved the Minnesota Vikings plan to move the team headquarters and training facility to a 200-acre site located off I-494 at the intersection of Dodd Road and Vikings Parkway.

### August 2, 2016 - Groundbreaking

The Vikings, along with partners Twin Cities Orthopedics (TCO), the City of Eagan, Crawford Architects and Kraus-Anderson Construction Company, broke ground on the Twin Cities Orthopedics Performance Center and TCO Stadium.

### December 22, 2016 - Crews Begin Steel Installation

The team's future home began to take shape above ground as the first steel was installed at the TCO Performance Center.

### January 2017 - Walls Constructed at TCO Performance Center

With just over a year before the anticipated move-in date, the team's new headquarters began to form as walls were installed.

### May 10, 2017 - Final Structural Steel Installed

Construction crews hoisted the final piece of steel into position. More than 3,500 tons of steel were used in the project, including 2,200 tons for the indoor practice facility alone.

### March 5, 2018 - Vikings Staff Moves In

Just weeks after U.S. Bank Stadium and the Twin Cities hosted Super Bowl LII, the Vikings officially opened the doors to their new practice facility and headquarters, the Twin Cities Orthopedics Performance Center. The team held a family night event to show off its new home later that week.

### March 15, 2018 - Free Agent QB Kirk Cousins Signs With Vikings

The most highly sought after free agent in the 2018 market, QB Kirk Cousins, signed with the Vikings and was introduced at a press conference in TCO Performance Center.

### April 26-28, 2018 - First Draft Conducted From TCO Performance Center

The Vikings conducted the first draft from TCO Performance Center over 3 days in April. The club selected UCF defensive back Mike Hughes with its first round pick, #30 overall.

### June 15, 2018 - Ribbon Cutting at TCO Performance Center

The Vikings welcomed business partners, state and local leaders and NFL Commissioner Roger Goodell for a formal ribbon-cutting ceremony at TCO Performance Center.

### July 25, 2018 - First Training Camp

For the first time in the history of the Vikings franchise, the club held training camp at its facility rather than conducting camp on a college campus. The team called Bemidji State home from 1961-65 and Minnesota State, Mankato, hosted the team from 1966-2017.

### September 28, 2018 - High School Football Debut

TCÖ Stadium was built with the intention of being a focal point of the TCO Performance Center complex and as a community resource with high school football as one of the key elements to that cause. Eagan High hosted Farmington in the first high school game at the facility in what would be a slate of five games during the season, including a trio of state quarterfinal playoff games.

### January/February 2022 - General Manager Kwesi Adofo-Mensah and Head Coach Kevin O'Connell Introductions

On Thursday, Jan. 27, the Vikings introduced Kwesi Adofo-Mensah as the team's new general manager and on Thursday, Feb. 17, the club introduced Kevin O'Connell as the Vikings 10th head coach in franchise history.

### May 26, 2022 - Minnesota Aurora FC Debut

On Thursday, May 26, professional women's soccer team, the Minnesota Aurora FC, which is a woman-led and community-owned club, played its first match. The team finished the inaugural regular season 11-0-1. In July, Minnesota hosted the USLW League championship for the first lime at TCO Stadium.

### TCO PERFORMANCE CENTER FACTS AND FIGURES

- Located near I-494 at the intersection of Dodd Road and Vikings Parkway in Eagan, Minnesota.
- Five outdoor practice fields (including TCO Stadium) four grass, one synthetic – and outdoor training areas, including a sand pit and inclined surfaces.
- Indoor practice facility with a 100-yard synthetic surface field and full-clear height for kicking.
- Significantly larger locker room, weight room, equipment room and training facilities, including cardiovascular and specialized speed rooms and hydrotherapy and post-workout recovery rooms.
- State-of-the-art team auditorium, player position meeting rooms and virtual reality simulator.

- An 88,000 square-foot, full-service orthopedics center.
- TCO Stadium, an outdoor football stadium with an anticipated capacity of 6,500 (expandable to 10,000), for youth, high school and amateur athletics and other community events.
- Sprawling 40-acre campus serving as the Minnesota Vikings headquarters and practice facility within a 200-acre mixed-use development for residential, retail, restaurant spaces as well as a hotel and conference center spaces expected to transpire over the next 10-15 years.
- Approximately 16 miles from U.S. Bank Stadium (downtown Minneapolis), 10 miles from downtown St. Paul and 6 miles from the MSP Airport.

### MINNESOTA VIKINGS CHEERLEADERS

The Minnesota Vikings Cheerleaders are dance athletes that are an integral part of the total NFL fan experience on game day at U.S. Bank Stadium. The MVC represent the Minnesota Vikings as both community and brand ambassadors. Through hundreds of appearances, game day performances, youth initiatives and charitable events associated with the Minnesota Vikings, the MVC make an impact across Minnesota and beyond.

To book an appearance by the Minnesota Vikings Cheerleaders or to get information on their programs, visit Vikings.com.









2022 MINNESOTA VIKINGS

## EXECUTIVES





ZYGI WILF

Zygi Wilf enters his 18th season as Owner/Chairman of the Minnesota Vikings in 2022 and has been instrumental in transforming the organization since the Wilf family purchased the club in 2005. During that time, Wilf and his brother Mark have focused on creating a world-class organization that consistently competes for championships, provides the best fan experience in the NFL, has a positive impact on the community and grows the game of football.

Two of the biggest organizational achievements – opening U.S. Bank Stadium in 2016 and hosting Super Bowl LII in 2018 – have come under the Wilfs' leadership. As the largest construction project in state history, the new stadium employed nearly 8,000 construction workers and has had a significant economic impact on the region. Wilf served as Honorary Co-Chair of the Minnesota Super Bowl Bild Committee and was successful in bringing Super Bowl LII to Minnesota in 2018. The facility is capable of hosting hundreds of community, national and international events each year and along with the Super Bowl has been the home of the 2019 NCAA Men's Final Four and multiple ESPN X Games.

Wilf and his brother also led the development of the Vikings new headquarters, Twin Cities Orthopedics Performance Center, which opened in March 2018 in Eagan, Minnesota. As the day-to-day and training camp home of the team, TCO Performance Center serves as the centerpiece of Viking Lakes, a 3 million square feet of corporate office, medical, retail, entertainment and multi-family housing. The growing campus has added four esports teams, the national headquarters of USA Curling, the northern office of the Inited States Tennis Association, the Omni Viking Lakes Hotel and the Viking Lakes Residences to go alongside the Minnesota Vikings Museum, team store, and Twin Cities Orthopedics Eagan and Training HAUS.

Philanthropy has long been a key point of emphasis for the Wilfs and has been evident throughout the COVID-19 pandemic, during which the Wilf Family Foundations and the Vikings gave more than \$5 million in donations and commitments to support health care workers, the elderly, food banks social service organizations and Jewish causes in Minnesota, New York, New Jersey and Israel. Zygi and Mark have also been actively engaged with the team's player-led Social Justice Committee. Since 2018, the Wilf family and the Vikings have donated more than \$6.5 million to social justice causes throughout the United States, including \$5 million in June 2020. Their continued work with players focuses on three areas: 1) reducing socioeconomic disparities; 2) expanding educational curriculum on racism and Black history; and 3) advocating for law enforcement and criminal justice reform.

Throughout their heavy involvement in business and civic endeavors, the Wilfs have been particularly dedicated to children's health issues. In February 2015, Zygi and Mark donated \$5 million to the University of Minnesota to create the Wilf Family Center. Designed to be the intellectual center of children's health care in the Midwest, the center has an impact extending far beyond the region's borders. In 2017, under the Wilfs' leadership, the Vikings

launched the Minnesota Vikings Foundation with the mission of advancing the well-being of youth through engaging health and education initiatives. In 2019, the Foundation unveiled Vikings Table, a food truck that provides free meals to underserved children in Minneapolis-St. Paul and surrounding communities. In its first six months of operation, Vikings Table served more than 4,500 meals and to date has provided more than 30,000 meals to families in need.

The journey for Wilf from avid New York Giants fan sitting in the bleachers of Yankee Stadium in the 1960s to taking over the leadership of one of the NFL's proudest franchises has been marked by bold and well-founded business decisions, commitment to family and employees, and appreciation for NFL history. Wilf was recognized in 2013 with the Fritz Pollard Alliance's Tank Younger Award in honor of his commitment to hiring and promoting minority candidates on the football and business side of the Vikings franchise. In spring 2019, the Wilf Family Foundations made a \$1 million donation to the Pro Football Hall of Fame to help the development of a Founders Exhibit that shines light on the many contributions of founders and owners of NFL franchises.

Along with his ownership of the Vikings, Wilf is a principal of Garden Homes, a nationwide leader in retail, commercial and private residential development. He was part-owner of the MLS's Nashville SC franchise and a founder of WISE (Wilf Innovative Sports & Entertainment) Ventures, an investment fund based in Manhattan focused on early and growth-stage investment opportunities in sports entertainment and real estate. In 2021, Wilf became Vice Chair and Managing Partner for Orlando City SC and the Orlando Pride

Wilf, the son of Joseph and Elizabeth Wilf, emigrated with his parents from Europe to the United States in the early 1950s and settled in New Jersey. He attended Fairleigh Dickinson University, earning a bachelor's degree in economics, and later graduated from New York Law School in Manhattan. Wilf and his wife Aubrey have four children and nine grandchildren.





### MARK WILF OWNER/PRESIDENT

Entering his 18th season of ownership in 2022, Minnesota Vikings Owner/President Mark Wilf has led a transformation of the entire organization and has dedicated his focus to four primary areas: building a team that consistently competes for championships, providing the best-in-class fan experience, positively impacting the Minneapolis-St. Paul community and growing the game of football.

Mark, along with his brother Zygi, oversees the management and strategic planning of every department within the Vikings. He led two of the most significant initiatives in the team's history with the completion of U.S. Bank Stadium and the successful bid to bring Super Bowl LII to Minnesota, creating a lasting impact on the community and the state. The multi-use U.S. Bank Stadium opened in July 2016 and is considered to be in the upper echelon of stadiums throughout the world, having won several awards for its construction and design, operations, and sustainability initiatives. The stadium also provides one of the best fan experiences in all of sports and entertainment. As the largest construction project in state history, U.S. Bank Stadium created thousands of jobs with tremendous economic impact on the region and helped spur more than \$1 billion in surrounding development in the east side of downtown Minneapolis. The facility is capable of hosting hundreds of community, national and international events each year and has already been the home of Super Bowl LII, the 2019 NCAA Men's Final Four and multiple ESPN X Games.

Mark and Zygi also led the development of the Vikings new headquarters, Twin Cities Orthopedics Performance Center, which opened in March 2018 in Eagan, Minnesota. As the day-to-day and training camp home of the team, TCO Performance Center serves as the centerpiece of Viking Lakes, a 200-acre, mixed-use development that will ultimately encompass 3 million square feet of corporate office, medical, retail, entertainment and multi-family housing. The growing campus has added four esports teams, the national headquarters of USA Curling, the northern office of the United States Tennis Association, the Omni Viking Lakes Hotel and the Viking Lakes Residences. The site also includes the Minnesota Vikings Museum, team store and Twin Cities Orthopedics Eagan and Training HAUS.

Philanthropy has been ingrained in the Wilf family for generations. Wilf embraces his role as a steward of the franchise and understands the Vikings have been a valuable part of the fabric of life in the region since 1961. Since taking ownership of the team, Mark, Zygi and the Wilf Family Foundations have provided significant and impactful grants and donations to numerous charitable causes throughout Minnesota. They have built a culture that encourages every player on the roster to take part in community service events. Since 2018, the Wilf family and the Vikings have donated more than \$6.5 million to social justice causes throughout the United States, including \$5 million in June 2020. Their continued work with the player-led Social Justice Committee focuses on three areas: 1) reducing socioeconomic disparities; 2) expanding educational curriculum on racism and Black history; and 3) advocating for law enforcement and criminal justice reform. In 2020, during the COVID-19 pandemic, the Wilf Family Foundations and the Vikings gave more than \$5 million in donations and commitments to support health care workers, the elderly, food banks,

social service organizations and Jewish causes in Minnesota, New York, New Jersey and Israel.

The Wilfs have also made children's health a priority, most notably donating \$5 million to the University of Minnesota Masonic Children's Hospital and creating the Wilf Family Center. The Center is designed to be the intellectual hub of children's health care in the Midwest. In 2017, under the Wilfs' leadership, the Vikings launched the Minnesota Vikings Foundation with the mission of advancing the well-being of youth through engaging health and education initiatives. In 2019, the Foundation unveiled Vikings Table, a food truck that provides free meals to underserved children in Minneapolis-St. Paul and surrounding communities. In its first six months of operation, Vikings Table served more than 4,500 meals and since the COVID-19 pandemic, has served more than 30,000 meals to families in need. In addition, the Wilf Family Foundations made a \$1 million donation to the Pro Football Hall of Fame in 2019 to help create a Founders Exhibit which will shine a light on the many contributions of founders and owners of NEL franchises

Wilf served as Chair of the Board of Trustees for the Jewish Federations of North America (JFNA) from 2018-22. In 2022, Wilf led a major aid mission of the North American Jewish Community to Poland to meet with Ukrainian refugees and evaluate the needs on the ground as a result of the Russian invasion. The Federations raised more than \$50 million for rescue and relief efforts for Ukraine and its Jewish community. Following his tenure as Chair of JFNA, Wilf was appointed Chair of the Jewish Agency for Israel's Board of Governors, a position in which he will serve until 2025. A longtime supporter of the Jewish community, Wilf and his family are among the largest benefactors of Yad Vashem, the Holocaust memorial museum in Israel.

Wilf is a principal of Garden Homes, his family's real estate firm, and a nationwide leader in retail, commercial and private residential development. In 2018, Wilf and his family launched WISE (Wilf Innovative Sports & Entertainment) Ventures, an investment fund based in Manhattan. WISE focuses on early and growth-stage investment opportunities in sports, entertainment and real estate. In 2021, Wilf became the Chairman and Governor for Orlando City SC and the Orlando Pride.

Wilf earned his bachelor's degree from Princeton University, where he served as the radio voice of Princeton Tigers football and basketball. He later graduated from the New York University School of Law before becoming a principal in the family business. Wilf currently serves on several boards, including Vanderbilt University, the NYU School of Law, the Princeton Varsity Club and he serves as a Trustee of Yeshiva University. Wilf is chair of the NFL Stadium Committee and serves on the Business Ventures Committee and Fan Engagement and Major Event Committee.

Wilf and his wife Jane, who is also heavily involved in philanthropic activities, have four children.



### LEONARD WILF

OWNER/VICE CHAIRMAN

Leonard Wilf joins cousins Zygi and Mark Wilf with the Vikings ownership group as Vice Chairman of the team for the 18th season in 2022. Away from the Vikings, Wilf also serves as President of family-owned Garden Homes Development, a nationwide leader in retail, commercial and private residential development based in New Jersey and New York. Garden Homes celebrated its 60th year of husiness in 2014

Wilf earned his bachelor's degree, Cum Laude, from Boston University. Following his undergraduate work, Wilf graduated with a law degree from Georgetown University. During his tenure at Georgetown, Wilf was editor of the Georgetown Law Review. Wilf went on to receive a Master of Law in Taxation from New York University

In 2012, Wilf was recognized for his progressive work with charities and named to the board of the NFL Foundation and also serves on the NFL Legislative Committee. Active with several professional and civic groups, Wilf is Vice Chairman on the Board of Trustees of NYU and the NYU Law School. Wilf is former Chairman of the American Society of Yad Vashem and a Board Member of New York Presbyterian Hospital. He is an involved member of the International Council of Shopping Centers and New York Athletic Club, and Wilf was appointed a national trustee of The First Tee Program. Wilf is also active in veterans causes, having The Lincoln Awards, a concert and show which aired on the Public Broadcasting System, to honor yets.

An avid sportsman, Wilf enjoys snowshoeing, golf and deep sea fishing. His interest in NFL football was developed with his cousins during his youth.

Philanthropy has long been a key point of emphasis for the Wilfs and has been evident throughout the COVID-19 pandemic, during which the Wilf Family Foundations and the Vikings gave more than \$5 million in donations and commitments to support health care workers, the elderly, food banks, social service organizations and Jewish causes in Minnesota, New York, New Jersey and Israel. The Wilfs have been actively engaged with the team's player-led Social Justice Committee. Since 2018, the Wilf family and the Vikings have donated more than \$6.5 million to social justice causes throughout the United States, including \$5 million in June 2020. Their continued work with the players focuses on three areas: 1) reducing socioeconomic disparities; 2) expanding educational curriculum on racism and Black history; and 3) advocating for law enforcement and criminal justice reform.

In spring 2019, the Wilf Family Foundation made a \$1 million donation to the Pro Football Hall of Fame to help the development of a Founders Exhibit to shine a light on the many contributions of founders and owners of NFL franchises. The display covers the entire history of the NFL with a special emphasis on "Women of the NFL" and opened in 2020 in conjunction with the NFL's Centennial Celebration

Wilf and his wife Beth have four children and are active members of the community through the Metropolitan Museum of Art and Central Park Conservancy. Wilf was appointed by President Clinton to the U.S. Holocaust Memorial Council in January 1997 and spearheaded the construction of the Metrowest Campus of UIA-Federation in East Hanover, NI, He and his family reside in Florida.

### WILF FAMILY DONATES TO PRO FOOTBALL HALL OF FAME

On March 26, 2019, the Pro Football Hall of Fame was the recipient of a \$1 million donation from the Wilf Family Foundations led by Minnesota Vikings owners Zygi Wilf, Mark Wilf and Lenny Wilf. The generous gift supports the Pro Football Hall of Fame's programming built around its important mission to "Honor the Heroes of the Game, Preserve its History, Promote its Values and Celebrate Excellence Everywhere."

The funding allowed for the creation of a special "Founders Exhibit" at the Hall of Fame. The exhibit will shine a light on the role of many founders and owners of National Football League franchises. The space highlights the impact these men and women have had on the growth of the league and the effect on communities across the country. The exhibit will cover the complete history from the start of the NFL nearly a century ago through today and will include a special component for "Women of the NFL."

'The Pro Football Hall of Fame deeply appreciates the generosity of the Wilf Family. Zygi Wilf, Mark Wilf, and Lenny Wilf are great ambassadors for this game and the impact it has on millions of fans across the country and the world," former Hall of Fame

President & CEO David Baker stated. "Thanks to the support from the Wilf Family Foundations, the Hall of Fame will be able to enhance our programming that inspires generations of fans by focusing on values such as commitment. integrity, courage, respect and excellence."

'We have such a strong appreciation for what the NFL has meant, and continues to mean, to our family and to so many people around the world," said Mark Wilf. "While football is the ultimate team sport, it also has a unique ability to bring communities together and teach lessons applicable to everyday life. We want to honor those who helped make the game what it is today and further commemorate the NFL's first 100 vears."





### DAVID MANDELBAUM

OWNERSHIP PARTNER

David Mandelbaum has been a member of the law firm Mandelbaum & Mandelbaum, P.A. since 1967. Since 1968, he has been a general partner of Interstate Properties, a director of Alexander's, Inc., since 1995 and a trustee of Vornado Realty Trust since 1979. Additionally, from 1962-67, Mandelbaum was an Assemblyman of Essex County, New Jersey.

Mandelbaum earned an A.B. from Princeton University in 1957 and a J.D. from Harvard Law School in 1960. In 1999, he was installed as Knight of St. Sylvester, the highest honor that a Pope can convey on a non-Catholic, by Pope John Paul II.

Mandelbaum is a trust emeritus of the Center for Jewish Life at Princeton University and served on the dean's advisory board of Harvard Law. He is also a director of the American Skin Association.

Mandelbaum and his wife Karen reside in Florida and have four sons - Richard Michael, Jeffrey and Jonathan.



### **SCOTT LANDIS**

OWNERSHIP PARTNER

Scott Landis has served as a principal of The Landis Group since 1996, successfully operating and managing the company's assets. The Landis Group, which was established in 1967 by Scott's father Alan B. Landis, has developed, owned or operated in excess of 20 million square feet of Class A real estate primarily in the tri-state area. One of its most noteworthy projects is Carnegie Center in Princeton, New Jersey, a 560-acre mixed-use development. Under his leadership, Scott has been responsible for acquiring and favorably repositioning more than 8 million square feet of real estate. As a principal, Scott has directed acquisitions, leasing, asset management, property management, construction and development.

Aside from Scott's contributions within the industry, he devotes considerable time and philanthropy to many organizations, including serving as a Board of Trustee member at The Hun School of Princeton, as well as serving on the Board of Directors of The Urban Assembly, reaching more than 9,000 of New York City's most underserved children. He was a recipient of the Easter Seals award for Continuous Commitment. In addition, Scott also received The King Award from The Parkinson Alliance.

Scott and his wife Amy reside in New York City with their four children: Matthew, Chloe, Charlotte and Annabelle.



Since moving into U.S. Bank Stadium beginning in 2016, the Vikings rank among the NFL leaders in home-field advantage. The Vikings have gone 31-17 for a win percentage of .646 that is tied for the eighth highest in the NFL in that span.



### **JONATHAN WILF**

OWNERSHIP/EXECUTIVE VICE PRESIDENT - STRATEGIC PLANNING & BUSINESS INITIATIVES

Jonathan Wilf is in his 18th season as a member of the Vikings ownership group and his ninth as the team's Executive Vice President of Strategic Planning and Business Initiatives. In his position, Wilf serves on the Vikings management team and plays a leadership role in developing revenue-generating initiatives for the organization as well as enhancing and expanding technology applications within the Vikings and at U.S. Bank Stadium. Wilf was involved in the planning of U.S. Bank Stadium and the state-of-the-art TCO Performance Center, the club's headquarters and training facility in Eagan.

In addition to his leadership role with the Vikings, Wilf is President and Co-Owner of Version1, a multi-property esports organization that includes four esports teams and is headquartered on the Viking Lakes campus in Eagan, Minnesota.

Wilf is a partner in Garden Homes, the family-owned, nationwide leader in retail, commercial and private residential development based in New Jersey and New York. He holds an engineering degree from the University of Pennsylvania, where he studied computer science, and a J.D. from the Benjamin N. Cardozo School of Law of Yeshiva University.

Wilf is actively engaged in philanthropy as a trustee of the Wilf Family Foundations and has a passion for supporting causes that involve youth development and education. A lifelong sports fan, Wilf enjoys skiing, hiking and golfing. He resides in New Jersey with his wife Rachel and three children.



### **STEVEN WILF**

OWNERSHIP/EXECUTIVE VICE PRESIDENT - INNOVATION AND STRATEGY

Steven Wilf serves as the Vikings Executive Vice President of Innovation and Strategy. Wilf plays a leadership role in the Wilf family's real estate and sports and entertainment projects in Minnesota and nationally and is active in the management of the Vikings, Garden Homes, MV Ventures, Version1 and WISE Ventures.

As a partner in the Vikings Lakes development in Eagan, Minnesota. Wilf is involved in daily operations surrounding financing, construction and leasing of the project. The 200-acre mixeduse development will ultimately encompass 3 million square feet of corporate office, medical, retail, entertainment and multifamily housing. Over the past several years, the growing campus has added four esports teams, the national headquarters of USA Curling, the northern office of the United States Tennis

Association, Viking Lakes Residences and the Omni Viking Lakes Hotel. The site also includes the Minnesota Vikings Museum and team store as well as Twin Cities Orthopedics Eagan and the Training HAUS.

Wilf is a partner in Garden Homes, the family-owned, nation-wide leader in retail, commercial and private residential development based in New Jersey and New York. A member of the Next Gen Real Estate Committee for UJA in New York, he serves on the New Development Committee for his alma mater, Newark Academy, is on the Next Gen for the First Tee of NY, is involved with the Space Innovation Council at the California Institute of Technology and is a Trustee of the Wilf Family Foundations.

Wilf holds a bachelor's degree from the University of Michigan.



DANIEL WILF

Daniel Wilf is an associate with the family's real estate firm Garden Homes, a nationwide leader in retail, commercial and private residential development. Wilf is involved in all aspects of the New Jersey and New York-based real estate business, including property management, financing, marketing, construction, leasing and contract negotiations.

Wilf holds management roles with his family's other entities,

including Orlando City SC, the Orlando Pride, WISE Ventures and MV Ventures. As the Wilfs' Minnesota-based real estate company, MV Ventures oversees the development of the 200-acre Viking Lakes campus that serves as home to the Vikings headquarters and training facility, TCO Performance Center. The Viking Lakes mixed-use development will ultimately encompass 3 million square feet of corporate office, medical, retail, entertainment and

multi-family housing. Over the past several years, the growing campus has added four esports teams, the national headquarters of USA Curling, the northern office of the United States Tennis Association, the Omni Viking Lakes Hotel and the Viking Lakes Residences. The site also includes the Vikings Museum and team store, as well as Twin Cities Orthopedics Eagan and Training HAUS.

Wilf earned his bachelor's degree from Vanderbilt University and his juris doctorate from the Benjamin N. Cardozo School of

Law. He is involved with the Next Gen Committee and is a trustee of the Wilf Family Foundations, which have provided significant and impactful grants and donations to numerous national and international charitable causes



HALLE WILF

The 2022 season will mark Halle Wilf's 18th as a member of the Minnesota Vikings ownership group.

Wilf has several leadership roles at the family-owned Garden Homes Development, a nationwide leader in retail, commercial and private residential development, based in New Jersey and New York. She played a key role in the family's acquisition of the Orlando City SC and Orlando Pride soccer teams in 2021 and continues to serve in a management capacity for the clubs. Wilf is also active in the ownership, development, and management of MV Ventures, as well as a partner in WISE Ventures.

Wilf previously worked at the National Football League from 2017 to 2021, primarily on the Media Strategy and Business Development Team as a Senior Analyst, where she earned Front Office Sports' Rising 25 honors in 2020.

Wilf graduated Magna Cum Laude from The Wharton School at the University of Pennsylvania with degrees in finance and legal studies and a minor in art history. She has remained an active alumni interviewer for the school and serves as a class board member. Wilf is actively engaged in charitable causes and initiatives as a trustee for the Wilf Family Foundations, as well as a board member of the Minnesota Vikings Foundation, the American Society for Yad Vashem and Facing History and Ourselves.



STEPHANIE WILF KAHN

The 2022 season will mark Stephanie Wilf Kahn's 18th as a member of the Minnesota Vikings ownership group.

Kahn is heavily involved with the family's real estate firm Garden Homes, a nationwide leader in retail, commercial and private residential development. In her role, Kahn touches on many aspects of the business, with a focus on the marketing and advertising functions. She also plays active roles within several other Wilf family entities, including Skyline Developers, MV Ventures, WISE Ventures and Version1, a multi-property esports organization that includes four esports teams and is headquartered on the Viking Lakes campus in Eagan, Minnesota.

Kahn graduated Magna Cum Laude and received her bachelor's degree in communication and consumer psychology from the University of Pennsylvania. She serves as Co-Chair and Director of the Minnesota Vikings Foundation and as a trustee of the Wilf Family Foundations, which has provided significant and impactful grants and donations to numerous national and international charitable causes. Kahn is committed to causes concerning education, mental health and Judaism, serving in various advisory roles for related organizations supported by the family foundations.

Kahn and her husband Adam reside in New York City.



### **ANDREW MILLER**

CHIEF OPERATING OFFICER

Andrew Miller is entering his fourth season as Chief Operating Officer of the Minnesota Vikings after being named to the position on Aug. 12, 2019. In his role as COO, Miller works alongside Vikings ownership and executive leadership in developing the organization's vision and the strategy for all business departments.

Following the 2021 season, Miller played a key role as a member of the interview committee in the search for new football leadership, an extensive process that ultimately led to the hiring of General Manager Kwesi Adofo-Mensah and Head Coach Kevin O'Connell. The expansive search included virtual and in-person interviews with numerous candidates and significant background research before ownership and the interview committee landed on Adofo-Mensah, who was officially announced as general manager on Jan. 26, 2022. Miller subsequently continued to work closely on the hiring process that led to the selection of O'Connell, who was named head coach on Feb. 16, 2022.

In addition to participating in significant hires, Miller also implemented a return-to-work plan during the 2022 offseason that resulted in all front office staff moving back into Twin Cities Orthopedics Performance Center on April 11, 2022. The move brought closure to what had been more than two years of protocols that kept the vast majority of business operations staff working remotely throughout the COVID-19 pandemic.

In 2021, Miller helped guide the Vikings in welcoming fans back to U.S. Bank Stadium following a 2020 season that saw empty or near-empty venues across the country. The 2021 Vikings regular-season home opener marked the first time in more than 630 days the team had hosted fans for a regular season game, and the Vikings treated the return as a grand reopening of U.S. Bank Stadium, complete with a kickoff concert and new pre game introduction show. Throughout 2021, Miller also collaborated with the State of Minnesota to host multiple COVID-19 vaccination clinics at TCO Performance Center and at U.S. Bank Stadium prior to Vikings games, leading to more than 25,000 Minnesotans receiving vaccinations at these clinics.

In 2020, Miller was responsible for guiding the Vikings front office through the coronavirus pandemic following the office closure on March 13. Under his leadership, the Vikings formed both an Internal COVID-19 Committee and an Incident Management Team to direct safety protocols at TCO Performance Center and U.S. Bank Stadium during the 2020 season, as well as to plan for the safe office return for all staff members in 2021. Despite the challenges of working remotely, Miller kept employees focused on using the team's platform to positively impact the community via COVID-19 relief efforts and providing a best-in-class fan experience through virtual events. Miller also served as Co-Chair for the Minnesota Safe Sports Venues Task Force, consisting of executives from the Minnesota professional sports organizations and the University of Minnesota with a mission of bringing fans safely back into stadiums, arenas and ballparks.

Following the 2020 murder of George Floyd in Minneapolis, Miller led the Vikings response, engaging the team's leadership,

players, diversity and inclusion council, staff and alumni to open internal dialogue and determine the best way to use the organization's platform to influence positive change in the community. He has emphasized the Vikings commitment to eliminating racism, influencing positive reform of law enforcement, promoting racial and social equity through education and food security and building an internal culture that champions diversity and inclusion.

Miller previously served as the Executive Vice President of Business Operations for the Toronto Blue Jays from May 2016 to September 2019. In Toronto, Miller was responsible for managing all business operations of the club and Rogers Centre, with a focus on understanding and enhancing the fan experience. He worked closely with the other members of the executive leadership team on organizational strategy and championed the implementation of new business departments concentrated on fan engagement, fan services, strategy and analytics. Miller also oversaw the improvement of business-related systems and processes. He led initiatives in Toronto focused on creating a positive impact by growing the sport of baseball across Canada. Miller also led extensive work on facility renovations and capital improvements for Rogers Centre and the Blue Jays spring training facility upgrades with previous experience doing the same at the Cleveland Indians.

Prior to joining the Blue Jays, Miller spent 10 seasons with the Cleveland Indians, with the final four as Senior Vice President of Strategy & Business Analytics. He first joined the organization in 2006, serving as Baseball Operations Assistant for the 2007 season and Assistant Director of Baseball Operations for the 2008 and 2009 seasons before being promoted to assist Mark Shapiro during his transition to team President from 2010-12. Miller's highlights during his time in Cleveland include playing a lead role in the development, construction and operations of the club's Goodyear Player Development Complex in Arizona and the renovation of Progressive Field.

Before entering professional sports, Miller spent nearly seven years working in the investment banking and venture capital industries and earned a JD-MBA at Northwestern University in 2007. He graduated with a B.S. in business administration from the Haas School of Business at the University of California, Berkeley, in 1997 where he also spent four years as a left-handed pitcher for the Colden Bears hasehall team.

Miller serves on the board of directors for the Minnesota Business Partnership, Minneapolis Downtown Council, the Minnesota Vikings Foundation and Teach for America Twin Cities. He also participates in CEOs Against Cancer. Miller and his wife Jill are the parents of Alana, Evan and Adley.



### **KWESI ADOFO-MENSAH**

GENERAL MANAGER

Kwesi Adofo-Mensah (Quay-see Ah-Dough-Fo Men-Saaw), a first-time general manager in the NFL, enters his inaugural season as GM of the Vikings, bringing a variety of strong football experiences and a diverse background. Adofo-Mensah enters his 10th season in the league in 2022.

Prior to his hire by Minnesota, Adofo-Mensah worked closely with Cleveland Browns Executive Vice President of Football Operations and General Manager Andrew Berry and provided input for all roster and strategy decisions. Additionally, he assisted Berry and the football staff with overseeing and managing the day-to-day operations of the team.

Adofo-Mensah helped oversee the Browns' 2021 NFL Draft, where the team selected CB Greg Newsome II and LB Jeremiah Owusu-Koramoah, two immediate-impact rookies that landed on the NFL's All-Rookie Team. Newsome, their first-round selection (26th overall), started in 11 games and posted nine passes defensed, the most by a Browns rookie since CB Denzel Ward in 2018. Owusu-Koramoah, their second-round pick (52nd overall), started in 10 games, posted 76 tackles, two forced fumbles, 1.5 sacks and three tackles for loss. Owusu-Koramoah and Cowboys LB Micah Parsons were the only two rookies in the NFL to have at least 75 tackles and two forced fumbles in 2021.

Prior to the Browns, Adofo-Mensah spent seven seasons with the San Francisco 49ers, where he first entered the NFL. During his tenure with the 49ers, Adofo-Mensah quickly advanced in the football research and development department. He joined the team as Football Research and Development Analyst (2013-15) before earning promotions to Manager of Football Research and Development in 2017 and Director of Football Research and Development in 2018. As the lead of football research and development, Adofo-Mensah ran the team's efforts to develop and implement advanced quantitative methods for game strategy and personnel evaluation, playing a vital role in helping the 2019 NFC No. 1 playoff seed 49ers capture the conference title.

While with the 49ers, Adofo-Mensah helped the front office select three All-Pros (LB Fred Warner, WR Deebo Samuel and TE George Kittle) and the 2019 Associated Press Defensive Rookie of the Year DE Nick Bosa. Warner went on to ink a long-term contract with the 49ers, making him the highest-paid inside linebacker in the NFL.

In June of 2021, Adofo-Mensah led a session at the NFL and Black College Football Hall of Fame's fourth annual Quarterback and Coaching Summit and inaugural Ozzie Newsome General Manager Forum, where he shared his personal story of his rise from a trader and portfolio manager on Wall Street to working in NFL front offices with a data-driven approach to finding talent, while providing a quantitative view to grading a quarterback's short, medium and deep ball accuracy that could be used across the league.

Adofo-Mensah began his professional career as an associate portfolio manager at Taylor Woods Capital and Vice President/ Executive Director at Credit Suisse as a commodities trader before entering the NFL in 2013. The Cherry Hill, New Jersey, native received his bachelor's degree in economics from Princeton University, where he also played basketball. After graduating from Princeton, Adofo-Mensah went on to receive his master's in economics from Stanford University.





### JEFF ANDERSON EXECUTIVE VICE PRESIDENT & CHIEF COMMUNICATIONS OFFICER

Jeff Anderson is entering his 20th season with the Vikings and his first as the team's executive vice president and chief communications officer.

In his role, Anderson leads the Vikings communications team, directing football, corporate, strategic and ancillary communications functions. He serves on the Vikings executive leadership team, acts as a team spokesperson on business matters and provides media relations guidance for ownership, executives, football personnel and players.

Prior to this latest move, Anderson served as the team's vice president of strategic 6 corporate communications from 2018-2021, overseeing communications plans on non-football initiatives and serving as a primary media contact for Vikings ownership. In 2018, the Vikings communications staff received the Rozelle Award, given by the Pro Football Writers of America to the NFL public relations staff that displays consistent excellence in dealings and relationships with the media.

Anderson has held a number of roles inside the organization since joining as a public relations intern in 2003. He worked closely on the organization's internal stadium team in the quest to build a new home for Vikings football, an effort that culminated with the passage of stadium legislation in May 2012. Throughout the endeavor, Anderson led media relations, external and strategic communications and grassroots development. He continued to collaborate with the Vikings stadium team during the four-year design and construction of U.S. Bank Stadium, overseeing the communications plans and driving national and international media coverage leading up to the venue's opening in July 2016.

A native of Adair, Iowa, Anderson graduated from Buena Vista University in Storm Lake, Iowa, before joining the Vikings in 2003. He currently serves on the Minneapolis Regional Chamber of Commerce Board of Directors and has previously served on the boards of the East Town Business Partnership and Buena Vista's National Alumni Association. Anderson and his wife Brittany have two daughters, Ruby and Isabelle.



### LESTER BAGLEY EXECUTIVE VICE PRESIDENT - PUBLIC AFFAIRS

Lester Bagley brings more than three decades of public affairs, communications and leadership experience to his role as Vikings executive vice president of public affairs. Currently in his 18th season with the Vikings, Bagley oversees public affairs and external relations for the team.

Bagley serves on the Minnesota Vikings executive management team and works closely with team owners Zygi, Mark and Lenny Wilf as they advance the Vikings organizational goals. Bagley works with the Wilf family as they continue to build a sports, entertainment and real estate business, outside of the Vikings. Bagley has worked on several projects, including the development of the Viking Lakes campus and the acquisition of the Orlando City and Orlando Pride soccer organizations, which the Wilf family purchased in July of 2021. Bagley serves on the executive board of the Orlando soccer enterprise.

Bagley is part of the Vikings leadership team that planned and designed Twin Cities Orthopedics Performance Center, the state-of-the-art Vikings team headquarters, which opened in 2018. The Vikings team headquarters and practice facility occupy approximately 40 acres of the 200-acre Viking Lakes campus in Eagan, Minnesota. The vision for this broader development includes a medical office building, a sports performance center, new residences and other mixed uses to create a live-work-play destination. In October 2020, the Omni Viking Lakes Hotel, a four-star hotel and conference center, opened on the Viking Lakes campus. In addition to working on the development of the hotel, Bagley works with the hotel ownership group on promoting

events and building momentum for the broader campus.

The Vikings organization has created an outstanding fan experience at its team headquarters through Vikings Training Camp and Vikings Prep Spotlight, the program that has hosted 10 high school football games at TCO Stadium during 2018, 2019 and 2021. Bagley has played a leadership role on these programs as well as other significant community outreach programs, including working closely with the team's Social Justice Committee, the Vikings player-driven effort striving for racial justice and equity.

During his tenure at the Vikings, Bagley played a leadership role on one of the most significant accomplishments in franchise history – securing legislative and community support for the iconic U.S. Bank Stadium. The \$1.1 billion multi-purpose facility, the largest construction project in Minnesota history, has proven to be one of the finest stadiums in the world. U.S. Bank Stadium has won several awards for its construction, design and operation. Bagley also served on the executive board and played a significant role in securing and delivering a very successful Super Bowl LII at U.S. Bank Stadium, played on Feb. 4. 2018.

On behalf of the Vikings, Bagley has developed many impactful relationships in Minnesota, the NFL and throughout professional and collegiate sports. The Vikings organization enjoys excellent relationships with elected officials, media, and business, labor and community leaders. Bagley currently serves as vice chair of the Minnesota Vikings Foundation and serves on the boards of the Minnesota Chamber of

Commerce, Meet Minneapolis, the Public Affairs Council and the St. Thomas Academy Fathers' Club.

In addition, Bagley serves on the executive board of Minnesota Sports & Events, which is focused on bringing major sporting events to the Minneapolis-St. Paul market, including the Super Bowl, NCAA Men's and Women's Final Fours, the NFL Draft, X Games and other events. Bagley recently completed his term as the 2019 chair (Head Coach) of Twin Cities Dunkers, a Minneapolis-based organization of

business and civic leaders who host prominent sports figures and raise funds for youth and high school athletics.

A native of Barron, Wisconsin, Bagley attended the University of Minnesota before graduating from the University of California at Los Angeles (UCLA). He served as a White House intern and studied at the University of Oxford during his undergraduate days. Bagley and his wife Wendy, who is a graduate of the College of St. Catherine, reside in Minneapolis with their sons, Michael and Charlie.



#### **DON BECKER**

EXECUTIVE VICE PRESIDENT OF REAL ESTATE AND STRATEGIC PROJECTS

Don Becker, Executive Vice President of Real Estate Development and Strategic Projects, began working with the Vikings organization in January 2007 on the new stadium initiative, working side-by-side with the Vikings ownership and executive team on identifying the best location, best design and overseeing first-class quality construction to build U.S. Bank Stadium.

Serving as Project Executive for the stadium project, Don coordinated all design and construction activities for the new stadium, which went on to be awarded the International Stadium Project of the Year by Stadium Business in 2017.

Becker supported the key executives working on the project financing, sales and marketing initiatives, entitlements and sponsorships, branding and signage, transportation improvements, legal agreements and other stadium-related projects. Becker worked hand-in-hand with Kevin Warren, Steve Poppen, Steve LaCroix and Lester Bagley as they managed these initiatives, and in partnering with the Minnesota Sports Facilities Authority, the State of Minnesota and the City of Minneapolis on the stadium project. Becker also worked with the executive team and ownership on the initiative to bring the Super Bowl to U.S. Bank Stadium in 2018.

After completing U.S. Bank Stadium, Becker worked with the Vikings executive team and the Wilf Family in securing the land and completing the design and construction of Twin Cities Orthopedics Performance Center, the practice facility and headquarters for the Minnesota Vikings. Becker also worked on the design and construction of the mixed-use development at the 200-acre Viking Lakes campus, including the medical office building and Training HAUS for Twin Cities Orthopedics and the Viking Lakes Innovation Center. He led the design, construction and manager selection for the 320-room, four-star Omni Viking Lakes Hotel that opened in October, 2020, and orchestrating the 800 units of residential apartments at Viking Lakes, which will begin opening in September 2021. Becker managed the development of the 204-unit residential apartment project at 240 Park Avenue in downtown Minneapolis, which opened in February 2021.

Becker is also a principal and project executive for Garden Homes Development, LLC, based in Short Hills, New Jersey, and Skylines Developers, LLC, in New York, NY. In his role with Garden Homes, he works with members of the Wilf Family and other team members in designing and constructing mixed-use development projects in Manhattan and debt financings and equity investments undertaken by the Wilf Family.

Becker graduated from Pace University with a BBA in accounting and MBA in taxation and finance, and has a JD degree from Rutgers Law School and an LLM degree from New York University School of Law. Becker and his wife Julie reside in New Jersey and have three children: Anna, Caroline and Daniel.



ROB BRZEZINSKI

EXECUTIVE VICE PRESIDENT - FOOTBALL OPERATIONS

Rob Brzezinski enters his 30th season in the NFL and 24th with the Minnesota Vikings in Z022. Brzezinski serves as Executive Vice President of Football Operations and provides the Vikings broad-based management expertise and the value of being one of the most experienced NFL executives in the modern (post-1992) Collective Bargaining Agreement era.

Brzezinski has been with teams that have finished .500 or better in 20 of his 29 previous NFL seasons and has been part of 13 playoff seasons.

The Vikings benefit from Brzezinski's extensive knowledge and

strategic salary cap management and a philosophy that has aided in the retention of core players, the addition of key free agents and the overall talent and depth of the team. As the Vikings lead contract negotiator, Brzezinski has negotiated contracts totaling more than \$1 billion, including high-profile contracts for players such as Randy Moss, Steve Hutchinson, Jared Allen, Brett Favre, Adrian Peterson and Kirk Cousins. Brzezinski joined the Vikings in 1999 as Director of Football Administration and was promoted to Vice President of Football Administration in 2001. He was elevated to his current position as Executive Vice President-Football Operations in 2014.

Brzezinski works closely with General Manager Kwesi Adofo-Mensah and Head Coach Kevin O'Connell on all football-related matters and strategic planning. Brzezinski's key responsibilities include salary cap management, negotiation of player contracts, football operations/administration and CBA compliance. Brzezinski also assisted in designing the football space in U.S. Bank Stadium and Twin Cities Orthopedics Performance Center.

Brzezinski has extensive NFL management experience, has worked as the top football executive and has experience in managing the business operations of an NFL franchise and, while in Minnesota, transformed a substantial salary cap deficit into a long-term competitive advantage. Brzezinski has had the privilege of working for some of the most successful and decorated head coaches in NFL history, including Don Shula, Jimmy Johnson and Dennis Green.

In 2004, Brzezinski was invited to participate in the NFL-Stanford Program for Managers at the Stanford Graduate School of Business, a program to promote development of leaders within the League. Prior to joining the Vikings, Brzezinski spent six seasons (1993-98) with Miami where he rose to Staff Counsel/Salary Cap and assisted in managing business affairs, salary cap administration, player contract negotiations, operations and legal affairs. In his tenure, the Dolphins compiled a 55-41 regular-season record and made the playoffs four times.

Brzezinski earned degrees from Nova Southeastern University in Fort Lauderdale, a Juris Doctorate in 1995 and a Bachelor of Science in education in 1992. In addition, Brzezinski is a member of the Florida Bar. Brzezinski and his wife Leah, who has earned a doctoral degree in education, have five children: Ki, Grace, Jae, Anna and Rose. The Brzezinski family, who reside in Edina, founded Arete Academy in 2014, a school in Minnesota dedicated to educating students who are twice exceptional. The family is active in the community raising awareness for adoption-related causes.



# LARA JURAS EXECUTIVE VICE PRESIDENT & CHIEF PEOPLE & CULTURE OFFICER

Lara Juras is in her fifth season with the Vikings after joining in 2018 as the club's Vice President of People & Culture and being promoted to her current position of Executive Vice President and Chief People & Culture Officer in 2020. With the Vikings, Juras is responsible for all human resource functions, including hiring, health and welfare benefits, professional development and workplace culture.

With an emphasis on diversity, Juras led the process to add the team's Senior Director of Diversity, Equity & Inclusion, as well as the formation of the organization's DEI Council. She has been a member of the Vikings COVID Committee since March 2020 and played a critical role in ensuring the safety and health of Vikings staff members throughout the pandemic. In 2021, Juras, along with other members of the COVID Committee, established a plan to safely welcome back employees to Twin Cities Orthopedics Performance Center beginning on April 11, 2021. Juras also helped plan for the return of fans to U.S.

Bank Stadium after the unprecedented 2020 season.

Prior to her move to Minnesota, Juras spent nearly 20 years in Major League Baseball with stints at both the Atlanta Braves and the Detroit Tigers. During her tenure with the Braves, she held stints as the team's Director of Human Resources, Vice President of Human Resources and Senior Vice President of Human Resources. Juras helped facilitate a major organizational restructure and led the transition team during the Braves' relocation from Turner Field to SunTrust Park. She also served as an advisor for the Braves Front Office Women's "Lean In" Business Resource Group.

Juras received her bachelor of arts degree in economics and communications from Albion College in Michigan. She serves as a board member for both the St. Paul Area Chamber of Commerce and The Sanneh Foundation. Juras and her husband Paul reside in Woodbury with their children, Kiana and Joshua.



## MARTIN NANCE EXECUTIVE VICE PRESIDENT & CHIEF MARKETING OFFICER

Martin Nance serves as Executive Vice President and Chief Marketing Officer for the club, where he's responsible for developing fan engagement strategy through marketing, content and brand initiatives. Nance manages multiple departments, including marketing, sponsorship activation, events, premium services, creative, sales analytics & engagement and Vikings Entertainment Network.

Nance joined the organization in 2020 with more than 10 years of leadership experience in strategic marketing programs, advertising, branding, fan engagement and customer relations for PepsiCO, Gatorade, previously serving as the Senior Director of Marketing and Sports Intelligence. Prior to his move to senior director, Nance served in a number of roles for PepsiCo/Gatorade from 2011-20, including

Director of Marketing and Head of Gatorade Athlete Activation (2018-20), Senior Marketing Manager of Gatorade Brand Strategy (2015-18), Marketing Innovation Manager (2013-15) and Marketing Associate Manager (2011-13).

As an NFL WR, Nance spent time with Buffalo, Minnesota and Pittsburgh from 2006-09, seeing game action with the Vikings as a rookie in 2006 and finishing the 2009 season as a Super Bowl XLIII Champion with the Steelers. He began his post-playing business pursuits with the NFL office in 2011, working on corporate development activities for both team organizations and league revenue generation.

Nance graduated with a B.S. in accountancy from Miami University of Ohio in 2005, and he later went on to earn his MBA at the University of Michigan Ross School of Business and a certificate in executive education from the Harvard Business School. Nance currently serves on the boards of Miami University's athletic department and Beyond Sports Foundation. He and his wife, Minya, have two daughters, Alina



#### **KARIN NELSEN**

EXECUTIVE VICE PRESIDENT & CHIEF LEGAL OFFICER

Karin Nelsen is in her seventh season with the Vikings. As Executive Vice President & Chief Legal Officer, she is responsible for managing the legal affairs of the organization and the legal department. In her role, Nelsen also plays a leadership role in the Vikings social impact work, which includes community relations, youth football, Vikings Legends and the Minnesota Vikings Foundation.

Nelsen has served as a member of the Vikings COVID Committee since March 2020, providing leadership on the development and implementation of the team's COVID-19 protocols and incident response plans. Nelsen played a key role in the club's planning to welcome fans back to U.S. Bank Stadium in 2021.

Nelsen joined the Vikings after 18 years with Cargill, Incorporated. During her tenure at Cargill, she served in roles including North America General Counsel, Asia Pacific General Counsel and European Deputy General Counsel. Nelsen spent six years working abroad with assignments in Moscow, Geneva and Singapore. Prior to joining Cargill, she was a litigator in Seattle and Minneapolis law firms and was also a CPA at Touche Ross before beginning law school. Nelsen earned her law degree at the University of Iowa Law School and her bachelor's degree in accounting from Minnesota State University, Mankato. She currently serves on the board of directors for the Iowa Law School Foundation, the Minnesota Vikings Foundation, the Greater Twin Cities United Way, as well as on the Advisory Board of the Page Education Foundation.



### JOHN PENHOLLOW EXECUTIVE VICE PRESIDENT & CHIEF REVENUE OFFICER

Currently in his 10th season with the Vikings and his 17th in the NFL, John Penhollow serves as Executive Vice President & Chief Revenue Officer for the club, where he oversees all revenue-generating activities while driving vision, strategic priorities and culture for the organization. He leads the strategy, design, development, sales & execution of U.S. Bank Stadium, Twin Cities Orthopedics Performance Center and Vikings corporate partnerships, premium seating, ticketing sales and operations for the organization. He also oversees the organization's effort to integrate technology and infrastructure into the stadium's design to enhance the fan experience and maximize corporate revenue.

Penhollow started with the club as the Director of New Stadium Partnerships and quickly progressed to the Vice President of Corporate and Technology Partnerships. He was tasked with strategizing how to design and sell U.S. Bank Stadium in order to elevate the club from the bottom of the NFL in all revenue categories in 2015. Through a new foundation and architecture for sponsorships, new sales materials, and strategies, he led the club into the top five in all categories by 2016. His efforts grew revenue by 333 percent, which accelerated the club's decision to build a world-class training facility.

After completing U.S. Bank Stadium, Penhollow was a key member of the executive team who worked closely with the Wilf Family to design, build and sell naming rights to Twin Cities Orthopedics Performance Center. He was an instrumental member of the team charged with bringing Super Bowl LII to U.S. Bank Stadium in 2018. Penhollow later served on the project team charged with the design and construction of the Omni Viking Lakes Hotel.

Prior to joining the Vikings, Penhollow was Vice President of Corporate Sales & Service for the Cleveland Browns, overseeing all aspects of revenue generation. Prior to his work in Cleveland, he held senior level sales and management positions with the National Basketball Association, Miami Dolphins and New York Yankees, where he was a key leader in the design and sales of landmark corporate partnerships tied to the opening of the new Yankee Stadium.

Penhollow has a Master of Science in Sports Administration from

Canisius College and a Bachelor of Business Administration from Kent State University. He serves as a coach for the Minnetonka Youth Hockey Association. He was a previous board member for the Boys & Girls Clubs of the Twin Cities and formerly on the Sponsorship Steering Committee for the National Football League. He and his wife Meredith have three children: Grace. Scarlett and Walker. The family resides in Excelsior.



#### STEVE POPPEN

EXECUTIVE VICE PRESIDENT & CHIEF BUSINESS AFMINISTRATION OFFICER

Currently in his 24th season with the Vikings in 2022, Steve Poppen serves as the team's Executive Vice President & Chief Business Administration Officer after serving as the club's EVP and Chief Financial Officer for many years. In his role, Poppen continues to work with the accounting and finance, security, facilities and IT departments along with financing and operations of U.S. Bank Stadium and Twin Cities Orthopedics Performance Center. Poppen also serves as an EVP and CFO of MV Ventures, LLC, the Wilf Family's Minnesota real estate development and operations entity. MV Ventures is responsible for development and operations of the Viking Lakes campus in Eagan. Poppen also serves on the Executive Board of the Orlando City and Orlando Pride soccer clubs. Orlando City Soccer Club and Orlando Pride are Wilf-owned professional soccer teams and are members of Major League Soccer and the National Women's Soccer League.

As a project leader on the TCO Performance Center facility, Poppen was involved daily with financing, design, construction and cooperation with city, county and regional governing bodies that kept the project on track.

For several years, Poppen played a lead role in the Vikings attempts to pass new stadium legislation, an exhaustive effort that culminated with Governor Mark Dayton signing the stadium bill into law on May 14, 2012. After passage of the stadium legislation, Poppen continued to serve on the Vikings stadium team, working with the design and construction process, and was part of the executive group that negotiated the team's use agreement and development agreement, as well as other documents governing the construction and day-to-day operations of the new publicly owned facility. Poppen also oversaw the Vikings efforts to finance the more than \$600 million team/private commitment to the project. In 2013, he helped secure \$425 million in loans from the NFL and a bank syndicate led by U.S. Bank as part of the team contribution.

The passage of the stadium bill not only secured the team in Minnesota but also gave Vikings fans a premier venue to watch their team beginning in the 2016 NFL season. Along with Vikings football, the multi-purpose facility hosted Super Bowl LII in February 2018, the NCAA Men's Final Four basketball tournament in April 2019, and has been designed to host other national and international events,

including concerts, high school and amateur sports and other community events.

U.S. Bank Stadium is an elite venue and unrivaled experience in the NFL. The design features for which the Vikings fought include the most fan-friendly and most technologically advanced stadium in the League. It provides an indoor-outdoor experience that is ideal for the Greater Minneapolis/St. Paul market. The progressive architectural design is a signature element on the Minneapolis skyline.

A native of Watertown, South Dakota, Poppen spent eight years as a certified public accountant in the business assurance group of PricewaterhouseCoopers, LLP, in Kansas City before joining the Vikings. In 2006, Poppen participated in the NFL-Stanford Program for Managers at the Stanford Graduate School of Business, a program developed by the NFL to promote growth of leaders within the League.

Poppen received his bachelor's degree in accounting from Evangel University in Springfield, Missouri, in 1991. Poppen played football at Evangel, an NAIA member of the Heart of America Athletic Conference. Poppen is an active member of his community and either serves or has served on several boards and committees that have missions that are in alignment with his values and interests. Poppen's past board service includes Minnesota Adult and Teen Challenge, a faith-based drug and alcohol rehabilitation program for Minnesota adults and teens, Minneapolis Downtown Council and Downtown Improvement District, and the Minnesota State Fair Foundation. Poppen's current board service includes Twin Cities Habitat for Humanity, where he serves on its Lending Committee and Development Committee. Poppen also currently serves as an Independent Trustee of the 360 Funds Trust, a mutual fund investment trust based in Kansas City, Missouri.

Poppen and his wife Christy, who holds a bachelor's degree in elementary education from Evangel, have four children: Natalie, Andrew, Nathan and Avery. The Poppen family resides in Eden Prairie.



KATE SHILBILSKI

EXCUTIVE VICE PRESIDENT & CHIEF FINANCIAL OFFICER

Kate Shibilski is in her ninth season with the Vikings in 2022 and moved into her current role in 2020. She oversees all of the accounting and finance functions of the team and has played a critical leadership role in the organization's budgeting and financial planning throughout the COVID-19 pandemic. In this role, she is responsible for continued leadership of the Vikings finance and accounting functions, U.S. Bank Stadium operations and works in partnership with the development of Viking Lakes.

Shibilski began her career in public accounting, spending six years at Deloitte & Touche. She spent the next five years with Minnesota's leading technology retailer, Best Buy, where she held various accounting and finance roles. After beginning in the accounting function focused on technical compliance and process development

for strategic initiatives, she transitioned into developing and leading the new standard of financial planning for and performance management of all U.S. retail stores.

A native of North Mankato, Minnesota, Shibilski graduated from the University of St. Thomas in St. Paul. She, her husband Joe, and sons, Jaxton and Rylan, reside in Edina.



TANYA DREESEN
VICE PRESIDENT OF PARTNERSHIP ACTIVATION & SPECIAL PROJECTS



RYAN GRIGSON
SENIOR VICE PRESIDENT OF PLAYER PERSONNEL



BRYAN HARPER
VICE PRESIDENT OF CONTENT & PRODUCTION



CHAD LUNDEEN
VICE PRESIDENT OF OPERATIONS & FACILITIES



CHERYL NYGAARD
VICE PRESIDENT OF INFORMATION TECHNOLOGY



J.P. PAUL
VICE PRESIDENT OF CORPORATE DEVELOPMENT & GUET RELATIONS



BRETT TABER
VICE PRESIDENT OF SOCIAL IMPACT



**DEMITRIUS WASHINGTON**VICE PRESIDENT OF FOOTBALL OPERATIONS



Teenager Nya Sigin was a target of racist video by students at Prior Lake High School in Minnesota. Sigin was invited to the Vikings vs. Steelers Thursday Night Football game on 12/9/21, where she was then surprised with two free Super Bowl LVI tickets by NFL Commissioner Roger Goodell and the Wilf family.

#### 2022 VIKINGS STAFF DIRECTORY (AS OF JULY 20, 2022)

2022 VIKINGS STAFF DIRECTORT	(A3 OF JULY 20, 2022)	
OWNER/CHAIRMANZygi Wilf	PLAYER PERSONNEL/FOOTBALL ADMINISTRATION	
OWNER/VICE CHAIRMANLeonard Wilf	Senior Vice President of Player Personnel Ryan Grigson	
OWNER/PRESIDENT Mark Wilf	VP of Football OperationsDemitrius Washington	
OWNER/EVP-STRATEGIC PLANNING & BUSINESS	Director of Player PersonnelRyan Monnens	
INITIATIVESJonathan Wilf	Assistant Director of Player Personnel Chisom Opara	
OWNER/EXECUTIVE VP-INNOVATION	Senior Personnel ExecutiveJamaal Stephenson	
& STRATEGYSteven Wilf	Director of Pro PersonnelChris Blanco	
OWNERSHIPDaniel Wilf	Director of College ScoutingMike Sholiton	
OWNERSHIPHalle Wilf	Assistant Director of College Scouting Pat Roberts	
OWNERSHIP Stephanie Wilf Kahn	Dir. of Footbll Quantitative Methods/Pro Scout Scott Kuhn	
OWNERSHIP PARTNERS Scott Landis, David Mandelbaum	Pro Scout Imarjaye Albury	
EXECUTIVE STAFF	Pro Scout	
Chief Operating Officer Andrew Miller	College ScoutFrank Acevedo	
General ManagerKwesi Adofo-Mensah	College Scout/Area Kevin McCabe	
EVP & Chief Communications Officer Jeff Anderson	College Scout/AreaBlaine Gramer	
EVP of Public AffairsLester Bagley	National Scout Sean Gustus	
EVP of Real Estate Development & Strategic Projects Don Becker	National ScoutDavid Williams	
EVP of Football OperationsRob Brzezinski	College Scout Jake Essler	
EVP & Chief People and Culture OfficerLara Juras	College Scout/BlestoMitch Johnson-Martin	
EVP & Chief Marketing OfficerMartin Nance	Player Personnel Assistant Caroline DeFelice	
EVP & Chief Legal OfficerKarin Nelsen	Player Personnel Analyst Taylor Brooks	
EVP & Chief Revenue Officer John Penhollow	Scouting AssociateAlex Dale	
EVP & Chief Business Admin. OfficerSteve Poppen	Exec. Director, Football Information Systems Paul Nelson	
EVP & Chief Financial OfficerKate Shibilski	Sr. Manager, Football Information Systems Luke Burson	
	Database Administrator Mike Desplenter	
CONSULTANT	ProgrammerDerek McCormick	
ConsultantBud Grant	Football Quantitative Methods Manager Rex Johnson	
A DIMINISTRATION	Football Quantitative Methods Analyst Chris French	
ADMINISTRATION  Exec. Assistant to EVP & CBAO, EVP & CFOTricia Eppert	Football Operations Man.& Special Asst. to GM & HC Kaitlin Zarecki	
Exec. Assistant to Owners & EVP PATrish Huizinga	Football Data Analyst	
Exec. Assistant to Head CoachMary Redmond	Football Administration CoordinatorEmily Badis Player Personnel ConsultantPaul Wiggin	
Exec. Assistant to EVP & CLO, EVP & CPCO Bev Lindaman	Player Personner ConsultantPaul Wiggin	
	PLAYER DEVELOPMENT	
Exec. Assistant to Communications & VEN Kari Swaggert	PLAYER DEVELOPMENT	
Exec. Assistant to Communications & VEN Kari Swaggert Exec. Assistant to Sales & MarketingGinger Wassman	PLAYER DEVELOPMENT  Executive Director of Player DevelopmentLes Pico	
Exec. Assistant to Sales & MarketingGinger Wassman  COACHING STAFF		
Exec. Assistant to Sales & MarketingGinger Wassman  COACHING STAFF  Head CoachKevin O'Connell	Executive Director of Player DevelopmentLes Pico	
Exec. Assistant to Sales & MarketingGinger Wassman  COACHING STAFF  Head Coach	EQUIPMENT Equipment Manager Dennis Ryan Assistant Equipment Manager	
Exec. Assistant to Sales & MarketingGinger Wassman  COACHING STAFF  Head Coach	Executive Director of Player DevelopmentLes Pico  EQUIPMENT Equipment Manager	
Exec. Assistant to Sales & MarketingGinger Wassman  COACHING STAFF  Head Coach	EQUIPMENT Equipment Manager	
Exec. Assistant to Sales & MarketingGinger Wassman  COACHING STAFF  Head Coach	EQUIPMENT Equipment Manager	
Exec. Assistant to Sales & MarketingGinger Wassman  COACHING STAFF  Head Coach	EQUIPMENT Equipment Manager	
Exec. Assistant to Sales & MarketingGinger Wassman  COACHING STAFF Head Coach	EQUIPMENT Equipment Manager	
Exec. Assistant to Sales & MarketingGinger Wassman  COACHING STAFF  Head Coach	EXECUTIVE Director of Player DevelopmentLes Pico  EQUIPMENT Equipment Manager	
Exec. Assistant to Sales & MarketingGinger Wassman  COACHING STAFF Head Coach	EXECUTIVE Director of Player DevelopmentLes Pico  EQUIPMENT Equipment Manager	
Exec. Assistant to Sales & MarketingGinger Wassman  COACHING STAFF  Head Coach	EQUIPMENT Equipment Manager	
Exec. Assistant to Sales & MarketingGinger Wassman  COACHING STAFF Head Coach	EXECUTIVE Director of Player DevelopmentLes Pico  EQUIPMENT Equipment Manager	
Exec. Assistant to Sales & MarketingGinger Wassman  COACHING STAFF Head Coach	EXECUTIVE DIRECTOR OF Player Development	
Exec. Assistant to Sales & MarketingGinger Wassman  COACHING STAFF Head Coach	EXECUTIVE Director of Player DevelopmentLes Pico  EQUIPMENT Equipment Manager	
Exec. Assistant to Sales & MarketingGinger Wassman  COACHING STAFF Head Coach	EQUIPMENT Equipment Manager	
Exec. Assistant to Sales & MarketingGinger Wassman  COACHING STAFF Head Coach	EQUIPMENT Equipment Manager	
Exec. Assistant to Sales & MarketingGinger Wassman  COACHING STAFF Head Coach	EQUIPMENT  Equipment Manager	
COACHING STAFF Head Coach	EQUIPMENT Equipment Manager	
Exec. Assistant to Sales & MarketingGinger Wassman  COACHING STAFF Head Coach	EQUIPMENT Equipment Manager	
Exec. Assistant to Sales & MarketingGinger Wassman  COACHING STAFF Head Coach	EQUIPMENT  Equipment Manager	
Exec. Assistant to Sales & MarketingGinger Wassman  COACHING STAFF Head Coach	EQUIPMENT Equipment Manager	
Exec. Assistant to Sales & MarketingGinger Wassman  COACHING STAFF Head Coach	EQUIPMENT Equipment Manager	
Exec. Assistant to Sales & MarketingGinger Wassman  COACHING STAFF Head Coach	EQUIPMENT Equipment Manager	
Exec. Assistant to Sales & MarketingGinger Wassman  COACHING STAFF Head Coach	EQUIPMENT  Equipment Manager	
Exec. Assistant to Sales & MarketingGinger Wassman  COACHING STAFF Head Coach	EQUIPMENT  Equipment Manager	
Exec. Assistant to Sales & MarketingGinger Wassman  COACHING STAFF Head Coach	EQUIPMENT Equipment Manager	
Exec. Assistant to Sales & MarketingGinger Wassman  COACHING STAFF Head Coach	EQUIPMENT Equipment Manager	
Exec. Assistant to Sales & MarketingGinger Wassman  COACHING STAFF Head Coach	EQUIPMENT Equipment Manager	
Exec. Assistant to Sales & MarketingGinger Wassman  COACHING STAFF Head Coach	EQUIPMENT Equipment Manager	
Exec. Assistant to Sales & MarketingGinger Wassman  COACHING STAFF Head Coach	EQUIPMENT Equipment Manager	

Director of Security and Safety Dave Korus	Digital & Social Content CoordinatorKim Ippolito
Security Manager Eugene Byrd	Team PhotographerAndy Kenutis
Director, Team Operations Paul Martin	Alli RuscoPhoto
Director of FacilitiesJustin Miner	Social Content ProducerAlex Wehrli
Team Operations Manager Chuck Petersen	Game & Event Entertainment CoordinatorTom Avitzur
Team Operations Coordinator Milan Burgess Turf Manager Grant Davisson	VEN Technical SpecialistPaige Jaeger
Turf Assistant	Digital Marketing & Media Associate Kelsey Duncan Lifestyle Content Associate Maleah Pearson
Turf Technician	Internal Content AssociatePatrick Catezone
Turf TechnicianKyle Larson	Social Marketing & Media Associate Grant Anschuetz
Turf TechnicianSao Sypaseuth	Feature Content AssociateAvneet Gill
Senior Manage of FacilitiesNick Miller	Seasonal PhotographerKayla Plummer
Building Maintenance Technician	Seasonal Filotographer
Building Maintenance TechnicianNathan Wakely	PARTNERSHIPS ACTIVATION AND EVENTS
Facilities Assistant	VP of Partnership Activation & Events Tanya Dreesen
Office Shipping & Delivery CoordinatorJesse Johnson	Director, Partnership ActivationKatrina Jaeger
Facilities Services AssistantAnnika Olson	Senior Manager, Partnership ActivationKatie Pluff
Team Operations AssociateBrian Jenkins Johnson	Manager, Partnership ActivationErika Frid
	Partnership Activation Senior Manager Nate Swenson
LEGAL	Partnership Activation ManagerJessica Jones
Deputy General Counsel Ashley Engels	Manager, Partner Experience & Special Projects Jordan Ramsey
Associate Counsel Ebony Harris	Partnerships Strategy & Activation Coordinator Kristin Mathis
ParalegalMelissa Quinn	Partnerships Strategy & Activation CoordinatorRachel
-	Timmerman
MARKETING	Partnership Activation AssociateBrody Watson
Sr. Dir. of Brand Creative and Project Management Erin Swartz	Director, Events & Hospitality Amy Anthony
Creative Director - Brand & Design Alicia Dreyer	Senior Manager, Events C.J. Rugh
Design Manager Taylar Sievert	Events Coordinator Haley Hiljus
Art ManagerJackie Ramacher	Special Events AssociateVanessa Thraen
Graphic Designer Elizabeth Bazany	
Advertising & Creative StrategistChristine Hastings	REVENUE
Design & Content Creator Adam Boehmer	Senior Director, Corporate Partnership Sales Nick Maurer
Archive Manager Jessica Faucher	Director, Premium SalesKathleen Coyle
Project Manager Caitlin Tanzer	Senior Manager, Corporate Partnership Sales. Doug Melnyk
Project Manager Amy Werdine	Senior Manager, Corporate Partnership Sales Glenn Isralsky
Director, Experiential & Youth Marketing .Brandon Clemens	Manager, Corporate Partnership SalesMcKenzie Gernes
Manager, Experential & Youth Marketing Alyssa Henke	Senior Manager, Premium Sales Sara Ebert
Experiential & Youth Marketing CoordinatorKurtis Cooper	Manager, Premium Sales Kara Kawakami
MVC Head CoachNikki Kill	Director, Ticket Sales & ServiceCharlie Boeckenheuer
MVC Assistant Coach & Coordinator Karen Storkamp	Senior Manager, Ticket Operations
Graphic Design AssociateAshley Harris Graphic Design Associate Max Kolb	Manager, Group Ticket Sales & Special Projects Travis Hamre
Youth Marketing Associate	Manager, Group Ticket & Premium Sales Steve Reed
Touth Marketing Associate Maduy Swalli	Manager, Ticket OperationsTessa Carter
VIKINGS ENTERTAINMENT NETWORK	Manager, Season Ticket & SBL Sales Stuart Morrow
Vice President of Content & Production Bryan Harper	Coordinator, Ticket OperationsBrian Baudreau
Senior Director, Entertainment MarketingGreg Bostrom	Manager, Ticket Service
Director, BroadcastingSkip Krueger	Revenue AssociateSam Eustice
Director, Production OperationsAllan Wertheimer	Revenue Associate
Sr. Manager, Digital Marketing and Media Ryan Cardinal	Revenue Associatelan O'Grady
Senior EditorCraig Peters	Revenue Associatelacob Vincent
Senior Manager, Content Strategy Candice Anderson	,
Staff Writer/EditorLindsey Young	CORPORATE DEVELOPMENT AND GUEST EXPERIENCE
Senior Manager/Social MediaZach Royse	VP, Corporate Development & Guest Experience J.P. Paul
Manager, Social Strategy & Business Impact Laney Austin	Director, Premium Seating ServicesMike Leddy
Senior Manager, Motion Graphics Jay Nelson	Guest Experience CoordinatorAlyssa Erdman
Motion Graphics Specialist Arthur Kuh	Premium Services CoordinatorBruna Freitas
Broadcast Engineer Ryan McCarthy	Premium Services Associate Madison Bremer
Technical ProducerJesse Marquette	Guest Experience AssociateTaylor Clements
Studio Operations ManagerJordan Struck	
Senior Producer Mike Huiras	BUSINESS ANALYTICS & INSIGHTS
Senior Producer, Original ContentNate Vaughn	Director of Business StrategyGenette Sekse Amar
ProducerAlex Miller	Director of Business AnalyticsKendall Peters
ProducerRyan O'Neill	Manager, Business Strategy Jen Tomashek
ProducerChristian Rangel	Business Analytics & Strategy Project Mgr Meaghan Fors
On-Air Talent/Associate ProducerGabe Henderson	Data Solutions Architect Madison Koch
On-Air Talent/Associate Producer Tatum Everett	Data Analyst Hannah Dick

CRM & Insights Manager
ACCOUNTING AND FINANCE  Controller (Sr. Director)
SOCIAL IMPACT  Vice President - Social Impact
HUMAN RESOURCES Sr. Dir. of Diversity, Equity and InclusionAnne Doepner Director of People & CultureAnita Adjei-Wiafe Manager, People & CultureMolly Stewart People & Culture AssociateElena Velez
INFORMATION TECHNOLOGY  VP of Information Technology
COMMUNICATIONS  Director, Communications



FOLLOW THE LIGHTS TO WIN AT MINNESOTA'S PREMIER RESORT DESTINATION.

Cheer for that jackpot and double down for 21. Grab some game day burgers and brews, or treat yourself to steak and lobster. Stay up late and wake up smiling in your luxurious hotel room. Hit the championship links, or see the stars onstage. It's your time to play, so do it your way at Mystic Lake. Open 24/7, just minutes from Minneapolis and St. Paul.

CASINO · RESORT · DINING · GOLF



MyStic Like

PROUD PARTNER OF THE MINNESOTA VIKINGS

MYSTICLAKE.COM

OWNED & OPERATED BY THE SHAKOPEE MDEWAKANTON SIOUX COMMUNITY

© 2022 SMSC Gaming Enterprise

2022 MINNESOTA VIKINGS

# COACHES





#### **KEVIN O'CONNELL**

HEAD COACH

NFL HEAD COACH: First season

**OVERALL NFL EXPERIENCE:** 12th season (8 coaching, 4 playing)

COACHING EXPERIENCE: Eighth season



The Minnesota Vikings named Kevin O'Connell as the 10th head coach in franchise history on Feb. 16, 2022. Coming off a Super Bowl LVI victory over the Cincinnati Bengals, O'Connell joins the Vikings after serving as the offensive coordinator for the Los Angeles Rams the past two seasons.

O'Connell, who led the Rams to finish ninth in total offense (372.1 yards per game) this season, helped his unit rank second in plays of 50-plus yards (10), fourth in yards per play (5.98) and eighth in offensive touchdowns (51) in 2021. Under the guidance of O'Connell, Rams QB Matthew Stafford and WR Cooper Kupp both had career years in 2021. Stafford set the single-season team record for passing yards (4,886) and tied Kurt Warner from his 1999 MVP season for the most passing touchdowns in a season by a Rams quarterback with 41, while also winning his first playoff game in his 13th season in the NFL. Kupp, who was named 2021 NFL Offensive Player of the Year by The Associated Press and Super Bowl LVI MVP, had one of the best receiving seasons in NFL history, leading the NFL in receptions (145), receiving yards (1,947) and receiving touchdowns (16), earning AP First-Team All-Pro and Pro Bowl honors.

During the 2021 season, O'Connell's Ione season with Stafford, the signal caller threw for the third-most passing yards (4,886) and second-most touchdowns (41) in the NFL, all while achieving his career-best 102.9 passer rating (in seasons with more than eight starts), the sixth-best in the NFL. Kupp's wide receiver Triple Crown in 2021, which he won after leading the NFL in receptions (145), receiving yards (1,947) and touchdowns (16), joined him with WR Jerry Rice (San Francisco 49ers, 1990), WR Sterling Sharpe (Green Bay Packers, 1992) and WR Steve Smith (Carolina Panthers, 2005) as the only players since the 1970 merger to achieve this feat. Kupp's 145 receptions and 1,947 receiving yards both ranked as the second-highest single-season totals in NFL history, trailing only Michael Thomas's 149 receptions in 2019 and Calvin Johnson's 1,964 receiving yards in 2012.

O'Connell was instrumental in aiding mid-season free agent signee WR Odell Beckham, Jr., to five receiving touchdowns in eight games played with the team, the most since his 2018 season with the New York Giants. O'Connell also helped the Rams offense tie for seventh in scoring offense (27.1 points per game) and score on 45.9% of their offensive drives, which ranked third in the NFL behind the Kansas City Chiefs (48.2) and New England Patriots (48.0).

The 2020 Rams offense featured the 10th-ranked rushing attack, posting 126.1 yards per game on the ground, behind two 600-plus rushing seasons from RB Cam Akers and RB Darrell

#### WHAT'S KUPP?

Under O'Connell, WR Cooper Kupp had one of the best seasons by a wide receiver in NFL History. (145 rec., 1,947 yards, 16 TDs)

- NFL Receiving Triple Crown Winner
- Offensive Player of the Year Super Bowl MVP

Kupp is the only receiver in NFL history to accomplish this in a single season. WR Jerry Rice is the only other receiver to do this in a career, completing this in a six-year span (1985-1990).

Henderson. Anchored by T Andrew Whitworth, the oldest offensive lineman in the NFL, the Rams offensive line only allowed 56 sacks in the two years O'Connell was in Los Angeles, which was good for the seventh-fewest among NFL clubs. The offensive line's sack rate, 4.5%, was the fifth-lowest in the NFL over the past two years. In addition to helping QB Jared Goff to his fourth consecutive season with at least 3,800 passing yards and 20 touchdowns in 2020, O'Connell prepared QB John Wolford for a win-and-in game against the Arizona Cardinals in Week 17, helping him pass for 231 yards and rush for 56 more in his NFL debut, while leading the Rams to a 18-7 victory and a playoff berth.

Under O'Connell, Rams quarterbacks have thrown for 1,517 passing yards (third in NFL), 11 touchdowns (fourth in NFL) and a 106.4 passer rating in playoff games (second in NFL). He recently coached Stafford to a Super Bowl win, helping him post a 4-0 record in the postseason and 108.3 passer rating, which trailed only QB Josh Allen and QB Patrick Mahomes. Furthermore, the Rams' 1,186 passing yards in the 2021 playoffs were the most in NFL history, surpassing the 2011 New York Giants (1,144). O'Connell helped Kupp (478) and Beckham, Jr., (288) post a combined 766 receiving yards in the playoffs, the most be any wide receiver duo this postseason.

Prior to joining the Rams, O'Connell worked in Washington, serving as the quarterbacks coach in 2017-18 and the offensive coordinator in 2019. O'Connell coached QB Kirk Cousins in 2017, helping him throw for more than 4,000 yards and 27 touchdowns, and record a career-high 342 rushing yards and a league-leading four game-winning drives. Cousins' 4,093 passing yards marked his third-consecutive 4,000-yard passing season, helping him become the 11th quarterback in NFL history to accomplish this feat. During the 2018 season, O'Connell was tasked with getting three different quarterbacks (Josh Johnson, Colt McCoy and Mark Sanchez) up to speed following a devastating injury to starting QB Alex Smith.

In 2019, O'Connell helped guide rookie WR Terry McLaurin to 58 receptions, 919 receiving yards and seven touchdowns, the second-most receptions and third-most receiving yards and touchdowns among rookies in franchise history. O'Connell oversaw the production of three quarterbacks in 2019, specifically rookie QB Dwayne Haskins, Jr. Once Haskins, Jr., became the full-time starter in Week 9, he passed for 1,225 yards, seven touchdowns, three interceptions and an 85.5 passer rating. O'Connell also helped Vikings all-time leading rusher Adrian Peterson eclipse 1,000 scrimmage yards (1,040) at the age of 34.

Since O'Connell became an offensive coordinator in 2019, he has coached one Super Bowl MVP (Kupp), two Pro Bowlers (G Brandon Scherff and Kupp), one All-Pro (Kupp) and one PFWA All-Rookie Team member (McLaurin).

O'Connell worked on special projects with the San Francisco 49ers in 2016, where he overlapped with Vikings General Manager Kwesi Adofo-Mensah. Prior to his one year in San Francisco, O'Connell was the quarterbacks coach in Cleveland during the 2015 season, assisting QB Josh McCown to becoming the only player in team history to throw for 300 or more passing yards in three consecutive games. McCown also broke the single-game passing record in 2015, throwing for 457 yards against the Baltimore Rayens.

As a player, O'Connell was drafted in the third round (94th pick) of the 2008 NFL Draft by the New England Patriots out of San Diego State. He played one season for the Patriots behind QB Matt Cassel following a season-ending injury to QB Tom Brady. During the 2009 preseason, O'Connell was claimed by the Detroit Lions and was then later traded to the New York Jets for a seventh-round pick. Before his NFL career ended in 2012, O'Connell spent time with the Miami Dolphins, a second-stint with the Jets and the San Diego Chargers.

As a four-year captain at San Diego State, O'Connell finished his career after appearing in 40 games while ranking third in completions (664), fourth in passing yards (7,689) and fifth in passing touchdowns (46) in school history. The Carlsbad, California, native and his wife, Leah, have two sons, Kaden and Kolten, and a daughter, Quinn. O'Connell's father, Bill, was a longtime FBI agent, and his mother, Suzanne had a career as an educator. O'Connell has an older sister, Kelley, who is an attorney.

#### O'CONNELL'S BACKGROUND

#### Player (QB)

2004-07	. San Diego State
2008	. New England Patriots
2009	. Detroit Lions*
2009-10	. New York Jets
2011	. Miami Dolphins*
2011	. New York Jets
2012	. San Diego Chargers*

\*Offseason or practice squad member

#### Coach

2015Quarterbacks // Cleveland Browns
2016Special Projects // San Francisco 49ers
2017-18Quarterbacks // Washington Commanders
2019 Offensive Coordinator // Washington Commanders
2020-21Offensive Coordinator // Los Angeles Rams
2022Head Coach // Minnesota Vikings

#### O'CONNELL'S YEAR-BY-YEAR (PLAYER & COACH)

Year Team W LPlayoff Appearance
Player (QB)
2008 New England11 5
2009 Detroit Lions*
2009 New York Jets 97 AFC Championship
2010 New York Jets115AFC Championship
2011 Miami*
2011 New York Jets 88
2012 San Diego Chargers*
Coach
2015 Cleveland 3 13
2016 San Francisco 2 14
2017 Washington 7 9
2018 Washington 7 9
2019 Washington 3 13
2020 Los Angeles10 6 Divisional Round
2021 Los Angeles125 Super Bowl LVI
Champions

\*Offseason or practice squad member

#### STAFFORD PAIRED WITH O'CONNELL

Under the guidance of Kevin O'Connell, QB Matthew Stafford was able to put together one of the best seasons of his career, specifically in the fourth quarter. Stafford owned a 126.4 passer rating in 2021, the highest of his career and 37.9 points higher than his career average.

#### 2021 FOURTH OUARTER PASSER RATING

RK	PLAYER	PASSER RATING
1	Matthew Stafford	126.4
2.	Josh Allen	117.7
3.	Patrick Mahomes	115.0

#### ALL-TIME FOURTH OUARTER PASSER RATING (MIN. 100 ATT.

ALL-TIME FUUKTH QUAKTEK PASSEK KATING (MIN. 100 ATT.)	
PLAYER	.PASSER RATING
Russell Wilson, 2017	134.1
Matthew Stafford, 2021	126.4
Deshaun Watson, 2020	124.4
	PLAYERRussell Wilson, 2017

#### 2021 FOURTH OUARTER PASSING TOUCHDOWNS

	PLAYER	PASSING TOUCHDOWNS
1	Justin Herbert	14
2t	Matthew Stafford	12
2t	Ben Roethlisberger	12

#### **2021 FOURTH QUARTER INTERCEPTIONS**

11

1t

1t

K	PLAYERINTERCE	PTIONS
t	Matthew Stafford	0
t	Aaron Rodgers	0
	losh Allen	
	lalen Hurts	

#### 2021 FOURTH OUARTER COMPLETIONS PERCENTAGE

RK	PLAYER	. COMPLETION %
1	Matthew Stafford	71.6%
2	Josh Allen	71.1%
3	Derek Carr	70.7%



AP/Mark J. Terrill



O'Connell was on the Jets practice squad during the 2009 and 2010 AFC Championship runs.



#### **MATT DANIELS**

SPECIAL TEAMS COORDINATOR

OVERALL NFL EXPERIENCE: Seventh season (5 coaching, 2 accrued playing)

**COACHING EXPERIENCE:** Sixth season VIKINGS EXPERIENCE: First season

Matt Daniels enters his fifth season coaching in the NFL and first with the Vikings as special teams coordinator, after spending the past two seasons as the assistant special teams coach for the Dallas Cowboys. He brings six total seasons of coaching experience and eight years of playing experience, both collegiately and professionally, to Head Coach Kevin O'Connell's staff.

In 2021, Dallas' special teams unit, led by John Fassel and assisted by Daniels, finished in the top five for a consecutive year in kick return average (24.8). With Daniels' assistance, K Greg Zuerlein made 29 field goals, tying for the ninth-most in the NFL, on 35 attempts for a success rate of 82.9%. P Bryan Anger averaged 48.4 yards per punt, tying for fourth and ultimately earning him his first Pro Bowl honor. The special teams unit led the league in most special teams touchdowns, two of which were blocked punts and one where RB Tony Pollard returned a kick for 100 yards for a touchdown against Las Vegas in Week 12, the first return for a touchdown in his career.

Following the 2021 season, Rick Gosselin ranked the Dallas special teams sixth overall, averaging fifth in kick returns (24.8) and fourth (48.4) in punting.

In Daniels' first season in Dallas in 2020 the team saw instant upgrades in the special teams rankings. Dallas jumped from last in the league in kick return average (16.3) in 2019 to third (26.1) in 2020 and from 26th (5.7) in punt return average in 2019 to 13th (9.1) in 2020.

Pollard, Dallas' primary kick returner, finished fourth in the NFL with 766 kick return yards on 32 kickoffs - both career-highs. Fassel and Daniels also brought over a familiar face at kicker in 2020, as former Ram Greg Zuerlein's 34 made field goals were third-most in the NFL and tied Richie Cunningham (1997) for the most made field goals in a single season in Cowboys history. Zuerlein also tallied 135 points - tied for the second-most in a single season in club history.

Daniels and Fassel deployed one of the most aggressive and creative special teams groups with the Rams in recent years, and from 2018-19 they had the most fake kicks (eight), recorded six punt returns of 20-plus yards and finished second in the league in net punting average (43.0) in 2018. Also in 2018, LB Cory Littleton was named to the Pro Bowl as the special teams player for the NFC after blocking two punts and deflecting another.

Daniels joined the Rams after a four-year stint as a player in the NFL and a one-year graduate assistantship at the University of Colorado in 2017. He played in seven games over the course of his four-year NFL career for the St. Louis Rams (six) and San Diego Chargers (one). He also spent time on the practice squads for Jacksonville and the Chargers.

Collegiately, Daniels earned first-team All-ACC and second-team All-America honors as a senior at safety, leading Duke in tackles (126). In his final season as a Blue Devil, he finished second in the balloting for ACC Defensive Player of the Year accolades. Daniels played in 46 career games at Duke and compiled totals of 324 tackles, 13.0 tackles for loss, four interceptions, seven forced fumbles, three fumble recoveries and 27 pass breakups. He was

named a team captain for the 2011 season.

As a prep at Fayette County High School in Fayetteville, Ga., Daniels was a three-time all-region pick and two-time allcounty choice. Additionally, he was named Fayette County's Offensive and Defensive Player of the Year as both a junior and senior, setting the school single-game rushing record with 348 yards on 18 carries. Daniels also participated in track and field at Fayetteville and was honored with the Watkins Award, an honor presented annually to the top African-American high school student-athlete in the country.

Daniels holds a degree in public policy studies with a minor in markets & management studies from Duke. He and his wife, Tiffany, have a daughter, Yara.

#### DANIELS' BACKGROUND

Player (S)
------------

2008-11 ..... Duke

2012-14..... St. Louis Rams

2014 ...... Jacksonville Jaguars 2015 ..... San Diego Chargers

#### Coach

2017 Graduate Assistant (Defense) // University of Colorado
2018-19 Asst. Special Teams // Los Angeles Rams
2020-21 Asst. Special Teams // Dallas Cowboys
2022Special Teams Coordinator // Minnesota Vikings

#### ALL-PRO/PRO BOWLERS WITH DANIELS

ALL PRO	
PLAYER	YEAR
P Brvan Anger	2021 (2nd

PRO BOWL	
PLAYER	YEAR
P Bryan Anger	2021



Daniels played four seasons in the NFL, two with the St. Louis Rams, one on the Jacksonville Jaguars practice squad and another with the San Diego Chargers.



#### **ED DONATELL**

DEFENSIVE COORDINATOR

OVERALL NFL EXPERIENCE: 32nd season
COACHING EXPERIENCE: 43rd season
VIKINGS EXPERIENCE: First season

Ed Donatell enters his first season with the Minnesota Vikings as defensive coordinator after spending the past three seasons as defensive coordinator for the Denver Broncos (2019-21). The veteran defensive coach brings 31 seasons of NFL experience to Head Coach Kevin O'Connell's staff.

In his 31 seasons in the NFL, Donatell has helped coach teams to 13 playoff appearances and three Super Bowl berths. He was part of the Denver's back-to-back Super Bowl championships during the 1997 (XXXII) and 1998 (XXXIII) seasons, serving as the defensive backs coach from 1995-99. Donatell has helped send 21 players to the Pro Bowl and six players earn All-Pro.

He has worked as a defensive coordinator four separate times - the Denver Broncos (2019-21), University of Washington (2008), Atlanta Falcons (2004-06) and the Green Bay Packers (2000-03).

In the past two seasons with Denver, Donatell helped the club become the first team since red zone statistics began being tracked in 1995 to lead the league in red zone defense in consecutive yeras (43.9% on 47-of-107 attempts). In 2020, he helped OLB Bradley Chubb and S Justin Simmons to their first Pro Bowl honors. Simmons recorded a career-high five interceptions that season and 96 total tackles, while Chubb, who missed most of the 2019 season battling a knee injury, tallied 7.5 sacks.

His first season as defensive coordinator for the Broncos was in 2019, where he helped the defense finish 10th in scoring defense (19.8 ppg) and 12th in total defense (337.0 ypg). OLB Von Miller was named to his eighth Pro Bowl, while Simmons earned his first All-Pro (Second Team) honor. He was one of just four players to record at least 90 tackles and four interceptions. Simmons, along with veteran defensive backs Kareem Jackson and Chris Harris, Jr., led a defensive backfield that allowed the 11th-fewest passing yards (225.6 ypg) in the league.

Prior to returning to Denver as the defensive coordinator, Donatell served as the defensive backs coach, helping his secondaries to a top-seven ranking against the pass in each of



Donatell has coached three Pro Football Hall of Fame members and is pictured with Brian Dawkins at his ceremony in 2018.

the seven seasons, while leading the NFL in interceptions twice (2014, 2018) during that span. Chicago's 75 big passing plays (20+ vards) allowed from 2017-18 were the fewest in the NFL.

The Bears' secondary in 2018 helped the defense rank among the NFL's best in numerous categories, including scoring defense (17.7 ppg – 1st), total defense (299.7 ypg – 3rd), pass defense (219.7 ypg – 7th), yards per play (4.8 – 1st), opponent quarterback rating (72.9 – 1st), interceptions (27 – 1st) and third-down defense (34.2 ypg – 4th). The NFC North Champions featured a pair of First-Team Associated Press All-Pro selections on the back end in CB Kyle Fuller and S Eddie Jackson.

As defensive backs coach for San Francisco from 2011-14, Donatell helped the 49ers rank sixth against the pass (218.2 ypg) while tying for the second-most interceptions (78) in the NFL. The 49ers' Pro Bowl defensive backs – CB Carlos Rogers (2011) as well as safeties Dashon Goldson (2011-12), Donte Whitner (2012), Eric Reid (2013) and Antoine Bethea (2014) – were instrumental in limiting opponents to the second-worst quarterback rating (76.8) during that four-year span. Donatell and General Manager Kwesi Adofo-Mensah overlapped with the 49ers when Adofo-Mensah worked in the 49ers research and development department.

Before joining the 49ers, Donatell spent two seasons (2009-10) with the Broncos, coaching a secondary that included Pro Football Hall of Famer CB Champ Bailey and S Brian Dawkins. In 2009, Denver finished third in the NFL against the pass (186.3 ypg) as Bailey and Dawkins both represented the Broncos in the Pro Bowl.

Before working as the University of Washington's defensive coordinator in 2008 and as a special assistant for the New York Jets in 2007, Donatell was the Falcons' defensive coordinator from 2004-06. Atlanta's defense was one of the NFL's best in sacks and third-down percentage during that three-year period, and it featured four players who earned a total of six Pro Bowl selections.

Donatell spent four seasons as Green Bay's defensive coordinator from 2000-03, helping the Packers record an NFL-best 116 takeaways from 2001-03. Green Bay advanced to the playoffs during each of those three seasons, including the 2001 and 2002 campaigns. Green Bay won the NFC North in 2002. Donatell was part of Denver's back-to-back Super Bowl championships during the 1997 (XXXIII) and 1998 (XXXIII) seasons while serving as its defensive backs coach from 1995-99.

The Broncos were seventh in the league in both passing yards per game (199.6) and passing yards per attempt (6.5) allowed en route to earning three playoff berths during Donatell's time on staff. Pro Football Hall of Fame safety Steve Atwater was named to the Pro Bowl three times (1995-96, 1998) under Donatell, and safety Tyrone Braxton was named to the Pro Bowl once (1996) with Donatell as his position coach. The Broncos ranked among the league's top 10 clubs against the pass in four of Donatell's five seasons as defensive backs coach, including during three consecutive years from 1995-97. Donatell worked as the Jets'

defensive backs coach from 1990-94, instructing Pro Football Hall of Fame safety Ronnie Lott during his final two professional seasons.

The Stow, Ohio, native was an all-conference defensive back, team captain and four-year letterwinner at Glenville State University in West Virginia, where he received his bachelor's degree in physical education before going on to earn his master's in administration from Kent State in 1981, where he got his start as a coach. He and his wife, Shari, have a daughter, Brenna, and two sons who are also football coaches - Tom (Assistant Secondary, Los Angeles Chargers) and Steve (Quality Control -Defense, Minnesota Vikings).

#### **DONATELL'S BACKGROUND**

Loacn
1979-8

1979-80	. Graduate Assistant // Kent State
1981-82	. Graduate Assistant // University of Washington
1983-85	. Defensive Backs // University of Pacific
1986-88	. Defensive Backs // University of Idaho
1989	. Defensive Backs // Cal State Fullerton
1990-94	. Defensive Backs // New York Jets
1995-99	. Defensive Backs // Denver Broncos
2000-03	. Defensive Coordinator // Green Bay Packers
2004-06	. Defensive Coordinator // Atlanta Falcons
2007	. Special Assistant // New York Jets
2008	. Defensive Coordinator // University of Washingto
2009-10	. Secondary // Denver Broncos
2011-14	. Defensive Backs // San Francisco 49ers
2015-18	. Defensive Backs // Chicago Bears
2019-21	. Defensive Coordinator // Denver Broncos
2022	. Defensive Coordinator // Minnesota Vikings

#### ALL-PRO/PRO BOWLERS WITH DONATELL

#### ALL-PRO

PLAYER	YEAR(S)
LB Keith Brooking	2004
DT Roderick Coleman	2005
CB Kyle Fuller	2018
S Dashon Goldson	2012
S Eddie Jackson	2018
CR Carlos Rogers	2011

#### PRO BOWL

FRO DOWE	
PLAYER	YEAR(S)
S Steve Atwater	1995-96, 1998
CB Champ Bailey	2009-10
S Antoine Bethea	2014
S Tyrone Braxton	1996
LB Keith Brooking	2004-05
OLB Bradley Chubb	2020
DT Roderick Coleman	2005
S Brian Dawkins	2009
CB Kyle Fuller	2018
DE Kabeer Gbaja-Biamila	2003
S Dashon Goldson	2011-12
CB DeAngelo Hall	2005-06
S Eddie Jackson	2018
DE Patrick Kerney	2004
OLB Von Miller	2019
S Eric Reid	2013
CB Carlos Rogers	2011
CB Allen Rossum	2004
S Darren Sharper	2000, 2002
S Justin Simmons	2020
S Donte Whitner	2012

#### KRAUSE'S INTERCEPTION RECORD REMAINS UNTOUCHABLE

Vikings Legend Paul Krause set the NFL's career interception record with his 81st in 1979, a mark that has not been in jeopardy over the past four decades. The most recent player to get close was fellow Pro Football Hall of Famer Charles Woodson, who notched 65 career picks before his retirement following the 2015 season. A pair of current Vikings are among the active interception leaders with Harrison Smith and Patrick Peterson both notching 29 INTs in their careers.

#### **NFL CAREER INTERCEPTION LEADERS**

PLAYER	INTs	YEARS
Paul Krause	81	1964-79
Emlen Tunnell	79	1948-61
Rod Woodson	71	1987-03
Night Train Lane	68	1952-65
Ken Riley	65	1969-83
Charles Woodson	65	1998-15

#### **NFL ACTIVE INTERCEPTION LEADERS**

PLAYERII	NTs	YEARS
Richard Sherman 3	37	2011-21
Jonathan Joseph 3	12	2006-20
Marcus Peters 3	11	2015-20
Devin McCourty 3	11	2010-21
Earl Thomas 3	10	2010-19
Eric Weddle2	29	2007-21
Joe Haden 2	29	2010-21
Patrick Peterson 2	19	2011-21
Harrison Smith 2	29	2012-21





#### **MIKE PETTINE**

ASSISTANT HEAD COACH

OVERALL NFL EXPERIENCE: 20th season
COACHING EXPERIENCE: 29th season
VIKINGS EXPERIENCE: First season

Mike Pettine (PETT-in), having worked with Head Coach Kevin O'Connell twice in his career - once when O'Connell was a player with the New York Jets and once when they both coached at Cleveland - enters his first season with the Minnesota Vikings as the assistant head coach and 20th overall in the NFL. Pettine, who spent the 2021 season as the senior defensive assistant for the Chicago Bears, brings 28 seasons of overall coaching experience to the staff, stemming in the high school, collegiate and professional ranks.

In 2021, Pettine helped get the Chicago defense back to the top 10 in total defense, finishing the season as the sixth-ranked unit, allowing only 316.7 yards per game. Under Pettine's guidance, pass rusher Robert Quinn finished second in sacks (18.5) and Roquan Smith finished fifth in the league in total tackles (163). Chicago's defense also recorded 49 sacks on the season, the fourth-most in the league.

In his final season in Green Bay, Pettine helped the Packers to the NFC Championship Game, leading a defense that ranked No. 7 in the NFL in passing yards allowed (221.2) and No. 9 in total yards allowed (334.0) in 2020. The Packers also ranked third in fewest plays allowed of 20+ yards, eighth in red zone scoring efficiency (57.7%) and tied for 10th in sacks (41). Following the season, edge rusher Za'Darius Smith and cornerback Jaire Alexander were named Second-Team All-Pro by *The Associated Press*.

In 2019, Pettine guided a defense that ranked No. 9 in points allowed (19.6 ppg), the first time the Packers had finished in the top 10 in the NFL in the category since 2010. It marked Green Bay's biggest one-year improvement in scoring defense (5.4-point decrease from 2018) since 1996 (13.1 ppg after allowing 19.6 ppg in 1995). Green Bay also ranked in the top 10 in the league in interceptions (17, tied-third), takeaways (25, tied-seventh) and opponent passer rating (81.1, sixth) in 2019. The 2019 Packers were one of only five teams in the NFL to allow fewer than 20 points per game and post 40-plus sacks and 25-plus takeaways. Green Bay's defense featured the first duo in team history (since 1982) to post 12-plus sacks each in the same season in LBs Za'Darius Smith (career-high 13.5) and Preston Smith (career-best 12.0).

In his first season with the Packers in 2018, Pettine led a defense that was tied for No. 8 in the league in sacks (44), the most by Green Bay since it posted the same number in 2013. Green Bay's defense featured 16 different players with at least a half-sack that season, the second most in team history (since 1982) behind only the 1987 campaign (strike season) in which 17 players registered a half-sack or more. Pettine guided the Packers to a No. 12 ranking in pass defense (234.5 yards per game) after the team finished No. 23 in the category in 2017. Green Bay's defense also improved to No. 9 in the league in three-and-out percentage (21.9) after checking in at No. 26 in the category in 2017 and No. 8 in the NFL in opponent red-zone scoring percentage (83.9) after ranking No. 32 in '17.

In his first season as Cleveland's head coach in 2014, Pettine led the Browns to their most victories (seven) since 2007 as they led the league in opponent passer rating (74.1) and opponent

completion percentage (57.1) and ranked No. 2 in interceptions (21). The Browns engineered four fourth-quarter comebacks on the season, including the largest road comeback in NFL history after the team rallied from a 25-point deficit at Tennessee in Week 4, scoring 26 unanswered points to defeat the Titans, 29-28

Cleveland's defense made significant improvement in nearly every major defensive statistic in 2014, including opponent passer rating (No. 16 in 2013 to No. 1 in 2014), takeaways (tied for No. 24 to tied for No. 4), red zone defense (tied for 29 to No. 5), points allowed per game (No. 23 to No. 9) and third-down defense (31 to No. 11). After finishing the 2013 campaign with a minus-8 turnover margin, the Browns posted a plus-6 margin in Pettine's first season, the largest increase by Cleveland in 23 years.

The Browns had four players named to the Pro Bowl for the 2014 season, with S Tashaun Gipson, CB Joe Haden, T Joe Thomas and S Donte Whitner all earning selections. It marked the first time in team history that three defensive backs were selected to the Pro Bowl, and it was the first time the Browns had three defensive players named to the all-star game since 1995. Cleveland also had three players selected to the Pro Bowl in 2015, with Thomas, TE Gary Barnidge and C Alex Mack all honored. Pettine worked with both Vikings Head Coach Kevin O'Connell when O'Connell was the quarterbacks coach in 2015 and Vikings Tight Ends/Passing Game Coordinator Brian Angelichio when he was the tight ends coach.

Prior to joining the Browns, Pettine spent five seasons as a defensive coordinator in the NFL, helping his units finish in the top 10 in the league in total yards allowed and passing yards allowed in all five seasons. In 2013, he helped the Bills rank No. 2 in the league with a franchise-record 57 sacks as they were the only team in the league to have three players (DE Mario Williams, DT Kyle Williams, DT Marcell Dareus) each register 10-plus sacks. All three players and S Jairus Byrd were selected to the Pro Bowl, with Mario Williams and Byrd also earning Second-Team All-Pro honors from AP. Pettine also oversaw the development of LB Kiko Alonso, who was named the 2013 Defensive Rookie of the Year by the Pro Football Writers of America after leading the team with a career-high 159 tackles, two sacks and four interceptions.

Under Pettine's direction, Buffalo ranked No. 1 in the NFL in 2013 in opponent completion percentage (55.3), No. 2 in interceptions (23), No. 3 in opponent passer rating (74.9), No. 4 in passing yards allowed (204.4 ypg) and tied for No. 6 in takeaways (30). The Bills finished No. 10 in the league in total defense (333.4 ypg) in 2013 after finishing No. 22 (362.9 ypg) in 2012.

During Pettine's four seasons with the Jets (2009-12), the defense ranked No. 1 in the NFL over that span in opponent passer rating (71.0), opponent completion percentage (52.6) and passing yards allowed (186.3 ypg), No. 2 in total yards allowed (294.8 ypg) and third-down defense (34.6%), and No. 7 in points allowed (20.0 ppg) and takeaways (115).

In 2012, Pettine helped the Jets rank No. 2 in the league in passing yards allowed (189.8 ypg) and opponent completion percentage (53.8), No. 6 in yards per attempt (6.49) and No. 7

in opponent passer rating (78.2). Two members of New York's secondary were selected to the Pro Bowl (CB Antonio Cromartie, S LaRon Landry), with Landry earning Pro Bowl honors for the first time in his career.

In 2011, Pettine guided New York to a No. 3 ranking in opponent passer rating (69.6) as the Jets also finished No. 4 in the NFL in opponent completion percentage (54.2) and No. 6 in yards per attempt (6.73). The Jets were tied for No. 5 in the league with 31 takeaways, marking the third straight season under Pettine that the team forced 30-plus turnovers as the Jets joined the Packers as the only two teams in the league to do so from 2009-11.

Pettine helped the Jets rank No. 1 in the league in opponent completion percentage (50.7) and No. 3 in total yards allowed (291.5 ypg) in 2010 as New York advanced to the AFC Championship Game, highlighted by road wins at Indianapolis and New England in the playoffs. New York's defense also ranked No. 3 in the league that season in rushing yards allowed (90.9 ypg) and yards allowed per carry (3.56).

Pettine made an immediate impact in his first season with the Jets in 2009, guiding the defense to No. 1 overall rankings in total yards allowed (252.3), passing yards allowed (153.7 ypg) and points allowed (14.8 ppg). The average of 14.8 points allowed per game set a franchise single-season record, while the average of 252.3 yards allowed per game was the secondbest mark in team history (240.2 ypg in 1968). Pettine's defense gave up 10 or fewer points a league-high seven times in '09, which also set a franchise single-season record. His defense allowed a franchise-low eight passing TDs on the season, the fewest given up by an NFL team in a 16-game season to that point. The Jets also led the league in opponent passer rating (58.8) – the best mark posted by an NFL team since the 2003 Patriots (56.2) – and opponent completion percentage (51.7).

Cornerback Darrelle Revis earned All-Pro First-Team honors from AP and was selected to the Pro Bowl in 2009-11 under Pettine's guidance, the lone cornerback in the league to receive first-team All-Pro and Pro Bowl recognition in each of those seasons. Revis posted career highs in interceptions (six) and passes defensed (34) in 2009, finishing as the runner-up in AP Defensive Player of the Year voting to Packers CB Charles Woodson.

Prior to joining the Jets, Pettine spent seven seasons (2002-08) with the Baltimore Ravens, serving as the outside linebackers coach for the final four seasons. He helped Baltimore's defense rank second in total yards allowed in 2008, sixth in 2007, first in 2006 and fifth in 2005. The Ravens were tied for fifth in the NFL from 2005-08 with 168 sacks, including a franchise-record 60 in '06. In 2008, LB Terrell Suggs earned Pro Bowl honors after registering eight sacks and a career-high two INTs returned for touchdowns. Suggs and LB Adalius Thomas both earned Pro Bowl recognition under Pettine's direction in 2006, with Thomas recording a career-high 11 sacks as he finished tied for third among NFL linebackers. Pettine joined the Ravens in 2002, serving as a coaching and video assistant that first season before working as a coaching assistant/quality control coach in 2003 and a defensive assistant in 2004.

Prior to joining the NFL coaching ranks, Pettine was the head coach at North Penn High School (Lansdale, Pennsylvania) from 1997-2001. He led the school to 45 wins in five seasons, including an 11-2 record in 1999. Pettine also served as the head coach at William Tennent High School (Warminster, Pennsylvania) in 1995-96, taking over a team that had won three games total in the previous three seasons. He led the team to five wins in his

first season and a school-record nine victories in 1996. Pettine also spent two seasons coaching at the college level, serving as a defensive graduate assistant at the University of Pittsburgh in 1993-94.

Pettine began his coaching career as an assistant to his father, Mike Sr., at Central Bucks West High School in Doylestown, Pennsylvania, for five seasons (1988-92). Mike Sr., who coached 33 seasons at the school, retired after the 1999 campaign as the winningest coach in the history of Pennsylvania high school football with a career record of 326-42-4 (.882). Pettine played for his father and earned all-state honors at quarterback and defensive back.

Pettine was a two-year letterman (1986-87) as a free safety at the University of Virginia, leading the team with five interceptions in 1986 and tying the single-game school record for INTs with three vs. North Carolina State that season. He graduated with a degree in economics.

Born Sept. 25, 1966, in Doylestown, Pennsylvania, Pettine and his wife, Megan, have six children in their combined family: daughters Megan, Katie, Paige and McKenna, and sons, Ryan and Max.

#### PETTINE'S BACKGROUND

#### Player (DB)

1986-87..... University of Virginia

#### Coach

1993-94 Graduate Assistant // University of Pittsburgh
1995-96 Head Coach // William Trent HS
1997-2001 Head Coach // Penn High School
2002-03 Coaching Assistant // Baltimore Ravens
2004 Asst. Defensive Line // Baltimore Ravens
2005-08 Outside Linebackers // Baltimore Ravens
2009-12 Defensive Coordinator // New York Jets
2013 Defensive Coordiantor // Buffalo Bills
2014-15 Head Coach // Cleveland Browns
2017Consultant // Seattle Seahawks
2018-20 Defensive Coordinator // Green Bay Packers
2021 Senior Defensive Assistant // Chicago Bears
2022 Asst. Head Coach // Minnesota Vikings

#### ALL-PRO/PRO BOWLERS WITH PETTINE

# ALL PRO YEAR(s) PLAYER 2017 LB Bobby Wagner 2017 T Joe Thomas 2015 CB Chris McAlister 2003

#### PRO BOWL

PLAYER	YEAR(S)
DE Robert Quinn	2021
DE Za'Daruis Smith	2019, 2020
LB Bobby Wagner	2017
S Earl Thomas	2017
DE Michael Bennett	2017
T Joe Thomas	2015
C Alex Mack	
CB Joe Haden	2014
S Jairus Byrd	2013
DE Mario Williams	2013
DT Marcell Dareus	2013
DT Kyle Williams	2013
S LaRon Landry	2012
CB Antonio Cromartie	2012
DE Shaun Ellis	2009
CB Chris McAlister	2003
LB Adalius Thomas	2003
LB Terrell Suggs	2003, 2006, 2008



#### **WES PHILLIPS**

OFFENSIVE COORDINATOR

OVERALL NFL EXPERIENCE: 16th season
COACHING EXPERIENCE: 20th season
VIKINGS EXPERIENCE: First season



The Minnesota Vikings named Wes Phillips offensive coordinator. Phillips adds 15 years of NFL coaching experience to the staff, most recently serving as pass game coordinator/tight ends coach for the Los Angeles Rams, who won Super Bowl LVI over the Cincinnati Bengals.

Phillips worked as a tight ends coach from 2013-21,, helping a player from his unit post 500-plus receiving yards in nine consecutive seasons. Phillips joins the Minnesota Vikings after spending the past three seasons with the Los Angeles Rams as the tight ends coach in 2019-20 and pass game coordinator/tight ends coach in 2021. Phillips assisted in QB Matthew Stafford's first season with the team, helping him throw for the third-most passing yards (4,886) and second-most touchdowns (41) in the NFL, all while achieving his career-best 102.9 passer rating (in seasons with more than eight starts). During his first year as pass game coordinator, WR Cooper Kupp had one of the best receiving seasons in NFL history, leading the NFL in receptions (145), receiving yards (1,947) and receiving touchdowns (16), earning AP First-Team All-Pro and Pro Bowl honors.

Phillips played a vital role in developing TE Tyler Higbee and TE Gerald Everett. In 2019, the first year of Phillips' tenure, Higbee set career highs in receptions (69) and receiving yards (734), while Everett recorded his first career 400-plus yard receiving season. Higbee has also posted three consecutive 500-plus receiving seasons, joining TE George Kittle and TE Dallas Goedert as the only NFC tight ends to accomplish this feat since 2019.

Prior to his time in Los Angeles, Phillips spent five seasons in Washington coaching the tight ends. In 2018, Phillips helped TE Jordan Reed lead the team in receptions (54) and receiving yards (558), both ranking in the top half of the league among tight ends, while TE Vernon Davis caught 25 passes for 367 yards, joining Pittsburgh's TEs Vance McDonald (610) and Jesse James (423) as the only tight end duo with more than 350 receiving yards. Phillips aided in the production of TE Vernon Davis in 2017, amounting to 43 receptions, 648 yards and leading Washington with a 15.1 yards per catch average. Davis' 15.1 yards per catch average ranked second in the NFL behind TE Rob Gronkowski, making him the first Washington tight end since TE Clint Didier in 1986 to rank in the top two in receiving average among tight ends.

In 2016, the Washington tight ends combined for 1,306 receiving yards and eight touchdowns, all thrown by QB Kirk Cousins. Reed (686) and Davis (583) both had 500-plus yard receiving seasons, making them one of two tight end duos in the NFL to eclipse 500 receiving yards on the year, (TE Martellus Bennett (701) and Gronkowski (540) of the New England Patriots). Reed was voted to the Pro Bowl and became the fastest tight end in NFL history to reach 200 career receptions (38 games), passing Hall of Fame TE Kellen Winslow (39 career games).

Phillips coached Reed to one of the best seasons from a tight end in franchise history in 2015, guiding him to 87 receptions, 952 receiving yards and 11 touchdowns. Reed's receptions and receiving yards are the most in a single season in franchise history

among tight ends, while his touchdowns are the second-most in franchise history behind Jerry Smith (12). In his first season in Washington, Phillips played a role in TE Niles Paul recording career highs in receptions (39) and receiving yards (507).

Phillips' first year as a tight ends coach was in 2013 with the Dallas Cowboys, coaching TE Jason Witten to a 73-reception, 851-receiving yard, eight-touchdown season and Pro Bowl berth. Prior to his time as tight ends coach, Phillips held the assistant offensive line title in 2011-12, assisting the first and second year of eventual 2010s All-Decade Team member, T Tyron Smith. Phillips got his start in 2007 with the Cowboys as a quality control/offensive assistant from 2007-10.

Before joining the Cowboys, Phillips coached the quarterbacks at Baylor in 2006 and helped QB Shawn Bell post 2,582 passing yards and 19 touchdowns, both career highs. Phillips spent the 2004-05 seasons at West Texas A&M, coaching in one of the most successful years in school history in 2005. The team posted a 10-2 record and were crowned Lone Star Conference Champions. Under the leadership of Phillips, QB Dalton Bell was named a finalist for the Harlon Hill Trophy, an award given annually to the best Division II player.

Phillips, who played quarterback, was a three-year letter winner at UTEP (1999-2001) and was part of the 2000 team that claimed a WAC title. He played in 11 games during his final year at the school, throwing for 1,839 yards and 10 touchdowns. Following his college career, he went to play for the San Diego Riptide in the AF2 Arena Football league.

Phillips is a third-generation NFL coach. His grandfather, Bum, was the head coach of the Houston Oilers (1975-80) and New Orleans Saints (1981-85) and his father, Wade, has been a head coach for the Denver Broncos (1993-94), Buffalo Bills (1998-2000) and Dallas Cowboys (2007-10). Phillips and his wife, Anna, have two daughters, Ivy and Minnie, and a son, Mac.

#### PHILLIPS' BACKGROUND

#### Player (QB)

1998-2001 ..... UTEP

2002-03 ...... San Diego Riptide - AF2 Arena Football League

#### Coach

2003	Student Assistant // UTEP
2004-05	Quarterbacks // West Texas A&M
2006	Quarterbacks // Baylor
2007-10	Quality Control/Offensive Assistant // Dallas Cowboys
2011-12	Assistant Offensive Line Coach // Dallas Cowboys
2013	Tight Ends Coach // Dallas Cowboys
2014-18	Tight Ends Coach // Washington Commanders
2019-20	Tight Ends Coach // Los Angeles Rams
2021	TE/Pass Game Coordinator // Los Angeles Rams
2022	Offensive Coordinator // Minnesota Vikings

#### **500+ RECEIVING YARDS FOR TIGHT ENDS**

Phillips has coached five different tight ends to 500-plus receiving yard seasons. Since he took over the tight ends room, he has coached a tight end to at least 500 receiving yards in nine straight seasons.

YEAR, PLAYER	RECEIVING YARDS
2021, Tyler Higbee (LAR)	560
2020, Tyler Higbee (LAR)	521
2019, Tyler Higbee (LAR)	734
2018, Jordan Reed (WAS)	558
2017, Vernon Davis (WAS)	648
2016, Jordan Reed (WAS)	686
2016, Vernon Davis (WAS)	583
2015, Jordan Reed (WAS)	952
2014, Niles Paul (WAS)	507
2013, Jason Witten (DAL)	851

ALL-PRO PLAYER WR Cooper Kupp	<b>YEAR</b> 2021 (1st)
PRO BOWL PLAYER	YEAR
WR Cooper Kupp TE Jordan Reed	
TE Jason Witten	

ALL-PRO/PRO BOWLERS WITH PHILLIPS



- The Phillips family is one of two third-generation coaching families in NFL history, the other being the Don Shula family tree.
- Excluding the 2001 NFL season, there has been a Phillips (Burn, Wade and Wes) coaching in the NFL since 1974.
- Wade (Super Bowl L) and Wes (Super Bowl LIII) have won a Super Bowl but Burn did not.
- Starting in 2022, the Phillips', Bum (6), Wade (28) and Wes (1), will have a combined 35 years of NFL coordinator experience.
- Across the three Phillips, they have coached at nine different spots in Texas: Dallas Cowboys, Houston Oilers, Houston Texans, Baylor, Houston, SMU, Texas A&M, UTEP and West Texas A&M.
- All three Phillips played college football in Texas Bum (Stephen F. Austin 1949-50), Wade (Houston 1966-68), Wes (UTEP 1998-2001).
- Bum coached at Texas Western, which is now UTEP, in 1962, the same school his grandson played college football at from 1998-2001.



#### **ROY ANDERSON**

ASSISTANT DEFENSIVE BACKS/SAFETIES

OVERALL NFL EXPERIENCE: 16th season

COACHING EXPERIENCE: 21st season

VIKINGS EXPERIENCE: Third season

Roy Anderson wrapped his second season with the Vikings staff in 2021, serving as the assistant defensive backs coach. This was Anderson's 16th overall season in the NFL.

Anderson helped S Xavier Woods play a big role on the defense in 2021, guiding Woods to three interceptions, which was tied for the team-lead. Anderson also helped S Harrison Smith garner his sixth Pro Bowl selection in 2021. Under Anderson's leadership, Smith also tied his career high in sacks with 3.0, while registering 114 tackles, seven passes defensed and one interception.

In the secondary in 2020, Smith made a team-high five interceptions, tied for the most in the NFC for the season. Fellow rookie CB Cameron Dantzler tied for fourth in the NFL among rookie defensive backs with three tackles for loss, and his two interceptions tied for fifth. Dantzler was named to the PFWA's All-Rookie Team for his efforts.

Anderson previously served as the lead defensive analyst for the 2019 NCAA CFP National Champion LSU Tigers. At LSU, Anderson was on the coaching staff while Vikings first-round pick, WR Justin Jefferson, led the club offensively to an undefeated national title.

Prior to his lone season with the Tigers, Anderson spent the previous 14 years in the NFL, primarily coaching defensive backs. His most recent professional stop was with the Chicago Bears as the safeties coach in 2017-18.

While with the Bears, Anderson helped Chicagolead the NFL in scoring defense (17.7 ppg), rushing defense (80.0 ypg), yards per play (4.8), takeaways (35), interceptions (27), three-and-outs (26.8%) and 20+ yard plays (46). Anderson oversaw the development of starting safeties Eddie Jackson and Adrian Amos. Jackson earned his first career Pro Bowl nod and was named a First-Team All-Pro. Jackson also finished the season fourth in the NFL with his interceptions.

Anderson coached the safeties for four seasons with the Indianapolis Colts (2012-15), joining the staff after seven seasons (2005-11) with the Baltimore Ravens. During his final two years in Baltimore (2010-11), Anderson was the team's defensive assistant/secondary coach where he handled defensive quality control duties and also worked with the defensive backs.

While with the Colts in 2014-15, Anderson coached starting S Mike Adams, helping him earn consecutive Pro Bowls in those seasons. Under the help of Anderson, Adams was named to his first career Pro Bowl following the 2014 season after tying for the NFL lead in takeaways with seven (five interceptions, two fumble recoveries). It was his highest takeaway output in his 11 NFL seasons. Adams also posted a single-season career-high with 93 tackles and tied a career-best with 11 passes defensed. In 2015, Adams ranked fourth on the team with 76 tackles and contributed with five interceptions (one returned for a touchdown). His five interceptions tied a career-high (2014) and tied for sixth in the NFL. Adams' three forced fumbles also set a new career-best.

In 2011, the Baltimore defense finished third in the NFL in total defense, second against the run and fourth against the pass on their way to an appearance in the AFC Championship

Game. S Ed Reed was announced as a Pro Bowl selection. In 2010, Reed collected a First-Team All-Pro, leading the league with eight interceptions. Reed also posted a career-high of 16 pass deflections and was rated at the fifth-best player in the NFL's Top 100 Players of 2011. In 2009, his first season as defensive assistant, Anderson worked primarily with the defensive line and helped the Ravens defense rank third in the NFL, allowing 300.5 yards per game.

Anderson originally entered the NFL with the Ravens in 2005 as a player personnel assistant, where he worked on Baltimore's NFL Draft and free agency process by evaluating players, organizing free agent tryouts and monitoring potential trade and waiver transactions.

Prior to joining the Ravens, Anderson was as a graduate assistant with LSU during the 2004 season. Anderson began his coaching career as a graduate assistant with Florida A&M University working with the quarterbacks in 2002. The following season, he served as a student assistant with Florida State University, coaching quarterbacks.

A four-year quarterback at Howard University (1997-2001), Anderson was named to the All-Mid-Eastern Athletic Conference Scholar-Athlete Team in 2001.

A native of Tallahassee, Florida, Anderson graduated with a bachelor's degree in business administration from Howard and also earned his master's in sports management from Florida State in 2003. He attended Godby (Tallahassee, Florida) High School, where he participated in both football and baseball.

#### ANDERSON'S BACKGROUND

#### Plaver (OB)

1997-2001...... Howard University

#### Coaching

2002 Florida A&M // Graduate Assistant
2003 Florida State // Student Assistant
2004LSU // Graduate Assistant
2005-07 Baltimore Ravens // Player Personnel Assistant
2008 Baltimore Ravens // Coaching Assistant
2009-11 Baltimore Ravens // Defensive Assistant
2012-15Indianapolis Colts // Safeties
2016 San Francisco 49ers // Safeties
2017-18 Chicago Bears // Assistant Defensive Backs
2019 LSU Tigers // Lead Defensive Analyst
2020 Minnesota Vikings // Asst. DBs/Safeties


#### ALL-PRO/PRO BOWLERS WITH ANDERSON

ALL-PRO	
PLAYER	YEAR
CB Kyle Fuller	2018 (1st)
S Eddie Jackson	2018 (1st)
MLB Ray Lewis	2009 (1st), 2010 (2nd)
DT Haloti Ngata	2009-11 (1st)
S Ed Reed	2009 (2nd), 2010 (1st), 2011 (2nd)
OLB Terrell Suggs	2011 (1st)

PRO BOWL	
PLAYER	YEAR(S)
S Mike Adams	2014-15
CB Kyler Fuller	2018
S Eddie Jackson	2018
MLB Ray Lewis	2009-11
DT Haloti Ngata	2009-11
S Ed Reed	
S Harrison Smith	2021

#### NFL DRAFT PICKS WITH ANDERSON (TOP 3 ROUNDS)

PLAYER	SCHOOL	YEAR, ROUND
DE K'Lavon Chaisson	LSU	2020, 1st
LB Patrick Queen	LSU	2020, 3rd
S Grant Delpit	LSU	2020, 1st
CB Kristian Fulton	LSU	2020, 2nd
LB Jacob Phillips	LSU	2020, 3rd
DE Marcus Spears	LSU	2005, 1st
DB Corey Webster	LSU	2005, 2nd



Harrison Smith led the Vikings with 5 INTs in 2020, matching his career-high set in 2014 and 2017. Smith is tied for the Vikings record by leading the team in picks 4 times in a career - matching Ed Sharockman, Bobby Bryant, Joey Browner and Antoine Winfield. He can set a new team mark by leading the club a 5th time, holds the team record with 4 INT-return TDs and ranks 7th in team history with 29 INTs.



#### **BRIAN ANGELICHIO**

TIGHT ENDS/PASSING GAME COORDINATOR

OVERALL NFL EXPERIENCE: 12th season
COACHING EXPERIENCE: 28th season
VIKINGS EXPERIENCE: First season

Brian Angelichio (an-juh-LEEK-o) joins the Minnesota Vikings as the tight ends/passing game coordinator after working with the Carolina Panthers the past two seasons. This will be the first season Angelichio will be adding passing game coordinator to his title.

During his time with the Panthers, Angelichio helped develop TEs Tommy Tremble and Ian Thomas. Tremble, a 2021 third-round pick (83rd overall) from Notre Dame, finished his rookie season catching 20 passes for 180 yards and a touchdown, a 5-yard pass from QB Sam Darnold during the Week 5 matchup against the Philadelphia Eagles.

In 2020, Thomas recorded 20 receptions for 145 yards, while helping block for RB Mike Davis, who was replacing the injured RB Christian McCaffrey. Davis posted his first career season with over 1,000 scrimmage yards.

Prior to his time with the Panthers, Angelichio coached the tight ends with Washington, spending one season with Head Coach Kevin O'Connell (offensive coordinator) in 2019. Following an injury to TE Vernon Davis, Angelichio guided TE Jeremy Sprinkle to career highs in receptions (26), receiving yards (241) and touchdowns (1).

Angelichio worked in Green Bay for three seasons (2016-18) before his one-year stint with Washington, coaching TEs Jimmy Graham, Martellus Bennett, Jared Cook and Richard Rodgers. Angelichio helped Graham to 636 receiving yards in 2018, which was the second-most on the team, trailing only WR Davante Adams. During the Packers run to the 2016 NFC Championship Game, Angelichio coached Cook (377) and Rodgers (271) to a combined 648 receiving yards, becoming one of five NFC teams with two tight ends who posted more than 250 receiving yards.

During the 2015 season as Browns tight ends coach, Angelichio helped TE Gary Barnidge to a career year, with 79 receptions for 1,043 yards and nine touchdowns. Barnidge led the Browns in receiving, and his standout numbers earned him his lone-career Pro Bowl selection. The first time Angelichio worked with O'Connell (quarterbacks coach) was in 2015 under current Vikings Assistant Head Coach Mike Pettine. While with the Browns in 2014, Angelichio assisted in TE Jordan Cameron recording 424 receiving yards, the second-most of his career.

Prior to the Browns, Angelichio coached tight ends with the Buccaneers from 2012-13. In 2013, Angelichio helped transform undrafted rookie TE Tim Wright into the Bucs' second-leading receiver, posting what would remain a career-high 54 receptions for 571 yards and five touchdowns. Wright finished the year as the only rookie tight end to surpass 500 receiving yards that season.

Before his time in the NFL, Angelichio made stops at Rutgers University, the University of Pittsburgh, SUNY-Brockport and Ithaca College. While serving as the tight ends coach at Pitt and Rutgers, six-time NFL Pro Bowl RB LeSean McCoy (Pitt) accumulated 3,365 scrimmage yards and 36 total touchdowns in 2007-08 and WR Mohamed Sanu (Rutgers) posted 1,206 receiving yards in 2011.

As a player, Angelichio was a three-year starter at outside linebacker for St. Lawrence University in Canton, New York, and

he also served as team captain for their baseball team. Angelichio later received a master's degree at Ithaca College.

#### ANGELICHIO'S BACKGROUND

#### Player (LB)

1991-94 ...... St. Lawrence University

#### Coach

1995 Secondary // SUNY-Brockport
1996-97 Linebackers // Ithaca College
1998 Wide Receivers // Ithaca College
1999 Offensive Line // Ithaca College
2000-05 Offensive Coordinator/Offensive Line // Ithaca College
2006 Offensive Assistant/Tight Ends // University of Pittsburgh
2007-10 Tight Ends // University of Pittsburgh
2011 Tight Ends // Rutgers
2012-13 Tight Ends // Tampa Bay Buccaneers
2014-15 Tight Ends // Cleveland Browns
2016-18 Tight Ends // Green Bay Packers
2019 Tight Ends // Washington Commanders
2020-21Tight Ends // Carolina Panthers

#### ALL-PRO/PRO BOWLERS WITH ANGELICHIO

2022......Tight Ends/Passing Game Coordinator // Minnesota Vikings

#### PRO BOWL PLAYER

PLAYER YEAR
TE Gary Barnidge ......2015





#### RYAN CORDELL

PASSING GAME SPECIALIST/GAME MANAGEMENT COORDINATOR

**OVERALL NFL EXPERIENCE:** Ninth season **COACHING EXPERIENCE:** Ninth season VIKINGS EXPERIENCE: First season

Ryan Cordell joins the Minnesota Vikings after spending the past three seasons with the Cleveland Browns working as a coaching assistant.

Cordell served as interim running backs coach for the final 10 games of the 2021 season. He helped the Browns lead the NFL in rushing average with a 5.09 mark, the highest average by a Browns team since 1966. RB Nick Chubb finish second in the league in rushing yards en route to a Pro Bowl selection and being named a finalist for the FedEx NFL Ground Player of the Year. Cordell also served as the running backs coach for the East team in the 2022 Fast-West Shrine Rowl

Cordell worked closely with the offensive line during his first season on the Browns coaching staff, helping the club finish third in the league in rushing with an average of 148.4 yards per game (the team's best since 1978). He also helped T Jack Conklin earn Associated Press First-Team All-Pro honors and G Joel Bitonio and G Wyatt Teller earn Second-Team honors. Bitonio was also selected to the Pro Bowl, while first round pick T Jedrick Wills Jr. was voted the NFL Pepsi Zero Sugar Rookie of the Week for Week 10, becoming just the fourth offensive lineman to win the award since its inception in 2002 and first since 2013.

Cordell spent five seasons (2014-18) with the San Francisco 49ers, serving as special assistant to the general manager during his final two seasons. While with the 49ers, Cordell worked with Vikings General Manager Kwesi Adofo-Mensah, Head Coach Kevin O'Connell and running backs/run game coordinator Curtis Modkins.

In 2016, Cordell was the team's football operations coordinator, assisting with internal projects across all football departments.

He served as an offensive assistant on the 49ers coaching staff in 2015, breaking down film for the offense, running the scout team, assisting all offensive coaches and assisting in the coaching

of the running back position.

Cordell originally joined the 49ers in 2014 as a salary cap intern, assisting with various roster composition and salary allocation research.

Cordell graduated from the University of Notre Dame with a bachelor's in mathematics and a master's in business administration.

#### **CORDELL'S BACKGROUND**

Coaching
2014 Salary Cap Intern // San Francisco 49ers
2015 Offensive Assistant // San Francisco 49ers
2016 Football Operations Coordinator // San Francisco
49ers
2017-18Special Asst. To The GM // San Francisco 49ers
2019Football Research Analyst // Cleveland Browns
2020-21 Coaching Assistant // Cleveland Browns
2022Pass Game Specialist/Game Mgmt. Coord. // Minnesota Vikings

#### ALL-PRO/PRO BOWLERS WITH CORDELL

YEAR(S)

L Joel Bitonio	2019-20 (2na), 2021 (1st)
T lack Conklin	2020 (1st)
	2020-21 (2nd)
,	, ,
PRO BOWL	
PLAYER	YEAR(S)
C lool Bitonio	2019-21



#### STEVE DONATELL

ALL-PRO

PLAYER

QUALITY CONTROL-DEFENSE

**OVERALL NFL EXPERIENCE:** First season COACHING EXPERIENCE: Fifth season VIKINGS EXPERIENCE: First season

Steve Donatell joins the Vikings as a defensive quality control assistant for his first season in the NFL and fifth year coaching. He previously served as the defensive quality control analyst for Stanford University for the past three seasons.

Prior to his time at Stanford, Donatell was an assistant coach at the University of Tennessee at Chattanooga, where he was in charge of the outside linebackers. In his only season in Chattanooga, the Mocs boasted the top defense in the Southern Conference.

Donatell began his collegiate career as a linebacker at Wake Forest, where he and Vikings assistant defensive line coach A'Lique Terry were teammates for the 2014-15 seasons. A team captain as a senior, he was named ACC Academic All-Conference in 2015 and graduated with a bachelor's degree in communications. He then spent the 2016 season as a graduate transfer tight end at Western Kentucky, posting 13 receptions, 125 receiving yards and two touchdowns.

While at Highlands Ranch High School, Donatell played four

sports and was rated as the No. 15 college prospect in the state by The Denver Post. Donatell played quarterback in high school and threw for 1,686 yards and 23 touchdowns during his senior year.

His father and Vikings defensive coordinator Ed Donatell, has coached in the NFL since 1990. Steve's brother, Tom, is the assistant secondary coach for the Los Angeles Chargers.

#### DONATELL'S BACKGROUND

Player (TE)	
2013-15	Wake Forest
2016	Western Kentucky

Coach	
2018	Assistant Coach // Tennessee-Chattanooga
2019-21	Defensive Quality Control Analyst // Stanford
2022	Quality Control - Defense // Minnesota Vikings



#### **JERROD JOHNSON**

ASSISTANT QUARTERBACKS

OVERALL NFL EXPERIENCE: Sixth season (5 coaching, 1 accrued playing)

COACHING EXPERIENCE: Eighth season
VIKINGS EXPERIENCE: First season

Johnson, who is in his third season coaching in the NFL, joins the Vikings as the assistant quarterbacks coach for his first season with the club in 2022. Johnson's first name is pronounced iuh-ROD.

Prior to joining the Vikings, Johnson spent three seasons with the Indianapolis Colts. In 2019, he served in the Bill Walsh Diversity Coaching Fellowship role and spent 2020-21 as an offensive quality control coach. From 2015-18, Johnson served on the coaching staff at St. Thomas High School in Houston, Texas, where he was the assistant head coach/offensive coordinator for his final two seasons. Johnson, who played in the East-West Shrine Bowl in 2011, coached at the East-West Shrine Bowl in February of 2022.

In 2017, he participated in the Bill Walsh Diversity Coaching Fellowship with the San Francisco 49ers during training camp, where he crossed paths with Vikings GM Kwesi Adofo-Mensah, who was the 49ers director of football research and development.

Johnson's NFL playing career, which started after going undrafted in the 2011 NFL Draft, included time with Dallas, Baltimore, Chicago, Seattle, Pittsburgh and Philadelphia. He also spent time with the Montreal Alouettes of the CFL and the Sacramento Mountain Lions of the UFL, where he was the No. 1 overall selection of the 2011 UFL Draft.

Collegiately, the Humble, Texas, native played in 37 career games at Texas A&M from 2006-10 and completed 650-of-1,109 passes for 8,011 yards with 67 touchdowns. Johnson was the program's all-time leader in attempts, completions, passing yards and passing touchdowns until current Vikings QB Kellen Mond broke each of those records from 2017-20.

Johnson, who was Second-Team All-Big 12 in 2009, was teammates with Rams OLB Von Miller and Titans QB Ryan Tannehill when at Texas A&M, where Tannehill was one of his top receiving targets before he transitioned to QB. During his redshirt 2006 season with the football team, Johnson also played on the basketball team for the 2006-07 season, appearing in three

Johnson attended Humble High School and was a three-

star recruit as an athlete in the class of 2006. His older brother, Marquis, is the Vikings assistant strength and conditioning coach, who joined the team in 2021. Johnson is married to his wife, Braidee.

#### **IOHNSON'S BACKGROUND**

Player (QB)
2006-10Texas A&M
2011 Hartford Colonials* (UFL)
2011Philadelphia Eagles*
2012 Arizona Rattlers* (IFL)
2012 Sacramento Mountain Lions (UFL)
2013 Seattle Seahawks*
2013-14 Chicago Bears*
2014 Montreal Alouettes* (CFL)
2016 Baltimore Ravens*
2016 Dallas Cowboys*
*Officeason or practice caused member

#### \*Offseason or practice squad member

Coach
2015-16 Assistant Coach // St. Thomas HS (Houston, Texas)
2017 Bill Walsh Coaching Fellow // San Francisco 49ers
2017-18 Assistant Head Coach/Off. Coord. // St. Thomas HS
2019 Bill Walsh Coaching Fellow // Indianapolis Colts
2020-21 Offensive Quality Control // Indianapolis Colts
2022 Assistant Quarterbacks // Minnesota Vikings

#### ALL-PRO/PRO BOWLERS WITH JOHNSON

ALL-PRO	
PLAYER	YEAR(S)
RB Jonathan Taylor	2021
PRO BOWL	
PLAYER	YEAR(S)
RB Jonathan Taylor	2021
C Ryan Kelly	2020-21
G Quenton Nelson	2020-21

#### **ALL-TIME AGGIES**

Vikings second-year QB Kellen Mond and Vikings Assistant QBs Coach Jerrod Johnson rank first and second respectively in the Texas A6M record books for passing attempts, completions, passing yards and passing touchdowns. Mond, whose career spanned 2017-20, appeared in 46 career games, while Johson, who played from 2006-10, appeared in 37 contests in his career at College Station.







#### **DARONTE JONES**

DEFENSIVE BACKS

**OVERALL NFL EXPERIENCE:** Sixth season COACHING EXPERIENCE: 22nd season VIKINGS EXPERIENCE: Second season

Daronte Jones (duh-RAHN-tay), who was the Vikings defensive backs coach in 2020, returns to Minnesota in 2022 after serving as the defensive coordinator/defensive backs coach at LSU last season. Entering his sixth season in the NFL, Jones previously spent two years with the Cincinnati Bengals as the secondary/ cornerbacks coach from 2018-19 and with the Miami Dolphins as the assistant defensive backs coach from 2016-17

lones became the defensive coordinator/defensive backs coach at LSU for the 2021 season, helping LB Damone Clark earn Second-Team All-America honors, be selected as a finalist for the Butkus Award and win SEC Defensive Player of the Week twice on the season

While leading the Vikings defensive backs in 2020, the team ranked top 10 in the NFL in interception, and Jones helped S Harrison Smith tie his career high with five interceptions.

With the Bengals, Jones aided in the development of young players, including CB Darius Phillips, a late-round draft pick who led Cincinnati with four interceptions in 2019 despite only playing in eight contests.

Jones previously worked two seasons with the Miami Dolphins as an assistant defensive backs coach. In 2017, Jones helped S Reshad Jones to a team-high 122 tackles and a berth in the Pro Bowl. In his first season as a professional coach in 2016, Jones helped coach a Dolphins defense that recorded 16 interceptions, third-most in the NFL. Miami also ranked fourth in the league in third-down defense, allowing opponents to convert on only 36.15 percent of attempts.

Prior to the NFL, Jones served as defensive backs coach at the University of Wisconsin in 2015, as the Badgers led the nation with just seven passing touchdowns allowed. Wisconsin's passing defense ranked second in the Big Ten and seventh nationally, allowing 173.2 pass yards per game. From 2012-14, Jones served as the secondary coach at the University of Hawaii, adding the title of assistant head coach in 2014. Jones helped improve Hawai'i's passing defense by 62.1 yards per game, as the Rainbow Warriors went from 85th nationally in 2011 to the 11thbest passing defense in 2012.

The Capital Heights, Maryland, native also had earlier coaching stops with the Montreal Alouettes of the Canadian Football League in 2011 as the defensive backs coach and with UCLA in 2010 as the cornerbacks coach. Jones was named assistant head coach/defensive coordinator at Bowie State from 2005-09. His defense finished in the top three nationally in three of his five seasons

Prior to his time at Bowie State, Jones served as defensive coordinator at two Louisiana high schools - leanerette (2004) and Franklin (2003). He also spent the 2002 season coaching safeties at Nicholls State after beginning his coaching career in 2001 as a graduate assistant at Lenoir-Rhyne University in North Carolina. Jones played four seasons as a defensive back at Morgan State before earning his bachelor's degree in 2001.

#### **JONES' BACKGROUND**

#### Player (DB)

1996 ..... Temple 1997-2000 ..... Morgan State

Coaching
2001Graduate Assistant // Lenoir-Rhyne
2002Assistant Coach // Nicholls State
2003 Defensive Coordinator // Franklin HS (Franklin, La.)
2004 Defensive Coordinator // Jeanerette HS (Jeanerette, La.)
2005-09 Assistant Head Coach/Defensive Coordinator // Bowie State
2010 Cornerbacks // UCLA
2011Defensive Backs // Montreal Alouettes
2012-13Secondary // Hawai'i
2014 Assistant Head Coach/Secondary // Hawai'i
2015 Defensive Backs // Wisconsin
2016-17Assistant Defensive Backs // Miami Dolphins
2018-19 Secondary/Cornerbacks // Cincinnati Bengals
2020 Defensive Backs //Minnesota Vikings
2021 Defensive Coordinator/Defensive Backs // LSU
2022Defensive Backs // Minnesota Vikings

#### ALL-PRO/PRO BOWLERS WITH JONES

#### **PRO BOWL**

PLAYER YEAR S Reshad Jones 2017

#### NFL DRAFT PICKS WITH JONES (TOP 3 ROUNDS)

PLAYER SCHOOL YEAR, ROUND S Raheem Moore ......UCLA ..... 2011, 2nd



Daronte Jones in his first stint with the Vikings in 2020. Jones and Roy Anderson have reunited to lead the secondary in 2022.



#### **BEN KOTWICA**

ASSISTANT SPECIAL TEAMS

OVERALL NFL EXPERIENCE: 15th season
COACHING EXPERIENCE: 17th season
VIKINGS EXPERIENCE: First season

Ben Kotwica (cot-WEE-kuh) returns to the NFL for his 15th season and first with the Vikings as assistant special teams coach, following a brief stint as director of player development for the United States Military Academy. He previously served as the special teams coordinator for the Atlanta Falcons from 2019-20.

In 2019, the Falcons special teams units led the NFL with five fumble recoveries, which marked the most by a team in a single season since 2012 (NYC, five). Four of the five fumble recoveries led to a Falcons touchdown, including a fumble recovery for a touchdown on a kickoff against the 49ers in Week 15. The team in Week 10 signed K Younghoe Koo, who connected on 23 of 26 field goals and totaled 84 points over the final eight weeks of the season. During that span, the Falcons led the league in the most made field goals with 23.

In his last season with Washington in 2018, his special teams units led the league in kickoff touchback percentage (81.2%). Kotwica also oversaw K Dustin Hopkins, who converted 89.7% of his field goals, which ranked ninth in the NFL in 2018. In 2017, Kotwica led a kickoff unit that allowed 18.7 yards per return, the second-lowest average that season.

From 2014-20, Kotwica's kickoff return squads were at the top of the league, returning two kickoffs for touchdowns, a tie for the second-most over that span. His players were also responsible for five special teams touchdowns, which tied for fifth-most in the NFL from 2014-20.

During his lone season as the Jets special teams coordinator in 2013, Kotwica's special teams allowed 22.3 yards per kickoff return, which was 12th in the NFL. That season, he coached K Nick Folk who made 91.7% of his field goal attempts, which was tied for the 10th highest field goal percentage. Kotwica was promoted to special teams coordinator after spending four seasons (2009-12) as the Jets assistant special teams coach. The Jets accounted for 10 combined kick and punt return touchdowns during his time as an assistant in New York, tied for most in the AFC and tied for second-most in the NFL.

Kotwica got his NFL coaching start in 2007 when he joined

the Jets staff as a defense/special teams quality control coach. Before moving his way up to the NFL, Kotwica was a defensive coordinator at United States Military Academy Prep School in West Point, New York, from 2005 to 2006.

Kotwica is a decorated officer who spent eight years in the United States Army after graduating from the United States Military Academy at West Point. His military career included operations in Bosnia-Herzegovina, Korea and Iraq. Kotwica was commissioned as a 2nd Lieutenant in the Aviation Branch of the Army and was selected to fly the AH-64 Apache Longbow, the world's top attack helicopter. He was an Attack Helicopter Platoon Leader in support of the 82nd Airborne Division from 1998-2001, where he was responsible for the health and welfare of 20 soldiers.

#### KOTWICA'S BACKGROUND

#### Plaver (LB)

1993-96 ...... United States Military Academy

#### Coach

ALL DOO

2005-06 Defensive Coordinator // U.S. Military Academy Prep School
2007-08 Def./Special Teams Quality Control // New York Jets
2009-12 Asst. Special Teams // New York Jets
2013 Special Teams Coordinator // New York Jets
2014-18 Special Teams Coordinator // Washington Commanders
2019-20 Special Teams Coordinator // Atlanta Falcons
2022Asst. Special Teams // Minnesota Vikings

#### ALL-PRO/PRO BOWLERS WITH KOTWICA

PLAYER DT Kris Jenkins	<b>YEAR</b> 2008 (2nd)
PRO BOWL	
PLAYER	YEAR
DT Kris lenkins	2008



Ben Kotwica and former Army teammates celebrating Thanksgiving in Iraq during his time in the Military.



#### **CHRIS KUPER**

OFFENSIVE LINE

OVERALL NFL EXPERIENCE: 15th season (7 coaching, 8 playing)

COACHING EXPERIENCE: Seventh season
VIKINGS EXPERIENCE: First season

The Minnesota Vikings named Chris Kuper (pronounced coopur) offensive line coach on Feb. 17, 2022. Kuper, who played eight years in the NFL, joins the Vikings staff after spending the past three seasons as the assistant offensive line coach with the Denver Broncos.

Kuper worked under long-time offensive line coach Mike Munchak while in Denver, helping the Broncos offensive line give their quarterbacks the fourth-most time to throw (2.91 seconds) in the NFL, despite being blitzed on 26.9% of their dropbacks, the 13th-most in the NFL in 2021. The Broncos offensive line also blocked for two 900-plus yard rushers, RBs Melvin Gordon III (918) and Javonte Williams (903), the first running back duo since Houston Texans RBs Arian Foster (1,224) and Ben Tate (942) in 2011 to accomplish this feat.

In 2020, Kuper coached Associated Press Second-Team All-Pro T Garett Bolles and assisted the Broncos offensive line in being ranked 13th in the NFL in sacks allowed (32). Kuper coached rookie third-round (83rd overall) C Lloyd Cushenberry III in 2020, one of two rookies (T Tristian Wirfs, Tampa Bay) in the NFL to play 100% of their team's offensive snaps.

Kuper oversaw G Dalton Risner's rookie season, helping him earn Pro Football Writers of America All-Rookie Team honors after playing the eighth-most snaps among first-year players in 2019. Risner, Bolles and C Connor McGovern all were 16-game starters for Denver in 2019.

Prior to his time in Denver, Kuper worked with the Miami Dolphins as the assistant offensive line coach (2017-18) under Chris Foerster (2017) and Jeremiah Washburn (2018) and as an offensive quality control assistant (2016). Kuper helped aid in the development of T Laremy Tunsil, who allowed just one sack in

The 2017 offensive line allowed 33 sacks, which was the 11th-fewest in the NFL despite using nine different offensive line combinations. Kuper took over the offensive line coaching duties in Week 7 during the 2017 season, helping the offensive line protect for the sixth-best passing offense during that span.

Kuper played eight seasons in the NFL with the Broncos, starting in 79 of his 90 games, playing both right and left guard. He was drafted in the fifth-round (161st overall) of the 2006 NFL Draft out of North Dakota. Kuper and former Vikings TE Jim Kleinsasser (1999) are the two of the last three players to be drafted out of North Dakota.

In his first seven seasons (78 starts) Kuper allowed just 12 sacks, according to STATS. He finished as the NFL's only 16-game starting guard to not allow a sack in 2008 and help the team set a club record for fewest sacks allowed (12). The Broncos also ranked third in the league in yards per rush (4.8), despite placing seven running backs on injured reserve in 2008.

In his eight-year career, Kuper was a three-time captain for the Broncos and was the recipient of the Ed Block Courage Award in 2012. A native of Anchorage, Alaska, he and his wife, Cynthia, have four children: Madeline, James, Anna and Alexandra.

#### **KUPER'S BACKGROUND**

#### Plaver (G)

2001-05 ...... North Dakota 2006-13...... Denver Brocnos

#### Coach

2016	Offensive Quality Control // Miami Dolphins
2017-18	Assistant Offensive Line // Miami Dolphins
2019-21	Assistant Offensive Line // Denver Broncos
2022	Offensive Line // Minnesota Vikings

#### ALL-PRO/PRO BOWLERS WITH KUPER

#### ALL-PRO PLAYER



Kuper played eight years in the NFL, earning 79 starts and in 90 games played all with the Denver Broncos. Kuper started 62 games from 2008-11, making him one of 10 guards in the span to earn at least 62 starts.



#### **GREG MANUSKY**

INSIDE LINEBACKERS

OVERALL NFL EXPERIENCE: 32nd season (20 coaching, 12 playing)

COACHING EXPERIENCE: 22nd season
VIKINGS EXPERIENCE: First season

Greg Manusky (muh-nuh-skee) returns to the NFL as inside linebackers coach for his 32nd year in the league and first as a coach for the Vikings in 2022. He previously served as the defensive quality control assistant for the University of Kentucky the past two seasons. The former linebacker, who played two seasons for the Vikings from 1991-93, brings 31 combined seasons of NFL experience, 19 coaching and 12 playing, to Head Coach Kevin O'Connell's staff.

During the 2021 season, Manusky helped coach the Wildcats to a 9-3 record, the fourth-best in the SEC. The Kentucky defense held its opponents to 340.8 yards of total offense. In 2020, LB Jamin Davis totaled a career-high 102 total tackles, also thirdbest in the SEC, and added 1.5 sacks and three interceptions returning one for a touchdown. Davis was then picked in the first round (No. 19 overall) in the 2021 NFL Draft by the Washington Commanders

Manusky was the defensive coordinator for the Commanders in 2019, where he coached alongside Vikings Head Coach Kevin O'Connell, who served as the offensive coordinator for the Commanders. He entered the coaching ranks full-time with the Commanders in 2001 as the team's linebackers coach. During his 19 seasons as an NFL coach, 12 different players have earned Pro Bowl selections, six of which have notched All-Pro

In 2018, Manusky's unit was tied for 10th in the league in total turnovers. The team's 18 forced fumbles were tied with the Buffalo Bills for the fourth-most in the NFL and their 15 interceptions were tied for the ninth-best mark in the league. The unit was also one of the best at pressuring opposing quarterbacks and finished the season seventh in the NFL in sacks. The team was led by LB Ryan Kerrigan who finished the season with 13 sacks, which was tied for the seventh in the league. The 13 sacks was the second-most in a single season in Kerrigan's career and earned him his third-consecutive Pro Bowl selection. Kerrigan was named a Pro Bowler in all three seasons that Manusky was on the Commanders defensive staff.

In his first season as Washington's defensive coordinator in 2017, Manusky's defense produced the team's strongest season against the pass in nearly a decade. The unit ranked third in the NFL in completion percentage allowed (57.6 percent), the team's best ranking since leading the NFL in the category in 2005 (54.4), while finishing ninth in passing yards allowed per game (213.8, the team's lowest since 2009) and 10th in opponent passer rating (81.0, lowest since 2008). The group also posted 42 sacks, the franchise's most since 2000, led by Kerrigan, who earned his third Pro Bowl selection after leading Washington with 13 sacks.

The list of key contributors to the unit's performance under Manusky in 2017 spanned all positions and experience levels. Unrestricted free agent addition, LB Zach Brown, led the NFL in tackles through 15 weeks before missing the final three games of the season. Fellow free agent signing S D.J. Swearinger earned immediate captaincy status before ever playing a snap for Washington and recorded a career-high four interceptions,

tying for the team lead with CB Kendall Fuller, who emerged as one of the league's top slot corners in his second NFL season. Second-year DT Matt loannidis made a similar second-year jump, posting 4.5 sacks, while first-round pick DT Jonathan Allen was impressive despite being limited by injury to only five contests.

As outside linebackers coach in 2016, Manusky helped guide Kerrigan to his second career Pro Bowl selection. Kerrigan posted 11 sacks, becoming only the fifth player in team history to record multiple 10-sack seasons. Manusky's contributions were also key to LB Trent Murphy's breakout campaign in 2016, a year in which the third-year pro recorded 9.0 sacks after totaling 6.0 across his first two NFL seasons in 2014-15. Manusky's duo became the first pair to record at least 9.0 sacks each in a single season for the Commanders since Andre Carter and Brian Orakpo in 2009.

Prior to his second coaching stint in Washington, Manusky served nine seasons as the defensive coordinator of the Indianapolis Colts (2012-15), San Diego Chargers (2011) and San Francisco 49ers (2007-10). The Colts won at least eight games in all four of Manusky's seasons in Indianapolis, earning three postseason berths, including an AFC Championship appearance in 2014. The Colts recorded 10 interception returns for touchdowns during Manusky's four-year tenure, tied for second-most in the AFC and tied for fifth-most in the NFL in that time frame.

In 2014, Manusky guided a defense that helped record the team's third straight 11-5 regular season record and second consecutive AFC South Division Championship. From Weeks 4-7, the Colts only allowed one third down conversion in four straight games, marking the longest streak by an NFL team since 1970. S Mike Adams, CB Vontae Davis and LB D'Qwell Jackson earned their first career Pro Bowl selections that season.

Manusky spent the 2011 campaign as the defensive coordinator of the San Diego Chargers. Under his direction, the defense allowed an average of 224.4 net passing yards per game, and S Eric Weddle tied for the NFL lead with seven interceptions and earned a trip to the 2012 Pro Bowl. Prior to joining the Chargers, Manusky spent four seasons (2007-10) as defensive coordinator of the San Francisco 49ers. His 2009 unit did not allow a touchdown in five separate games while forcing an NFL-best 21 fumbles, allowing just 3.6 yards per rush and recording 44 sacks.

Manusky's first tenure with the Chargers lasted five seasons (2002-06), during which time he served as the linebackers coach. In the 2006 campaign, San Diego linebackers accounted for 42.5 of the team's 61 regular season sacks. That season, LB Shawne Merriman tied the Chargers' franchise record with 17 sacks, becoming the first Charger to lead the league in sacks.

Manusky started his coaching career in 2000, working as a volunteer linebackers and special teams coach with the Tampa Bay Buccaneers during training camp. He then joined the Commanders staff in 2001 as the team's linebackers coach, helping guide LB LaVar Arrington to his first career Pro Bowl

Manusky was a linebacker and special teams standout during his 12-year NFL playing career in Washington, Minnesota

and Kansas City, recording a stretch in which he participated in 113 consecutive games. Manusky earned All-Madden Team honors in 1991 and retired from the NFL in 2000.

A native of Wyoming, Pennsylvania, Manusky attended Dallas (PA) H.S. before moving on to Colgate University, where he was a four-year letterman and an All-Colonial League selection. As a senior in 1987, Manusky was named the Colonial League's Defensive Player of the Year. He graduated with degrees in education and geology.

Manusky and his wife, Laurie, have two sons, Colton and Jake, and two daughters, Logan and Chandler.

MANUSKY'S	BACKGROUND
Disving (LD)	

riaying (LD)
1984-87 Colgate
1988-90 Washington Commanders
1991-93 Minnesota Vikings
1994-99 Kansas City Chiefs


#### Coaching

2001	Linebackers // Washington Commanders
2002-06	Linebackers // San Diego Chargers
2007-10	Defensive Coordinator // San Francisco 49ers
2011	Defensive Coordinator // San Diego Chargers
2012-15	Defensive Coordinator // Indianapolis Colts
2016	Outside Linebackers // Washington Commanders
2017-19	Defensive Coordinator // Washington Commanders
2020-21	Quality Control Assistant // University of Kentucky
2022	Inside Linebackers // Minnesota Vikings

#### ALL-PRO/PRO BOWLERS WITH MANUSKY

#### 

PRO BOWL	
PLAYER	YEAR(S)
S Mike Adams	2014-15
LB LaVar Arrington	2001
CB Vontae Davis	2014-15
LB Donnie Edwards	2002
LB D'Qwell Jackson	2014
LB Ryan Kerrigan	2016-18
LB Robert Mathis	2012-13
LB Shawne Merriman	2005-06
LB Junior Seau	2002
DT Justin Smith	2009-10
S Eric Weddle	2011
LB Patrick Willis	2007-10



Manusky played 12 seasons in the NFL: six with the Kansas City Chiefs, three with the Minnesota Vikings and three with the Washington Commanders. During his career, he recored 237 tackles, one forced fumble and one fumble recovery.



#### **KEENAN McCARDELL**

WIDE RECEIVERS

OVERALL NFL EXPERIENCE: 25th season (8 coaching, 17 accrued playing)

COACHING EXPERIENCE: 11th season
VIKINGS EXPERIENCE: Second season

Keenan McCardell enters his second season with the Minnesota Vikings in 2022 as wide receivers coach, bringing eight years of NFL coaching experience to the club. A two-time Pro Bowler and two-time Super Bowl champion, McCardell played 17 seasons in the NFL as a WR from 1991-2007.

Under the direction of McCardell, the wide receivers group turned in another impressive season, with new career highs. WR Justin Jefferson posted another record-setting season, finishing with the second-most receiving yards in the NFL (1,616), trailing only Rams WR Cooper Kupp who had 1,947. In Week 9 at Baltimore, lefferson became the second-fastest wide receiver in NFL history to 2,000 career receiving yards, doing so in only 24 games. Jefferson passed Hall of Fame WRs Jerry Rice, Randy Moss and Rams WR Odell Beckham, Jr., to set the NFL record for most receiving yards in a player's first two seasons in the league with 3,016. In addition to being named to his second consecutive Pro Bowl, Jefferson was also named NFC Offensive Player of the Month for the month of November when he caught 24 passes for 464 yards and 3 touchdowns. Jefferson's 464 yards are the 3rd most in November in franchise history, trailing Moss' 473 receiving yards in 1998 and 510 in 2000

In 2020, McCardell coached a Jacksonville receiving corps that saw WR DJ Chark become the first Jaguars player since WR Allen Robinson (2015-16) to have consecutive seasons with 5-plus receiving touchdown. WR Laviska Shenault, Jr., had the second-most catches by a Jaguars rookie (58), and he was the third rookie in team history with 600-plus yards and 5-plus touchdowns.

In 2019, the Jaguars were one of three teams in the NFL to have three wide receivers with at least 650 receiving yards. WRs Chark (1,008), Chris Conley (775) and Dede Westbrook (660) became the first trio of wide receivers in franchise history to record at least 600



In his first year with the Vikings, McCardell coached Justin Jefferson to 1,616 receiving yards, the second-most in the NFL and the second-most in franchise history, trailing Randy Moss, who posted 1,632 receiving yards in 2003.

receiving yards apiece. A 2019 Pro Bowler, Chark had 10 catches of 30+ yards, tied for fourth in the NFL. Chark joined former WRs Robinson (13 in 2015) and Jimmy Smith (12 in 1998) as the only Jaguars players with 10 or more such catches in a season.

In 2018, McCardell called upon his youngest Jags receivers to fill the void. Westbrook set career highs and led the team with 66 receptions, 717 receiving yards and 5 TDs. Westbrook joined Chiefs WR Tyreek Hill as the only players in the NFL with 500+ receiving yards and a punt return TD in 2018.

Despite having 5 wide receivers on Injured Reserve during the 2017 season, including Pro Bowl WR Robinson, McCardell's unit helped QB Blake Bortles achieve a career-high completion percentage. WR Keelan Cole set the team record for receiving yards by an undrafted rookie receiver (748) and ranked eighth in NFL history in the category.

Prior to Jacksonville, McCardell coached the wide receivers at Maryland from 2014-15. He oversaw the development of WR Stefon Diggs, whose 62 catches led the team and he ranked fourth in the Big Ten with 79.2 yards per game. Diggs had four games with 100+ yards and earned Second-Team All-Big Ten from the league coaches.

McCardell spent two seasons (2010-11) with Washington coaching wide receivers. In 2011, the overall unit had 34G receptions, the second-highest total in team history at the time and eclipsed the 4,000-yard mark. In 2010, his receivers set a then-franchise record for receptions in a season (349). McCardell's unit led the NFL with nine catches of 50+ yards.

McCardell played in 209 career NFL games with 168 starts, amassed 883 receptions for 11,373 yards and 63 touchdowns. McCardell played for five franchises in his 17 seasons.

McCardell played in Jacksonville from 1996-2001 and ranks second all-time in receptions (499) and yards (6,393) in Jaguars history including a career-best 94 receptions for 1,207 yards in 2000. McCardell earned his first Pro Bowl selection in 1996 after totaling a team-best 85 receptions for 1,129 yards. He had consecutive 90+catch seasons in 2000 and 2001 and was voted No. 7 on the Jaguars All-25, by members of the local media.

McCardell joined Tampa Bay from 2002-03, played in San Diego from 2004-06 and finished in 2007 with Washington. While in San Diego, McCardell was teammates with Vikings Radio Network analyst Ben Leber.

In his debut season in Tampa in 2002, the Bucs went 12-4 in the regular season en route to a winning Super Bowl XXXVII over Oakland, catching both of Tampa Bay's scoring passes in the game. In 2003, he went to his second Pro Bowl following an 1,174-yard, 8 touchdown season on 84 catches. McCardell caught a career-best nine touchdowns in San Diego during the 2005 season.

McCardell entered the league in 1991 after being drafted by Washington in the 12th round of the NFL Draft out of the University of Nevada-Las Vegas. He spent his rookie season on Injured Reserve for a club that would win Super Bowl XXVI over Buffalo at the Metrodome in Minneapolis.

Upon finishing his playing career, McCardell began coaching by completing a Bill Walsh Minority Fellowship with the New York

Giants during the team's 2009 training camp. He also coached the West wide receivers in the 2010 East-West Shrine Game.

McCardell worked in broadcasting as a studio analyst for Comcast SportsNet for Washington's kickoff show in 2008 and served as a college football analyst for the Mountain West Network in 2009

McCardell has five children: daughters Keandra, Nia and Nakeeya', and sons Keenan II and Kylan.

#### McCARDELL'S BACKGROUND

#### Player (WR)

1987-90 .... UNLV

1991...... Washington Commanders

1992-95 .... Cleveland Browns

1996-01.....Jacksonville Jaguars

2002-03... Tampa Bay Buccaneers

2004-06... San Diego Chargers

2007...... Washington Commanders

Coach

2010-11..... Washington Commanders // Wide Receivers

2014-16 .... Maryland // Wide Receivers

2017-20 .... lacksonville laguars // Wide Receivers

2021-..... Minnesota Vikings // Wide Receivers

#### ALL-PRO/PRO BOWLERS WITH McCARDELL

 ALL-PRO
 YEAR

 PLAYER
 YEAR

 WR Justin Jefferson
 2021 (2nd)

PRO BOWL

 PLAYER
 YEAR(S)

 WR DJ Chark
 2019

 WR Justin Jefferson
 2021



Keenan McCardell caught two touchdowns in the Super Bowl XXXVII win over the Raiders, becoming the 12th player in NFL history to catch two scores in the big game.

#### THE NFL'S EARLY DAYS IN MINNESOTA


As the NFL embarks on its 103rd season in 2022, a debt is owed to the forerunners of pro football in Minnesota that dates back to the roaring 20s. Early semi-pro football clubs played throughout the state, and the Twin Cities was a hotbed of football action, featuring teams as diverse as the St. Paul Ideals to the established Minneapolis Marines, who later evolved into the Minneapolis Red Jackets. The most famous team was the Duluth Eskimos, featuring Hall of Famer Ernie Nevers.

The original pro franchise in northern Minnesota, the Duluth Kelleys, derived their name from their primary sponsor and outfitter, the Kelley Hardware Store. The team floundered from 1923-25 before changing ownership when local Duluth businessman Ole Haugsrud, a 25-year-old entrepreneur, jumped at the chance to be involved in pro football ownership. Haugsrud used his high school connection from Superior, WI, to Standford All-American fullback Ernie Nevers, the hero of the 1925 Rose Bowl, to put Duluth on the sporting map.

Haugsrud convinced Nevers, who was pitching for the St. Louis Browns, to leave pro baseball behind and compete in pro football to push NY Yankees star Red Grange as the biggest box-office draw in the fledgling NFL. Haugsrud knew to market his team around its star, renaming the team Ernie Nevers' Duluth Eskimos. The other NFL owners, eager to get fans in the stands of their growing game, were happy to schedule the Eskimos but not as excited to travel to Duluth. Thus, the Eskimos were designated as a "road team", traveling to such locales as Canton, Providence, Hartford and New York. The Eskimos took to the rails, traveling feverishly and playing

29 games in just under 17 weeks, including games in 5 cities in just 8 days.

The appeal of Nevers, who was playing for an unheard-of salary of \$50,000 for the 1926 and '27 campaigns, helped the home teams draw crowds they had previously only dreamed of. Ultimately, the \$3,000-\$4,000 paydays the Eskimos were taking in from games was not enough to keep the team afloat. After the 1927 season, Nevers returned to Stanford as an assistant coach, the team suspended operations and remained dormant until Haugsrud sold his franchise to East Coast investors who wanted teams in larger population centers. As part of his sale agreement, Haugsrud had a stipulation in the deal that if an NFL franchise returned to MInnesota that he would have first rights to buy into the team. Haugsrud did not let the NFL owners forget the agreement, and in 1960 purchased 10 percent of the expansion Vikings for \$60,000. Haugsrud was a Vikings director until his death in 1976.



**Duluth Eskimos star Ernie Nevers** 



#### **CURTIS MODKINS**

RUNNING BACKS/RUN GAME COORDINATOR

OVERALL NFL EXPERIENCE: 15th season
COACHING EXPERIENCE: 27th season
VIKINGS EXPERIENCE: First season

The Minnesota Vikings named Curtis Modkins running backs/run game coordinator on Feb. 16, 2022. Modkins, a 27-year coaching veteran, has spent the past four seasons with the Denver Broncos as the team's running backs coach.

Modkins has been with seven previous teams since his start in the NFL in 2008, primarily serving as a running backs coach but has offensive coordinator experience with the Buffalo Bills (2010-12) and San Francisco 49ers (2016), the same 49ers staff that Vikings General Manager Kwesi Adofo-Mensah and Head Coach Kevin O'Connell worked on 2016. Modkins has worked with two NFL Pro Bowlers, RB Phillip Lindsay (2018) and RB C.J. Spiller (2012), and four 1,000-yard rushers, Lindsay (Denver, 2018-19), RB Jordan Howard (Chicago, 2017), Reggie Bush (Lions, 2013) and Spiller (Bills, 2012).

During the 2021 season, Modkins helped guide RB Melvin Gordon III (918) and rookie RB Javonte Williams (903) to 900-plusyard seasons, becoming the first running back duo since Houston Texans RBs Arian Foster (1,224) and Ben Tate (942) in 2011 to accomplish this feat. Additionally, Gordon III and Williams both scored two touchdowns against Detroit in Week 14, becoming just the third running back duo in Broncos history to post two touchdowns in the same game, the first since RBs Gene Mingo and AI Frazier against the Oakland Raiders in 1962. Williams, a 2021 PFWA AII-Rookie Team member, posted 1,129 scrimmage yards in 2021, becoming just the seventh rookie in team history to finish the season with at least 1,000 scrimmage yards.

Led by Gordon III and Lindsay, the Broncos nearly rushed for 2,000 yards in 2020, while Gordon's 4.59 rushing average ranked fourth in the AFC. Under Modkins, Lindsay rushed for 1,011 yards in 2019 and 1,037 in 2018, making him the first undrafted player in NFL history to top the 1,000-yard mark in consecutive seasons to start their career. In 2019, Lindsay became the first undrafted offensive player to record consectuive 1,000 rushing yard seasons. In 2018, he also became the first undrafted offensive player to reach the pro bowl.

Before helping Howard to 1,122 rushing season with the Bears in 2017, Modkins was an offensive coordinator/run game coordinator for the 49ers (2016), helping RB Carlos Hyde to 988 rushing yards on the year. Hyde also finished averaging 76.0 rushing yards per game, which is a career high. Modkins helped QB Colin Kaepernick to a 90.7 passer rating in his 11 starts, highlighted by throwing 16 touchdowns to only four interceptions in 2016.

As the run game coordinator/running backs coach for the Lions in 2013-15, Modkins oversaw the production of Bush and RB Joique Bell, helping the two to become the first backfield in NFL history to each register 500 rushing yards and 500 receiving yards in the same season in 2013. In his final season in Detroit, Modkins guided rookie RB Ameer Abdullah to a career-best 597 rushing yards.

While working as the Bills offensive coordinator (2010-12), Modkins directed a unit in which QB Ryan Fitzpatrick topped 3,000 passing yards each season and WR Steve Johnson reached the 1,000-yard mark in each campaign. With Spiller earning his

first Pro Bowl selection in 2012 after running for 1,244 yards, the Bills featured a 3,000-yard passer, a 1,000-yard rusher and a 1,000-yard receiver for the first time in 10 seasons.

Modkins began his NFL coaching career with the Kansas City Chiefs in 2008 and then moved to the Arizona Cardinals in 2009 before becoming the Bills offensive coordinator.

Modkins spent 13 years working at the collegiate level before making his way to the NFL, spending time as the running backs coach (2003-07) and defensive backs coach (2002) with Georgia Tech, cornerbacks coach with the University of New Mexico (1998-2001) and tight ends coach (1997) and secondary coach with TCU.

A native of Marlin, Texas, Modkins played football at TCU (1989-92) and finished his career with the third-most rushing yards in school history (2,763).

#### MODKINS' BACKGROUND

#### Player (RB)

1989-1992......TCU

#### Coach

Coucii	
1996	. Secondary // TCU
1997	. Tight Ends // TCU
1998-2001	. Cornerbacks // New Mexico
2002	. Defensive Backs // Georgia Tech
2003-07	. Running Backs // Georgia Tech
2008	. Running Backs // Kansas City Chiefs
2009	. Running Backs // Arizona Cardinals
2010-12	. Offensive Coordinator, RBs // Buffalo Bills
2013-15	. Run Game Coordinator, RBs // Detroit Lions
2016	. Offensive Coordinator // San Francisco 49er
2017	. Running Backs // Chicago Bears
2018-21	. Running Backs // Denver Broncos

#### 1,000-YARD RUSHERS UNDER MODKINS

Dating back to his time with the Bills in 2012, Modkins has coached four 1,000-yard rushed in the NFL, with the most recent running back being Phillip Lindsay in 2019.

YEAR, PLAYER	RUSHING YARDS
2019, Phillip Lindsay (DEN)	1,011
2018, Phillip Lindsay (DEN)	1,037
2017, Jordan Howard (CHI)	1,122
2013, Reggie Bush (DET)	1,006
2012, C.J. Spiller (BUF)	1,244

#### PRO BOWLERS WITH MODKINS

# PRO BOWL YEAR PLAYER 2018 RB Phillip Lindsay 2018 RB C.J. Spiller 2012



#### **DERRON MONTGOMERY**

**OUALITY CONTROL - OFFENSE** 

OVERALL NFL EXPERIENCE: First season
COACHING EXPERIENCE: 10th season
VIKINGS EXPERIENCE: First season

Derron Montgomery enters his first season in the NFL as an offensive quality control assistant with the Vikings in 2022, after previously serving as a senior offensive analyst for the University of Arizona. He brings nine seasons of coaching experience to Head Coach Kevin O'Connell's staff.

While with Arizona in 2021, Montgomery helped WR Stanley Berryhill III finish second in the Pac-12 in receptions (83) and fourth in receiving yards (744), ultimately earning him First-Team All-Pac-12 (all-purpose) honors and an honorable mention as a wide preciper.

Prior to his time with the Wildcats, Montgomery spent time at the University of Georgia as the assistant director of player development from 2018-20.

Montgomery served as an assistant head coach with Abilene Christian, working with the fullbacks and tight ends from 2016-17 after his time as the offensive coordinator for New Mexico Highlands in 2016.

In his time with Michigan as the wide receivers coach in 2015, he helped Michigan to a 10-3 overall record and a postseason citrus Bowl victory over Florida. Montgomery assisted passing game coordinator Jedd Fisch in running position meetings, rotations and subs in game, and he recruited the Texas and South Florida areas. He also helped WRs Jehu Chesson and Amara Darboh both top 50 catches for more than 700 yards. Chesson was named to the All-Big Ten First Team by the coaches, and won the Bo Schembechler MVP award.

Montgomery began his coaching career as a student assistant coach at Abilene Christian from 2010-12 and then served as an intern coaching assistant for Miami (2012-13) before serving as the assistant wide receivers coach for Miami from 2013-14. While with Miami, he helped WR Phillip Dorsett lead the ACC in receiving touchdowns (10) and receiving yards per reception (24.2) in 2014. WR Allen Burns had a career-high 62 reception for 1,162 receiving yards and six touchdowns in 2013. His 1,162 receiving yards were fourth-best in the ACC. Montgomery helped Miami to consecutive postseason bowl appearances in 2013 (Athletic Bowl) and 2014 (Independence Bowl).

Montgomery has worked briefly with the Cleveland Browns

and Baltimore Ravens in his career. In July 2014 and 2015, he was a training camp volunteer with the Browns, where he crossed paths with then Head Coach Mike Pettine and then quarterbacks coach Kevin O'Connell. From January to February in 2012, he worked with the Baltimore Ravens as a postseason volunteer, where he assisted Wilbert Montgomery, his father and Ravens running backs coach, with postseason evaluation and scouting reports of NFL prospects. Wilbert Montgomery played nine seasons in the NFL, eight with the Eagles and one with the Detroit Lions, and is second all-time in Eagles rushing yards (6,538) and touchdowns (45).

The Garland, Texas, native played wide receiver at lowa State from 2006-09 before his playing career ended due to an injury in 2009. He then transferred to Abilene Christian where he obtained his bachelor's in criminal justice in 2011. Montgomery also has his master's in arts and liberal studies from the University of Miami.

#### MONTGOMERY'S BACKGROUND

#### Plaver (WR)

2006-09...... Iowa State

#### Coach

2010-12 Student Assistant Coach // Abilene Christian
2012-13 Intern Coaching Assistant // Miami
2013-14 Assistant Wide Receivers // Miami
2015 Wide Receivers // Michigan
2016 Offensive Coordinator // New Mexico Highlands
2016-17 Assistant Coach - FB/TE // Abilene Christian
2018-20 Assistant Director of Player Development // Georgia
2021 Senior Offensive Analyst // Arizona
2022Quality Control - Offense // Minnesota Vikings

#### NFL DRAFT PICKS WITH MONTGOMERY (FIRST THREE ROUNDS)

PLAYER	YEAR, ROUND
WR Phillip Dorsett	2015 (1st)



#### **CHRIS O'HARA**

QUARTERBACKS

OVERALL NFL EXPERIENCE: Ninth season
COACHING EXPERIENCE: 14th season

VIKINGS EXPERIENCE: First season



Chris O'Hara begins his first season as a position coach and first with the Vikings in 2022, serving as the club's quarterbacks coach. O'Hara brings 13 seasons of overall coaching experience and eight seasons in the NFL. He most recently served as the offensive assistant during the 2021 season for the Los Angeles Rams, who won Super Bowl LVI.

O'Hara assisted in QB Matthew Stafford's first season with the team, helping him throw for the third-most passing yards (4,886) and second-most touchdowns (41) in the NFL, all while achieving his career-best 102.9 passer rating (in seasons with more than eight starts). In his first year as offensive assistant, O'Hara had a hand in helping WR Cooper Kupp have one of the best receiving seasons in NFL history, leading the NFL in receptions (145), receiving yards (1,947) and receiving touchdowns (16), earning AP First-Team All-Pro and Pro Bowl honors.

O'Hara spent the 2020 season with the Jacksonville Jaguars after spending the previous three seasons working with Jay Gruden in Washington (2017-19) as an offensive quality control coach.

Prior to his stint in Washington, O'Hara worked as an offensive

coaching associate with the Jaguars from 2014-16. In 2015, the Jaguars' offense accounted for 35 TD passes, shattering the previous team record of 28 set in 2007.

Before entering the NFL ranks, O'Hara spent three seasons coaching on the defensive side of the ball at the University of Miami from 2011-13, including one season as a graduate assistant and two as a student assistant. In his final season with the Hurricanes, O'Hara helped Miami finish third in the ACC with 27 takeaways.

Prior to working at Miami, O'Hara spent two seasons at Temple University, serving as a student assistant with the school's football team.

A native of Swoyersville, Pennsylvania, O'Hara graduated from the University of Miami in December 2012 with a degree in sports administration. He and his wife Cynthia married in 2019 and have a son. Lincoln.

#### O'HARA'S BACKGROUND

Loacn	
2009-10	Student Assistant // Temple
2011-12	Student Assistant // Miami
2013	Graduate Assistant // Miami

2014-16 ...... Offensive Coaching Assistant // Jacksonville Jaguars 2017-19 ..... Offensive Quality Control // Washington Commanders 2020 ...... Offensive Assistant // Jacksonville Jaguars 2021 ..... Offensive Assistant // Los Angeles Rams 2022 ...... Quarterbacks Coach // Minnesota Vikings

#### ALL-PRO/PRO BOWLERS WITH O'HARA

ALL-PRO	
PLAYER	YEAR(S)
WR Cooper Kupp	2021

PRO BOWL	
PLAYER	YEAR(S
WR Cooper Kupp	
G Brandon Scherff	2017, 2019
T Trent Williams	2017, 2018



#### JUSTIN RASCATI

ASSISTANT OFFENSIVE LINE

**OVERALL NFL EXPERIENCE:** Fourth season

COACHING EXPERIENCE: 13th season VIKINGS EXPERIENCE: First season

The Minnesota Vikings named Justin Rascati assistant offensive line coach on Feb. 17, 2021, after he spent the past three seasons with the Denver Broncos as an offensive quality control assistant.

After spending his first two seasons in Denver assisting offensive line coach Mike Munchak and newly hired Vikings offensive line coach Chris Kuper, Rascati worked more with the team's quarterbacks in 2021.

In his role working with the quarterbacks, Rascati aided in QB Teddy Bridgewater recording 3,052 passing yards, 18 touchdowns and a 94.9 passer rating.

While with Denver in 2020, the offensive line used five different combinations and featured steady improvement throughout the year. The unit, which included Second-Team All-Pro T Garett Bolles, tied for fourth in the NFL in sacks allowed (19) and sacks allowed per game (1.5) through the final 14 weeks of the season.

With the Broncos in 2019, Rascati assisted an offensive line that included three players who started all 16 games (Bolles, C Connor McGovern & G Dalton Risner). He was part of an offensive staff that helped RB Phillip Lindsay rush for more than 1,000 yards.

Prior to his jump to the NFL, Rascati was the offensive coordinator/quarterbacks coach for the University of Tennessee-Chattanooga, helping the team to a three-win improvement from 2017 (3-8) to 2018 (6-5).

Rascati coordinated the offense for Tennessee Tech in 2016 following two seasons as wide receivers coach and passing game coordinator for the University of Tennessee-Martin. He began his collegiate coaching career as quarterbacks coach for Weber State University from 2012-13 following two seasons (2010-11) as offensive coordinator for Kentucky Country Day School in Louisville, Kentucky.

A former quarterback, Rascati played collegiately at the University of Louisville in 2003 before transferring to James Madison University. He passed for 5,912 yards with 51 touchdowns and only 16 interceptions in three seasons (2004-06) at JMU, leading the Dukes to a 13-2 record and the program's first FCS National Championship in 2004.

A graduate of Buchholz High School in Gainesville, Florida, Rascati finished his prep career as the school's all-time leader in career passing yards (5,033) and passing touchdowns (45). In 2019, He was selected to participate in the prestigious American Football Coaches Association 35 Under 35 Coaches Leadership Institute at the AFCA Convention in San Antonio.

Rascati and his wife, Jennifer, have three boys: Rhett, Rhys and Riley. He was born on Feb. 8, 1984.

#### RASCATI'S BACKGROUND

#### Player (OB)

2002-03...... Louisville 2004-06...... James Madison

#### Coach

2010-11	OC // Kentucky Country Day School (Louisville)
2012-13	Quarterbacks // Weber State
2014-15	WR/Passing Game Coordinator // Tennessee-Martin
2016	Offensive Coordinator // Tennessee Tech
2017-18	Offensive Coordinator/QBs // Tennessee-Chattanooga
2019-21	Offensive Quality Control // Denver Broncos
2022	Assistant Offensive Line // Minnesota Vikings

#### ALL-PRO/PRO BOWLERS WITH RASCATI

ALL-PRO	
PLAYER	YEAR
T Garett Bolles	2020



#### **CHRIS RUMPH**

**DEFENSIVE LINE** 

OVERALL NFL EXPERIENCE: Third season
COACHING EXPERIENCE: 26th season
VIKINGS EXPERIENCE: First season

Chris Rumph enters his first season with the Minnesota Vikings and third overall in the NFL as defensive line coach after spending the 2021 season as the defensive line coach for the Chicago Bears. Rumph brings two-plus decades of coaching experience, including 18 in the collegiate ranks and two in the NFL.

During his college coaching career, he worked with 25 NFL draft picks, including three first-round selections (DE Gaines Adams, DT Taven Bryan, DT Malcom Brown).

In the 2021 season, Rumph's second in the NFL, Chicago registered 49 sacks on the season, fourth-most in the league. Additionally, Chicago's defense limited opponents to a third-down conversion rate of 42.1%, which ranked second in the NFL behind the Buffalo Bills (40.7%).

He entered the professional coaching ranks as outside linebackers coach for the Houston Texans in 2020.

Prior to joining the 2020 Texans staff, Rumph spent two seasons as the co-defensive coordinator and outside linebackers coach at the University of Tennessee. In 2018, his first season with the team, the Vols defense was one of the most improved in the FBS, jumping 74 spots in run defense with opponents rushing for nearly 100 fewer yards per game than in 2017. Under the guidance of Rumph, 2020 NFL Draft pick Darrell Taylor emerged as a standout player in 2018, leading the Vols in both sacks (8.0), tackles for loss (11.0), forced fumbles (3) and fumble recoveries (2) en route to Team MVP honors. Taylor earned Bednarik National Player of the Week, Walter Camp National Defensive Player of the Week and SEC Defensive Player of the Week honors after his foursack performance in the win over No. 12 Kentucky. Taylor's foursack effort was only the third in Tennessee history. Additionally, Taylor recorded 3.0 sacks and two forced fumbles to go along with six tackles at Georgia. He was one of two Power-5 players with multiple three-sack games in 2018.

He served as the defensive line coach for the University of Florida in 2015 before being promoted to co-defensive coordinator prior to the 2017 season, and served as full-time defensive coordinator for the final four games of the season after Randy Shannon was promoted to interim head coach. Under Rumph's direction in 2016, Florida ranked fifth in the SEC in rushing defense (114.5 ypg) and finished fourth in the conference in sacks with 31. The 2015 Gators team was one of the nation's best at getting to the quarterback, registering 40 sacks, which ranked fifth nationally and tied for the sixth highest in school history. During his tenure in Gainsville, Rumph produced a host of talent along the defensive line, including five NFL draft picks - Taven Bryan (2018), Caleb Brantley (2017), Joey Ivie (2017), Alex McCalister (2016) and Jonathan Bullard (2016).

Before heading to Florida, Rumph spent one season at Texas as the program's assistant head coach for defense/defensive line. Under Rumph's mentorship, the Longhorns had one of the nation's top defensive lines and ranked 12th in the country with 40 sacks. Texas finished the season ranked 26th in the FBS in total defense (348.5 ypg). The Longhorns 2014 defense was led by DT Malcom Brown, who was a consensus All-American and

a finalist for the Nagurski and Outland Trophies. Brown was selected in the first round of the 2015 NFL Draft by the New England Patriots. Fellow DT Hassan Ridgeway also had a big season for the Longhorns, ranking second on the team with 6.0 sacks – which also ranked second among defensive tackles in the Big 12 – and 11 tackles for loss. Ridgeway was a fourth-round pick by the Indianapolis Colts in the 2016 NFL Draft.

Rumph spent three seasons as defensive line coach for Nick Saban at Alabama from 2011-13 and was part of the Crimson Tide's back-to-back BCS national championship teams in 2011 and 2012. During his time in Tuscaloosa, Rumph also coached Vikings defensive lineman Dalvin Tomlinson in 2013, prior to him being selected in the 2017 NFL Draft.

Alabama ranked fifth nationally in total defense (286.5 yards per game) in 2013 and seventh in rush defense (106.2 yards per game). Defensive end Ed Stinson earned All-SEC Second-Team accolades for the Tide.

The Crimson Tide featured the country's top-ranked scoring, total and rushing defense in 2012, allowing just 10.9 points per game, 250.0 yards per game and 76.4 yards rushing per game. Alabama's stifling defense saved its best performance for last as the Tide shut out top-ranked LSU in the national title game by a score of 21-0. Alabama surrendered just five first downs and allowed LSU to cross the 50-yard line just once the entire game. Alabama's 2011 defense was one of the most dominant in the history of college football.

The Crimson Tide allowed just 8.2 points per game and gave up 183.6 total yards per contest, the fewest by an FBS team in records dating to 1996. Alabama also led the country in passing defense (111.5 ypg) and rushing defense (72.2 ypg).

The 2011 team featured five players along the defensive line that would end up being drafted by NFL teams: NT Josh Chapman, DE Quinton Dial, DT Jesse Williams, DE Jeoffrey Pagan and DE Ed Stinson. Chapman earned All-SEC Second-Team honors that season. In total, Rumph coached six NFL Draft picks on the defensive line during his three-year stint with the Crimson Tide

Rumph was hired as Clemson's defensive line coach in 2006, serving in the role until 2009 when he focused solely on the Tigers' defensive ends. The Tigers ranked among the top 25 nationally in scoring defense and total defense during each of Rumph's five seasons at Clemson. In 2010, Rumph coached unanimous All-American defensive end Da'Quan Bowers, who led the nation in sacks (15.5) and was tied for first in tackles-forloss (26.0). He won both the Nagurski Trophy as the nation's top defensive player, and the Hendricks Award as the nation's top defensive end, and was a second-round pick in the 2011 NFL Draft by Tampa Bay.

In Rumph's first year with the Tigers, he worked with defensive end Gaines Adams, who was the fourth overall selection in the 2007 draft by Tampa Bay after receiving unanimous All-America honors as a senior. Adams tallied 12.5 sacks to rank fourth in the nation. In his five-year career at Clemson, Rumph coached nine NFL draft picks and four All-ACC selections.

Rumph served as the outside linebackers coach at Memphis from 2003-05, helping lead the Tigers to three consecutive bowl games, including a pair of bowl victories in 2003 and 2005. Memphis won 24 games during his three seasons on staff.

The Memphis defense ranked 23rd in the nation in turnover margin in 2005 when the Tigers posted a 7-5 record. The defensive unit allowed just 125.6 yards per game on the ground, first in Conference USA and 27th in the nation. Two of Rumph's players, Tim Goodwell and Carlton Baker, were the top two tacklers on the defense. Goodwell led the team in tackles with 102 and Baker had 88, including a team best five sacks.

In 2004, Goodwell and fellow linebackers Carlton Baker and Quinton McCrary were three of the top four tacklers on the team, accounting for 284 of the team's total tackles. Rumph's linebackers also logged 10 of the team's 23 sacks in 2004 as Memphis started the year 5-1 and was ranked in the top 25 of *The Associated Press* poll, the first top-25 ranking in the history of the program.

During Rumph's first year at Memphis in 2003, the Tigers finished the year ranked ninth in the nation in total defense, while linebacker Coot Terry was named to the All-Conference USA team.

Rumph served as South Carolina State's defensive backs coach in 2002 after a five-year stint as head coach at Calhoun County High School in his hometown of St. Matthews, South Carolina, from 1997-2001. Rumph also worked as a graduate assistant coach at the University of South Carolina in the spring of 1997 prior to being named the head coach at Calhoun County High.

Rumph was a four-year letterwinner at the University of South Carolina, where he starred as a linebacker for the Gamecocks under head coaches Sparky Woods and Brad Scott, totaling 141 career tackles. Rumph helped lead USC to its first bowl victory in the 1995 Carquest Bowl. He earned his bachelor's degree from South Carolina in 1994. He and his wife Kila are the proud parents of two sons, Christopher and Elijah. Christopher was drafted in the fourth round (118th overall) of the 2021 NFL

Draft by the Los Angeles Chargers and played in all 16 games this past year.

#### RUMPH'S BACKGROUND

#### Plaver (LB)

1991-94 ...... University of South Carolina


#### Coach

# NFL DRAFT PICKS WITH RUMPH (TOP 3 ROUNDS)

PLAYER	SCHOOL	YEAR, ROUND
DE Darrell Taylor	Tennessee	2020, 2nd
LB Jachai Polite	Florida	2019, 3rd
DT Taven Bryan	Florida	2018, 1st
DL Jon Bullard	Florida	2016, 3rd
DE Andre Branch	Clemson	2012, 2nd
DT Brandon Thompson	Clemson	2012, 3rd
DE Jarvis Jenkins	Clemson	2011, 2nd
DE Da'Quan Bowers	Clemson	2011, 2nd
DE Phillip Merling	Clemson	2008, 2nd
DE Gaines Adams	. Clemson	2007, 1st



Rumph pictured with his son, Chris Rumph II, while he was coaching the Bears defensive line in 2021. Rumph's son was a fourth round pick (118th overall) by the Los Angeles Chargers in 2021. During his rookie season in the NFL, Rumph II played in all 16 games at outside linebacker and registered 1.0 sack, a takedown on OB Joe Burrow in Week 13.



# **SAM SIEFKES**

ASSISTANT LINEBACKERS

OVERALL NFL EXPERIENCE: Second season

COACHING EXPERIENCE: 12th season
VIKINGS EXPERIENCE: Second season

Sam Siefkes (pronounced seef-kiss) enters his second season with the Vikings as an assistant linebackers coach after working as a defensive quality control/assistant linebackers coach in 2021. He assisted the day-to-day operations for the defensive staff and worked with the linebacker unit in 2021. Siefkes previously served as the defensive coordinator and inside linebackers coach at Wofford College (2018-20).

In 2021, Siefkes helped oversee a linebackers unit led by LB Eric Kendricks, who finished the season with 143 tackles, 5.0 sacks and two interceptions. With LB Anthony Barr missing several games in 2021, Siefkes assisted with LB Nick Vigil's role, overseeing his 12 starts, in which he tallied 85 tackles and a pick-six.

Siefkes spent his third year at Wofford preparing the defense for its Spring 2021 slate as the 2020 season was postponed due to the COVID-19 pandemic.

During the 2019 season, the Terriers defense was ranked 20th in the nation in total defense as the team won the Southern Conference Championship for the third straight season and competed in the NCAA FCS Playoffs for the fourth consecutive year. Among Southern Conference schools, the defense ranked first in total defense, first in rushing defense and second in scoring defense.

In his first season at Wofford, Siefkes' defense was ranked first in the Southern Conference in total defense, scoring defense, passing defense and rushing defense. Nationally, the squad was 12th in total defense and eighth in scoring defense. The team posted a 9-4 overall record and won the Southern Conference Championship. In the NCAA FCS Playoffs, the Terriers advanced to the second round.

Prior to Wofford, Siefkes spent two seasons as the defensive coordinator at UW-Platteville. The defense allowed only 18.9 points per game and posted three shutouts in 2017, and he helped lead UW-Platteville to an 8-3 record and a playoff appearance in 2016.

In 2015, Siefkes served as a graduate assistant defensive

coach for the Wisconsin Badgers. While with the Badgers, he worked directly with former defensive coordinator and current Baylor head coach Dave Aranda and the defensive line during practice and team meetings.

Siefkes also worked at Florida International University in 2014 and his alma mater, Wisconsin-La Crosse, from 2012-14. Siefkes coached defensive backs, linebackers, and specialists while with UW-LaCrosse.

In addition to coaching, Siefkes has experience in strength and conditioning with the Air Force Academy. He received a Bachelor's of Science in Exercise and Sports Science from the University of Wisconsin-La Crosse and a Master's of Science in Educational Leadership and Policy Analysis (Intercollegiate Athletic Administration) from the University of Wisconsin-Madison.

He and his wife, Carrissa, were married in July of 2020.

#### SIEFKES' BACKGROUND

#### Coaching

Coaching
2010 Purdue // Student Manager
2012-13 Wisconsin-LaCrosse // Defensive Assistant/DB
2013-14 Wisconsin-LaCrosse // Defensive Assistant/LB
2014 FIU // Defensive/Special Teams Quality Control
2015 Wisconsin // Defensive Quality Control
2016Wisconsin // Defensive Graduate Assistant/DL/LB
2016-17UW-Platteville // Defensive Coordinator/ILB
2018-20Wofford College // Defensive Coordinator/ILB
2021 Minnesota Vikings // Def. Quality Control/Asst. LB
2022Minnesota Vikings // Assistant Linebackers

# ALL-PRO/PRO BOWLERS WITH SIEFKES

PRO BOWL	
PLAYER	YEAR(S
S Harrison Smith	202



# **MIKE SMITH**

OUTSIDE LINEBACKERS/PASS RUSH SPECIALIST

OVERALL NFL EXPERIENCE: 13th season (10 coaching. 3 playing)

COACHING EXPERIENCE: 14th season
VIKINGS EXPERIENCE: First season

Mike Smith joins as the Vikings as outside linebackers/ pass rush specialist after spending the past three seasons with the Green Bay Packers. He brings nine previous years of coaching experience to Minnesota. Smith worked with Assistant Head Coach Mike Pettine, while he was the defensive coordinator in Green Bay (2019-20) and for the New York Jets (2010-12). Vikings Head Coach Kevin O'Connell played quarterback for the Jets from 2009-11, overlapping with Smith and Pettine.

During the 2021 season, Smith coached LBs Rashan Gary

and Preston Smith to nine-plus sack seasons, becoming the second linebacker duo in team history to accomplish this feat. The other duo was Smith and LB Za'Darius Smith in 2019. The Packers were also one of two teams to have two linebackers to record nine-plus sacks in 2021; the other was Arizona Cardinals LBs Chandler Jones (10.5) and Markus Golden (11.0).

Smith's unit again led the Packers' pass rush effort in 2020. Z. Smith was named to the Pro Bowl for the secondstraight season after tying for fourth in the NFL with 12.5 sacks. He became the first Packers defender to earn a Pro Bowl selection in consecutive years since LB Clay Matthews in 2014-15. Additionally, Z. Smith earned Associated Press Second-Team All-Pro honors for the first time in his career, becoming the first Packers LB to be named All-Pro since Matthews in 2012.

In his first two years playing under Smith (2019-20), Z. Smith posted 26.0 sacks, the most by a player in his first two seasons with the Packers and tied for third in the NFL over that span. Smith also oversaw the development of second-year LB Gary in 2020. Despite only starting four games, Gary finished second on the team with 5.0 sacks and tied for second on the team with 11 quarterback hits during the regular season.

In his first season with the Packers, Smith oversaw the most productive pass-rushing duo in the NFL. Z. Smith (13.5) and P. Smith (12.0) both posted career-high sack totals as they became the first duo in team history (since 1982) to post 12-plus sacks each in the same season and the first duo in NFL history to both register 12-plus sacks in their first season as teammates.

In 2018. Smith tutored LB Dee Ford, who tied for second among NFL linebackers with a career-high 13 sacks on his way to earning Pro Bowl recognition for the first time in his career. Ford was also tied for the league lead (DE J.J. Watt) with a career-best seven forced fumbles, tied for the second most in a season in franchise history behind only LB Derrick Thomas (eight in 1992). Smith also coached veteran LB Justin Houston in 2018, helping him register nine sacks and five forced fumbles in 12 games of action. Ford and Houston became the first Kansas City duo to both register five-plus forced fumbles in the same season since DEs Jared Allen and Tamba Hali accomplished the feat in 2006. Ford and Houston joined Broncos LBs Von Miller and Bradley Chubb as the only teammate duo in the NFL in 2018 to both register nine-plus sacks on the season. The defensive line also helped the Chiefs rank No. 1 in the league in takeaways (33), fifth in red-zone defense (49.1

Prior to his arrival in Kansas City, Smith coached at his alma mater, Texas Tech, for three seasons (2013-15). He served as the co-defensive coordinator and defensive line coach in 2015 after working as the interim defensive coordinator and outside linebackers coach in 2014. Under his guidance in 2014, junior LB Pete Robertson led the Big 12 and was tied for seventh in the country with 12 sacks on his way to earning AP First-Team All-Big 12 honors. Smith served as the co-defensive coordinator and outside linebackers coach in his first season with the Red Raiders in 2013, helping the defense nearly double its takeaways total from the previous season.

percent) and tied for sixth in TDs allowed (34).

Smith worked the previous three seasons for the New York Jets, coaching the outside linebackers in 2012 and serving as a coaching intern in 2010-11. In 2012, he was part of a staff that helped the Jets rank second in the league in passing yards allowed (189.8 ypg) and opponent completion percentage (53.8) and seventh in opponent passer rating (78.2). Smith helped tutor LB Aaron Maybin in 2011, who led the Jets with 6.0 sacks and four forced fumbles in only 13 games of action. Smith was part of a defensive staff that helped New York rank third in the league in total defense (291.5 ypg), run defense (90.9 ypg) and yards allowed per carry (3.56) in 2010 as the Jets advanced to the AFC Championship Game.

Smith's coaching career began in 2009, when he served as the linebackers coach at the University of Hawai'i, where he helped LB Blake Soares post a team-high 107 tackles (58 solo) on his way to earning First-Team All-Western Athletic Conference

honors

Smith was a four-year letterwinner as a linebacker at Texas Tech, where he was named team MVP and captain as a senior in 2004. At the time of his graduation, he was one of just five Texas Tech players to have appeared in 50-plus career games. He was tied for the team lead with 83 tackles as a senior, earning All-Big 12 honorable mention as he helped lead the Red Raiders to an 8-4 overall record and an upset win over No. 4-ranked California.

Smith was drafted by the Baltimore Ravens in the seventh round (No. 234 overall) of the 2005 NFL Draft and went on to play from 2005-07 for the Ravens before his career was cut short due to injuries in 2008.

Born Sept. 2, 1981, in Lubbock, Texas, Smith earned a degree in communication studies at Texas Tech. He and his wife, Emily, have two daughters, Kennedy and Finley, and a son, Weston.

# SMITH'S BACKGROUND

# Player (LB)

2001-05 ..... Texas Tech

2005-07 ...... Baltimore Ravens

#### Coach

2009	Linebackers // Hawai'i
2010-11	Coaching Intern // New York Jets
2012	Outside Linebackers // New York Jets
2013	Co-Defensive Coordinator/OLBs // Texas Tech
2014	Defensive Coordinator/OLBs // Texas Tech
2015	Co-Defensive Coordinator/DL // Texas Tech
2016-17	Assistant Defensive Line // Kansas City Chiefs
2018	Outside Linebackers // Kansas City Chiefs
2019-21	Outside Linebackers // Green Bay Packers
2022	OLBs/Pass Rush Specialist // Minnesota Vikings

# ALL-PRO/PRO BOWLERS WITH SMITH

ALL-PRO	
PLAYER	YEAR
LB Za'Darius Smith	2019-20 (2nd)

PRO BOWL	
PLAYER	YEAR(S)
LB Dee Ford	2018
LR 7a'Darius Smith	2019-20



The Vikings argeed to terms with OLB Za'Darius Smith on March 22, 2022. Mike Smith helped Z. Smith to two AP All-Pro appearances in 2019-20 with the Green Bay Packers. The trio, M. Smith, 2. Smith and Mike Pettine were all with the Packers in 2019-20.



# **TONY SORRENTINO**

ASSISTANT WIDE RECEIVERS

OVERALL NFL EXPERIENCE: Fifth season
COACHING EXPERIENCE: 18th season
VIKINGS EXPERIENCE: First season

Sorrentino joins the Vikings staff as the assistant wide receivers coach after spending the past three seasons with Northern Illinois, most recently serving as the passing game coordinator/wide receivers coach. Sorrentino has 17 years of coaching experience, including four in the NFL with the Jacksonville Jaeuars (2013-16).

In 2021, Sorrentino helped coach NIU to a 9-5 record, beating Kent State 41-23 in the MAC Championship Game. Additionally, he coached WR Trayvon Rudolph to a 2021 All-MAC Second-Team honor, aiding him to 49 receptions, 877 yards and seven touchdowns. Rudolph also recorded 309 receiving yards in a single game against Kent State in 2021, shattering the school's previous record of 266 set by WR Sam Hurd in 2005.

Sorrentino, who was NIU's tight ends and fullbacks coach in 2019, moved to wide receivers coach in 2020. He mentored WR Tyrice Richie to a breakout season in 2020. Richie earned All-MAC honors after leading the team with 597 yards receiving on 53 receptions with four touchdowns in just six games.

In 2019, Huskies tight ends accounted for 34% of NIU's receiving yardage. TE Daniel Crawford led the way with 37 receptions for 443 yards and two touchdowns, while TE Mitchell Brinkman tallied 445 yards on 34 catches, including three touchdowns.

Prior to his time at NIU, Sorrentino spent the 2018 season as the director of football operations at Florida Atlantic.

In addition to working at FAU and Minnesota, Sorrentino had stops at the University of Miami (2011), Tennessee (2017), and his alma mater, The College of New Jersey (2007 & 2012). While with Minnesota, Sorrentino coached QB Adam Weber to a career year, aiding him in posting 2,679 passing yards, 20 touchdowns and nine interceptions.

Sorrentino spent four years in the NFL with the Jacksonville Jaguars (2013-16) where he worked with the wide receivers. Under Sorrentino's tutelage, Jaguars WR Marqise Lee posted career highs in receptions (63), receiving yards (851) and receiving touchdowns (3) in 2016. WR Allen Robinson earned his first Pro Bowl recognition in 2015 with 1,400 yards receiving and 14 touchdowns. Also in 2015, WR Allen Hurns became the youngest undrafted player since the

1970 NFL merger to post 1,000-plus receiving yards and 10-plus receiving touchdowns in a single season.

Prior to moving into the collegiate and professional coaching ranks, Sorrentino began his coaching career in the New Jersey prep ranks with stints at Montville Township High School (2008), West Essex High School (2006) and Morristown Beard High School (2006)

He and wife, Kara, have three children - a daughter, Marea, and two sons, Anthony, Jr. and Luca.

#### SORRENTINO'S BACKGROUND

### Playing (WR)

2001-04 ...... The College of New Jersey

#### Coaching

2005	.WR/DB/LS // Morris Beard High School
2006	.WR/DB/LS // West Essex High School
2007	. Linebackers // The College of New Jersey
2008	.TE/DE/Kickers // Montville Township High School
2009	. Offensive Quality Control // Minnesota
2010	. Quarterbacks // Minnesota
2011	. Miami // Offensive Graduate Assistant //
2012	. QBs/Pass Game Coordinator // The College of New
Jersey	
2013-16	. Assistant Wide Receivers // Jacksonville Jaguars
2017	. Wide Receivers Analyst // Tennessee
2018	. Director of Football Operations // Florida Atlantic
2019	.TE/FB/Inside WR // Northern Illinois
2020	. Wide Receivers // Northern Illinois
2021	. Pass Game Coordinator/WR // Northern Illinois
2022	. Assistant Wide Receivers // Minnesota Vikings

# ALL-PRO/PRO BOWLERS WITH SORRENTINO

# PRO BOWL PLAYER WR Allen Robinson

YEAR 2015

# VIKINGS TOUCHDOWN LEADERS AMONG NFL'S ALL-TIME BESTS

The Vikings top scorers in team history hold some of the most impressive career scorers in NFL history. Ther have been 9 players who have amassed 50+ career TDs, including current WR Adam Thielen, who has scored 51 times and his 49 career receptions ranks 4th in team history.

## VIKINGS TOPS IN TOUCHDOWNS

PLAYER	TDs	RUSHING/RECEIVING/RETURNS
Cris Carter, WR	110	0/110/0
Adrian Peterson, RB	102	97/5/0
Randy Moss, WR	93	0/92/1
Bill Brown, RB	76	52/23/1
Chuck Foreman, RB	75	52/23/0
Anthony Carter, WR	54	2/52/0
Ted Brown, RB	53	40/13/0
Adam Thielen, WR	51	1/49/1
Sammy White, WR	50	0/50/0





# **A'LIQUE TERRY**

ASSISTANT DEFENSIVE LINE

OVERALL NFL EXPERIENCE: First season
COACHING EXPERIENCE: Fifth season
VIKINGS EXPERIENCE: First season

A'lique Terry (uh-LEEK) joins the Vikings as the assistant defensive line coach for his first season in the NFL, after spending the 2021 season as an assistant coach for the University of Hawai'i. Terry, a former offensive lineman at Wake Forest, brings four years of coaching experience to Head Coach Kevin O'Connell's staff.

During the 2021 season at Hawai'i, Terry helped the Rainbow Warriors finish fourth in the Mountain West Conference. QB Chevan Cordeiro threw for 2,793 yards and 17 touchdowns in 11 games played. 5 Khoury Bethley had a career-high 73 solo tackles and added five interceptions, three forced fumbles and one fumble recovery on the season.

Prior to his time with Hawai'i, Terry served as a graduate assistant for the offensive line at the University of Oregon. Terry joined the Oregon program before the 2019 season and helped the Ducks to a Pac-12 Conference Championship, Rose Bowl title and 12-2 overall record. Oregon's offensive line was one of four finalists for the Joe Moore Award, which honors the nation's most outstanding offensive unit in college football.

During his first season at Oregon, Terry helped coach three players who earned All-America honors, including 2019 Outland Trophy winner T Penei Sewell. Sewell joined QB Marcus Mariota (2014) and RB LaMichael James (2010) as the only Oregon players to be unanimous First-Team All-Americans.

G Shane Lemieux and T Calvin Throckmorton also claimed All-America accolades with Terry's help. Lemieux earned first-team honors from Sports Illustrated, while Throckmorton was a second-team pick on three different teams (FWAA, CBS Sports, Phil Steele). He was also a second-team academic All-American.

Oregon's offensive line dominated the Pac-12's award for the league's offensive lineman of the week in 2019. An Oregon player earned the honor in eight of the 12 weeks that Oregon played. No other Pac-12 team won the award more than two times. Sewell won the award a league-high four times, while Throckmorton and Lemieux each won it twice. The trio of Ducks were the only multi-

week award winners during the 2019 season.

Four Ducks offensive linemen moved on to the NFL following the 2019 season with Lemieux and C Jake Hanson both selected in the 2020 NFL Draft. The New York Jets picked Lemieux in the fifth round (No. 150 overall) and the Green Bay Packers selected Hanson in the sixth round (No. 208 overall). Throckmorton signed a free agent deal with the New Orleans Saints, while T Brady Aiello did the same with the Minnesota Vikings.

Terry spent the 2018 season at Wake Forest as the quality control coach for the offensive line and running backs after playing four seasons for the Demon Deacons. The former offensive lineman helped the school to a pair of bowl games (2016 Military Bowl and 2017 Belk Bowl) and earned the starting nod at center in his first career game as a true freshman.

The former offensive lineman came out of Hialeah High School in Florida as one of the top 25 prospects in Dade County by the Miami Herald. He served as team captain in both his junior and senior years, helping the Thoroughbreds to nearly 3,800 yards of total offense in 2013. Terry was selected to the Miami-Dade vs. Team Florida All-Star game and attended Al Golden's Football Camps at the University of Miami, where he won the OL MVP award.

The Miami, Florida, native earned his a bachelor's in communications with a minor in entrepreneurship and business.

# TERRY'S BACKGROUND

# Player (C)

2014-17...... Wake Forest

#### Coacl

COACII	
2018	Offensive Quality Control // Wake Forest
2019-20	Offensive Graduate Assistant // Oregon
2021	Assistant Coach // Hawai'i
2022	Assistant Defensive Line // Minnesota Vikings



# **GRANT UDINSKI**

ASSISTANT TO THE HEAD COACH/SPECIAL PROJECTS

OVERALL NFL EXPERIENCE: Third season
COACHING EXPERIENCE: Fouth season
VIKINGS EXPERIENCE: First season

Grant Udinski (U-din-skee) enters his first season with the Vikings as assistant to the head coach/special projects and third season in the NFL in 2022. He previously served as a coaching assistant for the Carolina Panthers from 2020-21.

Udinski entered the NFL coaching ranks with Carolina after spending the 2019 season at Baylor as a graduate assistant.

Prior to becoming a coach, Udinski played defensive end at Towson University from 2016-18. In 2018, he was named a CoSIDA Google Cloud Academic First-Team All-American for his achievements in the classroom. He played in all 12 games in 2018, finishing the season with 28 total tackles, 4.5 sacks and three forced fumbles.

The Doylestown, Pennsylvania, native played one season at Davidson College as a tight end before transferring to Towson in 2016.

# **UDINSKI'S BACKGROUND**

# Player (TE/DE)

2014-15 ...... Davidson 2016-18 ..... Towson

#### Coach

2019Graduate Assistant //Baylor
2020-21 Coaching Assistant // Carolina Panthers
2022 Asst. to the HC/Special Projects // Minnesota Viking



# **TYLER WILLIAMS**

EXECUTIVE DIRECTOR OF PLAYER HEALTH AND PERFORMANCE

OVERALL NFL EXPERIENCE: 16th season
COACHING EXPERIENCE: 18th season
VIKINGS EXPERIENCE: First season


The Minnesota Vikings announced the hiring of Tyler Williams as executive director of player health and performance on March 9, 2022. Williams spent the past 15 seasons with the Rams in both St. Louis and Los Angeles, serving as the team's director of sports science/assistant athletic trainer during their Super Bowl LVI victory.

Williams, who worked with Head Coach Kevin O'Connell from 2020-21, was named the NFC recipient of the Professional Football Athletic Trainers Society's (PFATS) Tim Davey Assistant Athletic Trainer of the Year after the 2020 season. Named after longtime New York Jets assistant athletic trainer and team/NFL game operations employee Tim Davey, the award is "emblematic of the commitment, dedication and high level of integrity that Davey brought to the profession of athletic training and is representative of his level of service which he dedicated to his surrounding community."

In 2015, Williams was a member of the Rams athletic training staff that won PFATS' Ed Block NFL Athletic Training Staff of the Year, an award that is voted on by the PFATS membership and recognizes one NFL athletic training staff annually for their distinguished service to their club, community, and athletic training profession.

Besides his involvement in PFATS and serving as their director of internal education since 2017, Williams is also a member of the National Athletic Trainers Association (NATA), certified in Functional Movement Screen (FMS-C) and serves on the Lower Extremity Task Force for the NFL Musculoskeletal Community.

Prior to joining the Rams in 2007, Williams was the assistant athletic trainer at Fontbonne University in St. Louis from 2006-07. Williams holds a master's degree from California University of Pennsylvania, earning a performance enhancement specialist certification. He completed his bachelor's degree in exercise science with an emphasis in athletic training at Truman State University. He and his wife, Katie, have a daughter, Delaney.





# **JOSH HINGST**

DIRECTOR OF PLAYER PERFORMANCE

OVERALL NFL EXPERIENCE: 14th season
COACHING EXPERIENCE: 20th season
VIKINGS EXPERIENCE: Second season

Hingst begins his second season with the Minnesota Vikings in 2022 as director of player performance, as he embarks on his 14th NFL season. From 2013-20 Hingst was head strength & conditioning coach with the Philadelphia Eagles, part of a team that won the first Super Bowl title for the franchise, Super Bowl LII over New England, in Minneapolis at U.S. Bank Stadium. Hingst implements a holistic program to address all areas of athletic development, utilizing a variety of strength, speed, and power methods individualized to the needs to each athlete.

In 2013, his first year with the Eagles, Hingst played a major role in the implementation of one of the NFL's first data-driven training systems, introducing technologies such as Catapult-CPS Tracking, Omegawave and Eliteform – Velocity Based Training, that culminated in an NFC East Championship that year. Hingst strives to remain at the forefront of progressive and cutting-edge performance training methods, recently utilizing Forcedecks, Nordboard, Blood Biomarker and Microbiome testing and Zebra Tracking Systems.

The Eagles were successful during Hingst's tenure, winning three NFC East titles, Super Bowl LII and making a return to the NFC Divisional Playoffs in 2018. After the 2017 season Hingst was awarded the Professional Strength & Conditioning Association Champions Award. The Eagles finished as the healthiest team in the league in 2016 based on games lost due to injury and finished in the top 10 of the category five times while Hingst led the program.

Prior to Philadelphia, Hingst served as the assistant strength coach for the Jacksonville Jaguars (2011-12). From 2009-11, he worked as the director of sports nutrition at the University of Nebraska-Lincoln where he directed fueling practices for all 21 sports. Before his time with the Huskers, Hingst worked as the

team nutritionist for the Atlanta Falcons (2008-09), where he oversaw nutrition and assisted in strength and conditioning capacities. His first full-time position was as an assistant strength & conditioning coach at Florida State University (2004-08). He was fortunate to get his first start in the field as an undergrad at the University of Nebraska working for Boyd Epley, Mike Arthur, and the Husker Power Performance Staff.

In 2013, Hingst published "The Athlete's Guide to Sports Supplements," and he has written for industry publications throughout his career. He speaks regularly at conferences, holds a master's degree and is working toward a doctorate. Hingst is a registered dietician, a certified strength and conditioning specialist and has completed a number of professional development courses in the areas of speed and movement development, postural restoration and functional manual therapy techniques.

A native of Hooper, Nebraska, Hingst earned a pair of bachelor's degrees at Nebraska in nutritional science and dietetics, as well as in exercise science. He holds a master's degree in clinical nutrition from Florida State and has studied for a doctorate in exercise physiology at Nebraska. Hingst and his wife, Megan, have two daughters, June and Grace.

# HINGST'S BACKGROUND

#### Coach

2004-08... Assistant Strength & Conditioning // Fla. State Univ. 2008-09... Team Nutritionist // Atlanta Falcons

2009-11 .... Director of Sports Nutrition // Univ. of Nebraska

2011-12 ..... Assistant Strength Coach // Jacksonville Jaguars

2013-20.... Head Strength & Conditioning // Philadelphia Eagles 2021....... Head Strength & Conditioning // Minnesota Vikings

2022 - ..... Director of Player Performance // Minnesota Vikings





# **DERIK KEYES**

ASSISTANT DIRECTOR OF PLAYER PERFORMANCE

OVERALL NFL EXPERIENCE: 11th season
COACHING EXPERIENCE: 14th season
VIKINGS EXPERIENCE: Sixth season

Derik Keyes enters his sixth season with the Vikings as assistant director of player performance in 2022. Keyes started with the Vikings in 2017 and helped the team earn the 2017 NFC North division title, after a 13-3 season, in which the team advanced to the NFC Championship Game. The Vikings have made two playoff appearances in the last four seasons (2017 and 2019), since Keyes began his tenure with the club. Keyes assists with all aspects of the weight training, speed training, and return to play program.

Keyes held the same position with the Cleveland Browns from 2013-16. Keyes also served with Houston Texans in 2012 where the team went 12-4, winning the AFC south division under former Head Coach Gary Kubiak.

During his time in Cleveland, Keyes worked directly with WRs and DBs in the 2016 season, where he was a part of one the first high performance models in the NFL. The performance model was on the cutting edge of strength and conditioning with the aim of performance enhancement and injury prevention.

While in Houston, Keyes assisted with all aspects of the weight training, speed training, and return to play program. Keyes served under the 2012 NFL Strength Coach of the Year, Cedric Smith, and helped the Texans claim an AFC South title in his lone season with the club.

In 2011, Keyes returned to his alma mater, Louisiana-Lafayette, where he worked with football and served as the director of strength and conditioning for men's and women's track and field. The Ragin' Cajuns football team made school history winning the New Orleans Bowl, their first official bowl appearance, in 2011. Keyes also served as the director of freshman football development.

As a graduate assistant strength and conditioning coach at South Alabama in 2010, Keyes helped the Jaguars complete their second official season with an undefeated record (10–0) under Head Coach Joey Jones. Keyes also assisted the Jaguars by developing workouts for several Olympic programs as well as volleyball, men's and women's tennis, baseball, basketball, track and field. He started his coaching journey at University Louisiana-Lafayette as a football strength and conditioning intern in 2009.

A four-year letterman at safety with the Ragin' Cajuns from 2004-08, Keyes earned Sun Belt All-Conference Honors and Sunbelt Player of the Week after recording 18 tackles in a game against Kansas State in 2008. Keyes served as team captain, Team Defensive MVP and earned the Hammer Award, given to the player who delivered the hardest hits of the season.

Keyes graduated with a bachelor's degree in 2008 from the University of Louisiana at Lafayette and obtained his master's degree from the University of California-Pennsylvania in performance enhancement and injury prevention in June 2022. He is a certified Performance Enhancement Specialist through the National Academy of Sports Medicine. Some of his other certifications include the following: PES, CES, and CPT, USAW Sports Performance Coach, NSCA Member, Certified Speed Specialist through the NASE – CSS, AED and CPR.

Keyes is originally from Laurel, Mississippi, and raised in Lafayette, Louisiana. He attended Lafayette High School where he lettered all four years in football and track and field. Keyes was a standout athlete and was awarded All-District, All-Acadiana, All-Parish, and All-State Honors. He also served as the team captain and earned Team MVP for the Mighty Lions.

His father, Brian Keyes, was a professional body builder who won Mr. Mississippi titles in 1985-86. Keyes is the son of Barbara (Durr) Beardsley and is married to his wife, Victoria, with whom he welcomed a baby eirl, Nova, with in 2022.


# **KEYES' BACKGROUND**

# Player (S)

2004-08......Univ. of La. at Lafayette

#### Coach

2009 Strength and Conditioning Intern // Univ. of La. at Lafayette
2010 Strength and Conditioning GA // Univ. of South Ala.
2011 Asst. Strength and Conditioning // Univ. of La. at Lafayette
2012 Asst. Strength and Conditioning // Houston Texans
2013 - 16 Asst. Strength and Conditioning // Cleveland Browns
2017 -21 Asst. Strength and Conditioning // Minnesota Vikings
2022 Asst. Director of Player Performance // Minnesota Vikings





# **MARQUIS JOHNSON**

ASSISTANT PLAYER PERFORMANCE

**OVERALL NFL EXPERIENCE:** Fourth season

**COACHING EXPERIENCE:** 15th season VIKINGS EXPERIENCE: Second season

Marquis Johnson enters his second season on the Vikings strength and conditioning staff in 2022 as assistant player performance. He most recently served as an assistant strength and conditioning coach at lackson State in 2020.

Johnson is a certified strength and conditioning coach through the NSCA as well as through the Collegiate Strength & Conditioning Association. Throughout his career, he has utilized progressive sports science technologies such as StatSports GPS Tracking and helped facilitate various individualized recovery strategies. He continues to push the envelope and is familiar with a variety of methods to enhance strength, power, speed, and agility.

He was named coordinator of strength & performance in February of 2019 at the University of Houston after two seasons with the San Francisco 49ers (2017-18) as a strength & conditioning assistant. He joined the 49ers after serving as an assistant strength coach at the University of Tennessee in 2016.

Johnson joined Tennessee's athletic department after stops in Texas as the head strength coach at Memorial (Port Arthur) High School (2014-16), West Brook (Beaumont) High School (2012-14) and Galena Park (TX) High School (2010-12). In addition to his strength & conditioning duties, Johnson worked with defensive backs, defensive linemen and outside linebackers in football, as well as the school's powerlifting programs.

Before his time in the high school ranks, Johnson spent two academic years (2008-10) at Eastern Michigan University, where he began as a graduate assistant and later moved to the school's interim head strength & conditioning coach. In addition to football at EMU, Johnson worked with the school's men's and women's basketball teams, golf, tennis and soccer teams. While at Eastern Michigan, he earned his master's degree in administration.

A native of Houston, Texas, Johnson played collegiately at Prairie View A&M University (2004-08) where he began as a tight end before moving to defensive end. His younger brother, Jerrod, is the Vikings' assistant quarterbacks coach as of 2022. He received his bachelor's degree in human performance from Prairie View A&M.

#### **IOHNSON'S BACKGROUND**

#### Plaver (TE/DL)

2004 - 08 ...... Prairie View A&M

#### Coach

2008 - 10 Graduate Assistant/Interim Head S&C// Eastern Mich. Univ.
2010 - 12 Head Strength and Conditioning // Galena Park (TX) HS
2012 - 14 Head Strength and Conditioning // West Brook (TX) HS
2014 - 16 Head Strength and Conditioning // Memorial (TX) HS
2016 Assistant Strength and Conditioning // Tennessee
2017 - 18 Asst. Strength and Conditioning // San Francisco 49ers
2019 Coor. of Strength & Performance // Univ. of Houston
2020 Assistant Strength and Conditioning // Jackson St. Univ.
2021 Asst. Strength and Conditioning // Minnesota Vikings
2022 Asst. Player Performance // Minnesota Vikings



# **DAN RIDENOUR**

ASSISTANT PLAYER PERFORMANCE/SPORTS SCIENCE

**OVERALL NFL EXPERIENCE:** First season **COACHING EXPERIENCE:** 11th season VIKINGS EXPERIENCE: First season

Dan Ridenour (ride-nour) joins the Vikings in 2022 as assistant player performance/sports science after serving as the assistant director of the Nebraska Athletic Performance Lab at the University of Nebraska from 2020-22.

During his time as assistant director, Ridenour assisted with the overall management of Nebraska Sports Science by working with coaching and support staffs on the integration of technologies, training strategies and rehabilitation processes to promote athlete development, health and training efficiency. Ridenour did two stints at Nebraska, serving as an assistant RIDENOUR'S BACKGROUND strength coach for Nebraska from July 2015 to October 2018, working with track and field, women's gymnastics and men's and women's tennis

Prior to returning to Nebraska, Ridenour worked for Wilmington College as the school's first Director of Athletic Performance, overseeing the training of 13 teams and the department's internship program.


From 2012-15, Ridenour was a graduate assistant at St. John's University (2015), strength as a conditioning intern with the University of Memphis football program (2014) and interned with the University of Minnesota football program (2012-13).

He also served as the Director of Athletic Training and Program Development, Spark Athletic, in Kuwait City, Kuwait during that time span.

Ridenour is a graduate of Luther College, earning degrees in physical education and communications studies. He received his master's in exercise science from the University of Nebraska-Omaha and is working towards his professional doctorate in human performance innovation at the University of Limerick.

#### Coach

2012-13	. Strength and Conditioning Intern // Univ. of Minnesota
2013-14	. Dir. of Ath. Training and Program Development // Spark Athletic
2014	. Athletic Performance Intern // Univ. of Memphis
2015	. Athletic Performance Graduate Asst. // St. John's Univ.
2015-18	. Strength and Conditioning Coach // Univ. of NebLincoln
2018-20	. Senior Performance Specialist // Ignition APG
2020-21	. Senior Applied Sports Scientist // Univ. of NebLincoln
2021-22	. Asst. Dir. Athletic Performance Lab // Univ. of NebLincoln
2022	. Asst. Player Performance/Sports Science // Minnesota Vikings



# **URIAH MYRIE**

HEAD ATHLETIC TRAINER

**OVERALL NFL EXPERIENCE:** Seventh season

VIKINGS EXPERIENCE: First season

Uriah Myrie joins the Vikings as head athletic trainer for his seventh NFL season and 13th overall in athletic training. Myrie spent the past five seasons with the Houston Texans as an assistant athletic trainer, where he served as a supervisor for the summer and year-long internship program and sports medicine fellowship, a preceptor for clinical affiliated athletic training education programs and a coordinator for concussion management.

Prior to his time with the Texans, Myrie worked with the Arizona State University football team from 2015-17, serving as a program assistant athletic trainer, specifically working with player rehabilitation.

Myrie spent the 2014 season interning for the Buffalo Bills after serving as a graduate assistant athletic trainer with the University of Utah football program (2012-14) and an assistant athletic trainer for Hudson Valley Community College from 2011-12. He broke into the NFL as a summer intern with the Carolina Panthers in 2009 and spent two seasons with the club.

The Albany, New York, native earned his bachelor's degree in athletic training from the University of Delaware in 2011 before obtaining his master's degree in exercise and sports science from Utah in 2014.

Myrie is a NCSA Certified Strength and Conditioning Specialist, NASM Corrective Exercise Specialist and Performance Enhancement Specialist. He also received his Sports Manual Therapy Certification from the Institute for Athlete Regeneration in 2018 and 2020. Myrie is certified in Active Release Techniques (Upper Extremity, Spine and Lower Extremity), Dry Needling (Structure and Function Level 1 and Level 2), Fascial Manipulation (Stecco Method Level 1), Owens Recovery Science (Blood Flow Restriction) and in the Graston Technique Instrument Assisted Soft Tissue Mobilization. The Albany, New York, native is also a Certified Healthcare Provider in Basic Life Support by the American Heart Association, an NATA BOC Certified Athletic Trainer and received his Texas State Licensure.

He also gained training in manual therapy techniques in dry needling, fascial manipulation and active release techniques for upper and lower extremities and spine.





# **MATT DUHAMEL**

DIRECTOR OF REHABILITATION

OVERALL NFL EXPERIENCE: 11th season
VIKINGS EXPERIENCE: 10th season

Matt Duhamel is in his third season in 2022 as the Vikings director of rehabilitation. Duhamel was previously a member of the Vikings athletic training staff from 2010-2016 as an assistant athletic trainer/physical therapist. From 2016-2020, he was the director of athletic therapy for the NBA's Minnesota Timberwolves.

Duhamel will assist on Tyler Williams' staff with injury prevention, evaluation, treatment and rehabilitation while drawing on his experience and training as a licensed physical therapist.

Duhamel worked during the offseason in the Twin Cities as an outpatient physical therapist with NovaCare Rehabilitation from 2010-12, while assisting the Vikings in-season and he previously gained NFL experience before joining the Vikings. He spent the 2006 season with the New England Patriots and worked with the team during the offseasons of 2005 and 2010 as an athletic training intern and physical therapy clinical student.

A member of the National Athletic Trainer's Association and the American Physical Therapy Association, Duhamel earned his undergraduate degree in athletic training at Northeastern University, where he worked with the football and men's basketball teams. He went on to earn his doctorate of physical therapy from Boston University in 2010. Duhamel is certified by the American Board of Physical Therapy Specialities as a Sports Clinical Specialist and by the National Academy of Sports Medicine as a Corrective Exercise Specialist and Performance Enhancement Specialist.

A native of Lawrence, Massachusetts, Duhamel resides in Edina, Minnesota, with his wife, Jamie, and their sons, Colin and Rvan



# **DAVID JANTZI**

ASSISTANT ATHLETIC TRAINER/PHYSICAL THERAPIST

OVERALL NFL EXPERIENCE: Ninth season
VIKINGS EXPERIENCE: Sixth season

David Jantzi enters his sixth season as an assistant on the Vikings athletic training staff in 2022 as assistant athletic trainer/physical therapist. He spent the 2016 season working with Twin Cities Orthopedics during the offseason and then joined the Vikings at the beginning of the 2016 season to assist the Vikings medical staff. Before joining the Vikings, Jantzi earned his first full-time NFL position with the NFC North rival Chicago Bears. Jantzi assists in the evaluation and care of all injuries sustained and helps implement proactive treatment and rehabilitation programs for the athletes.

Jantzi started in the athletic training field as a student at the University of Nebraska, where he assisted with the athletic training staff for football during his undergraduate days. Following his graduation in 2003 with a bachelor's degree in athletic training, he went on to A.T. Still University's Arizona School of Health Sciences to earn his doctorate degree in physical therapy. After graduation, he moved to Minnesota where he

worked for NovaCare Rehabilitation and gained his first NFL exposure by interning with the Vikings during summer offseason programs from 2007-10. He left NovaCare to become the Head Athletic Trainer for the Arena Football League's Chicago Rush in 2011-12 and later returned to Minnesota again to help provide game day coverage during the 2013 season. Jantzi is a Certified Strength and Conditioning Specialist by the National Strength and Conditioning Association. Jantzi is also a certified in Level 2 dry needling. The Vikings staff was honored by their NFL peers as the Athletic Training Staff of the Year for 2017 as part of the annual Ed Block Courage Award gala.

Jantzi, a native of Wood River, Nebraska, and graduate of Wood River High School, is a member of the National Athletic Trainers' Association. He is also a licensed physical therapist in Minnesota. Jantzi is married to Sarah and the couple resides in St. Michael with their sons, Daxon and Rocco.



# **AMANDA DEKANICK**

ASSISTANT ATHLETIC TRAINER

OVERALL NFL EXPERIENCE: Fifth season
VIKINGS EXPERIENCE: Fifth season

Amanda DeKanick returns to the Vikings athletic training staff for her fifth season in 2022. Amanda is the first full-time female athletic trainer in the history of the Vikings franchise and was the eighth in the NFL at the time of her hiring in spring 2019.

DeKanick worked as an athletic training camp intern for the Vikings during the 2017 season before heading to Grand Forks, where she primarily worked with the University of North Dakota softball team. Aside from orthopedic injuries, she dealt with mental illness cases including disordered eating and sports psychology.

As an undergrad, DeKanick earned her bachelor's in exercise science from Concordia University in St. Paul where she interned

with the football team and went on to earn a master's in athletic training from Texas AGM. While in graduate school, she assisted in the day-to-day athletic training operations with the Aggies football, volleyball, and swim and dive teams. She is a member of the industries' professional organization, the National Athletic Trainers' Association (NATA).

A Twin Cities native and graduate of Irondale High School, DeKanick grew up in a sports family where she played softball and hockey. She lives in West St. Paul with her dog, Harley and enjoys being outdoors along with adventuring to new places.



# **CONNOR WHICKER**

ASSISTANT ATHLETIC TRAINER

OVERALL NFL EXPERIENCE: Second season
VIKINGS EXPERIENCE: First season

Connor Whicker is entering his first season with Minnesota as an assistant athletic trainer, where he is responsible for providing high-level healthcare services for the team, including the prevention, evaluation, clinical management and rehabilitation of injuries.

Prior to joining the Vikings, Whicker served as the football assistant athletic trainer for University of Louisville. He also has completed athletic training camp internships with the Houston Texans, Miami Dolphins and Carolina Panthers. During his time with the Texans, Whicker was responsible for coordinating and implementing COVID protocols to create a safe workplace.

He also served as the liaison between the sports medicine staff and team physicians.

Whicker obtained his bachelor's degree in athletic training from High Point University before earning his master's degree in sport management from the University of Arkansas.

A native of Charlotte, North Carolina, Whicker resides in Rosemount, MN with his wife, Lauren and their golden retriever, Bailey. Whicker obtained his bachelor's degree in athletic training from High Point University before earning his master's degree in sport management from the University of Arkansas.



# **AUBREY DUDLEY**

CONTRACTED ASSISTANT ATHLETIC TRAINER - TCO

OVERALL NFL EXPERIENCE: Second season
VIKINGS EXPERIENCE: Second season

Aubrey Dudley begins her second season as a contracted assistant athletic trainer through Twin Cities Orthopedics in 2022. Dudley began working as a certified athletic trainer at TCO in July of 2018 following her college graduation, where she was contracted to work at Apple Valley High School (2018-21), prior to being offered a role with the Vikings in 2021.

In her time at Apple Valley High, Dudley was the only certified athletic trainer at the school and covered all sports at all levels. She also held a similar role with Hickman High School in Columbia, Missouri, as part of a rotation while completing her degree in 2018.

Prior to working at Apple Valley High, Dudley worked at the University of Missouri in spring 2018 in their recreational and club sports as an athletic training student, where she developed at-

home rehabilitation programs for club and recreational athletes and gained experience in SCAT-S, and emergency and semiemergent situations. Also at Missouri, she worked as an athletic training student, supporting various sports from 2015-16, most heavily with Mizzou football, and assisted in primary care at the University of Missouri Health Care System in spring 2017, where she was able to rotate through various departments and observe surgical procedures.

Dudley received her bachelor of health sciences in athletic training with a minor in psychology from the University of Missouri in 2018. Born in Birmingham, Alabama, Dudley and her family moved to Woodbury, Minnesota, her current place of residence, where she grew up playing soccer and also ran track.



# **REMI FAMODU-JACKSON**

**HEAD PERFORMANCE DIETITIAN** 

**OVERALL NFL EXPERIENCE:** Fourth season **VIKINGS EXPERIENCE:** Fourth season

Remi Famodu-Jackson returns to the Vikings for her fourth season in 2022 as the team's Head Performance Dietitian, after previously serving as a sports dietitian at Training HAUS and a registered dietitian and manager of nutrition services at Twin Cities Orthopedics.

Famodu-Jackson got her start in the NFL as a sports dietitian with the Vikings in 2019 and provided sports nutrition therapy to players before beginning her full-time role with the Vikings in 2022. Prior to her time with Twin Cities Orthopedics and raining HAUS, she served as a clinical dietitian in West Virginia from 2015-17, while simultaneously working in the PEIA Weight Management Program.

Famodu-Jackson began her career as a health coach and student worker at Well Works at Ohio University, a position she held from 2010-12, while obtaining her bachelor's degree.

Throughout her career, Famodu-Jackson has had multiple published publications and now will serve as Director of Learning and Development for the NFL Registered Dietitians Society

(NFLRDS). She has also received many awards while in college and in her professional career, both in the medical field as well as during her time as a collegiate soccer player.

Famodu-Jackson received her bachelors of science in dietetics in 2012 from Ohio University, where she was also a varsity letter winner for OU Women's Soccer in 2008, 2009 and 2011. She then obtained her masters of science in human nutrition and foods in 2014 from West Virginia University before continuing on to earn her doctorate in animal and food science from WVU in 2017.

Famodu-lackson and her husband reside in Burnsville, Minnesota, with their daughter.

#### **TACKLING NUTRITION**

Remi Famodu-Jackson PhD, RDN, CSSD, LDN, CLT, is a registered licensed dietitian and board certified specialist in sports nutrition. Famodu-Jackson has experience working in welfall board weight management clinics, as well as working with clients needing disease-specific nutrition. With the Vikings, she ensures that our players air fueld up and ready for game days.

During the 2021 season, Famodu-Jackson was tasked with providing Friday meals for players. She used that task as an opportunity to spotlight local restaurants owned by marginalized groups and provide visibility for these businesses, while simultaneously ensuring that our players' nutritional needs were met.



# **2022 MINNESOTA VIKINGS SPORTS MEDICINE STAFF**

Chris Larson, MD	Head Team Physician – Orthopedics
Chris Coetzee, MD	Team Physician - Orthopedics
Brian Bjerke, MD	Team Physician - Orthopedics
Corey Wulf, MD	Team Physician - Orthopedics
Sheldon Burns, MD	Team Physician - Family Practice/Sports Medicine
David Olson, MD	Team Physician - Family Practice/Sports Medicine
Brian Allen, MD	Team Physician - Family Practice/Sports Medicine
David Haase, DC	Team Chiropractor
Jon Graves, DC	Sports Medicine Specialist
Brownell Mack, PsyD, LP	Mental Health Clinician

Pierre NOUJAIM Ron JOHNSON Jim RICH

Dawn MITCHELL



VIKINGS SAMEDAY

VIKINGS SPOSTGAME

SUNDAY HOME - 9:30A AWAY - 10AM

**SUNDAY 10:35**P



2022 MINNESOTA VIKINGS

# STAFF





# **RYAN GRIGSON**

#### SENIOR VICE PRESIDENT OF PLAYER PERSONNEL

After originally joining the Vikings staff in a senior personnel role in February of 2022, Ryan Grigson was promoted to senior vice president of player personnel following the 2022 NFL Draft. Grigson adds 23 years of front office experience to the Vikings personnel staff, serving most recently as a senior football advisor with the Cleveland Browns and most notably as the Indianapolis Colts general manager from 2012-16.

While with Cleveland, he worked with Executive Vice President of Football Operations and General Manager Andrew Berry and the rest of the senior football staff, including Vikings General Manager Kwesi Adofo-Mensah, to contribute to all roster and strategic football decisions. Additionally, Grigson provided valuable counsel and trusted insight to Berry as a second-year general manager.

During his time with the Colts, Grigson rebuilt the roster, taking them to three consecutive playoff appearances, winning two AFC South titles and guiding them to an overall 52-34 record. His initial 2012 draft class, consisting of QB Andrew Luck, WR T.Y. Hilton and others, gained more yards from scrimmage than any rookie class in modern NFL history. Grigson inherited a roster that went 2-14 the year prior to him becoming general manager and led the Colts to an 11-5 record in 2012, earning Sporting News NFL Executive of the Year and Pro Football Writers of America NFL Executive of the Year. The nine-win turnaround was the third largest improvement in league history, and the Colts did not register a losing season during his tenure. In 2015, the Colts broke a 43-year-old NFL record after winning their 16th consecutive divisional game, a standard set by the only perfect team in the NFL modern era, the 1972 Miami Dolphins.

In his tenure as general manager, he served on multiple committees, including the National Football Scouting Board of

Directors, NIC Combine Review Committee, College Relations Advisory Committee, NFL General Manager Advisory Committee and the Bill Walsh NFL Minority Coaching Fellowship Advisory Council

The Highland, Indiana, native spent the 2017 season in Cleveland as the club's senior personnel executive before making the move to Seattle's personnel department during the 2018 offseason. During his time in Seattle, the Seahawks posted consecutive postseason berths.

Grigson spent the 2004-11 seasons with the Philadelphia Eagles, rising in rank from western regional scout to director of college scouting before becoming director of player personnel in his final two seasons. During that span, the Eagles advanced to the postseason five times, highlighted by a trip to Super Bowl XXXIX.

Before his tenure with the Eagles, he spent five seasons with the St. Louis Rams as a national scout (1999-00) and area scout (2002-03), during which the Rams won Super Bowl XXXIV and advanced to Super Bowl XXXVI. He also has experience in the Canadian Football League and Arena Football League as a scout and assistant coach. He also spent time coaching at the collegiate level as an offensive line coach at McPherson College in 1998.

Grigson was drafted in the sixth round of the 1995 NFL Draft out of Purdue by the Cincinnati Bengals and played two seasons in the NFL and one in the CFL. His brother, Dru, is the director of player personnel for the Arizona Cardinals and signed as a rookie free agent with the Minnesota Vikings in 2003. Grigson and his wife Cynthia have six children.



# **DEMITRIUS WASHINGTON**

VICE PRESIDENT OF FOOTBALL OPERATIONS

Demitrius Washington is entering his first season with the Vikings as Vice President of Football Operations. In his role, he will help manage football operations, while contributing to the executive team in decision-making. Washington, who spent the past seven seasons in the San Francisco 49ers football research and development department, brings nine total seasons of NFL experience to the Vikings front office.

In his previous role as manager of football research and development for the 49ers from 2020-21, Washington managed and oversaw the department's efforts in optimization and process improvement and developed predictive and statistical analysis for player evaluation, acquisition and strategy.

Prior to his role as manager of football research and development, he served as the 49ers analyst for the football research and development department from 2015-20, where he worked alongside Adofo-Mensah.

Washington got his start in the NFL as a game charter intern

for the Cleveland Browns from 2013-15, where he assisted the scouting and personnel department in gathering information, charted non-box score play information by breaking down game film and performed weekly data entry.

Washington received his bachelor's in business administration with an emphasis in finance from the University of Central Arkansas in 2011. He earned his master's of business administration with an emphasis in finance and analytics from the University of Missouri in 2014.



# RYAN MONNENS

DIRECTOR OF PLAYER PERSONNEL

Ryan Monnens begins his 21st season in the Vikings scouting department in 2022 and his first as Director of Player Personnel, after spending the 2021 season as co-director of player personnel.

Monnens spent eight seasons as the Director of Pro Scouting after eight seasons as a pro scout and three seasons as a pro personnel assistant. He joined the Vikings as an intern in 1998 and spent the following three seasons in public relations with the club.

Monnens played wide receiver at St. John's University in

Collegeville, Minnesota, from 1995-97 under legendary coach John Gagliardi, the all-time winningest coach in college football history. During his tenure at St. John's, the Johnnies won the Minnesota Intercollegiate Athletic Conference title in 1995 and '96, advanced to the NCAA playoffs, and posted a 25-6-1 record.

A Minnesota native, Monnens grew up in Richmond and attended Rocori High School. Monnens earned his bachelor's degree from St. John's in 1998. Monnens resides in Excelsior with his wife Krissy and their daughter, Olivia.





# CHISOM OPARA

ASSISTANT DIRECTOR OF PLAYER PERSONNEL

Chisom Opara enters his first season as assistant director of player personnel with the Vikings in 2022 and fifth overall, after spending the 2021 season as a national scout. Opara has a wealth of experience in NFL personnel, having worked in Cleveland from 2005-17, climbing to Director of Player Personnel.

Opara joined the Browns after spending the 2004 season as a player personnel assistant with the Baltimore Ravens, where he served as an in-house scout and prepared special teams scouting reports, as well as scouted local colleges.

Opara originially signed with Baltimore as an undrafted free agent wide receiver in 2003 and went to training camp with

the team before being waived at the end of camp. Opara went back to school and graduated from Princeton in 2004 with a bachelor of arts in politics.

Opara played collegiately as a wide receiver at Princeton and finished his career second in all-time receiving yards (2,198) and third in receptions (154). A native of Baltimore, he served as team captain his senior year and was second-team All-lyy league.

Opara is married to Megan and the couple has a daughter, Brooklyn Emiko Opara.





# **JAMAAL STEPHENSON**

SENIOR PERSONNEL EXECUTIVE

Jamaal Stephenson enters his 21st season with the Vikings in 2022 and enters his first as senior personnel executive, after spending the 2021 season as Vikings co-director of player personnel.

In Stephenson's tenure, 16 Vikings rookies have earned All-Rookie accolades and two, RB Adrian Peterson and WR Percy Harvin, have been named NFL Offensive Rookie of the Year. In 2020, WR Justin Jefferson had a record-shattering rookie season that earned him Second-Team Associated Press All-Pro honors, the first Vikings rookie position player to make the AP squad since Randy Moss in 1998.

In 2014 Teddy Bridgewater earned Pepsi NFL Rookie of the Year in fan voting. Since 2007, the Vikings have sent five rookie players to the Pro Bowl in their debut season: Justin Jefferson (2020), Cordarrelle Patterson (2013), Matt Kalil (2012) Blair Walsh (2012), Percy Harvin (2009) and Adrian Peterson (2007).

In 2009, Stephenson was promoted to assistant director of college scouting after originally joining the club in 2002 as a college scout. Stephenson took over the Vikings college scouting department for the 2014 season.

Stephenson was recognized by the Fritz Pollard Alliance with the NFC Scout of the Year award for the 2012 season, presented during the 2013 Scouting Combine in Indianapolis.

Stephenson joined the Vikings in 2002 after spending two years with the Houston Texans as a college administrator.

Prior to joining the Texans, Stephenson spent one year as a scouting assistant for the Washington Commanders. His duties included evaluations and producing scouting reports. In the spring of 1998, Stephenson coached defensive backs as a graduate assistant at UMass.

Stephenson is a native of Goldsboro, North Carolina. He was a two-time All-lvy League honoree at Brown as a DB, and was also awarded the team's "Unsung Hero" Award. He earned his bachelor's in organizational behavior management in 1997, and his master's in sport management from Massachusetts in 1999. In 2003, Stephenson was selected to Brown's All-Decade Football Team for the 1990's. He was honored as part of the 125-year anniversary celebration of football at Brown University.

Stephenson and his wife Emily have two sons, Noah and Julian, and a daughter, Gabrielle.



# CHRIS BLANCO

DIRECTOR OF PRO PERSONNEL

Chris Blanco enters his second season with the Vikings and first as the Director of Pro Personnel after serving as the assistant director of pro scouting from 2021-22. In 2022, Blanco was selected to attend the NFL Front Office Accelerator at the NFL Spring League Meetings in Atlanta and the Ozzie Newsome General Manager Forum in Los Angeles.

Previously, Blanco spent nine seasons with the Houston Texans as a pro scout from 2017-19, player personnel scout from 2014-19, and pro player personnel assistant from 2012-14. In his various roles with the Texans, he made roster recommendations to the general manager as a both a pro and college scout; evaluated NFL players, college prospects and players from other professional leagues; handled advance scouting for Texans opponents; used his legal experience to work with the NFL-NFLPA Collective Bargaining Agreement and negotiate postdraft free agent contracts; and helped develop younger scouts. During his tenure with Houston, the Texans won the AFC South Division five times (2012, 2015-16, 2018-19).

Blanco was a two-year starter at cornerback at Dartmouth College from 2003-07, where he earned his bachelor of arts in sociology in 2007. In addition to playing football for the Big Green, Blanco also was a member of the Dartmouth boxing team.

Blanco earned his juris doctorate from The University of Iowa College of Law where he was recognized with the Dean's Award for Academic Excellence, co-founded the Sports Law Society, worked as a recruiting assistant for the Hawkeyes football team, and won the 2012 Iowa Golden Gloves.

Blanco is a native of La Mirada, California, and currently resides in St. Paul





# MIKE SHOLITON

DIRECTOR OF COLLEGE SCOUTING

Mike Sholiton returns for his 19th season with the Vikings in 2022 and his second season as Director of College Scouting.

Sholiton is in his second stint in the NFL after working as an intern with the scouting, video and community relations departments of the St. Louis Rams from 1997-2000. He was a member of the 1999 Rams staff when the team won Super Bowl XXXIV over Tennessee. While working with the Rams scouting department, Sholiton maintained draft boards and collected scouting reports while evaluating and profiling draft eligible seniors for the 1999 Draft.

Sholiton came to the Vikings after four seasons with Fresno State, where he served as football operations coordinator for the Bulldogs. During his tenure with Fresno State, the team climbed

the national charts and posted one of the most successful stints in school history. The Bulldogs went 36-18 in his four seasons with the program and played in four straight bowl games, including wins over Georgia Tech and UCLA in the 2002 and 2003 Silicon Valley Football Classics, respectively.

A native of Cleveland, Ohio, Sholiton was a four-year letterwinner as a receiver and punt returner at Washington University in St. Louis. He earned his bachelor's degree in marketing in 2000 and went on to earn a master's in kinesiology from Fresno State in 2001. Sholiton and his wife Ashley have a son, Brett, and daughter, Bonnie. The family resides in San Antonio





# **PAT ROBERTS**

ASSISTANT DIRECTOR OF COLLEGE SCOUTING

In his 10th season with the Vikings in 2022, Pat Roberts enters his second season as assistant director of college scouting for the Vikings.

Roberts spent the past eight seasons with the Vikings as a national scout, coming to the club after eight seasons with the Cleveland Browns from 2005-12. He originally entered the NFL in 1998 with Chicago and served in a variety of roles with the team. Roberts began with Cleveland as a national scout from 2005-08 before advancing to director of college scouting in 2009 and on to senior national scout from 2010-12.

Roberts was an in-house scout for Chicago in 1998 and spent 1999-2003 as the Bears' Northeast Area Scout before moving to

the Southeast Area in 2004. Prior to joining the Bears, Roberts served briefly as the head strength coach and offensive line coach for Division III Millsaps College in Jackson, Mississippi. His coaching career began at his alma mater, DePauw University in Indiana, where he coached running backs in 1995 and offensive line in 1996-97. Roberts was an offensive guard from 1991-94 while earning a degree in exercise science in 1995. He went on to get a master's degree in exercise science from Indiana State in 1998.

Roberts and his wife Allison have a daughter, Sophia, and son, Ryder.





Imarjaye Albury Sr. (EE-mar-jay ALL-bree) enters his third season with Vikings in 2022 and first as pro scout after spending the past two seasons in Minnesota as assistant defensive line coach.

Prior to arriving in Minnesota, Albury spent the 2018 and 2019 seasons as a defensive graduate assistant at the University of Arkansas, where he worked primarily with the defensive line. In addition to assisting the defensive line coach and defensive staff in game-planning and practice management, he aided in recruiting for the Southeastern Conference program. While at Arkansas, he coached and tutored defensive lineman Armon Watts, who was selected by the Vikings in the sixth round of the 2019 NFL Draft following a seven-sack season in 2018.

Before joining the Razorbacks, Albury worked with NAIAmember Ave Maria University in Florida, during the spring of 2018, leading the defensive line through winter and spring conditioning and assisting in recruiting.

Albury began his coaching career in 2017 at NCAA Division III Cortland State University in Cortland, New York, working as the defensive line and special teams coach. Under his tutelage, the Red Dragons recorded 31 sacks as a team in 2017, second-most in the Empire 8 Conference, while Albury's special teams unit

also led the conference with six field goal blocks. Albury was responsible for recruiting New York, New Jersey and Florida.

Albury's coaching career also included brief stints with the Hamilton Tiger-Cats of the Canadian Football League, where he served as a guest coach during the team's 2019 training camp, and Western Carolina, where he briefly was on staff as the defensive ends coach before being hired by the Vikings.

As a player, Albury spent one season at West Virginia in 2012 before transferring to Florida International, where he was a three-year starter along the defensive line for the Panthers. Albury finished with 76 career tackles, 5.5 tackles for loss and 2.5 sacks over 36 game appearances at FIU, serving as a team captain and earning the program's Defensive MVP award in 2016. After participating in the 2017 NFLPA Collegiate Bowl, Albury would briefly spend time at both the Green Bay Packers and Los Angeles Chargers 2017 rookie minicamps before jumping into the coaching ranks.

Albury attended Miami Northwestern High School, the same high school as former Vikings QB Teddy Bridgewater. Albury and his wife Brittany have a son, Imarjaye Jr., who goes by "Junior," and daughter, Jordyn.



# DONOVAN JACKSON PRO SCOUT

Donovan Jackson begins his first season with the Vikings as a pro scout, marking his sixth season in the NFL. Jackson has experience in coaching and personnel departments throughout professional and collegiate ranks. Jackson spent the 2021 season with the Green Bay Packers as a scouting assistant. Responsible for evaluations and grading of players, Jackson also assisted in the transition of newly signed players into the team's infrastructure. He ran all offensive and defensive line drills during free agent workouts.

Jackson was a four-time graduate of the Bill Walsh NFL Minority Coaching Fellowship, primarily working with offensive lines. Established in 1987, the program provides yearly NFL offseason and training camp positions to minority coaches and exposes talented minority college coaches to the methods and philosophies of summer NFL training camps. Jackson held this title with the Chicago Bears (2020), Miami Dolphins (2019), Los Angeles Chargers (2017) and New York Jets (2016). While focusing on coaching development and offensive line play, Jackson inputted data, created drawings for installations, prepared scout team cards, produced film cut-ups and scouting report templates and scouted defensive opponents.

Jackson served as an offensive line assistant/analyst at LSU in 2018, winning nine regular season games and making a Fiesta Bowl appearance. In 2015, Jackson was the offensive line coach/run game coordinator at Savannah State University where the Tigers ranked in the top five in the MEAC in rushing and sacks allowed. Jackson helped produce three all-conference linemen. Jackson began his collegiate coaching career at Norfolk State as an offensive line assistant in 2014.

Jackson also spent eight seasons working within the high school level

The Winston-Salem, North Carolina, native was a fouryear starter on the offensive and defensive lines at Norfolk State (2003-07) and was a team captain during the junior and senior years. After college, Jackson played on the professional level in the Arena League with the Laredo Lobos (2007) and Chicago Rush (2008). Jackson earned his bachelor's degree in psychology from Norfolk State in 2007 and his master's in physical education from North Carolina A&T State University in 2012.



# SEAN GUSTUS

NATIONAL SCOUT

Sean Gustus returns to the Vikings in 2022 serving as a national scout for his sixth season in Minnesota, after spending the past five seasons as a college scout/area, where he worked in the Southeast region of the country.

Gustus is an experienced scout who came to the Vikings from the Rams, where he scouted the same region. Prior to his five years with the Rams, Gustus worked on the scouting staff of the Philadelphia Eagles for eight seasons. Gustus got his first experience in scouting with the New England Patriots in 2002

and 2003 as a college scouting assistant. He worked as a quality control assistant with the Patriots both seasons, assisting the offense and special teams during his tenure.

A two-year starter at quarterback for the University of Richmond, Gustus earned his degree in health and sports science from the school. He and his wife Sherri have four children: Trinity, Lanez, Cheyenne and Savannah. The family resides in Huntingtown, Maryland.



# **DAVID WILLIAMS**

NATIONAL SCOUT

David Williams enters his 12th NFL season and first with the Vikings in 2022 as a national scout. Williams was previously with the Chicago Bears for the past 10 seasons. While with the Bears, Williams was most recently an area scout since 2016, responsible for evaluating all NFL prospects at universities along the West Coast. Serving as a pro scout from 2013–16, Williams evaluated upcoming NFL opponents and produced advance scouting reports. Williams coordinated free agent workouts and operated as the primary liaison for all alternative and international leagues.

Williams joined Chicago in 2012 as a scouting assistant, producing point-of-attack video cut-ups for both pro and college scouting departments, maintaining the draft board and researching prospects' backgrounds.

Williams spent one season with the Kansas City Chiefs as a player personnel assistant in 2011, contributing to daily upkeep

of Kansas City's scouting databases and assisted in free agent visits. Entering the NFL with the Cleveland Browns, Williams served as an operations intern throughout three summers (2008-10) where he helped with daily quality control activities and produced travel guides for road games. Williams was an equipment intern during the 2010 Browns season, executing daily locker room and practice logistics.

Williams graduated from Washington University (St. Louis, Missouri) in 2010 with a degree in political science. A native of Cleveland Heights, Ohio, Williams attended Hawken School where he was named Chagrin Valley Conference Football Offensive MVP (2005) and was a three-time state qualifier in track

Williams and his fiancée Mia reside in Scottsdale, Arizona.



FRANK ACEVEDO

COLLEGE SCOUT

A veteran evaluator with a track record of success, Frank Acevedo enters his 21st season with the Vikings in 2022 and his 28th season in the NFL as a college scout. Acevedo got his start with the Vikings as a pro scout for five seasons before being reassigned to the college side as an area scout.

Acevedo spent five seasons as Kansas City's area scout covering the Big 12 region prior to joining the Vikings after beginning as an assistant in the club's personnel department.

Before joining the Chiefs personnel department, Acevedo was RBs coach at Missouri Western in 1994 and '95. Acevedo was an assistant coach at San Francisco State from 1985-89

Acevedo played DB for two seasons at San Francisco State

after transferring from Palomar Junior College. He was a team captain at SFSU as a senior and also earned All-Northern California Athletic Conference honors.

Born in Escondido, California, Acevedo attended San Pasqual High School and went on to earn his bachelor's degree in physical education from SFSU. He and his wife Phoebe have a daughter, Estella, and a son, Antonio.



JAKE ESSLER

COLLEGE SCOUT

Jake Essler begins his sixth season with the Vikings personnel department and enters his second season as the Northeast college scout after working as a BLESTO and pro scout previously. His primary responsibility is to create early stage evaluations by evaluating NFL-level-talent college players. Essler will focus on finding draft eligible talent in schools in the FBS, FCS, Division II and Division III programs.

Essler started with the Vikings as a scouting intern during the 2017 season where he helped assist pro scouts and college scouts in the evaluation of players. Before joining the Vikings,

the Spicer, Minnesota, native coached running backs at St. John's University and the University of Minnesota-Duluth.

A 2014 graduate of St. John's in Collegeville, Minnesota , Essler suited up for 31 games as a running back and return specialist for the Johnnies from 2010-13. In 2012, he played in all 10 games and was named All-MIAC Honorable Mention. Essler earned his master's of education from the University of Minnesota-Duluth in 2017. He is single and resides in Minneapolis, Minnesota.



BLAINE GRAMER

Blaine Gramer begins his eighth season in the Vikings personnel department in 2022 and enters his second season covering the Southwest region of the country as a college area scout for the team. He previously covered the Northeast region during the 2018-2020 seasons after working as the club's BLESTO Scout in 2017, where he focused on finding NFL-level talent and creating early stage evaluations on college players in the Central Plains region.

Gramer served as a personnel intern for the Vikings in the 2015 and 2016 seasons. He began with the Vikings as an intern

in the operations department in 2013. While in operations, he assisted in the setup of training camp, team logistics, transportation and other day-to-day operations.

A 2014 graduate of the University of Minnesota, Gramer earned his bachelor's degree in finance while working as a student equipment manager for Gophers Football. A Minnesota native, Gramer grew up in Moorhead and attended Moorhead High School. Blaine resides in St. Louis Park with his wife Kelly and their daughter, Camdyn.



KEVIN McCABE

Kevin McCabe enters his 21st season in college scouting with the Minnesota Vikings.

McCabe came to the Vikings from the St. Louis Rams where he spent eight years in college scouting, from 1994 to 2001. During his tenure with the Rams, the team, known as 'The Greatest Show on Turf," fielded one of the most potent offensive attacks in the history of the NFL. In 1999, the Rams went 13-3 in the regular season and won Super Bowl XXXIV over Tennessee. In 2001, St. Louis posted a 14-2 regular-season mark and returned to play in Super Bowl XXXVI against New England. In his final three seasons with St. Louis, the Rams amassed a 37-11 regular-season record, won the NFC West title twice (1999, 2001) and finished as the division runner-up in 2000.

McCabe began his career in 1985 as an assistant coach at his alma mater, John Muir High School in Pasadena, California where he coached OL and DL on back-to-back CIF championship teams. He went on to coach OL/DL at Canton High in Santa Clarita before he moved to the college ranks from 1990-94, as strength and conditioning coordinator, offensive line coach and special teams coordinator at Pomona-Pitzer College. In 1993, McCabe spent the summer coaching overseas for the East City Giants in Helsinki, Finland.

McCabe is a native of Pasadena, California, and earned a bachelor's degree in political science in 1985 from Princeton University, where he was a two-year letterman for the Tigers football team. Kevin and his wife Anne have sons, Torin and Keenan, and a daughter, Katherine. The family resides in Woodland, California.



# **MITCH JOHNSON-MARTIN**

COLLEGE SCOUT/BLESTO

Mitch Johnson-Martin enters his third season with the Vikings in 2022 and his second as college scout/BLESTO. During his time as a scouting intern in 2020, he worked closely with the pro scouts, putting together weekly advances for offense, defense and special teams and assisted in day-to-day operations of the personnel department.

Johnson-Martin's initial NFL experience was with Green Bay for the 2019 season as an intern in the partnership and activation department. A team captain as a senior defensive back at Minnesota-Duluth, Johnson-Martin helped the Division-II Bulldogs to a 39-9 record during his tenure, including a share of the Northern Sun Conference title in 2018 and berths in the D-II playoffs in 2016 and 2018. He earned a degree in business in 2019.

A native of LaCrosse, Wisconsin, Johnson-Martin attended Central High. He resides in Crystal, Minnesota.





# **CAROLINE DEFELICE**

PLAYER PERSONNEL ASSISTANT

Caroline DeFelice begins her fourth season in the Vikings personnel department in 2022 and third as player personnel assistant after serving as a scouting intern previously. DeFelice helps coordinate and execute pro and college scouting in addition to helping evaluate talent and opponents.

Prior to joining the Vikings in 2019, DeFelice served as a player personnel assistant with the NFL's Management Council from 2018-19. She assisted with the approval of player contracts, the execution of the daily player personnel notice to clubs, verifying player eligibility and components of the Collective Bargaining Agreement.

Prior to working with the league office, DeFelice held previous NFL internships and positions with Tampa Bay, Buffalo, Miami

and New England in team operations, public relations, business development and marketing, respectively.

DeFelice's career in football started in 2009 with the UMass Minutemen from 2009-13 where she assisted with team logistics and day-to-day operations. She is a 2012 graduate of UMass in sport management. She holds a master's of education from Oklahoma, where she served as director of operations for the women's soccer program and then as a graduate assistant primarily working with Sooners football. A native of Hamilton, Massachusetts, DeFelice resides in the Twin Cities.





# **TAYLOR BROOKS**

PLAYER PERSONNEL ANALYST

Taylor Brooks is entering her second season with the Vikings in 2022 and first as player personnel analyst, after previously serving as a scouting associate for the 2021 season. She will work across player personnel and player development, serving as the right-hand to General Manager Adofo-Mensah, helping with high-level initiatives, administration and logistics for player personnel.

Brooks got her NFL start in 2020 as a player analytics intern with the Miami Dolphins (2020-21). where she helped evaluate team performances by providing insight through statistical analysis, provided NFL rookie reports and college football production reports for scouts, and gathered pro day monitoring information to aggregate mock drafts in preparation for the NFL Draft.

Prior to joining the NFL, Brooks worked as a football recruiting host for Florida State University, her alma mater, and aided FSU football with official and unofficial visits during the

season and offseason, verified that FSU football recruiting was in compliance with NCAA rules and regulations, and provided information and tours to booster members to keep them up-to-date with facility changes and upgrades.

The Tampa, Florida, native was selected as a participant for the NFL Women's Careers in Football Forum in 2021 and the Tampa Bay Buccaneers Women's Summit for Careers in Football in 2022.

Brooks recevied her bachelor's of science in statistics, with minors in mathematics and psychology, from FSU in 2019 and resides in Bloomington, Minnesota.



# KAITLIN ZARECKI

FOOTBALL OPERATIONS MANAGER &

SPECIAL ASSISTANT TO THE GENERAL MANAGER & HEAD COACH

Kaitlin Zarecki is in her ninth season with the Vikings in 2022 and first as football operations manager  $\Theta$  special assistant to the general manager  $\Theta$  head coach.

Zarecki is responsible for coordinating the college scouting, player personnel and daily football operations as well as facilitating player programs primarily focusing on the rookies transition to the NFL. She is the Vikings main point of contact for the NFL Combine, assists with game week preparation, postgame football personnel reports and scheduling for the general manager and scouts.

Zarecki joined the Vikings in March 2014 as a marketing and events intern and moved to events manager over five years. While working in events, Zarecki helped in planning and organizing some of the team's major milestone ventures, including the opening of U.S. Bank Stadium and Twin Cities Orthopedics Performance Center, the International Series in

London, Vikings House for Super Bowl LII, training camp in Mankato and Eagan, as well as hosting Taste of the Vikings, Vikings Draft Party and other private and corporate partner events.

In August 2019, Zarecki transitioned from the business side to the football side of the team as the executive assistant to the general manager.

A native of Stevens Point, Wisconsin, Zarecki has a degree in sport management from the University of Minnesota. She was involved in Gophers athletics as a student, working at TCF Bank Stadium in stadium operations and for the Golden Gopher Fund events team.



# SCOTT KUHN

DIRECTOR OF FOOTBALL QUANTITATIVE METHODS/PRO SCOUT

Scott Kuhn returns for his 16th season with the Vikings in 2022 and first as director of football quantitative methods/ pro scout, where he will oversee research analysis and project development, and continue in his role as a pro scout.

Kuhn works in conjunction with scouting, football, medical and strength and conditioning staffs on projects. He will serve as the primary analyst on draft history, roster construction and player performance. Kuhn directs football analysis for game play and team tendencies along with coordinating XY (Zebra) data analysis. Kuhn will work with Vikings IT to build user interfaces based on analytics discovery.

Kuhn worked with Miami as college scouting coordinator for his final five seasons. He joined the Dolphins in 2000 as a player personnel intern and rose within the organization during his tenure.

A 1997 graduate of Kansas State University, Kuhn holds a degree in anthropology. He is a native of Topeka, Kansas, and attended Hayden High. Kuhn is married to Rita Kuhn with children, Alex and Julia.




REX JOHNSON
FOOTBALL QUANTITATIVE METHODS MANAGER

Rex Johnson enters his eighth season with the Vikings in 2022 and second as football quantitative methods manager, where he will continue to assist in any processes related to roster management and game preparations.

Johnson started with the Vikings in 2015 as a research intern and then was brought on full-time as a research analyst in 2016.

The St.Paul, Minnesota, native received his bachelor's of science in mathematics and computer science from Concordia University - St.Paul in 2016.



# CHRIS FRENCH

## FOOTBALL QUANTITATIVE METHODS ANALYST

Chris French returns for his fifth season with the Vikings in 2022 and his third as football quantitative methods analyst, where he will leverage a multitude of data sources and build analytical tools to assess players.

French is also responsible for evaluating the Vikings situational tendencies and performance to help coaches assess the strengths and weaknesses of their team and the opponents.

French started with the Vikings in 2018 as a football analytics intern where he helped maintain internal analytics

software used for the professional and college level grading system.

He also developed new ways of grading the performance of special teams players in comparison to their expected outcomes on punts, field goals and kickoffs. French also is a member of the Vikings DEI Council.

A native of Gaithersburg, Maryland, French attended the University of Michigan and has a degree in data science and statistics.



# **EMILY BADIS**

FOOTBALL ADMINISTRATION COORDINATOR

Emily Badis returns to Minnesota for her second season with the Vikings in 2022 as football administration coordinator. In this role, she prepares player contracts and coordinates with agents for signatures, supports the Executive Vice President of Football Operations in player contract negotiations and team compliance of CBA and league rules, tracks player payroll and offseason program and training camp per diem and manages payment and reporting of paid player appearances.

Prior to her role with the Vikings, Badis worked as a salary cap and contracts analyst with the Atlanta Falcons from 2018-21, where she analyzed player and contract data to set markets for current and upcoming contract negotiations, created reports to assist in self-sufficiency for contracts and coaching departments, created ad-hoc reports for contract negotiations and free agency and analyzed CFA spending as well as provided recommendations to align with league projections.

Badis got her start in the NFL as a seasonal football systems assistant with the Falcons in 2017. In this role, she used SQL to perform quality control queries on NCAA and NFL data, created reports for pro scouts in preparation for upcoming games, provided statistical analysis projects for contract neogations and created and updated reports on players, teams, and weekly opponents for the general manager and assistant general manager.

The Kennett Square, Pennsylvania, native received her bachelor's of science in mathematics from the University of Mary - Washington in 2015 and her master's of science in applied statistics from West Chester University of Pennsylvania in 2017. She currently resides in the Twin Cities.



PAUL WIGGIN
PLAYER PERSONNEL CONSULTANT

Through his career as a player, coach and administrator in the National Football League, Paul Wiggin has been closely linked with the success of several teams.

In his role as a Vikings personnel consultant, Wiggin works with the department that is responsible for the evaluation of NFL players and advance scouting of opponents.

Wiggin first joined the Vikings in 1985 as defensive line coach in Bud Grant's final season as head coach. Wiggin coached the Vikings linemen from '85-91 under Grant and Ring of Honor Head Coach Jerry Burns. He oversaw a line that featured future Hall of Fame DE Chris Doleman and All-Pro DT Keith Millard, who posted 21 and 18 sacks, respectively in 1989, earning Millard NFL Defensive Player of the Year.

Wiggin's career included head coaching jobs at his alma mater, Stanford, from 1980-83 on a team that included John Elway and Darrin Nelson. From 1975-77 Wiggin was head coach of

the Kansas City Chiefs. His coaching career started in 1968 with the San Francisco 49ers defensive line.

As a standout DE for the Cleveland Browns from 1957-67, Wiggin never missed a game, playing in 146 straight. He earned Pro Bowl starts in 1965 and '67 and was named to the Browns all-time team. In 2008, he was inducted as a Cleveland Browns Legend, honoring the top players in franchise history. A two-time All-American at Stanford, Wiggin was inducted to the College Football Hall of Fame in 2005. He has bachelor's and master's degrees from Stanford.

A native of Modesto, California, Wiggin attended Manteca Union High. He and his wife, Carolynn, have three children and eight grandchildren.



# BUD GRANT

Bud Grant holds a prominent place in the history of the Vikings franchise but also in the state of Minnesota. An icon of the sport and the team, Grant and the Vikings were synonymous for his 18 seasons as head coach of the club.

Grant retired as the winningest head coach in team history following the 1985 season, capping a career that would be honored with enshrinement into the Pro Football Hall of Fame in 1994, making him the first person inducted into Canton and the Canadian Football Hall of Fame (1983). Grant's place among the giants of the game is marked by an NFL career regularseason record of 158-96-5, winning 11 division titles and making 12 playoff berths in his 18 seasons leading the Vikings, capped with four Super Bowl berths. Grant won 290 total games in the NFL and CFL. Adding to his many honors throughout his career, the City of Minneapolis re-named a street adjacent to the new Vikings stadium as Bud Grant Way on Dec. 1, 2014, and Grant was honored by the State of Minnesota when Sept. 2, 1984, was declared Bud Grant Day. Grant's CFL coaching legend was immortalized in 2014 when a statue of him was unveiled at Winnipeg's new football stadium.

Grant's coaching career began in the CFL in 1957 with the Winnipeg Blue Bombers. Grant moved to the sideline for 10 seasons (1957-66) immediately after retiring as a player for the Blue Bombers from 1953-56 where he played both ways as a WR/DB and was a Western Conference All-Star three times. As a coach in Canada, Grant led Winnipeg to the Grey Cup six times, winning the title four times - 1958, '59, '61, '62.

During a playoff game against Saskatchewan, Grant snared five INTs to set a pro football record for a game. He entered pro

football as a 1st-round draft pick with the Philadelphia Eagles where he played for two seasons in 1951-52, ranking 2nd in the NFL in receiving in 1952. Grant had a 203-yard receiving day against the Dallas Texans in 1952 that still ranks as the 4th-best day in Eagles history. He was the 2nd-leading receiver in the NFL in 1952 before moving on to Winnipeg for the final four seasons of his pro football playing career.

Despite his many connections to Minnesota, Grant is a native of Superior, WI and graduate of Superior High. Upon graduation in 1945 he enlisted in the Navy and spent his basic training at Great Lakes Naval Station in Chicago where he played on a base football team coached by fellow Hall of Famer Paul Brown. Grant enrolled at the University of Minnesota where he would be a three-sport standout in football, basketball and baseball, garnering nine total varsity letters with the Gophers. He twice earned All-Big Ten honors in football (1948, '49), was recognized as the team MVP and captain in both football and basketball for the Gophers, earning team MVP in basketball in 1948 and football in 1949. In 1950, Grant was honored as the Minnesota Athlete of the Half Century. He was sought after as a pro athlete, being drafted in the 1st round of the 1950 NFL draft, #14 overall, by the Philadelphia Eagles and also by the NBA's Minneapolis Lakers. He won a pair of NBA titles with the Lakers in 1950 and '51 before turning to football where he played in 1951 and '52 for the Eagles.

The Grant family is prominent in Minnesota in many areas. The matriarch of the Grant family, Bud's wife of 59 years, Pat, passed in the spring of 2009.



Legendary Head Coach Bud Grant attended the introductory press conference of Vikings 10th Head Coach Kevin O'Connell on Feb. 17, 2022.





# ON AIR EVERYWHERE THE NFL'S LARGEST RADIO NETWORK

WWW.KFAN.COM

2022 MINNESOTA VIKINGS

# PLAYER BIOS







**POSITION:** Fullback **HEIGHT/WEIGHT:** 6-2/245

**DOB:** 11-28-96

HOMETOWN: Boca Raton, Florida

COLLEGE: North Carolina
ACQUIRED: UDFA '20

NFL SEASON: 3
VIKINGS SEASON: 3

 2021 GP/GS
 Career GP/GS
 Playoffs GP/GS

 1/0
 2/0
 0/0

# **OFF THE FIELD**

- Transitioned from collegiate TE to FB for the Vikings.
- Was offered several Division I scholarships for lacrosse.

# **TRANSACTIONS**

- Signed by the Minnesota Vikings as an undrafted free agent on 4/28/20.
- Signed a Reserve/Future contract with the Vikings on 8/31/21.
- Waived by the Vikings on 8/31/21.
- · Added to the Vikings practice squad on 9/1/21.
- · Signed by the Vikings on 5/2/22.

# **CAREER NOTES**

#### 2021 - Minnesota Vikings

- Elevated from practice squad to play in first game of season at Detroit (12/5).
- Placed on Reserve/COVID-19 on 11/15, going into game vs. Green Bay (11/21).
- · Signed with the Vikings practice squad prior to Week 1.

# 2020 - Minnesota Vikings

- · Played in one game during the 2020 season.
- Was elevated for the Saints game (12/25).

#### College - North Carolina

- · Had a pair of TD catches during UNC career, vs. Mercer as a senior and Western Carolina as a junior.
- · Caught first career pass in 2016 as a redshirt freshman from future NFL QB Mitch Trubisky.
- Played in all 48 games during his Tar Heels career, catching 21 passes for 189 yards and two TDs. Had eight catches as both a sophomore and junior with career-high 80 yards as a junior.
- Capped senior season for the 7-6 Tar Heels with a win over Temple in the Military Bowl.
- As a redshirt freshman in 2016, Carolina went 8-5 and lost in the Sun Bowl to Stanford.

#### Prep - St. Andrews

- Rated the No. 13 TE in the country by ESPN at St. Andrews High in Boca Raton, Florida and the No. 23 TE in the nation by Rivals.
- Honorable Mention Class 3A All-State honoree as a senior.

			BARG	AS' REC	ULAR-	SEASO	N STAT	ISTICS			<u>.                                    </u>				
	RUSHING RECEIVING														
Year	GP/GS	Att.	Yds.	Avg.	Lg.	TD	No.	Yds.	Avg.	Lg.	TD				
2020 (Min)	1/0	0	0	0.0	0	0	0	0	0.0	0	0				
2021 (Min)	1/0	0	0	0.0	0	0	0	0	0.0	0	0				
Total	2/0	0	0	0.0	0	0	0	0	0.0	0	0				

				BARG	AS' GA	ME-BY-	GAME					
RUSHING RECEIVING												
2020	MIN	Att.	Yards	Avg.	Long	TD	No.	Yards	Avg.	Long	TD	
9/13	GB					PRACTIC	E SQUAD					
9/20	@ IND			PRACTICE SQUAD								
9/27	TEN					PRACTICE SQUAD						
10/4	@ HOU					PRACTICE SQUAD						
10/11	@ SEA					PRACTIC	E SQUAD					
10/18	ATL					PRACTIC	E SQUAD					
11/1	@ GB			PRACTICE SQUAD								
11/8	DET					PRACTIC	E SQUAD					
11/16	@ CHI					PRACTIC	E SQUAD					
11/22	DAL					PRACTICE SQUAD						
11/29	CAR					PRACTICE SQUAD						
12/6	JAX					PRACTIC	E SQUAD					
12/13	@ TB					PRACTIC	E SQUAD					
12/20	CHI					PRACTIC	E SQUAD					
12/25	@ NO	0	0	0.0	0	0	0	0	0.0	0	0	
1/3	@ DET PRACTICE SQUA						E SQUAD					
GP/GS: 1/0 0 0 0 0.0 0		0	0	0	0.0	0	0					

				RUSHING					RECEIVING		
2021	MIN	Att.	Yards	Avg.	Long	TD	No.	Yards	Avg.	Long	TD
9/12	@ CIN					PRACTIC	E SQUAD				
9/19	@ ARZ					PRACTIC	E SQUAD				
9/26	SEA					PRACTIC	E SQUAD				
10/3	CLE					PRACTIC	E SQUAD				
10/10	DET					PRACTIC	E SQUAD				
10/17	@ CAR					PRACTIC	E SQUAD				
10/31	DAL					PRACTIC	E SQUAD				
11/7	@ BAL					PRACTIC	E SQUAD				
11/14	@ LAC					PRACTIC	E SQUAD				
11/21	GB					PRACTIC	E SQUAD				
11/28	@ SF					PRACTIC	E SQUAD				
12/5	@ DET	0	0	0.0	0	0	0	0	0.0	0	0
12/9	PIT					PRACTIC	E SQUAD				
12/20	@ CHI					PRACTIC	E SQUAD				
12/26	LAR					PRACTIC	E SQUAD				
1/2/22	@ GB					PRACTIC	E SQUAD				
1/9/22	CHI					PRACTIC	E SQUAD				
GP/GS: 1/	0	0	0	0.0	0	0	0	0	0.0	0	0



In Week 1 of the 2021 preseason against Denver, Bargas caught two passes for 11 yards.

# **JORDAN BERRY**





POSITION: Punter COLLEGE: Eastern Kentucky

HEIGHT/WEIGHT: 6-5/195 ACQUIRED: FA '22

DOB: 3-18-91 NFL SEASON: 8

HOMETOWN: Melbourne, Victoria, Australia VIKINGS SEASON: 2

 2021 GP/GS
 Career GP/GS
 Playoffs GP/GS

 17/0
 108/0 (17/0-MIN, 91/0-PIT)
 7/0 - PIT

# **OFF THE FIELD**

Majored in physical education at Eastern Kentucky.

# TRANSACTIONS

- · Signed by the Pittsburgh Steelers on 4/14/15.
- Cut by the Pittsburgh Steelers on 9/7/20.
- Activated from the practice squad by the Pittsburgh Steelers 10/24/20.
- · Signed by the Pittsburgh Steelers on 3/29/21.
- · Released by the Pittsburgh Steelers on 8/31/21.
- Signed by the Minnesota Vikings on 9/3/21.
- Signed by the Minnesota Vikings on 3/16/22.

# **CAREER NOTES**

Owns three of the top 10 single-season punting averages in Steelers history (min. 40 punts) - fourth in 2020 (45.8), sixth in 2016 (45.6) and seventh in 2019 (45.5).

#### 2021 - Minnesota Vikings

- Appeared in all 17 games in his first season with the Vikings having the fourth-most punts (78) in the NFL and accumulating the fourth-most net punting yards (3,225) and finishing eighth in punts inside the 20 (27).
- · Had a season-long 64-yard punt at Green Bay (1/2/22)
- Held on Greg Joseph's game-winning 29-yard FG as time expired in 34-31 win vs. Green Bay (11/21).
- Played in 100th career regular-season game at L.A. Chargers (11/14), landing two of his three punts inside the 20.
- · Had season-best three punts inside the 20 vs. Dallas (10/31) on six punts with a long of 51.
- · Landed two punts inside the 20 at Carolina (10/17) and had only second career punt blocked.
- Held on Greg Joseph's game-winning 54-yard FG as time expired in 19-17 win vs. Detroit (10/10), as well as on his career-long 55-yard
  FG earlier in the game. Average 50.0 yards on three punts with one inside the 20.
- Punted six times for 291 yards (48.5 avg., 44.3 net) with one inside the 20 and a long of 58 vs. Cleveland (10/3).
- Had two punts for 94 yards with one inside the 20 vs. Seattle (9/26).
- Punted eight times for 402 yards (50.3 avg) with a long of 63 in his Vikings debut at Cincinnati (9/12).
- · Had a pair of 60+ punts in first game with Vikings at Cincinnati (9/12), matching a club record for 60+ punts in a game.

# 2020 - Pittsburgh Steelers

- · Saw action in 11 games during the regular season and one game in the postseason.
- Registered third season with a net punting average of at least 40.5 yards per punt (40.5)

#### 2019 - Pittsburgh Steelers

- · Saw action in all 16 games during the regular season.
- · Landed 24 punts inside the 20-yard line.
- · Set a regular-season franchise record for highest net punting average (40.9).

# 2018 - Pittsburgh Steelers

- · Saw action in all 16 games during the regular season.
- Landed 28 punts inside the 20-yard line, tying both a career high and the fifth-most in a single season in franchise history since
  the statistic was first tracked in 1976.
- · Registered his fourth consecutive season handling the team's punting duties and landing at least 25 punts inside the 20-yard line.
- Became the third Steelers in team history to land 100 punts inside the 20-yard line in their regular-season career.
- Caught one pass for 18 yards at Chicago (11/18).

#### 2017 - Pittsburgh Steelers

- · Saw action in all 16 games during the regular season.
- Landed 26 punts inside the opponents' 20-yard line.

# 2016 - Pittsburgh Steelers

- Saw action in all 16 games during the regular season and in all three postseason contests.
- · Seventh Steeler in team history to land 50 punts inside the opponent's 20-yard line in their regular-season career.

# 2015 - Pittsburgh Steelers

- · Played in all 16 regular-season games and in both postseason contests.
- Five percent (28-of-59) of his punts during the regular season landed inside the opponent's 20-yard line, the best percentage of
  punts landed inside the opponent's 20-yard line by a Steeler since the statistic was first tracked in 1976.
- His 28 punts downed inside the 20-yard line tied the fifth-most in a single season in team history since the statistic was first tracked in 1976.
- · Had his first career special teams tackle at Kansas City (10/25).

#### College - Eastern Kentucky

- · Finished his Eastern Kentucky career (2010-13) with 229 punts for 9,509 yards for an average of 41.0 yards per punt.
- In 2013, registered a career-best and set the single-season school record with a 43.8 yards per punt average, while also connecting
  on a career-long punt of 77 yards.
- · Led the conference in punts inside the 20-yard line (19) in 2012, while earning the team's Special Teams Player of the Year award.
- · Named First-Team All-OVC in 2011, and was named Second-Team All-OVC and to the OVC's All-Newcomer team in 2010.

#### Prep - Melbourne

- · Played club American football for the Western Crusaders in 2008.
- Starter on the Australian National Team for the 2009 Junior World Championship of American Football qualifier against New Zealand.
- Played Australian football in 2007 and 2008 for Melbourne High, Aberfeldie Football Club and Calder Cannons Football Club.

	BERRY'S REGULAR-SEASON STATISTICS													
Year	GP	No.	Yds.	Gross Avg.	Net Avg.	ТВ	IN20	LG	ВК					
2015 (Pit)	16	59	2,511	42.6	39.1	2	28	79	0					
2016 (Pit)	16	68	3,100	45.6	40.2	3	28	64	1					
2017 (Pit)	16	64	2,763	43.2	39.8	2	28	62	0					
2018 (Pit)	16	63	2,753	43.7	38.8	4	25	69	0					
2019 (Pit)	16	74	3,368	45.5	40.9	4	26	69	0					
2020 (Pit)	11	57	2,609	45.8	40.5	3	22	62	0					
2021 (Min)	17	78	3,624	46.6	40.8	3	27	64	1					
Total	108	463	20,728	44.8	40.1	21	184	79	2					

	BERRY'S POSTSEASON STATISTICS													
Year	GP	No.	Yds.	Gross Avg.	Net Avg.	ТВ	IN20	LG	ВК					
2015 (Pit)	2	13	531	40.8	33.5	1	4	52	0					
2016 (Pit)	3	7	268	38.3	34.1	1	2	47	0					
2017 (Pit)	1	2	79	39.5	29.5	1	0	40	0					
2020 (Pit)	1	3	125	41.7	32.3	1	1	59	0					
Total	7	25	1,003	40.1	33.2	4	7	59	0					

# SINGLE-GAME CAREER HIGHS (\* - playoffs)

Punts99 2x, last vs.Los Angeles Rams, 11/10/19	Inside the 206 at San Diego Chargers, 10/12/15
Longest Punt79vs. Arizona, 10/18/15	Rush Attempts 1 at Baltimore, 12/29/19
Gross Punting Yards 431 at Baltimore, 11/6/16	Special Team Tackles3 at Cincinnati, 1/9/16*
Net Punting Yards 416 at Baltimore, 11/6/16	

	BERRY'S GAME-BY-GAME													
2015		No	Yds	Avg	Net	TB	120	LG	ВК					
9/10	@ NWE	2	87	43.5	43.0	0	1	50	0					
9/20	SF	3	142	47.3	47.3	0	2	62	0					
9/27	at LAR	4	196	49.0	49.0	0	3	57	0					
10/1	BAL	6	239	39.8	39.8	0	2	51	0					
10/12	@ LAC	8	322	40.3	39.6	0	5	56	0					
10/18	ARZ	5	238	47.6	39.0	1	1	79	1					
10/25	at KAC	2	91	45.5	33.0	0	1	48	0					
11/1	CIN	6	213	35.5	29.2	0	3	46	0					
11/8	LVR	5	208	41.6	41.4	0	3	51	0					
11/15	CLE	1	42	42.0	42.0	0	0	42	0					
11/29	@ SEA	2	79	39.5	39.5	0	0	43	0					
12/6	IND	1	37	37.0	37.0	0	0	37	0					
12/13	@ CIN	2	98	49.0	49.0	0	1	53	0					
12/20	DEN	6	232	38.7	38.0	0	4	44	0					
12/27	@ BAL	3	131	43.7	44.0	0	1	46	0					
1/3	@ CLE	3	156	52.0	41.3	1	1	57	0					
GP: 16		59	2,511	42.6	39.1	2	28	79	1					
2015 Play	offs	No	Yds	Avg	Net	TB	120	LG	ВК					
1/3	@ CLE	3	130	43.3	42.0	0	2	56	0					
GP: 11/0		57	2,609	45.8	40.7	3	22	62	0					

2016	PIT	No	Yds	Avg	Net	TB	120	LG	ВК
9/12	@ WAS	2	107	53.5	45.0	0	0	61	0
9/18	CIN	8	377	47.1	42.3	1	5	58	0
9/25	@ PHI	3	165	55.0	49.7	0	1	63	0
10/2	KAC	5	211	42.2	42.2	0	2	52	0
10/9	NYJ	3	139	46.3	46.3	0	3	52	0
10/16	@ MIA	5	180	36.0	30.8	0	2	49	0
10/23	NWE	4	195	48.8	41.8	0	1	55	0
11/6	@ BAL	9	431	47.9	41.6	0	3	61	1
11/13	DAL	4	174	43.5	32.5	0	2	57	0
11/20 11/24	@ CLE @ IND	3 4	150 177	50.0 44.3	39.3 39.3	0 1	1	57 54	0
12/4	NYG	4	148	37.0	36.8	0	2	44	0
12/11	@ BUF	2	101	50.5	40.5	1	1	56	0
12/18	@ CIN	1	40	40.0	40.0	0	1	40	0
12/25	BAL	3	137	45.7	37.3	0	1	55	0
1/1	CLE	8	368	46.0	42.8	0	1	64	0
GP: 16/0		68	3100	45.6	40.2	3	28	64	1
2016 Play	offs	No	Yds	Avg	Net	TB	120	LG	ВК
1/8	MIA	2	79	39.5	35.0	0	0	42	0
1/15	@ KC	1	35	35.0	35.0	0	0	35	0
1/22	@ NE	4	154	38.5	33.5	1	2	47	0
GP: 3/0		7	268	38.3	34.1	1	2	47	0
2017	PIT @ CLE	No	Yds	Avg	Net	TB	<b>120</b> O	<b>LG</b> 59	BK
9/10 9/17	MIN	6 5	275 193	45.8 38.6	40.2 36.2	0	2	46	0
9/24	@ CHI	5	203	40.6	36.6	1	3	46	0
10/1	@ BAL	4	150	37.5	37.5	0	2	48	0
10/8	JAX	3	134	44.7	44.7	0	2	54	0
10/15	@ KAC	5	207	41.4	29.6	1	3	62	0
10/22	CIN	2	90	45.0	35.5	0	0	51	0
10/29	@ DET	4	188	47.0	41.8	0	2	53	0
11/12	@ IND	6	297	49.5	46.7	0	3	58	0
11/16	TEN	3	152	50.7	47.3	0	1	59	0
11/26	GNB	3	97	32.3	32.3	0	3	36	0
12/4	@ CIN	4	178	44.5	42.3	0	3	58	0
12/10 12/17	BAL NWE	3 4	141 171	47.0 42.8	47.0 40.0	0	0	48 60	0
12/17	@ HOU	3	143	47.7	45.3	0	1	57	0
12/31	CLE	4	144	36.0	36.5	0	2	46	0
GP: 16/0		64	2,763	43.2	39.8	2	2	62	0
2017 Play	.ttc	No	Yds		Net	ТВ	120	LG	ВК
1/14	JAX	2	79	Avg 39.5	29.5	1	0	40	0
GP: 3/0	JAA	2	79	39.5	29.5	1	0	40	0
2018	PIT	No	Yds	Avg	Net	ТВ	120	LG	BK
9/9	@ CLE	7	275	39.3	37.1	0	3	53	0
9/16	KAC	5	226	45.2	31.6	1	1	59	0
9/24	@ TAM	5	228	45.6	41.6	1	2	56	0
9/30	BAL	5	206	41.2	40.4	0	1	47	0
10/7	ATL	3	143	47.7	46.7	0	2	55	0
10/14	@ CIN	4	172	43.0	41.5	0	1	69	0
10/28	CLE	4	176	44.0	37.5	0	2	48	0
11/4	@ BAL	3	123	41.0	38.0	0	1	45	0
11/8	CAR	2	80	40.0	40.0	0	1	52	0
11/18	@ JAX	6	306	51.0	41.7	1	1	63	0
11/25	@ DEN	3	133	44.3	42.3	0	12	52	0
12/2	LAC	4	204	51.0	32.8	0	2	63	0
12/9	@ BAL	3	116	38.7	38.7	0	2	45	0
12/16	NWE	2	78	39.0	39.0	0	1	44	0
12/23	@ NOR	2	98	49.0	39.0	1	0	57	0
12/30	CIN	5	189	37.8	37.6	0	3	48	0
GP: 16		63	2,753	43.7	38.8	4	25	69	0

2019	PIT	No	Yds	Avg	Net	ТВ	120	LG	ВК
9/8	@ NWE	5	228	45.6	38.6	0	2	58	0
9/15	SEA	5	224	44.8	42.8	0	2	52	0
9/22	@ SF	6	314	52.3	40.2	1	0	60	0
9/30	CIN	2	99	49.5	39.5	1	1	62	0
10/6	BAL	4	175	43.8	43.3	0	3	45	0
10/13	@ LAC	4	185	46.3	44.5	0	2	59	0
10/28	MIA	3	140	46.7	35.0	0	9	49	0
11/3	IND	1	48	48.0	48.0	0	1	48	0
11/10	LAR	9	383	42.6	40.2	0	4	59	0
11/14	@ CLE	5	248	49.6	46.4	0	1	57	0
11/24	@ CIN	7	317	45.3	42.7	0	3	60	0
12/1	CLE	4	173	43.3	37.0	1	0	53	0
12/8	@ ARZ	2	96	48.0	33.5	0	1	69	0
12/15	BUF	5	215	43.0	40.6	0	1	58	0
12/13	@ NYJ	7	279	39.9	37.0	0	3	59	0
	@ BAL	5	244	48.8		1	2	54	0
12/29 <b>GP: 16/0</b>	⊕ BAL	74			44.4	4			0
GP: 16/U		74	3,368	45.5	40.9	4	26	69	U
2020	PIT	No	Yds	Avg	Net	TB	120	LG	ВК
9/14	@ NYG				NOT ON				
9/20	DEN				NOT ON	ROSTER			
9/27	HOU				NOT ON	ROSTER			
10/11	PHI	0	0	0	0.0	0	0	0	0
10/18	CLE	0	0	0	0.0	0	0	0	0
10/25	@ TEN	2	100	50.0	36.6	0	1	51	0
11/1	@ BAL	6	253	42.2	38.8	0	2	56	0
11/8	@ DAL	4	203	50.8	41.6	0	1	62	0
11/15	CIN	7	345	49.3	38.0	1	4	62	0
11/22	@ JAX	5	216	43.3	41.7	1	2	55	0
12/2	BAL	4	177	44.3	48.7	0	2	56	0
12/7	WAS	6	266	44.3	37.3	0	2	59	0
12/13	@ BUF	8	318	39.8	46.0	0	2	46	0
12/21	@ CIN	6	313	52.2	41.4	1	1	61	0
12/27	IND	6	288	48.0	30.2	0	3	61	0
1/3	@ CLE	3	130	43.3	43.8	0	2	56	0
GP: 11/0		57	2,609	45.8	37.5	3	22	62	0
2020 Play	offs	No	Yds	Avg	Net	ТВ	120	LG	ВК
1/10	CLE	3	125	41.7	32.3	1	1	59	0
GP: 1/0		3	125	41.7	32.3	1	1	59	0
2021	MIN	No	Yds	Avg	Net	TB	120	LG	ВК
9/12	@ CIN	8	402	50.3	43.6	0	1	63	0
9/19	@ ARZ	5	231	46.2	42.4	0	1	60	0
9/26	SEA	2	94	47.0	47.0	0	1	49	0
10/3	CLE	6	291	48.5	44.3	0	1	58	0
10/10	DET	3	150	50.0	45.3	0	1	54	0
10/17	@ CAR	4	188	47.0	36.6	0	2	54	1
10/31	DAL	6	237	39.5	38.8	0	3	51	0
11/7	@ BAL	5	242	48.4	41.6	1	2	54	0
11/14	@ LAC	3	137	45.7	38.0	0	2	55	0
11/21	GB	3	125	41.7	41.7	0	1	47	0
11/28	@ SF	3	160	53.3	48.7	0	1	59	0
12/5	@ DET	3	132	44.0	37.3	1	2	49	0
12/9	PIT	3	146	48.7	46.0	0	1	51	0
12/20	@ CHI	7	295	42.1	41.4	1	2	61	0
12/26	LAR	5	226	45.2	30.2	0	2	63	0
1/2/22	@ GB	6	296	49.3	43.8	0	1	64	0
	CIII	6	272	45.3	27.5		2	57	0
1/9/22 <b>GP/GS: 17</b>	CHI	ь	2/2	43.3	37.5	0		5/	U

Playoffs GP/GS



POSITION: Tight End HEIGHT/WEIGHT: 6-5/248

DOB: 11-11-96

HOMETOWN: Shellsburg, lowa

**COLLEGE:** lowa ACQUIRED: FA '22 NFL SEASON: 1 VIKINGS SEASON: 1

# OFF THE FIELD

Economics major at Iowa.

2021 GP/GS

- Son of Dawn and Ken Beyer.
- Also competed in track (high jump and hurdles), wrestling and football in high school.

# **TRANSACTIONS**

Career GP/GS

0/0

- Signed by the Denver Broncos as a UDFA on 5/14/21.
- Waived by Denver on 8/31/21.
- Added to Denver's practice squad on 9/1/21.
- Waived by Denver on 5/13/22.

# **CAREER NOTES**

#### 2021 - Denver Broncos

Spent the 2021 season on the practice squad.

# College - Iowa

- Four-time Academic All-Big Ten Honoree (2017-20).
- Redshirted in 2016. Moved from wide receiver to tight end following the 2016 regular season.
- Saw action in 2017, mainly on special teams. Earned Academic All-Big Ten honors.
- Played in eight games in 2018, recording one solo tackle on special teams at Penn State. Suffered a practice injury and missed the final four games of the season and the 2019 Outback Bowl.
- Saw action in all 13 games 2019, making eight starts in 2019. Had 11 receptions for 158 yards and one touchdown.

#### Prep - Cedar Rapids Kennedy

- Earned first-team all-state honors as a utility player his senior year.
- Class 4A team captain and Player of the Year as a senior.
- All-Metro Player of the Year his senior year.
- First-team All-Conference as a junior and senior.
- Second-team All-State as a junior.
- First-team All-District and All-Metro as a junior.
- · Helped Cedar Rapids Kennedy to post a school-best 13-1 record as a senior, while completing the season as a state runner-up. Team advanced to the second round of playoffs as a junior and quarterfinals as a sophomore.
- · Holds multiple school and Cedar Rapids metro records.
- · Three-year football letterman as tight end, wide receiver, linebacker, safety and punter.
- · Had three receptions for 853 yards and 11 touchdowns as a senior, along with 60 rushing attempts for 682 yards and five touchdowns and completed 5-of-8 passes for 41 yards.
- · Averaged 44.6 yards on 36 punts, with a long of 76 yards his senior year.
- On defense, recorded 62 total tackles (45 solo), with 13 tackles for loss and 6.0 sacks as a senior.
- In 11 games as a junior, had 35 receptions for 471 yards and eight touchdowns, with 15 rushing attempts for 116 yards. Averaged 33.2 yards on 34 punts.
- Recorded 89 total tackles (57 solo), with two tackles for loss and one interception on defense.
- Played in four games as a sophomore, averaging 42.5 yards on four punts, with a long of 53 yards.

	BEYERS' REGULAR SEASON STATISTICS												
RECEIVING RUSHING													
Year	GP/GS	No.	Yds.	Avg.	Lg.	TD	Att.	Yds.	Avg.	Lg.	TD	ST TKL	
2021 (Den)	PS	0	0	0.0	0	0	0	0	0.0	0	0	0	
Total	0/0	0	0	0.0	0	0	0	0	0.0	0	0	0	

# KRIS BOYD





POSITION: Cornerback
HEIGHT/WEIGHT: 5-11/195

**DOB:** 9-12-96

HOMETOWN: Gilmer, Texas

COLLEGE: Texas

ACQUIRED: D7a (#217) '19

NFL SEASON: 4
VIKINGS SEASON: 4

 2021 GP/GS
 Career GP/GS
 Playoffs GP/GS

 15/1
 41/6
 2/0

# **OFF THE FIELD**

- Comes from football family that includes younger brother, Demarco, who he played with at Texas, and cousins Bobby Taylor and Curtis Brown who played in the NFL.
- · Teammate at Gilmer HS with Vikings LB Blake Lynch.
- Majored in youth and community studies.

# TRANSACTIONS

- · Selected by the Minnesota Vikings in the seventh round (No. 217 overall) in the 2019 NFL Draft.
- Placed on IR by the Minnesota Vikings on 12/15/20.

# **CAREER NOTES**

. The first Longhorn drafted by Vikings since Brian Robison in 2007.

## 2021 - Minnesota Vikings

- Appeared in 15 games with one start, totaling 19 tackles on defense and finished second on the team with seven tackles on special teams
- Started his first game of the season at Green Bay (1/2/22), totaling six tackles.
- Recovered a muffed punt at Chicago (12/20).
- Totaled five tackles (one on special teams) vs. Pittsburgh (12/9).
- Had a special teams tackle at San Francisco (11/28).
- Had season-high five tackles at Baltimore (11/7) after replacing injured Bashaud Breeland at cornerback.
- Played at Carolina (10/17) and recovered a Vikings fumble on a punt return to retain the ball, the second of his career.
- Played vs. Detroit (10/10) and had a special teams stop.
- Had two tackles and one special teams tackle at Cincinnati (9/12).

#### 2020 - Minnesota Vikings

- Appeared in 10 games and made first five starts of his career before being placed on Injured Reserve.
- Vikings won three of his five starts during season, starting games vs. Tennessee, at Chicago, vs. Dallas and vs. Jacksonville.
- Made first career start and had career-high 10 tackles, second among Vikings, 1.0 tackle for loss, one forced fumble and one pass breakup in win vs. Detroit (11/8).
- Led team on special teams with two stops at Indianapolis (9/20).
- Had two solo stops vs. Tennessee (9/27) and at Green Bay (11/1).
- Had four tackles on Monday Night Football at Chicago (11/16).
- Made three tackles and one PBU vs. Dallas (11/22).
- Recorded six tackles vs. Jacksonville (12/6).
- · Placed on Reserve/Injured on 12/15/20.

#### 2019 - Minnesota Vikings

- Appeared in all 16 games throughout his rookie campaign, finishing with 12 total tackles (11 solo) and leading Minnesota with 11 special teams tackles and had one fumble recovery on special teams.
- · Made his NFL and Vikings debut in season opener vs. Atlanta (9/8), making first career solo tackle and two special teams tackles.
- Set career highs with eight solo tackles, two tackles for loss and one pass breakup vs. Chicago (12/29).
- · Made playoff debut in Wild Card win at New Orleans (1/5/20).
- Made one special teams tackle in the Divisional Round game at San Francisco (1/11/20).

# College - Texas

- · Appeared in 51 games with 33 starts.
- Was First-Team All-Big 12 as a senior and Second-Team as a junior.
- Capped career with 191 tackles, 141 of those solo stops, four interceptions, four forced fumbles, three fumble recoveries and 40 passes defensed.
- Key part of UT transformation under Head Coach Tom Herman, capping college career with a 28-21 win over Georgia in Sugar Bowl
  to finish 2018 season 10-4.
- · Played in 14 and started 13 games as a senior and ranked fifth on team in tackles and led team with 16 passes defensed.
- Started 12 of 13 games played as a junior in 2017 and ranked fifth on team in tackles but led with 15 passes defensed.
- · Had career-high 13 tackles vs. Oklahoma State.
- Started final eight games and played in 12 as a sophomore, snaring a Patrick Mahomes pass for first career interception to seal win at Texas Tech.
- · Played in all 12 games as true freshman and tallied a season-high seven tackles vs. Oklahoma State.
- · Had spot duty as a KO return man.

# Prep - Gilmer High School

- · Selected to play in the U.S. Army All-American Bowl and a Second-Team 4A All-State honoree as a senior by Texas Sportswriters and Honorable Mention by The Associated Press.
- Gilmer High team was 16-0 as senior to claim 4A Division 2 state title and played in title game in 2012.
- Notched 1,000+ yards rushing three times in high school.
- Set Texas record on 4x200 team at 1:25.49.

Interceptions ......N/A

BOYD'S REGULAR-SEASON STATISTICS											
Year	GP/GS	Solo	Asst.	Total TKL	Sacks	INTs	PBU	TFL	QВН	FF/FR	ST TKL
2019 (Min)	16/0	11	1	12	0.0	0	1	2	0	0/1	11
2020 (Min)	10/5	21	9	30	0.0	0	2	1	0	1/0	3
2021 (Min)	15/1	16	3	19	0.0	0	0	0	0	0/2	7
Totals	41/6	48	13	61	0.0	0	3	3	0	1/3	21

	BOYD'S POSTSEASON STATISTICS											
Year	GP/GS	Solo	Asst.	Total TKL	Sacks	INTs	PBU	TFL	QВН	FF/FR	ST TKL	
2019 (Min)	2/0	0	0	0	0.0	0	0	0	0	0/0	1	
Totals	2/0	0	0	0	0.0	0	0	0	0	0/0	1	

SINGLE-GAME CAREER HIGHS (* - playoffs)										
<b>Tackles</b> vs. Detroit, 11/8/20	Forced Fumble 1									
<b>Solo Tackles</b>	Fumble Recovery 1 3x, last at Chicago, 12/20/21									
Tackles For Loss	Pass Defensed									

				BOY	D'S GAN	1E-BY-C	AME				
2019	MIN	U	A	T	TFL	SK	QН	FF	FR	INT	PD
9/8	ATL	1	0	1	0	0.0	0	0	0	0	0
9/15	@ GB	0	0	0	0	0.0	0	0	0	0	0
9/22	OAK	0	0	0	0	0.0	0	0	1	0	0
9/29	@ CHI	0	0	0	0	0.0	0	0	0	0	0
10/6	@ NYG	1	0	1	0	0.0	0	0	0	0	0
10/13	PHI	0	0	0	0	0.0	0	0	0	0	0
10/20	@ DET	0	0	0	0	0.0	0	0	0	0	0
10/24	WAS	0	0	0	0	0.0	0	0	0	0	0
11/3	@ KC	0	0	0	0	0.0	0	0	0	0	0
11/10	@ DAL	0	0	0	0	0.0	0	0	0	0	0
11/17	DEN	0	0	0	0	0.0	0	0	0	0	0
12/2	@ SEA	0	0	0	0	0.0	0	0	0	0	0
12/8	DET	0	0	0	0	0.0	0	0	0	0	0
12/15	@ LAC	1	1	2	0	0.0	0	0	0	0	0
12/23	GB	0	0	0	0	0.0	0	0	0	0	0
12/29	CHI	8	0	8	2	0.0	0	0	0	0	1
GP/GS: 1	16/0	11	1	12	2	0.0	0	0	1	0	1
2019 PL	AYOFFS	U	A	T	TFL	SK	QН	FF	FR	INT	PD
1/5/20	@ NO	0	0	0	0	0.0	0	0	0	0	0
1/11/20	@ SF	0	0	0	0	0.0	0	0	0	0	0
GP/GS: 2	2/0	0	0	0	0	0.0	0	0	0	0	0
2020	MIN	U	A	T	TFL	SK	QН	FF	FR	INT	PD
9/13	GB	0	0	0	0	0.0	0	0	0	0	0
9/20	@ IND	0	0	0	0	0.0	0	0	0	0	0
9/27	TEN*	2	0	2	0	0.0	0	0	0	0	0
10/4	@ HOU					INAC					
10/11	@ SEA					INAC					
10/18	ATL					INAC					
11/1	@ GB	2	0	2	0	0.0	0	0	0	0	0
11/8	DET*	8	2	10	1	0.0	0	1	0	0	1
11/16	@ CHI*	2	2	4	0	0.0	0	0	0	0	0
11/22	DAL*	2	1	3	0	0.0	0	0	0	0	1
11/29	CAR	3	0	3	0	0.0	0	0	0	0	0
12/6	JAX*	2	4	6	0	0.0	0	0	0	0	0
12/13	@ TB	0	0	0	0	0.0	0	0	0	0	0
12/20	CHI					RESERVE					
12/25	@ NO					RESERVE					
1/3	@ DET					RESERVE	/INJURED				
GP/GS: 1	10/5	21	9	30	1	0.0	0	0	0	0	2

2021	MIN	U	Α	T	TFL	SK	QH	FF	FR	INT	PD
9/12	@ CIN	2	0	2	0	0.0	0	0	0	0	0
9/19	@ ARZ	0	0	0	0	0.0	0	0	0	0	0
9/26	SEA	0	0	0	0	0.0	0	0	0	0	0
10/3	CLE					INAC	TIVE				
10/10	DET	0	0	0	0	0.0	0	0	0	0	0
10/17	@ CAR	0	0	0	0	0.0	0	0	1	0	0
10/31	DAL	0	0	0	0	0.0	0	0	0	0	0
11/7	@ BAL	4	1	5	0	0.0	0	0	0	0	0
11/14	@ LAC	0	0	0	0	0.0	0	0	0	0	0
11/21	GB	0	0	0	0	0.0	0	0	0	0	0
11/28	@ SF	0	0	0	0	0.0	0	0	0	0	0
12/5	@ DET	1	0	1	0	0.0	0	0	0	0	0
12/9	PIT	4	0	4	0	0.0	0	0	0	0	0
12/20	@ CHI	0	0	0	0	0.0	0	0	0	0	0
12/26	LAR	0	0	0	0	0.0	0	0	0	0	0
1/2/22	@ GB*	5	1	6	0	0.0	0	0	0	0	0
1/9/22	CHI					INAC	TIVE				
GP/GS: 1!	5/1	16	3	19	0	0.0	0	0	0	0	0



# GARRETT BRADBURY





POSITION: Center HEIGHT/WEIGHT: 6-3/300

DOR: 6-20-99

HOMETOWN: Charlotte, North Carolina

COLLEGE: N.C. State

ACQUIRED: Draft 1 (#18) 2019

NFL SEASON: 4 VIKINGS SEASON: 4

2021 GP/GS Career GP/GS Playoffs GP/GS 45/45 13/13 2/2

# **OFF THE FIELD**

- In November 2019, helped give away 250 turkeys with other offensive linemen at The Salvation Army-Citadel Worship and Service Center in St. Paul
- Earned degree in business supply operations management in 2017 and played the 2018 season as a graduate student.
- Father, Tim, played football at Eastern Washington and Montana State.
- Married wife, Carson, in spring 2021.

#### TRANSACTIONS

Selected in the first round (No. 18 overall) in the 2019 NFL Draft.

# **CAREER NOTES**

- Named the Vikings 2019 Rookie of the Year as part of annual Minnesota Football Honors program.
- The third N.C. State player selected in the first round by the Vikings, joining RB Ted Brown in 1979 (16th overall) and CB Dewayne Washington in 1994 (18th overall).
- Made his NFL debut in season opener vs. Atlanta (9/8/19).

#### 2021 - Minnesota Vikings

- Started all 13 games, all at center, in which he appeared on the season.
- Caught his second career pass, a 21-yard reception on a deflected pass at Green Bay (1/2/22).
- Started at Detroit (12/5), vs. Pittsburgh (12/9), at Chicago (12/20) and vs. LA Rams (12/26).
- Dressed but did not play vs. Green Bay (11/21) and at San Francisco (11/28), his first games active after coming off the COVID-19 list.
- Remained on Reserve/COVID-19 for game at LA Chargers (11/14).
- Placed on Reserve/COVID-19 for game at Baltimore (11/7) on 11/4, the first game or start he missed in his NFL career.
- Started at Carolina (10/17), his first NFL game in his hometown of Charlotte, and helped offense to a 100+ yard RB (Cook, 140), WR (Thielen, 126) and 300+ yard QB (Cousins, 373) in an OT win.
- Started vs. Detroit (10/10) and helped RB Alexander Mattison to a new career-high with 113 yards on the ground in the win.
- Started vs. Seattle (9/26), opening the way for Mattison to match his career-best with 112 yards rushing and helping team win first game of the season.
- Started at Arizona (9/19), helping RB Dalvin Cook to 131 yards rushing and part of a line that only allowed 1.0 sack.
- Started Week 1 at Cincinnati (9/12).

- Started all 16 games as the Vikings offense totaled the seventh-most rushing yards (2,283) and the second-most scrimmage yards (6,548) in team history.
- Vikings ranked fourth in NFL total offense, a 12-spot jump from 2019, and scored 55 offensive TDs, the second-best mark in team history behind the 1998 squad.
- Helped RB Dalvin Cook rush for 1,557 yards, the third-best mark in Vikings history and the second-most in the NFL for the year.
- Cook had 16 rushing TDs, the second-best season mark in Vikings history, and earned a second-straight Pro Bowl berth.
- Cook tied a team record in win at Green Bay (11/1) by scoring four TDs in a game (three rushing, one receiving), only the third time in Vikings history the feat has been accomplished, and tied the team record with three rushing TDs in a game.
- Helped WR Justin Jefferson re-write the NFL and team rookie record book with an NFL post-merger record 1,400 yards receiving and a team-record 88 catches en route to Second-Team Associated Press All-Pro honors and a Pro Bowl berth.
- Protected QB Kirk Cousins as he threw for a career-high 35 TD passes and a 105.0 passer rating, the second-most touchdown passes in a season by a Vikings QB and the first time in team history a QB had consecutive seasons with a 100+ passer rating.
- The unit paved the way for 382 total yards of offense, two rushing touchdowns by Cook and three successful 2-point conversions vs. Green Bay (9/13).
- Helped Minnesota to 410 net yards of offense as the Vikings had a pair of 100-yard receivers and a 100-yard rusher at Houston (10/4) for the first time since 2000.
- Line allowed just one sack while the offense posted 487 net yards and Cook rushed for 206 yards, including a 70-yard rushing TD in win vs. Detroit (11/8).
- Paved the way for the offense as Minnesota became the second team in NFL history to have four different receivers with seven-plus catches and 60 or more yards in the same game vs. Carolina (11/29).

#### 2019 - Minnesota Vikings

- Became the first player in Vikings history to start 16 games at center as a rookie. Only the second player in franchise history to start
  every regular-season game at center as a rookie, as Mick Tingelhoff started all 14 games as a rookie C in 1962.
- · Joined Harrison Smith as the only current Vikings to start all 16 games as a rookie for Minnesota.
- Minnesota allowed zero sacks in five total games, tying a franchise record. The Vikings allowed one sack or fewer in 11 games in 2019, a new single-season franchise record.
- Became just the third rookie center in Vikings history to start a Week1 game by doing so in his NFL debut vs. Atlanta (9/8). Was also part
  of a line that did not give up a sack on the day.
- · Started at center as the offensive line blocked for Dalvin Cook's career-high 154 rushing yards at Green Bay (9/15).
- Started at center as Minnesota put up 490 yards of offense at NY Giants (10/6).
- Started at center vs. Philadelphia (10/13) as the Vikings offense scored 38 points.
- Started at center at Detroit (10/20) as Minnesota posted 503 total yards of offense, the most since 558 total yards vs. Atlanta on 9/28/14, and scored 42 points, the most in a game since Minnesota scored 49 points vs. the New York Giants on 12/27/15.
- Started at center vs. Washington (10/24) as the Vikings offense was not forced to punt for the first time since the 2004 season.
- Started in 27-23 Vikings win vs. Denver (11/17) as Minnesota scored 27 second half points after being down 20-0 at half.
- · Caught a tipped pass to record the first reception of his career vs. Detroit (12/8).
- Started at center in the Wild Card win at New Orleans (1/5/20), his NFL postseason debut.
- Started and had his second career catch in the Divisional game vs. San Francisco (1/11/20), gaining two yards off a deflected pass.
   The play made him the first Vikings offensive lineman with a postseason reception since Ed White vs. Dallas (12/25/71).

#### College - N.C. State

- · Started final 39 straight games and played in 48 for N.C. State.
- Capped college career by earning the Rimington Award as the top center in the country. Was a semifinalist for the Outland Trophy as
  a senior, the only center among the semifinalists.
- · Consensus All-America and First-Team All-ACC as a senior.
- Served as a team captain as a senior and paved the way for the Wolfpack to have a 1,000-yard rusher (1,091 by Reggie Gallaspy),
   3,000-yard passer (3,928 by Ryan Finley) and a pair of 1,000-yard receivers (1,186 by Kelvin Harmon and 1,047 by Jakobi Meyers).
- · Awarded First-Team All-ACC by media as a junior and honorable mention by the ACC coaches.
- During junior campaign, Wolfpack RB Nyheim Hines broke the 1,000-yard mark (1,113), Harmon had 1,017 yards receiving and Finley threw for 3.514 yards.
- · Team went 9-4 as a junior and as a senior, ending season ranked No. 23 in 2017 following a win over Arizona State in the Sun Bowl.
- During final three seasons, he blocked for three different 1,000-yard rushers and protected Finley as the QB broke the 3,000-yard mark each year.
- · Made transition from TE to OL as a redshirt freshman in 2015.
- · Redshirted as a TE during first season in 2014.
- · Was an Academic All-District selection as a senior and shared the Wolfpack award.
- · Named Academic All-ACC each of his 4 years.

# High School - Charlotte Central

- Led Charlotte Christian to North Carolina Independent Schools Athletic Association state titles in 2012 and 2013 as a junior and senior.
- Standout TE and DE.
- · Hauled in 12 receiving TDs as a prep, six of those as a senior.
- Ranked as No. 58 TE in nation by Scout.com and No. 54 by ESPN.
- Standout hasehall catcher

BRADBURY'S CAREER GAMES/STARTS						
Year	GP/GS					
Year	16/16					
Playoffs	2/2					
2020 (Min)	16/16					
2021 (Min)	13/13					
Totals	45/45					
2019 (Min)	2/2					

# **CENTER STAGE**

Carrett Bradbury is the first Vikings center to be drafted in the first round (18th overall, 2019) and joins Pro Football Hall of Famer Mick Tingelhoff as the only rookle centers in team history to start every game in their debut seasons. Tingelhoff was undrafted in 1962 and started all 14 games for the club. Bradbury has started all 32 games possible and two playoff games since loining the Vikings. In 2020 he protected QB Kirk Cousins as he threw for 35 TDs, the 2nd-most in a season in team history, and Dalvin Cook ran for 1,557 yards, the 3rd-highest mark in team history, and helped the team rank fourth in the NFL in offense.

# STARTS BY VIKINGS ROOKIE CENTERS

PLAYER, SEASON	STARTS/GAMES
Garrett Bradbury, 2019	16/16
Mick Tingelhoff, 1962	
Pat Elflein, 2017	14/16



# **BLAKE BRANDEL**





POSITION: Tackle HEIGHT/WEIGHT: 6-7/315

DOB: 1-23-97

HOMETOWN: Milwaukie, Oregon

COLLEGE: Oregon State

ACQUIRED: Draft 6 (#203) 2020

NFL SEASON: 2 VIKINGS SEASON: 2

2021 GP/GS Career GP/GS Plavoffs GP/GS 13/0 0/0

# OFF THE FIELD

- Graduated with degree in business entrepreneurship, earning Honorable Mention Academic All-Pac-12 in 2016, 2017 and 2018.
- Father, Scott, played college football at Lewis & Clark College, a Division III school in Portland.
- Married wife, Natalie, in spring 2021.

# **TRANSACTIONS**

- Selected in the sixth round (203rd overall) in the 2020 NFL Draft on 4/25/20.
- Signed Reserve/Future contact with the Minnesota Vikings on 1/4/21.
- Waived by the Minnesota Vikings 9/25/2021.
- Added to the Minnesota Vikings practice squad 9/28/21.
- Signed to the Minnesota Vikings active roster on 10/18/21.
- Elevated to the Minnesota Vikings active roster 12/9/21.

#### CAREER NOTES

- Appeared in 13 games in 2021, playing in 65 snaps on offense, mostly as an extra eligible OL.
- Signed to Vikings practice squad following 53-man roster cuts and spent entire rookie season there in 2020.

#### 2021 - Minnesota Vikings

- Appeared in 13 games in 2021, playing in 65 snaps on offense, mostly as an extra eligible OL.
- Played in a career-high 17 offensive snaps, subbing in as an extra OL vs. Pittsburgh (12/9).
- Filled in at RG for injured Olisaemeka Udoh briefly in first half at Baltimore (11/7).
- Played on special teams and in extra-lineman offensive packages vs. Dallas, at Baltimore, at LA Chargers, vs. Green Bay and at San Francisco
- Signed to 53-man roster from Vikings practice squad on 10/18.
- Released from 53-man roster prior to game vs. Seattle (9/26) but signed back to practice squad on 9/27.
- Played at Arizona (9/19).
- Appeared in his first career game at Cincinnati (9/12) playing in two snaps on offense and four on special teams.

### 2020 - Minnesota Vikings

- · Joined Vikings practice squad on 9/6 and spent entire rookie season there.
- Drafted by Vikings in sixth round (203rd overall), the 10th of a team-record 15 players drafted.

# College - Oregon State

- A Second-Team All-Pac-12 in 2019 by coaches and AP.
- Team captain as a senior; earned a 93.1 pass-blocking grade (the best in the nation) from Pro Football Focus.
- Helped Beavers RBs break the 100-yard rushing mark seven times during the 2019 season and allowed only one sack himself.
- Started all 12 games at LT in 2018 and helped RB Jermar Jefferson break the 1,000-yard mark, becoming the first Beavers back to do so since 2010
- Freshman season in 2016 was best record he posted with Beavers, going 4-8, including a win over cross-state rival Ducks.

#### Prep - Catholic Central

- Ranked as Oregon's No. 3 prospect at Catholic Central in Portland.
- Helped team to consecutive 6A state titles and earned 6A All-State as a junior and senior.
- Played basketball in high school.

BRANDEL'S CAREER GAMES/STARTS           Year         GP/GS           2020 (Min)         PS           2021 (Min)         12/0           Totals         12/0						
Year	GP/GS					
2020 (Min)	PS					
2021 (Min)	12/0					
Totals	12/0					





9/4 - ATL

**POSITION:** Defensive Line **HEIGHT/WEIGHT:** 6-3/290

**DOB:** 10-22-93

HOMETOWN: Shelby, North Carolina

COLLEGE: Florida ACQUIRED: FA '22 NFL SEASON: 7 VIKINGS SEASON: 1

**Career GP/GS Playoffs GP/GS** 70/15 (46/5 - CHI, 9/6 - ARI, 9/4 - ATL, 6/0 - SEA 1/0 - CHI

# **OFF THE FIELD**

· Was coached by Vikings Defensive Line Coach Chris Rumph while at Florida in 2015, his final collegiate season.

## **TRANSACTIONS**

- · Signed by Chicago to a four-year contact on 6/6/16 after being drafted by the Bears in the third round.
- · Waived by Chicago on 8/31/19.
- · Acquired off waivers by Arizona on 9/1/19.
- · Placed on IR by Arizona on 12/5/19.
- · Protected by Arizona on 9/15/20
- Protected by Arizona on 9/22/20.
  Protected by Arizona on 9/29/20.
- Signed by Seattle on 10/7/20.
- · Placed on Reserve/COVID-19 by Seattle on 1/11/21.
- Activated from Reserve/COVID-19 by Seattle on 1/21/21.
- · Signed by Atlanta on 4/1/21.
- · Signed by the Minnesota Vikings on 6/2/22.

## CAREER NOTES

- · Played in 70 games with 15 starts during his career.
- · Played for four teams prior to signing with Minnesota: Chicago, Arizona, Seattle and Atlanta.

# 2021 - Atlanta Falcons

• Played in nine games for Atlanta, posting 21 tackles, one quarterback hit and one pass defense.

#### 2020 - Seattle Seahawks

· Appeared in six games for Seattle in 2020, posting eight tackles.

#### 2019 - Arizona Cardinals

- Played in nine games with six starts for the Cardinals.
- · Tallied a career-high 1.5 sacks and seven quarterback hits.

#### 2018 - Chicago Bears

- Appeared in 16 games (one start), recording 18 tackles, three tackles for loss and two passes defensed.
- Appeared in one playoff game as a reserve.

# 2017 - Chicago Bears

- Appeared in 16 games (three starts).
- Posted a career-high in tackles (26), solo tackles (18), forced fumbles (1).

#### 2016 - Chicago Bears

· Appeared in 14 games (one start) during his rookie season.

#### College - Arkansas

- Named a semifinalist for the Chuck Bednarik Award.
- · Named a First Team All-American by CBSSports.com and Pro Football Focus and Second Team by Sporting News.
- · Voted a captain by his teammates for the 2015 season.
- Totaled 66 tackles and tied for the team lead with 6.5 sacks in 2015.

	BULLARD'S REGULAR SEASON STATISTICS									
Year	GP/GS	Solo	Asst.	Total TKL	Sacks	INTs	PBU	TFL	QBH	FF/FR
2016 (Chi)	14/1	15	3	18	1.0	0	0	4	2	0/0
2017 (Chi)	16/3	18	8	26	1.0	0	2	2	2	1/0
2018 (Chi)	16/1	13	5	18	0.0	0	2	3	1	0/0
2019 (Ari)	9/6	14	8	22	1.5	0	0	4	7	0/0
2020 (Sea)	6/0	2	6	8	0.0	0	0	0	2	0/0
2021 (Atl)	9/4	8	13	21	0.0	0	1	0	1	0/0
Total	70/15	60	43	113	3.5	0	5	13	15	1/0

				BULLA	RD'S G	AME-BY	-GAME				
2016	CHI	U	A	Ţ	TFL	SK	QH	FF	FR	INT	PD
9/11	@ HOU	0	0	0	0	0.0	1	0	0	0	0
9/19	PHI	1	0	1	0	0.0	0	0	0	0	0
9/25	@ DAL	2	0	2	0	0.0	0	0	0	0	0
10/2	DET @ IND	,	0	2	2	INAC	TIVE 1	0	0	0	0
10/9 10/16	IAX	3 1	0	3 1	2	1.0 0	0	0	0	0	0
10/10	@ GB	1	1	2	0	0	0	0	0	0	0
10/31	MIN	2	0	2	0	0	0	0	0	0	0
11/13	@ TB *	1	0	1	0	0	0	0	0	0	0
11/20	@ NYG	0	1	1	0	0	0	0	0	0	0
11/27	TEN	0	1	1	0	0	0	0	0	0	0
12/4 12/11	SF @ DET	1	0	1	0	INAC 0	TIVE 0	0	0	0	0
12/11	GB	0	0	0	0	0	0	0	0	0	0
12/24	WAS	2	0	2	1	0	0	0	0	0	0
1/1	@ MIN	1	0	1	1	0	0	0	0	0	0
GP/GS:	14/1	15	3	18	4	1.0	2	0	0	0	0
2017	СНІ	U	Α	T	TFL	SK	QН	FF	FR	INT	PD
9/10	ATL	0	0	0	0	0.0	0	0	0	0	0
9/17	@ TB	1	0	1	0	0.0	0	0	0	0	0
9/24	PIT	2	0	2	0	0.0	0	0	0	0	0
9/28 10/9	@ GB MIN	1	0	1	0	0.0	0	0	0	0	0
10/5	@ BAL	0	0	0	0	0.0	0	0	0	0	0
10/22	CAR	1	1	2	0	0.0	0	0	0	0	0
10/29	@ NO	3	0	3	0	0.0	0	1	0	0	0
11/12	GB	0	0	0	0	0.0	0	0	0	0	0
11/19	DET	1	0	1	0	0.0	0	0	0	0	0
11/26 12/3	@ PHI SF	1	2	3 4	1	1.0 0.0	2	0	0	0	0
12/10	@ CIN*	0	0	0	0	0.0	0	0	0	0	0
12/16	@ DET*	2	0	2	0	0.0	0	0	0	0	0
12/24	CLE*	2	0	2	0	0.0	0	0	0	0	0
12/31	@ MIN	0	4	4	0	0.0	0	0	0	0	0
											2
GP/GS:	10/3	18	8	26	2	1.0	2	1	0	0	
2018	СНІ	U	A	T	TFL	SK	QН	FF	FR	INT	PD
<b>2018</b> 9/9	CHI @ GB	<b>U</b>	<b>A</b> O	I 1	TFL O	<b>SK</b> 0.0	<b>QH</b> O	FF O	FR O	INT O	<b>PD</b> 0
<b>2018</b> 9/9 9/17	<b>CHI</b> @ GB SEA*	<b>U</b> 1 2	<b>A</b> O O	I 1 2	<b>TFL</b> 0 1	<b>SK</b> 0.0 0.0	<b>QH</b> O O	<b>FF</b> 0	<b>FR</b> 0 0	INT 0 0	<b>PD</b> O O
<b>2018</b> 9/9 9/17 9/23	GHI @ GB SEA* @ ARI	<b>U</b> 1 2	<b>A</b> 0 0 1	<b>I</b> 1 2 1	<b>TFL</b> 0 1 0	<b>SK</b> 0.0 0.0 0.0	<b>QH</b> O O	<b>FF</b> 0 0	<b>FR</b> 0 0 0	INT 0 0 0	<b>PD</b> 0 0
<b>2018</b> 9/9 9/17	<b>CHI</b> @ GB SEA*	<b>U</b> 1 2	<b>A</b> O O	I 1 2	<b>TFL</b> 0 1	<b>SK</b> 0.0 0.0	<b>QH</b> O O	<b>FF</b> 0	<b>FR</b> 0 0	INT 0 0	<b>PD</b> O O
<b>2018</b> 9/9 9/17 9/23 9/30	©HI @ GB SEA* @ ARI TB	U 1 2 0 3 1	A 0 0 1 0 1	1 1 2 1 3 2	TFL 0 1 0 1 0 1	5K 0.0 0.0 0.0 0.0	<b>QH</b> 0 0 0	FF 0 0 0	FR 0 0 0 0 0 0	0 0 0 0 0	PD 0 0 0 0 0
2018 9/9 9/17 9/23 9/30 10/14 10/21 10/28	CHI  @ GB  SEA*  @ ARI  TB  @ MIA  NE  NYJ	U 1 2 0 3 1 0	A 0 0 1 0 1 0	1 1 2 1 3 2 0	TFL 0 1 0 1 0 0 0 0 0	5K 0.0 0.0 0.0 0.0 0.0 0.0	QH 0 0 0 0 0	FF 0 0 0 0 0 0 0 0 0 0 0 0 0 0 0 0 0 0	FR 0 0 0 0 0 0 0 0 0 0 0 0 0 0 0 0 0 0 0	0 0 0 0 0 0	PD 0 0 0 0 0 0 0 0 0 0 0 0 0 0 0 0 0 0 0
2018 9/9 9/17 9/23 9/30 10/14 10/21 10/28 11/4	CHI  @ GB  SEA*  @ ARI  TB  @ MIA  NE  NYJ  @ BUF	U 1 2 0 3 1 0 0	A 0 0 1 0 1 0 1	1 1 2 1 3 2 0 1 2	TFL 0 1 0 1 0 0 0 0 0	5K 0.0 0.0 0.0 0.0 0.0 0.0 0.0	QH 0 0 0 0 0	FF	FR 0 0 0 0 0 0 0 0 0 0 0 0 0 0 0 0 0 0 0	INT	PD
2018 9/9 9/17 9/23 9/30 10/14 10/21 10/28 11/4 11/11	© GB SEA* @ ARI TB @ MIA NE NYJ @ BUF DET	U 1 2 0 3 1 0 0 2	A 0 0 1 0 1 0 1 0	1 1 2 1 3 2 0 1 2	TFL 0 1 0 1 0 0 0 0 0 1	SK 0.0 0.0 0.0 0.0 0.0 0.0 0.0 0.0	QH 0 0 0 0 0 0	FF	FR 0 0 0 0 0 0 0 0 0 0 0 0 0 0 0 0 0 0 0	INT	PD
2018 9/9 9/17 9/23 9/30 10/14 10/21 10/28 11/4 11/11 11/18	CHI  @ GB  SEA*  @ ARI  TB  @ MIA  NE  NYJ  @ BUF	U 1 2 0 3 1 0 0	A 0 0 1 0 1 0 1	1 1 2 1 3 2 0 1 2	TFL 0 1 0 0 0 0 0 1 0 0 0 0 1 0 0 0 0 0 0	SK 0.0 0.0 0.0 0.0 0.0 0.0 0.0 0.0 0.0	QH 0 0 0 0 0	FF	FR 0 0 0 0 0 0 0 0 0 0 0 0 0 0 0 0 0 0 0	INT	PD 0 0 0 0 0 0 0 0 0 0 1 1 1 1
2018 9/9 9/17 9/23 9/30 10/14 10/21 10/28 11/4 11/11	CHI @ GB SEA* @ ARI TB @ MIA NE NYJ @ BUF DET MIN	U 1 2 0 3 1 0 0 0 2	A 0 0 1 0 1 0 1 0 0 0	1 1 2 1 3 2 0 1 2 1 2	TFL 0 1 0 1 0 0 0 0 0 1	SK 0.0 0.0 0.0 0.0 0.0 0.0 0.0 0.0	QH 0 0 0 0 0 0 0	FF 0 0 0 0 0 0 0 0 0 0 0 0 0 0 0 0 0 0	FR 0 0 0 0 0 0 0 0 0 0 0 0 0 0 0 0 0 0 0	INT 0 0 0 0 0 0 0 0 0 0 0 0 0 0 0	PD 0 0 0 0 0 0 0 0 0 0 0 1
2018 9/9 9/17 9/23 9/30 10/14 10/21 10/28 11/4 11/11 11/18 11/22 12/2	CHI @ GB SEA* @ ARI TB @ MIA NE NYI @ BUF DET MIN @ DET @ NYG LAR	U 1 2 0 3 1 0 0 0 2 1 0 0	A 0 0 1 0 1 0 1 0 0 1 0 1 0 1 0 1 0 1 0 0 1 0 0 1 0 0 0 0 0 0 0 0 0 0 0 0 0	1 1 2 1 3 2 0 1 2 1 2 1 0 1 2 1 2	TFL 0 1 0 0 0 0 0 0 0 0 0 0 0 0 0 0 0 0 0	SK 0.0 0.0 0.0 0.0 0.0 0.0 0.0 0.	QH	FF 0 0 0 0 0 0 0 0 0 0 0 0 0 0 0 0 0 0	FR 0 0 0 0 0 0 0 0 0 0 0 0 0 0 0 0 0 0 0	INT	PD 0 0 0 0 0 0 0 1 1 1 0 0 0 0 0 0 0 0 0
2018 9/9 9/17 9/23 9/30 10/14 10/21 10/28 11/4 11/11 11/18 11/22 12/2 12/9 12/16	CHI @ GB SEA* @ ARI TB @ MIA NE NYJ @ BUF DET MIN @ DET @ NYG LAR GB	U 1 2 0 3 1 0 0 0 2 1 0 0 0 0	A 0 0 1 0 1 0 1 0 0 0 1 0 1 0 1 0 1 0 0 1 0 0 0 0 0 0 0 0 0 0 0 0 0	1 1 2 1 3 2 0 1 2 1 0 1 2 1 0	TFL 0 1 0 1 0 0 0 0 0 0 0 0 0 0 0 0 0 0 0	SK 0.0 0.0 0.0 0.0 0.0 0.0 0.0 0.0 0.0 0.	QH	FF 0 0 0 0 0 0 0 0 0 0 0 0 0 0 0 0 0 0	FR 0 0 0 0 0 0 0 0 0 0 0 0 0 0 0 0 0 0 0	INT	PD 0 0 0 0 0 0 0 1 1 1 0 0 0 0 0 0 0 0 0
2018 9/9 9/17 9/23 9/30 10/14 10/21 10/28 11/4 11/11 11/18 11/22 12/2 12/9 12/16 12/23	CHI  @ GB  SEA*  @ ARI  TB  @ MIA  NE  NYJ  @ BUF  DET  MIN  @ DET  @ NYG  LAR  GB  @ SF	U 1 2 0 3 3 1 1 0 0 0 2 1 1 0 0 0 0 0 0 0 0 2 1 1 0 0 0 0	A 0 0 1 0 1 0 1 0 0 0 1 0 1 0 0 1 0 0 1 0 0 0 0 0 0 0 0 0 0 0 0 0	1 1 2 1 3 2 0 0 1 2 1 0 1 2 0 1 0 1 2 0 0 1 0 0 0 0	TFL 0 1 0 1 0 0 0 0 0 0 0 0 0 0 0 0 0 0 0	SK 0.0 0.0 0.0 0.0 0.0 0.0 0.0 0.0 0.0 0.	QH 0 0 0 0 0 0 0 0 0 0 0 0 0 0 0 0 0 0 0	FF 0 0 0 0 0 0 0 0 0 0 0 0 0 0 0 0 0 0	FR 0 0 0 0 0 0 0 0 0 0 0 0 0 0 0 0 0 0 0	INT 0 0 0 0 0 0 0 0 0 0 0 0 0 0 0 0 0 0 0	PD 0 0 0 0 0 0 0 0 0 0 0 0 0 0 0 0 0 0 0
2018 9/9 9/17 9/23 9/30 10/14 10/28 11/4 11/11 11/18 11/22 12/2 12/9 12/16 12/23 12/30	CHI @ GB SEA* @ ARI TB @ MIA NE NYJ @ BUF DET MIN @ DET @ NYG LAR GB @ SF @ MIN	U 1 2 0 3 1 1 0 0 2 1 0 0 0 0 0 0 0 0 0 0 0 0 0 0	A 0 0 1 0 1 0 1 0 0 1 0 0 1 0 0 1 0 0 0 1 0 0 0 0 0 0 0 0 0 0 0 0 0	1 1 2 1 3 2 0 0 1 1 2 1 0 0 1 1 2 0 0 0 0 0 0 0 0	TFL 0 1 0 1 0 0 1 0 0 0 0 0 0 0 0 0 0 0 0	SK 0.0 0.0 0.0 0.0 0.0 0.0 0.0 0.0 0.0 0.	QH	FF 0 0 0 0 0 0 0 0 0 0 0 0 0 0 0 0 0 0	FR 0 0 0 0 0 0 0 0 0 0 0 0 0 0 0 0 0 0 0	INT 0 0 0 0 0 0 0 0 0 0 0 0 0 0 0 0 0 0 0	PD 0 0 0 0 0 0 0 0 0 0 0 0 0 0 0 0 0 0 0
2018 9/9 9/17 9/23 9/30 10/14 10/21 10/28 11/4 11/11 11/18 11/22 12/2 12/9 12/16 12/23	CHI  @ GB  SEA** @ ARI  TB @ MIA  NE  B BUF  DET  MIN @ DET  @ NYG  LAR  GB @ SF @ MIN  PHI	U 1 2 0 3 3 1 1 0 0 0 2 1 1 0 0 0 0 0 0 0 0 2 1 1 0 0 0 0	A 0 0 1 0 1 0 1 0 0 0 1 0 1 0 0 1 0 0 1 0 0 0 0 0 0 0 0 0 0 0 0 0	1 1 2 1 3 2 0 0 1 2 1 0 1 2 0 1 0 1 2 0 0 1 0 0 0 0	TFL 0 1 0 1 0 0 0 0 0 0 0 0 0 0 0 0 0 0 0	SK 0.0 0.0 0.0 0.0 0.0 0.0 0.0 0.0 0.0 0.	QH 0 0 0 0 0 0 0 0 0 0 0 0 0 0 0 0 0 0 0	FF 0 0 0 0 0 0 0 0 0 0 0 0 0 0 0 0 0 0	FR 0 0 0 0 0 0 0 0 0 0 0 0 0 0 0 0 0 0 0	INT 0 0 0 0 0 0 0 0 0 0 0 0 0 0 0 0 0 0 0	PD 0 0 0 0 0 0 0 0 0 0 0 0 0 0 0 0 0 0 0
2018 9/9 9/17 9/23 9/30 10/14 10/21 10/28 11/4 11/11 11/18 11/22 12/2 12/9 12/16 12/23 12/30 1/6 GP/GS:	CHI  @ GB SEA* @ ARI TB @ MIA NE NYJ @ BUF DET MIN @ DET @ NYG LAR GB @ SF @ MIN PHI	U 1 2 0 3 1 1 0 0 0 2 1 0 0 0 0 0 0 0 0 0 0 0 0 0	A 0 0 1 0 1 0 0 0 0 1 2 0 0 0 0 1 0 0 0 0 0 0 0 0 0 0 0 0 0	T 1 2 1 3 2 0 0 1 1 2 1 0 0 1 2 0 0 0 0 0 0 0 0 0	TFL 0 1 0 1 0 0 0 0 0 0 0 0 0 0 0 0 0 0 0	SK 0.0 0.0 0.0 0.0 0.0 0.0 0.0 0.0 0.0 0.	QH 0 0 0 0 0 0 0 0 0 0 0 0 0 0 0 0 0 0 0	FF 0 0 0 0 0 0 0 0 0 0 0 0 0 0 0 0 0 0	FR 0 0 0 0 0 0 0 0 0 0 0 0 0 0 0 0 0 0 0	INT 0 0 0 0 0 0 0 0 0 0 0 0 0 0 0 0 0 0 0	PD 0 0 0 0 0 0 0 0 0 0 0 0 0 0 0 0 0 0 0
2018 9/9 9/17 9/23 9/30 9/30 10/14 10/21 10/28 11/4 11/11 11/18 11/22 12/9 12/16 12/23 12/30 1/6 GP/GS:	CHI  @ GB SEA* @ ARI TB @ MIA NE	U 1 2 0 0 3 3 1 0 0 0 2 1 0 0 0 0 0 0 1 3 U	A 0 0 0 1 1 0 0 0 1 1 2 0 0 0 0 0 5 A	T 1 2 1 3 2 0 1 1 2 1 0 0 1 2 0 0 0 18 T	TFL 0 1 0 1 0 0 1 0 0 0 0 0 0 0 0 0 0 0 0	SK 0.0 0.0 0.0 0.0 0.0 0.0 0.0 0.0 0.0 0.	QH 0 0 0 0 0 0 0 0 0 0 0 0 0 0 0 0 0 0 0	FF 0 0 0 0 0 0 0 0 0 0 0 0 0 0 0 0 0 0	FR 0 0 0 0 0 0 0 0 0 0 0 0 0 0 0 0 0 0 0	INT 0 0 0 0 0 0 0 0 0 0 0 0 0 0 0 0 0 0 0	PD 0 0 0 0 0 0 0 0 0 0 0 0 0 0 0 0 0 0 0
2018 9/9 9/17 9/23 9/30 10/14 10/21 10/28 11/4 11/11 11/18 11/22 12/2 12/9 12/16 12/23 12/30 1/6 GP/GS:	CHI  @ GB SEA* @ ARI TB @ MIA NE NYJ @ BUF DET MIN @ DET @ NYG LAR GB @ SF @ MIN PHI	U 1 2 0 3 1 1 0 0 0 2 1 0 0 0 0 0 0 0 0 0 0 0 0 0	A 0 0 1 0 1 0 0 0 0 1 2 0 0 0 0 1 0 0 0 0 0 0 0 0 0 0 0 0 0	T 1 2 1 3 2 0 0 1 1 2 1 0 0 1 2 0 0 0 0 0 0 0 0 0	TFL 0 1 0 1 0 0 0 0 0 0 0 0 0 0 0 0 0 0 0	SK 0.0 0.0 0.0 0.0 0.0 0.0 0.0 0.0 0.0 0.	QH 0 0 0 0 0 0 0 0 0 0 0 0 0 0 0 1 0	FF 0 0 0 0 0 0 0 0 0 0 0 0 0 0 0 0 0 0	FR 0 0 0 0 0 0 0 0 0 0 0 0 0 0 0 0 0 0 0	INT 0 0 0 0 0 0 0 0 0 0 0 0 0 0 0 0 0 0 0	PD 0 0 0 0 0 0 0 0 0 0 0 0 0 0 0 0 0 0 0
2018 9/9 9/17 9/23 9/30 10/14 10/21 10/28 11/4 11/11 11/22 12/2 12/2 12/16 12/23 12/30 1/6 GP/GS: 2019 9/8 9/15 9/22	CHI  @ GB SEA** @ ARI TB @ MIA NE	U 1 2 0 0 3 3 1 0 0 0 2 1 1 0 0 0 0 0 1 1 3 U 0 0	A 0 0 0 1 1 0 0 0 1 1 2 0 0 0 0 0 5 A 0	T 1 2 1 3 2 0 0 1 1 2 1 0 0 0 0 1 18 T 0	TFL 0 1 0 1 0 0 0 0 0 0 0 0 0 0 0 0 0 TFL 0	SK 0.0 0.0 0.0 0.0 0.0 0.0 0.0 0.0 0.0 0.	QH 0 0 0 0 0 0 0 0 0 0 0 0 0 1 0 0 TIVE	FF 0 0 0 0 0 0 0 0 0 0 0 0 0 0 0 0 0 0	FR 0 0 0 0 0 0 0 0 0 0 0 0 0 0 0 0 0 0 0	INT 0 0 0 0 0 0 0 0 0 0 0 0 0 0 0 0 0 0 0	PD 0 0 0 0 0 0 0 0 0 0 0 0 0 0 0 0 0 0 0
2018 9/9 9/17 9/23 9/30 10/14 10/21 11/4 11/11 11/12 12/2 12/9 12/30 12/30 1/6 GP/GS: 2019 9/8 9/15 9/22 9/29	CHI  @ GB SEA* @ ARI TB @ MIA NE NYJ @ BUF DET MIN @ DET @ NYG LAR GB @ SF @ MIN PHI  16/1  ARI DET @ BAL CAR SEA*	U 1 2 0 3 1 0 0 0 2 1 1 0 0 0 0 0 0 0 0 0 0 0 0 0	A 0 0 0 1 1 0 0 0 1 1 2 0 0 0 0 0 5 A 0 0 0 2	T 1 2 1 3 2 0 0 1 1 2 1 0 0 0 0 1 18 T 0	TFL 0 1 0 1 0 0 1 0 0 0 0 0 0 0 0 0 0 0 0	SK 0.0 0.0 0.0 0.0 0.0 0.0 0.0 0.	QH 0 0 0 0 0 0 0 0 0 0 0 0 0 0 0 0 1 0 0 0 TIVE TIVE	FF 0 0 0 0 0 0 0 0 0 0 0 0 0 0 0 0 0 0	FR 0 0 0 0 0 0 0 0 0 0 0 0 0 0 0 0 0 0 0	INT 0 0 0 0 0 0 0 0 0 0 0 0 0 0 0 0 0 0 0	PD 0 0 0 0 0 0 0 0 0 0 0 0 0 0 0 0 0 0 0
2018 9/9 9/17 9/23 9/30 10/14 10/21 11/14 11/11 11/18 11/22 12/2 12/2 12/30 1/6 GP/GS: 2019 9/15 9/29 10/6	CHI  @ GB SEA* @ ARI TB @ MIA NE NYJ @ BUF DET MIN @ DET @ NYG LAR GB @ SF @ MIN PHI  16/1  ARI DET @ BAL CAR SEA* @ CIN*	U 1 2 0 3 1 0 0 0 2 1 1 0 0 0 0 0 0 0 0 0 0 0 0 0	A 0 0 0 1 1 0 0 0 0 1 1 2 0 0 0 0 0 5 A 0 0 0 0 0 0 0 0 0 0 0 0 0	T 1 2 1 3 2 0 0 1 1 2 0 0 0 0 18 T 0 0 3 7	TFL 0 1 0 1 0 0 1 0 0 0 0 0 0 0 0 0 0 0 TFL 0 0 1 1 1 1	SK 0.0 0.0 0.0 0.0 0.0 0.0 0.0 0.0 0.0 0.	QH 0 0 0 0 0 0 0 0 0 0 0 0 0 0 0 0 TIVE TIVE	FF 0 0 0 0 0 0 0 0 0 0 0 0 0 0 0 0 0 0	FR 0 0 0 0 0 0 0 0 0 0 0 0 0 0 0 0 0 0 0	INT 0 0 0 0 0 0 0 0 0 0 0 0 0 0 0 0 0 0 0	PD 0 0 0 0 0 0 0 0 0 0 0 0 0 0 0 0 0 0 0
2018 9/9 9/17 9/23 9/30 10/14 10/21 10/28 11/4 11/11 11/22 12/9 12/16 12/23 12/30 1/6 GP/GS: 2019 9/8 9/15 9/22 9/29 10/6 10/13	CHI  @ GB  SEA*  @ ARI  TB  @ MIA  NE  B WIF  DET  MIN  @ DET  @ NYG  LAR  GB  @ SF  @ MIN  PHI  16/1  ARI  DET  @ BAL  CAR  SEA*  @ CIN*  ATL	U 1 2 0 3 1 1 0 0 2 1 1 0 0 0 0 0 0 0 0 0 0 0 0 0	A 0 0 0 1 1 0 0 0 1 1 2 0 0 0 0 5 A 0 0	T 1 2 1 3 2 0 0 1 1 2 1 0 0 0 0 1 18 T 0 0 0 0 18	TFL 0 1 0 0 1 0 0 0 0 0 0 0 0 0 0 0 0 0 TFL 0	SK 0.0 0.0 0.0 0.0 0.0 0.0 0.0 0.0 0.0 0.	QH 0 0 0 0 0 0 0 0 0 0 0 0 1 0 0 1 TIVE TIVE 1 0 2	FF 0 0 0 0 0 0 0 0 0 0 0 0 0 0 0 0 0 0	FR 0 0 0 0 0 0 0 0 0 0 0 0 0 0 0 0 0 0 0	INT 0 0 0 0 0 0 0 0 0 0 0 0 0 0 0 0 0 0 0	PD 0 0 0 0 0 0 0 0 0 0 0 0 0 0 0 0 0 0 0
2018 9/9 9/17 9/23 9/30 10/14 10/21 11/4 11/11 11/18 11/22 12/2 12/9 12/16 12/23 12/30 1/6 GP/GS: 2019 9/8 9/15 9/12 9/22 9/29 10/6 10/13 10/20	CHI  @ GB SEA* @ ARI TB @ MIA NE NYJ @ BUF DET MIN @ DET @ NYG LAR GB @ SF @ MIN PHI  16/1  ARI DET @ BAL CAR SEA* @ CIN* ATL @NYG*	U 1 2 0 3 1 0 0 2 1 0 0 0 0 0 0 0 0 0 0 0 0 0 0 0	A 0 0 0 1 1 0 0 0 1 1 2 0 0 0 0 0 5 A 0 0 0 0 2 2 2 1 1 2 2	T 1 2 1 3 2 0 0 1 1 2 1 0 0 0 0 0 1 18 T 0 0 1 3 7 2 2 2	TFL 0 1 0 0 1 0 0 0 0 0 0 0 0 0 0 0 0 0 0	SK 0.0 0.0 0.0 0.0 0.0 0.0 0.0 0.0 0.0 0.	QH 0 0 0 0 0 0 0 0 0 0 0 0 0 0 1 0 0 1 TIVE 1 0 2 1	FF 0 0 0 0 0 0 0 0 0 0 0 0 0 0 0 0 0 0	FR 0 0 0 0 0 0 0 0 0 0 0 0 0 0 0 0 0 0 0	INT 0 0 0 0 0 0 0 0 0 0 0 0 0 0 0 0 0 0 0	PD 0 0 0 0 0 0 0 0 0 0 0 0 0 0 0 0 0 0 0
2018 9/9 9/17 9/23 9/30 10/14 10/218 11/4 11/11 11/18 11/12 12/2 12/9 12/16 12/23 12/30 1/6 GP/GS:  2019 9/8 9/15 9/22 10/6 10/13 10/20 10/27	CHI  @ GB  SEA*  @ ARI  TB  @ MIA  NE  B WIF  DET  MIN  @ DET  @ NYG  LAR  GB  @ SF  @ MIN  PHI  16/1  ARI  DET  @ BAL  CAR  SEA*  @ CIN*  ATL	U 1 2 0 3 1 1 0 0 2 1 1 0 0 0 0 0 0 0 0 0 0 0 0 0	A 0 0 0 1 1 0 0 0 1 1 2 0 0 0 0 5 A 0 0	T 1 2 1 3 2 0 0 1 1 2 1 0 0 0 0 1 18 T 0 0 0 0 18	TFL 0 1 0 0 1 0 0 0 0 0 0 0 0 0 0 0 0 0 TFL 0	SK 0.0 0.0 0.0 0.0 0.0 0.0 0.0 0.0 0.0 0.	QH 0 0 0 0 0 0 0 0 0 0 0 0 1 0 0 1 TIVE TIVE 1 0 2	FF 0 0 0 0 0 0 0 0 0 0 0 0 0 0 0 0 0 0	FR 0 0 0 0 0 0 0 0 0 0 0 0 0 0 0 0 0 0 0	INT 0 0 0 0 0 0 0 0 0 0 0 0 0 0 0 0 0 0 0	PD 0 0 0 0 0 0 0 0 0 0 0 0 0 0 0 0 0 0 0
2018 9/9 9/17 9/23 9/30 10/14 10/21 10/28 11/4 11/11 11/18 11/22 12/2 12/9 12/9 12/16 12/23 12/30 1/6 GP/GS: 2019 9/8 9/15 9/22 9/29 10/6 10/13 10/20 10/27 10/31	CHI  @ GB SEA* @ ARI TB @ MIA NE @ MIA NE DET MIN @ DET @ NYG LAR GB @ SF @ MIN PHI 16/1  ARI DET @ BAL CAR SEA* @ CIN* ATL @NYG* @ NO* SF* @ TB*	U 1 2 0 3 1 0 0 0 2 1 0 0 0 0 0 1 1 5 1 0 1	A 0 0 0 1 1 0 0 0 1 1 0 0 0 0 0 0 0 0 0	T 1 2 1 3 2 0 0 1 1 2 0 0 0 0 18 T 0 0 0 1 1 0 0 0 0 1 1 0 0 0 0 0 0 0 0	TFL 0 1 0 1 0 0 1 0 0 0 0 0 0 0 0 0 0 0 0	SK 0.0 0.0 0.0 0.0 0.0 0.0 0.0 0.0 0.0 0.	QH 0 0 0 0 0 0 0 0 0 0 0 0 0 1 0 0 TIVE 1 0 2 1 1 0 1	FF 0 0 0 0 0 0 0 0 0 0 0 0 0 0 0 0 0 0	FR 0 0 0 0 0 0 0 0 0 0 0 0 0 0 0 0 0 0 0	INT 0 0 0 0 0 0 0 0 0 0 0 0 0 0 0 0 0 0 0	PD 0 0 0 0 0 0 0 0 0 0 0 0 0 0 0 0 0 0 0
2018 9/9 9/17 9/23 9/30 10/14 10/21 10/28 11/4 11/11 11/18 11/12 12/2 12/9 12/16 12/23 12/30 1/6 GP/GS: 2019 9/8 9/15 9/22 10/6 10/13 10/20 10/27 10/31 11/10	CHI  @ GB SEA* @ ARI TB @ MIA NE NYJ @ BUF DET MIN @ DET @ NYG LAR GB @ SF @ MIN PHI  16/1  ARI DET @ BAL CAR SEA* @ CIN* ATL @NYG* @ NO* SF* @ TS*	U 1 2 0 3 1 0 0 0 2 1 0 0 0 0 0 1 1 5 1 0 1 2 2	A 0 0 0 1 1 0 0 0 1 1 2 0 0 0 0 5 5 A 0 0 0 0 0 0 0 0 0 0 0 0 0	T 1 2 1 3 2 0 0 1 1 2 1 0 0 0 1 1 2 0 0 0 1 1 8 T 0 0 0 1 8 3 7 2 2 2 3 3 2 2 2	TFL 0 1 0 1 0 0 1 0 0 0 0 0 1 0 0 0 0 0 1 1 0 0 0 0 1 1 0 0 0 1 1 1 0 0 1 1 1	SK 0.0 0.0 0.0 0.0 0.0 0.0 0.0 0.0 0.0 0.	QH 0 0 0 0 0 0 0 0 0 0 0 0 0 0 0 0 0 0 0	FF 0 0 0 0 0 0 0 0 0 0 0 0 0 0 0 0 0 0	FR 0 0 0 0 0 0 0 0 0 0 0 0 0 0 0 0 0 0 0	INT 0 0 0 0 0 0 0 0 0 0 0 0 0 0 0 0 0 0 0	PD 0 0 0 0 0 0 0 0 0 0 0 0 0 0 0 0 0 0 0
2018 9/9 9/17 9/23 9/17 9/23 10/14 10/21 11/4 11/11 11/22 12/2 12/9 12/16 12/23 12/30 16 GP/GS: 2019 9/8 9/15 9/12 9/29 10/6 10/23 10/20 10/27 11/10 11/10 11/10 11/17	CHI  @ GB SEA* @ ARI TB @ MIA NE NYJ @ BUF DET MIN @ DET @ NYG LAR GB @ SF @ MIN PHI 16/1  ARI DET @ BAL CAR SEA* @ CIN* ATL @NYG* @ NO* SF* @ TB* @ SF LAR	U 1 2 0 3 1 0 0 0 0 0 0 0 0 13 U 0 1 2 1 2 0 1 2 0 0 1 1 2	A 0 0 0 1 1 0 0 0 0 0 0 0 0 0 0 0 0 0 0	T 1 2 1 3 2 0 1 2 1 0 1 2 0 0 1 1 2 0 0 1 1 2 0 0 1 1 2 0 0 1 8 T 0 0 3 7 2 2 3 2	TFL 0 1 0 1 0 0 0 0 0 0 0 0 0 0 0 0 0 0 TFL 0 0 0 0 1 1 0 0 0 0 1 1 1 0 0 1 1 1 0 0 0 1 1 1 0 0 0 1 1 1 0	SK 0.0 0.0 0.0 0.0 0.0 0.0 0.0 0.0 0.0 0.	QH 0 0 0 0 0 0 0 0 0 0 0 0 0 0 TIVE TIVE 1 0 1 TIVE 1 TIVE	FF 0 0 0 0 0 0 0 0 0 0 0 0 0 0 0 0 0 0	FR 0 0 0 0 0 0 0 0 0 0 0 0 0 0 0 0 0 0 0	INT 0 0 0 0 0 0 INT 0 0 0 0 0 0 0 0 0 0 0 0 0 0 0 0 0 0 0	PD 0 0 0 0 0 0 0 0 0 0 0 0 0 0 0 0 0 0 0
2018 9/9 9/17 9/23 9/17 9/23 10/14 10/21 10/28 11/4 11/11 11/12 12/2 12/2 12/9 12/16 12/23 12/30 1/6 GP/GS: 2019 9/8 9/15 9/22 9/29 10/6 10/23 10/20 10/27 10/31 11/10 11/17 12/1	CHI  @ GB SEA* @ ARI TB @ MIA NE @ MIA NE DET MIN @ DET @ NYG LAR GB @ SF @ MIN PHI 16/1  ARI DET @ BAL CAR SEA* @ CIN* ATL @NYG* @ NO* SF* @ TB* @ SF LAR PIT	U 1 2 0 3 1 0 0 0 2 1 0 0 0 0 0 1 1 5 1 0 1 2 2	A 0 0 0 1 1 0 0 0 1 1 2 0 0 0 0 5 5 A 0 0 0 0 0 0 0 0 0 0 0 0 0	T 1 2 1 3 2 0 0 1 1 2 1 0 0 0 1 1 2 0 0 0 1 1 8 T 0 0 0 1 8 3 7 2 2 2 3 3 2 2 2	TFL 0 1 0 1 0 0 1 0 0 0 0 0 1 0 0 0 0 0 1 1 0 0 0 0 1 1 0 0 0 1 1 1 0 0 1 1 1 1	SK 0.0 0.0 0.0 0.0 0.0 0.0 0.0 0.0 0.0 0.	QH 0 0 0 0 0 0 0 0 0 0 0 0 1 0 0 1 TIVE 1 0 1 TIVE 1 1 TIVE 1 1 TIVE	FF 0 0 0 0 0 0 0 0 0 0 0 0 0 0 0 0 0 0	FR 0 0 0 0 0 0 0 0 0 0 0 0 0 0 0 0 0 0 0	INT 0 0 0 0 0 0 0 0 0 0 0 0 0 0 0 0 0 0 0	PD 0 0 0 0 0 0 0 0 0 0 0 0 0 0 0 0 0 0 0
2018 9/9 9/17 9/23 9/30 10/14 10/21 11/4 11/11 11/18 11/12 12/2 12/9 12/9 12/16 12/23 12/30 1/6 GP/GS: 2019 9/8 9/15 9/29 10/6 10/13 10/20 10/27 10/31 11/10 11/17 12/18 12/18	CHI  @ GB SEA* @ ARI TB @ MIA NE NYJ @ BUF DET MIN @ DET @ NYG LAR GB @ SF @ MIN PHI  16/1  ARI DET @ BAL CAR SEA* @ CIN* ATL @NYG* @ NO* SF* @ TB* @ SF LAR PIT CLE	U 1 2 0 3 1 0 0 0 2 1 0 0 0 0 0 1 1 5 1 0 1 2 2	A 0 0 0 1 1 0 0 0 1 1 2 0 0 0 0 5 5 A 0 0 0 0 0 0 0 0 0 0 0 0 0	T 1 2 1 3 2 0 0 1 1 2 1 0 0 0 1 1 2 0 0 0 1 1 8 T 0 0 0 1 8 3 7 2 2 2 3 3 2 2 2	TFL 0 1 0 1 0 0 1 0 0 0 0 0 1 0 0 0 0 0 1 1 0 0 0 0 1 1 0 0 0 1 1 1 0 0 1 1 1 1	SK 0.0 0.0 0.0 0.0 0.0 0.0 0.0 0.0 0.0 0.	QH 0 0 0 0 0 0 0 0 0 0 0 0 0 0 0 0 0 0 0	FF 0 0 0 0 0 0 0 0 0 0 0 0 0 0 0 0 0 0	FR 0 0 0 0 0 0 0 0 0 0 0 0 0 0 0 0 0 0 0	INT 0 0 0 0 0 0 0 0 0 0 0 0 0 0 0 0 0 0 0	PD 0 0 0 0 0 0 0 0 0 0 0 0 0 0 0 0 0 0 0
2018 9/9 9/17 9/23 9/17 9/23 10/14 10/21 10/28 11/4 11/11 11/12 12/2 12/2 12/9 12/16 12/23 12/30 1/6 GP/GS: 2019 9/8 9/15 9/22 9/29 10/6 10/23 10/20 10/27 10/31 11/10 11/17 12/1	CHI  @ GB SEA* @ ARI TB @ MIA NE @ MIA NE DET MIN @ DET @ NYG LAR GB @ SF @ MIN PHI 16/1  ARI DET @ BAL CAR SEA* @ CIN* ATL @NYG* @ NO* SF* @ TB* @ SF LAR PIT	U 1 2 0 3 1 0 0 0 2 1 0 0 0 0 0 1 1 5 1 0 1 2 2	A 0 0 0 1 1 0 0 0 1 1 2 0 0 0 0 5 5 A 0 0 0 0 0 0 0 0 0 0 0 0 0	T 1 2 1 3 2 0 0 1 1 2 1 0 0 0 1 1 2 0 0 0 1 1 8 T 0 0 0 1 8 3 7 2 2 2 3 3 2 2 2	TFL 0 1 0 1 0 0 1 0 0 0 0 0 1 0 0 0 0 0 1 1 0 0 0 0 1 1 0 0 0 1 1 1 0 0 1 1 1 1	SK 0.0 0.0 0.0 0.0 0.0 0.0 0.0 0.0 0.0 0.	QH 0 0 0 0 0 0 0 0 0 0 0 0 0 0 0 0 0 0 0	FF 0 0 0 0 0 0 0 0 0 0 0 0 0 0 0 0 0 0	FR 0 0 0 0 0 0 0 0 0 0 0 0 0 0 0 0 0 0 0	INT 0 0 0 0 0 0 0 0 0 0 0 0 0 0 0 0 0 0 0	PD 0 0 0 0 0 0 0 0 0 0 0 0 0 0 0 0 0 0 0

		FF FR	INT	PD				
	ACTIVE							
10/2 DET IN.	ACTIVE							
	ACTIVE							
10/2 DET IN.	ACTIVE							
10/11 MIN 0 1 1 0 0.0	1	0 0	0	0				
10/25 @ ARI 1 0 1 0 0	0	0 0	0	0				
11/1 SF 1 0 1 0 0	1	0 0	0	0				
11/8 @ BUF 0 0 0 0 0	0	0 0	0	0				
11/15 @ LAR * 0 0 0 0 0	0	0 0	0	0				
11/19 ARI IN.	ACTIVE							
11/30 @ PHI IN.	INACTIVE							
12/6 NYG IN.	ACTIVE							
12/13 NYI 0 5 5 0 0	0	0 0	0	0				
12/20 @ WAS IN	ACTIVE							
	ACTIVE							
1/3 @ SF IN.	ACTIVE							
GP/GS: 6/0 2 6 8 0 0.0	2	0 0	0	0				
2021 ATL U A T TFL SK	QH I	FF FR	INT	PD				
9/12 PHI 1 1 2 0 0.0	0	0 0	0	1				
9/19 @ TB* 0 1 1 0 0.0	1	0 0	0	0				
9/26 @ NYG 0 1 1 0 0.0	0	0 0	0	0				
10/3 WAS 2 0 2 0 0.0	0	0 0	0	0				
10/10 NYJ* 2 0 2 0 0.0	0	0 0	0	0				
10/24 @ MIA 1 0 1 0 0.0	0	0 0	0	0				
	0	0 0	0	0				
10/31 CAR* 1 3 4 0 0.0	INACTIVE							
	ACTIVE							
11/7 @ NO IN.	ACTIVE ACTIVE			_				
11/7 @ NO IN.	ACTIVE	0 0	0	0				
11/7 @ NO IN. 11/14 @ DAL IN. 11/18 NE* 2 3 5 0 0.0	ACTIVE	0 0	0					
11/7     @ NO     IN.       11/14     @ DAL     IN.       11/18     NE*     2     3     5     0     0.0       11/28     @ JAX     IN.	ACTIVE 0	0 0	0					
11/7 @ NO IN. 11/14 @ DAL IN. 11/18 NE* 2 3 5 0 0.0. 11/28 @ JAX IN. 12/5 TB IN.	ACTIVE 0 ACTIVE	0 0	0					
11/7 @ NO IN. 11/14 @ DAL IN. 11/18 NE* 2 3 5 0 0.0 11/28 @ JAX IN. 12/5 TB IN. 12/12 @ CAR IN.	ACTIVE 0 ACTIVE ACTIVE	0 0	0					
11/7     @ NO     IN.       11/14     @ DAL     IN.       11/18     NE*     2     3     5     0     0.0       11/28     @ JAX     IN.       12/5     TB     IN.       12/12     @ CAR     IN.       12/19     @ SF     IN.	ACTIVE  0  ACTIVE ACTIVE ACTIVE ACTIVE ACTIVE	0 0	0					
11/7 @ NO IN. 11/14 @ DAL IN. 11/18 NE* 2 3 5 0 0.0 11/28 @ JAX IN. 12/5 TB IN. 12/12 @ CAR IN. 12/19 @ SF IN. 12/12 DET 1 2 3 0 0.0	ACTIVE  0  ACTIVE ACTIVE ACTIVE ACTIVE ACTIVE			0				
11/7 @ NO IN. 11/14 @ DAL IN. 11/18 NE* 2 3 5 0 0.0. 11/28 @ JAX 12/5 TB IN. 12/12 @ CAR IN. 12/19 @ SF IN. 12/12 @ SF IN. 12/26 DET 1 2 3 0 0.0. 1/2 @ SF IN.	ACTIVE 0 ACTIVE ACTIVE ACTIVE ACTIVE O			0				

# CAMRYN BYNUM





POSITION: Safety HEIGHT/WEIGHT: 6-0/200

DOB: 7-19-98

HOMETOWN: Corona, California

COLLEGE: California ACQUIRED: D4b (#125) '21

NFL SEASON: 2 VIKINGS SEASON: 2

2021 GP/GS Career GP/GS Playoffs GP/GS 14/3 14/3 0/0

# **OFF THE FIELD**

- Spent time in the Phillipines during the offseason to help with Typhoon Rai relief.
- Active participant in the team's community efforts.
- Learned how to play the piano during quarantine.
- Graduated from Cal with a degree in American studies in December of 2020.
- High school teammate of Vikings LB Troy Dye for a year.

#### TRANSACTIONS

Selected in the fourth round (125th overall) in the 2021 NFL Draft on 5/1/21.

# **CAREER NOTES**

Transitioned from CB in college to S in the NFL.

#### 2021 - Minnesota Vikings

- Played in 14 games with three starts during his rookie campaign, totaling 24 tackles, one tackle for loss, 1.0 sack, one interception and three passes defensed on defense and totaled four tackles on special teams.
- Placed on Reserve/COVID-19 on 1/3/22 and missed the finale vs. Chicago (1/9/22).
- Inactive for games at San Francisco (11/28) and at Detroit (12/5) with injury.
- Started vs. Green Bay (11/21) in 34-31 win in a nickel package.
- Started at LAC (11/14) and had first career sack on Justin Herbert.
- Started first career game at Baltimore (11/7) in place of Harrison Smith, who was placed on Reserve/COVID-19 the morning of the game. Snared his first interception in the game off Lamar lackson and ended with 12 total tackles.
- Saw his first career action in Week 1 at Cincinnati (9/12), leading the team in special teams tackles with two.

#### College - California

- Helped Golden Bears to bowl berths in 2018 and 2019, winning the RedBox Bowl vs. Illinois to cap an 8-5 season in 2019. Fell to TCU in Cheezlt Bowl in a 7-6 2018 season
- A First-Team All-Pac-12 pick by the coaches and Honorable Mention All-Pac-12 by Pro Football Focus as a senior in 2020.
- Started all four games in COVID-19-shortened 2020 season with 19 tackles, 2.0 tackles for loss, one interception that he returned a career-long 20 yards.
- Had career-high 63 tackles and tied career-best 13 starts in 2019.
- Cal's Most Valuable Freshman and was one of three defenders to start all 12 games in 2017.
- Tied for team lead in interceptions (2) and ranked fifth in tackles (58) along with his lone career sack (0.5), posted at North Carolina in his first career game and start in 2017 after redshirting in 2016.

#### Prep - Centennial

- Compiled two-season totals of 136 tackles, six interceptions for Centennial High teams that went 27-4 with a 10-0 Big VIII League
- Won two conference titles and added a Southern Section Pac 5 crown and an appearance in the state championship game during his 2015 senior campaign before finishing the season, ranking second nationally, according to MaxPreps.

	BYNUM'S REGULAR-SEASON STATISTICS										
Year	GP/GS	Solo	Asst.	Total TKL	Sacks	INTs	PBU	TFL	QВН	FF/FR	ST TKL
2021 (Min)	14/3	16	8	24	1.0	1 (27)	3	1	1	0/0	4
Total	14/3	16	8	24	1.0	1 (27)	3	1	1	0/0	4


SINGLE-GAME CAREER HIGHS							
Tackles	12	at Baltimore, 11/7/21	Sack	1.0	at LA Chargers, 11/14/21		
Solo Tackles	9	at Baltimore, 11/7/21	Forced Fumble		N/A		
Tackles For Loss	1	at LAC, 11/14/21	Fumble Recovery		N/A		
Interception	1	at Baltimore 11/7/21	Dace Defensed	1	3v Jactive J AD 12/26/21		

----

BYNUM'S GAME-BY-GAME											
2021	MIN	U	A	T	TFL	SK	QH	FF	FR	INT	PD
9/12	@ CIN	0	0	0	0	0.0	0	0	0	0	0
9/19	@ ARZ	0	0	0	0	0.0	0	0	0	0	0
9/26	SEA	1	0	1	0	0.0	0	0	0	0	0
10/3	CLE	0	0	0	0	0.0	0	0	0	0	0
10/10	DET	0	0	0	0	0.0	0	0	0	0	0
10/17	@ CAR	0	0	0	0	0.0	0	0	0	0	0
10/31	DAL	1	0	1	0	0.0	0	0	0	0	0
11/7	@ BAL*	9	3	12	0	0.0	0	0	0	1	1
11/14	@ LAC*	5	1	6	1	1.0	1	0	0	0	1
11/21	GB*	0	0	0	0	0.0	0	0	0	0	0
11/28	@ SF					INAC	TIVE				
12/5	@ DET	0	0	0	0	0.0	0	0	0	0	0
12/9	PIT	0	0	0	0	0.0	0	0	0	0	0
12/20	@ CHI	0	0	0	0	0.0	0	0	0	0	0
12/26	LAR	1	1	2	0	0.0	0	0	0	0	1
1/2/22	@ GB	0	2	2	0	0.0	0	0	0	0	0
1/9/22	CHI					INAC	TIVE				
GP/GS: 1	4/3	16	8	24	1	1.0	1	0	0	1	3

BYNUM'S INTERCEPTIONS		
GAME	QB	INT
at Baltimore, 11/7/21	Lamar Jackson	1 (27)
Total		1 (27)

BYNUM'S SACKS GAME		
GAME	QB	SACK
at LA Chargers, 11/14/21	Justin Herbert	1.0
Total		1.0



# DAN CHISENA





POSITION: Wide Receiver HEIGHT/WEIGHT: 6-3/203

DOB: 2-25-97 HOMETOWN: Downington, Pennsylvania

COLLEGE: Penn State ACQUIRED: UDFA '20 NFL SEASON: 3

**VIKINGS SEASON: 3** 

2021 GP/GS Career GP/GS Playoffs GP/GS 11/0

# **OFF THE FIELD**

Graduated with degree in security and risk analysis in December 2019, continuing a family legacy dating back to his greatgrandfather, Enos Perry, as Penn State alums.

Father, Dave, played football at Delaware (1979-83).

# **TRANSACTIONS**

- Signed with Minnesota as an undrafted free agent on 4/27/20.
- Placed on Reserve/Injured by the Minnesota Vikings on 9/2/21.
- Waived by the Minnesota Vikings on 10/9/21.
- · Signed by the Minnesota Vikings on 10/12/21.

## **CAREER NOTES**

- Appeared in 11 games in his second season in the NFL, contributing primarily as a special teamer.
- Only rookie undrafted free agent to make the Vikings 53-man roster after the Sept. 5 cut-down.

#### 2021 - Minnesota Vikings

- Played in 11 games and finished with three special teams tackles.
- Placed on Reserve/COVID-19 on 12/13.
- Had season-high two special teams tackles at Detroit (12/5).
- Played in first game of season at Carolina (10/17), downing a Vikings punt at the Panthers four-yard line in the fourth quarter.
- Signed back by Vikings on 10/12 in week leading to game at Carolina (10/17).
- Waived from 53-man roster on 10/9, the day before game vs. Detroit (10/10).
- Designated for return from IR to begin practicing in week leading into game vs. Cleveland (10/3) in Week 4.
- Placed on IR prior to regular-season opener.

# 2020 - Minnesota Vikings

- Appeared in 14 games primarily on special teams, finishing with six special teams tackles and one fumble recovery.
- Made NFL debut in the season opener vs. Green Bay, playing 17 snaps on special teams.
- Recovered the first fumble of his career after Mike Boone forced it on a punt return in the first quarter, leading to a Vikings field goal at Houston (10/4), en route to the first win of the season.
- Inactive at Green Bay with a hip injury (11/1).
- Recorded first special teams tackle on MNF at Chicago (11/16).
- Made key tackle on punt team in OT, stopping Jacksonville's returner at the 29-yard line in a drive that would end with a Vikings defensive interception in Jags territory (12/6).
- Made a career-high two special teams tackles at Detroit (1/3).

#### College - Penn State

- Dual-sport athlete at Penn State, ran sprints and relays from 2016-18 on track team before playing football in 2018 and 2019.
- Played in 14 games with two starts with the football team over 2018 and 2019, with 12 of the games and both starts in 2019. Opened games at Indiana and vs. Ohio State.
- Capped college career with Cotton Bowl win over Memphis.
- An Academic All-Big Ten honoree for football in 2019 and earned Ridge Riley Memorial team award for sportsmanship, scholarship, leadership and friendship along with John Bruno Award as the outstanding member of special teams.
- Ran on Penn State school-record setting 4x100 team in 2017, clocking in at 39.08 and ran on 4x100 and 4x400 relay teams at the 2017 NCAA Outdoor Championships, finishing 13th and 9th, respectively.
- Helped Penn State to team conference title in track during 2017 outdoor season, and the 4x400 team won Big Ten title.

# Prep - Downingtown-East

An All-Region choice in football and won three state titles in track for Downington East High, claiming 100m, 200m and 4x100 Class AAA championships in 2015.

	CHISENA'S REGULAR-SEASON STATISTICS											
RECEIVING						RUSHING						
Year	GP/GS	No.	Yds.	Avg.	Lg.	TD	Att.	Yds.	Avg.	Lg.	TD	ST TKL
2020 (Min)	14/0	0	0	0.0	0	0	0	0	0.0	0	0	6
2021 (Min)	11/0	0	0	0.0	0	0	0	0	0.0	0	0	3
Total	25/0	0	0	0.0	0	0	0	0	0.0	0	0	9

SINGLE-GAME CAREER HIGHS (* - nl:	woffe)

ReceptionsN/A	<b>ST Tackles</b>
Receiving YardsN/A	Fumble Recovery 1 at Houston, 10/4/20
Long receptionN/A	
TD Recentions N/A	

	CHISENA'S GAME-BY-GAME											
				RECEIVING				RUSHING				
2020	MIN	No.	Yds.	Avg.	Lg.	TD	No.	Yds.	Avg.	Lg.	TD	
9/13	GB	0	0	0.0	0	0	0	0	0.0	0	0	
9/20	@ IND	0	0	0.0	0	0	0	0	0.0	0	0	
9/27	TEN	0	0	0.0	0	0	0	0	0.0	0	0	
10/4	@ H0U	0	0	0.0	0	0	0	0	0.0	0	0	
10/11	@ SEA	0	0	0.0	0	0	0	0	0.0	0	0	
10/18	ATL	0	0	0.0	0	0	0	0	0.0	0	0	
11/1	@ GB					INAC	TIVE					
11/8	DET	0	0	0.0	0	0	0	0	0.0	0	0	
11/16	@ CHI	0	0	0.0	0	0	0	0	0.0	0	0	
11/22	DAL					INAC	TIVE					
11/29	CAR	0	0	0.0	0	0	0	0	0.0	0	0	
12/6	JAX	0	0	0.0	0	0	0	0	0.0	0	0	
12/13	@ TB	0	0	0.0	0	0	0	0	0.0	0	0	
12/20	CHI	0	0	0.0	0	0	0	0	0.0	0	0	
12/25	@ NO	0	0	0.0	0	0	0	0	0.0	0	0	
1/3	@ DET	0	0	0.0	0	0	0	0	0.0	0	0	
GP/GS:	14/0	0	0	0.0	0	0	0	0	0.0	0	0	

				RECEIVING					RUSHING			
2021	MIN	No.	Yards	Avg.	Long	TD	No.	Yards	Avg.	Long	TD	
9/12	@ CIN					RESERVE	/INJURED					
9/19	@ ARZ					RESERVE	/INJURED					
9/26	SEA		RESERVE/INJURED									
10/3	CLE		RESERVE/INJURED									
10/10	DET					NOT ON	ROSTER					
10/17	@ CAR	0	0	0.0	0	0	0	0	0.0	0	0	
10/31	DAL	0	0	0.0	0	0	0	0	0.0	0	0	
11/7	@ BAL	0	0	0.0	0	0	0	0	0.0	0	0	
11/14	@ LAC	0	0	0.0	0	0	0	0	0.0	0	0	
11/21	GB	0	0	0.0	0	0	0	0	0.0	0	0	
11/28	@ SF	0	0	0.0	0	0	0	0	0.0	0	0	
12/5	@ DET	0	0	0.0	0	0	0	0	0.0	0	0	
12/9	PIT	0	0	0.0	0	0	0	0	0.0	0	0	
12/20	@ CHI					RESERVE	/COVID-19					
12/26	LAR	0	0	0.0	0	0	0	0	0.0	0	0	
1/2	@ GB	0	0	0.0	0	0	0	0	0.0	0	0	
1/9	CHI	0	0	0.0	0	0	0	0	0.0	0	0	
GP/GS: 1	1/0	0	0	0.0	0	0	0	0	0.0	0	0	





Dan Chisena was a dual-sport athlete at Penn State, helping the track team to a Big Ten title in 2017 and helping the 4x400 relay team to a conference crown. In football, he played his final game in a Cotton Bowl win over Memphis to cap the 2019 season.

# POSITION: Guard

# **EZRA CLEVELAND**

COLLEGE: Boise State

HEIGHT/WEIGHT: 6-6/312 ACQUIRED: Draft 2 (#58) 2020

NFL SEASON: 3 DOR: 5-8-98 VIKINGS SEASON: 3 HOMETOWN: Spanaway, Washington

2021 GP/GS Career GP/GS Playoffs GP/GS 17/17 30/26

# OFF THE FIELD

Earned academic All-Mountain West honors in 2017.

- One of 58 players that virtually attended the 2020 NFL Draft.
- Majored in construction management.
- Born three weeks premature but weighed 11 pounds at birth.
- Grew up in Spanaway, Washington, a suburb of Tacoma.

#### TRANSACTIONS

Selected in the second round (No. 58 overall) in the 2020 NFL Draft on 4/24/21.

#### CAREER NOTES

- Started all 17 games at RG and appeared in every offensive snap throughout the entire season, joining RT Brian O'Neill as the only Vikings to do so on offense.
- Started nine games at RG during rookie season in 2020 and played in 13 contests.
- Joined college teammate, RB Alexander Mattison, on the Vikings. The duo played together from 2016-18 for the Broncos.
- Highest-drafted Boise State Bronco since Leighton Vander Esch was selected by Dallas in the first round of 2018 NFL Draft.
- Led the OL group at the NFL Combine with his 4.46 20-yard shuttle and 7.26 3-cone drill. Ran a 4.93 40-yard dash (third among OL) and 30 bench press reps (fifth among OL).
- Marked the third straight season the Vikings used a first- or second-round draft pick on an OL, joining 2019 first-rounder Garrett Bradbury and 2018 second-rounder Brian O'Neill.

#### 2021 - Minnesota Vikings

- Started all 17 games at RG and played all 1,082 offensive snaps in 2021, joining RT Brian O'Neill as the only Vikings to do so on
- Started his 10th career game at Cincinnati (9/12) in Week 1.
- Started at Arizona (9/19) and helped Dalvin Cook to a 131-yard rushing day.
- Started vs. Seattle (9/26) and helped team to first win of the season, posting a 100-yard rusher (Alexander Mattison, 112), a 100yard receiver (Justin Jefferson, 118) and a 300-yard passer (Kirk Cousins, 323) for the first time on the season.
- Started at Carolina (10/17) and helped offense to a 100+ yard RB (Cook, 140), WR (Thielen, 126) and 300+ yard QB (Cousins, 373) in an OT win.

- Appeared in 13 games (9 starts) at RG as the Vikings offense totaled the seventh-most rushing yards (2,283) and the second-most scrimmage yards (6,548) in team history.
- Made NFL debut at Indianapolis (9/20) in Week 2.
- Made first career start vs. Atlanta (10/18) and went on to start next three games before being injured vs. Dallas and Carolina.
- Returned to action and helped the Vikings record 420 total net yards of offense vs. Jacksonville (12/6) in an OT win.
- Started the final five straight games of the season.
- Vikings ranked foruth in NFL total offense, a 12-spot jump from 2019 and scored 55 offensive touchdowns, the second-best mark in team history behind the 1998 squad.
- · Helped RB Dalvin Cook rush for 1,557 yards, the third-best mark in Vikings history and the second-most in the NFL for the year.
- Cook had 16 rushing TDs, the second-best season mark in Vikings history, and earned a second-straight Pro Bowl berth.
- Cook tied a team record in win at Green Bay (11/1) by scoring four touchdowns in a game (three rushing, one receiving), only the third time in Vikings history the feat has been accomplished, and tied the team record with three rushing touchdowns in a game.
- Helped rookie WR Justin Jefferson rewrite the NFL and team record book with an NFL post-merger record 1,400 yards receiving and a team-record 88 catches en route to Second-Team Associated Press All-Pro honors and a Pro Bowl berth.
- Protected QB Kirk Cousins as he threw for a career-high 35 TD passes and a 105.0 passer rating, the second-most touchdown passes in a season by a Vikings QB and the first time in team history a QB had consecutive seasons with a 100+ passer rating.

## College - Boise State

- Two-time First-Team All-Mountain West in 2018 and '19 and honorable mention in 2017 as a redshirt freshman.
- Started in all 40 of his college games after redshirting in 2016.
- · Boise State played in Mountain West Championship Game each season, winning conference title in 2017 and 2019.
- Helped Broncos to 12-2 mark in 2019, with the only losses coming at BYU and in Las Vegas Bowl to Washington.
- Squad went 10-3 in 2018 and 11-3 in 2017, winning Las Vegas Bowl over Oregon.
- Blocked for Mountain West Freshman of the Year, RB George Holani, in 2019.
- During his time as a Bronco, helped extended the team's streak of having a 1,000-yard rusher to 12 consecutive seasons. Alexander Mattison's rushing totals benefited from Cleveland in 2017 (1,086) and 2018 (1,415).
- Protected Mountain West Player of the Year, QB Brett Rypien, and the nation's 18th-ranked passing offense (292 ypg) in 2018.
- Started 14 games as a redshirt freshman while the Broncos finished second on the Mountain West in scoring (32.5 ppg).

#### Prep - Bethel

- As a senior, totaled 41 tackles and 4.0 sacks. Earned Lineman of the Year honors after being named First-Team All-Area as a DT and First-Team All-Conference as an OL.
- Named Bethel's Defensive Player of the Year and earned a spot on Washington's All-State team.
- Played center field in baseball and wrestled at Bethel.
- Two-star recruit according to Rivals and the No. 24 player in Washington.

CLEVELAND'S CAREER GAMES/STARTS								
Year	GP/GS							
2020 (Min)	13/9							
2021 (Min)	17/17							
Totals	30/26							



# RYAN CONNELLY



2021 GP/GS

12/0

POSITION: Linebacker
HEIGHT/WEIGHT: 6-2/234

**DOB:** 10-23-95

HOMETOWN: Eden Prairie, Minnesota

COLLEGE: Wisconsin ACQUIRED: W (NYG) '20

NFL SEASON: 4

**Career GP/GS** 30/3 - (26/0 - Min, 4/3- NYG) Playoffs GP/GS 0/0

# **OFF THE FIELD**

- Minnesota native who played high school football at perennial power Eden Prairie under Head Coach Mike Grant, the son of Pro
  Football Hall of Fame Vikings coach Bud Grant.
- · Earned degree in economics at Wisconsin in December 2018.
- · Cousin, Anders Lee, plays in the NHL with NY Islanders.
- Joined fellow Minnesotans Adam Thielen (Detroit Lakes), Ben Ellefson (Hawley) and C.J. Ham (Duluth) on the 2021 Vikings.

#### TRANSACTIONS

- · Selected by the New York Giants in the fifth round (143rd overall) in the 2019 NFL Draft 4/27/19.
- Acquired via waivers by the Minnesota Vikings from the New York Giants on 9/6/20.
- · Placed on Injured Reserve by the Minnesota Vikings on 12/13/21.

#### CAREER NOTES

- Was productive in final two games he played as a rookie for New York Giants, at Tampa Bay and vs. Washington, starting both and notching 12 tackles, two interceptions and a sack.
- Was the first Giants LB to record a sack and interception in the same game since Kawika Mitchell in 2007 at Buffalo.

#### 2021 - Minnesota Vikings

- Placed on Injured Reserve on 12/13.
- Returned off Reserve/COVID-19 to play vs. Green Bay (11/21).
- · Placed on Reserve/COVID-19 before game at LA Chargers (11/14).
- · Had special teams tackle at Arizona (9/19), at Baltimore (11/7).
- Appeared in Week 1 at Cincinnati (9/12) on special teams.

#### 2020 - Minnesota Vikings

- · Played in career-high 14 games and had six special teams stops.
- Made Vikings debut at Indianapolis (9/20), had one special teams stop.
- · Recorded two special teams tackles at New Orleans (12/25).

#### 2019 - New York Giants

- · Played in opening four games of the season and started final three he played in before suffering season-ending knee injury.
- . Made NFL debut in season opener at Dallas (9/8) where he had two solo tackles.
- · Started first career game vs. Buffalo (9/15) and posted six tackles.
- Had interceptions in consecutive games at Tampa Bay (9/22) and vs. Washington (9/29), adding a sack against Washington.
- Notched first interception of career off Jameis Winston at Tampa Bay (9/22) and returned it 13 yards. Added career-best seven
  tackles in game and helped team to a 32-31 win, the first of the season. The interception was the first by a Giants rookie LB since
  Bryan Kehl snared a Ben Roethlisberger pass in 2008.
- Had most productive game of season vs. Washington (9/29) before suffering injury. Grabbed an interception off Case Keenum on
  the third play of the game that set up a Giants touchdown. Sacked Keenum for a two-yard loss on the next series and ended day
  with five tackles.

# College - Wisconsin

- · Capped Badgers career with 246 tackles (156 solo), 29 TFL, 6.0 sacks and two interceptions in 52 games with 26 starts.
- · Originally a walk-on at Wisconsin, earned a scholarship before his second season with the club.
- Started all 12 games he played as a senior in 2018, served as a team captain and was Third-Team All-Big Ten by league coaches.
- · Helped Badgers go 4-0 in bowls, highlighted by a 13-1 season in 2017 that ended with a win over Miami in the Orange Bowl.
- Wisconsin played in the Big Ten Championship Game in 2016 and 2017, falling to Penn State and Ohio State respectively.
- Led team in tackles as a junior in 2017 with 88 stops and ranked second on team as a senior with 89.
- Honorable Mention All-Big Ten as a junior and Academic All-Big Ten as a junior and senior.
- · Named Big Ten Defensive Player of the Week as a sophomore in 2016 for 11-tackle day against Nebraska.
- Played in 14 games with six starts as a sophomore.
- Redshirted in 2014 and played in 12 games in 2015.

## Prep - Eden Prairie

- · Helped Eden Prairie to three straight Class 6A state football titles as a sophomore, junior and senior.
- · Helped lacrosse team to state titles as a junior and senior.

							ON STA				
Year	GP/GS	Solo	Asst.	Total TKL	Sacks	INTs	PBU	TFL	QBH	FF/FR	ST TKL
2019 (N		10	10	20	1.0	2 (18)	0	0	0	0/0	0
	/lin)14/0	0	0	0	0.0	0	0	0	0	0/0	6
	lin) 12/0	0	0	0	0.0	0	0	0	0	0/0	3
Totals	30/3	10	10	20	1.0	2 (18)	0	0	0	0/0	9
						ER HIGHS (*					
	ckles						nble				
	For Loss			_			covery sed				,
Sacks		1.0	V5. \	wasiiiigtoii,	3/23/13	Pass Deleii	seu				IN/F
				CONNEL	LY'S (	SAME-B	<b>Y-GAME</b>				
2019	NYG	U	A	T	TFL	SK	QН	FF	FR	INT	PD
9/8	@ DAL	2	0	2	0	0.0	0	0	0	0	0
9/15 9/22	BUF* @ TB*	3 2	3 5	6 7	0	0.0	0	0	0	0 1	0
9/29	WAS*	3	2	5	0	1.0	0	0	0	1	0
10/6	MIN					RESERVE					
10/10 10/20	@ NE ARZ					RESERVE RESERVE					
10/20	@ DET					RESERVE					
11/4	DAL					RESERVE					
11/10	@ NYJ					RESERVE					
11/24 12/1	@ CHI GB					RESERVE RESERVE					
12/1	@ PHI					RESERVE					
12/15	MIA					RESERVE					
12/22	@ WAS					RESERVE					
12/29 <b>GP/GS</b> :	PHI 4/3	10	10	20	0	RESERVE 1.0	/INJURED <b>O</b>	0	0	1	0
2020	MIN	U	A	ī	TFL	SK	QH	FF	FR	INT	PD
9/13	GB		••			INAC			• • • • • • • • • • • • • • • • • • • •		
9/20	@ IND	0	0	0	0	0.0	0	0	0	0	0
9/27 10/4	TEN @ HOU	0	0	0	0	0.0	0	0	0	0	0
10/11	@ SEA	0	0	0	0	0.0	0	0	0	0	0
10/18	ATL	0	0	0	0	0.0	0	0	0	0	0
11/1	@ GB	0	0	0	0	0.0	0	0	0	0	0
11/8 11/16	DET @ CHI	0	0	0	0	0.0 INAC	0 TIVE	0	0	0	0
11/22	DAL	0	0	0	0	0.0	0	0	0	0	0
11/29	CAR	0	0	0	0	0.0	0	0	0	0	0
12/6 12/13	JAX @ TB	0	0	0	0	0.0	0	0	0	0	0
12/20	CHI	0	0	0	0	0.0	0	0	0	0	0
12/25	@ NO	0	0	0	0	0.0	0	0	0	0	0
1/3	@ DET	0	0	0	0	0.0	0	0	0	0	0
GP/GS:		0	0			0.0	0	0	0	0	0
2021	MIN @ CIN	U	A	<b>T</b>	TFL	SK	QН	FF O	FR	INT	PD
9/12 9/19	@ LIN @ ARZ	0	0	0	0	0.0	0	0	0	0	0
9/26	SEA	0	0	0	0	0.0	0	0	0	0	0
10/3	CLE	0	0	0	0	0.0	0	0	0	0	0
10/10 10/17	DET @ CAR	0	0	0	0	0.0	0	0	0	0	0
10/1/	DAL	0	0	0	0	0.0	0	0	0	0	0
11/7	@ BAL	0	0	0	0	0.0	0	0	0	0	0
11/14	@ LAC		0		0	COVID-19			•	^	^
11/21 11/28	GB @ SF	0	0	0	0	0.0	0	0	0	0	0
12/5	@ DET	0	0	0	0	0.0	0	0	0	0	0
12/9	PIT	0	0	0	0	0.0	0	0	0	0	0
12/20	@ CHI					RESERVE					
12/26 1/2/22	LAR @ GB					RESERVE RESERVE					
./ 2/ 22						RESERVE					
1/9/22	CHI			0		KESEKVE	/ IIIIJUKED				

CONNELLY'S SACKS		
GAME	QB	SACK
vs. Washington, 9/29/19	Case Keenum	1.0
Total		1.0

CONNELLY'S INTERCEPTIO	 
at Tampa Bay, 9/22/19	
vs. Washington, 9/29/19	
Total	

# DALVIN COOK



POSITION: Running Back HEIGHT/WEIGHT: 5-10/210

DOR: 8-10-95

HOMETOWN: Miami, Florida

COLLEGE: Florida State ACOUIRED: D2 (#41) '17

NFL SEASON: 6 VIKINGS SEASON: 6

2021 GP/GS Career GP/GS Playoffs GP/GS 13/13 56/54

# OFF THE FIELD

- Hosted his first youth camp in Woodbury, Minnesota on July 23-24, which featured football and cheerleading for girls and boys ages 7-18.
- Donated his earnings from appearing in the Madden NFL video game to Minnesota's North Memorial Hospital for PPE supplies to help front-line workers in the fight against COVID-19.
- Donated \$10,000 to the Minnesota Vikings Foundation in December of 2019 after selling apparel to raise the funds.
- Helped launch the Vikings Table charity food truck, an extension of the Minnesota Vikings Foundation, in June of 2019. Also worked with Vikings Table to distribute free healthy meals with the Open Door Pop-Up Produce Stand in Inver Grove Heights.
- Partnered with Hv-Vee to host children from local Boys & Girls Clubs locations for a cooking class in December 2018.
- Bought toys for a local Miami children's hospital and passed them out over Christmas break.
- Raised by his grandmother, Betty Cook.
- Social science major at FSU.

# TRANSACTIONS

- Selected in the second round (41st overall) by the Minnesota Vikings on 4/28/17.
- Placed on IR on 10/5/17.
- Signed a five-year contract extension with the Vikings on 9/12/20.

## **CAREER NOTES**

#### Honors

- Pro Bowl nod for the third consecutive year in 2021.
- A First-Team All-Pro by PFWA and Sporting News in 2020.
- Tabbed Second-Team All-Pro by Pro Football Focus in 2020.
- NFC Offensive Player of the Month for November 2020.
- Named both NFC Offensive Player of the Week and FedEx Ground Player of the Week at Green Bay (11/1/20) and vs. Detroit (11/8/20).
- Named Pro Bowl starter in 2019.
- Earned the second NFC Offensive Player of the Week award of his career after posting 183 scrimmage yards (97 rushing, 86 receiving) and one rushing TD at Dallas (11/10/19).
- Earned his second FedEx Ground Player of the Week award of the 2019 season with 142 yards and two touchdowns at Detroit in Week 7.
- Named to the PFWA's All-NFC team for 2019 season.
- Honored as the FedEx Ground Player of the Week after rushing for a career-high 154 yards and one touchdown at Green Bay on 9/15/19.
- Named the NFC Offensive Player of the Week for his efforts against Miami in Week 15 of the 2018 season.

#### 2021 - Minnesota Vikings

- Started all 13 games he played and led the NFC in rushing with 1,159 rushing yards, his third consecutive season reaching the 1,000vard rushing mark.
- Earned his third consecutive trip to the Pro Bowl.
- Placed on Reserve/COVID-19 on 12/23.
- Had his second career 200-yard rushing game with 205 rushing yards vs. Pittsburgh (12/9), the most in the NFL in 2021. Also scored twice, his first multi-touchdown game in 2021.
- Inactive at Detroit (12/5).
- Had season-best 64 yards receiving on six catches with a long of 24 on a pass from WR Justin Jefferson and 39 yards rushing at San Francisco (11/28).
- Had 115 yards of offense (86 rushing, 29 receiving) vs. Green Bay (11/21) in a 34-31 win.
- Started at LA Chargers (11/14), had 94 yards rushing and a TD, adding 24 yards receiving on three catches in a win.
- Started at Baltimore (11/7) and had 110 yards rushing, his 18th career game of 100+, the third-most in Vikings history.
- Started at Carolina (10/17), rushing for 140 yards and a touchdown, giving him 17 career 100+ yard games, tied with Chuck Foreman for third-most by a Vikings RB in a career.
- Inactive vs. Detroit (10/10).
- Started vs. Cleveland (10/3), gaining 34 yards rushing on nine carries and catching two passes for 10 yards.
- Missed game vs. Seattle (9/26) with injury.
- Had first 100-yard rushing day of season at Arizona (9/19), going for 131 on 22 carries with a pair of catches for 17 yards.
- Started at Cincinnati (9/12) and had 20 carries for 61 yards (3.1) avg, with one touchdown, also caught six passes for 43 yards.

- Named to his second consecutive Pro Bowl.
- Started 14 games, leading team in rushing (1,557) and scrimmage yards (1,918). His 1,557 yards (2nd in NFL) rank third in Vikings history and 111.2 rushing ypg (2nd in NFL) rank second behind only Adrian Peterson's 2012 total (131.1).

- · Named a Vikings 2020 team captain on 9/9.
- · Had two touchdowns in a game for the fifth time in his career and the second consecutive time in a season opener (9/13) and converted a pair of 2-point conversions, the first of his career.
- Set Vikings and tied NFL season mark with third rushing 2-point conversion following a three-yard touchdown run at Indianapolis (9/20)
- Finished the game vs. Tennessee (9/27) with 181 yards rushing and combined with WR Justin Jefferson for 374 scrimmage yards, the first time a Vikings RB/WR each had 175+ yards. The total ranks third among Vikings duos for a single game.
- Totaled 130 rushing yards as Adam Thielen (114) and Justin Jefferson (103) posted 100+ at Houston (10/4), marking the first time since 2000 the Vikings have had two WRs and a RB with 100+ yards in a game - Robert Smith (103), Cris Carter (136), Randy Moss
- In victory at Green Bay (11/1), became the first Viking to score four touchdowns (three rush, one rec) in a game since WR Ahmad Rashad (four receiving) did so vs. San Francisco (9/2/79). Cook joined Rashad and Chuck Foreman (two rushing, two rec) at Buffalo (12/20/75) as the only players in franchise history to score four touchdowns in a game. With the performance, he became only the fifth player in the NFL with 200+ scrimmage yards (226), three-plus rushing TDs (three) and a receiving TD in a game in the Super
- Became the third player in team history to rush for 200+ yards in a game, joining Peterson (six) and Foreman (one) as he ran for 206 with two touchdowns vs. Detroit (11/8).
- · The fourth Viking in team history to earn NFC Player of the Week honors in consecutive weeks at Green Bay and vs. Detroit.
- Surpassed 1,000 rushing yards on season with 115 yards and one touchdown on 27 carries vs. Dallas (11/22).
- Set career-high with 32 carries for 120 vs. Jacksonville (12/6).
- Tallied his eighth 100+ game on season as he rushed for 132 yards one touchdown vs. Chicago (12/20).
- Rushed for 73 yards on 15 attempts at New Orleans with one touchdown, passing Robert Smith (2000) for third-most rushing yards in a season by a Viking.
- · Missed season finale at Detroit (1/3) due to the death of his father, James.

#### 2019 - Minnesota Vikings

- Named a Pro Bowl starter, his first career Pro Bowl berth.
- Finished the season with 1,135 rushing yards (10th in the NFL) and 13 rushing TDs (fourth in the NFL).
- His 1,654 scrimmage yards ranked seventh in the NFL.
- · Earned FedEx Ground Player of the Week honors after running for 154 yards at Green Bay (9/15), including a career-long 75-yard TD, the second-longest rush against Green Bay in franchise history. Cook became just the fourth Vikings RB to gain 100+ yards in the first half of a game.
- Became the first Viking to open a season with three straight 100+ rushing games with 110 yards on 16 carries and one touchdown vs. Oakland (9/22). The fifth player in NFL history to record 110+ rushing yards and one rushing touchdown in the first three games of a season, joining HOFers Jim Brown, Curtis Martin, O.J. Simpson and Emmitt Smith.
- Became the first Viking in team history to record 120+ rushing yards and 80+ receiving yards in the same game, totaling 132 rushing yards and 86 receiving yards at NY Giants (10/6).
- Finished with 142 rushing yards and two rushing touchdowns on 25 carries at Detroit (10/20) to earn FedEx Ground Player of the Week Honors for his efforts.
- Became one of nine players to record 500+ rushing and 200+ receiving yards in the first five games of a season, joining Christian McCaffrey (2019), Tiki Barber (2004), Priest Holmes (2002), Thurman Thomas (1991), Herschel Walker (1988), James Wilder (1984, 1985), Billy Sims (1980) and Jim Brown (1963).
- Named NFC Offensive Player of the Week after totaling 183 scrimmage yards (97 rushing, 86 receiving) and one rushing touchdown at Dallas (11/10)
- Rushed nine times for 27 yards and caught three passes for 16 yards at the LA Chargers (12/15) before exiting with an injury.
- Rushed 28 times for 94 vards and two touchdowns in the Wild Card win at New Orleans (1/5/20).

#### 2018 - Minnesota Vikings

- Finished the season with 920 yards from scrimmage (615 rushing, 305 receiving) and four total TDs while starting 10 of the 11 games
- Totaled 95 yards from scrimmage in his first regular-season game back from a torn ACL suffered in 2017, rushing 16 times for 40 yards while grabbing six receptions for 55 yards against San Francisco (9/9).
- Inactive with a hamstring injury vs. Buffalo (9/23).
- Rushed 10 times for 20 yards in limited action as he returned from injury at Los Angeles (9/27).
- Inactive Weeks 5-8 with injured hamstring.
- Scored his first touchdown of the season and the first reception touchdown of his career against Green Bay (11/25).
- Had a career day vs. Miami (12/16), finishing with 19 carries for 136 yards and two touchdowns and one reception for 27 yards. Earned his first NFC Offensive Player of the Week award for his efforts.
- Reached 100+ yards from scrimmage for the third time in four games, racking up a total of 108 yards (16 carries for 73 yards and three receptions for 35 yards) at Detroit (12/23).

- Missed the final 12 weeks of the regular season due to a torn ACL suffered vs. Detroit (10/1).
- His 288 yards on the ground through three games was the most by any Vikings rookie RB through three games, passing Adrian Peterson (271, 2007) and Chuck Foreman (231, 1973).
- Totaled 127 rushing yards on 22 carries (5.8 avg.) in his first career NFL game vs. New Orleans (9/11), the most rushing yards by a Vikings rookie in a debut in club history.
- Totaled 169 yards from scrimmage vs. Tampa Bay (9/24), gaining 97 yards on the ground on 27 carries (3.6 avg.) and reaching the end zone for the first time in his career

Ran the ball 13 times for 66 yards (5.1 avg.) and a touchdown vs. Detroit (10/1) and added one catch for eight yards before leaving
the game with a knee injury.

#### College - Florida State

- · Left FSU as career leader in rushing yards (4,464) and rushing TDs (46) and second in school history with 5,399 all-purpose yards.
- Posted 21 games with 100+ rushing yards.
- · Two-time First-Team All-America in 2015 and 2016.
- Tied for 10th in Heisman Trophy voting in 2016.
- · Earned All-ACC Honors all three seasons.
- · Finished his junior season with a career-high, and FSU-record, 1,765 rushing yards with 19 TDs. Totaled 20 TDs (19 rush, one rec.).
- Led FSU to an Orange Bowl win over No. 6 Michigan while earning game MVP honors.
- Totaled 1,691 rushing yards with 19 TDs as a sophomore. Added 24 receptions for 244 yards and one touchdown, and led the nation with 168.2 yards from scrimmage per game.
- Fastest player in FSU history to eclipse 1,000 rushing yards, doing so in seven games.
- · Named the team's Offensive MVP and one of four permanent captains during his second season at FSU.
- · The first FSU freshman RB to break the 1,000-yard mark.
- · Paired with QB Jameis Winston to go 13-0 in the regular season, earning a playoff berth vs. Oregon in the Rose Bowl.
- · Earned All-ACC from coaches and media as a freshman.

#### Prep - Miami Central

- · Led Miami Central to the Class 6A state title by rushing for 223 yards and four touchdowns in the 52-7 win over Seffner Armwood.
- · Totaled 4,267 yards and 64 TDs during his prep career while leading Central to a 52-5 overall record.
- Won three state titles despite not playing for Miami Central until his sophomore season.
- · Rushed for 1,940 yards and 24 TDs on just 177 carries (11.0 avg.) during his senior season. Also recorded three interceptions.
- Two-time All-State Class 6A First-Team.
- Named Florida's Mr. Florida in 2013 and ran track at Central.
- Attended same high school as Falcons RB Devonta Freeman who was a senior when Cook was a freshman.

	COOK'S REGULAR-SEASON STATISTICS												
		RUSHING							RECEIVING				
Year	GP/GS	Att.	Yds.	Avg.	Lg.	TD	No.	Yds.	Avg.	Lg.	TD		
2017 (Min)	4/4	74	354	4.8	33	2	11	90	8.2	36	0		
2018 (Min)	11/10	133	615	4.6	70	2	40	305	7.6	27	2		
2019 (Min)	14/14	250	1,135	4.5	75t	13	53	519	9.8	31	0		
2020 (Min)	14/14	312	1,557	5.0	70t	16	44	361	8.2	50t	1		
2021 (Min)	13/13	249	1,159	4.7	66	6	34	224	6.6	24	0		
Total	56/55	1,018	4,820	4.7	75t	39	182	1,499	8.2	50t	3		

	COOK'S POSTSEASON STATISTICS											
RUSHING									RECEIVING			
Year	GP/GS	Att.	Yds.	Avg.	Lg.	TD	No.	Yds.	Avg.	Lg.	TD	
2019 (Min)	2/2	37	112	3.0	22	2	9	44	4.9	19	0	
Total	2/2	37	112	3.0	22	2	9	44	4.9	19	0	

# SINGLE-GAME CAREER HIGHS (\* - playoffs)

Rushing Attempts32	vs. Jacksonville, 12/6/20	Receptions8	at New England, 12/2/18
Rushing Yards206	vs. Detroit, 11/8/20	Receiving Yards86	2x, last at Dallas, 11/10/19
Long Rush75t	at Green Bay, 9/15/19	Long Reception50t	at Green Bay, 11/1/20
Rushing TD3	at Green Bay, 11/1/20	Receiving TD1	3x, last at Green Bay, 11/1/20
2-Point Conversions 2	vs Green Bay 9/13/20		

# RUSHING INTO THE RECORD BOOK

Dalvin Cook posted eight games in 2020 with 100+ rushing yards despite missing a pair of games on the season. Cook's 19 games with 100+ yards rushing ranks third in team history.

(INGS CAREER 100+ YARD RUSHING GAMES	
AYER100+ GAN	4ES
Irian Peterson	49
bert Smith	29
llvin Cook	19
uck Foreman	.17
(INGS 100+ YARD RUSHING GAMES IN A SEASON	
AYER, SEASON100+ GAN	4ES
Irian Peterson, 2012	10
Irian Peterson, 2008	10
bert Smith, 2000	8
ılvin Cook, 2020	8
Irian Peterson, 2015.	7

# RUSHING ROYALTY

Dalvin Cook rumbled for a career-high 1,557 yards in 2020 and broke the 200-yard mark in a game vs. Detroit (11/8/20) and vs. Pittsburgh (12/9/21) to join an elite group of Vikings runners.

VIRINGS RUSHING TARDS IN A SEASON	
PLAYER, SEASON	YARDS
Adrian Peterson, 2012	2,097
Adrian Peterson, 2008	1.760
Dalvin Cook. 2020	1.557
Robert Smith, 2000	1.521
Adrian Peterson, 2015	
VIIVINCE DIJEUINE VADDE IN A CAME	

PLAYER, GAME	YARDS
Adrian Peterson, vs. San Diego, 11/4/07	296
Adrian Peterson, at Chicago, 10/14/07	224
Adrian Peterson, at St. Louis, 12/16/12	212
Adrian Peterson, vs. Chicago, 12/1/13	211
Adrian Peterson, at Green Bay, 12/2/12	210
Dalvin Cook, vs. Detroit, 11/8/20	206
Dalvin Cook, vs. Pittsburgh, 12/9/21	205
Adrian Peterson, at Oakland, 11/15/15	203
Chuck Foreman, at Philadelphia, 10/24/76	200
Adrian Peterson, vs. Green Bay, 12/30/12	199
Adrian Peterson, vs. Green Bay, 11/9/08	192
Adrian Peterson, at Seattle, 11/4/12	182
Dalvin Cook, vs. Tennessee, 9/27/20	181

Robert Smith, 1997...

Adrian Peterson, 2007.....

Dalvin Cook, 2019 ......5

19/11   NO*   22   127   5.8   33   0   3   10   3.3   4   4   9/17   9/17   9/17   12   64   5.3   25   0   2   0   0.0   1   1   1   1   1   1   1   1   1					COOK	75 C A I	AE DV C	AME				
						S UAI	ME-DY-U	IAME		PECEIVING		
9/11 NO" 22 127 5.8 33 0 3 10 3.3 4 19 9/17 PPIT" 12 64 5.3 25 0 2 0 0.0 1 9/18 TB" 12 77 97 3.6 26 1 5 72 14.4 36 10 10/1 DET" 13 66 5.1 10 1 1 8 8.0 8 10/19 PPIT" 13 66 5.1 10 1 1 8 8.0 8 10/19 PPIT" 14 15 66 5.1 10 1 1 8 8.0 8 10/19 PPIT" 15 15 66 5.1 10 1 1 8 8.0 8 10/19 PPIT" 15 15 66 5.1 10 1 1 8 8.0 8 10/19 PPIT" 15 16 16 5.1 10 1 1 8 8.0 8 10/19 PPIT" 15 16 16 5.1 10 1 1 8 8.0 8 10/19 PPIT" 15 16 16 5.1 10 1 1 8 8.0 8 10/19 PPIT" 15 16 16 5.1 10 1 1 8 8.0 8 10/19 PPIT" 15 16 16 5.1 10 1 1 8 8.0 8 10/19 PPIT" 16 16 16 16 16 16 16 16 16 16 16 16 16	2017	MIN	Att.	Yards		Long	TD	No.	Yards			TD
1974   TB*   27   97   3.6   26   1   5   72   14.4   36     1971   DET*   13   66   5.1   1   1   8   8.0   8     1973   ECHI   INJURED/RESERVE   INJURED/RESERVE   INJURED/RESERVE     1973   ECHI   INJURED/RESERVE   INJURED/RESERVE     1974   LAR   INJURED/RESERVE   INJURED/RESERVE     1979   LAR   INJURED/RESERVE   INJURED/RESERVE     1979   LAR   INJURED/RESERVE   INJURED/RESERVE     1979   LAR   INJURED/RESERVE   INJURED/RESERVE     1971   LAR   INJURED/RESERVE   INJURED/RESERVE     1972   ECH   INJURED/RESERVE   INJURED/RESERVE     1973   SF*   16   40   2.5   15   0   6   55   9.2   17     1974   SF*   16   40   2.5   15   0   6   55   9.2   17     1974   SF*   16   40   2.5   15   0   6   55   9.2   17     1974   SF*   16   40   2.5   15   0   6   55   9.2   17     1975   SF*   16   40   2.5   15   0   6   55   9.2   17     1974   SF*   16   40   2.5   15   0   6   55   9.2   17     1975   SF*   16   40   2.5   15   0   6   55   9.2   17     1976   PHI   INACTIVE   INACTIVE     1977   PHI   INACTIVE   INACTIVE     1977   PHI   INACTIVE   INACTIVE     1978   RATION   RAT	9/11	NO*	22				0					0
10  DET*   13   66   5.1   10   1   8   8.0   8   8   10  19  9   6   10  10  15   68   10  10  15   68   10  10  15   68   10  10  15   68   10  10  15   68   10  10  15   68   10  10  15   68   10  10  15   68   10  10  10  10  10  10  10  10  10  1	9/17	@ PIT*	12	64	5.3	25	0	2	0	0.0	1	0
INJURED/RESERVE   INJURED/RE	9/24											0
INJURED/RESERVE			13	66	5.1	10			8	8.0	8	0
10 222												
11/19							, .					
	11/19											
	11/23						, .					
	12/3											
	12/10	@ CAR										
Carrell	12/17	CIN					INJURED/	RESERVE				
RUSHING   RECEIVING   RECEIV	12/23						INJURED/	RESERVE				
RUSHING   RUSHING   RECEIVING   RECEIVING	12/31											
	GP/GS:	4/4	74	354	4.8	33	2	11	90	8.2	36	0
9/9   SF*   16   40   2.5   15   0   6   55   9.2   17   19   9/123   BUF   INACTIVE   INACTIVE   10/14   ARI   INACTIVE   10/14   ARI   INACTIVE   10/14   DET   10   89   8.9   70   0   4   4   20   6   17   11/14   DET   10   89   8.9   70   0   3   -2   -0.7   5   11/15   EB*   10   29   2.9   9   0   3   -2   -0.7   5   11/16   EB*   10   29   2.9   9   0   3   -2   -0.7   5   11/17   EB*   136   7.2   26   2   1   77   26   11/18   EB*   13   55   4.2   13   0   5   28   5.6   17   11/19   EB*   136   7.2   26   2   1   77   72   11/10   EB*   10   39   3.5   10   0   4   21   5.3   12   11/10   EB*   10   133   615   4.6   70   2   40   305   7.6   27   11/16   MIN					RUSHING					RECEIVING		
9/16 @ GB* 10 38 3.8 9 0 3 52 17.3 24 9/23 BUF	2018		Att.							Avg.		TD
Section   Sect	9/9											0
9/27 @ LAR* 10 20 2.0 9 0 0 0 0 0.0 0 0 0 0 0 0 0 0 0 0 0 0	9/16		10	38	3.8	9			52	17.3	24	0
10/74												
10/14   ARI			10	20	2.0	9			0	0.0	0	0
10/21												
11/14   DET   10   89   8.9   70   0   4   4   20   6   11/18   © CHI*   9   12   1.3   7   0   3   -2   -0.7   5   11/18   © CHI*   9   12   1.3   7   0   3   -2   -0.7   5   11/18   © CB*   10   29   2.9   9   0   3   47   15.7   26t   12/2   © NE*   9   84   9.3   32   0   8   22   2.8   5   12/10   © SEA*   13   55   4.2   13   0   5   28   5.6   17   12/16   MIA*   19   136   7.2   26   2   1   27   27.0   27   12/16   MIA*   19   136   7.2   26   2   1   27   27.0   27   12/23   © DET*   16   73   4.6   18   0   3   35   11.7   20   12/23   © DET*   11   39   3.5   10   0   4   21   5.3   12   0   0   0   0   0   0   0   0   0												
11/18	11/4		10	89	8.9	70			4	20	6	0
12/2	11/18											0
	11/25	GB*	10	29	2.9	9	0	3	47	15.7	26t	1
12/16	12/2	@ NE*	9	84	9.3	32	0	8	22	2.8	5	0
12/23	12/10											1
12/30	12/16											0
RUSHING   RECEIVING   RECEIV	12/23											0
RUSHING   RECEIVING   RUSHING   RECEIVING   RECEIVIN												0
No.   Yards   Avg.   Long   TD   No.   No.   Yards   Avg.   Long   TD   No.   No.   Yards   Avg.   Long   TD   No.   N	GP/GS:	11/10	133	615	4.6	70	2	40	305	7.6	27	2
9/8 ATL* 21 111 5.3 22 2 2 9 4.5 8 9/15 @GB* 20 154 7.7 75t 1 3 37 12.3 13 9/22 OAK* 16 110 6.9 25 1 4 33 8.3 18 9/22 OAK* 16 110 6.9 25 1 4 33 8.3 18 9/29 @CHI* 14 35 2.5 9 1 6 35 5.8 13 10/6 @NYG* 21 132 6.3 41 0 6 86 14.3 24 10/13 PHI* 16 41 2.6 14 1 2 13 6.5 11 10/20 @DET* 25 142 5.5 23 2 1 7 7.0 7 10/24 WAS* 23 98 4.3 11 1 5 73 14.6 31 11/13 @KC* 21 71 3.4 12 0 4 45 11.3 22 11/10 @DAL* 26 97 3.7 23 1 7 86 12.3 30 11/17 DEN* 11 26 2.4 5 1 5 31 6.2 21 11/10 @DAL* 26 97 3.2 9 1 3 35 11.7 15 12/2 @SEA* 9 29 3.2 9 1 3 35 11.7 15 12/2 @SEA* 9 27 3.0 8 0 3 16 5.3 11 12/23 GB 1NACTIVE 1DP/GS: 14/14 250 1,135 4.5 75t 13 53 519 9.8 31  PRECEIVING 11/5/20 @NO* 28 94 3.4 22 2 3 36 12.0 19 11/11/120 @SF* 9 18 2.0 6 0 6 8 1.3 4					RUSHING					RECEIVING		
9/15 @ GB* 20 154 7.7 75t 1 3 37 12.3 13 9/122 OAK* 16 110 6.9 25 1 4 33 8.3 18 9/122 OAK* 16 110 6.9 25 1 4 33 8.3 18 9/129 @ CHI* 14 35 2.5 9 1 6 35 5.8 13 9/10/6 @ NYG* 21 132 6.3 41 0 6 86 14.3 24 9/10/13 PHI* 16 41 2.6 14 1 2 13 6.5 11 9/10/20 @ DET* 25 142 5.5 23 2 1 7 7.0 7 9/10/24 WAS* 23 98 4.3 11 1 5 73 14.6 31 9/11/3 @ KC* 21 71 3.4 12 0 4 45 11.3 22 9/11/10 @ DAL* 26 97 3.7 23 1 7 86 12.3 30 9/11/17 DEN* 11 26 2.4 5 1 5 31 6.2 21 9/11/17 DEN* 11 26 2.4 5 1 5 31 6.2 21 9/11/17 DEN* 11 26 2.4 5 1 5 31 6.2 21 9/11/17 DEN* 18 62 3.4 9 1 3 35 11.7 15 9/11/20 @ DET* 18 62 3.4 9 1 2 13 6.5 10 9/11/21 GB/CF* 18 62 3.4 9 1 2 13 6.5 10 9/11/21 GB/CF* 18 62 3.4 9 1 2 13 6.5 10 9/11/21 GB/CF* 18 62 3.4 9 1 2 13 6.5 10 9/11/21 GB/CF* 18 62 3.4 9 1 2 13 6.5 10 9/11/21 GB/CF* 18 62 3.4 9 1 2 13 6.5 10 9/11/21 GB/CF* 18 62 3.4 9 1 2 13 6.5 10 9/11/21 GB/CF* 18 62 3.4 9 1 2 13 6.5 10 9/11/21 GB/CF* 18 62 3.4 9 1 2 13 6.5 10 9/11/21 GB/CF* 18 62 3.4 9 1 2 13 6.5 10 9/11/21 GB/CF* 18 62 3.4 9 1 2 13 6.5 10 9/11/21 GB/CF* 18 62 3.4 9 1 2 3 36 6.5 10 9/11/21 GB/CF* 18 62 3.4 9 3 1 6 5.3 11 9/11/21 GB/CF* 18 62 3.4 9 3 1 6 5.3 11 9/11/21 GB/CF* 18 62 3.4 9 3 1 6 5.3 11 9/11/21 GB/CF* 18 62 3.4 9 3 1 6 5.3 11 9/11/21 GB/CF* 18 62 3.4 9 3 3 5 5 5 5 5 5 5 5 5 5 5 5 5 5 5 5 5	2019											TD
9/22 OAK* 16 110 6.9 25 1 4 33 8.3 18 9/29 @ CHI* 14 35 2.5 9 1 6 35 5.8 13 10/6 @ NYC* 21 132 6.3 41 0 6 86 14.3 24 10/10/13 PHI* 16 41 2.6 14 1 2 13 6.5 11 10/10/20 @ DET* 25 142 5.5 23 2 1 7 7.0 7 10/24 WAS* 23 98 4.3 11 1 5 73 14.6 31 11/3 @ KC* 21 71 3.4 12 0 4 45 11.3 22 11/10 @ DAL* 26 97 3.7 23 1 7 86 12.3 30 11/10/10 @ DAL* 26 97 3.7 23 1 7 86 12.3 30 11/10/10 @ DAL* 26 97 3.7 23 1 7 86 12.3 30 11/10/10 DEN* 11 26 2.4 5 1 5 31 6.2 21 11/20 @ SEA* 9 29 3.2 9 1 3 35 11.7 15 12/2 @ SEA* 9 29 3.2 9 1 3 35 11.7 15 12/2 @ SEA* 9 29 3.2 9 1 3 6.5 10 12/15 @ LAC* 9 27 3.0 8 0 3 16 5.3 11 11/2/3 GB INACTIVE INACTIVE GP/GS: 14/14 250 1,135 4.5 75t 13 53 519 9.8 31 11/2/29 CHI GP/GS: 14/14 250 1,135 4.5 75t 13 53 519 9.8 31 11/1/20 @ NO* 28 94 3.4 22 2 3 36 12.0 19 17/11/20 @ SF* 9 18 2.0 6 0 6 8 1.3 4	9/8											0
9/29 @ CHI* 14 35 2.5 9 1 6 35 5.8 13 10/6 @ NYC* 21 132 6.3 41 0 6 86 14.3 24 10/13 PHI* 16 41 2.6 14 1 2 13 6.5 11 10/20 @ DET* 25 142 5.5 23 2 1 7 7.0 7 10/24 WAS* 23 98 4.3 11 1 5 73 14.6 31 11/3 @ KC* 21 71 3.4 12 0 4 45 11.3 22 11/10 @ DAL* 26 97 3.7 23 1 7 86 12.3 30 11/17 DEN* 11 26 2.4 5 1 5 31 6.2 21 11/10 @ DAL* 26 97 3.2 9 1 5 31 6.2 21 12/2 @ SEA* 9 29 3.2 9 1 3 35 11.7 15 12/2 @ SEA* 9 29 3.2 9 1 3 35 11.7 15 12/28 DET* 18 62 3.4 9 1 2 13 6.5 10 12/28 DET* 18 62 3.4 9 1 2 13 6.5 10 12/28 DET* 18 62 3.4 9 1 2 13 6.5 10 12/28 DET* 18 62 3.4 9 1 2 13 6.5 10 12/28 DET* 18 62 3.4 9 1 2 13 6.5 10 12/29 GH INACTIVE INACTIVE INACTIVE INACTIVE INACTIVE INACTIVE INACTIVE INACTIVE INACTIVE GROUP COURS INACTIVE COURS INACTI	9/15											0
10/6 @ NYG* 21 132 6.3 41 0 6 86 14.3 24 10/13 PHI* 16 41 2.6 14 1 2 13 6.5 11 10/10/20 @ DET* 25 142 5.5 23 2 1 7 7.0 7 7.0 7 10/24 WAS* 23 98 4.3 11 1 5 73 14.6 31 11/13 @ KC* 21 71 3.4 12 0 4 45 11.3 22 11/10 @ DAL* 26 97 3.7 23 1 7 86 12.3 30 11/17 DEN* 11 26 2.4 5 1 5 31 6.2 21 11/10 @ DAL* 26 97 3.2 9 1 3 35 11.7 15 12/2 @ SEA* 9 29 3.2 9 1 3 35 11.7 15 12/2 @ SEA* 9 27 3.0 8 0 3 16 5.3 11 12/28 DET* 18 62 3.4 9 1 2 13 6.5 10 12/28 GB INACTIVE 12/23 GB INACTIVE 12/29 CHI STOPPLYOFFS RUSHING RECEIVING 11/5/20 @ NO* 28 94 3.4 22 2 3 36 12.0 19 18 17/11/20 @ SF* 9 18 2.0 6 0 6 8 1.3 4												0
10/13												0
10/20 @ DET* 25 142 5.5 23 2 1 7 7.0 7 10/24 WAS* 23 98 4.3 11 1 5 73 14.6 31 11/3 @ KC* 21 71 3.4 12 0 4 45 11.3 22 11/10 @ DAL* 26 97 3.7 23 1 7 86 12.3 30 11/10 @ DAL* 26 97 3.7 23 1 7 86 12.3 30 11/10 DEN* 11 26 2.4 5 1 5 31 6.2 21 11/20 @ SEA* 9 29 3.2 9 1 3 35 11.7 15 12/20 @ SEA* 9 29 3.2 9 1 3 6.5 10 12/15 @ LAC* 9 27 3.0 8 0 3 16 5.3 11 12/23 GB INACTIVE 12/23 GB INACTIVE 12/29 CHI 12/20 GB INACTIVE 10/279 CHI 10/279 CHI 10/279 CHI 10/279 CHI 10/279 CHI 11/270 @ NO* 28 94 3.4 22 2 3 36 12.0 19 11/11/20 @ SF* 9 18 2.0 6 0 6 8 1.3 4												0
10/24   WAS*   23   98   4.3   11   1   5   73   14.6   31   11/3   @ KC*   21   71   3.4   12   0   4   45   11.3   22   11/10   @ DAL*   26   97   3.7   23   1   7   86   12.3   30   11/17   DEN*   11   26   2.4   5   1   5   31   6.2   21   11/17   15   12/2   @ SEA*   9   29   3.2   9   1   3   35   11.7   15   12/8   DET*   18   62   3.4   9   1   2   13   6.5   10   12/15   @ LAC*   9   27   3.0   8   0   3   16   5.3   11   12/23   GB   INACTIVE   10/2/23   GB   INACTIVE   10/2/29   CHI   CONTRACTIVE												0
11/3	10/24											0
11/10 @ DAL* 26 97 3.7 23 1 7 86 12.3 30 11/17 DEN* 11 26 2.4 5 1 5 31 6.2 21 12/2 @ SEA* 9 29 3.2 9 1 3 35 11.7 15 12/8 DET* 18 62 3.4 9 1 2 13 6.5 10 12/15 @ LAC* 9 27 3.0 8 0 3 16 5.3 11 12/23 GB INACTIVE INACTIVE INACTIVE OFF OF STATE OF STAT	11/3											0
11/17 DEN* 11 26 2.4 5 1 5 31 6.2 21 12/2 @ SEA* 9 29 3.2 9 1 3 35 11.7 15 12/2 @ SEA* 9 29 3.2 9 1 3 35 11.7 15 12/2 @ SEA* 9 27 3.0 8 0 3 16 5.3 11 12/2/3 GB INACTIVE 12/29 CHI INACTIVE 12/29 CHI CP/GS: 14/14 250 1,135 4.5 75t 13 53 519 9.8 31 12/2019 PLAYOFFS RUSHING RECEIVING 11/5/20 @ NO* 28 94 3.4 22 2 3 36 12.0 19 17/11/20 @ SF* 9 18 2.0 6 0 6 8 1.3 4	11/10											0
12/8	11/17											0
12/15	12/2	@ SEA*		29	3.2		1		35	11.7	15	0
12/23 GB	12/8											0
INACTIVE     INACTIVE	12/15		9	27	3.0	8			16	5.3	11	0
GP/GS: 14/14	12/23											
2019 PLAYOFFS         RUSHING         RECEIVING           1/5/20         @ NO*         28         94         3.4         22         2         3         36         12.0         19         1/11/20         1/11/20         @ SF*         9         18         2.0         6         0         6         8         1.3         4         1/11/20	12/29											
1/5/20 @ NO* 28 94 3.4 22 2 3 36 12.0 19 1/11/20 @ SF* 9 18 2.0 6 0 6 8 1.3 4	GP/GS: '	14/14	250	1,135	4.5	75t	13	53	519	9.8	31	0
1/11/20 @ SF* 9 18 2.0 6 0 6 8 1.3 4	2019 PL	AYOFFS	_		RUSHING					RECEIVING		
	1/5/20		28	94	3.4	22	2	3	36	12.0	19	0
GP/GS: 2/2 37 112 3.0 28 2 9 44 4.9 19	1/11/20											0
	GP/GS:	2/2	37	112	3.0	28	2	9	44	4.9	19	0

				RUSHING					RECEIVING		
2020	MIN	Att.	Yards	Avg.	Long	TD	No.	Yards	Avg.	Long	TD
9/13	GB*	12	50	4.2	12	2	1	-2	-2.0	-2	0
9/20	@ IND*	14	63	4.5	16	1	2	8	4.0	6	0
9/27	TEN*	22	181	8.2	39t	1	2	18	9.0	15	0
10/4	@ H0U*	27	130	4.8	15	2	2	16	8.0	11	0
10/11	@ SEA*	17	65	3.8	10	1	5	24	4.8	10	0
10/18	ATL					INA	TIVE				
11/1	@ GB*	30	163	5.4	37	3	2	63	31.5	50t	1
11/8	DET*	22	206	9.4	70t	2	2	46	23.0	29	0
11/16	@ CHI*	30	96	3.2	14	0	4	16	4.0	9	0
11/22	DAL*	27	115	4.3	16	1	5	45	9.0	26	0
11/29	CAR*	18	61	3.4	14	0	4	21	5.3	12	0
12/6	JAX*	32	120	3.8	12	0	6	59	9.8	20	0
12/13	@ TB*	22	102	4.6	14	1	2	8	4.0	5	0
12/20	CHI*	24	132	5.5	20	1	5	27	5.4	13	0
12/25	@ NO*	15	73	4.9	15t	1	2	12	6.0	8	0
1/3	@ DET					INA	TIVE				
GP/GS: 1	14/14	312	1,557	5.0	70t	16	44	361	8.2	50t	1

				RUSHING				I	RECEIVING		
2021	MIN	Att.	Yards	Avg.	Long	TD	No.	Yards	Avg.	Long	TD
9/12	@ CIN*	20	61	3.1	17	1	6	43	7.2	9	0
9/19	@ ARZ*	22	131	6.0	16	0	2	17	8.5	14	0
9/26	SEA					INAC	TIVE				
10/3	CLE*	9	34	3.8	13	0	2	10	5.0	6	0
10/10	DET					INAC	TIVE				
10/17	@ CAR*	29	140	4.8	23	1	2	3	1.5	9	0
10/31	DAL*	18	78	4.3	19	0	0	0	0.0	0	0
11/7	@ BAL*	17	110	6.5	66	0	3	12	4.0	6	0
11/14	@ LAC*	24	94	3.9	12	1	3	13	4.3	15	0
11/21	GB*	22	86	3.9	13	1	3	29	9.7	19	0
11/28	@ SF*	10	39	3.9	30	0	6	64	10.7	24	0
12/5	@ DET					INAC	TIVE				
12/9	PIT*	27	205	7.8	30	2	1	17	17.0	17	0
12/20	@ CHI*	28	89	3.2	10	0	2	2	1.0	2	0
12/26	LAR					RESERVE	/COVID-19				
1/2/22	@ GB*	9	13	1.4	6	0	3	0	0.0	1	0
1/9/22	CHI*	14	79	5.6	29	0	1	3	3.0	3	0
GP/GS: 13	3/13	249	1,159	4.7	66	6	34	223	6.6	24	0

# **DALVIN DELIVERING**

In only 14 games in 2020, Dalvin Cook notched the 2nd-most rushing TDs in team history and 2nd-most scrimmage yards by a Viking.

# VIKINGS RUSHING TOUCHDOWNS IN A SEASON

PLAYER, SEASON	. RUSHING TDS
Adrian Peterson, 2009	18
Dalvin Cook, 2020	16
Dalvin Cook, 2019	13
Terry Allen, 1992	13
Chuck Foreman, 1976	13
Chuck Foreman, 1975	13

VIKINGS SCRIMMAGE YARDS IN A SEASON	
PLAYER, SEASON	SCRIMMAGE YARDS
Adrian Peterson, 2012	2,314
Dalvin Cook, 2020	1,918
Adrian Peterson, 2008	1,885
Robert Smith, 2000	1,869
Adrian Peterson, 2009	1,819
Chuck Foreman, 1975	1,761
Ted Brown, 1981	1,757
Chuck Foreman, 1976	1,722
Adrian Peterson, 2015	1,707
Terry Allen, 1992	1,679
Dalvin Cook, 2019	1,654

# **FOUR SCORES**

Dalvin Cook matched a Vikings record at Green Bay (11/1/20) when he scored four TDs in a game, a feat only accomplished twice before and one that had not happened since 1979. Cook's three rushing TDs in the game also tied a Vikings single-game record and set his career high. Cook tied a team record with a rushing TD in seven straight games, the opening seven games of the season and scored 16 rushing TDs on the season, second best in a season.

# VIKINGS TOUCHDOWNS IN A GAME

•
,

# VIKINGS CONSECUTIVE GAMES WITH A RUSHING TD

PLAYER, SEASONGAMES	
Moe Williams, 20027	
Dalvin Cook, 20207	
Bill Brown, 1968 6	
Adrian Peterson, 2011 6	
Tommy Mason, 19655	
	Moe Williams, 2002       7         Dalvin Cook, 2020       7         Bill Brown, 1968       6         Adrian Peterson, 2011       6

COOK'S TOUCHDOWNS *playoffs GAMEPLAY
vs. Tampa Bav. 9/24/17
vs. Detroit, 10/1/175 rush vs. Green Bay, 11/25/1826 catch from Cousins
at Seattle, 12/10/18 6 catch from Cousins
vs. Miami, 12/16/18
vs. Atlanta, 9/8/1919 rush, 7 rush
at Green Bay, 9/15/1975 rush
vs. Oakland, 9/22/191 rush
at Chicago, 9/29/192 rush
vs. Philadelphia, 10/13/191 rush
at Detroit, 10/20/198 rush, 4 rush
vs. Washington, 10/24/19 4 rush
at Dallas, 11/10/192 rush
vs. Denver, 11/17/193 rush
at Seattle, 12/2/192 rush
vs. Detroit, 12/8/193 rush
at New Orleans, 1/5/20* 5 rush, 1 rush
vs. Green Bay, 9/13/201 rush, 3 rush
at Indianapolis, 9/20/203 rush
vs. Tennessee, 9/27/2039 rush
at Houston, 10/4/20 5 rush, 7 rush
at Seattle, 10/11/20 8 rush
at Green Bay, 11/1/2021 rush, 1 rush, 1 rush, 50 catch from Cousins
vs. Detroit, 11/8/205 rush, 70 rush
vs. Dallas, 11/22/201 rush
at Tampa Bay, 12/13/201 rush
vs. Chicago, 12/20/201 rush
at New Orleans, 12/25/2015 rush
at Cincinnati, 9/12/21 1 rush
at Carolina, 10/17/2116 rush
at L.A. Chargers, 11/14/21 1 rush
vs. Green Bay, 11/21/211 rush
vs. Pittsburgh, 12/9/2129 rush, 7 rush
Total

COOK'S 100-YARD RUSHING GAMES (19)	
GAME	
vs. New Orleans, 9/11/17	22/127/0
vs. Miami, 12/16/18	19/136/2
vs. Atlanta, 9/8/19	21/111/2
at Green Bay, 9/15/19	20/154/1
vs. Oakland, 9/22/19	16/110/1
at New York Giants, 10/6/19	21/132/0
at Detroit, 10/20/19	25/142/2
vs. Tennessee, 9/27/20	22/181/1
at Houston, 10/4/20	27/130/2
at Green Bay, 11/1/20	30/162/3
vs. Detroit, 11/8/20	
vs. Chicago, 11/22/20	
vs. Jacksonville, 12/6/20	
at Tampa Bay, 12/13/20	
vs. Chicago, 12/20/20	
at Arizona, 9/19/21	22/131/0
at Carolina, 10/17/21	29/140/1
at Baltimore, 11/7/21	
vs. Pittsburgh, 12/9/21	

COOK'S 200-YARD RUSHING GAMES (2)	
GAME	Att/Yds/TD
vs. Detroit, 11/8/20	22/206/2
vs. Pittsburgh, 12/9/21	27/205/2

COOK'S 2-POINT CONVERSIONS (4)	
GAME	Quarter/Play
vs. Green Bay, 9/13/20	4/rush up the middle
vs. Green Bay, 9/13/20	4/rush up the middle
at Indianapolis, 9/20/20	4/rush up the middle
vs. Green Bay, 11/21/21	4/rush left



# KIRK COUSINS



**POSITION:** Quarterback **HEIGHT/WEIGHT:** 6-3/205

DOB: 8-19-88

HOMETOWN: Holland, Michigan

COLLEGE: Michigan State

ACQUIRED: FA '18
NFL SEASON: 11
VIKINGS SEASON: 5

**2021 GP/GS**16/16

Career **GP/GS**125/120 (63/63 - Min, 62/57 - WAS)

Playoffs GP/GS

# OFF THE FIELD

- Married his wife, Julie, in the 2014 offseason. The couple welcomed their first child, Cooper, in the fall of 2017 and their second, Turner, in the spring of 2019.
- · Father, Don, is a minister and his mother, MaryAnn, is a flight attendant.
- Brother, Kyle, lettered four times as a pitcher at Calvin College in Grand Rapids, Michigan.
- Published his first book, Game Changers: Faith, Football, & Finding Your Way, in 2013.
- · Graduated from Michigan State with 3.68 GPA in kinesiology.
- · A frequent guest speaker at churches around the country.
- Surprised 50 children from People Serving People, the region's largest homeless shelter, with a Halloween party in 2019, buying the kids costumes before ending the night at TCO Performance Center.
- Together with Sleep Number, surprised Minnesota student athletes selected as the Vikings 2019 Community Captains.
- Supported Urban Homeworks, a nonprofit that builds affordable housing in urban areas, through the 2018 My Cause My Cleats campaign.
- · Held a summer youth football camp in Holland, Michigan, (2013-19) and held his first in Minnesota in June 2019.
- In October of 2018 launched the Julie and Kirk Cousins Foundation, which aims to inspire generosity in others and make famous the generous heart of God.
- Partnered with Hy-Vee on a cereal, Cousins CinnaMinn Snaps, in 2020 with all proceeds to benefit the Boys & Girls Clubs of the Twin Cities.
- · Has his own website, KirkCousins.org.

#### TRANSACTIONS

- . Selected by Washington in the fourth round (No. 102 overall) in the 2012 NFL Draft on 4/28/12.
- Was assigned the transition tag by Washington on 3/1/16.
- Signed a one-year deal with Washington on 3/3/16.
- Assigned the franchise tag by Washington on 2/28/17.
- Signed a one-year deal with Washington on 3/13/17.
- · Signed a three-year deal with the Minnesota Vikings on 3/15/18
- · Signed a two-year extension with the Minnesota Vikings on 3/16/20.
- Signed a one-year extension with the Vikings on 3/13/22.

# **CAREER NOTES**

#### Honors

- Six-time NFC Offensive Player of the Week 2015 Week 7 vs. Tampa Bay (10/25), 2015 Week 10 vs. New Orleans (11/15), 2016 Week 11 vs. Green Bay (11/20), 2017 Week 3 vs. Oakland (9/24), 2020 Week 12 vs. Carolina (11/29) and Week 17 at Detroit (1/3).
- Earned NFC Offensive Player of the Month honors for October 2019, November 2016 and for December 2015.
- Voted FedEx Air Player of the Week three times vs. Green Bay (11/20/16), at Philadelphia (9/21/14) and vs. Philadelphia (10/13/19).
- · Pro Bowl selection after the 2016, 2019 and 2021 seasons.
- · Named 2019 Vikings Offensive MVP as part of the team awards during the annual MN Football Honors program.
- · Named the 2015 PFWA Co-Most Improved Player of the Year.
- · Named two-time captain for Washington (2016-17) and a Vikings team captain each season since 2018.
- Won Pepsi NFL Rookie of the Week in his first career start at Cleveland (12/16/12).

- Finished fourth in the NFL with a 103.1 passer rating and earned his third career Pro Bowl trip.
- Threw 33 TD passes, the second most of his career, trailing only 2020's total of 35.
- Trailed only Packers QB and 2021 NFL MVP Aaron Rodgers for the best pass TD/INT ratio.
- Placed on Reserve/COVID-19 on 12/31.
- Led his third game-winning drive and recorded his fourth game with at least three passing TDs and 0 INTs vs. Green Bay (11/21).
- Had back-to-back games leading winning drives vs. Detroit (10/10) and at Carolina (10/17), his 18th and 19th career game-winning drives (including playoffs).
- Threw his first interception in 224 pass attempts in Week 4 vs. Cleveland (10/3), breaking his own team record for consecutive pass attempts without an INT.
- In Week 3 vs. Seattle (9/26), led the Vikings to their first win vs. Seattle in the last eight contests with 323 passing yards, 3 passing TDs and 0 INTs on 30-of-38 passing (128.4 passer rating).
- Threw for three TDs, all in the first half, 244 passing yards and recorded a career-long 29-yard run at Arizona (9/19). Started his
  fourth straight opener for the Vikings, the first QB to do so with the team since Daunte Culpepper from 2002-05.
- Had his third career game with at least 350 passing yards with two or more TDs and 0 INTs while with the Vikings during Week 1
  at Cincinnati (9/12).
- His 36 completions at Cincinnati are tied for his seond-most as a member of the Vikings 40 vs. Buffalo (9/23/18), 36 at Los Angeles Rams (9/27/18).

#### 2020 - Minnesota Vikings

- Earned a pair of NFC Offensive Player of the Week awards, vs. Carolina (11/29) and at Detroit (1/3), his first time with the honors
  as a Viking.
- Posted 105.0 passer rating, the second-best of his career behind 107.4 in 2019, and the only time in Vikings history a QB had consecutive 100+ passer rating seasons.
- · Started all 16 games and threw every pass for the club.
- Ranks second in team history with 35 TD passes in a season and set a franchise-record eight games of three-plus passing TDs.
- · Vikings offense scored 55 TDs, the second-best mark in team history behind the 1998 team (58).
- Helped rookie WR Justin Jefferson set Vikings rookie record for catches (88) and receiving yards (1,400); the yardage mark is the
  most in the NFL by a rookie since the merger and he had seven games of 100+ yards, matching a post-merger NFL record.
- · Vikings were No. 4 in total offense in 2020, a 12-spot jump from 2019 and the highest rank by the Vikings since 2004.
- In his 100th career game, went 11 of 14 for 160 yards and a TD in upset win at Green Bay (11/1), 28-22.
- Completed 25 of 36 passes for 292 yards and two TDs at Chicago (11/16) to earn his first career MNF win. Became the fifth QB in the
  NFL since 1970 to complete 2,250 or more passes in 102 career games or fewer (according to Sportradar).
- Led his 16th regular-season comeback win vs. Carolina (11/29) as he went 34 of 45 for 307 yards, three TDs and a 115.7 rating, throwing the winning TD in to Chad Beebe with 46 seconds left in the game. Earned first NFC Offensive Player of the Week honors for the first time as a Viking.
- With three TD performance vs. Jacksonville (12/6), Cousins tied as the second-fastest QB in team history to throw 25+ TDs in a season, doing so in 12 games.
- · Ran for career-high 41 yards vs. Tampa Bay (12/13).
- Earned NFC Offensive Player of the Week honors at Detroit (1/3) as he went 28 of 40 for 405 yards, three TDs, 0 INTs and a 127.6
  passer rating with a rushing TD.

#### 2019 - Minnesota Vikings

- Started 15 games in 2019, completing 307 of 444 (69.1%) passes for 3,603 yards, 26 TDs and a career-low six INTs. His 107.4 passer rating in 2019 marked a personal best and established the second-best single season mark in Vikings history.
- Named to his second career Pro Bowl following the 2019 season.
- Went eight of 10 for 98 yards and one TD, good for a 140.8 passer rating vs. Atlanta (9/8). Also added six rushes for four yards and one TD, the 15th rushing TD of his career.
- · Made his 75th career start at Green Bay (9/15).
- Was 22 of 27 for 306 yards and two TDs at the NY Giants (10/6).
- Vs. Philadelphia (10/13), tied his career high for single game passing TDs with four. Became the first Vikings QB since Brett Favre
  (vs. Baltimore, 10/18/09) to throw two passes of 50+ yards in the same game by throwing a 62-yard TD pass and a 51-yard TD pass, both to Stefon Diggs. Also became the first Viking in franchise history to have consecutive games with 300+ passing yards and a passer rating of 138.4 or higher.
- Went 24 of 34 for 337 yards and four TDs with zero INTs and a season-high 141.4 passer rating at Detroit (10/20), becoming the
  first QB in NFL history to have at least 300 passing yards and a passer rating of 130.0 or higher in three consecutive games. Also
  became the first Vikings QB to have consecutive games with four passing TDs and 300+ passing yards since Daunte Culpepper did
  so in Weeks 5-6 of the 2004 season.
- In his first game against the team that drafted him, went 23 of 26 for 285 yards and a 112.3 passer rating vs. Washington (10/24).
   His 88.5 completion percentage set a new single-game franchise record.
- · Awarded NFC Offensive Player of the Month for October.
- Threw three passing TDs at Kansas City (11/3), marking 45 total TDs thrown as a Viking and moving past Brett Favre (44) for eighth
  most in franchise history.
- Went 23 of 32 for 220 yards, two TDs and a passer rating of 111.5 on Sunday Night Football at Dallas (11/10), marking his fourth
  consecutive game without a turnover.
- Led Minnesota back from a 20-0 halftime deficit vs. Denver (11/17) to win 27-23, tying the franchise's fourth-largest comeback. Also
  completed his 2,000th career pass, becoming the third-fastest player in NFL history to hit the mark (89 games).
- Threw a 58-yard TD pass to Laquon Treadwell at Seattle (12/2), his fifth TD pass of 40+ yards of the season. Snapped a streak of 201 consecutive pass attempts without an INT dating back to Week 5 vs. Philadelphia.
- Completed passes to eleven different players vs. Detroit (12/8), including C Garrett Bradbury on a tipped pass.
- Did not see game action vs. Chicago (12/29), breaking a 79-game start streak.
- Earned his first career postseason victory in the overtime Wild Card win over New Orleans (1/5/20), becoming the eighth QB in franchise history to win his first start in the playoffs. Finished the game 19 of 31 for 242 yards, one TD and a 96.4 passer rating.
- Finished 21 of 29 for 172 yards, one TD and one INT in the Divisional game at San Francisco (1/11/20).

- Started all 16 games and played every offensive snap in his debut season with the Vikings, completing 425 of 606 passes for 4,298 yards, 30 passing TDs, and 10 INTs.
- His 425 completions on the year set a new Vikings record. His 70.1% completion rate was the second-highest mark in the NFL in 2018, second-highest mark in franchise history and the 10th-highest mark in NFL history.
- Became the first QB in NFL history to throw for at least 4,000 yards, 30 TDs, a 70.0% completion rate and 10 or fewer INTs in a single season.
- Made his first start as a Minnesota Viking against San Francisco (9/9), completing 20-of-36 passes for 244 yards and two TDs while adding 26 yards on the ground. Threw his 100th career TD and first as a Viking, a 22-yard pass down the left sideline to WR Stefon Diges in the 2nd quarter.
- Completed 35 of 48 passes for 425 yards and four TDs and one INT at Green Bay (9/16), earning a 118.8 passer rating. Capped an 8-play, 75-yard, 4th-quarter TD drive with a 2-point conversion throw to Stefon Diggs, forcing overtime and completing a 2nd-half comeback against the Packers.

- · Finished 30-for-37 for 301 yards and one TD (109.6 passer RT) at Philadelphia (10/7) to become the first player in NFL history to complete 30+ passes in four consecutive games. Cousins' 161 completions through five games set a new franchise record.
- Turned in his best game of the season vs. Green Bay (11/25), completing 29-of-38 passes for 342 yards and three TDs for a 129.5 passer rating. Cousins' 3,289 passing yards through Week 12 set a Vikings record for most passing yards through the first 11 games of a season
- · Went 21-for-28 for 253 yards and three TDs at Detroit (12/23), becoming the fourth Vikings QB to throw for 4,000 yards in a singleseason and tying his career high of 29 TDs in a season.

### 2017 - Washington

- Started all 16 games, completing 347 of 540 passes (64.3 percent) for 4,093 yards with 27 TDs and 13 INTs for a passer rating of 93.9.
- Had every pass attempt for Washington, becoming the first player in the team's 86-season history to record every passing attempt for Washington in a season.
- Led Washington in rushing TDs (4) for the second time in his career (5 in 2015), becoming the first Washington OB to lead the team in rushing TDs in multiple seasons since Norm Snead tied for the team lead in 1961 and 1962.
- Became the first player in league history to record at least 4,000 passing yards and four rushing TDs in three consecutive seasons.
- Threw for 240 passing yards vs. Philadelphia (9/10), moving past Billy Kilmer (12,352) for the fifth-most career passing yards in Washington history with the performance. Also matched his career high with 30 rushing yards on four carries.
- Engineered a 10-play, 70-yard TD drive at LA Rams (9/17) that culminated in an 11-yard TD pass for the game-winning score.
- Earned fourth career NFC Offensive Player of the Week honors after completing 25-of-30 passes for 365 yards with three TDs vs. Oakland (9/24).
- Set career high in rushing attempts (7) at Kansas City (10/2).
- Notched a 7-yard TD run vs. San Francisco (10/15) that tied him with Sonny Jurgensen (10) for the second-most career rushing TDs by a Washington OB.
- Trailing 14-10 with 1:34 remaining at Seattle (11/5) helped engineer a 4-play, 70-yard, game-winning TD drive, that featured backto-back completions of 31 and 38 yards.
- Tied his career high with two rushing TDs vs. Minnesota (11/12), passing Sonny Jurgensen (10) for the second-most career rushing TDs by a Washington QB.
- Threw for 322 yards with three TDs for a passer rating of 132.6 at New Orleans (11/19) while starting his 42nd consecutive regularseason game with Washington, passing Mark Rypien (41 from 1990-93) for the second-longest streak by a Washington QB since the 1970 AFL-NFL merger. On his 12th completion at New Orleans, he also surpassed Rypien (1,244) for the fourth-most career completions in team history
- Became the first QB in Washington history to record three consecutive 20-TD seasons after throwing for 251 yards with two TDs, pushing his total to 21 on the season, at Dallas (11/30).
- Threw a TD pass on his first pass attempt of the day vs. Arizona (12/17), doing so on his first individual passing attempt of a game for the second time in his career and first since Sept. 14, 2014 vs. Jacksonville after entering the game in relief.
- With his first of three TD passes of the game vs. Denver (12/24), his 25th of the season, he became the first quarterback in team history to record three 25-TD seasons and also passed Mark Rypien (15,928) for the fourth-most career passing yards in Washington history during the contest.

#### 2016 - Washington

- Finished the year with single-season team records in attempts (606), completions (406) and passing yards (4,917) and matched his team record for 300-yard passing games (seven).
- His 4,917 passing yards ranked third in the NFL and were the 15th-most in a season in NFL history.
- At 307.3 yards per game, he became the first QB in team history to average 300 passing yards per game in a season.
- Earned NFC Offensive Player of the Month honors for November, posting an NFL-high 362.0 yards per game with an 8:0 TD-to-INT ratio in three games. The honor was the second of his career, joining LB Wilber Marshall as the only players in team history to win multiple Player of the Month awards.
- With an INT on his 21st pass attempt vs. Pittsburgh (9/12), snapped a streak of 252 consecutive regular-season pass attempts at FedEx Field without an INT, dating back to Week 1 of the 2015 season. The streak - which extended to 298 consecutive attempts when including postseason play - was the longest streak of consecutive home pass attempts without an INT in team history. It also ended the streak of consecutive games with a TD pass at 17, including postseason play, the second-longest in team history (23. Sonny Jurgensen).
- · Completed 28-of-46 passes vs. Dallas (9/18), snapping a streak of nine consecutive regular-season games with a completion percentage of 65.0% or better, dating back to 2015, tied for the second-longest in the NFL since 1960, trailing only Joe Montana (10 in 1989).
- Completed 38-of-56 passes for 458 yards with two TDs and one INT in a tie against Cincinnati (10/30) in London. His 38 completions set a then team record, surpassing the previous mark of 33 set by Cousins (vs. Tampa Bay, 10/25/15) and Jason Campbell (at Dallas, 11/18/07). His career-high 458 passing yards were the second-most in a single game in team history, trailing only Brad Johnson's 471-yard performance at San Francisco (12/26/99).
- Completed 21 of 30 passes for 375 yards and tied his season high with three TD passes in a win vs. Green Bay (11/20), earning NFC Offensive Player of the Week and FedEx Air Player of the Week honors.
- Completed 41-of-53 passes for 449 yards with three TDs on Thanksgiving Day at Dallas (11/24), breaking his own single-game team record with the 41 completions and also tying Mark Brunell's team record for most pass attempts in a game without an INT. Also claimed sole possession of the most career 400-yard passing games in team history with his third career 400-yard effort, passing Sonny Jurgensen and Mark Rypien (two each). The only player in team history to record multiple 400-yard passing games in a
- Threw 36 consecutive pass attempts without an INT until his 37th and final attempt of the game at Arizona (12/4), snapping a streak of 187 consecutive pass attempts without an INT, dating back to Week 8 vs. Cincinnati in London, the second-longest streak in Commanders history.

- Eclipsed 4,000 yards on the season with 234 passing yards at Philadelphia (12/11), becoming the 1st player in team history with multiple 4,000-yard passing seasons (2015 and 2016).
- Set career highs in rushing yards (30) and rushing TDs (2) in a win at Chicago (12/24). Also threw a TD pass in his 18th consecutive road game, tying Joe Theismann for the longest streak of road games with a passing TD (18 from 1982-85). Became the second quarterback in NFL history to record 4,000 passing yards and four rushing TDs in consecutive seasons (Aaron Rodgers, 2008-09).

#### 2015 - Washington

- · Started all 16 games and one postseason game after being named the starter in late August.
- Set single-season team records (which he would surpass or match in 2016) for attempts (543), completions (379), passing yards (4,166) and 300-yard passing games (7).
- · Shared PFWA Co-Most Improved Player honors with Panthers CB Josh Norman
- Twice earned NFC Offensive Player of the Week honors (Weeks 7 and 10) and was named NFC Offensive Player of the Month in December.
- · His 29 passing TDs on the season tied Joe Theismann (29 in 1983) for the second-most in a season in team history.
- Became the first player in team history to throw a TD in all 16 games in a season since the adoption of the 16-game schedule in 1978
  and was one of only two NFL QBs to throw a TD pass in all 16 regular-season games in 2015 (Russell Wilson).
- Became the first Washington QB to lead the NFL in completion percentage since Sonny Jurgensen in 1970.
- Completed 74.7% of pass attempts in home games, the highest home completion % in a season in NFL history, surpassing Jim Harbaugh's 74.3% with the Colts in 1997.
- Recorded 31 completions on 46 attempts for 290 yards with one TD vs. Philadelphia (10/4) in addition to scoring his first career
  rushing TD while engineering a 15-play, 90-yard drive culminating with a 4-yard TD pass to Pierre Garçon to complete his first
  fourth-quarter comeback victory as a starter.
- Completed 21-of-32 passes for 219 yards with one TD and one INT at Atlanta (10/11), forcing OT with a 4-play, 46-yard drive in 24 seconds to set up a game-tying FG.
- According to the Elias Sports Bureau, became the first player to throw game-winning TDs in the final 30 seconds of game twice in a month since Drew Bledsoe in December 2005.
- Completed 33 of 40 passes for 317 yards and three TDs and also rushed three times for 15 yards with one TD in the largest comeback
  win (24 points) in team history vs. Tampa Bay (10/25). Earned NFC Offensive Player of the Week honors for his performance, as his
  career-high 33 completions tied Jason Campbell's franchise record at Dallas (11/18/07). Also became the first Commanders QB to
  record at least three passing TDs and at least one rushing TD in a single game since Trent Green vs. Arizona (11/22/98).
- Completed 20 of 25 passes for 324 yards with a career-high four TDs for a perfect passer rating of 158.3 in a 47-14 rout vs. New
  Orleans (11/15). Earned NFC Offensive Player of the Week honors, as his perfect passer rating was the Redskins first among QBs with
  at least 20 attempts in records available dating back to 1950. Also became the first Redskins QB to pass for 300+ yards and post a
  rating of at least 150.0 in a game since Pro Football Hall of Famer Sammy Baugh (10/31/48).
- Tied his career high with four passing TDs and added a 13-yard rushing TD in a win vs. Buffalo (12/20), his sixth consecutive game
  with a passer rating of 100.0 or better, the longest streak by a Washington QB in records available back to 1960. NFC Offensive
  Player of the Month for December.
- Finished regular season with 232 straight pass attempts at home without an INT dating back to Week 1, the longest home streak in team history according to the Elias Sports Bureau.
- · Completed 31-of-46 passes for 365 yards with four TDs for 120.3 in a division-clinching win at Philadelphia (12/26).
- Completed 12-of-15 passes for 176 yards with three TDs for a passer rating of 155.1 in regular-season finale at Dallas (1/3/16) before
  exiting in the 2nd quarter and became the first player in team history to throw three TDs in the 1st quarter of a game.
- Completed 29-of-46 passes for 329 yards with one passing TD and one rushing TD in his first postseason start in NFC Wild Card
  Round vs. Green Bay (1/10/16). Became the first Washington QB to throw for a TD and run for a TD in a postseason game and tied
  Todd Collins' franchise record for completions in a postseason game (29, NFC Wild Card round at Seattle on Jan. 5, 2008).

#### 2014 - Washington

- · Appeared in six games with five starts and totaled 1,710 yards, 10 TDs and nine INTs on 126-of-204 passing.
- Entered in relief vs. Jacksonville (9/14) and completed 22-of-33 for 250 yards with two TDs and a 109.4 passer rating, completing his first 12 passes.
- Started at Philadelphia (9/21) and completed 30-of-48 passes for 427 yards with three TDs and a passer rating of 103.4, marking the
  first 400-yard passing day of his career and the first by a Washington QB since Donovan McNabb threw for 426 yards vs. Houston
  (9/19/10). Earned FedEx Air Player of the Week honors for his performance at Philadelphia.

# 2013 - Washington

- Appeared in five games, starting the final three of the season. Compiled 854 yards, four TDs and seven INTs on 81-for-155 passing
  on the season.
- Started at Atlanta (12/15), completing 29 of 45 passes for 381 yards and three TDs, all career highs at the time. Became the first Washington QB in the Super Bowl era to throw for 300 yards in each of his opening two career starts, according to Elias.

#### 2012 - Washington

- · Played in three regular-season games with one start and saw his first postseason action.
- Saw his first career game action vs. Atlanta (10/7), entering in relief of the injured Griffin III in the 3rd quarter and completing 5-of-9
  passes for 111 yards with one TD and two INTs, throwing the first TD pass of his career by finding Santana Moss for a 77-yard TD.
- Led the first 4th-quarter comeback of his career, replacing Griffin III in the final two minutes of a win vs. Baltimore (12/9), leading
  an eight-point 4th-quarter comeback by connecting with Pierre Garçon for an 11-yard TD and then converted the game-tying 2-point
  conversion on a QB draw, marking the first time in team history that Washington had scored a 2-point conversion to send a game
  to overtime.
- · Made his first career start in a win at Cleveland (12/16), completing 26-of-37 passes for 329 yards with two TDs, giving him his first

300-yard passing performance; won Pepsi NFL Rookie of the Week.

Completed 3 of 10 passes for 31 yards in relief of an injured Robert Griffin III in the NFC Wild Card round vs. SEA (1/6/13).

#### College - Michigan State

- Appeared in 45 games, starting 39 of final 40, completing 723 of 1,128 passes (64.1%) for 9,131 yards, 66 TDs and 30 INTs.
- · Gained 9,004 yards on 1,239 plays, an average of 7.3 yards per snap and 200.1 yards per game.
- Graduated as MSU record-holder with 66 career TD passes, topping the previous mark of 61 by Jeff Smoker (2000-03).
- Exited Michigan State ranking 10th on the Big Ten Conference all-time TD passes list (66).
- His 25 TD passes in 2011 broke the old school season record of 22 by Drew Stanton in 2005.
- Set school record for career pass completions (723).
- His 34 completions vs. Notre Dame in 2011 were one shy of Smoker's single-game record (35 vs. Ohio State in 2003).
- One of seven players in school history to complete at least 60% of his passes for MSU, as his pass completion percentage of 64.1 was second in school history and tied for seventh in Big Ten history.
- Established an MSU career-record with a 146.1 pass efficiency rating, topping the old mark of 142.3 by Gene Glick (1946-49).
- Broke school record with 9,004 yards of career total offense.
- Was only the second player in Spartans history to be named team captain as a sophomore and the first since 1949.
- Set the school record with 26 games throwing for 200+ yards.
- As of 2011, was one of only 16 players in MSU history to earn Academic All-Big Ten Conference honors in all four seasons.

#### Prep - Holland Christian

- Attended Holland Christian H.S., where he lettered in football, baseball and basketball.
- · Earned All-Ottawa-Kent Conference honors as a QB for the football team, as a pitcher for the baseball squad and as a shooting guard for the basketball team.
- Was a 3-star prospect by Rivals.com.
- Finished prep career completing 198-of-366 passes for 3,204 yards, 40 TDs and 18 INTs in 16 games.
- In 2006, earned All-State and Academic All-State Honorable Mention by Michigan High School Football Coaches Association, as he went on to set 35 school game, season and career records en route to garnering Area Player of the Year accolades.
- . That season, he completed 130 of 231 passes (56.3%) for 2,088 yards, 28 TDs and 10 INTs as a senior, leading the Maroons to the playoffs for the first time in school history.

	COUSINS' REGULAR SEASON STATISTICS													
					I	PASSING					RUSHING			
Year	GP/GS	Att	Comp	Pct	Yds	TD	INT	Lg	Sk/Yds	Rtg	Rush	Yds	TD	
2012 (Was)	3/1	48	33	68.8%	466	4	3	77t	3/27	101.6	3	22	0	
2013 (Was)	5/3	155	81	52.3%	854	4	7	62	5/32	58.4	4	14	0	
2014 (Was)	6/5	204	126	61.8%	1,710	10	9	81t	8/70	86.4	7	20	0	
2015 (Was)	16/16	543	379	69.8%	4,166	29	11	78t	26/186	101.6	26	48	5	
2016 (Was)	16/16	606	406	67.0%	4,917	25	12	80t	23/190	97.2	34	96	4	
2017 (Was)	16/16	540	347	64.3%	4,093	27	13	74	41/342	93.9	49	179	4	
2018 (Min)	16/16	606	425	70.1%	4,298	30	10	75t	40/262	99.7	44	123	1	
2019 (Min)	15/15	444	307	69.1%	3,603	26	6	66	28/206	107.4	31	63	1	
2020 (Min)	16/16	516	349	67.6%	4,265	35	13	71t	39/256	105.0	32	156	1	
2021 (Min)	16/16	561	372	66.3%	4,221	33	7	64t	28/197	103.1	29	115	1	
Total	125/120	4,223	2,825	66.9%	32,593	223	91	81t	241/1745	98.6	259	836	17	
Record as Sta	rter: 59-59	-2 (1-0 in 2	012, 0-3 in	2013, 1-4 i	n 2014, 9-7	in 2015, 8	-7-1 in 2016	, 7-9 in 20	017, 8-7-1 in 2	018, 10-5 i	n 2019, 7-9	in 2020, 8	-8 in 2021)	

	COUSINS' POSTSEASON STATISTICS													
			ı	RUSHING										
Year	GP/GS	Att	Comp	Pct	Yds	TD	INT	Lg	Sk/Yds	Rtg	Rush	Yds	TD	
2012 (Was)	1/0	3	10	30.0%	31	0	0	15	0/0	40.0	1	0	0	
2015 (Was)	1/1	29	46	63.0%	329	1	0	38	6/59	91.7	2	2	1	
2019 (Min)	2/2	60	40	66.7%	414	2	1	43	8/56	90.5	2	-1	0	
Playoffs	4/3	116	72	62.1%	774	3	1	43	14/115	86.6	5	1	1	

		SINGLE-GAME CARE	ER HIGHS (* - play	offs)	
Attempts	56	at Cincinnati, 10/30/16	Long Pass	81t	at Philadelphia, 9/21/14
Completions	41	at Dallas, 12/24/16	2-Pt. Conversions	i1	4x, last vs CAR, 11/29/20 (pass)
Passing Yards	458	at Cincinnati, 10/30/16	Rushes	7	at Kansas City, 10/2/17
Passing TDs	4	6x, last at Detroit, 10/20/19	Rush Yards	41	at Tampa Bay, 12/13/20
Interceptions	4	vs. New York Giants, 9/25/14	Rushing TDs	2	2x, last vs. Minnesota, 11/12/17
Passer Rtg. (min. 20)	158.3	vs. New Orleans, 11/15/15	Long Rush	29	at Arizona Cardinals, 9/20/21
Completion Pct	85.5	vs. Washington, 10/24/19			

					COU	SINS' C	ΙAΜ	E-BY-G	AME					
						PASSING					ı	RUSHING		
2012	WAS	Att.	Comp.	Yds.	Pct.	TD.	INT.			Rating	Rush	Yds	TD	Score
9/9	@ N0							OID NOT PL						
9/16 9/23	@ STL CIN							DID NOT PL						
9/30	@ TB							OID NOT PL						
10/7	ATL	9	5	111	55.5%	1	2	77t	1/6	97.2	0	0	0	
10/14	MIN							DID NOT PL						
10/21	@ NYG							DID NOT PL	.AY					
10/28	@ PIT						[	DID NOT PL	.AY					
11/4	CAR							DID NOT PL						
11/18	PHI							DID NOT PL						
11/22	@ DAL							DID NOT PL						
12/3	NYG	2	2	26	100.00/	1		DID NOT PL		150.3	0	0	0	
12/9 12/16	BAL @ CLE*	2 37	2 26	26 329	100.0% 70.3%	1 2	0	15 54t	0/0 2/21	158.3 104.4	0	0 22	0	W 38-2
12/18	@ PHI	DID NOT		323	70.5 /6	2	- '	341	2/21	104.4	3	22	U	VV 30-2
12/30	DAL	DID NOT												
GP/GS	: 3/1	48	33	466	68.8%	4	3	77t	3/27	101.6	3	22	0	
	LAYOFFS					PASSING						RUSHING		
2012 F	LAIGIIJ	Att.	Comp.	Yds.	Pct.	TD.	INT.	Lg.	Sk/Yds.	Rating	Rush	Yds	TD	Score
1/6/13	SEA	10	3	31	30.0%	0	0	15	0/0	40.0	1	0	0	
GP/GS	: 1/0	10	3	31	30.0%	0	0	15	0/0	40.0	1	0	0	
2013	WAS	Att.	Comp.	Yds.	Pct.	TD.	INT.	Lg.	Sk/Yds.	Rating	Rush	Yds	TD	Score
9/9	PHI							DID NOT PL						
9/15	@ GB							DID NOT PL						
9/22	DET @ OAK							OID NOT PL						
9/29 10/13	@ DAL							DID NOT PL DID NOT PL						
10/20	CHI							DID NOT PL						
10/27	@ DEN	9	5	48	55.6%	0	2	17	0/0	31.0	1	1	0	
11/3	SD							DID NOT PL	.AY					
11/7	@ MIN							DID NOT PL						
11/17	@ PHI							DID NOT PL						
11/25	SF							DID NOT PL						
12/1 12/8	NYG KC	16	7	59	43.8%	0	0	OID NOT PL 15	1/15	53.9	0	0	0	
12/15	@ ATL*	45	29	381	64.4%	3	2	62	1/13	94.8	0	0	0	L 26-27
12/22	DAL*	36	21	197	58.3%	1	1	28	0/0	71.2	2	10	0	L 23-24
12/29	@ NYG*	49	19	169	38.8%	0	2	21	3/9	31.8	1	3	0	L 6-20
GP/GS	: 5/3	155	81	854	52.3%	4	7	62	5/32	58.4	4	14	0	
2014	WAS	Att.	Comp.	Yds.	Pct.	TD.	INT.	Lg.	Sk/Yds.	Rating	Rush	Yds	TD	Score
9/7	@ HOU							DID NOT PL						
9/14	JAX	33	22	250	66.7%	2	0	31	2/21	109.4	1	-1	0	
9/21	@ PHI	48	30	427	62.5%	3	1	81t	0/0	103.4	3	5	0	L 34-27
9/25	NYG	33	19	257	57.6%	1	4	36	2/14	53.0	1	12	0	L 14-45
10/6 10/12	SEA	36	21	283	58.3%		0	60t	1/8	102.0	2	4	0	L 17-27
10/12	@ ARI TEN	38 16	24 10	354 139	63.2% 62.5%		3 1	64t 50	2/19 1/8	78.2 64.3	0	0	0	W 19-17
10/13	@ DAL	10	10		02.3 /0	3		DID NOT PL		U-T.J	3		3	** 15.11
11/2	@ MIN							INACTIVE						
11/16	TB							INACTIVE						
11/23	@ SF							INACTIVE						
11/30	@ IND							INACTIVE						
12/7	STL							INACTIVE						
12/14 12/20	@ NYG PHI						г	INACTIVE ID NOT PL						
12/28								OID NOT PL						
GP/GS		204	126	1 710	61.8%	10	9		8/70	86.4	7	20	0	

GP/GS: 6/5 204 126 1,710 61.8% 10

0

9 81t 8/70 86.4 7 20

						DACCING						DUGUING		
2015	WAS	Att.	Comp.	Yds.	Pct.	PASSING TD.	INT.	Lg.	Sk/Yds.	Rating	Rush	RUSHING Yds	TD	Score
9/13	MIA*	31	21	196	67.7%	1	2	25	1/8	68.8	2	-1	0	L 10-17
9/20	STL*	27	23	203	85.2%	1	0	35	2/12	110.3	0	0	0	W 24-10
9/24	@ NYG*	49	30	316	61.2%	1	2	26	1/11	69.8	0	0	0	L 21-32
10/4	PHI*	46	31	290	67.4%	1	0	43	1/0	91.8	1	1	1	W 23-20
10/11	@ ATL*	32	21	219	65.6%	1	2	26	1/0	69.7	1	1	0	L 19-25
10/18	@ NYJ*	43	25	196	58.1%	1	2	20	1/5	57.9	1	1	0	L 20-34
10/25	TB*	40	33	317	82.5%	3	0	38	1/12	124.7	3	15	1	W 31-30
11/8	@ NE*	40	22	217	55.0%	1	1	36	1/4	68.4	0	0	0	L 10-27
11/15	NO*	25	20	324	80.0%	4	0	78	3/23	158.3	0	0	0	W 47-14
11/22	@ CAR*	30	22	207	73.3%	1	1	56	5/35	89.2	1	4	0	L 16-44
11/29	NYG*	29	20	302	69.0%	1	0	63	0/0	114.4	4	1	1	W 20-14
12/7	DAL*	31	22	219	71.0%	1	0	28	3/26	101.4	1	6	0	L 16-19
12/13	@ CHI*	31	24	300	77.4%	1	1	32	3/25	104.2	4	13	1	W 24-14
12/20	BUF*	28	22	319	78.6%	4	0	77	1/11	153.7	3	11	1	W 35-15
12/26	@ PHI*	38	24	365	67.4%	4	0	28	2/14	120.3	5	-4	0	W 38-24
1/3/16	@ DAL*	15	12	176	80.0%	3	0	44	0/0	155.1	0	0	0	W 34-23
GP/GS:		543	379	4,166	69.8%	29	11	78	26/186	101.6	26	48	5	
2015 PI	LAYOFFS	844	C	V-I-		PASSING	INIT		CI- Md-	D-ti		RUSHING	TD	C
1/10/16	CB*	<b>Att.</b> 46	<b>Comp.</b> 29	<b>Yds.</b> 329	Pct. 63.0%	<b>TD.</b> 1	INT.	<b>Lg.</b> 38	<b>Sk/Yds.</b> 6/59	Rating 91.7	Rush 2	Yds 2	<b>TD</b>	Score L 18-35
GP/GS:		46	29	329	63.0%	1	0	38	6/59	91.7	2	2	1	L 18-35
2016	WAS	Att.	Comp.	Yds.	Pct.	TD.	INT.	Lg.	Sk/Yds.	Rating	Rush	Yds	TD	Score
9/12	PIT*	43	30	329	69.8%	0	2	33	0/0	72.7	1	8	0	L 16-38
9/18	DAL*	46	28	364	60.9%	1	1	57	2/14	84.0	2	20	0	L 23-27
9/25	@ NYG*	35	21	296	60.0%	2	0	55	2/14	106.4	3	-5	0	W 29-27
10/2	CLE*	27	21	183	77.8%	3	1	26	3/27	116.5	0	0	0	W 31-20
10/9	@ BAL*	41	29	260	70.7%	1	1	27	1/10	85.4	1	-1	0	W 16-10
10/16	PHI*	34	18	263	52.9%	2	1	37	0/0	85.8	2	8	0	W 27-20
10/23	@ DET*	39	30	301	76.9%	1	0	27	2/18	106.9	3	15	1	L 17-20
10/30	@ CIN*	56	38	458	67.9%	2	1	44	1/12	97.2	3	-1	0	T 27-27
11/13	MIN*	33	22	262	66.7%	2	0	38	1/2	110.9	1	-1	0	W 26-20
11/20	GB*	30	21	375	70.0%	3	0	70	2/11	145.8	4	4	0	W 42-24
11/24	@ DAL*	53 37	41 21	449	77.4% 56.8%	3 1	0	67 59	0/0	120.7	1	2	0	L 26-31 L 23-31
12/4 12/11	@ ARI* @ PHI*	21	14	271 234	66.7%	2	1	80	2/25 2/7	77.6 116.0	4	6	0	W 27-22
12/11	CAR*	47	32	315	68.1%	0	1	23	1/9	77.9	2	11	0	L 15-26
12/24	@ CHI*	29	18	270	62.1%	1	0	57	0/0	104.1	5	30	2	W 41-21
1/1/17	NYG*	35	22	287	62.9%	1	2	49	4/41	743	0	0	0	L 10-19
GP/GS:		606	406	4,917	67.0%	25	12	80	23/190	97.2	34	96	4	2 10 15
2017	WAS PHI*	Att.	Comp.	Yds.	Pct.	TD.	<b>INT.</b>	Lg.	Sk/Yds.		Rush 4	Yds	TD	Score
9/10 9/17	@ LAR*	40 27	23 18	240 179	57.5% 66.7%	1	0	34 12	4/40	72.9 97.6	3	30 7	0	L 17-30 W 27-20
9/24	OAK*	30	25	365	83.3%	3	0	74	2/23 1/9	150.7	1	2	0	W 27-20 W 27-10
10/2	@ KC*	24	14	220	58.3%	2	0	69	0/0	116.7	7	38	0	L 20-29
10/15	SF*	37	25	330	67.6%	2	1	51	1/5	102.3	4	26	1	W 26-24
10/23	@ PHI*	40	30	303	75.0%	3	1	32	4/34	110.7	3	18	0	L 24-34
10/29	DAL*	39	26	263	66.7%	1	1	41	4/27	83.6	1	0	0	L 19-33
11/5	@ SEA*	31	21	247	67.7%	0	0	38	6/54	91.7	3	4	0	W 17-14
11/12	MIN*	26	42	327	57.8%	1	1	36	1/14	78.7	4	5	2	L 30-38
11/19	@ NO*	32	22	322	68.8%	3	0	40	2/22	132.6	3	11	0	L 31-34
11/23	NYG*	31	19	242	61.3%	2	1	38	6/41	93.8	3	4	0	W 20-10
11/30	@ DAL*	37	26	251	70.3%	2	2	33	4/27	84.4	3	6	0	L 14-38
12/10	@ LAC*	27	15	151	55.6%	1	1	28	2/15	68.6	2	8	0	L 13-30
12/17	ARI*	26	18	196	69.2%	2	0	36	1/9	116.8	2	0	0	W 20-15
12/24	DEN*	37	19	299	51.4%	3	1	48	0/0	94.3	5	8	0	W 27-11
12/31	@ NYG*	37	20	158	54.1%	0	3	20	3/22	31.1	1	12	1	L 10-18
GP/GS:	16/16	540	347	4,093	64.3%	27	13	74	41/342	93.9	49	179	4	

						PASSING					l	RUSHING		
2018	MIN	Att.	Comp.	Yds.	Pct.	TD.	INT.	Lg.		Rating	Rush	Yds	TD	Score
9/9	SF*	36	20	244	55.6%	2	0	34	3/17	95.1	4	26	0	W 24-16
9/16	@ GB*	48	35	425	72.9%	4	1	75t	2/13	118.8	2	5	0	T 29-29
9/27	BUF*	55	40	295	72.7%	1	1	19	4/18	83.6	2	2	0	L 6-27
10/7	@ LAR*	50	32	422	72.0%	3	0	45t	4/30	117.2	4	28	0	L 31-38
10/14	@ PHI*	37	30	301	81.1%	1	0	68	1/3	109.6	5	1	0	W 23-21
10/21	ARI*	34	24	233	70.6%	1	1	17	4/17	87.0	4	14	1	W 27-17
10/28	@ NYJ*	40	25	241	62.5%	2	0	34	1/13	95.9	2	-1	0	W 37-17
11/4	NO*	41	31	359	75.6%	2	1	31	4/21	107.7	2	3	0	L 30-20
11/11	DET*	22	18	164	81.8%	1	1	24	1/9	93.9	2	3	0	W 24-9
11/18	@ CHI*	46	30	262	65.2%	2	2	25	2/16	76.5	1	5	0	L 20-25
11/25	GB*	38	29	342	76.3%	3	0	33	2/17	129.5	6	17	0	W 24-17
12/2	@ NE*	44	32	201	72.7%	1	2	24	2/18	70.4	0	0	0	L 24-10
12/10	@ SEA*	33	20	208	60.6%	1	0	48	2/9	89.0	3	5	0	L 21-7
12/16	MIA* @ DET*	21	14	215	66.6% 75.0%	2	1	40t	2/17	112.2	5	7	0	W 41-17
12/23	CHI*	28 33	21 20	253 132		1	0	44t	2/13	137.9	1	1 7	0	W 27-9
12/30 <b>GP/GS:</b>		606	425	4,298	60.6% <b>70.1</b> %	30	10	18 <b>75t</b>	4/31 <b>40/262</b>	79.4 <b>99.7</b>	44	123	1	L 10-24
<b>2019</b> 9/8	MIN ATL*	<b>Att.</b> 10	Comp. 8	<b>Yds.</b> 98	Pct. 80.0%	<b>TD.</b> 1	INT.	<b>Lg.</b> 31	<b>Sk/Yds.</b> 1/1	Rating 140.8	Rush 6	Yds 4	<b>TD</b> 1	<b>Score</b> W 28-12
9/15	@ GB*	32	14	230	42.8%	1	2	61	1/7	52.9	2	17	0	L 16-21
9/22	OAK*	21	15	174	71.4%	1	0	35	0/0	112.0	4	16	0	W 34-14
9/29	@ CHI*	36	27	233	75.0%	0	0	39	6/51	91.6	0	0	0	L 6-16
10/6	@ NYG*	27	22	306	81.5%	2	0	44	3/27	138.6	3	3	0	W 28-10
10/13	PHI*	29	22	333	75.9%	4	1	62t	1/8	138.4	2	0	0	W 38-20
10/20	@ DET*	34	24	338	70.6%	4	0	66	0/0	141.4	4	-3	0	W 42-30
10/24	WAS*	26	23	285	88.5%	0	0	39	3/12	112.3	2	2	0	W 19-9
11/3	@ KC*	38	19	220	50.0%	3	0	32	1/8	94.2	1	5	0	L 23-26
11/10	@ DAL*	32	23	220	71.9%	2	0	30	1/9	111.5	1	5	0	W 28-24
11/17	DEN*	35	29	319	82.9%	3	0	54t	5/35	133.2	2	1	0	W 27-23
12/2	@ SEA*	38	22	276	57.9%	2	1	58t	0/0	87.2	0	0	0	L 30-37
12/8	DET*	30	24	242	80.0%	1	0	44	1/8	111.4	1	-1	0	W 20-7
12/15	@ LAC*	25	19	207	76.0%	1	1	46	0/0	96.6	3	14	0	W 39-10
12/23	GB*	31	16	122	51.6%	1	1	28	5/40	58.8	0	0	0	L 10-23
12/29	CHI							D NOT P						
GP/GS:	15/15	444	307	3,603	69.1%	26	6	66	28/206	107.4	31	63	1	
	AYOFFS	Att.	Comp.	Yds.	Pct.	TD.	INT.	Lg.	Sk/Yds.		Rush	Yds	TD	Score
1/5/20	@ NO*	31	19	242	61.3%	1	0	43	2/10	96.4	2	-1	0	W 26-20
1/11/20 <b>GP/GS</b> :		29 <b>60</b>	21 <b>40</b>	172 <b>414</b>	72.4% <b>66.7</b> %	1 2	1 1	41 <b>43</b>	6/46 <b>8/56</b>	84.3 <b>90.5</b>	0 <b>2</b>	0 <b>-1</b>	0	L 10-27
		60	40											
<b>2020</b> 9/13	MIN GB*	Att. 25	<b>Comp.</b> 19	Yds. 259	Pct. 76.0%	<b>TD.</b> 2	<b>INT.</b> 1	<b>Lg.</b> 37	<b>Sk/Yds.</b> 2/11	Rating 118.6	Rush 4	Yds 34	<b>TD</b> 0	Score L 34-43
9/20	@ IND*	26	11	113	42.3%	0	3	24	3/18	15.9	0	0	0	L, 11-28
9/27	TEN*	27	16	251	59.3%	3	2	71t	2/13	96.4	2	14	0	L, 30-31
10/4	@ HOU*	22	16	260	72.7%	1	0	39	3/12	127.1	4	5	0	W, 31-23
10/11	@ SEA*	39	27	249	69.2%	2	1	25	3/12	92.8	1	2	0	L, 26-27
10/18	ATL*	36	24	343	66.7%	3	3	49t	1/10	90.4	0	0	0	L, 23-40
11/1	@ GB*	14	11	160	78.6%	1	0	50t	1/9	138.1	0	0	0	W, 28-22
	DET*	20	13	220	65.0%	3	0	35	1/8	141.7	0	0	0	W, 34-20
11/8		36	25	292	69.4%	2	1	54	1/6	100.7	1	-1	0	W, 19-13
	@ CHI*				73.3%	3	0	51	2/9	140.1	1	4	0	L, 28-31
11/16	@ LHI*	30	22	314							_			
11/16 11/22		30 45	34	307	75.6%	3	0	25	2/16	115.7	3	19	0	VV, ZO-Z/
11/16 11/22 11/29	DAL*					3	0	25 40	2/16 4/30	99.5	3	19 12	0	
11/16 11/22 11/29 12/6	DAL* CAR*	45	34	307	75.6%									W, 27-24
11/16 11/22 11/29 12/6 12/13	DAL* CAR* JAX*	45 43	34 28	307 305	75.6% 65.1%	3	1	40	4/30	99.5	3	12	0	W, 27-24 L, 14-26
11/16 11/22 11/29 12/6 12/13 12/20	DAL* CAR* JAX* @ TB*	45 43 37	34 28 24	307 305 225	75.6% 65.1% 64.9%	3 1	1 0	40 25	4/30 6/52	99.5 90.5	3 5	12 41	0	W, 27-24 L, 14-26
11/8 11/16 11/22 11/29 12/6 12/13 12/20 12/25	DAL* CAR* JAX* @ TB* CHI*	45 43 37 35	34 28 24 24	307 305 225 271	75.6% 65.1% 64.9% 68.6%	3 1 2	1 0 1	40 25 30	4/30 6/52 3/22	99.5 90.5 98.6	3 5 3	12 41 25	0 0	L, 27-33

2021	MIN	Att.	Comp.	Yds.	Pct.	TD.	INT.	l.c.	Sk/Yds.	Rating	Rush	Yds	TD	Score
9/12	@ CIN*	49	36	351	73.5%	2	0	<b>Lg.</b> 34	3/26	106.8	0	0	0	L. 27-24
9/19	@ ARZ*	32	22	244	68.8%	3	0	64t	1/2	122.4	2	35	0	L, 34-33
9/26	SEA*	38	30	323	78.9%	3	0	28	1/10	128.4	1	2	0	W, 30-17
10/3	CLE*	38	20	203	52.6%	1	1	31	2/13	66.0	2	0	0	L, 14-7
10/10	DET*	34	25	275	73.5%	1	1	37	2/11	94.6	1	4	0	W, 19-17
10/17	@ CAR*	48	33	373	68.8%	3	0	40	0/0	112.6	2	16	0	W, 34-28
10/31	DAL*	35	23	184	65.7%	1	0	32	1/7	88.3	3	18	0	L, 20-16
11/7	@ BAL*	28	17	187	60.7%	2	0	50t	0/0	104.3	1	1	1	L, 34-31
11/14	@ LAC*	37	25	294	67.6%	2	0	27	2/16	109.5	4	-3	0	W, 27-20
11/21	GB*	35	24	341	68.6%	3	0	56	2/23	128.4	2	-4	0	W, 34-31
11/28	@ SF*	32	20	238	62.5%	2	1	30	1/6	93.0	0	0	0	L, 34-26
12/5	@ DET*	40	30	340	75.0%	2	0	48	3/14	116.7	2	6	0	L, 29-27
12/9	PIT*	31	14	216	45.2%	2	2	62t	0/0	63.4	2	14	0	W, 36-28
12/20	@ CHI*	24	12	87	50.0%	2	1	18	4/26	69.3	2	10	0	W, 17-9
12/26	LAR*	38	27	315	71.1%	1	1	34	3/20	93.6	4	17	0	L, 30-23
1/2/22	@ GB						RESE	RVE/CO	IVID-19					
1/9/22	CHI*	14	22	250	63.6%	3	0	45	3/23	142.0	1	-1	0	W, 31-17
GP/GS:	16/16	561	372	4,221	66.3	33	7	64t	28/197	103.1	29	115	1	

COUSINS' TOUCHDOWNS (*playoffs)	
GAME	,
vs. Atlanta, 10/7/12	. Moss
vs. Baltimore, 12/9/12	Garcon
at Cleveland, 12/16/12	
at Atlanta, 12/15/13	. Moss
vs. Dallas, 12/22/13	Garcon
vs. Jacksonville, 9/14/14	N. Paul
at Philadelphia, 9/21/14	ackson
vs. New York Giants, 9/25/14	oberts
vs. Seattle, 10/6/14	oberts
at Arizona, 10/12/14	Garcon
vs. Miami, 9/13/15	. Reed
vs. St. Louis, 9/20/15	Garcon
at New York Giants, 9/24/15	mpson
vs. Philadelphia, 10/4/15	1, 1 run
at Atlanta, 10/11/15	Carrier
at New York Jets, 10/18/15	
vs. Tampa Bay, 10/25/15 3 pass to R. Grant, 3 pass to J. Reed, 6 pass to J. Reed	
at New England, 11/8/15	
vs. New Orleans, 11/15/1516 pass to J. Reed, 11 pass to J. Crowder, 78 pass to M. Jones, 8 pass to J.	l. Reed
at Carolina, 11/22/1556 pass to D. Ji	ackson
vs. New York Giants, 11/29/15	
vs. Dallas, 12/7/15	
at Chicago, 12/13/15	
vs. Buffalo, 12/20/15	
at Philadelphia, 12/26/15	
at Dallas, 1/3/165 pass to R. Grant, 39 pass to P. Garcon, 3 pass to J. C	
vs. Green Bay, 1/10/16*	
vs. Dallas, 9/18/16	
at New York Giants, 9/25/16	
vs. Cleveland, 10/2/16	
at Baltimore, 10/9/1621 pass to P.	
vs. Philadelphia, 10/16/16	
at Detroit, 10/23/16	
at Cincinnati, 10/30/16	
vs. Minnesota, 11/13/16	
vs. Green Bay, 11/20/16	
at Dallas, 11/24/16	
at Arizona, 12/4/16	
at Philadelphia, 12/11/1680 pass to D. Jackson, 15 pass to P.	
at Chicago, 12/24/16	
vs. New York Giants, 1/1/17	
vs. Philadelphia, 9/10/17	
vs. Oakland, 9/24/17	
vs. San Francisco, 10/15/17	
at Philadelphia, 10/23/17	
vs. Dallas, 10/29/17	
1 pass to j. D	OCESUII

at New Orleans, 11/15/17.  at New York Gains, 11/26/17.  20 pass to R. Crent, 14 pass to J. Dorston at Dallas, 11/26/17.  20 pass to R. Crent, 14 pass to J. Dorston at Dallas, 11/26/17.  20 pass to R. Crent, 14 pass to J. Dorston at Dallas, 11/26/17.  20 pass to R. Crent, 14 pass to J. Dorston at Dallas, 11/26/17.  21 pass to S. Dorston, 12/17/17.  50 pass to J. Crewder, 48 pass to J. Crewder, 36 pass to V. Davis at New York Claints, 12/21/17.  12 to New York Claints, 12/21/17.  13 pass to S. Diegs, 17 pass to S. Diegs, 25 pass to S. Diegs, 25 pass to S. Diegs, 26 pass to S. Diegs, 27 pass to S. Diegs, 28 pass	vs Minnesota 11/12/17	
S New York Clants. 17/23/17.  15 Dass to J. Crowder, 14 pass to J. Doctson at Los Angeles Chargers, 12/10/17.  20 pass to V. Davis S A. Rozno, 12/17/17.  5 Dass to J. Crowder, 36 pass to J. Crowder, 36 pass to J. Crowder, 37 pass to V. Davis at New York Clants. 12/31/17.  15 Dass to J. Crowder, 48 pass to J. Doctson, 37 pass to V. Davis at New York Clants. 12/31/17.  15 Dass to J. Crowder, 48 pass to J. Doctson, 37 pass to V. Davis at New York Clants. 12/31/17.  16 Jan San San San San San San San San San S		
at Dallas, 11/301/7  at Los Angeles Chargers, 12/10/7  s. Artzona, 12/17/7  s. Spass to J. Crowder, 36 pass to K. Bibbs s. Cerver, 12/24/7  s. Spass to J. Crowder, 36 pass to K. Bibbs s. Cerver, 12/24/7  s. Spass to J. Crowder, 36 pass to K. Bibbs at New York Giants, 12/31/7  st. New York Giants, 12/31/7  st. Geren Bay, 97/6/18  st. Green Bay, 97/6/18  st. Desset to J. Teadwell, 3 pass to S. Diggs, 12 pass to S. Thielen spass to J. Green Bay, 97/6/18  st. Desset to J. Teadwell, 3 pass to S. Diggs, 22 pass to A. Thielen, 3 pass to K. Rudolph at Loss Angeles Rams, 9/27/18  st. Desset to J. Teadwell, 3 pass to A. Robinson, 7 pass to A. Robinson, 45 pass to A. Thielen, 7 un at New York Jest, 10/71/18  st. Pass to A. Thielen, 7 un at New York Jest, 10/71/18  st. Pass to A. Thielen, 7 un at New York Jest, 10/71/18  st. Pass to A. Thielen, 7 un at New York Jest, 10/71/18  st. Pass to A. Thielen, 7 un at New York Jest, 10/71/18  st. Cerven Bay, 11/76/18  st. Cerven Bay, 11/76/19  st. Cerven Bay, 11/		
at Los Angeles Chargers, 12/10/17. S. Pass to D. Crowder, 36 pass to D. Crowder, 37 pass to D. Crowder, 38 pass to D. Crowder, 38 pass to D. Crowder, 38 pass to D. Crowder, 39 pass to		
ss, Artzona, 12/17/17.  Spass to J., Crowder, 48 pass to S. Bibbs so, Benver, 12/24/17/  Stop Benver, 12/24/18/  Stop Benver,		
ss Denver, 17/24/17  15 pass to J. Crowder, 48 pass to J. Doctson, 31 pass to V. Davis at New Yook Gaints, 17/21/17  18 San Francisco, 9/9/18  18 pass to S. Diggs, 55 pass to S. Diggs, 57 pass to S. Diggs, 58 pass to S. Diggs, 59 pass to S. Diggs, 50 pass to S.		
at New York Giants, 12/31/7.  2		
ss San Francisco, 9/3/18.  4 pass to L. Treadwell, 3 pass to S. Diggs, 11 pass to K. Rudolph at Green Bay, 9/16/18.  4 pass to L. Treadwell, 3 pass to S. Diggs, 75 pass to S. Diggs, 27 pass to S. Diggs, 28 pass to S. Diggs, 29 pass to S. Diggs, 20 pass to S. Di		
at Green Bay, 9/fs/18.		
A gas to K. Rudolph at Los Angeles Rams, 9/27/18  15 pass to A. Robinson, T/ pass to A. Robinson, 45 pass to A. Thielen at Philadelphia, 10/17/18  13 pass to A. Thielen and Philadelphia, 10/17/18  13 pass to A. Thielen and Philadelphia, 10/17/18  14 pass to A. Thielen and Philadelphia, 10/17/18  15 pass to A. Thielen and Philadelphia, 10/17/18  16 pass to A. Thielen and Philadelphia, 10/17/18  17 pass to A. Thielen and Philadelphia, 10/17/18  18 pass to A. Thielen and Philadelphia, 10/17/18  19 pass to A. Thielen and Philadelphia, 10/17/18  26 pass to D. Cook, 20/28/18  19 pass to A. Thielen at Chicago, 11/18/18  26 pass to D. Cook, 20 pass to S. Diggs, 4 pass to A. Thielen at Chicago, 11/18/18  26 pass to D. Cook, 20/28/18  5 pass to D. Cook, 20/28/18  5 pass to D. Cook, 20/28/18  5 pass to D. Cook, 4 pass to S. Diggs, 40 pass to S. Diggs, 50 pass to S. Dig		
at Los Angeles Rams, 9/27/8  st Philadelphia, 10/7/18  st Articona, 10/14/18  st Articona, 10/14/18  st Articona, 10/14/18  st New York [set, 10/27/18]  st Detroit, 11/4/18  st Chicago, 11/18/18  st Seathe, 12/19/18  st Seathe, 12/19/19  st Se		
at Philadelphia, 10/7/18  at Power Notice 1, 10/21/18  at New York Jest, 10/22/18  at Chicago, 11/18/18  at		
s. Arizona, 10/14/18.  at New York (pts. 10/21/18.  at A pass to A. Thielen. A pass to A. Thielen at A pass to A. Thielen at Chicago, 11/18/18.  at Chicago, 11/18/18.  at Chicago, 11/18/18.  at Chicago, 11/18/18.  at Seattle, 12/10/18.  at Seattle, 12/19/19.  at Seattle, 12/19/19		
at New York jets, 10/21/18.  3		
ss. Detroit, 11/4/18		
at Chicago, 11/8/18 sc Foren Bay, 11/25/18 26 pass to D. Cook, 30 pass to S. Diggs, 14 pass to A. Thielen at Seattle, 12/10/18 6 pass to D. Cook, 30 pass to S. Diggs, 14 pass to A. Thielen at Seattle, 12/10/18 6 pass to D. Cook, 30 pass to S. Diggs, 14 pass to S. Diggs, 15 pass to A. Thielen, 12 pass to S. Diggs, 14 pass to S. Digg	vs. New Orleans, 10/28/18	
us. Creen Bay, 11/25/18	vs. Detroit, 11/4/18	2 pass to A. Thielen
at New Kingland, 12/21/8  at Seattle, 12/10/18  6 pass to D. Cook vs. Miami, 12/16/18  13 pass to S. Diggs, 40 pass to A. Robinson at Detroit, 12/23/18  23 pass to S. Diggs, 40 pass to A. Robinson at Detroit, 12/23/18  24 pass to S. Diggs, 40 pass to A. Robinson at Detroit, 12/23/18  25 pass to A. Thielen, 17 pass to S. Diggs vs. Atlanta, 9/8/19  26 pass to A. Thielen, 17 pass to S. Diggs vs. Atlanta, 9/8/19  27 pass to A. Thielen, 17 pass to S. Diggs vs. Atlanta, 9/8/19  28 pass to A. Thielen, 17 pass to A. Pass to B. Diggs, 17 pass to A. Pass to A. Pass to B. Diggs, 17 pass to A. Pass to B. Diggs, 18 pass to A. Pass to B. P	at Chicago, 11/18/18	
at Seattle, 12/10/18	vs. Green Bay, 11/25/18	
us Miami, 12/16/18	at New England, 12/2/18	5 pass to A. Thielen
at Detroit, 12/23/18.  S. Chicago, 12/30/18.  S. Chicago, 12/30/18.  S. Chicago, 12/30/18.  23 pass to A. Rudolph, 4 pass to S. Diggs vs. Atlanta, 9/8/19.  23 pass to A. Thielen, 1 run at Green Bay, 9/15/19.  45 pass to S. Diggs vs. Oakland, 9/22/19.  35 pass to A. Thielen, 1 pass to S. Diggs vs. Oakland, 9/22/19.  35 pass to A. Thielen, 1 pass to S. Diggs vs. Atlanta, 10/13/19.  6 pass to A. Thielen, 62 pass to S. Diggs vs. Detroit, 10/20/19.  25 pass to A. Thielen, 1 pass to B. Johnson, 5 pass to C. Ham, 15 pass to K. Rudolph at Lands, 1 pass to S. Diggs, 32 pass to C. Rudolph at Dallas, 11/10/19.  4 pass to S. Diggs vs. Detroit, 10/20/19.  25 pass to A. Thielen, 1 pass to B. Johnson, 5 pass to C. Ham, 15 pass to K. Rudolph at Dallas, 11/10/19.  10 pass to I. Smith Jr., 54 pass to S. Diggs, 32 pass to K. Rudolph vs. Denver, 11/17/19.  10 pass to I. Smith Jr., 54 pass to S. Diggs, 32 pass to K. Rudolph vs. Denver, 11/17/19.  10 pass to I. Smith Jr., 54 pass to S. Diggs, 32 pass to K. Rudolph vs. Denver, 11/17/19.  11 pass to K. Rudolph vs. Denver, 11/17/19.  12 pass to I. Smith Jr., 54 pass to S. Diggs, 32 pass to L. Rudolph vs. Denver, 11/17/19.  13 pass to I. Smith Jr., 54 pass to S. Diggs, 32 pass to L. Rudolph vs. Denver, 11/17/19.  14 pass to S. Diggs vs. Denver, 11/17/19.  15 pass to I. Smith Jr., 54 pass to S. Diggs, 32 pass to L. Rudolph vs. Denver, 11/17/19.  16 pass to I. Smith Jr., 54 pass to S. Diggs vs. Green Bay, 11/12/19.  27 pass to S. Diggs vs. Green Bay, 11/12/19.  28 pass to A. Thielen, 19 pass to A. Thielen, 19 pass to S. Diggs vs. Green Bay, 11/12/19.  37 pass to A. Thielen, 19 pass	at Seattle, 12/10/18	6 pass to D. Cook
xs. Chicago, 12/30/18. xs. Atlanta, 9/8/19. xs. Oakland, 9/22/19. xs. Oakland, 9/22/19. xs. Dasks to A. Thielen, 9 ass to A. Thielen, 52 pass to A. Thi		
us. Atlanta, 9/8/19		
at Green Bay, 9/15/19  3.5 pass to S. Diggs  5. Oakland, 9/22/19  3.6 pass to A. Thielen, 9 pass to A. Thielen, 9 pass to A. Thielen, 9 pass to A. Thielen vs. Philadelphia, 10/13/19  4. pass to A. Thielen, 62 pass to S. Diggs, 51 pass to S. Diggs, 11 pass to S. Diggs at Detroit, 10/20/19  2. pass to A. Thielen, 62 pass to S. Diggs, 51 pass to S. Diggs, 11 pass to S. Diggs at Detroit, 10/20/19  4. pass to B. Johnson, 16 pass to A. A. Didlen, 9 pass to K. Rudolph at Kansas City, 11/3/19  4. pass to B. Johnson, 16 pass to A. A. Didlen, 9 pass to K. Rudolph at Cantas City, 11/3/19  5. pass to K. Rudolph at Cantager, 11/7/19  5. pass to K. Rudolph at Seattle, 12/2/19  5. pass to K. Pass to K. Pass to K. Rudolph at Seattle, 12/2/2/20  6. pass to K. Pas		
us. Dakland, 9/22/19		
at New York Giants, 10/6/19		
s. Philadelphia. 10/13/19		
at Detroit, 10/20/19		
at Kansas City, 11/3/19.  at Dallas, 11/10/19.  at Seattle, 12/2/19.  58 pass to S. R. Rudolph, 1 pass to K. Rudolph at Seattle, 12/2/19.  58 pass to S. Diggs, 32 pass to K. Rudolph at Seattle, 12/2/19.  58 pass to L. Treadwell, 3 pass to K. Rudolph at Seattle, 12/2/19.  58 pass to L. Treadwell, 3 pass to K. Rudolph at Seattle, 12/2/19.  58 pass to L. Treadwell, 3 pass to K. Rudolph at Seattle, 12/2/19.  59 pass to S. Diggs at New Orleans, 1/5/20*  40 pass to S. Diggs at New Orleans, 1/5/20*  41 pass to S. Diggs at New Orleans, 1/5/20.  41 pass to S. Diggs or Green Bay, 9/13/20.  57 pass to A. Thielen, 19 pass to A. Thielen, 20 pass to A. Thielen, 30 pass to D. Cook vs. Detroit, 11/8/20.  31 pass to A. Thielen, 30 pass to A. Thielen, 30 pass to D. Cook vs. Detroit, 11/8/20.  32 pass to A. Thielen, 30 pass to A. Thielen, 30 pass to D. Cook vs. Detroit, 11/8/20.  32 pass to A. Thielen, 30 pass to A. Thielen, 30 pass to D. Jefferson, 20 pass to A. Thielen, 30 pass to D. Cook vs. Detroit, 11/8/20.  32 pass to A. Thielen, 30 pass to D. Jefferson, 30 pass to D. Jefferson, 30 pass to D. Cook vs. Detroit, 11/8/20.  33 pass to A. Thielen, 30 pass to D. Jefferson, 10 pass to D. Jefferson, 30 pass to D. Jeffe		
at Dallas, 11/10/19.		
vs. Derver, 11/17/19		
at Seattle, 12/2/19		
vs. Detroit, 12/8/19		
at LA Chargers, 12/15/19		
ss. Green Bay, 12/23/19 at New Orleans, 1/5/20* at New Orleans, 1/5/20* at San Francisco, 1/11/20*		
at New Orleans, 1/5/20*		
at San Francisco, 1/11/20*  vs. Green Bay, 9/13/20.  vs. Tennessee, 9/27/20  16 pass to A. Thielen, 19 pass to A. Thielen, 20 pass to A. Thielen at Seattle, 10/11/20  3 pass to A. Thielen, 3 pass to A. Thielen, 49 pass to A. Thielen at Seattle, 10/11/20  3 pass to A. Thielen, 6 pass to A. Thielen at Seattle, 10/11/20  3 pass to A. Thielen, 6 pass to A. Thielen at Seattle, 10/11/20  50 pass to D. Jefferson, 2 pass to A. Thielen, 6 pass to D. Jefferson at Green Bay, 11/1/20  50 pass to D. Soy pass to D. Smith Jr., 22 pass to A. Abdullah, 1 pass to I. Smith Jr. at Chicago, 11/16/20  9 pass to I. Smith Jr., 22 pass to A. Abdullah, 1 pass to I. Smith Jr. at Chicago, 11/16/20  2 pass to A. Thielen, 3 pass to A. Thielen, 6 pass to A. Thielen, 5 pass to A. Thielen, 5 pass to A. Thielen, 5 pass to D. Jefferson vs. Carolina, 11/29/20  12 pass to J. Jefferson, 10 pass to J. Jefferson, 10 pass to J. Jefferson vs. Carolina, 11/29/20  12 pass to J. Jefferson, 10 pass to J. Jefferson, 10 pass to J. Jefferson, 10 pass to C. Beebe vs. Jacksonville, 12/6/20  3 pass to A. Thielen, 12 pass to C. Ham, 20 pass to J. Jefferson at Tampa Bay, 12/13/20  3 pass to A. Thielen, 12 pass to J. Smith Jr., 4 pass to I. Smith Jr. vs. Chicago, 12/20/20  3 pass to A. Thielen, 20 pass to T. Conklin at New Orleans, 12/25/20  2 pass to J. Smith Jr., 4 pass to I. Smith Jr., 1 pass to A. Thielen at Detroit, 1/3/21  28 pass to A. Mattison, 4 pass to A. Abdullah, 40 pass to C. Beebe, 1 run at Cincinnati, 9/12/21  28 pass to A. Thielen, 20 pass to A. Thielen, 21 pass to J. Jefferson vs. Seattle, 9/26/21  7 pass to T. Conklin, 15 pass to A. Thielen, 3 pass to J. Jefferson vs. Seattle, 9/26/21  7 pass to T. Conklin, 15 pass to A. Thielen, 3 pass to J. Jefferson vs. Seattle, 9/26/21  7 pass to T. Conklin, 15 pass to A. Thielen, 3 pass to J. Jefferson vs. Detroit, 10/10/21  2 pass to J. Jefferson, 1 run, 1 pass to A. Thielen at Baltimore, 1 pass to A. Thielen, 2 pass to J. Jefferson, 1 run, 1 pass to A. Thielen at Baltimore, 1 pass to A. Thielen, 2 pass to J		
vs. Green Bay, 9/13/20		
vs. Tennessee, 9/27/20		
at Houston, 10/4/20		
at Seattle, 10/11/20		
vs. Atlanta, 10/18/20		
at Green Bay, 11/1/20		
vs. Detroit, 11/8/20		
at Chicago, 11/16/20		
vs. Dallas, 11/22/20		
vs. Carolina, 11/29/20		
vs. Jacksonville, 12/6/20		
at Tampa Bay, 12/13/20		
vs. Chicago, 12/20/20		
at New Orleans, 12/25/20		
at Detroit, 1/3/21		
at Cincinnati, 9/12/21		
at Arizona, 9/19/21		
vs. Seattle, 9/26/21		
vs. Detroit, 10/10/21	vs. Seattle, 9/26/21	
vs. Detroit, 10/10/21	vs. Cleveland, 10/3/21	
vs. Dallas, 10/31/21		
at Baltimore, 11/7/21	at Carolina, 10/17/21	2 pass to C. Herndon, 5 pass to A. Thielen, 27 pass to K. Osborn
at Los Angeles Chargers, 11/14/21	vs. Dallas, 10/31/21	20 pass to A. Thielen
vs. Green Bay, 11/21/21		
at San Francisco, 11/28/21		
at Detroit, 12/5/21		
vs. Pittsburgh, 12/9/21		
at Chicago, 12/20/21		
vs. Los Ángeles Rams, 12/26/21		
vs. Chicago, 1/9/22		
	_	,
Total		
	Total	

		Einal	Pre Drive		Drive	Drive		Start	Lact	Drive	Net	Time
Date	Opponent		Score	OTR	Start	End	Scoring Play	LOS		Plavs	Yds	Poss.
12/9/12	Baltimore	31-28	20-28	4	4:47	0:29	Garcon 11t catch	WAS15	BAL11	13	85	4:18
12/3/12	Daitiiiioie	31-28	28-28	OT	13:23	11:37	Forbath 34 FG	BAL24	BAL16	3	8	1:46
10/4/15	Philadelphia		16-20	4	6:05	0:26	Garcon 4t catch	WAS0	PHI4	15	90	5:39
10/25/15	Tampa Bay		24-30	4	2:24	0:24	Reed 6t catch		TB6	11	80	2:00
12/13/15	Chicago	24-21	21-21	4	1:24 (3)	14:07	Hopkins 47 FG		CHI29	7	51	2:17
9/25/16	NY Giants		26-27	4	7:53	1:51	Hopkins 37 FG	WAS25		10	56	6:02
10/2/16	Cleveland	31-20	17-20	4	1:07(3)	10:39	Thompson 5t catch	WAS9	CLES	10	91	5:28
10/2/10	Cicveiana	31-20	24-20	4	6:28	4:25	Jones 1t run	CLE39	CLE1	4	39	2:03
10/30/16	Cincinnati		24-27	4	3:15	1:07	Hopkins 40 FG	WAS33	CIN22	10	45	2:08
11/13/16	Minnesota		20-20	4	12:54	9:33	Hopkins 50 FG	WAS8	MV32	7	60	3:21
12/11/16	Philadelphia		21-22	4	4:59	1:53	Thompson 25t run	WAS23	PHI25	8	77	3:06
9/17/17	LA Rams		20-20	4	7:16	1:49	Grant 11t catch	WAS30	LA11	10	70	5:27
	San Francisco		17-17	4	3:01 (3)	10:34	Hopkins 21 FG	WAS25	SF3	16	72	7:27
,,			20-17	4	8:22	3:28	Cousins 7t run	WAS16	SF7	9	84	4:54
11/5/17	Seattle	17-14	10-14	4	1:34	0:59	Kelley 1t run	WAS30	SEA1	4	70	0:35
11/23/17	NY Giants	20-10	10-10	4	8:33	3:31	Doctson 14t catch		NYG14	8	60	5:02
9/16/18	Green Bay	29-29*	21-29	4	1:45	0:36	Thielen 22t catch	MIN25	GB22	8	75	1:14
11/17/19	Denver	27-23	20-23	4	8:15	6:01	Rudolph 32t catch	MIN33	DEN32	5	67	2:14
1/5/20 N	New Orleans#	26-20	20-20	OT	15:00	10:40	Rudolph 4t catch	MIN25	N04	9	75	4:20
11/16/20	Chicago	19-13	13-13	4	14:49	10:10	Thielen 6 catch	MIN37	CHI6	9	63	4:43
11/29/20	Carolina	28-27	21-27	4	1:51	0:46	Beebe 10t catch	MIN25	CAR10	7	75	1:05
12/6/20	Jacksonville	27-24	24-24	OT	7:13	1:49	Bailey 23 FG	JAX 46	JAX 5	11	41	5:24
10/10/21	Detroit	19-17	16-17	4	0:37	0:00	Joseph 54 FG	MIN 18	DET 36	5	46	0:37
10/17/21	Carolina	34-28	28-28	OT	10:00	5:55	Osborn 27t catch	MIN 25	CAR 27	9	75	4:12
11/21/21	Green Bay	34-31	31-31	4	2:08	0:00	Joseph 29 FG	MIN 25	GB11	8	59	2:08
1/9/22	Chicago	31-17	17-10	4	10:59	8:11	Osborn 21t catch	MIN 13	CHI21	6	87	2:49
., .,												

# **FAST START UNDER CENTER**

Kirk Cousins has shown his accuracy and poise during his 4 seasons in Minnesota and ranks among the all-time leading QBs in team history. In 2020, he threw the 2nd-most TD passes in club history for a season, and he is the franchise leader in passer rating among QBs with 1,500+ attempts.

VIK RK 1 2 3 4	INGS COMPLETION % IN A SEASON
VIK RK 1 2 3 4 5 6 7	INGS PASSER RATING IN A SEASON PLAYER, SEASON PLAYER, SEASON Daunte Culpepper, 2004
RK 1t 1t 1t	INGS 400+ YARD PASSING GAMES IN A SEASON PLAYER, SEASON 400+ GAMES Kirk Cousins, 2018 2 Daunte Culpepper, 2004 2 Warren Moon, 1994 2  APLETIONS IN A GAME BY A VIKING
RK 1 2t 2t	PLAYER, GAME
304 RK 1 2 3	COMPLETION GAMES IN A CAREER BY A VIKING PLAYER
ATT RK 1t 1t 3	EMPTS IN A SEASON BY A VIKINGS PLAYER           PLAYER, SEASON         ATTEMPTS           Kirk Cousins, 2018         606           Warren Moon, 1995         606           Warren Moon, 1994         601           Tommy Kramer, 1981         593

COM RK 1 2 3 4 5	PLETIONS IN A SEASON BY A VIKING PLAYER, SEASON
PAS: RK 1 2 3 4 5 6	SING YARDS IN A SEASON BY A VIKING         PLAYER, SEASON       PASS. YARDS         Daunte Culpepper, 2004       4,717         Kirk Cousins, 2018       4,298         Kirk Cousins, 2020       4,265         Warren Moon, 1994       4,264         Warren Moon, 1995       4,228         Kirk Cousins, 2021       4,221
PAS: RK 1 2 3 4 4 4 4	SING TDS IN A SEASON BY A VIKING   PLAYER, SEASON   PASS. TD   Daunte Culpepper, 2004   39   Kirk Cousins, 2020   35   Randall Cunningham, 1998   34   Kirk Cousins, 2021   33   Warren Moon, 1995   33   Brett Favre, 2009   33   Daunte Culpepper, 2000   33   Daunte Culpepper, 2000   33   33
CAR RK 1 2 3 4 5	EER STARTS BY VIKINGS QUARTERBACKS           PLAYER         STARTS           Fran Tarkenton         170           Tommy Kramer         110           Daunte Culpepper         80           Kirk Cousins         63           Wade Wilson         48
CAR RK 1 2 3 4 5	EER WINS BY VIKINGS QUARTERBACKS           PLAYER         WINS/STARTS           Fran Tarkenton         91/170           Tommy Kramer         54/110           Daunte Culpepper         38/80           Kirk Cousins         33/63           Brad Johnson         28/46

# CAMERON DANTZLER

POSITION: Cornerback
HEIGHT/WEIGHT: 6-2/190
DOB: 9-3-98

HOMETOWN: Hammond, Louisiana

COLLEGE: Mississippi State ACQUIRED: D3a (#89) '20

NFL SEASON: 3
VIKINGS SEASON: 3

 2021 GP/GS
 Career GP/GS
 Playoffs GP/GS

 14/7
 25/17
 0/0

# OFF THE FIELD

- · Majored in human development and family sciences.
- Nicknamed "Needle" as a kid, sold custom T-shirts with a needle logo following the NFL Draft to benefit NoKid Hungry, a program
  that provides meals and nutrition education for families in need.
- Played on a 7-on-7 team in high school with Vikings TE and fellow New Orleans native Irv Smith, Jr.
- · Has a son, Cameron, Jr., and daughter, Carmyn.

## **TRANSACTIONS**

Selected by the Minnesota Vikings in the third round (89th overall) in the 2020 NFL Draft on 4/24/20.

## **CAREER NOTES**

#### Honor

Named All-Rookie by Pro Football Writers Association, the first Vikings CB to have the honor since Dewayne Washington in 1994.

#### 2021 - Minnesota Vikings

- Appeared in 14 games with seven starts during his second year in the NFL, totaling 52 tackles and eight passes defensed, the second-most on the team.
- Started at Chicago (12/20) and recorded seven tackles and one forced fumble on Bears QB Justin Fields.
- · Started at Detroit (12/5) and recorded his third career interception with a 4th-quarter snag off a Jared Goff pass.
- · Started at Baltimore (11/7) and totaled 10 tackles in a career-high 96 defensive snaps.
- · Started his first game of the 2021 season vs Dallas (10/31).
- · Had two solo tackles in 25 defensive snaps at Carolina (10/17).
- · Placed on Reserve/COVID-19 on 10/4 and activated on 10/14.
- Appeared in a season-high 72 defensive snaps vs. Cleveland (10/4) and had five tackles for one pass defensed.
- · Played nine snaps on special teams vs. Seattle (9/26).
- Saw the first action of the season at Arizona (9/19) totaling one tackle and breaking up a pass from Kyler Murray to A.J. Green in
  the end zone late in the 4th quarter.
- Inactive Week 1 at Cincinnati (9/12).

## 2020 - Minnesota Vikings

- Started 10 of 11 games played at CB, tying for fourth in the NFL among rookie DBs with three tackles for loss, and his two INTs tied for fifth
- · Named to PFWA All-Rookie Team, the first Vikings CB to have the honor since Dewayne Washington in 1994.
- Helped tie a Vikings record as one of six rookies to start a game when he opened Christmas Day game at New Orleans (12/25).
- · Joined fellow rookie CB Jeff Gladney as starters at CB.
- · Started at RCB in NFL debut vs. Green Bay (9/13) and made four solo tackles as the only Vikings rookie to start in season opener.
- Inactive Weeks 2-3 due to a rib injury (9/20).
- Tallied three tackles in second career start at Houston (10/4).
- Ranked third on the team at Seattle with five tackles (10/11).
- Had career-high 12 tackles and two tackles for loss vs. Atlanta (10/18).
- Placed on Reserve/COVID-19 on 10/28 and activated from list on 10/31.
- Had two tackles before exiting the game with a neck injury in the 1st quarter at Green Bay (11/1).
- Inactive Weeks 9-10 with a concussion.
- Had four tackles in both Weeks 11 and 12 and added a tackle for loss and his first career pass defensed vs. Carolina (11/29).
- Notched his first career INT off Mike Glennon in the 2nd quarter and later added a forced fumble and fumble recovery vs. Jacksonville (12/6).
- Recorded second INT, off Mitchell Trubisky, in the end zone for a touchback and had three tackles vs. Chicago (12/20).

#### College - Mississippi State

- Started final 22 games of the 35 he played for Bulldogs, all 13 games of the 2018 season and 9 games during 2019 before injuries sidelined him.
- Was a Second-Team All-SEC honoree by The Associated Press as a sophomore in 2018.
- · Bulldogs CB group in 2019 did not allow a TD pass as a unit.
- Helped Bulldogs win the Egg Bowl rivalry games against Mississippi during the 2018 and 2019 regular seasons; posted career-high
  nine tackles in his final game at MSU in cross-state rivalry against Ole Miss.
- Missed 2019 regular-season games vs. Kansas State, Texas A&M and Abilene Christian and Music City Bowl against Louisville, with team going 1-3 in the games he missed en route to a 6-7 mark overall.
- Snared first career INT off Heisman Trophy winner Lamar Jackson in 2017 TaxSlayer Bowl against Louisville, part of a four-INT day
  against Jackson by the Bulldogs in the 31-27 win.
- Notched 1.5 career sacks, a full sack in 2018 when he hauled down Tua Tagovailoa vs. Alabama and shared a sack in 2019 of Heisman winner Joe Burrow vs. LSU.
- · Helped MSU to an 8-5 mark and a berth in the Outback Bowl in 2018, falling to lowa.
- · Had a pair of INTs on the 2018 season, grabbing INTs against Florida and at LSU and shared a sack at LSU.
- MSU capped the 2017 season with a 9-4 mark and bowl win over Louisville.

## Prep - St. Thomas Aquinas

- · Ranked as a 3-star prospect by ESPN, Rivals and Scout as a QB and DB at St. Thomas Aquinas.
- Led club to a 12-1 mark and a berth in the state semifinals for the first time in school history.
- Ran for 1,901 yards and 26 TDs as a senior and threw for 1,381 yards and 11 TDs, helping him earn All-State in Class 2A, and was District 7-2A MVP.
- · As a track standout, set school record and won state title in 2015 with a 23-3 1/4 long jump.

	DANTZLER'S REGULAR SEASON STATISTICS										
Year	GP/GS	Solo	Asst.	Total TKL	Sacks	INTs	PD	TFL	QBH	FF/FR	ST TKL
2020 (Min)	11/10	36	10	46	0.0	2	3	3	0	1/1	0
2021 (Min)	14/7	44	8	52	0.0	1	8	0	0	1/0	0
Totals	25/17	79	18	97	0.0	3	11	3	0	2/1	0

#### SINGLE-GAME CAREER HIGHS (\* - playoffs)

Tacklesvs. Atlanta, 10/18/20	<b>Tackles for Loss</b> 2vs. Atlanta, 10/18/20
<b>Solo Tackles</b> 10	Passes Defensed2 at Detroit, 12/6/21
Interceptions	Forced Fumbles
Fumbles Recovered1 vs. Jacksonville, 12/6/20	

	DANTZLER'S GAME-BY-GAME										
2020	MIN	U	А	T	TFL	SK	QН	FF	FR	INT	PD
9/13	GB*	4	0	4	0.0	0.0	0	0	0	0	0
9/20	@ IND					INAC	TIVE				
9/27	TEN					INAC	TIVE				
10/4	@ H0U*	4	0	4	0	0.0	0	0	0	0	0
10/11	@ SEA*	4	1	5	0	0.0	0	0	0	0	0
10/18	ATL*	9	2	11	2	0.0	0	0	0	0	0
11/1	@ GB*	2	0	2	0	0.0	0	0	0	0	0
11/8	DET					INAC	TIVE				
11/16	@ CHI					INAC	TIVE				
11/22	DAL	0	4	4	0	0.0	0	0	0	0	0
11/29	CAR*	2	2	4	1	0.0	0	0	0	0	1
12/6	JAX*	3	1	4	0	0.0	0	1	1	1	1
12/13	@ TB*	2	0	2	0	0.0	0	0	0	0	0
12/20	CHI*	3	0	3	0	0.0	0	0	0	1	1
12/25	@ NO*	1	0	1	0	0.0	0	0	0	0	0
1/3/20	@ DET					INAC	TIVE				
GP/GS: 1	1/10	36	10	46	3	0.0	0	1	1	2	4

2021	MIN	U	Α	Т	TFL	SK	QH	FF	FR	INT	PD
9/12	@ CIN		A		IFL	INAC		FF	FK	IIN I	FU
			_		_			_	_	_	
9/19	@ ARZ	1	0	1	0	0.0	0	0	0	0	1
9/26	SEA	0	0	0	0	0.0	0	0	0	0	0
10/3	CLE	4	1	5	0	0.0	0	0	0	0	1
10/10	DET					RESERVE	/COVID-19				
10/17	@ CAR	2	0	2	0	0.0	0	0	0	0	0
10/31	DAL*	7	0	7	0	0.0	0	0	0	0	2
11/7	@ BAL*	10	0	10	0	0.0	0	0	0	0	0
11/14	@ LAC*	2	0	2	0	0.0	0	0	0	0	0
11/21	GB	0	0	0	0	0.0	0	0	0	0	0
11/28	@ SF	0	0	0	0	0.0	0	0	0	0	0
12/5	@ DET*	1	1	2	0	0.0	0	0	0	1	2
12/9	PIT	0	2	2	0	0.0	0	0	0	0	1
12/20	@ CHI*	6	1	7	0	0.0	0	1	0	0	0
12/26	LAR*	3	3	6	0	0.0	0	0	0	0	0
1/2/22	@ GB					INAC	TIVE				
1/9/22	CHI	8	1	9	0	0.0	0	0	0	0	1
GP/GS: 1	4/7	44	9	53	0	0.0	0	1	0	1	8

# **ROOKIE REAPS REWARDS**

Cameron Dantzler earned a spot on the 2020 Pro Football Writers of America's All-Rookie team, joining an elite group of Vikings defensive backs who have garnered the honor. Dantzler snared both of his INTs in the final five games of the season despite missing five contests during the season due to injury. Dantzler and fellow rookie WR Justin Jefferson earned spots on the All-Rookie team for 2020.

VIKINGS DEFENSIVE BACKS ON PFWA ALL-ROUKIE TEAM	
PLAYER, SEASONPOS	
Dewayne Washington, 1994CB	
Orlando Thomas, 1995	
Harrison Smith, 2012	
Cameron Bantalor 2020	

DANTZLER'S INTERCEPTIONS							
GAME	QB	. INT (YDS)					
vs. Jacksonville, 12/6/20	Mike Glennon	1 (0)					
vs. Chicago, 12/20/20	Mitchell Trubisky	1 (TB)					
at Detroit, 12/6/21	Jared Goff	1 (0)					
Total		3 (0)					

# 7



# **CHRISTIAN DARRISAW**

POSITION: Tackle HEIGHT/WEIGHT: 6-5/315

DOB: 6-2-99
HOMETOWN: Upper Marlboro, Maryland

COLLEGE: Virginia Tech ACQUIRED: D1 (#23) '21

NFL SEASON: 2 VIKINGS SEASON: 2

**2021 GP/GS Career GP/GS Playoffs GP/GS** 12/10 0/0

# OFF THE FIELD

- · Majored in business information technology.
- · Developing an interest in bowhunting, a hobby he picked up during his college days at Virginia Tech.

#### TRANSACTIONS

Selected by the Minnesota Vikings in the first round (23rd overall) in the 2021 NFL Draft on 4/29/21.

# **CAREER NOTES**

- Was part of six-member ACC first-round draft pick group in 2021, tied with the Big Ten for second-most first-round selections behind the SEC.
- Became the second offensive lineman drafted in the first round by the Vikings in three seasons, joining Garrett Bradbury in 2019 and gives the Vikings the fourth OL drafted in the Rounds 1 & 2 in the past four drafts - Brian O'Neill (2nd, 2018), Bradbury (1st, 2019), Ezra Cleveland (2nd, 2020), Darrisaw (1st, 2021).
- · Is the second T from Virginia Tech drafted in the first round, joining Duane Brown in 2008, the No. 26 pick by Houston.
- . The seventh T drafted by the Vikings in the first round in Vikings history and the fifth-highest at No. 23.
- The Vikings entered the 2021 Draft with the No. 14 pick in the first round but traded with the New York Jets to acquire pick No. 23 to select Darrisaw.
- Darrisaw was the fourth T drafted in 2021, following Oregon's Penei Sewell (No. 7, Detroit), Northwestern's Rashawn Slater (No. 13, LA Chargers) and Alabama's Alex Leatherwood (No. 17, Las Vegas).
- Virginia Tech produced consecutive selections in the 2021 first round, CB Caleb Farley went to Tennessee with pick No. 22 and Darrisaw went 23rd.

## 2021 - Minnesota Vikings

- Played in 12 games and started 10 all at LT.
- · Returned from injury to start at Chicago (12/20).
- · Missed at Detroit (12/5) and vs. Pittsburgh (12/9) due to an ankle injury.
- Started the first game of his career at Carolina (10/17) in Week 6, helping the team produce the third-most offensive yards in team
  history while allowing zero sacks as a team.
- Made his offensive debut, playing in 28 snaps on offense vs. Detroit (10/10).
- Active for his first career NFL game vs. Cleveland (10/3), appearing in one special teams snap.
- Inactive for the first three games of the season.

## College - Virginia Tech

- Finished VT career with 35 starts in 35 games played.
- Named First-Team All-ACC in 2020.
- · Started all 10 games he played in 2020 at LT, completing three-season streak where he started every game he played.
- Hokies went 5-6 in 2020, winning annual rivalry game over Virginia to cap the season.
- Helped VT to an 8-5 mark and a berth in the Belk Bowl against Kentucky in 2019.
- · Started all 13 games on the season at LT in 2019.
- Earned three berths on the PFF College ACC Team of the Week during the 2019 season vs. North Carolina, vs. Wake Forest and at Georgia Tech.
- As a true freshman in 2018, started all 12 games he played, including starting in his opening college game, a win over No. 19 Florida State in the season opener. By starting the season opener, he was one of nine true freshmen in BCS football to start on the offensive line in the season opener in 2018.
- Helped Hokies to an OT win over Virginia in 2018.
- Helped VT to a berth in the Military Bowl vs. Cincinnati to cap the 2018 season.

# Prep - Riverdale Baptist

- Played in 2017 at Fork Union Military Academy.
- Played in Maryland Crab Bowl All-Star game as a senior at Riverdale Baptist High.

# **TACKLE TRADITION**

The Vikings made Christian Darrisaw the seventh tackle drafted in the first round in team history in 2D21 and the first tackle taken in the first round since 2D12. Of the six previous first-round tackles, five have gone on to be Pro Bowl players, including Ron Yary, who is in the Hall of Fame.

VIKINGS HIGHEST DRAFTED OFFENSIVE TACKLES	
PLAYER	ROUND/YEAR
Ron Yary, USC	1/1968
Steve Riley, USC	1/1974
Todd Steussie, Cal	1/1994
Korey Stringer, Ohio State	1/1995
Bryant McKinnie, Miami	1/2002
Matt Kalil, USC	
Christian Darrisaw, Virginia Tech	

DARRISAW'S CAREER GAMES/STARTS						
Year	GP/GS					
2021 (Min)	12/10					
Totals	12/10					

# ZACH DAVIDSON





POSITION: Tight End HEIGHT/WEIGHT: 6-7/251

DOB: 7-15-98

HOMETOWN: Webb City, Missouri

**COLLEGE:** Central Missouri ACOUIRED: D5b (#168) '21

NEL SEASON: 1 VIKINGS SEASON: 1

2021 GP/GS Career GP/GS Plavoffs GP/GS N/A

# OFF THE FIELD

- Majored in sport management.
- Enjoys fishing in his free time.

## TRANSACTIONS

• Selected by the Minnesota Vikings in the fifth round (168th overall) in the 2021 NFL Draft on 5/1/21.

# CAREER NOTES

- One of best TEs in Division II in 2019, was a consensus First-Team All-America, but 2020 season was canceled due to COVID-19.
- Earned three straight All-MIAA honors as a punter from 2017-19.
- Holds top spots among TEs in the Mules record book for TD catches in a game (4), TD catches in a season (15), receiving yards in a game (225) and highest season punting average (44.3).
- As a punter, had 137 punts for a 42.4 avg. with 48 inside the 20 and 29 of 50+ yards without a blocked punt in his career.
- Is the 12th Mule to be drafted into the NFL and the first since TE Delanie Walker by San Francisco in 2006 and the second-highest drafted player (No. 168) from Central Missouri, only trailing DE Roderick Green (No. 153 to Baltimore) from the 2004 NFL Draft.

#### 2021 - Minnesota Vikings

· Signed to Vikings practice squad prior to Week 1.

#### College - Central Missouri

- · Began UCM career as a punter, eventually working into the lineup at TE starting in 2018. Played in 36 career games.
- · As a junior in 2019, finished with 40 catches for 894 yards and 15 receiving TDs, a Mules record. His TDs (15) along with yards per catch (22.3) ranked in the top-10 in Division II. Caught a career-high four TDs at Missouri Southern and recorded a TD in nine of the
- · Had three games of 100+ yards and a career-high 225 at Missouri Western, the best by a UCM TE and fourth most overall.
- · Continued to punt for the Mules in 2019, landing 19 punts inside the 20, had 9 of 50+ yards and a career-long 67-yarder.
- Led the MIAA with a 42.8 avg. in 2018 with 15 inside the 20 and 9 of 50+. Named 2nd-Team All-Central Region and All-MIAA.
- Got his first action at TE in 2018, catching 11 passes for 239 yards (21.7 avg) and three TDs with season-high 87 yards at Pitt State.
- Punted in 2017 and set team-record 44.3 avg., second in the nation in Division II. Recorded 11 punts of 50+ and 14 inside the 20 for the season to earn Second-Team All-MIAA.

## Prep - Webb City

- First-Team All-State, All-District and All-Conference as a senior at Webb City High in suburban Joplin, Missouri.
- Helped lead the Cardinals to two state championships, three district titles and three conference championships.







**POSITION:** Guard/Center **HEIGHT/WEIGHT:** 6-6/318

**DOB:** 9-15-91

HOMETOWN: Asotin, Washington

COLLEGE: Idaho
ACQUIRED: FA '22
NFL SEASON: 6

VIKINGS SEASON: 1

 2021 GP/GS
 Career GP/GS
 Playoffs GP/GS

 17/16
 80/72 - MIA
 0/0

# OFF THE FIELD

- · Majored in general studies.
- · Rode the 14-mile Dolphins Ride in the 2020 Dolphins Cancer Challenge.
- Annually participated in the AARP Foundation Million Meal Pack to pack more than one million meals in a single day for older adults in the South Florida community.
- · In 2019, packed meals with the Parkland community following the shooting at Marjory Stoneman Douglas High School.
- · Participated in the 2019 DCC 5K.
- Participated in the 2018 Dolphins Cancer Challenge Golf Tournament.
- · Fished in the 2017 Fins Weekend Fishing Tournament.

# **TRANSACTIONS**

- Signed as an undrafted free agent by the Seattle Seahawks on 5/9/15.
- · Waived by the Seattle Seahawks on 8/31/15.
- · Cut by the Seattle Seahawks on 9/1/15.
- · Waived by the New York Jets on 8/29/16.
- Cut by the New York Jets on 8/30/16.
- Added to the New York Jets practice sqaud on 11/1/16.
- · Cut by the New York Jets on 11/15/16.
- · Added to the Dolphins practice squad on 11/22/16.
- Signed Reserve/Future contract with the Dolphins on 1/10/17.
- · Re-signed with the Dolphins on 4/1/19.
- Placed on Reserve/COVID-19 on 11/23/20.
- Activated from COVID-19 by the Dolphins on 11/16/20.
- · Released by the Dolphins on 3/24/22.
- · Signed by the Minnesota Vikings on 3/29/22.

### **CAREER NOTES**

- Played in 80 career games with starts, all with Miami.
- Only the third player in Dolphins history to start games at four different offensive line positions (RT, RG, LG and LT). Jeff Dellenbach started at all five positions while Nate Garner started at LG, C, RG and RT.
- Became one of five players in Dolphins history to start at three positions on the offensive line in a season (2017) and the only firstyear player to do so.

### 2021 - Miami Dolphins

Played in a career-high 1,064 offensive snaps in 2021, recording only four penalties (two false start, two holding).

#### 2020 - Miami Dolphins

- · Played in all 16 games with 15 starts, five at right tackle, four at left tackle and six at right guard.
- Started at right guard and protected QB Tua Tagovailoa and did not allow a sack against San Francisco.
- Started at right guard and protected QB Tua Tagovailoa and did not allow a sack against the LA Chargers on Nov. 15, 2020.
- It was the first time the Dolphins did not allow a sack in a game since Oct. 14, 2018 vs. Chicago.

### 2019 - Miami Dolphins

. Started 15 games, three at left tackle and 12 at right tackle.

### 2018 - Miami Dolphins

- Started all 16 games and was the team's only player to participate in all 920 offensive snaps.
- Started at right guard and protected QB Ryan Tannehill, who completed 17-of-23 passes (73.9 pct.) for 289 yards and three TDs against Oakland on Sept. 23, 2018.

#### 2017 - Miami Dolphins

- · Played in all 16 games with 10 starts.
- Became one of five players in Dolphins history to start at three positions on the offensive line in a season and the only first-year player to do so.

### 2016 - Miami Dolphins/New York Jets

· Spent the season on the Miami and New York Jets practice squads.

#### 2015 - Seattle Seahawks

· Went to training camp with the Seattle Seahawks.

#### 2015 - Idaho

- · Four-year letterman (2011-14) and three-year starter, playing in 39 games with 27 starts.
- · Spent first two seasons playing defense and totaled 22 tackles (10 solo), two passes defensed and one fumble recovery.
- · Moved from defensive tackle to offensive tackle after his sophomore season (2012).
- In 2014, played in all 11 games with nine starts at quick tackle.
- As a junior in 2013, started five games at strong tackle.
- Started all 12 games at defensive tackle; 13 tackles (seven solo), one pass defensed and one fumble recovery in 2012.
- · Led the team with five quarterback hurries in 2012.
- · As a freshman in 2011, played in all 11 games with one start; nine tackles (three solo) and one pass defensed.
- Redshirted in 2010.

#### 2015 - Prep

- · Played tight end and defensive line at Asotin High School.
- Also participated in basketball and baseball.
- · As a senior in 2009, had 10 receptions for 169 yards (16.9 avg.) and four TDs; 35 tackles (14 solo), 2.0 sacks, one pass defensed, one fumble recovery and 1 blocked punt.
- First-Team All-State and First-Team All-District at tight end.

DAVIS' CAREER GAMES	
Year	GP/GS
Year	16/0
2018 (MIA)	16/16
2019 (MIA)	15/15
2020 (MIA)	16/15
2021 (MIA)	17/16
2021 (MIA) Totals	80/72
Playoffs	0/0



# 152



### **WYATT DAVIS**

**POSITION:** Guard **HEIGHT/WEIGHT:** 6-4/315

**DOB:** 2-17-99

HOMETOWN: Bellflower, California

COLLEGE: Ohio State ACQUIRED: D3c (#86) '21

NFL SEASON: 2
VIKINGS SEASON: 2

 2021 GP/GS
 Career GP/GS
 Playoffs GP/GS

 6/0
 6/0
 0/0

### OFF THE FIELD

- Grandfather, Willie Davis, is a Pro Football Hall of Fame (1981) DE who played for Cleveland and Green Bay during a 12-year career, earning six All-Pros and winning two Super Bowls (I, II).
- · Majored in communications, named an OSU Scholar-Athlete.
- Son of Inge and Duane Davis, father is an actor who has played roles of famous athletes such as Joe Louis and Buster Douglas and
  had a starring role in The Program as Alvin Mack, co-starring with Halle Berry, James Caan and Omar Epps.
- Brother, David, played football at Washington State and California from 2011-16.

### **TRANSACTIONS**

• Selected by the Minnesota Vikings in the third round (78th overall) in the 2021 NFL Draft on 4/29/21.

### **CAREER NOTES**

- · 2020 Big Ten Conference Rimington-Pace Offensive Lineman of the Year, the first G in Ohio State history to win the award.
- Two-time All-American and Two-time All-Big Ten Conference honoree in 2019 and 2020.
- Named to the Big Ten Network's All-Decade team for the 2010s.
- Selected in the third round (86th overall) of the 2021 NFL Draft after spending four years at Ohio State. One of 10 Buckeyes selected in 2021, matching Alabama for producing most picks.

#### 2021 - Minnesota Vikings

- Was active but did not play at Baltimore (11/7), at Detroit (12/5) and vs. Pittsburgh (12/9).
- · Appeared on special teams at Carolina (10/17) in Week 6.
- Inactive Week 4 vs. Cleveland (10/3), Week 5 vs. Detroit (10/10) and Week 8 vs. Dallas (10/31).
- · Appeared in his first career NFL game at Cincinnati (9/12) in Week 1, playing in four special teams snaps.
- Played in seven special teams snaps at Arizona (9/19) and six vs. Seattle (9/26).

#### College - Ohio State

- Secured a starting role for the final two games of the 2018 season and was a full-time starter in 2019 and 2020, opening all 14
  games in 2019.
- Named a team captain in 2020 and was part of teams that went 13-1 in 2018, 13-1 in 2019 and 7-1 in 2020.
- His opening two starts of his career to cap the 2018 season came in the Big Ten Championship (vs. Northwestern) and the Rose Bowl (vs. Washington).
- Played a key role in OSU winning three Big Ten East division titles, three Big Ten titles and winning the Rose Bowl after the 2018 season.
- Helped Buckeyes to berths in the College Football Playoff in 2019 and 2020, falling to Clemson in the semifinal game in 2019 and advancing to the national title game in 2020 against Alabama. Ohio State topped Clemson in the 2020 semifinal 49-28 to earn a spot in the National Championship Game.
- Was a two-time First-Team All-America, Two-time All-Big Ten Conference and the 2020 Big Ten Conference Rimington-Pace
  Offensive Lineman of the Year.
- · Played in all 14 games and started two as a redshirt freshman in 2018 with 241 snaps on offense and 106 on special teams.
- · Named Player of the Game in 2019 after a 28-17 win over Penn State where the Buckeyes logged 229 rushing yards and two TDs.

### Prep - St. John Bosco

- · Led St. John Bosco to a 13-2 season and the Division I CIF championship as a senior in 2016.
- Named LA Times' Southern California Player of the Year.
- · Two-time member of the American Family Insurance All-USA Football Team and a U.S. Army All-American.
- U.S. Army's Clenn Davis Award winner for epitomizing the Army's high standards for excellence in community service, education and athletic distinction.
- Rated No. 1 G prospect in nation as by Rivals, 247Sports and Scout.

DAVIS' CAREER GAMES/STARTS	
Year	GP/GS
2021 (Min)	6/0
Totals	6/0

# ANDREW DEPAOLA



Plavoffs GP/GS



2021 GP/GS

17/0

POSITION: Long Snapper HEIGHT/WEIGHT: 6-1/229

DOB: 7-28-87

HOMETOWN: Parkton, Maryland

**COLLEGE:** Rutgers ACQUIRED: FA '20 **NFL SEASON:** 8 VIKINGS SEASON: 3

Career GP/GS 89/0 (24/0 - Min, 48/0 - TB, 16/0 - Chi, 1/0 - Oak)

# OFF THE FIELD

Married to high school sweetheart Amy; couple has a daughter, Grace, and son, Andrew III.

- Earned degree in labor relations from Rutgers.
- Sister, Ashley, was a Baltimore Ravens cheerleader.
- Teammates at Rutgers with younger brother, Nick.
- Brother, Vince, played football at Towson.
- Between leaving Rutgers in 2010 and making an NFL roster in 2014 he worked as his family's pub and at Best Buy.

### TRANSACTIONS

- Signed by the Tampa Bay Buccaneers on 8/6/12.
- Cut by the Tampa Bay Buccaneers on 8/27/12.
- Signed to a reserve/future contract with the Tampa Bay Buccaneers on 1/3/13.
- Re-signed with the Tampa Bay Buccaneers on 5/14/14.
- Re-signed with the Tampa Bay Buccaneers on 4/5/16.
- Signed with the Tampa Bay Buccaneers on 8/22/17.
- Waived by the Tampa Bay Buccaneers on 9/1/17.
- Acquired via waivers by the Chicago Bears on 9/3/17.
- Signed by the Oakland Raiders on 3/16/18.
- Placed on IR by the Oakland Raiders on 9/13/18.
- Cut by the Oakland Raiders on 8/25/19.
- Signed by the Carolina Panthers on 8/28/19.
- Cut by the Carolina Panthers on 8/30/19.
- Signed to Minnesota Vikings practice squad on 11/21/20.
- Activated by the Minnesota Vikings on 12/2/20. Reverted to Minnesota Vikings practice squad on 11/23/20.
- Protected by the Minnesota Vikings on 11/24/20.
- Activated by the Minnesota Vikings on 11/28/20.
- Released by the Minnesota Vikings on 8/31/21.
- Signed by the Minnesota Vikings on 9/2/21.

#### CAREER NOTES

- Handled long-snapping duties for Chicago in 2017 after spending three seasons (2014-16) with Tampa Bay.
- Spent the 2012 and 2013 training camps with the Buccaneers prior to serving as the primary long snapper from 2014-16.
- Entered NFL in 2012 as a rookie free agent with Tampa Bay.
- Took over long-snapping duties for the Vikings in the final seven games of 2020 and all of 2021.
- Was out of football in 2019 but returned in 2020 with Vikings.
- Capped Rutgers career in 2009 but did not roster on an NFL team until 2014.

# 2021 - Minnesota Vikings

· Handled long-snapping duties for every game of the 2021 season and finished with four special teams tackles on the season.

### 2020 - Minnesota Vikings

- Appeared in 7 games and had one special teams tackle in 2020 after becoming the Vikings long snapper in Week 11.
- Signed to the Vikings practice squad on 11/21.
- Made his Vikings debut vs. Dallas after being elevated from the practice squad for the Week 11 matchup (11/22).
- Standard elevation from practice squad to active roster on 11/28, the day before playing vs. Carolina.
- Served as the Vikings long snapper as K Dan Bailey went 2-for-2 on FGs and PAT attempts and P Britton Colquitt averaged 51.0 yards on three punts vs. Carolina (11/29).
- Signed to Vikings active roster on 12/2.
- Made lone special teams tackle of season at Detroit (1/3).

### 2019 - Not on a team

- Was not on an NFL team in 2019.
- Spent offseason and training camp with Oakland, released on 8/25.
- · Signed on 8/28 by Carolina and released 8/30.

### 2018 - Oakland Raiders

- Had season-ending ACL tear in season opener, going on Injured Reserve on 9/13.
- Signed as a free agent with Oakland on 3/16.

#### 2017 - Chicago Bears

- · Played in all 16 games for Chicago after spending all of training camp and preseason with Tampa Bay.
- · Pat O'Donnell set career highs in punts (87), yards (4,708) and average (47.0), finishing in the top-10 in the league in each category.

#### 2016 - Tampa Bay Buccaneers

- Played in all 16 contests for the third consecutive season.
- Snapped for K Roberto Aguayo in his rookie season as he connected on 32-of-34 PATs.
- · Bryan Anger finished third in the league with 37 punts inside the 20 in his first season with the Buccaneers.

#### 2015 - Tampa Bay Buccaneers

- · Played in all 16 contests and recorded four special teams tackles for the second straight year.
- · Jake Schum set career high with 56 punts for 2,348 yards.
- Recorded one special teams tackle vs. Tennessee (9/13).
- Made one tackle and snapped for seven punts at Houston (9/27).

### 2014 - Tampa Bay Buccaneers

- · Played in all 16 games and had four special teams tackles.
- Made NFL debut and had one tackle vs. Carolina (9/7).
- Registered one stop on special teams vs. both New Orleans (10/5) and Minnesota (10/26).
- Made one tackle on special teams at Carolina (12/14).

### 2013 - Tampa Bay Buccaneers

Spent offseason and training camp with team.

### 2012 - Tampa Bay Buccaneers

· Signed as a free agent 8/12, released 8/27.

#### College - Rutgers

- · Appeared in 39 games during his career at Rutgers (2005-09), including every game his final three seasons.
- Rutgers went 36-16 during his tenure, winning four straight bowl games, playing under Head Coach Greg Schiano.
- · While serving as holder in 2007, threw a 15-yard TD pass vs. South Florida on a fake FG.
- Recorded five tackles (5 solo) during the 2009 season, his lone season as the full-time long snapper.
- Was on depth chart as a QB early in college career, moving to WR in 2008 and took over long-snapping duties when regular snapper was injured.
- Served as the primary holder for FGs from 2006-08.
- Redshirted as a true freshman in 2005

### **Prep - Hereford High School**

- · Helped Hereford High School in Parkton, Maryland, to the 2A state title as a sophomore and runner-up finish as a senior.
- · Was a three-year starter at QB.
- · Threw for 2,092 yards with 22 TDs as a senior, earning All-Metro and All-State honors.
- Earned All-County honors twice and County Offensive Player of the Year by the Baltimore Sun.
- · Earned All-Metro honors as a baseball player.

	DEPAOLA'S REGULAR SEASON STATISTICS											
1			SP	ECIAL TEAMS TACKI	LES							
Year	GP/GS	Solo	Asst	Total	FF	FR						
2014 (TB)	16/0	3	1	4	0	0						
2015 (TB)	16/0	4	0	4	0	0						
2016 (TB)	16/0	0	0	0	0	0						
2017 (CHI)	16/0	1	0	1	0	0						
2018 (OAK)	1/0	0	0	0	0	0						
2020 (MIN)	7/0	1	0	1	0	0						
2021 (MIN)	17/0	2	2	4	0	0						
Total	89/0	11	3	14	0	0						





POSITION: Safety HEIGHT/WEIGHT: 6-2/210

DOB: 6-25-98

HOMETOWN: Charlotte, North Carolina

COLLEGE: North Carolina ACQUIRED: UDFA '20

NFL SEASON: 3 VIKINGS SEASON: 3

2021 GP/GS Career GP/GS Plavoffs GP/GS 9/0 9/0

## **OFF THE FIELD**

- Mother is a UNC graduate and brother, Torin, Jr., played basketball at North Carolina State and currently plays professionally in
- Father, Torin, played six seasons with Oakland and St. Louis; he wears No. 46 in honor of his dad's NFL jersey number.
- Brother, Torin, Jr., played basketball at N.C. State.
- Majored in communications.
- Teammates at UNC with Vikings LB Chazz Surratt and FB Jake Bargas.

### **TRANSACTIONS**

- Signed by the Minnesota Vikings as an undrafted free agent on 4/26/20.
- Waived by the Minnesota Vikings on 8/31/21.
- Added to the Minnesota Vikings practice squad on 9/1/21.

### **CAREER NOTES**

### 2021 - Minnesota Vikings

- Was elevated a total of nine times from the practice squad and contributed on special teams, totaling three special teams tackles on the season.
- Elevated via COVID-19 replacement at Chicago (12/20), at Green Bay (1/2/22) and vs. Chicago (1/9/22).
- Elevated from practice squad via standard elevation at Detroit (12/5).
- Elevated via COVID-19 replacement at Baltimore (11/7), at Los Angeles (11/14), vs. Green Bay (11/21) and at San Francisco (11/28) and saw action on special teams.
- Elevated from the practice squad to the active roster for Week 2 at Arizona (9/19), making his NFL debut playing 10 special teams
- Signed to Vikings practice squad prior to Week 1.

### 2020 - Minnesota Vikings

- Went through training camp with Vikings before being sidelined by injury.
- Joined Vikings as a rookie free agent following the 2020 Draft.

### College - North Carolina


- Started all 33 games he played over his final three games at UNC and had a pair of INTs as a sophomore and junior, picking off Virginia and Duke in 2018, after having a career-high two interceptions against Notre Dame as a sophomore in 2017.
- Earned Honorable Mention All-ACC as a senior when he ranked third on the team with 83 tackles and led with six PBU.
- Ranked third on team as a sophomore with 71 tackles and added 55 as a junior. As a true freshman in 2016, he had 32 tackles and played in all 13 games.

# Prep - Vance

Standout on offense and defense at Vance High in Charlotte, was ranked as the No. 14 player in North Carolina by Rivals and the No. 17 safety in the country.

	DORN'S REGULAR SEASON STATISTICS												
Year	GP/GS	Solo	Asst.	Total TKL	Sacks	INTs	PD	TFL	QВН	FF/FR	ST TKL		
2020 (Min)	0/0				INJL	JRED RESE	RVE						
2021 (Min)	9/0	0	0	0	0.0	0	0	0	0	0/0	3		
Totals	9/0	0	0	0	0.0	0	0	0	0	0/0	3		

				DOR	N'S GAI	ME-BY-C	AME						
2021	MIN	U	A	T	TFL	SK	ÓН	FF	FR	INT	PD		
9/12	@ CIN					PRACTIC	E SQUAD						
9/19	@ ARZ	0	0	0	0	0	0	0	0	0	0		
9/26	SEA					PRACTIC	E SQUAD						
10/3	CLE		PRACTICE SQUAD										
10/10	DET		PRACTICE SQUAD										
10/17	@ CAR		PRACTICE SQUAD										
10/31	DAL					PRACTIC	E SQUAD						
11/7	@ BAL	0	0	0	0	0	0	0	0	0	0		
11/14	@ LAC	0	0	0	0	0	0	0	0	0	0		
11/21	GB	0	0	0	0	0	0	0	0	0	0		
11/28	@ SF	0	0	0	0	0	0	0	0	0	0		
12/5	@ DET	0	0	0	0	0	0	0	0	0	0		
12/9	PIT					PRACTIC	E SQUAD						
12/20	@ CHI	0	0	0	0	0	0	0	0	0	0		
12/26	LAR					PRACTIC	E SQUAD						
1/2/22	@ GB	0	0	0	0	0	0	0	0	0	0		
1/9/22	CHI	0	0	0	0	0	0	0	0	0	0		
GP/GS: 9			0	0									



Myles Dorn's father, Torin, also played at North Carolina and had a 6-year NFL career with the Raiders and Rams. Myles wears #46 as a tribute to his dad.

# TROY DYE





POSITION: Linebacker HEIGHT/WEIGHT: 6-3/225

DOB: 9-18-96

HOMETOWN: Norco. California

COLLEGE: Oregon

ACQUIRED: D4c (#89) '20

NFL SEASON: 3 VIKINGS SEASON: 3

2021 GP/GS Career GP/GS Plavoffs GP/GS 17/1 28/6

### **OFF THE FIELD**

- Father, Mark, played football at San Jose State and spent time in Houston Astros minor league system.
- Older brother, Tony, was a S at UCLA and played in the NFL from 2012-14. Tony was also a hockey standout, playing on Team USA in the Junior Olympics, and was offered a scholarship from prep powerhouse Shattuck-St. Mary's in Faribault, Minnesota.
- Older brother, Jordan, played WR at Sterling College in Kansas and younger brother, Travis, is a RB at Oregon.

### TRANSACTIONS

- Drafted by the Minnesota Vikings in the fourth round (132nd overall) in the 2020 NFL Draft on 4/25/20.
- Placed on IR by the Minnesota Vikings on 9/24/20.
- Placed on IR/Designated to Return on 10/26/20.

### CAREER NOTES

#### 2021 - Minnesota Vikings

- Played in all 17 games to start the season, contributing mostly on special teams and leading the team in special teams tackles with 11.
- Started his lone game of the season in the finale vs. Chicago (1/9/22) where he totaled four tackles on defense.

#### 2020 - Minnesota Vikings

- Appeared in 11 games (5 starts), finishing with 27 tackles, one QBH and two PDs. Also had a special teams tackle.
- Made NFL debut in season opener vs. Green Bay (9/13).
- Started games at Green Bay (11/1), vs. Detroit (11/8), vs. Carolina (11/29), at Tampa Bay (12/13) and vs. Chicago (12/20).
- Placed on Reserve/Injured list on 9/24.
- Designated for return from IR on 10/26, activated on 10/31.
- Started first career game at Green Bay and had one tackle as the Vikings upset the Packers, 28-22 (11/1).
- Had four tackles vs. Detroit (11/8).
- Made two tackles, first QBH and PD at Chicago on MNF (11/16).
- Tallied four solo tackles vs. lacksonville (12/6).
- Recorded a career-high six tackles vs. Chicago (12/20).
- Had four tackles and a PD at Detroit (1/3).

### College - Oregon

- Only player in Oregon history to lead the team in tackles four straight seasons (2016-19); finished third in program history in career tackles (397).
- Left Oregon second among Power Five players with 397 career tackles and had 19 games with 10+ tackles, tying a school record.
- Started 48 of 50 career games for Ducks, notching 397 tackles, 15 sacks, five INTs, 14 PBU, 44 TFL, three FF, one FR. Best season was 2018 with 115 tackles, 2.0 sacks and one INT. Started 39 straight games from 2017-19.
- Named to The Associated Press All-Pac-12 First Team in 2019, Coaches All-Pac-12 Second Team in 2017 and 2018 and Coaches All-Pac-12 Honorable Mention in 2016
- Played the final eight games of his career with a cast on his right hand due to a broken thumb and finished his senior season.
- Helped Oregon improve its record every year on campus going 4-8 in 2016, 7-6 in 2017 (Las Vegas Bowl loss to Boise State), 9-4 in 2018 (RedBox Bowl win over Michigan State) and 12-2 in 2019 (Rose Bowl win over Wisconsin).

# Prep - Norco High School

- Enrolled early at Oregon in January 2016, a consensus 3-star.
- First-Team All-CIF and Co-Defensive Player of the Year in the Big VIII League as a senior.

	DYE'S REGULAR SEASON STATISTICS												
Year	GP/GS	Solo	Asst.	Total TKL	Sacks	INTs	PD	TFL	QBH	FF/FR	ST TKL		
2020 (Min)	11/5	13	15	28	0.0	0	2	0	1	0/0	1		
2021 (Min)	17/1	3	6	9	0.0	0	0	0	0	0/0	11		
Totals	28/6	16	21	37	0.0	0	2	0	1	0/0	12		

<b>Tackles</b>	Tackles for Loss
<b>Solo Tackles</b> 4 vs. Jacksonville, 12/6/20	Passes Defensed 12x, last at Detroit, 1/3/21
InterceptionsN/A	Forced Fumbles N/A
Fumbles Recovered N/A	

				DVE	'S GAM	E-BY-G/	\ME				
2020	MIN	U	Α	T	TFL	SK SK	OH	FF	FR	INT	PD
9/13	GB	0	0	0	0.0	0.0	0	0	0	0	0
9/20	@ IND	0	0	0	0.0	0.0	0	0	0	0	0
9/27	TEN			J	0.0	RESERVE					Ū
10/4	@ HOU					RESERVE	. ,				
10/11	@ SEA					RESERVE					
10/18	ATL					RESERVE	. ,				
11/1	@ GB*	1	0	1	0	0.0	0	0	0	0	0
11/8	DET*	3	2	5	0	0.0	0	0	0	0	0
11/16	@ CHI	0	3	3	0	0.0	1	0	0	0	1
11/22	DAL	1	0	1	0	0.0	0	0	0	0	0
11/29	CAR*	1	2	3	0	0.0	0	0	0	0	0
12/6	JAX	4	0	4	0	0.0	0	0	0	0	0
12/13	@ TB*	1	0	1	0	0.0	0	0	0	0	0
12/20	CHI*	1	5	6	0	0.0	0	0	0	0	0
12/25	@ NO					INAC	TIVE				
1/3/20	@ DET	1	3	4	0	0.0	0	0	0	0	1
GP/GS: 1	11/5	13	15	28	0	0.0	1	0	0	0	2
2021	MIN	U	Α	Т	TFL	CI/	OII	FF		1017	
		U	A		IFL	SK	ÓН	rr	FR	INT	PD
9/12	@ CIN	0	0	0	0	0.0	<b>ŲН</b> О	0	<b>FR</b> 0	0	0 0
							<u> </u>				
9/19	@ CIN	0	0	0	0	0.0	0	0	0	0	0
9/19 9/26	@ CIN @ ARZ	0	0	0	0	0.0 0.0	0	0	0	0	0
9/19 9/26 10/3	@ CIN @ ARZ SEA	0 0 0	0 0 0	0 0 0	0 0 0	0.0 0.0 0.0	0 0	0 0 0	0 0 0	0 0 0	0 0 0
9/19 9/26 10/3 10/10	@ CIN @ ARZ SEA CLE	0 0 0	0 0 0	0 0 0	0 0 0	0.0 0.0 0.0 0.0	0 0 0	0 0 0	0 0 0	0 0 0	0 0 0
9/19 9/26 10/3 10/10 10/17	@ CIN @ ARZ SEA CLE DET	0 0 0 0	0 0 0 0	0 0 0 0	0 0 0 0	0.0 0.0 0.0 0.0	0 0 0 0	0 0 0 0	0 0 0 0	0 0 0 0	0 0 0 0
9/19 9/26 10/3 10/10 10/17 10/31	@ CIN @ ARZ SEA CLE DET @ CAR	0 0 0 0 0	0 0 0 0 0	0 0 0 0 0	0 0 0 0 0	0.0 0.0 0.0 0.0 0.0	0 0 0 0	0 0 0 0 0	0 0 0 0 0	0 0 0 0 0	0 0 0 0 0
9/19 9/26 10/3 10/10 10/17 10/31 11/7	@ CIN @ ARZ SEA CLE DET @ CAR DAL	0 0 0 0 0	0 0 0 0 0	0 0 0 0 0	0 0 0 0 0	0.0 0.0 0.0 0.0 0.0 0.0	0 0 0 0 0	0 0 0 0 0	0 0 0 0 0	0 0 0 0 0	0 0 0 0 0
9/19 9/26 10/3 10/10 10/17 10/31 11/7	@ CIN @ ARZ SEA CLE DET @ CAR DAL @ BAL	0 0 0 0 0 0	0 0 0 0 0 0	0 0 0 0 0 0	0 0 0 0 0 0	0.0 0.0 0.0 0.0 0.0 0.0 0.0	0 0 0 0 0	0 0 0 0 0 0	0 0 0 0 0 0	0 0 0 0 0 0	0 0 0 0 0 0
9/19 9/26 10/3 10/10 10/17 10/31 11/7 11/14	@ CIN @ ARZ SEA CLE DET @ CAR DAL @ BAL @ LAC	0 0 0 0 0 0	0 0 0 0 0 0	0 0 0 0 0 0	0 0 0 0 0 0 0	0.0 0.0 0.0 0.0 0.0 0.0 0.0 0.0	0 0 0 0 0 0	0 0 0 0 0 0	0 0 0 0 0 0	0 0 0 0 0 0	0 0 0 0 0 0
9/19 9/26 10/3 10/10 10/17 10/31 11/7 11/14 11/21 11/28	@ CIN @ ARZ SEA CLE DET @ CAR DAL @ BAL @ LAC GB	0 0 0 0 0 0 0	0 0 0 0 0 0 0	0 0 0 0 0 0 0	0 0 0 0 0 0 0 0	0.0 0.0 0.0 0.0 0.0 0.0 0.0 0.0 0.0	0 0 0 0 0 0 0	0 0 0 0 0 0 0	0 0 0 0 0 0 0	0 0 0 0 0 0 0	0 0 0 0 0 0 0
9/19 9/26 10/3 10/10 10/17 10/31 11/7 11/14 11/21 11/28 12/5 12/9	@ CIN @ ARZ SEA CLE DET @ CAR DAL @ BAL @ LAC GB @ SF @ DET PIT	0 0 0 0 0 0 0 0 0	0 0 0 0 0 0 0 0 0	0 0 0 0 0 0 0 0	0 0 0 0 0 0 0 0	0.0 0.0 0.0 0.0 0.0 0.0 0.0 0.0 0.0	0 0 0 0 0 0 0	0 0 0 0 0 0 0 0	0 0 0 0 0 0 0 0	0 0 0 0 0 0 0 0	0 0 0 0 0 0 0 0
9/19 9/26 10/3 10/10 10/17 10/31 11/7 11/14 11/21 11/28 12/5 12/9	© CIN  © ARZ  SEA  CLE  DET  © CAR  DAL  © BAL  © LAC  GB  © SF  © DET	0 0 0 0 0 0 0 0 0	0 0 0 0 0 0 0 0 0 0	0 0 0 0 0 0 0 0 0	0 0 0 0 0 0 0 0 0	0.0 0.0 0.0 0.0 0.0 0.0 0.0 0.0	0 0 0 0 0 0 0 0	0 0 0 0 0 0 0 0	0 0 0 0 0 0 0 0	0 0 0 0 0 0 0 0 0	0 0 0 0 0 0 0 0
9/19 9/26 10/3 10/10 10/17 10/31 11/7 11/14 11/21 11/28 12/5 12/9 12/20	@ CIN @ ARZ SEA CLE DET @ CAR DAL @ BAL @ LAC GB @ SF @ DET PIT	0 0 0 0 0 0 0 0 0 0	0 0 0 0 0 0 0 0 0 0	0 0 0 0 0 0 0 0 0 0	0 0 0 0 0 0 0 0 0	0.0 0.0 0.0 0.0 0.0 0.0 0.0 0.0	0 0 0 0 0 0 0 0	0 0 0 0 0 0 0 0 0	0 0 0 0 0 0 0 0 0	0 0 0 0 0 0 0 0 0	0 0 0 0 0 0 0 0
9/19 9/26 10/3 10/10 10/17 10/31 11/7 11/14 11/21 11/28 12/5 12/9 12/20 12/26	@ CIN @ ARZ SEA CLE DET @ CAR DAL @ BAL @ LAC GB @ SF @ DET PIT @ CHI	0 0 0 0 0 0 0 0 0 0 0	0 0 0 0 0 0 0 0 0 0 0 0	0 0 0 0 0 0 0 0 0 0	0 0 0 0 0 0 0 0 0 0	0.0 0.0 0.0 0.0 0.0 0.0 0.0 0.0 0.0 0.0	0 0 0 0 0 0 0 0 0 0	0 0 0 0 0 0 0 0 0 0 0	0 0 0 0 0 0 0 0 0 0 0	0 0 0 0 0 0 0 0 0 0 0	0 0 0 0 0 0 0 0 0
9/12 9/19 9/26 10/3 10/10 10/17 10/31 11/7 11/14 11/21 11/28 12/5 12/9 12/20 12/20 12/26 19/22 19/922 GP/GS: 1	@ CIN @ ARZ SEA CLE DET @ CAR DAL @ BAL @ LAC GB @ SF @ DET PIT @ CHI LAR @ GB CHI*	0 0 0 0 0 0 0 0 0 0 0 0	0 0 0 0 0 0 0 0 0 0 0 0 0	0 0 0 0 0 0 0 0 0 0 0 0	0 0 0 0 0 0 0 0 0 0	0.0 0.0 0.0 0.0 0.0 0.0 0.0 0.0 0.0 0.0	0 0 0 0 0 0 0 0 0 0 0	0 0 0 0 0 0 0 0 0 0 0	0 0 0 0 0 0 0 0 0 0 0	0 0 0 0 0 0 0 0 0 0 0	0 0 0 0 0 0 0 0 0 0







POSITION: Tight End HEIGHT/WEIGHT: 6-3/250

DOR: 9-1-96

HOMETOWN: Hawley, Minnesota

COLLEGE: North Dakota State

ACOUIRED: W (lax) '21 NEL SEASON: 3 **VIKINGS SEASON: 2** 

2021 GP/GS Career GP/GS Playoffs GP/GS 5/0 12/4 (5/0 - Min, 7/4 Jax) 0/0

### **OFF THE FIELD**

- Majored in sport management, earning degree in August 2019, playing his final season at NDSU as a graduate student.
- Wore No. 82 at NDSU and again with the Vikings.
- Joins Adam Thielen (Detroit Lakes), C.J. Ham (Duluth Denfeld) and Ryan Connelly (Eden Prairie) as Minnesota native players with the Vikings in 2022.

### **TRANSACTIONS**

- Signed as a undrafted free agent by the Jacksonville Jaguars on 4/27/20.
- Added to the laguars practice squad on 9/14/20.
- Activated by the Jacksonville Jaguars on 10/22/20.
- Waived by the Jacksonville Jaguars on 8/31/21.
- Signed by the Minnesota Vikings off waivers on 9/1/21.
- Placed on IR by the Minnesota Vikings on 10/28/21.

### **CAREER NOTES**

#### 2021 - Minnesota Vikings/Jacksonville Jaguars

- · Appeared in five games for the Vikings, totaling two special teams tackles.
- Placed on IR on 10/28 and activated on 1/8/22.
- · Claimed by Minnesota off waivers from Jacksonville on 9/1.
- Played on both offense in special teams in Weeks 2-5.
- Inactive Week 1 at Cincinnati (9/12) and Week 6 at Carolina (10/17).

#### 2020 - Jacksonville Jaguars

- · Played in seven of the opening 11 games of his rookie season with four starts.
- Caught a 10-yard pass vs. Pittsburgh (11/22).
- Notched a 2-point conversion at LA Chargers (10/25) on a pass from Gardner Minshew, a play that gave Jacksonville a 29-22 lead but eventually lost the game.
- · Spent final five weeks of season on IR.

#### College - North Dakota State

- Part of Bison program that went 57-3 in his four seasons playing, winning three straight FCS national titles from 2017-20 and going 45-1, claiming championships over JMU (2017, 2019) and Eastern Washington (2018).
- Named Second-Team All-America by AFCA as a senior when he had 15 catches for 199 yards and five TDs as a senior in 2019.
- Named All-Missouri Valley Football Conference First-Team as a senior and Second-Team as a junior.
- Was a Campbell Trophy semifinalist as a senior and named to the 2020 Hampshire Honor Society.
- His 16 career receiving TDs leads all Bison TEs.
- Saw action in 15 career playoff games from 2016-19, redshirting in 2015.

### Prep - Hawley High School

- Standout in football and basketball at Hawley High.
- Earned All-State as a senior in football and a spot on the Minnesota Vikings All-State team.
- Left Hawley as the school's all-time leading scorer in basketball.

	ELLEFSON'S REGULAR SEASON STATISTICS													
				RECEIVING		RUSHING								
Year	GP/GS	No.	Yds.	Avg.	Lg.	TD	Att.	Yds.	Avg.	Lg.	TD			
2020 (JAX)	7/4	1	10	10.0	10	0	0	0	0.0	0	0			
2021 (Min)	5/0	0	0	0.0	0	0	0	0	0.0	0	0			
Total	12/4	1	10	10.0	10	0	0	0	0.0	0	0			

Receptions	1	vs. Pittsburgh, 11/10/20	2-Point Conversion 1	at LAC, 10/25/20 (Minshew pass)
Receiving Yards	10	vs. Pittsburgh, 11/10/20		
Long Reception	10	vs. Pittsburgh, 11/10/20		
Touchdowns		N/A		

				ELLEFS	ON'S G	AME-B	/-GAME				
2020	JAX	No.	Yds.	Avg.	Lg.	TD	No.	Yds.	Avg.	Lg.	TD
				RECEIVING					RUSHING		
9/13	IND	0	0	0.0	0	0	0	0	0.0	0	0
9/20	@ TEN*	0	0	0.0	0	0	0	0	0.0	0	0
9/24	MIA	0	0	0.0	0	0	0	0	0.0	0	0
10/4	@ CIN	0	0	0.0	0	0	0	0	0.0	0	0
10/11	@ HOU	0	0	0.0	0	0	0	0	0.0	0	0
10/18	DET	0	0	0.0	0	0	0	0	0.0	0	0
10/25	@ LAC	0	0	0.0	0	0	0	0	0.0	0	0
11/8	HOU*	0	0	0.0	0	0	0	0	0.0	0	0
11/15	@ GB	0	0	0.0	0	0	0	0	0.0	0	0
11/22	PIT*	1	10	10.0	10	0	0	0	0.0	0	0
11/29	CLE*	0	0	0.0	0	0	0	0	0.0	0	0
12/6	@ MIN					Reserve	/Injured				
12/13	TEN					Reserve	/Injured				
12/20	@ BAL					Reserve	/Injured				
12/27	CHI					Reserve	/Injured				
1/3	@ IND					Reserve	/Injured				
GP/GS:	7/4	1	10	10.0	10	0	0	0	0.0	0	0

2020	MIN	No.	Yds.	Avg.	Lg.	TD	No.	Yds.	Avg.	Lg.	TD	
				RECEIVING					RUSHING			
9/12	@ CIN					INAC	TIVE					
9/19	@ ARZ	0	0	0.0	0	0	0	0	0.0	0	0	
9/26	SEA	0	0	0.0	0	0	0	0	0.0	0	0	
10/3	CLE	0	0	0.0	0	0	0	0	0.0	0	0	
10/10	DET	0	0	0.0	0	0	0	0	0.0	0	0	
10/17	@ CAR					Reserve/Injured						
10/31	DAL					Reserve/Injured						
11/7	@ BAL					Reserve/Injured						
11/14	@ LAC					Reserve/Injured						
11/21	GB					Reserve	/Injured					
11/28	@ SF					Reserve	/Injured					
12/5	@ DET					Reserve	/Injured					
12/9	PIT					Reserve	/Injured					
12/20	@ CHI					Reserve	/Injured					
12/26	LAR					Reserve/Injured						
1/2/22	@ GB					Reserve/Injured						
1/9/22	CHI	0	0	0.0	0	0	0	0	0.0	0	0	
GP/GS	5/0	0	0	0.0	0	0	0	0	0.0	0	0	



# **NATE HAIRSTON**





2021 GP/GS

16/1

POSITION: Cornerback
HEIGHT/WEIGHT: 6-0/185

**DOB:** 6-30-94

HOMETOWN: Frederick, Maryland

COLLEGE: Temple ACQUIRED: FA '22 NFL SEASON: 6 VIKINGS SEASON: 1

**Career GP/GS**59/18 (19/1 - DEN, 27/11 - IND, 13/6 - NYI)

2/0 - IND

### **OFF THE FIELD**

- Majored in strategic communications.
- · Son of Robinette and Nathan Hairston.
- · Born Nathan Hairston, Goes by "Nate."
- He and S Justin Simmons are trying to get Colorado lawmakers to urge the state to prohibit arresting children 12 years old and younger in cases excluding homicide.
- Supports the Players Coalition.
- · Active supporter of the American Civil Liberties Union and his local Boys & Girls Club in his home state of Maryland.

### **TRANSACTIONS**

- Drafted in the fifth round (158th overall) in the 2017 NFL Draft by the Indianapolis Colts 5/12/17.
- Traded from the Colts to the New York Jets on 8/29/19.
- · Signed by the New York Jets on 9/7/20.
- Waived by the New York Jets on 10/1/20.
- Added to the Baltimore Ravens practice squad on 10/12/20.
- Signed by the Denver Broncos on 12/12/20.
- · Cut by the Denver Broncos on 4/8/21.
- · Signed a two-year deal with the Broncos on 4/9/21.
- Released by the Broncos on 8/31/21.
- · Signed by the Broncos on 9/14/21.
- · Signd by the Minnesota Vikings on 3/29/22.

### **CAREER NOTES**

#### 2021 - Denver Broncos

- · Saw action in 16 regular-season games, a single-season career high, making one start for the Broncos in 2021.
- · Tallied eight total tackles (six solo) and four passes defensed.

#### 2020 - Denver Broncos/Baltimore Ravens/New York Jets

- Acquired by the Broncos from Baltimore's practice squad on Dec. 12, 2020, and appeared in five total games with the NY Jets and Denver.
- Played in two games for the Jets, recording five tackles (four solo) and a special teams stop before playing for Denver in the final three games of the regular season.

### 2019 - New York Jets

- · Appeared in 11 games (six starts) with the NY Jets in 2019, recording 24 tackles (21 solo), one interception and three passes defensed.
- Totaled a season-high six tackles (all solo) at Miami (11/3) and tallied his second career interception to go along with a career-hightying two passes defensed, also vs. Miami (12/8).

#### 2018 - Indianapolis Colts

- Played in 13 games (seven starts) in his second season in Indianapolis in 2018.
- Posted 29 tackles (24 solo), a pass defensed and a special teams stop.
- Also appeared in two postseason games.

#### 2017 - Indianapolis Colts

- Selected by the Colts in the fifth round (158th overall) of the 2017 NFL Draft.
- Registered 35 tackles (26 solo), 2.0 sacks, one interception and five passes defensed in 14 games (four starts) during his rookie season.

### College - Temple

- Played in 43 games for Temple, finishing his career with 20 receptions for 150 yards as a receiver and posted 40 total tackles (31 solo), 3.0 tackles for loss, two interceptions and six passes defensed. Also returned one kick his senior season for 12 yards.
- 2016 Defensive Production Player of the Week (UConn).
- · 2016 Defensive Effort Player of the Week (ECU).
- 2015 Special Teams Player of the Game (UCF).

### Prep - Governor Thomas Johnson High School

- · Attended Governor Thomas Johnson High School in Maryland. Doubled as a wide receiver and defensive back.
- Attended the 2011 Chicago Nike Combine.
- Also attended the 2011 Temple Football Camp.

	HAIRSTON'S REGULAR SEASON STATISTICS											
Year	GP/GS	Solo	Asst.	Total TKL	Sacks	INTs	PD	TFL	QВН	FF/FR	ST TKL	
2017 (IND)	14/4	26	9	25	2.0	1 (21)	5	2	3	0/0	0	
2018 (IND)	13/7	25	5	30	0.0	0	1	0	0	0/0	1	
2019 (NYJ)	11/6	21	3	24	0.0	1 (0)	3	2	1	0/0	0	
2020 (NYJ/DEN)	5/0	5	1	5	0.0	0	0	1	0	0/0	1	
2021 (DEN)	16/1	6	2	8	0.0	0	4	0	0	0/0	0	
Total	59/18	83	21	104	2.0	2 (21)	13	5	4	0/0	2	

	HAIRSTON'S POSTSEASON STATISTICS											
Year	GP/GS	Solo	Asst.	Total TKL	Sacks	INTs	PD	TFL	QBH	FF/FR	ST TKL	
2018 (IND)	2/0	0	0	0	0.0	0	0	0	0	0/0	2	
Totals	2/0	0	0	0	0.0	0	0	0	0	0/0	2	

Tackles	7	at Philadelphia, 9/23/18	Forced FumbleN/A
Solo Tackles	6	3x, last vs. Miami, 11/3/19	Fumble Recovery N/A
Tackles For Loss	1	5x, last at Buffalo, 9/13/20	Pass Defensed
Intercentions	1	2x last vs Miami 12/9/19	

HAIRSTON'S GAME-BY-GAME												
2017 IND U A T TFL SK QH FF FR INT PD												
9/10	@ LAR	1	0	1	0	0.0	0	0	0	0	0	
9/17	ARI*	4	0	4	1	1.0	1	0	0	0	0	
9/24	CLE	3	0	3	0	0.0	0	0	0	0	1	
10/1	@ SEA	3	3	6	1	1.0	1	0	0	0	0	
10/8	SF					INAC	TIVE					
10/16	@ TEN	1	0	1	0	0.0	0	0	0	0	0	
10/22	JAX	3	0	3	0	0.0	0	0	0	0	1	
10/29	@ CIN	0	0	0	0	0.0	1	0	0	0	0	
11/5	@ HOU	2	1	3	0	0.0	0	0	0	0	1	
11/12	PIT	2	0	2	0	0.0	0	0	0	0	0	
11/26	TEN	3	2	5	0	0.0	0	0	0	1 (10)	2	
12/3	@ JAX*	1	3	4	0	0.0	0	0	0	0	0	
12/10	@ BUF	1	0	1	0	0.0	0	0	0	0	0	
12/14	DEN					INAC	TIVE					
12/23	@ BAL*	1	0	1	0	0.0	0	0	0	0	0	
12/31	HOU*	1	0	1	0	0.0	0	0	0	0	0	
GP/GS:	14/4	26	9	12	2	2.0	3	0	0	0	5	
2018	IND	U	A	T	TFL	SK	ÓН	FF	FR	INT	PD	
9/9	CIN*	6	0	6	0	0.0	0	0	0	0	0	
9/16	@ WAS*	4	2	6	0	0.0	0	0	0	0	0	
9/23	@ PHI*	6	1	7	0	0.0	0	0	0	0	1	
9/30	HOU*	4	0	4	0	0.0	0	0	0	0	0	
10/4	@ NE					DID NO	T PLAY					
10/14	@ NYJ*	3	1	4	0	0.0	0	0	0	0	0	
10/21	BUF*	1	0	1	0	0.0	0	0	0	0	1	
10/28	@ OAK*	0	0	0	0	0.0	0	0	0	0	0	
11/11	JAX					INAC	TIVE					
11/18	TEN					INAC	TIVE					
11/25	MIA	0	0	0	0	0.0	0	0	0	0	0	
12/2	@ JAX	0	0	0	0	0.0	0	0	0	0	0	
12/9	@ H0U	0	0	0	0	0.0	0	0	0	0	0	
12/16	DAL	0	1	1	0	0.0	0	0	0	0	0	
12/23	NYG	1	0	1	0	0.0	0	0	0	0	0	
12/30	@ TEN	0	0	0	0	0.0	0	0	0	0	0	
GP/GS:	13/7	25	5	30	0	0.0	0	0	0	0	1	
2010 PL	AVOFFE		Α		TEL	CV .	OU .	FF.	FD.	INT	DD.	
2018 PL 1/5/19	AYOFFS @ HOU	<b>U</b>	<b>A</b> 0	<b>T</b>	TFL O	<b>SK</b> 0.0	<b>QH</b> O	FF O	FR O	INT O	PD O	
1/12/19	@ KAN	0	0	0	0	0.0	0	0	0	0	0	
GP/GS:		0	0	0	0	0.0	0	0	0	0	0	

2019   NY															
9/16 CLE 2 1 3 1 1 0.0 0 0 0 0 0 1 1 9/12															
9/22 @ NE 3 0 3 0 0.0 0 0 0 0 0 0 0 0 0 0 0 0 0 0	9/8	BUF	0	0	0	0	0.0	0	0	0	0	0			
10/6	9/16	CLE	2	1	3	1	0.0	0	0	0	0	1			
10/13	9/22	@ NE	3	0	3	0	0.0	0	0	0	0	0			
10/21 NE 0 0 0 0 0 0 0 0 0 0 0 0 0 0 0 0 0 0	10/6	@ PHI	0	0	0	0	0.0	0	0	0	0	0			
10/27	10/13						INAC	TIVE							
11/3	10/21	NE	0	0	0	0	0.0	0	0	0	0	0			
11/1	10/27	@ JAX	3	2	5	0	0.0	0	0	0	0	0			
III/17	11/3	@ MIA	6	0	6	0	0.0	0	0	0	0	0			
TI   24	11/1	NYG	3	0	3	1	0.0	0	0	0	0	0			
12/1	11/17	@ WAS					INAC	TIVE							
12/8 MIA 1 0 1 0 0 0 0 0 0 0 0 0 1 (0) 2 12/12 @ BAL 3 0 3 0 0 0 0 0 0 0 0 0 0 0 0  12/12 @ BUF 0 0 0 0 0 0 0 0 0 0 0 0 0 0  GP/GS: 11/6 21 3 24 2 0.0 1 0 0 0 0 0 0  GP/GS: 11/6 21 3 24 2 0.0 1 0 0 0 0 0 0 0  GP/GS: 11/6 21 3 24 2 0.0 1 0 0 0 0 0 0 0  GP/GS: 11/6 21 3 24 2 0.0 1 0 0 0 0 0 0 0 0 0  GP/GS: 11/6 2 0 0 0 0 0 0 0 0 0 0 0 0 0 0 0 0 0 0	11/24	OAK					INAC	TIVE							
12/12	12/1	@ CIN					INAC	TIVE							
12/22 PIT	12/8	MIA	1	0	1	0	0.0	1	0	0	1 (0)	2			
12/29	12/12	@ BAL	3	0	3	0	0.0	0	0	0	0	0			
Composition	12/22	PIT					INAC	TIVE							
2020 NYJ/DEN U A T TFL SIK QH FF FR INT PD 9/13 BUF 4 1 5 1 0.0 0 0 0 0 0 0 9/20 CLE    INACTIVE   9/27 @ NE 1 0 1 0 1 0 0.0 0 0 0 0 0 0  12/16 @ PHI   SIGNED BY THE DENVER BRONCOS  12/13 DAL  12/13 DAL  12/14 NE 0 0 0 0 0 0 0 0 0 0 0 0 0 0  12/27 @ JAX 0 0 0 0 0 0 0 0 0 0 0 0 0  12/27 @ JAX 0 0 0 0 0 0 0 0 0 0 0 0 0  12/27 @ JAX 0 0 0 0 0 0 0 0 0 0 0 0 0  12/28 MIA 0 0 0 0 0 0 0 0 0 0 0 0 0 0  1/3 @ MIA 0 0 0 0 0 0 0 0 0 0 0 0 0  1/3 @ NYJ 0 0 0 0 0 0 0 0 0 0 0 0  2021 DEN U A T TFL SK QH FF FR INT PD 9/12 @ NYG 0 0 0 0 0 0 0 0 0 0 0 0 0  9/19 @ JAX 0 0 0 0 0 0 0 0 0 0 0 0 0  9/26 NYJ 0 0 0 0 0 0 0 0 0 0 0 0 0 0  10/3 BAL 0 0 0 0 0 0 0 0 0 0 0 0 0 0  10/3 BAL 0 0 0 0 0 0 0 0 0 0 0 0 0 0  10/10 @ PIT 0 0 0 0 0 0 0 0 0 0 0 0 0 0  10/17 LVR 0 0 0 0 0 0 0 0 0 0 0 0 0 0  10/21 @ CLE 0 0 0 0 0 0 0 0 0 0 0 0 0 0  10/31 WAS 0 0 0 0 0 0 0 0 0 0 0 0 0 0 0  10/31 WAS 0 0 0 0 0 0 0 0 0 0 0 0 0 0 0 0  11/14 PHI 0 0 0 0 0 0 0 0 0 0 0 0 0 0 0  11/15 EXEMPT LLAY	12/29	@ BUF	0	0	0	0	0.0	0	0	0	0	0			
9/13 BUF 4 1 5 1 0.0 0 0 0 0 0 0 0 0 0 9/20 CLE 9/27 @ NE 1 0 1 0 1 0 0.0 0 0 0 0 0 0 0 0 0 0 0 0	GP/GS:	11/6	21	3	24	2	0.0	1	0	0	1	1			
9/13 BUF 4 1 5 1 0.0 0 0 0 0 0 0 0 0 0 9/20 CLE 9/27 @ NE 1 0 1 0 1 0 0.0 0 0 0 0 0 0 0 0 0 0 0 0	2020	NYI/DEN		Α	Ι	TEL	SK	OH	FF .	FR	INT	PD			
9/20 CLE 9/27 @ NE 1 0 1 0 1 0 0.0 0 0 0 0 0 0 0 12//6 @ PHI SIGNED BY THE DENVER BRONCOS  12/13 DAL  EXEMPT LIST  12/19 NE 0 0 0 0 0 0.0 0 0 0 0 0 0 0 0 0 0 0 0															
9/27 @ NE 1 0 1 0 0 0 0 0 0 0 0 0 0 0 1 12/6 @ PHI									-						
12/6			1	0	1	0			0	0	0	0			
12/13 DAL  12/19 NE															
12/19 NE 0 0 0 0 0 0 0 0 0 0 0 0 0 0 0 0 0 12/27 @ JAX 0 0 0 0 0 0 0 0 0 0 0 0 0 0 0 0 0 0 0															
12/27 @ JAX 0 0 0 0 0 0 0.0 0 0 0 0 0 0 0 0 0 0 0			0	0	0	0			0	0	0	0			
1/3 @ MIA															
DEN		•				0						0			
DEN															
9/12 @ NYG 0 0 0 0 0 0 0 0 0 0 0 0 0 0 0 0 9/19 @ JAX 0 0 0 0 0 0 0 0 0 0 0 0 0 0 0 0 0 0 0															
9/19 @ JAX 0 0 0 0 0 0 0 0 0 0 0 0 0 0 0 0 0 9/26 NYJ 0 0 0 0 0 0 0 0 0 0 0 0 0 0 0 0 0 0 0		DEN	U	A	T	TFL	SK	QH	FF	FR	INT	PD			
9/26 NYJ 0 0 0 0 0 0 0 0 0 0 0 0 0 0 0 0 1 10/3 BAL 0 0 0 0 0 0 0 0 0 0 0 0 0 0 0 0 10/10 @ PIT 0 0 0 0 0 0 0 0 0 0 0 0 0 0 0 10/17 LVR 0 0 0 0 0 0 0 0 0 0 0 0 0 0 0 10/21 @ CLE 0 0 0 0 0 0 0 0 0 0 0 0 0 0 0 10/31 WAS 0 0 0 0 0 0 0 0 0 0 0 0 0 0 0 0 11/7 @ DAL 1 0 1 0 0 0 0 0 0 0 0 0 0 0 1 11/7 PHI 0 0 0 0 0 0 0 0 0 0 0 0 0 0 0 0 0 11/28 LAC 1 0 1 0 1 0 0.0 0 0 0 0 0 0 0 11/27 @ KC 0 1 1 0 0 0.0 0 0 0 0 0 0 0 12/12 DET 1 0 1 0 0.0 0 0 0 0 0 0 12/12 DET 1 0 1 0 0.0 0 0 0 0 0 0 12/26 @ LVR 0 0 0 0 0 0 0 0 0 0 0 0 0 1/2 @ LAC 3 2 5 0 0.0 0 0 0 0 0 0 0		@ NYG	0	0	0	0	0.0	0	0	0	0	0			
10/3 BAL 0 0 0 0 0 0 0 0 0 0 0 0 0 0 0 0 0 0 0	9/19	@ JAX	0	0	0	0	0.0	0	0	0	0	0			
10/10 @ PIT 0 0 0 0 0 0 0 0 0 0 0 0 0 0 0 0 0 0 0	9/26	NYJ	0	0	0	0	0.0	0	0	0	0	1			
10/17 LVR 0 0 0 0 0 0 0 0 0 0 0 0 0 0 0 0 0 0 0	10/3	BAL	0	0	0	0	0.0	0	0	0	0	0			
10/21 @ CLE	10/10	@ PIT	0	0	0	0	0.0	0	0	0	0	0			
10/31 WAS 0 0 0 0 0 0 0.0 0 0 0 0 0 0 0 1 11/7 @ DAL 1 0 1 0 0.0 0 0 0 0 0 0 0 1 11/14 PHI 0 0 0 0 0 0 0.0 0 0 0 0 0 0 0 0 11/28 LAC 1 0 1 0 0.0 0 0 0 0 0 0 0 0 0 1 12/5 @ KC 0 1 1 0 0.0 0 0 0 0 0 0 0 0 0 12/12 DET 1 0 1 0 0.0 0 0 0 0 0 0 0 0 12/19 CIN 1 0 1 0 0.0 0 0 0 0 0 0 0 12/26 @ LVR 0 0 0 0 0 0 0 0 0 0 0 0 0 1/2 @ LAC 3 2 5 0 0.0 0 0 0 0 0 0 0	10/17	LVR	0	0	0	0	0.0	0	0	0	0	0			
11/7 @ DAL 1 0 1 0 0.0 0 0 0 0 0 0 0 1  11/14 PHI 0 0 0 0 0 0 0.0 0 0 0 0 0 0 0 0 1  11/28 LAC 1 0 1 0 0 0.0 0 0 0 0 0 0 0 0 0 1  12/5 @ KC 0 1 1 0 0 0.0 0 0 0 0 0 0 0 0 1  12/12 DET 1 0 1 0 0.0 0 0 0 0 0 0 0 0 0 1  12/19 CIN 1 0 1 0 0.0 0 0 0 0 0 0 0 0 1  12/26 @ LVR 0 0 0 0 0 0 0 0 0 0 0 0 0 0 0 0 0 0 0															
11/14 PHI 0 0 0 0 0 0 0.0 0 0 0 0 0 0 0 0 1 11/28 LAC 1 0 1 0 0.0 0 0 0 0 0 0 0 0 1 12/25 @ KC 0 1 1 0 0.0 0 0 0 0 0 0 0 0 12/12 DET 1 0 1 0 0.0 0 0 0 0 0 0 0 12/12 CIN 1 0 1 0 0.0 0 0 0 0 0 0 12/26 @ LVR 0 0 0 0 0 0.0 0 0 0 0 0 0 1/2 @ LAC 3 2 5 0 0.0 0 0 0 0 0 0 1/8 KC	10/31	WAS	0	0	0	0	0.0	0	0	0	0	1			
11/28 LAC 1 0 1 0 0.0 0 0 0 0 0 0 1 12/5 @ KC 0 1 1 0 0.0 0.0 0 0 0 0 0 12/12 DET 1 0 1 0 0.0 0 0 0 0 0 0 12/19 CIN 1 0 1 0 0.0 0 0 0 0 0 12/26 @ LVR 0 0 0 0 0 0.0 0 0 0 0 1/2 @ LAC 3 2 5 0 0.0 0 0 0 0 0 0 1/8 KC	11/7	@ DAL	1	0	1	0	0.0	0	0	0	0	1			
12/5 @ KC 0 1 1 1 0 0.0 0 0 0 0 0 0 0 1 1 1 1 1 0 1 1 1 0 0 0.0 0 0 0	11/14	PHI	0	0	0	0	0.0	0	0	0	0	0			
12/12 DET 1 0 1 0 0.0 0 0 0 0 0 0 1 12/19 CIN 1 0 1 0 0.0 0 0 0 0 0 0 12/26 @ LVR 0 0 0 0 0 0.0 0 0 0 0 0 1/2 @ LAC 3 2 5 0 0.0 0 0 0 0 0 1/8 KC	11/28	LAC	1	0	1	0	0.0	0	0	0	0	1			
12/19 CIN 1 0 1 0 0.0 0 0 0 0 0 0 1 12/26 @ LVR 0 0 0 0 0 0.0 0 0 0 0 0 0 1/2 @ LAC 3 2 5 0 0.0 0 0 0 0 0 1/8 KC DID NOT PLAY	12/5	@ KC	0	1	1	0	0.0	0	0	0	0	0			
12/26 @ LVR 0 0 0 0 0.0 0 0 0 0 0 0 0 0 0 0 1/2 @ LAC 3 2 5 0 0.0 0 0 0 0 0 0 1/8 KC DID NOT PLAY	12/12	DET	1	0	1	0	0.0	0	0	0	0	0			
1/2 @ LAC 3 2 5 0 0.0 0 0 0 0 0 1/8 KC	12/19	CIN	1	0	1	0	0.0	0	0	0	0	0			
1/8 KC DID NOT PLAY	12/26	@ LVR	0	0	0	0	0.0	0	0	0	0	0			
	1/2	@ LAC	3	2	5	0	0.0	0	0	0	0	0			
GP/GS: 11/6 6 3 9 0 0.0 0 0 0 4	1/8	KC					DID NO	T PLAY							
	GP/GS:	11/6	6	3	9	0	0.0	0	0	0	0	4			

# C.J. HAM



POSITION: Fullback
HEIGHT/WEIGHT: 5-11/250

**DOB:** 7-22-93

**HOMETOWN:** Duluth, Minnesota

COLLEGE: Augustana (SD)
ACQUIRED: UDFA '16

NFL SEASON: 6
VIKINGS SEASON: 6

 2021 GP/GS
 Career GP/GS
 Playoffs GP/GS

 17/8
 79/29
 4/1

# OFF THE FIELD

- Earned degree in physical education and health in spring 2016.
- · Aspires to a career in mentoring youth and working with nonprofit organizations.
- Honored his mother, Tina, during My Cause My Cleats game in 2019 with a message of support for pancreatic cancer victims. She
  was able to attend the game in person, a win over Detroit.
- Joined teammates and Vikings ownership in bringing a group of students to the U.S. Holocaust Memorial Museum in Washington, D.C., to grow understanding and empathy for the tragedy.
- · Grandfather was a Golden Gloves boxer and a Navy veteran.
- · Cousin serves in the U.S. Army.
- Wife, Stephanie, played soccer at Augustana.
- The couple has two daughters and a son.
- The couple surprised a family from the Boys & Girls Clubs with Christmas gifts and a dinner at the team's facility in December 2018 and 2019; also adopted families during the COVID-19 pandemic.
- Joins fellow Minnesota natives Adam Thielen (Detroit Lakes), Ryan Connelly (Eden Prairie) and Ben Ellefson (Hawley) on the 2022 Vikings.
- · Played against Vikings WR Adam Thielen in high school and college before joining as teammates with the Vikings.

#### TRANSACTIONS

- · Signed as an undrafted free agent by the Minnesota Vikings on 5/10/16.
- Waived by the Minnesota Vikings on 9/3/16.
- · Activated from the practice squad on 12/23/16.
- · Signed a four-year extension with the Minnesota Vikings on 3/17/20.

### **CAREER NOTES**

- Paved the way for Dalvin Cook to earn three consecutive Pro Bowl berths from 2019-21.
- Named to his first career Pro Bowl in 2019 after posting career-highs in receptions (17) and receiving yards (149) and helping pave the
  way for Cook to rush for 1,135 yards and also earn a Pro Bowl berth.

### 2021 - Minnesota Vikings

- Appeared in all 17 games with eight starts, tying his career high in receptions with 17 and rushes with seven, as well as totaling a
  career-high 34 rushing yards.
- Had a 27-yard reception at Baltimore (11/7).
- Had a career-long 30-yard rush at Carolina (10/17).
- Has converted three 1st downs on his six rush attempts.
- Started four of the first seven games of the season, paving the way for Dalvin Cook and Alexander Mattison to surpass 100 yards rushing in contests.

#### 2020 - Minnesota Vikings

- Started career-high 11 games, played in 15 and saw action on career-high 404 offensive snaps.
- Helped Dalvin Cook to one of the best seasons in team history by a RB, ranking second in the NFL with 1,557 rushing yards and scoring 16 TDs on the ground, the third and second-best marks in Vikings history, respectively.
- The Vikings offense scored 55 TDs, the second-best mark in club history, and ranked No. 4 in the NFL in total offense, a 12-spot jump from 2019 and the highest ranking since 2004.
- · Caught career-long 12-yard TD in win vs. Jacksonville (12/6).
- Started the season opener vs. Green Bay (9/13).
- · Had career-long run of 10 yards and two special teams tackles vs. Carolina (11/29).
- Recorded an 11-yard catch vs. Tennessee (9/27).
- Caught three passes for 22 yards at Tampa Bay (12/13).
- Made two catches for 44 yards at Detroit (1/3).

### 2019 - Minnesota Vikings

- Named to first career Pro Bowl.
- · Played in all 16 games, starting seven.
- Appeared on 354 offensive snaps, finishing the regular season with seven carries for 17 yards and a career-high 17 receptions for 149 yards.
- · Had four special teams tackles on the season.

- Helped pave the way for Dalvin Cook's career-high 154 rushing yards at Green Bay (9/15).
- In his fifth career start, led a rushing attack that totaled a season-high 211 yards and three TDs vs. Oakland (9/22).
- · Started his third game of the season at Chicago (9/29), establishing a new career high.
- Scored the second TD and first receiving TD of his career at Detroit (10/20) on a 5-yard TD pass from Kirk Cousins. Also set career highs with a long rush of nine yards and nine total rushing yards with a 9-yard rumble on 3rd-and-short.
- · Started his fourth game of the season at Kansas City (11/3), catching a then-career-long 32-yard pass.
- Started at Seattle (12/2), had a career-long 36-yard reception.
- Rushed one time for three yards and made one special teams tackle in the Wild Card win at New Orleans (1/5/20).
- Made his first career postseason start in the Divisional game at San Francisco (1/11/20).

#### 2018 - Minnesota Vikings

- · Played in 15 games in his second season, starting two.
- Named the Minnesota Vikings 2018 Special Teams Player of the Year after recording seven special teams tackles on the season.
- Finished the season with six carries for eight yards and 11 receptions for 85 yards.
- Carried the ball for five yards and a first down to keep a 4th-quarter scoring drive alive at Green Bay (9/16).
- Caught career-best five passes for 47 yards vs. Buffalo (9/23).
- Made his first start of the 2018 season vs. New Orleans (10/28).
- Played his 25th career game vs. Detroit (11/4), appearing on offense and wrapping up one special teams tackle.
- · At Detroit (12/23), started his second game of the season before exiting with an elbow injury.

#### 2017 - Minnesota Vikings

- · Appeared in all 16 regular-season games and two playoff games as the only FB on roster.
- · Totaled 81 yards from scrimmage on 14 touches (7 receptions, 7 rushes) on the season.
- Saw his first career NFL action vs. New Orleans (9/11), appearing on nine plays on offense and 18 on special teams.
- Scored 1-yard TD on his first career rushing attempt at Pittsburgh (9/17).
- Contributed on offense with his first NFL reception (12 yards) and added one special teams tackle vs. Tampa Bay (9/24).
- Hauled in a 12-yard pass vs. Baltimore (10/22), tying a career long and added a career-best three special teams tackles.
- Contributed on offense and special teams vs. Cleveland (10/29) at Twickenham Stadium in London, England, as a part of the NFL's International Series
- Posted one special teams tackle at Detroit (11/23) on Thanksgiving Day.
- Had a 12-yard catch and added a key 1-yard rush on third down, as well as corralling two special teams tackles at Atlanta (12/3).
- Made first career start vs. Cincinnati (12/17) and made one special teams tackle as the Vikings clinched the NFC North title.
- Appeared in his first career playoff game, vs. New Orleans (1/14/18) in the Divisional Round, recording a 7-yard run as the Vikings clinched a berth in the NFC title game.
- · Played on offense and special teams in the NFC Championship Game at Philadelphia (1/21/18).

### 2016 - Minnesota Vikings

- · Signed following a rookie minicamp tryout as an undrafted free agent, going through training camp and preseason with the team. Was released in final roster cuts but came back to club on practice squad.
- Joined the Vikings practice squad on 9/4.
- Elevated to the Vikings 53-man roster on 12/23 and was active, but did not play, at Green Bay (12/24).
- Inactive vs. Chicago (1/1/17).

#### College - Augustana (SD)

- · Played at Division II Augustana College in Sioux Falls, South Dakota, helping the Vikings advance to the NCAA playoffs, and led the Northern Sun Conference in rushing yards and TDs.
- Notched career-high 1,097 rushing yards as a senior and 16 TDs, matching the school record for rushing TDs, and becoming only fourth Augustana RB to top the 1,000-yard plateau.
- Started all 12 games as a senior and had career-high 160 yards on the ground against Southwest Minnesota State.
- Ran for 2,662 yards in his career and 29 rushing TDs along with 96 catches for 949 yards and six TDs in 43 career games.
- · Played in NSIC along with fellow Viking WR Adam Thielen.

### Prep - Denfeld

- · Twice named all-conference and rushed for more than 1,800 yards combined as a junior and senior at Duluth Denfeld H.S.
- Also starred in track and field.
- · Played in the Minnesota High School All-Star football game.

	HAM'S REGULAR SEASON STATISTICS											
	RUSHING							I	RECEIVING	;		
Year	GP/GS	Att.	Yds.	Avg.	Lg.	TD	No.	Yds.	Avg.	Lg.	TD	ST TKL
2016 (Min)	0/0	0	0	0.0	0	0	0	0	0.0	0	0	0
2017 (Min)	16/1	7	13	1.9	3	1	7	68	9.7	12	0	15
2018 (Min)	15/2	6	8	1.3	5	0	11	85	7.7	17	0	7
2019 (Min)	16/7	7	17	2.4	9	0	17	149	8.8	36	1	3
2020 (Min)	15/11	5	18	3.6	10	0	8	97	12.1	12t	1	6
2021 (Min)	17/9	7	34	4.9	30	0	17	125	7.4	27	0	0
Total	79/29	32	90	2.8	30	1	60	524	8.7	36	2	30

	KICKOFF RETURNS										
Year	KOR	Yds.	Avg.	Lg.	TD						
2016 (Min)	0	0	0.0	0	0						
2017 (Min)	0	0	0.0	0	0						
2018 (Min)	0	0	0.0	0	0						
2019 (Min)	2	33	16.5	17	0						
2020 (Min)	2	31	15.5	20	0						
2021 (Min)	0	0	0.0	0	0						
Total	4	64	16.0	20	0						

#### HAM'S POSTSEASON STATISTICS RUSHING RECEIVING GP/GS Att. No. Yds. ST TKL Yds. Lg. TD Avg. Lg. Avg. TD 2017 (Min) 2/0 7 7.0 7 0 0 0 0.0 0 0 3 2019 (Min) 2/1 1 3 3.0 0 0 0 0.0 0 0 Playoffs 4/1 2 10 5.0 7 0 0 0.0 0 0

Rushing Attempts	3	vs. LA Rams, 11/19/17	<b>Receptions</b> 5vs. Buffalo, 9/23/18
Rushing Yards	10	vs. Carolina, 11/29/20	Long Reception36 at Seattle, 12/2/19
Long Rush	10	vs. Carolina, 11/29/20	<b>Receiving TD</b> 12x, last vs. Jacksonville, 12/6/20
Rushing TD	1	at Pittsburgh, 9/17/17	<b>Receiving Yards</b> 47vs. Buffalo, 9/23/18
CT TI-I	2	D-14: 10 /22 /17	

HAM'S TOUCHDOWNS	
GAME	PLAY
at Pittsburgh, 9/17/17	1 rush
at Detroit 10/20/19	5 nace from K Cousins
vs. Jacksonville, 12/6/20	12 pass from K. Cousins
Total	3 (1 rushing, 2 receiving)

HAM'S GAME-BY-GAME													
				RUSHING				RECEIVING					
2017	MIN	Att.	Yards	Avg.	Long	TD	No.	Yards	Avg.	Long	TD		
9/11	NO	0	0	0.0	0	0	0	0	0.0	0	0		
9/17	@ PIT	1	1	1.0	1	1	0	0	0.0	0	0		
9/24	TB	0	0	0.0	0	0	1	12	12.0	12	0		
10/1	DET	0	0	0.0	0	0	0	0	0.0	0	0		
10/9	@ CHI	1	0	0.0	0	0	1	11	11.0	11	0		
10/15	GB	0	0	0.0	0	0	0	0	0.0	0	0		
10/22	BAL	0	0	0.0	0	0	1	12	12.0	12	0		
10/29	@ CLE	0	0	0.0	0	0	0	0	0.0	0	0		
11/12	@ WAS	1	3	3.0	3	0	0	0	0.0	0	0		
11/19	LAR	3	8	2.7	3	0	0	0	0.0	0	0		
11/23	@ DET	0	0	0.0	0	0	0	0	0.0	0	0		
12/3	@ ATL	1	1	1.0	1	0	1	12	12.0	12	0		
12/10	@ CAR	0	0	0.0	0	0	1	9	9.0	9	0		
12/17	CIN*	0	0	0.0	0	0	1	6	6.0	6	0		
12/23	@ GB	0	0	0.0	0	0	0	0	0.0	0	0		
12/31	CHI	0	0	0.0	0	0	1	6	6.0	6	0		
GP/GS: '	16/1	7	13	2.0	3	1	7	68	9.7	12	0		

				RECEIVING							
2017 Pla	yoffs	Att.	Yards	Avg.	Long	TD	No.	Yards	Avg.	Long	TD
1/14/18	NO	1	7	7.0	7	0	0	0	0.0	0	0
1/21/18	@ PHI	0	0	0.0	0	0	0	0	0.0	0	0
GP/GS: 2	/0	1	7	7.0	7	0	0	0	0.0	0	0

				RECEIVING							
2018	MIN	Att.	Yards	RUSHING Avg.	Long	TD	No.	Yards	Avg.	Long	TD
9/9	SF	0	0	0.0	0	0	0	0	0.0	0	0
9/16	@ GB	1	5	5.0	5	0	0	0	0.0	0	0
9/23	BUF	0	0	0.0	0	0	5	47	9.4	17	0
9/27	@ LAR	0	0	0.0	0	0	2	7	3.5	6	0
10/7	@ PHI	0	0	0.0	0	0	1	7	7.0	7	0
10/14	ARI	1	1	1.0	1	0	0	0	0.0	0	0
10/21	@ NYJ	0	0	0.0	0	0	0	0	0.0	0	0
10/28	NO*	2	1	0.5	1	0	0	0	0.0	0	0
11/4	DET	0	0	0.0	0	0	0	0	0.0	0	0
11/18	@ CHI	0	0	0.0	0	0	0	0	0.0	0	0
11/25	GB	1	0	0.0	0	0	1	13	13.0	13	0
12/2	@ NE	0	0	0.0	0	0	2	11	5.5	6	0
12/10	@ SEA	0	0	0.0	0	0	0	0	0.0	0	0
12/16	MIA	0	0	0.0	0	0	0	0	0.0	0	0
12/23	@ DET*	1	1	1.0	1	0	0	0	0.0	0	0
12/30 CHI INACTIVE											
GP/GS:	15/2	6	8	1.3	5	0	11	85	7.7	17	0

			RUSHING						RECEIVING		
2019	MIN	Att.	Yards	Avg.	Long	TD	No.	Yards	Avg.	Long	TD
9/8	ATL*	0	0	0.0	0	0	0	0	0.0	0	0
9/15	@ GB	0	0	0.0	0	0	0	0	0.0	0	0
9/22	OAK*	0	0	0.0	0	0	1	0	0.0	0	0
9/29	@ CHI*	0	0	0.0	0	0	3	10	3.3	4	0
10/6	@ NYG	0	0	0.0	0	0	1	-1	-1.0	-1	0
10/13	PHI	0	0	0.0	0	0	0	0	0.0	0	0
10/20	@ DET	1	9	9.0	9	0	1	5	5.0	5	1
10/24	WAS	0	0	0.0	0	0	0	0	0.0	0	0
11/3	@ KC*	0	0	0.0	0	0	2	37	18.5	32	0
11/10	@ DAL	1	-1	-1.0	-1	0	0	0	0.0	0	0
11/17	DEN*	1	0	0.0	0	0	1	6	6.0	6	0
12/2	@ SEA*	0	0	0.0	0	0	2	42	21.0	36	0
12/8	DET	1	0	0.0	0	0	1	25	25.0	25	0
12/15	@ LAC	1	5	5.0	5	0	3	13	4.3	10	0
12/23	GB*	0	0	0.0	0	0	2	12	6.0	7	0
12/29	CHI	2	4	2.0	3	0	0	0	0.0	0	0
GP/GS: 1	16/7	7	17	2.4	9	0	17	149	8.8	36	1
RUSHING									RECEIVING		
2019 Pla	yoffs	Att.	Yards	Avg.	Long	TD	No.	Yards	Avg.	Long	TD
1/5/20	@ NO	1	3	3.0	3	0	0	0	0.0	0	0
1/11/20	@ SF*	0	0	0.0	0	0	0	0	0.0	0	0
GP/GS: 2	2/1	1	3	3.0	3	0	0	0	0.0	0	0

9/13 GI 9/20 @ 9/27 TE 10/4 @	B* PIND EN*	0 1	0	0.0	.ong		No. '	/ards	Avg.	Long	TD
9/20 @ 9/27 TE 10/4 @	ND EN*	1			0	_					_
9/27 TE 10/4 @	EN*		4			0	0	0	0.0	0	0
10/4 @		n		4.0	4	0	0	0	0	0	0
	HUII*	U	0	0.0	0	0	1	11	11.0	11	0
10/11 @		1	2	2.0	2	0	0	0	0.0	0	0
	SEA	0	0	0.0	0	0	0	0	0.0	0	0
10/18 A	TL I	0	0	0.0	0	0	0	0	0.0	0	0
11/1 @	GB*	1	2	2.0	2	0	0	0	0.0	0	0
11/8 DI	ET*	0	0	0.0	0	0	0	0	0.0	0	0
11/16 @	CHI*	0	0	0.0	0	0	1	8	8.0	8	0
11/22 D	AL	0	0	0.0	0	0	0	0	0.0	0	0
11/29 CA	AR*	1	10 1	10.0	10	0	0	0	0.0	0	0
12/6 JA	4X*	0	0	0.0	0	0	1	12	12.0	12t	1
12/13 @	? TB*	1	0	0.0	0	0	3	22	7.3	9	0
12/20 CF	HI*	0	0	0.0	0	0	0	0	0.0	0	0
12/25 @	NO NO					INACTIVI	Ē				
1/3 @	DET*	0	0	0.0	0	0	2	44	22.0	30	0
GP/GS: 15/11		5 .	18	3.6	10	0	8	97	12.1	30	1

			RECEIVING								
2021	MIN	Att.	Yards	Avg.	Long	TD	No.	Yards	Avg.	Long	TD
9/12	@ CIN*	0	0	0.0	0	0	2	9	4.5	6	0
9/19	@ ARZ	0	0	0.0	0	0	0	0	0.0	0	0
9/26	SEA*	2	2	1.0	2	0	0	0	0.0	0	0
10/3	CLE*	1	1	1.0	1	0	0	0	0.0	0	0
10/10	DET	1	1	1.0	1	0	1	14	14.0	14	0
10/17	@ CAR*	1	30	30.0	30	0	0	0	0.0	0	0
10/31	DAL	1	0	0.0	0	0	3	3	1.0	9	0
11/7	@ BAL*	0	0	0.0	0	0	1	27	27.0	27	0
11/14	@ LAC	0	0	0.0	0	0	3	13	4.3	7	0
11/21	GB	1	0	0.0	0	0	0	0	0.0	0	0
11/28	@ SF	0	0	0.0	0	0	1	16	16.0	16	0
12/5	@ DET	0	0	0.0	0	0	1	19	19.0	19	0
12/9	PIT	0	0	0.0	0	0	0	0	0.0	0	0
12/20	@ CHI*	0	0	0.0	0	0	1	3	3.0	3	0
12/26	LAR*	0	0	0.0	0	0	2	13	6.5	9	0
1/2/22	@ GB*	0	0	0.0	0	0	1	1	1.0	1	0
1/9/22	CHI	0	0	0.0	0	0	1	7	7.0	7	0
GP/GS: 1	7/8	7	34	4.9	30	0	17	125	7.4	27	0



In Week 1 at Cincinnati, Ham caught two passes for nine yards. Ham finished the 2021 season with 34 rushing yards on seven carries, and he recorded 17 receptions for 125 yards.

### HARRISON HAND





POSITION: Cornerback HEIGHT/WEIGHT: 5-11/185

DOB: 11-12-98

HOMETOWN: Cherry Hill, New Jersey

**COLLEGE:** Temple

ACQUIRED: D5a (#169) '20

NFL SEASON: 3 **VIKINGS SEASON: 3** 

2021 GP/GS Career GP/GS Playoffs GP/GS 9/0 23/1 0/0

# OFF THE FIELD

- Majored in kinesiology.
- Cousin of former collegiate players Turk McBride (Tennessee/NFL DT), Antwine Perez (Maryland/USC DB) and Jamil Tyson (Towson
- Played on a 7-on-7 squad in 2016 that produced seven other 2020 draft selections.

### TRANSACTIONS

Drafted by the Minnesota Vikings fifth round (No. 169 overall) in the 2020 NFL Draft. Wore 38 as a rookie and switched to 20 in 2021.

### **CAREER NOTES**

#### 2021 - Minnesota Vikings

- · Appeared in 9 games during his 2nd season in the NFL, finishing with 5 special teams tackles.
- Placed on Reserve/COVID-19 prior to the last game, missing the finale vs. Chicago (1/9/22).
- Placed on Reserve/COVID-19 on 10/5 and activated on 10/25.
- Had 1 special teams tackle vs. Cleveland (10/3).
- Appeared in 22 special teams snaps in Week 1 at Cincinnati (9/12) and collected 1 special teams tackle.

#### 2020 - Minnesota Vikings

- Appeared in 14 games (1 start), finishing with 12 tackles, 1 INT and 3 PD and 5 special teams tackles.
- Joined 2020 classmate Cameron Dantzler as the only Vikings rookies to post an INT on the season when he picked off Drew Brees at New Orleans (12/25/20).
- Inactive for opening 2 games of season but made NFL debut in Week 3 vs. Tennessee (9/27) and played in every game after.
- Snared 1st career INT off Drew Brees at New Orleans (12/25), adding 2 PBUs, 1 tackle and 2 special teams stops.
- Recorded career-high 4 tackles vs. Atlanta (10/18)
- Notched 2 tackles in Vikings upset win at Green Bay (11/1).
- Made 3 tackles vs. Jacksonville (12/6).
- Had 1 special teams tackle at Tampa Bay (12/13).
- Earned 1st career start at Detroit and recorded 2 tackles (1/3).

# College - Temple/Baylor

- · Started 25 of 34 games played at Temple and Baylor.
- Helped Temple to an 8-5 mark, but did not play in the Military Bowl with the team, instead focusing on the draft.
- Joined the football program at Temple in 2019 as a transfer senior in the spring and quickly earned the starting CB spot, notching 59 tackles, 4 TFL, 3 INT and 5 PBU.
- Had team-high 3 INTs in 2019, all against ranked opponents.
- Originally recruited by Temple in high school, he followed Owls Head Coach Matt Rhule to Baylor when he took the job there, before returning to his home area for 2019 with Temple.
- Appeared in 22 games and started 13 games at CB for Baylor and all 12 games at Temple (2019).

#### Prep - Hawley High School

- A 3-year letterwinner at DB and RB and 2-time all-league DB.
- Rated No. 1 CB prospect in New Jersey by Scout.
- Named to 2016 USA TODAY All-USA New Jersey First-Team and NJ.com First-Team All-State as senior.
- Helped CHWHS to 8-2 record and 2nd playoff appearance in school history.

HAND'S REGULAR SEASON STATISTICS											
Year	GP/GS	Solo	Asst.	Total TKL	Sacks	INTs	PD	TFL	QBH	FF/FR	ST TKL
2020 (Min)	14/1	9	3	12	0.0	1 (4)	3	0	0	0/0	5
2021 (Min)	9/0	0	0	0	0.0	0	0	0	0	0/0	5
Totals	23/1	9	3	12	0.0	1 (4)	3	0	0	0/0	10

<b>Total Tackles</b>	Passes Defensed 2at New Orleans, 12/25/20
Solo Tackles	Interceptions

HAND'S INTERCEPTIONS (*playoffs)								
GAME	QB	INT (Yds)						
at New Orleans, 12/2!	5/20Drew Brees	1 (4)						
Total	,	1 (4)						

2020   MIN					HAN	D'S GAN	/E-BY-0	AME				
9/20 @ IND	2020	MIN	U	Α	Т	TFL	SK	QH	FF	FR	INT	PD
9/27 TEN 0 0 0 0 0 0.0 0.0 0 0 0 0 0 0 0 0 0 0	9/13	GB					INAC	TIVE				
10/4	9/20	@ IND					INAC	TIVE				
10/11	9/27	TEN	0	0	0	0.0	0.0	0	0	0	0	0
10/18	10/4	@ HOU	0	0	0	0.0	0.0	0	0	0	0	0
11/1 @ GB 2 0 2 0 0.0 0 0 0 0 0 0 0 0 1 1/8 DET 0 0 0 0 0 0 0 0 0 0 0 0 0 0 0 0 0 0 0	10/11	@ SEA	0	0	0	0.0	0.0	0	0	0	0	0
11/8 DET 0 0 0 0 0.0 0.0 0 0 0 0 0 0 0 0 1 11/16 @ CHI 0 0 0 0 0 0.0 0.0 0 0 0 0 0 0 0 11/16 @ CHI 0 0 0 0 0 0.0 0.0 0 0 0 0 0 0 11/22 DAL 0 0 0 0 0 0.0 0 0 0 0 0 0 0 11/29 CAR 0 0 0 0 0 0 0.0 0 0 0 0 0 0 12/16 JAX 2 1 3 0 0.0 0 0 0 0 0 0 0 12/16 JAX 2 1 3 0 0.0 0 0 0 0 0 0 12/13 @ TB 0 0 0 0 0 0.0 0 0 0 0 0 0 0 12/13 @ TB 0 0 0 0 0 0 0.0 0 0 0 0 0 0 12/20 CHI 0 0 0 0 0 0.0 0 0 0 0 0 0 0 12/25 @ NO 0 1 1 1 0 0.0 0 0 0 0 0 0 0 0 12/25 @ NO 0 1 1 1 0 0.0 0 0 0 0 0 0 0 1/3 @ DET* 1 1 2 0 0.0 0 0 0 0 0 0 1 20/13 @ DET* 1 1 2 0 0.0 0 0 0 0 0 1 3 2021 MIN U A T TFL SK QH FF FR INT PD 9/12 @ CIN 0 0 0 0 0 0.0 0 0 0 0 0 0 0/19/19 @ ARZ 9/19 @ ARZ 9/19 @ ARZ 10/10 DET 10/17 @ CAR 0 0 0 0 0 0.0 0 0 0 0 0 0 0 10/10 DET 10/17 @ CAR 0 0 0 0 0 0.0 0 0 0 0 0 0 0 11/14 @ LAC 0 0 0 0 0 0 0.0 0 0 0 0 0 0 11/14 @ LAC 0 0 0 0 0 0 0.0 0 0 0 0 0 0 11/14 @ LAC 0 0 0 0 0 0 0.0 0 0 0 0 0 0 11/14 @ LAC 0 0 0 0 0 0 0.0 0 0 0 0 0 0 11/14 @ LAC 0 0 0 0 0 0 0 0 0 0 0 0 0 0 11/14 @ LAC 0 0 0 0 0 0 0 0 0 0 0 0 0 0 11/14 @ LAC 0 0 0 0 0 0 0 0 0 0 0 0 0 0 11/14 @ LAC 0 0 0 0 0 0 0 0 0 0 0 0 0 0 11/14 @ LAC 0 0 0 0 0 0 0 0 0 0 0 0 0 0 11/14 @ LAC 0 0 0 0 0 0 0 0 0 0 0 0 0 0 11/14 @ LAC 0 0 0 0 0 0 0 0 0 0 0 0 0 0 11/12 GB 11/28 @ SF 11/28 @ SF 11/26 LAR 0 0 0 0 0 0 0 0 0 0 0 0 0 0 0 0 11/2/20 @ CHI 0 0 0 0 0 0 0 0 0 0 0 0 0 0 0 0 11/2/22 @ CB 0 0 0 0 0 0 0 0 0 0 0 0 0 0 0 0 11/2/22 @ CB 0 0 0 0 0 0 0 0 0 0 0 0 0 0 0 0 11/2/22 @ CB 0 0 0 0 0 0 0 0 0 0 0 0 0 0 0 0 11/2/22 @ CHI 0 0 0 0 0 0 0 0 0 0 0 0 0 0 0 11/2/22 @ CB 0 0 0 0 0 0 0 0 0 0 0 0 0 0 0 0 11/19/22 CHI	10/18	ATL	4	0	4	0	0.0	0	0	0	0	1
11/16 @ CHI 0 0 0 0 0 0.0 0.0 0 0 0 0 0 0 0 0 1 11/22 DAL 0 0 0 0 0 0.0 0 0 0 0 0 0 0 0 0 0 11/29 CAR 0 0 0 0 0 0.0 0 0 0 0 0 0 0 0 0 11/29 CAR 0 0 0 0 0 0.0 0 0 0 0 0 0 0 0 12/6 JAX 2 1 1 3 0 0.0 0 0 0 0 0 0 0 0 12/13 @ TB 0 0 0 0 0 0 0.0 0 0 0 0 0 0 0 12/25 @ NO 0 1 1 1 0 0.0 0 0 0 0 0 0 0 0 0 12/25 @ NO 0 1 1 1 0 0.0 0 0 0 0 0 0 1 2 1/3 @ DET* 1 1 2 0 0.0 0 0 0 0 0 0 0  GP/GS: 14/1 9 3 12 0 0.0 0 0 0 0 0 0 0  GP/GS: 14/1 9 3 12 0 0.0 0 0 0 0 0 0  GP/GS: 14/1 9 3 12 0 0.0 0 0 0 0 0 0  GP/19 @ CAR 0 0 0 0 0 0 0 0 0 0 0 0 0 0 0  GP/19 @ CAR 0 0 0 0 0 0 0 0 0 0 0 0 0 0 0 0  GO 0 0 0 0 0 0 0 0 0 0 0 0 0 0 0 0 0 0 0	11/1	@ GB	2	0	2	0	0.0	0	0	0	0	0
11/22 DAL 0 0 0 0 0 0 0.0 0 0 0 0 0 0 0 0 0 1 1 1 2 1 3 0 0.0 0 0 0 0 0 0 0 0 0 0 0 0 0 0 0 0	11/8	DET	0	0	0	0.0	0.0	0	0	0	0	0
11/29 CAR 0 0 0 0 0 0 0.0 0 0 0 0 0 0 0 0 0 12/6   JAX 2 1 3 0 0.0 0 0 0 0 0 0 0 0 0 0 12/13   @ TB 0 0 0 0 0 0 0 0 0 0 0 0 0 0 0 0 0 0	11/16	@ CHI	0	0	0	0.0	0.0	0	0	0	0	0
12/6	11/22	DAL	0	0	0	0	0.0	0	0	0	0	0
12/13 @ TB	11/29	CAR	0	0	0	0	0.0	0	0	0	0	0
12/20 CHI 0 0 0 0 0 0.0 0 0 0 0 0 0 0 0 0 1 1 2 1 1 0 0 0.0 0 0 0 0 0 1 2 2 1/3 @ DET* 1 1 2 0 0.0 0 0 0 0 0 0 0 0 0 0 0 0 0 0 0 0	12/6	JAX	2	1	3	0	0.0	0	0	0	0	0
12/25 @ NO 0 1 1 1 0 0.0 0 0 0 0 1 2 1/3 @ DET* 1 1 2 0 0.0 0 0 0 0 0 0  GP/GS: 14/1 9 3 12 0 0.0 0 0 0 0 1 3  2021 MIN U A T TFL SK QH FF RR INT PD 9/12 @ CIN 0 0 0 0 0.0 0 0 0 0 0 0 0 9/19 @ ARZ 9/19 @ ARZ 9/26 SEA INACTIVE 10/3 CLE 0 0 0 0 0 0.0 0 0 0 0 0 0 0 10/10 DET RESERVE/COVID-19 10/17 @ CAR 0 0 0 0 0 0.0 0 0 0 0 0 0 0 11/7 @ BAL 0 0 0 0 0 0.0 0 0 0 0 0 0 11/7 @ BAL 0 0 0 0 0 0.0 0 0 0 0 0 0 11/14 @ LAC 0 0 0 0 0 0 0.0 0 0 0 0 0 0 11/14 @ LAC 0 0 0 0 0 0 0.0 0 0 0 0 0 0 11/14 @ SF 11/28 @ SF 11/28 @ SF 12/5 @ DET 0 0 0 0 0 0.0 0 0 0 0 0 0 0 12/9 PIT 12/20 @ CHI 0 0 0 0 0 0.0 0 0 0 0 0 0 0 1/9/22 CHI RESERVE/COVID-19	12/13	@ TB	0	0	0	0	0.0	0	0	0	0	0
1/3 @ DET* 1 1 2 0 0.0 0 0 0 0 0 0 0 0 0 0 0 0 0 0 0 0	12/20	CHI	0	0	0	0	0.0	0	0	0	0	0
Color	12/25	@ NO	0	1	1	0	0.0	0	0	0	1	2
MIN	1/3	@ DET*	1	1	2	0	0.0	0	0	0	0	0
9/12 @ CIN 0 0 0 0 0 0 0 0 0 0 0 0 0 0 0 0 0 9/19 @ ARZ	GP/GS:	14/1	9	3	12	0	0.0	0	0	0	1	3
9/19 @ ARZ								•				
9/26 SEA INACTIVE  10/3 CLE 0 0 0 0 0 0.0 0 0 0 0 0 0  10/10 DET RESERVE/COVID-19  10/17 @ CAR 0 0 0 0 0 0.0 0 0 0 0 0  11/7 @ BAL 0 0 0 0 0 0.0 0 0 0 0 0  11/7 @ BAL 0 0 0 0 0 0.0 0 0 0 0 0  11/7 @ BAL 0 0 0 0 0 0.0 0 0 0 0 0  11/14 @ LAC 0 0 0 0 0 0.0 0 0 0 0 0  11/21 GB INACTIVE  11/28 @ SF  12/5 @ DET 0 0 0 0 0 0.0 0 0 0 0 0 0  12/9 PIT  12/20 @ CHI 0 0 0 0 0 0.0 0 0 0 0 0 0  12/26 LAR 0 0 0 0 0 0.0 0 0 0 0 0 0  11/2/22 @ GB 0 0 0 0 0 0 0 0 0 0 0 0 0  11/9/22 CHI RESERVE/COVID-19			0	0	0	0			0	0	0	0
10/3 CLE 0 0 0 0 0 0 0 0 0 0 0 0 0 0 0 0 0 0 0												
10/10 DET RESERVE/COVID-19  10/17 @ CAR												
10/17	10/3	CLE	0	0	0	0	0.0	0	0	0	0	0
10/31 DAL 0 0 0 0 0 0.0 0 0 0 0 0 0 0 0 0 11/7	10/10	DET					RESERVE	/COVID-19				
11/7	10/17	@ CAR	0	0	0	0	0.0	0	0	0	0	0
11/14 @ LAC 0 0 0 0 0 0 0.0 0 0 0 0 0 0 0 11/21 GB INACTIVE 11/28 @ SF INACTIVE 12/5 @ DET 0 0 0 0 0 0.0 0 0 0 0 0 0 12/9 PIT INACTIVE 12/20 @ CHI 0 0 0 0 0 0.0 0 0 0 0 0 0 0 0 0 12/26 LAR 0 0 0 0 0 0.0 0 0 0 0 0 0 0 0 0 12/26 CBR 0 0 0 0 0 0 0 0 0 0 0 0 0 0 0 0 0 0 0	10/31	ΠΔΙ										_
11/21   GB	10/51	DAL	0	0	0	0	0.0	0	0	0	0	U
11/28 @ SF												
12/5 @ DET 0 0 0 0 0 0.0 0 0 0 0 0 12/9 PIT INACTIVE 12/20 @ CHI 0 0 0 0 0 0.0 0 0 0 0 0 0 0 0 12/9 LAR 0 0 0 0 0.0 0 0 0 0 0 0 0 0 0 0 0 0 0	11/7 11/14	@ BAL @ LAC	0	0	0	0	0.0	0	0	0	0	0
12/9 PIT INACTIVE  12/20 @ CHI 0 0 0 0 0.0 0 0 0 0 0 0 0 12/26 LAR 0 0 0 0 0.0 0 0 0 0 0 0 0 0 0 0 0 0 0	11/7 11/14	@ BAL @ LAC	0	0	0	0	0.0	0	0	0	0	0
12/20 @ CHI 0 0 0 0 0 0.0 0 0 0 0 0 0 0 0 0 0 12/26 LAR 0 0 0 0 0 0.0 0 0 0 0 0 0 0 0 0 1/2/22 @ GB 0 0 0 0 0 0.0 0 0 0 0 0 0 0 0 0 0 0 0	11/7 11/14 11/21	@ BAL @ LAC GB	0	0	0	0	0.0 0.0 INAC	0 0 TIVE	0	0	0	0
12/26 LAR 0 0 0 0 0.0 0 0 0 0 0 0 0 0 0 0 0 1/2/22 @ GB 0 0 0 0 0 0.0 0 0 0 0 0 0 0 0 0 0 1/9/22 CHI RESERVE/COVID-19	11/7 11/14 11/21 11/28	@ BAL @ LAC GB @ SF	0	0	0	0	0.0 0.0 INAC	0 0 TIVE	0	0	0	0
1/2/22 @ GB 0 0 0 0 0.0 0 0 0 0 0 0 0 0 1/9/22 CHI RESERVE/COVID-19	11/7 11/14 11/21 11/28 12/5	@ BAL @ LAC GB @ SF @ DET	0	0	0	0	0.0 0.0 INAC INAC	0 0 TIVE TIVE 0	0	0	0	0
1/9/22 CHI RESERVE/COVID-19	11/7 11/14 11/21 11/28 12/5 12/9	@ BAL @ LAC GB @ SF @ DET PIT	0 0	0 0	0 0	0 0	0.0 0.0 INAC INAC 0.0	0 0 TIVE TIVE 0	0 0	0 0	0 0	0 0
	11/7 11/14 11/21 11/28 12/5 12/9 12/20	@ BAL @ LAC GB @ SF @ DET PIT @ CHI	0 0	0 0	0 0	0 0	0.0 0.0 INAC INAC 0.0 INAC	O O TIVE TIVE O TIVE	0 0	0 0	0 0	0 0
	11/7 11/14 11/21 11/28 12/5 12/9 12/20 12/26	@ BAL @ LAC GB @ SF @ DET PIT @ CHI LAR	0 0 0 0 0	0 0 0 0 0	0 0 0 0 0	0 0 0	0.0 0.0 INAC 0.0 INAC 0.0	O O O O O O O O O O O O O O O O O O O	0 0 0 0 0	0 0 0 0 0	0 0 0 0 0	0 0
0P/GS: 5/U U U U U U U U	11/7 11/14 11/21 11/28 12/5 12/9 12/20 12/26 1/2/22 1/9/22	@ BAL @ LAC GB @ SF @ DET PIT @ CHI LAR @ GB CHI	0 0 0 0 0	0 0 0 0 0 0	0 0 0 0 0	0 0 0	0.0 0.0 INAC INAC 0.0 INAC 0.0 0.0	O O O O O O O O O O O O O O O O O O O	0 0 0 0 0	0 0 0 0 0	0 0 0 0 0	0 0



# **JORDAN HICKS**





2021 GP/GS

17/17

POSITION: Linebacker HEIGHT/WEIGHT: 6-1/236

DOR: 6-27-92

HOMETOWN: Cincinnati, Ohio

**COLLEGE:** Texas ACQUIRED: FA '22 NFL SEASON: 8 VIKINGS SEASON: 1

Career GP/GS Plavoffs GP/GS 92/89 (49/49 - ARI, 43/40)

### OFF THE FIELD

- Launched TopTier Wealth Management in 2018, a financial management firm that aides professional athletes with their financial
- Has two sons, Ayven and Lukah, and a daughter, Taliya, with his wife, Ivana.
- Born in Colorado Springs, Colorado, and also lived in Indiana (ages 1-6) and South Carolina (ages 6-11) before moving to Ohio.

### TRANSACTIONS

- Drafted in the third round (No. 84 overall) in the 2015 NFL Draft by the Philadelphia Eagles 5/1/15.
- Placed on IR by the Philadelphia Eagles on 11/9/15.
- Placed on IR by the Philadelphia Eagles on 10/31/17.
- Signed with the Arizona Cardinals on 3/15/19. Released by the Arizona Cardinals on 3/9/22.
- Signed by the Minnesota Vikings on 3/17/22.

### **CAREER NOTES**

#### 2021 - Arizona Cardinals

- Named a team captain for the second consecutive season and started every game for the third consecutive season.
- One of only two players in the NFL (MIN's Eric Kendricks) to record 100+ tackles and 4.0+ sacks on the season.
- Recipient of the Steve Schoenfeld Media Good Guy Award, which is voted on by the Arizona PFWA chapter.
- Tallied a career-high 4.0 sacks while adding 116 tackles (75 solo), seven tackles for loss, five QB hits, five passes defensed, one forced fumble and two fumble recoveries.

#### 2020 - Arizona Cardinals

- Named a team captain for the first time in his career and started all 16 games for the second consecutive season.
- Totaled a team-high 118 tackles, a career-high-tying 11 tackles for loss and one INT.

#### 2019 - Arizona Cardinals

- Started all 16 games for the second time in his career and totaled a career-high 150 tackles, 11 tackles for loss, 1.5 sacks, three INTs, two forced fumbles and a fumble recovery.
- Ranked third in the NFL in tackles and tied for the league lead with a franchise-record nine games with 10+ tackles.
- Played all 1,132 of the Cardinals defensive snaps, which led all NFL defenders.

#### 2018 - Philadelphia Eagles

- Started 12 games and appeared in both postseason contests (one start).
- Recorded 89 tackles, a career-high 3.0 sacks, six QB hits, five tackles for loss, five passes defensed and a fumble recovery in the
- Had a team-high seven tackles, a career-high 1.5 sacks, a tackle for loss, two QB hits and a pass defensed vs. Atl (9/6).

### 2017 - Philadelphia Eagles

Started the first seven games and had 28 tackles and a fumble recovery before an Achilles injury ended his season.

#### 2016 - Philadelphia Eagles

- Started all 16 games in his second NFL season and set career highs in tackles (95), INTs (five) and passes defensed (11).
- Led all NFL LBs and tied for fifth in the NFL with five INTs; league's only non-DB with at least five INTs and the most by a non-DB for the Eagles since 1974 (Bill Bergey, five).
- Joined Rams Alex Ogletree (11) as the NFL's only ILBs with at least 11 passes defensed.
- With six total takeaways in 2016 (five INT, one FR), Hicks became the first NFL LB to record 11+ takeaways in their first 24 career games since Hall of Famer Jack Ham (1971-72)

### 2015 - Philadelphia Eagles

- Appeared in eight games (five starts) during his rookie campaign, collecting 54 tackles, a sack, two INTs (one returned for a TD), three passes defensed, a career-high three fumble recoveries, a forced fumble and a special teams tackle.
- Saw his first career action on defense, totaling seven tackles and dropping Tony Romo for a sack-fumble in the third quarter vs. Dal (9/20).
- Made his first career start and totaled 14 tackles while adding his first career INT and recovered his first career fumble @ NYJ (9/27).

### College - Texas

- A five-year LB who appeared in 45 career games (28 starts), recording 299 tackles (148 solo), 24 tackles for loss, 5.5 sacks, two INTs, seven passes defensed and a fumble recovery.
- As a senior in 2014, Hicks started all 13 games at weakside LB and was named a second-team All-American selection by the Walter Camp Football Foundation and the Football Writers Association of America (FWAA).
- · Second Team All-Big 12 selection by The Associated Press and the coaches
- · Was a First-Team Academic All-Big 12 choice.
- Led the team with a career-high 147 tackles, which tied for seventh on the UT all-time single-season list and was the most since Winfred Tubbs tallied 157 in 1992.

#### Prep - Lakota West High School

- Attended Lakota West (Cincinnati, Ohio) High School where he was a prep All-American, two-time First-Team All-State, all-county
  and all-district selection at LB.
- · Named the Butkus Award winner as the nation's top LB and Gatorade's Ohio High School Player of the Year as a senior in 2009.
- Also named a USA TODAY, EA Sports and PARADE First-Team All-American selection that year.
- Posted 216 tackles, 8.5 sacks, 36 TFL, three forced fumbles, four INTs, 10 PBUs and a TD over his final three seasons.
- Also lettered in basketball and set district records for most varsity basketball games played (87) and total steals (170).

	HICKS' REGULAR SEASON STATISTICS											
Year	GP/GS	Solo	Asst.	Total TKL	Sacks	INTs	PD	TFL	QBH	FF/FR	ST TKL	
2015 (Phi)	8/5	43	7	50	1.0	2 (67)	3	1	1	1/3	1	
2016 (Phi)	16/16	58	27	85	1.0	5 (41)	11	6	5	0/1	0	
2017 (Phi)	7/7	19	9	28	0.0	0	0	0	2	0/1	0	
2018 (Phi)	12/12	61	30	91	3.0	0	5	5	6	0/1	0	
2019 (Ari)	16/16	93	57	150	1.5	3 (64)	6	11	7	2/1	0	
2020 (Ari)	16/16	78	40	118	0.0	1 (6)	4	11	1	0/0	0	
2021 (Ari)	17/17	75	51	116	4.0	0	5	7	1	1/2	0	
Total	92/89	427	211	638	10.5	11 (178)	34	41	27	4/9	1	

	HICKS' POSTSEASON STATISTICS											
Year	GP/GS	Solo	Asst.	Total TKL	Sacks	INTs	PD	TFL	QBH	FF/FR	ST TKL	
2018 (Phi)	2/1	9	3	12	0.0	0	0	1	0	0/0	0	
2021 (Ari)	1/1	2	6	8	0.0	0	0	0	0	0/0	0	
Total	3/2	11	9	20	0.0	0	0	1	0	0/0	0	

Tackles	14	vs. Detroit, 9/8/19	Interceptions	2	vs. Dallas, 1/1/2017
Solo Tackles	10vs	s. New York, 10/19/15	Forced Fumble	2	vs. Seattle, 9/29/21
Tackles For Loss	3 2x, last	at Carolina, 10/4/20	Fumble Recovery	2	at San Francisco, 11/7/21
Sacks	2.0 a	at Cleveland. 10/17/21	Pass Defensed	2 5x. I	ast vs. Indianapolis. 9/23/18

	HICKS' GAME-BY-GAME												
2015	PHI	U	A	T	TFL	SK	QH	FF	FR	INT	PD		
9/14	@ ATL	0	0	0	0	0.0	0	0	0	0	0		
9/20	DAL	7	0	7	0	1.0	1	1	0	0	0		
9/27	@ NYJ*	9	1	10	0	0.0	0	0	1 (11)	1	1		
10/4	@ WAS	3	3	6	0	0.0	0	0	1	0	0		
10/11	NO*	2	2	4	0	0.0	0	0	1	0	1		
10/19	NYG*	10	0	10	1	0.0	0	0	0	0	0		
10/25	@ CAR*	6	0	6	0	0.0	0	0	0	0	0		
11/8	@ DAL*	6	1	7	0	0.0	0	0	0	1 (67)	1		
11/15	MIA					INJURED	RESERVE						
11/22	TB					INJURED	RESERVE						
11/26	@ DET					INJURED	RESERVE						
12/6	@ NE					INJURED	RESERVE						
12/13	BUF					INJURED	RESERVE						
12/20	ARI					INJURED	RESERVE						
12/26	12/26 WAS INJURED RESERVE												
1/3	@ NYG					INJURED	RESERVE						
GP/GS: 8	8/5	43	7	50	1	1.0	1	1	3	2	3		

2016	PHI	U	A	Ţ	TFL	SK	QН	FF	FR	INT	PD
9/11	CLE*	4	0	4	0	0.0	0	0	0	0	1
9/19	@ CHI*	1	0	1	0	0.0	0	0	1	0	0
9/25	PIT*	2	1	3	0	0.0	1	0	0	0	2
10/9	@ DET*	2	3	5	0	0.0	0	0	0	0	0
10/16	@ WAS*	3	4	7	2	0.0	0	0	0	0	0
10/23	MIN*	8	3	11	3	1.0	2	0	0	0	2
10/30	@ DAL*	4	2	6	0	0.0	1	0	0	1	1
11/6	@ NYG*	5	2	7	0	0.0	0	0	0	1	2
11/13	ATL*	2	1	3	0	0.0	0	0	0	0	0
11/20	@ SEA*	4	2	6	0	0.0	0	0	0	0	0
11/28	GB*	7	2	9	0	0.0	1	0	0	0	0
12/4	@ CIN*	2	1	3	0	0.0	0	0	0	0	0
12/11	WAS*	2	1	3	0	0.0	0	0	0	0	0
12/18	@ BAL*	3	2	5	1	0.0	0	0	0	1	1
12/22	NYG*	4	3	7	0	0.0	0	0	0	0	0
1/1	DAL*	5	0	5	0	0.0	0	0	0	2	2
GP/GS: '	16/16	58	27	85	6	1.0	5	0	1	5	11
2017	PHI	U	A	7	TFL	SK	ÓН	FF	FR 1	INT	PD
9/10	@ WAS	5	2	7	0	0.0	0	0	1	0	0
9/17	@ KC	1	2	3	0	0.0	2	0	0	0	0
9/24 10/1	NYG @ LAC	0	1	1 9	0	0.0	0	0	0	0	0
10/8	ARI	3	1	4	0	0.0	0	0	0	0	0
10/6	@ CAR	2	2	4	0	0.0	0	0	0	0	0
10/12	WAS	0	0	0	0	0.0	0	0	0	0	0
10/23	SF	U	U	U	U	INAC		U	U	U	U
11/5	DEN					INJURED					
11/19	@ DAL					INJURED					
11/26	CHI					INJURED					
12/3	@ SEA					INJURED					
12/10	@ LAR					INJURED					
12/17	@ NYG					INJURED					
12/25	OAK					INJURED					
12/31	DAL					INJURED					
GP/GS:		19	9	28	0	0.0	2	0	1	0	0
2018	PHI	U	A	T	TFL	SK	ÓН	FF	FR	INT	PD
9/6	ATL*	5	2	7	1	1.5	2	0	0	0	1
9/16	@ TB*	6	3	9	0	0.0	0	0	1 (13)	0	0
9/23	IND*	8	0	8	0	0.0	0	0	0	0	2
9/30	@ TEN* MIN*	6 7	1 2	7 9	1	0.0	0	0	0	0	0
10/7	@ NYG*	5			0	0.0	0				
10/11 10/21	@ NYL^ CAR*	4	5 4	10 8	1	0.0	0	0	0	0	1
10/21	@ JAX*	9	4	13	1	1.5	2	0	0	0	0
11/11	DAL*	3	4	7	0	0.0	0	0	0	0	0
11/18	@ NO*	5	2	7	0	0.0	0	0	0	0	0
11/25	NYG	3		,	- 0	INAC		- 0	U	0	0
12/3	WAS					INAC					
12/9	@ DAL					INAC					
12/16	@ LAR					INAC					
12/23	HOU*	3	2	5	0	0.0	0	0	0	0	0
12/30	@ WAS*	0	1	1	0	0.0	0	0	0	0	0
GP/GS: 1		61	30	91	5	3.0	6	0	1	0	5
	AYOFFS	U	A	Ţ	TFL	SK	ÓН	FF	FR	INT	PD
1/6/19	@ CHI*	3	0	3	1	0.0	0	0	0	0	0
1/13/19 <b>GP/GS:</b> 2	@ NO	6 <b>0</b>	3 <b>0</b>	9 <b>0</b>	0	0.0 <b>0.0</b>	0	0 <b>0</b>	0	0	0
GP/GS	-7			U		0.0		U	U		

2019	ARI	U	A	T	TFL	SK	QН	FF	FR	INT	PD
9/8	DET*	7	7	14	2	0.0	2	0	0	0	0
9/15	@ BAL*	8	3	11	0	0.0	0	0	0	0	1
9/22	CAR*	5	6	11	0	0.0	0	0	0	0	0
9/29	SEA*	8	4	12	0	0.5	1	2	0	0	0
10/6	@ CIN*	3	3	6	1	0.0	1	0	0	0	1
10/13	ATL*	4	5	9	0	0.0	0	0	0	0	0
10/20	@ NYG*	4	3	7	0	0.0	0	0	0	1 (14)	1
10/27	@ NO*	6	4	10	1	0.0	0	0	0	0	1
10/31	SF*	7	3	10	1	0.0	0	0	0	0	0
11/10	@ TB*	6	3	9	1	0.0	0	0	0	1 (2)	1
11/17	@ SF*	8	4	12	2	1.0	2	0	0	1 (48)	1
12/1	LAR*	3	2	5	0	0.0	0	0	0	0	0
12/8	PIT*	4	1	5	0	0.0	0	0	0	0	0
12/15	CLE*	9	1	10	1	0.0	0	0	0	0	0
12/22	@ SEA*	5	1	6	2	0.0	0	0	1	0	0
12/29	@ LAR*	6	7	13	0	0.0	1	0	0	0	0
GP/GS: 1	16/16	93	57	150	11	1.5	7	2	1	3	6
2020	ARI	U	A	-	TCI	SK	OH	rr.	FD.	INT	PD
9/13	@ SF*	4	2	<b>T</b> 6	TFL 1	0.0	<b>QH</b>	<b>FF</b>	FR O	INT O	0
9/20	WAS*	8	2	10	1	0.0	0	0	0	0	0
9/27	DET*	3	2	5	0	0.0	0	0	0	0	0
10/4	@ CAR*	8	4	12	3	0.0	0	0	0	0	0
10/11	@ NYJ*	7	2	9	0	0.0	0	0	0	0	1
10/19	@ DAL*	5	5	10	2	0.0	0	0	0	0	0
10/25	SEA*	4	3	7	0	0.0	0	0	0	0	0
11/8	MIA*	4	3	7	1	0.0	0	0	0	0	0
11/15	BUF*	5	3	8	0	0.0	0	0	0	0	0
11/19	@ SEA*	4	2	6	0	0.0	0	0	0	0	0
11/29	@ NE*	6	1	7	0	0.0	0	0	0	0	1
12/6	LAR*	5	1	6	1	0.0	0	0	0	0	0
12/13	@ NYG*	4	4	8	0	0.0	0	0	0	0	0
12/20	PHI*	5	1	6	2	0.0	0	0	0	0	0
12/26	SF*	3	3	6	0	0.0	0	0	0	0	1
1/3	@ LAR*	3	2	5	0	0.0	0	0	0	1	1
GP/GS: 1	16/16	93	57	150	11	1.5	7	2	1	3	6
2021	ARI	U	A	Т	TFL	SK	QH	FF	FR	INT	PD
9/12	@ TEN*	3	1	4	0	0.0	0	0	0	0	0
9/19	MIN*	3	3	6	0	0.0	0	0	0	0	1
9/26	@ JAX*	7	5	12	0	1.0	1	1	0	0	1
10/3	@ LAR*	6	2	8	0	0.0	0	0	0	0	0
10/10	SF*	4	2	6	0	0.0	0	0	0	0	0
10/17	@ CLE*	4	2	6	2	2.0	2	0	0	0	0
10/24	HOU*	2	0	2	0	0.0	0	0	0	0	0
10/28	GB*	7	5	12	1	0.0	0	0	0	0	0
11/7	@ SF*	5	3	8	1	0.0	0	0	2	0	0
11/14	CAR*	8	2	10	0	0.0	0	0	0	0	1
11/21	@ SEA*	4	4	8	0	0.0	0	0	0	0	1
12/5	@ CHI*	8	4	12	2	1.0	1	0	0	0	0
12/13	LAR*	6	1	7	0	0.0	0	0	0	0	0
12/19	@ DET*	3	2	5	0	0.0	0	0	0	0	1
12/25	IND*	2	2	4	1	0.0	0	0	0	0	0
1/2	@ DAL*	1	0	1	0	0.0	0	0	0	0	0
1/9	SEA*	2	3	5	0	0.0	1	0	0	0	0
GP/GS: 1	17/17	75	41	116	7	4.0	5	1	2	0	5
2021 PL	AYOFFS	U	A	T	TFL	SK	QН	FF	FR	INT	PD
1/17/22	@ LAR*	2	6	8	0	0.0	0	0	0	0	0
GP/GS: 1	1/4	2	6	8	0	0.0	0	0	0	0	0

### **KYLE HINTON**





POSITION: Guard HEIGHT/WEIGHT: 6-2/315

DOB: 2-27-98

HOMETOWN: Peoria. Arizona

COLLEGE: Washburn ACQUIRED: D7d (#253) '20

NFL SEASON: 2 VIKINGS SEASON: 2

2021 GP/GS Career GP/GS Plavoffs GP/GS PS 0/0 0/0

### OFF THE FIELD

- Four-time member of the MIAA Academic Honor Roll.
- Three-time MIAA Scholar Athlete award winner
- Majored in psychology and is interested in a career in law enforcement after football.
- Father served in the military.

### TRANSACTIONS

Drafted by the Minnesota Vikings in the seventh round (No. 253 overall) in the 2020 NFL Draft.

### **CAREER NOTES**

#### 2021 - Minnesota Vikings

- Signed to Vikings practice squad prior to Game 1.
- Signed from Vikings practice squad to 53-man roster for regular-season finale at Detroit (1/3/21); was inactive for game.

#### 2020 - Minnesota Vikings

- Signed from Vikings practice squad to 53-man roster for regular-season finale at Detroit (1/3), was inactive for game.
- Signed to Vikings practice squad following training camp on 9/6, spending opening 16 weeks of season there.

#### College - Washburn

- Started the final 34 games of his career at LT for Washburn and appeared in a total of 40 games.
- Consensus All-American following his senior season as an Ichabod and invited to participate in the NFL Players Association Collegiate Bowl all-star game.
- Earned all-region honors in 2018 and 2019. Four-time all-MIAA selection on the offensive line.
- Caught an 8-yard TD vs. Nebraska-Kearney in his final game.
- Washburn faced Bemidji State in 2016 Mineral Water Bowl.
- Finished 9th at the NCAA Indoor Championships in weight throw (35 lbs) in 2019 to earn 2nd-Team All-America.
- · Holds the Washburn record for weight throw (66-5) and discus (167-3) with top 5 school marks in both events.

#### Prep - Liberty High School

- All-Section as a senior at Liberty High School in Peoria, Arizona.
- Earned All-District in basketball and football as a junior.
- MVP on the offensive line as a junior and the defensive line as a sophomore.
- Three-time Academic All-District selection.

HINTON'S CAREER GAMES/STARTS Year	
Year	GP/GS
2020 (Min)	0/0
2021 (Min)	0/0
Totals	0/0
Playoffs	0/0

### **DIVISION II GETS ITS DUE**

The 2022 Vikings feature several players who played Division II college football. The club features a pair of Pro Bowlers, Adam Thielen (MSU, Mankato) and C.J. Ham (Augustana), who joined the Vikings as rookie free agents. In 2020 and 2021, the Vikings drafted players who were Division II college rivals, Washburn's Kyle Hinton and Central Missouri's Zach Davidson, both members of the Missouri Intercollegiate Athletic Association.







Kyle Hinton - Washburn



Zach Davidson - Central Missouri

# **DANIELLE HUNTER**





**POSITION:** Outside Linebacker **HEIGHT/WEIGHT:** 6-5/263

**DOB:** 10-29-94

HOMETOWN: Katy, Texas

**COLLEGE:** LSU

**ACQUIRED:** D3 (#88) '15

NFL SEASON: 8
VIKINGS SEASON: 8

**2021 GP/GS Career GP/GS Playoffs GP/GS**7/7
85/56
5/4

## OFF THE FIELD

- Name is pronounced Duh-neal.
- · Majored in sports administration at LSU.
- . Son of Kimari Bonito and Ckeikh Ndiave. His uncle is a Marine.
- · Spent the first seven years of his life in Jamaica before moving to the United States when he was 8 years old.
- Has frequented community service events since arriving in Minnesota and is supportive of the Boys & Girls Clubs.
- Visited Iceland during the 2017 offseason with Kyle Rudolph and Linval Joseph as a part of the team's Viking Heritage trip.
- · Enjoys flying his Inspire 1 drone.
- · During 2016 NFL Draft, he announced the Vikings fourth-round pick during a community event at Mall of America.
- · Enjoys motor sports and is a car and motor parts enthusiast.
- · Visited the United Kingdom with K.J. Osborn in summer 2022 ahead of the Vikings International game vs. New Orleans.

## **TRANSACTIONS**

- Drafted by the Minnesota Vikings third round (No. 88 overall) in the 2015 NFL Draft 5/2/15.
- Signed to a five-year contract extension with the Minnesota Vikings on 6/27/18.
- Placed on IR by Minnesota on 9/9/20.
- Placed on IR by the Minnesota Vikings on 11/2/21.

### **CAREER NOTES**

#### Honors

- · Named to PFWA's All-Pro and All-NFC teams in 2019.
- · Earned consecutive Pro Bowl berths in 2018 and 2019.
- · Named Second-Team All-Pro by The Associated Press in 2018.
- Named to the 2018 All-NFL and All-NFC teams by the PFWA.
- Named to the Sporting News 2018 NFL All-Pro Team.
  NFC Defensive Player of the Week vs. Detroit (12/8/19) and vs. Detroit (11/24/18).
- Named to 2015 PFWA All-Rookie Team.

#### 2021 - Minnesota Vikings

- Finished the season with 6.0 sacks after suffering a season-ending pec injury vs. Dallas (10/31).
- · Sacked Jared Goff vs. Detroit (10/10) and had four tackles and three QB hits.
- Sacked Baker Mayfield vs. Cleveland (10/3) and totaled seven tackles.
- Recorded 3.0 sacks at Arizona (9/19), only Mario Addison (9/22/19) and Devon Kennard (9/8/19) have also sacked Kyler Murray three
  times in a single game.
- Played in his first game since the Divisional Round matchup at San Francisco on 1/11/20, starting at Cincinnati (9/12) in Week 1.

### 2020 - Minnesota Vikings

- · Did not appear in any games in 2020 after suffering a season-ending injury prior during training camp.
- · Placed on Reserve/Injured list on 9/9/20.

### 2019 - Minnesota Vikings

- Earned Pro Bowl honors for second straight season.
- · Started all 16 games, tied career-high and led Minnesota with 14.5 sacks (tied for fourth in the NFL).
- · Tied for ninth in the NFL with 15 TFLs in 2019.
- Tied a career high with nine total tackles at Green Bay (9/15) while notching 1.0 sack and two TFLs in his second consecutive game.
- Led the team with six QBHs and two TFLs while notching his first sack of the season vs. Atlanta (9/8) and made four tackles (three solo).
- Set the NFL record for most sacks (46.0) by a player prior to turning 25 years old with 1.0 sack vs. Philadelphia (10/13).
- Logged the ninth multi-sack game of his career with 2.0 sacks at NY Giants (10/6) and tied for the team lead with seven total
  tackles.
- Wrapped up 3.0 sacks vs. Detroit (12/8) in his 75th career game appearance, his second career game with 3.0 sacks or more. His first
  sack of the day made him the youngest NFL player since 1982 to reach 50.0 career sacks, doing so at 25 years and 40 days of age.
  He earned NFC Defensive Player of the Week for his efforts.
- Finished with five tackles (four solo), a career-high two FFs, one FR and 1.0 sack at LA Chargers (12/15). His strip-sack of Philip Rivers was recovered and returned for a TD by Ifeadi Odeniebo.
- Finished with 1.5 sacks in the Wild Card win at New Orleans (1/5/20), including a crucial fourth-quarter strip-sack that stalled a
  potential scoring drive.
- Made 1.0 sack in the Divisional Round at San Francisco (1/11/20), giving him 2.5 sacks in the 2019 playoff run.

#### 2018 - Minnesota Vikings

- Earned Pro Bowl honors for first time in his career.
- Led the team and set career high with 14.5 sacks in 2018, the fourth-highest sack total in the NFL.
- Became the first Viking to record 14.0+ sacks since Jared Allen notched 22.0 in 2011.
- Started all 16 games for the second consecutive season.
- The first player since J.J. Watt and Khalil Mack in 2015 to record at least 70 tackles, 14.0 sacks and 20 TFLs in a season.
- Had six tackles (four solo), 1.0 sack and 2 OBHs at Green Bay (9/16).
- Extended his sack streak to four straight games by bringing down lared Goff in the third quarter at LA Rams (9/27). Added six tackles (three solo) and four QBHs.
- · Notched his fifth straight game with at least 1.0 sack at Philadelphia (10/7), catching Carson Wentz in the third quarter.
- Had three tackles (one solo), one TFL, a career-high eight OBHs, and 1.0 sack at NY Jets (10/21), his seventh consecutive game with 1.0 sack.
- Turned in the best game of his career vs. Detroit (11/4), totaling 3.5 sacks, four TFL, and nine total tackles (six solo) all career highs - while adding seven OBHs and a 32-yard FR TD to help seal the victory in the 4th quarter. His 3.5 sacks were key for a defense that set a franchise record with 10 total sacks. Was named the NFC Defensive Player of the Week for his efforts.
- · Broke his then-personal season record with 2.0 sacks vs. Miami (12/16), moving his season total to 14.5.

#### 2017 - Minnesota Vikings

- Started all 16 games in his first full season as a starter with 49 tackles and 7.0 sacks for the league's No.1 ranked defense.
- · Contributed three tackles (two solo), a FF and five QBHs vs. Cleveland (10/29) at Twickenham Stadium in London, England, as a nart of the NFI 's International Series
- Recorded four solo tackles, 1.0 sack, one TFL and five QBHs at Washington (11/12), extending the Vikings streak of games with a sack to 11, dating back to 2016.
- Wrapped up his seventh sack of the season along with four tackles vs. Cincinnati (12/17) to help the Vikings win the NFC North title.
- Made four tackles (three solo) and four QBH at Green Bay (12/23) as the Vikings shut out the Packers at Lambeau for the first time ever. Had three tackles, four QBH and one TFL vs. Chicago (12/31) as Vikings secured the No. 1 yards allowed and scoring defense in the NFL.
- Wrapped up four tackles (two solo) and three QBH in the Vikings Divisional Round win vs. New Orleans (1/14/18).
- Totaled six tackles (five solo), two TFL, a sack and a QBH at Philadelphia (1/21/18) in NFC Championship Game.

### 2016 - Minnesota Vikings

- Totaled 64 tackles (34 solo), 12.5 sacks, 14 TFL, 49 QBHs, 1 FF, 1 FR and 1 PD for the NFL's 3rd-ranked defense (314.9 ypg).
- Led NFL DEs with 12.5 sacks (3rd overall in the league), becoming the youngest player in franchise history to lead the team in sacks.
- Combined with Everson Griffen (8.0) and Brian Robison (7.5) the NFL's only DE trio with 7+ sacks each for the 2nd-most sacks by DEs (28.0).
- Became the 2nd player in team history (Jared Allen, 2009) to produce a safety (Week 3) and return a fumble for a TD (Week 1) in the same season.
- Scored his 1st-career TD on a 24-yard fumble recovery at Tennessee (9/11) and paired with LB Eric Kendricks (77-yard INT TD) to mark the 6th time in team history TDs were scored by INT and fumble returns in a single game.
- Had 5 tackles, 1.0 TFL, 1.0 sack and 4 QBHs at Carolina (9/25), dropping Cam Newton in the end zone for the Vikings 1st safety since 12/4/2011 (Jared Allen vs. Denver) and the 1st on the road since 10/5/03 (at Atlanta).
- Matched his then-single-game career high with 2.0 sacks, totaling 7 tackles (4 solo), 2 TFL and 4 QBHs, vs. Dallas (12/1).

#### 2015 - Minnesota Vikings

- Continued to develop throughout his rookie season, playing his best in the final month of the season.
- Was 1 of 7 Vikings rookies to start during the season.
- Ranked 2nd in the NFL for sacks by a rookie with 6.0, trailing only Washington LB Preston Smith.
- Started 1st career game vs. Kansas City (10/18) and had 1st shared sack, teaming with Sharrif Floyd to sack Alex Smith.
- Had season-best 6 tackles and 1.5 sacks vs. Chicago (12/20).
- Had 3-game streak late in the regular season when he had a sack in each contest at Arizona (12/10), vs. Chicago (12/20) and vs. NY Giants (12/27).
- · Played in 1st career playoff game vs. Seattle (1/10/16), notching 4 tackles in Wild Card Playoff loss at the University of Minnesota, the coldest game in team history and the last game played in the Vikings temporary home before moving to U.S. Bank Stadium.

#### College - LSU

- Full-time starter for the Tigers as a sophomore and junior, playing in 38 games with 23 starts and capping his career with 23 consecutive starts.
- Had 4.5 sacks and 21.0 TFLs in his career along with 142 tackles.
- Started all 13 games as a junior.
- Led LSU with 13 tackles for loss and ranked 10th in the SEC
- Scored Ione career TD vs. Mississippi State when he picked up a QB Dak Prescott fumble and rumbled 25 yards for the score on the 1st play of the 2nd half.
- Notched career-best 12 tackles against Auburn.
- Capped college career with 9 tackles against Notre Dame in Music City Bowl.
- Started 10 of the 13 games he played as a sophomore.
- Earned 1st start in 4th game of sophomore season against Auburn and never let go of the job.
- In 1st career start, had 8 tackles against eventual National Champion runner-up Auburn.
- · Played in 12 games as a freshman on special teams.

#### Prep - Morton Ranch

- 4-star recruit at Morton Ranch High in Katy, TX.
- Helped school earn 1st Class 5A state playoff appearance.
- · Ranked as the No. 14 DE in the country by Scout as a senior.

HUNTER'S REGULAR SEASON STATISTICS											
Year	GP/GS	Solo	Asst.	Total TKL	Sacks	INTs	PD	TFL	QВН	FF/FR	ST TKL
2015 (Min)	14/1	24	10	34	6.0	0	1	10	25	1/0	5
2016 (Min)	16/0	34	30	64	12.5	0	1	14	49	1/1	2
2017 (Min)	16/16	33	16	49	7.0	0	2	12	51	1/1	0
2018 (Min)	16/16	51	24	75	14.5	0	0	26	66	0/1	0
2019 (Min)	16/16	52	24	76	14.5	0	1	16	54	3/1	0
2020 (Min)	IR	0	0	0	0.0	0	0	0	0	0/0	0
2021 (Min)	7/7	23	15	38	6.0	0	0	6	10	0/0	0
Total	85/56	217	119	336	60.5	0	5	84	255	6/4	7

	HUNTER'S POSTSEASON STATISTICS											
Year	GP/GS	Solo	Asst.	Total TKL	Sacks	INTs	PD	TFL	QВН	FF/FR	ST TKL	
2015 (Min)	1/0	2	2	4	0.0	0	0	0	8	0/0	0	
2017 (Min)	2/2	7	3	10	1.0	0	0	2	4	0/0	0	
2019 (Min)	2/2	5	5	10	2.5	0	1	1	5	1/0	0	
Total	5/4	14	10	24	3.5	0	1	3	17	1/0	0	

Tackles 9	2x, last at Green Bay, 9/15/19	Forced Fumble 2	at LA Chargers, 12/15/19
Solo Tackles 6	3x, last at Green Bay, 9/15/19	Fumble Recovery1	4x, last at LA Chargers, 12/15/19
Sacks 3.5	vs. Detroit, 11/4/18	<b>QB Hurries</b> 8	2x, last at Seattle, 12/10/18
Tackles for Loss 4	vs. Detroit, 11/4/18		

HUNTER'S SAFETY		
GAME	PLAYER	SAFETY
@ Carolina, 9/25/16	Cam Newton (sack E	Z)1
Total		1

HUNTER'S TOUCHDOWNS	
GAME	PLAY
@ Tennessee, 9/11/16	24 FR
vs. Detroit, 11/4/18	32 FR
Total	2 (2 FR)

HUNTER'S SACKS (*playoffs)	
GAME QBSACK	GAME QBSACK
vs. Kansas City, 10/18/15 Alex Smith	at LA Rams, 9/27/18 Jared Goff 1.0
@ Chicago, 11/1/15 Jay Cutler 1.0	at Philadelphia, 10/7/18 Carson Wentz 1.0
@ Oakland, 11/15/15 Derek Carr 1.0	vs. Arizona, 10/14/18 Josh Rosen2.0
@ Arizona, 12/10/15 Carson Palmer	at NY Jets, 10/21/18Sam Darnold0.5
vs. Chicago, 12/20/15 Jay Cutler1.5	vs. Detroit, 11/4/18 Matthew Stafford 3.5
vs. NY Giants, 12/27/15 Eli Manning1.0	at Seattle, 12/10/18 Russell Wilson 1.0
at Tennessee, 9/11/16 Marcus Mariota 1.0	vs. Miami, 12/16/18Ryan Tannehill2.0
vs. Green Bay, 9/18/16 Aaron Rodgers 1.0	vs. Atlanta, 9/8/19 Matt Ryan 1.0
at Carolina, 9/25/16 Cam Newton 1.0	at Green Bay, 9/15/19 Aaron Rodgers 1.0
vs. Houston, 10/9/16 Brock Osweiler 1.0	vs. Oakland, 9/22/19 Derek Carr 1.0
at Washington, 11/13/16 Kirk Cousins	at NY Giants, 10/6/19 Daniel Jones2.0
vs. Arizona, 11/20/16 Carson Palmer2.0	vs. Philadelphia, 10/13/19 Carson Wentz
at Detroit, 11/24/16Matthew Stafford0.5	at Detroit, 10/20/19 Matthew Stafford 1.0
vs. Dallas, 12/1/16 Dak Prescott	vs. Washington, 10/24/19 Case Keenum
at Jacksonville, 12/11/16 Blake Bortles 1.0	at Kansas City, 11/3/19 Matt Moore
at Green Bay, 12/24/16 Aaron Rodgers	at Seattle, 12/2/19Russell Wilson1.0
vs. Chicago, 1/1/17 Matt Barkley	vs. Detroit, 12/8/19David Blough3.0
vs. Detroit, 10/1/17 Matthew Stafford2.0	at LA Chargers, 12/15/19 Philip Rivers 1.0
vs. Baltimore, 10/22/17 Joe Flacco	vs. Green Bay, 12/23/19 Aaron Rodgers
at Washington, 11/12/17 Kirk Cousins	at New Orleans, 1/5/20* Drew Brees1.5
vs. LA Rams, 11/19/17 Jared Goff 1.0	at San Francisco, 1/11/20*Jimmy Garoppolo
at Detroit, 11/23/17 Matthew Stafford 1.0	at Cincinnati, 9/12/21Joe Burrow1.0
vs. Cincinnati, 12/17/17 Andy Dalton 1.0	at Arizona, 9/19/21Kyler Murray3.0
at Philadelphia, 1/21/18* Nick Foles	vs. Cleveland, 10/3/21 Baker Mayfield
vs. San Francisco, 9/9/18 Jimmy Garoppolo 1.0	vs. Detroit, 10/10/21Jared Goff1.0
at Green Bay, 9/16/18 Aaron Rodgers 1.0	Total64.0 (60.5 regular season, 3.5 playoffs)
vs. Buffalo, 9/23/18	

	HUNTER'S GAME-BY-GAME											
2015	MIN	U	A	ī	TFL	SK	QH	FF	FR	INT	PD	
9/14	@ SF	1	0	1	0	0.0	0	0	0	0	0	
9/20	DET					INAC	TIVE					
9/27	SD					INAC	TIVE					
10/4	@ DEN	0	0	0	0	0.0	0	0	0	0	0	
10/18	KC*	3	1	4	1	0.5	0	1	0	0	0	
10/25	@ DET	0	0	0	0	0.0	2	0	0	0	0	
11/1	@ CHI	1	0	1	1	1.0	4	0	0	0	0	
11/8	STL	1 2	1	2	0	0.0	3	0	0	0	1	
11/15 11/22	@ OAK GB	1	1 2	3	1	1.0 0.0	3	0	0	0	0	
11/22	@ ATL	1	0	1	1	0.0	1	0	0	0	0	
12/6	SEA	3	0	3	1	0.0	0	0	0	0	0	
12/10	@ AZ	3	1	4	1	1.0	2	0	0	0	0	
12/20	CHI	5	1	6	2	1.5	0	0	0	0	0	
12/27	NYG	2	1	3	1	1.0	7	0	0	0	0	
1/3/16	@ GB	1	2	3	0	0.0	3	0	0	0	0	
GP/GS: 1	14/1	24	10	34	10	6.0	25	1	0	0	1	
2015 PL	AVOFFE	"			TEL	CV	O.U.	FF	ED.	INT	DD -	
2015 PL 1/10/16	SEA*	<b>U</b>	A 2	<b>T</b>	TFL O	5K 0.0	<b>QH</b> 8	<b>FF</b>	FR O	INT O	<b>PD</b> 0	
GP/GS: 1		2	2	4	0	0.0	8	0	0	0	0	
GP/GJ.	1-7/1			-	U	0.0	U	U	U	U	U	
2016	MIN	U	A	ī	TFL	SK	QH	FF	FR	INT	PD	
9/11	@ TEN	3	1	4	1	1.0	5	0	1	0	0	
9/18	GB	3	1	4	1	1.0	2	1	0	0	0	
9/25	@ CAR	1	4	5	1	1.0	4	0	0	0	0	
10/3	NYG	2	0	2	0	0.0	0	0	0	0	0	
10/9	HOU	1	2	3	1	1.0	7	0	0	0	1	
10/23	@ PHI	3	2	5	0	0.0	0	0	0	0	0	
10/31	@ CHI	1	1	2	1	0.0	0	0	0	0	0	
11/6	DET	0	1	1	0	0.0	4	0	0	0	0	
11/13	@ WAS	1	4	5	1	1.0	4	0	0	0	0	
11/20	ARI	2	0	2	2	2.0	3	0	0	0	0	
11/24 12/1	@ DET DAL	0	2	2 7	0	0.5 2.0	5 4	0	0	0	0	
12/11	@ JAX	5	2	7	1	1.0	3	0	0	0	0	
12/18	IND	2	2	4	0	0.0	2	0	0	0	0	
12/24	@ GB	5	1	6	2	1.5	4	0	0	0	0	
1/1/17	CHI	1	4	5	1	0.5	2	0	0	0	0	
GP/GS: 1		34	30	64	14	12.5	49	1	1	0	1	
2017	MIN	U	A	T	TFL	SK	QН	FF	FR	INT	PD	
9/11	NO*	2	0	2	0	0.0	5	0	0	0	0	
9/17	@ PIT*	1	0	1	0	0.0	4	0	0	0	0	
9/24	TB*	1	3	4	0	0.0	1	0	0	0	0	
10/1 10/9	DET*  @ CHI*	3	2	5 4	2 1	2.0 0.0	6 4	0	0	0	1	
10/5	GB*	2	0	2	1	0.0	4	0	0	0	0	
10/13	BAL*	1	1	2	1	1.0	1	0	0	0	0	
10/29	@ CLE*	2	1	3	0	0.0	5	1	0	0	0	
11/12	@ WAS*	4	0	4	1	1.0	5	0	0	0	0	
11/19	LAR*	1	2	3	1	1.0	1	0	0	0	0	
11/23	@ DET*	1	0	1	1	1.0	3	0	1	0	0	
12/3	@ ATL*	1	1	2	0	0.0	0	0	0	0	0	
12/10	@ CAR*	4	1	5	2	0.0	1	0	0	0	0	
12/17	CIN*	3	1	4	1	1.0	3	0	0	0	0	
12/23	@ GB*	3	1	4	0	0.0	4	0	0	0	0	
12/31	CHI*	2	1	3	1	0.0	4	0	0	0	0	
GP/GS: 1	16/16	33	16	49	12	7.0	51	1	1	0	2	
2017 Pla	yoffs	U	A	Ţ	TFL	SK	QН	FF	FR	INT	PD	
1/14/18	NO*	2	2	4	0	0.0	3	0	0	0	0	
	O B1111	5	1	6	2	1.0	1	0	0	0	0	
1/21/18 <b>GP/GS:</b> 2	@ PHI*	7	3	10	2	1.0	4	0	0	0	0	

<b>2018</b> 9/9	MIN SF*	<b>U</b> 1	A 4	<b>T</b>	TFL 3	5K 1.0	<b>QH</b> 7	<b>FF</b>	FR O	INT O	PD O
9/16	@ GB*	4	2	6	1	1.0	2	0	0	0	0
9/23	BUF*	3	3	6	2	1.0	3	0	0	0	0
9/27	@ LAR*	3	3	6	1	1.0	4	0	0	0	0
10/7	@ PHI*	2	0	2	2	1.0	3	0	0	0	0
10/14	ARI*	3	2	5	2	2.0	6	0	0	0	0
10/21	@ NYJ*	1	2	3	1	1.0	8	0	0	0	0
10/28	NO*	2	2	4	1	0.0	2	0	0	0	0
11/4	DET*	6	3	9	4	3.5	7	0	1	0	0
11/18	@ CHI*	5	0	5	3	0.0	3	0	0	0	0
11/25	GB*	4	1	5	1	0.0	4	0	0	0	0
12/2	@ NE*	6	0	6	0	0.0	0	0	0	0	0
12/10 12/16	@ SEA* MIA*	2 4	1	3 5	1	1.0 2.0	8 7	0	0	0	0
12/10	@ DET*	2	0	2	1	0.0	0	0	0	0	0
12/30	CHI*	3	0	3	0	0.0	2	0	0	0	0
GP/GS: 1		51	24	75	26	14.5	66	0	1	0	0
2019	MIN	U	A	Ţ	TFL	SK	QН	FF	FR	INT	PD
9/8	ATL*	3	1	4	2	1.0	6	0	0	0	0
9/15 9/22	@ GB* OAK*	6 1	3 1	9	2	1.0 1.0	3 6	0	0	0	0
9/29	@ CHI*	5	3	8	0	0.0	5	0	0	0	0
10/6	@ NYG*	6	1	7	2	2.0	3	0	0	0	0
10/13	PHI*	2	1	3	1	1.0	4	0	0	0	0
10/20	@ DET*	3	0	3	1	1.0	5	0	0	0	1
10/24	WAS*	5	0	5	1	1.0	1	1	0	0	0
11/3	@ KC*	2	1	3	0	0.5	2	0	0	0	0
11/10	@ DAL*	2	3	5	0	0.0	7	0	0	0	0
11/17	DEN*	2	2	4	0	0.0	3	0	0	0	0
12/2	@ SEA*	2	3	5	1	1.0	1	0	0	0	0
12/8	DET*	6	1	7	3	3.0	4	0	0	0	0
12/15 12/23	@ LAC* GB*	4	1 2	5 5	1	1.0 1.0	3 1	2	1	0	0
12/23	CHI*	0	0	0	0	0.0	0	0	0	0	0
GP/GS: 1		52	24	76	16	14.5	54	3	1	0	1
<b>2019 Pla</b> 1/5/20	<b>γοπs</b> @ NO*	<b>U</b> 2	A 3	<b>T</b> 5	TFL O	<b>SK</b> 1.5	QH 3	FF 1	FR O	INT O	PD 1
1/11/20	@ SF*	3	2	5	1	1.0	2	0	0	0	0
GP/GS: 2/		5	5	10	1	2.5	5	1	0	0	1
2020	MIN	U	A	T	TFL	SK	ÓН	FF	FR	INT	PD
9/13	GB						/INJURED				
9/20	@ IND						/INJURED				
9/27 10/4	TEN @ HOU						/INJURED /INJURED				
10/4	@ SEA						/INJURED				
10/18	ATL						/INJURED				
11/1	@ GB						/INJURED				
11/8	DET						/INJURED				
11/16	@ CHI						/INJURED				
11/22	DAL						/INJURED				
11/29	CAR						/INJURED				
12/6	JAX						/INJURED				
12/13	@ TB						/INJURED				
12/20	CHI						/INJURED				
12/25 1/3/20	@ NO @ DET						/INJURED				
1/3/20 <b>GP/GS:</b> 0		0	0	0	0.0	0.0	/INJURED 0	0	0	0	0
er/obit	70		-	•	0.0	0.0	•	_ •	•		

2021	MIN	U	Α	Ţ	TFL	SK	ОН	FF	FR	INT	PD		
9/12	@ CIN*	3	3	6	1	1.0	1	0	0	0	0		
9/19	@ ARZ*	5	2	7	3	3.0	3	0	0	0	0		
9/26	SEA*	2	1	3	0	0	2	0	0	0	0		
10/3	CLE*	5	2	7	1	1.0	1	0	0	0	0		
10/10	DET*	2	2	4	1	1.0	3	0	0	0	0		
10/17	@ CAR*	3	3	6	0	0	0	0	0	0	0		
10/31	DAL*	3	2	5	0	0	0	0	0	0	0		
11/7	@ BAL	BAL RESERVE/INJURED											
11/14	@ LAC	•											
11/21	GB					RESERVE	/INJURED						
11/28	@ SF					RESERVE	/INJURED						
12/5	@ DET					RESERVE	/INJURED						
12/9	PIT					RESERVE	/INJURED						
12/20	@ CHI					RESERVE	/INJURED						
12/26	LAR					RESERVE	/INJURED						
1/2/22	@ GB		RESERVE/INJURED										
1/9/22	CHI		RESERVE/INJURED										
GP/GS: 7	1/7	23	15	38	6	6.0	10	0	0	0	0		

# **QB HUNTER**

Despite missing the entire 2020 season, Danielle Hunter ranks among the NFL's elite pass rushers since the start of 2018, ranking tied for 8th in the league with 35.0sacks in that span.

NFL SACKS 2018-21	
PLAYER, TEAM, GAMES	SACKS
Aaron Donald, LA Rams, 53 games	49.5
T.J. Watt, Pittsburgh, 51 games	47.5
Myles Garrett, Cleveland, 45 games	42.5
Chandler Jones, Arizona, 42 games	38.0
Danielle Hunter, Minnesota, 39 games	35.0
Cameron Jordan, New Orleans, 53 games	35.0
Khalil Mack, Chicago, 51 games	35.0
Za'Darius Smith, Green Bay, 49	34.5

# PLAYOFF PRESSURES

Danielle Hunter posted sacks in each of the 2019 playoff games for the Vikings, giving him 3.5 career playoff sacks in only 5 games.

SACKS
.10.0
8.0
7.5
4.5
4.0
4.0
4.0
3.5
3.5





### TRISHTON JACKSON

POSITION: Wide Receiver

HEIGHT/WEIGHT: 6-1/191

DOB: 3-9-98

COLLEGE: Syracuse ACQUIRED: FA '21 NFL SEASON: 2

HOMETOWN: West Bloomfield, Michigan VIKINGS SEASON: 2

 2021 GP/GS
 Career GP/GS
 Playoffs GP/GS

 PS
 0/0
 0/0

### OFF THE FIELD

- · Brother, Obbie, was a defensive back at Western Michigan.
- Cousin, Braylon Edwards, was an All-America receiver at Michigan and played nine seasons in the NFL for the Cleveland Browns (2005-09), New York Jets (2009-10, 2012-13), San Francisco 49ers (2011) and Seattle Seahawks (2012).
- · Was a human development and family science major.

### **TRANSACTIONS**

- Signed as an undrafted free agent by the Los Angeles Rams on 5/17/20.
- Waived by the Los Angeles Rams on 8/31/21.
- · Added to the Minnesota Vikings practice sqaud on 9/2/21.

### **CAREER NOTES**

#### 2021 - Minnesota Vikings

· Signed to the Vikings practice squad prior to Week 1, but did not get elevated throughout the season.

### 2020 - Los Angeles Rams

· Declared inactive in the Rams season opener vs. Dallas.

#### 2019 - Syracuse/Michigan State

- · Enrolled at Syracuse in January 2018 after playing his freshman and sophomore seasons at Michigan State.
- Sat out the 2018 regular season due to NCAA transfer rules.
- · Made his Syracuse debut in the Camping World Bowl versus West Virginia and caught a touchdown.
- · In his senior season, he appeared in all 12 games, starting 11 and led the Orange with 66 catches.
- Named to the All-ACC Second Team.
- Ranked No. 6 in the ACC with 1,023 receiving yards.
- · Tied for fourth in the ACC and 19th nationally with 11 TD catches.
- · Ranked second on the team with 1,026 all-purpose yards.
- As a sophomore at Michigan State (2017), he played in 12 games, starting four and had 12 receptions for 143 yards (11.9 avg.).
- Earned one of MSU's three "Unsung Hero" awards after catching two passes for 67 yards, including a 50-yard TD late in the season against Rutgers.

#### Prep - West Bloomfield

- Four-year starter for Coach Ron Bellamy at West Bloomfield in 2012-15.
- Saw action at quarterback, wide receiver, cornerback and kick returner as a senior.
- Accounted for 1,810 total yards and 23 touchdowns as a senior, while leading the Lakers to a perfect 9-0 regular season and a 9-1 overall record.
- Rated among the country's top wide receivers by Scout.com (No. 25), 247Sports.com (No. 43) and Rivals.com (No. 56).
- Named to The Associated Press Division 1-2 All-State First Team as a specialist.

	JACKSON'S REGULAR SEASON STATISTICS												
RECEIVING								RUSHING					
Year	GP/GS	No.	Yds.	Avg.	Lg.	TD	Att.	Yds.	Avg.	Lg.	TD	ST TKL	
2020 (LAR)	0/0	0	0	0.0	0	0	0	0	0.0	0	0	0	
2021 (Min)	0/0	0	0	0.0	0	0	0	0	0.0	0	0	0	
Total	0/0	0	0	0.0	0	0	0	0	0.0	0	0	0	

# **JUSTIN JEFFERSON**





**POSITION:** Wide Receiver **HEIGHT/WEIGHT:** 6-1/195

**DOB:** 6-16-99

HOMETOWN: St. Rose, Louisiana

COLLEGE: LSU
ACQUIRED: D1a '20
NFL SEASON: 3

VIKINGS SEASON: 3

 2021 GP/GS
 Career GP/GS
 Playoffs GP/GS

 17/17
 33/31
 0/0

### **OFF THE FIELD**

- · Partnered with Northside Achievement Zone to donate 100 backpacks filled with school supplies in a 2021 back-to-school event.
- Donated 10,000 masks to Children's Minnesota-St. Paul Hospital during COVID-19 pandemic.
- · Majored in sport administration.
- Qualified for the Punt, Pass and Kick national championship at 9 years old, placing third.
- Brother of former LSU starters QB Jordan Jefferson (2008-11) and New Orleans Saints DB Rickey Jefferson (2013-16). Jordan is currently coaching at Colorado State.
- · Father, John, played college basketball at Nebraska Western and NE Louisiana.

#### TRANSACTIONS

Selected in the first round (22nd overall) of the 2020 NFL Draft out of LSU.

### **CAREER NOTES**

- · Set the NFL record for most receiving yards in a player's first two seasons in NFL history with 3,016 receiving yards.
- Selected to the Pro Bowl and Second-Team All-Pro (AP, PFF), he was also tabbed to the PFWA All-Rookie Team and was named Offensive Rookie of the Year (PFF).
- · Ranks second in NFL history among rookie WRs in the Super Bowl era with 1,400 yards.
- Ranked fourth in the NFL in 2020 with 1,400 receiving yards, and his 23 catches of 20+ yards tied for the NFL high.
- . Set the franchise rookie receptions record (88), breaking the previous record of 69 set by Randy Moss in 1998.
- Became the fourth player in NFL history to record seven games with 100+ yards as a rookie, joining Harlon Hill (seven in 1954),
  Odell Beckham, Jr. (seven in 2014) and Bill Groman (nine in 1960). Randy Moss held previous Vikings rookie record for 100+ games
  with four.
- Became the fifth rookie in the Super Bowl era to record 1,000 receiving yards in a season and only the sixth rookie to total 1,000+ yards in the opening 12 games of a season.
- Is the second rookie in franchise history to surpass 1,000+ yards, joining Hall of Famer Randy Moss who set the team receiving record for rookies in 1998 with 1,313 yards.
- · His seven receiving TDs on the season rank third-most in franchise history by a rookie.

#### Honors

- 2020 Associated Press All-Pro Second-Team.
- · 2020 PFWA All-Rookie Team.
- 2020 Pro Football Focus Offensive Rookie of the Year.
- · 2021 Pro Bowl selection.
- 2021 Associated Press All-Pro Second-Team.
- 2021 Pro Football Focus All-Pro Second-Team.
- · NFC Offensive Player of the Month (November 2021)
- · NFC Offensive Player of the Week (Week 11, 2021)
- 2022 Pro Bowl selection.

#### 2021 - Minnesota Vikings

- Started in all 17 games in the league's inaugural 17-game season. He finished the season second in the NFL in receiving yards (1,616), fourth in receptions (108) and tied for sixth in TD receptions (10). In Week 18 against the Bears, he had five receptions for 107 receiving yards and one touchdown (1/9).
- Became the only player in NFL history to post 3,000 (3,016) receiving yards in the first two seasons of a player's career and tied WR Michael Thomas for the most receptions in the first two years of a player's career with 196.
- Caught five of his nine targets, totaling 71 receiving yards, including a 34-yard reception that set up a Dalvin Cook one-yard TD run
  at Cincinnati (9/12).
- Totaled 65 vards and one touchdown on six receptions at Arizona (9/19).
- . Became the fastest Vikings WR to reach 100 receptions, doing so in only 19 games (9/26).
- Recorded 118 receiving yards, tying for second in games with 100 or more receiving yards from 2020-21 with 8 games (9/26).
- Recorded his 10th career receiving touchdown against the Browns (10/3).
- Recorded his ninth career 100-yard receiving game against the Lions (10/10).
- Joined Vikings WR Adam Thielen and Cris Carter as the only three Vikings pass catchers to record at least five receptions in the first five games of a season (10/10).
- · Had 124 receiving yards in Week 5 against Detroit, which ranks as his eighth most in his career (10/10).
- · Has caught at least five passes in nine straight games, which is third-most among pass catchers in the NFL (10/17).

- Became the second-fastest player to 2,000 career receiving yards (2,032), trailing Odell Beckham, Jr. (11/7).
- Recorded his 10th career 100-yard receiving game, which ranks 10th in franchise history (11/14).
- · His 104 receiving yards in the first quarter against Green Bay rank as fourth-best in team history for receiving yards in the first
- · Tallied his 11th career 100-yard receiving game, tying Randy Moss (11 games) and Juju Smith-Schuster (11 games) for second-most all-time for players within their first two seasons in the NFL (11/21).
- · Completed his third pass of the season to RB Dalvin Cook, which is tied for the second-most passes thrown by a player other than a quarterback in Vikings history (11/28).
- Eclipsed the 1,000-yard receiving mark on the season. His 1,000 yards receiving in 11 games are tied for the third-fewest in franchise history (11/28).
- Tied Issac Bruce for the most games with over 160 receiving yards in a player's first two years of his career in NFL history with four
- Reached a career-high in receptions (11) and receiving yards (182) at Detroit (12/5).
- Passed Hall of Famer Jerry Rice (2,497) for third all-time in receiving yards in a player's first two seasons in NFL history, trailing only Randy Moss (2,726) and Odell Beckham, Jr. (2,755).
- Moved into second place all-time in most 100-yard receiving games (12) within their first two seasons in the league in NFL history (12/5)
- Passed Hall of Famer Randy Moss (2,726) for most receiving yards in a player's first two seasons in NFL history, trailing only Odell Beckham, Jr. (2,755).
- Moved into second all-time in receiving yards after the first 13 games of a season in franchise history with 1,288 (12/9).
- Set the team record for most receiving yards in a five-game stretch with 656 from 11/14/21 12/9/21 (12/9).
- Set the NFL record for most receiving yards in a player's first two seasons in NFL history with 2,851, passing Odell Beckham, Jr. (2 755) (12/26)
- Made his 30th career start and reached the 100-reception mark on the season, becoming the fifth WR to achieve this feat in a season in franchise history (1/2).

### 2020 - Minnesota Vikings

- Appeared in 16 games (14 starts), set Vikings rookie receiving records for yards (1,400), receptions (88) and 100-yard games (7). He broke the 18-year-old, Super Bowl-era rookie record for receiving yards (1,400) and became just the second player in the Super Bowl era to record seven games with 100+ yards as a rookie, joining Odell Beckham Jr. (2014). His 87.5 yards per game also rank secondmost by a rookie in the history of the league behind only Beckham Jr. (108.8). He finished the season with seven touchdowns.
- Selected to the Pro Bowl and Second-Team All-Pro (AP, PFF), he was also tabbed to the PFWA All-Rookie Team and named Offensive Rookie of the Year (PFF).
- Caught 20 passes for 26 yards in his NFL debut in the season opener vs. Green Bay (9/13).
- Led Vikings in first career start with 175 yards on seven receptions with a 71-yard TD vs. Tennessee (9/27).
- Posted second 100-yard game in as many weeks, catching four passes for 103 yards to become the sixth Vikings rookie WR to post back-to-back 100-yard games.
- Totaled 166 yards and two touchdowns on nine receptions vs. Atlanta (10/18), earning Pepsi Rookie of the Week honors.
- Paced the Vikings with 135 yards on eight receptions at Chicago (11/16), becoming only the second Vikings rookie in team history to record a 100-yard receiving game on MNF.
- Recorded his second game with two touchdowns as he tallied 70 yards and was one of four receivers with seven-plus catches and 60+ yards in Minnesota's comeback win vs. Carolina (11/29).
- Had nine catches for 121 yards and one TD vs. Jacksonville (12/6) in OT win.
- Became the only rookie with multiple 2-point conversions in 2020 and just the fifth in NFL history after his second 2-point conversion of 2020 at Tampa Bay (12/13). His two 2-point conversions in 2020 tied Moss' rookie team record.
- Broke the Super Bowl-era record and set a franchise record for receiving yards in a season with 1,400 after a nine-reception, 133-yard game in the season finale at Detroit (1/3).

#### College - LSU

- Finished LSU career ranking fifth in receptions (165), sixth in receiving vards (2.415) and third in receiving touchdowns (24).
- Had 100+ vards eight times in 2019 and 10 during his career.
- · Led Tigers in receptions in 2019, and tied for the FBS lead with 111 (for 1,540 yards, 13.9 yards per catch) in 15 starts.
- · Finished second in the nation to LSU teammate Ja'Marr Chase (20) with 18 receiving touchdowns as a junior.
- · Led the SEC in catches, ranked second behind Chase in yards (1,540), touchdowns (18) and yards per game (102.7) in 2019.
- · Semifinalist for the 2019 Biletnikoff Award.
- · Tabbed 2019 Second-Team All-SEC by The Associated Press.
- Helped LSU to 42-25 win over Clemson in national title game with nine catches for 106 yards at the Superdome in New Orleans.
- · Had a career game in LSU's 63-28 win over Oklahoma in the CFP National Semifinal, setting career highs and CFP Semifinal game records for receptions (14), receiving yards (227), receiving yards in a half (186), and receiving touchdowns (four).
- · Led LSU with seven receptions for 115 yards and one touchdown in the SEC title game against Georgia, recording a career-long
- Became 10th player in school history with more than 2,000 career receiving yards, surpassing the 1,000-yard mark for the season in the 2019 game at Ole Miss with a nine-catch, 112-yard and 2-TD performance. It was just the ninth 1,000-yard receiving season in school history.
- Made history as he caught loe Burrow's 29th TD pass on the season for the most in a season in LSU history on an 18-yard TD in the third quarter at Mississippi State.
- · Emerged as LSU's top WR in 2018, leading team in receptions (54), yards (875) and touchdowns (six) through 13 games with 12 starts.

### Prep - Destrehan

- Rated as a three-star prospect by 247Sports and Scout as a WR at Destrehan High School.
- Recorded 44 receptions for 956 yards and nine touchdowns as a senior.
- · Excelled in track and field in high school.

			JEFFE	RSON'S	REGU	LAR S	EASON	STATI	STICS			
			ı	RECEIVING	RUSHING							
Year	GP/GS	No.	Yds.	Avg.	Lg.	TD	Att.	Yds.	Avg.	Lg.	TD	ST TKL
2020 (Min)	16/14	88	1,400	15.9	71t	7	1	2	2.0	2	0	0
2021 (Min)	17/17	108	1,616	15.0	71t	10	6	14	2.3	11	0	0
Total	33/31	196	3,016	15.4	71t	17	7	16	2.3	11	0	0

Receptions	11	at Detroit, 12/5/21	Rushes14x, last vs Green Bay, 11/2	1/21
Receiving Yards	182	at Detroit, 12/5/21	Rushing Yards 11 at Baltimore, 11/7	7/21
Long Reception	71t	vs. Tennessee, 9/27/20	Long Rush 11 at Baltimore, 11/7	7/21
Touchdowns	2	By last vs. Green Bay 11/21/21		

			JEFFER	RSON'S	GAME-	BY-GAI	ME (*ST	ARTS)			
				RECEIVING					RUSHING		
2020	MIN	No.	Yds.	Avg.	Lg.	TD	No.	Yds.	Avg.	Lg.	TD
9/13	GB	2	26	13.0	17	0	0	0	0.0	0	0
9/20	@ IND	3	44	14.7	22	0	0	0	0.0	0	0
9/27	TEN*	7	175	25.0	71t	1	0	0	0.0	0	0
10/4	@ H0U*	4	103	25.8	29	0	0	0	0.0	0	0
10/11	@ SEA*	3	23	7.7	11	0	0	0	0.0	0	0
10/18	ATL*	9	166	18.4	49t	2	0	0	0.0	0	0
11/1	@ GB*	3	26	8.7	12	0	0	0	0.0	0	0
11/8	DET*	3	64	21.3	35	0	0	0	0.0	0	0
11/16	@ CHI*	8	135	16.9	54	0	0	0	0.0	0	0
11/22	DAL*	3	86	28.7	39t	1	0	0	0.0	0	0
11/29	CAR*	7	70	10.0	18	2	0	0	0.0	0	0
12/6	JAX*	9	121	13.4	40	1	1	2	2.0	2	0
12/13	@ TB*	4	39	9.8	17	0	0	0	0.0	0	0
12/20	CHI*	8	104	13.0	26	0	0	0	0.0	0	0
12/25	@ NO*	6	85	14.2	25	0	0	0	0.0	0	0
1/3/21	@ DET*	9	133	14.8	38	0	0	0	0.0	0	0
GP/GS: 1	16/14	88	1,400	15.9	71t	7	1	2	2.0	2	0

				RECEIVING	i	RUSHING						
2021	MIN	No.	Yards	Avg.	Long	TD	No.	Yards	Avg.	Long	TD	
9/12	@ CIN*	5	71	14.2	34	0	0	0	0.0	0	0	
9/19	@ ARZ*	6	65	10.8	14t	1	0	0	0.0	0	0	
9/26	SEA*	9	118	13.1	28	1	0	0	0.0	0	0	
10/3	CLE*	6	84	14.0	31	1	0	0	0.0	0	0	
10/10	DET*	7	124	17.7	37	0	0	0	0.0	0	0	
10/17	@ CAR*	8	80	10.0	26	0	0	0	0.0	0	0	
10/31	DAL*	2	21	10.5	18	0	0	0	0.0	0	0	
11/7	@ BAL*	3	69	23.0	50t	1	1	11	11.0	11	0	
11/14	@ LAC*	9	143	15.9	27	0	1	-4	-4.0	-4	0	
11/21	GB*	8	169	21.1	56	2	1	3	3.0	3	0	
11/28	@ SF*	4	83	20.8	30	0	0	0	0.0	0	0	
12/5	@ DET*	11	182	16.5	48	1	1	4	4.0	4	0	
12/9	PIT*	7	79	11.3	22	1	1	-4	-4.0	-4	0	
12/20	@ CHI*	4	47	11.8	18	1						
12/26	LAR*	8	116	14.5	34	0	0	0	0.0	0	0	
1/2/22	@ GB*	6	58	9.7	16	0	0	0	0.0	0	0	
1/9/22	CHI*	5	107	21.4	45t	1	1	4	4.0	4	0	
GP/GS: 1	17/17	108	1,616	15.0	71t	10	0	0	0.0	0	0	

JEFFERSON'S 100-YARD RECEIVING GAMES	5 (14)
GAME	Rec/Yds/TD
vs. Tennessee, 9/27/20	7/175/1
at Houston, 10/4/20	4/103/0
vs. Atlanta, 10/18/20	9/166/2
at Chicago, 11/16/20	8/135/0
vs. Jacksonville, 12/6/20	9/121/1
vs. Chicago, 12/20/20	8/104/0
at Detroit, 1/3/21	9/133/0
vs. Seattle, 9/26/21	9/118/1
vs. Detroit, 10/10/21	7/124/0
at Los Angeles Chargers, 11/14/21	9/143/0
vs. Green Bay, 11/21/21	8/169/2
at Detroit, 12/5/21	11/182/1
vs. LA Rams, 12/26/21	8/116/0
vs. Chicago, 1/9/22	5/107/1

JEFFERSON'S 2-POINT CONVERSIONS (2)								
GAME	Quarter/Play							
vs. Atlanta, 10/18/20	4/K. Cousins pass							
at Tampa Bay, 12/13/20	3/K. Cousins pass							

JEFFERSON'S TOUCHDOWNS	5
GAME	PLAY
vs. Tennessee, 9/27/20	71 pass from K. Cousins
vs. Atlanta, 10/18/20	11 pass, 49 pass from K. Cousins
vs. Dallas, 11/22/20	39 pass from K. Cousins
vs. Carolina, 11/29/20	12 pass, 10 pass from K. Cousins
vs. Jacksonville, 12/6/20	20 pass from K. Cousins
vs. Arizona, 9/19/21	14 pass from K. Cousins
vs. Seattle, 9/26/21	3 pass from K. Cousins
vs. Cleveland, 10/3/21	12 pass from K. Cousins
vs. Baltimore, 11/7/21	50 pass from K. Cousins
vs. Green Bay, 11/21/21	. 9 pass, 23 pass from K. Cousins
at Detroit, 12/5/21	3 pass from K. Cousins
vs. Pittsburgh, 12/9/21	14 pass from K. Cousins
at Chicago, 12/20/21	12 pass from K. Cousins
vs. Chicago, 1/9/22	45 pass from K. Cousins
Total	17 (17 receiving)

# **ROOKIE RECORDS RE-WRITE**

Justin Jefferson burst onto the scene in 2020 with a record-setting rookie season, etching his name throughout the Vikings and NFL record book. Jefferson became the first NFL rookie WR to be named an Associated Press All-Pro since Randy Moss in 1998.

VIKINGS ROOKIE RECEPTIONS
PLAYER, SEASONCATCHES
Justin Jefferson, 2020
Randy Moss, 1998
Percy Harvin, 2009
VIKINGS ROOKIE RECEIVING YARDS
PLAYER , SEASONYARDS
Justin Jefferson, 20201,400
Randy Moss, 19981,313
Sammy White, 1976
NEI ROOKIE RECEIVING YARDS
PLAYER . SEASON. TEAMYARDS
Bill Groman, 1960, Houston (AFL)
Justin Jefferson, 2020, Minnesota1,400
Anguan Boldin, 2003, Arizona1,377
Randy Moss, 1998, Minnesota1,313
Odell Beckham, Jr., 2014, NY Giants1,305
NFL ROOKIE 100+ YARD RECEIVING GAMES
PLAYER, SEASON, TEAM 100+ GAMES
Bill Groman, 1960, Houston (AFL)9
Justin Jefferson, 2020, Minnesota 7
Odell Beckham, Jr., 2014, NY Giants7  Harlon Hill, 1954, Chicago









# **BISI JOHNSON**

POSITION: Wide Receiver HEIGHT/WEIGHT: 6-0/210

DOR: 3-17-97

HOMETOWN: Lakewood, Colorado

COLLEGE: Colorado State ACQUIRED: Draft 7c (#247) 2019

NFL SEASON: 4 VIKINGS SEASON: 4

2021 GP/GS Career GP/GS Plavoffs GP/GS 32/9 IR 2/1

## **OFF THE FIELD**

- Full name is Olabisi, a name given to him by an elder in Denver's Nigerian community that means "to bring prosperity to your family.'
- Father, Bode, attended Federal Polytechnic college in Nigeria.
- Earned degree in hospitality management in December 2018.

#### TRANSACTIONS

Selected in the seventh round (247th overall) in the 2019 NFL Draft.

### **CAREER NOTES**

The sixth player drafted from CSU by the Vikings and only WR.

#### 2021 - Minnesota Vikings

Spent the 2021 season on injured reserve

### 2020 - Minnesota Vikings

- Played in all 16 games (three starts), with 189 yards on 14 catches.
- Led the Vikings and set career-highs with seven catches for 74 yards in Minnesota's comeback victory vs. Carolina (11/29) as he got the start in place of Adam Thielen (Reserve/COVID-19 list).
- Led the receiving corps with an average of 18.7 yards per reception and had 56 yards receiving on three catches vs. Green Bay (9/13) in season opener.
- Had one reception for 24 yards at Indianapolis (9/20).
- Totaled 13 yards on one catch at Seattle (10/11).

### 2019 - Minnesota Vikings

- Appeared in all 16 games with six starts, finishing with 31 receptions for 294 yards and three touchdowns.
- Made his NFL debut vs. Atlanta (9/8), appearing on offense and special teams.
- Recorded his first NFL reception at Chicago (9/29), finishing with four receptions for 35 yards.
- · Hauled in four passes for the second consecutive game at NY Giants (10/6), finishing with four receptions for 43 yards.
- Caught his first NFL TD at Detroit (10/20), a one-yard reception from Kirk Cousins.
- Caught a four-yard TD pass in the first quarter at Kansas City (11/3), his second score of the season.
- Made his first career start at Dallas (11/10), catching two passes for 25 yards.
- Started his second consecutive game vs. Denver (11/17), catching a career-high six passes for 35 yards against his home-state team.
- Caught one pass for nine yards and one TD vs. Detroit (12/8).
- Started his fifth consecutive game at LA Chargers (12/15), logging his first career rush for six yards and a 19-yard catch.
- Made his sixth start of the season vs. Chicago (12/29), recording a team-leading three receptions for 34 yards in regular-season finale when many starters sat the game out.
- Made his NFL postseason debut in the Wild Card win at New Orleans (1/5/20), catching two passes for 17 yards.
- Made the first postseason start of his NFL career in the Divisional game at San Francisco (1/11/20).

### College - Colorado State

- Appeared in 49 career games, starting 27. Finished his career with 125 receptions for 2,019 yards and 11 touchdowns.
- Set the CSU single-game record for with 265 receiving yards on a career-high seven receptions, with two touchdown catches vs. Idaho in the Famous Idaho Potato Bowl game (12/22/16).
- Became the 10th Ram to have 2,000+ career receiving yards.

#### Prep - Bear Creek

- Standout at Bear Creek High in suburban Denver, earning First-Team All-Colorado honors as a senior and was a team captain in 2013-14.
- Led the Bears offense, rushing for 698 yards and nine touchdowns, caught 25 passes for 402 yards and three touchdowns as a senior and had 100 tackles (74 solo) on defense.
- Won the 2014 Class 5A Colorado 110-meter hurdles with a winning time of 14.34 seconds
- Holds school record in the 4x100 relay.

	JOHNSON'S REGULAR SEASON STATISTICS											
			ı	RECEIVING				RUSHING				
Year	GP/GS	No.	Yds.	Avg.	Lg.	TD	Att.	Yds.	Avg.	Lg.	TD	ST TKL
2019 (Min)	16/16	31	294	9.5	23	3	1	6	6.0	6	0	0
2020 (Min)	16/3	14	189	13.5	29	0	0	0	0.0	0	0	0
2021 (Min)	021 (Min) IR RESERVED/INJURED								RVED/INJ	URED		IR
Total	32/9	45	483	10.7	29	3	1	6	6.0	6	0	0

			JO	HNSON	'S POS	TSEAS	ON ST	ATISTI	CS			
RECEIVING									RUSHING			
Year	GP/GS	No.	Yds.	Avg.	Lg.	TD	Att.	Yds.	Avg.	Lg.	TD	ST TKL
2019 (Min)	2/1	2	17	8.5	9	0	0	0	0.0	0	0	0
Total	2/1	2	17	8.5	9	0	0	0	0.0	0	0	0

SINGLE-GAME	CAREER HI	GHS (* - p	lavoffs)

<b>Receptions</b> 7vs. Carolina, 11/29/20	Rushes11 Los Angeles Chargers, 12/15/19
<b>Receiving Yards</b> 74vs. Carolina, 11/29/20	Rushing Yards6 6 Los Angeles Chargers, 12/15/19
Long Reception29vs. Green Bay, 9/13/20	Long Rush 6 at Los Angeles Chargers, 12/15/191

	JOHNSON'S GAME-BY-GAME (*STARTS)										
				RUSHING							
2019	MIN	No.	Yds.	Avg.	Lg.	TD	No.	Yds.	Avg.	Lg.	TD
9/8	ATL	0	0	0.0	0	0	0	0	0.0	0	0
9/15	@ GB	0	0	0.0	0	0	0	0	0.0	0	0
9/22	OAK	0	0	0.0	0	0	0	0	0.0	0	0
9/29	@ CHI	4	35	8.8	16	0	0	0	0.0	0	0
10/6	@ NYG	4	43	10.8	23	0	0	0	0.0	0	0
10/13	PHI	1	16	16.0	16	0	0	0	0.0	0	0
10/20	@ DET	4	40	10.0	19	1	0	0	0.0	0	0
10/24	WAS	2	27	13.5	16	0	0	0	0.0	0	0
11/3	@ KC	1	4	4.0	4	1	0	0	0.0	0	0
11/10	@ DAL*	2	25	12.5	15	0	0	0	0.0	0	0
11/17	DEN*	6	35	5.8	9	0	0	0	0.0	0	0
12/2	@ SEA*	1	1	1.0	1	0	1	2	2.0	2	0
12/8	DET*	1	9	9.0	9t	1	0	0	0.0	0	0
12/15	@ LAC*	1	19	19.0	19	0	1	6	6.0	0	0
12/23	GB	1	5	5.0	5	0	0	0	0.0	0	0
12/29	CHI*	3	34	11.3	14	0	0	0	0.0	0	0
GP/GS: 1	16/6	31	294	9.5	23	3	1	6	6.0	2	0
2019 PL	AYOFFS	No.	Yds.	Avg.	Lg.	TD	No.	Yds.	Avg.	Lg.	TD
1/5/20	@ NO	2	17	8.5	9	0	0	0	0	0	0
1/11/20	@ SF*	0	0	0	0	0.0	0	0	0	0	0
GP/GS: 2	2/1	2	17	8.5	9	0	0	0	0	0	0

				RECEIVING			RUSHING					
2020	MIN	No.	Yards	Avg.	Long	TD	No.	Yards	Avg.	Long	TD	
9/13	GB*	3	56	18.7	29	0	0	0	0.0	0	0	
9/20	@ IND*	1	24	24.0	24	0	0	0	0.0	0	0	
9/27	TEN	0	0	0.0	0	0	0	0	0.0	0	0	
10/4	@ HOU	0	0	0.0	0	0	0	0	0.0	0	0	
10/11	@ SEA	1	13	13.0	13	0	0	0	0.0	0	0	
10/18	ATL	0	0	0.0	0	0	0	0	0.0	0	0	
11/1	@ GB	0	0	0.0	0	0	0	0	0.0	0	0	
11/8	DET	0	0	0.0	0	0	0	0	0.0	0	0	
11/16	@ CHI	0	0	0.0	0	0	0	0	0.0	0	0	
11/22	DAL	1	9	9.0	9	0	0	0	0.0	0	0	
11/29	CAR*	7	74	10.6	17	0	0	0	0.0	0	0	
12/6	JAX	0	0	0.0	0	0	0	0	0.0	0	0	
12/13	@ TB	0	0	0.0	0	0	0	0	0.0	0	0	
12/20	CHI	0	0	0.0	0	0	0	0	0.0	0	0	
12/25	@ NO	1	13	13.0	13	0	0	0	0.0	0	0	
1/3	@ DET	0	0	0.0	0	0	0	0	0.0	0	0	
GP/GS: 1	6/3	14	189	13.5	29	0	0	0	0.0	0	0	

			ı	RECEIVING					RUSHING		
2021	MIN	No.	Yards	Avg.	Long	TD	No.	Yards	Avg.	Long	TD
9/12	@ CIN					RESERVED	)/INJURED				
9/19	@ ARZ					RESERVED	)/INJURED				
9/26	SEA					RESERVED	)/INJURED				
10/3	CLE					RESERVED	)/INJURED				
10/10	DET					RESERVED	)/INJURED				
10/17	@ CAR					RESERVED	)/INJURED				
10/31	DAL					RESERVED	)/INJURED				
11/7	@ BAL					RESERVED	D/INJURED				
11/14	@ LAC					RESERVED	)/INJURED				
11/21	GB					RESERVED	)/INJURED				
11/28	@ SF					RESERVED	)/INJURED				
12/5	@ DET					RESERVED	)/INJURED				
12/9	PIT					RESERVED	)/INJURED				
12/20	@ CHI					RESERVED	)/INJURED				
12/26	LAR					RESERVED	)/INJURED				
1/2/22	@ GB					RESERVED	)/INJURED				
1/9/22	CHI*					RESERVED	)/INJURED				
GP/GS: IF	₹ .	0	0	0.0	0	0	0	0	0.0	0	0

JOHNSON'S TOUCHDOWNS GAME (*playoffs)	PLAY
at Detroit, 10/20/19	1 pass from K. Cousins
at Kansas City, 11/4/19 vs. Detroit, 12/8/19	
Total	3 (3 receiving)



Bisi Johnson led the Vikings with a career-best 74 yards on 7 catches in a comeback win vs. Carolina (11/29/20).

# PATRICK JONES II





**POSITION:** Outside Linebacker **HEIGHT/WEIGHT:** 6-5/264

**DOB:** 9-29-98

HOMETOWN: Chesapeake, Virginia

COLLEGE: Pittsburgh ACQUIRED: D3d'21 (#90)

NFL SEASON: 2
VIKINGS SEASON: 2

 2021 GP/GS
 Career GP/GS
 Playoffs GP/GS

 9/0
 9/0
 0/0

### **OFF THE FIELD**

- · Son of Patrick and Angela Jones, has two sisters. Patrick Sr. was a U.S. Navy IT chief and spent most of his life overseas.
- · Earned his bachelor's degree in administration of justice and is pursuing a second major in social sciences.
- Born in Yokosuka, Japan. After several relocations to bases in Jacksonville and Naples, Italy, the Jones family moved back to Japan where they stayed until December 2012.
- During his international travels with his family, he climbed Mount Vesuvius, skied in the German Alps and skated at an Olympic rink in Munich.
- · Discovered football in Japan where Jones also played baseball, basketball and wrestled

### **TRANSACTIONS**

 Selected in third round (90th overall) of the 2021 NFL Draft, the first of six Panthers drafted, most in the ACC and tied for eight nationally.

#### CAREER NOTES

- Joined fellow Panther, DT Jalen Twyman, as a 2021 Vikings draft pick. The duo were teammates at Pitt from 2017-20.
- Earned 2020 consensus All-America status and selected First-Team All-America by Sporting News and Walter Camp and Second-Team All-America from the AFCA and The Associated Press.
- Semifinalist for the Bednarik Award and Lott Impact Trophy, awarded to the national defensive player of the year.
- · Led the ACC and was fifth in the nation in sacks to finish his career with 22.0, 12th all-time at Pitt.
- Voted a Pitt captain by his teammates his final season in 2020.

#### 2021 - Minnesota Vikings

- · Appeared in nine games during the 2021 season and made seven total tackles.
- · Inactive for Weeks 1 and 3, and 4-8.
- Played in his first NFL career game against Baltimore (11/7).
- Recorded two tackles in his second career game at Los Angeles Chargers (11/14).

### College - Pittsburgh

- Appeared in 48 games with 24 starts during Pitt career, starting every game over his final two seasons.
- Consensus All-America as a senior in 2020, led the ACC with 9.0 sacks, including a career-best 3.0 in a win over No. 24 Louisville.
- Had a three-sack game vs. Boston College that earned him ACC Defensive Lineman of the Week in 2020.
- · Earned Second-Team All-ACC in 2019 in his first season as a starter.
- Led Pitt in tackles for loss, forced fumbles and quarterback hurries, and was second in sacks in 2019.
- · Earned ACC Defensive Lineman of the Week vs. Duke in 2019 with 2.0 sacks, two forced fumbles and six tackles.
- Led the ACC and was sixth in the country with 0.31 forced fumbles per game in 2019.
- · Helped Panthers to an 8-5 mark, the best of his career, and a win over Eastern Michigan in the Quick Lane Bowl in Detroit.
- Played in all 14 games in 2018 and had first full sacks of his career, ending season with 4.0, with 1.0 in Sun Bowl vs. Stanford.
- Helped Pitt to a berth in ACC title game in 2018, falling to Clemson but earning a spot in Sun Bowl against Stanford.
- · As a redshirt freshman in 2017, played in 10 of the 12 games as Pitt went 5-7, upsetting No. 2 Miami in the final game of the year.
- Redshirted in 2016.

#### Prep - Grassfield

- Earned First-Team All-State for Group 6A as a senior at Grassfield High and named Co-Defensive Player of the Year in Monitor-Merrimac Conference.
- · Helped team to 8-4 mark as a senior and a playoff berth with 83 tackles, 12.5 tackles for loss and 8.5 sacks.
- · Rated the top DE in Virginia by Scout, 25th overall prospect in Virginia by ESPN and 26th overall by Scout.

	JONES II'S REGULAR SEASON STATISTICS											
Year	GP/GS	Solo	Asst.	Total TKL	Sacks	INTs	PBU	TFL	QBH	FF/FR	ST TKL	
2021 (Min)	9/0	4	3	7	0.0	0	0	0	0	0/0	0	
Totals	9/0	4	3	7	0.0	n	n	n	n	0/0	n	

Tackles	23x, last at Chicago, 12/20/21	Forced FumbleN/A
Solo Tackles	2 at San Francisco, 11/28/21	Fumble Recovery N/A
Tackles For Loss	N/A	Pass DefensedN/A
Interceptions	N/A	

			JONE	S II'S G	AME-B	Y-GAME	(*STAI	RTS)			
2021	MIN	U	A	T	TFL	SK	QН	FF	FR	INT	PD
9/12	@ CIN					INAC	TIVE				
9/19	@ ARZ					DID NO	T PLAY				
9/26	SEA					INAC	TIVE				
10/3	CLE					INAC	TIVE				
10/10	DET					INAC	TIVE				
10/17	@ CAR					INAC	TIVE				
10/31	DAL					INAC	TIVE				
11/7	@ BAL	0	0	0	0	0.0	0	0	0	0	0
11/14	@ LAC	1	1	2	0	0.0	0	0	0	0	0
11/21	GB	0	0	0	0	0.0	0	0	0	0	0
11/28	@ SF	0	2	2	0	0.0	0	0	0	0	0
12/5	@ DET	0	0	0	0	0.0	0	0	0	0	0
12/9	PIT	1	0	1	0	0.0	0	0	0	0	0
12/20	@ CHI	2	0	2	0	0.0	0	0	0	0	0
12/26	LAR	0	0	0	0	0.0	0	0	0	0	0
1/2/22	@ GB*					RESERVE	/COVID-19				
1/9/22	CHI	0	0	0	0	0.0	0	0	0	0	0
GP/GS: 9	/0	4	3	7	0	0.0	0	0	0	0	0



# **GREG JOSEPH**



17/17

POSITION: Kicker

HEIGHT/WEIGHT: 6-0/206

**DOB:** 8-4-94

HOMETOWN: Boca Raton, Florida

COLLEGE: Florida Atlantic

ACQUIRED: FA '21 NFL SEASON: 5 VIKINGS SEASON: 2

 Career GP/GS
 Playoffs GP/GS

 33/0 (MIN-17/0, CLE-14/0, TEN- 2/0)
 3/0 (TEN-3/0)

### OFF THE FIELD

- Born in South Africa and lived there before moving at age seven with his family to the United States; attended high school in Boca Raton. Fla.
- · Has degree in health administration from FAU
- · Played one season of high school football but was all-state honoree in soccer.
- Avid professional and international soccer fan.

### TRANSACTIONS

- Entered NFL as a rookie free agent with Miami, signing with the Dolphins on 5/10/18.
- · Signed by the Cleveland Browns on 9/17/18.
- · Waived by the Browns on 8/31/19.
- Cut by the Browns on 9/1/19.
- Added to the Carolina Panthers practice squad on 11/25/19.
- · Signed by the Tennessee Titans on 12/18/19.
- Cut by the Titans on 9/4/20.
- Spent 2020 season on Tampa Bay practice squad as the team won three road playoff games en route to being the first NFL team to
  play in the Super Bowl and win it in its home stadium.
- · Joined Vikings on 2/11/21 as a free agent.

# **CAREER NOTES**

#### 2021 - Minnesota Vikings

- Appeared in all 17 games in 2021, making 33 field goals, the fifth-most field goals made in the NFL. He also tied for third in the NFL
  in 50+ yard field goals made with seven. His seven 50+ yarders are the second-most made in franchise history in a single season.
  Joseph had career-high 135 points on the season.
- Made two 50-plus-yard field goals, which makes him tied for second-most in a game in team history (9/19).
- · Reached a career high of 12 points in a single game versus Seattle (9/26).
- Made all six of his field goal attempts, recording a 100% field goal percentage against Seattle (9/26).
- Became one of only two kickers to start the season perfect from 50+ yards through Week 5 of a season, minimum five attempts, since 2000 (10/10).
- Made a last-second game-winning, 54-yard field goal to secure the 19-17 win over Detroit (10/10).
- · Set a new career-high of 55-yard field goal against the Lions (10/10).
- · Made all three of his field goals against Dallas, marking the third time he has kicked three field goals in a game in 2021.
- · Tallied his second game-winning field goal against Green Bay (11/21).
- · Passed Dan Bailey for eighth in franchise history for most field goals made in a season with 29 (12/20).
- Became one of eight Vikings kickers to make 30 field goals in a single season after hitting three against the Rams (12/26).
- Made his seventh field goal of 50-plus yards in 2021, which is the second-most in a single season in franchise history. His 51-yard field goal is the longest field goal made in January at Lambeau Field (1/2).

### 2020 - Tampa Bay Buccaneers/Tennessee Titans

- Signed to Tampa Bay practice squad on 9/8 where he remained for rest of 2020 season as Buccaneers won Super Bowl LV in their home stadium.
- · Released by Tennessee on 9/4 during training camp.

#### 2019 - Tennessee Titans

- Played final two games of regular season and all three playoff contests for Titans as they advanced to AFC Championship Game as a Wild Card playoff entrant.
- · Handled kickoff duties for Tennessee.
- · Did not attempt a FG in regular season and made lone attempt in the postseason.
- · Connected on 18-of-18 PATs during regular season and playoffs, nine in regular season and nine in postseason.
- Signed by Tennessee on 12/18 and played in first game with club vs. New Orleans (12/22).

2018 - Cleveland Browns/Miami Dolphins

- · Set Browns rookie records for points (76) and FGs made (17).
- Played in first career game vs. NY Jets (9/20), going 2-2 on FGs and 1-1 on extra points in a 21-17 win on Thursday Night Football, the first win of the season for the Browns.
- Made game-winning 37-yard FG with :02 left in OT period to seal a 12-9 win vs. Baltimore (10/7).
- · Connected on career-long 51-yard FG vs. Kansas City (11/4).
- · Went 7-for-8 on FGs over the final eight games of the season.
- · Originally signed by Dolphins as a rookie free agent, spent training camp and preseason with Miami, released on 9/2.

### College - Florida Atlantic

- Played in 50 games at Florida Atlantic from 2014-17 after redshirting in 2013.
- Hit 57-82 career FGs and 165-170 PATs, earning Honorable Mention All-Conference USA honors in 2016 and 2017.
- · Left FAU as school record holder in points (336), FGs and PATs.
- As a senior, was 15/21 on FGs, 64/68 on PATs.
- As a junior, was 10/14 on FGs, 39/39 on PATs.
- · As a sophomore, made career-high 18 FGs on 27 attempts and all 28 PAT tries.

#### Prep - American Heritage

· Standout in soccer at American Heritage High in Delray Beach, Fla., earning All-County and All-State honors.

	JOSEPH'S REGULAR SEASON STATISTICS											
SCORING												
Year	GP	FG	FGA	Pct.	Lg.	Blk.	PAT	PATA	Pct.	Blk.	Pts.	
2018 (Cle)	14	17	20	85.0	51	0	25	29	86.2	0	76	
2019 (Ten)	2	0	0		0	0	9	9	100.0	0	9	
2020 (TB)	0		PRA	CTICE SQUA	.D			PRACTI	CE SQUAD		0	
2021 (Min)	17	33	38	86.8	55	0	36	40	90.0	0	135	
Total	33	50	58	86.2	55	0	70	78	89.7	0	220	
					FIELD G	OALS						
Year	1-19	Pct.	20-29	Pct.	30-3	39	Pct.	40-49	Pct.	50+	Pct.	
2018 (CIa)	n/n		1/1	100 O	7/7	7	100 D	5/7	71 /	1/2	50.0	

rear	1-12	r.c.	20-23	r.c.	30-33	ret.	-0	ret.	JUT	rct.
2018 (Cle)	0/0		4/4	100.0	7/7	100.0	5/7	71.4	1/2	50.0
2019 (Ten)	0/0		0/0		0/0		0/0		0/0	
2020 (TB)					PRACTIC	E SQUAD				
2021 (Min)	0/0		8/8	100.0	11/12	91.7	7/9	77.8	7/9	77.8
Total	0/0		12/12	100.0	18/19	94.7	12/16	75.0	8/11	72.7

	JOSEPH'S POSTSEASON STATISTICS												
	SCORING												
Year	GP	FG	FGA	Pct.	Lg.	Blk.	PAT	PATA	Pct.	Blk.	Pts.		
2019 (Ten)	3	1	1	100.0	30	0	9	9	100.0	0	12		
Total	3	1	1	100.0	30	0	9	9	100.0	0	12		

					FIELD GOALS	S				
Year	1-19	Pct.	20-29	Pct.	30-39	Pct.	40-49	Pct.	50+	Pct.
2019 (Ten)	0/0		0/0		1/1	100.0	0/0		0/0	
Total	0/0		0/0		1/1	100.0	0/0		0/0	

SINGLE-GAME CAREER I	HICHS (* - playoffs)

Total Points	. 132	x, last vs. Chicago, 1	Made Field Goals	.4 vs. Detroit, 10/10/21	
Attempted Field Goals	. 5	vs. Detroit, 10/10/21	Made PATs	.52x, last at Houston, 12/29/19	
Attempted PATs	. 5 2x, last a	t Houston, 12/29/19	Touchbacks	. 9 at Oakland, 9/30/18	

		JOSEPH'S GAI	ME-BY-GAME		
2018	CLE	PAT	FG	PTS	FGS (missed)
9/20	NYJ	1-1	2-2	7	45, 27
9/30	@ OAK	2-2	2-2	8	25, 28
10/7	BAL	0-1	2-3	6	25, (55), 37
10/14	LAC	0-0	2-2	6	33, 28
10/21	@ TB	3-3	0-0	3	
10/28	@ PIT	0-1	2-3	6	34, 45, (41)
11/4	KC	0-0	1-1	3	51
11/11	ATL	4-4	0-0	4	
11/25	@ CIN	5-5	0-0	5	
12/2	@ HOU	1-1	0-0	1	
12/9	CAR	2-3	2-2	8	49, 41
12/15	@ DEN	2-2	1-1	5	40
12/23	CIN	2-3	2-2	8	37, 31
12/30	@ BAL	3-3	1-2	6	(46), 35
GP: 14		25-29	17-20	76	

2019	TEN	PAT	FG	PTS	FGS (missed)
		12/19 - SIGNED OFF CARC	LINA PRACTICE SQU	AD	
12/22	NO	4-4	0-0	4	
12/29	@ HOU	5-5	0-0	5	
GP: 2		9-9	0-0	9	

2020	ТВ	PAT	FG	PTS	FGS (missed)
	9/8 - SIGNEI	TO PRACTICE SQUAD THROU	JGH REGULAR SEAS	SON AND PLAYOFFS	

2021	MIN	PAT	FG	PTS	FGS (missed)
9/12	@ CIN	3-3	1-1	6	53
9/19	@ ARZ	3-4	2-3	9	(37), 52, 52
9/26	SEA	3-3	3-3	12	43, 34, 20
10/3	CLE	1-1	0-0	1	
10/10	DET	1-1	4-5	13	38. 38, 55, (49), 54
10/17	@ CAR	1-1	3-3	10	45, 40, 24
10/31	DAL	1-1	3-3	10	45, 40, 24
11/7	@ BAL	4-4	1-1	7	36
11/14	@ LAC	3-3	2-2	9	46, 30
11/21	GB	2-3	2-2	8	51, 29
11/28	@ SF	2-3	0-0	2	
12/5	@ DET	0-0	3-3	9	41, 31, 31
12/9	PIT	3-4	3-4	12	(53), 38, 42, 25
12/20	@ CHI	2-2	1-1	5	37
12/26	LAR	2-2	3-3	11	23, 24, 44
1/2/22	@ GB*	1-1	1-1	4	51
1/9/22	CHI	4-4	1-1	13	39
GP: 17		36-40	33-38	135	

JOSEPH'S GAME-BY-GAME PLAYOFFS*										
2019	TEN	PAT	FG	PTS	FGS (missed)					
1/4/20	@ NE	2-2	0-0	2						
1/11/20	@ BAL	4-4	0-0	4						
1/19/20	KC	3-3	1-1	6	30					
GP: 3		9-9	1-1	12						

### **ERIC KENDRICKS**





POSITION: Linebacker HEIGHT/WEIGHT: 6-0/232

DOB: 2-29-92

HOMETOWN: Fresno, California

**COLLEGE: UCLA** 

ACQUIRED: D2 (#45) 2015

NFL SEASON: 8 VIKINGS SEASON: 8

2021 GP/GS Career GP/GS Plavoffs GP/GS 15/15 100/96 5/5

### OFF THE FIELD

Earned his degree from UCLA in political science.

- Auctioned his original paintings and matched the purchase price for donations to food shelves during Covid-19 shutdown.
- Recently married to his wife, Ally.
- Brother, Mychal, attended California and was drafted by Philadelphia in the second round (46th overall) in 2012 NFL Draft, one pick lower than younger brother Eric would go three years later.
- "Leap Year" baby born on 2/29/92 in Clovis, CA.
- Has seven siblings.
- Has regularly met with youth at the Hennepin County Juvenile Detention Center and worked with Twin Cities-based nonprofit All Square, a counseling and support group for people with police records re-entering society.
- Visited pediatric patients at UCLA Mattel Children's Hospital during the 2019 offseason, playing video games, doing arts and crafts and talking football with the kids.

### **TRANSACTIONS**

- Second-round (45th overall) pick of the 2015 NFL Draft by the Vikings.
- Signed a five-year extension with the Vikings on 4/16/18.

#### CAREER NOTES

- Has led the Vikings in tackles in six of the last seven seasons he has been in the NFL and can tie the Vikings record by leading the club in stops for the seventh straight season in 2021.
- Has a pair of interception return touchdowns, tied for second-most by a Vikings LB in team history and one shy of the club record held by Rip Hawkins.
- Led 2017 team in tackles as defense ranked first in the NFL for the first time since 1992 and first in scoring defense.
- Named Vikings 2020 Walter Payton NFL Man of the Year nominee.
- Took leadership role on Vikings Social Justice Committee following the killing of George Floyd in spring 2020, calling for action and leading team and nationwide discussion.
- Named to his first Pro Bowl and earned Associated Press First-Team All-Pro honors following the 2019 season.
- Since entering the league in 2015, he ranks third with 782 tackles (league stats).
- The highest-graded LB in the NFL according to Pro Football Focus in 2019, boasting a score of 90.5.
- Named to his first career Pro Bowl in 2019.
- Recognized as Vikings Defensive MVP for 2019 as part of MN Football Honors program.
- NFC Defensive Player of the Week at Tennessee (9/11/16).
- Named to PFWA All-Rookie Team for 2015.
- Earned NFC Defensive Rookie of the Month for October 2015.

#### 2021 - Minnesota Vikings

- Started 15 games. Was the leading tackler in the league during the month of November with 43 total tackles. Since 2000, joined Darius Leonard (2018), Lavonte David (2013), NaVorro Bowman (2013) and Keith Bulluck (2004) as the only linebackers to post at least 140 tackles, 5.0 sacks and two picks. Moved into seventh place all-time in sacks among Vikings linebackers with 14.0 through the 2021 season. He set the team record for most career games leading the team in total tackles with 59.
- Recorded 11 tackles and one tackle for loss at Arizona (9/19).
- Had 11 tackles, two tackles for loss, one quarterback hit and recorded his first sack of the 2021 season against Seattle (9/26).
- Had 15 tackles in Week 1 at Cincinnati (9/12), the most in the NFL during the opening week.
- Moved into fourth place all-time for most games (36) with 10 or more tackles in a single game in franchise history against the Browns (10/3)
- Started his 85th career game against Cleveland (10/3).
- Caught his first interception of the season, returning for 22 yards against Detroit (10/10).
- Recorded his second sack of the season and 11th of his career at Carolina. Moved into a tie for eighth in team history for sacks by a linebacker with 11.0 (10/17).
- Set a new career high of 17 total tackles in a game against Baltimore (11/7).
- Recorded his ninth career interception on Justin Herbert, moving him into ninth place for most interceptions by Vikings linebackers
- Passed Ben Leber for seventh all-time in sacks among Vikings linebackers with 13.0 (11/14).
- Tied a single-season career high from his rookie season in 2015 with 4.0 sacks (11/14).
- Inactive for Week 13 (12/5).
- Posted his fifth sack of the season, setting a new single-season career high of 5.0 (12/9).
- Had nine total tackles at Green Bay (1/2).

#### 2020 - Minnesota Vikings

- Started the first 11 games of the season before missing Weeks 13-17 with an injury. His 107 tackles were second on the team while his three interceptions were a career-high and tied for first by NFL LBs.
- Finished second on the team in total tackles with 107 after missing Weeks 13-17 with an injury and tied for the NFL lead with teammate Eric Wilson among NFL LBs with three interceptions.
- · Minnesota last had two LBs with at least three interceptions each in a season in 1988 when Jesse Solomon notched four picks and David Howard had three. It's only the fourth time in team history (also in 1969 and 1961) two LBs had at least three interceptions.
- Led the defense with 10 tackles and tallied a tackle for loss in the season opener vs. Green Bay (9/13).
- His 12 tackles (11 solo) ranked first on the team and added a tackle for loss at Indianapolis (9/20).
- Led Vikings with 10 tackles and added a pass defensed in Week 3 (9/27).
- Recorded 12 tackles at Houston to lead Minnesota in stops for fourth straight week. Also had a pass defensed.
- Tallied eight tackles at Seattle to lead Vikings defense for fifth straight week (10/11).
- Led the team with 13 tackles vs. Atlanta (10/18).
- With a team-leading 12 tackles at Green Bay, Kendricks surpassed 600 career tackles to become the 24th player in the league since 1970 to record 600 or more tackles in 81 career games or less (according to league stats).
- Recorded the fifth interception of his career, an end zone grab of a Matthew Stafford pass, and finished with six tackles vs. Detroit
- Tallied second interception of 2020 to set a season high and recorded seven tackles and tied his single-game high of two passes defensed vs. Dallas (11/22).
- Led Minnesota with 12 tackles, season-high 2.0 tackles for loss and recorded his third interception of the season as Minnesota had a comeback victory over Carolina in Week 12 (11/29).
- Suffered a calf injury in warmups vs. Jacksonville (12/6) and did not play in Weeks 13-17.

#### 2019 - Minnesota Vikings

- Started all 15 games he played, making 130 total tackles (88 solo) to lead team for the fifth consecutive season.
- Earned AP First-Team All-Pro honors following the 2019 season, becoming the first Vikings LB to be named All-Pro since Chad Greenway (Second-Team) in 2012. Matt Blair in 1980 was the last Vikings First-Team AP All-Pro honoree at LB.
- Named to Pro Bowl for the first time in his career.
- Tied a career high with two passes defensed in his 60th career game to open the season vs. Atlanta (9/8).
- Led the team with 13 total tackles at Green Bay (9/15), surpassing the 500 career tackles mark.
- Notched a season-high 14 tackles (nine solo) at Chicago (9/29).
- Was all over the field vs. Philadelphia (10/13), tying for the team lead with 11 total tackles (eight solo) and adding a tackle for loss, 0.5 sack, one quarterback hurry, one forced fumble and tying a career high with two passes defensed.
- Led the team with 14 total tackles (eight solo) at Detroit (10/20), adding one tackle for loss, one quarterback hurry and recording his third consecutive game with two passes defensed, matching a career high.
- Came up with a crucial late-game fourth-down pass defensed at Dallas (11/10), halting a Cowboys drive in the red zone to seal the win.
- · Recorded his 12th pass defensed of the season vs. Denver (11/17), tying Ben Leber (2008) and Matt Blair (1981) for the Vikings single-season record among LBs.
- Recorded his second forced fumble of the season at the LA Chargers (12/15) to go along with a team-leading eight total tackles.
- Set a single-game career-high with two fumble recoveries vs. Green Bay (12/23) before exiting with an injury at the end of the first half.
- Made five total tackles (one solo) in the Wild Card playoff win at New Orleans (1/5/20).
- Wrapped up eight total tackles (four solo) and recorded the first postseason interception of his career in the Divisional game at San Francisco, finishing with two passes defensed.

#### 2018 - Minnesota Vikings

- Started 14 consecutive games to begin the season before missing the final two due to a hamstring injury.
- Despite missing time, led the team in tackles for the fourth consecutive season, finishing with 122.
- Played in his 50th career game at Philadelphia (10/7), leading the team with eight tackles (four solo) and recovering a Jay Ajayi fumble at the goal line.
- Broke a career-high set two weeks prior by recording 18 total tackles (11 solo) at New England (12/2). Also intercepted Tom Brady for the third INT of his career.
- At Seattle (12/10), marked his second-straight game with an INT, picking off Russell Wilson in the red zone (three-yard return) to become the first Vikings LB with multiple interceptions in a single season since Chad Greenway (three) and Erin Henderson (two)
- Wrapped up his first sack of the season vs. Miami (12/16).
- Inactive Weeks 16-17 with a hamstring injury.

## 2017 - Minnesota Vikings

- Led Vikings with career-high 136 tackles, starting all 16 games for the first time in his career for the No. 1 ranked defense in the NFL.
- Compiled nine tackles (five solo), his first sack of the season along with 2.0 tackles for loss and two quarterback hurries vs. Detroit (10/1).
- Led the team in tackles for the third consecutive week, totaling 13 tackles (eight solo) with a tackle for loss, two quarterback hurries and two passes defensed vs. Cleveland (10/29) at Twickenham Stadium in London, England.
- Recorded a career-high four quarterback hurries at Detroit (11/23) on Thanksgiving Day while also tallying three tackles (one solo).
- Led the team with 11 solo tackles at Atlanta (12/3).
- Totaled 10 tackles (six solo) at Carolina (12/10) for his seventh double-digit tackles game of season.
- Led the team with six tackles and his second career interception, which he returned 31 yards for his second career interception touchdown vs. Cincinnati (12/17) to clinch the NFC North for the second time in three seasons.

- · Made eight tackles (five solo) and a pass defensed at Green Bay (12/23) as the Vikings shut out the Packers at Lambeau for the
- Had a team-high 10 tackles (seven solo) and two quarterback hurries in the Vikings Divisional Round win vs. New Orleans (1/14/18).
- Had six tackles and two passes defensed at Philadelphia (1/21/18) in NFC Championship Game.

#### 2016 - Minnesota Vikings

- Totaled a career-high 126 tackles (86 solo) including 49 in the final four games of the season 10 tackles for loss, 2.5 sacks, four quarterback hurries, one forced fumble, one fumble, one interception and 11 passes defensed.
- Became the second Viking and first LB in team history to record at least 10 tackles for loss and 10 passes defensed in the same
- Scored his first career touchdown, returning an interception 77 yards, to give the Vikings their first lead of the day in the season opener at Tennessee (9/11). Posted seven tackles, including one tackle for loss, against the Titans en route to winning NFC Defensive Player of the Week.
- Inactive (concussion) vs. Detroit (11/6).
- Tabbed one tackle and one pass defensed before leaving the game with a hip injury in the first quarter at Washington (11/13).
- Tallied eight tackles and recovered a WR Lucky Whitehead fumble forced by DE Everson Griffen vs. Dallas (12/1).
- Had team-high 11 tackles, one tackle for loss and one pass defense at Jacksonville (12/11).
- Led Minnesota's LBs with 12 tackles, reaching the 100-tackle mark for the second time in his career, vs. Indianapolis (12/18).
- Registered career highs in tackles (13, tied), sacks (2.5) and tackles for loss (four), adding four quarterback hurries, at Green Bay (12/24). Tied for second among LBs in team history with his 2.5 sacks against the Packers.
- Matched a career high with 13 tackles (eight solo), adding one tackle for loss and one quarterback hurry, vs. Chicago (1/1/17).

### 2015 - Minnesota Vikings

- Stepped into starting role early in rookie campaign and went on to lead team in tackles with 105, the second time in team history a rookie led the team in stops (Rip Hawkins, 1961).
- Honored with spot on the PFWA/PFW All-Rookie Team.
- Selected as NFC Defensive Rookie of the Month for October 2015 when he had 25 tackles and four sacks in a three-game span.
- Tied for second in Vikings history with 4.0 sacks by a rookie LB and ranks tied for fourth in club history for starts by a rookie LB.
- Took over starting duties at MLB at Denver (10/4) and notched first career sack when he caught Hall of Famer Peyton Manning.
- · Had season-high 2.0 sacks at Detroit.
- Notched season-best 13 tackles vs. Kansas City (10/18).
- · Missed two games, vs. St. Louis (11/8) and at Oakland (11/15) with injury.
- Had three-game streak with a sack: at Denver, vs. Kansas City and at Detroit.
- · Part of rookie group that tied a team record by starting six players in a game when Kendricks joined T T.J. Clemmings, WR Stefon Diggs, LB Edmond Robinson, CB Trae Waynes and S Anthony Harris in the starting lineup at Arizona (12/10).

### College - UCLA

- All-time leading tackler in UCLA history with 481 tackles.
- · Started 42 career games for the Bruins.
- Became UCLA's first Butkus Award winner in 2014.
- Won the Lott IMPACT Trophy, the second straight season a Bruin and future Viking won that award (Anthony Barr, 2013).
- Farned All-America as a senior
- Led UCLA in tackles each season from 2012-14.
- Presented at team banquet with Best Leadership Award, Heart Award and Most Valuable Player Award.
- Co-Captain in 2013, earning honorable mention all-conference and all-academic team.
- Started all 14 games as a sophomore and earned Honorable Mention All-Pac-12 and academic all-conference as sophomore.
- Started three of his 14 contests as a freshman, second on the team in tackles (76), earned the Bruins Rookie of the Year award.
- Redshirt in 2010 and UCLA's Outstanding Scout Team Player.

#### Prep - Herbert Hoover

- Three-year letter winner at Herbert Hoover HS in Fresno, CA.
- Saw action at LB, OB, RB, K and P.
- Served as team captain during his junior and senior seasons.
- Notched 117 tackles scored 14 touchdowns on offense as a senior.
- Standout in basketball and baseball.
- Team captain and First-Team All-League in 2009 in basketball.

			KENDF	RICKS' RE	GULA	R SEASO	ON STA	TISTICS	5		
Year	GP/GS	Solo	Asst.	Total TKL	Sacks	INTs	PBU	TFL	QВН	FF/FR	ST TKL
2015 (Min)	14/11	80	25	105	4.0	0	2	11	9	0/0	0
2016 (Min)	15/14	86	40	126	2.5	1 (77t)	11	10	4	1/1	0
2017 (Min)	16/16	87	49	136	1.0	1 (31t)	8	9	13	0/0	0
2018 (Min)	14/14	79	43	121	1.0	2 (3)	7	5	5	1/1	0
2019 (Min)	15/15	88	42	130	0.5	0	12	4	4	2/2	0
2020 (Min)	11/11	69	38	107	0.0	3 (0)	6	4	1	0/0	0
2021 (Min)	15/15	81	62	143	5.0	2 (22)	4	8	5	0/1	0
Totals	100/96	564	292	856	14.0	9 (133)	50	51	41	4/5	0

KENDRICKS' POSTSEASON STATISTICS												
Year	GP/GS	Solo	Asst.	Total TKL	Sacks	INTs	PBU	TFL	QВН	FF/FR	ST TKL	
2015 (Min)	1/1	4	4	8	0.0	0	0	0	0	0/0	0	
2017 (Min)	2/2	13	3	16	0.0	0	4	0	2	0/0	0	
2019 (Min)	2/2	5	8	13	0.0	1 (4)	2	0	0	0/0	0	
Totals	5/5	22	15	37	0.0	1 (4)	6	0	2	0/0	0	

Tackles	17	at Baltimore, 11/7/21
Solo Tackles	12	at Chicago, 11/18/18
Sacks	2.5	at Green Bay, 12/24/16
Passes Defensed	2	9x, last vs. Dallas, 11/22/20
Tackles for Loss	4.0	2x, last vs. Baltimore, 10/22/17
Intercention	1	10v last at I ΔC 11/14/21

Long INT Return	77t	at Tennessee, 9/11/16
Forced Fumble	1	4x, last at LA Chargers, 12/15/19
Fumble Recovery .	2	vs. Green Bay, 12/23/19
QB Hurries	4	2x, last at Detroit, 11/23/17
INT Return TD	1	. 2x, last vs. Cincinnati, 12/17/17

KENDRICKS' INTER	CEPTIONS (*playoffs)	
GAME	QB	INT (YDS)
@ Tennessee, 9/11/1	6 Marcus Mariota	1 (77t)
vs. Cincinnati, 12/17/	'17 Andy Dalton	1 (31t)
at New England, 12/	2/18 Tom Brady	1 (0)
at Seattle, 12/10/18	Russell Wilson	1 (3)
at San Francisco, 1/11,	/19*Jimmy Garoppolo	1 (4)
vs. Detroit, 11/8/20.	Matthew Stafford	1 (TB)
vs. Dallas, 11/22/20.	Andy Dalton	1 (0)
vs. Carolina, 11/29/2	0 Teddy Bridgewater .	1 (0)
vs. Detroit, 10/10/21	Jared Goff	1 (22)
@ LAC, 11/14/21	Justin Herbert	1 (0)
Total		9 (133)
Playoffs		1 (4)

KENDRICKS' SACKS		
GAME	QB	SACK
@ Denver, 10/4/15	Peyton Manning	1.0
vs. Kansas City, 10/18/15	Alex Smith	1.0
@ Detroit, 10/25/15	Matthew Stafford	2.0
@ Green Bay, 12/24/16	Aaron Rodgers	2.5
vs. Detroit, 10/1/17	Matthew Stafford	1.0
vs. Miami, 12/16/18	Ryan Tannehill	1.0
vs. Philadelphia, 10/13/19.	Carson Wentz	0.5
vs. Seattle, 9/26/21	Russell Wilson	1.0
@ Carolina, 10/17/21	Sam Darnold	1.0
vs. Dallas, 11/14/21	Cooper Rush	1.0
@ LAC, 11/14/21	Justin Herbert	1.0
vs. Pittsburgh, 12/9/21	Ben Roethlisberger	1.0
Total		.14.0

KENDRICKS' TOUCHDOWNS	
GAME	PLAY
@ Tennessee, 9/11/16	77 INT
vs. Cincinnati, 12/17/17	31 INT



KENDRICKS' GAME-BY-GAME (*STARTS)											
2015	MIN	U	KENL	T	TFL	SK SK	QH	FF	FR	INT	PD
<b>2015</b> 9/14	@ SF	1	0	1	0	0.0	ψ <b>ι</b> 0	0	0	0	0
9/20	DET	3	2	5	0	0.0	0	0	0	0	0
3/27	SD	8	1	9	0	0.0	0	0	0	0	0
0/4	@ DEN*	4	1	5	1	1.0	1	0	0	0	0
0/18	KC*	11	2	13	1	1.0	1	0	0	0	2
10/25	@ DET*	6	1	7	3	2.0	4	0	0	0	0
11/1	@ CHI*	9	1	10	1	0.0	0	0	0	0	0
1/8	ST						TIVE				
11/15	@ OAK	_					TIVE				
1/22	GB* @ ATL*	5 5	3	8 7	1	0.0	0	0	0	0	0
11/29 12/6	@ ATL*	3	4	7	0	0.0	0	0	0	0	0
12/10	@ AZ*	7	3	10	0	0.0	0	0	0	0	0
12/10	CHI*	6	1	7	0	0.0	0	0	0	0	0
2/27	NYG*	5	2	7	0	0.0	0	0	0	0	0
/3/16	@ GB*	7	2	9	3	0.0	2	0	0	0	0
GP/GS: 1		80	25	105	11	4.0	9	0	0	0	2
016	MIN	U	A	Ţ	TFL	SK	QН	FF	FR	INT	PD
1/11	@ TEN*	5	2	7	1	0.0	0	0	0	1	1
9/18	GB*	3	2	5	1	0.0	0	1	0	0	2
3/25	@ CAR*	7	5	12	0	0.0	0	0	0	0	1
0/3	NYG*	6	2	8	0	0.0	0	0	0	0	1
0/9	HOU*	5	0	5	0	0.0	0	0	0	0	2
0/23	@ PHI*	9	3	12	0	0.0	0	0	0	0	0
0/31	@ CHI*	7	2	9	0	0.0	0	0	0	0	0
1/6	DET  @ WAS*	0	1	1	0		TIVE 0	0	0	0	1
1/13 1/20	@ WAS" ARI*	3	2	1 5	0	0.0	0	0	0	0	1
11/24	@ DET	4	1	5	1	0.0	0	0	0	0	0
2/1	DAL*	5	3	8	0	0.0	0	0	1	0	0
2/11	@ JAX*	9	2	11	1	0.0	0	0	0	0	1
2/18	IND*	7	5	12	0	0.0	0	0	0	0	0
2/24	@ GB*	8	5	13	4	2.5	3	0	0	0	1
/1/17	CHI*	8	5	13	1	0.0	1	0	0	0	0
iP/GS: 1	15/14	86	40	126	10	2.5	4	1	1	1	11
<b>017</b> /11	MIN NO*	<b>U</b> 5	<b>A</b>	<b>T</b> 9	TFL	SK	<b>QH</b> 1	FF	FR	INT	PD 1
/17	@ PIT*	6	7	13	0	0.0	0	0	0	0	1
/24	TB*	2	2	4	0	0.0	0	0	0	0	1
0/1	DET*	5	4	9	2	1.0	2	0	0	0	0
0/1	@ CHI*	5	3	8	0	0.0	0	0	0	0	1
0/15	GB*	9	2	11	0	0.0	0	0	0	0	1
0/22	BAL*	11	2	13	4	0.0	0	0	0	0	0
0/29	@ CLE*	8	5	13	1	0.0	2	0	0	0	2
1/12	@ WAS	7	3	10	1	0.0	0	0	0	0	0
1/19	LAR*	1	3	4	0	0.0	2	0	0	0	0
1/23	@ DET*	1	2	3	0	0.0	4	0	0	0	0
2/3	@ ATL*	11	0	11	0	0.0	0	0	0	0	1
2/10	@ CAR*	6	4	10	0	0.0	2	0	0	0	0
2/17	CIN*	4	2	6	1	0.0	0	0	0	1	1
2/23	@ GB*	5	3	8	0	0.0	0	0	0	0	1
2/31	CHI*	1	3	4	1	0.0	0	0	0	0	0 8
GP/GS: 1	16/16	87	49	136	10	1.0	13	0	0	1	

9/9 SF* 4 1 5 0 0 0.0 2 1 1 0 0 0 1 1 9/9 9/9 6 666* 3 5 8 0 0.0 0 0 0 0 0 0 0 1 1 9/9 9/9 6 666* 3 5 8 8 0 0.0 0 0 0 0 0 0 0 0 0 0 0 0 0 0 0												
976	2018	MIN	U	A	T	TFL	SK	QH	FF	FR	INT	PD
9/23	9/9	SF*	4	1	5	0	0.0	2	1	0	0	1
9/27 @ LAR* 7 0 7 1 0.0 0 0 0 0 0 0 0 0 0 0 0 0 0 0 0 0 0	9/16	@ GB*	3	5	8	0	0.0	0	0	0	0	1
19/7	9/23	BUF*	7	2	9	1	0.0	0	0	0	0	0
19/14 ARI* 4 3 7 0 0 0.0 0 0 0 0 0 0 0 0 0 1 1 1 1 1 1 1	9/27											
10/21 @ NY *	10/7										0	
19/28   NO*	10/14						0.0					
11/14 DET* 6 3 9 9 0 0.0 1 0 0 0 0 0 0 1 1 1/18 B CHI* 12 2 14 0 0 0.0 1 0 0 0 0 0 0 1 1 1/12 GB* 2 5 7 0 0 0.0 0 0 0 0 0 0 0 0 1 1 1 1 1 1 1 1	10/21											
17/18												
11/25 GB* 2 5 7 0 0.0 0 0 0 0 0 0 0 1 12/2 @ NE* 11 7 18 0 0.0 0 0 0 0 0 1 1 12/10 @ SEA* 3 4 7 0 0.0 0 0 0 0 1 1 12/16 MIA* 5 1 6 1 1.0 1 0 0 0 1 1 12/16 MIA* 5 1 6 1 1.0 1 0 0 0 1 12/23 @ DET												
12/2												
12/10 @ SEA* 3 4 7 0 0.0 0 0 0 1 1 12/16 MIA* 5 1 6 1 1.0 1 0 0 0 1 12/273 @ DET												
12/16 MIA* 5 1 6 1 1.0 1 0 0 0 1 12/23 @ DET												
12/23												
Topic   Chi   Ch			5	1	6	1		•	0	0	0	1
CEP/GS: 14/14   79												
2019 MIN U A T TFL SK QH FF R INT PD 9/18 ATL* 6 0 0 6 0 0.0 1 0 0 0 0 2 9/15 @ GB* 9 4 13 0 0.0 0 0 0 0 0 0 1 9/22 OAK* 6 4 10 0 0 0.0 0 0 0 0 0 0 1 9/22 OAK* 5 2 7 1 0.0 1 0 0 0 0 0 1 0/6 @ NYG* 5 2 7 1 0.0 1 0 0 0 0 1 0/6 @ NYG* 5 2 7 1 0.0 1 0 0 0 0 1 0/6 @ NYG* 5 2 7 1 0.0 1 0 0 0 0 2 1 0/19 PHI* 8 3 11 1 0.5 1 1 0 0 0 2 1 0/19 PHI* 8 3 11 1 0.5 1 1 0 0 0 2 1 0/19 WAS* 7 2 9 0 0.0 0 0 0 0 0 0 1 1/1/3 @ KC* 5 2 7 0 0.0 0 0 0 0 0 1 1 1/1/3 @ KC* 5 2 7 0 0.0 0 0 0 0 0 1 1 1/1/17 DEN* 3 3 6 0 0.0 0 0 0 0 0 0 1 1 1/1/17 DEN* 3 3 6 0 0.0 0 0 0 0 0 0 1 1 1/1/2 @ SEA* 5 6 11 1 0.0 0 0 0 0 0 0 1 1 2/1/3 @ CH* 7 1 8 0 0.0 0 0 0 0 0 0 0 1 12/1/5 @ LAC* 7 1 8 0 0.0 0 0 0 0 0 0 0 1 12/1/5 @ LAC* 7 1 8 0 0.0 0 0 0 0 0 0 0 1 1/2/31 CHI* SK QH FF R INT PD 9/13 GB* 7 4 11 1 0.0 0 0 0 0 0 0 0 1 10/14 @ HOU* 7 5 12 0 0.0 0 0 0 0 0 0 1 10/14 @ HOU* 7 5 12 0 0.0 0 0 0 0 0 0 1 10/14 @ GB* 4 12 13 0 0.0 0 0 0 0 0 0 1 1/1/1 @ CB* 8 4 12 0 0.0 0 0 0 0 0 0 0 1 1/1/1 @ CB* 8 4 12 0 0.0 0 0 0 0 0 0 0 1 1/1/1 @ CB* 8 4 12 0 0.0 0 0 0 0 0 0 0 1 1/1/1 @ CB* 8 4 12 0 0.0 0 0 0 0 0 0 0 1 1/1/1 @ CB* 8 4 12 0 0.0 0 0 0 0 0 0 0 1 1/1/1 @ CB* 8 4 12 0 0.0 0 0 0 0 0 0 0 1 1/1/2 EB* BET* 1 1 1 1 1 1 1 1 1 1 1 1 1 1 1 1 1 1 1			70	42	122	-			1	1	-	-
9/8 ATL* 6 0 6 0 0 0.0 1 0 0 0 2 9/15	uP/uS:	14/14	/9	43	122	•	1.0	•	1	1	2	/
9/8 ATL* 6 0 6 0 0 0.0 1 0 0 0 2 9/15	2019	MIN	U	Α	Ţ	TFL	SK	OH	FF	FR	INT	PD
9/15												
9/22  OAK*		@ GB*		4		0	0.0	0	0	0	0	1
10/6 @ NYC* 5 2 7 1 0.0 1 0 0 0 2 10/13 PHI* 8 3 11 1 0.5 1 1 0 0 0 2 10/20 @ DET* 8 6 6 14 1 0.0 1 0 0 0 2 10/24 WAS* 7 2 9 0 0.0 0 0 0 0 0 0 1 11/3 @ KC* 5 2 7 0 0.0 0 0 0 0 0 0 0 11/10 @ DAL* 2 4 6 0 0.0 0 0 0 0 0 0 1 11/17 DEN* 3 3 6 0 0.0 0 0 0 0 0 0 1 12/2 @ SEA* 5 6 11 1 0.0 0 0 0 0 0 0 0 12/2 @ SEA* 5 6 11 1 0.0 0 0 0 0 0 0 0 12/2 @ SEA* 5 6 11 1 0.0 0 0 0 0 0 0 0 12/2 @ SEA* 5 6 11 1 0.0 0 0 0 0 0 0 0 12/2 @ SEA* 5 6 11 1 0.0 0 0 0 0 0 0 0 12/2 @ CAC* 7 1 8 0 0.0 0 0 1 0 0 0 0 12/2 @ CAC* 7 1 8 0 0.0 0 0 1 0 0 0 0 12/23 GB* 0 0 0 0 0 0 0 0 0 2 0 0 12/23 CHI*  CP/GS: 15/15 88 42 130 4 0.5 4 2 2 0 12   2020 MIN U A T TFL SK QH FF FR INT PD 9/13 GB* 7 4 11 1 0.0 0 0 0 0 0 0 0 9/20 @ IND* 11 1 1 12 1 0.0 0 0 0 0 0 0 9/27 TEN* 5 5 10 0 0.0 0 0 0 0 0 0 9/27 TEN* 5 5 10 0 0.0 0 0 0 0 0 0 10/11 @ SEA* 7 1 8 0 0.0 0 0 0 0 0 0 110/14 @ HOU* 7 5 12 0 0.0 0 0 0 0 0 0 110/14 @ GB* 8 4 12 13 0 0.0 1 0 0 0 0 0 0 11/10 @ SEA* 7 1 8 0 0.0 0 0 0 0 0 0 0 11/11 @ SEA* 7 1 8 0 0.0 0 0 0 0 0 0 0 0 11/11 @ SEA* 7 1 8 0 0.0 0 0 0 0 0 0 0 0 11/11 @ SEA* 7 1 8 0 0.0 0 0 0 0 0 0 0 0 11/11 @ SEA* 7 1 8 0 0.0 0 0 0 0 0 0 0 0 11/11 @ GB* 8 4 12 0 0.0 0 0 0 0 0 0 0 11/11 @ GB* 8 4 12 0 0.0 0 0 0 0 0 0 0 11/16 @ CHI* 2 1 3 0 0.0 1 0 0 0 0 0 0 0 11/17 @ GB* 8 4 12 0 0.0 0 0 0 0 0 0 0 11/17 @ GB* 8 4 12 0 0.0 0 0 0 0 0 0 0 0 11/17 @ GB* 8 4 12 0 0.0 0 0 0 0 0 0 0 0 11/17 @ GB* 8 4 12 0 0.0 0 0 0 0 0 0 0 0 11/17 @ GB* 8 4 12 0 0.0 0 0 0 0 0 0 0 0 11/17 @ GB* 8 4 12 0 0.0 0 0 0 0 0 0 0 0 11/17 @ GB* 8 4 12 0 0.0 0 0 0 0 0 0 0 0 0 11/17 @ GB* 8 4 12 0 0.0 0 0 0 0 0 0 0 0 0 0 11/17 @ GB* 8 4 12 0 0.0 0 0 0 0 0 0 0 0 0 0 0 11/17 @ GB* 8 4 12 0 0.0 0 0 0 0 0 0 0 0 0 0 0 11/17 @ GB* 8 4 12 0 0.0 0 0 0 0 0 0 0 0 0 0 0 0 11/17 @ GB* 8 4 12 0 0.0 0 0 0 0 0 0 0 0 0 0 0 0 0 0 0 0	9/22	OAK*	6	4	10	0	0.0	0	0	0	0	0
10/13 PHI* 8 3 11 1 0.55 1 1 1 0 0 0 2 10/20 @ DET* 8 6 14 1 0.0 1 0 0 0 2 10/24 WAS* 7 2 9 0 0.0 0 0 0 0 0 0 11/13 @ KC* 5 2 7 0 0.0 0 0 0 0 0 0 11/17 DEN* 3 3 6 0 0.0 0 0 0 0 0 1 11/17 DEN* 3 3 6 0 0.0 0 0 0 0 0 1 11/17 DEN* 3 3 6 0 0.0 0 0 0 0 0 0 12/28 DET* 6 2 8 0 0.0 0 0 0 0 0 0 0 12/28 DET* 6 2 8 0 0.0 0 0 0 0 0 0 12/25 GB* 0 0 0 0 0 0 0 0 0 0 0 12/25 GB* 0 0 0 0 0 0 0 0 0 0 0 12/25 GB* 0 0 0 0 0 0 0 0 0 0 0 12/25 CF* 5 5 6 11 1 0.0 0 0 0 0 0 0 12/26 CF* 7 1 8 0 0.0 0 0 1 0 0 0 12/27 GB* 0 0 0 0 0 0 0 0 0 0 0 0 0 12/28 DET* 6 0 0 0 0 0 0 0 0 0 0 0 0 0 12/28 DET* 6 1 0 0 0 0 0 0 0 0 0 0 0 0 12/29 CF* 7 1 8 0 0.0 0 0 0 0 0 0 0 0 12/20 GB* 0 0 0 0 0 0 0 0 0 0 0 0 0 0 0 12/21 CHI* CF* CF* CF* CF* CF* CF* CF* CF* CF* CF	9/29	@ CHI*	9	5	14	0	0.0	0	0	0	0	0
10/20 @ DET*	10/6	@ NYG*	5	2	7	1	0.0	1	0	0	0	2
10/24 WAS* 7 2 9 0 0.0.0 0 0 0 0 0 0 1 11/3 @ KC* 5 2 7 0 0.0.0 0 0 0 0 0 0 11/10 @ DAL* 2 4 6 0 0.0.0 0 0 0 0 0 0 11/17 DEN* 3 3 6 0 0.0.0 0 0 0 0 0 0 1 12/2 @ SEA* 5 6 11 1 0.0 0 0 0 0 0 0 0 12/2 @ SEA* 5 6 11 1 0.0 0 0 0 0 0 0 0 12/31 @ LAC* 7 1 8 0 0.0 0 0 1 0 0 0 0 12/31 CHI* INACTIVE  10/20 MIN U A T IFL SK QH FF FR INT PD 9/13 GB* 7 4 11 1 0.0 0 0 0 0 0 0 9/27 TEN* 5 5 10 0 0.0 0 0 0 0 0 0 9/27 TEN* 5 5 10 0 0.0 0 0 0 0 0 0 9/27 TEN* 5 5 10 0 0 0.0 0 0 0 0 0 9/27 TEN* 5 5 10 0 0 0.0 0 0 0 0 0 0 110/11 @ SEA* 7 1 8 0 0.0 0 0 0 0 0 0 110/14 @ HOU* 7 5 12 0 0.0 0 0 0 0 0 0 0 11/11 @ SEA* 7 1 8 0 0.0 0 0 0 0 0 0 0 11/11 @ GB* 8 4 12 0 0.0 0 0 0 0 0 0 0 11/11 @ GB* 8 4 12 0 0.0 0 0 0 0 0 0 0 11/11 @ GB* 8 4 12 0 0.0 0 0 0 0 0 0 0 11/11 @ GB* 8 4 12 0 0.0 0 0 0 0 0 0 0 11/11 @ GB* 8 4 12 0 0.0 0 0 0 0 0 0 0 11/11 @ GB* 8 4 12 0 0.0 0 0 0 0 0 0 0 11/11 @ GB* 8 4 12 0 0.0 0 0 0 0 0 0 0 11/11 @ GB* 8 4 12 0 0.0 0 0 0 0 0 0 0 11/11 @ GB* 8 4 12 0 0.0 0 0 0 0 0 0 0 0 11/16 @ GH* 2 1 3 0 0.0 0 0 0 0 0 0 0 0 11/17 @ GB* 8 4 12 0 0.0 0 0 0 0 0 0 0 0 11/18 DET* 3 3 6 0 0.0 0 0 0 0 0 0 0 0 0 11/29 CAR* 6 6 6 12 2 0 0.0 0 0 0 0 0 1 1 2 11/29 DAL* 2 6 8 0 0.0 0 0 0 0 0 1 1 2 11/29 CAR* 6 6 6 12 2 0.0 0 0 0 0 0 0 1 1 12/2/2 @ SEA* 11/2/2 @ SEA*	10/13	PHI*	8	3	11	1	0.5	1	1	0	0	2
11/3	10/20	@ DET*	8	6	14	1	0.0	1	0	0	0	2
11/10 @ DAL* 2 4 6 0 0.0 0 0 0 0 0 0 1 11/17 DEN* 3 3 6 0 0.0 0 0 0 0 0 0 1 12/2 @ SEA* 5 6 11 1 1 0.0 0 0 0 0 0 0 0 12/8 DET* 6 2 8 0 0.0 0 0 0 0 0 0 12/15 @ LAC* 7 1 8 0 0.0 0 0 1 0 0 0 12/15 @ LAC* 7 1 8 0 0.0 0 0 0 2 0 0 12/15 B B 0 0 0 0 0 0 0.0 0 0 2 0 0 12/15 B B 0 0 0 0 0 0 0 0 0 0 0 0 0 12/15 B 0 0 0 0 0 0 0 0 0 0 0 0 0 0 12/15 B 0 0 0 0 0 0 0 0 0 0 0 0 0 0 0 12/15 B 0 0 0 0 0 0 0 0 0 0 0 0 0 0 0 12/15 B 0 0 0 0 0 0 0 0 0 0 0 0 0 0 0 12/15 B 0 0 0 0 0 0 0 0 0 0 0 0 0 0 12/15 B 0 0 0 0 0 0 0 0 0 0 0 0 0 0 12/15 B 0 0 0 0 0 0 0 0 0 0 0 0 0 12/15 B 0 0 0 0 0 0 0 0 0 0 0 0 0 12/15 B 0 0 0 0 0 0 0 0 0 0 0 0 12/15 B 0 0 0 0 0 0 0 0 0 0 0 0 0 12/15 B 0 0 0 0 0 0 0 0 0 0 0 0 0 12/15 B 0 0 0 0 0 0 0 0 0 0 0 0 0 12/15 B 0 0 0 0 0 0 0 0 0 0 0 0 0 15/16 B 0 0 0 0 0 0 0 0 0 0 0 0 0 15/16 B 0 0 0 0 0 0 0 0 0 0 0 0 0 16/16 B 0 0 0 0 0 0 0 0 0 0 0 0 0 16/16 B 0 0 0 0 0 0 0 0 0 0 0 0 0 16/17 B 0 0 0 0 0 0 0 0 0 0 0 0 0 17/16 B 0 0 0 0 0 0 0 0 0 0 0 0 0 0 17/16 B 0 0 0 0 0 0 0 0 0 0 0 0 0 0 17/16 B 0 0 0 0 0 0 0 0 0 0 0 0 0 0 0 17/16 B 0 0 0 0 0 0 0 0 0 0 0 0 0 0 0 17/16 B 0 0 0 0 0 0 0 0 0 0 0 0 0 0 0 17/16 B 0 0 0 0 0 0 0 0 0 0 0 0 0 0 0 17/16 B 0 0 0 0 0 0 0 0 0 0 0 0 0 0 0 0 17/17 B 0 0 0 0 0 0 0 0 0 0 0 0 0 0 0 0 17/18 D 0 0 0 0 0 0 0 0 0 0 0 0 0 0 0 17/18 D 0 0 0 0 0 0 0 0 0 0 0 0 0 0 17/18 D 0 0 0 0 0 0 0 0 0 0 0 0 0 0 0 17/18 D 0 0 0 0 0 0 0 0 0 0 0 0 0 0 0 0 17/18 D 0 0 0 0 0 0 0 0 0 0 0 0 0 0 0 0 17/18 D 0 0 0 0 0 0 0 0 0 0 0 0 0 0 0 0 0 17/18 D 0 0 0 0 0 0 0 0 0 0 0 0 0 0 0 0 0 0 17/18 D 0 0 0 0 0 0 0 0 0 0 0 0 0 0 0 0 0 0	10/24	WAS*	7	2	9	0	0.0	0	0	0	0	1
11/17 DEN* 3 3 6 0 0.0 0 0 0 0 0 0 0 1 12/2 @ SEA* 5 6 11 1 1 0.0 0 0 0 0 0 0 0 12/8 DET* 6 2 8 0 0.0 0 0 0 0 0 0 0 12/15 @ LAC* 7 1 8 0 0.0 0 0 1 0 0 0 12/23 GB* 0 0 0 0 0 0.0 0 0 0 2 0 0 12/23 GB* 0 0 0 0 0 0 0.0 0 0 2 0 0 12/23 CH*  GP/GS: 15/15 88 42 130 4 0.5 4 2 2 0 12  2020 MIN U A T TFL SK OH FF FR INT PD 9/13 GB* 7 4 11 1 0.0 0 0 0 0 0 0 0 9/27 TEN* 5 5 10 0 0 0.0 0 0 0 0 0 0 9/27 TEN* 5 5 10 0 0 0.0 0 0 0 0 0 0 10/14 @ HOU* 7 5 12 0 0.0 0 0 0 0 0 1 10/14 @ HOU* 7 5 12 0 0.0 0 0 0 0 0 0 10/18 ATL* 11 2 13 0 0.0 0 0 0 0 0 0 11/1 @ GB* 8 4 12 0 0.0 0 0 0 0 0 0 11/1 @ GB* 8 4 12 0 0.0 0 0 0 0 0 0 11/1 @ GB* 8 4 12 0 0.0 0 0 0 0 0 0 11/1 @ GB* 8 4 12 0 0.0 0 0 0 0 0 0 11/16 @ CHI* 2 1 3 0 0.0 1 0 0 0 0 0 11/17 @ GB* 8 4 12 0 0.0 0 0 0 0 0 1 1 11/16 @ CHI* 2 1 3 0 0.0 0 0 0 0 0 1 1 11/16 @ CHI* 2 1 3 0 0.0 0 0 0 0 0 0 1 11/17 @ GB* 8 1 12 0 0.0 0 0 0 0 0 0 0 0 11/18 DET* INACTIVE 11/29 DAR* 6 6 6 12 2 0.0 0 0 0 0 0 1 1 12/23 GB* INACTIVE 11/24 @ SEA* 7 6 6 12 2 0.0 0 0 0 0 0 1 1 12/23 GB* INACTIVE	11/3	@ KC*	5	2	7	0	0.0	0	0	0	0	0
12/2 @ SEA* 5 6 11 1 1 0.0 0 0 0 0 0 0 0 12/8 DET* 6 2 8 0 0.0 0 0 0 0 0 0 0 0 0 12/15 @ LAC* 7 1 8 0 0.0 0 0 1 0 0 0 0 0 0 12/15 @ LAC* 7 1 8 0 0.0 0 0 1 0 0 0 0 0 0 0 0 0 0 0 0 0 0	11/10	@ DAL*	2	4	6	0	0.0	0	0	0	0	1
12/8 DET* 6 2 8 0 0.0 0 0 0 0 0 0 0 1 12/15 @ LAC* 7 1 8 0 0.0 0 1 0 0 0 0 12/23 GB* 0 0 0 0 0 0.0 0 0 0 2 0 0 12/23 GB* 0 0 0 0 0 0 0 0 0 0 2 0 0 12/23 CB* 0 0 0 0 0 0 0 0 0 0 0 0 0 12/23 CB* 0 0 0 0 0 0 0 0 0 0 0 0 0 12/23 CB* 0 0 0 0 0 0 0 0 0 0 0 0 12/24 CB* 0 0 0 0 0 0 0 0 0 0 0 0 12/25 CB* 0 0 0 0 0 0 0 0 0 0 0 12/25 CB* 0 0 0 0 0 0 0 0 0 0 12/25 CB* 0 0 0 0 0 0 0 0 0 0 0 0 12/25 CB* 0 0 0 0 0 0 0 0 0 0 0 0 0 12/25 CB* 0 0 0 0 0 0 0 0 0 0 0 0 0 12/25 CB* 0 0 0 0 0 0 0 0 0 0 0 0 0 12/25 CB* 0 0 0 0 0 0 0 0 0 0 0 0 0 0 0 0 0 0 0	11/17											
12/15 @ LAC* 7 1 8 0 0.0 0 1 0 0 0 0 1 1 0 0 0 1 1 1 0 1 1 1 1	12/2	@ SEA*			11		0.0	0	0	0	0	0
12/23 GB* 0 0 0 0 0 0 0 0 0 0 0 2 0 0 12/31 CHI*  GP/GS: 15/15 88 42 130 4 0.5 4 2 2 0 12  2020 MIN U A T TFL SK QH FF FR INT PD  9/13 GB* 7 4 111 1 0.0 0 0 0 0 0 0 0  9/20 @ IND* 11 1 1 12 1 0.0 0 0 0 0 0 0  9/27 TEN* 5 5 10 0 0 0.0 0 0 0 0 0 1  10/4 @ HOU* 7 5 12 0 0.0 0 0 0 0 0 1  10/14 @ SEA* 7 1 8 0 0.0 0 0 0 0 0 1  10/11 @ SEA* 7 1 8 0 0.0 0 0 0 0 0 0  10/18 ATL* 11 2 13 0 0.0 1 0 0 0 0  11/1 @ GB* 8 4 12 0 0.0 0 0 0 0 0  11/1 @ GB* 8 4 12 0 0.0 0 0 0 0 0  11/1 @ GB* 8 4 12 0 0.0 0 0 0 0 0  11/16 @ CHI* 2 1 3 0 0.0 0 0 0 0 1 1  11/16 @ CHI* 2 1 3 0 0.0 0 0 0 0 0 1  11/12 DAL* 2 6 8 0 0.0 0 0 0 0 1 1  12/2	12/8											
12/31 CHI* INACTIVE  GP/GS: 15/15 88 42 130 4 0.5 4 2 2 0 12												
Correct   Corr			0	0	0	0			0	2	0	0
2020 MIN U A T TFL SK QH FF FR INT PD 9/13 GB* 7 4 111 1 0.0 0 0 0 0 0 0 0 9/20 @ IND* 11 1 1 12 1 0.0 0 0 0 0 0 0 9/27 TEN* 5 5 10 0 0 0.0 0 0 0 0 0 1 10/4 @ HOU* 7 5 12 0 0.0 0 0 0 0 0 1 10/4 @ HOU* 7 5 12 0 0.0 0 0 0 0 0 1 10/11 @ SEA* 7 1 8 0 0.0 0 0 0 0 0 0 1 10/11 @ SEA* 7 1 8 0 0.0 0 0 0 0 0 0 0 11/11 @ GB* 8 4 12 0 0.0 1 0 0 0 0 0 11/16 ATL* 11 2 13 0 0.0 1 0 0 0 0 0 11/18 DET* 3 3 6 0 0.0 0 0 0 0 0 0 11/18 DET* 3 3 6 0 0.0 0 0 0 0 1 1 11/16 @ CHI* 2 1 3 0 0.0 0 0 0 0 1 1 11/16 @ CHI* 2 1 3 0 0.0 0 0 0 0 0 0 11/20 DAL* 2 6 8 0 0.0 0 0 0 0 1 2 11/29 CAR* 6 6 12 2 0.0 0 0 0 0 1 1 12/2 @ SEA* DID NOT PLAY 11/29 CAR* 6 6 12 2 0.0 0 0 0 0 1 1 12/2 @ SEA* DID NOT PLAY 11/29 CAR* 6 6 6 12 2 10 0 0 0 0 0 0 1 1 12/23 @ GB* INACTIVE 12/23 GB* INACTIVE					100							40
9/13	GP/GS:	15/15	88	42	130	4	0.5	4	2	2	0	12
9/13	2020	MIN		٨		TEI	CV	ΩU	55	ED	INT	DD
9/20 @ IND* 11 1 1 12 1 0.0 0 0 0 0 0 0 0 0 9/27 TEN* 5 5 10 0 0 0.0 0 0 0 0 0 1 1 1 1 1 1 1 1 1												
9/27 TEN* 5 5 10 0 0 0.0 0 0 0 0 0 1 10/4 @ HOU* 7 5 12 0 0.0 0 0 0 0 0 1 10/11 @ SEA* 7 1 8 0 0.0 0 0 0 0 0 0 11/11 @ SEA* 7 1 8 0 0.0 0 0 0 0 0 0 11/11 @ GB* 8 4 12 0 0.0 0 0 0 0 0 0 11/11 @ GB* 8 4 12 0 0.0 0 0 0 0 0 0 11/16 @ CHI* 2 1 3 0 0.0 0 0 0 0 0 1 1 11/16 @ CHI* 2 1 3 0 0.0 0 0 0 0 1 1 11/16 @ CHI* 2 1 3 0 0.0 0 0 0 0 0 0 0 11/18 DET* 3 0 0.0 0 0 0 0 1 1 11/19 CAR* 6 6 8 0 0.0 0 0 0 0 0 1 2 11/29 CAR* 6 6 6 12 2 0.0 0 0 0 1 1 12/2 @ SEA* 11/29 CAR* 6 6 6 12 2 10.0 0 0 0 1 1 12/12/2 @ SEA* 11/29 CAR* 1 INACTIVE 12/13 GB* INACTIVE												
10/4												
10/11 @ SEA* 7 1 8 0 0.0 0 0 0 0 0 0 0 0 1 1 0 1 1 1 1 1 2 13 0 0 0.0 0 0 0 0 0 0 0 0 0 0 0 0 0 0 0												
10/18 ATL* 11 2 13 0 0.0 1 0 0 0 0 1 11/1 @ GB* 8 4 12 0 0.0 0 0 0 0 0 0 11/8 DET* 3 3 6 0 0.0 0 0 0 0 1 1 11/16 @ CHI* 2 1 3 0 0.0 0 0 0 0 1 1 11/16 @ CHI* 2 1 3 0 0.0 0 0 0 0 1 1 11/12 DAL* 2 6 8 0 0.0 0 0 0 0 1 2 11/29 CAR* 6 6 6 12 2 0.0 0 0 0 1 1 12/2 @ SEA* 11/29 DET* 11/20 @ SEA* 11/20 @ SEA* 11/20 @ SEA* 11/21 @ LAC* 11/21 @ LAC* 11/23 GB* 11/24 INACTIVE 11/23 CHI* 11/24 INACTIVE	10/11											
11/1 @ GB* 8 4 12 0 0.0 0 0 0 0 0 0 1 11/8 DET* 3 3 6 0 0.0 0 0 0 0 1 1 1 11/16 @ CHI* 2 1 3 0 0.0 0 0 0 0 0 0 0 11/18 DAL* 2 6 8 0 0.0 0 0 0 0 0 0 0 11/18 DAL* 2 6 8 0 0.0 0 0 0 0 1 2 11/29 CAR* 6 6 12 2 0.0 0 0 0 1 1 12/2 @ SEA* 11/2/2 @ SEA* 11/2/2 @ SEA* 11/2/3 GB* 11/2/31 CHI* 11/2/31 CHI*	10/18											
11/8 DET* 3 3 6 0 0.0 0 0 0 1 1 1 11/16 @ CHI* 2 1 3 0 0.0 0 0 0 0 0 0 11/17 DAL* 2 6 8 0 0.0 0 0 0 1 2 11/29 CAR* 6 6 12 2 0.0 0 0 0 1 1 12/2 @ SEA* DID NOT PLAY 12/8 DET* INACTIVE 12/15 @ LAC* INACTIVE 12/23 GB* INACTIVE	11/1										0	0
11/16 @ CHI* 2 1 3 0 0.0 0 0 0 0 0 0 1 1 2 11/22 DAL* 2 6 8 0 0.0 0 0 0 0 1 2 11/22 CAR* 6 6 12 2 0.0 0 0 0 1 1 1 1 1 1 1 1 1 1 1 1 1 1 1	11/8											
11/22 DAL* 2 6 8 0 0.0 0 0 0 1 2 11/29 CAR* 6 6 12 2 0.0 0 0 0 1 1 12/2 @ SEA* DID NOT PLAY 12/8 DET* INACTIVE 12/15 @ LAC* INACTIVE 12/23 GB* INACTIVE	11/16											
11/29 CAR* 6 6 12 2 0.0 0 0 0 1 1 12/2 @ SEA* DID NOT PLAY 12/8 DET* INACTIVE 12/15 @ LAC* INACTIVE 12/23 GB* INACTIVE 12/21 CHI* INACTIVE	11/22	DAL*	2	6		0	0.0	0	0	0	1	2
12/8         DET*         INACTIVE           12/15         @ LAC*         INACTIVE           12/23         GB*         INACTIVE           12/31         CHI*         INACTIVE	11/29	CAR*	6	6	12	2	0.0	0	0	0	1	1
12/15     @ LAC*     INACTIVE       12/23     GB*     INACTIVE       12/31     CHI*     INACTIVE	12/2	@ SEA*					DID NO	T PLAY				
12/23         GB*         INACTIVE           12/31         CHI*         INACTIVE	12/8	DET*					INAC	TIVE				
12/31 CHI* INACTIVE	12/15	@ LAC*					INAC	TIVE				
·	12/23	GB*										
GP/GS: 15/15 88 42 130 4 0.5 4 2 2 0 12	12/31											
	GP/GS:	15/15	88	42	130	4	0.5	4	2	2	0	12

2021	MIN	U	A	Ţ	TFL	SK	QH	FF	FR	INT	PD
9/12	@ CIN*	6	9	15	0	0.0	0	0	0	0	0
9/19	@ ARZ*	9	2	11	1	0.0	0	0	0	0	0
9/26	SEA*	6	5	11	2	1.0	1	0	0	0	0
10/3	CLE*	6	4	10	0	0.0	0	0	0	0	0
10/10	DET*	5	3	8	0	0.0	0	0	0	1	1
10/17	@ CAR*	3	2	5	0	1.0	1	0	1	0	1
10/31	DAL*	5	1	6	1	1.0	1	0	0	0	1
11/7	@ BAL*	9	9	18	0	0.0	0	0	0	0	0
11/14	@ LAC*	7	1	8	1	1.0	1	0	0	1	1
11/21	GB*	4	7	10	0	0.0	0	0	0	0	0
11/28	@ SF*	3	3	6	0	0.0	0	0	0	0	0
12/5	@ DET					INAC	TIVE				
12/9	PIT*	5	6	11	2	1.0	1	0	0	0	0
12/20	@ CHI*	4	3	7	1	0.0	0	0	0	0	0
12/26	LAR*	3	4	7	0	0.0	0	0	0	0	0
1/2/22	@ GB*	6	3	9	0	0	0	0	0	0	0
1/9/22	CHI					RESERVE	/COVID-19				
GP/GS: 19	5/15	81	62	143	8	5.0	5	0	1	2	4

		I/EN	DDICK	CAME	DV C	ME DL	VOEEC	/*CTAI	TC\		
		KEN	DRICKS	GAME	-BY-U <i>P</i>	ME PL	AYUFFS	("STAI	K15)		
2015	MIN	U	A	T	TFL	SK	QН	FF	FR	INT	PD
1/10/16	SEA*	4	4	8	0	0.0	1	0	0	0	2
GP/GS: 1	/1	4	4	8	0	0.0	1	0	0	0	2
2017	MIN	U	A	T	TFL	SK	QH	FF	FR	INT	PD
1/14/18	NO*	7	3	10	0	0.0	2	0	0	0	2
1/21/18	@ PHI*	6	0	6	0	0.0	0	0	0	0	2
GP/GS: 2	2/2	13	3	16	0	0.0	2	0	0	0	4
2019	MIN	U	A	T	TFL	SK	QН	FF	FR	INT	PD
1/5/20	@ NO*	1	4	5	0	0.0	0	0	0	0	0
1/11/20	@ SF*	4	4	8	0	0.0	0	0	0	1	2
GP/GS: 2	2/2	5	8	13	0	0.0	0	0	0	1	2



Eric Kendricks, the 2020 Vikings Man of the Year, hosted a community coat drive in October 2020 at Cityview Community School.

# 48



### **BLAKE LYNCH**

**POSITION:** Linebacker **HEIGHT/WEIGHT:** 6-3/233

**DOB:** 2-14-97

HOMETOWN: Gilmer, Texas

COLLEGE: Baylor ACQUIRED: UDFA '20

NFL SEASON: 3
VIKINGS SEASON: 3

 2021 GP/GS
 Career GP/GS
 Playoffs GP/GS

 16/6
 20/7
 0/0

### **OFF THE FIELD**

· Earned bachelor's degree in December 2018 and played final season at Baylor as a grad student.

# **TRANSACTIONS**

- · Signed with Minnesota as an undrafted free agent 4/27/20.
- Waived on 9/5/20 during the final 53-man roster cut-down.
- Signed to the Vikings practice squad on 9/6/20 and signed from Vikings practice squad to active roster on 12/16/20.

#### CAREER NOTES

- Led team with a career-high 10 tackles in first career start at New Orleans (12/25).
- Made his NFL debut at Tampa Bay (12/13).
- · Started first career game at New Orleans (12/25/20).
- · College teammates at Baylor with fellow Vikings James Lynch and Harrison Hand.
- · High school teammates with Vikings DB Kris Boyd.

#### 2021 - Minnesota Vikings

- Picked off QB Andy Dalton for his first career interception in Week 18 against Chicago (1/9). Finished the season with career highs in tackles (30), sacks (2.0) and passes defensed (2). He also had one forced fumble and one fumble recovery during the 2021 season.
- Was inactive in Week 14 against Pittsburgh (12/9).
- Earned his fourth start of the season and fifth in his career at Detroit, tallying his first and second sack of his career, a new career high, and recorded his first forced fumble and fumble recovery of his career (12/5).
- · Started his fourth career game and third this season at Los Angeles Chargers and tallied six tackles (11/14).
- Recorded four solo tackles, one pass defended and three special teams tackles against Cleveland in Week 4 (10/3).
- · Had two tackles against Arizona (9/19).
- · Started Week 1 at Cincinnati (9/12) and had one tackle and one special teams tackle.

#### 2020 - Minnesota Vikings

- · Appeared in the final four games of the season with one start in 2020, totaling 11 tackles and one pass defensed.
- Standard elevation to active roster on 12/12.
- Made his NFL debut at Tampa Bay (12/13)
- · Signed from the practice squad to the active roster on 12/16.
- · Recorded his first career tackle vs. Chicago (12/20).
- · Led team with a career-high 10 tackles in first career start at New Orleans (12/25).

#### College - Baylor

- Started at five different positions on both sides of the ball during his Baylor career (LB, S, CB, WR, RB), settling in at LB as a senior in 2019 when he started 14 games at SLB.
- · Named Honorable Mention All-Big 12 as a senior.
- Helped 2019 Bears go 11-3, falling in Big 12 title game to Oklahoma in OT and advancing to Sugar Bowl, losing to Georgia. Baylor's
  three losses came to Oklahoma twice and Georgia.
- · In 2018, started 10 games and played in all 13, opening nine at SLB. Team went 7-6, winning Texas Bowl over Vanderbilt.
- Started three games at WR and two games at CB for the Bears, notching a four-catch, 110-yard, one TD game at TCU. Ended season
  with 17 catches for 269 yards and a TD and 15 tackles with four pass defensed.
- Made two starts at WR and one at RB while playing in 11 games as a redshirt freshman in 2016. Scored first career TD in debut
  game vs. Northwestern State on a 12-yard pass. In first start at RB vs. Kansas State, rushed for 13 yards and caught six passes for
  63 yards and one TD.

#### Prep - Gilmer

- Named to U.S. Army All-America team as a senior at Gilmer High School (Texas) and the runner-up for Mr. Texas Football by Dave Campbell's Texas Football. Gilmer is a small town in East Texas with a population around 5,000.
- Earned Second-Team All-State Class 4A All-State at WR as a senior and led Gilmer to a 16-0 mark and state championship, earning
  Offensive MVP of the 4A DII state title game, scoring twice in comeback win over West Orange-Stark.

	LYNCH'S REGULAR SEASON STATISTICS										
Year	GP/GS	Solo	Asst.	Total TKL	Sacks	INTs	PBU	TFL	QВН	FF/FR	ST TKL
2020 (Min)	4/1	7	4	11	0.0	0	1	0	0	0/0	0
2021 (Min)	16/6	19	11	30	2.0	1 (2)	2	1	1	1/1	4
Totals	20/7	26	15	41	2.0	1 (2)	3	1	1	1/1	4

Tackles	10	at New Orleans, 12/25/20	Pass Defensed1
Solo Tackles	7	at New Orleans, 12/25/20	<b>Sacks</b>
Intercentions	1	vs Chicago 1/9/22	

SACK
<b>SACK</b> 1.0
1.0
2.0

LYNCH'S INTERCEPTIONS (*playoffs)									
GAME	QB	INT (YDS)							
vs. Chicago, 1/9/22	Andy Dalton	1 (2)							
Total		1 (2)							

LYNCH'S GAME-BY-GAME (*STARTS)											
2020	MIN	U	A	Ţ	TFL	SK	QН	FF	FR	INT	PD
9/13	GB					PRACTIC	E SQUAD				
9/20	@ IND					PRACTIC	E SQUAD				
9/27	TEN					PRACTIC	E SQUAD				
10/4	@ HOU PRACTICE SQUAD										
10/11	@ SEA					PRACTIC	E SQUAD				
10/18	ATL					PRACTIC	E SQUAD				
11/1	@ GB					PRACTIC	E SQUAD				
11/8	DET					PRACTIC	E SQUAD				
11/16	@ CHI					PRACTIC	E SQUAD				
11/22	DAL					PRACTIC	E SQUAD				
11/29	CAR					PRACTIC	E SQUAD				
12/6	JAX					PRACTIC	E SQUAD				
12/13	@ TB	0	0	0	0	0.0	0	0	0	0	0
12/20	CHI	0	1	1	0	0.0	0	0	0	0	0
12/25	@ NO*	7	3	10	0	0.0	0	0	0	0	0
1/3	@ DET	0	0	0	0	0.0	0	0	0	0	1
GP/GS:	4/1	7	4	11	0	0.0	0	0	0	0	1

2021	MIN	U	A	T	TFL	SK	QН	FF	FR	INT	PD
9/12	@ CIN*	0	1	2	0	0.0	0	0	0	0	0
9/19	@ ARZ	2	0	2	0	0.0	0	0	0	0	0
9/26	SEA*	0	1	1	0	0.0	0	0	0	0	0
10/3	CLE*	4	1	5	0	0.0	0	0	0	0	1
10/10	DET	0	0	0	0	0.0	0	0	0	0	0
10/17	@ CAR	0	0	0	0	0.0	0	0	0	0	0
10/31	DAL	0	0	0	0	0.0	0	0	0	0	0
11/7	@ BAL	0	0	0	0	0.0	0	0	0	0	0
11/14	@ LAC*	6	4	10	0	0.0	0	0	2	0	1
11/21	GB	0	0	0	0	0.0	0	0	0	0	0
11/28	@ SF	1	2	3	0	0.0	0	0	0	0	0
12/5	@ DET*	6	3	9	1	2.0	1	1	1	0	0
12/9	PIT*					INAC	TIVE				
12/20	@ CHI	0	0	0	0	0.0	0	0	0	0	0
12/26	LAR	0	0	0	0	0.0	0	0	0	0	0
1/2/22	@ GB*	2	0	2	0	0	0	0	0	0	0
1/9/22	CHI	0	0	0	0	0	0	0	0	1	1
GP/GS: 1	16/6	19	11	30	1	2.0	1	1	1	1	2







**POSITION:** Defensive Line **HEIGHT/WEIGHT:** 6-4/295

**DOB:** 1-20-99

HOMETOWN: Round Rock, Texas

COLLEGE: Baylor

ACQUIRED: D4b (#130) '20

NFL SEASON: 3
VIKINGS SEASON: 3

**2021 GP/GS Career GP/GS Playoffs GP/GS** 13/1 22/1 0/0

### **OFF THE FIELD**

- · Father, Tim, played LB at the University of Nebraska. Brother, Dustin, played at Texas State.
- · Middle name is Husker, in honor of his dad's college career there.
- · Partnered with Uplifting Athletes during the 2020 NFL Combine to raise money for the rare disease community.
- · Teammates at Baylor with fellow Vikings Blake Lynch and Harrison Hand, who transferred to Temple for 2019 season.

### **TRANSACTIONS**

• Drafted by Minnesota in the fourth Round (130th overall) of the 2020 NFL Draft with a pick acquired in a trade with New Orleans.

### **CAREER NOTES**

- Earned his first career start at DT at San Francisco in Week 12 and tallied five total tackles (11/28).
- · Played in nine games as a rookie and had 1st career sack on Russell Wilson at Seattle (10/11/20) on Sunday Night Football.
- 2019 1st-Team All-American (Walter Camp, USA Today) and Big 12 Defensive Player of the Year after setting a Baylor single-season record with 13.5 sacks.

#### 2021 - Minnesota Vikings

- Appeared in 13 games, recording 28 total tackles, 1.0 sack and one fumble recovery. Made his first career start at San Francisco in Week 12
- Earned his first career start at DT at San Francisco and tallied five total tackles (11/28).
- Posted a new single-game career high in solo tackles with three (11/14).
- · Tallied four tackles against Baltimore (11/7).
- Recorded his first sack of the season and the second in his career at Carolina (10/17).
- Played in his first game of the season, recording his first career fumble recovery against Detroit (10/10).
- Set a new career high of two solo tackles in a game in Week 5 (10/10).
- Was inactive in Weeks 1-4.

### 2020 - Minnesota Vikings

- Played in nine games as a rookie, notching first career sack on Russell Wilson in his NFL debut at Seattle (10/11).
- Had one tackle vs. Dallas (11/22) and at Tampa Bay (12/13).
- · Played in final four straight games of rookie season and nine games overall in his first season.

### College - Baylor

- Helped resurgence of Baylor program that improved from 1-11 campaign in 2017 to a bowl win over Vanderbilt in 2018 and peaked with an 11-3 season in 2019, including OT loss in Big 12 title against Oklahoma and Sugar Bowl loss to Georgia.
- Set a Baylor record with 13.5 sacks as a junior in 2019.
- 2019 honors included First-Team All-American, First-Team All-Big 12, Big 12 Defensive Player of the Year.
- · Finished Baylor career with 27 starts in 38 games, had 33.5 career tackles for loss, 22.0 sacks (Baylor record) and three blocked kicks.
- Helped lead Baylor to a 11-3 record and a berth in the Allstate Sugar Bowl in 2019.
- Led Baylor with 5.5 sacks and nine tackles for loss as a sophomore in 2018, earning Second-Team All-Big 12 honors.
- · Played in 11 games as a true freshman in 2017 as a reserve DL and led all Big 12 freshman with 3.0 sacks on the season.

#### Prep - Gilmer

- · A three-time All-District choice at DL/TE for Round Rock High near Austin, Texas.
- · Racked up 46 tackles, 14 tackles for loss and 8.0 sacks as a senior in 2016.
- Earned District Defensive Lineman of the Year and Second-Team All-Central Texas as a junior in 2015.

	LYNCH'S REGULAR SEASON STATISTICS											
Year	GP/GS	Solo	Asst.	Total TKL	Sacks	INTs	PBU	TFL	QВН	FF/FR	ST TKL	
2020 (Min)	9/0	2	1	3	1.0	0	0	1	1	0/0	0	
2021 (Min)	13/1	18	12	30	1.0	0	0	2	1	0/1	0	
Totals	22/1	20	13	33	2.0	0	0	3	2	0/1	0	

SINGLE-GAME	CAREER HIG	iHS (* - plavo	iffs)

Tackles 4 at LAC, 11/14/21	Pass Defensed0N/A
Solo Tackles 7 at LAC, 11/14/21	<b>Sacks</b>
Intercentions N/A	

QB	SACK
Russell Wilson	1.0
Sam Darnold	1.0
	2.0
	<b>QB</b> Russell Wilson Sam Darnold

	LYNCH'S GAME-BY-GAME (*STARTS)											
2020	MIN	U	A	T	TFL	SK	ÓН	FF	FR	INT	PD	
9/13	GB		INACTIVE									
9/20	@ IND		INACTIVE									
9/27	TEN		INACTIVE									
10/4	@ HOU	INACTIVE										
10/11	@ SEA	1	0	1	1	1.0	1	0	0	0	0	
10/18	ATL	0	0	0	0	0.0	0	0	0	0	0	
11/1	@ GB	0	0	0	0	0.0	0	0	0	0	0	
11/8	DET					INAC	TIVE					
11/16	@ CHI					INAC	TIVE					
11/22	DAL	1	0	1	0	0.0	0	0	0	0	0	
11/29	CAR	0	0	0	0	0.0	0	0	0	0	0	
12/6	JAX					DID NO	T PLAY					
12/13	@ TB	0	1	1	0	0.0	0	0	0	0	0	
12/20	CHI	0	0	0	0	0.0	0	0	0	0	0	
12/25	@ NO	0	0	0	0	0.0	0	0	0	0	0	
1/3	@ DET	0	0	0	0	0.0	0	0	0	0	0	
GP/GS: 9	/0	2	1	3	1	1.0	1	0	0	0	0	

2021	MIN	U	A	T	TFL	SK	QН	FF	FR	INT	PD
9/12	@ CIN					INAC	TIVE				
9/19	@ ARZ					INAC	TIVE				
9/26	SEA					INAC	TIVE				
10/3	CLE					INAC	TIVE				
10/10	DET	1	1	2	0	0.0	0	0	1	0	0
10/17	@ CAR	1	1	2	1	1.0	1	0	0	0	0
10/31	DAL	0	0	0	0	0.0	0	0	0	0	0
11/7	@ BAL	1	2	3	0	0.0	0	0	0	0	0
11/14	@ LAC	3	1	4	0	0.0	0	0	0	0	0
11/21	GB	2	0	2	0	0.0	0	0	0	0	0
11/28	@ SF*	3	2	5	0	0.0	0	0	0	0	0
12/5	@ DET	0	0	0	0	0.0	0	0	0	0	0
12/9	PIT	1	1	2	0	0.0	0	0	0	0	0
12/20	@ CHI	2	1	3	0	0.0	0	0	0	0	0
12/26	LAR	1	0	1	0	0.0	0	0	0	0	0
1/2/22	@ GB	3	1	4	1	0.0	0	0	0	0	0
1/9/22	CHI	0	2	2	0	0.0	0	0	0	0	0
GP/GS: 1	2/1	18	12	30	2	1.0	1	0	1	0	0



# SEAN MANNION





**POSITION:** Quarterback **HEIGHT/WEIGHT:** 6-6/230

**DOB:** 4-25-92

HOMETOWN: Pleasanton, California

COLLEGE: Oregon State
ACQUIRED: FA '19

NFL SEASON: 8
VIKINGS SEASON: 4

### **OFF THE FIELD**

- Married to Megan Mannion.
- Father, John, has been the head football coach at Silverton Oregon High School since 2010.
- Graduated in December 2014 with a degree in liberal studies.

### **TRANSACTIONS**

- · Re-signed with Minnesota on 3/22/22.
- Signed with Minnesota on 9/21/21.
- Released by Seattle on 9/1/21.
- Signed with Seattle on 8/1/21.
- · Re-signed with Minnesota on 3/19/20.
- Signed with Minnesota on 4/15/19.
- Drafted in the third round (89th overall) in 2015 by the St. Louis Rams.

#### CAREER NOTES

- · Started his third career game for Minnesota, throwing for 189 yards and a touchdown, the first of his career at Green Bay in Week 16.
- · Made his 1st start as a Viking vs. Chicago in 2019 Week 17.
- Member of the 2018 LA Rams team that advanced to Super Bowl LIII
- · Played in 10 games with one start in four seasons with the Rams.
- · His 13,600 career passing yards at OSU is the 2nd-highest total in Pac-12 history, trailing only Luke Falk of Washington State.

### 2021 - Minnesota Vikings

- · Started his third career game and first on the season, throwing for 189 yards and a touchdown, the first in his career (1/2).
- Placed on Reserve/COVID-19 prior to Week 16 (12/26).
- Signed to the active roster prior to Game 3 against Seattle but did not play (9/26).
- Elevated from the practice squad to the active roster but did not play in Week 2 at Arizona (9/19).
- Elevated from the practice squad to the active roster but did not play in Week 1 at Cincinnati (9/12).
- · Signed to the practice squad after spending training camp with the Seattle Seahawks before Week 1.

#### 2020 - Minnesota Vikings

· Did not play in any game this season, while serving as the team's primary backup QB.

### 2019 - Minnesota Vikings

- Appeared in three games in 2019 with one start, serving as Kirk Cousins' backup, opening season finale vs. Chicago (12/29) when many starters sat out. Went 12-of-21 passing for 126 yards in the loss.
- · Appeared vs. Oakland (9/22), kneeling twice to end the game.
- · Knelt three times to end the game at the LA Chargers (12/15).
- Active but did not play in the Divisional game at San Francisco (1/11/20) and the Wild Card win at New Orleans (1/5/20).

### 2018 - Los Angeles Rams

- · Backed up starting QB Jared Goff through 2018 regular season and postseason.
- · Active for all 19 games, regular season through Super Bowl LIII.
- Played vs. San Francisco (12/30) and completed 2-of-3 passes for 23 yards for an 89.6 passer rating.

### 2017 - Los Angeles Rams

- · Played in five games with one start, going 22/37 passes for 185 yards.
- · Active for all 17 contests throughout regular and postseason.
- Entered game in the fourth quarter and completed a 12-yard pass to TE Derek Carrier vs. Indianapolis (9/10/17).
- Had one pass for four yards and ran for three yards at Seattle (12/17/17).
- Made his first career start vs. San Francisco (12/31/17) and completed 20 of 34 passes for 169 yards and zero interceptions.

#### 2016 - Los Angeles Rams

- Saw action in one contest on the season, completing 3-of-6 passes for 19 yards vs. Arizona (1/1/16).
- · Inactive for 13 games.

#### 2015 - St. Louis Rams

- · Completed six passes in NFL debut at Cincinnati (11/29/15).
- · Inactive for 15 games on the season.

#### College - Oregon State

- Made 43 starts at Oregon State, completing 1,187-of-1,838 passes (64.6%) for 13,600 yards and 83 touchdowns.
- His 13,600 career passing yards set a Pac-12 record.
- Set OSU program records for career passing touchdowns (83) and completion percentage (64.6).
- Two-time Honorable Mention All-Pac 12 (2013, 2014).
- Had 3,164 passing yards as a senior, 10th in OSU history.
- In 2013, tied for fourth in the nation for passing touchdowns (37) and was second in the nation with 4,662 yards, a Pac-12 record. Set OSU season records with 400 completions and 603 attempts.

### Prep - Foothill

- Three-year football starter at Foothill High School, finishing as the program's career passing leader.
- · Rivals 14th-best pro style QB in the nation.
- Threw for 3,521 yards and 27 touchdowns as a senior.
- Set a Northern California prep record with 581 yard/five touchdown game.
- · Earned two letters in baseball team and one in basketball.

			MAN	INION'	S REC	ULAR	SEAS	DN ST	ATISTI	CS			
						PASSING					ı	RUSHING	
Year	GP/GS	Att	Comp	Pct	Yds	TD	INT	Lg	Sk/Yds	Rtg	Rush	Yds	TD
2015 (StI)	1/0	7	6	85.7%	31	0	0	11	0/0	85.1	0	0	0
2016 (Lar)	1/0	6	3	50.0%	19	0	1	9	0/0	17.4	1	-1	0
2017 (Lar)	5/1	37	22	59.5%	185	0	0	50	3/20	72.5	9	-2	0
2018 (Lar)	3/0	3	2	66.6%	23	0	0	18	0/0	89.6	7	-9	0
2019 (Min)	3/1	21	12	57.1%	126	0	2	35	0/0	35.1	6	-5	0
2020 (Min)	0/0	0	0	0.0%	0	0	0	0	0/0	0.0	0	0	0
2021 (Min)	1/1	36	22	61.1%	189	1	0	30	2/15	84.1	2	14	0
Total	14/3	110	67	60.9%	447	1	3	50	5/35	66.2	25	-3	0

Attempts	36	at. Green Bay, 1/2/22	Long Pass	50	vs. San Francisco, 12/31/17
Completions	22	at Green Bay, 1/2/22	2-Pt. Conversions		N/A
Passing Yards	189	at Green Bay, 1/2/22	Rushes	3	3x, last at LAC, 12/15/19
Passing TDs	1	at Green Bay, 1/2/22	Rush Yards	14	at Green Bay, 1/2/22
Interceptions	2	vs. Chicago, 12/29/19	Rushing TDs		N/A
Passer Rtg. (min. 20) .	84.1	at Green Bay, 1/2/22	Long Rush	11	at Green Bay, 1/2/22
Completion Pct. (mir	n. <b>5)</b> 85.7	at Cincinnati, 11/29/15			

	MANNIC	ON'S	GAME-	BY-G	AME (*	STAF	RTS, S	CORE	S FOR	GAME	S STA	RTED	ONL	Y)
2015	STL	Att.	Comp.	Yds.	Pct.	TD.	INT.	Lg.	Sk/Yds.	Rating	Rush	Yds	TD	Score
9/13	SEA							INACTIVI	E					
9/20	@ WAS							INACTIVI	E					
9/27	PIT							INACTIVI	E					
10/4	@ ARI							INACTIVI	E					
10/11	@ GB							INACTIVI	E					
10/25	CLE							INACTIVI	E					
11/1	SF							INACTIVI	E					
11/8	@ MIN							INACTIVI	E					
11/15	CHI							INACTIVI	E					
11/22	@ BAL							INACTIVI	E					
11/29	@ CIN	7	6	31	85.7	0	0	11	0/0	85.1	0	0	0	
12/6	ARI							INACTIVI	E					
12/13	DET							INACTIVI	E					
12/17	TB							INACTIVI	E					
12/27	@ SEA							INACTIVI	E					
1/3/16	@ SF							INACTIVI	E					
GP/GS:	1/0	14	22	250	63.6%	3	0	45	3/23	142.0	1	-1	0	W, 31-17

2016	LAR	Att.	Comp.	Yds.	Pct.	TD.	INT.	Lg.	Sk/Yds.	Rating	Rush	Yds	TD	Score
9/12	@ SF						DI	D NOT PL	.AY					
9/18	SEA							INACTIVI	E					
9/25	@ TB							INACTIVI	E					
10/2	@ ARI							INACTIVI	E					
10/9	BUF							INACTIVI	E					
10/16	@ DET							INACTIVI	E					
10/23	NYG				INACTIVE INACTIVE									
11/6	CAR				INACTIVE									
11/13	@ NYJ							INACTIVI	E					
11/20	MIA							INACTIVI	E					
11/27	@ NO							INACTIVI	E					
12/4	@ NE							INACTIVI	E					
12/11	ATL							INACTIVI	E					
12/15	@ SEA							INACTIVI	E					
12/24	SF						DI	D NOT PL	.AY					
1/1/17	ARI	6	3	19	50.0	0	1	9	0/0	17.4	1	-1	0	
GP/GS:	1/0	6	3	19	50.0	0	1	9	0/0	17.4	1	-1	0	

2017	LAR	Att.	Comp.	Yds.	Pct.	TD.	INT.	Lg.	Sk/Yds.	Rating	Rush	Yds	TD	Score
9/10	IND	1	1	12	100.0	0	0	12	0/0	116.7	3	-7	0	
9/17	WAS						DIE	NOT P	LAY					
9/21	@ SF						DIE	NOT P	LAY					
10/1	@ DAL						DIE	NOT P	LAY					
10/8	SEA						DIE	NOT P	LAY					
10/15	@ JAX						DIE	NOT P	LAY					
10/22	ARI	0	0	0	0.0	0	0	0	0/0	0.0	1	-1	0	
11/5	@ NYG	0	0	0	0.0	0	0	0	0/0	0.0	1	-1	0	
11/12	HOU						DIE	NOT P	LAY					
11/19	@ MIN						DIE	NOT P	LAY					
11/26	NO						DIE	NOT P	LAY					
12/3	@ ARI						DIE	NOT P	LAY					
12/10	PHI						DIE	NOT P	LAY					
12/17	@ SEA	2	1	4	50.0	0	0	4	0/0	56.3	2	3	0	
12/24	@ TEN						DIE	NOT P	LAY					
12/31	SF*	34	20	169	58.8	0	0	50	3/20	71.8	2	4	0	L 13-34
GP/GS:	5/1	37	22	185	59.5	0	0	50	3/20	72.5	9	-2	0	

2018	LAR	Att.	Comp.	Yds.	Pct.	TD.	INT.	Lg.	Sk/Yds.	Rating	Rush	Yds	TD	Score
9/10	@ OAK						DII	D NOT PL						
9/16	ARI						DII	D NOT PL	LAY					
9/23	LAC						DII	D NOT PL	LAY					
9/27	MIN						DII	D NOT PL	LAY					
10/7	@ SEA						DII	D NOT PL	LAY					
10/14	@ DEN						DII	D NOT PL	LAY					
10/21	@ SF	0	0	0	0.0	0	0	0	0/0	0.0	3	1	0	
10/28	GB						DII	D NOT PL	LAY					
11/4	@ NO						DII	D NOT PL	LAY					
11/11	SEA						DII	D NOT PL	LAY					
11/19	KC						DII	D NOT PL	LAY					
12/2	@ DET						DII	D NOT PL	LAY					
12/9	@ CHI						DII	D NOT PL	LAY					
12/16	PHI						DII	D NOT PL	LAY					
12/23	@ ARI	0	0	0	0.0	0	0	0	0/0	0.0	2	-2	0	
12/30	SF	3	2	23	66.6	0	0	18	0/0	89.6	2	-8	0	
GP/GS:	3/0	3	2	23	66.6	0	0	18	0/0	89.6	7	-9	0	

2019	MIN	Att.	Comp.	Yds.	Pct.	TD.	INT.	Lg.	Sk/Vdc	Rating	Rush	Yds	TD	Score
9/8	ATL	Att.	comp.	rus.	FLL.	10.		D NOT P		Ratilig	Rusii	Tus	עו	Jule
9/15	@ GB						DII	D NOT P	LAY					
9/22	OAK	0	0	0	0.0	0	0	0	0/0	0.0	2	-2	0	
9/29	@ CHI						DII	D NOT P	LAY					
10/6	@ NYG						DII	D NOT P	LAY					
10/13	PHI						DII	D NOT P	LAY					
10/20	@ DET						DII	D NOT P	LAY					
10/24	WAS						DII	D NOT P	LAY					
11/3	@ KC						DII	D NOT P	LAY					
11/10	@ DAL						DII	D NOT P	LAY					
11/17	DEN						DII	D NOT P	LAY					
12/2	@ SEA						DII	D NOT P	LAY					
12/8	DET						DII	D NOT P	LAY					
12/15	@ LAC	0	0	0	0.0	0	0	0	0/0	0.0	3	-3	0	
12/23	GB						DII	D NOT P	LAY					
12/29	CHI*	21	12	126	57.1	0	2	35	0/0	35.1	1	0	0	L 19-21
GP/GS:	3/0	3	2	23	66.6	0	0	18	0/0	89.6	7	-9	0	

2020	MIN	Att.	Comp.	Yds.	Pct.	TD.	INT.	Lg.	Sk/Yds.	Rating	Rush	Yds	TD	Score
9/13	GB						DID	NOT P	LAY					
9/20	@ IND						DID	NOT P	LAY					
9/27	TEN						DID	NOT P	LAY					
10/4	@ HOU						DID	NOT P	LAY					
10/11	@ SEA						DID	NOT P	LAY					
10/18	ATL						DID	NOT P	LAY					
11/1	@ GB						DID	NOT P	LAY					
11/8	DET						DID	NOT P	LAY					
11/16	@ CHI						DID	NOT P	LAY					
11/22	DAL						DID	NOT P	LAY					
11/29	CAR						DID	NOT P	LAY					
12/6	JAX						DID	NOT P	LAY					
12/13	@ TB						DID	NOT P	LAY					
12/20	CHI						DID	NOT P	LAY					
12/25	@ NO						DID	NOT P	LAY					
1/3/21	@ DET						DID	NOT P	LAY					
GP/GS:	0/0													

2021	MIN	Att.	Comp.	Yds.	Pct.	TD.	INT.	Lg.	Sk/Yds.	Rating	Rush	Yds	TD	Score	
9/12	at CIN						DID	NOT PI	LAY						
9/19	at ARZ						DID	NOT PI	LAY						
9/26	SEA						DID	NOT PI	LAY						
10/3	CLE						DID	NOT PI	LAY						
10/10	DET						DID	NOT PI	LAY						
10/17	at CAR						DID	NOT PI	LAY						
10/31	DAL			DID NOT PLAY DID NOT PLAY											
11/7	at BAL														
11/14	at LAC			DID NOT PLAY											
11/21	GB						DID	NOT PI	LAY						
11/28	at SF						DIE	NOT PI	LAY						
12/5	at DET						DID	NOT PI	LAY						
12/9	PIT						DIE	NOT PI	LAY						
12/20	at CHI						DID	NOT PI	LAY						
12/26	LAR						RESE	RVE/CO	VID-19						
1/2/22	at GB*	36	22	189	61.1	1	0	30	2/15	84.1	2	14	11	L, 10-37	
1/9/22	CHI						DID	NOT PI	LAY						
GP/GS:	1/1	36	22	189	61.1	1	0	30	2/15	84.2	2	14	11	0	

# <u>ALEXANDER MATTISON</u>

2

 POSITION: Running Back
 COLLEGE: Boise State

 HEIGHT/WEIGHT: 5-11/215
 ACQUIRED: D3 (#102) '19

 DOB: 6-19-98
 NFL SEASON: 4

HOMETOWN: San Bernardino, California VIKINGS SEASON: 4

**2021 GP/GS Career GP/GS Playoffs GP/GS** 16/4 42/6 2/0

### OFF THE FIELD

- · Has two older twin brothers, Lamarr and Darrell Jr.
- · Father, Darrell, and grandfather, James Mattison, served in the Air Force and uncle, Lawrence Mattison, served in the Army.
- Participated in The Power to Change movement.
- Was featured as a speaker at the Integrated New Families Opportunity graduation at Ecclesia Christian Center in 2015.
- · Active in Make-A-Wish programs at Boise State.
- · Teammates with Vikings G Ezra Cleveland at Boise State, drafted in second round of 2020.

#### TRANSACTIONS

Drafted in the third round (102nd overall) by Minnesota in 2019.

### **CAREER NOTES**

- Made four starts in 2021 in place of RB Dalvin Cook. Notched career highs in rushing yards (491), rushing attempts (134) and rushing touchdowns (three).
- Scored two TDs at Detroit (1/3/21), his 1st career multi-TD game, scoring a rushing and receiving TD.
- · Started a pair of games in place of Dalvin Cook in 2020, his 1st career starts (vs. Atlanta and at Detroit).
- Scored his first NFL TD vs. Oakland (9/22/19), a 10-yard rush.
- · Pick #102 is the same as Kirk Cousins (Washington, 2012).
- · The first Boise State Bronco to be drafted by the Vikings.
- The lone Bronco drafted in 2019, joins a list of recent RBs from the school selected that includes Jay Ajayi (2015, 5th round) and Doug Martin (2012, 1st round).
- Entered the NFL Draft following his junior season at Boise State, ranking 10th in Broncos history with 2,829 rushing yards.

### 2021 - Minnesota Vikings

- Appeared in 16 games, making four starts. Finished the season with career highs in rushing yards (491), rushing attempts (134) and
  rushing touchdowns (3).
- · Made his fourth start of the season and rushed for his third touchdown of the season, a new single-season career high (12/26).
- Activated from Reserve/COVID-19 prior to Week 16.
- Placed on Reserve/COVID-19 prior to Week 15 at Chicago.
- Had six carries for 27 rushing yards against Pittsburgh (12/9).
- Started his third game of the season and rushed for his second touchdown of the season and fifth in his career (12/5).
- · Tallied his first rushing touchdown on the season and fourth of his career (11/28).
- Rushed for a career-high 113 yards and now has three games with 100+ rushing yards. Also created a career-long 48-yard run over the Lions (10/10).
- Recorded his first receiving touchdown of the season against Detroit (10/10).
- · Matched his single-game career high of 112 rushing yards in a single game against Seattle, his longest rush for 24 yards (9/26).
- Reached a single-game career high of 59 receiving yards, his longest reception for 23 yards vs. Seattle (9/26).
- Recorded a single-game career high of 6 receptions against Seattle on 9/26.
- Recorded three rushing attempts for 11 yards and one catch for 17 yards in Week 2 at Arizona (9/19).
- · Had one carry for two yards and one catch for four yards in the Week 1 game at Cincinnati (9/12).

### 2020 - Minnesota Vikings

- Started games vs. Atlanta (10/18) and at Detroit (1/3/21), his first starts of his career.
- Had a game-high 95 yards rushing and added 50 yards receiving, scoring a rushing and receiving TD in a game for the first time in his career at Detoit (1/3/21), scoring on a 28-yard pass from Kirk Cousins and on a two-yard run.
- Inactive for game at New Orleans (12/25).
- · Returned to lineup vs. Chicago (12/20), catching a 14-yard pass and carrying once for one yard.
- Inactive vs. Jacksonville (12/6) and at Tampa Bay (12/13).
- Finished game vs. Detroit (11/8) with 69 yards on 12 carries in relief of Dalvin Cook, who had rushed for 206 yards, giving the team 275 yards on the ground.
- Started first career game when Dalvin Cook was inactive with injury vs. Atlanta (10/18).
- Had first career 100-yard day at Seattle (10/11), going for 112 yards on 20 carries and added 24 yards on three catches after replacing an injured Dalvin Cook for the second half in a narrow 27-26 loss on Sunday Night Football.
- Scored first TD of the season at Houston (10/4) on a four-yard run in the fourth quarter, the final Vikings score in their 31-23 win, the first victory of the season.

· Tied for team-high with 50 rushing yards, including team-long 21-yarder, and had second-most catches by a Viking with four in season-opener vs. Green Bay (9/13).

#### 2019 - Minnesota Vikings

- · Finished the 2019 regular season with 100 carries for 462 yards (4.6 avg.) and 10 receptions for 82 yards.
- Made his NFL debut vs. Atlanta (9/8), carrying 9 times for 49 yards with a long rush of 23 yards.
- Scored his first career TD on a 10-yard rush vs. Oakland (9/22), ending the day with 12 carries for 58 yards and one TD.
- Hauled in his first career reception at Chicago (9/29).
- Led the team and set career high with 62 rushing yards vs. Philadelphia (10/13) with career-long 35-yard run.
- Rushed for 61 yards on 13 carries vs. Washington (10/24) and added two receptions for three yards.
- Had 73 scrimmage yards at Seattle (12/2) with 51 receiving yards on four receptions.
- Inactive with an injury Weeks 15-17.
- · Made his NFL postseason debut in the Wild Card win at New Orleans (1/5/20), rushing five times for 20 yards and catching one pass for 10 yards.

#### College - Boise State

- · Played in all 40 games during his Boise career, helping team to Mountain West title in 2017 and capping that season with a win over Oregon in the Las Vegas Bowl to finish 11-3.
- Two-time Academic All-Mountain West (2016-17).
- · Became the first Boise player to claim a Mountain West rushing crown in 2018, ranking 8th in the country with 1,415 rushing yards. Also ranked third in the FBS with 302 rushing attempts and tied for seventh with 17 rushing TDs (1st in the MWC).
- Ended Broncos career tied for second in school history with three games of 200+ rushing yards while also posting 10 games with 100+ rushing yards.
- Tied school record with 40 rushes vs. Fresno State (12/1/18).

#### Prep - San Bernardino

- Three-star recruit from San Bernardino (CA) HS.
- Ran for 2,000+ yards each of his final two seasons, going for 2,017 yards and 26 TDs in 2014 and 2,057 with 22 TDs in 2015.
- · Won a league wrestling title at 195 pounds and was named all-league as a junior.
- · Won the Mountain Valley League title in the 110 hurdles.
- · Boasted a 4.7 cumulative grade-point average.

			MATTIS	ON'S R	EGULA	R SEAS	ON STA	TISTICS	5		
				RUSHING					RECEIVING	i	
Year	GP/GS	Att.	Yds.	Avg.	Lg.	TD	No.	Yds.	Avg.	Lg.	TD
2019 (Min)	13/0	100	462	4.6	35	1	10	82	8.2	17	0
2020 (Min)	13/2	96	434	4.5	25	2	13	125	9.6	28t	1
2021 (Min)	16/4	134	491	3.7	48	3	32	228	7.1	24	1
Total	41/6	330	1,387	4.2	48	6	55	435	7.9	24	2

			MAT	rison's	POST S	SEASON	I STATI	STICS			
				RUSHING					RECEIVING		
Year	GP/GS	Att.	Yds.	Avg.	Lg.	TD	No.	Yds.	Avg.	Lg.	TD
2019 (Min)	2/0	6	23	3.8	16	0	1	10	10.0	10	0
Total	2/0	6	23	3.8	16	0	1	10	10.0	10	0

Rushing Attempts26vs. Seattle, 9/26/21	<b>Long Rush</b>
Rushing Yards 113vs. Detroit, 10/10/21	<b>Rushing TD</b> 16x, last vs. LAR, 12/26/21
<b>Receptions</b>	<b>Receiving Yards</b> 59vs. Seattle, 9/26/21
Long Reception28at Detroit, 1/3/21	<b>Receiving TD</b> 12x, last vs. Detroit, 10/10/21
2-Point ConversionsN/A	

MATTISON'S TOUCHDOWNS	PLAY
vs. Oakland, 9/22/19	10 run
at Houston, 10/4/20	4 run
at Detroit, 1/3/2128 pass from K.	
vs. Detroit, 10/10/21 15 yard pass from K.	
at San Francisco, 11/28/21	
at Detroit, 12/5/21	8 run
vs. Los Angeles Rams, 12/26/21	2 run
Total	8 (6 run, 2 pass)

MATTISON'S 100-YARD DAYS	
GAME	YARDS/ATT/TD
at Seattle, 10/11/20	112/20/0
vs. Seattle, 9/26/21	112/26/0
vs. Detroit, 10/10/21	113/25/0
Total	3

			MATT	ISON'S	GAME-I	BY-GAN	۱E (*ST	ARTS)			
				RUSHING					RECEIVING	:	
2019	MIN	Att.	Yards	Avg.	Long	TD	No.	Yards	Avg.	Long	TD
9/8	ATL	9	49	5.4	23	0	0	0	0.0	0	0
9/15	@ GB	4	25	6.3	14	0	0	0	0.0	0	0
9/22	OAK	12	58	4.8	21	1	0	0	0.0	0	0
9/29	@ CHI	2	5	2.5	3	0	1	8	8.0	8	0
10/6	@ NYG	7	52	7.4	19	0	0	0	0.0	0	0
10/13	PHI	14	63	4.5	35	0	0	0	0.0	0	0
10/20	@ DET	7	18	2.6	9	0	0	0	0.0	0	0
10/24	WAS	13	61	4.7	28	0	2	3	1.5	4	0
11/3	@ KC	3	6	2.0	3	0	0	0	0.0	0	0
11/10	@ DAL	8	52	6.5	16	0	1	2	2.0	2	0
11/17	DEN	3	5	1.7	6	0	0	0	0.0	0	0
12/2	@ SEA	4	22	5.5	15	0	4	51	12.8	17	0
12/8	DET	14	46	3.3	9	0	2	18	9.0	9	0
12/15	@ LAC					INA	TIVE				
12/23	GB					INA	TIVE				
12/29	CHI					INA	TIVE				
GP/GS: 1	3/0	100	462	4.6	35	1	10	82	8.2	17	0
2019 PL <i>l</i>	AYOFFS			RUSHING					RECEIVING	;	
1/5/20	@ NO	5	20	4.0	16	0	1	10	10.0	10	0
1/11/20	@ SF	1	3	3.0	3	0	0	0	0.0	0	0
GP/GS: 2	2/0	6	23	3.8	16	0	1	10	10.0	10	0

				RUSHING					RECEIVING		
2020	MIN	Att.	Yards	Avg.	Long	TD	No.	Yards	Avg.	Long	TD
9/13	GB	6	50	8.3	21	0	4	30	7.5	9	0
9/20	@ IND	3	13	4.3	11	0	1	3	3.0	3	0
9/27	TEN	8	27	3.4	15	0	0	0	0.0	0	0
10/4	@ HOU	7	17	2.4	4t	1	0	0	0.0	0	0
10/11	@ SEA	20	112	5.6	25	0	3	24	8.0	14	0
10/18	ATL*	10	26	2.6	16	0	1	4	4.0	4	0
11/1	@ GB	3	8	2.7	3	0	0	0	0.0	0	0
11/8	DET	12	69	5.8	18	0	0	0	0.0	0	0
11/16	@ CHI	2	4	2.0	4	0	0	0	0.0	0	0
11/22	DAL	1	6	6.0	6	0	0	0	0.0	0	0
11/29	CAR	2	6	3.0	4	0	0	0	0.0	0	0
12/6	JAX					INA	TIVE				
12/13	@ TB					INA	TIVE				
12/20	CHI	24	132	5.5	20	1	5	27	5.4	13	0
12/25	@ NO			INACTIVE							
1/3/21	@ DET*	21	95	4.5	20	1	3	50	16.7	28t	1
GP/GS: '	13/2	96	434	4.5	25	2	13	125	9.6	28t	1

				RUSHING				RECEIVING				
2021	MIN	Att.	Yards	Avg.	Long	TD	No.	Yards	Avg.	Long	TD	
9/12	at CIN	1	2	2.0	2	0	1	4	4.0	4	0	
9/19	at ARZ	3	11	3.6	6	0	1	17	17.0	17	0	
9/26	SEA*	26	112	4.3	24	0	6	59	9.8	23	0	
10/3	CLE	10	20	2.0	6	0	0	0	0.0	0	0	
10/10	DET*	25	113	4.5	48	0	7	40	5.7	15t	1	
10/17	at CAR	3	10	3.3	5	0	0	0	0.0	0	0	
10/31	DAL	2	5	2.5	4	0	2	-5	-2.5	-2	0	
11/7	at BAL	4	0	0.0	2	0	1	3	3.0	3	0	
11/14	at LAC	4	16	4.0	7	0	1	24	24.0	24	0	
11/21	GB	3	5	1.7	3	0	0	0	0.0	0	0	
11/28	at SF	7	21	3.0	7	1	2	7	3.5	5	0	
12/5	at DET*	22	90	4.1	11	1	3	34	11.3	16	0	
12/9	PIT	6	27	4.5	14	0	0	0	0.0	0	0	
12/20	@ CHI					RESERVE	/COVID-19					
12/26	LAR*	13	41	3.2	18	1	3	29	9.7	14	0	
1/2/22	at GB	0	0	0.0	0	0	4	13	3.3	7	0	
1/9/22	CHI	5	18	3.6	9	0	1	3	3.0	3	0	
GP/GS: 1	6/4	134	491	3.7	48	3	32	228	7.1	24	1	

# T.Y. McGILL





POSITION: Defensive Line HEIGHT/WEIGHT: 6-0/294

DOB: 11-23-92

HOMETOWN: Jesup, Georgia

COLLEGE: N.C. State ACQUIRED: PS '21 NFL SEASON: 8 VIKINGS SEASON: 2

2021 GP/GS Career GP/GS Playoffs GP/GS 2/0 46/0

## **OFF THE FIELD**

- Loves to golf and seabass fish in New Hampshire.
- His desired talent is to be able to draw
- Has a bachelor's in sport management.

### TRANSACTIONS

- Re-signed with Minnesota on 3/9/22.
- Signed to Minnesota's practice squad prior to Week 9 in 2021.
- Released by Philadelphia on 9/13/21.
- Signed by Philadelphia on 12/26/20.
- Reverted to practice squad by Philadelphia on 12/1/20.
- Reverted to practice squad by Philadelphia on 11/23/20.
- Activated from the Philadelphia practice squad on 11/14/20.
- Reverted to practice squad by Philadelphia on 10/23/20
- Activated from practice squad by Philadelphia on 10/22/20.
- Added to Philadelphia's practice squad on 9/14/20.
- Activated from Philadelphia's practice squad on 9/12/20. Cut by Philadelphia on 9/4/20.
- Signed to Philadelphia on 8/26/20.
- Cut by New Orleans on 12/17/19.
- Waived by New Orleans on 12/16/19.
- Signed to New Orleans on 12/11/19.
- Cut by Los Angeles Chargers on 12/2/19.
- Waived by Los Angeles Chargers on 11/30/19.
- Signed to Los Angeles Chargers on 10/17/19. Cut by Washington on 9/24/19.
- Signed to Washington on 9/10/19.
- Acquired by Los Angeles Charger off waivers from Philadelphia on 12/21/18.
- Waived by Philadelphia on 11/20/18.
- Signed by Philadelphia on 11/7/18.
- Cut by Philadelphia on 10/11/18.
- Wavied by Philadelphia on 10/10/18.
- Acquired by Philadelphia off waivers from Los Angeles Chargers on 10/8/18.
- Waived by Los Angeles Chargers on 10/6/18.
- Acquired by Los Angeles Chargers off waivers from Kansas City on 9/2/18.
- Waived by Kansas City on 9/1/18.
- Signed to Reserve/Future contract with Kansas City on 1/15/18.
- Removed from Cleveland's practice squad on 1/8/18.
- Added to Cleveland's practice squad on 12/15/17.
- Cut by Cleveland on 12/14/17.
- Waived by Cleveland on 12/13/17.
- Acquired by Cleveland off waivers from Indianapolis on 9/3/17.
- Acquired by Indianapolis off waivers from Seattle on 9/6/15.
- Waived by Seattle on 9/5/15.
- Signed to Seattle as an undrafted free agent 5/5/15.

## **CAREER NOTES**

- Appeared in 46 career games, a bulk of his games played (25) coming with the Indianapolis Colts.
- Signed to Seattle as an undrafted free agent 5/5/15

### 2021 - Philadelphia Eagles/Minnesota Vikings

- Elevated from the practice squad to the active roster via COVID-19 replacement prior to Week 18. Recorded a tackle and a pass defensed (1/9).
- Elevated from the practice squad prior to Week 17 and saw action in his first game of the season (1/2).
- Signed to the practice squad prior to Week 9.

### 2020 - Philadelphia Eagles

- · Played in 126 defensive snaps (12%) over seven games.
- · Totaled five tackles (two solo), three tackles for loss and 0.5 sack during the season.
- · Tied his career high in tackles of three against Dallas (12/27).

### 2019 - Washington/Los Angeles Chargers

• Appeared in three games with the Los Angeles Chargers, posting two tackles and playing in 20 defensive snaps.

### 2018 - Los Angeles Chargers/Philadelphia Eagles

· Registered five tackles (two solo) and one TFL in six contests between the Los Angeles Chargers and the Philadelphia Eagles.

#### 2017 - Cleveland Browns

• Played in 41 defensive snaps over three games and recorded one solo tackle in the 2017 season.

#### 2016 - Indianapolis Colts

- · Appeared in a career-high 13 games and produced six tackles (four solo), two TFL, 2.0 sacks and one FF in 299 defensive snaps.
- · Tied his career high of two passes defended vs Kansas City (10/30).
- · Recorded an 11-yard strip sack on Titans QB Marcus Mariota in the Colts win at Tennessee (10/23).

#### 2015 - Indianapolis Colts

- Saw action in 222 defensive snaps over 12 games with the Colts during his rookie campaign.
- Posted a career-high 2.0 sacks at Miami (12/17).

#### College - N.C. State

- · Totaled 131 tackles (78 solo), 24.5 TFLs and 10.0 sacks in 49 games played (21 starts) at N.C. State.
- · As a senior, he posted 37 tackles (22 solo), eight TFLs and 3.0 sacks.

#### Prep - Wayne County

- Named All-Region as a junior and senior at Wayne County HS.
- Recorded 10 sacks as a senior and was selected to play in the 2010 Georgia North-South All-Star game.
- · Lettered in basketball and track and field.

	McGILL'S REGULAR SEASON STATISTICS													
Year GP,	/GS	Solo	Asst.	Total TKL	Sacks	INTs	PBU	TFL	QВН	FF/FR	ST TKL			
2015 (Ind) 12/0		8	4	12	3.0	0	1	4	0	0/0	0			
2016 (Ind) 13/0		4	2	6	4.0	0	1	2	0	1/0	0			
2017 (Cle) 3/0		1	0	1	0.0	0	0	0	0	0/0	0			
2018(LAC/Phi)6/0		2	3	5	0.0	0	0	1	0	0/0	0			
2019 (Was/LAC) 3/0		0	2	2	0.0	0	0	0	0	0/0	0			
2020 (Phi) 7/0		5	5	10	0.5	0	0	3	0	0/0	0			
2021 (Phi/Min) 2/0		0	1	1	0	0	1	0	1	0	0			
Totals 46/0		20	17	37	5.5	0	3	11	1	1/0	0			

	McGILL'S POSTSEASON STATISTICS												
Year	GP/GS	Solo	Asst.	Total TKL	Sacks	INTs	PBU	TFL	QВН	FF/FR	ST TKL		
2018(LAC/F	Phi)1/0	1	0	1	0.0	0	0	1	0	0/0	0		
Totals	1/0	1	0	1	0.0	0	0	1	0	0/0	0		

Tackles 32x, last at Dallas, 12/27/20	Pass Defensed1
Solo Tackles	<b>Sacks</b> at Miami, 12/27/15
InterceptionsN/A	

McGILL'S SACKS		
GAME	QB	SACK
at Miami, 12/27/15	Ryan Tannehill	1.0 (9)
at Miami, 12/27/15	Ryan Tannehill	1.0 (8)
Tennessee, 1/3/16	Zach Mettenberger.	1.0 (9)
at Tennessee, 10/23/16	Marcus Mariota	1.0 (7)
at Minnesota, 12/18/16	Sam Bradford	1.0 (9)
at Washington, 9/13/20	Dwayne Haskins	0.5 (5)
Total		5.5

			McG	ILL'S G	AME-B	/-GAME	(*STAF	RTS)			
2015	IND	U	A	T	TFL	SK	QН	FF	FR	INT	PD
9/13	at BUF	0	0	0	0	0.0	0	0	0	0	0
9/21	NYJ					INAC	TIVE				
9/27	at TEN					INAC	TIVE				
10/4	JAX					INAC	TIVE				
10/18	NWE	0	0	0	0	0.0	0	0	0	0	0
10/25	NOR	0	2	2	0	0.0	0	0	0	0	0
11/2	at CAR	0	0	0	0	0.0	0	0	0	0	0
11/8	DEN	1	0	1	0	0.0	0	0	0	0	0
11/22	at ATL	1	0	1	0	0.0	0	0	0	0	0
11/29	TB	1	0	1	0	0.0	0	0	0	0	0
12/6	at PITT	1	0	1	0	0.0	0	0	0	0	1
12/13	at JAX	0	0	1	0	0.0	0	0	0	0	0
12/20	HOU	0	0	1	0	0.0	0	0	0	0	0
12/27	at MIA	2	0	2	0	2.0	0	0	0	0	0
		0	0	1	0	1.0	0	0	0	0	0
1/3	TEN	U	U		U						
1/3 <b>GP/GS:</b>		8	2	10	0	3.0	0	0	0	0	0
							0	0	0	0	0
GP/GS:	12/0	8	2	10	0	3.0					
GP/GS: 2016	12/0 IND	8 U	2 A	10 T	O TFL	3.0 SK	ÓН	FF	FR	INT	PD
<b>GP/GS: 2016</b> 9/11	12/0 IND Det	<b>8 U</b> 0	<b>A</b>	<b>10 T</b> 0	TFL O	3.0 SK 0.0	<b>QH</b> O	<b>FF</b> 0	FR O	INT O	<b>PD</b> 0
<b>GP/GS: 2016</b> 9/11  9/18	IND DET at DEN	8 U	2 A	10 T	O TFL	<b>SK</b> 0.0	<b>QH</b> O	FF	FR	INT	PD
<b>2016</b> 9/11 9/18 9/25	IND DET at DEN SD	<b>8 U</b> 0	<b>A</b>	<b>10 T</b> 0	TFL O	<b>5K</b> 0.0 0.0 INAC	QH O O TIVE	<b>FF</b> 0	FR O	INT O	<b>PD</b> 0
2016 9/11 9/18 9/25 10/2	IND DET at DEN SD at JAX	8 U 0	<b>A</b> 0 0	10 T 0	0 TFL 0	5K 0.0 0.0 INAC	QH O O TIVE TIVE	<b>FF</b> 0	<b>FR</b> 0	<b>INT</b> O O	<b>PD</b> 0 0
<b>2016</b> 9/11 9/18 9/25 10/2 10/9	IND DET at DEN SD at JAX CHI	<b>8 U</b> 0	<b>A</b>	<b>10 T</b> 0	TFL O	5K 0.0 0.0 INAC INAC	QH O O TIVE TIVE	<b>FF</b> 0	FR O	INT O	<b>PD</b> 0
<b>2016</b> 9/11 9/18 9/25 10/2 10/9 10/16	IND  DET  at DEN  SD  at JAX  CHI  at HOU	8 U 0 0	A 0 0 0	10 T 0 0	0 TFL 0 0	5K 0.0 0.0 INAC INAC 0.0	QH O O TIVE TIVE O	<b>FF</b> 0 0	FR 0 0 0	INT 0 0	PD 0 0
<b>2016</b> 9/11 9/18 9/25 10/2 10/9 10/16	IND DET at DEN SD at JAX CHI at HOU at TEN	8 U 0 0	A 0 0 0	10 T 0 0	0 TFL 0 0	5K 0.0 0.0 INAC INAC 0.0	QH O O TIVE TIVE O TIVE	FF 0 0 0 0 0 0 0 0 0 0 0 0 0 0 0 0 0 0	FR 0 0 0 0 0 0	INT 0 0 0 0 0 0 0 0 0 0 0 0 0 0 0 0 0 0 0	PD 0 0 0 1
<b>2016</b> 9/11 9/18 9/25 10/2 10/9 10/16 10/23 10/30	IND DET at DEN SD at JAX CHI at HOU at TEN KC	8 U 0 0	A 0 0 0 0 0 0 0 0 0 0 0 0 0 0 0 0 0 0 0	10 T 0 0	0 TFL 0 0	3.0 SK 0.0 0.0 INAC 0.0 INAC 1.0	QH 0 0 TIVE TIVE 0 TIVE 0	FF 0 0 0 0 0 0 0 0 0 0 0 0 0 0 0 0 0 0	FR 0 0 0 0 0 0 0 0 0 0 0 0 0 0 0 0 0 0 0	INT 0 0 0 0 0 0 0 0 0 0 0 0 0 0 0 0 0 0 0	PD 0 0 0 1 1 1
<b>2016</b> 9/11 9/18 9/25 10/2 10/9 10/16 10/23 10/30 11/6	IND DET at DEN SD at JAX CHI at HOU at TEN KC at GB	8 0 0 1	A 0 0 0 0 0 0 0 0 0 0 0 0 0 0 0 0 0 0 0	10 T 0 0	0 TFL 0 0	3.0 SK 0.0 0.0 INAC 0.0 INAC 1.0 0.0	QH 0 0 TIVE TIVE 0 TIVE 0 0	FF 0 0 0 0 0 0 0 0 0 0 0 0 0 0 0 0 0 0	FR 0 0 0 0 0 0 0 0 0 0 0 0 0 0 0 0 0 0 0	O O O O	PD 0 0 0 1 1 1 0
<b>2016</b> 9/11 9/18 9/25 10/2 10/9 10/16 10/23 10/30 11/6 11/20	IND DET at DEN SD at JAX CHI at HOU at TEN KC at GB TEN	1 0 0 0 1	A 0 0 0 0 0 0 0 0 0 0 0 0 0 0 0 0 0 0 0	10 T 0 0	0 TFL 0 0	5K 0.0 0.0 INAC INAC 0.0 INAC 1.0 0.0 0.0	QH  O  O  TIVE  O  TIVE  O  O  O  O	FF 0 0 0 0 0 0 0 0 0 0 0 0 0 0 0 0 0 0	FR 0 0 0 0 0 0 0 0 0 0 0 0 0 0 0 0 0 0 0	0 0 0 0 0	0 0 0 1 1 0
<b>2016</b> 9/11 9/18 9/25 10/2 10/9 10/16 10/23 10/30 11/6 11/20 11/24	IND DET at DEN SD at JAX CHI at HOU at TEN KC at GB TEN PITT	1 1 0 0 0 0	A 0 0 0 0 0 0 0 1 1	10 T 0 0 1 1 0 0 0 1	0 0 0 0 0 0 0	5K 0.0 0.0 INAC INAC 0.0 INAC 1.0 0.0 0.0	QH  O  O  TIVE  TIVE  O  TIVE  O  O  O	FF 0 0 0 0 0 0 0 0 0 0 0 0 0 0 0 0 0 0	FR 0 0 0 0 0 0 0 0 0 0 0 0 0 0 0 0 0 0 0	0 0 0 0 0 0	PD 0 0 0 1 1 1 0 0 0 0
<b>2016</b> 9/11 9/18 9/25 10/2 10/9 10/16 10/23 10/30 11/6 11/20 11/24	IND DET at DEN SD at JAX CHI at HOU at TEN KC at GB TEN PITT at NYJ	1 1 0 0 0 0	A 0 0 0 0 0 0 0 0 0 1 0 0 0 0 0 0 0 0 0	10 T 0 0 1 1 0 0 0 1	0 TFL 0 0	3.0 SK 0.0 0.0 INAC 1.0 0.0 0.0 0.0 0.0 0.0	QH 0 0 TIVE TIVE 0 TIVE 0 0 0 0 0	FF 0 0 0 0 0 0 0 0 0 0 0 0 0 0 0 0 0 0	FR 0 0 0 0 0 0 0 0 0 0 0 0 0 0 0 0 0 0 0	0 0 0 0 0 0 0	PD 0 0 0 1 1 1 0 0 0 0 0 0
2016 9/11 9/18 9/25 10/2 10/9 10/16 10/23 10/30 11/6 11/20 11/24 12/5	IND DET at DEN SD at JAX CHI at HOU at TEN KC at GB TEN PITT at NYJ HOU	1 1 0 0 0 0 0 0 0	A 0 0 0 0 0 0 0 0 0 1 0 0 0 0 0 0 0 0 0	10 T 0 0 1 1 0 0 0 1 0 0	0 TFL 0 0	3.0 SK 0.0 0.0 INAC INAC 1.0 0.0 0.0 0.0 0.0 0.0	QH	0 0 0 0 0 0 0 0	FR 0 0 0 0 0 0 0 0 0 0 0 0 0 0 0 0 0 0 0	0 0 0 0 0 0 0 0 0	PD 0 0 0 1 1 0 0 0 0 0 0 0 0 0
<b>2016</b> 99/11 99/18 99/25 100/9 100/16 100/23 100/30 11/6 11/20 11/24 12/5 12/11	IND DET at DEN SD at JAX CHI at HOU at TEN KC at GB TEN PITT at NYJ HOU at MIN	1 1 0 0 0 0 0 0 0	A 0 0 0 0 0 0 0 0 0 0 0 0 0 0 0 0 0 0 0	10 1 0 0 1 1 0 0 0 1 0 0	0 0 0 0 0 0 0 0	3.0 SK 0.0 INAC INAC 0.0 INAC 0.0 0.0 0.0 0.0 0.0 0.0 0.0	QH  0  0  TIVE TIVE  0  TIVE  0  0  0  0	0 0 0 0 0 0 0 0 0	FR 0 0 0 0 0 0 0 0 0 0 0 0 0 0 0 0 0 0 0	0 0 0 0 0 0 0 0 0	PD 0 0 0 0 1 1 0 0 0 0 0 0 0 0 0 0 0 0 0
<b>2016</b> 9/11 9/18 9/25 10/2 10/9 10/16 10/23 10/30 11/6 11/20 11/24	IND DET at DEN SD at JAX CHI at HOU at TEN KC at GB TEN PITT at NYJ HOU	1 1 0 0 0 0 0 0 0	A 0 0 0 0 0 0 0 0 0 1 0 0 0 0 0 0 0 0 0	10 T 0 0 1 1 0 0 0 1 0 0	0 TFL 0 0	3.0 SK 0.0 0.0 INAC INAC 1.0 0.0 0.0 0.0 0.0 0.0	QH	0 0 0 0 0 0 0 0	FR 0 0 0 0 0 0 0 0 0 0 0 0 0 0 0 0 0 0 0	0 0 0 0 0 0 0 0 0	PD 0 0 0 1 1 1 0 0 0 0 0 0 0 0

2017	CLE	U	A	T	TFL	SK	QH	FF	FR	INT	PD
9/10	PIT					INAC	TIVE				
9/17	at BAL		INACTIVE								
9/24	at IND		INACTIVE								
10/1	CIN	0	0	0	0	0.0	0	0	0	0	0
10/8	NYJ					INAC	TIVE				
10/15	at HOU					INAC	TIVE				
10/22	TEN					INAC	TIVE				
10/29	MIN	1	0	1	0	0.0	0	0	0	0	0
11/12	at DET					INAC	TIVE				
11/19	JAX					INAC	TIVE				
11/26	at CIN					INAC	TIVE				
12/3	at LAC					INAC	TIVE				
12/10	GB	0	0	0	0	0.0	0	0	0	0	0
12/17	BAL					PRACTIC	E SQUAD				
12/24	at CHI					PRACTIC	E SQUAD				
12/31	at PITT					PRACTIC	E SQUAD				
GP/GS: 3	/0	8	2	10	0	3.0	0	0	0	0	0

2018	LAC/PHI	U	A	T	TFL	SK	ÓН	FF	FR	INT	PD	
9/10	PIT					INAC	TIVE					
9/17	at BAL					INAC	TIVE					
9/24	at IND			INACTIVE								
10/1	CIN			INACTIVE								
				WAIVED BY LAC (10/6): CLAIMED OFF WAIVERS BY PHI (10/8)								
			WAIVED BY EAGLES (10/10)									
				SIGNED BY EAGLES (11/7)								
11/11	DAL	0	0	0	0	0.0	0	0	0	0	0	
11/18	NOR	2	1	3	0	0.0	0	0	0	0	0	
				WAIVED	BY PHI (11/	20); CLAIME	D OFF WA	IVERS BY L	AC (11/21)			
11/25	ARI	0	2	2	0	0.0	0	0	0	0	0	
12/2	at PITT	0	0	0	0	0.0	0	0	0	0	0	
12/9	CIN	0	0	0	0	0.0	0	0	0	0	0	
12/13	at KC	0	0	0	0	0.0	0	0	0	0	0	
12/22	BAL					INAC	TIVE					
12/30	at DEN			INACTIVE								
GP/GS:	6/0	2	1	5	0	0.0	0	0	0	0	0	

2019	Was/lac/nor	U	A	T	TFL	SK	QН	FF	FR	INT	PD	
						NOT ON NF	L ROSTER					
9/15	DAL					DID NOT	PLAY					
9/23	CHI		INCATIVE									
				RELEASED BY WASHINGTON (9/24)								
				SIGNED BY CHARGERS (10/17)								
10/20	at TEN	0	1	1	0	0.0	0	0	0	0	0	
10/27	at CHI	0	0	0	0	0.0	0	0	0	0	0	
11/3	GB	0	1	1	0	0.0	0	0	0	0	0	
11/7	at OAK					DID NOT	PLAY					
11/18	KC					INACT	TIVE					
					WAI	VED BY CHA	RGERS (11,	/30)				
						NOT ON NF	L ROSTER					
					SI	GNED BY SA	INTS (12/1	1)				
					WA	AIVED BY SA	AINTS (12/1	6)				
						NOT ON NF	L ROSTER					
			NOT ON NFL ROSTER									
GP/GS:	3/0	0	2	2	0	0.0	0	0	0	0	0	

2020	PHI	U	A	Т	TFL	SK	QH	FF	FR	INT	PD
9/13	at WAS	0	1	1	0	0.5	0	0	0	0	0
9/20	LAR				EAGLES PRACTICE SQUAD						
9/27	CIN				E.	AGLES PRA	CTICE SQUA	\D			
10/4	at SF				E	AGLES PRA	CTICE SQUA	VD.			
10/11	at PITT				E	AGLES PRA	CTICE SQUA	۸D			
10/18	BAL				E	AGLES PRA	CTICE SQUA	AD.			
10/22	NYG	0	0	0	0	0.0	0	0	0	0	0
11/1	DAL				E	AGLES PRA	CTICE SQUA	AD.			
11/15	at NYG	1	1	2	0	0.0	0	0	0	0	0
11/22	at CLE	0	2	2	0	0.0	0	0	0	0	0
11/30	SEA	0	0	0	0	0.0	0	0	0	0	0
12/6	at GB				E	AGLES PRA	CTICE SQUA	\D			
12/13	NOR				E	AGLES PRA	CTICE SQUA	۸D			
12/20	at ARI				E.	AGLES PRA	CTICE SQUA	AD.			
12/27	at DAL	2	1	3	0	0.0	0	0	0	0	0
1/3/21	WAS	2	0	2	0	0.0	0	0	0	0	0
GP/GS: 4	1/4	5	4	9	0	0.5	0	0	0	0	0

2021	PHI/MIN	U	A	T	TFL	SK	QH	FF	FR	INT	PD
9/12	at CIN				EA	GLES RESE	RVE/COVID	)-19			
9/19	at ARZ				RELE	EASED FROM	M EAGLES (	(9/13)			
9/26	SEA		NOT ON NFL ROSTER								
10/3	CLE		NOT ON NFL ROSTER								
10/10	DET					NOT ON NE	L ROSTER				
10/17	at CAR					NOT ON NE	L ROSTER				
10/31	DAL					NOT ON NE	L ROSTER				
11/7	at BAL				SIGNED TO	VIKINGS PI	RACTICE SO	QUAD (11/8)			
11/14	at LAC					PRACTIC	E SQUAD				
11/21	GB					PRACTIC	E SQUAD				
11/28	at SF					PRACTIC	E SQUAD				
12/5	at DET					PRACTIC	E SQUAD				
12/9	PIT					PRACTIC	E SQUAD				
12/20	at CHI					PRACTIC	E SQUAD				
12/26	LAR					PRACTIC	E SQUAD				
1/2	at GB	0	0	0	0	0.0	0	0	0	0	0
1/9	CHI	0	1	1	0	0.0	1	0	0	0	1
GP/GS: 2	/0	0	1	1	0	0.0	1	0	0	0	1



# JOSH METELLUS



POSITION: Safety
HEIGHT/WEIGHT: 5-11/207

DOB: 1-21-98

DOB: 1-21-98 NF
HOMETOWN: Pembroke Pines, Florida VII

COLLEGE: Michigan
ACQUIRED: D6b (#205) 2020

ALQUIRED: D60 (#20

NFL SEASON: 3
VIKINGS SEASON: 3

 2021 GP/GS
 Career GP/GS
 Playoffs GP/GS

 16/0
 31/0
 0/0

### OFF THE FIELD

- · Graduated with a bachelor's degree in sport management.
- · Had a son, Joshua Syx Metellus, with his wife Haley in spring 2021.

#### **TRANSACTIONS**

 Selected in the 6th round (#205 overall) of the 2020 NFL Draft, the 4th of 5 DBs drafted by the Vikings and the 9th of 10 players drafted from Michigan in 2020, 2nd only to LSU's 14.

### **CAREER NOTES**

- · Named Vikings 2020 Special Teams Player of the Year as part of annual Minnesota Football Honors program.
- Was elevated from practice squad to 53-man roster and played in 1st career game at Indianapolis (9/20/20).
- Three-time All-Big Ten honoree (2017-19) and was tabbed a 1st-Team All-Big Ten selection by The Associated Press in 2018.
- · Played in 1st career game at Indianapolis (9/20/20).
- High school and college teammate Devin Bush Jr. was a 1st-round selection by the Steelers in 2019.

#### 2021 - Minnesota Vikings

- · Appeared in 16 games. Had career highs in total tackles with six, including four solo (career-high) and one pass defensed.
- Played in his 30th career game (1/2).
- · Recorded his first defensive tackle of the season and of his career. He also had one special teams tackle (11/28).
- Activated from Reserve/COVID-19 prior to Game 12.
- · Placed on Reserve/COVID-19 prior to Game 11.
- · Appeared on special teams in Weeks 1 9.

#### 2020 - Minnesota Vikings

- Played in final 15 games of season.
- Had 2nd straight game with FR vs. Dallas (11/22).
- Recovered fumble on punt coverage at Chicago (11/16), a win on Monday Night Football.
- Led team with 4 special teams stops vs. Detroit (11/8)
- · Played on defense at Green Bay (11/1).
- · Played at Houston (10/4) and had 2 tackles on coverage units.
- · Played on special teams vs. Tennessee (9/27).
- Played in 1st career game at Indianapois (9/20). Moving from practice squad to 53-man roster days before game.
- Released in final roster cuts following training camp but returned on practice squad where he spent the season-opening week and game vs. Green Bay (9/13).

### College - Michigan

- · Started all 13 games as a senior, 12 as a junior, 13 as a sophomore and 1 as a true freshman in 2016.
- Notched career-high 74 tackles in 2019 and 3 INT in 2018.
- Had team-high 11 tackles vs. Alabama in the 2020 Citrus Bowl.
- Michigan went 10-3 in 2016 and 2018, 9-4 in 2019 and 8-5 in 2017. Went to Orange Bowl vs. Florida State ('16), Outback vs. South Carolina ('17), Peach vs. Florida ('18) and Citrus ('19).
- Part of the Pro Football Focus College Big Ten Defensive Team of the Week for his games against Middle Tennessee State, Army, Notre Dame and Michigan State in 2019.
- Returned a 73-yard INT for TD against SMU in 2018.

#### Prep - Flanagan

- Attended Flanagan High in Pembroke Pines, FL, in greater Miami and was coached by Devin Bush Sr.
- Helped Flanagan to Class 8A state title in 2015, part of a turnaround under coach Bush, a former Super Bowl winner, who led Flanagan
  from a team that had never made the state playoffs to the state semi's in 2014 and the title in 2015.
- A 4-star prospect and rated No. 21 safety in nation by ESPN.

METELLUS' REGULAR SEASON STATISTICS											
Year	GP/GS	Solo	Asst.	Total TKL	Sacks	INTs	PBU	TFL	QВН	FF/FR	ST TKL
2020 (Min	15/0	0	0	0	0.0	0	0	0	0	0/2	9
2021 (Min)	16/0	4	2	6	0.0	0	1	0	0	0/0	6
Totals	31/0	4	3	7	0.0	0	1	0	0	0/2	15

### SINGLE-GAME CAREER HIGHS (\* - playoffs)

Tackles 6vs. Chicago, 1/9/22	Fumble Recovery12x, last vs. Dallas, 11/22/20
Spec Teams Tkls	Passes Defensed 1
Intercentions N/A	

			METE	LLUS'	GAME-E	BY-GAM	E (*STA	RTS)				
2020	MIN	U	A	T	TFL	SK	QH	FF	FR	INT	PD	
9/13	GB		PRACTICE SQUAD									
9/20	@ IND	0	0	0	0	0.0	0	0	0	0	0	
9/27	TEN	0	0	0	0	0.0	0	0	0	0	0	
10/4	@ HOU	0	0	0	0	0.0	0	0	0	0	0	
10/11	@ SEA	0	0	0	0	0.0	0	0	0	0	0	
10/18	ATL	0	0	0	0	0.0	0	0	0	0	0	
11/1	@ GB	0	0	0	0	0.0	0	0	0	0	0	
11/8	DET	0	0	0	0	0.0	0	0	0	0	0	
11/16	@ CHI	0	0	0	0	0.0	0	0	1	0	0	
11/22	DAL	0	0	0	0	0.0	0	0	1	0	0	
11/29	CAR	0	0	0	0	0.0	0	0	0	0	0	
12/6	JAX	0	0	0	0	0.0	0	0	0	0	0	
12/13	@ TB	0	0	0	0	0.0	0	0	0	0	0	
12/20	CHI	0	0	0	0	0.0	0	0	0	0	0	
12/25	@ NO	0	0	0	0	0.0	0	0	0	0	0	
1/3	@ DET	0	0	0	0	0.0	0	0	0	0	0	
GP/GS: 15/0 0 0 0 0 0.0 0 0 2 0								0				

2021	MIN	U	A	T	TFL	SK	QН	FF	FR	INT	PD
9/12	at CIN	0	0	0	0	0.0	0	0	0	0	0
9/19	at ARZ	0	0	0	0	0.0	0	0	0	0	0
9/26	SEA	0	0	0	0	0.0	0	0	0	0	0
10/3	CLE	0	0	0	0	0.0	0	0	0	0	0
10/10	DET	0	0	0	0	0.0	0	0	0	0	0
10/17	at CAR	0	0	0	0	0.0	0	0	0	0	0
10/31	DAL	0	0	0	0	0.0	0	0	0	0	0
11/7	at BAL	0	0	0	0	0.0	0	0	0	0	0
11/14	at LAC	0	0	0	0	0.0	0	0	0	0	0
11/21	GB					RESERVE	/COVID-19				
11/28	at SF	0	1	1	0	0.0	0	0	0	0	0
12/5	at DET	0	0	0	0	0.0	0	0	0	0	0
12/9	PIT	0	0	0	0	0.0	0	0	0	0	0
12/20	at CHI	0	0	0	0	0.0	0	0	0	0	0
12/26	LAR	0	0	0	0	0.0	0	0	0	0	0
1/2	at GB	0	0	0	0	0.0	0	0	0	0	0
1/9	CHI	4	2	6	0	0.0	0	0	0	0	1
GP/GS: 1	16/0	4	3	7	0	0.0	0	0	0	0	1

# MN FOOTBALL HONORS

Following the 2020 season, five current Vikings players were honored for their contributions on and off the field at the 14th Annual Minnesota Football Honors.

### 2021 MN FOOTBALL HONORS AWARD WINNERS

PLAYER	
Dalvin Cook	Vikings Offensive Player of the Year
Harrison Smith	
Josh Metellus	Vikings Special Teams Player of the Year
Justin Jefferson	Vikings Rookie of the Year
	Vikings Community Man of the Year

# **ANDRE MINTZE**



POSITION: Outside Linebacker COLLEGE: Vanderbilt
HEIGHT/WEIGHT: 6-3/249 ACQUIRED: FA '22
DOB: 9-10-98 NFL SEASON: 2

HOMETOWN: Philadelphia, Pennsylvania VIKINGS SEASON: 1

 2021 GP/GS
 Career GP/GS
 Playoffs GP/GS

 6/0-DEN
 6/0 (6/0-DEN)
 0/0

### **OFF THE FIELD**

- Prepped at Imhotep Institute Charter High School in Philadelphia, where he as a two-year defensive starter.
- Named to the SEC Academic Honor Roll and SEC Community Service Team during his final season

#### TRANSACTIONS

- · Signed to Denver as an undrafted free agent 5/14/21.
- · Signed with the Minnesota Vikings on 6/13/22.

### **CAREER NOTES**

### 2021 - Denver Broncos

· Appeared in six games and tallied four tackles.

#### College - Vanderbilt

- · Played in 43 games (18 starts) during his career with the Commodores
- · Posted 75 tackles (44 solo), 8.5 sacks, three forced fumbles, one pass breakup and one fumble recovery during his career.
- · Played all nine games (8 starts) in 2020, collecting 21 tackles (11 solo), four sacks, one pass breakup, two forced fumbles and one fumble recovery.
- Named to the SEC Academic Honor Roll and SEC Community Service Team during his final season.
- Saw action in 12 games (9 starts) in 2019, totaling career bests in tackles (40) and sacks (4.5) while adding one forced fumble.
- Vanderbilt Athletics Godfrey Dillard Courage Award recipient and was nominated for the Jason Witten Collegiate Man of the Year award.

MINTZE'S REGULAR SEASON STATISTICS

#### Prep - Imhotep Institute Charter High School

- A two-year defensive starter that led his team to a 15-0 record and a PIAA 3A state championship as a senior.
- · Tallied 53 tackles, 14 sacks and 23 tackles for loss during his final high school campaign.
- · Selected to the all- state and all-metro teams in 2015.
- · Earned second team all-SEC honors from both The Associated Press and Phil Steele in 2017.

Year		GP/GS	Solo	Asst.	Total TKL	Sacks	INTs	PBU	TFL	QBH	FF/FR
2021 (Der	1)	6/0	2	2	4	0.0	0	0	0	0	0/0
Totals		6/0	2	2	4	0.0	0	0	0	0	0/0
			MIN	TZE'S (	SAME-BY	-GAME	(*STA	RTS)			
2020	PHI	U	A	T	TFL	SK	QН	FF	FR	INT	PD
9/12	@ NYG	0	1	1	0	0.5	0	0	0	0	0
9/19	@ JAX	0	0	0	0	0.0	0	0	0	0	0
9/26	NYJ	1	0	1	0	0.0	0	0	0	0	0
10/3	BAL			INACTIVE							
10/10	@ PIT	0	0	0	0	0.0	0	0	0	0	0
10/17	LV	0	0	0	0	0.0	0	0	0	0	0
10/21	@ CLE			INACTIVE							
10/31	WAS					INAC	TIVE				
11/7	@ DAL					INAC	TIVE				
11/14	PHI					INAC	TIVE				
11/28	LAC					INAC	TIVE				
12/5	at KC					INAC	TIVE				
12/12	DET					INAC	TIVE				
12/19	CIN					INAC	TIVE				
12/26	@ LV					INAC	TIVE				
1/2	@ LAC	1	1	2	0	0.0	0	0	0	0	0
1/8	KC					INAC	TIVE				
GP/GS: 4	/4	2	2	4	0	0.	0	0	0	0	0

### **MYRON MITCHELL**



POSITION: Wide Receiver HEIGHT/WEIGHT: 6-1/185

DOB: 6-17-98

HOMETOWN: Jasper, Alabama

**COLLEGE: UAB** ACOUIRED: UDFA 2021

NFL SEASON: 1 VIKINGS SEASON: 1

2021 GP/GS Career GP/GS Plavoffs GP/GS 1/0

### OFF THE FIELD

Attended Butler Community College in Kansas before transferring to UAB.

### **TRANSACTIONS**

Joined the team as an undrafted free agent in 2021 and signed to the team's practice squad after being waived during final cuts.

### CAREER NOTES

- Elevated from the practice squad to the active roster via COVID-19 replacement and saw action in his first NFL game against Chicago
- Earned Honorable Mention All-Conference USA as a junior and senior, garnering honors as a WR and KR in 2020.

#### 2021 - Minnesota Vikings

- Elevated from the practice squad to the active roster via COVID-19 replacement and saw action in his first NFL game against Chicago (12/20)
- Signed to the practice squad after final cuts.

#### College - UAB/Butler Community College

- Transferred to UAB in 2018 after spending 2016-17 at Butler Community College in Kansas.
- Earned Honorable Mention All-Conference USA as a junior and senior, garnering honors as a WR and KR in 2020.
- Helped UAB win Conference USA title in COVID shortened 2020 season with win over Marshall on their home field in the title game, ending the season with a 6-3 mark.
- UAB was slated to face South Carolina in the 2020 Gasparilla Bowl but the game was canceled
- Blazers went 9-5 in 2019, falling to Florida Atlantic in C-USA championship game and lost New Orleans Bowl to Appalachian State.
- As a junior in 2019, scored 4 receiving TDs and 1 on a 98-yard KOR vs. Alabama State in season opener, his 1st game for UAB.
- Helped Butler rank as high as #7 nationally in 2017, going 8-3 that season and 7-5 in 2016.

### Prep - Jasper

- Averaged over 16 yards per catch as a senior at Jasper High School (Alabama), with 11 TDs to rank as the #49 player in the state by MaxPreps.
- Played for Jasper High Vikings, the same mascot as in the NFL.

	MITCHELL'S REGULAR SEASON STATISTICS											
	RECEIVING RUSHING											
Year	GP/GS	No.	Yds.	Avg.	Lg.	TD	Att.	Yds.	Avg.	Lg.	TD	ST TKL
2021 (Min)	1/0	0	0	0.0	0	0	0	0	0.0	0	0	0
Total	1/0	0	0	0.0	0	0	0	0	0.0	0	0	0

ReceptionsN/A	RushesN/A
Receiving YardsN/A	Rushing YardsN/A
Long ReceptionN/A	Long RushN/A
Tavalida varia	



#### MITCHELL'S GAME-BY-GAME (\*STARTS) RUSHING RECEIVING 2021 MIN TD Avg. Lg. 9/12 at CIN PRACTICE SQUAD 9/19 at ARZ PRACTICE SQUAD 9/26 SEA PRACTICE SQUAD CLE 10/3 PRACTICE SQUAD DET 10/10 PRACTICE SQUAD at CAR PRACTICE SQUAD 10/17 DAL PRACTICE SQUAD 10/31 PRACTICE SQUAD at BAL 11/7 11/14 at LAC PRACTICE SQUAD 11/21 GB PRACTICE SQUAD at SF PRACTICE SQUAD 11/28 at DET 12/5 PRACTICE SQUAD 12/9 PIT PRACTICE SQUAD at CHI 12/20 0.0 0 0 0.0 12/26 LAR PRACTICE SQUAD 1/2 at GB PRACTICE SOUAD 1/9 CHI PRACTICE SQUAD GP/GS: 1/0

## **RECEIVING PRAISE**

Vikings Hall of Famers Cris Carter and Randy Moss both left their marks on the NFL record books during their storied careers. Each ranks among the all-time leaders in TD catches, receptions and yards. Their place among the elite pass catchers of all time paved their way to immortality in Canton.

NFL CAREER RECEIVING 1	OUCHDOW
PLAYER	TDs
Jerry Rice, WR	197
Randy Moss, WR	156
Terrell Owens, WR	153
Cris Carter, WR	130
Marvin Harrison, WR	128

NFL CAREER RECEPTIONS	
PLAYERCA	TCHES
Jerry Rice, WR	1,549
Larry Fitzgerald, WR	1,432
Tony Gonzalez, TE	1,325
Jason Witten, TE	1,228
Marvin Harrison, WR	1,102
Cric Carton M/D	1 101

NFL CAREER RECEIVING	YARDS
PLAYER	YARDS
Jerry Rice, WR	22,895
Larry Fitzgerald, WR	17,492
Terrell Owens, WR	15,934
Randy Moss, WR	15,292
Isaac Bruce, WR	15,208



## **KELLEN MOND**





POSITION: Quarterback HEIGHT/WEIGHT: 6-3/212

DOB: 6-22-99

HOMETOWN: San Antonio, Texas

COLLEGE: Texas A&M ACQUIRED: D3a (#66) 2021

NFL SEASON: 2 VIKINGS SEASON: 2

2021 GP/GS Career GP/GS Plavoffs GP/GS 1/0

## OFF THE FIELD

- Father, Kevin, served eight years in the U.S. Army and has several other family members who have served in the U.S. military.
- Very active in his hometown community volunteering at The Salvation Army, the Boys & Girls Club of San Antonio and the San Antonio Food Bank.
- Works with the Family Service Association and the Children's Hunger Relief Fund by adopting families during the holidays and providing meals and toys for needy families in San Antonio.
- Graduated in December of 2020 with a bachelor's degree in sports management.

### TRANSACTIONS

Drafted in the third round (66th overall) of 2021 NFL Draft by the Vikings.

#### CAREER NOTES

- The third-highest drafted QB in Texas A&M history, behind first-rounders Ryan Tannehill (#8, 2012) and Johnny Manziel (#22, 2014).
- Fran Tarkenton (1961), is the only other QB drafted by the Vikings in the third round.
- Was the seventh OB drafted in 2021.
- Finished his Texas A&M career as the school's all-time leader in total offense (11,269), passing yards (9,661), passing TDs (71), completions (801) and passing attempts (1,358).
- Has a program-best 3-0 record as a starting QB in bowl games in his career.
- Earned Reese's Senior Bowl MVP award, leading the National team (coached by the Miami Dolphins staff) to a 27-24 win after throwing for 173 yards, two TDs and 0 INTs on 13-of-25 passing.

#### 2021 - Minnesota Vikings

- Made his NFL debut at Green Bay (1/2).
- Active for Week 16 but did not play.
- Inactive for Weeks 1-14.

#### College - Texas A&M

- Appeared in the most career plays in SEC history, playing 1,796 career snaps in his four-year career, edging Kentucky QB Jared Lorenzen's 1.793 career total.
- One of three SEC players ever to throw for more than 9,000 yards and rush for more than 1,500 (Tim Tebow and Dak Prescott).
- Passed Peyton Manning for seventh all-time in career total offense in the SEC with 11,269 yards.
- Set a career high in passer rating vs. Arkansas (10/31/20) as a senior, finishing with a 202.8 rating after going 21-of-26 (80.8%) for 260 yards and three TDs.
- Threw for a career-best 430 passing yards vs. No. 2 Clemson (9/8/18), a 28-26 loss in which he went 23-of-40 passing (57.5%) with three TDs and 0 INTs, totaling a 172.6 passer rating.
- Completed 23 passes for 287 yards and six TDs, rushing for 80 yards and one TD on the ground vs. No. 7 LSU (11/25/18) in a 74-72 70T win (tied NCAA record for most OTs in an FBS game), throwing the game-winning 2-point conversion in the final OT.
- Paced the Aggie's offense with 232 passing yards and added 11 rushes for 49 yards and a TD on the ground in the Orange Bowl win over North Carolina as a senior.
- Threw for 95 yards and a TD, while tallying 117 yards on the ground and scoring a TD of his own in the Texas Bowl win over Oklahoma State and was named the Academy Sports & Outdoors Texas Bowl MVP following the 2019 season.
- Earned the Most Improved, Offensive MVP and Top Conditioned Athlete Awards in 2018 and the Offensive MVP and Offensive Top Conditioned Athlete Award after the 2019 season.
- Completed 14 of 26 passes (53.8%) for 140 yards, with a TD and an INT while rushing five times for 85 yards and a score in a 52-13 win over N.C. State in the Gator Bowl as a sophomore.

#### Prep - Reagan/IMG Academy

- Highly touted recruit rated the nation's top dual-threat QB by Rivals as a senior.
- An Under Armour All-American and set the IMG Academy (Bradenton) Florida season records for passing TDs and rushing TDs as a senior in 2016.
- Passed for 1,936 yards and 20 TDs and rushed for 775 yards and 18 scores as a senior at IMG.
- Lettered as a sophomore and junior at Reagan High School in San Antonio before transferring to IMG.
- Was the District 26-6A Offensive MVP as a junior after passing for 1,991 yards and 26 TDs on 137-of-243 passing, while also rushing for nearly 900 yards.
- Earned Second-Team All-District honors as a sophomore.
- Grew up participating in AAU track & field and basketball.
- Ran at the 2015 Texas State Championship as a sophomore, his last year running track before transferring to IMG.

			M	OND'S	REGU	LAR S	EASON	I STA	TISTICS	5				
	PASSING RUSHING													
Year	GP/GS	Att	Comp	Pct	Yds	TD	INT	Lg	Sk/Yds	Rtg	Rush	Yds	TD	
2021 (Min)	1/0	3	2	66.7%	5	0	0	6	0/0	70.1	0	0	0	
Total	1/0	3	2	66.7%	5	0	0	6	0/0	70.1	0	0	0	

SINGI F-G	ΔΜΕ ΓΔΡΕΙ	FR HIGHS (* .	- nlavoffs)

Attempts	3	at Green Bay, 1/2/22	Long Pass 6	at Green Bay, 1/2/22
Completions	2	at Green Bay, 1/2/22	2-Pt. Conversions	N/A
Passing Yards	5	at Green Bay, 1/2/22	Rushes	N/A
Passing TDs	0	at Green Bay, 1/2/22	Rush Yards	N/A
Interceptions	0	at Green Bay, 1/2/22	Rushing TDs	N/A
Passer Rtg. (min. 20)		N/A	Long Rush	N/A
Completion Dct (min	E)	N/A		

				MO	ND'S C	AME-	BY-G	AME (	*STAI	RTS)				
2021	MIN	Att.	Comp.	Yds.	Pct.	TD.	INT.	Lg.	Sk/Yds	. Rating	Rush	Yds	TD	Score
9/12	at CIN							INACTIV	E					
9/19	at ARZ							INACTIV	E					
9/26	SEA							INACTIV	E					
10/3	CLE							INACTIV	E					
10/10	DET							INACTIV	E					
10/17	at CAR							INACTIV	E					
10/31	DAL							INACTIV	E					
11/7	at BAL							INACTIV	E					
11/14	at LAC							INACTIV	E					
11/21	GB							INACTIV	E					
11/28	at SF							INACTIV	E					
12/5	at DET							INACTIV	E					
12/9	PIT							INACTIV	E					
12/20	at CHI							INACTIV	E					
12/26	LAR						DI	D NOT PI	LAY					
1/2/22	at GB	3	2	5	66.7	5	0	0	6	0/0	70.1	0	0	0
1/9/22	CHI						DI	D NOT PI	LAY					
GP/GS:	1/0	3	2	5	66.7	5	0	0	6	0/0	70.1	0	0	0

## **ALL-TIME AGGIES**

Vikings second-year QB Kellen Mond and Vikings Assistant QBs Coach Jerrod Johnson rank first and second, respectively, in the Texas A6M record books for passing attempts, completions, passing yards and passing touchdowns. Mond, whose career spanned 2017-20, appeared in 46 career games, while Johnson, who played from 2006-10, appeared in 37 contests in his career at College Station.





## **JOHNNY MUNDT**





POSITION: Tight End HEIGHT/WEIGHT: 6-4/233

**DOB:** 11-23-94

HOMETOWN: Modesto, California

**COLLEGE:** Oregon **ACQUIRED:** FA 2022

NFL SEASON: 5
VIKINGS SEASON: 1

 2021 GP/GS
 Career GP/GS
 Playoffs GP/GS

 6/0
 47/3 - LAR
 5/0

## **OFF THE FIELD**

- Applied Econ, Business & Society major while at Oregon.
- · Got married to his wife, Mariah, during the 2019 offseason.
- · Enjoys mountain biking, cooking, video games and occasionally plays guitar.
- Family farms walnuts.

### **TRANSACTIONS**

- Signed as an undrafted free agent by the Los Angeles Rams on 5/3/17
- Placed on PUP by the Rams on 7/27/17.
- · Activated from PUP on 8/15/17.
- Waived by the Rams on 9/3/17.
- Cut by the Rams on 9/4/17.
- Added to the Rams practice sqaud on 9/6/17.
- · Activated from the Rams practice sqaud on 11/11/17.
- Waived by the Rams on 11/21/17.
- Cut by the Rams on 11/22/17.
- Added to the Rams practice squad on 11/23/17.
- · Signed a Reserve/Future on 1/8/18 with the Rams.
- · Signed a one-year deal with the Rams on 4/17/20.
- Signed a one-year deal with the Rams on 3/19/21.
- Placed on Injured Reserve by the Rams on 10/19/21.
  Signed with the Minnesota Vikings on 3/18/22.

## **CAREER NOTES**

#### 2021 - Los Angeles Rams

- · Played in six games during the 2021 season and was placed on IR following Week 6.
- · Caught one pass in 2021, a nine-yard reception from QB Matthew Stafford.
- Played 81 snaps on special teams.

#### 2020 - Los Angeles Rams

- · Appeared in 16 regular-season games with one start at tight end.
- Hauled in four receptions for 53 yards, averaging 13.3 yards per reception.
- · Played 266 snaps on special teams.

### 2019 - Los Angeles Rams

- · Appeared in 13 games with two starts, making his first career start in Week 11 against the Chicago Bears.
- · Finished the season with four receptions for 26 yards.
- · Caught a career-high two passes for 15 yards in Week 15 against Dallas.

#### 2018 - Los Angeles Rams

- Appeared in 10 regular-season games and three postseason contests, including Super Bowl LIII.
- Hauled in his first career reception in Week 17 and also contributed on special teams...vs. San Francisco (12/30).
- · Saw action at tight end and on special teams and recorded his first career reception on a five-yard pass from QB Sean Mannion.

### 2017 - Los Angeles Rams

 Spent Weeks 1-9 on the Rams Practice Squad before being signed to the active roster for a Week 10 home win over Houston (11/12/17) and a Week 11 road loss to Minnesota (11/19/17).

## College - Oregon

- Earned Pac-12 All-Conference Honorable Mention and Dudley Randolph Clarke Memorial Award for the team's most improved player in 2016.
- Started the last six games of the season but saw action in eight games.
- Ended the season with 23 receptions for 334 yards and four touchdowns.
- Was on the John Mackey Award Watch List (Nation's Top Tight End) in 2015.
- Recipient of program's Len Casanova Award as the team's first-year player who exemplified the ideals and inspiration of the
  program's former head football coach and athletics director.

### **Prep - Central Catholic**

- Two-time first-team MaxPrep Division IV all-state tight end helped the Raiders to the IV state championship his senior year and a 14-2 mark
- Western Athletic League MVP was listed 10th among the nation's tight end prospects by ESPN.com.

			NUM	NDT'S F	REGUL	AR SEA	SON S	TATIS	TICS					
	RECEIVING RUSHING													
Year	GP/GS	No.	Yds.	Avg.	Lg.	TD	Att.	Yds.	Avg.	Lg.	TD	ST TKL		
2017 (LAR)	2/0	0	0	0.0	0	0	0	0	0.0	0	0	0		
2018 (LAR)	10/0	1	5	5.0	5	0	0	0	0.0	0	0	0		
2019 (LAR)	13/2	4	26	6.5	9	0	0	0	0.0	0	0	3		
2020 (LAR)	16/1	4	53	13.3	34	0	0	0	0.0	0	0	3		
2021 (LAR)	6/0	1	9	9.0	9	0	0	0	0.0	0	0	1		
Total	47/3	10	93	9.3	34	0	0	0	0.0	0	0	7		

			М	UNDT'S	S POST	SEAS	ON STA	ATISTIC	:5					
	RECEIVING RUSHING													
Year	GP/GS	No.	Yds.	Avg.	Lg.	TD	Att.	Yds.	Avg.	Lg.	TD	ST TKL		
2018 (LAR)	3/0	0	0	0.0	0	0	0	0	0.0	0	0	1		
2020 (LAR)	2/0	0	0	0.0	0	0	0	0	0.0	0	0	1		
Total	5/0	0	0	0.0	0	0	0	0	0.0	0	0	2		

<b>Receptions</b>	<b>Receiving Long</b>
Receiving Yards	Touchdowns

				MUND	''S G <i>A</i>	ME-BY-	GAME				
				RECEIVING					RUSHING		
017	LAR	No.	Yds.	Avg.	Lg.	TD	No.	Yds.	Avg.	Lg.	TD
/19	IND					PRACTIC	E SQUAD				
/17	WAS					PRACTIC	E SQUAD				
9/21	@ SF					PRACTIC	E SQUAD				
0/1	@ DAL					PRACTIC	E SQUAD				
0/8	SEA					PRACTIC	E SQUAD				
0/15	@ JAX					PRACTIC	E SQUAD				
0/22	ARI					PRACTIC	E SQUAD				
1/5	@ NYG					PRACTIC	E SQUAD				
1/12	HOU	0	0	0.0	0	0	0	0	0.0	0	0
1/19	@ MIN	0	0	0.0	0	0	0	0	0.0	0	0
1/26	NO					PRACTIC	E SQUAD				
2/3	@ ARI					PRACTIC	E SQUAD				
2/10	PHI					PRACTIC	E SQUAD				
2/17	@ SEA					PRACTIC	E SQUAD				
2/24	@ TEN					PRACTIC	E SQUAD				
12/31	SF					PRACTIC	E SQUAD				
GP/GS:	2/0	0	0	0.0	0	0	0	0	0.0	0	0
				DESERVING.					DUCUNG		
040	LAR	No.	Yds.	RECEIVING	1-	TD	No.	Yds.	RUSHING	1-	TD
2 <b>018</b> 9/10	@ OAK	NO.	0	Avg. 0.0	Lg. O	0 0	NO.	0	Avg. 0.0	<b>Lg.</b> 0	0
9/10	ARI	0	0	0.0	0	0	0	0	0.0	0	0
	LAC	0	0	0.0	0	0	0	0	0.0	0	0
9/23					-		-	-		0	
3/27	MIN	0	0	0.0	0	0	0	0	0.0	-	0
0/7	@ SEA	0	0	0.0	0	0	0	0	0.0	0	0
0/14	@ DEN	0	0	0.0	0	0	0	0	0.0	0	0
0/21	@ SF	0	0	0.0	0	0	0	0	0.0	0	0
0/28	GB					INAC					
1/4	@ NO					INAC					
1/11	SEA					INAC					
1/19	KC					INAC					
2/2	@ DET					INAC					
2/9	@ CHI					INAC					
2/16	PHI	0	0	0.0	0	0	0	0	0.0	0	0
2/23	@ ARI	0	0	0.0	0	0	0	0	0.0	0	0
2/30	SF	1	5	5.0	5	0	0	0	0.0	0	0
iP/GS:	10/0	1	5	5.0	5	0	0	0	0.0	0	0
018 PL	AYOFFS			RECEIVING					RUSHING		
		No.	Yds.	Avg.	Lg.	TD	No.	Yds.	Avg.	Lg.	TD
/12/19	DAL	0	0	0.0	0	0	0	0	0.0	0	0
/20/19	@ NO	0	0	0.0	0	0	0	0	0.0	0	0
2/3/19	NE	0	0	0.0	0	0	0	0	0.0	0	0
	3/0	0	0	0.0	0	0	0	0	0.0	0	0

				RECEIVING					RUSHING		
2019	LAR	No.	Yds.	Avg.	Lg.	TD	No.	Yds.	Avg.	Lg.	TD
9/8	@ CAR					INAC	TIVE				
9/15	NO					INAC	TIVE				
9/22	@ CLE	0	0	0.0	0	0	0	0	0.0	0	0
9/29	TB					INAC	TIVE				
10/3	@ SEA	0	0	0.0	0	0	0	0	0.0	0	0
10/13	SF	0	0	0.0	0	0	0	0	0.0	0	0
10/20	@ ATL	0	0	0.0	0	0	0	0	0.0	0	0
10/27	CIN	0	0	0.0	0	0	0	0	0.0	0	0
11/10	@ PIT	1	9	9.0	9	0	0	0	0.0	0	0
11/17	CHI*	0	0	0.0	0	0	0	0	0.0	0	0
11/25	BAL	0	0	0.0	0	0	0	0	0.0	0	0
12/1	@ ARI	0	0	0.0	0	0	0	0	0.0	0	0
12/8	SEA*	0	0	0.0	0	0	0	0	0.0	0	0
12/15	@ DAL	2	15	7.5	9	0	0	0	0.0	0	0
12/21	@ SF	0	0	0.0	0	0	0	0	0.0	0	0
12/29	ARI	1	2	2.0	2	0	0	0	0.0	0	0
GP/GS: 1	13/2	4	26	6.5	9	0	0	0	0.0	0	0

				RECEIVING					RUSHING		
2020	LAR	No.	Yds.	Avg.	Lg.	TD	No.	Yds.	Avg.	Lg.	TD
9/8	@ CAR	0	0	0.0	0	0	0	0	0.0	0	0
9/15	NO	0	0	0.0	0	0	0	0	0.0	0	0
9/22	@ CLE	0	0	0.0	0	0	0	0	0.0	0	0
9/29	TB	1	5	5.0	5	0	0	0	0.0	0	0
10/3	@ SEA	0	0	0.0	0	0	0	0	0.0	0	0
10/13	SF	0	0	0.0	0	0	0	0	0.0	0	0
10/20	@ ATL	0	0	0.0	0	0	0	0	0.0	0	0
10/27	CIN	0	0	0.0	0	0	0	0	0.0	0	0
11/10	@ PIT	0	0	0.0	0	0	0	0	0.0	0	0
11/17	CHI*	3	48	16.0	34	0	0	0	0.0	0	0
11/25	BAL	0	0	0.0	0	0	0	0	0.0	0	0
12/1	@ ARI	0	0	0.0	0	0	0	0	0.0	0	0
12/8	SEA	0	0	0.0	0	0	0	0	0.0	0	0
12/15	@ DAL	0	0	0.0	0	0	0	0	0.0	0	0
12/21	@ SF	0	0	0.0	0	0	0	0	0.0	0	0
12/29	ARI	0	0	0.0	0	0	0	0	0.0	0	0
GP/GS: 1	14/0	4	53	13.25	34	0	0	0	0.0	0	0
2018 PL	AYOFFS			RECEIVING					RUSHING		

2018 PL	AYOFFS			RECEIVING			RUSHING					
		No.	Yds.	Avg.	Lg.	TD	No.	Yds.	Avg.	Lg.	TD	
1/9	DAL	0	0	0.0	0	0	0	0	0.0	0	0	
1/16	@ NO	0	0	0.0	0	0	0	0	0.0	0	0	
GP/GS:	3/0	0	0	0.0	0	0	0	0	0.0	0	0	

				RECEIVING					RUSHING		
2021	LAR	No.	Yds.	Avg.	Lg.	TD	No.	Yds.	Avg.	Lg.	TD
9/12	CHI	0	0	0.0	0	0	0	0	0.0	0	0
9/19	@ IND	0	0	0.0	0	0	0	0	0.0	0	0
9/26	TB	0	0	0.0	0	0	0	0	0.0	0	0
10/3	ARI	1	9	9.0	9	0	0	0	0.0	0	0
10/7	@ SEA	0	0	0.0	0	0	0	0	0.0	0	0
10/17	@ NYG	0	0	0.0	0	0	0	0	0.0	0	0
10/24	DET					INJURED	RESERVE				
10/31	@ H0U					INJURED	RESERVE				
11/7	TEN					INJURED	RESERVE				
11/15	@ SF					INJURED	RESERVE				
11/28	@ GB					INJURED	RESERVE				
12/5	JAX					INJURED	RESERVE				
12/13	@ ARI					INJURED	RESERVE				
12/21	SEA					INJURED	RESERVE				
12/26	@ MIN					INJURED	RESERVE				
1/2	@ BAL					INJURED	RESERVE				
1/9	SF					INJURED	RESERVE				
GP/GS: 6	5/0	1	9	9.0	9	0	0	0	0.0	0	0

## PARRY NICKERSON





**POSITION:** Cornerback **HEIGHT/WEIGHT:** 5-10/179

DOB: 10-11-94
HOMETOWN: New Orleans, Louisiana

COLLEGE: Tulane
ACQUIRED: FA '21
NFL SEASON: 5
VIKINGS SEASON: 2

**2021 GP/GS**4/0 **Career GP/GS**25/3 (4/0-MIN, 16/2-NYJ, 4/1-JAX, 1/0-GB)

Playoffs GP/GS

## OFF THE FIELD

- · Co-owner of E. Robert Art Gallery in New Orleans, featuring the art of Ernest Roberts.
- · Majored in public relations at Tulane.

## **TRANSACTIONS**

- A sixth-round pick (179th overall) by the New York Jets in the 2018 NFL Draft.
- Acquired via Trade by Seattle from the New York lets for a conditional 2021 seventh-round draft pick on 8/31/19.
- Waived by Seattle on 9/10/19.
- Cut by Seattle on 9/11/19/.
- · Added to Seattle's practice squad on 9/12/19.
- · Signed by Jacksonville on 10/17/19.
- Waived by Jacksonville on 10/21/19.
- Cut by Jacksonville on 10/22/19.
- Activated from Jacksonville's practice squad on 12/3/19.
- Placed on Reserve/COVID-19 by Jacksonville on 7/30/20.
- · Activated from Reserve/COVID by Detroit on 8/5/20.
- · Signed with Green Bay on 9/7/20.
- Placed on IR by Green Bay on 10/10/20.
- Signed by Minnesota on 5/17/21.
  Waived by Minnesota on 8/31/21.
- · Signed to Vikings practice squad at start of 2021 season.

### **CAREER NOTES**

- Drafted by NY Jets in the 6th round in 2018 (#179 overall) and played in every game, making 2 starts.
- Traded from NY Jets to Seattle on 8/31/19 late in training camp, signed to Seattle practice squad on 9/12/19. Waived by Seattle and signed to Jacksonville on 10/7/19.
- Joined Jaguars on 10/17/19 after release from Seattle on 10/7. Was inactive for 1st game with Jaguars at Cincinnati (10/20), waived
  on 10/21 and signed to Jags practice squad on 10/23 where he stayed until promoted to 53-man roster on 12/3.
- Played in final 4 games for Jacksonville in 2019 after being activated from Jaguars practice squad in December, starting season finale
  vs. Indianapolis (12/29/19).
- · Joined Vikings as a free agent on 5/18/21.

#### 2021 - Minnesota Vikings

- · Started the 2021 season on the practice squad.
- Elevated from the practice squad prior to Game 3 and saw action vs. Seattle (9/26).
- Elevated from the practice squad prior to Game 4 and saw action vs. Cleveland (10/4).
- Was activated as a COVID-19 replacement prior to Game 5 and saw action vs. Detroit (10/10).
- Was activated as a COVID-19 replacement prior to Week 18 vs. Chicago and notched one solo tackle (1/9).

## 2020 - Green Bay/Jacksonville

- Played in one game for Green Bay, seeing time on special teams at Tampa Bay (10/18) before going on IR on 10/20.
- · Spent four games inactive with Green Bay before playing in first game for Packers at Tampa Bay.
- Waived by Jaguars in roster cuts at the end of training camp and signed by Green Bay on 9/7.
- Spent training camp with Jacksonville, going on COVID-19 list on 7/30 and activated off list on 8/5.

#### 2019 - Jacksonville/Seattle/NY Jets

- Spent time with three clubs during the season. After he was traded to Seattle from the NY Jets, he spent time on the Seahawks
  practice squad before playing four games for Jacksonville.
- Traded from NY Jets to Seattle on 8/31, was released in final roster cuts by Seattle and signed to their practice squad on 9/12.
- Signed off Seattle practice squad by Jacksonville on 10/17, was inactive for game at Cincinnati (10/20) and waived on 10/21.
- Signed to Jaguars practice squad on 10/23 where he remained for six weeks before being promoted to 53-man roster on 12/3 and
  playing in the final four games of the season.
- Played first game for Jaguars vs. LA Chargers (12/8) and started season finale vs. Indianapolis (12/29), notching three tackles.

## 2018 - NY Jets

- Played in every game as a rookie for NY Jets, starting two.
- · Had career-best six tackles vs. Denver (10/7) and vs. Minnesota (10/21), all six vs. Denver were solo stops.
- · Started first career game vs. Indianapolis (10/14), a 42-34 win, and the following week vs. Minnesota (10/21).
- · Selected in sixth round (179th overall) by NY Jets.

#### College - Tulane

- · Started 46 of his 48 career games for Green Wave at CB, leaving second in INTs with 16 and third in PBUs with 31.
- · Earned First-Team All-American Athletic Conference honors by league coaches in 2017 as a senior, Second-Team by coaches in 2016 and honorable mention in 2014.
- · Had six INTs as a senior and as a redshirt freshman in 2015.
- · Semifinalist for Jim Thorpe Award as a senior.

#### Prep - West Jefferson

- Attended West Jefferson High in Harvey, Louisiana
- · Earned First-Team All-State as a senior and helped team to state playoffs each of his final three seasons.
- A three-star recruit by 247Sports and two-star by other outlets.
- · Standout in track and field.

	NICKERSON'S REGULAR SEASON STATISTICS										
Year	GP/GS	Solo	Asst.	Total TKL	Sacks	INTs	PBU	TFL	QBH	FF/FR	ST TKL
2018 (NyJ)	16/2	16	3	19	0.0	0	1	1	0	0/0	4
2019 (Jax)	4/1	2	1	3	0.0	0	0	0	0	0/0	2
2020 (GB)	1/0	0	0	0	0.0	0	0	0	0	0/0	0
2021 (Min)	4/0	1	0	1	0.0	0	0	0	0	0/0	0
Totals	25/3	23	5	28	0.0	0	1	1	0	0/0	6

<b>Tackles</b> 6 2x, last vs. Minnesota, 10/21/18	Fumble RecoveryN/A
<b>Spec Teams Tkls</b>	Fumble RecoveryN/A
Interceptions N/A	Passes Defensed1vs. Indianapolis, 10/14/18

NICKERSON'S GAME-BY-GAME (*STARTS)											
2018	NYJ	U	A	T	TFL	SK	QH	FF	FR	INT	PD
9/10	@ DET	1	0	1	0	0.0	0	0	0	0	0
9/16	MIA	0	0	0	0	0.0	0	0	0	0	0
9/20	@ CLE	0	2	2	0	0.0	0	0	0	0	0
9/30	@ JAX	0	0	0	0	0.0	0	0	0	0	0
10/7	DEN	6	0	6	0	0.0	0	0	0	0	0
10/14	IND*	4	0	4	0	0.0	0	0	0	0	1
10/21	MIN*	5	1	6	0	0.0	0	0	0	0	0
10/28	@ CHI	0	0	0	0	0.0	0	0	0	0	0
11/4	@ MIA	0	0	0	0	0.0	0	0	0	0	0
11/11	BUF	0	0	0	0	0.0	0	0	0	0	0
11/25	NE	0	0	0	0	0.0	0	0	0	0	0
12/2	@ TEN	0	0	0	0	0.0	0	0	0	0	0
12/9	@ BUF	0	0	0	0	0.0	0	0	0	0	0
12/15	HOU	0	0	0	0	0.0	0	0	0	0	0
12/23	GB	0	0	0	0	0.0	0	0	0	0	0
12/30	@ NE	0	0	0	0	0.0	0	0	0	0	0
GP/GS: 1	16/2	16	3	19	0	0.0	0	0	0	0	1

2019	JAX/SEA	U	A	Ţ	TFL	SK	QH	FF	FR	INT	PD
9/8	KC					NOT ON	ITEAM				
w/SEA											
9/15	@ PIT					PRACTIC	E SQUAD				
9/19	NO			PRACTICE SQUAD							
9/29	@ ARI		PRACTICE SQUAD								
10/3	LAR					PRACTIC	E SQUAD				
10/13	@ CLE					PRACTIC	E SQUAD				
w/JAX											
10/20	@ CIN					INAC	TIVE				
10/27	NYJ					PRACTIC	E SQUAD				
11/3	HOU					PRACTIC	E SQUAD				
11/17	@ IND					PRACTIC	E SQUAD				
11/24	@ TEN					PRACTIC	E SQUAD				
12/1	TB					PRACTIC	E SQUAD				
12/8	LAC	0	0	0	0	0.0	0	0	0	0	0
12/15	@ OAK	0	0	0	0	0.0	0	0	0	0	0
12/22	@ ATL	0	0	0	0	0.0	0	0	0	0	0
12/29	IND*	2	1	3	0	0.0	0	0	0	0	0
GP/GS: 4	/1	2	1	3	0	0.0	0	0	0	0	0

2020	GB	U	A	T	TFL	SK	QН	FF	FR	INT	PD
9/13	@ MIN					Inac	tive				
9/20	DET					Inac	tive				
9/27	@ NO					Inac	tive				
10/5	ATL					Inac	tive				
10/18	@ TB	0	0	0	0	0.0	0	0	0	0	0
10/25	@ HOU					Reserve	/Injured				
11/1	MIN					Reserve	/Injured				
11/5	@ SF					Reserve	/Injured				
11/15	JAX					Reserve	/Injured				
11/22	@ IND					Reserve	/Injured				
11/29	CHI					Reserve	/Injured				
12/6	PHI					Reserve	/Injured				
12/13	@ DET					Reserve	/Injured				
12/19	CAR					Reserve	/Injured				
12/27	TEN					Reserve	/Injured				
1/3/21	@ CHI			Reserve/Injured							
GP/GS: 1/	0	0	0	0	0	0.0	0	0	0	0	0

2021	MIN	U	Α	T	TFL	SK	QН	FF	FR	INT	PD
9/12	at CIN					PRACTIC	E SQUAD				
9/19	at ARZ					PRACTIC	E SQUAD				
9/26	SEA	0	0	0	0	0.0	0	0	0	0	0
10/3	CLE	0	0	0	0	0.0	0	0	0	0	0
10/10	DET	0	0	0	0	0.0	0	0	0	0	0
10/17	at CAR					PRACTIC	E SQUAD				
10/31	DAL					PRACTIC	E SQUAD				
11/7	at BAL					PRACTIC	E SQUAD				
11/14	at LAC					PRACTIC	E SQUAD				
11/21	GB					PRACTIC	E SQUAD				
11/28	at SF					PRACTIC	E SQUAD				
12/5	at DET					PRACTIC	E SQUAD				
12/9	PIT					PRACTIC	E SQUAD				
12/20	at CHI					PRACTIC	E SQUAD				
12/26	LAR					PRACTIC	E SQUAD				
1/2	at GB					PRACTIC	E SQUAD				
1/9	CHI	1	0	1	0	0.0	0	0	0	0	0
GP/GS: 3	/0	1	0	1	0	0.0	0	0	0	0	0



## KENE NWANGWU





POSITION: Running Back HEIGHT/WEIGHT: 6-1/210

DOB: 2-9-98

HOMETOWN: Frisco, Texas

COLLEGE: Iowa State ACQUIRED: D4a (#119) 2021

NFL SEASON: 2 VIKINGS SEASON: 2

2021 GP/GS Plavoffs GP/GS Career GP/GS 11/0 11/0 0/0

## OFF THE FIELD

- Name is pronounced ken-A WAHN-woo.
- Brother, Emeka, ran track at UT-Arlington.
- Majored in mechanical engineering.
- Named Co-Big 12 Scholar-Athlete of the Year for 2020 after earning Academic All-Big 12 on three occasions during his career.
- In 2022, he and his significant other welcomed their son, Kaylum.

### TRANSACTIONS

Drafted in the fourth round (119th overall) of the 2021 NFL Draft.

## **CAREER NOTES**

- Named Co-Big 12 Scholar-Athlete of the Year for 2020 after earning Academic All-Big 12 on 3 occasions during his career.
- Did not miss a game (38) over his final 3 seasons at Iowa State.
- Established himself as one of the top KO returners in the nation as a true freshman in 2016, averaging 26.4 yards per return.
- Part of 11-member Vikings 2021 Draft class, tied for the biggest in the NFL in 2021.
- NFC Special Teams Player of the Week Week 9 vs. Baltimore (2021)

#### 2021 - Minnesota Vikings

- Appeared in 11 games as a kick returner and on offense as a running back. Had 13 carries for 61 rushing yards. Led the NFL in kick return touchdowns with two. Became the fastest player in NFL history to record two kickoff return touchdowns, a stat dating back to 1970. Joined Steve Smith (Carolina), Randall Cobb (Green Bay), David Johnson (Arizona) and Darrick Vaughn (Atlanta) as the only players in the NFL since 2000 to score on one of their two first two kickoff returns.
- Activated from Reserve/Injured, designated for return ahead of Week 8 vs. Dallas.
- Played in his first NFL career game against Dallas (10/31).
- Recorded a 98-vard kick return for a touchdown at Baltimore (11/7).
- Completed a successful fake punt attempt 9 yards for a first down at Baltimore (11/7). The successful fake punt attempt marked the first successful attempt since Adam Thielen's 41-yard run at Green Bay in 2016.
- Returned another kick for a touchdown for 99 yards, becoming the first Vikings rookie since Cordarrelle Patterson (2013) and Percy Harvin (2009) to post two kickoff return touchdowns in their rookie seasons (11/21).
- Became the first player to have two 100-yard kick return games in a single season since Patterson in 2016 (11/28).
- Had the longest run of his career for 19 yards (12/20).

### College - Iowa State

- Ended lowa State tenure with school-record 2,470 career KO return yards, the third-best mark in Big 12 history.
- Capped final season with a 28.9-yard average on KO returns, the second-best mark in Cyclones history for a season.
- Ran for 774 career yards and four TDs.
- Named Second-Team All-Big 12 by conference coaches and was named Honorable Mention by league coaches in 2016 and 2020.
- Had career day rushing as a senior with 77 yards against West Virginia.
- Had one carry, a 49-yard TD vs. TCU as a senior, his career-long run.
- As a true freshman in 2016, had five KOR of 40+ yards, including a 97-yard TD vs. West Virginia, the third-longest in Cyclones history.

### Prep - Heritage

- Consensus three-star recruit by Rivals, ESPN, 247Sports at Heritage High in Frisco, TX.
- Named team MVP as a junior and senior and all-district choice, rushing for over 1,300 yards in each season.
- Won the Class 5A state title as a senior with a high jump of 6-10 and was runner-up as both a junior and sophomore at 6-8.

	NWANGWU'S REGULAR SEASON STATISTICS												
	RUSHING								RECEIVING				
Year	GP/GS	Att.	Yds.	Avg.	Lg.	TD	No.	Yds.	Avg.	Lg.	TD	ST TKL	
2021 (Min)	11/0	13	61	4.7	19	0	4	9	2.3	6	0	0	
Total	11/0	13	61	4.7	19	0	4	9	2.3	6	0	0	

	KICKOFF RETURNS							
Year	KOR	Yds.	Avg.	Lg.	TD			
2021 (Min)	18	579	32.2	99t	1			
Total	18	579	32.2	99t	1			

Rushing Attempts	5	vs. LA Rams, 12/26/21	Receptions2x, last vs. LA Rams, 12/26/21
Rushing Yards	33	at Chicago, 12/20/21	Long Reception6
Long Rush	19	at Chicago, 12/20/21	Receiving TDN/A
Rushing TD		N/A	Receiving Yards5vs. LA Rams, 12/26/21
ST Tackles		N/A	KO Returns4
Long KO Deturns	gg	at San Francisco 11/28/21	

NWANGWU'S TOUCHDOWNS	
GAME	PLAY
at Baltimore, 11/7/21	1 return
at San Francisco, 11/28/21	1 return
at Baltimore, 11/7/21at San Francisco, 11/28/21	2 (kick return)

	NWANGWU'S GAME-BY-GAME												
				RUSHING					RECEIVING				
2021	MIN	Att.	Yards	Avg.	Long	TD	No.	Yards	Avg.	Long	TD		
9/12	@ CIN					RESERVE	/INJURED						
9/19	@ ARZ					RESERVE	/INJURED						
9/26	SEA					RESERVE	/INJURED						
10/3 CLE RESERVE/INJURED													
10/10 DET RESERVE/INJURED													
10/17 @ CAR RESERVE/INJURED													
10/31	DAL	0	0	0.0	0	0	3	3	1.0	9	0		
11/7	@ BAL	1	9	9.0	9	0	1	27	27.0	27	0		
11/14	@ LAC	0	0	0.0	0	0	3	13	4.3	7	0		
11/21	GB	0	0	0.0	0	0	0	0	0.0	0	0		
11/28	@ SF	1	7	7.0	7	0	1	16	16.0	16	0		
12/5	@ DET	2	0	0.0	1	0	1	19	19.0	19	0		
12/9	PIT	0	0	0.0	0	0	0	0	0.0	0	0		
12/20	@ CHI	3	33	11.0	19	0	1	3	3.0	3	0		
12/26	LAR	5	8	1.6	5	0	2	13	6.5	9	0		
1/2/22	@ GB	0	0	0.0	0	0	1	1	1.0	1	0		
1/9/22	CHI	1	4	4.0	4	0	1	7	7.0	7	0		
GP/GS: 1	1/0	13	61	4.7	19	0	17	125	7.4	27	0		

## **BRIAN O'NEILL**





POSITION: Tackle

HEIGHT/WEIGHT: 6-7/310

DOB: 9-15-95

HOMETOWN: Wilmington, Delaware

COLLEGE: Pittsburgh

ACQUIRED: Draft 2 (#62) 2018

NFL SEASON: 5 VIKINGS SEASON: 5

2021 GP/GS Playoffs GP/GS Career GP/GS 17/17 63/59

### OFF THE FIELD

- Earned bachelor's degree in finance in December 2018.
- Has strong athletic background in his family father played RB at Dartmouth, mother was a swimmer at Northeastern and has a brother who played soccer at Northwestern.
- High school teammates with Villanova star and Final Four MVP Donte DiVincenzo.
- Has been active working with Autism Delaware charity events.
- In November 2019, helped give away 250 turkeys with other OL at The Salvation Army-Citadel Center in St. Paul.
- Helped at Special Olympics MN athletes for an evening of flag football at TCO Performance Center in September of 2019.

## **TRANSACTIONS**

Drafted in the second round (62nd overall) of the 2018 NFL Draft.

## **CAREER NOTES**

- Highest-drafted Pitt player by the Vikings since Hall of Famer Chris Doleman at #4 overall in 1985.
- Joined T Christian Darrisaw (2021, 1st Rd., #23), OT Ezra Cleveland (2020, 2nd Rd., #58) and C Garrett Bradbury (2019, 1st Rd. #18) as OL drafted by the Vikings in the opening 2 rounds of the draft in 4 consecutive seasons.
- Signed a contract extension with the Vikings prior to the start of the 2021 season.
- Since moving into starting lineup for final 11 games of 2018, has started every game he has been active.
- Teammates at Pitt with 2021 Vikings rookies DE Patrick Jones II and DT Jaylen Twyman.
- Named the 2018 Vikings Rookie of the Year.
- Named to 2022 Pro Bowl.

#### 2021 - Minnesota Vikings

- Appeared in all 17 games this season. Part of an offense that only surrended 30 sacks in 2021, the fifth-fewest in the NFL. Played in 100% of the team's offensive snaps this season.
- Started the first 5 games of the season at RT.
- Helped RB Alexander Mattison run for over 100 yards for the third time in his career in a win over Detroit (10/10).
- Key part of the offense reaching 571 total yards at Carolina (10/17).
- Helped RB Dalvin Cook rush for his 32nd touchdown since 2019 and third of the season at Los Angeles Chargers (11/14).
- Part of an offense that allowed QB Kirk Cousins to pass for 275 yards, two passing touchdowns and zero interceptions (11/14).
- Helped QB Kirk Cousins tally another 300+ passing yard game and WR Justin Jefferson record his 11th career 100-yard receiving game and two touchdowns against Green Bay (11/21).
- Helped WR Adam Thielen register his eighth multi-touchdown game of his career (11/28).
- Part of an offense who helped WR Justin Jefferson eclipse 1,000 yards receiving on the season and helped RB Alexander Mattison record his first rushing touchdown of the season and fourth in his career (11/28).
- Paved the way for WR Justin Jefferson to pass Jerry Rice in most receiving yards in the first two seasons of their career in NFL history, RB Alexander Mattison rush for his second touchdown of the season and Kirk Cousins record another 300+ passing and two touchdown game (12/5).
- Part of an offense that helped RB Dalvin Cook record his second 200+ rushing yard game of his career and two rushing touchdowns (12/9)
- Helped WR Justin Jefferson pass Hall of Famer Randy Moss for second in most receiving yards in a player's first two seasons in NFL history, trailing only Odell Beckham, Jr. by 20 yards (12/20).
- Part of an offense who allowed Kirk to pass for over 300 yards and for WR Justin Jefferson to set the NFL record for most receiving yards in a player's first two seasons in the league (12/26).
- Helped QB Sean Mannion throw for 189 yards and his first touchdown of his career at Green Bay (1/2).

### 2020 - Minnesota Vikings

- Started all 16 games at RT for team that was fourth in the NFL in total offense, the highest mark since 2004.
- Helped Vikings offense post a 300-yard passer, 100-yard WR and a 100-yard RB for the second time on the season, matching a Vikings record for a season vs. Jacksonville (12/6).
- Paved way for Vikings offense to post a 3,000-yard passer, 1,000-yard WR and a 1,000-yard RB for the 2nd straight season.
- Blocked for Dalvin Cook as he broke the 1,000-yard mark for the season vs. Dallas (11/22) in his ninth game of 2020, the secondfastest in team history behind Adrian Peterson's 8 games.
- Helped Cook run for 206 yards vs. Detroit (11/8), only the third Vikings player to break the 200-yard mark in team history.
- Paved the way for Cook to become only the third player in Vikings history to score four TDs in a game (three rushing, one receiving). also tying the team mark for rushing TDs in a game, while running for 163 yards at Green Bay (11/1).

- Helped RB Alexander Mattison break the 100-yard mark for the first time in his career at Seattle (10/11) after he replaced an injured Dalvin Cook.
- Part of an offense that featured two 100+ yard WRs and a 100-yard RB or the first time since the 2000 season at Houston (10/4) as the club got the first win of the season.
- Helped Cook run for career-high 181 yards and part of offense that had a 175+ yard rusher and receiver (Justin Jefferson, 175) in the same game for the first time in NFL history vs. Tennessee (9/27).

#### 2019 - Minnesota Vikings

- · Key part of an offensive line that gave up only 28 sacks, tied for fourth-fewest in the NFL and the sixth-lowest in team history.
- · Minnesota allowed zero sacks in four games on the season and only one sack in six games.
- · Made 15 regular-season starts at RT and two postseason starts.
- Helped RB Dalvin Cook break the 1,000-yard mark and earn Pro Bowl honors while protecting Kirk Cousins en route to his Pro Bowl berth.
- · Started at RT in the season opener vs. Atlanta (9/8) as the Vikings offense posted 172 rushing yards.
- Started at RT at Green Bay (9/15), blocking as Dalvin Cook rushed for a then career-high 154 yards.
- Started at RT vs. Oakland (9/22) as the offense rushed for 211 yards and did not allow a sack.
- Started at RT as the Vikings posted 490 yards of offense at the New York Giants (10/6).
- Started at RT as the Vikings offense scored 38 points vs. Philadelphia (10/13).
- Started at RT at Detroit (10/20) as Minnesota posted 503 total yards of offense, the most since Minnesota racked up 558 total
  yards vs. Atlanta on 9/28/14, and scored 42 points, the most since Minnesota scored 49 points vs. NY Giants on 12/27/15.
- Started at RT vs. Washington (10/24) as the Vikings offense was not forced to punt for the first time since the 2004 season.
- · Started at RT in the 27-23 win vs. Denver (11/17) as Minnesota scored 27 2nd-half points after being down 20-0 at half.
- Inactive vs. Chicago (12/29) as Minnesota rested starters.
- Made his NFL postseason debut in the Wild Card win at New Orleans (1/5/20), starting at RT.
- Started at RT in the Divisional game at San Francisco (1/11/20) but left game with injury.

#### 2018 - Minnesota Vikings

- · Played in 15 games, starting the last 11 at RT.
- Blocked for QB Kirk Cousins as he became the 1st player in NFL history to throw for 4,000 yards, 30 TDs, 10 or fewer INTs and post a 70% completion rate in a single season.
- Made his NFL debut at RT at Green Bay (9/16) when Rashod Hill left with an injury.
- Stepped in at RT at Philadelphia (10/7) after starter Rashod Hill moved to LT for an injured Riley Reiff.
- Made his first career start vs. Arizona (10/14), playing RT as Hill moved to LT in place of Reiff.
- · Started at RT vs. Miami (12/16) as the team rushed for 220 yards and scored a season-high 41 points.

### College - Pittsburgh

- Started the final 37 games and played in 38 during his Panthers career, 2015 and 2016 at RT and 2017 at LT.
- Helped Pitt to bowl games in 2015 and 2016 with 8-5 records.
- Team was 5-7 in 2017 but won the final game of the season and the final game of his Pitt career with a stunning 24-14 upset over No. 2 Miami.
- The Panthers upset No. 2 Clemson in 2016 on the road 43-42.
- An All-Atlantic Coast Conference choice by The Associated Press and conference coaches in 2017.
- · Moved from TE to T as a redshirt freshman in 2015 and went on to start 12 games at RT.
- · Scored both career TDs on rushes during the 2016 season: a 24-yarder vs. Georgia Tech and 5-yard score against Virginia Tech.

### Prep - Salesianum

- Helped Salesianum High to Delaware Division I state championship as a standout TE/DE with an 11-1 mark.
- · He averaged 18.6 yards per catch with 33 catches for 614 yards and 8 TDs.
- · Named First-Team All-State as a senior after Third-Team honors as a sophomore and junior.
- During his final 3 seasons, squad went 31-7.
- Earned Delaware Basketball Player of the Year honors as a senior after leading team to first state title with a 22-2 mark.
- Averaged 13.5 ppg and 8.2 rpg on the hardwood.

O'NEILL'S CAREER GAMES           Year         GP/GS           2018 (Min)         .15/11           2019 (Min)         .15/15           2020 (Min)         .16/16           2021 (Min)         .17/17           Totals         63/59								
Year	GP/GS							
2018 (Min)	15/11							
2019 (Min)	15/15							
2020 (Min)	16/16							
2021 (Min)	17/17							
Totals	63/59							

O'NEILL'S CAREER GAMES (Play	O'NEILL'S CAREER GAMES (Playoffs)									
Year	GP/GS									
2019 (Min)	2/2									
Totals	2/2									

## K.J. OSBORN





POSITION: Wide Receiver HEIGHT/WEIGHT: 5-11/203

DOB: 6-10-97

HOMETOWN: Ypsilanti, Michigan

COLLEGE: Miami

ACQUIRED: D5b (#176) '20

NFL SEASON: 3 VIKINGS SEASON: 3

2021 GP/GS Career GP/GS Playoffs GP/GS 17/9 26/9

## OFF THE FIELD

- Graduated from Buffalo in 2018 with a degree in sociology and is pursuing his Master's degree in criminal justice.
- Interested in a career as an FBI or Secret Service agent.
- Quickly impressed his Miami coaches and was chosen to represent the team at the ACC Media Days in 2019 preseason.
- Academic All-MAC selection for his excellence in the classroom while at Buffalo.
- Named to the Hampshire Honor Society by the National Football Foundation.
- Visited the United Kingdom with Danielle Hunter in summer 2022 ahead of Minnesota's game vs. New Orleans in London.

#### TRANSACTIONS

Selected in the fifth round (176th overall) of the 2020 NFL Draft, the second and final WR taken by the Vikings.

## **CAREER NOTES**

- Part of the Vikings 15-member draft class in 2020, which is the largest class in NFL history during the 7-round era.
- Impressed at the NFL Combine with a 4.48 40-yard dash, a 37.5 vertical and 18 reps on the bench press.
- As a senior, led the Hurricanes in receptions (50), receiving yards (547), receiving TDs (5) and all-purpose yards (1,018) and averaged a career-best 15.9 yards per punt return.
- After graduating from Buffalo in 2018, Osborn elected to spend his final collegiate season as a Miami Hurricane in 2019.
- Played on offense for the 1st time in the NFL in Week 1 at Cincinnati (9/12), starting the game and hauling in 7 receptions for 76 vards.

#### 2021 - Minnesota Vikings

- Appeared in all 17 games on offense and made a career-high nine starts. Had a touchdown in each of the last three games of the season, bringing his career high to seven in a single season. Owns the biggest Year 1 to Year 2 receiving differential in Vikings history, jumping from zero receiving yards to 655 from his rookie year to his second season.
- Recorded his first career NFL touchdown for 64 yards from QB Kirk Cousins at Arizona (9/19).
- Had five receptions for 91 yards in his second start on offense of his career (9/19).
- Started his third career game at wide receiver, recording three receptions against Detroit (10/10).
- Recorded a 27-yard walk-off touchdown in overtime at Carolina to secure the win. It was the Vikings first walk-off touchdown since the 2019 Wild Card game at New Orleans (10/17).
- Earned his fifth career start of his career and of the season (11/28).
- Made it into the end zone for his third touchdown pass of the season, his first since Week 6 at Carolina (12/5).
- Notched his fourth touchdown of the season and first at U.S. Bank Stadium, a 62-yard touchdown pass from QB Kirk Cousins and his first of 60+ yards since Week 2 at Arizona (12/9).
- Had three receptions for 21 yards and returned three punts for a total of 16 yards, his first punt returns of the season, at Chicago
- Caught his fourth touchdown pass of the season against the Rams (12/26)
- Made it into the end zone for his sixth touchdown on the year, a 14-yard reception from QB Sean Mannion in his eighth start (1/2).
- Closed the 2021 season with a TD catch against Chicago, giving him one in each of the final three games.

### 2020 - Minnesota Vikings

- Had the longest KOR on the team for the season in the opener vs. Green Bay (9/13), a 38-yarder.
- Had a season-high 21 yards on three punt returns and a 14-yard KO return vs. Jacksonville (12/6) in the OT win.
- Played vs. Green Bay (9/13), at Indianapolis (9/20) and at Houston (10/4).
- Did not play vs. Tennessee (9/27) and inactive for games at Seattle (10/11), vs. Atlanta (10/18), vs. Carolina (11/29) and at Tampa
- Made his NFL debut in the season opener vs. Green Bay (9/13), returning a pair of kickoffs with a long of 38 long.

### College - Miami/Buffalo

- During college career with Miami and Buffalo, caught 146 passes for 2,037 yards and 17 TDs.
- Top receiver for Miami in receptions (50), receiving yards (547) and receiving TDs (5) in 2019.
- Started all 13 contests in 2019, his lone season in Miami.
- Caught the game-winning TD at Pittsburgh in the last minute.
- In his career, returned 33 kickoffs for 646 yards (19.6 avg) and returned 49 punts for 594 (12.1 avg).
- During his three seasons on the field in Buffalo (2016-18), totaled 96 catches, 1,490 yards and 12 TDs. His best season for the Bulls was in 2018 when he had 53 catches, 892 yards and seven TDs.

- Helped the Buffalo program grow during his tenure, from 2-10 in 2016 to 10-4 in 2018, losing the MAC title 30-29 to Northern Illinois
  and advancing to the Dollar General Bowl against Troy.
- Exploded vs. Eastern Michigan in 2018 with seven receptions, three TDs and 188 yards. Had similar results vs. Western Michigan with seven receptions, three TDs and 138 yards.
- Earned All-MAC Second-Team honors as a junior in 2018 while seeing action in 14 games.

### Prep - Lincoln/IMG Academy

- · Transferred from Lincoln High (Ypsilanti, Mich.) to IMG Academy (Bradenton, Fla.) for his senior season in 2014.
- Was led by Head Coach Chris Weinke at IMG and totaled 21 receptions for 379 yards and a team-high seven TDs.
- · Helped lead IMG to a 10-1 record and a top ranking in Florida.
- While at Lincoln High, set the school record in the 100m and 200m during his junior year.

	OSBORN'S REGULAR SEASON STATISTICS												
			I	RECEIVING		RUSHING							
Year	GP/GS	Att.	Yds.	Avg.	Lg.	TD	No.	Yds.	Avg.	Lg.	TD	ST TKL	
2020 (Min)	9/0	0	0	0	0	0	0	0	0	0	0	0	
2021 (Min)	17/9	50	655	13.1	64t	7	1	10	10.0	10	0	0	
Total	26/9	13	61	4.7	19	0	4	9	2.3	6	0	0	

			KICI	(OFF RETU	RNS						
Year	GP/GS	No.	Yds.	Avg.	Lg.	TD	No.	Yds.	Avg.	Lg.	TD
2020 (Min)	9/0	14	303	31.6	38	0	7	27	3.9	8	0
2021 (Min)	17/9	0	0	0	0	0	4	23	5.8	11	0
Total	26/9	14	303	31.6	38	0	11	50	4.6	11	0

Rushing Attempts1	vs. Cleveland, 10/3/21	Receptions	.7	at Cincinnati, 9/12/21
Rushing Yards10	vs. Cleveland, 10/3/21	Long Reception	54	at Arizona, 9/19/21
Long Rush10	vs. Cleveland, 10/3/21	Receiving TD	. 1	7x, last vs. Chicago, 1/9/22
Rushing TD	N/A	Receiving Yards	.5	vs. LA Rams, 12/26/21
Punt Returns3	2x, last at Chicago, 12/20/21	KO Returns	.4	vs. Detroit, 11/8/20
Long KO Return38	vs. Green Bav. 9/13/20	Long Punt Return	.11	at Chicago. 12/20/21

OSBORN'S TOUCHDOWNS *playoffs
GAMEPLAY
at Arizona, 9/19/2164 pass from K. Cousins
at Carolina, 10/17/2127 pass (walk-off) from K. Cousins
at Detroit, 12/5/215 pass from K. Cousins
vs. Pittsburgh, 12/9/2162 pass from K. Cousins
vs. Los Angeles Rams, 12/26/216 pass from K. Cousins
at Green Bay, 1/2/2214 pass from S. Mannion
vs. Chicago, 1/9/2221 pass from K. Cousins
Total7 (7 receiving)

	OSBORN'S GAME-BY-GAME												
				RECEIVING					RUSHING				
2021	MIN	Att.	Yards	Avg.	Long	TD	No.	Yards	Avg.	Long	TD		
9/12	@ CIN*	7	76	10.9	25	0	0	0	0.0	0	0		
9/19	@ ARZ*	5	91	18.2	64t	1	0	0	0.0	0	0		
9/26	SEA	2	26	13.0	15	0	0	0	0.0	0	0		
10/3	CLE	3	26	8.7	20	0	0	0	0.0	0	0		
10/10	DET*	3	14	4.7	8	0	1	10	10.0	10	0		
10/17	@ CAR	26	311	12.0	64t	1	0	0	0.0	0	0		
10/31	DAL	2	10	5.0	6	0	0	0	0.0	0	0		
11/7	@ BAL*	1	20	20.0	20	0	0	0	0.0	0	0		
11/14	@ LAC	0	0	0	0	0	0	0	0.0	0	0		
11/21	GB	1	19	19.0	19	0	0	0	0.0	0	0		
11/28	@ SF*	1	5	5.0	5	0	0	0	0.0	0	0		
12/5	@ DET	4	47	11.8	21	1	0	0	0.0	0	0		
12/9	PIT*	3	83	27.7	62t	1	0	0	0.0	0	0		
12/20	@ CHI*	3	21	7.0	9	0	0	0	0.0	0	0		
12/26	LAR	5	68	13.6	30	1	0	0	0.0	0	0		
1/2/22	@ GB*	3	50	16.7	30	1	0	0	0.0	0	0		
1/9/22	CHI*	1	21	21.0	21t	1	0	0	0.0	0	0		
GP/GS: 1	17/9	50	655	13.1	64t	7	1	10	10.0	10	0		



In summer 2022, K.J. Osborn visited the United Kingdom and attended a Flag National Championship at Loughborough University, which featured primary school children from all over the UK who competed.

# 61



## **TIMON PARRIS**

**POSITION:** Offensive Tackle **HEIGHT/WEIGHT:** 6-6/330

**DOB:** 9-11-95

HOMETOWN: Floral Park, New York

COLLEGE: Stony Brook
ACQUIRED: PS '21

NFL SEASON: 4

 2021 GP/GS
 Career GP/GS
 Playoffs GP/GS

 0/0
 4/0 - WAS
 0/0

## **OFF THE FIELD**

- · Name is pronounced tih-MOAN.
- Son of Trevor and lewel Parris.
- · Has two siblings, Adesafi and Ariel.

### **TRANSACTIONS**

- Activated from the practice squad by Washington on 12/14/19.
- · Acquired off waivers by Atlanta from Washington on 9/6/20.
- · Waived by Atlanta on 9/15/20.
- Cut by Atlanta on 9/16/20.
- Added to Cleveland's practice squad on 10/13/20.
- · Removed from Cleveland's practice squad on 11/9/20.
- Added to Washington's practice squad on 12/1/20.
- Signed with Miami on 5/20/21.
- Waived by Miami on 6/14/21.
- Cut by Miami on 6/15/21.
- Signed to Miami on 7/19/21.
- · Waived by Miami on 8/17/21.
- Added to Minnesota's practice squad on 10/26/21.

### **CAREER NOTES**

Saw action in four total games while with Washington during the 2018 and 2019 seasons.

#### 2021 - Minnesota Vikings

· Added to the Vikings practice squad on Oct. 26, 2021, where he spent the 2021 season.

## 2020 - Atlanta Falcons/Cleveland Browns/Washington Commanders

· Did not see action in any games while on multiple practice squads.

## 2019 - Washington Commanders

Played in a career-high three games during the season and appeared on special teams.

#### 2018 - Washington Commanders

· Appeared in one game during the season.

### College - Stony Brook

- Was the top performer on the Seawolves offensive line in 2017 that helped Stony Brook average 29.2 points and 351.2 yards per game.
- Started the first eight games of the season before he suffered a season-ending leg injury in the first half at Richmond in 2017.
- Earned AFCA First Team All-America honors and was also named Second Team Associated Press, Second Team STATS FCS and Second Team by Phil Steele in 2017.
- Started all 11 games at left tackle in 2016 and was named First Team All-CAA Football and garnered Second Team FCS STATS All-American honors.
- Started all 10 games at left tackle in 2015 and named Second Team All-CAA Football.
- Started all 12 games in 2014 at right tackle and helped block for a 1,000-yard rusher.
- Redshirted the 2013 season.

## Prep - Floral Park (NY)

- A 2013 graduate of Floral Park High School.
- Played guard and defensive tackle.
- · All-County as a senior, totaling 29 tackles, including 13 for loss, and three sacks.
- Was team captain and played for team Long Island in Empire Challenge All-Star Game.
- · Earned all-conference in the shot put and discus.

PARRIS' CAREER GAMES           Year         GP/GS           2018 (Was)         1/0           2019 (Was)         3/0           Totals         4/0									
Year	GP/GS								
2018 (Was)	1/0								
2019 (Was)	3/0								
Totals	4/0								

## **PATRICK PETERSON**



2021 GP/GS

13/13

POSITION: Cornerback HEIGHT/WEIGHT: 6-1/198

DOB: 7-11-90

HOMETOWN: Fort Lauderdale. Florida

COLLEGE: LSU

ACQUIRED: FA (Ari) '21 NFL SEASON: 12

VIKINGS SEASON: 2

Career GP/GS Playoffs GP/GS 167/167 (13/13-MIN, 154/154-ARI)

## **OFF THE FIELD**

Donated \$1 million to LSU's weight room that is now named after Peterson.

- Teamed with Pit Boss Grills to donate grill products and gift cards to Arizona first responders. Peterson had his followers on social media nominate a first responder of their choice, and he selected three winners on Memorial Day who each received a new top-ofthe-line grill, grilling products and a gift card.
- Brother, Avery Johnson, played WR at Cincinnati.
- Cousin of former NFL CB Bryant McFadden with whom he has a podcast with called "All Things Covered," CB Walter McFadden, WR Santana Moss and WR Sinorice Moss.
- Sports administration major.
- Wife, Antonique, is a doctor who worked on the front lines of the COVID-19 pandemic; has two daughters, Paityn and Parker.

## **TRANSACTIONS**

- Drafted in the first round (fifth overall pick) by the Arizona Cardinals of the 2011 NFL Draft.
- Suspended by the NFL for six games for violating the league's policy on performance-enhancing drugs on 5/16/19.
- Signed with Minnesota as a free agent on 5/22/21.
- Placed on IR by Minnesota on 10/18/21.
- Activated from IR by Minnesota on 11/20.
- Re-signed with Minnesota on 4/1/22.

#### CAREER NOTES

- Joined Vikings as a free agent in 2021 after spending 10 seasons in Arizona.
- Started all 16 games in 9 of 10 seasons and started 10/10 games in 2019 after being activated.
- Earned 3 Associated Press 1st-Team All-Pro honors, an 8-time Pro Bowler and left Arizona with 28 career regular-season INTs, 6th most all-time in Cardinals history.
- Was a 5-time team captain (2013, 2015-18) and started all 154 games he played in Arizona.
- Associated Press 1st-Team All-Pro (2011-PR, 2013-CB, 2015-CB).
- Voted to the Pro Bowl in each of his opening 8 NFL seasons: 7 times at CB (2012-18) and once as a kick returner (2011).
- Named to the 2010s All-Decade Team by the Pro Football Hall of Fame's 48-member selection committee.
- Named NFC Defensive Player of the Week 3 times: vs. Cleveland (12/15/19); vs. St. Louis (11/19/14); at Tampa Bay 9/29/13), NFC Special Teams Player of the Week twice: vs. St. Louis (11/6/11); at St. Louis (11/24/11), and Special Teams Player of the Month once (November 2011).
- Named Arizona's Walter Payton NFL Man of the Year nominee in 2015 and 2017.
- Arizona's recipient of the 2016 Ed Block Courage Award.
- Nominated for the 2017 Art Rooney Sportsmanship Award.

#### 2021 - Minnesota Vikings

- Finished the season appearing in 13 games, making 13 starts. Had 45 total tackles on the season, five passes defensed and one interception, a pick-six (29th of his career) against Chicago in Week 18.
- Started at Cincinnati (9/12) and had 1 tackle in his Vikings debut.
- Recorded two tackles in his game start at Arizona (9/19).
- Had two passes defended and three tackles against Detroit (10/10). His two passes defended marked his 96th in his career.
- Placed on Reserve/Injured prior to Game 8 vs. Dallas.
- Activated from Reserve/Injured prior to Game 11 and recorded three tackles vs. Green Bay (11/21).
- Tallied five solo tackles and one tackle for loss at San Francisco, his highest on the season (11/28).
- Placed on Reserve/COVID-19 prior to Week 13.
- Had six tackles and one pass defended at Chicago (12/20).
- Returned interception 66 yards for a touchdown in season finale vs. Bears. He has at least one INT in each of his 11 NFL seasons, the NFL's second-longest active streak.

## 2020 - Arizona

- · Started all 16 games in 2020, recording 61 tackles (51 solo), 8 PD and 3 INTs.
- · Recorded five tackles and had INT at Carolina (10/4).
- Tallied a season-high eight tackles at Dallas (10/19).
- Intercepted his second pass of the season vs. Seattle (10/25).
- · Notched his third pick of the year vs. Buffalo (11/15).

#### 2019 - Arizona

- Totaled 53 tackles, 3.0 TFL, 1.0 sack, two INTs, seven PBUs and a FF in 10 games (all starts) after being activated to roster in Week 7.
- Intercepted a Baker Mayfield pass in the end zone and allowed just five receptions for 38 yards and a 15.3 passer rating on 12 targets

#### 2018 - Arizona

- Selected as a team captain for the fourth consecutive season (fifth time in his career), started all 16 games for the eigth-straight
  year, had 51 tackles, 2.0 TFLs, 1.0 sack, two INTs, five PDs and one FR.
- Became the first player in franchise history selected to the Pro Bowl in each of his opening eight NFL seasons, joining HOFers Jim
  Brown and Barry Sanders as the only players in NFL history named to eight Pro Bowls before their 29th birthday.
- Played the second-most snaps (1,107) among NFL CBs and allowed just 364 receiving yards and two TDs on 30 receptions, the fewest catches allowed among CBs who played at least 80% of defensive snaps, according to ProFootballFocus.com.

#### 2017 - Arizona

- Selected as a team captain for the third straight season (fourth time in his career), started all 16 games for the seventh consecutive
  year and totaled 33 tackles, one INT, nine PDs and one FR for the NFL's #6-ranked defense.
- Earned seventh consecutive Pro Bowl selection and sixth straight as a CB, joining HOF RBs Jim Brown and Barry Sanders as the only
  players in NFL history to be named to the Pro Bowl eight times before their 28th birthday.
- Selected as Cardinals nominee for the 2017 Art Rooney Sportsmanship Award and the Arizona Cardinals/Walter Payton NFL Man
  of the Year for the 2nd time (2015).
- Faced the fewest targets (60) and allowed the fewest receptions (28) among CBs with 500+ snaps in 2017, according to Pro Football
  Focus

#### 2016 - Arizona

- Voted a team captain for the third time overall and second straight season; started all 16 games for the sixth consecutive year since being drafted and recorded 46 tackles, three INTs, eight PDs.
- Earned sixth consecutive Pro Bowl and fifth straight at CB; joined Hall of Fame HB Ollie Matson as only players in franchise history selected to the Pro Bowl each of their first six NFL seasons; became fifth player in Cardinals history to be selected to six-straight Pro Bowls.
- Selected as Cardinals Ed Block Courage Award Winner for his battle with diabetes.

#### 2015 - Arizona

- Selected as a team captain for the second time in his career (2013), started every game for the fifth straight season and had 35 tackles, two INTs. 10 PDs and one FF.
- · Added three tackles, one INT and one PD in two playoff games.
- · Named Arizona Cardinals/Walter Payton NFL Man of the Year.
- Selected to fifth consecutive Pro Bowl (fourth-straight at CB); joined Hall of Famer Ollie Matson as only players in franchise history to earn Pro Bowls in each of their first five NFL seasons.
- A First-Team AP All-Pro selection, his third career All-Pro honor (2011 at KR, 2013 at CB), and earned PFWA All-NFL honors.
- Led the team with five solo tackles and added one PD and his first career forced fumble at St. Louis (12/6).
- Had three tackles, an INT that he returned 72 yards and one PD in NFC Championship Game at Carolina (1/24/16).

#### 2014 - Arizona

- Signed a five-year contract extension during training camp, started all 16 games for the fourth consecutive season and totaled 46 tackles, three INTs, eight PDs, 1.0 sack and one OB hit.
- · His three INTs tied for second on the team.
- · Earned fourth-straight Pro Bowl selection overall and third at CB.
- Recorded two INTs in the fourth quarter on back-to-back possessions vs. St. Louis (11/9), returning the second one 30 yards for his
  first career INT return TD. It marked his second career multi-INT game, and he became sixth player in franchise history with multiple
  INTs in each of his first four seasons. He also added two tackles and one pass defensed to be named NFC Defensive Player of the
  Week for the second time in his career.

### 2013 - Arizona

- · Chosen by his teammates as a team captain for the first time in his career; started all 16 games for the third straight season.
- Selected to the Pro Bowl for third straight year and was named First-Team AP All-Pro at CB, his second career All-Pro honor after being named as a kick returner in 2011.
- Tied for second on the team with three INTs, recorded a team-leading and career-high 30 passes defensed.
- · Served as team's top punt returner.
- Also saw action on offense throughout the season, catching six passes for 54 yards, running for 21 yards on four carries and completing a 17-yard pass.
- Had four solo tackles and one pass defensed vs. Detroit (9/15) and helped limit Calvin Johnson to just two catches for 20 yards in
  the second half. Also played five snaps on offense, catching a 17-yard pass in the third quarter and later in the quarter completed a
  17-yard pass to Kerry Taylor on a reverse pass play. It marked his first career pass attempt and, according to the Elias Sports Bureau,
  made him the first NFL defender to catch a pass and complete a pass in the same game since the 1970 merger.

#### 2012 - Arizona

- · Started all 16 games for the second straight season, leading the team and finishing fourth in the NFL with seven INTs.
- Selected to the Pro Bowl as a CB, joining Hall of Famer Rod Woodson as the only players in NFL history to be named to the Pro Bowl
  as both a defender and kick returner.
- Totaled 59 tackles, a team-high 17 passes defensed and one FR and also had 51 punt returns for 426 yards (8.4 avg.) and three
  catches for 11 yards and two carries for 13 yards on offense.
- Recovered a fumble by Legedu Naanee and returned it 60 yards in the fourth quarter vs. Miami (9/30), the first fumble recovery
  of his career.
- Recorded an INT in fourth-straight game vs. Detroit (12/16), picking off Matthew Stafford in the second quarter to set up a goahead TD to become the first Cardinals player with an INT in four straight games since Aeneas Williams in 1994.

#### 2011 - Arizona

- · Started all 16 games at CB and had a record-setting season returning punts, with four TDs and 699 yards on 44 returns.
- Tied the NFL single-season record and set the franchise all-time record with four punt return TDs.
- Established an NFL rookie record with 699 punt return yards, which is also a franchise single-season record and ranks as the secondhighest single-season total in NFL history (Desmond Howard, 875, 1996).
- Led the league with four PR TDs and 699 yards and ranked second with a 15.9 average.
- Selected to the Pro Bowl as a kick returner, becoming the 1st Cardinals rookie since Anguan Boldin (2003) to earn Pro Bowl honors; joined Johnny Bailey (1992) and Vai Sikahema (1986-87) as the only players in franchise history to be named to the Pro Bowl as a
- · Named to the AP All-Pro team as a kick returner, the only rookie named to the team.
- · Blocked two FGs, helping the Cardinals lead the NFL with five blocked FGs on the season.

#### College - LSU

- Played in 39 games (30 starts) and totaled 135 tackles, seven INTs, 22 PDs in three seasons before entering the Draft as a junior.
- One of the nation's most decorated collegiate players in 2010, winning both the Bednarik Award (nation's top defender) and the Thorpe Award (nation's top defensive back).
- · An unanimous All-American selection as a junior in 2010 and earned SEC Defensive Player of the Year and Special Teams Player of the Year honors from the league's coaches.
- All-SEC First-Team selection as a CB and return specialist.
- A defensive captain, started all 13 games at RCB and totaled 42 tackles, four INTs and six PD.
- · A 2009 All-SEC Second-Team choice by the league's coaches and media and co-recipient of the team's most outstanding defensive player during his sophomore season.
- Earned Second-Team All-American honors from the Sporting News and started all 13 games at RCB and tallied a career-high 52 tackles, two INTs (one of which he returned for a TD) and 13 PDs.
- · Played 13 games as a freshman in '08, starting the final four contests of the season, including a bowl win over Georgia Tech, and totaled 41 tackles, one INT, three PD.

### Prep - Blanche Ely

- · Named the USA TODAY Defensive Player of the Year as a senior in 2007 at Blanche Ely (Pompano Beach, FL) High School and was named to the PARADE All-America team and the USA TODAY All-America Team.
- · Played in the U.S. Army All-American Bowl and was one of six finalists for the U.S. Army Player of the Year Award.
- Totaled 21 tackles and five INTs as a senior, adding 733 yards rushing and 11 TDs on offense.
- · As a junior, earned All-Broward County First-team and 5A All-State Second-Team honors after totaling seven INTs and 37 tackles.
- · Scored six TDs as a junior, three on KRs, two as a WR and one on the ground as a RB.

	PETERSON'S REGULAR SEASON STATISTICS													
Year	GP/GS	Solo	Asst.	Total TKL	Sacks	INTs	PD	TFL	QВН	FF/FR	ST TKL			
2011 (Ari)	16/16	59	5	64	1.0	2	13	1	1	0/0	0			
2012 (Ari)	16/16	52	3	55	0.0	7	16	2	0	0/1	0			
2013 (Ari)	16/16	43	7	50	0.0	3	13	0	0	0/0	0			
2014 (Ari)	16/16	43	7	50	1.0	3	7	0	1	0/0	0			
2015 (Ari)	16/16	33	0	33	0.0	2	8	1	0	1/0	2			
2016 (Ari)	16/16	44	6	50	0.0	3	6	1	0	0/0	1			
2017 (Ari)	16/16	30	4	34	0.0	1	8	0	0	0/1	0			
2018 (Ari)	16/16	45	9	54	1.0	2	5	2	1	0/1	0			
2019 (Ari)	10/10	46	7	53	1.0	2	7	3	1	1/0	0			
2020 (Ari)	16/16	52	9	61	0.0	3	8	0	0	0/0	0			
2021 (Min)	13/13	34	11	45	0.0	1	5	2	0	0/0	0			
Total	167/167	489	68	549	4.0	29	96	12	4	2/3	3			

	PETERSON'S POSTSEASON STATISTICS													
Year	GP/GS	Solo	Asst.	Total TKL	Sacks	INTs	PD	TFL	QВН	FF/FR	ST TKL			
2014 (Ari)	1/1	4	0	4	0.0	0	0	0	0	0/0	0			
2015 (Ari)	2/2	4	1	5	0.0	1	1	0	0	0/0	0			
Total	3/3	8	1	9	0.0	1	1	0	0	0/0	0			

SINGLE-GAME	CVDEED	HICHS	(* - nlavoffe)

Tackles	8	5x, last at Dallas, 10/19/20	Tackles for Loss 2 8x, last vs. Seattle, 9/26/21
Solo Tackles	8	vs. Kansas City, 12/7/14	Forced Fumble
Sacks	1.0	4x, last at NY Giants, 10/20/19	Fumble Recovered13x, last at San Francisco, 10/7/18
Pass Defensed	3	6x, last vs. Cleveland, 12/15/19	INT Touchdown
Interceptions	2	2x, last vs. St. Louis, 11/9/14	

			PETER	RSON'S	PETERSON'S GAME-BY-GAME (*STARTS)									
2011	ARI	U	Α	T	TFL	SK	QН	FF	FR	INT	PD			
9/11	CAR*	3	0	3	0	0.0	0	0	0	0	0			
9/18	@ WAS*	5	2	7	0	0.0	0	0	0	0	0			
9/25	@ SEA*	1	1	2	0	0.0	0	0	0	1	0			
10/2	NYG*	7	0	7	0	0.0	0	0	0	0	2			
10/9	@ MIN*	3	1	4	0	0.0	0	0	0	0	1			
10/23	PIT*	7	0	7	0	0.0	0	0	0	0	0			
10/30	@ BAL*	0	0	0	0	0.0	0	0	0	0	2			
11/6	LAR*	3	1	4	0	0.0	0	0	0	1	3			
11/13	@ PHI*	3	0	3	0	0.0	0	0	0	0	0			
11/20	@ SF*	4	0	4	0	0.0	0	0	0	0	0			
11/27	@ LAR*	5	0	5	0	0.0	0	0	0	0	0			
12/4	DAL*	5	0	5	0	0.0	0	0	0	0	3			
12/11	SF*	5	0	5	1	1.0	0	0	0	0	0			
12/18	CLE*	2	0	2	0	0.0	0	0	0	0	0			
12/24	@ CIN*	1	0	1	0	0.0	0	0	0	0	2			
1/1	SEA*	4	0	4	0	0.0	0	0	0	0	0			
GP/GS: '	16/16	57	6	63	1	1.0	0	0	0	0	13			

2012	ARI	U	A	T	TFL	SK	QH	FF	FR	INT	PD
9/9	SEA*	2	0	2	0	0.0	0	0	0	0	1
9/16	@ NE*	3	0	3	1	0.0	0	0	0	1	1
9/23	PHI*	1	0	1	0	0.0	0	0	0	0	0
9/30	MIA*	5	0	5	0	0.0	0	0	1	0	1
10/4	@ LAR*	1	4	5	0	0.0	0	0	0	1	2
10/14	BUF*	4	0	4	0	0.0	0	0	0	1	3
10/21	@ MIN*	1	1	2	0	0.0	0	0	0	0	0
10/29	SF*	3	0	3	1	0.0	0	0	0	0	0
11/4	@ GB*	3	1	4	0	0.0	0	0	0	0	1
11/18	@ ATL*	4	0	4	0	0.0	0	0	0	0	0
11/25	LAR*	3	2	5	0	0.0	0	0	0	1	1
12/2	@ NYJ*	4	0	4	0	0.0	0	0	0	1	1
12/9	@ SEA*	1	1	2	0	0.0	0	0	0	1	1
12/16	DET*	7	0	7	0	0.0	0	0	0	1	2
12/23	CHI*	6	0	6	0	0.0	0	0	0	0	1
12/30	@ SF*	2	0	2	0	0.0	0	0	0	0	2
GP/GS: 1	6/16	50	9	59	2	0.0	0	0	1	7	17

2013	ARI	U	A	T	TFL	SK	QH	FF	FR	INT	PD
9/8	@ LAR*	2	0	2	0	0.0	0	0	0	0	0
9/15	DET*	4	0	4	0	0.0	0	0	0	0	1
9/22	@ NO*	2	0	2	0	0.0	0	0	0	0	0
9/29	@ TB*	2	0	2	0	0.0	0	0	0	2	5
10/6	CAR*	1	1	2	0	0.0	0	0	0	1	4
10/13	@ SF*	3	0	3	0	0.0	0	0	0	0	2
10/17	SEA*	4	1	5	0	0.0	0	0	0	0	4
10/27	ATL*	2	0	2	0	0.0	0	0	0	0	1
11/10	HOU*	4	0	4	0	0.0	0	0	0	0	4
11/17	@ JAX*	0	0	0	0	0.0	0	0	0	0	1
11/24	IND*	3	0	3	0	0.0	0	0	0	0	2
12/1	@ PHI*	1	0	1	0	0.0	0	0	0	0	2
12/8	LAR*	0	0	0	0	0.0	0	0	0	0	0
12/15	@ TEN*	6	0	6	0	0.0	0	0	0	0	1
12/22	@ SEA*	2	0	2	0	0.0	0	0	0	0	1
12/29	@ SF*	1	1	2	0	0.0	0	0	0	0	2
GP/GS: 1	16/16	37	3	40	0	0.0	0	0	0	3	30

2014   ARI												
9/14   SPVC*   4												
9/21 SF* 1 0 1 1 0 0 0 0 0 0 0 0 0 0 1 10/5												
1015												
10 79												
10/26   PHI	10/12	WAS*	2	0	2	0	0.0	0	0	0	0	0
11/2								0				
11/9 LAR* 2 2 0 2 0 0.0 0 0 0 0 2 1 1 11/13 @ SEA* 1 0 0 1 0 0.0 0 0 0 0 0 0 1 11/13 @ SEA* 1 0 0 1 0 0.0 0 0 0 0 0 0 0 1 11/13 @ SEA* 1 0 0 1 0 0.0 0 0 0 0 0 0 0 0 1 11/13 @ SEA* 1 0 0 1 0 0.0 0 0 0 0 0 0 0 0 0 0 12/11 @ SEA* 1 0 1 0 0.0 0 0 0 0 0 0 0 0 0 0 0 12/11 @ SEA* 1 0 1 0 0.0 0 0 0 0 0 0 0 0 0 0 0 12/11 @ SEA* 1 0 1 0 0.0 0 0 0 0 0 0 0 1 1 12/12 @ SEA* 2 0 2 0 0.0 0 0 0 0 0 0 0 1 1 12/13 @ SEA* 2 0 2 0 0.0 0 0 0 0 0 0 0 0 1 1 12/13 @ SEA* 3 0 8 8 0 1.0 1 0 0 0 0 0 0 0 0 1 1 12/13 @ SEA* 4 0 1 0 1 0 0 0.0 0 0 0 0 0 0 0 0 0 0 12/14 EVAVOFFS U A T FFL SK ØN FF FR INT PO 13/15 @ CAR* 4 0 4 0 0.0 0 0 0 0 0 0 0 0 0 0 13/15 @ CAR* 4 0 4 0 0.0 0 0 0 0 0 0 0 0 0 14/15 @ CAR* 4 0 1 0 4 0 0.0 0 0 0 0 0 0 0 0 15/16 STA/18 @ CAR* 4 0 1 1 0 0 0.0 0 0 0 0 0 0 0 0 0 17/17 W LAR* 1 0 1 0 0 0.0 0 0 0 0 0 0 0 0 0 19/20 @ CHI* 2 1 3 0 0 0.0 0 0 0 0 0 0 0 0 0 0 10/18 @ PIT* 5 0 5 0 0.0 0 0 0 0 0 0 0 0 0 0 0 0 0 0												
11/15 DET* 2 2 2 4 0 0 0.0 0 0 0 0 0 1 11/23 @ SEA* 1 0 0 1 0 0.0 0 0 0 0 0 1 11/23 @ SEA* 1 0 0 1 0 0.0 0 0 0 0 0 0 0 12/77 KC* 8 0 0 8 0 10 1 0 1 0 0 0 0 0 0 12/77 KC* 8 0 0 8 0 10 1 0 1 0 0 0 0 0 0 12/77 SEA* 1 0 0 1 0 0 0 0 0 0 0 0 1 1 12/21 @ SEA* 1 0 0 1 0 0 0 0 0 0 0 0 0 1 1 12/21 SEA* 1 0 0 1 0 0 0 0 0 0 0 0 0 0 0 1 12/228 @ SF* 2 0 2 0 0 0 0 0 0 0 0 0 0 0 0 12/238 @ SF* 2 0 2 0 0 0 0 0 0 0 0 0 0 0 0 12/248 @ SF* 2 0 0 2 0 0 0 0 0 0 0 0 0 0 0 12/25 EVAPORES U A T TEL SK 0H FF RE NIT PD 12/25 ARI U A T TEL SK 0H FF RE NIT PD 12/26 SEA* 1 0 0 1 0 0 0 0 0 0 0 0 0 0 12/25 SEA* 1 0 0 1 0 0 0 0 0 0 0 0 0 0 0 12/25 SEA* 1 0 0 1 0 0 0 0 0 0 0 0 0 0 0 0 0 12/25 SEA* 1 0 0 1 0 0 0 0 0 0 0 0 0 0 0 0 0 0 0												
11/23												
11/30 @ ATL* 3 0 3 0 0 0 0 0 0 0 0 0 0 0 0 1 1 1 1 1												
12/71												
12/11												
12/28												
### CP/OS: 16/16   ### 39	12/21	SEA*	1	0	1	0	0.0	0	0	0	0	1
The color of the												
13/15   © CAR*	GP/GS: '	16/16	39	7	46	0	1.0	1	0	0	3	8
13/15   © CAR*	2014 PI	AVOFFC				TEL	CV.	011	-	ED.	INT	DD.
CP/ICS: 1/1												
2015 ARI U A T TFL SK QH FF FR INT PD 9/13 NO* 1 0 0 1 0 0.0 0 0 0 0 0 0 0 0 0 0 0 0 0												
9/13 NO* 1 0 1 0 0.0 0 0 0 0 0 0 0 0 0 9/20 @CHI* 2 1 3 0 0.0 0 0 0 0 0 0 1 1 1 1 1 1 1 1 1 1 1												
9/20	2015	ARI	U	A	T	TFL	SK	QН	FF	FR	INT	PD
9/27 SF* 0 0 0 0 0 0 0 0 0 0 0 0 0 0 0 0 0 0 1 10/14 LAR* 1 0 0 1 0 0 0 0 0 0 0 0 0 0 0 0 0 0 1 10/11 @DET* 5 0 5 0 5 0 0 0.0 0 0 0 0 0 0 1 1 0 10/18 @PIT* 5 0 5 0 5 0 0.0 0 0 0 0 0 0 1 1 10/12 @BAL* 1 0 1 1 0 0.0 0 0 0 0 0 0 0 1 1 11/15 @SEA* 1 0 1 1 0 0.0 0 0 0 0 0 0 0 1 1 11/15 @SEA* 1 0 1 1 0 0.0 0 0 0 0 0 0 0 1 1 11/15 @SEA* 1 0 1 1 0 0.0 0 0 0 0 0 0 0 1 1 11/15 @SEA* 1 1 0 1 1 0 0.0 0 0 0 0 0 0 0 1 1 11/15 @SEA* 1 1 0 1 1 0 0.0 0 0 0 0 0 0 0 1 1 11/15 @SEA* 1 1 0 1 1 0 0.0 0 0 0 0 0 0 0 0 1 1 11/29 @SF* 2 0 0 2 0 0.0 0 0 0 0 0 0 0 0 1 1 12/26 @LAR* 5 0 5 0 0.0 0 0 0 0 0 0 0 0 1 1 12/20 @PHI* 1 0 1 0 0.0 0 0 0 0 0 0 0 0 1 1 12/20 @PHI* 1 0 1 0 0.0 0 0 0 0 0 0 0 0 0 1 1 12/27 GB* 2 0 0 2 0 0.0 0 0 0 0 0 0 0 0 0 0 0 0 0												
10/4 LAR* 1 0 1 0 0.0 0.0 0 0 0 0 0 1 0 1 0 1 0 1												
10/11												
10/18 @ PIT* 5 0 5 0 5 0 0.0 0 0 0 0 0 0 1 10/26 BAL* 1 0 1 0 0.0 0 0 0 0 0 0 1 11/15 @ SEA* 1 0 1 0 0.0 0 0 0 0 0 0 1 11/15 @ SEA* 1 0 1 0 0.0 0 0 0 0 0 0 1 11/15 @ SEA* 1 0 0 1 0 0.0 0 0 0 0 0 0 0 1 11/172 CIN* 2 0 2 0 0 0.0 0 0 0 0 0 0 0 0 11/172 CIN* 2 0 0 2 0 0.0 0 0 0 0 0 0 0 0 11/172 CIN* 2 0 0 0 0 0 0 0 0 0 0 0 0 0 11/172 @ SEA* 5 0 5 0 0.0 0 0 0 0 0 0 0 1 11/172 @ SEA* 5 0 5 0 0.0 0 0 0 0 0 0 0 1 11/172 @ SEA* 1 0 0 1 0 0.0 0 0 0 0 0 0 1 11/173 ESEA* 1 0 1 0 0.0 0 0 0 0 0 0 0 1 11/174 ESEA* 1 0 1 0 0.0 0 0 0 0 0 0 0 1 11/175 ESEA* 1 0 1 0 0.0 0 0 0 0 0 0 0 0 11/1771 GB* 2 0 0 0 0 0 0 0 0 0 0 0 0 0 0 11/1771 GB* 3 0 0 0 0 0 0 0 0 0 0 0 0 0 0 11/1771 BE* 3 0 0 0 0 0 0 0 0 0 0 0 0 0 0 11/1771 BE* 3 0 0 0 0 0 0 0 0 0 0 0 0 0 0 0 11/1771 BE* 3 0 0 0 0 0 0 0 0 0 0 0 0 0 0 0 0 11/1771 BE* 3 0 0 0 0 0 0 0 0 0 0 0 0 0 0 0 0 0 11/1771 BE* 3 0 0 0 0 0 0 0 0 0 0 0 0 0 0 0 0 0 0 11/1771 BE* 3 0 0 0 0 0 0 0 0 0 0 0 0 0 0 0 0 0 0												
10/26 BAL* 1 0 1 0 0.0 0.0 0 0 0 0 1 11/1 @ CLE* 4 0 4 0 4 0 0.0 0 0 0 0 0 1 11/1 @ CLE* 4 1 0 4 0 0.0 0 0 0 0 0 0 1 11/19 @ SEA* 1 0 1 0 0.0 0 0 0 0 0 0 1 11/22 CIN* 2 0 2 0 0.0 0 0 0 0 0 0 0 11/29 @ SF* 2 0 2 0 0.0 0 0 0 0 0 0 1 11/29 @ SF* 2 0 0 5 0 0.0 0 0 0 0 0 0 1 12/10 MIN* 1 0 1 0 0.0 0 0 0 0 0 0 1 12/20 @ PHI* 1 0 1 0 0.0 0 0 0 0 0 0 0 1 12/27 GB* 2 0 2 0 0.0 0 0 0 0 0 0 0 0 11/3/16 SEA* 1 0 1 0 0.0 0 0 0 0 0 0 0 0 11/3/16 SEA* 1 0 1 0 0.0 0 0 0 0 0 0 0 11/3/16 GB* 2 0 2 0 0.0 0 0 0 0 0 0 0 0 11/3/16 GB* 34 1 35 0 0.0 0 0 0 0 0 0 0 11/3/3/16 GB* 34 1 35 0 0.0 0 0 0 0 0 0 0 11/3/3/16 GB* 0 0 0 0 0 0 0 0 0 0 0 0 0 0 11/3/3/16 GB* 0 0 0 0 0 0 0 0 0 0 0 0 0 0 0 11/3/3/16 GB* 0 0 0 0 0 0 0 0 0 0 0 0 0 0 0 0 11/3/3/16 GB* 0 0 0 0 0 0 0 0 0 0 0 0 0 0 0 0 0 0 0												
11/1												
11/22 CIN* 2 0 2 0 0.0 0 0 0 0 0 0 0 1 11/29 @ SF* 2 0 2 0 0.0 0 0 0 0 0 0 0 1 11/29 @ SF* 2 0 2 0 0.0 0 0 0 0 0 0 0 1 12/10 MIN* 1 0 1 0 0.0 0 0 0 0 0 0 1 12/10 MIN* 1 0 1 0 0.0 0 0 0 0 0 0 1 12/20 @ PHI* 1 0 1 0 0.0 0 0 0 0 0 0 0 0 12/27 GB* 2 0 2 0 0.0 0 0 0 0 0 0 0 0 12/27 GB* 2 0 2 0 0.0 0 0 0 0 0 0 0 13/3/16 SEA* 1 0 1 0 0.0 0 0 0 0 0 0 0 0  GP/GS: 16/16 34 1 35 0 0.0 0 0 0 0 0 0 0  GP/GS: 2/2 4 1 5 0 0.0 0 0 0 0 0 1 1  2015 PLAYOFS U A T TEL SK QH FF FR INT PD 1/3/16 GB* 0 0 0 0 0 0 0 0 0 0 0 0 0 0 1/23/16 @ CAR* 4 1 5 0 0.0 0 0 0 0 0 1 1  CP/GS: 2/2 4 1 5 0 0.0 0 0 0 0 0 1 1  2016 ARI U A T TEL SK QH FF FR INT PD 9/11 NE* 3 0 3 0 0.0 0 0 0 0 1 1  2017 ARI U A T TEL SK QH FF FR INT PD 9/18 TB* 2 0 2 0 0.0 0 0 0 0 0 1 1  10/20 CAR* 1 0 1 0 0.0 0 0 0 0 0 0 0 0 0 0 0 0 0 0												
11/29 @ SF* 2 0 2 0 0.0 0 0 0 0 0 0 1 12/5 @ LAR* 5 0 5 0 0.0 0 0 1 0 0 1 12/6 @ LAR* 5 0 5 0 0.0 0 0 1 0 0 1 12/20 @ PHI* 1 0 1 0 0.0 0 0 0 0 0 0 0 12/27 GB* 2 0 2 0 0.0 0 0 0 0 0 0 0 12/27 GB* 2 0 2 0 0.0 0 0 0 0 0 0 0 1/3/16 SEA* 1 0 1 0 0.0 0 0 0 0 0 0 0 0 0 0 0 0 0 0 0 0 0	11/15	@ SEA*	1	0	1	0	0.0	0	0	0	0	1
12/6		CIN*										
12/10 MIN* 1 0 1 0 0.0 0 0 0 0 0 0 0 1 12/20 @ PHI* 1 0 1 0 0.0 0 0 0 0 0 0 0 0 12/27 GB* 2 0 2 0 0.0 0 0 0 0 0 0 1 1/3/16 SEA* 1 0 1 0 0.0 0 0 0 0 0 0 0  GP/GS: 16/16 34 1 35 0 0.0 0 0 0 0 2 10  2015 PLAYOFFS U A T TFL SK QH FF FR INT PD 1/3/16 GB* 0 0 0 0 0 0.0 0 0 0 0 0 0 1/23/16 @ CAR* 4 1 5 0 0.0 0 0 0 0 1 1  GP/GS: 2/2 4 1 5 0 0.0 0 0 0 0 1 1  2016 ARI U A T TFL SK QH FF FR INT PD 9/11 NE* 3 0 3 0 0.0 0 0 0 0 1 1  2017 BB* 2 0 2 0 0.0 0 0 0 0 1 1  10/2 LAR* 1 0 1 0 0.0 0 0 0 0 0 1 1  10/2 LAR* 1 0 1 0 0.0 0 0 0 0 0 1 1  10/17 NY * 1 0 1 0 0.0 0 0 0 0 0 1 1  10/17 NY * 1 0 1 0 0.0 0 0 0 0 0 0 0 0 0  10/330 @ CAR* 2 0 2 0 0.0 0 0 0 0 0 0 0 0  10/330 @ CAR* 2 0 2 0 0.0 0 0 0 0 0 0 0 0 0  11/13/15 SF* 4 0 4 0 4 0 0.0 0 0 0 0 0 0 0  11/21/11 @ MIA* 1 5 1 0 0.0 0 0 0 0 0 0 0  11/21/11 @ MIA* 1 5 1 0 0 0.0 0 0 0 0 0 0 0  11/21/11 @ MIA* 1 0 1 0 0.0 0 0 0 0 0 0 0 0  11/21/11 @ MIA* 1 0 1 0 0.0 0 0 0 0 0 0 0 0  11/21/11 @ MIA* 1 0 1 0 0.0 0 0 0 0 0 0 0 0  11/21/11 @ MIA* 1 0 1 0 0.0 0 0 0 0 0 0 0 0  11/21/11 @ MIA* 1 0 1 0 0.0 0 0 0 0 0 0 0 0  11/21/11 @ MIA* 1 0 1 0 0.0 0 0 0 0 0 0 0 0  11/21/11 @ MIA* 1 0 1 0 0.0 0 0 0 0 0 0 0 0  11/1/17 @ LAR* 1 0 0 1 0 0.0 0 0 0 0 0 0 0 0  11/1/17 @ LAR* 6 1 7 0 0.0 0 0 0 0 0 0 0  11/1/17 @ LAR* 6 1 7 0 0.0 0 0 0 0 0 0 0  11/1/17 @ LAR* 6 1 7 0 0.0 0 0 0 0 0 0 0  11/1/17 @ LAR* 6 1 7 0 0.0 0 0 0 0 0 0 0  11/1/17 @ LAR* 6 1 7 0 0.0 0 0 0 0 0 0 0  11/1/17 @ LAR* 6 1 7 0 0.0 0 0 0 0 0 0 0  11/1/17 @ LAR* 6 1 7 0 0.0 0 0 0 0 0 0 0 0  11/1/17 @ LAR* 6 1 7 0 0.0 0 0 0 0 0 0 0 0  11/1/17 @ LAR* 6 1 7 0 0.0 0 0 0 0 0 0 0 0												
12/20												
12/27												
1/3/16 SEA* 1 0 1 0 0.0 0 0 0 0 0 0 0 0 0 0 0 0 0 0												
CP/GS: 16/16   34   1   35   0   0.0   0   0   0   2   10												
1/3/16												
1/3/16												
1/3/16												
1/23/16 @ CAR*												
QP/GS: 2/2         4         1         5         0         0.0         0         0         1         1           2016         ARI         U         A         T         TFL         SK         QH         FF         FR         INIT         PD           9/11         NE*         3         0         3         0         0.0         0												
2016 ARI U A T TFL SK QH FF FR INT PD 9/11 NE* 3 0 3 0 0.0.0 0 0 0 0 0 0 9/18 TB* 2 0 2 0 0.0 0 0 0 0 1 1 19/25 @ BUF* 4 1 5 0 0.0 0 0 0 0 1 1 10/2 LAR* 1 0 1 0 0.0 0 0 0 0 0 1 10/6 @ SF* 0 1 1 0 0.0 0 0 0 0 0 1 10/17 NYI* 1 0 1 0 0.0 0 0 0 0 0 1 10/23 SEA* 1 2 3 0 0.0 0 0 0 0 0 0 10/30 @ CAR* 2 0 2 0 0.0 0 0 0 0 0 0 10/30 @ CAR* 2 0 2 0 0.0 0 0 0 0 0 0 11/13 SF* 4 0 4 0 0.0 0 0 0 0 0 0 11/17 @ ATL* 4 1 5 1 0.0 0 0 0 0 0 0 11/27 @ ATL* 4 1 5 1 0.0 0 0 0 0 0 0 12/4 WAS* 2 1 3 0 0.0 0 0 0 0 0 0 1 12/14 WAS* 2 1 3 0 0.0 0 0 0 0 0 0 0 12/14 @ SEA* 6 1 7 0 0.0 0 0 0 0 0 0 11/17 @ LAR* 1 0 1 0 0.0 0 0 0 0 0 0 11/17 @ LAR* 1 0 1 0 0.0 0 0 0 0 0 0 11/17 @ LAR* 1 0 0 1 0 0.0 0 0 0 0 0 0 0 11/17 @ LAR* 1 0 0 1 0 0.0 0 0 0 0 0 0 0 11/17 @ LAR* 1 0 0 1 0 0.0 0 0 0 0 0 0 0 11/17 @ LAR* 1 0 0 1 0 0.0 0 0 0 0 0 0 0 11/17 @ LAR* 1 0 0 1 0 0.0 0 0 0 0 0 0 0 11/17 @ LAR* 1 0 0 1 0 0.0 0 0 0 0 0 0 0 0 11/17 @ LAR* 1 0 0 1 0 0.0 0 0 0 0 0 0 0 0 11/17 @ LAR* 1 0 0 1 0 0.0 0 0 0 0 0 0 0 0 11/17 @ LAR* 1 0 0 1 0 0.0 0 0 0 0 0 0 0 0 11/1/17 @ LAR* 1 0 0 1 0 0.0 0 0 0 0 0 0 0 0												
9/11 NE* 3 0 3 0 0.00 0 0 0 0 0 0 0 9/18 TB* 2 0 2 0 0.0 0.0 0 0 0 0 0 1 1 1 9/25 @ BUF* 4 1 5 0 0.0 0 0 0 0 0 1 1 1 1 1 1 1 1 1 1 1 1		-/-					0.0				·	•
9/11 NE* 3 0 3 0 0.00 0 0 0 0 0 0 0 9/18 TB* 2 0 2 0 0.0 0.0 0 0 0 0 0 1 1 1 9/25 @ BUF* 4 1 5 0 0.0 0 0 0 0 0 1 1 1 1 1 1 1 1 1 1 1 1												
9/18         TB*         2         0         2         0         0.0         0         0         0         1         1           9/25         © BUF*         4         1         5         0         0.0         0         0         0         1         1           10/2         LAR*         1         0         1         0         0.0         0         0         0         0         1         1           10/6         © SF*         0         1         1         0         0.0         0         0         0         1         1           10/17         NIY*         1         0         1         0         0.0         0 <td></td>												
9/25 @ BUF* 4 1 5 0 0.0 0 0 0 0 1 1 1 10/2 LAR* 1 0 1 0 0.0 0 0 0 0 0 0 1 10/6 @ SF* 0 1 1 1 0 0.0 0 0 0 0 0 0 1 10/7 NY)* 1 0 1 0 0.0 0 0 0 0 0 0 0 0 10/23 SEA* 1 2 3 0 0.0 0 0 0 0 0 0 0 10/30 @ CAR* 2 0 2 0 0.0 0 0 0 0 0 0 0 11/30 SF* 4 0 4 0 0.0 0 0 0 0 0 0 0 1 11/33 SF* 4 0 4 0 0.0 0 0 0 0 0 0 0 1 11/20 @ MIN* 3 0 3 0 0.0 0 0 0 0 0 0 0 1 11/27 @ ATL* 4 1 5 1 0.0 0 0 0 0 0 0 1 12/4 WAS* 2 1 3 0 0.0 0 0 0 0 0 0 1 12/14 WAS* 2 1 3 0 0.0 0 0 0 0 0 0 1 12/14 WAS* 2 1 3 0 0.0 0 0 0 0 0 0 0 1 12/18 NO* 4 0 4 0 0.0 0 0 0 0 0 0 0 0 1/1/17 @ LAR* 1 0 1 0 0.0 0 0 0 0 0 0 0												
10/2 LAR* 1 0 1 0 0.0 0 0 0 0 0 1 10/6 @ SF* 0 1 1 1 0 0.0 0 0 0 0 0 1 1 10/17 NYJ* 1 0 1 0 0.0 0 0 0 0 0 0 0 10/23 SEA* 1 2 3 0 0.0 0 0 0 0 0 0 10/30 @ CAR* 2 0 2 0 0.0 0 0 0 0 0 0 11/13 SF* 4 0 4 0 0.0 0 0 0 0 0 0 0 11/20 @ MIN* 3 0 3 0 0.0 0 0 0 0 0 0 11/27 @ ATL* 4 1 5 1 0.0 0 0 0 0 0 0 12/4 WAS* 2 1 3 0 0.0 0 0 0 0 0 0 1 12/11 @ MIA* 1 0 1 0 0.0 0 0 0 0 0 1 12/18 NO* 4 0 4 0 0.0 0 0 0 0 0 0 1 12/18 NO* 4 0 0 0 0 0 0 0 0 0 0 0 1/1/17 @ LAR* 1 0 1 0 0.0 0 0 0 0 0 0												
10/6       @ SF*       0       1       1       0       0.0       0       0       0       1       1         10/17       NY *       1       0       1       0       0.0       0												
10/17 NYJ* 1 0 1 0 0.0 0 0 0 0 0 0 0 0 0 0 0 0 1 1 0/23 SEA* 1 2 3 0 0.0 0 0 0 0 0 0 0 0 0 0 1 1 1 1/3 SF* 4 0 4 0 0.0 0 0 0 0 0 0 0 0 0 0 1 1 1 1/27 @ ATL* 4 1 5 1 0.0 0 0 0 0 0 0 0 1 1 1 1 1 1 1 1 1 1												
10/23 SEA* 1 2 3 0 0.0 0 0 0 0 0 0 0 1 10/30 @ CAR* 2 0 2 0 0.0 0 0 0 0 0 0 1 11/13 SF* 4 0 4 0 0.0 0 0 0 0 0 0 0 0 11/20 @ MIN* 3 0 3 0 0.0 0 0 0 0 0 0 0 1 11/27 @ ATL* 4 1 5 1 0.0 0 0 0 0 0 0 0 12/4 WAS* 2 1 3 0 0.0 0 0 0 0 0 1 12/11 @ MIA* 1 0 1 0 0.0 0 0 0 0 0 1 12/11 @ MIA* 1 0 1 0 0.0 0 0 0 0 0 0 1 12/14 WAS* 4 0 4 0 0.0 0 0 0 0 0 0 1 12/14 @ SEA* 6 1 7 0 0.0 0 0 0 0 0 0 0 1/1/17 @ LAR* 1 0 1 0 0.0 0 0 0 0 0 0												
10/30 @ CAR* 2 0 2 0 0.0 0 0 0 0 0 1 11/13 SF* 4 0 4 0 0.0 0 0 0 0 0 0 0 11/173 SF* 4 0 0 4 0 0.0 0 0 0 0 0 0 11/120 @ MIN* 3 0 3 0 0.0 0 0 0 0 0 1 11/27 @ ATL* 4 1 5 1 0.0 0 0 0 0 0 0 12/4 WAS* 2 1 3 0 0.0 0 0 0 0 1 1 12/11 @ MIA* 1 0 1 0 0.0 0 0 0 0 1 12/18 NO* 4 0 4 0 0.0 0 0 0 0 0 0 1/1/17 @ LAR* 1 0 1 0 0.0 0 0 0 0 0 0												
11/20 @ MIN* 3 0 3 0 0.0 0 0 0 0 0 0 1 11/27 @ ATL* 4 1 5 1 0.0 0 0 0 0 0 0 12/4 WAS* 2 1 3 0 0.0 0 0 0 0 1 1 12/11 @ MIA* 1 0 1 0 0.0 0 0 0 0 1 12/18 NO* 4 0 4 0 0.0 0 0 0 0 0 0 12/24 @ SEA* 6 1 7 0 0.0 0 0 0 0 0 0 1/1/17 @ LAR* 1 0 1 0 0.0 0 0 0 0 0			2	0	2	0		0	0	0	0	1
11/27     @ ATL*     4     1     5     1     0.0     0     0     0     0     0       12/4     WAS*     2     1     3     0     0.0     0     0     0     0     1     1       12/11     @ MIA*     1     0     1     0     0.0     0     0     0     0     0     0       12/18     NO*     4     0     4     0     0.0     0     0     0     0     0       12/24     @ SEA*     6     1     7     0     0.0     0     0     0     0     0       1/1/17     @ LAR*     1     0     1     0     0.0     0     0     0     0												
12/4 WAS* 2 1 3 0 0.0 0 0 0 1 1 1 1 12/11 @ MIA* 1 0 1 0 0.0 0 0 0 0 0 1 1 1 1 12/11   12/18 NO* 4 0 4 0 0.0 0 0 0 0 0 0 1 12/24 @ SEA* 6 1 7 0 0.0 0 0 0 0 0 0 0 1 1/1/17 @ LAR* 1 0 1 0 0.0 0 0 0 0 0 0												
12/11 @ MIA* 1 0 1 0 0.0 0 0 0 0 0 1 12/18 NO* 4 0 4 0 0.0 0 0 0 0 0 0 12/24 @ SEA* 6 1 7 0 0.0 0 0 0 0 0 1/11/17 @ LAR* 1 0 1 0 0.0 0 0 0 0												
12/18 NO* 4 0 4 0 0.0 0 0 0 0 0 0 12/24 @ SEA* 6 1 7 0 0.0 0 0 0 0 0 0 1/1/17 @ LAR* 1 0 1 0 0.0 0 0 0 0 0												
12/24 @ SEA* 6 1 7 0 0.0 0 0 0 0 0 0 1/1/17 @ LAR* 1 0 1 0 0.0 0 0 0 0 0												
1/1/17 @ LAR* 1 0 1 0 0.0 0 0 0 0												

2017	ARI	U	A	Ţ	TFL	SK	ÓН	FF	FR	INT	PD
9/10	@ DET*	0	0	0	0	0.0	0	0	0	0	1
9/17	@ IND*	3	0	3	0	0.0	0	0	0	0	1
9/25	DAL*	2	0	2	0	0.0	0	0	0	0	0
10/1	SF*	3	1	4	0	0.0	0	0	0	0	1
10/8	@ PHI*	1	0	1	0	0.0	0	0	0	0	0
10/15	TB*	0	1	1	0	0.0	0	0	0	0	1
10/22	@ LAR*	1	1	2	0	0.0	0	0	0	0	0
11/5	@ SF*	2	0	2	0	0.0	0	0	1	0	1
11/9	SEA*	1	0	1	0	0.0	0	0	0	0	0
11/19	@ HOU*	2	0	2	0	0.0	0	0	0	1	3
11/26	JAX*	2	1	3	0	0.0	0	0	0	0	0
12/3	LAR*	1	0	1	0	0.0	0	0	0	0	0
12/10	TEN*	4	0	4	0	0.0	0	0	0	0	0
12/17	@ WAS*	3	1	4	0	0.0	0	0	0	0	1
12/24	NYG*	1	0	1	0	0.0	0	0	0	0	0
12/31	@ SEA*	4	0	4	0	0.0	0	0	0	0	0
GP/GS:	16/16	28	5	33	0	0.0	0	0	1	1	9
2018	ARI	U	A	T	TFL	SK	QН	FF	FR	INT	PD
9/9	WAS*	1	0	1	0	1.0	0	0	0	0	0
9/16	@ LAR*	7	0	7	1	0.0	0	0	0	1	0
9/23	CHI*	3	0	3	0	0.0	0	0	0	0	1
9/30	SEA*	6	0	6	0	0.0	0	0	0	0	0
10/7	@ SF*	5	0	5	1	0.0	0	0	1	0	1
10/14	@ MIN*	3	2	5	0	0.0	0	0	0	0	0
10/18	DEN*	5	0	5	0	0.0	0	0	0	1	0
10/28	SF*	0	0	0	0	0.0	0	0	0	0	1
11/11	@ KC*	2	1	3	0	0.0	0	0	0	0	0
11/18	OAK*	1	1	2	0	0.0	0	0	0	0	1

2019	ARI	U	A	T	TFL	SK	QН	FF	FR	INT	PD
9/8	DET					RESERVE/S	USPENSION				
9/15	@ BAL					RESERVE/S	USPENSION				
9/22	CAR					RESERVE/S	USPENSION				
9/29	SEA					RESERVE/S	USPENSION				
10/6	@ CIN					RESERVE/S	USPENSION				
10/13	ATL					RESERVE/S	USPENSION				
10/20	@ NYG*	7	0	7	0	1.0	1	1	0	0	0
10/27	@ NO*	5	1	6	0	0.0	0	0	0	1	1
10/31	SF*	2	1	3	0	0.0	0	0	0	0	0
11/10	@ TB*	3	0	3	0	0.0	0	0	0	0	0
11/17	@ SF*	4	0	4	0	0.0	0	0	0	0	1
12/1	LAR*	5	3	8	0	0.0	0	0	0	1	0
12/8	PIT*	4	1	5	0	0.0	0	0	0	0	0
12/15	CLE*	7	0	7	0	0.0	0	0	0	0	3
12/22	@ SEA*	3	0	3	0	0.0	0	0	0	1	0
12/29	@ LAR*	6	1	7	0	0.0	0	0	0	1	2
GP/GS: 1	10/10	46	7	53	0	1.0	0	1	0	3	7

0.0

0.0

0.0

0.0

0.0

0.0

1.0

@ LAC\*

@ GB\*

DET\*

@ ATL\*

@ SEA\*

LAR\*

11/25

12/2

12/9

12/16

12/23

12/30

GP/GS: 16/16

2020	ARI	U	A	T	TFL	SK	QН	FF	FR	INT	PD
9/13	@ SF*	0	0	0	0	0.0	0	0	0	0	1
9/20	WAS*	1	0	1	0	0.0	0	0	0	0	0
9/27	DET*	1	0	1	0	0.0	0	0	0	0	0
10/4	@ CAR*	5	0	5	0	0.0	0	0	0	1	1
10/11	@ NYJ*	3	0	3	0	0.0	0	0	0	0	0
10/19	@ DAL*	7	1	8	0	0.0	0	0	0	0	0
10/25	SEA*	3	1	4	0	0.0	0	0	0	1	2
11/8	MIA*	6	0	6	0	0.0	0	0	0	0	0
11/15	BUF*	2	0	2	0	0.0	0	0	0	1	1
11/19	@ SEA*	3	2	5	0	0.0	0	0	0	0	0
11/29	@ NE*	4	1	5	0	0.0	0	0	0	0	0
12/6	LAR*	4	1	5	0	0.0	0	0	0	0	0
12/13	@ NYG*	2	1	3	0	0.0	0	0	0	0	1
12/20	PHI*	6	0	6	0	0.0	0	0	0	0	1
12/26	SF*	2	1	3	0	0.0	0	0	0	0	0
1/3/21	@ LAR*	3	1	4	0	0.0	0	0	0	0	0
GP/GS: 1	16/16	52	9	61	2	0.0	0	0	0	3	7
2021	MIN	U	A	Ţ	TFL	SK	OH	FF	FR	INT	PD
9/12	at CIN*	1	0	1	0	0.0	0	0	0	0	0
9/19	at ARZ*	1	1	2	0	0.0	0	0	0	0	0
9/26	SEA*	1	1	2	0	0.0	0	0	0	0	0
10/3	CLE*	2	0	2	0	0.0	0	0	0	0	0
10/10	DET*	1	2								
10/17			2	3	0	0.0	0	0	0	0	2
	at LAR*	2	1		0		0	0	0	0	2
	at CAR* DAL	2		3		0.0	0				
10/31	DAL	2				0.0 RESERVE	0 /INJURED				
10/31 11/7		2				0.0 RESERVE RESERVE	0 /INJURED /INJURED				
10/31 11/7 11/14	DAL at BAL		1	3	1	0.0 RESERVE	0 /INJURED /INJURED /INJURED	0			
10/31 11/7 11/14 11/21	DAL at BAL at LAC	3	0	3	0	0.0 RESERVE RESERVE RESERVE	0 /INJURED /INJURED		0	0	0
10/31 11/7 11/14 11/21 11/28	DAL at BAL at LAC GB*		1	3	1	0.0 RESERVE RESERVE RESERVE 0.0	0 /INJURED /INJURED /INJURED 0 0	0	0	0	0
10/31 11/7 11/14	DAL at BAL at LAC GB* at SF*	3	0	3	0	0.0 RESERVE RESERVE RESERVE 0.0 0.0	0 /INJURED /INJURED /INJURED 0 0	0	0	0	0
10/31 11/7 11/14 11/21 11/28 12/5	DAL at BAL at LAC GB* at SF* at DET	3 5	0 0	3 3 5	0	0.0 RESERVE RESERVE RESERVE 0.0 0.0	0 /INJURED /INJURED /INJURED 0 0 /COVID-19	0 0	0 0	0 0	0 0 0
10/31 11/7 11/14 11/21 11/28 12/5 12/9 12/20	DAL at BAL at LAC GB* at SF* at DET PIT*	3 5	0 0	3 5 5	0 1	0.0 RESERVE RESERVE RESERVE 0.0 0.0 RESERVE 0.0	0 /INJURED /INJURED /INJURED 0 0 /COVID-19	0 0	0 0	0 0	0 0 0
10/31 11/7 11/14 11/21 11/28 12/5 12/9 12/20 12/26	DAL at BAL at LAC GB* at SF* at DET PIT* at CHI*	3 5 3 5	0 0 2 1	3 5 5 6	0 1 0 0	0.0 RESERVE RESERVE 0.0 0.0 RESERVE 0.0 0.0 ORESERVE 0.0	0 /INJURED /INJURED /INJURED 0 0 /COVID-19 0	0 0 0	0 0 0	0 0 0	0 0 0
10/31 11/7 11/14 11/21 11/28 12/5 12/9 12/20	DAL at BAL at LAC GB* at SF* at DET PIT* at CHI* LAR*	3 5 3 5	0 0 2 1	3 5 5 6 2	0 1 0 0 0	0.0 RESERVE RESERVE 0.0 0.0 RESERVE 0.0 0.0 0.0 O.0	0 /INJURED /INJURED /INJURED 0 0 /COVID-19 0 0	0 0 0 0 0 0	0 0 0 0 0 0	0 0 0 0 0 0	0 0 0

PETERSON'S INTERCEPTIONS *playoffs
GAME INT
at Seattle, 9/25/11Tarvaris Jackson
vs. St. Louis, 11/6/11 Sam Bradford
at New England, 9/16/12 Tom Brady1 (0)
at St. Louis, 10/4/12
vs. Buffalo, 10/14/12 Brad Smith
vs. St. Louis, 11/25/12 Sam Bradford 1 (TB)
at New York Jets, 12/2/12 Mark Sanchez1 (0)
at Seattle, 12/9/12Russell Wilson1 (0)
vs. Detroit, 12/16/12
at Tampa Bay, 9/29/13 Mike Glennon 2 (11, 5)
vs. Carolina, 10/6/13 Cam Newton
vs. St. Louis, 11/9/14Austin Davis
at St. Louis, 12/11/141 (0)
at Chicago, 9/20/151(1)
at Detroit, 10/11/15 Matt Stafford 1 (40)
at Carolina, 1/24/16* Cam Newton
vs. Tampa Bay, 9/18/16 Jameis Winston
at Buffalo, 9/25/16Tyrod Taylor1 (0)
vs. Washington, 12/4/16 Kirk Cousins1 (2)
at Houston, 11/19/17Tom Savage1 (22)
at LA Rams, 9/16/18Jared Goff1 (0)
vs. Denver, 10/18/181 (0)
at New Orleans, 10/27/19 Drew Brees
vs. Cleveland, 12/15/19 Baker Mayfield 1 (TB)
at Carolina, 10/4/20Teddy Bridgewater1 (0)
vs. Seattle, 10/25/20 Russell Wilson 1 (TB)
vs. Buffalo, 11/15/201 (7)
vs. Chicago, 1/9/22 Andy Dalton1 (66)
Total

PETERSON'S SACKS	5 *playoffs	
GAME	QB	SACKS
vs. San Francisco, 12	/11/11 Alex Smith	1.0
vs. Kansas City, 12/7	/14Alex Smith	1.0
vs. Washington, 9/9	/18Alex Smith	1.0
at NY Giants, 10/20/	19 Daniel Jones	1.0
Total		4.0

# DECADE OF DOMINANCE

Patrick Peterson was named to the Pro Football Hall of Fame's All-Decade team for the 2010s, joining an impressive list of defensive backs that excelled in the decade. Minnesota had Adrian Peterson and Cordarrelle Patterson on the 2010s Team.

PRO FOOTBALL HALL OF FAME ALL-DECADE TEAM	1 DBs- 2010
PLAYER	POSTION
Patrick Peterson	СВ
Richard Sherman	СВ
Darrelle Revis	СВ
Eric Berry	S
Earl Thomas	S
Eric Weddle	S

## **HARRISON PHILLIPS**





**POSITION:** Defensive Line **HEIGHT/WEIGHT:** 6-3/307

**DOB:** 1-25-96

HOMETOWN: Omaha, Nebraska

COLLEGE: Stanford ACQUIRED: FA '22 NFL SEASON: 5 VIKINGS SEASON: 1

 2021 GP/GS
 Career GP/GS
 Playoffs GP/GS

 14/8
 45/11 - BUF
 5/2

### OFF THE FIELD

- · Son of Paul and Tammie Phillips and has a sister, Delanie, who played soccer at Nebraska-Kearney.
- · Earned degree with a double major in sociology and science, technology and society and a minor in education from Stanford.
- · Was the Bills nominee for the Walter Payton Man of the Year in back-to-back years (2020 and 2021).
- Through his nonprofit organization, Harrison's Playmakers, he helps children with intellectual disabilities. His goal is to foster selfesteem in their young lives and employ a pay-it-forward mentality with volunteerism in the community and other acts of kindness.
- · One of five finalists for the NFLPA Alan Page Community Award in 2020.
- · Has a close relationship with Bornhava, a special education school in Buffalo, and Oishei Children's Hospital of Buffalo.
- . Can solve a Rubik's cube and lists cookie dough as his favorite ice cream flavor and The Office as his favorite TV show.

## **TRANSACTIONS**

- . Drafted in the third round (No. 96 overall) by the Buffalo Bills on 4/27/18.
- · Placed on IR by the Bills on 9/24/19.
- Signed with the Minnesota Vikings on 3/17/22.

## **CAREER NOTES**

#### 2021 - Buffalo Bills

- Started in a career-high eight games in 2021.
- · Recorded 51 total tackles, four tackles for loss, six quarterback hits and a sack.
- Phillips' lone fumble recovery of the season came against the Atlanta Falcons (1/2/22) in a 29-15 win.
- Started both playoff games for the Bills, recording a combined seven tackles, six of which were solo.

#### 2020 - Buffalo Bills

- · Played in 12 games with three starts during the 2020 season.
- · Posted 18 tackles, four quarterback hits and one fumble recovery.
- Earned his first career start against the Las Vegas Raiders on (10/4/20).

### 2019 - Buffalo Bills

- Only played in three games in the 2019 season after being placed on IR following Week 3 of the season.
- In Week 2, Phillips recorded a half sack and quarterback hit.

### 2018 - Buffalo Bills

- Played a full 16-game season with the Bills in 2018, posting 35 tackles, four tackles for loss and two quarterback hits during his
  rookie season
- · Notched two tackles for loss during his first career game against the Ravens (9/9/18).
- · Tallied a fumble recovery against the Houston Texans (10/14/18).

#### College - Stanford

- Earned FWAA All-America Second-Team and AP All-America Third-Team honors in 2017.
- · As a senior captain, Phillips posted 14 games with a team-high 103 tackles, 17.0 tackles for loss and 7.5 sacks.
- · Posted four games with 10 or more tackles during his senior season.
- As a junior in 2016, he was an All-Pac-12 Honorable Mention, playing in 12 games, recording 46 tackles, 9.5 tackles for loss and 6.5 sacks.
- · Was hurt during his sophomore season and played in six games as a freshman.

## Prep - Phillips File

- · Played at Millard West (Nebraska) recording 295 career tackles (188 solo), 80 tackles for loss, 34.5 sacks and 23 forced fumbles.
- Led team to an 11-2 record, district title and state semifinal appearance as a senior.
- Four-time wrestling varsity letterwiner and four-time track and field varsity letterwinner.

	PHILLIPS' REGULAR SEASON STATISTICS										
Year	GP/GS	Solo	Asst.	Total TKL	Sacks	INTs	PD	TFL	QBH	FF/FR	ST TKL
2018 (Buf)	16/0	20	15	35	0.0	0	0	0	2	0/1	0
2019 (Buf)	3/0	1	2	3	0.5	0	2	0	1	0/0	0
2020 (Buf)	12/3	11	7	18	0.0	0	0	0	4	0/1	0
2021 (Buf)	14/8	28	23	51	1.0	0	1	4	6	0/1	0
Total	45/11	60	47	107	1.5	0	3	8	13	0/3	0

PHILLIPS' POSTSEASON STATISTICS											
Year	GP/GS	Solo	Asst.	Total TKL	Sacks	INTs	PD	TFL	QВН	FF/FR	ST TKL
2020 (Buf)	3/0	4	5	9	0.0	0	0	0	1	0/0	0
2021 (Buf)	22	6	1	7	0.0	0	0	0	0	0/0	0
Total	3/2	10	6	16	0.0	0	0	0	1	0/0	0

Tackles	8	vs. New England, 12/6/21	Interceptions		N/A
Solo Tackles	5 2x, la	ast vs. New England, 12/26/21	Forced Fumble		N/A
Tackles For Loss	2	at Baltimore, 9/9/18	Fumble Recovery	1	3x, last at vs. Atlanta, 1/2/22
Sacks	1.0	vs Atlanta 1/2/22	Pass Nefensed	2	at New York Ciants 9/15/19

919	Sacks		1.0		vs. Atlant	a, 1/2/22	Pass Defen	sed	2	at Ne	w York Gian	ts, 9/15/19
919	PHILLIPS' GAME-BY-GAME											
9/16	2018	BUF	U	A	Ţ	TFL	SK	QН	FF	FR	INT	PD
9/23												
9/30 @ CGB 0 2 2 2 0 0 0.0 0 0 0 0 0 0 0 0 0 0 0 0												
10/7												
10/13												
10/21												
10/29   NE												
11/4 CHI 1 1 2 2 1 0.0 0 0 0 0 0 0 0 0 0 1 1 1 1 1 2 0 0 0.0 0 0 0 0 0 0 0 0 0 1 1 1 1 1 2 0 0 0.0 0 0 0 0 0 0 0 0 0 0 0 1 1 1 1 2 0 0 0.0 0 0 0 0 0 0 0 0 0 0 0 0 0 0 0												
11/25												
12/2												
12/9												
12/16 DET 1 1 1 2 0 0 0.0 0 0 0 0 0 0 0 0 0 0 0 0 0 0 0												
12/23												
12/30 MIA 1 1 2 0 0.0 1 0 0 0 0 0 0 0 0 0 0 0 0 0 0 0 0												
CEP/CS: 16/16												
9/8 @ NYJ												
9/8 @ NYJ			U	A	I	TFL		OH	FF	FR	INT	PD
9/15 @ NYG 1 2 3 0 0.5 1 0 0 0 0 0 0 9 9/22   9/12 CIN 0 0 0 0 0 0 0 0 0 0 0 0 0 0 0 0 0 0 0	9/8											
10/5	9/15	@ NYG	1	2	3	0	0.5	1	0	0	0	2
10/6	9/22	CIN	0	0	0	0	0.0	0	0	0	0	0
10/20   MIA	9/29	NE					INJURED	RESERVE				
10/27   PHI	10/6	@ TEN					INJURED	RESERVE				
11/3	10/20	MIA					INJURED	RESERVE				
11/10	10/27											
11/17	11/3											
11/14							,					
11/28												
12/8   BAL												
12/15												
12/21 @ NE												
12/29   NY												
GP/GS 3/0 1 2 3 0 0.5 1 0 0 0 2  2020 BUF U A T TFL SK QH FF FR INT PD 9/13 NYJ 1 0 1 0 0.0 1 0 0.0 1 0 0 0 0 9/20 @ MIA 1 0 1 0 0.0 2 0 0 0 0 9/27 LAR 0 0 0 0 0 0.0 0 0 0 0 0 0 0 10/4 @ LV* 1 0 1 0 0.0 0 0 0 0 0 0 0 0 10/19 KC INACTIVE 10/25 @ NYJ III NE* 2 1 3 0 0.0 0 0 0 0 0 0 0 11/8 SEA INACTIVE 11/15 @ ARI 11/15 @ ARI 11/29 LAC 0 0 0 0 0 0.0 0 0 0 0 0 0 0 12/7 @ SF 0 1 1 0 0.0 0 0 0 0 0 0 0 12/13 PIT 1 3 4 0 0.0 0 0 0 0 0 0 0 12/19 @ DEN 3 0 3 0 0.0 0 0 0 0 0 0 1/3 MIA 1 1 2 0 0.0 0 0 0 0 0 0 0												
Decision   Decision			1	2	3	0	<u> </u>		0	0	0	2
9/13 NYJ 1 0 1 0 0 0 0 0 0 0 0 0 0 9/20 @ MIA 1 0 0 1 0 0 0 0 0 0 0 0 0 0 9/27 LAR 0 0 0 1 0 0 0 0 0 0 0 0 0 0 0 0 0 0 0												
9/20 @ MIA 1 0 1 0 0.0 2 0 0 0 0 0 0 0 0 0 0 0 0 0 0 0 0												
9/27 LAR 0 0 0 0 0 0 0 0 0 0 0 0 0 0 0 0 0 0 0												
					1							
10/13 @ TEN* 0 1 1 1 0 0.0 0 0 0 0 0 0 0 0 1 1 1 1 0 1 1 0 1 1 0 0.0 0 0 0					1							
10/19 KC INACTIVE 10/25 @ NYJ INACTIVE 11/1 NE* 2 1 3 0 0.0 0 0 0 0 0 11/8 SEA INACTIVE 11/15 @ ARI 11/19 LAC 0 0 0 0 0 0 0 0 0 0 0 0 12/7 @ SF 0 1 1 1 0 0.0 0 0 0 0 0 0 12/13 PIT 1 3 4 0 0.0 0 0 0 0 0 12/13 PIT 1 3 4 0 0.0 0 0 0 0 0 12/19 @ DEN 3 0 3 0 0.0 0 0 0 0 0 12/29 @ NE 1 0 1 0 1 0 0.0 0 0 0 0 0 1/3 MIA 1 1 2 0 0.0 1 0 1 0 1												
10/25 @ NYJ			U		'	U			J	J	J	J
11/1 NE* 2 1 3 0 0.0 0 0 0 0 0 0 1 1/8 SEA INACTIVE 11/29 LAC 0 0 0 0 0 0 0 0 0 0 0 0 0 0 0 0 12/7 @ SF 0 1 1 0 0 0.0 0 0 0 0 0 0 0 0 0 0 12/13 PIT 1 3 4 0 0.0 0 0 0 0 0 0 0 0 0 12/19 @ DEN 3 0 3 0 0.0 0 0 0 0 0 0 0 0 0 12/29 @ NE 1 0 1 1 0 0.0 0 0 0 0 0 0 0 0 0 1/3 MIA 1 1 2 0 0.0 1 0 1 0 1 0 0												
11/8 SEA INACTIVE 11/15 @ ARI 11/17			2	1	3	0			0	0	0	0
11/15 @ ARI INACTIVE  11/29 LAC 0 0 0 0 0 0.0 0 0 0 0 0 0 0 0  12/7 @ SF 0 1 1 0 0.0 0 0 0 0 0 0 0  12/13 PIT 1 3 4 0 0.0 0 0 0 0 0  12/19 @ DEN 3 0 3 0 0.0 0 0 0 0 0  12/29 @ NE 1 0 1 0 0.0 0 0 0 0 0  1/3 MIA 1 1 2 0 0.0 1 0 1 0 1			_		3	0			0	U	J	J
11/29 LAC 0 0 0 0 0 0.0 0 0 0 0 0 0 0 12/7 @SF 0 1 1 0 0.0 0 0 0 0 0 0 0 0 0 0 0 0 0 0	11/15											
12/7 @ SF 0 1 1 0 0.0 0 0 0 0 0 0 1 1 1 1 1 1 1 1	11/29		0	0	0	0			0	0	0	0
12/13 PIT 1 3 4 0 0.0 0 0 0 0 0 0 12/19 @ DEN 3 0 3 0 0.0 0 0 0 0 0 0 0 12/29 @ NE 1 0 1 0 0.0 0 0 0 0 0 0 0 0 1/3 MIA 1 1 2 0 0.0 1 0 1 0 1 0 0	12/7											
12/19 @ DEN 3 0 3 0 0.0 0 0 0 0 0 0 12/29 @ NE 1 0 1 0 0.0 0 0 0 0 0 0 0 1/3 MIA 1 1 2 0 0.0 1 0 1 0 0	12/13											
12/29 @ NE 1 0 1 0 0.0 0 0 0 0 0 1/3 MIA 1 1 2 0 0.0 1 0 1 0 0	12/19											
1/3 MIA 1 1 2 0 0.0 1 0 1 0 0	12/29											
GP/GS: 12/3 11 7 18 0 0.0 4 0 1 0 0	1/3	MIA	1	1	2	0	0.0	1	0	1	0	0
	GP/GS:	12/3	11	7	18	0	0.0	4	0	1	0	0

2020 PL	AYOFFS	U	A	Ţ	TFL	SK	QН	FF	FR	INT	PD
1/9/21	IND	2	1	3	0	0.0	0	0	0	0	0
1/16/21	BAL	1	3	4	0	0.0	1	0	0	0	0
1/24/21	@ KC	1	1	2	0	0.0	0	0	0	0	0
GP/GS: 3	3/0	4	5	9	0	0.0	1	0	0	0	0
2021	BUF	U	A	Ţ	TFL	SK	QН	FF	FR	INT	PD
9/12	PIT	0	0	0	0	0.0	0	0	0	0	0
9/19	@ MIA					INAC					
9/26	WAS					INAC					
10/3	HOU	1	0	1	0	0.0	0	0	0	0	0
10/10	@ KC					INAC					
10/18	@ TEN	2	0	2	0	0.0	1	0	0	0	0
10/31	MIA	0	2	2	0	0.0	0	0	0	0	0
11/7	@ JAX	2	3	5	0	0.0	0	0	0	0	0
11/14	@ NYJ*	3	0	3	0	0.0	0	0	0	0	0
11/21	IND*	2	5	7	0	0.0	0	0	0	0	0
11/25	@ NO*	1	1	2	0	0.0	0	0	0	0	0
12/6	NE	5	3	8	1	0.0	0	0	0	0	0
12/12	@ TB*	3	3	6	1	0.0	0	0	0	0	0
12/19	CAR*	2	1	3	0	0.0	0	0	0	0	1
12/26	@ NE*	5	1	6	0	0.0	0	0	0	0	0
1/2	ATL*	1	3	4	1	1.0	3	0	1	0	0
1/9	NYJ*	1	1	2	1	0.0	1	0	0	0	0
GP/GS: 1		28	23	51	4	1.0	6	0	1	0	1
2021 PL	AVNEES	U	A	T	TFL	SK	QH	FF	FR	INT	PD
1/15/22	NE*	3	0	3	0	0.0	0	0	0	0	0
1/23/22	@ KC*	3	1	4	0	0.0	0	0	0	0	0
GP/GS: 2		6	1	7	Ů	0.0	0	0	O	O	Ö



## **BLAKE PROEHL**



IR

POSITION: Wide Receiver HEIGHT/WEIGHT: 6-1/190

DOB: 1-12-99 HOMETOWN: Charlotte. North Carolina COLLEGE: East Carolina ACQUIRED: UDFA '21 NFL SEASON: 2 VIKINGS SEASON: 2

2021 GP/GS Plavoffs GP/GS Career GP/GS 0/0 0/0

## OFF THE FIELD

- Recently perfromed in his first show as a musician and has wrote two songs that have garnered over 250,000 streams.
- Majored in communication.
- Proehl is the son of former NFL WR Ricky Proehl, who had 669 catches for 8,878 yards and 54 TDs with six clubs, winning Super Bowl titles with St. Louis (1999) and Indianapolis (2006).
- Brother, Austin, played at North Carolina and is currently with the NY Giants. Austin broke into the NFL in 2018 with Buffalo.

### TRANSACTIONS

Signed with the team as an undrafted free agent in 2021.

## CAREER NOTE

#### 2021 - Minnesota Vikings

Waived/Injured during training camp and placed on IR for the entire 2021 season.

#### College - East Carolina

- Capped career with a 24-game streak with a catch.
- Led ECU with 577 yards on 47 catches with 4 TDs as a junior in nine-game season with seven starts in 2020 and had career-best 182 yards on 13 catches vs. Tulane.
- Had 11 catches against Georgia State in 2020 along with blocking a punt and returning it for a TD in the game.
- Led team as a sophomore in 2019 with 54 catches and four TDs, ranking third on Pirate crew with 670 yards, posting 100+ yards vs. Old Dominion and Cincinnati.
- Bounced back from missing 2017 due to injury with 29 catches, 329 yards and 1 TD in 2018.
- Had 14 TDs on 80 catches with 1,424 yards during prep career at Providence, with 12 of the TDs as a senior on 52 catches with 1,016 vards.
- Started 22 of the 31 games he played at ECU, hauling in 130 catches for 1,576 yards and 9 TDs.
- Averaged 12.1 ypc over his career with 16 receptions going for 20+ yards.

#### Prep - Providence

- A three-year letterman for coach Brad Bowles at Providence who recorded 80 career receptions for 1,424 yards and 14 touchdowns.
- Contributed to Panthers' special teams squad with a combined 34 kickoff returns for 736 yards (21.6 ypr) and 29 punt returns for 196 yards.

	PROEHL'S REGULAR SEASON STATISTICS											
RECEIVING RUSHING												
Year	GP/GS	Att.	Yds.	Avg.	Lg.	TD	No.	Yds.	Avg.	Lg.	TD	ST TKL
2021 (Min)	IR	0	0	0.0	0	0	0	0	0.0	0	0	0
Total	IR	0	0	0.0	0	0	0	0	0.0	0	0	0







POSITION: Guard/Center HEIGHT/WEIGHT: 6-3/314

DOR: 7-22-92

HOMETOWN: Omaha, Nebraska

**COLLEGE:** Minnesota State

ACOUIRED: FA '22 NFL SEASON: 7 VIKINGS SEASON: 1

2021 GP/GS Career GP/GS 14/6

Playoffs GP/GS 0/0

61/29 (25/8 - JAX, 17/14 - CAR, 14/6 - IND, 5/1 - MIA)

## **OFF THE FIELD**

- Played with Vikings WR Adam Thielen at Minnesota State
- Named the Nebraska High School Field Athlete of the Year in 2009.
- Enjoys cooking, lifting, video games/watching shows and hanging out with his wife and daughter in his free time.
- Plays the drums and has been called the nickname "Creed" in the past.
- Married to his wife Anna, and they have a daughter, Brynnley.

### TRANSACTIONS

- Signed by the Jacksonville Jaguars as an undrafted free agent on 5/3/15.
- Waived by the laguars on 9/5/15.
- Signed a reserve/futures contract with the Jaguars on 1/4/16.
- Placed on IR by the Jaguars on 12/23/16.
- Added to the Jaguars practice squad on 9/3/17.
- Cut by the Jaguars on 9/3/17.
- Activated from the practice squad on 10/7/17.
- Waived by the Miami Dolphins on 12/4/19.
- Acquired by the Carolina Panthers off waivers on 12/5/19.
- Signed a two-year deal with the Indianapolis Colts on 4/1/21.
- Signed with the Minnesota Vikings on 4/5/22.

## **CAREER NOTES**

- 2021 Indianapolis Colts Competed in 14 games (six starts) in 2021 and helped pave the way for seven of Jonathan Taylor's 100-yard rushing games.
- Taylor paced the NFL in rushing with 1,811 yards, 500+ more than any other running back in the NFL.

### 2020 - Carolina Panthers

- In 2020 with Carolina, he started all 14 games he appeared in at left guard, protecting QB Teddy Bridgewater, who set the singleseason franchise record in completion percentage.
- In the absence of Christian McCaffrey, Reed was part of an offensive line that helped Mike Davis record 642 rushing yards on the season
- With the help of Reed, Curtis Samuel went over 1,000 total scrimmage yards (200 rushing, 851 receiving).

## 2019 - Miami Dolphins/Carolina Panthers

- · Played in eight games (one start at center) in 2019 with the Panthers and Dolphins.
- Saw action in three games on special teams for Carolina after being claimed off waivers from Miami.

### 2018 - lacksonville laguars

· In 2018, he saw action in nine games (one start at right guard) with Jacksonville.

### 2017 - Jacksonville Jaguars

- · Appeared in six games (three starts at left guard) in 2017.
- Helped Leonard Fournette eclipse the 1,000-yard rushing mark in his rookie season.
- · Was on the Jaguars team that went to the AFC Championship.

#### 2016 - Jacksonville Jaguars

- In 2016, he competed in 10 games (four starts at left guard).
- In Weeks 12 and 13, he started each game and helped Jacksonville eclipse 150 rushing yards.

### 2015 - lacksonville laguars

Spent the entire 2015 season on the Jacksonville practice squad.

#### College - Minnesota State

- Appeared in 47 games (46 starts) on the offensive line at Minnesota State-Mankato.
- Set the school record in indoor shot put, outdoor shot put, indoor weight throw and outdoor hammer throw.
- As a redshirt senior, he started all 15 games and helped the team rush for 3,625 yards on the season.
- Earned D2Football.com First-Team All-America honors and was named to the NSIC South Division All-Conference First-Team.

• In 2013, he started all 12 games and earned Second-Team NSIC South Division All-Conference honors.

#### Prep - Omaha Central High School

- Attended Omaha Central High School
- Earned all-state honors in football and lettered in track and field, winning two state titles.

REED'S CAREER GAMES	
Year	GP/GS
2016 (Jax)	10/4
2017 (Jax)	6/3
2018 (Jax)	9/1
2019 (Mia)	5/1
2019 (Car)	3/0
2019 (Total)	8/1
2020 (Car)	14/14
2021 (Ind)	14/6
Totals	61/29





Chris Reed and Adam Thielen played together at Minnesota State-Mankato from 2010-12. Reed started at offensive line in 46 games for the Mavericks.



## JANARIUS ROBINSON

95

**POSITION:** Outside Linebacker **HEIGHT/WEIGHT:** 6-5/258

**DOB:** 5-4-98

HOMETOWN: Panama City, Florida

COLLEGE: Florida State ACQUIRED: D4c (#134) '21

NFL SEASON: 2 VIKINGS SEASON: 2

 2021 GP/GS
 Career GP/GS
 Playoffs GP/GS

 IR
 0/0
 0/0

## **OFF THE FIELD**

- Hurricane Michael destroyed his family's home in Panama City in 2018, and his family's new home was finished in 2020.
- Graduated from FSU with a bachelor's degree in sport management in December of 2019, becoming the first in his family to graduate college.
- · In summer 2022, hosted his first Win Within Foundation Youth Football and Cheer Camp in his hometown of Panama City, Florida.

## TRANSACTIONS

· Selected in the fourth round (134th overall) of the 2021 NFL Draft.

## **CAREER NOTES**

· Name is pronounced Ja-NAR-us.

#### 2021 - Minnesota Vikings

· Placed on Reserve/Injured prior to the start of the season.

#### College - Florida State

- Helped FSU to an Independence Bowl win over Southern Miss to cap a 7-6 season in 2017 and fell to Arizona State in the Sun Bowl following 2019 season.
- · Played under three head coaches during FSU tenure.
- 2020 All-ACC Academic Team and Seminole Scholar.
- · Started all nine games, recorded 26 tackles, 7.0 tackles for loss with 3.0 sacks, five QBH, two PBU and one blocked kick in 2020.
- Led team in sacks and hurries and was second in tackle for loss in 2020.
- · 2020 All-ACC Academic Team and Seminole Scholar.
- Appeared in all 13 games with 11 starts, recording 48 tackles, 9.0 tackles for loss with 3.0 sacks, two forced fumble, two fumble
  recoveries, 3 QBHs and 1 PBU in 2019, ranking third in ACC in FRs and led FSU in TFLs.
- · Appeared in all 12 games, with eight starts, recording 27 tackles, 3.0 tackles for loss, 1.0 sack, four QBHs and one PBU in 2018.
- · Played in eight games as a redshirt freshman in 2017, notching a sack and three tackles after redshirting in 2016.

### College - Bay

- · Played in U.S. Army All-American Bowl in January 2016.
- Totaled 7.0 sacks in his senior season, leading Bay High School to the playoffs for the first time in a decade.
- Collected USA TODAY All-USA Florida First-Team honors in 2015.
- Amassed 98 total tackles (69 solo), 8.0 sacks, four forced fumbles, a pair of blocked FGs, and a fumble recoveries in three years.

ROBINSON'S REGULAR SEASON STATISTICS											
Year	GP/GS	Solo	Asst.	Total TKL	Sacks	INTs	PBU	TFL	QВН	FF/FR	ST TKL
2021 (Mir	ı) IR	0	0	0	0.0	0	0	0	0	0/0	0
Total	IR	0	0	0	0.0	0	0	0	0	0/0	0

## **AUSTIN SCHLOTTMANN**





2021 GP/GS

10/1

POSITION: Guard/Center HEIGHT/WEIGHT: 6-6/300

DOB: 9-28-95

HOMETOWN: Brenham, Texas

COLLEGE: TCU ACQUIRED: FA '22 NFL SEASON: 4 **VIKINGS SEASON: 1** 

Playoffs GP/GS Career GP/GS 42/7 - DEN 0/0

## **OFF THE FIELD**

- Pronounced SHLOTE-man
- Was born on Sept. 18, 1995.

### TRANSACTIONS

- Signed by the Denver Broncos as a undrafted free agent on 5/1/18.
- Waived by Denver on 9/1/18.
- Signed to the Broncos practice squad on 9/2/18.
- Signed to a full contract by the Broncos on 12/31/18.
- Waived by the Broncos on 8/31/21.
- Signed by the Broncos on 11/9/21.
- Signed with the Minnesota Vikings on 3/18/22.

## **CAREER NOTES**

### 2021 - Denver Broncos

· Appeared in 10 games for the Broncos during the 2021 season, helping RB Melvin Gordon III (918) and rookie RB Javonte Williams (903) to 900-plus-yard seasons, becoming the first running back duo since Houston Texans RBs Arian Foster (1,224) and Ben Tate (942) in 2011 to accomplish this feat.

#### 2020 - Denver Broncos

- Appeared in all 16 games with Denver, making two starts at right guard.
- Allowed just one sack and was called for zero penalties.

### 2019 - Denver Broncos

- Played in all 16 games (four starts) after making the team out of training camp.
- Saw action as a reserve offensive lineman in games 1-12.

#### 2018 - Denver Broncos

· Entered the NFL as a college free agent on May 1 and spent his entire rookie season on Denver's practice squad.

#### College - TCU

- · Appeared in 51 games (29 starts) at Texas Christian University.
- · 2017 Honorable-Mention All-Big 12 as a senior. Made eight starts at center and six at right guard.
- Started 11 games as a junior and was chosen to the Big-12 Second Team despite missing two conference games.
- Played 13 games (4 starts) as a sophomore, earning starts at center and right guard.
- Saw action in all 13 games as a true freshman.

### Prep - Brenham High School

- Was a three-star recruit and ranked No. 5 in Texas and No. 35 nationally for offensive tackles by Scout.com.
- Teammates with WR Courtland Sutton while in high school.
- Did not allow a sack his senior season.

SCHLOTTMANN'S CAREER GAMES	
Year	GP/GS
2018 (Den)	PS
2019 (Den)	16/4
2020 (Den)	16/2
2021 (Den)	10/1
Year 2018 (Den)	42/7

## **HARRISON SMITH**

22

**POSITION:** Safety **HEIGHT/WEIGHT:** 6-2/211

**DOB:** 2-2-89

ACQUIRED: D1b (#29) '12 NFL SEASON: 11 VIKINGS SEASON: 11

COLLEGE: Notre Dame

HOMETOWN: Knoxville, Tennessee VI

### OFF THE FIELD

- Married wife, Madison, in spring 2021. The couple welcome their first child, Eleanor, in May 2022.
- Hosts annual Kickin' It With Harrison dodgeball event at the team's headquarters that welcomes Big Brothers Big Sisters of the Twin Cities, an organization he supports year-round.
- · Regularly visits the Hennepin County Juvenile Detention Center with teammates.
- Earned his pilot's license at a local Minnesota airport, attending classes and lessons during the offseason.
- Flew a 1944 B-25 Mitchell Bomber during a visit to the Fagan Fighters World War II Museum in Granite Falls, Minnesota in 2019.
- Graduated with a management-entrepreneurship degree in 2011 and played senior season as a graduate student.
- · His grandfather served in the U.S. Navy.
- · His cousin, Elaine Hendrix, is an actress and has appeared in such films and shows as Friends, NCIS, and The Parent Trap.

## **TRANSACTIONS**

- · Drafted in the first round (29th overall) of the 2012 NFL Draft by the Vikings.
- Signed to a four-year contract with Minnesota on 5/31/12.
- · Placed on IR by Minnesota on 10/18/13.
- · Activated from IR on 12/14/13.
- Re-signed to a five-year extension with Minnesota on 6/6/16.

## **CAREER NOTES**

- · Selected 29th overall in 2012 by the Vikings.
- · Became just the third Notre Dame player and third defensive back chosen by the Vikings in the first round in team history.
- Signed contract extension in 2016 and in 2021 offseason.
- · Has more sacks (16.5) than any other defensive back in franchise history.
- Has four career interception return TDs, a Vikings franchise record.
- · Tied Vikings rookie record with two interception return TDs on the season and was one shy of the team record for a season.
- · Became first Vikings rookie safety to start all 16 games.

#### Honors

- · Named First-Team All-Pro in 2017 by the AP, PFWA and Sporting News.
- Named Second-Team All-Pro in 2018 by the AP.
- Earned Pro Bowl honors in 2015, 2016, 2017, 2018, 2019 and 2021.
- Named to the All-NFL and All-NFC team by PFWA in 2017.
- The 2017 and 2020 Vikings Defensive Player of the Year as recognized as part of the annual Minnesota Football Honors.
- Named All-Rookie in 2012 by Pro Football Weekly/PFWA.
- · Voted the Vikings Rookie of the Year in 2012.
- NFC Defensive Player of the Week at Green Bay (12/23/17).

#### 2021 - Minnesota Vikings

- · Started season opener at Cincinnati (9/12) and had a sack.
- Posted nine tackles at Arizona (9/19) and eight tackles against Seattle (9/26), which ranked as the second-most on the team in both games.
- Recorded his second consecutive eight-tackle game against the Browns (10/3).
- · Led the team in tackles with nine against the Lions (10/10), Panthers (10/17) and Cowboys (10/31).
- · Missed the last two games on the Reserve/COVID-19 list.
- Sacked Aaron Rodgers and extended his franchise record for sacks among DBs to 15.5. (11/21)
- Notched his 29th career interception against the 49ers (11/28), tying Carl Lee for sixth all-time in Vikings history.
- Tied his single-season career high in sacks (3.0) with a takedown of Ben Roethlisberger against the Steelers (12/9), pushing his
  franchise record of sacks by a DB to 16.5.
- Eclipsed the 100 tackle mark against the Rams (12/26) for just the fourth time in his career, his first since 2016.

### 2020 - Minnesota Vikings

- Started all 16 games for the 5th time in his career.
- Capped season by leading team with 9 tackles and grabbing 5th INT of the season at Detroit (1/3/21), the 28th of his career.
- · Had 3rd INT of 2020 on Monday Night Football at Chicago (11/16).
- · Snared 1st INT of the season vs. Tennessee (9/27) and grabbed 2nd INT of season vs. Detroit (11/8).
- Started season-opener vs. Green Bay (9/13), his 9th straight Vikings opening-day start.

## 2019 - Minnesota Vikings

- Started all 15 games in which he appeared, finishing with 84 tackles and set career-highs with three forced fumbles and two fumble recoveries.
- Led the Vikings in Week 1 with nine tackles against Atlanta (9/8), moving into fifth place all-time among Vikings defensive backs with 703 career tackles in what was his 100th career game.

- · In his 100th career start, became the first Viking since Antoine Winfield (10/6/08 at New Orleans) to record a pass breakup, forced fumble, fumble recovery and tackle for loss in a game, doing so at Green Bay (9/15) all in the first half.
- Had seven solo tackles at Detroit, topping 500 career solo tackles.
- · Led the defense with eight tackles (6 solo) at Kansas City (11/3), while recording his 13th-career sack and one forced fumble.
- · Made four total tackles (2 solo) and one qaurterback hit vs. Denver (11/17) before exiting with a hamstring injury.
- Grabbed the 22nd interception of his career vs. Detroit (12/8), moving into a tie for seventh on the franchise interception list.
- Recorded six tackles, one tackle for loss, one fumble recovery, one interception and one pass defensed at LA Chargers (12/15), en route to surpassing Antoine Winfield for third-most tackles by a defensive back in franchise history.
- Set career high with his third forced fumble of season vs. Green Bay (12/23).
- Led Minnesota with a postseason career-high 11 tackles (8 solo) in its Wild Card win at New Orleans (1/5/20).
- Had eight tackles in the Divisional game at San Francisco (1/11/20).

#### 2018 - Minnesota Vikings

- Started all 16 games for the second consecutive season and the fourth time in his career, earning Second-Team Associated Press All-Pro honors and his fourth consecutive trip to the Pro Bowl.
- Set career highs in solo tackles (75) and tackles for loss (11) and tied career highs in sacks (3.0) and quarterback hurries (10).
- Became the first player since Landon Collins and Ryan Shazier in 2016 to record three interceptions and 3.0 sacks in a single season.
- Became the only player in franchise history with four career interception returns of 50+ yards by intercepting Sam Darnold in Week 7.
- Awarded NFC Defensive Player of the Week vs. San Francisco (9/9), where he became the Vikings career sacks leader by a DB (10.0) when he caught Jimmy Garoppolo in the fourth quarter. Also had eight tackles (7 solo) and a game-sealing interception.
- Recorded his third sack of the season vs. Arizona (10/14), tying his career-high season total set in 2014.
- Totaled five tackles (3 solo) one quarterback hurry, two passes defensed and one interception at NY Jets (10/21). Returned his third quarter interception of Sam Darnold 52 yards, the fourth interception return of 50+ yards in his career, a franchise record.
- Grabbed his third interception of the year vs. New Orleans (10/28), forcing Drew Brees' first interception of the 2018 season and becoming the 10th Viking with 20+ interceptions.
- Notched seven tackles (6 solo), one pass breakup and two tackles for loss at Detroit (12/23), the only NFL defensive back with three games of at least two tackles for loss in 2018.
- Recorded his 11th tackle for loss of the season vs. Chicago (12/30), setting a new single-season high.

#### 2017 - Minnesota Vikings

- Started all 16 games for the third time in his career and totaled 93 tackles with a team-high five interceptions, earning AP All-Pro honors, a trip to the Pro Bowl and All-NFL and All-NFC honors by PFWA.
- Became the second defensive back in 2017 to record a sack and an interception in the same game, totaling five tackles (4 solo) 1.5 sacks, two tackles for loss, four quarterback hurries, one interception and two passes defense vs. Green Bay (10/15).
- Recorded 10 tackles (7 solo), two quarterback hurries, a tackle for loss and a pass breakup vs. Cleveland (10/29) at Twickenham Stadium in London, England, as a part of the NFL's International Series.
- Posted four tackles (2 solo) and a tackle for loss vs. Cincinnati (12/17) to help the Vikings clinch the NFC North title.
- Had a standout performance at Green Bay (12/23) as the Vikings forced their first shutout of the Packers since 1971, totaling seven tackles (6 solo) and two interceptions.
- Made six tackles (4 solo), 1.0 sack, one tackle for loss and one quarterback hurry vs. New Orleans (1/14/18) in the Vikings Divisional Round victory.
- Had six solo tackles at Philadelphia (1/21/18) in NFC title game.

## 2016 - Minnesota Vikings

- · Played through an ankle injury and totaled 104 tackles and 2.0 sacks in 14 games, all starts, to earn his second career Pro Bowl.
- Had nine tackles (6 solo), one tackle for loss and one pass defensed at Tennessee (9/11), the first game in his home state since high school.
- Posted his second double-digit tackle performance of the season, tallying 10 total tackles (9 solo) and his second sack of the year vs Arizona (11/20)
- · Returned from injury at Green Bay (12/24) and registered four solo tackles to surpass 500 tackles in his career.

### 2015 - Minnesota Vikings

- Named to Pro Bowl for first time in his career.
- Vikings defense set the tone for NFC North Champions, ranking No. 5 in the NFL in scoring defense and jumping to No. 12 in the NFL in passing defense, No. 13 in total defense.
- Started all 13 regular-season games he played (missing 3 due to injury) and Wild Card Playoff game.
- Notched season-high 11 tackles vs. San Diego (9/27) and season-high eight solos vs. San Diego (9/27) and at Oakland (11/15).
- Sacked Matthew Stafford at Detroit (10/25) and shared sack of Aaron Rodgers at Green Bay (1/3/16) with DT Tom Johnson.
- Set Vikings record by returning his fourth career interception touchdown vs. NY Giants (12/27/15), breaking old mark of three shared by eight players.

### 2014 - Minnesota Vikings

- Led the team with a career-high five interceptions, which ranked tied for third in the NFL and tied for second in the NFC.
- His 150 INT return yards was second-best in the NFL.
- Led the team in tackles for the first time in his career.
- Only player in the NFL to have at least three interceptions and 3.0 sacks.
- Helped Vikings pass defense improve from 31st in 2013 to seventh in 2014.
- Career-long INT return for a TD Week 1 at St. Louis (9/7) when taking back an Austin Davis pass 81 yards for a TD, ninth-longest interception return in team history.

## 2013 - Minnesota Vikings

- Averaged more than eight tackles per game.
- Intercepted multiple passes (2) for the second time in his career, finishing second on the team.
- Snagged first interception of season at Chicago (10/15).
- Suffered injured toe vs. Carolina (10/13) and was placed on Injured Reserve for Recall.
- · Missed eight games from injury yet ranked fifth on team in tackles.

#### 2012 - Minnesota Vikings

- Record-setting season earned All-Rookie Team honors.
- Started all 16 games and Wild Card playoff game.
- Tied Vikings rookie record with two interception return touchdowns and was one shy of overall club record for a season.
- · Ranked tied for third in NFL with pair of interception return scores and ranked second among NFL rookies.
- Led all NFL safeties with two interception return touchdowns.
- Ranked second on team with 129 tackles and led team with 87 yards on interception returns and tied team-high with three interceptions.
- Set Vikings record with 16 starts by a rookie safety, passing previous high of 14 by Chuck Lamson in 1962.
- · Ranks third in INT return yards by a Vikings rookie.
- Had 10+ tackles in five games on the season and season-high 12 stops at Green Bay (12/2) and at St. Louis (12/16).
- · Notched Ione sack at Houston (12/23), catching Matt Schaub.

#### College - Notre Dame

- Started in 47 of his 51 collegiate contests.
- Is the only player in Irish history to register more than 200+ tackles (309), 15+ tackles for loss (18.5) in a career.
- Was the lone captain of the 2011 Fighting Irish, an honor only bestowed on four players at Notre Dame in the past 40 years
- Made 15 starts at LB before making switch to DB in 2009.
- Started final 38 games.
- Ranks second in ND history with 28 career pass breakups.
- · Set school record with three interceptions in a game vs. Miami in Sun Bowl.

#### Prep - Knoxville Catholic

- Named the Gatorade Player of the Year in Tennessee in 2006 at Knoxville Catholic HS.
- · Honored as 2006 American General Tennessee Mr. Football Back of the Year after rushing for 1,340 yards and 19 TDs.
- Named 2006 Tennessee Class 3A All-State DB.
- East Tennessee HS Player of the Year in 2007.
- Earned Tennessee Class 3A 1st-Team All-State as a junior.
- Plaved basketball.

	SMITH'S REGULAR SEASON STATISTICS										
Year G	P/GS	Solo	Asst.	Total TKL	Sacks	INTs	PD	TFL	QВН	FF/FR	ST TKL
2012 (Min) 16/	16	79	50	129	1.0	3 (87)	13	2	5	1/1	9
2013 (Min) 8/7	,	50	16	66	0.0	2 (4)	3	2	0	0/1	5
2014 (Min) 16/1	16	82	38	120	3.0	5 (150)	9	4	3	1/0	1
2015 (Min) 13/1	13	56	31	87	1.5	2 (35)	2	3	6	1/0	0
2016 (Min) 14/	14	70	34	104	2.0	0	3	4	5	0/2	0
2017 (Min) 16/	16	61	32	93	1.5	5 (42)	13	10	10	0/0	0
2018 (Min) 16/	16	75	20	95	3.0	3 (56)	8	11	10	1/2	0
2019 (Min) 15/1	15	65	19	84	1.0	3 (13)	12	5	4	3/2	0
2020 (Min) 16/1	16	54	35	89	0.5	5 (33)	10	2	5	0/0	0
2021 (Min) 15/1	15	83	31	114	3.0	1 (10)	7	3	5	1/0	0
Totals 145	/144	675	306	981	16.5	29 (440)	80	46	53	8/8	15

	SMITH'S POSTSEASON STATISTICS										
Year	GP/GS	Solo	Asst.	Total TKL	Sacks	INTs	PD	TFL	QBH	FF/FR	ST TKL
2012 (Mir	1) 1/1	7	1	8	0.0	0	0	2	0	0	0
2015 (Mir	1) 1/1	3	1	4	0.0	0	1	1	0	0/0	0
2017 (Mir	1) 2/2	10	2	12	1	0	1	1	1	0	0
2019 (Mir	1) 2/2	12	7	19	0.0	0	0	0	0	0/0	0
Playoffs	6/6	32	11	43	1.0	0	2	4	1	0/0	0

Tackles	13	vs. New England, 9/14/14	Forced Fumble1
Solo Tackles	10	3x, last vs. Wash., 11/17/17	Fumble Recovery
Interceptions	2	at Green Bay, 12/23/17	<b>QB Hurries</b>
Long INT Return	81t	at St. Louis, 9/7/14	Passes Defensed 3 2x, last at New Orleans, 9/21/14
INT Return TDs	1	4x, last vs. NY Giants, 12/27/15	Tackles for Loss 2.0 5x, last at Detroit, 12/23/18
Sacks	1.5	vs. Green Bay, 10/15/17	

SMITH'S INTERCEPTIONS	
GAME	
vs. Arizona, 10/21/12	
@ Green Bay, 12/2/12	
vs. Chicago, 12/9/12	
@ Chicago, 9/15/13	Jay Cutler1 (0)
vs. Cleveland, 9/22/13	Brian Hoyer1 (4)
@ St. Louis, 9/7/14	Austin Davis1 (81t)
vs. Atlanta, 9/28/14	Matt Ryan 1 (1)
@ Green Bay, 10/2/14	Matt Flynn1 (5)
@ Chicago, 11/16/14	Jay Cutler1 (52)
@ Miami, 12/21/14	Ryan Tannehill1 (11)
@ Denver, 10/4/15	Peyton Manning1 (0)
vs. NY Giants, 12/27/15	Eli Manning 1 (35t)
vs. Tampa Bay, 9/24/17	Jameis Winston 1 (12)
at Chicago, 10/9/17	Mitchell Trubisky 1 (-6)
vs. Green Bay, 10/15/17	Brett Hundley 1 (19)
at Green Bay, 12/23/17	Brett Hundley 2 (17)
vs. San Francisco, 9/9/18	Jimmy Garoppolo1 (4)
at New York Jets, 10/21/18	Sam Darnold1 (52)
vs. New Orleans, 10/28/18	Drew Brees1 (0)
vs. Oakland, 9/22/19	Derek Carr 1 (13)
vs. Detroit, 12/8/19	David Blough1 (0)
at LA Chargers, 12/15/19	Philip Rivers1 (0)
vs. Tennessee, 9/27/20	Ryan Tannehill 1 (16)
vs. Detroit, 11/8/20	Matthew Stafford1 (0)
at Chicago, 11/16/20	Nick Foles1 (8)
vs. Jacksonville, 12/6/20	
at Detroit, 1/3/21	
at San Francisco, 11/28/21	
Total	, , ,,

SMITH'S TOUCHDOWNS GAME	DLAV
vs. Arizona, 10/21/12. vs. Chicago, 12/9/12. © St. Louis, 9/7/14 vs. NY Giants, 12/27/15.	31 INT return56 INT reutrn81 INT return
vs. NY Giants, 12/27/15 Total	35 INT return 4 (4 INTs)

SMITH'S SACKS		
GAME	QB	SACK
@ Houston, 12/23/12	T.J. Yates	1.0
@ St. Louis, 9/7/14	Austin Davis	1.0
vs. Carolina, 11/30/14	Cam Newton	1.0
vs. New York Jets, 12/7/14	Geno Smith	1.0
@ Detroit, 10/25/15	Matthew Stafford	1.0
@ Green Bay, 1/3/16	Aaron Rodgers	0.5
@ Carolina, 9/25/16	Cam Newton	1.0
vs. Arizona, 11/20/16	Carson Palmer	1.0
vs. Green Bay, 10/15/17	Brett Hundley	1.5
vs. San Francisco, 9/9/18	Jimmy Garoppolo	1.0
vs. Buffalo, 9/23/18	Josh Allen	1.0
vs. Arizona, 10/14/18	Josh Rosen	1.0
at Kansas City, 11/3/19	Matt Moore	1.0
vs. Jacksonville, 12/6/20	Mike Glennon	0.5
at Cincinnati, 9/12/21	Joe Burrow	1.0
vs. Green Bay, 11/21/21	Aaron Rodgers	1.0
vs. Pittsburgh, 12/9/21	Ben Roethlisberger.	1.0
Total	-	16.5

## HARRASSIN' SMITH

Safety Harrison Smith set a Vikings record with his 4th career INT return TD, snapping the mark of 3 that was shared by 8 players. Smith's nose for the end zone has made him one of the top big-play defenders in the NFL since he entered the league in 2012.

VIKINGS CAREER INTERCEPTIONS RETURNED PLAYER	
Harrison Smith	
Darren Sharper	3/18
Jimmy Hitchcock	
Dewayne Washington	3/10
Audray McMillian	3/19
Joey Browner	3/37
Bobby Bryant	3/51
Ed Sharockman	3/40
Rip Hawkins	3/12
·	

Rip Hawkins	3/12
VIKINGS SEASON INTERCEPTIONS RETURNED FO	
Jimmy Hitchcock, 1998	
Darren Sharper, 2005	2
Carl Lee. 1988	2
Dewayne Washington, 1994	2
Anthony Parker, 1994	2
Audray McMillian, 1992	2
Harrison Smith, 2012	2

VIKINGS CAREER INT RETURNS OF 50+ YARDS		
PLAYER, YEARS Harrison Smith, 2012-20		
Charlie West, 1968-73	3 (89, 54, 50)	

VIKINGS SINGLE-SEASON SACKS BY DEFENSIVE	
PLAYER, YEAR	SACKS
Robert Griffith, 1999	4.0
Mackensie Alexander. 2018	4.0
Harrison Smith, 2014, 2018, 2021	3.0
Brian Williams, 2003	3.0
Joey Browner, 1990	3.0
Tommy Hannon. 1979	3.0
1011111, 110111011, 1373 1111111111111111111111111111111	
VIKINGS CAREER SACKS BY DEFENSIVE BACKS	
PLAYER	SACKS
Harrison Smith	16.5
Joey Browner	9.5
Robert Griffith	75
Karl Kassulke	75
Naii Nassuike	/
VIKINGS CAREER TACKLES BY DEFENSIVE BACK	re .
PLAYER	
Tommy Hannon	
Joey Browner	007
Harrison Smith	30/
Antoine Winfield	
Robert Griffith	
Carl Lee	
Paul Krause	
John Turner	553

			SM	TH'S G	AME-BY	-GAME	(*STAF	RTS)			
2012	MIN	U	A	T	TFL	SK	QH	FF	FR	INT	PD
1/9	JAX*	3	4	7	0	0.0	0	0	0	0	1
1/16	@ IND*	7	2	9	0	0.0	0	0	0	0	1
/23	SF*	3	6	9	0	0.0	0	0	0	0	1
/27	@ DET*	3	2	5	0	0.0	0	0	0	0	3
0/7	TEN*	2	0	2	0	0.0	0	0	1	0	0
0/14	@ WAS*	1	3	4	0	0.0	0	0	0	0	1
0/21	ARI*	5	4	9	0	0.0	0	0	0	1	1
0/28	TB*	10	1	11	0	0.0	0	0	0	0	0
1/4	@ SEA*	6	4	10	0	0.0	0	0	0	0	0
1/18	DET*	4	3	7	0	0.0	0	0	0	0	0
	@ CHI*	5	2	7	1	0.0	0	0	0	0	0
1/25	@ GB*	8	4	12	0	0.0	0	0	0	1	1
2/2											
2/10	CHI*	4	3	7	0	0.0	1	0	0	1	1
12/16	@ STL*	8	4	12	0	0.0	0	0			0
2/23	@ HOU*	5	5	10	1	1.0	4	1	0	0	1
2/30	GB*	5	3	8	0	0.0	0	0	0	0	2
P/GS:	16/16	79	50	129	2	1.0	5	1	1	3	13
2012 Pla	ayoffs	U	A	T	TFL	SK	QH	FF	FR	INT	PD
/5/13	@ GB*	7	1	8	2	0.0	0	0	0	0	0
P/GS:		7	1	8	2	0.0	0	0	0	0	0
	., .		-			0.0				_ •	
2013	MIN	U	Α	T	TFL	SK	QH	FF	FR	INT	PD
9/9	@ DET*	7	3	10	0	0.0	0	0	1	0	1
9/15	@ CHI*	8	3	11	0	0.0	0	0	0	1	1
3/22	CLE*	6	0	6	1	0.0	0	0	0	1	1
9/22	PIT*	6	2	8	0	0.0	0	0	0	0	0
	CAR*	3	3	6	0	0.0	0	0	0	0	0
10/13							U	U	U	U	U
0/21	@ NYG	INJURED RES									
10/27	GB @ DAL	INJURED RES									
11/3		, -									
1/7	WAS	INJURED RES									
1/17	@ SEA	INJURED RES									
1/24	@ GB	INJURED RES									
12/1	CHI	INJURED RES									
2/8	@ BAL	INJURED RES									
2/15	PHI	6	3	9	0	0.0	0	0	0	0	0
2/22	@ CIN*	6	1	7	0	0.0	0	0	0	0	0
2/29	DET*	8	1	9	1	0.0	0	0	0	0	0
GP/GS:	8/7	50	16	66	2	0.0	0	0	1	2	3
2014	MIN	U	Α	T	TFL	SK	QH	FF	FR	INT	PD
1/7	@ STL*	4	0	4	1	1.0	2	0	0	1	1
1/14	NE*	7	6	13	0	0.0	0	0	0	0	0
1/21	@ NO*	4	4	8	0	0.0	0	0	0	0	3
1/28	ATL*	5	4	9	0	0.0	0	0	0	1	1
	@ GB*	6	1	7	0	0.0	0	0	0	1	1
U/Z		2	2	4	0	0.0	0	0	0	0	0
	DET*					0.0	1	1	0	0	0
0/12	DET*  @ BUF*	5	0	5	0	U.U					
0/12 0/19	@ BUF*	5						Ω	Ο		Ω
0/12 0/19 0/26	@ BUF* @ TB*	5 2	4	6	0	0.0	0	0	0	0	0
0/12 0/19 0/26 1/2	@ BUF* @ TB* WAS*	5 2 10	4 2	6 12	0	0.0 0.0	0	0	0	0	0
0/12 0/19 0/26 1/2 1/16	@ BUF* @ TB* WAS* @ CHI*	5 2 10 2	4 2 2	6 12 4	0 0 0	0.0 0.0 0.0	0 0 0	0	0	0 0 1	0 1
0/12 0/19 0/26 1/2 1/16 1/23	@ BUF* @ TB* WAS* @ CHI* GB*	5 2 10 2 6	4 2 2 6	6 12 4 12	0 0 0	0.0 0.0 0.0 0.0	0 0 0 0	0 0 0	0 0 0	0 0 1 0	0 1 1
0/12 0/19 0/26 1/2 1/16 1/23 1/30	@ BUF* @ TB* WAS* @ CHI* GB* CAR*	5 2 10 2 6 6	4 2 2 6 2	6 12 4 12 8	0 0 0 0 2	0.0 0.0 0.0 0.0 1.0	0 0 0 0	0 0 0	0 0 0	0 0 1 0	0 1 1 0
0/12 0/19 0/26 1/2 1/16 1/23 1/30 2/7	@ BUF* @ TB* WAS* @ CHI* GB* CAR* NYJ*	5 2 10 2 6 6 7	4 2 2 6 2 2	6 12 4 12 8	0 0 0 0 2 1	0.0 0.0 0.0 0.0 1.0	0 0 0 0 0	0 0 0 0	0 0 0 0	0 0 1 0 0	0 1 1 0 0
10/12 10/19 10/26 11/2 11/16 11/23 11/30 12/7	@ BUF* @ TB* WAS* @ CHI* GB* CAR* NYJ* @ DET*	5 2 10 2 6 6 7	4 2 2 6 2 2 0	6 12 4 12 8 9	0 0 0 0 2 1	0.0 0.0 0.0 0.0 1.0 1.0	0 0 0 0 0	0 0 0 0 0	0 0 0 0 0	0 0 1 0 0 0	0 1 1 0 0
10/2 10/12 10/19 10/26 11/2 11/16 11/23 11/30 12/7 12/14 12/21	@ BUF* @ TB* WAS* @ CHI* GB* CAR* NYJ*	5 2 10 2 6 6 7	4 2 2 6 2 2	6 12 4 12 8	0 0 0 0 2 1	0.0 0.0 0.0 0.0 1.0	0 0 0 0 0	0 0 0 0	0 0 0 0	0 0 1 0 0	0 1 1 0 0

2047	MIN				Te: -					114	
2015	MIN	U	A	I 10	TFL	SK	ÓН	FF O	FR	INT	PD
9/14	@ SF*	7	3	10	0	0.0	0	0	0	0	0
9/20	DET*	4	3	7	0	0.0		1			
9/27	SD* @ DEN*	8	3 4	11	1	0.0	1	0	0	0	0 1
10/4 10/18	KC*	4	2	8 5	0	0.0	0	0	0	1	0
10/16	@ DET*	4	4	8	1	1.0	0	0	0	0	0
11/1	@ CHI*	3	5	8	0	0.0	2	0	0	0	0
11/8	STL*	2	0	2	0	0.0	1	0	0	0	0
11/15	@ OAK*	8	2	10	0	0.0	0	0	0	0	0
11/22	GB*	3	2	5	0	0.0	0	0	0	0	0
11/29	@ ATL	,	2	,	U	INAC		U	U	U	U
12/6	SEA*	2	0	2	1	0.0	0	0	0	0	0
12/10	@ AZ	_	· ·		•	INAC		U	U	U	0
12/20	CHI					INAC					
12/27	NYG*	3	3	6	0	0.0	0	0	0	1	1
1/3/16	@ GB*	5	0	5	0	0.5	0	0	0	0	0
GP/GS:		56	31	87	3	1.5	6	1	0	2	2
2015 Pla	ayoffs	U	A	T	TFL	SK	QН	FF	FR	INT	PD
1/10/16	SEA*	3	1	4	1	0.0	0	0	0	0	1
GP/GS:	1/1	3	1	4	1	0.0	0	0	0	0	1
2046	MIN				TEI	CI/	OII				
2016	MIN	U	A	Ţ	TFL	SK	ÓН	FF	FR	INT	PD
9/11	@ TEN*	6	3	9	1	0.0	0	0	0	0	1
9/18	GB*	5	3	8	0	0.0	0	0	0	0	0
9/25	@ CAR*	6	0	6	1	1.0	1	0	0	0	0
10/3	NYG*	6	3	9	0	0.0	0	0	0	0	0
10/9	HOU* @ PHI*	5 4	3 7	8	0	0.0	0	0	0	0	1
10/23 10/31	@ CHI*	4	2	11 6	0	0.0	0	0	1	0	0
11/6	DET*	5	4	9	0	0.0	1	0	0	0	0
11/13	@ WAS*	3	3	6	0	0.0	0	0	0	0	1
11/20	ARI*	9	1	10	1	1.0	1	0	0	0	0
11/24	@ DET*	3	4	7	0	0.0	2	0	0	0	0
12/1	DAL*	7	1	8	1	0.0	0	0	0	0	0
12/11	@ JAX	,		U			TIVE	U	U	U	U
12/18	IND						TIVE				
12/24	@ GB*	4	0	4	0	0.0	0	0	0	0	0
1/1/17	CHI*	3	0	3	0	0.0	0	0	0	0	0
GP/GS:		70	34	104	4	2.0	5	0	1	0	3
2017	MIN	U	A	T	TFL	SK	QH	FF	FR	INT	PD
9/11	NO*	3	4	7	0	0.0	0	0	0	0	1
9/17	@ PIT*	2	4	6	0	0.0	0	0	0	0	0
9/24	TB*	6	2	8	0	0.0	0	0	0	1	2
10/1	DET*	4	0	4	1	0.0	1	0	0	0	0
10/9	@ CHI*	1	5	6	1	0.0	1	0	0	1	2
10/15	GB*	4	1	5	2	1.5	4	0	0	1	2
10/22	BAL*	2	2	4	1	0.0	0	0	0	0	0
10/29	@ CLE*	7	3	10	1	0.0	2	0	0	0	1
11/12	@ WAS	10	2	12	2	0.0	0	0	0	0	0
11/19	LAR*	2	0	2	0	0.0	0	0	0	0	2
11/23	@ DET*	4	2	6	0	0.0	0	0	0	0	1
12/3	@ ATL*	5	1	6	0	0.0	1	0	0	0	0
12/10	@ CAR*	0	1	1	0	0.0	0	0	0	0	0
12/17	CIN*	2	2	4	1	0.0	0	0	0	0	0
12/23	@ GB*	5	2	7	1	0.0	1	0	0	2	2
12/31	CHI*	4	1	5	0	0.0	0	0	0	0	2
GP/GS:	16/16	61	32	93	10	1.5	10	0	0	5	15
2017 Pla	ayoffs	U	A	T	TFL	SK	QH	FF	FR	INT	PD
1/14	NO*	4	2	6	1	1.0	0	0	0	0	1
1/21	@ PHI*	6	0	6	0	0.0	0	0	0	0	0
GP/GS:	2/2	10	2	12	1	1.0	0	0	0	0	1

2018	MIN	U	A	T	TFL	SK	QH	FF	FR	INT	PD
9/9	SF*	7	1	8	2	1.0	1	0	1	1	1
9/16	@ GB*	6	2	8	1	0.0	0	0	0	0	1
9/23	BUF*	4	1	5	1	1.0	1	1	0	0	0
9/27	@ LAR*	2	0	2	0	0.0	0	0	0	0	0
10/7	@ PHI*	4	1	5	0	0.0	2	0	0	0	2
10/14	ARI*	4	3	7	1	1.0	1	0	0	0	0
10/21	@ NYJ*	3 4	2	5 5	0	0.0	1	0	0	1	2
10/28 11/4	NO* DET*	5	1 2	7	0	0.0	0	0	0	1 0	1 0
11/18	@ CHI*	7	1	8	2	0.0	0	0	1	0	0
11/25	GB*	4	1	5	1	0.0	0	0	0	0	0
12/2	@ NE*	8	0	8	0	0.0	4	0	0	0	0
12/10	@ SEA*	4	3	7	0	0.0	0	0	0	0	0
12/16	MIA*	1	1	2	0	0.0	0	0	0	0	0
12/23	@ DET*	6	1	7	2	0.0	0	0	0	0	1
12/30	CHI*	6	0	6	1	0.0	0	0	0	0	0
GP/GS:		75	20	95	11	3.0	10	1	2	3	8
2019	MIN	U	A	T	TFL	SK	QН	FF	FR	INT	PD
9/9	ATL*	8	1	9	0	0.0	0	0	0	0	2
9/15	@ GB*	5	1	6	1	0.0	0	1	1	0	1
9/22	OAK*	3	2	5	0	0.0	0	0	0	1	1
9/29	@ CHI*	2	2	4	0	0.0	0	0	0	0	1
10/6	@ NYG*	4	2	6	0	0.0	0	0	0	0	2
10/13	PHI*	4	0	4	0	0.0	1	0	0	0	0
10/20	@ DET*	7	0	7	0	0.0	0	0	0	0	0
10/24	WAS*	3	0	3	0	0.0	0	0	0	0	0
11/3	@ KC*	6	2	8	1	1.0	1	1	0	0	1
11/10	@ DAL*	3	1	4	0	0.0	1	0	0	0	0
11/17	DEN*	2	2	4	0	0.0	1	0	0	0	0
12/2	@ SEA*	6	4	10	0	0.0	0	0	0	0	1
12/8	DET*	3	0	3	1	0.0	0	0	0	1	2
12/15	@ LAC*	5	1	6	1	0.0	0	0	1	1	1
12/23	GB* CHI	4	1	5	1	0.0 DID NO	0	1	0	0	0
12/29 <b>GP/GS:</b>		65	19	84	5	1.0	4	3	2	3	12
ur/us:	15/15	05	13	04	-	1.0	-			•	12
2019 Pla		U	A	T	TFL	SK	QH	FF	FR	INT	PD
1/5	@ NO*	8	3	11	0	0.0	0	0	0	0	0
1/11 CD/CC	@ SF*	4 12	4	8	0	0.0	0	0	0	0	0
GP/GS:	2/2	12	7	19	0	0.0	0	0	0	0	0
2020	MIN	U	A	T	TFL	SK	QH	FF	FR	INT	PD
9/13	GB*	4	0	4	0	0.0	0	0	0	0	0
9/20	@ IND*	4	1	5	0	0.0	0	0	0	0	1
9/27	TEN*	4	5	9	1	0.0	1	0	0	1	1
10/4	@ HOU*	1	2	3	0	0.0	0	0	0	0	0
10/11 10/18	@ SEA* ATL*	1 2	1	2	0	0.0	1	0	0	0	0
11/1	@ GB*	5	3	8	0	0.0	0	0	0	0	1
11/8	DET*	7	3	10	0	0.0	1	0	0	1	1
11/16	@ CHI*	0	0	0	0	0.0	1	0	0	1	2
11/22	DAL*	4	4	8	0	0.0	0	0	0	0	0
11/29	CAR*	2	4	6	1	0.0	0	0	0	0	0
12/6	JAX*	2	4	6	0	0.5	1	0	0	1	2
12/13	@ TB*	3	3	6	0	0.0	0	0	0	0	0
12/20	CHI*	1	2	3	0	0.0	0	0	0	0	1
12/25	@ NO*	5	3	8	0	0.0	0	0	0	0	0
1/3/21	@ DET*	7	2	9	0	0.0	0	0	0	1	1
GP/GS:		54	35	89	2	0.5	5	0	0	5	10

2021	MIN	U	A	T	TFL	SK	QH	FF	FR	INT	PD
9/12	at CIN*	5	1	6	1	1.0	1	0	0	0	0
9/19	at ARZ*	8	1	9	0	0.0	0	0	0	0	0
9/26	SEA*	6	2	8	0	0.0	0	0	0	0	1
10/3	CLE*	5	3	8	0	0.0	0	0	0	0	0
10/10	DET*	5	4	9	0	0.0	0	0	0	0	1
10/17	at CAR*	8	1	9	0	0.0	0	0	0	0	0
10/31	DAL*	7	2	9	0	0.0	0	1	0	0	1
11/7	at BAL					RESERVE	/COVID-19				
11/14	at LAC					RESERVE	/COVID-19				
11/21	GB*	4	0	4	1	1.0	2	0	0	0	0
11/28	at SF*	6	5	11	0	0.0	0	0	0	1	2
12/5	at DET*	4	1	5	0	0.0	0	0	0	0	0
12/9	PIT*	4	1	5	1	1.0	1	0	0	0	1
12/20	at CHI*	7	1	8	0	0.0	0	0	0	0	0
12/26	LAR*	7	2	9	0	0.0	1	0	0	0	1
1/2/22	at GB*	5	3	8	0	0.0	0	0	0	0	0
1/9/22	CHI*	2	4	6	0	0.0	0	0	0	0	0
GP/GS: 1	5/15	83	31	114	3	3.0	5	1	0	1	7

# **HARRISON SNARES IT**

Harrison Smith is tied for sixth in Vikings history with 29 career INTs and holds the club record with 4 INT-return touchdowns.

#### VIKINGS CAREER INTERCEPTIONS PLAYER ......INTERCEPTIONS Paul Krause..... Bobby Bryant ..... Ed Sharockman.... .37 Joey Browner..... Nate Wright..... 32 ... 29 Carl Lee lohn Turner ..... Orlando Thomas ..... ..... 22 Antoine Winfield .....

# VIKINGS CAREER INTERCEPTION RETURN YARDAGE Paul Krause..... Ed Sharockman..... Bobby Bryant..... John Turner .....

Harrison Smith .......440



Harrison Smith hosted more than 100 participants at TCO Performance Center for his 5th annual Big Brothers Big Sisters dodgeball event in 2019.

# 15

# **IHMIR SMITH-MARSETTE**



**POSITION:** Wide Receiver **HEIGHT/WEIGHT:** 6-1/185

**DOB:** 8-29-99

HOMETOWN: Newark, NJ

COLLEGE: lowa

ACQUIRED: D5a (#157) '20

NFL SEASON: 2
VIKINGS SEASON: 2

# OFF THE FIELD

- Majored in sport and recreation management.
- · Interested in helping charities that benefit the homeless.

# **TRANSACTIONS**

· Drafted in the fifth round (157th overall) of the 2021 NFL Draft.

### **CAREER NOTES**

- · Named Big Ten's Rodgers-Dwight Return Specialist of the Year in 2018 and 1st-Team All-Big Ten return specialist by media.
- · Scored on 98 and 95-yard KORs during his lowa career.
- · Was the only WR drafted by the Vikings in 2021 and part of 44-member Big Ten draft class, 2nd-only to the SEC's 65.
- Caught his first career touchdown pass from Kirk Cousins on Monday Night Football against the Bears (12/20).

### 2021 - Minnesota Vikings

- Made NFL debut at Cincinnati (9/12).
- Returned a season-long kick for 24 yards against Seattle (9/26).
- Caught his first pass in the NFL from Kirk Cousins against the Dallas Cowboys on Sunday Night Football (10/31).
- Caught his first career touchdown pass from Kirk Cousins on Monday Night Football against the Bears (12/20).
- · Had the best game of his young career, catching three passes for 103 yards and a touchdown against the Bears (1/9).

### College - Iowa

- · Left Iowa with a 28.7 KOR avg, 2nd all-time in the Big Ten.
- · Had 1,520 career KOR yards with 1,615 career receiving yards and 274 yards on the ground, #10 in lowa career all-purpose yards.
- In 2019 Holiday Bowl vs. USC, scored by rush/receive/return, only the 2nd Hawkeye to do so, en route to being named Holiday Bowl
  Offensive MVP.
- · Was Honorable Mention All-Big Ten in 2019 and 2020 by league coaches and media.
- Was a 2018 2nd-Team All-Big Ten by AP as an all-purpose player and Honorable Mention as a WR by conference media.
- Made 1st career start and scored opening 2 TDs of his career at lowa State in annual Cy-Hawk Trophy game, a 44-41 OT win in only
  his 2nd career game as a true freshman.

### Prep - Weequahic

- · Helped Weequahic go 12-0 and win state title as a senior and was the lone Division I player to come from his high school team.
- · Standout in track as a hurdler.

	SMITH-MARSETTE'S REGULAR SEASON STATISTICS											
				RECEIVING	;				RUSHING			
Year	GP/GS	Att.	Yds.	Avg.	Lg.	TD	No.	Yds.	Avg.	Lg.	TD	ST TKL
2021 (Min)	8/1	5	116	23.2	44t	2	0	0	0.0	0	0	0
CD/CS- 9/1		-	116	72.7	44+	2	n	n	0.0	n	n	n

	KICKOFF RETURNS							PUNT RETURNS					
Year	GP/GS	No.	Yds.	Avg.	Lg.	TD	No.	Yds.	Avg.	Lg.	TD		
2021 (Min)	8/1	4	83	20.8	24	0	0	0	0.0	0	0		
GP/GS: 8/1		4	83	20.8	24	0	0	0	0.0	0	0		

Rushing Attempts N/A	<b>Receptions</b>
Rushing Yards N/A	Long Reception 44vs. Chicago, 1/9/22
Long Rush	<b>Receiving TD</b> 1
Rushing TDN/A	<b>Receiving Yards</b> 103vs. Chicago, 1/9/22
Punt ReturnsN/A	<b>KO Returns</b> 2vs. Seattle, 9/26/21
Long KO Return24vs. Seattle, 9/26/21	Long Punt ReturnN/A

SMITH MARSETTE'S TOUCHDOWNS (* - playoffs)  GAMEPLAY at Chicago, 12/20/217 pass from Cousins									
GAME	PLAY								
at Chicago, 12/20/21	7 pass from Cousins								
vs. Chicago, 1/9/22  Total	44 pass from Cousins								
Total	2 (2 Receiving)								

			SMI	TH-MAR	SETTE	'S GAM	E-BY-G	AME			
				RECEIVING					RUSHING		
2021	MIN	Att.	Yards	Avg.	Long	TD	No.	Yards	Avg.	Long	TD
9/12	at CIN	0	0	0.0	0	0	0	0	0.0	0	0
9/19	at ARZ	0	0	0.0	0	0	0	0	0.0	0	0
9/26	SEA	0	0	0.0	0	0	0	0	0.0	0	0
10/3	CLE			INACTIVE			0	0	0.0	0	0
10/10	DET			INACTIVE			0	0	0.0	0	0
10/17	at CAR			INACTIVE			0	0	0.0	0	0
10/31	DAL	1	6	6.0	6	0	0	0	0.0	0	0
11/7	at BAL			INACTIVE			0	0	0.0	0	0
11/14	at LAC			INACTIVE			0	0	0.0	0	0
11/21	GB			INACTIVE			0	0	0.0	0	0
11/28	at SF			INACTIVE			0	0	0.0	0	0
12/5	at DET			INACTIVE			0	0	0.0	0	0
12/9	PIT	0	0	0.0	0	0	0	0	0.0	0	0
12/20	at CHI	1	7	7.0	7t	1	0	0	0.0	0	0
12/26	LAR			INACTIVE			0	0	0.0	0	0
1/2/22	at GB	0	0	0.0	0	0	0	0	0.0	0	0
1/9/22	CHI	3	103	34.3	44t	1	0	0	0.0	0	0
GP/GS: 8	3/1	5	116	23.2	44t	2	0	0	0.0	0	0



# IRV SMITH, JR.





POSITION: Tight End HEIGHT/WEIGHT: 6-2/240

**DOB:** 8-9-98

HOMETOWN: New Orleans, Louisiana

COLLEGE: Alabama ACOUIRED: D2 (#50) '19

NFL SEASON: 4 VIKINGS SEASON: 4

 2021 GP/GS
 Career GP/GS
 Playoffs GP/GS

 IR
 29/14
 2/1

### OFF THE FIELD

- · Comes from football family that includes father, Irv, Sr., and his uncle, Ed, who played in the NFL.
- Father was first-round pick of the Saints in 1993 (20th overall) and went on to play seven seasons with New Orleans (5), San Francisco (1) and Cleveland (1), catching 183 passes with 15 TDs in 95 career games.
- · Uncle, Ed, played in the NFL from 1997-99 with Washington, Atlanta, Philadelphia and Detroit.
- Ed caught a pass for Atlanta against the Vikings in the 1998 NFC title game.
- · Born in Arizona and lived there until age 14 when family moved to New Orleans.
- · Majored in kinesiology at Alabama. Hopes to open a gym following his football career.

### **TRANSACTIONS**

· Drafted in the second round (50th overall) of the 2019 NFL Draft.

# **CAREER NOTES**

- · Notched 36 receptions in 2019, setting a new Vikings record for receptions by a rookie TE.
- Caught his first NFL touchdown vs. Denver on 11/17/19.
- His teams went 41-3 overall at Alabama, won 2017 National Championship, played in national title game all three seasons and won SEC Championships in 2016 and 2018.
- · Set Vikings rookie TE record with 36 catches.
- Played on a 7-on-7 team with Vikings 2020 rookie Cameron Dantzler as a youth.
- Turned 21 and played in first pro game, the 2019 preseason opener in his hometown of New Orleans, on 8/9/19.
- The highest-drafted Viking from Alabama since LB Dwayne Rudd in first round (No. 20) in 1997.
- · Selected with No. 50 overall pick, the second Viking selected at that spot, joining RB Ed Marinaro from Cornell in 1972.

### 2021 - Minnesota Vikings

Spent the entire season on Reserve/Injured list.

### 2020 - Minnesota Vikings

- · Ranked third on team with 365 yards receiving and set career-best with five touchdown catches.
- Tied Vikings record for a TE with two-touchdown day at New Orleans (12/25) and vs. Detroit (11/8).
- Set career-high with six catches and tied career-high two touchdowns at New Orleans (12/25), ending day with six catches for 53 vards.
- Had team-high 63 yards, with a 25-yard long, and scored on a 14-yard pass from Kirk Cousins at Tampa Bay (12/13).
- Caught a pair of passes for 23 yards vs. Dallas (11/22).
- Inactive at Chicago (11/16), vs. Carolina (11/29) and vs. Jacksonville (12/6) with injury.
- Notched career-high two touchdown receptions vs. Detroit (11/8) in a 34-20 victory, catching nine- and 1-yard touchdowns from Kirk Cousins.
- Had four catches for 55 yards with a career-long of 36 vs. Atlanta (10/18), his second straight four-catch, 50+ yard game.
- Started at Seattle (10/11) and set career-high with 64 yards on four catches with a long of 25.
- · Played in season opener vs. Green Bay (9/13) and caught one pass for 11 yards.
- · Made his first start of season at Indianapolis (9/20).

## 2019 - Minnesota Vikings

- Notched 36 receptions in 2019, setting a new Vikings record for receptions by a rookie TE, while appearing in all 16 regular-season (7 starts) and two postseason games (1 start).
- · Made his NFL debut vs. Atlanta in Week 1 (9/8).
- Earned his first career start and caught his first career pass for -1 yards at Green Bay (9/15).
- Started at Detroit (10/20), setting a new career high with five receptions and matching his career high of 60 receiving yards.
- Caught the first touchdown reception of his NFL career vs. Denver (11/17), a 10-yard pass from Kirk Cousins, jump-starting a 20-point comeback en route to a 27-23 victory.
- · Caught his second touchdown of the season at the LA Chargers (12/15), a 1-yard reception to end the opening drive.
- Made his NFL postseason debut by starting in the Wild Card win at New Orleans (1/5/20).
- Caught three passes in the Divisional game at San Francisco (1/11/20).

# College - Alabama

- · Set Alabama record for touchdown catches in a season by a TE with seven and yards with 710 as a junior in 2018.
- Declared for NFL Draft following his junior year.
- · Was the fourth of 10 Alabama players drafted in 2019.

- · Named Second-Team All-SEC by league coaches and was a Second-Team All-America choice by the AFCA.
- · Ranked fourth on team with 44 catches, 710 yards and seven TDs, averaging 16.1 yards per catch.
- Had 28 of his catches result in a first down or TD and had 11 catches of 20+ yards.
- · Played in nine games a true freshman in 2016.

### Prep - Brother Martin

- · Earned Honorable Mention 5A All-State as a senior at Brother Martin High in New Orleans.
- · Tabbed as a 4-star recruit by ESPN.com and as the No. 6 TE prospect in the nation.
- · Had 31 catches for 558 yards and 4 TDs as a senior.

SMITH JR.'S REGULAR SEASON STATISTICS												
RECEIVING RUSHING												
Year	GP/GS	Att.	Yds.	Avg.	Lg.	TD	No.	Yds.	Avg.	Lg.	TD	ST TKL
2019 (Min)	16/7	36	311	8.6	29	2	0	0	0.0	0	0	1
2020 (Min)	13/7	30	365	12.2	36	5	0	0	0.0	0	0	1
2021 (Min)	IR	0	0	0.0	0	0	0	0	0.0	0	0	0
GP/GS: 29/1	4	66	676	10.2	36	7	0	0	0.0	0	0	0

	SMITH JR.'S POSTSEASON STATISTICS											
				RECEIVING	;				RUSHING			
Year	GP/GS	No.	Yds.	Avg.	Lg.	TD	Att.	Yds.	Avg.	Lg.	TD	ST TKL
2019 (Min)	2/1	3	39	13.0	21	0	0	0	0.0	0	0	0
GP/GS: 2/1		3	39	13.0	21	0	0	0	0.0	0	0	0

SINGLE-GAME CAREER HIGHS (* - playoffs)										
Rushing Attempts N/A	<b>Receptions</b> 6									
Rushing Yards N/A	Long Reception 36 vs. Atlanta, 10/18/20									
Long Rush N/A	<b>Receiving TD</b> 22x, last at New Orleans, 12/25/20									
Rushing TDN/A	<b>Receiving Yards</b> 64 at Seattle, 10/11/20									

SMITH'S TOUCHDOWNS	
GAME	PLAY
vs. Denver, 11/17/19	10 pass from Cousins
at LA Chargers, 12/15/19	1 pass from Cousins
vs. Detroit, 11/8/20	9 pass, 1 pass from Cousins
at Tampa Bay, 12/13/20	14 pass from Cousins
at New Orleans, 12/25/20	2 pass, 4 pass from Cousins
Total	7 (7 receiving)

PLAY
pass from Cousins
1 (1 receiving)

				SMITH,	JR.'S G	AME-B	/-GAMI	Ē			
				RECEIVING	;				RUSHING		
2019	MIN	Att.	Yards	Avg.	Long	TD	No.	Yards	Avg.	Long	TD
9/8	ATL	0	0	0.0	0	0	0	0	0.0	0	0
9/15	@ GB*	1	-1	-1.0	-1	0	0	0	0.0	0	0
9/22	OAK	3	60	20.0	26	0	0	0	0.0	0	0
9/29	@ CHI	1	5	5.0	5	0	0	0	0.0	0	0
10/6	@ NYG*	0	0	0.0	0	0	0	0	0.0	0	0
10/13	PHI*	2	29	14.5	29	0	0	0	0.0	0	0
10/20	@ DET*	5	60	12.0	28	0	0	0	0.0	0	0
10/24	WAS*	3	21	7.0	11	0	0	0	0.0	0	0
11/3	@ KC	4	33	8.3	21	0	0	0	0.0	0	0
11/10	@ DAL*	5	34	6.8	9	0	0	0	0.0	0	0
11/17	DEN	3	20	6.7	10t	1	0	0	0.0	0	0
12/2	@ SEA	1	6	6.0	6	0	0	0	0.0	0	0
12/8	DET*	3	21	7.0	13	0	0	0	0.0	0	0
12/15	@ LAC	2	8	4.0	7	1	0	0	0.0	0	0
12/23	GB	2	4	2.0	5	0	0	0	0.0	0	0
12/29	CHI	1	11	11.0	11	0	0	0	0.0	0	0
GP/GS:	16/7	36	311	8.6	29	2	0	0	0.0	0	0
2019	PLAYOFFS			RECEIVING					RUSHING		
Year	GP/GS	Att.	Yds.	Avg.	Lg.	TD	No.	Yds.	Avg.	Lg.	TD
1/5/20	@ NO*	0	0	0.0	0	0	0	0	0.0	0	0
1/11/20	@ SF	3	39	13.0	21	0	0	0	0.0	0	0
GP/GS: :	2/1	3	39	13.0	21	0	0	0	0.0	0	0

				RECEIVING					RUSHING		
2020	MIN	Att.	Yards	Avg.	Long	TD	No.	Yards	Avg.	Long	TD
9/13	GB	1	11	11.0	11	0	0	0	0.0	0	0
9/20	@ IND*	1	3	3.0	3	0	0	0	0.0	0	0
9/27	TEN	0	0	0.0	0	0	0	0	0.0	0	0
10/4	@ HOU	0	0	0.0	0	0	0	0	0.0	0	0
10/11	@ SEA*	4	64	16.0	25	0	0	0	0.0	0	0
10/18	ATL*	4	55	13.8	36	0	0	0	0.0	0	0
11/1	@ GB	1	16	16.0	16	0	0	0	0.0	0	0
11/8	DET	2	10	5.0	9t	2	0	0	0.0	0	0
11/16	@ CHI					INA	TIVE				
11/22	DAL*	2	23	11.5	12	0	0	0	0.0	0	0
11/29	CAR					INA	TIVE				
12/6	JAX					INA	TIVE				
12/13	@ TB	4	63	15.8	25	1	0	0	0.0	0	0
12/20	CHI*	3	37	12.3	21	0	0	0	0.0	0	0
12/25	@ NO*	6	53	8.8	14	2	0	0	0.0	0	0
1/3/21	@ DET*	2	30	15.0	25	0	0	0	0.0	0	0
GP/GS: 1	3/7	30	365	12.2	36	5	0	0	0.0	0	0



Since being selected in the secound round of the 2019 draft (50th overall), Smith has recorded 66 receptions for 676 yards and seven touchdowns.







POSITION: Defensive Line HEIGHT/WEIGHT: 6-3/300

DOB: 4-19-97

HOMETOWN: Moultrie, Georgia

COLLEGE: Arkansas ACQUIRED: FA '21 NFL SEASON: 2 VIKINGS SEASON: 2

2021 GP/GS Career GP/GS Playoffs GP/GS 1/0 1/0

# **OFF THE FIELD**

- Father, Fred, served in the National Guard.
- Earned degree in finance at Arkansas and played his final collegiate season as a graduate.
- Named to SEC Community Service Team as a junior in college and represented team on the 2018 SEC Leadership Council.

# **TRANSACTIONS**

- Originally entered the NFL as a rookie free agent on 4/30/20.
- Waived by Los Angeles Chargers on 8/25/21.
- Signed to Minnesota's practice squad on 10/5/21.

# **CAREER NOTES**

- Spent time as a rookie and in 2021 with LA Chargers.
- Originally entered NFL as a rookie free agent on 4/30/20.
- Joined Vikings practice squad in October 2021.
- Teammates with fellow Vikings DT Armon Watts at Arkansas.

#### 2021 - Minnesota Vikings

- · Released by LA Chargers on 8/25.
- Signed by Vikings to practice squad on 10/5.
- Spent offseason and training camp with Chargers.
- · Played in his first career game, playing 20 snaps and recording 20 tackles.

## 2020 - Los Angeles Chargers

- Spent entire season on Chargers practice squad.
- Joined team as an undrafted rookie on 4/30/20.

# College - Arkansas

- Started 24 of his 40 games played at Arkansas from 2016-19.
- Had 76 tackles, 5.0 sacks and 12 TFLs in his career.
- · Team went 7-6 and played in Belk Bowl as a freshman in 2016.

### **Prep - Colquitt County**

- · First-Team All-Region at Colquitt County High in Georgia.
- Helped team to an undefeated 15-0 state title run in 2014.
- Moved from North Stanly High in New London, North Carolina, to Georgia where he was an all-state choice as a junior.

	SMITH'S REGULAR SEASON STATISTICS											
Year	GP/GS	Solo	Asst.	Total TKL	Sacks	INTs	PBU	TFL	QBH	FF/FR	ST TKL	
2020 (LA	C) PS	0	0	0	0.0	0	0	0	0	0/0	0	
2021 (Min	ı) 1/0	1	2	3	0.0	0	0	0	0	0/0	0	
Totals	1/0	1	2	3	0.0	0	0	0	0	0/0	0	

			SMIT	H'S REC	GULAR	SEASON	STATI	STICS			
2021	MIN	U	A	T	TFL	SK	ÕН	FF	FR	INT	PD
9/12	at CIN					Not Wit	th Team				
9/19	at ARZ					Not Wit	th Team				
9/26	SEA					Not Wit	th Team				
10/3	CLE					Not Wit	th Team				
10/10	DET					Practice	e Sqaud				
10/17	at CAR					Practice	2 Sqaud				
10/31 DAL* Practice Sqaud											
11/7	at BAL					Practice	2 Sqaud				
11/14	at LAC					Practice	e Sqaud				
11/21	GB					Practice	e Sqaud				
11/28	at SF	1	2	3	0	0.0	0	0	0	0	0
12/5	at DET					Practice	2 Sqaud				
12/9	PIT					Practice	2 Sqaud				
12/20	at CHI					Practice	2 Sqaud				
12/26	LAR					Practice	2 Sqaud				
1/2	at GB					Practice	2 Sqaud				
1/9	CHI					Practice	2 Sqaud				
GP/GS: 1	/0	1	2	3	0	0.0	0	0	0	0	0

# TYE SMITH



POSITION: Cornerback HEIGHT/WEIGHT: 6-0/190

DOR: 5-3-93

HOMETOWN: Raleigh, North Carolina

COLLEGE: Towson

ACOUIRED: FA (Tenn.) '21

NEL SEASON: 7 VIKINGS SEASON: 2

2021 GP/GS Career GP/GS Plavoffs GP/GS 0/0 5/0 45/7

## OFF THE FIELD

- Majored in sports management with a minor in business.
- Comes from a family of eight children.

## TRANSACTIONS

- Drafted in the fifth round (170th overall) of the 2015 NFL Draft by the Seattle Seahawks.
- Waived by Seattle on 9/3/16.
- Added to Seattle's practice squad on 9/8/16.
- Cut by Seattle on 9/20/16.
- Add to Washington's practice squad on 9/27/16.
- Signed by Tennessee to Future/Reserve contract 1/5/17.
- Waived by Tennessee on 11/2/19.
- Signed by Tennessee on 11/5/19.
- Re-signed to one-year contract by Tennessee on 4/21/20.
- Released by Tennessee on 9/5/20 and signed to practice squad on 9/7/20.
- Activated from Tennessee's practice squad on 9/14/20.
- Placed on IR/Designated for return by Tennessee on 11/24/20.
- Activated from IR/Designated for return by Tennessee on 11/28/20.
- Signed to one-year contract with Minnesota on 6/3/21.
- Released by Minnesota on 8/31/21.
- Signed by Minnesota on 3/28/22.

### CAREER NOTES

- Free agent acquisition saw playoff action in 2017, 2019 and 2020 with Tennessee, helping 2019 club to the AFC Championship Game.
- Has started career-high three games each of the past two seasons and notched first career touchdown by taking a blocked field goal back 63 yards at Indianapolis (12/1/19).
- Hosts annual football camps as part of his Simple Greatness programs that encourage youth to achieve and reach their full
- During time with Tennessee, helped team to three playoff berths in four seasons, including going from No. 6 seed in AFC in 2019 to the AFC Championship Game at Kansas City after posting road wins over New England and Baltimore.
- Drafted by Seattle in fifth round (#170 overall) in 2015.
- Played in four games as a rookie in 2015 but waived following preseason in 2016, joining Seattle practice squad on 9/8/16.
- Waived from Seattle practice squad on 9/20/16 and joined Washington practice squad on 9/27/16 where he spent the rest of the
- Signed by Tennessee as a free agent on 1/1/17, starting a four-season tenure with the Titans.
- Spent 2020 training camp with Tennessee, released on 9/5/20 and signed to practice squad the following day. Moved from practice squad to active roster on 9/14/20.
- Placed on Titans Injured Reserve on 11/7/20, designated to return from IR on 11/28/20 and played the following day at Indianapolis (11/29)
- Signed as a free agent by Minnesota on 6/3/21.

### 2021 - Minnesota Vikings

- Started the season on the practice squad.
- Appeared in his first game with the Vikings after being a standard elevation from the practice squad (10/10).
- Elevated from the practice to the active roster against the Los Angeles Chargers (11/14).
- Elevated from the practice to the active roster against the Chicago Bears (12/20).
- Made three tackles against the Packers on Sunday Night Football (1/2).

#### 2020 - Tennessee Titans

- Matched career-high three starts and played in 12 regular-season games, also playing in Wild Card playoff game vs. Baltimore.
- Helped Tennessee win the AFC South with an 11-5 mark.
- Started games vs. Pittsburgh (10/25), at Jacksonville (12/13) and vs. Detroit (12/20).
- Had season-high four tackles vs. Pittsburgh (10/25) and added five yards of interception return yardage after Dane Cruikshank lateraled him the ball following an INT off Ben Roethlisberger on the final play of the first half.
- Spent 2020 training camp with Tennessee, released on 9/5/20 and signed to practice squad the following day. Moved from practice squad to active roster on 9/14/20.
- Was inactive for game at Cincinnati (11/1), was placed on Titans Injured Reserve on 11/7/20, designated to return from IR on 11/28/20 and played the next day at Indianapolis (11/29).

#### 2019 - Tennessee Titans

- Moved into starting lineup late in the season for the playoff-bound Titans, starting three of the final five games of the season and
  playing in all three postseason games as the club went from the No. 6 seed in the AFC to playing in the AFC Championship Game
  after a pair of upset road wins at New England and Baltimore in the Wild Card and Divisional Rounds, respectively.
- In consecutive weeks, had a hand in a Titans TD, returning a blocked Adam Vinatieri FG by Dane Cruikshank 63 yards for a touchdown
  at Indianapolis (12/1) and the following week had a forced fumble on Raiders TE Darren Waller that was recovered and returned for a
  score by Titans LB Kamalei Correa at Oakland (12/8).
- Started games at Oakland (12/8), vs. Houston (12/15) and at Houston (12/29).
- Had career-high eight tackles in consecutive games at Indianapolis (12/1) and at Oakland (12/8).
- · Was inactive for six of the opening 10 games of the season before moving into the lineup for more playing time.
- Was off the Titans roster for one game, waived on 11/2 and re-signed on 11/5, missing game at Carolina (11/3).

#### 2018 - Tennessee Titans

Placed on Injured Reserve on 7/31/18 after suffering an injury during training camp in his second season with the club.

#### 2017 - Tennessee Titans

- Earned first career start and played in 15 regular-season games for the playoff-bound Titans, who went 9-7 and finished runner-up
  in the AFC South.
- · Started both playoff games in Wild Card win at Kansas City and Divisional Round loss at New England.
- Started first career game at LA Rams (12/24) and notched then-career high six tackles.
- · Notched eight special teams tackles during the season.
- Snared first career INT on a deflected Jay Cutler pass at Miami (10/8) and returned it 14 yards.
- · Had five tackles in Wild Card playoff game at Kansas City and three more in Divisional Round game at New England.

#### 2016 - Washington/Seattle

- Moved from Seattle practice squad to Washington practice squad during the season; was not elevated to the 53-man roster during the season.
- · Teammates with Vikings QB Kirk Cousins during time with Washington.
- Spent training camp and preseason with Seattle as a second-year player for Seahawks, but was waived following preseason and
  joined their practice squad on 9/8.
- Waived from Seattle practice squad on 9/20/16 and joined Washington practice squad on 9/27/16 where he spent the rest of the season.

#### 2015 - Seattle

- Made 53-man roster coming out of preseason as a fifth-round pick (#170 overall) and played in four games during the season but
  was inactive for 10 games in regular season and both playoff contests.
- Seahawks went 10-6, runner-up in the NFC West and advanced to the playoffs, playing Wild Card game at Minnesota and Divisional Round game vs. Carolina.
- · Played in first career game vs. Chicago (9/27) and recorded a special teams tackle, his lone stats for his rookie season.
- Played vs. Detroit (10/5), vs. Cleveland (12/10) and vs. St. Louis (12/27).

### College - Towson

- Made 42 starts in 50 games at Towson, ending his Tigers career ranked No. 5 in career tackles with 312 and added five interceptions
  (1 TD) and 28 PD.
- Helped 2013 and 2011 squads to CAA titles. The 2013 club went 13-3, playing in the FCS Championship Game against North Dakota State.
- Started all 12 games as a senior in 2014 en route to All-America honors by The Associated Press for the FCS and a First-Team All-Colonial Athletic Association nod.
- · As a junior, had career-best 103 tackles and started 15 of 16 games on the season, earning Second-Team All-CAA.
- Started all 11 games as a sophomore in 2012, led team with 75 tackles and was named Third-Team All-CAA.
- · Made four starts in 11 games as a true freshman in 2010 and snared a pair of interceptions.

### Prep - Wakefield

• Standout CB/WR/KR at Wakefield High in Raleigh, North Carolina.

	SMITH'S REGULAR SEASON STATISTICS											
Year GP/GS	Solo	Asst.	Total TKL	Sacks	INTs	PD	TFL	QВН	FF/FR	ST TKL		
2015 (Sea) 4/0	0	0	0	0.0	0	0	0	0	0/0	1		
2016 (Sea/Was) PS	0	0	0	0.0	0	0	0	0	0/0	0		
2017 (Ten) 15/1	10	1	11	0.0	1 (14)	1	0	0	0/0	8		
2018 (Ten) IR	0	0	0	0.0	0	0	0	0	0/0	0		
2019 (Ten) 9/3	19	5	24	0.0	0	0	0	0	2/0	4		
2020 (Ten) 12/3	10	4	14	0.0	0 (5)	1	1	0	0/0	1		
2021 (MIN) 5/0	3	0	3	0.0	0	0	0	0	0/0	0		
Totals 45/7	40	12	52	0.0	1 (19)	2	1	0	2/0	14		

	SMITH'S POSTSEASON STATISTICS											
Year	GP/GS	Solo	Asst.	Total TKL	Sacks	INTs	PD	TFL	QВН	FF/FR	ST TKL	
2017 (Ten)	2/2	6	1	7	0.0	0	0	0	0	0/0	2	
2019 (Ten	) 3/0	2	1	3	0.0	0	0	0	0	0/0	2	
2020 (Ten	) 1/0	0	0	0	0.0	0	0	0	0	0/0	0	
Playoffs	6/2	8	2	10	0.0	0	0	0	0	0/0	4	

Tackles	8	2x, last at Oak., 12/8/19	Forced Fumble
Solo Tackles	6	3x, last at Oak., 12/8/19	Tackle for Loss 1 at Jacksonville, 12/13/20
Interceptions	1	at Miami, 10/8/17	Pass Defensed 1 at Jacksonville, 12/13/20
Long INT Return	. 14	at Miami, 10/8/17	<b>Spec Tms Tkls</b>
BFL Return TDs	1	at Indianapolis, 12/1/19	

SMITH'S INTERCEPTION	IS
GAME	QBINT (Yds)
@ Miami, 10/8/17	Jay Cutler 1 (14)
	Ben Roethlisberger 0 (5)
Total	1 (19)
SMITH'S TOUCHDOWNS	1 (19)
SMITH'S TOUCHDOWNS	•
SMITH'S TOUCHDOWNS	

2015	SEA	U	Α	T	TFL	SK	QH	FF	FR	INT	PD	
9/13	@ STL					DID NO	T PLAY					
9/20	@ GB					INAC	TIVE					
9/27	CHI	0	0	0	0	0.0	0	0	0	0	0	
10/5	DET	0	0	0	0	0.0	0	0	0	0	0	
10/11	@ CIN		INACTIVE									
10/18	CAR					INAC	TIVE					
10/22	@ SF					DID NO	T PLAY					
11/1	@ DAL					INAC	TIVE					
11/15	ARI					INAC	TIVE					
11/22	SF					INAC	TIVE					
11/29	PIT					INAC	TIVE					
12/6	@ MIN					INAC	TIVE					
12/13	@ BAL					INAC	TIVE					
12/20	CLE	0	0	0	0	0.0	0	0	0	0	0	
12/27	STL	0	0	0	0	0.0	0	0	0	0	0	
1/3/16	@ ARI					INAC	TIVE					
GP/GS: 4	4/0	1	2	3	0	0.0	0	0	0	0	0	
2015 Pla	yoffs	U	A	T	TFL	SK	QН	FF	FR	INT	PD	
1/14/16	@MIN					INAC	TIVE					
1/21/16	@CAR					INAC	TIVE					
GP/GS: :	2/2	0	0	0	0	0.0	0	0	0	0	0	

2016	SEA/WAS	U	A	T	TFL	SK	QН	FF	FR	INT	PD	
9/11	MIA					DID NO	T PLAY					
9/18	@ LAR					INAC	TIVE					
						TO WASHIN	IGTON 9/27					
10/2	CLE			PRACTICE SQUAD								
10/9	@ BAL			PRACTICE SQUAD								
10/16	PHI					PRACTIC	E SQUAD					
10/23	@ DET					PRACTIC	E SQUAD					
10/30	@ CIN					PRACTIC	E SQUAD					
11/13	MIN					PRACTIC	E SQUAD					
11/20	GB					PRACTIC	E SQUAD					
11/24	@ DAL					PRACTIC	E SQUAD					
12/4	@ ARI					PRACTIC	E SQUAD					
12/11	@ PHI					PRACTIC	E SQUAD					
12/19	CAR					PRACTIC	E SQUAD					
12/24	@ CHI					PRACTIC	E SQUAD					
1/1/17	NYG					PRACTIC	E SQUAD					
GP/GS: 0	/0	0	0	0	0	0.0	0	0	0	0	0	

2017	TEN		U		A		1	r		TFL		SK	QH	FF	FR	INT	PD
9/10	OAK		1		0			1		0		0.0	0	0	0	0	0
9/17	@ JAX											INAC	TIVE				
9/24	SEA		0		0		(	)		0		0.0	0	0	0	0	0
10/1	@ HOU		0		0		(	)		0		0.0	0	0	0	0	0
10/8	@ MIA		0		0		(	)		0		0	0	0	0	1	1
10/16	IND	0	0	0	0	0.0	0	0	0	0	0						
10/22	@ CLE	0	0	0	0	0.0	0	0	0	0	0						
11/5	BAL	0	0	0	0	0.0	0	0	0	0	0						
11/12	CIN	0	0	0	0	0.0	0	0	0	0	0						
11/16	@ PIT	0	0	0	0	0.0	0	0	0	0	0						
11/26	@ IND	0	0	0	0	0.0	0	0	0	0	0						
12/3	HOU	0	0	0	0	0.0	0	0	0	0	0						
12/10	@ ARI	0	0	0	0	0.0	0	0	0	0	0						
12/17	@ SF		0		0		(	)		0		0.0	0	0	0	0	0
12/24	LAR*		6		0		6	5		0		0.0	0	0	0	0	0
12/31	JAX		3		1		4	1		0		0.0	0	0	0	0	0
GP/GS: 1	15/1		10		1		1	1		0		0.0	0	0	0	1	1

2017 Play	offs/	U	A	T	TFL	SK	QН	FF	FR	INT	PD
1/6/18	@ KC*	3	1	4	0	0.0	0	0	0	0	0
1/13/18	@ NE*	3	0	3	0	0.0	0	0	0	0	0
GP/GS: 2	/2	6	1	7	0	0.0	0	0	0	0	0

2018	TEN	U	A	T	TFL	SK	QН	FF	FR	INT	PD
9/9	@ MIA					RESERVE	/INJURED				
9/16	HOU					RESERVE	/INJURED				
9/23	@ JAX					RESERVE	/INJURED				
9/30	PHI					RESERVE	/INJURED				
10/7	@ BUF					RESERVE	/INJURED				
10/14	BAL					RESERVE	/INJURED				
10/21	@ LAC					RESERVE	/INJURED				
11/5	@ DAL					RESERVE	/INJURED				
11/11	NE					RESERVE	/INJURED				
11/18	@ IND					RESERVE	/INJURED				
11/26	@ HOU					RESERVE	/INJURED				
12/2	NYJ					RESERVE	/INJURED				
12/6	JAX					RESERVE	/INJURED				
12/16	@ NYG					RESERVE	/INJURED				
12/22	WAS					RESERVE	/INJURED				
12/30	IND					RESERVE	/INJURED				
GP/GS: 0	1/0	0	0	0	0	0.0	0	0	0	0	0

9/8 e CLE 9/15 IND 9/15 IND 9/15 IND 9/19 e JAX 10 0 0 0 0 0 0 0 0 0 0 0 0 0 0 0 0 0 0	2019	TEN	U	A	T	TFL	SK	QH	FF	FR	INT	PD
9/19   9   AX   0   0   0   0   0   0   0   0   0	9/8	@ CLE					INAC	TIVE				
1979   ATL	9/15	IND					INAC	TIVE				
10/6   BUF	9/19	@ JAX	0	0	0	0	0.0	0	0	0	0	0
19/13	9/29	@ ATL					INAC	TIVE				
19/20   LAC   0   0   0     0.0     0.0   0   0   0   0   0   0   0   0	10/6	BUF					INAC	TIVE				
19/27   TB	10/13											
11/3	10/20											
11/10			0	0	0				0	0	0	0
12/1 (e) NO 6 2 8 0.0 1 0 0 0 0 1 1 1 1 1 1 1 1 1 1 0 0 0 0												
12/28			-	2	•					0	0	0
12/15 HOU" 3 1 4 0.0 0 0 0 0 0 0 12/29 @HOU" 4 0 0 4 0.0 0 0 0 0 0 0 0 12/29 @HOU" 4 0 0 4 0.0 0 0 0 0 0 0 0 0 0 0 0 0 0 0												
12/22 NO 0 0 0 0 0.0 0 0 0 0 0 0 0 0 0 0												
12/29												
CP/CS:9/3   19   5   24     0.0     2   0   0   0   0   0   0   0   0   0												
2019 Playoffs												
	ui / uu.	<i>-,,-</i>					0.0					
	2019 Pla	ayoffs	U	Α	Ţ	TFL	SK	QH	FF	FR	INT	PD
1/11	1/4											
	1/11											
	1/19	@ KC					0.0		0	0	0	0
9/14 © DEN 0 0 0 0 0 0 0 0 0 0 0 0 0 0 0 0 0 0 0	GP/GS:	3/0	2	1	3		0.0		0	0	0	0
9/14 © DEN 0 0 0 0 0 0 0 0 0 0 0 0 0 0 0 0 0 0 0												
9/14 © DEN 0 0 0 0 0 0 0 0 0 0 0 0 0 0 0 0 0 0 0	2020	TEN	U _	Α	T	TFL	SK	QH_	FF	FR	INT	PD
9/27 @ MIN	9/14	@ DEN	0	0	0	0	0.0		0	0	0	0
10/13	9/20	JAX	1	1	2	0	0.0	0	0	0	0	0
10/18   HOU	9/27	@ MIN	0	0	0	0	0.0	0	0	0	0	0
10/25 PIT* 3 1 4 0 0.0 0 0 0 0 0 0 0 1 11/1 @ CIN	10/13				2							
11/1   Q C IN	10/18											
11/8	10/25		3	1	4	0			0	0	0	0
11/12												
11/22								-				
11/29												
12/6			0	0	0	0			0	0	0	0
12/13												
12/20 DET* 1 1 2 0 0.0 0 0 0 0 0 0 0 12/27 @GB 0 0 0 0 0 0 0 0 0 0 0 0 0 0 0 0 0 0 0												
12/27												
1/3/21 @ HOU												
10												
1/10/21   BAL   0   0   0   0   0   0   0   0   0												
1/10/21   BAL   0   0   0   0   0   0   0   0   0												
MIN	2020 Pl	ayoffs	U	A	T	TFL	SK	QН	FF	FR	INT	PD
MIN												
9/12 at CIN	GP/GS:	1/0	0	0	0	0	0.0	0	0	0	0	0
9/12 at CIN												
9/19 at ARZ	2021		U	A	T	TFL		•	FF	FR	INT	PD
9/26 SEA												
10/3								•				
10/10 DET 0 0 0 0 0 0 0 0 0 0 0 0 0 0 0 0 0 0 0												
10/17 at CAR PRACTICE SQUAD 10/31 DAL PRACTICE SQUAD 11/17 at BAL PRACTICE SQUAD 11/14 at LAC 0 0 0 0 0 0 0 0 0 0 0 11/21 GB PRACTICE SQUAD 11/22 at SF PRACTICE SQUAD 11/28 at SF PRACTICE SQUAD 12/5 at DET PRACTICE SQUAD 12/9 PIT PRACTICE SQUAD 12/20 at CHI 0 0 0 0 0 0 0 0 0 0 0 12/20 at CHI 0 0 0 0 0 0 0 0 0 0 0 12/26 LAR 12/22 at CB 3 0 3 0 0.0 0 0 0 0 0 0 0 1/9/22 CHI 0 0 0 0 0 0.0 0 0 0 0		DET	O	n	0	0	_	L 2ÓOAD	O	n	n	n
10/31   DAL			J	J	U	U		E SULIAD.	U	U	U	U
11/7 at BAL PRACTICE SQUAD  11/14 at LAC 0 0 0 0 0 0 0 0 0 0 0 0  11/21 GB PRACTICE SQUAD  11/28 at SF PRACTICE SQUAD  12/5 at DET PRACTICE SQUAD  12/9 PIT PRACTICE SQUAD  12/9 At CHI 0 0 0 0 0 0 0 0 0 0 0 0  12/20 at CHI 0 0 0 0 0 0 0 0 0 0 0 0  12/22 at CB 3 0 3 0 0.0 0 0 0 0 0 0  1/9/22 CHI 0 0 0 0 0 0.0 0 0 0 0												
11/14 at LAC 0 0 0 0 0 0 0 0 0 0 0 0 0 1 1/21 GB PRACTICE SQUAD PR												
11/21 GB PRACTICE SQUAD 11/28 at SF PRACTICE SQUAD 12/5 at DET PRACTICE SQUAD 12/9 PIT PRACTICE SQUAD 12/20 at CHI 0 0 0 0 0 0 0 0 0 0 0 12/26 LAR RESERVE/COVID-19 1/2/22 at CB 3 0 3 0 0.0 0 0 0 0 0 1/9/22 CHI 0 0 0 0 0 0.0 0 0 0			n	n	n	n			O	n	n	n
11/28 at SF PRACTICE SQUAD 12/5 at DET PRACTICE SQUAD 12/9 PIT PRACTICE SQUAD 12/20 at CHI 0 0 0 0 0 0 0 0 0 0 12/20 at CAR 1/2/22 at CB 3 0 3 0 0.0 0 0 0 0 0 1/9/22 CHI 0 0 0 0 0 0.0 0 0 0			,	,	Ü				3			J
12/5 at DET PRACTICE SQUAD 12/9 PIT PRACTICE SQUAD 12/20 at CHI 0 0 0 0 0 0 0 0 0 0 0 12/26 LAR 1/2/22 at CB 3 0 3 0 0.0 0 0 0 0 0 1/9/22 CHI 0 0 0 0 0.0 0 0 0 0												
12/9 PIT PRACTICE SQUAD  12/20 at CHI 0 0 0 0 0 0 0 0 0 0  12/26 LAR  RESERVE/COVID-19  1/2/22 at GB 3 0 3 0 0.0 0 0 0 0 0  1/9/22 CHI 0 0 0 0 0.0 0 0 0 0	12/5											
12/20 at CHI 0 0 0 0 0 0 0 0 0 0 0 0 0 1 12/26 LAR RESERVE/COVID-19 11/2/22 at GB 3 0 3 0 0.0 0 0 0 0 0 0 1/9/22 CHI 0 0 0 0 0 0.0 0 0 0 0 0	12/9											
12/26 LAR RESERVE/COVID-19 1/2/22 at GB 3 0 3 0 0.0 0 0 0 0 0 1/9/22 CHI 0 0 0 0 0.0 0 0 0	12/20		0	0	0	0			0	0	0	0
1/2/22 at GB 3 0 3 0 0.0 0 0 0 0 0 1/9/22 CHI 0 0 0 0 0.0 0 0 0	12/26						RESERVE					
	1/2/22											
GP/GS: 5/0 3 0 3 0 0.0 0 0 0 0	1/9/22											
	GP/GS:	5/0	3	0	3	0	0.0	0	0	0	0	0

# **Za'DARIUS SMITH**





2021 GP/GS

91/48

**POSITION:** Outside Linebacker **HEIGHT/WEIGHT:** 6-4/272

**DOB:** 9-8-92

HOMETOWN: Greenville, Alabama

COLLEGE: Kentucky ACQUIRED: FA '22 NFL SEASON: 8 VIKINGS SEASON: 1

**Career GP/GS** 91/48 (58/16 - BAL, 33/32 - GB) **Playoffs GP/GS** 6/5 (5/4 - GB, 1/1 - BAL)

# **OFF THE FIELD**

- Participated in the Green Bay Packers Give Back Bowling Event in 2019 to raise money for the Wisconsin Court Appointed Special Advocates (CASA) Association, whose programs champion the needs of abused and neglected children.
- Gave hundreds of pizzas away to people in his hometown of Greenville in April 2020.
- · Hosts a Fourth of July event each year in his hometown that includes fireworks, air jumps and waterslides.
- · Older brother, Bob Meeks, played center at Auburn (1988-91) and for the Denver Broncos (1992-94).
- Cousin, Davern Williams, was an all-conference defensive lineman at Troy (1999-2003), was drafted in the seventh round by the Miami Dolphins (2003), played for the NY Giants (2004), and now is an assistant coach at UAB.

### **TRANSACTIONS**

- Drafted by the Baltimore Ravens in the fourth round (No. 122 overall) on 5/2/2015.
- Signed a four-year deal with the Green Bay Packers on 3/14/19.
- Placed on the non-football injury list by the Packers on 7/27/21.
- · Activated from the non-football injury list by the Packers on 8/16/21.
- Placed on Reserve/Injured by the Packers on 9/17/21.
- Released by the Packers on 3/14/22.
- · Signed with the Minnesota Vikings on 3/23/22.

# **CAREER NOTES**

#### 2021 - Green Bay Packers

- Only played in one game during the 2021 regular season and got injured in the first game.
- · Returned for the Packers playoff game, posting a sack against the 49ers.

#### 2020 - Green Bay Packers

- · Named to the Pro Bowl for the second straight year and was named Second-Team All-Pro by AP for the first time.
- · Also selected to the All-NFC team by the Pro Football Writers of America.
- Started all 16 contests and was tied for fourth in the NFL with 12.5 sacks and tied for third with a career-best four forced fumbles (most by a Packer since LB Julius Peppers posted four in 2014).
- Led the team and ranked in the top 10 among NFL linebackers in QB hits (23, No. 2) and tackles for a loss (12, t-No. 6) and also
  posted 52 tackles (35 solo), two passes defensed and two fumble recoveries.
- · Was the first Packer with 12-plus sacks and four-plus forced fumbles in a season since DE Kabeer Gbaja-Biamila in 2002.
- · Was one of six NFL players with 12-plus sacks on the season.
- Became the first Packer to have 5.0 sacks in the first four games of a season since Clay Matthews (7.0 in 2012).
- · Started both postseason contests, posting five tackles (three solo), a sack, a tackle for loss and two QB hits.

### 2019 - Green Bay Packers

- Started all 16 games and posted a career-best 78 tackles (career-best 44 solo), a career-high and team-leading 13.5 sacks, a teambest 51 QB hits and a team-high 65 QB pressures.
- · Ranked sixth in the league in sacks, and his sack total ranks tied for fifth in single-season team history.
- · Posted the most sacks in franchise history by a player in his first season with the Packers.
- · Was named to his first career Pro Bowl when he was added to the roster as an injury replacement for Khalil Mack.
- Posted four games with two-plus sacks, tied with Chandler Jones and Shaq Barrett for the most in the league.
- · Was the first Packer to have four games with two-plus sacks in a season since Aaron Kampman in 2006.
- Joined Preston Smith as the only teammate duo in the league with 12-plus sacks each, the first duo in team history (since 1982) to both register 12-plus sacks in the same season.
- Started both playoff games and registered nine tackles (five solo), 2.0 sacks, a team-high six QB pressures and three QB hits.

#### 2018 - Baltimore Ravens

- · Appeared in all 16 games with eight starts and posted 45 tackles (26 solo) and a team-high 8.5 sacks.
- · Added a team-high 25 QB hits, two passes defensed and a forced fumble.
- According to Sportradar, ranked third among NFL linebackers in QB hits and was tied for sixth in total pressures (sacks/hurries/knockdowns) with 35.
- Posted 7.5 sacks on third down, tied for third in the NFL behind only Rams DT Aaron Donald (8.5) and Seahawks DE Frank Clark (8.0).
- It was the most sacks on third down by a Raven since LB Elvis Dumervil (8.0) in 2014.
- · Also started in the Ravens playoff game and posted a solo tackle.
- Helped Baltimore rank No. 1 in overall defense (292.9 ypg) and No. 2 in scoring defense (17.9 ppg).

### 2017 - Baltimore Ravens

- Played in 14 games with four starts and posted 24 tackles (15 solo), 3.5 sacks, a forced fumble and a pass defensed.
- Ranked third on the team with 16 QB hits.
- · Was inactive for two contests due to injury (Week 2, Week 14).

#### 2016 - Baltimore Ravens

- · Appeared in 13 games with four starts, finishing with 20 tackles (10 solo), a sack, a pass defensed and a forced fumble for a unit that ranked No. 5 in the NFL in rushing defense (89.4 ypg).
- · Was inactive for three contests.

### 2015 - Baltimore Ravens

- · Played in 15 games as a rookie and recorded 30 tackles (20 solo), 5.5 sacks and a pass defensed for a defense that ranked No. 8 in the NFL (337.4 ypg).
- · Was the league's only rookie to register two multiple-sack games and became just the third rookie in team history (LBs Peter Boulware and Terrell Suggs) to accomplish the feat.
- Was inactive for the season opener.

### College - Kentucky

- · Started all 24 games in his two seasons at Kentucky, recording 120 tackles (50 solo), 14 tackles for a loss, 10.5 sacks, three passes defensed and two fumble recoveries.
- Began his collegiate career at East Mississippi Community College (Scooba, Miss.), where he totaled 66 tackles, 18 tackles for a loss, 11.5 sacks, four forced fumbles, three passes defensed and an INT.

### Prep - Greenville High School

- · Didn't play football until his senior season at Greenville (Ala.) High School.
- · Starred in basketball, lettering all four seasons.

			SMIT	H'S REG	UALR S	SEASON	STATI	STICS			
Year	GP/GS	Solo	Asst.	Total TKL	Sacks	INTs	PD	TFL	QВН	FF/FR	ST TKL
2015 (Bal)	15/0	20	10	30	5.5	0	1	7	7	0/0	0
2016 (Bal)	13/4	10	10	20	1.0	0	1	4	4	1/0	0
2017 (Bal)	14/4	15	9	24	3.5	0	1	3	16	1/0	0
2018 (Bal)	16/8	26	19	45	8.5	0	2	10	25	1/0	0
2019 (GB)	16/16	41	14	55	13.5	0	0	17	37	1/0	0
2020 (GB)	16/16	35	17	52	12.5	0	2	12	23	4/2	0
2021 (GB)	1/0	1	0	1	0.0	0	0	0	0	0/0	0
Total	91/48	148	79	227	44.5	0	7	53	112	8/2	0

			SN	AITH'S P	OSTSE/	ASON S	TATIST	ICS			
Year	GP/GS	Solo	Asst.	Total TKL	Sacks	INTs	PD	TFL	QВН	FF/FR	ST TKL
2018 (Bal)	1/1	1	0	1	0.0	0	0	0	0	0/0	0
2019 (GB)	2/2	5	2	7	2.0	0	0	1	4	0/0	0
2020 (GB)	2/2	3	2	5	1.0	0	0	1	2	0/0	0
2021 (GB)	1/0	1	0	1	1.0	0	0	1	1	0/0	0
Total	6/5	10	4	14	4.0	0	0	3	7	0/0	0

SINGLE-GAME CARE	R HIGHS (* -	playoffs)
------------------	--------------	-----------

Tackles	Interceptions N/A
Solo Tackles	Forced Fumble18x, last at New Orleans, 9/27/20
Tackles For Loss5at Minnesota, 12/23/19	Fumble Recovery12x at San Francisco, 11/5/20
Sacks 3.5 at Minnesota 12/23/19	Pass Defensed 1 7x last at Detroit 12/13/20

				SMIT	H'S GAI	ME-BY-0	SAME				
2015	BAL	U	Α	T	TFL	SK	QН	FF	FR	INT	PD
9/13	@ DEN					INAC	TIVE				
9/20	@ OAK	1	0	1	0	0.0	0	0	0	0	0
9/27	CIN	1	0	1	0	0.0	0	0	0	0	0
10/1	@ PIT	4	0	4	2	2.0	2	0	0	0	0
10/11	CLE	2	2	4	0	0.0	0	0	0	0	0
10/18	@ SF	2	0	2	1	0.0	1	0	0	0	0
10/26	@ ARI	0	1	1	0	0.0	0	0	0	0	0
11/1	SD	0	1	1	0	0.0	0	0	0	0	0
11/15	JAX	1	0	1	0	0.0	0	0	0	0	1
11/22	STL	0	0	0	0	0.0	0	0	0	0	0
11/30	@ CLE	1	0	1	0	0.0	0	0	0	0	0
12/6	@ MIA	1	0	1	0	0.0	0	0	0	0	0
12/13	SEA	2	2	4	0	0.0	0	0	0	0	0
12/20	KAN	3	1	4	2	2.0	2	0	0	0	0
12/27	PIT	2	1	3	1	1.0	1	0	0	0	0
1/3	@ CIN	0	2	2	1	0.5	1	0	0	0	0
GP/GS 1	5/0	20	10	30	7	5.5	7	0	0	0	1

2016	BAL	U	A	T	TFL	SK	QH	FF	FR	INT	PD
9/11	BUF	1	0	1	0	0.0	0	0	0	0	0
9/18	@ CLE	2	0	2	1	0.0	1	0	0	0	0
9/25	@ JAX	3	0	3	2	0.0	0	0	0	0	0
10/2	OAK	0	0	0	0	0.0	0	0	0	0	0
10/9	WAS	0	0	0	0	0.0	0	0	0	0	0
10/16	@ NYG*	1	1	2	0	0.0	0	0	0	0	0
10/23	@ NYJ*	0	3	3	0	0.0	1	0	0	0	1
11/6	PIT	0	1	1	0	0.0	0	0	0	0	0
11/10	CLE*	2	1	3	1	1.0	1	1	0	0	0
11/20	@ DAL*	0	2	2	0	0.0	0	0	0	0	0
11/27	CIN					INAC	TIVE				
12/4	MIA	0	0	0	0	0.0	1	0	0	0	0
12/12	@ NE					INAC	TIVE				
12/18	PHI					INAC	TIVE				
12/25	@ PIT	0	0	0	0	0.0	0	0	0	0	0
1/1	@ CIN	1	1	3	0	0.0	0	0	0	0	0
GP/GS 1	13/4	10	10	20	4	1.0	4	1	0	0	1

2017	BAL	U	A	T	TFL	SK	QH	FF	FR	INT	PD
9/10	@ CIN	2	1	3	1	1.0	1	0	0	0	0
9/17	CLE					INAC	TIVE				
9/24	@ JAX	0	0	0	0	0.0	1	0	0	0	0
10/1	PIT	2	0	2	0	0.0	3	0	0	0	0
10/8	@ OAK	1	3	4	0	0.0	0	0	0	0	0
10/15	CHI	0	0	0	0	0.0	1	0	0	0	0
10/22	@ MIN	0	1	1	0	0.0	0	0	0	0	0
10/26	MIA	0	1	1	0	0.5	2	0	0	0	0
11/5	@ TEN	2	0	2	1	0.0	1	0	0	0	0
11/19	@ GB	1	1	2	0	0.0	3	0	0	0	0
11/27	HOU	2	0	2	0	0.0	2	0	0	0	1
12/3	DET	0	0	0	0	0.0	0	0	0	0	0
12/10	@ PIT					INAC	TIVE				
12/17	@ CLE	1	0	1	0	1.0	1	1	1	0	0
12/23	IND	3	1	4	1	1.0	1	0	0	0	0
12/31	CIN	1	1	2	0	0.0	0	0	0	0	0
GP/GS 1	3/4	15	9	24	3	3.5	16	1	0	0	1

2018	BAL	U	A	ī	TFL	SK	QH	FF	FR	INT	PD
2018 9/9	BUF*	4	1	5	2	1.0	<b>үн</b> 1	0	0	0	0
9/13	@ CIN	1	0	1	0	0.0	1	0	0	0	0
9/23	DEN	1	1	2	1	1.0	4	0	0	0	0
9/30	@ PIT*	0	1	1	0	0.0	0	0	0	0	0
10/7	@ CLE	2	4	6 5	0	0.5	4	0	0	0	0
10/14 10/21	@ TEN NO	4	1	2	0	3.0 0.0	2	1	0	0	0
10/21	@ CAR	0	2	2	0	0.0	1	0	0	0	0
11/4	PIT*	2	2	4	0	0.0	1	0	0	0	1
11/18	CIN*	1	1	2	0	0.0	0	0	0	0	1
11/25	OAK*	2	0	2	1	0.0	0	0	0	0	0
12/2	@ ATL*	1	0	1	1	1.0	2	0	0	0	0
12/9	@ KAN*	2	2	4	0	0.5	3	0	0	0	0
12/16 12/22	TB @ LAC	0 4	1	1 5	0	0.0 1.5	1 4	0	0	0	0
12/30	CLE*	1	1	2	1	0.0	0	0	0	0	0
GP/GS 1		26	19	45	10	8.5	25	0	0	0	2
2018 PL		U	A	Т	TFL	SK	QН	FF	FR	INT	PD
1/6/19	LAC*	1	0	1	0	0.0	0	0	0	0	0
GP/GS: 1		6	1	7	0	0.0	0	0	0	0	0
	•										
2019	GB	U	A	Т	TFL	SK	QH	FF	FR	INT	PD
9/5	@ CHI*	3	0	3	1	1.0	3	0	0	0	0
9/15	MIN*	3	2	5	0	0.0	1	0	0	0	0
9/22	DEN*	2	1	3	2	2.0	3	0	0	0	0
9/26	PHI*	0	0	0	0	0.0	0	0	0	0	0
10/6 10/14	@ DAL* DET*	3	0	3 5	2	2.0 1.0	4	0	0	0	0
10/14	OAK*	0	2	2	0	0.0	0	0	0	0	0
10/27	@ KC*	4	0	4	2	2.0	3	0	0	0	0
11/3	@ LAC*	5	2	7	0	0.5	2	0	0	0	0
11/10	CAR*	0	1	1	0	0.0	3	0	0	0	0
11/24	@ SF*	5	1	6	2	1.5	3	0	0	0	0
12/1	@ NYG*	3	1	4	1	0.0	5	0	0	0	0
12/8	WAS*	3	0	3	1	0.0	1	1	0	0	0
12/15 12/23	CHI* @ MIN*	1 6	0	1 7	0 5	0.0 3.5	1 5	0	0	0	0
12/23	@ DET*	0	1	1	0	0.0	2	0	0	0	0
GP/GS 1		41	14	55	17	13.5	37	1	0	0	0
2019 PL	AYOFFS	U	A	T	TFL	SK	QH	FF	FR	INT	PD
1/12/20	SEA*	2	0	2	1	2.0	4	0	0	0	0
1/19/20	@ SF*	3	2	5	0	0.0	0	0	0	0	0
GP/GS: 2	2/0	5	3	7	1	2.0	4	0	0	0	0
2020	GB	U	A	Ţ	TFL	SK	ÓН	FF	FR	INT	PD
9/13 9/20	@ MIN* DET*	2	0	2 4	1	1.0 1.0	1	0	0	0	0
9/27	@ NO*	1	1	2	0	0.0	0	1	1	0	0
10/5	ATL*	6	2	8	4	3.0	5	0	0	0	0
10/18	@ TB*	0	1	1	0	0.0	1	0	0	0	0
10/25	@ H0U*	2	1	3	1	1.0	2	0	0	0	0
11/1	MIN*	3	3	6	1	0.0	0	0	0	0	0
11/5	@ SF*	2	0	2	0	1.0	2	1	1	0	0
11/15 11/22	JAX* @ IND*	4	2	6	1	1.0 0.0	2	0	0	0	0
11/22	CHI*	1	1	2	0	1.0	3	1	0	0	0
12/6	PHI*	2	1	3	1	1.5	1	0	0	0	0
12/13	@ DET*	0	0	0	0	0.0	0	0	0	0	1
12/19	CAR*	3	0	3	1	1.0	1	0	0	0	0
12/27	TEN*	1	1	2	0	1.0	1	1	0	0	0
1/3	@ CHI*	1	1	2	0	0.0	0	0	0	0	0
GP/GS 1		35	17	52	12	12.5	23	4	2	0	0
	AYOFFS	U	A	T	TFL	SK	QH	FF	FR	INT	PD
1/16/21 1/24/21	LAR* TB*	1 2	0 2	1 4	1 0	1.0 0.0	1 1	0	0	0	0
GP/GS: 2		3	2	5	<b>1</b>	1.0	2	0	0	0	0
J. 703. Z	-,-	-		•	-			•	•	•	•

2021	GB	U	A	Ţ	TFL	SK	QН	FF	FR	INT	PD	
9/12	@ NO	1	0	1	0	0.0	0	0	0	0	0	
9/20	DET					INJURED	RESERVE					
9/26	@ SF					INJURED	RESERVE					
10/3	PIT		INJURED RESERVE									
10/10	@ CIN					INJURED	RESERVE					
10/17	@ CHI					INJURED	RESERVE					
10/24	WAS					INJURED	RESERVE					
10/28	@ ARI					INJURED	RESERVE					
11/7	@ KAN					INJURED	RESERVE					
11/14	SEA					INJURED	RESERVE					
11/21	@ MIN					INJURED	RESERVE					
11/28	LAR					INJURED	RESERVE					
12/12	CHI					INJURED	RESERVE					
12/19	@ BAL					INJURED	RESERVE					
12/25	CLE					INJURED	RESERVE					
1/2	MIN					INJURED	RESERVE					
1/9	@ DET					INJURED	RESERVE					
GP/GS 1,	/0	1	0	1	0	0.0	0	0	0	0	0	
2021 PL/	AVOFES	U	A	Ţ	TFL	SK	OH	FF	FR	INT	PD	
1/22/22	SF	1	0	1	1	1.0	0	0	0	0	0	
GP/GS: 1		1	0	1	1	1.0	0	0	0	0	0	



# **CHANDON SULLIVAN**





POSITION: Cornerback HEIGHT/WEIGHT: 5-11/189

DOB: 8/7/96

HOMETOWN: Winder, Georgia

COLLEGE: Georgia State ACQUIRED: FA '22

NFL SEASON: 5 VIKINGS SEASON: 1

2021 GP/GS 17/10

Career GP/GS 54/21 (49/20 - GB, 5/1 - PHI) Playoffs GP/GS 5/3 - GB

# OFF THE FIELD

- Spoke to the Boys & Girls Club of Winder-Barrow County in May 2021 as part of a fundraiser that raised \$30,000...Participated in the Packers Celebrity Bowling Event in 2019 to help raise money for the Wisconsin Court Appointed Special Advocates (CASA)
- Given name Chandon Lamar Sullivan.
- First name is pronounced CHAN-din.
- Nickname is "Sully."
- Hopes to pursue a career in broadcasting after his football career is finished.

### TRANSACTIONS

- Signed by the Philadelphia Eagles as undrafted free agent on 5/11/18.
- Waived by Eagles 9/2/18.
- Signed by Eagles to practice squad on 9/2/18.
- Signed from practice squad to active roster on 10/26/18.
- Waived by Eagles on 12/25/18.
- Signed by Eagles to practice squad on 12/26/18.
- Re-signed by Eagles as reserve/future free agent, 1/14/19.
- Waived by Eagles on 5/2/19
- Signed by Green Bay Packers as free agent on 5/6/19.
- Re-signed by Packers as exclusive-rights free agent on 4/27/20.
- Re-signed by Packers as restricted free agent on 4/23/21.

### **CAREER NOTES**

### 2021 - Green Bay Packers

- Saw action in 17 games for the Packers in 2021, earning 10 starts.
- Posted 31 tackles, a career-high three interceptions and four passes defensed.
- Recorded his three interceptions against the Washington Commanders, Chicago Bears and Cleveland Browns.

### 2020 - Green Bay Packers

- Appeared in all 16 games with 10 starts and set a new single-season career high with 40 tackles (31 solo).
- Also recorded six passes defensed, one special teams tackle and one INT, which he returned seven yards for his first career score.
- Recorded one fair catch on a punt return.
- · Started both postseason games and posted 12 tackles (nine solo) and one tackle on special teams.

#### 2019 - Green Bay Packers

- · Played in all 16 games, seeing time on defense and special teams.
- · Posted 26 tackles (17 solo), an interception, a forced fumble, a QB hit and eight passes defensed.
- Returned three kickoffs for 48 yards (16.0 avg.) and posted two tackles on special teams.
- · Played in both playoff games with one start.

## 2018 - Philadelphia Eagles

- Spent the first seven weeks of the season on the Eagles practice squad before being elevated to the active roster on Oct. 26.
- Appeared in five games with one start, totaling 12 tackles (eight solo) and a pass defensed.
- Was on the practice squad for the regular-season finale and both playoff contests.

### College - Georgia State

- Played in every game for Georgia State from 2014-17, a school-record 49 games, with 44 starts, and totaled 182 tackles (144 solo), seven interceptions, 25 passes defensed, seven tackles for a loss, 2.0 sacks, two fumble recoveries, two defensive touchdowns, a forced fumble and a blocked kick.
- Ranks No. 1 in school history in interceptions and passes defensed and No. 5 in career tackles.
- Also added eight kickoff returns for 164 yards (20.5 avg.) and a punt return for 28 yards.
- Earned All-Sun Belt recognition in each of his last three seasons.

### Prep - Winder-Barrow High School

- Attended Winder-Barrow High School in Winder, Georgia, where he lettered in football and basketball for four years.
- Collected over 1,100 all-purpose yards and scored 10 touchdowns as a senior.
- Earned Second-Team All-Region 8-AAAAA honors at both CB and RB.
- Named to the all-area team by the Athens Banner-Herald.

	SULLIVAN'S REGULAR SEASON STATISTICS												
Year	GP/GS	Solo	Asst.	Total TKL	Sacks	INTs	PD	TFL	QВН	FF/FR	ST TKL		
2018 (Phi)	5/1	7	0	7	0.0	0	0	0	0	0/0	0		
2019 (GB)	16/0	27	3	30	0.0	1	6	0	1	1/0	1		
2020 (GB)	16/10	32	9	41	0.0	1	6	0	0	0/0	1		
2021 (GB)	16/10	25	6	31	0.0	3	4	2	0	0/0	1		
Total	54/21	91	18	109	0.0	5	16	2	1	1/0	3		

SULLIVAN'S POSTSEASON STATISTICS												
Year	GP/GS	Solo	Asst.	Total TKL	Sacks	INTs	PD	TFL	QВН	FF/FR	ST TKL	
2019 (GB)	2/1	1	0	1	0.0	0	0	0	0	0/0	0	
2020 (GB)	2/2	10	3	13	0.0	0	0	0	0	0/0	1	
2021 (GB)	1/0	3	0	3	0.0	0	0	1	0	0/0	0	
Total	5/3	14	3	17	0.0	0	0	1	0	0/0	1	

<b>Tackles</b>	Interceptions 1 5x, last vs. Cleveland, 12/25/21
<b>Solo Tackles</b>	Forced FumbleN/A
Tackles For Loss1	Fumble RecoveryN/A
Sacks N/A	Pass Defensed

SULLIVAN'S INTERCEPTIONS	.08
at Dallas, 10/6/19	Dak Prescott1 (7)
Detroit, 9/20/20	Matthew Stafford 1 (7-TD)
Washington, 10/24/21	Taylor Heinicke1 (0)
Chicago, 12/12/21	Justin Fields 1 (1)
Cleveland, 12/25/21	Baker Mayfield 1 (13)
Total	5 (28)

				SULLIV	AN'S G	AME-BY	-GAME						
2018	PHI	U	A	T	TFL	SK	QH	FF	FR	INT	PD		
9/6	ATL					PRACTIC							
9/16	@ TB					PRACTIC	E SQUAD						
9/23	IND					PRACTIC	E SQUAD						
9/30	@ TEN					PRACTIC	E SQUAD						
10/7	MIN					PRACTIC	E SQUAD						
10/11	@ NYG					PRACTIC	E SQUAD						
10/21	CAR					PRACTIC	E SQUAD						
10/28	JAX	0	0	0	0	0.0	0	0	0	0	0		
11/11	DAL	0	0	0	0	0.0	0	0	0	0	0		
11/18	@ NO*	4	0	4	0	0.0	0	0	0	0	0		
11/25	NYG	3	0	3	0	0.0	0	0	0	0	0		
12/3	WAS					DID NO	T PLAY						
12/9	@ DAL					INAC	TIVE						
12/16	@ LAR	0	0	0	0	0.0	0	0	0	0	0		
12/23	HOU					INAC	TIVE						
12/30	@ WAS	INACTIVE											
GP/GS 5	/1	7	0	7	0	0.0	0	0	0	0	0		
2019	GB	U	A	T	TFL	SK	QН	FF	FR	INT	PD		
9/5	@ CHI	0	0	0	0	0.0	0	0	0	0	0		
9/15	MIN	0	0	0	0	0.0	0	0	0	0	0		
9/22	DEN	0	0	0	0	0.0	0	0	0	0	0		
9/26	PHI	0	0	0	0	0.0	0	0	0	0	0		
10/6	@ DAL	2	0	2	0	0.0	0	0	0	1 (7)	1		
10/14	DET	4	0	4	0	0.0	0	0	0	0	0		
10/20	OAK	2	0	2	0	0.0	0	0	0	0	0		
10/27	@ KC	0	0	0	0	0.0	0	0	0	0	1		
11/3	@ LAC	2	1	3	0	0.0	0	0	0	0	0		
11/10	CAR	0	0	0	0	0.0	0	0	0	0	0		
11/24	@ SF	3	0	3	0	0.0	0	0	0	0	0		
12/1	@ NYG	2	0	2	0	0.0	0	0	0	0	1		
12/8	WAS	4	0	4	0	0.0	0	0	0	0	1		
12/15	CHI	5	1	6	0	0.0	1	1	0	0	1		
12/23	@ MIN	0	0	0	0	0.0	0	0	0	0	1		
12/29	@ DET	2	0	2	0	0.0	0	0	0	0	0		
GP/GS 1	6/0	26	2	28	0	0.0	1	1	0	1 (7)	6		
2019 PL	AYOFFS	U	A	T	TFL	SK	QН	FF	FR	INT	PD		
1/12/20	SEA	1	0	1	0	0.0	0	0	0	0	0		
1/19/20	@ SF	0	0	0	0	0.0	0	0	0	0	0		
GP/GS: 2	1/2	3	2	5	1	1.0	2	0	0	0	0		

2020	CD	U		Ţ	TEL	CV	OII	rr.	rn.	INT	DD.
2020	GB		A 1		TFL	SK	QH O	FF	FR	INT O	PD
9/13	@ MIN DET*	1	0	2	0	0.0		0	0		0 2
9/20		2	0	2	0	0.0	0	0	0	1 (7)	0
9/27 10/5	@ NO ATL	0	1	1	0	0.0	0	0	0	0	0
10/5	@ TB*	2	1	3	0	0.0	0	0	0	0	0
10/18	@ HOU*	3	0	3	0	0.0	0	0	0	0	1
11/1	MIN	1	0	1	0	0.0	0	0	0	0	0
11/5	@ SF*	0	2	1	0	0.0	0	0	0	0	0
11/15	IAX*	6	0	6	0	0.0	0	0	0	0	0
11/22				5							1
	@ IND*	4	1		0	0.0	0	0	0	0	0
11/29	CHI* PHI*	1	0	1	0	0.0	0	0	0	0	0
12/6	@ DET	0	0	0		0.0		0			0
12/13 12/19	CAR*	1	0	1	0	0.0	0	0	0	0	1
	TEN	4									
12/27	@ CHI*	3	1	4 6	0	0.0	0	0	0	0	0
1/3 <b>GP/GS 16</b>		32	9	41	0	0.0	0	0	0	1 (7)	6
	-										
2020 PL		U	A	Ţ	TFL	SK	QН	FF	FR	INT	PD
1/16/21	LAR*	6	2	8	0	0.0	0	0	0	0	0
1/24/21	@ SF*	4	1	5	0	0.0	0	0	0	0	0
GP/GS: 2	2/2	10	3	13	0	0.0	0	0	0	0	0
2021	GB	U	Α	Ţ	TFL	SK	QН	FF	FR	INT	PD
9/12	@ NO	1	0	1	0	0.0	0	0	0	0	0
9/20	DET	0	1	1	0	0.0	0	0	0	0	0
9/26	@ SF	0	0	0	0	0.0	0	0	0	0	1
10/3	PIT*	2	1	3	0	0.0	0	0	0	0	0
10/10	@ CIN*	3	0	3	0	0.0	0	0	0	0	0
10/17	@ CHI	0	0	0	0	0.0	0	0	0	0	0
10/24	WAS*	4	0	4	0	0.0	0	0	0	1 (0)	1
10/28	@ ARI*	0	1	1	0	0.0	0	0	0	0	0
11/7	@ KC*	4	1	5	1	0.0	0	0	0	0	0
11/14	SEA*	2	0	2	0	0.0	0	0	0	0	0
11/21	@ MIN	1	0	1	0	0.0	0	0	0	0	0
11/28	LAR*	0	0	0	0	0.0	0	0	0	0	0
12/12	CHI*	1	1	2	0	0.0	0	0	0	1 (1)	1
12/19	@ BAL	2	0	2	0	0.0	0	0	0	0	0
12/25	CLE*	0	1	1	0	0.0	0	0	0	1 (13)	1
1/2	MIN	4	0	4	1	0.0	0	0	0	0	0
1/9	@ DET*	1	0	1	0	0.0	0	0	0	0	0
GP/GS 17	7/10	25	6	31	2	0.0	0	0	0	3 (14)	4
2024 DI-	WOEEE			-	TEL	CV	OIL	rr.	ED.	INT	DD.
2021 PLA	SF	3	A	Ţ	TFL	SK	QН	<b>FF</b>	FR 0	INT O	PD
1/22/22	>F		0	3	1	0.0	0	- 11	- 11	- 11	0







POSITION: Linebacker HEIGHT/WEIGHT: 6-2/233

DOB: 2-16-97

HOMETOWN: Denver, North Carolina

COLLEGE: North Carolina ACQUIRED: D3b (#78) '21

NFL SEASON: 2

VIKINGS SEASON: 2

2021 GP/GS Career GP/GS Plavoffs GP/GS 9/0 9/0

### OFF THE FIELD

- Earned undergrad degree at UNC in sport administration and is working on a master's in business administration.
- Father, Kevin, played football at Winston-Salem State.
- Regularly visited UNC Children's Hospital on Fridays before Tar Heels games, a team tradition.

### TRANSACTIONS

Selected in the third round (78th overall) of the 2021 NFL Draft, the second of four picks in the third round for the Vikings.

# CAREER NOTES

- Two-time First-Team All-ACC choice in 2019 and 2020
- Moved from QB to LB for the 2019 season and led UNC in tackles in 2019 and 2020.
- Named a Parade All-America, Parade National Player of the Year and Gatorade state player of the year as a senior at East Lincoln High, north of Charlotte.
- Brother, Sage, played WR at Wake Forest and was signed by Detroit as a rookie free agent after the 2021 Draft. Both brothers were First-Team All-ACC in 2019.
- Joins college teammates FB Jake Bargas and S Myles Dorn on the Vikings; both were 2020 rookies with the club.
- The second-highest-drafted Tar Heel player by the Vikings since second-round LB Rip Hawkins by the expansion Vikings in 1961.
- Is the highest-drafted LB by the Vikings since going with Anthony Barr and Eric Kendricks in 2014 and 2015, selecting the UCLA products No. 9 and No. 45 respectively.

#### 2021 - Minnesota Vikings

- Made NFL debut in season opener at Cincinnati (9/12) on special teams.
- Active for three straight games against Seattle, Cleveland and Detroit.

#### College - North Carolina

- In his final two seasons after switching to LB full-time, he led the Tar Heels in tackles with 115 in 2019 and 91 in 2020, also posting 12.5 sacks combined in the two seasons
- Earned First-Team All-ACC as a junior and senior, finishing as runner-up for ACC Defensive Player of the Year in 2019 as Clemson LB Isaiah Simmons won the honors and current Vikings teammate Jaylen Twyman finished tied for third.
- As a senior, started all 11 games he played, was voted a team captain and UNC's defensive MVP.
- Was a Butkus Award and Lott Trophy semifinalist and Senior CLASS Award finalist, recognizing seniors nationwide that excel in Community, Classroom, Character and Competition.
- Led Carolina with 91 tackles in 2020, ranking sixth in the ACC.
- Was ACC LB of the Week against Syracuse and N.C. State.
- Had season-best 12 tackles vs. Duke in 2020.
- In 2019, had career-best 115, ranking second in the ACC.
- Led team with 15.0 tackles for loss, good for fifth in the conference.
- Had career-best 17 tackles, two tackles for loss and a sack at Virginia Tech.
- Had interception at the goal line vs. Duke to preserve the win.
- Made first career start at LB in season opener vs. South Carolina.
- Started seven of the nine games he played in 2017 at QB, throwing eight touchdowns and rushing for five.
- Named ACC Rookie of the Week in 2017 for game vs. Louisville, hitting 12-of-14 passes for 168 yards and two touchdowns.
- Had TD run of 56 yards vs. Duke and 59 vs. Western Carolina.
- Stepped in at QB on third drive in game against Cal in 2017.
- In 2017, went 107-of-183 passing (58.5%) for 1,342 yards and eight touchdowns while rushing 85 times for 210 net yards and five touchdowns.
- In 2018, playing in one game against Miami, he ran nine times for 69 net yards and one touchdown while completing 4-of-10 passes for 10 yards.

## Prep - Menomonie

- Earned PARADE National Player of the Year, PARADE All-America, Gatorade State Player of the Year, Associated Press All-State twice and North Carolina Prep Player of the Year twice, the only two-time winner.
- Left East Lincoln High with state record for total yards (16,593), and responsible for 229 touchdowns.
- Threw for 3,536 yards and 51 touchdowns as a senior, adding 15 more scoring runs.
- Helped team to State Class 2A championships in 2012 and 2014.
- Named Male Athlete of the Year in the state by the NCHSAA and named to Associated Press All-State basketball team.

	SURRATT'S REGULAR SEASON STATISTICS												
Year	GP/GS	Solo	Asst.	Total TKL	Sacks	INTs	PBU	TFL	QВН	FF/FR	ST TKL		
2021 (Min)	9/0	0	0	0	0.0	0	0	0	0	0/0	0		
Totals	9/0	0	0	0	0.0	0	0	0	0	0/0	0		

SURRATT'S GAME-BY-GAME (*STARTS)											
2021	MIN	U	A	T	TFL	SK	QН	FF	FR	INT	PD
9/12	at CIN	0	0	0	0	0.0	0	0	0	0	0
9/19	at ARZ					Inac	tive				
9/26	SEA	0	0	0	0	0.0	0	0	0	0	0
10/3	CLE	0	0	0	0	0.0	0	0	0	0	0
10/10	DET	0	0	0	0	0.0	0	0	0	0	0
10/17	at CAR					Inac	tive				
10/31	0/31 DAL Inactive										
11/7	at BAL					Inac	tive				
11/14	at LAC	0	0	0	0	0.0	0	0	0	0	0
11/21	GB					Inac	tive				
11/28	at SF					Inac	tive				
12/5	at DET	0	0	0	0	0.0	0	0	0	0	0
12/9	PIT					Inac	tive				
12/20	at CHI					Inac	tive				
12/26	LAR	0	0	0	0	0.0	0	0	0	0	0
1/2	at GB	0	0	0	0	0.0	0	0	0	0	0
1/9	CHI	0	0	0	0	0.0	0	0	0	0	0
GP/GS: 9	/0	0	0	0	0	0.0	0	0	0	0	0



# **JULLIAN TAYLOR**



POSITION: Defensive Line HEIGHT/WEIGHT: 6-5/300

DOB: 1/30/95

HOMETOWN: Williamstown, New Jersey

**COLLEGE:** Temple ACQUIRED: FA '22 NFL SEASON: 4 **VIKINGS SEASON: 1** 

2021 GP/GS Career GP/GS Playoffs GP/GS 12/0 - SF 0/0 0/0

# **OFF THE FIELD**

- Favorite memory in life was when he walked across the stage at his college graduation.
- Taylor did not play football until his senior year of high school.
- Participated in the annual 49ers Mentorship Academy in September of 2018, helping provide high school students with the opportunity to develop the skills necessary to succeed and be leaders on and off the field.
- · His father, Rufus Taylor, also graduated from Temple and was a walk-on on the men's basketball team in 1989.

## **TRANSACTIONS**

- Drafted by the San Francisco 49ers in the seventh round (No. 223 overall) in the 2018 NFL Draft.
- Placed on IR by the 49ers on 12/28/19.
- Placed on PUP by the 49ers on 9/5/20.
- Waived by the 49ers on 11/3/20.
- Signed with the Tennessee Titans on 4/25/21.
- Waived by the Titans on 6/3/21.
- Cut by the Titans on 6/4/21.
- Signed with the Minnesota Vikings on 4/7/22.

# **CAREER NOTES**

#### 2021 - Not on a team

Signed with the Tennessee Titans during the offseason but was released prior to training camp.

# 2020 - San Francisco 49ers

Started the 2020 season on PUP before being waived on Nov. 3.

#### 2019 - San Francisco 49ers

- Played in six games and registered single-season career highs in tackles (9), passes defensed (1) and fumble recoveries (1) before being placed on injured reserve on 12/28.
- Registered a key stop on a fourth-and-1 run by RB Adrian Peterson at Washington (10/2).
- · Recovered a Peterson fumble, marking his first career fumble recovery.

#### 2018 - San Francisco 49ers

- Appeared in six games and registered seven tackles.
- · Made his NFL debut at Tampa Bay (11/25) and notched two tackles.

### College - Temple

- · Served as a team captain during his senior year at Temple.
- · Had multiple season-ending injuries in college.
- · Played for Carolina Panthers Head Coach Matt Rhule while at Temple.
- · During his senior year, Taylor posted 41 total tackles and 11.0 tackles for loss.

### Prep - Williamstown High School

- Played defensive end, tight end and linebacker in high school
- Was a 2012 All-State, All-Mid Athletic, All-Group 5 and All-South Jersey honoree.
- His high school team, Williamstown High School, went a perfect 12-0 en route to a 2012 Class 5 State Championship.

	SMITH'S REGUALR SEASON STATISTICS												
Year	GP/GS	Solo	Asst.	Total TKL	Sacks	INTs	PBU	TFL	QВН	FF/FR	ST TKL		
2018 (SF)	6/0	4	3	7	0.0	0	0	0	1	0/0	0		
2019 (SF)	6/0	7	2	9	0.0	0	1	4	1	0/1	0		
2020 (SF)	0/0	0	0	0	0.0	0	0	0	0	0/0	0		
Total	12/0	11	5	16	0.0	0	1	4	2	0/1	0		

Tackles4at Baltimore, 12/1/19	Interceptions N/A
<b>Solo Tackles</b>	Forced FumbleN/A
Tackles For Loss2vs. Arizona, 11/17/19	Fumble Recovery1at Washington, 10/20/19
Sacks	Pass Defensed

TAYLOR'S GAME-BY-GAME												
2018	SF	U	A	T	TFL	SK	QН	FF	FR	INT	PD	
9/9	@ MIN					INAC	TIVE					
9/16	DET					INAC	TIVE					
9/23	@ KC					INAC	TIVE					
9/30	@ LAC					INAC	TIVE					
10/7	ARI					INAC	TIVE					
10/15	@ GB					INAC	TIVE					
10/21	LAR					INAC	TIVE					
10/28	@ ARI					INAC	TIVE					
11/1	OAK					INAC	TIVE					
11/12	NYG					INAC	TIVE					
11/25	@ TB	1	1	2	0	0.0	0	0	0	0	0	
12/2	@ SEA	1	0	1	0	0.0	0	0	0	0	0	
12/9	DEN	0	0	0	0	0.0	0	0	0	0	0	
12/16	SEA	0	1	1	0	0.0	0	0	0	0	0	
12/23	CHI	1	1	2	0	0.0	1	0	0	0	0	
12/30	@ LAR	1	0	1	0	0.0	0	0	0	0	0	
GP/GS 5/1		4	3	7	0	0.0	1	0	0	0	0	
2019	SF	U	A	Ţ	TFL	SK	QН	FF	FR	INT	PD	
9/8	@ TB	0	0	0	0	0.0	0	0	0	0	0	
9/15	@ CIN	0	0	0	0	0.0	1	0	0	0	1	
9/22	PIT					INAC						
10/7	CLE					INAC						
10/13	@ LAR					INAC						
10/20	@ WAS	1	0	1	1	0.0	0	0	1	0	0	
10/27	CAR					INAC	TIVE					
10/31	@ ARI					INAC	TIVE					
11/11	SEA					INAC	TIVE					
11/17	ARI	2	0	2	2	0.0	0	0	0	0	0	
11/24	GB	2	0	2	0	0.0	0	0	0	0	0	
12/1	@ BAL	2	2	4	1	0.0	0	0	0	0	0	
12/8	@ NO	INACTIVE										
12/15	ATL					INAC	TIVE					
12/21	LAR					INAC	TIVE					
12/29	© SEA INJURED RESERVE											
GP/GS 1	6/0	7	2	9	4	0.0	1	0	1	0	1	









POSITION: Wide Receiver COLLEGE: Minnesota State - Mankato

HEIGHT/WEIGHT: 6-2/200 ACQUIRED: UDFA '13

DOB: 8-22-90 NFL SEASON: 9

HOMETOWN: Detroit Lakes. Minnesota VIKINGS SEASON: 9

**2021 GP/GS Career GP/GS Playoffs GP/GS** 13/13 118/84 5/3

# OFF THE FIELD

- Married college sweetheart, Caitlin, who played soccer at Minnesota State, Mankato, in May of 2015. The couple has two sons, Asher and Hudson, and a daughter, Cora.
- Together with Caitlin launched the Thielen Foundation in September of 2018, which aims to create programs that serve, educate
  and inspire individuals to reach their full potential.
- Joins C.J. Ham (Duluth), Ryan Connelly (Eden Prairie) and Ben Ellefson (Hawley) as Minnesotans on the Vikings roster in 2022.
- · Hosts youth football camps in the Twin Cities and his hometown of Detroit Lakes.
- Opened a gym, ETS Elite Thielen, during the 2016 offseason in Lakeville, Minnesota, just south of the Twin Cities and has expanded to locations around the state, including Mankato and Rochester.
- Avid golfer, spends time golfing in Arizona and Florida and has taken part in Pro Am events regularly, including the American Century Championship in Lake Tahoe.
- · Earned bachelor's degree in management from MSU.

# **TRANSACTIONS**

- · Signed with the Vikings as an undrafted free agent on 5/6/13.
- · Added to the Vikings practice squad on 9/1/13.
- · Signed to a Reserve/Future contract by the Vikings on 12/30/13.
- · Re-signed with the Vikings on 3/7/16.
- · Re-signed to a three-year contract with the Vikings on 3/21/17.
- Signed a four-year contract extension on 4/12/19.
- Placed on Reserve/COVID-19 list on 11/23/20 (Min).
- Placed on IR on 12/29/21 (Min).

## **CAREER NOTES**

- Detroit Lakes native and Minnesota State, Mankato, product broke out as a wide receiver in 2016 after playing mostly on special teams early in his career.
- The first player in franchise history to record nine games of 100+ receiving yards in a single season, doing so in 2018.
- The only player in NFL history to record eight consecutive games of 100+ receiving yards to open a season and one of two players in NFL history to record eight consecutive games of 100+ receiving yards at any point in an NFL season (Calvin Johnson of the Detroit Lions in 2012).
- · Signed an extension during the 2017 offseason.
- Turned in the best game of his career at Green Bay (12/24/16) with 12 receptions for 202 yards and two touchdowns, the only Viking
  with 12+ receptions against the Packers. The 202 yards are tied for the third-most by a Viking in a game in team history.
- · Continued to develop throughout 2013 season and spent all 16 weeks on Vikings practice squad.
- · Earned invitation to continue with team following 2013 Vikings rookie camp and earned rookie free agent contract.
- Competed in scouting regional in Chicago and Dallas that led to his invite to the Vikings rookie camp in 2013.
- Hosted a day-long radiothon fundraiser on Vikings flagship station KFAN for COVID-19 relief in April 2020. The event raised more
  than \$280,000 during a 6 a.m.-6:30 p.m. marathon featuring teammates and celebrity guests calling in to support the cause.
- Represented Minnesota at the 2017 and 2018 Pro Bowl and earned Second-Team Associated Press All-Pro in 2017.
- In 2017-18, became the first Viking to record consecutive seasons of 1,000+ receiving yards since Randy Moss did so for six consecutive seasons (1998-2003).
- Thielen's 113 receptions in 2018 marked the third-highest total in franchise history. His 1,335 receiving yards marked the fourth-highest total in franchise history, both times trailing only his boyhood idols Cris Carter and Randy Moss. Jefferson later topped this mark in 2020 (1,400) and 2021 (1,616).
- The first player in NFL history to record eight consecutive games of 100+ receiving yards to start a season.
- One of two players in NFL history to record eight consecutive games of 100+ receiving yards at any point in an NFL season (Calvin Johnson of the Detroit Lions in 2012).

## Honors

- Selected to the 2017 and 2018 Pro Bowls.
- · Named Second-Team Associated Press All-Pro in 2017.
- · Named the 2017 Vikings Offensive Player of the Year as part of annual Minnesota Football Honors program.
- · Man of the Match vs. Cleveland (10/29/17) at Twickenham Stadium (London, England).
- Voted No. 36 on the NFL's Top 100 list after the 2017 season.
- 2015 Vikings Special Teams Player of the Year as part of annual Minnesota Football Honors program.
- NFC Special Teams Player of the Week vs. Carolina (11/30/14).

## 2021 - Minnesota Vikings

- Caught two touchdowns on a team-best nine catches for 92 yards in season opener at Cincinnati (9/12).
- Caught four touchdowns through the first four games of the season, which ranks tied for second in Vikings history.
- · Grabbed two passes in the Vikings final drive, setting up the game-winning field goal against the Lions (10/10).
- · Had his best game of the season against the Panthers (10/17), catching 11 passes for 126 yards and a touchdown.
- · Hauled in another touchdown pass against the Cowboys (10/31), becoming just the fourth wide receiver since 2020 to catch at least

20 touchdowns.

- Caught a 1-yard touchdown against the Ravens (11/7) that forced overtime.
- Hauled in eight receptions for 82 receiving yards and one score against the Packers. Thielen moved into sixth place all-time in Vikings career receptions, passing TE Kyle Rudolph.
- Caught two touchdown passes against the 49ers (11/28), surpassing Kyle Rudolph for fifth all-time in Vikings touchdown receptions.
- Placed on Reserve/Injured (12/29).

### 2020 - Minnesota Vikings

- · Ranked fifth-best for Vikings receiving touchdowns in a season with 14, the third-best mark in the NFL for the year.
- Hauled in career-best 14th touchdown of the season on Christmas Day at New Orleans (12/25).
- Returned to action vs. Jacksonville (12/6) and caught 12th touchdown of the season in an OT win.
- Placed on COVID-19 list during week vs. Carolina (11/29) and missed first game of the season.
- Had second straight two-touchdown day vs. Dallas (11/22), catching eight passes for 123 yards and two touchdowns and had season-long 51-yarder.
- Had team-high two touchdown catches at Chicago (11/16) in win on Monday Night Football.
- Led team with nine receptions and two touchdowns at Seattle (10/11) on Sunday Night Football.
- Had team-high 114 yards on eight catches at Houston (10/4), helping the team to the first win of the season. Was part of an offense that featured two wide receivers with 100+ yards (Jefferson, 103) and a 100-yard RB (Cook, 130) in the same game for the Vikings for the first time since 2000.
- Caught third touchdown of season vs. Tennessee (9/27), scoring on a 16-yard pass. His three touchdowns in the opening three games is the best start of his career.
- Had team-high six catches, 110 yards and two touchdowns in season opener vs. Green Bay (9/13) and scored his second career 2-point conversion on a pass from Kirk Cousins. Team set a club record with three successful 2-point conversions in the game (Dalvin Cook, 2 rushing and Thielen 1 receiving).

### 2019 - Minnesota Vikings

- Made 10 starts in 10 game appearances during the 2019 season, finishing with 30 receptions for 418 yards and six touchdowns. Also rushed four times for six yards and one touchdown.
- Caught the Vikings first touchdown of the 2019 season against Atlanta in Week 1 (9/8).
- Led team with five receptions for 75 yards at Green Bay (9/15).
- Recorded his second career multi-score game vs. Oakland (9/22), catching a season-long 35-yard touchdown pass to cap the opening drive and scoring on a 1-yard rush in the second quarter, the first rushing touchdown of his career.
- Started his 50th career game at Chicago (9/29).
- Caught seven passes for 130 yards and two touchdowns at the NY Giants (10/6), his second career game with multiple receiving touchdowns and 17th career game with 100+ receiving yards.
- Scored his fifth receiving TD and sixth total TD of the season vs. Philadelphia (10/13).
- Caught one pass for 25 yards and one touchdown at Detroit (10/20) before exiting with a hamstring injury.
- Streak of 87 consecutive games played came to an end after being inactive with an injury vs. Washington (10/24).
- Started at Kansas City (11/3) but left early with an injury.
- Inactive Weeks 10-14 with an injury.
- Returned to start at the LA Chargers (12/15), catching three passes for 27 yards and rushing once for three yards.
- Caught seven passes for 129 yards in the Wild Card win at New Orleans (1/5/20), the seventh-highest postseason total in Vikings history and the first 100-yard postseason game of career. Thielen's 43-yard reception in OT set up game-winning TD.
- Brought in five receptions for 50 yards in the Divisional game at San Francisco (1/11/20).

### 2018 - Minnesota Vikings

- Started all 16 games in 2018, setting new career highs in receptions (113), receiving yards (1,373) and receiving touchdowns (9) and earning his second consecutive Pro Bowl invitation.
- Thielen's 113 receptions were the third-highest single season total in franchise history, while his 1,373 receiving yards ranked fourth.
- Tallied six receptions for 102 yards against San Francisco (9/9).
- Matched his career high of 12 receptions, going for 131 yards and one touchdown at Green Bay (9/16). His acrobatic touchdown grab completed a fourth-quarter comeback.
- Posted his third straight game with at least 100 receiving yards by catching a career-high 14 passes for 105 yards vs. Buffalo (9/23), both team-highs.
- Caught eight balls for 135 yards and one touchdown at LA Rams (9/27), pushing his season yardage total to 473 and surpassing Randy Moss to set the franchise record for most receiving yards in the first four games of a season.
- Posted seven receptions for 116 yards and one touchdown at Philadelphia (10/7), becoming the first player in NFL history to post five consecutive games of 100+ receiving yards to start a season. Set a new franchise record for most receiving yards through the first five games of the season (589). Also fair-caught a punt and recovered an onside kick in the fourth quarter to seal the win.
- Recorded his sixth consecutive game of 100+ receiving yards by catching 11 passes for 123 yards and one touchdown vs. Arizona (10/14).
- With nine receptions for 110 yards and one touchdown at NY Jets (10/21), became the first player in NFL history (Super Bowl Era) to record seven straight games of 100+ receiving yards to start a season. Thielen's 67 receptions and 822 yards through seven games to start a season were also a franchise record.
- By catching seven passes for 103 yards and one touchdown vs. New Orleans (10/29), became the first player in NFL history to record eight consecutive games of 100+ receiving yards to start a season and joined Calvin Johnson as the only players in league history to record eight consecutive games of 100+ receiving yards at any point in a season. Thielen's TD marked the fifth consecutive game in which he had scored, a new career-long scoring streak. The WR also added one rush for 15 yards, the second-longest carry of his
- Saw his eight-game streak of 100+ receiving yards come to an end vs. Detroit (11/4), finishing with four catches for 22 yards, one touchdown and one rush for five yards. Extended his scoring streak to a career-best six consecutive games.
- Passed the 1,000-yard mark for the second consecutive season with seven receptions for 66 yards at Chicago (11/18), becoming the first Viking since Randy Moss (1998-2003) with 1,000+ receiving yards in consecutive seasons. Tied Moss (2003) as the fastest Vikings to reach 1,000 yards in a season, needing only 10 games to do so.
- Recorded eight receptions for 125 yards and one touchdown vs. Green Bay (11/25), becoming the first Viking with nine games of 100+ receiving yards in a single season.
- Caught his ninth touchdown of the season at New England (12/2), setting a new career high for touchdowns in a season and

becoming the first Vikings WR to score nine touchdowns since Randy Moss scored 13 in 2004.

#### 2017 - Minnesota Vikings

- · Finished with career-highs in receptions (91), yards (1,276) and games started (16) to earn All-Pro honors.
- Turned in a career game to start off the season vs. New Orleans (9/11) with nine catches for 157 yards, the second-most receiving
  yards by a Vikings WR in a season-opening game and the third most by a Vikings WR on Monday Night Football.
- Led the Vikings with five receptions at Pittsburgh (9/17) totaling 44 yards. His five receptions pushed him over the 100-reception
  mark for his career.
- · Led the team with nine catches for 96 yards vs. Green Bay (10/15).
- Caught five passes for 41 yards vs. Baltimore (10/22), becoming the only player in the NFL to have at least five catches in each of
  the first seven weeks.
- Continued his streak of at least five receptions in each game of 2017, hauling in five for 98 yards and his first touchdown of the season to earn. "Man of the Match" honors vs. Cleveland (10/29) at Twickenham Stadium in London, England, as a part of the NFL's International Series.
- Came out of the bye week firing on all cylinders, racking up 166 yards on eight catches at Washington (11/12) with his second
  touchdown in as many games, extending his streak of at least five catches to nine games, tied for tops in the NFL, while also
  collecting his fifth game with over 100 receiving yards in his career.
- Posted his third 100-yard performance of the season, tying a single-season career-high and grabbed a touchdown in a third
  consecutive game, a new career-high, finishing the day vs. LA Rams (11/19) with six catches for 123 yards and a touchdown.
- Recorded his fourth 100-yard performance of the season, hauling in six catches for 105 yards and a 52-yard touchdown at Carolina (12/10).
- Caught three passes for 30 yards vs. Cincinnati (12/17) as the Vikings clinched the NFC North title.
- Grabbed six catches for 61 yards vs. Chicago (12/31) to finish the regular season with 91 catches for 1,276 yards, joining Rod Smith
  and Wes Welker as the only undrafted players to record a season with at least 90 catches and 1,200 yards.
- Caught six passes for 74 yards in his first career playoff start, vs. New Orleans (1/14/18) in the Divisional Round, as the Vikings beat
  the Saints on a 61-yard TD as time expired.

#### 2016 - Minnesota Vikings

- Turned in a banner year with 69 receptions, 967 receiving yards, and 5 TDs as he quickly developed a rapport with new Vikings QB Sam Bradford
- His 967 receiving yards led the team, and his three 100-yard receiving games tied with Stefon Diggs for the team lead.
- Tied for the team lead with two special teams tackles and caught four passes for 54 yards at Tennessee (9/11).
- Started and set new career bests in receptions (7) and receiving yards (127), as well as scoring his third career receiving TD vs Houston (10/9).
- · Had then-career-high with eight catches at Detroit (11/24).
- Registered the second 100-yard receiving game of his career with 101 yards on four catches at Jacksonville (12/11) as well as moving
  over the 1,000 receiving yards mark for his career.
- Turned in the best game of his young career at Green Bay (12/24) with 12 receptions for 202 yards and two touchdowns, the third
  Viking to haul in 200+ yards and the first Viking with 12+ receptions against the Packers.

#### 2015 - Minnesota Vikings

- · Was a special teams leader and played in every phase.
- · Honored as Vikings Special Teams Player of the Year.
- Ranked tied for second in special teams tackles with 10.
- Hauled in career-high six passes for 70 yards at eventual Super Bowl champions Denver (10/4).
- · Had season-long 30-yard catch at Detroit (10/25).
- Notched first career rushing attempts, posting best offensive day in regular-season finale at Green Bay (1/3/16) when the Vikings clinched NFC North title at Lambeau. Ran for 67 yards on two carries, with a long of 41 on a fake punt, at Green Bay and added a 16-yard catch, ranking tied for second in Vikings history for rushing yards in a game by a WR with the effort.

### 2014 - Minnesota Vikings

- Started season on 53-man roster out of preseason.
- A special teams ace, finished tied for second in special teams tackles, totaling 12 on the season.
- Made NFL debut at St. Louis (9/7).
- · First NFL reception came at Green Bay (10/2), led the team in receiving that game, finishing with four receptions for 57 yards.
- Named NFC Special Teams Player of the Week after blocking a punt against Carolina (11/30) and returning it 30 yards to paydirt, at the time was the longest blocked punt returned for a touchdown in team history, a record that was broken in the same game by DE Everson Griffen.
- Caught first NFL receiving TD in Week 17 vs. Chicago (12/28), a 44-yard strike from QB Teddy Bridgewater.

### 2013 - Minnesota Vikings

- · Earned practice squad position throughout entire season.
- · Saw preseason action with Vikings at WR and on special teams.
- Was signed on 5/6 to rookie free agent contract following Vikings rookie camp when unsigned rookies are invited to practice with draft choices and rookie free agent signings to showcase their ability.
- · Released on 8/31 and signed on 9/1 to the Vikings practice squad for the remainder of the season.

### College - Minnesota State-Mankato

- Started 37 of his 46 games at Minnesota State, Mankato.
- Ended college career ranked No. 2 in school history in receptions (198), third in receiving yards (2,802), third in receiving touchdowns (20), third in punt return yards (582) and third in punt returns (57).
- · Had 74 receptions for 1,176 yards and eight touchdowns as a senior.
- Named First-Team All-Northern Sun Conference South Division as a senior and Second-Team as a junior.
- Helped lead the Mavericks to a 13-1 record and a national semifinal berth as a senior.
- Seventh MSU Alumni to play in the NFL, joining Bob Bruer (1979-80 with San Francisco; 1980-83 with Minnesota) and Tywan Mitchell (2000-01 with Arizona), Shane Zylstra (2021 with Detroit) and Chris Reed (2016-18 with Jacksonville; 2019 with Carolina and Miami; 2020 with Carolina; 2021 with Indianapolis) as the only five former Mavericks to play in a non-lockout NFL regular season.

### Prep - Detroit Lakes

- Four-sport standout at Detroit Lakes High in Northern Minnesota, competing in football, basketball, golf and baseball.
- Helped team to a 9-1 mark as a senior and named All-State.
- Member of Lakers state champs golf team.
- · Played basketball for the Lakers and considered playing collegiately.

PILING UP YARDS	
VIKINGS RECEIVING YARDS IN A GAME	
PLAYER, GAME	YARDS/REC/TD
Sammy White, vs. Detroit, 11/7/76	210/7/2
Randy Moss, at Chicago, 11/14/99	204/12/0
Adam Thielen, at Green Bay, 12/24/16	202/12/2
Paul Flatley, at San Francisco, 10/24/65	202/7/2
Sidney Rice, vs. Detroit, 11/15/09	201/7/0
VIKINGS 100+ YARD RECEIVING GAMES IN A SEASON	
PLAYER, SEASON	100+ GAMES
PLAYER, SEASONAdam Thielen, 2018	9
Randy Moss, 2000	8
Randy Moss, 2000. Randy Moss, 2003.	8

# CAN'T FIGHT THIS THIELEN ANYMORE

Adam Thielen has shown a knack for making big plays in big situations during his Vikings career. He has excelled on special teams, receiving and rushing the ball.

MUST RUSHING YARDS IN A GAME BY VIKINGS WRS
PLAYER, GAME YARDS
Cordarrelle Patterson, at St. Louis, 9/7/14102
Adam Thielen, at Green Bay, 1/3/1667
Percy Harvin, at Kansas City, 10/2/11
, , , , , , , , , , , , , , , , , , , ,
LONGEST VIKINGS FAKE PUNTS
PLAYER, GAME YARDS
Andrew Sendejo, at Chicago, 11/16/1448 run
Bobby Walden, vs. San Francisco, 10/30/6645 run
Adam Thielen, at Green Bay, 1/3/1641 run
,, ,, ,, ,, ,, ,, ,, ,, ,, ,, ,, ,, ,,

LONGEST BLOCKED PUNT RETURN TDs BY VIKINGS	
PLAYER, GAME	YARDS
Everson Griffen, vs. Carolina, 11/30/14	43t
Adam Thielen, vs. Carolina, 11/30/14	301
Nate Allen, vs. NY Giants, 10/17/76	281

# **TOUCHDOWN TEAR**

Adam Thielen set a career high in 2020 with 14 TD receptions and had 4 games in 2020 with 2+ receiving TDs.

VIKINGS RECEIVING TDs IN A SEASON	
PLAYER, SEASON (^-led NFL)	TDs
Randy Moss, 2003^	17
Randy Moss, 1998^	17
Cris Carter, 1995^	17
Randy Moss, 2000^	15
Adam Thielen, 2020	14
Randy Moss, 2004	
Cris Carter, 1999^	
Cris Carter, 1997^	13
Cris Carter, 1998	12
Visanthe Shiancoe, 2009	11
Randy Moss, 1999.	11
Jerry Reichow, 1961	
, , , , , , , , , , , , , , , , , , , ,	

VIKINGS 2+ RECEIVING TD GAMES IN A SEASON	
PLAYER, SEASON	2+ TD GAMES
Cris Carter, 1995	
Randy Moss, 2003	
Adam Thielen, 2020	4
Randy Moss, 1998	

	THIELEN'S REGULAR SEASON STATISTICS											
				RECEIVING	RUSHING							
Year	GP/GS	No.	Yds.	Avg.	Lg.	TD	Att.	Yds.	Avg.	Lg.	TD	ST TKL
2014 (Min)	16/2	8	137	17.1	44t	1	0	0	0.0	0	0	12
2015 (Min)	16/2	12	144	12.0	30	0	4	89	22.3	41	0	10
2016 (Min)	16/10	69	967	14.0	71t	5	2	15	7.5	11	0	3
2017 (Min)	16/16	91	1,276	14.0	65t	4	1	11	11.0	11	0	0
2018 (Min)	16/16	113	1,373	12.2	68	9	5	30	6.0	15	0	0
2019 (Min)	10/10	30	418	13.9	44	6	4	6	1.5	3	1	0
2020 (Min)	15/15	74	925	12.5	51	14	3	15	5.0	8	0	0
2021 (Min)	13/13	67	726	10.8	35	10	0	0	0	0	0	0
Total	118/84	464	5,966	12.9	71t	49	20	168	8.4	41	1	25

	THIELEN'S POSTSEASON STATISTICS											
				RECEIVING	RUSHING							
Year	GP/GS	No.	Yds.	Avg.	Lg.	TD	Att.	Yds.	Avg.	Lg.	TD	ST TKL
2015	1/0	0	0	0.0	0	0	0	0	0.0	0	0	0
2017	2/2	6	74	12.3	24	0	0	0	0.0	0	0	0
2019	2/1	12	179	14.9	43	0	1	3	3.0	3	0	0
Playoffs	5/3	21	281	13.4	43	0	1	3	3.0	3	0	0

Receptions14	vs. Buffalo, 9/23/18	<b>ST Tackles</b>
Receiving Yards 202	at Green Bay, 12/24/16	Blocked Punt Return1vs. Carolina, 11/30/14
Long reception 71t	at Green Bay, 12/24/16	Long Blocked Punt Return30tvs. Carolina, 11/30/14
TD Receptions 2	8x, last at San Francisco, 11/28/21	Kickoff Return13x, last at Green Bay, 12/24/16
Rushing Attempts 2	at Green Bay, 1/3/16	Long Kickoff Return21vs. Green Bay, 11/23/14
Rushing Yards 67	at Green Bay, 1/3/16	Punt Return 2 2x, last vs. Dallas, 12/1/16
Long Rush41	at Green Bay, 1/3/16	Long Punt Return9at Jacksonville, 12/11/16
Rushing TD1	vs. Oakland, 9/22/19	<b>Total TDs</b> 2 4x, last at Cincinnati, 9/12/21
2-Point Conversion1	at Chi., 11/18/18; vs. GB 9/13/20	

THIELEN'S TOUCHDOWNS	
GAME	PLAY
vs. Carolina, 11/30/14	
vs. Chicago, 12/28/14	44 pass from Bridgewater
vs. Houston, 10/9/16	36 pass from Bradford
at Washington, 11/13/16	1 pass from Bradford
vs. Arizona, 11/20/16	16 pass from Bradford
vs. Arizona, 11/20/16 at Green Bay, 12/24/16	71, 8 pass from Bradford
at Cleveland (UK), 10/29/17	18 pass from Keenum
at Washington, 11/12/17	1 pass from Keenum
vs. L.A. Rams, 11/19/17	65 pass from Keenum
at Carolina, 12/10/17	52 pass from Keenum
at Green Bay, 9/16/18	
at Los Angeles, 9/27/18	
at Philadelphia, 10/7/18	3 pass from Cousins
vs. Arizona, 10/14/18	
at New York Jets, 10/21/18	
vs. New Orleans, 10/28/18	
vs. Detroit, 11/4/18	2 nass from Cousins
vs. Green Bay, 11/25/18	34 nass from Cousins
at New England, 12/2/18	
vs. Atlanta, 9/8/19	23 nass from Cousins
vs. Oakland, 9/22/19	35 nass from Cousins 1 rush
at New York Giants, 10/6/19	
vs. Philadelphia, 10/13/19	6 nass from Cousins
at Detroit, 10/20/19	25 page from Cousing
vs. Green Bay, 9/13/20	37 19 pass from Cousins
vs. Tennessee, 9/27/20	16 pass from Cousins
at Houston, 10/4/20	
at Seattle, 10/11/20	3 6 page from Cousing
vs. Atlanta, 10/18/20	
at Chicago, 11/18/20	17 C pass from Cousins
vs. Dallas, 11/22/20	7 2 page from Cousing
vs. Jacksonville, 12/6/20	2 page from Cousing
vs. Chicago, 12/20/20	
at New Orleans, 12/25/20	1 page from Cousing
at Cincinnati, 9/12/21	E 24 page from Cousing
at Arizona, 9/19/21	5, 24 pass from Cousins
vs. Seattle, 9/26/21	/ pass from Cousins
at Carolina, 10/17/21	
vs. Dallas, 10/31/21	
at Baltimore, 11/7/21	
vs. Green Bay, 11/21/21	
at San Francisco, 11/28/21	
at San Francisco, 11/28/21	
10tal	or (1 rush, 1 BPK, 45 receiving)

THIELEN'S 100-YARD GAMES (21) (*1 - playoffs	)
Game	. Yds/Rec/TD
vs. Houston, 10/9/16	127/7/1
at Jacksonville, 12/11/16	101/4/0
at Green Bay, 12/24/16	202/12/2
vs. New Orleans, 9/11/17	157/9/0
at Washington, 11/12/17	166/8/1
vs. LA Rams, 11/19/17	123/6/1
at Carolina, 12/10/17	105/6/1
vs. San Francisco, 9/11/18	102/6/0
at Green Bay, 9/16/18	131/12/1
vs. Buffalo, 9/23/18	105/14/0
at LA Rams, 9/27/18	135/8/1
at Philadelphia, 10/7/18	116/7/1
vs. Arizona, 10/14/18	123/11/1
at NY Jets, 10/21/18	110/9/1
vs. New Orleans, 10/28/18	103/7/1
vs. Green Bay, 11/25/18	125/8/1
at NY Giants, 10/6/19	130/7/2
at New Orleans, 1/5/20*	129/7/0
vs. Green Bay, 9/13/20	110/6/2
at Houston, 10/4/20	114/8/1
vs. Dallas, 11/22/20	123/8/2
at Carolina, 10/17/21	126/11/1

THIELEN'S 2-PT CONVERSIONS	
GAME	PLAY
at Chicago, 11/18/18	pass from Cousins
vs. Green Bay, 9/13/20	pass from Cousins
Total	

	THIELEN'S GAME-BY-GAME (*STARTS)										
			RUSHING								
2014	MIN	No.	Yds.	Avg.	Lg.	TD	No.	Yds.	Avg.	Lg.	TD
9/7	@ STL	0	0	0	0	0	0	0	0.0	0	0
9/14	NE	0	0	0	0	0	0	0	0.0	0	0
9/21	@ NO*	0	0	0	0	0	0	0	0.0	0	0
9/28	ATL	0	0	0	0	0	0	0	0.0	0	0
10/2	@ GB	4	57	14.3	17	0	0	0	0.0	0	0
10/12	DET	0	0	0	0	0	0	0	0.0	0	0
10/19	@ BUF*	0	0	0	0	0	0	0	0.0	0	0
10/26	@ TB	0	0	0	0	0	0	0	0.0	0	0
11/2	WAS	0	0	0	0	0	0	0	0.0	0	0
11/16	@ CHI	0	0	0	0	0	0	0	0.0	0	0
11/23	GB	0	0	0	0	0	0	0	0.0	0	0
11/30	CAR	0	0	0	0	0	0	0	0.0	0	0
12/7	NYJ	0	0	0	0	0	0	0	0.0	0	0
12/14	@ DET	0	0	0	0	0	0	0	0.0	0	0
12/21	@ MIA	1	12	12.0	12	0	0	0	0.0	0	0
12/28	CHI	3	68	22.6	44t	1	0	0	0.0	0	0
GP/GS: 1	16/2	8	137	17.1	44t	1	0	0	0.0	0	0

				RECEIVING	RUSHING						
2015	MIN	No.	Yds.	Avg.	Lg.	TD	No.	Yds.	Avg.	Lg.	TD
9/14	@ SF	0	0	0.0	0	0	0	0	0.0	0	0
9/20	DET	0	0	0.0	0	0	0	0	0.0	0	0
9/27	SD	2	16	8.0	11	0	0	0	0.0	0	0
10/4	@ DEN	6	70	11.7	18	0	0	0	0.0	0	0
10/18	KC	0	0	0.0	0	0	0	0	0.0	0	0
10/25	@ DET	1	30	30.0	30	0	0	0	0.0	0	0
11/1	@ CHI	0	0	0.0	0	0	0	0	0.0	0	0
11/8	STL	0	0	0.0	0	0	0	0	0.0	0	0
11/15	@ OAK	0	0	0.0	0	0	1	14	14.0	14	0
11/22	GB	0	0	0.0	0	0	0	0	0.0	0	0
11/29	@ ATL	0	0	0.0	0	0	0	0	0.0	0	0
12/6	SEA	0	0	0.0	0	0	0	0	0.0	0	0
12/10	@ AZ	1	7	7.0	7	0	0	0	0.0	0	0
12/20	CHI*	0	0	0.0	0	0	1	8	8.0	8	0
12/27	NYG*	1	5	5.0	5	0	0	0	0.0	0	0
1/3/16	@ GB	1	16	16.0	16	0	2	67	33.5	41	0
GP/GS: 1	16/2	12	144	12.0	30	0	4	89	22.3	41	0

2015 PLA	YOFFS			RECEIVING						RUSHING				
Year	GP/GS	Att.	Yds.	Avg.	Lg.	TD	No.	Yds.	Avg.	Lg.	TD	ST TKL		
1/10/16	SEA	0	0	0.0	0	0	0	0	0.0	0	0	0		
GP/GS: 1	0	0	0	0.0	0	0	0	0	0.0	0	0	0		

				RECEIVING		RUSHING						
2016	MIN	No.	Yds.	Avg.	Lg.	TD	No.	Yds.	Avg.	Lg.	TD	
9/11	@ TEN	4	54	13.5	21	0	0	0	0.0	0	0	
9/18	GB*	4	41	10.3	15	0	0	0	0.0	0	0	
9/25	@ CAR	3	29	9.7	19	0	0	0	0.0	0	0	
10/3	NYG	2	21	10.5	18	0	0	0	0.0	0	0	
10/9	HOU*	7	127	18.1	36t	1	0	0	0.0	0	0	
10/23	@ PHI*	2	52	26.0	27	0	0	0	0.0	0	0	
10/31	@ CHI	3	40	13.3	21	0	0	0	0.0	0	0	
11/6	DET*	4	68	17.0	29	0	0	0	0.0	0	0	
11/13	@ WAS	3	21	7.0	11	1	1	11	11.0	11	0	
11/20	ARI*	5	65	13.0	22	1	0	0	0.0	0	0	
11/24	@ DET*	8	53	6.6	10	0	0	0	0.0	0	0	
12/1	DAL	7	86	12.3	23	0	0	0	0.0	0	0	
12/11	@ JAX*	4	101	25.3	41	0	0	0	0.0	0	0	
12/18	IND*	0	0	0.0	0	0	0	0	0.0	0	0	
12/24	@ GB*	12	202	16.8	71t	2	1	4	4.0	4	0	
1/1/17	CHI*	1	7	7.0	7	0	0	0	0.0	0	0	
GP/GS: 1	16/10	69	967	14.0	71t	5	2	15	7.5	11	0	

				RECEIVING			RUSHING						
2017	MIN	No.	Yds.	Avg.	Lg.	TD	No.	Yds.	Avg.	Lg.	TD		
9/7	@ STL	0	0	0	0	0	0	0	0.0	0	0		
9/14	NE	0	0	0	0	0	0	0	0.0	0	0		
9/21	@ NO*	0	0	0	0	0	0	0	0.0	0	0		
9/28	ATL	0	0	0	0	0	0	0	0.0	0	0		
10/2	@ GB	4	57	14.3	17	0	0	0	0.0	0	0		
10/12	DET	0	0	0	0	0	0	0	0.0	0	0		
10/19	@ BUF*	0	0	0	0	0	0	0	0.0	0	0		
10/26	@ TB	0	0	0	0	0	0	0	0.0	0	0		
11/2	WAS	0	0	0	0	0	0	0	0.0	0	0		
11/16	@ CHI	0	0	0	0	0	0	0	0.0	0	0		
11/23	GB	0	0	0	0	0	0	0	0.0	0	0		
11/30	CAR	0	0	0	0	0	0	0	0.0	0	0		
12/7	NYJ	0	0	0	0	0	0	0	0.0	0	0		
12/14	@ DET	0	0	0	0	0	0	0	0.0	0	0		
12/21	@ MIA	1	12	12.0	12	0	0	0	0.0	0	0		
12/28	CHI	3	68	22.6	44t	1	0	0	0.0	0	0		
GP/GS: 1	6/2	8	137	17.1	44t	1	0	0	0.0	0	0		

2017 PLA	YOFFS		I	RECEIVING	;		RUSHING					
Year	GP/GS	Att.	Yds.	Avg.	Lg.	TD	No.	Yds.	Avg.	Lg.	TD	ST TKL
1/14/18	NO*	6	74	12.3	24	0	0	0.0	0	0	0	0
1/21/18	@ PHI*	3	28	9.3	12	0	0	0.0	0	0	0	0
GP/GS: 2/2 9		9	102	11.3	24	0	0	0.0	0	0	0	0

				RECEIVING		RUSHING						
2018	MIN	No.	Yds.	Avg.	Lg.	TD	No.	Yds.	Avg.	Lg.	TD	
9/11	SF*	6	102	17.0	34	0	0	0	0.0	0	0	
9/16	@ GB*	12	131	10.9	25	1	0	0	0.0	0	0	
9/23	BUF*	14	105	7.5	19	0	0	0	0.0	0	0	
9/27	@ LAR*	8	135	16.9	45t	1	0	0	0.0	0	0	
10/7	@ PHI*	7	116	16.6	68	1	0	0	0.0	0	0	
10/14	ARI*	11	123	11.2	17	1	0	0	0.0	0	0	
10/21	@ NYJ*	9	110	12.2	34	1	0	0	0.0	0	0	
10/28	NO*	7	103	14.7	28	1	1	15	15.0	15	0	
11/4	DET*	4	22	5.5	11	1	1	5	5.0	5	0	
11/18	@ CHI*	7	66	9.4	13	0	0	0	0.0	0	0	
11/25	GB*	8	125	15.6	33	1	0	0	0.0	0	0	
12/2	@ NE*	5	28	5.6	9	1	0	0	0.0	0	0	
12/10	@ SEA*	5	70	14.0	35	0	1	8	8.0	0	0	
12/16	MIA*	2	19	9.5	14	0	0	0	0.0	0	0	
12/23	@ DET*	5	80	16.0	40	0	1	3	3.0	3	0	
12/30	CHI*	3	38	12.7	18	0	1	-1	-1.0	-1	0	
GP/GS: 1	6/16	113	1,373	12.2	68	9	5	30	6.0	15	0	

				RECEIVING			RUSHING							
2019	MIN	No.	Yds.	Avg.	Lg.	TD	No.	Yds.	Avg.	Lg.	TD			
9/8	ATL*	3	43	14.3	23t	1	0	0	0.0	0	0			
9/15	@ GB*	5	75	15.0	30	0	0	0	0.0	0	0			
9/22	OAK*	3	55	18.3	35t	1	1	1	1.0	1	1			
9/29	@ CHI*	2	6	3.0	6	0	0	0	0.0	0	0			
10/6	@ NYG*	7	130	18.6	44	2	0	0	0.0	0	0			
10/13	PHI*	6	57	9.5	20	1	1	0	0.0	0	0			
10/20	@ DET*	1	25	25.0	25	1	0	0	0.0	0	0			
10/24	WAS					INAC	TIVE							
11/3	@ KC*	0	0	0.0	0	0	0	0	0.0	0	0			
11/10	@ DAL					INAC	TIVE							
11/17	DEN					INAC	TIVE							
12/2	@ SEA					INAC	TIVE							
12/8	DET					INAC	TIVE							
12/15	@ LAC*	3	27	9.0	13	0	1	3	3.0	3	0			
12/23	GB*	0	0	0.0	0	0	1	2	2.0	2	0			
12/29	CHI	DID NO						NOT PLAY						
GP/GS:	P/GS: 10/10 30 418 13.9 44 6					6	4	6	1.5	3	1			

2019 PLA	YOFFS			RECEIVING			RUSHING					
Year	GP/GS	Att.	Yds.	Avg.	Lg.	TD	No.	Yds.	Avg.	Lg.	TD	ST TKL
1/5/20	@ NO*	7	129	18.4	43	0	1	3	3.0	3	0	0
1/11/20	@ SF	5	50	10.0	17	0	0	0	0.0	0	0	0
GP/GS: 2	/1	12	179	14.9	43	0	1	3	3.0	3	0	0

RARE WITH THE BALL IN THE AIR	
VIKINGS CAREER 100+ YARD RECEIVING GAMES (REGULAR SEASONS ONLY) PLAYER	100. CAMES
Randy Moss	41
Cris Carter Anthony Carter	
Adam Thielen	21
Jake Reed	18

				RECEIVING		RUSHING					
2020	MIN	No.	Yds.	Avg.	Lg.	TD	No.	Yds.	Avg.	Lg.	TD
9/13	GB*	6	110	18.3	37t	2	0	0	0.0	0	0
9/20	@ IND*	3	31	10.3	18	0	0	0	0.0	0	0
9/27	TEN*	3	29	9.7	16t	1	1	4	4.0	4	0
10/4	@ H0U*	8	114	14.3	39	1	1	8	8.0	8	0
10/11	@ SEA*	9	80	8.9	14	2	1	3	3.0	3	0
10/18	ATL*	3	51	17.0	35	1	0	0	0.0	0	0
11/1	@ GB*	3	27	9.0	12	0	0	0	0.0	0	0
11/8	DET*	2	38	19.0	30	0	0	0	0.0	0	0
11/16	@ CHI*	4	43	10.8	17t	2	0	0	0.0	0	0
11/22	DAL*	8	123	15.4	51	2	0	0	0.0	0	0
11/23	GB					RESERVE	/COVID-19				
12/6	JAX*	8	75	9.4	14	1	0	0	0.0	0	0
12/13	@ TB*	3	39	13.0	15	0	0	0	0.0	0	0
12/20	CHI*	2	11	5.5	8	1	0	0	0.0	0	0
12/25	@ NO*	8	97	12.1	24	1	0	0	0.0	0	0
1/3	@ DET*	4	57	14.3	20	0	0	0	0.0	0	0
GP/GS: 1	14/14	74	925	12.5	51	14	3	15	5.0	8	0

				RECEIVING			RUSHING					
2021	MIN	No.	Yards	Avg.	Long	TD	No.	Yards	Avg.	Long	TD	
9/12	@ CIN*	9	92	10.2	24t	2	0	0	0.0	0	0	
9/19	@ ARZ*	6	39	6.5	15	1	0	0	0.0	0	0	
9/26	SEA*	6	50	8.3	21	1	0	0	0.0	0	0	
10/3	CLE*	3	46	15.3	22	0	0	0	0.0	0	0	
10/10	DET*	2	40	20.0	21	0	0	0	0.0	0	0	
10/17	@ CAR*	11	126	11.5	35	1	0	0	0.0	0	0	
10/31	DAL*	6	78	13.0	32	1	0	0	0.0	0	0	
11/7	@ BAL*	2	6	3.0	5	1	0	0	0.0	0	0	
11/14	@ LAC*	5	65	13.0	19	0	0	0	0.0	0	0	
11/21	GB*	8	82	10.3	26	1	0	0	0.0	0	0	
11/28	@ SF*	5	62	12.4	29	2	0	0	0.0	0	0	
12/5	@ DET	1	0	0.0	0	0	0	0	0.0	0	0	
12/9	PIT					INAC	TIVE					
12/20	@ CHI					INAC	TIVE					
12/26	LAR*	3	40	13.3	25	0	0	0	0.0	0	0	
1/2	@ GB					RESERVE	/INJURED					
1/9	CHI					RESERVE	/INJURED					
GP/GS: 1	13/13	67	726	10.8	35	10	0	0	0.0	0	0	



Thielen Foundation's #ChangeThruSport program literally shed light at Brooklyn Center High School in Spring 2021 by replacing the stadium lights that had been inoperable for years and allowing the Centaurs night events again.

STACKING UP AGAINST HISTORY	
VIKINGS CAREER RECEIVING TOUCHDOWNS	
PLAYER TDs	
Cris Carter110	
Randy Moss92	
Anthony Carter52	
Sammy White	
Adam Thielen49	
Kyle Rudolph48	
Ahmad Rashad34	
Jake Reed33	
Stefon Diggs30	
Steve Jordan	
John Gilliam27	
-	

VIKINGS CAREER RECEPTIONS	
PLAYER	RECEPTIONS
Cris Carter	1,004
Randy Moss	587
Steve Jordan	498
Anthony Carter	478
Adam Thielen	
Kyle Rudolph	453
Jake Reed	413
Ahmad Rashad	400
Sammy White	393
Stefon Diggs	
Ted Brown	
Chuck Foreman	336

## **DALVIN TOMLINSON**





**POSITION:** Defensive Tackle **HEIGHT/WEIGHT:** 6-3/325

**DOB:** 8-20-93

HOMETOWN: McDonough, Georgia

COLLEGE: Alabama

ACQUIRED: FA (NYG) '21

NFL SEASON: 6
VIKINGS SEASON: 2

**2021 GP/GS**16/16

Career GP/GS
80/80 (16/16-MIN, 64/64-NYG)

Playoffs GP/GS 0/0

#### OFF THE FIELD

- Was the Giants 2020 Walter Payton Man of the Year nominee and 2019 nominee for the NFL's Anything but Ordinary Player of the Year award.
- Kicked off Crucial Catch Month by visiting the American Cancer Society's Hope Lodge in New York, where families stay free of charge while receiving cancer treatments.
- During Salute to Service month, played video games with veterans through the Wounded Warrior Project as well as led the veterans
  on a tour of the facility.
- Joined several teammates and the Newark Bronze Shields, the African-American police officers association within the Newark Police Department, to host a discussion with high school student-athletes about the importance of academics, selecting college majors, academic demands of a college athlete, sports-related occupations and life after sports.
- Attended the Fuel Up to Play 60 Summit in Cleveland, Ohio, and encouraged nearly 300 student leaders from around the country about nutrition and physical fitness.
- A talented musician who plays piano, trumpet and the drums and an artist who excels at pencil drawing.

#### TRANSACTIONS

- Originally selected in the second round (55th overall) of the 2017 NFL Draft by the New York Giants.
- Signed with Minnesota as a free agent in March 2021.

#### **CAREER NOTES**

- Has not missed a game or start, opening all 64 career games.
- · Originally selected in second round (No. 55) by NY Giants in 2017.
- · Signed with Minnesota as a free agent in March 2021.
- · A team captain for Giants in 2020 for first time in his career.
- · Was named to PFWA 2017 All-Rookie Team.
- Teammates at Alabama with Vikings TE Irv Smith, Jr.

#### Honors

- · Named to PFWA 2017 All-Rookie Team.
- The Giants 2020 Walter Payton NFL Man of the Year nominee and 2019 nominee for the NFL's Anything but Ordinary Player of the Year award.
- · Giants 2019 Art Rooney Sportsmanship Award nominee.

#### 2021 - Minnesota Vikings

- Started season opener and made his Vikings debut at Cincinnati (9/12), making his Vikings debut.
- Recorded his first sack as a Viking against Cleveland (10/3), which also was the ninth sack of his career.
- Posted 0.5 sacks and recovered a fumble in the win against the Panthers (10/17). His fumble recovery was the first of his career.
- Made one tackle in his return from Reserve/COVID-19 against the Lions (12/5).
- Posted a season-high six tackles and two tackles for loss against the Bears in the season finale (1/9).

#### 2020 - New York Giants

- Started all 16 games and was named a team captain.
- · Matched career-best with 3.5 sacks on the season.
- Had six tackles (4 solo), 1.0 sack and two tackles for loss at Dallas (10/11).
- Totaled a season-high eight tackles against Washington (10/18).
- · Had three tackles including two tackles for loss and a sack vs. Arizona (12/13).

#### 2019 - New York Giants

- · Started all 16 games for the third consecutive season and totaled 49 tackles (23 solo), a career-high 3.5 sacks.
- Recorded seven tackles at New England (10/10).
- · Contributed three solo tackles and a sack, a 9-yard takedown of Matthew Stafford, at Detroit (10/27).
- Posted a team and season-best nine tackles (2 solo), including a 5-yard sack of Sam Darnold at NY Jets (11/10).
- Was credited with his first career forced fumble at Philadelphia (12/9) when he caused QB Carson Wentz to lose the ball, which was recovered by LB David Mayo.

### 2018 - New York Giants

- · Started all 16 games and finished with 59 tackles (28 solo), including five tackles for loss.
- · Opened season with five tackles (3 solo) vs. Jacksonville (9/9).
- Had six tackles (2 solo) vs. Tampa Bay (11/18), four solo stops at Philadelphia (11/25), and a season-high seven tackles (4 solo) vs.

Chicago (12/2).

#### 2017 - New York Giants

- · Started all 16 games and was selected to the PFWA All-Rookie Team.
- He was the third consecutive Giants second-round draft choice to start all 16 games as a rookie, joining Landon Collins (2015) and Sterling Shepard (2016).
- First Giants rookie DL to start 16 games since Barry Cofield in 2006.
- Had four tackles (1 solo) in his NFL debut at Dallas (9/10).
- Tallied six tackles (3 solo) vs. Kansas City (11/19).
- Registered two tackles (1 solo) and his first career sack, on Kirk Cousins, at Washington (11/23).
- Contributed a season-high seven tackles (2 solo) at Oakland (12/3).

#### College - Alabama

- Played in 45 games with 15 starts at Alabama from 2013-16, helping team to national title in 2015 with a win over Clemson in the title game. As a senior in 2016, lost in national championship game to Clemson two years after falling in national semifinal game to Ohio State in 2014.
- · Alabama won SEC title in each of his final three seasons.
- · Had a career 122 tackles, 11.5 TFLs, 5.0 sacks.
- In 2016, started all 15 games for the Crimson Tide and collected 62 tackles, 5.5 TFL, 3.0 sacks.
- In 2015, played in all 15 games as the top defensive line reserve for the national-champion Crimson Tide.
- In 2014, played in 14 games.
- · As a redshirt freshman in 2013, played in opener vs. Virginia Tech (8/31) before suffering a season-ending injury.

#### **Prep - Henry County**

- · First-Team Georgia Sports Writers Association AAA All-State at Henry County High School.
- · As a senior in 2011, had 109 tackles and 8.5 sacks.
- · In his junior season, had 76 tackles and 7.5 sacks.
- · Three-time heavyweight wrestling champion.
- Also a striker on the school's soccer team.

TOMLINSON'S REGULAR SEASON STATISTICS											
Year	GP/GS	Solo	Asst.	Total TKL	Sacks	INTs	PD	TFL	QBH	FF/FR	ST TKL
2017 (Nyg)	16/16	30	20	50	1.0	0	1	1	1	0/0	0
2018 (Nyg)	16/16	28	31	59	0.0	0	0	5	0	0/0	0
2019 (Nyg)	16/16	23	26	49	3.5	0	0	7	9	1/0	0
2020 (Nyg)	16/16	25	24	49	3.5	0	4	8	10	0/0	0
2021 (Min)	16/16	17	22	39	2.5	0	2	2	7	0/1	0
Totals	80/80	123	123	246	10.5	0	7	23	27	1/1	0

#### SINGLE-GAME CAREER HIGHS (\* - playoffs)

Tackles	9	at New York Jets, 11/10/19	Tackles for Loss
Solo Tackles	5	at New England, 10/10/19	Forced Fumble1at Philadelphia, 12/9/19
Sacks	1.0	9x, last vs. Chicago, 1/9/22	Fumble Recovery 1 at Carolina, 10/17/21
Dass Defensed	1	7v last vs LAD 12/20/21	

TOMLINSON'S SAC	:KS	
GAME	QB	SACK
at Washington, 11/	23/17Kirk Cousins	1.0
vs. Washington, 9/	29/19 Dwayne Haskins	0.5
at Detroit, 10/27/19	9Matt Stafford	1.0
at New York Jets, 11	1/10/19 Sam Darnold	1.0
vs. Miami, 12/15/19	Ryan Fitzpatrick	1.0
at Dallas, 10/11/20	Andy Dalton	1.0
at Washington, 11/	8/20 Alex Smith	0.5
vs. Arizona, 12/13/2	20Kyler Murray	1.0
vs. Dallas, 1/3/21	Andy Dalton	1.0
vs. Cleveland, 10/3	/21Baker Mayfield	1.0
at Carolina, 10/17/2	21Sam Darnold	0.5
vs. Chicago, 1/9/22	Andy Dalton	1.0
Total	·	10.5

		T	OMLIN:	SON'S F	REGULA	R SEAS	ON STA	ATISTIC	S		
2017	NYG	U	A	Ţ	TFL	SK	QН	FF	FR	INT	PD
9/10	@ DAL*	1	3	4	0	0.0	0	0	0	0	0
9/18	DET*	2	2	4	0	0.0	0	0	0	0	0
9/24	@ PHI*	2	1	3	0	0.0	0	0	0	0	0
10/1	@ TB*	2	1	3	0	0.0	0	0	0	0	0
10/8	LAC*	0	2	2	0	0.0	0	0	0	0	0
10/15	@ DEN*	1	0	1	0	0.0	0	0	0	0	0
10/22	SEA*	1	0	1	0	0.0	0	0	0	0	0
11/5	LAR*	3	1	4	0	0.0	0	0	0	0	0
11/12	@ SF*	0	0	0	0	0.0	0	0	0	0	0
11/19	KC*	3	3	6	0	0.0	0	0	0	0	0
11/23	@ WAS*	1	1	2	1	1.0	1	0	0	0	0
12/3	@ OAK*	2	5	7	0	0.0	0	0	0	0	0
12/10	DAL*	3	0	3	0	0.0	0	0	0	0	0
12/17	PHI*	3	0	3	0	0.0	0	0	0	0	0
12/24	@ ARI*	3	0	3	0	0.0	0	0	0	0	0
12/31	WAS*	3	1	4	0	0.0	0	0	0	0	1
GP/GS:	16/16	20	30	50	1	1.0	1	0	0	0	1

2018	NYG	U	Α	T	TFL	SK	QН	FF	FR	INT	PD
9/9	JAX*	3	2	5	0	0.0	0	0	0	0	0
9/16	@ DAL*	1	1	2	0	0.0	0	0	0	0	0
9/23	@ H0U*	0	4	4	0	0.0	0	0	0	0	0
9/30	NO*	1	1	2	0	0.0	0	0	0	0	0
10/7	@ CAR*	1	2	3	0	0.0	0	0	0	0	0
10/11	PHI*	1	0	1	0	0.0	0	0	0	0	0
10/22	@ ATL*	3	1	4	0	0.0	0	0	0	0	0
10/28	WAS*	1	2	3	0	0.0	0	0	0	0	0
11/12	@ SF*	1	3	4	1	0.0	0	0	0	0	0
11/18	TB*	2	4	6	0	0.0	0	0	0	0	0
11/25	@ PHI*	4	0	4	0	0.0	0	0	0	0	0
12/2	CHI*	4	3	7	2	0.0	0	0	0	0	0
12/9	@ WAS*	0	2	2	0	0.0	0	0	0	0	0
12/16	TEN*	1	3	4	0	0.0	0	0	0	0	0
12/23	@ IND*	2	2	4	1	0.0	0	0	0	0	0
12/30	DAL*	3	1	4	1	0.0	0	0	0	0	0
GP/GS: 1	16/16	28	31	59	4	0.0	0	0	0	0	0

2019	NYG	U	A	T	TFL	SK	QH	FF	FR	INT	PD
9/8	@ DAL*	1	1	2	0	0.0	0	0	0	0	0
9/15	BUF*	1	2	3	0	0.0	0	0	0	0	0
9/22	@ TB*	0	1	1	0	0.0	1	0	0	0	0
9/29	WAS*	0	2	2	0	0.5	2	0	0	0	0
10/6	MIN*	0	0	0	0	0.0	0	0	0	0	0
10/10	@ NE*	6	1	7	0	0.0	0	0	0	0	0
10/20	ARI*	1	1	2	1	0.0	0	0	0	0	0
10/27	@ DET*	3	0	3	2	1.0	1	0	0	0	0
11/4	DAL*	0	0	2	0	0.0	0	0	0	0	0
11/10	@ NYJ*	2	7	9	1	1.0	1	0	0	0	0
11/24	@ CHI*	0	3	3	0	0.0	1	0	0	0	0
12/1	GB*	2	1	3	0	0.0	0	0	0	0	0
12/9	@ PHI*	1	4	5	0	0.0	2	1	0	0	0
12/15	MIA*	1	2	3	1	1.0	1	0	0	0	0
12/22	@ WAS*	2	0	2	2	0.0	0	0	0	0	0
12/29	PHI*	0	2	2	0	0.0	0	0	0	0	0
GP/GS:	16/16	23	26	49	7	3.5	9	1	0	0	0

2020	NYG	U	A	T	TFL	SK	QН	FF	FR	INT	PD
9/14	PIT*	1	0	1	0	0.0	0	0	0	0	0
9/20	@ CHI*	3	2	5	0	0.0	0	0	0	0	1
9/27	SF*	3	2	5	2	0.0	2	0	0	0	0
10/4	@ LAR*	1	1	2	1	0.0	0	0	0	0	1
10/11	@ DAL*	4	2	6	2	1.0	1	0	0	0	0
10/18	WAS*	1	7	8	0	0.0	1	0	0	0	1
10/22	@ PHI*	3	0	3	0	0.0	0	0	0	0	1
11/2	TB*	2	1	3	0	0.0	1	0	0	0	0
11/8	@ WAS*	0	1	1	0	0.5	1	0	0	0	1
11/15	PHI*	0	1	1	0	0.0	1	0	0	0	0
11/29	@ CIN*	0	1	1	0	0.0	0	0	0	0	0
12/6	@ SEA*	0	1	1	0	0.0	0	0	0	0	0
12/13	ARI*	2	1	3	2	1.0	1	0	0	0	0
12/20	CLE*	0	3	3	0	0.0	0	0	0	0	0
12/27	@ BAL*	3	1	4	0	0.0	0	0	0	0	0
12/29	DAL*	2	0	2	1	1.0	1	0	0	0	0
GP/GS: 1	16/16	25	24	49	8	3.5	9	0	0	0	5

2021	MIN	U	A	T	TFL	SK	QН	FF	FR	INT	PD
9/12	at CIN*	2	2	4	0	0.0	1	0	0	0	0
9/19	at ARZ*	0	1	1	0	0.0	0	0	0	0	0
9/26	SEA*	2	0	2	0	0.0	0	0	0	0	0
10/3	CLE*	2	1	3	0	1.0	1	0	0	0	0
10/10	DET*	0	1	1	0	0.0	0	0	0	0	0
10/17	at CAR*	0	4	4	0	0.5	1	0	1	0	0
10/31	DAL*	1	2	3	0	0.0	0	0	0	0	0
11/7	at BAL*	0	3	3	0	0.0	0	0	0	0	0
11/14	at LAC*	0	2	2	0	0.0	0	0	0	0	1
11/21	GB*	1	2	3	0	0.0	0	0	0	0	0
11/28	at SF					RESERVE	/COVID-19				
12/5	at DET*	1	0	1	0	0.0	0	0	0	0	0
12/9	PIT*	1	1	2	0	0.0	0	0	0	0	0
12/20	at CHI*	0	0	0	0	0.0	0	0	0	0	0
12/26	LAR*	2	1	3	0	0.0	2	0	0	0	1
1/2	at GB*	1	0	1	0	0.0	1	0	0	0	0
1/9	CHI*	4	2	6	2	1.0	1	0	0	0	0
GP/GS: '	15/15	17	22	39	2	2.5	7	0	1	0	2









**POSITION:** Defensive Line **HEIGHT/WEIGHT:** 6-2/285

**DOB:** 7-19-99

HOMETOWN: Washington, D.C.

COLLEGE: Pittsburgh ACQUIRED: D6 (#199) '21

NFL SEASON: 1
VIKINGS SEASON: 1

 2021 GP/GS
 Career GP/GS
 Playoffs GP/GS

 0/0
 0/0
 0/0

## OFF THE FIELD

- Majored in communications.
- Uncle, Parnell Motley, played cornerback at Oklahoma (2016-19).

#### TRANSACTIONS

• Originally selected in the sixth round (199th overall) in the 2021 NFL Draft, becoming the third defensive lineman taken by the team.

### **CAREER NOTES**

- Named Second-Team All-America and First-Team All-ACC for 2019 sophomore campaign.
- · Opted out of his 2020 college season at Pitt.
- In 2019, became the first DT to lead Pitt in sacks (10.5) since Aaron Donald in 2013.
- Joined fellow Pitt linemate Patrick Jones II as a 2021 Vikings draft pick and reunited with former 2017 Panthers teammate T Brian O'Neill with the Vikings.

#### 2021 - Minnesota Vikings

· Placed on Reserve/Non-Football Injury for season.

#### College - Pittsburgh

- Started 14 of the 26 games he played at Pitt, playing in 2018 and 2019 before opting out for the 2020 season.
- Started all 13 games in 2019, notching career-best and team-high 10.5 sacks en route to Second-Team All-America honors from The Associated Press, Football Writers Association and Walter Camp.
- · Earned First-Team All-ACC in 2019 and was named Outland Trophy National Defensive Player of the Month for September.
- Was first Pitt DT since Aaron Donald (11.0 in 2013) to lead the team in sacks with his 10.5 in 2019.
- · Tied for team-best with 12 tackles for loss and had 41 tackles in 2019.
- Honored as the ACC Defensive Lineman of Week for his 2.5-sack performance against North Carolina.
- Had 3.0 sacks against Ohio, the most by a Pitt player since 2015 and the highest sack total by a Pitt DT since Aaron Donald had 3.0
  vs. Utah in 2011.
- · Played in 13 games and made first career start vs. Duke in 2018.
- Had 16 tackles, 1.5 tackles for loss and 0.5 sack, sharing his first sack against Clemson in ACC title game along with four tackles.
- Redshirted in 2017

#### Prep - H.D. Woodson

- Had 91 tackles and 8.0 sacks as a senior to lead H.D. Woodson to an 11-2 record, the DCIAA title and the D.C. State Class AA final.
- Helped the Warriors to a combined 31-10 record and DCIAA titles in his final three seasons.
- Named the No. 4 overall prospect in Washington D.C. by ESPN and No. 5 by Rivals, Scout and 247Sports.
- · MVP in the Offense-Defense All-American Bowl in Atlanta.

	TWYMAN'S REGULAR SEASON STATISTICS										
Year	GP/GS	Solo	Asst.	Total TKL	Sacks	INTs	PBU	TFL	QВН	FF/FR	ST TKL
2021 (Min)	NFI	0	0	0	0.0	0	0	0	0	0/0	0
Totals	0/0	0	0	0	0.0	0	0	0	0	0/0	0

## **OLISAEMEKA UDOH**





POSITION: Guard COLLEGE: Elon

HEIGHT/WEIGHT: 6-6/320 ACQUIRED: D6c (#193) '19 DOR: 2-14-97

NFL SEASON: 4 HOMETOWN: Fayetteville, North Carolina VIKINGS SEASON: 4

2021 GP/GS Career GP/GS Playoffs GP/GS 17/16 24/16 0/0

## **OFF THE FIELD**

- Donated 500 meals to workers at Cape Fear Valley Medical Center as they worked around the clock to treat Coronavirus patients.
- Name is pronounced OH-lee-suh-MEE-kah OO-doh, translates to "God is good."
- Earned degree in exercise science in spring 2018, playing final season at Elon as a graduate.
- Parents, Benjamin and Rita, are a doctor and nurse in their own medical practice, Hanora Medical Center in Fayetteville.
- Both parents were born in Nigeria, and the family regularly visits relatives there.
- Sister Ona was a starter on the Wake Forest WBB team, playing her final season in 2019-20.
- Younger brother, Ezemdi, is on the football team at North Carolina State, entering his third season in 2022.
- Interested in pursuing career in medicine like his parents following his football career.

#### **TRANSACTIONS**

Originally selected in the sixth round (193rd overall) in the 2019 NFL Draft, becoming the second Elon player drafted by the Vikings.

#### CAREER NOTES

- Became the highest-drafted Elon player since RB Jimmy Smith by Washington in 1984 (4th Rd., No. 102).
- Made his NFL debut vs. Chicago on 12/29/19 at RT.
- Started first career game at Cincinnati (9/12/21) in opener.

#### 2021 - Minnesota Vikings

- Started all the team's first 13 games (11 at RG and two at LT) this season, only missing one snap during that time frame.
- Started at left tackle in the absence of Christian Darrisaw against the Lions (12/5), and Steelers (12/9).
- After missing going to the bench, Udoh made his 14th start of the season against the Rams (12/26).

#### 2020 - Minnesota Vikings

- Played in season-opener vs. Green Bay (9/13), vs. Atlanta (10/18), at Chicago (11/16), vs. Dallas (11/22), vs. Carolina (11/29) and in season finale at Detroit (1/3/21).
- Inactive at Indianapolis (9/20), vs. Tennessee (9/27), at Houston (10/4), at Seattle (10/11), at Green Bay (11/1), vs. Detroit (11/8), vs. Jacksonville (12/6), at Tampa Bay (12/13) and vs. Chicago (12/20).
- Did not play at New Orleans (12/25).

#### 2019 - Minnesota Vikings

- Made his NFL debut vs. Chicago (12/29), playing at RT when most starters were held out of the game.
- Inactive Weeks 1-16.
  - Inactive in the Divisional game at San Francisco (1/11/20) and the Wild Card game at New Orleans (1/5).

#### College - Elon

- Started 45 consecutive games after redshirting in 2014.
- As a redshirt senior in 2018, earned Phil Steele FCS First-Team All-America honors after the season.
- Earned an invite to the NFL Combine, Senior Bowl and East-West Shrine game.
- A First-Team All-Colonial Athletic Association pick as a senior.
- Elon averaged 199.5 yards per game on the ground to finish second in the CAA in 2018.
- Helped Elon to a 8-4 record in 2017 and a berth in the FCS Playoffs and went 6-5 as a senior with a playoff berth.
- Helped team rebound from a 2-9 mark as a sophomore to earn consecutive playoff berths as a junior and senior.

#### Prep - Sanford

- Named Second-Team Cape Fear Region as a senior at Sanford High.
- Helped program to state playoffs in 2012 and 2013.
- Was a NCHSAA student-athlete honoree in 2012 and 2013.
- An A/AB honor roll student.
- Played one season of offensive line as a senior; played DL as sophomore and junior.

UDOH'S CAREER GAMES	
Year	GP/GS
2019 (Min)	1/0
Playoffs 2020 (Min)	0/0
2020 (Min)	6/0
2021 (Min)	17/16
2021 (Min)	24/16

## **ARMON WATTS**





**POSITION:** Defensive Line **HEIGHT/WEIGHT:** 6-5/307

**DOB:** 7-22-96

HOMETOWN: St. Louis, Missouri

COLLEGE: Arkansas ACOUIRED: D6a (#190) '19

NFL SEASON: 4
VIKINGS SEASON: 4

#### OFF THE FIELD

- · Majored in recreation and sport management.
- · Enjoys fishing in his free time.
- · Has a daughter, Niyah.

### **TRANSACTIONS**

 Originally selected in the sixth round (190th overall) in the 2019 NFL Draft, becoming the eighth player drafted from Arkansas in Vikings history.

#### **CAREER NOTES**

- Made NFL debut at Dallas (11/10/19), recording a half-sack on Dak Prescott, shared with Everson Griffen.
- Led all Vikings rookies with 1.5 sacks in 2019 and started regular-season finale vs. Chicago when many starters sat out.
- · Led Arkansas with 7.0 sacks as a senior, all seven of his career.
- · Played in all 16 games during the 2020 season.

#### 2021 - Minnesota Vikings

- · Played in season opener at Cincinnati (9/12).
- Recorded a career high six total tackles against Cleveland (10/3).
- With Michael Pierce out, Watts started his second career game and filled in nicely, posting four tackles at the nose tackle position (10/10).
- · Sacked Sam Darnold and forcing a fumble against the Panthers in his third career start (10/17).
- Started his third consecutive game against the Cowboys in place of Michael Pierce (10/31).
- · Sacked Lamar Jackson, posting his second sack in three games. (11/7)
- Brought down Aaron Rodgers on his third sack of the season, forcing a fumble on the play. (11/21)
- Added another sack by taking down Jimmy Garoppolo against the 49ers (11/28), his fourth sack in his last six games.
- Tallied his fifth sack of the season against the Steelers on Thursday Night Football (12/9).
- Tied a career high in tackles with six against the Green Bay Packers (1/2).

#### 2020 - Minnesota Vikings

- · Played in all 16 games for the first time in his career.
- Had three tackles at Chicago (11/16) on Monday Night Football.
- Notched first sack of season when he shared a sack of Matthew Stafford with LB Eric Wilson vs. Detroit (11/8).
- Had career-best five tackles vs. Atlanta (10/18).
- Had two tackles at Indianapolis (9/20).

#### 2019 - Minnesota Vikings

- Played in 7 games with one start in 2019, finishing with 14 total tackles (12 solo), one tackle for loss, 1.5 sacks and one pass breakup.
   Made his NEL debut at Dallac recording three tackles (0.5 cask and one DRL (11/10). Shared the cask of Dalk Proceedt with Everyone.
- Made his NFL debut at Dallas, recording three tackles, 0.5 sack and one QBH (11/10). Shared the sack of Dak Prescott with Everson Griffen, the lone sack of the game for the Vikings.
- Tallied three solo tackles and his first career pass defensed at Seattle (12/2), tipping a Russell Wilson pass that was then intercepted
  and returned for a touchdown by Anthony Harris.
- Notched the first start of his NFL career vs. Chicago (12/29), making three total tackles and his first career full sack, forced fumble and a tackle for loss.

#### College - Arkansas

- Appeared in 29 career games, starting 11.
- · Finished career with 62 tackles, 9.5 tackles for loss, 7.0 sacks, and three forced fumbles.
- Moved into the starting lineup as a senior in 2018 and led the Razorbacks with 7.0 sacks among his defensive line-leading 49 tackles, 8.5 tackles for loss and three forced fumbles.
- · Appeared in five games in 2017 while totaling 11 tackles.
- · In 2016, appeared in one game against Mississippi State.
- · Saw action in 11 games as a redshirt freshman.
- · Redshirted for the 2014 season.

#### **Prep - Christian Brothers**

- · Ranked as the 10th-best prospect from Missouri when leaving Christian Brothers High School.
- As a senior, went to the third round of the Class 6A state playoffs.
- Tallied 66 tackles with 14.5 tackles for loss and 5.0 sacks.
- · Team won 2014 state title.

WATTS' REGULAR SEASON STATISTICS											
Year	GP/GS	Solo	Asst.	Total TKL	Sacks	INTs	PD	TFL	QBH	FF/FR	ST TKL
2019 (Min)	7/1	12	2	14	1.5	0	1	0	3	1/0	0
2020 (Min)	16/0	12	19	31	0.5	0	0	0	2	0/0	0
2021 (Min)	17/9	20	26	46	5.0	0	0	3	9	2/0	0
Total	40/10	44	47	91	7.0	0	1	3	14	3/0	0

## SINGLE-GAME CAREER HIGHS (\* - playoffs)

<b>Tackles</b>	<b>QB Hurries</b> 3 at San Francisco, 11/28/21
<b>Solo Tackles</b> 5 at Green Bay, 1/2/22	Pass Defensed1 at Seattle, 12/2/19
Sacks	Forced Fumble

WATTS' SACKS		
GAME	QB	SACK
at Dallas, 11/10/19	Dak Prescott	0.5
vs. Chicago, 12/29/19	Mitchell Trubisky	1.0
vs. Detroit, 11/8/20	Matthew Stafford	0.5
at Carolina, 10/17/21	Sam Darnold	1.0
at Baltimore, 11/7/21	Lamar Jackson	1.0
vs. Green Bay, 11/21/21	Aaron Rodgers	1.0
at San Francisco, 11/28/2	21Jimmy Garopplo	1.0
vs. Pittsbrugh, 12/9/21	Ben Roethlisberger	1.0
Total		7.0

	WATTS' GAME-BY-GAME (*STARTS)												
2019	MIN	U	A	T	TFL	SK	QН	FF	FR	INT	PD		
9/8	ATL					INAC	TIVE						
9/15	@ GB					INAC	TIVE						
9/22	OAK					INAC	TIVE						
9/29	@ CHI					INAC	TIVE						
10/6	@ NYG					INAC	TIVE						
10/13	10/13 PHI INACTIVE												
10/20	@ DET		INACTIVE										
10/24	WAS					INAC	TIVE						
11/3	@ KC					INAC	TIVE						
11/10	@ DAL	3	0	3	0	0.5	1	0	0	0	0		
11/17	DEN	2	0	2	0	0.0	0	0	0	0	0		
12/2	@ SEA	3	0	3	0	0.0	0	0	0	0	1		
12/8	DET	1	0	1	0	0.0	0	0	0	0	0		
12/15	@ LAC	1	0	1	0	0.0	2	0	0	0	0		
12/23	GB	0	1	1	0	0.0	0	0	0	0	0		
12/29	CHI*	2	1	3	1	1.0	1	1	0	0	0		
GP/GS:	7/1	12	2	14	1	1.5	4	1	0	0	1		

2020	MIN	U	A	T	TFL	SK	QH	FF	FR	INT	PD
9/13	GB	0	1	1	0	0.0	0	0	0	0	0
9/20	@ IND	2	0	2	0	0.0	0	0	0	0	0
9/27	TEN	0	0	0	0	0.0	0	0	0	0	0
10/4	@ HOU	0	1	1	0	0.0	0	0	0	0	0
10/11	@ SEA	0	1	1	0	0.0	0	0	0	0	0
10/18	ATL	2	3	5	0	0.0	0	0	0	0	0
11/1	@ GB	0	1	1	0	0.0	0	0	0	0	0
11/8	DET	1	3	4	0	0.5	1	0	0	0	0
11/16	@ CHI	3	0	3	0	0.0	0	0	0	0	0
11/22	DAL	1	1	2	0	0.0	0	0	0	0	0
11/29	CAR	0	3	3	0	0.0	0	0	0	0	0
12/6	JAX	0	1	1	0	0.0	0	0	0	0	0
12/13	@ TB	0	1	1	0	0.0	1	0	0	0	0
12/20	CHI	2	1	3	0	0.0	0	0	0	0	0
12/25	@ NO	1	2	3	0	0.0	0	0	0	0	0
1/3/21	@ DET	0	0	0	0	0.0	0	0	0	0	0
GP/GS: 1	6/0	12	19	31	0	0.5	2	0	0	0	0

2021	MIN	U	Α	T	TFL	SK	QH	FF	FR	INT	PD
9/12	at CIN	1	0	1	0	0.0	0	0	0	0	0
9/19	at ARZ	1	0	1	0	0.0	0	0	0	0	0
9/26	SEA	0	0	0	0	0.0	0	0	0	0	0
10/3	CLE	4	3	7	0	0.0	0	0	0	0	0
10/10	DET*	3	1	4	0	0.0	0	0	0	0	0
10/17	at CAR*	1	3	4	0	1.0	0	1	0	0	0
10/31	DAL*	1	2	3	0	0.0	0	0	0	0	0
11/7	at BAL*	3	0	3	1	1.0	2	0	0	0	0
11/14	at LAC*	0	1	1	0	0.0	0	0	0	0	0
11/21	GB*	2	2	4	0	1.0	1	1	0	0	0
11/28	at SF*	1	2	3	1	1.0	3	0	0	0	0
12/5	at DET	1	0	1	0	0.0	1	0	0	0	0
12/9	PIT	1	2	3	1	1.0	2	0	0	0	0
12/20	at CHI	0	0	0	0	0.0	0	0	0	0	0
12/26	LAR	1	1	2	0	0.0	0	0	0	0	0
1/2/22	at GB*	1	5	6	0	0.0	0	0	0	0	0
1/9/22	CHI*	1	2	3	0	0.0	1	0	0	0	0
GP/GS: 1	7/9	20	26	46	3	5.0	10	2	0	0	0



In 2021, Watts recorded 46 total tackles (20 solo), including 5.0 sacks and three tackles for loss. He also tallied two forced fumbles.

## **KENNY WILLEKES**



POSITION: Defensive Line HEIGHT/WEIGHT: 6-3/264

DOR: 7-22-97

HOMETOWN: Rockford, Michigan

COLLEGE: Michigan State ACOUIRED: D7a (#225) '20

NFL SEASON: 3 VIKINGS SEASON: 3

2021 GP/GS Career GP/GS Plavoffs GP/GS 6/0

#### **OFF THE FIELD**

- The fifth of eight children in the family. Younger brother Charles, Jr., also played on the Michigan State football team; older brother Lourens is a national champion trampoline gymnast; sister Holliann is a lawyer, and sister Allison is a concert pianist. Father, Charles, is a heart surgeon.
- Graduated with his bachelor's degree in chemistry in December of 2020.

#### TRANSACTIONS

Selected in the seventh round (225th overall) of the 2020 NFL Draft.

#### CAREER NOTES

- Winner of the 2019 Burlsworth Trophy, given to the nation's most outstanding player that began his career as a walk-on.
- Attended Kirk Cousins' football camp as a youngster.
- Named the 2018 Big Ten Defensive Lineman of the Year after leading the conference with 20.5 tackles for loss as a junior.
- Part of a 15-member draft class, the biggest in Vikings history since in a seven-round draft.
- Part of a Big Ten draft class that had the second-most players selected in 2019, only behind the SEC.

#### 2021 - Minnesota Vikings

- Started the 2021 season on the Vikings practice squad.
- Spent training camp and preseason with Vikings.
- Was elevated from the practice squad to the active roster for the Week 8 matchup against the Cowboys (10/31).
- Earned his first career sack, a half sack on Lamar Jackson (11/7). Also posted seven tackles and two quarterback hits in the loss.
- Elevated from the practice squad and played against the Lions (12/5), recording two quarterback hurries on Jared Goff.
- · Posted 2.0 sacks against the Bears in the season finale (1/9).

#### 2020 - Minnesota Vikings

Placed on Reserved/Injured following training camp on 9/2.

#### College - Michigan State

- A two-time First-Team All-Big Ten DE who finished his Spartans career as school record holder with 51 tackles for loss.
- Ended career third in MSU history with 26.0 sacks.
- Started 38 of his 40 career games, posting 229 tackles, with career-high 78 stops in 2018 and 2019, adding career-high 10.5 sacks
- Won the 2019 Burlsworth Trophy, given to the nation's most outstanding player that began his career as a walk-on.
- Named the 2018 Big Ten Defensive Lineman of the Year after leading the conference with 20.5 tackles for loss.
- The first defensive player in school history to win the Governor's Award (team MVP) twice, doing so in 2018 and 2019.
- A two-time Walter Camp All-America, Second-Team in 2018 and 2019.
- Suffered a broken fibula in the 2018 Redbox Bowl vs. Oregon but went on to play the entire 2019 season.

#### **Prep - North Pointe**

- A three-time First-Team All-Conference honoree at North Pointe.
- 2014 Michigan AP All-State First-Team LB.
- Helped lead the Mustangs to an 11-2 record and a trip to the Division six semifinals in 2014.
- Helped lead Grand Rapids Catholic Central to the Division I state rugby championship in 2014.

	WILLEKES' REGULAR SEASON STATISTICS												
Year	GP/GS	Solo	Asst.	Total TKL	Sacks	INTs	PBU	TFL	QВН	FF/FR	ST TKL		
2020 (Min)	IR	0	0	0	0.0	0	0	0	0	0/0	0		
2021 (Min)	6/0	11	7	18	2.5	0	1	2	7	0/0	0		
Total	6/0	11	7	18	2.5	0	1	2	7	0/0	0		

Tackles7	at Baltimore, 11/7/21	<b>QB Hurries</b>
Solo Tackles 4	.at Baltimore, 11/7/21	Pass Defensed 1vs. Chicago, 1/9/22
Sacks 2.0	vs. Chicago, 1/9/22	Forced FumbleN/A

	WILLEKES' GAME-BY-GAME (*STARTS)											
2021	MIN	U	A	T	TFL	SK	QH	FF	FR	INT	PD	
9/12	at CIN					PRACTIC	E SQUAD					
9/19	at ARZ					PRACTIC	E SQUAD					
9/26	SEA					PRACTIC	E SQUAD					
10/3	CLE					PRACTIC	E SQUAD					
10/10	DET					PRACTIC	E SQUAD					
10/17	at CAR					PRACTIC	E SQUAD					
10/31	DAL	0										
11/7	at BAL	4	3	7	0	0.5	2	0	0	0	0	
11/14	at LAC					RESERVE	/COVID-19					
11/21	GB					PRACTIC	E SQUAD					
11/28	at SF					PRACTIC	E SQUAD					
12/5	at DET	1	1	2	0	0	2	0	0	0	0	
12/9	PIT	1	0	1	0	0.0	0	0	0	0	0	
12/20	at CHI					PRACTIC	E SQUAD					
12/26	LAR					PRACTIC	E SQUAD					
1/2/22	at GB	3	2	5	0	0	0	0	0	0	0	
1/9/22	CHI	2	1	3 2 2.0 3 0 0 0								
GP/GS: 6	/0	11	7	18	2	2.5	7	0	0	0	1	



## ALBERT WILSON





POSITION: Wide Receiver HEIGHT/WEIGHT: 5-9/195

DOB: 7-12-92

HOMETOWN: Port St. Lucie. Florida

COLLEGE: Georgia State

ACQUIRED: FA '22 NFL SEASON: 8 VIKINGS SEASON: 1

2021 GP/GS Career GP/GS Playoffs GP/GS 14/5 89/38 4/4

### OFF THE FIELD

- In 2019, participated in a police ride-along with the North Miami Police Athletic League through Football Unites.
- Distributed 150 turkeys through his Albert Wilson Foundation to families in need in his hometown of Port St. Lucie.
- Started the Albert Wilson Foundation to enhance the lives of youth in foster care and underserved communities.
- Served as a mentor with Big Brothers, Big Sisters of Kansas City.
- Partnered with St. Lucie County Public Schools to promote higher learning and academic excellence.
- Annually hosts a back-to-school drive and free youth football camp in his hometown of Port St. Lucie.
- Partnered with Chiefs WR Chris Conley to donate \$100 per catch in the 2017 season to benefit the Catch A Break program that provides teenage boys in foster care with vouchers to purchase school clothes and shoes.

## **TRANSACTIONS**

- Signed with the Chiefs as an undrafted free agent on 5/12/14.
- Re-signed with Kansas City on 4/24/17.
- Signed with the Dolphins on 3/15/18
- Placed on Reserve/COVID-19 list on 8/5/20.
- Placed on Reserve/COVID-19 list on 12/26/21.
- Signed with the Vikings on 6/1/22.

#### CAREER NOTES

- Played in 89 career games with 38 starts and has recorded 218 receptions for 2,499 yards and 12 TDs.
- Rushed 27 times for 160 yards and one TD.
- Completed 2-of-3 passes for 72 yards and one TD.
- In 2018, his 12.9 yards after catch average was second in the NFL (min. 20 receptions).
- In 2018, his 11.2 yards per target average was fifth in the NFL.

- 2019 Dolphins Ed Block Courage Award winner.
- Named AFC Offensive Player of the Week vs. Chicago (10/14/18).

#### 2021 - Miami Dolphins

- Caught 25 passes for 213 yards, including a 64-yard reception.
- Recorded four rushes for 17 yards.
- In Week 10 vs. Baltimore, caught four passes for 87 yards.

## 2020 - Miami Dolphins

Opted out of the 2020 season.

#### 2019 - Miami Dolphins

- Played in 13 games with four starts and recorded 43 receptions for 351 yards (8.2 avg) and one TD.
- Rushed five times for 45 yards (9.0 avg).
- Completed 1-of-2 passes for 20 yards and a quarterback rating of 85.4.

#### 2018 - Miami Dolphins

- Played in seven games with three starts and caught 26 passes for 391 yards and four TDs.
- Recorded eight rushes for 16 yards and completed one pass for 52 yards and one TD.
- Finished second in the NFL in yards after catch average with a minimum of 20 receptions (12.9).
- Finished fifth in the NFL in yards per target average (11.2).

#### 2017 - Kansas City Chiefs

- Played in 13 games with seven starts and caught 42 passes for 554 yards and three TDs.
- In Week 14 against the Raiders, recorded one reception for 63 yards and one TD.
- In Week 17 at Denver, caught 10 receptions for 147 yards, marking the first 100-yard game of his career.
- Caught two receptions for 26 yards (13.0 avg) in the AFC Wild Card vs. Tennessee.

#### 2016 - Kansas City Chiefs

- Played in all 16 games with five starts and recorded 31 receptions for 279 yards (9.0 avg.) and two TDs.
- · Recorded two carries for 50 yards (25.0 avg.) and one TD.
- In Week 13 at Atlanta, caught four passes for 48 yards and recorded one rush for 55 yards and one TD.
- · In the AFC Divisional vs. Pittsburgh, he caught two passes for three yards and one TD.

#### 2015 - Kansas City Chiefs

- · Played in 14 games with 12 starts and caught 35 receptions for 451 yards and two TDs.
- Recorded five rushes for 26 yards (5.2 avg.).
- · In Week 14 against the Chargers, caught four passes for 87 yards and one TD, including a 44-yard TD reception.
- · Recorded five receptions for 57 yards and one TD in the AFC Divisional at New England.

#### 2014 - Kansas City Chiefs

- · Played in 12 games with two starts and recorded 16 receptions for 260 yards (16.3 avg.).
- Made his NFL debut in Week 1 against Tennessee.
- · In Week 14 at Arizona, made his first NFL start.

#### College - Georgia State

- · Played in 42 games with 29 starts and caught 175 passes for 3,190 yards and 23 TDs.
- · Rushed 47 times for 331 yards and one TD.
- Returned 95 kicks for 2,328 yards and two TDs and 41 punts for 374 yards.
- Left as the school's all-time leader in nearly every category, including receptions (175), receiving yards (3,190) and receiving TDs (23).
- · His career total of 6,235 all-purpose yards ranked among the top 30 in NCAA history when he left school.

		W	ILSON'	S REGL	JLAR S	EASON	STAT	ISTICS			
			ı	RECEIVING			RUSHING	G .			
Year	GP/GS	No.	Yds.	Avg.	Lg.	TD	Att.	Yds.	Avg.	Lg.	TD
2014 (KC)	12/2	16	260	16.3	48	0	0	0	0	0	0
2015 (KC)	14/12	35	451	12.9	44t	2	5	26	5.2	8	0
2016 (KC)	16/5	31	279	9.0	42	2	2	50	25.0	50	1
2017 (KC)	13/7	42	554	13.2	63t	3	3	6	2.0	6	0
2018 (MIa)	7/3	26	391	15.0	75t	4	8	16	2.0	5	0
2019 (Mia)	13/4	43	351	8.2	35	1	5	45	9.0	28	0
2020 (Mia)	-					OPTED OL	JT				
2021 (Mia) 14/5 25 213 8.5 64 0 4 17 4.3 14 0									0		
GP/GS: 89/38		218	2,499	11.5	75t	12	27	160	5.9	55	1

	WILSON'S POSTSEASON STATISTICS											
				RECEIVING	;	RUSHING						
Year	GP/GS	No.	Yds.	Avg.	Lg.	TD	Att.	Yds.	Avg.	Lg.	TD	
2015 (KC)	2/2	7	66	9.4	19	1	2	11	5.5	9	0	
2016 (KC)	1/1	2	3	1.5	5	1	0	0	0.0	0	0	
2017 (KC)	1/1	2	26	13.0	18	0	0	0	0.0	0	0	
GP/GS: 89/38		11	95	8.6	19	2	2	11	5.5	9	0	

			WIL:	SON'S G	AME-B	Y-GAMI	E (*STA	RTS)				
				RECEIVING					RUSHING			
2014	KC	No.	Yds.	Avg.	Lg.	TD	No.	Yds.	Avg.	Lg.	TD	
9/7	TEN	0	0	0	0	0	0	0	0.0	0	0	
9/14	@ DEN					INAC	TIVE					
9/21	@ MIA					INAC	TIVE					
9/29	NE					INAC	TIVE					
10/5 @ SF INACTIVE												
10/19	@ SD	1 11 11.0 11 0 0 0 0.0 0										
10/26	STL	0	0	0	0	0	0	0	0.0	0	0	
11/2	NYJ	1	13	13.0	13	0	0	0	0.0	0	0	
11/9	@ BUF	0	0	0	0	0	0	0	0.0	0	0	
11/16	SEA	0	0	0	0	0	0	0	0.0	0	0	
11/20	@ OAK	2	27	13.5	23	0	0	0	0.0	0	0	
11/30	DEN	0	0	0	0	0	0	0	0.0	0	0	
12/7	@ ARI*	4	53	13.3	22	0	0	0	0.0	0	0	
12/14	OAK	3	69	23.0	48	0	0	0	0.0	0	0	
12/21	@ PIT*	5	87	17.4	33	0	0	0	0.0	0	0	
12/28	SD		0	0.0	0	0	0	0	0.0	0	0	
GP/GS: 1	2/2	16	260	16.3	48	0	0	0	0.0	0	0	

				RECEIVIN					RUSHING		
2015	КС	No.	Yds.	Avg.	Lg.	TD	No		Avg.	Lg.	TD
9/13	@ HOU*	3	25	8.3	13	0	0	0	0.0	0	0
9/17 9/28	DEN* @ GB	0	0	0.0	0	0	0	0	0.0	0	0
10/4	@ MIN	U	U	0.0	U		NACTIVE	U	0.0	U	U
10/11	CHI						NACTIVE				
10/18	@ MIN	3	57	19.0	42t	1	0	0	0.0	0	0
10/25	PIT*	3	71	23.7	40	0	0	0	0.0	0	0
11/1	DET*	3	12	4.0	6	0	0	0	0.0	0	0
11/15	@ DEN*	1	16	16.0	0	0	1	14	14.0	14	0
11/22	@ SD*	4	56	14.0	27	0	0	0	0.0	0	0
11/29	BUF* @ OAK*	3 1	25 17	8.3 17.0	16 17	0	1	8 5	8.0 5.0	8 5	0
12/6 12/13	SD*	4	87	21.8	17 44t	1	0	0	0.0	0	0
12/13	@ BAL*	4	27	6.8	11	0	1	8	8.0	8	0
12/27	CLE*	3	34	11.3	19	0	2	5	2.5	0	0
1/3/16	OAK*	3	24	8.0	14	0	0	0	0.0	0	0
GP/GS:	14/12	35	451	12.9	44t	2	5	26	5.2	8	0
2015 PL	AYOFFS		I	RECEIVING				RUS	HING		
Year	GP/GS	No.	Yds.	Avg.	Lg.	TD	Att.	Yds. A	vg. Lg.	TD	ST TKL
1/9/16	@ HOU	2	9	4.5	6	0	2	11 !	5.5 9	0	0
1/16/16	@ NE	5	57	11.4	19	1	0		0.0 0	0	0
GP/GS:	2/2	7	66	9.4	19	1	0	0 (	0.0 0	0	0
				RECEIVIN					RUSHING		
2016	KC CD*	No.	Yds.	Avg.	Lg.	TD	No		Avg.	Lg.	TD
9/11 9/18	SD* @ HOU	3 2	1 11	0.3 5.5	0 7	0	0	0	0.0	0	0
9/25	NYJ	0	0	0.0	0	0	0	0	0.0	0	0
10/2	@ PIT	5	52	10.4	17	0	0	0	0.0	0	0
10/23	NO	1	4	4.0	4	0	0	0	0.0	0	0
10/30	@ IND*	0	0	0.0	0	0	0	0	0.0	0	0
11/6	JAX	3	42	14.0	23t	1	1	-5	-5.0	0	0
11/13	@ CAR*	4	25	6.3	10	0	0	0	0.0	0	0
11/20	TB*	4	19	4.8	7	1	0	0	0.0	0	0
11/27	@ DEN	2	6	3.0	4	0	0	0	0.0	0	0
12/4 12/8	@ ATL* OAK	4 0	48 0	12.0 0.0	21 0	0	1	55 0	55.0 0.0	55t 0	1
12/18	TEN	0	0	0.0	0	0	0	0	0.0	0	0
12/25	DEN	1	3	3.0	0	0	0	0	0.0	0	0
1/1/17	@ SD	1	42	42.0	42	0	0	0	0.0	0	0
GP/GS:	16/5	31	279	9.0	42	2	2	50	25.0	55	1
2016 PL	AYOFFS		F	RECEIVING				RUS	HING		
Year	GP/GS	No.	Yds.	Avg.	Lg.	TD	Att.	Yds. A	vg. Lg.	TD	ST TKL
1/15/17	PIT	2	3	1.5	5t	1			0.0 0	0	0
GP/GS:	1/1	2	3	1.5	5t	1	0	0 (	0.0 0	0	0
				RECEIVIN		_			RUSHING		
2017	@ NE	<b>No.</b> 5	Yds.	Avg. 7.4	Lg.	<b>TD</b> 0	<b>No.</b> O	Yds.	Avg.	Lg.	TD
9/7 9/17	PHI	2	37 22	11.0	13 12	0	1	4	0.0 4.0	0 4	0
9/24	@ LAC	3	18	6.0	11	1	1	-4	-4.0	-4	0
10/2	WAS	4	63	15.8	37	0	1	6	6.0	6	0
10/8	@ HOU	2	18	9.0	12	0	0	0	0.0	0	0
10/19	@ OAK	1	63	63.0	63t	1	0	0	0.0	0	0
10/30	DEN	0	0	0	0	0	0	0	0.0	0	0
11/5	@ DAL						NACTIVE				
11/19	@ NYG	_					NACTIVE				
11/26	BUF	3	36	12.0	19t	1	0	0	0.0	0	0
12/7 12/10	NYJ OAK	3 5	27 72	9.0 14.4	11 36	0	0	0	0.0	0	0
12/16	LAC	1	15	15.0	15	0	0	0	0.0	0	0
12/24	MIA	3	36	12.0	13	0	0	0	0.0	0	0
12/31	@ DEN	10	147	14.7	74	n	n	n	0.0	n	n

0

0

0

0.0

0

0

0

12/31

GP/GS: 13/7

@ DEN

147 **554**  14.7 **13.2**  24

63t

10 **42** 

2016 PL	AYOFFS		F	ECEIVING					RUSHIN	G		
Year	GP/GS	No.	Yds.	Avg.	Lg.	TD	Att.	Yds.	Avg.	Lg.	TD	ST TKL
1/6/18	TEN	2	26	13.0	18	0	0	0	0.0	0	0	0
GP/GS: 1	I/ <b>1</b>	2	26	13.0	18	0	0	0	0.0	0	0	0
				RECEIVIN	IG				F	RUSHING		
2018	MIA	No.	Yds.	Avg.	Lg.	TD		No.	Yds.	Avg.	Lg.	TD
9/9	TEN	3	31	10.3	21	0		2	7	3.5	5	0
9/16	@ NYJ	3	37	12.3	29t	1		2	8	4.0	5	0
9/23	OAK	2	74	37.0	74t	1		0	0	0.0	0	0
9/30	@ NE*	4	19	4.8	13	0		1	2	2.0	2	0
10/7	@ CIN	5	43	8.6	16	0		0	0	0.0	0	0
10/14	CHI*	6	155	25.8	75t	2		1	-5	-5.0	-5	0
10/21	DET*	3	32	10.7	25	0		2	4	2.0	5	0
10/25	@ HOU					1	NACTI\	/E				
11/4	@ NYJ					1	NACTI\	/E				
11/11	@ GB					1	NACTI\	/E				
11/25	@ IND					- 1	NACTIV	/E				
12/2	BUF					1	NACTI\	/E				
12/9	NE						NACTI\	/E				
12/16	@ MIN					1	NACTI\	/E				
12/23	JAX					- 1	NACTI\	/E				
12/30	@ BUF						NACTI\	/E				
GP/GS: 1	16/2	26	391	15.0	75t	4		8	16	2.0	5	0

				RECEIVING					RUSHING		
2019	MIA	No.	Yds.	Avg.	Lg.	TD	No.	Yds.	Avg.	Lg.	TD
9/8	BAL	2	13	6.5	12	0	1	1	1.0	1	0
9/15	NE					INAC	TIVE				
9/22	@ DAL					INAC	TIVE				
9/29	LAC					INAC	TIVE				
10/13	WAS	5	15	3.0	8	0	0	0	0.0	0	0
10/20	@ BUF*	3	40	13.3	21	0	0	0	0.0	0	0
10/28	@ PIT	1	5	5.0	5t	1	0	0	0.0	0	0
11/3	NYJ	1	3	3.0	3	0	1	11	11.0	11	0
11/10	@ IND	1	0	0.0	0	0	0	0	0.0	0	0
11/17	BUF	3	26	8.7	13	0	0	0	0.0	0	0
11/24	@ CLE*	6	33	5.5	16	0	1	4	4.0	4	0
12/1	PHI	5	32	6.4	13	0	2	31	15.5	28	0
12/8	@ NYJ	1	5	5.0	0	0	0	0	0.0	0	0
12/15	@ NYG*	5	59	11.8	21	0	0	0	0.0	0	0
12/22	CIN	7	79	11.3	35	0	1	9	9.0	9	0
12/29	@ NE*	5	59	11.8	24	0	0	0	0.0	0	0
GP/GS:	13/4	43	351	8.2	35	1	5	45	9.0	28	0

			RUSHING								
2021	MIA	No.	Yds.	Avg.	Lg.	TD	No.	Yds.	Avg.	Lg.	TD
9/12	@ NE	0	0	0	0	0	0	0	0.0	0	0
9/19	BUF	0	0	0	0	0	0	0	0.0	0	0
9/26	@ LV					INAC	TIVE				
10/3	IND	1	11	11.0	11	0	0	0	0.0	0	0
10/10	@ TB	0	0	0.0	0	0	0	0	0.0	0	0
10/17	@ JAX	2	14	7.0	12	0	0	0	0.0	0	0
10/24	ATL	0	0	0	0	0	0	0	0.0	0	0
10/31	@ BUF	0	0	0	0	0	0	0	0.0	0	0
11/7	HOU	1	11	11.0	11	0	0	0	0.0	0	0
11/11	BAL*	4	87	21.8	64	0	2	19	9.5	14	0
11/21	@ NYJ*	3	18	6.0	9	0	1	-3	-3.0	-3	0
11/28	CAR*	5	17	3.4	6	0	0	0	0.0	0	0
12/5	NYG*	4	26	6.5	13	0	0	0	0.0	0	0
12/19	@ NYJ*	1	9	9.0	9	0	1	1	1.0	1	0
12/27	@ NO					INAC	TIVE				
1/2/22	@ TEN					INAC	TIVE				
1/9/22	NE	0	0	0.0	0	0	0	0	0.0	0	0
GP/GS: 14	/5	25	213	8.5	64	0	0	0	0.0	0	0

## D.J. WONNUM





POSITION: Outside Linebacker HEIGHT/WEIGHT: 6-5/258

DOR: 10-31-97

HOMETOWN: Stone Mountain, Georgia

COLLEGE: South Carolina ACQUIRED: D4a (#117) '20

NEL SEASON: 3 **VIKINGS SEASON: 3** 

2021 GP/GS Career GP/GS Playoffs GP/GS 17/14 31/16 0/0

## OFF THE FIELD

- Brother, Dylan, plays OT for South Carolina.
- Graduated with bachelor's degree in sport and entertainment management in December 2019.

#### TRANSACTIONS

Selected in the fourth round (117th overall) of the 2020 NFL Draft, the first of two DEs drafted by the Vikings.

## CAREER NOTES

- Saw first NFL action at Indianapolis (9/20/20).
- Is the highest-drafted edge rusher by the Vikings since Danielle Hunter (88th overall) out of LSU in the 2015 NFL Draft.
- The SEC had 63 players drafted in 2020 (four by the Vikings), the most by any league and 15 more than runner-up Big Ten.
- Started two games and led Vikings rookies with 3.0 sacks.
- Sacked 2020 NFL MVP Aaron Rodgers at Green Bay (11/1/20), one of only 20 sacks on the QB for the year, and helped Vikings hand Packers their only home loss of the regular season.

#### 2021 - Minnesota Vikings

- Started in the first four games of the season.
- Recorded his first sack of the season against Jared Goff and the Lions (10/10).
- Matched a season-high three tackles against the Panthers (10/17).
- Sacked Jimmy Garoppolo (11/28), bringing his career sack total to 5.0.
- Posted another sack against Jared Goff (12/5), giving him a sack in consecutive games.
- Had a career day against the Bears, recording a career-high 3.0 sacks (12/20).
- Posted 2.0 sacks against the Bears in the season finale (1/9).
- Led the Vikings in 2021 with 8.0 sacks.

#### 2020 - Minnesota Vikings

- Led all Vikings rookies with 3.0 sacks on the season.
- Was one of six rookie starters at New Orleans (12/25), matching a Vikings record for most rookies to start a game.
- Started season finale at Detroit (1/3/21) and had three tackles.
- Made two tackles at New Orleans in first career start (12/25).
- Had career-best five tackles vs. Chicago (12/20).
- Inactive vs. Jacksonville (12/6) with injury.
- Blocked a FG attempt vs. Carolina (11/29) in 28-27 win.
- Sacked Nick Foles at Chicago (11/16) on Monday Night Football.
- Notched a sack/FF on Aaron Rodgers to end the game at Green Bay (11/1) in Vikings 28-22 win.
- Had two tackles and a tackle for loss vs. Atlanta (10/18).
- Notched first career sack at Houston (10/4) when he caught Deshaun Watson for a 7-yard loss and added two tackles.
- Played vs. Tennessee (9/27), notching three tackles and a tackle for loss.
- Played in first career game at Indianapolis (9/20).
- Inactive for season-opener vs. Green Bay (9/13).

#### College - South Carolina

- Appeared in 43 games with 30 starts, logging 137 career tackles with 14.0 sacks, 29.5 tackles for loss, one interception, five pass breakups, one forced fumble and one fumble recovery.
- A four-time SEC Defensive Player or Lineman of the Week.
- Two-time team captain (2017 and 2019) who was named a 2019 Second-Team All-SEC selection by the AP.
- Helped 2017 squad go 9-4 and beat Michigan in Outback Bowl.
- Started 12 games and finished the season with 37 tackles, including 9.5 tackles for loss and 4.5 sacks in 2019.
- Registered five tackles, including a career-high 3.0 sacks, and a forced fumble against Kentucky as a senior.
- Intercepted his first career pass and returned it 21 yards at Missouri in 2019, setting up a touchdown.
- Blocked a FG by All-American Rodrigo Blankenship at Georgia 2019 double-OT 20-17 upset win on the road at the No. 3 Bulldogs.
- Limited to five games, all starts, due to injuries in 2018.
- As a sophomore, started all 13 games, collected 57 tackles, while leading the team with 13.0 tackles for loss (8th in SEC) and 6.0 sacks
- Played in every game as a true freshman in 2016 for team that went 6-7, falling in Birmingham Bowl to South Florida in OT.

#### Prep - Stephenson

- Named All-Region in as a senior at Stephenson High in Stone Mountain, an Atlanta suburb.
- Earned All-State honors at TE during his junior season.

	WONNUM'S REGULAR SEASON STATISTICS													
Year	GP/GS	Solo	Asst.	Total TKL	Sacks	INTs	PBU	TFL	QBH	FF/FR	ST TKL			
2020 (Min)	14/2	16	8	24	3.0	0	1	5	9	1/0	0			
2021 (Min)	17/14	29	18	47	8.0	0	4	7	15	1/0	0			
Total	31/16	45	26	71	11.0	0	5	12	24	2/0	0			

## SINGLE-GAME CAREER HIGHS (\* - playoffs)

Tacl	d <b>es</b> 8	at Chica	go, 12/20/21 <b>QB Hurries</b>	4	at Chicago, 12/20/21
Solo	Tackles7	at Chica	go, 12/20/21 Pass Defer	1sed1	5x, last, at Detroit, 12/5/21
Tacl	de for Loss 2	at Chica	go, 12/20/21 Blocked FC	i1	vs. Carolina, 11/29/20
Sacl	, 3.0	at Chica	go 12/20/21		

WONNUM'S SACKS	SACK
at Houston, 10/4/20 Deshaun V	Natson1.0
at Green Bay, 11/1/20 Aaron Rod	dgers1.0
at Chicago, 11/16/20 Nick Foles	1.0
vs. Detroit, 10/10/21 Jared Goff	1.0
at San Francisco, 11/28/21 Jimmy Gar	roppolo1.0
at Detroit, 12/5/21Jared Goff	1.0
at Chicago, 12/20/21Justin Field	ds 3.0
at Chicago, 1/9/22 Andy Dalto	on2.0
Total	11.0

			WON			N/ G 1 1/	- /×	\ D=6\			
			WON	NUM'S	GAME-I	BY-GAM	E (*ST <i>F</i>	ARTS)			
2020	MIN	U	A	T	TFL	SK	QH	FF	FR	INT	PD
9/12	at CIN					INAC	TIVE				
9/20	@ IND	1	0	1	0	0.0	0	0	0	0	0
9/27	TEN	2	1	3	1	0.0	0	0	0	0	0
10/4	@ HOU	1	0	1	1	1.0	1	0	0	0	0
10/11	@ SEA	0	0	0	0	0.0	0	0	0	0	0
10/18	ATL	2	0	2	1	0.0	0	0	0	0	0
11/1	@ GB	1	0	1	0	1.0	2	1	0	0	0
11/8	DET	0	0	0	0	0.0	1	0	0	0	0
11/16	@ CHI	2	0	2	1	1.0	3	0	0	0	0
11/22	DAL	1	0	1	0	0.0	0	0	0	0	0
11/29	CAR	0	1	1	0	0.0	1	0	0	0	1
12/6	JAX					INAC	TIVE				
12/13	@ TB	1	1	2	1	0.0	0	0	0	0	0
12/20	CHI	2	3	5	0	0.0	0	0	0	0	0
12/25	@ NO*	1	1	2	0	0.0	0	0	0	0	0
1/3/21	@ DET*	2	1	3	0	0	0	0	0	0	0
GP/GS: 1	14/2	16	8	24	5	3.0	8	1	0	0	1
	•			•		•		•	•	•	
2021	MIN	U	A	T	TFL	SK	ÓН	FF	FR	INT	PD
9/12	at CIN*	1	1	2	0	0.0	0	0	0	0	0

2021	MIN	U	A	T	TFL	SK	QН	FF	FR	INT	PD
9/12	at CIN*	1	1	2	0	0.0	0	0	0	0	0
9/19	at ARZ*	1	0	1	0	0.0	0	0	0	0	0
9/26	SEA*	1	1	2	0	0.0	0	0	0	0	0
10/3	CLE*	0	0	0	0	0.0	0	0	0	0	0
10/10	DET	1	2	3	1	1.0	2	0	0	0	0
10/17	at CAR	0	3	3	0	0.0	0	0	0	0	0
10/31	DAL	1	1	2	0	0.0	1	0	0	0	0
11/7	at BAL*	3	1	4	0	0.0	1	0	0	0	0
11/14	at LAC*	0	0	0	0	0.0	1	0	0	0	0
11/21	GB*	1	0	1	0	0.0	0	0	0	0	0
11/28	at SF*	2	1	3	1	1.0	1	0	0	0	0
12/5	at DET*	2	0	2	1	1.0	2	0	0	0	1
12/9	PIT*	0	2	2	0	0.0	0	0	0	0	2
12/20	at CHI*	7	1	8	2	3.0	4	1	0	0	0
12/26	LAR*	1	2	3	0	0.0	1	0	0	0	0
1/2/22	at GB*	2	0	2	0	0.0	0	0	0	0	0
1/9/22	CHI*	5	2	7	2	2.0	2	0	0	0	0
GP/GS: 1	7/14	29	18	47	7	8.0	15	1	0	0	4

# We're here

U.S. Bank Stadium's roof

## and here

3M Sensory Room

## and here

Twelve different 3M Fire Protection solutions around the stadium

## and here

3M Graphical Films in and around the concourse

## and here

3M Hearing Protection available at stadium concierge and 3M Sensory Room

# and here

3M Medical solutions inside the Vikings Trainers Room

# and here

3M Adhesives and Tapes used throughout U.S. Bank Stadium

# and here, too

Vikings.com/SkolScience

2022 MINNESOTA VIKINGS

# ROOKIES



## **LEWIS CINE**

HEIGHT/WEIGHT: 6-2/199

POSITION: Safety



COLLEGE: Georgia ACQUIRED: D1 2022

DOB: 10-5-99 NFL SEASON: R HOMETOWN: Everett. Massachusetts VIKINGS SEASON: R

## OFF THE FIELD

- Pronounced "SEEN."
- Full name is Lewis Tom Cine.
- Psychology major at Georgia.
- Recipient of the Jack David Honorary Football Scholarship.
- Played Soccer, Track and Basketball in high school

## **TRANSACTIONS**

First-round (32nd overall) pick out of Georgia in the 2022 NFL Draft, becoming the first player the Vikings drafted from Georgia since 2012, when the team selected K Blair Walsh (sixth round, 175th overall).

#### CAREER NOTES

- Made history in the 2022 NFL Draft as part of Georgia's 15-player draft class, the most players ever drafted by a single school in
- Helped Georgia set the record for most defensive player (five) drafted from the same school in one draft.
- The Vikings entered the 2022 Draft with the 12th overall pick, but traded with Detroit through Los Angeles Rams to acquire Lewis Cine at the 32nd overall nick.
- Finished the 2021 season as the Bulldogs leading tackler with 73 total stops.

#### Honors

- 2021 Associated Press All-SEC First Team.
- 2021 Coaches' All-SEC Second Team.
- Semifinalist for the 2021 Jim Thorpe Award, given to the nation's top defensive back.
- · Named Defensive MVP at the College Football Playoff Championship Game.
- · Part of the 2021 CFP National Champions.

### College - Georgia

- · Finished at Georgia with 39 games played (27 starts).
- · Start all 15 games played in 2021, notching 73 total tackles, 2.0 tackles for loss, a career-high nine passes defensed, one interception and one QB pressure.
- Named Defensive MVP of the CFP Championship Game where the Bulldogs defeated the Crimson Tide.
- · Started in the defensive backfield in all 10 games in 2020, finishing second on the team with 49 stops, one for lost yardage and three pass breakups.
- · Had a career-best 12 solo tackles in a win at South Carolina and a team-high eight stops vs. Alabama in 2020.
- · Played in all 14 games (starting the last two) in 2019, recording a season-high six tackles in his first start vs. LSU.
- · Had his first collegiate interception and a pass breakup vs. Arkansas State in 2019 after enrolling at Georgia in January.
- Co-winner of Special Teams Newcomer of the Year, awarded at the team's postseason awards gala in 2019.

## Prep - Trinity Christian

- Selected to play in the 2019 Under Armour All-America game.
- A four-star prospect by 247Sports.com, 66th overall prospect nationally, third safety nationally and 11th overall prospect in the state of Texas.
- Member of the Top 150 Dream Team.
- Led the Trinity Christian School Tigers to a 14-0 record and the school's second-straight state title.
- Transferred to TCS after playing his first three seasons at Everett High School in Massachusetts, finishing his senior season with 85 total tackles (46 solo), 13 TFL, two interceptions, two forced fumble, and one fumble recovery for a TD. Also added 45 punt return yards on two attempts.
- Honored as the USA TODAY 2017 Massachusetts Defensive Player of the Year after amassing 65 tackles, two interceptions, two fumble recoveries and two blocks (one field goal, one punt) as a junior.

CINE'S COLLEGIATE TOTALS												
Year	GP/GS	Solo	Asst.	Total TKL	Sacks	INTs	PBU	TFL	QBH	FF/FR	ST TKL	
2019	14/2	15	5	20	0.0	1	3	0.5 (1)	1	0/0	0	
2020	10/10	38	14	52	0.0	0	3	1.0 (4)	1	0/0	0	
2021	15/15	43	30	73	0.0	1	10	2.0 (2)	1	0/0	0	
Totals	39/27	96	49	145	0.0	2	16	3.5 (7)	3	0/0	0	



## ANDREW BOOTH JR.

POSITION: Cornerback
HEIGHT/WEIGHT: 6-0/194

**DOB:** 9-28-00

HOMETOWN: Dacula, Georgia

COLLEGE: Clemson ACQUIRED: D2a 2022 NFL SEASON: R

VIKINGS SEASON: R

## **OFF THE FIELD**

- · Communication major.
- . Got his nickname. "Smoooy." for his style both on and off the field.
- · Diagnosed with Osgood-Schlatter Disease as a child.
- Two-time ACC Honor Roll selection (2019-20).
- · Has four sisters and two brothers, including his twin sister, Alicia
- · Played centerfield and rightfield in high school baseball

#### **TRANSACTIONS**

· Second-round (42nd overall) pick in the 2022 NFL Draft with a selection received from Indianapolis through Washington.

### **CAREER NOTES**

- · Departed for the NFL Draft after his junior season.
- Finished his Clemson career with 75 tackles (5.5 for a loss), 10 pass breakups, five interceptions, a sack and a fumble recovery (which he returned 21 yards for a TD), over 35 career games (15 starts) from 2019-21.

#### Honor

- 2021 First-Team All-ACC selection.
- Earned First-Team All-Conference honors from AP, Pro Football Focus and Phil Steele.
- Finalist for Blanchard-Rogers Trophy in 2021, which is presented to the top college player either in or from the state of South Carolina
- 2020 Second-Team All-ACC (AP and PFF).
- · 2020 All-ACC Academic Team selection.
- ACC Defensive Back of the Week for his performance against Virginia in 2020.

#### College - Clemson

- Finished his Clemson career with 75 tackles (5.5 for a loss), 10 pass breakups, five interceptions, a sack and a fumble recovery (which he returned 21 yards for a TD) over 35 career games (15 starts) from 2019-21.
- He and Mario Goodrich swept first-team honors at CB, which is half of the first single-school duo to sweep both First-Team All-ACC CB honors since 1997 in 2021.
- Nabbed team Defensive Player of the Game honors after compiling two interceptions and a pass breakup at South Carolina in 2021, joining Marion Reeves (1971) and Willie Underwood (1980) as the only Clemson players with multiple interceptions in a game during the rivalry's history.
- Credited with 30 tackles, four pass breakups, two interceptions, a sack and a 21-yard fumble returned for a TD over 11 games (four starts) in 2020.
- · Recorded six tackles and a pass breakup in 65 defensive snaps over 13 games in 2019. Also played on special teams in two games.

#### Prep - Archer

- · Five-star CB who was ranked among the top 50 players in the nation by every service.
- · Ranked as the No. 8 overall player in the nation by Rivals.com, the highest-ranked Clemson signee in that class by that service.
- Three-year starter at Archer High School, notching 162 tackles (131 solo), 44 passes defensed, 22 receptions for 557 yards and four touchdowns, 13 interceptions, four forced fumbles and a blocked field goal.
- As a senior in 2018, was the Region Specialist of the Year, a team captain and county Defensive Back of the Year.
- Selected to play in the 2018 Under Armour All-America game.
- · Committed to Clemson on July 30, 2018.

	BOOTH JR.'S COLLEGIATE TOTALS													
Year	GP/GS	Solo	Asst.	Total TKL	Sacks	INTs	PBU	TFL	QВН	FF/FR	ST TKL			
2019	13/0	3	1	4	0.0	0	0	0.0		0/0	0			
2020	11/4	21	6	27	1.0	2	6	2.5		0/0	0			
2021	11/11	26	11	37	0.0	3	8	3.0		0/0	0			
Totals	35/15	50	18	68	1.0	5	14	5.5		0/0	0			



## **ED INGRAM**

POSITION: Guard HEIGHT/WEIGHT: 6-3/307 DOB: 2-11-99

HOMETOWN: DeSoto. Texas

COLLEGE: LSU ACQUIRED: D2b 2022

NEL SEASON- ₽ VIKINGS SEASON: R

#### **OFF THE FIELD**

- Graduated from LSU in May of 2021 with a degree in sports administration.
- Has one sister and two brothers
- Played high school football with Jaguars WR Laviska Shenault Jr.
- Loves cars

## **TRANSACTIONS**

Second-round (59th overall) pick out of LSU in the 2022 NFL Draft, becoming the second offensive lineman drafted by the Vikings out of LSU since Godfrey Zaunbrecher (1970, 286th overall).

## **CAREER NOTES**

- Was teammates with WR Justin Jefferson at LSU.
- Four-year starter on the offensive line for LSU, appearing in 45 games (34 starts).
- Made 22 starts at left guard and 12 at right guard.
- Helped the 2019 LSU Tigers defeat the Clemson Tigers 42-25 to capture the first CFP National Championship in program history.

- 2021 Second-Team All-SEC (Coaches).
- Part of LSU line that was named the loe Moore Award winner as the top unit in the nation (2019).

#### College - LSU

- Appeared in 45 games, making 34 starts, at LSU.
- Was invited to participate in the Reese's Senior Bowl.
- · Played and started in 11 games at left guard in 2021, logging 811 offensive snaps. Helped pave the way for 1,000-yard rusher Ty Davis-Price.
- · Played in nine games (nine starts) in 2020, as one of LSU's most consistent linemen each week, rarely missing an assignment or allowing a QB pressure.
- · Finished 2020 having played on 722 offensive snaps, the third-most among LSU offensive linemen.
- After sitting out all of the 2018 season, played in 12 games (two starts) in 2019 and helped pave the way for 1,000-yard rusher Clyde Edwards-Helaire and Heisman Trophy winner Joe Burrow.
- Saw action in 13 games (12 starts) in 2017, playing every snap in eight games at right guard. Helped pave the way for RB Derrius Guice's 276 yards on the ground against Ole Miss, the fifth 250-yard-plus rushing game in LSU history.

#### Prep - DeSoto

- One of the top offensive linemen in Texas.
- · Played in the 2017 Under Armour All-America Game in Orlando, Florida.
- · Member of the Texas 2016 6A-Division II State Championship team.
- Led DeSoto to a perfect 16-0 record in 2016, helping the school rack up 303 rushing yards and 525 total yards in a 38-29 win over Cibolo Steele in the championship game at AT&T Stadium.
- Rated as a four-star prospect by 247Sports, Rivals and Scout.
- Listed as the No. 11 offensive guard in the country per 247Sports and the No. 3 overall prospect in Texas according to Scout.

INGRAM'S CAREER GAMES/STARTS Year	
Year	GP/GS
2017 (LSU)	13/12
2018 (LSU)	DNP
2019 Reshirt (LSU)	11/2
2020 (LSU)	9/9
2021 (LSU)	12/12
Totals	45/35



## **BRIAN ASAMOAH II**

POSITION: Linebacker HEIGHT/WEIGHT: 6-0/226

**DOB:** 3-29-00

HOMETOWN: Columbus, Ohio

COLLEGE: Oklahoma ACQUIRED: D3 2022 NFL SEASON: R

VIKINGS SEASON: R

## OFF THE FIELD

- · Last name is pronounced "uh-suh-MOH-ah."
- Goes by BA instead of Brian
- . Of Ghanaina decent like Vikings GM Kwesi Adofo-Mensah.
- · Every number he has worn equals to six. Wore 24 in college.
- Owns a french bulldog named Chrome.
- · Has three brothers and one little sister.
- · Graduated in December 2021 with a degree in human relations.

#### **TRANSACTIONS**

Third-round (66th overall) pick out of Oklahoma in the 2022 NFL Draft, becoming the first defensive player the Vikings drafted out
of Oklahoma since former LB Rufus Alexander (2007, 176th overall).

## **CAREER NOTES**

- Member of three Big 12 championship teams, two College Football Playoff squads and teams that won the 2020 Cotton Bowl and 2021 Alamo Bowl in his four seasons (teams went a combined 44-8).
- A 2021 Butkus Award semifinalist and Second-Team All-Big 12 selection by league coaches and media.

#### Honors

- · 2021 Butkus Award Semifinalist.
- · 2021 First-Team Academic All-Big 12 selection.
- 2020 Second-Team Academic All-Big 12 selection (coaches, media, AP).

#### College - Oklahoma

- Finished his career at Oklahoma playing in 37 games (19 starts), making 179 tackles, 13.0 tackles for loss, 5.0 sacks, one interception returned 29 yards, three forced fumbles and five passes defensed.
- Played in 12 of team's 13 games in 2021 (10 starts) and posted a squad-high 90 tackles (55 solo), as well as 4.0 tackles for loss
  and two forced fumbles.
- Registered career highs of 14 tackles and 2.0 TFLs while forcing a fumble at Baylor (11/13/21) and logged 10 tackles, 1.0 sack and a
  forced fumble vs. Iowa State (11/20/21).
- Played in all 11 games as a redshirt sophomore in 2020 and made nine starts; led team with 66 tackles (34 solo) to go along with 5.5 TFLs, 2.0 sacks, four pass breakups, five QB hurries and a forced fumble.
- Recorded first career interception (returned 29 yards) and seven tackles in Cotton Bowl win over No. 10 Florida (12/30/20).
- Played in 13 of 14 games in 2019 as OU qualified for the College Football Playoff and finished 12-2; made 23 tackles, 3.5 TFLs and 2.0 sacks.
- · Redshirted in 2018 (did not play).

## Prep - St. Francis De Sales

- · Ranked as a three-star recruit by 247Sports, ESPN and Rivals.
- Rated as the No. 29 outside linebacker in the country by ESPN, No. 39 by 247Sports and No. 42 by Rivals.
- No. 19 player in Ohio by 247Sports and No. 22 by Rivals and ESPN.
- Posted 36 tackles (8.0 for loss and 1.5 sacks) and two pass breakups as a senior.
- Two-way player who also ran for 1,697 yards and 18 touchdowns on 248 carries and caught two passes for 90 yards and a touchdown
  in his high school career.
- · Also received offers from Michigan, Notre Dame, Penn State and others.

			Α	SAMOA	1'S COL	LEGIATI	E TOTA	LS			
Year	GP/GS	Solo	Asst.	Total TKL	Sacks	INTs	PBU	TFL	QВН	FF/FR	ST TKL
2018	0/0				F	EDSHIRTE	)				
2019	14/0	11	12	23	2.0 (19)	0	1	3.5 (22)		0/0	0
2020	11/9	34	32	66	2.0 (18)	1 (29)	4	5.5 (25)		1/0	0
2021	12/10	55	35	90	1.0 (8)	0	0	4.0 (16)		2/0	0
Totals	37/19	100	79	179	5.0 (4.5)	1 (290	5	13.0 (63)		3/0	0

## **AKAYLEB EVANS**

**COLLEGE:** Missouri

HEIGHT/WEIGHT: 6-2/198 ACQUIRED: D4 2022 **DOB:** 6-22-99 NFL SEASON: R

VIKINGS SEASON: R

## **OFF THE FIELD**

- Son of Calvin and Nita Evans.
- Earned his bachelor's degree in organizational studies from Tulsa in Spring 2021.

POSITION: Cornerback

HOMETOWN: McKinney, Texas

- Pursuing his master's degree from Missouri.
- His favorite professional athlete is LeBron James, and Friday is his favorite movie.
- Was a member of the Student Athlete Advisory Committee at Tulsa.
- · Has two older siblings.
- · Launched the Akayleb Evans Foundation in 2017 in McKinney, Texas.
- · Served as the co-vice president of the Black Men's Iniative at Tulsa.

#### TRANSACTIONS

· Fourth-round (118th overall) pick out of Missouri in the 2022 NFL Draft, the third DB of the Vikings 2022 Draft class.

## **CAREER NOTES**

- Played cornerback at Tulsa and Missouri.
- · Earned a medical hardship in 2019 after suffering a season-ending shoulder injury (Tulsa).
- · Invited to the 2022 Reese's Senior Bowl.

#### Honors

· 2019 NFF/Oklahoma Sports Hall of Fame Player of the Year.

#### College - Missouri/Tulsa

- · At Missouri in 2021, appeared in 11 games (eight starts) and racked up 30 tackles on the season (27 solo), in addition to six pass breakups, two forced fumbles, a tackle for a loss and an interception.
- Recorded a season-high eight tackles at Boston College (9/26/21), six of which were solo.
- · Played in 21 games (15 starts) at Tulsa.
- Suffered a season-ending shoulder injury in 2019 and earned a medical hardship.
- · Played in nine games (starting six) as a true freshman in 2017 and had 26 tackles and two pass breakups on the season.

#### Prep - McKinney

- Two-year letterwinner and starter at McKinney High School, where he played cornerback.
- Tallied 48 tackles, five pass breakups and a fumble recovery in eight games as a cornerback his senior season.
- Recorded 80 tackles as a junior.
- Earned Second-Team All-District 10-6A accolades as a senior.
- Totaled 128 career tackles, including 85 solos.

EVANS' COLLEGIATE TOTALS											
Year	GP/GS	Solo	Asst.	Total TKL	Sacks	INTs	PBU	TFL	QBH	FF/FR	ST TKL
2017 (TU)	9/6	20	6	26	0.0	0	2	0	0	0/0	0
2018 (TU)	9/5	13	8	21	0.0	0	4	1.0 (3)	0	0/0	0
2019 (TU)	3/3	2	4	6	0.0	0	2	0.0	0	0/0	0
2020 (TU)	9/0	24	5	29	1.0	0	3	1.0	1	1/0	0
2021 (MIZ)	11/8	27	3	30	0.0	1	6	1.0 (2)	1	2/0	0
Totals	41/22	86	26	112	1.0	1	17	3.0 (5)	2	3/0	0



## **ESEZI OTOMEWO**

90

**POSITION:** Defensive End **HEIGHT/WEIGHT:** 6-5/282

**DOB:** 3-9-99

HOMETOWN: Indianapolis, Indiana

COLLEGE: Minnesota ACQUIRED: D5a 2022 NFL SEASON: R

VIKINGS SEASON: R

## **OFF THE FIELD**

- · Pronounced "uh-SAY-zee oh-TOE-may-woh."
- · Played high school football with Bengals RB Chris Evans.
- · Has three sisters, one biological and two half sisters.
- · Business and marketing major.
- Says he mirrors his game after Calais Campbell and Khalil Mack.
- · Enjoys playing video games

## **TRANSACTIONS**

 Fifth-round (165th overall) pick out of Minnesota in the 2022 NFL Draft, the first Gopher player drafted by the Vikings since LB Nate Triplett in 2010 (167th overall).

### **CAREER NOTES**

- Announced on Jan. 2, 2022, that he was foregoing his final season of eligibility and entering the 2022 NFL Draft.
- · Started 20 of 46 games played at Minnesota, making 61 tackles and 7.5 sacks.

#### Honors

- · 2022 Senior Bowl invitee.
- · All-Big Ten Honorable Mention (2021).
- · Outstanding Defensive Freshman (2018).
- · Defensive Scout Team Player of the Year (2017).

#### College - Minnesota

- Started all 13 games in 2021, tallying 30 tackles, 4.5 tackles for loss, 3.0 sacks and one safety.
- Played in seven games in 2020, totaling 15 tackles and one sack at Illinois.
- Appeared in all 13 games in 2019, making 22 tackles, 5.0 tackles for loss and 2.5 sacks.
- As a freshman in 2018, played in all 13 games, notching 13 tackles (2.0 for a loss), and one recovered fumble. Made his collegiate
  debut against New Mexico State.
- · Redshirted the 2017 season.

#### Prep - Ben Davis

- Attended Ben Davis High School in Indianapolis, Indiana.
- Wore No. 9 for the Giants.
- As a senior, made 69 tackles and eight sacks as team finished 9-4. Also broke up two passes, recovered one fumble, forced one fumble, blocked one punt and notched one safety.
- Received three stars from 247Sports and Scout, while ESPN and Rivals gave him two stars.
- Scout listed him as the No. 1 defensive end in Indiana, the No. 14 defensive end in the Midwest and the No. 116 recruit in the Midwest
- 247Sports ranked him the No. 9 prospect in Indiana and as the No. 46 player at his position.
- ESPN listed him as the No. 23 prospect in Indiana.

OTOMEWO'S COLLEGIATE TOTALS											
Year	GP/GS	Solo	Asst.	Total TKL	Sacks	INTs	PBU	TFL	QВН	FF/FR	ST TKL
2017	0/0 REDSHIRTED										
2018	13/0	9	5	14	1.0 (2)	0	0	2.0 (4)	0	1/1	
2019	13/0	6	16	22	2.5 (19)	0	0	5.0 (26)	0	0/0	0
2020	7/7	11	4	15	1.0 (7)	0	0	1.0 (7)	0	0/0	0
2021	13/13	24	6	30	3.0 (23)	0	0	4.5 (26)	0	0/0	0
Totals	46/20	50	31	81	7.5 (51)	0	0	13.5 (69)	0	1/1	0



## TY CHANDLER

POSITION: Running Back HEIGHT/WEIGHT: 5-11/204

DOR: 5-12-98

HOMETOWN: Nashville. Tennessee

**COLLEGE:** North Carolina ACOUIRED: D5b 2022 NFL SEASON: R

VIKINGS SEASON: R

#### **OFF THE FIELD**

- Full name is Tykevius Chandler.
- Son of Katrina and Chico Chandler, who played running back at Ole Miss.
- Earned his bachelor's degree in recreation and sport management.
- Has a younger brother named Jonah and sister named Madison.

#### TRANSACTIONS

Fifth-round (169th overall) draft pick out of North Carolina in the 2022 NFL Draft, the second player drafted by the Vikings from North Carolina in as many years (LB Chazz Surratt, 2021 NFL Draft, 78th overall).

## **CAREER NOTES**

- Became the 20th UNC player to record a 1,000-yard rushing season.
- Ranked fourth in the ACC with 84.0 rushing yards per game and third with 13 rushing TDs.
- Had seven career rushes of 50-plus yards, including four in 2021. Also had a 75-yard receiving TD.

#### Honors

- 2021 Second-Team All-ACC.
- Two-time 2021 ACC Running Back of the Week (9/26, 11/6).
- Offensive Player of the Year at Tennessee (2018).
- PFF College SEC Team of the Week (9/19/18).
- SEC Freshman of the Week (9/9/17).

#### College - North Carolina/Tennessee

- Started all 13 games in 2021 at North Carolina, finishing the season with 1,092 rushing yards and 13 rushing TDs.
- Also added 15 receptions for 216 yards and one receiving TD.
- Exploded for a career-high 213 rushing yards on 22 carries and four rushing TDs against Wake Forest.
- Hit the 3,000-yard career rushing mark against the Wofford Terriers.
- At Tennessee, played in 45 games (25 starts).
- Totaled 2,015 rushing yards and ranks fifth in UT history in all-purpose yards with 3,245.
- · His 724 career kickoff return yards rank 14th in school history.

#### Prep - Montgomery Bell

- Rated as a consensus four-star prospect and one of the nation's top 100 recruits.
- · Two-time Division II-AA Tennessee Mr. Football Award winner at Montgomery Bell Academy in Nashville, Tenn.
- MaxPreps 2016 Football All-America Team.
- Member of ESPN 300.
- · 2017 U.S. Army All-American Bowl nomination.
- Candidate for the 2016 All-USA Offensive Player of the Year award.
- · Ranked seventh in TSSAA history in career rushing yards (6,158) and third in career touchdowns (92) at the conclusion of his career.
- Rushed for 2,252 yards and 39 touchdowns as a senior in 2016, leading the Big Red to an 8-2 record.
- Rushed for 2,558 yards and 31 touchdowns as a junior in 2015.

	CHANDLER'S REGULAR SEASON STATISTICS											
			RUSHING						RECEIVING	;		
Year	GP	No.	Yds.	Avg.	Lg.	TD	Att.	Yds.	Avg.	Lg.	TD	ST TKL
2017 (UT)	12/0	71	305	4.3	30	2	10	108	10.8	23	0	0
2018 (UT)	11/10	115	630	5.5	81	4	19	183	9.6	42	3	0
2019 (UT)	13/9	135	655	4.9	53	3	13	63	4.8	12	0	0
2020 (UT)	10/6	100	456	4.6	21	4	16	111	6.9	18	0	0
2021 (UNC)	13/13	182	1,092	6.0	60	13	15	216	14.4	75	1	0
Total	59/38	603	3,138	5.2	81	26	73	681	9.3	75	4	0





POSITION: Tackle
HEIGHT/WEIGHT: 6-6/320

**DOB:** 4-17-99

HOMETOWN: Rockford, Illinois

COLLEGE: Illinois ACQUIRED: D6a 2022 NFL SEASON: R

VIKINGS SEASON: R

## **OFF THE FIELD**

- · Son of Eric Lowe and the late Veneka Cockrell.
- His son, Kingston, was born in June 2019 and his other son, Trey Carter, was born in May 2021.
- · Adopted his younger brother, Vydalis, after the passing of their mother, Veneka. Officially gained guardianship in July 2021.
- · Graduated with a bachelor's in communication in December 2021.

#### **TRANSACTIONS**

 Sixth-round (184th overall) draft pick out of Illinois in the 2022 NFL Draft, becoming the first Vikings drafted player from Illinois since RB Thomas Rooks in 1986 (sixth round, 147th overall).

## **CAREER NOTES**

#### Honors

- · 2021 All-Big Ten Honorable Mention (coaches and media).
- 2021 PFF All-Big Ten Second Team.
- · 2021 Jason Witten Collegiate Man of the Year semifinalist.
- · 2021 FWAA Courage Award nominee.
- · 2021 PFF Team of the Week.
- · 2020 All-Big Ten Honorable Mention (coaches and media).
- 2017 BTN.com All-Freshman Team Honorable Mention.

#### College - Illinois

- · In 2021, started all 12 games at left tackle.
- Named PFF Team of the Week following a 93.7 grade against Charlotte 10/2/21, the highest grade among offensive linemen in the nation in Week 5.
- As a senior in 2020, started all eight games at left tackle and finished the season with 34 straight starts.
- Started all 13 games at left tackle in 2019, finishing the season with 26-straight starts.
- Part of an OL in 2018 that paved the way for the most-improved running game in the nation (+137.4 ypg from 2017-18), finishing
  12th in the FBS and second in the Big Ten at 243.0 ypg. Also started all 12 games at left tackle.
- Played in eight games with seven starts at tackle as a freshman in 2017. Teamed with Alex Palczewski and Larry Boyd to be Illinois'
  first ever true-freshman trio to start the same game on the offensive line.

#### Prep - Auburn

- · Three-star recruit by 247Sports, Rivals, ESPN and Scout.
- · Ranked No. 68 offensive guard in nation by Scout.
- Ranked No. 108 OT in nation by 247Sports.
- Ranked No. 16 recruit in Illinois by Rivals, No. 25 by ESPN, No. 26 by Scout and No. 29 by 247Sports.
- Three-time all-conference.
- Led Auburn to a 10-2 record and the Illinois state quarterfinals as a senior.
- Helped Auburn rush for 271.1 yards per game in 2016.

LOWE'S CAREER GAMES/STARTS Year	
Year	GP/GS
2017	8/7
2018	12/12
2019	13/13
2020	8/8
2021	12/12
Totals	53/52





## **JALEN NAILOR**

POSITION: Wide Receiver HEIGHT/WEIGHT: 6-0/190

DOB: 3-2-99

HOMETOWN: Palmdale, California

**COLLEGE:** Michigan State ACQUIRED: D6b 2022

NFL SEASON: R VIKINGS SEASON: R

## **OFF THE FIELD**

- Son of Jamar Nailor and Farrah Shelton.
- Human development and family studies major.
- Nickname is "Speedy."

#### **TRANSACTIONS**

Sixth-round (191st overall) pick out of Michigan State in the 2022 NFL Draft.

#### **CAREER NOTES**

- Became the 46th Spartan to reach 1,000 career receiving yards in the Western Kentucky game on Oct. 2, 2021.
- Three-year letterwinner; finished his Spartans career with 86 receptions for 1,454 yards and 12 TDs in 28 career games from 2018-21, including 21 starts (one in 2018, four in 2019, seven in 2020, nine in 2021).
- MSU had a 20-8 record when Nailor was in the lineup, including a 9-0 mark in 2021.

· 2020 Third-Team All-Big Ten selection by Phil Steele.

#### College - Michigan State

- Closed his career tied for 17th in school history in TD catches (12), 16th in yards per catch (16.9), 28th in receiving yards (1,454) and 41st in receptions (86).
- Had four career 100-yard receiving outings (vs. Iowa, 11/7/20; vs. Western Kentucky, 10/2/21; vs. Rutgers, 10/9/21; vs. Pittsburgh, 12/30/21) and one 200-yard outing (vs. Rutgers, 10/9/21).
- Versatile playmaker who finished with 1,844 career all-purpose yards (1,454 receiving, 179 kick return, 163 rushing, 48 punt return).
- Had 17 carries for 163 yards (9.6 avg) with one rushing TD, along with eight punt returns for 48 yards (6.0 avg.) and nine kick returns for 179 yards.
- · Led the Big Ten in yards per catch in 2020 (19.8 avg.) and ranked second in 2021 (18.8 avg.)

#### Prep - Bishop Gorman (Nev.)

- · Named the No. 1 wide receiver prospect in the state of Nevada by 247Sports and Rivals.com.
- · Listed as one of the best overall players in the state of Nevada by 247Sports (No. 6), ESPN (No. 6) and Rivals.com (No. 7).
- · Ranked among the top wide receivers in the nation by 247Sports (No. 120).
- · Also returned punts and kicks.
- Was a member of three state championship and two "national championship" teams.
- · Had 108 receptions for nearly 2,000 yards (1,995) and 28 touchdown catches during his varsity career for one of the most storied high school programs in the nation.
- Named to the 2017 ALL-USA TODAY Nevada First Team after helping lead Bishop Gorman to a 13-2 record and a No. 14 national ranking by MaxPreps.

	NAILOR'S COLLEGIATE TOTALS											
	RECEIVING						RUSHING					
Year	GP/GS	No.	Yds.	Avg.	Lg.	TD	Att.	Yds.	Avg.	Lg.	TD	ST TKL
2018	8/1	8	138	17.3	48	2	9	128	14.2	75	1	0
2019	4/4	15	106	7.1	23	0	5	27	5.4	10	0	0
2020	7/7	26	515	19.8	75	4	2	11	5.5	8	0	0
2021	9/9	37	695	18.8	65	6	1	-3	-3.0	0	0	0
Total	28/21	86	1,454	16.9	75	12	17	163	9.6	75	1	0





POSITION: Tight End
HEIGHT/WEIGHT: 6-5/252
DOR: 11-25-98

HOMETOWN: Belmont, North Carolina

COLLEGE: South Carolina ACQUIRED: D7 2022

NFL SEASON: R VIKINGS SEASON: R

## **OFF THE FIELD**

- · Criminal justice major.
- . Brother, Tanner, played football at Clemson and was a third-round pick by the Las Vegas Raiders in the 2020 NFL Draft.
- · Enjoys water sports, bowling and basketball.

#### **TRANSACTIONS**

Seventh-round (227th overall) pick out of South Carolina in the 2022 NFL Draft.

#### **CAREER NOTES**

- · Tight end who took advantage of the NCAA rule allowing him to return for a fifth season despite never taking a redshirt year.
- · Joined the Gamecocks at the start of fall camp in 2019 following a transfer from William & Mary.
- Logged 67 receptions for 805 yards in three seasons at South Carolina and 101 catches for 1,303 yards spanning a five-year career
  that included two seasons at William & Mary.
- His eight-catch game in 2019 marked the most catches for a Gamecocks tight end since Hayden Hurst had eight receptions against
  Mississippi State in 2016 and the most yards for a Gamecocks tight end since Danny Smith had 134 yards on just five catches
  against Appalachian State in 1985.

#### Honors

- · 2021 Co-Most Outstanding Senior Award winner.
- · Selected to play in the East-West Shrine Bowl (2021).
- Co-Joe Morrison Offensive Player of the Spring honor (2021).
- · 2020 Fourth-Team All-SEC (Phil Steele).
- 2020 PFF All-SEC honorable mention.
- 2020 SEC Fall Academic Honor Roll.
- 2019 SEC First-Year Academic Honor Roll.
- 2019 All-Colonial Athletic Association Third-Team selection (William & Mary).

## College - South Carolina/William & Mary

- · Started all 13 games in 2021, finishing the season fourth on the team with 20 catches for 222 yards and a pair of TDs.
- Finished the 2020 season starting all 10 games at tight end. Caught 30 passes for 425 yards. Had the best game of his career against Georgia where he hauled in eight passes for 131 yards (both career highs), including a season-long 35-yard reception and his first career touchdown.
- Transferred from William & Mary at the start of fall camp in 2019 and played in eight games (one start), catching 17 passes for 158 yards.
- Played his sophomore season at William & Mary and ranked seventh in the CAA in receiving yards per game (64.7) after appearing
  in seven games (three starts). Ranked second on the team in catches (30) and receiving yards (453).
- Appeared in six games (one start), becoming just the third William & Mary tight end to play and second to earn a start as a true freshman (dating back to 1989). Finished the season with four catches for 55 yards and a touchdown.

#### Prep - South Point

- Four-year letterwinner as a tight end and linebacker at Belmont and graduated in 2017.
- · Was a two-time Gaston Gazette Defensive Player of the Year (2015, 2016).
- Two-time all-conference selection.
- Second-team All-Charlotte Observer as a senior after totaling 165 tackles, as well as 32 catches for 654 yards with 10 touchdowns, en route to helping SPHS win the 2016 3A State Championship.
- · Named the 2015 State Championship Defensive Player of the Game.
- Honored as the team's most versatile player as a senior and served two seasons as the team's captain of the defense.
- Also lettered in baseball, basketball and track and field.

	MUSE'S COLLEGIATE TOTALS											
	RECEIVING RUSHING											
Year	GP/GS	No.	Yds.	Avg.	Lg.	TD	Att.	Yds.	Avg.	Lg.	TD	ST TKL
2017 (W&M)	6/1	4	55	13.8	30	1	0	0	0.0	0	0	0
2018 (W&M)	7/3	30	453	15.1	71	1	0	0	0.0	0	0	0
2019 (SC)	8/1	17	158	9.3	21	0	0	0	0.0	0	0	0
2020 (SC)	10/10	30	425	14.2	35	1	0	0	0.0	0	0	0
2021 (SC)	13/13	20	222	11.1	29	2	0	0	0.0	0	0	0
Total	44/28	101	1,313	12.7	71	5	0	0	0.0	0	0	0

## **2022 VIKINGS ROOKIE FREE AGENTS**

## #37 Mike Brown // S // Miami (OH) 6-1, 222 // Grand Rapids, Michigan

- Played in 54 games at Miami (OH), tallying 196 total tackles, 15.5 tackles for loss and four interceptions.
- Appeared in 13 games during his senior season in 2021, posting a career high in tackles (64), tackles for loss (9.5) and sacks (1.5).
- Played in three games during the 2020 season, finishing the year with 13 tackles and one sack.
- Recorded three interceptions in 2019 and returned two of them for touchdowns, which was tied for the most in the nation.
- Posted a career-high 10 tackles against Minnesota in 2018.
   Played in all 12 games and made nine starts.
- · Appeared in all 12 games during his true freshman season.
- · Named to the West Michigan Dream Team during high school.
- While Brown was a sophomore in high school at Grand Rapids Catholic Central, he played QB Kirk Cousins' high school, Holland Christian High School in a non-conference matchup.
- His best friend and high school teammate, Jalen Mayfield, played tackle for the Atlanta Falcons and was drafted in the third round of the 2021 NFL Draft.
- Wore No. 3 in college highlighting his family, him, his brother and mother.
- · Has an older brother named Kean, pronounced KEY-on.
- · Majored in sport leadership and management.

## #89 Thomas Hennigan // WR // Appalachian State 6-1. 210 // Greensboro. North Carolina

- Ended career with App State record for career catches (242) while ranking No. 2 in career receiving yards (3,124) and No. 4 in career receiving TDs (23).
- Ended career with FBS-record 65 starts in his career and tied for App State record with 66 career games (only non-start came against Georgia State in 2020 while dealing with a months-long hamstring injury).
- An opening-game starter as a true freshman in 2017, helped App State go 52-14 with three Sun Belt titles (2017-19), an additional Sun Belt East Division title (2021) and four bowl wins (2017-20).
- Sun Belt's "Best Hands" from Street & Smith; had 31 career contested catches, including 13 in 2019 and "You Got Mossed" recognition from ESPN for a leaping, 39-yard grab in coverage against North Texas in the 2020 Myrtle Beach Bowl.
- Academic All-American (Second Team) following 2020 season.
- Received All-Sun Belt recognition in four of his five seasons.
- His high school, Northwest Guilford, was mascot was nicknamed the Vikings.
- Played with Raiders 2022 UDFA WR Tre Turner in high school.
- Hennigan's dad is a director at the YCMA and his mother is a teacher.
- Has three siblings: Sisters Mary Catharine and Elizabeth and a brother, Peter, an App State teammate during Thomas' final two seasons.

## #38 Bryant Koback // RB // Toledo 6-0, 210 // Holland, Ohio

- Played in 44 games during his Toledo career, rushing for 4,026 yards, 45 touchdowns and a 5.9 average per carry.
- Rushed for 1,400 yards during his final season at Toledo, which

- ranked second in the MAC. His 15 rushing touchdowns also ranked second in the MAC.
- Led team and was fourth in MAC with 522 rushing yards in 2020. Also ranked second on squad with 24 receptions.
- Second-Team All-MAC honoree in 2019, finishing fourth in MAC with 1,187 rushing yards and third in MAC with 6.1 yards per carry.
- Was 16th player in Toledo history to crack 1,000 rushing yards in a season (2019).
- Led Toledo with 917 rushing yards, 6.0 yards per carry and 14 rushing touchdowns in 2018.
- Joined the team in the spring of 2018 after transferring from the University of Kentucky.
- Enrolled at Kentucky in 2017 but did not play in any games.
- Three-star recruit by 247Sports who was rated the No. 37 running back in 2017.
- Played basketball and ran track growing up.
- Shares the same hometown and went to the same high school, Springfield, as Denver Broncos Ring of Honor Member and former Minnesota Golden Gopher Rich Upchurch.
- Has three sisters, Mariah, Brittany, Stephanie, and one brother, Stevie.

## #47 William Kwenkeu // LB // Temple 6-1, 235 // Waldorf, Maryland

- Started in 11 games in 2021, tallying 51 total tackles, 10.5 tackles for loss, 3.0 sacks, one forced fumble and one fumble recovery.
- Played in four games in 2020, totaling 30 tackles, including 2.5 tackles for loss.
- Appeared in two games and recorded two tackles.
- As a Junior in 2018, played in 11 games, notching 33 tackles (1.0 for a loss) and six forced fumbles.
- In 2017, played in all 13 games and recorded 34 tackles, including 4.0 tackles for loss and 2.0 sacks. He also forced 11 fumbles.
- In 2016, as a freshman, appeared in all 14 games and tallied 14 tackles, including 1.0 tackles for loss and one fumble recovery.
- · Pronounced "kwen-kuh."
- · Born in Douala, Cameroon.
- Named after former president Bill Clinton (mother watched his second inauguration the year he was born).
- Took a week-long class in Rome as part of Temples sports management degree program.
- Mother is a certified nursing assistant.

## #59 Zach McCloud // LB // Miami 6-2, 235 // Lake Worth, Florida

- Tallied 28 total tackles (13 solo), 7.5 tackles for loss and a career-high 5.5 sacks in 2021 in 11 games played.
- Saw action in nine games and made eight starts in 2020.
- Named one of four team captains prior to the season, finishing the season with 27 total tackles, including two sacks. Also had one PBU, one fumble recovery and one forced fumble.
- Saw action in four games in 2019 and made one start, totaling nine tackles (six solo) and one PBU.
- Saw action in all 13 games and made nine starts in 2018, finishing with 44 total tackles and 4.5 tackles for loss. Had a

- career-high eight tackles vs. North Carolina on 9/27/18.
- Was among the team's top defensive contributors, totaling 48 tackles, 4.5 tackles for loss, 2.0 sacks and three QB hurries in 2017
- Earned ACC Co-Linebacker of the Week recognition for his performance against the Fighting Irish on 11/11/17, where he had five tackles, 1.5 tackles for loss and one sack in the win.
- Started 11 of 13 games at linebacker as a true freshman in 2016, finishing the season with 37 tackles (18 solo), 3.5 tackles for loss, two pass breakups and four QB hurries. Also had one blocked kirk.
- · Four-star outside linebacker according to ESPN and 247Sports.
- Ranked No. 172 player on ESPN300 and No. 11 outside linebacker nationwide by ESPN.
- Earned First-Team Sun Sentinel All-County recognition in final year.
- Went to the same high school, Santaluces, as long-time New England Patriot and Houston Texan Vince Wilfork. Both McCloud and Wilfork went on to attend the University of Miami
- Multiple members of his family served in the military: Uncle in the Air Force, Cousins in the Navy and Air Force.
- · Mother is an early childhood learning specialist.
- · Has one biological sister, Xandra, and four half siblings.

## #60 Josh Sokol // C // Sacred Heart 6-3, 290 // Hopkinton, Massachusetts

- · First-Team All-NEC and served as team captain from 2020-21.
- His blocking helped the team achieve the best rushing offense in the conference and 13th best in the country (2020-21).
- All-New England Team and First-Team All-NEC in 2019 in his first year as team captain.
- Helped to block for the second-best passing offense and thirdbest rushing offense in the conference.
- Started in all 11 games at center in 2018, helping lead the NEC's top rushing offense (241.1 ypg).
- Two-time TVL All-Star and an All-League lineman out of Hopkinton High School.
- Didn't play football until high school.
- Was a two-time Massachusetts wrestling state champion at heavyweight.
- When he isn't playing football, he coaches wrestling on the side, specifically at the club he trained at growing up, Doughboy Wrestling Club.
- Pronounced So-KULL.

## #51 Tyarise Stevenson // DT // Tulsa 6-3, 365 // Donaldson, Louisiana

- A four-year letterwinner, playing in 44 career games with 27 starts.
- Has career totals of 83 tackles, 7.5 TFLs for minus-29 yards and three sacks for minus-20 yards.
- Was one of several true freshmen to sit out the 2016 season due to redshirt status.
- · Was a four-year letterwinner at Donaldsonville High School.
- Started on the offensive line all four years and started his final three seasons on the defensive line. Was credited with 56 tackles, 13 TFLs, seven sacks and three fumble recoveries as a senior.
- · Received a three-star rating from 247Sports as a senior.

- Earned First-Team All-District honors as a defensive tackle his senior campaign.
- Collected 59 tackles, seven TFLs and six sacks his junior season
- · Enjoys fishing, racing and playing video games.
- · Organizational studies major.
- Son of Anthony Nelson and Melissa Stevenson and has two older siblings.
- Father is a carpenter.

## #43 Luiji Vilain // LB // Wake Forest 6-4, 252 // Ottawa, Ontario, Canada

- Finished the 2021 season with a team-high 9.0 sacks while also having 10 tackles for loss.
- One of three Demon Deacons defenders to total double-digit tackles for loss in 2021.
- Had a stretch of four consecutive games with a sack between the Norfolk State game and the Louisville game in 2021.
- Chosen with the 25th overall selection in the 2021 CFL Draft by the Toronto Argonauts.
- Earned his second varsity letter in 2020 playing on the defensive line at Michigan.
- · Recorded a season-high three tackles in a win at Indiana.
- Appeared in seven games in 2019, making seven tackles including one for loss.
- Led Episcopal High to an 8-1 record in 2016 with a 5-0 mark in conference play.
- · Notched 45 tackles and eight sacks as a senior.
- Made 60 tackles including 15.5 tackles for loss, 4.5 sacks, and recorded three forced fumbles as a junior.
- 2017 Under Armour All-America Game selection.
- Ranked as a four-star prospect and the third overall player in Virginia by 247sports.com.
- · Played hockey and ran track growing up.
- Received his bachelor's degree in general studies in Spring 2021 from Michigan.
- · Has an older sister Merlynda and a little brother Alex.

## #66 Ryan Wright // P // Tulane 6-3, 245 // San Ramon, California

- Appeared in 11 games for the Green Wave in 2020, recording 16 punts over 50 yards and 17 inside the 20.
- Appeared in every game for Tulane in 2019. Recorded seasonlong 61 yard punt against Houston.
- Had 100+ yard game against South Carolina (101) and Ole Miss (117) in 2020.
- Earned Freshman All-America honors from 247Sports.com in 2018.
- Played in all but two games for the Green Wave in 2018, starting as a backup punter but slowly transitioning into the team's top punter.
- Was a three-year letterwinner at California High School in San Ramon, California.
- · Went to the same high school as Vikings QB Sean Mannion.
- Has one younger sister named Mackenzie.
- Played quarterback in high school before moving to punter.
- Went to the same high school as Vikings QB Sean Mannion.
- · Management and marketing major

Pierre Johnson RICH Dawn MITCHELL



SUNDAY HOME - 9:30A AWAY - 10AM

VIKINGS POSTGAME

**SUNDAY 10:35**P



2022 MINNESOTA VIKINGS

# RECORDS AND HISTORY



## **ATTENDANCE RECORDS**

## TOTAL ATTENDANCE

1961   242,102 (?)   34,586   271,056 (?)   82,583 (S)   557,584 (S)     1962   25,555 (?)   23,362   276,764 (?)   10,1588 (S)   575,781 (S)     1964   274,056 (?)   39,147   314,975 (?)   110,438 (S)   76,437 (S)     1965   312,119 (?)   45,874   352,376 (?)   110,438 (S)   880,008 (S)     1966   315,837 (?)   45,874   352,376 (?)   241,726 (S)   880,008 (S)     1967   304,901 (?)   43,557   331,000 (?)   241,726 (S)   880,096 (S)     1968   326,077 (?)   48,939   379,056 (?)   155,591 (S)   31,990 (?)   955,401 (S)     1970   335,500 (?)   44,939   379,056 (?)   225,513 (6)   105,526 (3)   1142,061 (S)     1971   344,720 (?)   49,246   431,425 (?)   765,556 (6)   45,050 (0)   1,027,240 (S)     1972   344,720 (?)   49,246   441,425 (?)   765,556 (6)   45,000 (1)   1,091,428 (S)     1973   337,537 (?)   48,234   406,526 (?)   765,265 (S)   730,273 (S)   174,720 (S)     1974   337,537 (?)   48,274   445,000 (?)   763,265 (6)   46,450 (S)   10,25,266 (S)   174,223 (S)   1184,112 (S)     1975   339,089 (?)   44,411   443,000 (?)   763,206 (6)   46,450 (1)   10,25,266 (S)   179,325 (S)   179,327 (S)   174,327 (S)   179,327	Year	Home	Average	Away	Pre-Season	Post-Season	Total
1964   270,06 (r)   39,147   314,797 (r)   10,48 (s)							
1956   274,056 (7)							
1965   32,1119   7							
1966							
1967   304,901 (7)							
1958   328,072 (7)							
1989   342,570 (7)							
1970							
1971. 344.720 (7)							
1972. 344.720 (7) 49.245. 405.216 (7) 265.436 (5) 174.823 (3) 1.184.117 1974. 337.527 (7) 48.234 405.216 (7) 265.436 (5) 174.823 (3) 1.184.117 1974. 337.523 (7) 48.27 445.77 (7) 227.435 (5) 174.823 (3) 1.174.702 1975. 339.086 (7) 48.441. 443.906 (7) 227.435 (5) 173.027 (3) 1.174.702 1975. 325.745 (7) 46.535. 404.707 (7) 227.432 (6) 197.850 (3) 1.187.817 1977. 325.747 (7) 46.224 421.116 (7) 2778.422 (6) 197.850 (2) 1.147.615 1978. 353.497 (8) 44.187 47.266 (8) 178.682 (4) 6.95.61 (1) 107.474 1979. 355.497 (8) 44.187 47.266 (8) 178.682 (4) 6.95.61 (1) 107.474 1979. 355.497 (8) 44.187 47.266 (8) 178.682 (4) 6.95.61 (1) 107.474 1979. 355.497 (8) 44.187 47.266 (8) 178.682 (4) 6.95.61 (1) 107.474 1979. 357.497 (8) 44.973 464.973 (8) 195.286 (4) —— 10.194.40 1980. 367.259 (8) 45.907 428.831 (8) 168.436 (4) —— 10.133.236 1981. 361.201 (8) 45.150. 479.160 (8) 192.876 (4) —— 10.33.236 1982. 285.824 (5) 5.7765. 241.213 (4) 264.271 (5) 115.153 (2) 90.648 (1) 1983. 466.264 (8) 59.283 468.406 (8) 202.745 (4) —— 1.137.415 1984. 444.399 (8) 55.534 435.80 (8) 193.303 (4) —— 1.094.84 1985. 453.701 (8) 55.713 394.986 (8) 222.951 (4) —— 1.074.637 1986. 453.575 (8) 57.944 396.168 (8) 222.951 (4) —— 1.074.87 1986. 463.318 (8) 55.783 498.68 (2) 227.577 (4) —— 1.081.840 1987. 403.059 (8) 55.384 462.499 (8) 17.75.31 (4) 115.514 (2) 122.285 1989. 463.468 (8) 57.393 440.876 (8) 271.577 (4) —— 1.081.840 1989. 453.468 (8) 57.393 440.876 (8) 271.577 (4) —— 1.081.840 1999. 452.066 (8) 55.588 50.595 (8) 200.033 (4) —— 1.158.683 1999. 452.066 (8) 55.588 50.595 (8) 200.033 (4) —— 1.158.833 1999. 445.266 (8) 55.588 50.595 (8) 200.033 (4) —— 1.158.683 1999. 459.404 (8) 55.638 50.656 (8) 280.477 (5) 1.159.14 (2) 1.22.035 1999. 459.404 (8) 55.655 (8) 55.688 50.6596 (8) 200.033 (4) —— 1.158.683 1999. 459.404 (8) 55.655 (8) 55.688 50.6596 (8) 200.033 (4) —— 1.158.833 1999. 459.404 (8) 55.655 (8) 55.688 50.6596 (8) 280.474 (5) 7.5080 (1) 1.209.199 1999. 513.051 (8) 6.6475 50.666 (8) 188.886 (6) 188.886 (6) 188.886 (6) 188.886 (6) 189.377 (6) 1.22.8265							
1973. 337,527 (7) 48,274							
1974. 337,523 (7). 48,217. 436,777 (7). 227,435 (5). 173,077 (3). 1,174,702 1975. 339,089 (7). 48,441. 443,906 (7). 263,206 (6)46,425 (1). 10,92,626 1976. 325,745 (7). 46,535. 404,705 (7). 255,551 (6). 197,850 (3). 1,187,851 1977. 323,577 (7). 46,224. 421,116 (7). 2784,22 (6). 124,506 (2). 1,147,615 1978. 335,479 (8). 44,187. 472,664 (8). 778,682 (4). 69,561 (1). 10,74,474 1979. 355,479 (8). 44,187. 472,664 (8). 778,682 (4). 69,561 (1). 10,74,474 1979. 355,479 (8). 44,973. 464,373 (8). 195,286 (4). 69,561 (1). 10,74,474 1979. 357,279 (8). 44,973. 464,373 (8). 195,286 (4). 68,434 (1). 10,32,560 (1							
1975. 339,088 (7). 48,441. 443,906 (7). 263,206 (6). 46,425 (1). 1,029,265 1978,50 (3). 1387,851 (7). 46,523 (4). 407,007 (7). 278,422 (6). 1978,50 (3). 1387,851 (7). 46,224. 421,116 (7). 278,422 (6). 124,506 (2). 1,147,615 1978. 335,479 (8). 44,187. 472,664 (8). 778,652 (4). 69,631 (1). 1,074,474 1979. 395,781 (8). 44,973. 444,373 (8). 195,286 (4). ——							
1976   325,745 (7)   46,535   404,705 (7)   259,551 (6)   197,850 (3)   1187,851 (1978)   323,571 (7)   46,224   .421,16 (7)   278,422 (6)   124,506 (2)   .147,615 (1978)   353,437 (8)   .44,187   .472,664 (8)   .78,682 (4)   .59,531 (1)   .1074,474 (1979)   .395,781 (8)   .44,187   .472,664 (8)   .78,682 (4)   .59,531 (1)   .1074,474 (1979)   .395,781 (8)   .44,973   .464,373 (8)   .95,286 (4)   .69,444 (1)   .10,23 (1980)   .367,259 (8)   .45,507   .428,831 (8)   .168,846 (4)   .66,444 (1)   .10,23 (1980)   .198,876 (4)   .47,175 (1)   .1074,474 (1)   .108,876 (4)   .103,876 (4)   .103,876 (4)   .103,876 (4)   .103,876 (4)   .103,876 (4)   .198,876 (4)   .47,175 (4)   .103,745 (4)   .103,745 (4)   .103,745 (4)   .103,745 (4)   .103,745 (4)   .103,745 (4)   .103,745 (4)   .103,745 (4)   .103,745 (4)   .103,745 (4)   .103,745 (4)   .1072,657 (4)							
1978   353,497 (8)							
1979	1977	323,571 (7)	46,224	421,116 (7)	278,422 (6)	124,506 (2)	1,147,615
1980	1978	353,497 (8)	44,187	472,664 (8)	178,682 (4)	69,631 (1)	1,074,474
1981	1979	359,781 (8)	44,973	464,373 (8)	195,286 (4)		1,019,440
1982   288,824 (5)   57165   241,214 (4)   2264,271 (5)   115,153 (2)   906,461     1983   466,264 (8)   58,283   468,406 (8)   202,745 (4)     1,17415     1984   444,399 (8)   55,554   456,682 (8)   193,303 (4)     1,094,384     1985   453,707 (8)   56,713   394,985 (8)   223,951 (4)     1,0074,637     1986   463,555 (8)   57,944   396,168 (8)   221,757 (4)     1,0014,800     1987   403,095 (8)   50,387   306,445 (7)   225,508 (4)   185,886 (3)   1,172,034     1988   463,181 (8)   57,898   462,499 (8)   177,651 (4)   19,514 (2)   1,222,825     1989   463,395 (8)   57,936   493,423 (8)   208,695 (4)   64,585 (1)   1,230,199     1990   452,064 (8)   55,508   505,595 (8)   200,023 (4)     1,158,683     1991   410,942 (8)   51,368   436,581 (8)   206,195 (4)     1,158,683     1992   453,174 (8)   55,652   454,059 (8)   186,365 (4)   7,7353 (1)   1,150,991     1993   458,242 (8)   57,303   440,870 (8)   284,074 (5)   75,083 (1)   1,288,833     1995   451,800 (8)   56,475   462,368 (8)   188,830 (4)     1,102,998     1996   449,940 (8)   56,243   404,460 (8)   161,990 (4)   64,682 (1)   1,081,072     1997   464,834 (8)   58,104   513,269 (8)   172,755 (5)   142,728 (2)   1,371,554     1999   513,051 (8)   64,183   570,672 (8)   275,001 (4)   130,250 (2)   1,371,554     1999   513,343 (8)   64,185   532,346 (8)   234,482 (4)     1,280,172     1999   513,343 (8)   64,185   532,346 (8)   234,482 (4)     1,280,172     1999   513,343 (8)   64,185   532,346 (8)   234,482 (4)     1,280,172     1999   513,343 (8)   64,185   532,346 (8)   234,482 (4)     1,280,172     1999   513,343 (8)   64,185   532,346 (8)   234,482 (4)     1,280,172     1999   513,343 (8)   64,185   532,346 (8)   234,482 (4)     1,280,172     1999   513,343 (8)   64,185   532,346 (8)   234,482 (4)     1,280,172     1999   513,343 (8)   64,185   532,346 (8)   234,482 (4)     1,280,172     1990   510,203 (8)   65,785   55,585 (8)   244,647 (4)     1,336,133     2000   513,343 (8)   64,685							
1983							
1984							
1985							
1986							
1987							
1988							
1989							
1990							
1991							
1992							
1993							
1994         474,744 (8)         59,343         506,678 (8)         247,114 (5)         60,347 (1)         1,288,883           1995         451,800 (8)         56,475         462,368 (8)         188,830 (4)         ——         1,102,998           1996         449,940 (8)         56,645         404,460 (8)         161,990 (4)         66,862 (1)         1,081,072           1997         464,834 (8)         58,104         513,269 (8)         172,755 (5)         142,728 (2)         1,351,690           1998         510,741 (8)         63,843         491,291 (8)         241,802 (4)         127,820 (2)         1,371,654           2000         513,322 (8)         64,165         515,910 (8)         222,150 (4)         143,191 (2)         1,394,573           2001         513,344 (8)         64,186         532,346 (8)         234,482 (4)         ——         1,280,772           2002         512,517 (8)         64,065         533,211 (8)         230,466 (4)         ——         1,257,185           2003         513,437 (8)         64,186         532,486 (8)         239,488 (4)         ——         1,257,185           2004         512,996 (8)         64,180         533,211 (8)         239,888 (4)         ——         1,257,185							
1995							
1996							
1997. 464,834 (8) 58,104 513,269 (8) 172,755 (5) 142,728 (2) 1,351,690 (1998 510,741 (8) 63,843 491,291 (8) 241,802 (4) 127,820 (2) 1,371,654 (1999 513,051 (8) 64,131 570,672 (8) 275,001 (4) 130,250 (2) 1,488,974 (2000 513,322 (8) 64,165 515,910 (8) 222,150 (4) 143,191 (2) 1,394,573 (2001 513,324 (8) 64,166 532,346 (8) 234,482 (4) 1,280,172 (2002 512,517 (8) 64,065 533,211 (8) 230,466 (4) 1,276,194 (2003 513,437 (8) 64,180 503,860 (8) 239,888 (4) 1,276,194 (2003 513,437 (8) 64,180 503,860 (8) 239,888 (4) 1,277,185 (2004 512,969 (8) 64,121 532,986 (8) 248,439 (4) 138,799 (2) 1,433,193 (2005 511,960 (8) 64,031 511,828 (8) 567,380 (4) 1,291,768 (2006 509,743 (8) 63,718 565,622 (8) 244,647 (4) 1,320,012 (2007 506,046 (8) 63,265 559,085 (8) 268,178 (4) 1,333,309 (2008 506,136 (8) 63,265 559,085 (8) 268,178 (4) 1,333,309 (2008 506,136 (8) 63,265 559,085 (8) 256,001 (4) 61,746 (1) -1,341,523 (2009 510,203 (8) 63,775 523,920 (8) 260,791 (4) 134,823 (2) 1,429,737 (2010 470,009 (8) 58,751 523,390 (8) 253,799 (4) 1,267,208 (2011 502,529 (8) 62,816 540,526 539,008 (8) 259,690 (4) 1,267,208 (2011 502,529 (8) 62,816 540,556 (8) 259,690 (4) 1,267,208 (2011 502,529 (8) 62,816 540,556 (8) 259,690 (4) 1,267,208 (2011 502,529 (8) 62,816 540,556 (8) 259,690 (4) 1,302,275 (2012 485,802 (8) 60,725 533,900 (8) 253,799 (4) 71,548 (1) 1,267,208 (2011 502,529 (8) 62,816 540,056 (8) 252,33 522,517 (8) 246,100 (4) 1,365,23 (2014 479,906 (8) 52,238 522,517 (8) 246,100 (4) 1,365,23 (2014 479,906 (8) 52,238 522,517 (8) 246,100 (4) 1,362,021 (2015 534,804 (8) 66,815 566,063 (8) 271,006 (5) 52,090 (1) 1,281,112 (2016 534,804 (8) 66,815 566,063 (8) 270,298 (4) 1,337,085 (2015 534,804 (8) 66,815 566,063 (8) 270,298 (4) 1,337,085 (2015 534,804 (8) 66,815 566,063 (8) 270,298 (4) 1,337,085 (2015 534,804 (8) 66,815 566,063 (8) 270,298 (4) 1,337,085 (2015 534,804 (8) 66,815 566,063 (8) 270,298 (4) 1,337,085 (2015 534,804 (8) 66,815 566,063 (8) 270,293 (4) 144,687							
1998         510,741 (8)         63,843         491,291 (8)         241,802 (4)         127,820 (2)         1,371,654           1999         513,051 (8)         .64,131         .570,672 (8)         .275,001 (4)         .130,250 (2)         .1488,974           2000         .513,322 (8)         .64,186         .515,910 (8)         .222,150 (4)         .143,191 (2)         .1394,573           2001         .513,344 (8)         .64,186         .532,346 (8)         .234,482 (4)         ——         .1,280,172           2002         .512,517 (8)         .64,065         .533,211 (8)         .230,466 (4)         ——         .1,276,194           2003         .513,437 (8)         .64,180         .503,860 (8)         .239,888 (4)         ——         .1,257,185           2004         .512,956 (8)         .64,121         .532,986 (8)         .248,439 (4)         .138,799 (2)         .1433193           2005         .519,60 (8)         .64,931         .511,828 (8)         .267,980 (4)         ——         .1,291,768           2006         .509,743 (8)         .63,718         .565,622 (8)         .244,647 (4)         ——         .1,333,309           2007         .506,046 (8)         .63,255         .559,898 (8)         .256,001 (4)         .61,746 (1)							
2000         513,322 (8)         64,165         515,910 (8)         222,150 (4)         143,191 (2)         1,394,573           2001         513,344 (8)         64,186         532,346 (8)         234,482 (4)          1,280,172           2002         512,517 (8)         64,065         533,211 (8)         230,466 (4)          1,276,194           2003         513,437 (8)         64,180         503,860 (8)         239,888 (4)          1,257,185           2004         512,969 (8)         .64,121         532,986 (8)         248,439 (4)         138,799 (2)         1,433,193           2005         .511,960 (8)         .64,031         .511,828 (8)         .65,780 (4)          1,291,688           2006         .509,743 (8)         .63,718         .565,622 (8)         244,647 (4)          1,230,012           2007         .506,046 (8)         .63,256         .559,085 (8)         .268,178 (4)          1,333,309           2008         .506,136 (8)         .63,267         .517,640 (8)         .256,001 (4)         .61,746 (1)         .1341,522           2009         .510,203 (8)         .63,775         .523,920 (8)         .260,791 (4)         .134,823 (2)         .479,937							
2001	1999	513,051 (8)	64,131	570,672 (8)	275,001 (4)	130,250 (2)	1,488,974
2002         512,517 (8)         64,065         533,211 (8)         230,466 (4)          1,276,194           2003         513,437 (8)         64,180         503,860 (8)         239,888 (4)          1,257,185           2004         512,959 (8)         64,121         532,986 (8)         248,439 (4)         138,799 (2)         1,433139           2005         511,960 (8)         64,031         511,828 (8)         267,980 (4)          1,291,768           2006         509,743 (8)         63,718         565,622 (8)         244,647 (4)          1,320,012           2007         .506,046 (8)         63,256         559,086 (8)         268,178 (4)          1,333,309           2008         .506,136 (8)         63,267         517,640 (8)         256,001 (4)         61,746 (1)         1,341,523           2009         .510,203 (8)         63,775         .523,920 (8)         .260,791 (4)         134,823 (2)         1,429,737           2010         .470,009 (8)         .58,751         .559,788 (8)         .237,411 (4)          1,302,275           2012         .485,802 (8)         .60,725         .533,900 (8)         .253,799 (4)          1,302,275							
2003         513,437 (8)         .64,180         .503,860 (8)         .239,888 (4)          .1,257,185           2004         512,969 (8)         .64,121         .532,986 (8)         .248,439 (4)         .138,799 (2)         .1433,193           2005         .511,960 (8)         .64,031         .511,828 (8)         .267,980 (4)          .1,291,768           2006         .509,743 (8)         .63,718         .565,622 (8)         .244,467 (4)          .1,320,012           2007         .506,046 (8)         .63,256         .559,085 (8)         .268,178 (4)          .1,333,309           2008         .506,136 (8)         .63,256         .517,640 (8)         .256,001 (4)         .61,746 (1)         .1,341,523           2009         .510,203 (8)         .63,775         .523,920 (8)         .260,791 (4)         .34,823 (2)         .1,429,737           2010         .470,009 (8)         .58,751         .559,788 (8)         .237,411 (4)          .1,267,208           2011         .502,529 (8)         .62,816         .540,056 (8)         .253,590 (4)          .1,302,275           2012         .485,802 (8)         .60,725         .533,900 (8)         .253,799 (4) <t< td=""><td></td><td></td><td></td><td></td><td></td><td></td><td></td></t<>							
2004         512,969 (8)         .64,121         532,986 (8)         248,439 (4)         138,799 (2)         .1,433,193           2005         .511,960 (8)         .64,031         .511,828 (8)         .567,880 (4)          .1,291,768           2006         .509,743 (8)         .63,718         .565,622 (8)         .244,647 (4)          .1,320,012           2007         .506,046 (8)         .63,256         .559,085 (8)         .268,178 (4)          .1,333,309           2008         .506,136 (8)         .63,267         .517,640 (8)         .256,001 (4)         .61,746 (1)         .1,413,1523           2009         .510,203 (8)         .63,775         .523,920 (8)         .260,791 (4)         .13,4823 (2)         .1,429,737           2010         .470,009 (8)         .58,751         .559,788 (8)         .237,411 (4)          .1,267,208           2011         .502,529 (8)         .62,816         .540,056 (8)         .259,690 (4)          .1,302,275           2012         .485,802 (8)         .60,725         .533,900 (8)         .253,799 (4)         .71,548 (1)         .1,450,949           2013         .531,653 (8)         .66,457         .567,898 (8)         .254,805 (4)							
2005         511,960 (8)         .64,031         511,828 (8)         .267,980 (4)          .1,291,768           2006         .509,743 (8)         .63,718         .565,622 (8)         .244,647 (4)          .1320,012           2007         .506,046 (8)         .63,256         .559,085 (8)         .268,178 (4)          .1,333,309           2008         .506,136 (8)         .63,267         .517,640 (8)         .256,001 (4)         .61,746 (1)         .1,341,523           2009         .510,203 (8)         .63,775         .523,920 (8)         .260,791 (4)         .134,823 (2)         .1429,737           2010         .470,009 (8)         .58,751         .559,788 (8)         .237,411 (4)          .1,302,275           2011         .502,529 (8)         .62,816         .540,056 (8)         .259,590 (4)          .1,302,275           2012         .485,802 (8)         .60,725         .533,900 (8)         .253,799 (4)         .71,548 (1)         .1,345,049           2013         .531,653 (8)         .66,457         .567,898 (8)         .254,805 (4)          .1,302,79           2014         .417,906 (8)         .52,238         .522,517 (8)         .246,100 (4)							
2006         509,743 (8)         63,718         565,622 (8)         244,647 (4)         ——         1,320,012           2007         506,046 (8)         63,255         559,085 (8)         268,178 (4)         ——         1,333,309           2008         506,136 (8)         63,267         517,640 (8)         256,001 (4)         .61,746 (1)         .1,4523           2009         510,203 (8)         63,775         523,920 (8)         260,791 (4)         134,823 (2)         .1429,737           2010         .470,009 (8)         58,751         .559,788 (8)         .237,411 (4)         ——         .1,267,208           2011         .502,529 (8)         .62,816         .540,056 (8)         .259,600 (4)         ——         .1,302,275           2012         .485,802 (8)         .60,725         .533,900 (8)         .253,799 (4)         .71,548 (1)         .1,345,049           2013         .531,653 (8)         .66,457         .567,898 (8)         .254,805 (4)         ——         .1,420,813           2014         .417,906 (8)         .52,238         .522,517 (8)         .246,100 (4)         ——         .1,420,813           2015         .419,440 (8)         .52,430         .538,576 (8)         .71,006 (5)         .52,090 (1)         .1,281,112							
2007         .506,046 (8)         .63,256         .559,085 (8)         .268,178 (4)							
2008         506,136 (8)         63,267         517,640 (8)         256,001 (4)        61,746 (1)        1,341,523           2009         510,203 (8)         63,775         523,920 (8)        60,791 (4)         134,823 (2)        1429,737           2010        470,009 (8)        58,751        559,788 (8)        237411 (4)         1,267,208           2011        502,529 (8)        62,816        540,056 (8)        259,690 (4)         1,302,275           2012        485,802 (8)        60,725        533,900 (8)        253,799 (4)        71,548 (1)        1345,049           2013        531,653 (8)        66,457        567,898 (8)        254,805 (4)         1,420,813           2014        417,906 (8)        52,238        522,517 (8)        246,100 (4)         1186,523           2015        419,440 (8)        52,430        538,576 (8)        271,006 (5)        52,090 (1)        1,281,112           2016        534,289 (8)        65,785        50,213 (8)        251,596 (4)         1,336,113           2017        533,764 (8)        66,781 <td></td> <td></td> <td></td> <td></td> <td></td> <td></td> <td></td>							
2009         510,203 (8)         63,775         523,920 (8)         260,791 (4)         134,823 (2)         1,429,737           2010         .470,009 (8)         58,751         559,788 (8)         .274,411 (4)          1,267,208           2011         .502,529 (8)         62,816         .540,056 (8)         .259,690 (4)          1,302,275           2012         .485,802 (8)         .60,725         .533,900 (8)         .253,799 (4)         .71,548 (1)         1,345,049           2013         .531,653 (8)         .66,457         .567,898 (8)         .254,805 (4)          .1420,813           2014         .417,906 (8)         .52,238         .522,517 (8)         .246,100 (4)          .1,185,523           2015         .419,440 (8)         .52,430         .538,576 (8)         .271,006 (5)         .52,090 (1)         .1,281,112           2016         .534,289 (8)         .66,786         .550,213 (8)         .251,611 (4)          .1,336,113           2017         .533,764 (8)         .66,721         .566,136 (8)         .261,959 (4)          .1,370,852           2018         .534,991 (8)         .66,815         .566,056 (8)         .707,298 (4)          .1,370,8							
2010         .470,009 (8)         .58,751         .559,788 (8)         .237,411 (4)							
2011         .502,529 (8)         .62,816.         .540,056 (8)         .259,690 (4)           .1,302,275           2012         .485,802 (8)         .60,725         .533,900 (8)         .253,799 (4)         .71,548 (1)         .1,345,049           2013         .531,653 (8)         .66,457         .567,898 (8)         .254,805 (4)           .1,420,813           2014         .417,906 (8)         .52,238         .522,517 (8)         .246,100 (4)          .1186,523           2015         .419,440 (8)         .52,430         .538,576 (8)         .271,006 (5)         .52,090 (1)         .1,281,112           2016         .534,289 (8)         .66,786         .550,213 (8)         .251,611 (4)           .1,336,113           2017         .533,764 (8)         .66,721         .566,136 (8)         .251,959 (4)            .1,370,852           2018         .534,804 (8)         .66,851         .566,063 (8)         .270,298 (4)             .1,370,852           2019         .534,804 (8)         .66,850         .535,234 (8)         .264,117 (4)         .144,687 (2)         .1478,842 <tr< td=""><td></td><td></td><td></td><td></td><td></td><td></td><td></td></tr<>							
2012							
2013         531,653 (8)         .66,457         567,898 (8)         .254,805 (4)           .1,420,813           2014         .417,906 (8)         .52,238         .522,517 (8)         .246,100 (4)           .1186,523           2015         .419,440 (8)         .52,430         .538,576 (8)         .271,006 (5)         .52,090 (1)          .1,281,112           2016         .534,289 (8)         .66,786         .550,213 (8)         .251,611 (4)           .1,336,113           2017         .533,764 (8)         .66,721         .566,136 (8)         .261,969 (4)         .136,208 (2)         .1,448,077           2018         .534,491 (8)         .66,810         .566,063 (8)         .270,298 (4)           .1,370,852           2019         .534,804 (8)         .66,850         .535,234 (8)         .264,117 (4)         .144,687 (2)         .1478,842           2020         .0 (8)         .0         .33,633 (8)         .cancelled         .33,633           2021         .533,613 (8)         .66,713         .584,681 (9)         .204,730 (3)         .1,323,024							
2014         417,906 (8)         52,238         522,517 (8)         246,100 (4)         ——         1,186,523           2015         419,440 (8)         52,430         538,576 (8)         271,006 (5)         52,090 (1)         1,281,112           2016         534,289 (8)         66,786         550,213 (8)         251,611 (4)         ——         1,336,113           2017         533,764 (8)         66,721         566,136 (8)         251,559 (4)         136,208 (2)         1,448,077           2018         534,491 (8)         66,811         566,063 (8)         270,298 (4)         ——         1,370,852           2019         534,804 (8)         66,850         535,234 (8)         264,117 (4)         144,687 (2)         1,478,842           2020         0 (8)         0         33,633 (8)         cancelled         33,633           2021         533,613 (8)         66,713         584,681 (9)         204,730 (3)         1,323,024							
2015							
2016         534,289 (8)         .66,786         550,213 (8)         .251,611 (4)          .1,336,113           2017         533,764 (8)         .66,721         .566,136 (8)         .261,959 (4)         .136,208 (2)         .1,448,077           2018         .534,491 (8)         .66,811         .566,063 (8)         .270,298 (4)          .1,370,852           2019         .534,804 (8)         .66,850         .535,234 (8)         .264,117 (4)         .144,687 (2)         .1,478,842           2020         0 (8)         0         .33,633 (8)         .cancelled         .33,633           2021         .533,613 (8)         .66,713         .584,681 (9)         .204,730 (3)         .1,323,024							
2017     533,764 (8)     66,721     566,136 (8)     .261,969 (4)     .136,208 (2)     .1,448,077       2018     534,491 (8)     .66,811     .566,063 (8)     .270,298 (4)      .1,370,852       2019     .534,804 (8)     .66,850     .535,234 (8)     .264,117 (4)     .144,687 (2)     .1,478,842       2020     .0 (8)     .0     .33,633 (8)     .cancelled     .33,633       2021     .533,613 (8)     .66,713     .584,681 (9)     .204,730 (3)     .1,323,024							
2018     534,491 (8)     66,811     566,063 (8)     270,298 (4)     —     1,370,852       2019     534,804 (8)     66,850     535,234 (8)     264,117 (4)     144,687 (2)     1,478,842       2020     0 (8)     0     33,633 (8)     cancelled     33,633       2021     533,613 (8)     66,713     584,681 (9)     204,730 (3)     1,323,024							
2019       .534,804 (8)       .66,850       .535,234 (8)       .264,117 (4)       .144,687 (2)       .1,478,842         2020       .0 (8)       .0       .33,633 (8)       .cancelled       .33,633         2021       .533,613 (8)       .66,713       .584,681 (9)       .204,730 (3)       .1,323,024							
2020     0 (8)     0     33,633 (8)     cancelled     33,633       2021     533,613 (8)     66,713     584,681 (9)     204,730 (3)     1,323,024							
2021							

## ATTENDANCE RECORDS

#### LARGEST CROWDS

#### HOME

#### Regular Season

83,518 vs. Pittsburgh, 9/29/13 (London; Wembley) 67,157 vs. Green Bay, 12/23/19 66,959 vs. Green Bay, 11/21/21

#### Postseason

66 612 vs. New Orleans 1/14/18 64,060 vs. Atlanta, 1/17/99

#### Preseason

66,551 vs. San Francisco, 8/27/17 66,409 vs. Miami, 8/31/17

#### AWAY

#### Regular Season

91,188 at Dallas, 11/10/19 90.608 at Washington, 9/11/06

#### Postseason

103,438 vs. Oakland (Super Bowl XI in Pasadena), 1/9/77

## Preseason

86,082 at Dallas, 8/29/15

#### SMALLEST CROWDS

#### HOME

#### Regular Season

13.911 vs. Green Bay. 10/4/87 (Metrodome) 26,728 vs. LA Rams, 11/25/62

#### Postseason

44,626 vs. St. Louis, 12/21/74

52,090 vs. Seattle, 1/10/16 (TCF Bank Stadium) 57,353 vs. Washington, 1/2/93 (Metrodome)

#### Preseason

27,982 vs. LA Rams, 9/10/61

34,367 vs. San Diego, 8/3/96 (Metrodome)

#### ΔWΔV

#### Regular Season

12,992 at Dallas 9/24/61 14,167 at Atlanta, 12/15/85

## Postseason

22,961 vs. Dallas (at Miami), 1/5/69 54,593 at Washington, 1/15/83

## Preseason

4,954 vs. Dallas (at Sioux Falls), 8/5/61

#### 2020 - COVID LIMITED

#### HOME

## Regular Season

0 vs. Green Bay, 9/13/20 0 vs. Tennessee, 9/27/20

0 vs. Atlanta, 10/18/20

0 vs. Detroit. 11/8/20

0 vs. Dallas, 11/22/20

0 vs. Carolina, 11/29/20

0 vs. Jacksonville, 12/6/20 0 vs. Chicago, 12/20/20

AWAY

## Regular Season

12.102 at Houston, 10/4/20 2,500 at Indianapolis, 9/20/20 0 at Seattle, 10/11/20

0 at Green Bay, 11/1/20

0 at Chicago, 11/16/20 16.031 at Tampa Bay, 12/13/20

3,000 at New Orleans, 12/25/20 O at Detroit 1/3/21



#### COLDEST GAMES (#= PLAYOFFS) LONGEST GAMES

- -6 .....vs. Seattle, 1/20/16# -2 ......vs. Chicago, 12/3/72
- 0 .....vs. Green Bay, 12/10/72 5.....vs. Los Angeles, 11/29/64
- 5 at Cleveland 12/17/89
- 9......vs. Chicago, 12/5/70
- 9......vs. San Francisco, 12/27/70 10 ..... at Green Bay, 12/23/17
- 11.....vs. Cleveland, 1/4/70#
- 11..... at Green Bay, 12/8/02

## WARMEST GAMES

- 93..... at Tampa Bay, 9/14/86 91 ..... at Baltimore, 9/19/65 90 ...... at Los Angeles, 10/3/65
- 89 ..... at Kansas City, 9/9/90 87..... at Miami, 10/2/88

## WARMEST GAMES (HOME)

- 82.....vs. St. Louis. 10/6/63 82.....vs. Chicago, 1/1/67 82.....vs. Atlanta, 9/28/14
- 79.....vs. Denver, 9/11/78

- 4:12 ...... vs. Cincinnati, 11/23/86 4:05 ...... vs. Buffalo, 9/15/02 (OT)
- 4:04 ...... at Tennessee, 12/26/98
- 4:03 ...... vs. Cleveland, 12/17/89 (OT)
- 4:00 ...... vs. New England, 12/20/91 (OT)

#### **FASTEST TOUCHDOWN TO START A GAME**

- ..... at Detroit. 9/30/12- P. Harvin KOR TD 0:12 ...... vs. NY Jets, 12/27/14- G. Hodges INT TD
- 0:13 ...... at Chicago, 9/15/13- C. Patterson KOR TD 0:13 ...... at Jacksonville, 11/23/08- N. Harris FR TD
- 0:13 ...... vs. Green Bay, 10/27/13- C. Patterson KOR TD 0:13 ...... vs. New Orleans, 9/25/05- T. Taylor TD REC.

## FRANCHISE FIRSTS

1st game ... vs. Chicago, 9/17/61 1st win ..... 37-13 vs. Chicago, 9/17/61

1st points.. Mike Mercer 12 FG; vs. Chicago, 9/17/61 1st TD...... Fran Tarkenton to Bob Schnelker 14 pass

.....vs. Chicago, 9/17/61



## **VIKINGS ALL-TIME CAREER LEADERS**

## RUSHING

•	JOHNING						
	Player	Yards	Att.	Avg.	Long	TD	
1.	Peterson, Adrian (2007-16)	11,747	2,418	4.9	82t	97	
2.	Smith, Robert (1993-00)	6,818	1,411	4.8	78t	32	
3.	Foreman, Chuck (1973-79)	5,887	1,533	3.8	51	52	
4.	Brown, Bill (1962-74)	5,757	1,627	3.5	48	52	
5.	Cook, Dalvin (2017-)	4,820	1,018	4.7	75t	39	
6.	Brown, Ted (1979-86)	4,546	1,117	4.1	60	40	
7.	Osborn, Dave (1965-75)	4,320	1,172	3.7	73	29	
8.	Nelson, Darrin (1982-89, '91-92)	4,231	981	4.3	72	18	
9.	Mason, Tommy (1961-66)	3,252	761	4.3	71	28	
10.	Bennett, Michael (2001-05)	3,174	713	4.5	85t	12	

## RECEIVING

L	CLIVING						
	Player	No.	Yards	Avg.	Long	TD	
1.	Carter, Cris (1990-01)	.1,004	12,383	12.3	78t	110	
2.	Moss, Randy (1998-04, '10)	587	9,316	15.9	82t	92	
3.	Jordan, Steve (1982-94)	498	6,307	12.7	68t	28	
4.	Carter, Anthony (1985-93)	478	7,635	16.0	73t	52	
5.	Thielen, Adam (2014-)	464	5,966	12.8	75t	49	
6.	Rudolph, Kyle (2011-20)	453	4,488	9.9	47t	48	
7.	Reed, Jake (1991-99, '01)	413	6,433	15.6	82t	33	
8.	Rashad, Ahmad (1976-82)	400	5,489	13.7	76t	34	
9.	White, Sammy (1976-86)	393	6,400	16.3	69t	50	
0.	Diggs, Stefon (2015-19)	365	4,623	12.7	75t	30	

#### **RUSHING-RECEIVING YARDS**

Player	Rushing	Receiving	Total
1. Peterson, Adrian (2007-16)	11,747	1,945	13,692
2. Carter, Cris (1990-01)	24	12,383	12,407
3. Moss, Randy (1998-04, '10) .	159	9,316	9,475
4. Foreman, Chuck (1973-79)	5,879	3,057	8,936
5. Brown, Bill (1962-74)	5,757	3,177	8,934

## PASSER RATING (MINIMUM 1,500 ATTEMPTS)

Player Att.	Cmp.	Pct.	Yards	TD In	t Lg Rtg
1. Cousins, Kirk 2,127 (2018-)	1,453	68.3	16,387	124 3	6 75t 103.5
<ol> <li>Culpepper, Daunte 2,607 (1999-05)</li> </ol>	1,678	64.4	20,162	135 8	6 82t 91.5
3. Johnson, Brad1,670 (1992-98, 05-06)	1,036	62.0	11,098	65 4	8 82t 82.5
4. Tarkenton, Fran 4,569	2,635	57.7	33,098	239 19	4 89t 80.1

## **PASSING YARDS & TOUCHDOWNS**

Player	YARDS	TD	Att.	Cmp.	Pct.	
1. Tarkenton, Fran.	33,098	239	4,569	2,635	57.7	
(1961-66, 72-78)						
2. Kramer, Tommy	24,775	159	3,648	2,011	55.1	
(1977-89)						
3. Culpepper, Daun	te 20,162	135	2,607	1,678	64.4	
(1999-05)						

## **SCORING**

	Player	TD	2 pt.	PAT	FG	Total
1.	Cox, Fred (1963-77)	–	-	519	282	1,365
2.	Carter, Cris (1990-01)	110	5	-	-	670
3.	Longwell, Ryan (2006-11)	–	-	228	135	633
4.	Peterson, Adrian (2007-16)	. 102	1	-	-	614
5.	Reveiz, Fuad (1990-95)	–	-	199	133	598
6.	Moss, Randy (1998-04, '10)	93	3	-	-	564
7.	Walsh, Blair (2012-16)	–	-	156	133	555
8.	Anderson, Gary (1998-02)	–	-	215	109	542
9.	Brown, Bill (1962-74)	76	-	-	-	456
10.	Foreman, Chuck (1973-79)	75	-	-	-	450

## FIELD GOAL PCT. (MINIMUM 100 MADE)

Player	Att.	Made	Pct.	Long
1. Longwell, Ryan (2006-11)	157	135	86.0	55
2. Anderson, Gary (1998-02)	129	109	84.5	53
3. Walsh, Blair (2012-16)	158	133	84.2	56

## **PUNTING AVERAGE (MINIMUM 250)**

Player No	. Net Avg.	Long	Blk.	
1. Jeff Locke (2013-16) 291	38.8	72	1	
2. Kluwe, Chris (2005-12)62	37.2	70	1	
3. Newsome, Harry (1990-93) 303	35.1	84	2	

## **INTERCEPTIONS**

Player	No.	Yards	Avg.	Long	TD
1. Krause, Paul (1968-79)	53	852	16.1	81	2
2. Bryant, Bobby (1967-80)	51	749	14.7	46t	3
3. Sharockman, Ed (1962-72)	40	804	20.1	47t	3
4. Browner, Joey (1983-91)	37	465	12.6	45	3
5. Wright, Nate (1971-80)	31	272	8.5	44	0
6t. Lee, Carl (1983-93)	29	350	12.1	58t	2
6t. Smith, Harrison (2012-)	29	440	15.2	81t	4
8t. Turner, John (1979-83, 85, 87)	22	227	10.3	36	1
Thomas, Orlando (1995-01)	22	225	10.2	45t	2
10. Winfield, Antoine (2004-12)	21	227	10.8	56	2

#### **SACKS**

Player	No. Yards
1. Eller, Carl (1964-78)13	30.0 1,015
2. Marshall, Jim (1961-79)1	27.0 1,026
3. Randle, John (1990-00)1	14.0 722
4. Page, Alan (1967-78)10	08.0 797
5. Doleman, Chris (1985-93, 99)	96.5 729

## **TACKLES** (DEFENSE ONLY)

Player	Solo	Asst.	Total
1. Studwell, Scott (1977-90)	1,266	662	1,928
2. Blair, Matt (1974-85)	944	460	1,404
3. Siemon, Jeff (1972-82)	1,002	373	1,375
4. Greenway, Chad (2006-16)	885	449	1,334
5. Page, Alan (1967-78)	866	252	1,118

#### **SPECIAL TEAMS TACKLES**

Player	Solo	Asst.	Total
1. Walsh, Cris (1994-02)	114	33	147
2. Morrow, Harold (1996-02)	95	45	140
3. Ashley, Walker Lee (1983-88, 90)	77	43	120
4. Nord, Keith (1979-85)	89	24	113
5. Farwell, Heath (2005-10)	67	46	113

## **PUNT RETURNS** (MINIMUM 50 RETURNS)

Player	No.	Yards	Avg.	Long	TD
1. Sherels, Marcus (2010-19)	. 237	2,480	10.5	86t	5
2. Moore, Mewelde (2004-07)	. 74	768	10.4	71t	2
3. Palmer, David (1994-00)	162	1,610	9.9	74t	2
4. Butler, Bill (1962-64)	55	545	9.9	60t	1
5. Lewis, Leo (1981-91)	. 194	1,812	9.3	78t	1

#### **KICKOFF RETURNS** (MINIMUM 50 RETURNS)

Player	No.	Yards	Avg.	Long	TD
1. Patterson, Cordarrelle (2013-16)	134	4,075	30.4	109t	5
2. Harvin, Percy (2009-12)	114	3,183	27.9	105t	5
3. West, Charlie (1968-73)	78	1,991	25.5	82	0
4. Rhymes, Buster (1985-87)	62	1,558	25.1	88	0
5. Jones, Clinton (1967-72)	89	2,209	24.8	96t	1

### **COMBINED YARDAGE**

			Int.	Punt	Kick	Fum.
Player Total	Rush	Rec.	Ret.	Ret.	Ret.	Ret.
1. Peterson, Adrian14,120 (2007-16)	11,747	1,945	-	-	428	-
2. Carter, Cris12,410 (1990-01)	24	12,383	-	-	-	3
3. Nelson, Darrin10,365 (1982-89, 91-92)	4,231	2,202	-	313	3,619	-
4. Moss, Randy9,670 (1998-04, '10)	159	9,316	-	162	33	-
5. Brown, Bill9,237	5,757	3,177	-	0	303	-

BOLD - Active for Vikings in 2021

# **VIKINGS SINGLE SEASON LEADERS**

RUSHING

Playe									UAL PLI							
		Yard		Att.	Avg.			Player						Made		
	son, Adrian (2012)			348	6.0				n, Gary (1998)						0.00	53
	son, Adrian (2008)			363	4.8				n, Gary (2000)						95.7	49
	, Dalvin (2020)			312	5.0			3. Longwel	II, Ryan (2010)				18	17	94.4	48
	n, Robert (2000)			295	5.1											
	son, Adrian (2015)			327	4.5	80	t 1		IG AVER	AGE						
6. Peter	son, Adrian (2009)	1,38	33	314	4.4	64	t 18	Player			No.	N	et Avg.	Long	Blk.	
	son, Adrian (2007)			238	5.6	73	t 12	1. Colquitt	, Britton (2019)	)	62		42.6	59	0	
	son, Adrian (2010)			283	4.6	80	t 12	<ol><li>Walden,</li></ol>	Bobby (1964).		72		41.8	73	0	
9. Benne	ett, Michael (2002)	1,29	96	255	5.0	85	t !	3. Wile, Ma	att (2018)		72		41.5	70	1	
Ot. Peter	son, Adrian (2013)	1,26	6	279	4.5	78	t 10									
Ot. Smith	1, Robert (1997)	1,26	6	232	5.4	78	t (	INTERC	<b>EPTIONS</b>	5						
								Player				No.	Yards	Avg.	Long	TD
RECEP	TIONS								Paul (1975)				201	20.1	81	0
Playe	r	N	o. '	Yards	Avg.	Lon	g TI	2t. Russell,	Brian (2003)			9	185	20.6	50	0
1. Carte	r, Cris (1995)	12	22	1,371	11.2	60	t 1		Darren (2005)				276	30.7	92t	2
<ol><li>Carter</li></ol>	r, Cris (1994)	12	22	1,256	10.3	65	t :	2t. Thomas	, Orlando (1995	5)		9	108	12.0	45t	1
3. Thield	en, Adam (2018)	1	13	1,373	12.2	6	8 9	5t. Bryant,	Bobby (1969)			8	97	12.1	56	0
4. Moss,	, Randy (2003)	1	11	1,632	14.7	7	2 1	5t. Chavous	, Corey (2003)			8	143	17.9	39	1
5. Jeffer	rson, Justin (2021)	10	18	1,616	15.0	5	6 10	5t. Holt, Iss	iac (1986)			8	54	6.8	27	0
6. Moss,	, Randy (2002)	10	16	1,347	12.7	6	0 :	5t. Lee, Car	l (1988)			8	118	14.8	58t	2
7. Diggs	, Stefon (2018)	10	)2	1,021	10.0	75	t 9	5t. McMillia	in, Audray (199	32)		8	157	19.6	51t	2
8. Carter	r, Cris (2000)	9	96	1,274	13.3	5	3 9									
9. Carter	r, Cris (1996)		96	1,163	12.1	43	t 10	SACKS								
10. Thield	en, Adam (2017)		91	1,276	14.0	65	t 4	Player						No.	١	/ards
								1. Allen, Ja	red (2011)					22.0		150
RECEI	VING YARDS							2. Dolemai	n, Chris (1989).					21.0		196
Playe	ır	Yard	İs	No.	Avg.	Lon	g TI	3t. Millard,	Keith (1989)					18.0		108
1. Moss,	, Randy (2003)	1,63	32	111	14.7	7	2 1	3t. Page, Al	an (1976)					18.0		126
	rson, Justin (2021)			108	15.0	5	6 10	5. Randle,	John (1997)					15.5		108
3. Moss,	, Randy (2000)	1,43	37	77	18.7	78	t 1									
4. Moss	, Randy (1999)	1,4	13	80	17.7			TACKLE	S (DEFENS	E ON	LY)					
5. Jeffer	rson, Justin (2020)	1,40	10	88	15.9	71	t :	Player					Sol	o A	sst.	Total
6. Thield	en, Adam (2018)	1,37	73	113	12.2	6	8 9	1. Studwel	I, Scott (1981).				15	6	74	230
	r, Cris (1995)			122	11.2				Jeff (1978)						59	229
																220
8. Moss,	, Randy (2002)	1,34	17	106	12.7	6	0 :		att (1981)				14	16	74	220
	, Randy (2002) . lake (1996)							3. Blair, Ma	att (1981) I. Scott (1983)							
9. Reed, 10. Moss,	, Randy (2002) , Jake (1996) , Randy (1998) ING-RECEIVING	1,32 1,3	20 13	106 72 69	12.7 18.3 19	82	t :	3. Blair, Ma 4. Studwel 5. Studwel	att (1981) I, Scott (1983) I, Scott (1984) <b>L TEAMS</b>				13	32	74 83 71	215 213
9. Reed, 10. Moss, RUSH Playe	, Jake (1996) , Randy (1998)	1,32 1,3 YARI Rushin	20 13 <b>DS</b> 1 <b>g</b>	72 69	18.3	82 61	t :	3. Blair, Ma 4. Studwel 5. Studwel  SPECIA  Player	I, Scott (1983) I, Scott (1984)	TAC	KLES	·······	13 14	32 12 <b>lo A</b>	83	215
9. Reed, 10. Moss, RUSH Playe 1. Peter	, Jake (1996) , Randy (1998) ING-RECEIVING er	1,32 1,3 YARI Rushir 2,09	20 13 <b>DS</b> 1 <b>g</b>	72 69	18.3 19	82 61	t 1	3. Blair, Ma 4. Studwel 5. Studwel  SPECIA  Player 1. Browner	I, Scott (1983) I, Scott (1984) <b>L TEAMS</b>	TAC	KLES	<u></u>	13 14 Sol	32 12 <b>lo A</b> 23	83 71	215 213 <b>Total</b>
9. Reed, 10. Moss, RUSH Playe 1. Peters 2. Cook,	, Jake (1996) , Randy (1998) ING-RECEIVING er son, Adrian (2012)	YARI Rushir 2,09	20 13 <b>DS</b> 1 <b>g</b> 37	72 69	18.3 19 <b>iving</b> 217	82 61	t 1: t 1: <b>Tota</b> 2,314	3. Blair, Ma 4. Studwel 5. Studwel  SPECIA  Player 1. Browner 2. Allen, N	I, Scott (1983) I, Scott (1984) L TEAMS , Joey (1983)	TAC	KLES	;	13	32 12 <b>lo A</b> 23	83 71 sst. 15	215 213 <b>Total</b> 38 35
9. Reed, 10. Moss, Playe 1. Peters 2. Cook, 3. Peters	, Jake (1996)	YARI Rushin2,091,76	20 13 <b>DS</b> 1 <b>g</b> 37 5 <b>7</b>	72 69	18.3 19 iving 217 361	82 61	Tota 2,314 1,918	3. Blair, Ma 4. Studwel 5. Studwel  SPECIA  Player 1. Browner 2. Allen, N 3. Farwell,	I, Scott (1983) I, Scott (1984) L TEAMS , Joey (1983) ate (1977)	TAC	KLES	5	50l	12 10 A 23 24	83 71 sst. 15 11	215 213 <b>Total</b> 38 35 32
9. Reed, 10. Moss, Playe 1. Peters 2. Cook, 3. Peters 4. Smith	Jake (1996)	YARI VARI Rushir 2,09 1,58 1,76	20 13 <b>DS</b> 18 97 57 50 21	72 69	18.3 19 <b>iving</b> 217 <b>361</b> 125	82 61	Tota 2,314 1,885	3. Blair, Ma 4. Studwel 5. Studwel  SPECIA  Player 1. Browner 2. Allen, N 3. Farwell, 4. Morrow,	I, Scott (1983) I, Scott (1984)  L TEAMS  ; Joey (1983) ate (1977) Heath (2007).	TAC	KLES	5	1314 Sol22	32 32 30 31 31 32 31 31 31 31 31 31 31 31 31 31 31 31 31	83 71 <b>sst.</b> 15 11 13	215 213 <b>Total</b> 38 35 32 32
9. Reed, 10. Moss, Playe 1. Peters 2. Cook, 3. Peters 4. Smith	Jake (1996)	YARI VARI Rushir 2,09 1,58 1,76	20 13 <b>DS</b> 18 97 57 50 21	72 69	18.3 19 <b>iving</b> 217 <b>361</b> 125 348	82 61	Tota 2,314 1,918 1,869	3. Blair, Ma 4. Studwel 5. Studwel Player 1. Browner 2. Allen, N 3. Farwell, 4. Morrow, 5t. Dillon, T	I, Scott (1983) I, Scott (1984)  L TEAMS  , Joey (1983) ate (1977) Heath (2007). Harold (1997).	TAC	KLES	5	Sol 2 2 2 2 2 2 2 2 2 2 2 2 2 2 2 2 2 2 2	32 42 10 A 23 24 19 22 23	83 71 15 11 13 10	215 213 <b>Total</b> 38
9. Reed, 10. Moss, Playe 1. Peters 2. Cook, 3. Peters 4. Smith 5. Peters	Jake (1996)	YARI VARI Rushir 2,09 1,58 1,76	20 13 <b>DS</b> 18 97 57 50 21	72 69	18.3 19 <b>iving</b> 217 <b>361</b> 125 348	82 61	Tota 2,314 1,918 1,869	3. Blair, Ma 4. Studwel 5. Studwel Player 1. Browner 2. Allen, N 3. Farwell, 4. Morrow, 5t. Dillon, T 5t. Griffith,	I, Scott (1983) I, Scott (1984) L TEAMS I, Joey (1983) Idea (1977) Idea (1977) Idea (1997) Idea (1998)	TAC	CKLES	<b>i</b>	Sol 2 2 2 2 2 2 2 2 2 2 2 2 2 2 2 2 2 2 2	32 142 142 142 143 144 149 142 144 149 142 143 144 144 144 144 144 144 144 144 144	83 71 15 11 13 10 6	215 213 <b>Total</b> 38 35 32 32 32 29
9. Reed, 10. Moss, Playe 1. Peters 2. Cook, 3. Peters 4. Smith 5. Peters	ING-RECEIVING er son, Adrian (2012) Dalvin (2020) Son, Adrian (2008) N, Robert (2000) Son, Adrian (2009) Son, Adrian (2009) Son, Adrian (2009) ER RATING	YARI VARI Rushir 2,09 1,59 1,76 1,38	20 13 <b>DS</b> 18 37 57 50 21	72 69	18.3 19 iving 217 361 125 348 438	82	Tota 2,314 1,918 1,869 1,819	3. Blair, Ma 4. Studwel 5. Studwel Player 1. Browner 2. Allen, N 3. Farwell, 4. Morrow, 5t. Dillon, T 5t. Griffith,	I, Scott (1983) I, Scott (1984) L TEAMS , Joey (1983) ate (1977) Heath (2007). Harold (1997). erry (1963) Robert (1995)	TAC	CKLES	<b>i</b>	Sol 2 2 2 2 2 2 2 2 2 2 2 2 2 2 2 2 2 2 2	32 142 142 142 143 144 149 142 144 149 142 143 144 144 144 144 144 144 144 144 144	83 71 15 11 13 10 6	215 213 <b>Total</b> 38 35 32 32 29 29
9. Reed, 10. Moss, RUSHI Playe 1. Peters 2. Cook, 3. Peters 4. Smith 5. Peters PASSI Playe	ING-RECEIVING er son, Adrian (2012) Dalvin (2020) Son, Adrian (2008) N, Robert (2000) Son, Adrian (2009) Son, Adrian (2009) Son, Adrian (2009) ER RATING	YARI Rushir2,091,761,581,78	20 13 <b>DS</b> 18 97 57 60 21 33	72 69 <b>Rece</b>	18.3 19 iving 217 361 125 348 438	82 61	Tota 2,314 1,918 1,869 1,819	3. Blair, Ma 4. Studwel 5. Studwel Player 1. Browner 2. Allen, N 3. Farwell, 4. Morrow, 5t. Dillon, T 5t. Griffith, 5t. Nelson,	I, Scott (1983) I, Scott (1984) L TEAMS , Joey (1983) ate (1977) Heath (2007). Harold (1997). erry (1963) Robert (1995)	TAC	CKLES	<b>.</b>	Sol 2 2 2 2 2 2 2 2 2 2 2 2 2 2 2 2 2 2 2	32 12 12 23 24 19 22 23 21	83 71 15 11 13 10 6 8 11	215 213 <b>Total</b> 38 35 32 32 29 29
9. Reed, 10. Moss, Playe 1. Peters 2. Cook, 3. Peters 4. Smith 5. Peters PASSI Playe 1. Culpe	Jake (1996) Randy (1998)	YARI Rushir2,091,761,581,581,58	20 13 DS 18 27 57 50 21 33	72 69 Rece	18.3 19 iving 217 361 125 348 438	82 61 Int L 11 82	Tota 2,314 1,910 1,869 1,869	3. Blair, Ma 4. Studwel 5. Studwel Player 1. Browner 2. Allen, N 3. Farwell, 4. Morrow, 5t. Dillon, T 5t. Griffith, 5t. Nelson,	I, Scott (1983) I, Scott (1984)  L TEAMS  Joey (1983)  ate (1977)  Heath (2007)  Harold (1997)  erry (1963)  Robert (1995)  Jim (2000)	TAC	IIMUM :	<b>.</b>	Sol 2 2 2 2 2 2 2 2 2 2 2 2 2 2 2 2 2 2 2	32 12 12 23 24 19 22 23 21	83 71 15 11 13 10 6 8 11	215 213 <b>Total</b> 38 35 32 29 29 29
9. Reed, 10. Moss, Playe 1. Peters 2. Cook, 3. Peters 4. Smith 5. Peters PASSI Playe 1. Culpe 2. Cousin	Jake (1996)	YARI Rushin 2,05 1,5 1,5 1,5 1,3 Cmp. 379 307	200 113 205 217 57 60 221 333 269.2 69.2	72 69 <b>Rece</b> <b>Yards</b> 4,717	18.3 19 iving 217 361 125 348 438 TD I 39 26	82 61 11 82 6 6	Tota 2,314 1,918 1,869 1,819 g Rt t 110.	3. Blair, Ma 4. Studwel 5. Studwel Player 1. Browner 2. Allen, N 3. Farwell, 4. Morrow, 5t. Dillon, T 5t. Griffith, 5t. Nelson, PUNT R Player	I, Scott (1983) I, Scott (1984)  L TEAMS  Joey (1983)  ate (1977)  Heath (2007)  Harold (1997)  erry (1963)  Robert (1995)  Jim (2000)	TA(	IIMUM :	20 R	Sol 2 2 2 2 2 2 2 2 2 2 2 2 2 2 2 2 2 2 2	32 12 12 23 24 19 22 23 21 18	83 71 15 11 13 10 6 8 11	215 213 <b>Total</b> 38 35 32 29 29 29 29
9. Reed, 10. Moss, RUSH Playe 1. Peter: 2. Cook, 3. Peter: 5. Peter: PASSI Playe 1. Culpe; 2. Cousi 3. Favre,	Jake (1996)	YARI Rushin 2,05 1,5 1,5 1,5 1,38 Cmp. 379 307 363	20 13 DS PS 57 60 21 33 Pct. 69.2 69.1 68.4	72 69 Rece Yards 4,717 3,603	18.3 19 iving 217 361 125 348 438 TD I 39 26 33	82 61 11 82 6 6 7 6	Tota 2,314 1,916 1,869 1,819 g Rt 110. 6 107.	3. Blair, Ma 4. Studwel 5. Studwel Player 1. Browner 2. Allen, N 3. Farwell, 4. Morrow, 5t. Dillon, T 5t. Nelson, PUNT R Player 1. Sherels,	I, Scott (1983) I, Scott (1984) L TEAMS , Joey (1983) Heath (2007) Herold (1997) erry (1963) Robert (1995) Jim (2000) ETURNS	TA(	IIMUM :	20 R No.	Sol 2 2 2 2 2 2 2 2 2 2 2 2 2 2 2 2 2 2 2	32 42 32 24 19 22 23 21 18 <b>IS/16</b>	83 71 15 11 13 10 6 8 11	215 213 Total 38 35 32 29 29 29 29 29
9. Reed, 10. Moss, RUSH Playe 1. Peter: 2. Cook, 3. Peter: 5. Peter: PASSI Playe 1. Culpe; 2. Cousi 3. Favre,	Jake (1996) Randy (1998)  ING-RECEIVING  er son, Adrian (2012) Dalvin (2020) son, Adrian (2008) , Robert (2000) son, Adrian (2009)  ER RATING  er Att. pper, Daunte (2004) 548 Brett (2019) 549 Brett (2019) 549	YARI Rushin 2,05 1,5 1,5 1,5 1,38 Cmp. 379 307 363	20 13 DS PS 57 60 21 33 Pct. 69.2 69.1 68.4	72 69 <b>Rece</b> <b>Yards</b> 4,717 <b>3,603</b> 4,202	18.3 19 iving 217 361 125 348 438 TD I 39 26 33	82 61 11 82 6 6 7 6	Tota 2,314 1,916 1,869 1,819 g Rt tt 110.6 107.3 3 107.	3. Blair, Ma 4. Studwel 5. Studwel Flayer 1. Browner 2. Allen, N 3. Farwell, 4. Morrow, 5t. Dillon, T 5t. Griffith, 5t. Nelson, PUNT R Player 1. Sherels, 2. Sherels,	I, Scott (1983) I, Scott (1984) L TEAMS  Joey (1983) Heath (2007) Harold (1997) Herold (1997) Horold (1995) Jim (2000)  ETURNS  Marcus (2013)	TA(	IIMUM	20 R No. 22 21	Sol222	32 32 32 32 32 32 32 32 32 31 31 31 31 31 31 31 31 31 31 31 31 31	83 71 15 11 13 10 6 8 11 <b>GAME</b> Long 86t 79t	215 213 Total 38 35 32 29 29 29 29 29
9. Reed, 10. Moss, Playe 1. Peters 2. Cook, 3. Peters 4. Smith 5. Peters PASSI Playe 1. Culpep 2. Cousin 3. Favre, 4. Cunnin	Jake (1996) Randy (1998)  ING-RECEIVING  er son, Adrian (2012) Dalvin (2020) son, Adrian (2008) , Robert (2000) son, Adrian (2009)  ER RATING  er Att. pper, Daunte (2004) 548 Brett (2019) 549 Brett (2019) 549	YARI Rushin 2,05 1,5 1,5 1,5 1,38 Cmp. 379 307 363	20 13 DS PS 57 60 21 33 Pct. 69.2 69.1 68.4	72 69 <b>Rece</b> <b>Yards</b> 4,717 <b>3,603</b> 4,202	18.3 19 iving 217 361 125 348 438 TD I 39 26 33	82 61 11 82 6 6 7 6	Tota 2,314 1,916 1,869 1,819 g Rt tt 110.6 107.3 3 107.	3. Blair, Ma 4. Studwel 5. Studwel 5. Studwel 7. Browner 1. Browner 2. Allen, N 3. Farawell, 4. Morrow, 5t. Dillon, T 5t. Griffith, 5t. Nelson, PUNT R Player 1. Sherels, 2. Sherels, 3. Palmer,	I, Scott (1983) I, Scott (1984) L TEAMS L TEAMS I, Joey (1983) IIII (1984) Heath (2007) Harold (1997) Harold (1997) Horold (1995) Him (2000) ETURNS Marcus (2013) Marcus (2016)	TAC	IIMUM	20 R No. 22 21	Sol22	32 32 32 32 32 32 32 32 31 31 31 31 31 31 31 31 31 31 31 31 31	83 71 15 11 13 10 6 8 11 <b>GAME</b> Long 86t 79t	215 213 Total 38 35 32 29 29 29 29 1 1 2
9. Reed, 10. Moss, Playe 1. Peters 2. Cook, 3. Peters 4. Smith 5. Peters PASSI Playe 1. Culpep 2. Cousin 3. Favre, 4. Cunnin	Jake (1996)   Randy (1998)   Randy (1998)   Randy (1998)   Randy (1998)   Randy (1998)   Dalvin (2012)   Son, Adrian (2008)   Robert (2000)   Son, Adrian (2009)   RATING   Per RATIN	YARI Rushin 2,05 1,5 1,5 1,5 1,38 Cmp. 379 307 363	Pct. 69.2 69.1 68.4 60.9	72 69 <b>Rece</b> <b>Yards</b> 4,717 <b>3,603</b> 4,202 3,704	18.3 19 iving 217 361 125 348 438 TD I 39 26 33	82 61 11 82 6 6 6 7 6 6 10 67	Tota 2,314 1,918 1,869 1,819 g Rt tt 110. 6 107. 3 107. tt 106.	3. Blair, Ma 4. Studwel 5. Studwel 5. Studwel Player 1. Browner 2. Allen, N 3. Farwell, 4. Morrow, 5t. Dillon, T 5t. Griffith, 5t. Nelson, PUNT R Player 1. Sherels, 2. Sherels, 3. Palmer, 4. Palmer, 4. Palmer, 4. Palmer,	I, Scott (1983) I, Scott (1984) L TEAMS L TEAMS ., Joey (1983) ate (1977) Heath (2007). Harold (1997). Robert (1995) Jim (2000) ETURNS  Marcus (2013) Marcus (2016) David (1995).	TAC	IIMUM	20 R No. 22 21 26	Sol	Io A 23 24 19 22 23 21 18 IS/16 Avg. 15.2 13.9 13.2	83 71 15 11 13 10 6 8 11 <b>Eang</b> 86t 79t 74t 57	215 213 Total 38 35 32 29 29 29 29 11 2 1 0
9. Reed, 10. Moss, RUSHI Playe 1. Peters 2. Cook, 3. Peters 4. Smith 5. Peters PASSI Playe 1. Culpe; 2. Cousi 3. Favre, 4. Cunnii	Jake (1996)   Randy (1998)   Randy (1998)   Randy (1998)   Randy (1998)   Randy (1998)   Dalvin (2012)   Son, Adrian (2008)   Robert (2000)   Son, Adrian (2009)   RATING   Per RATIN		Pct. 69.2 69.1 68.4 60.9	72 69 <b>Rece</b> <b>Yards</b> 4,717 <b>3,603</b> 4,202 3,704	18.3 19  iving 217 361 125 348 438  TD I 39 26 33 34	82 61 61 11 82 6 6 6 7 6 6 10 67	Tota 2,314 1,918 1,869 1,819 g Rt tt 110. 6 107. 3 107. tt 106.	3. Blair, Ma 4. Studwel 5. Studwel 5. Studwel 6. Studwel Player 1. Browner 2. Allen, N 3. Faravell, 4. Morrow, 5t. Dillon, T 5t. Griffith, 5t. Nelson, PUNT R Player 1. Sherels, 2. Sherels, 3. Palmer, 4. Palmer, 5. Lewis, L	I, Scott (1983) I, Scott (1984) L TEAMS L TEAMS ., Joey (1983) tate (1977) Heath (2007). Harold (1997). Robert (1995) Jim (2000) ETURNS Marcus (2013) Marcus (2016) David (1995) David (1997) eo (1987)	TAC	IIMUM	20 R No. 22 21 26 34	Soi 2 2 2 2 2 2 2 2 2 2 2 2 2 2 2 2 2 2 2	322 122 1323 144 199 222 233 211 188 15,26 13,93 13,2 13,1 12,5	83 71 15 11 13 10 6 8 11 <b>EAME</b> 86t 79t 74t 57 78t	215 213 38 35 32 29 29 29 29 1 2 1 2
9. Reed, 10. Moss, RUSHI Playe 1. Peters 2. Cook, 3. Peters 4. Smith 5. Peters Playe 1. Culpej 2. Cousis 3. Favre, 4. Cunnin PASSI Playe 1. Culpej 1.	Jake (1996)		20 13 DS 18 37 57 50 60 21 83 69.2 69.1 68.4 60.9	72 69 <b>Rece</b> <b>Yards</b> 4,717 <b>3,603</b> 4,202 3,704	18.3 19 217 361 125 348 438 TD I 39 26 33 34 TD I 39	82866666666666666666666666666666666666	Tota 2,314 1,918 1,869 1,819 Rt 1106.	3. Blair, Ma 4. Studwel 5. Studwel 5. Studwel 6. Studwel Player 1. Browner 2. Allen, N 3. Faravell, 4. Morrow, 5t. Dillon, T 5t. Griffith, 5t. Nelson, PUNT R Player 1. Sherels, 2. Sherels, 3. Palmer, 4. Palmer, 5. Lewis, L	I, Scott (1983) I, Scott (1984) I, Scott (1984) L TEAMS I, Joey (1983) I, Joey (1983) I, Joey (1983) I, Joey (1987) I, Joey (1987) I, Joey (1987) I, Joey (1987) I, Joey (1988) Joey (1988	TAC	IIMUM	20 R No. 22 21 26 34	Soi 2 2 2 2 2 2 2 2 2 2 2 2 2 2 2 2 2 2 2	322 122 1323 144 199 222 233 211 188 15,26 13,93 13,2 13,1 12,5	83 71 15 11 13 10 6 8 11 <b>EAME</b> 86t 79t 74t 57 78t	215 213  Total 38 35 32 29 29 29 11 2 2 11 1 0 0 1 1
9. Reed, 10. Moss, RUSHI Playe 1. Peters 2. Cook, 3. Peters 4. Smith 5. Peters 2. Cousin 3. Favre, 4. Cunnis Playe 1. Culpeg 2. Cousin 1. Culpeg 2. Cousin 2. Culpeg 2	Jake (1996)   Randy (1998)     Randy (1998)     Randy (1998)     ING-RECEIVING     Part		20 13 DS 18 37 57 50 69.2 69.1 68.4 60.9	72 69 <b>Rece</b> <b>Yards</b> 4,717 <b>3,603</b> 4,202 3,704 <b>Pct.</b> 69.2	18.3 19  iving 217 361 125 348 438  TD I 39 26 33 34  TD I 39 30	82666666666666666666666666666666666666	Tota 2,314 1,910 1,889 1,819 1,819 1,819 1,810 1	3. Blair, Ma 4. Studwel 5. Studwel 5. Studwel 6. Studwel Player 1. Browner 2. Allen, N 3. Faravell, 4. Morrow, 5t. Dillon, T 5t. Griffith, 5t. Nelson, PUNT R Player 1. Sherels, 2. Sherels, 3. Palmer, 4. Palmer, 5. Lewis, L	I, Scott (1983) I, Scott (1984) L TEAMS L TEAMS ., Joey (1983) tate (1977) Heath (2007). Harold (1997). Robert (1995) Jim (2000) ETURNS Marcus (2013) Marcus (2016) David (1995) David (1997) eo (1987)	TAC	IIMUM	20 R No. 22 21 26 34	Soi 2 2 2 2 2 2 2 2 2 2 2 2 2 2 2 2 2 2 2	32	83 71 15 11 13 10 6 8 11 <b>EAME</b> 86t 79t 74t 57 78t	215 213 38 35 32 29 29 29 29 1 1 2 1 0 1
9. Reed, 10. Moss, RUSHI Playe 1. Peters 2. Cook, 3. Peters 4. Smith 5. Peters 1. Culpej 2. Cousin 3. Favre, 4. Cunnin PASSI Playe 1. Culpej 2. Cousin 3. Cousin 4. Playe 4. Cunnin 3. Cousin 3. Cousin 3. Cousin 3. Cousin 3. Cousin 4. Pass 4. Cunnin 4. Culpej 2. Cousin 3. Cousin 3. Cousin 3. Cousin 4. Culpej 2. Culpej 2. Cousin 3. Cousin 3. Cousin 3. Cousin 3. Cousin 3. Culpej 2. Culpej 3. Culpej 2. Culpej 2. Culpej 3. Culpe	Jake (1996) Randy (1998) ING-RECEIVING er son, Adrian (2012) Dalvin (2020) son, Adrian (2008) , Robert (2000) son, Adrian (2009) ER RATING er Att. pper, Daunte (2004) 548 Brett (2009) 531 ngham, Randall (1998) 425 ING YARDS er Yards pper, Daunte (2004) 4,717 ns, Kirk (2018)		20 13 DS 18 18 18 18 18 18 18 18 18 18 18 18 18	72 69 <b>Rece</b> <b>Yards</b> 4,717 <b>3,603</b> 4,202 3,704 <b>Pct.</b> 69.2 <b>70.1</b>	18.3 19 iving 217 361 125 348 438 TD I 39 26 33 34 TD I 39 30 35	82 61 61 11 82 6 6 6 7 6 7 6 10 67 11 82 10 75 13 71	Tota 2,314 1,910 1,889 1,819 1	3. Blair, Ma 4. Studwel 5. Studwel 7. Studwel Player 1. Browner 2. Allen, N 3. Farwell, 4. Morrow, 5t. Dillon, T 5t. Griffith, 5t. Nelson, PUNT R Player 1. Sherels, 2. Sherels, 3. Palmer, 4. Palmer, 5. Lewis, L KICKOF Player	I, Scott (1983) I, Scott (1984) L TEAMS L TEAMS ., Joey (1983) tate (1977) Heath (2007). Harold (1997). Robert (1995) Jim (2000) ETURNS Marcus (2013) Marcus (2016) David (1995) David (1997) eo (1987)	( (MIN	IIIMUM :	20 R No2221263422 No.	Soil 2 2 2 2 2 2 2 2 2 2 2 2 2 2 2 2 2 2 2	32	83 71 15 11 13 10 6 8 11 <b>GAME</b> Long 86t 79t 74t 57 78t	215 213 38 35 32 29 29 29 1 1 2 1 0 1
9. Reed, 10. Moss, RUSHI Playe 1. Peters 2. Cook, 3. Peters 4. Smith 5. Peters 1. Culpej 2. Cousin 3. Favre, 4. Cunnin PASSI Playe 1. Culpej 2. Cousin 3. Cousin 4. Cunnin 4. Cu	Jake (1996)		Pct. 69.2 69.1 68.4 60.9 379 425 349	72 69 <b>Rece</b> <b>Yards</b> 4,717 <b>3,603</b> 4,202 3,704 <b>Pct.</b> 69.2 70.1 67.6	18.3 19 iving 217 361 125 348 438 TD I 39 26 33 34 TD I 39 30 35	82 61 61 11 82 6 6 6 7 6 7 6 10 67 11 82 10 75 13 71	Tota 2,314 1,916 1,889 1,819 8 Rt 1106. 6 107. 3 107. 1 106.	3. Blair, Ma 4. Studwel 5. Studwel 5. Studwel 6. Studwel 7. Browner 1. Browner 2. Allen, N 3. Farawell, 4. Morrow, 5t. Dillon, T 5t. Griffith, 5t. Nelson, PUNT R Player 1. Sherels, 3. Palmer, 4. Palmer, 5. Lewis, L KICKOF Player 1. Patterso 1. Patterso 1. Patterso 1. Patterso 1. Patterso	I, Scott (1983) I, Scott (1984) I, Scott (1984) L TEAMS I, Joey (1983) Idea (1977) Idea (1977) Idea (1977) Idea (1977) Idea (1977) Idea (1977) Idea (1978) Idea (1	( (MIN ( (2013).	IIIMUM	20 R No22 21 26 34 22 No 43	Sol	32	83 71 15 11 13 10 6 8 11 <b>GAME</b> Long 86t 79t 74t 57 78t	215 213  Total 38 35 32 29 29 29 11 2 2 11 0 0 1 1 1 1 1 1 1 1 1 1 1 1 1
9. Reed, 10. Moss, RUSH Playe Playe 1. Peters 2. Cook, 3. Peters Playe Playe 1. Culpepe PASSI Playe 1. Culpepe 1. Culpepe 1. Culpepe 1. Culpe 1. Cu	Jake (1996)		Pct. 69.2 69.1 68.4 60.9 379 425 349	72 69 <b>Rece</b> <b>Yards</b> 4,717 <b>3,603</b> 4,202 3,704 <b>Pct.</b> 69.2 70.1 67.6	18.3 19 iving 217 361 125 348 438 TD I 39 26 33 34 TD I 39 30 35	82 61 61 11 82 6 6 6 7 6 7 6 10 67 11 82 10 75 13 71	Tota 2,314 1,916 1,889 1,819 8 Rt 1106. 6 107. 3 107. 1 106.	3. Blair, Ma 4. Studwel 5. Studwel 5. Studwel 7. Brayer 1. Browner 2. Allen, N 3. Farwell, 4. Morrow, 5t. Dillon, T 5t. Griffith, 5t. Nelson, PUNT R Player 1. Sherels, 2. Sherels, 3. Palmer, 4. Palmer, 5. Lewis, L KICKOF Player 1. Pattersc 2. Pattersc	I, Scott (1983) I, Scott (1984) L TEAMS I, Joey (1983) I Jeey (1983) Heath (2007) Heath (2007) Heath (2007) Hery (1963) Robert (1995) Jim (2000) ETURNS  Marcus (2013) Marcus (2016) David (1995) David (1997) De (1987) FRETUR  FRETUR In, Cordarrelle	i TAU	IIIMUM	20 R No2221263422 No4332	Sol	32   10	83 71 15 11 13 10 6 8 11 11 GAME Long 86t 79t 74t 57 78t Long 109t 101t	215 213  Total 38 35 32 29 29 29 TD 1 2 1 0 1 1 MES TD 2 2 2 2 2
9. Reed, 10. Moss, RUSH Playe Playe 1. Peters 2. Cook, 3. Peters Playe Playe 1. Culpeper PASSE Playe 4. Cunnin PASSE Playe 1. Culpeper 2. Coush 1. Culpe 1.	Jake (1996)   Randy (1998)     Randy (1998)     Randy (1998)     Randy (1998)     ING-RECEIVING     Part (2002)     Son, Adrian (2008)     Robert (2000)     Son, Adrian (2009)     ER RATING     Per Att.     Per Att		Pct. 69.2 69.1 68.4 60.9 379 425 349 371	72 69 <b>Rece</b> <b>Yards</b> 4,717 <b>3,603</b> 4,202 3,704 <b>Pct.</b> 69.2 70.1 67.6	18.3 19  iving 217 361 125 348 438  TD I 39 26 33 34  TD I 89 30 35 18	82 61 61 11 82 6 6 6 6 10 67 11 82 10 75 13 71 19 65	Tota 2,314 1,916 1,889 1,819 8 Rt 1106. 6 107. 3 107. 1 106.	3. Blair, Ma 4. Studwel 5. Studwel 5. Studwel Player 1. Browner 2. Allen, N 3. Farwell, 4. Morrow, 5t. Dillon, T 5t. Griffith, 5t. Nelson, PUNT R Player 1. Sherels, 3. Palmer, 4. Palmer, 5. Lewis, L KICKOF Player 1. Pattersc 2. Pattersc 3. Pattersc 3. Pattersc 3. Pattersc 3. Pattersc	I, Scott (1983) I, Scott (1984) I, Scott (1984) L TEAMS I, Joey (1983) Joey (1983) Joey (1983) Heath (2007) Heath (2007) Heath (2007) Heath (2007) Robert (1995) Jim (2000) Marcus (2013) Marcus (2016) David (1995) Joavid (1995) Joavid (1997) FRETUR In, Cordarrelle In, Co	(2013), (2016).	IIIMUM :	20 R No. 22 21 24 22 25 No. 43 32 25	Sol	100 A 101 A 102 A 103 A 104 A 109 A	83 71  ssst. 15 11 13 10 6 8 11 11  GAME Long 86t 79t 74t 57 78t  Long 109t 101t 104t	215 213  Total 38 35 32 29 29 29 11 2 2 11 1
9. Reed, 10. Moss, RUSH Players 1. Cook, 3. Peters PASSI Players 1. Culpe PASSI Players PASSI Players 1. Culpe PASSI	Jake (1996)   , , , , , , , , , , , , , , , , , ,	XYARI Rushir	Pct. 69.2 69.1 68.4 60.9 371 mp. 379 379 379	72 69 <b>Rece Yards</b> 4,717 3,603 4,202 3,704 <b>Pct.</b> 69.2 70.1 67.6 61.7	18.3 19 217 361 125 348 438 438 TD I I I I I I I I I I I I I I I I I I	82 61 61 11 82 6 6 6 7 6 10 67 11 82 11 82 11 82 11 82 11 82 11 82 11 9 65 11 11 82	Tota 2,314 1,916 1,889 1,819 8 Rt 1106 107. 3 107. t 106. tt 199. tt 79. tt Rt	3. Blair, Ma 4. Studwel 5. Studwel 5. Studwel 6. Studwel 7. Browner 1. Browner 2. Allen, N. 3. Faravell, 4. Morrow, 5t. Dillon, T. 5t. Griffith, 5t. Nelson, PUNT R Player 1. Sherels, 2. Sherels, 3. Palmer, 4. Palmer, 5. Lewis, L KICKOF Player 1. Pattersc 2. Pattersc 3. Paltersc 4. Allison,	I, Scott (1983) I, Scott (1984) I, Scott (1984) L TEAMS I, Joey (1983) Heath (2007). Heath (2007). Heath (2007). Robert (1995). Ilim (2000) ETURNS  Marcus (2013) Marcus (2016) David (1995) David (1997) FRETUR In, Cordarrelle In, Cordarrelle Aundrae (2007).	(MIN (2013). (2015). (2016). (7).	IIIMUM	20 R No2224252934322520	Sol	32 142 142 142 143 144 145 145 145 145 145 145 145 145 145	83 71 15 11 13 10 6 8 8 11 <b>CAME</b> Long 86t 79t 74t 57 78t <b>CAME</b> 109t 101t 104t 104t	215 213 Total 38 35 32 29 29 29 29 11 0 1 1 MES TD 2 2 2
9. Reed, 10. Moss, RUSH Player 1. Peters Player 1. Peters Player 1. Peters Player 1. Peters Player 1. Culpep PASSI Player 1. Culpep PASSI Player 1. Culpep 1	Jake (1996) Randy (1998) Randy (1998) ING-RECEIVING er son, Adrian (2012) Dalvin (2020) son, Adrian (2008) N, Robert (2000) son, Adrian (2009) ER RATING er Att. pper, Daunte (2004) S48 Brett (2009) S48 Brett (2019) 424 Brett (2019) 449 Brett (2009) S93 ING YARDS er Yards pper, Daunte (2004) 4,715 ING YARDS er Yards		Pct. 69.2 69.1 68.4 60.9 371 mp. 379 379 379	72 69 <b>Rece</b> <b>Yards</b> 4,717 3,603 4,202 3,704 <b>Pct.</b> 69.2 <b>70.1</b> 67.6 61.7	18.3 19  iving 217 361 125 348 438  TD I 39 26 33 34  TD I 39 30 35 18	82 61 61 61 61 61 61 61 61 61 61 61 61 61	Tota 2,314 1,916 1,885 1,885 1,815 105. 105. 105. 105. 105. 105. 105. 10	3. Blair, Ma 4. Studwel 5. Studwel 5. Studwel 6. Studwel 7. Browner 1. Browner 2. Allen, N. 3. Faravell, 4. Morrow, 5t. Dillon, T. 5t. Griffith, 5t. Nelson, PUNT R Player 1. Sherels, 2. Sherels, 3. Palmer, 4. Palmer, 5. Lewis, L KICKOF Player 1. Pattersc 2. Pattersc 3. Paltersc 4. Allison,	I, Scott (1983) I, Scott (1984) I, Scott (1984) L TEAMS I, Joey (1983) Joey (1983) Joey (1983) Heath (2007) Heath (2007) Heath (2007) Heath (2007) Robert (1995) Jim (2000) Marcus (2013) Marcus (2016) David (1995) Joavid (1995) Joavid (1997) FRETUR In, Cordarrelle In, Co	(MIN (2013). (2015). (2016). (7).	IIIMUM	20 R No2224252934322520	Sol	lo A	83 71 15 11 13 10 6 8 8 11 <b>CAME</b> Long 86t 79t 74t 57 78t <b>CAME</b> 109t 101t 104t 104t	215 213 Total 38 35 32 29 29 29 29 11 0 1 1 MES TD 2 2 2
9. Reed, 10. Moss, RUSH Players 10. Moss, 10. Moss, 10. Moss, 10. Peters 2. Cook, 3. Peters 1. Culpeps 1. Culp	Jake (1996)		Pct. 69.2 69.1 68.4 60.9 379 371 mp. 379	72 69 <b>Yards</b> 4,717 <b>3,603</b> 3,704 <b>Pct.</b> 69.2 70.1 67.6 61.7	18.3 19  217 361 125 348 438  TD I 39 26 33 34  TD I 39 30 35 18	82 61 61 11 82 6 6 6 7 6 6 7 10 6 7 11 8 2 10 7 9 13 7 1 19 6 5 1 1 19 6 5 1 1 1 1 1 1 1 1 1 1 1 1 1 1 1 1 1 1	Tota 2,314 1,914 1,881 1,885 1,815 1	3. Blair, Ma 4. Studwel 5. Studwel 5. Studwel Player 1. Browner 2. Allen, N 3. Farwell, 4. Morrow, 5t. Dillon, T 5t. Griffith, 5t. Nelson, PUNT R Player 1. Sherels, 3. Palmer, 5. Lewis, L KICKOF Player 1. Pattersc 2. Pattersc 3. Pattersc 4. Allison, 5. Harvin, 5. Harvin,	I, Scott (1983) I, Scott (1984) I, Scott (1984) L TEAMS I, Joey (1983) Joey (1983) Joey (1983) Joey (1997) Joey (1995) Joey (1997) Joey (1987) Joey (1988) Joey (1	(2013). (2015). (2016). (2017)	IIIMUM	20 R No2224252934322520	Sol	32 142 142 142 143 144 145 145 145 145 145 145 145 145 145	83 71 15 11 13 10 6 8 8 11 <b>CAME</b> Long 86t 79t 74t 57 78t <b>CAME</b> 109t 101t 104t 104t	215 213 Total 38 35 32 29 29 29 29 11 0 1 1 MES TD 2 2 2
9. Reed, 10. Moss, RUSH Player 1. Peters 2. Cook, 3. Peter 2. Cook, 3. Peters PASSE Player 1. Culpe, 2. Cook, 4. Smith Player 2. Cook, 5. Faver 2. Cook, 6. Faver 4. Cunnin PASSI Player 4. Culpe, 1. Culpe, 1	Jake (1996)   Randy (1998)   Randy (1998)   Randy (1998)   Randy (1998)   Randy (1998)   Randy (1998)   Randy (2012)   Randy (2012)   Randy (2012)   Randy (2014)   Randy	Table 1,325  YARI Rushiri Rushiri -2,05 -3,05 -1,76 -1,76 -1,36  Cmp. 379 307 363 259  Att.C 548 606 601  NS -548 -548 -548 -548 -548 -548 -548 -548	Pct. 69.2 69.1 379 425 349 371 379 349 259	72 69 <b>Rece Yards</b> 4,717 <b>3,603</b> 4,202 <b>3,704 Pct.</b> 69.2 <b>70.1</b> 67.6 69.2 67.6 60.9	18.3 19  217 361 125 348 438  TD I 39 26 33 34  TD I 39 30 35 18	82 61 61 11 82 6 6 6 7 6 6 7 13 71 19 65 11 19 6	Tota 2,314 1,911 1,885 1,865 1,815 1,866 107. 3 107. t 106. t 107. t 110. t 110	3. Blair, Ma 4. Studwel 5. Studwel 5. Studwel Player 1. Browner 2. Allen, N 3. Farwell, 4. Morrow, 5t. Dillon, T 5t. Griffith, 5t. Nelson, PUNT R Player 1. Sherels, 3. Palmer, 5. Lewis, L KICKOF Player 1. Pattersc 2. Pattersc 3. Pattersc 4. Allison, 5. Harvin, 5. Harvin,	I, Scott (1983) I, Scott (1984) I, Scott (1984) L TEAMS I, Joey (1983) Heath (2007). Heath (2007). Heath (2007). Robert (1995). Ilim (2000) ETURNS  Marcus (2013) Marcus (2016) David (1995) David (1997) FRETUR In, Cordarrelle In, Cordarrelle Aundrae (2007).	(2013). (2015). (2016). (2017)	IIIMUM	20 R No2224252934322520	Solo Solo Solo Solo Solo Solo Solo Solo	lo A 23 24 24 29 22 23 31 5,2 13,2 13,1 12,5 Avg. 32,4 31,7 28,7,5	83 71 15 11 13 10 6 8 8 11 <b>GAME</b> <b>Long</b> 86t 79t 74t <b>Long</b> 105t 101t 104t 104t 101t	215 213 38 35 32 29 29 29 29 1 1 0 1 1 MES TD 2 2 2
9. Reed, 10. Moss, RUSH Players Player Playe	Jake (1996) , Randy (1998)  Randy (1998)  ING-RECEIVING  er  son, Adrian (2012) Dalvin (2020) son, Adrian (2008) , Robert (2000) son, Adrian (2009)  ER RATING  er  Att. pper, Daunte (2004) , S48 , Kirk (2019) , 424 , Brett (2009)  ING YARDS  er  Yards pper, Daunte (2004) , 737 , Kirk (2018) , 429 , Warren (1994) , 4264  ING TOUCHDOW  er  TDs pper, Daunte (2004) , 33 ns, Kirk (2020) , 35 ns, Kirk (2020) , 33 ns, Kirk (2020) , 34 ngham, Randall (1998) , 34 , Warren (1995) , 34		Pct. 69.2 69.1 68.4 60.9 371 579 349 377 379 377 377 377 377 377 377 377 37	72 69 <b>Vards</b> 4,717 3,603 4,202 3,704 <b>Pct.</b> 69.2 70.1 67.6 61.7 <b>Pct.</b> 69.2 67.6 60.9 60.9 60.9	18.3 19  iving 217 361 125 348 438  TD I 39 26 33 34  TD I 39 30 35 18	82 61 61 11 82 6 6 6 6 10 67 11 82 11 82 11 82 11 19 65 11 11 17 17 1665 1 10 10 10 10 10 10 10 10 10 10 10 10 1	Tota 2,314 1,911 1,881 1,885 1,885 1,885 1,815 1	3. Blair, Ma 4. Studwel 5. Studwel 5. Studwel 7. Browner 2. Allen, N 3. Farwell, 4. Morrow, 5t. Dillon, T 5t. Griffith, 5t. Nelson, PUNT R Player 1. Sherels, 2. Sherels, 3. Palmer, 4. Palmer, 5. Lewis, L KICKOF Player 1. Pattersc 2. Pattersc 3. Pattersc 4. Allison, 5. Harvin, I	I, Scott (1983) I, Scott (1984) I, Scott (1984) L TEAMS I, Joey (1983) III (1977) III (1977) III (1978) III (1	(2013). (2016). (2077).	IIIMUM II	ZO R No2221263422 No4332252042	Sol	32 12 12 13 14 15 16 16 17 17 18 18 15 16 17 18 18 18 17 18 18 17 18 18 18 18 18 18 18 18 18 18 18 18 18	83 71 15 11 10 6 8 11 10 6 8 11 11 6 8 11 10 6 8 11 10 6 8 11 10 6 8 11 10 6 8 11 10 6 8 11 10 6 8 11 10 6 8 11 10 6 8 11 10 6 8 11 10 6 8 11 10 6 8 10 10 10 10 10 10 10 10 10 10 10 10 10	215 213 38 35 32 29 29 29 1 1 0 1 1 MES 1 1 2 2
9. Reed, 10. Moss, RUSH Player	Jake (1996)		Pct. 69.2 69.1 68.4 60.9 371 6mp. 379 379 379 259 377 297	72 69 <b>Vards</b> 4,717 <b>3,603</b> 3,704 <b>Pct.</b> 69.2 70.1 67.6 61.7 <b>Pct.</b> 69.2 67.6 60.9 60.9 60.9 60.9 62.2 62.7	18.3 19  iving 217 361 125 348 438  TD I 39 26 33 34  TD I 4,2 3,7,4,2 3,9,9	82 61 61 11 82 6 6 6 7 6 6 7 10 67 11 9 65 11 12 8 11 12 8 1 1 12 8 1 1 1 1 1 1 1	Tota 2,314 1,914 1,885 1,866 1,815 106. 107. 106. 107. 106. 107. 106. 107. 107. 107. 107. 107. 107. 107. 107	3. Blair, Ma 4. Studwel 5. Studwel 5. Studwel 7. Player 1. Browner 2. Allen, N 3. Farwell, 4. Morrow, 5t. Dillon, T 5t. Griffith, 5t. Nelson, PUNT R Player 1. Sherels, 2. Sherels, 3. Palmer, 4. Palmer, 5. Lewis, L KICKOF Player 1. Pattersc 2. Pattersc 3. Pattersc 4. Allison, 5. Harvin, COMBIN	I, Scott (1983) I, Scott (1984) I, Scott (1984) L TEAMS I, Joey (1983) I, Joey (1983) Idea (1977) Idea (1977) Idea (1977) Idea (1977) Idea (1977) Idea (1978) Idea (1985) Idea (1985) Idea (1987) Idea (1988) Idea (1987) Idea (1988) Idea	(2013). (2015). (2016). (2016). (2016).	(MINIMI	ZO R No2221263422 No4332252042	Sol	32 12 12 13 14 15 16 16 17 17 18 18 15 16 17 18 18 18 17 18 18 17 18 18 18 18 18 18 18 18 18 18 18 18 18	83 71 15 11 13 10 6 8 8 11 <b>GAME</b> <b>Long</b> 86t 79t 74t <b>Long</b> 105t 101t 104t 104t 101t	215 213 38 35 32 29 29 29 1 1 0 1 1 MES 1 1 2 2
9. Reed, 10. Moss, RUSH Player	Jake (1996) , Randy (1998)  Randy (1998)  ING-RECEIVING  er  son, Adrian (2012) Dalvin (2020) son, Adrian (2008) , Robert (2000) son, Adrian (2009)  ER RATING  er  Att. pper, Daunte (2004) , S48 , Kirk (2019) , 424 , Brett (2009)  ING YARDS  er  Yards pper, Daunte (2004) , 737 , Kirk (2018) , 429 , Warren (1994) , 4264  ING TOUCHDOW  er  TDs pper, Daunte (2004) , 33 ns, Kirk (2020) , 35 ns, Kirk (2020) , 33 ns, Kirk (2020) , 34 ngham, Randall (1998) , 34 , Warren (1995) , 34		Pct. 69.2 69.1 68.4 60.9 371 579 349 377 379 377 377 377 377 377 377 377 37	72 69 <b>Vards</b> 4,717 3,603 4,202 3,704 <b>Pct.</b> 69.2 70.1 67.6 61.7 <b>Pct.</b> 69.2 67.6 60.9 60.9 60.9	18.3 19  iving 217 361 125 348 438  TD I 39 26 33 34  TD I 39 30 35 18	82 61 61 11 82 6 6 6 7 6 6 7 10 67 11 9 65 11 12 8 11 12 8 1 1 12 8 1 1 1 1 1 1 1	Tota 2,314 1,911 1,881 1,885 1,885 1,885 1,815 1	3. Blair, Ma 4. Studwel 5. Studwel 5. Studwel 6. Studwel 7. Browner 1. Browner 2. Allen, N 3. Farawell, 4. Morrow, 5t. Dillon, T 5t. Griffith, 5t. Nelson, PUNT R Player 1. Sherels, 3. Palmer, 4. Palmer, 5. Lewis, L KICKOF Player 1. Patterso 2. Patterso 3. Patterso 4. Allison, 5. Harvin, I COMBIN Player 1. Peterson, A	I, Scott (1983) I, Scott (1984) I, Scott (1984) L TEAMS I, Joey (1983) IIIIIIIIIIIIIIIIIIIIIIIIIIIIIIIIIIII	(2013). (2015). (2016). (2016). (2014). (2014). (2014). (2015). (2016)	[MINIMI	20 R No2221 No22 2422 UM 2 Vo43 3225 2042	Sol	00 A 224 244 29 22 23 21 88 25/16 Avg. 15.2.2 13.9 12.5 Avg. 22.7 32.4 28.7 27.5	83 71 15 11 13 10 6 8 11 11 GAME Long 79t 74t 57 77 11 10 10 10 10 10 10 10 10 Kick Ret.	215 213 38 35 32 29 29 29 29 1 1 0 1 1 MES TD 2 2 2
9. Reed, 10. Moss, RUSH Player	Jake (1996)   Randy (1998)   Randy (1998)   Randy (1998)   Randy (1998)   Randy (1998)   Randy (1998)   Part (2000)   Son, Adrian (2008)   Randy (2000)   Randy (2000)   Randy (2000)   Son, Adrian (2009)   Sangham, Randall (1998)   Randy (2009)   Randy (		Pct. 69.2 69.1 68.4 60.9 371 6mp. 379 379 379 259 377 297	72 69 <b>Vards</b> 4,717 <b>3,603</b> 3,704 <b>Pct.</b> 69.2 70.1 67.6 61.7 <b>Pct.</b> 69.2 67.6 60.9 60.9 60.9 60.9 62.2 62.7	18.3 19  iving 217 361 125 348 438  TD I 39 26 33 34  TD I 4,2 3,7,4,2 3,9,9	82 61 61 11 82 6 6 6 7 6 6 7 10 67 11 9 65 11 12 8 11 12 8 1 1 12 8 1 1 1 1 1 1 1	Tota 2,314 1,914 1,885 1,866 1,815 106. 107. 106. 107. 106. 107. 106. 107. 107. 107. 107. 107. 107. 107. 107	3. Blair, Ma 4. Studwel 5. Studwel 5. Studwel 6. Studwel 7. Browner 2. Allen, N 3. Faravell, 4. Morrow, 5t. Dillon, T 5t. Griffith, 5t. Nelson, PUNT R Player 1. Sherels, 2. Sherels, 3. Palmer, 5. Lewis, L KICKOF Player 1. Pattersc 2. Pattersc 3. Pattersc 4. Allison, 5. Harvin, COMBIN Player 1. Peterson, 6 2. Harvin, Pe	I, Scott (1983) I, Scott (1984) I, Scott (1987) I, Cordarrelle I, Cord	(2015). (2016)	IIIMUM (MINIMI)  E Rush 135	20 R No22 21 No43 25 20 42	Sol	00 A 224 244 29 22 23 21 88 25/16 Avg. 15.2.2 13.9 12.5 Avg. 22.7 32.4 28.7 27.5	83 71  SSST. 15 11 13 10 6 8 11 11  GAME Long 86t 79t 74t 107 101 104t 101t Kick Ret 1,156	215 213 Total 38 35 32 29 29 29 29 1 1 0 1 1 
9. Reed, 10. Moss, RUSH Player	Jake (1996)		Pct. 69.2 69.1 660.9 77.3 349 377.2 297.3 663	72 69 <b>Vards</b> 4,717 <b>3,603</b> 4,202 <b>70.1</b> <b>67.6</b> 61.7 <b>Pct.</b> 69.2 <b>67.6</b> 60.9 62.2 62.7 68.4	18.3 19 19 217 361 125 348 438 438 TD 1 39 30 35 18 Yc 4,2 3,9 4,2	82 61 61 11 82 6 6 6 7 6 10 65 11 19 65 11 17 17 19 65 11 17 17 18 18 18 18 18 18 18 18 18 18 18 18 18	Tota 2,314 1,914 1,865 1,815 1,865 1,815 1,865 1,815 1	3. Blair, Ma 4. Studwel 5. Studwel 5. Studwel 7. Blayer 1. Browner 2. Allen, N 3. Farwell, 4. Morrow, 5t. Dillon, T 5t. Griffith, 5t. Nelson, PUNT R Player 1. Sherels, 2. Sherels, 3. Palmer, 4. Palmer, 5. Lewis, L KICKOF Player 1. Patterso 2. Patterso 4. Allison, 5. Harvin, COMBIN Player 1. Peterson, 4. 2. Harvin, Pe 3. Walker, He 3. Walker, He 3. Walker, He 3. Studyer 4. Studyer 4. Patterso 4. Allison, 5. Harvin, Pe 3. Walker, He 3. Walker, He 3. Walker, He 3. Walker, He 3. Studyer 4. Studyer 4. Studyer 6. Studyer 6. Studyer 7. Peterson, 4. 7. Allison, 5. Harvin, Pe 3. Walker, He 3. Walker, He 3. Walker, He 3. Walker, He 3. Studyer 8. Studyer 8. Studyer 8. Studyer 9. Study	I, Scott (1983) I, Scott (1984) I, Scott (1983) I, Scott (1987) I, Joey (1983) I, Joey (1983) I, Joey (1987) I, Cordarrelle I, Cordarrel	(2015). (2016). (2016). (2017)	E Rush 135 1770	20 R No2221263422 No4332252042 Rec27 790 315	Sol	00 A 2244 199 222 233 15.25 15.25 13.9 13.2 13.1 12.5 13.9 13.2 13.1 12.5 13.9 13.2 13.2 13.1 12.5 14.3 15.2 15.2 15.2 15.2 15.2 15.2 15.2 15.2	83 71 15 15 11 11 13 10 6 8 11  CGAME Long 86t 79t 74t 101 104t 104t 104t 104t 104t 104t 104	215 213 38 35 32 29 29 29 11 0 0 1 1 MES TD 2 2 2 1 1 1 2 2 2 3 2 4 7 1 1 1 2 2 2 3 2 4 7 1 1 1 2 1 2 1 1 2 1 2 1 1 2 1 2 1 1 1 2 2 2 3 1 2 1 2
9. Reed, 10. Moss, RUSH Player 10. Moss, RUSH Player 12. Cook, 3. Peter 2. Cook, 3. Peter 5. Peter PASSE Player 1. Culper 1. C	Jake (1996)		Pct. 69.2 69.1 660.9 77.3 349 377.2 297.3 663	72 69 <b>Vards</b> 4,717 <b>3,603</b> 4,202 <b>3,704</b> <b>Pct.</b> 69.2 <b>67.6</b> 60.9 60.9 62.6 62.7 68.4	18.3 19  217 361 125 348 438  TD 1 39 26 33 34  TD 1 39 30 35 18	82 61 61 61 61 61 61 61 61 61 61 61 61 61	Tota 2,314 1,911 1,885 1,819 9 Rt 110. 6 107. 3 107. 1 106. 9 Rt 110. 1 105. 1 105. 1 105. 1 106. 1 107. 1 106. 1 107. 1 107. 1 107. 1 107. 1 107. 1 107.	3. Blair, Ma 4. Studwel 5. Studwel 5. Studwel 5. Studwel 6. Studwel 7. Browner 1. Browner 2. Allen, N 3. Farawell, 4. Morrow, 5t. Dillon, T 5t. Griffith, 5t. Nelson, PUNT R Player 1. Sherels, 3. Palmer, 4. Palmer, 5. Lewis, L KICKOF Player 1. Patterso 2. Patterso 3. Patterso 4. Allison, 5. Harvin, I COMBIN Player 1. Peterson, A 2. Harvin, Pe 3. Walker, He 4. Peterson, A	I, Scott (1983) I, Scott (1984) I, Scott (1987) I, Idea (1977) I, Idea (1987) I, Idea (1988) I, Idea (1988) I, Idea (1988) Idea (1988) I, Idea (1988) Idea (1988	(2015). (2016)		20 R No2221263422 No4332252042 Rec217 790 315 261	Sol	32	83 71 15 11 13 10 6 8 11 11 GAME Long 86t 79t 74t 57 78t 101t 101t 104t 101t Kick Ret 1,066 9166 412	215 213 38 35 32 29 29 29 1 1 2 1 1 1 2 2 1 1 1 2 2 7 7 7 7 8 8 8 7 7 7 7 8 7 8 7 7 8 7 8
9. Reed, 10. Moss, RUSH Player	Jake (1996)		Pct. 69.2 69.1 660.9 77.3 349 377.2 297.3 663	72 69 <b>Vards</b> 4,717 <b>3,603</b> 4,202 <b>3,704</b> <b>Pct.</b> 69.2 <b>67.6</b> 60.9 60.9 62.6 62.7 68.4	18.3 19 19 217 361 125 348 438 438 TD 1 39 30 35 18 Yc 4,2 3,9 4,2	82 61 61 11 82 6 6 6 7 6 10 65 11 19 65 11 17 17 19 65 11 17 17 18 18 18 18 18 18 18 18 18 18 18 18 18	Tota 2,314 1,914 1,865 1,815 1,865 1,815 1,865 1,815 1	3. Blair, Ma 4. Studwel 5. Studwel 5. Studwel 5. Studwel 6. Studwel 7. Browner 1. Browner 2. Allen, N 3. Farawell, 4. Morrow, 5t. Dillon, T 5t. Griffith, 5t. Nelson, PUNT R Player 1. Sherels, 3. Palmer, 4. Palmer, 5. Lewis, L KICKOF Player 1. Patterso 2. Patterso 3. Patterso 4. Allison, 5. Harvin, I COMBIN Player 1. Peterson, A 2. Harvin, Pe 3. Walker, He 4. Peterson, A	I, Scott (1983) I, Scott (1984) I, Scott (1983) I, Scott (1987) I, Joey (1983) I, Joey (1983) I, Joey (1987) I, Cordarrelle I, Cordarrel	(2015). (2016)	E Rush 135 1770	20 R No2221263422 No4332252042 Rec27 790 315	Sol	32	83 71 15 15 11 11 13 10 6 8 11  CGAME Long 86t 79t 74t 101 104t 104t 104t 104t 104t 104t 104	215 213 38 35 32 29 29 29 11 0 0 1 1 MES TD 2 2 2 1 1 1 2 2 2 3 2 4 7 1 1 1 2 2 2 3 2 4 7 1 1 1 2 1 2 1 1 2 1 2 1 1 2 1 2 1 1 1 2 2 2 3 1 2 1 2

| FIELD GOAL PCT. (AT LEAST 1 ATTEMPT PER TEAM'S GAMES PLAYED)

Player, Game Yard	ls Att.	Avg.	Long	TD	PUNTING AVERAGE (MINIMUM 4 PUNTS) Player, Game No. Net Avg. Long In20
Peterson, Adrian, 11/4/07, vs. S.D29		9.8	64t	3	1. Wile, Matt, 12/30/18, vs. Chi
Peterson, Adrian, 10/14/07, at Chi 22		11.2	73t	3	2. Berger, Mitch, 11/15/98, vs. Cin 4 48.3 66 2
Peterson, Adrian, 12/16/12, at StL21		8.8	82t	1	3. Locke, Jeff, 11/24/16, at Det
Peterson, Adrian, 12/1/13, vs. Chi21		6.0	23	0	4. Kluwe, Chris, 10/9/11, vs. Ariz 4 47.5 51 2
Peterson, Adrian, 12/2/12, at G.B 21		10.0	82t	1	INTERCEPTIONS
. Cook, Dalvin, 11/8/20, vs. Det 20		9.4	70t	2	INTERCEPTIONS
. Cook, Dalvin, 12/9/21, vs. Pit 20	5 27	7.6	30	2	Player, Game No. Yards Avg. Long
. Peterson , Adrian, 11/15/15, at Oak 20	3 26	7.8	80t	1	1t. Winston, Roy, 10/25/64, at SF
. Foreman, Chuck, 10/24/76, at Phi20	0 28	7.14	46	2	1t. Mackbee, Earsell, 10/26/69, vs. Det3 22 7.3 22
. Peterson, Adrian, 12/30/12, vs. G.B 19	9 34	5.8	28	1	1t. Bryant, Bobby, 11/9/69, vs. Cle
					1t. Sharockman, Ed, 12/13/70, at BPA
ECEPTIONS					1t. Bryant, Bobby, 12/8/73, at G.B 86 28.7 46
Player, Game No	o. Yards	Avg.	Long	TD	1t. Turner, John, 10/12/80, vs. Chi
. Young, Rickey, 12/16/79, at N.E		7.7	17	1	1t. Teal, Willie, 11/28/82, vs. Chi
. Thielen, Adam, 9/23/18, vs. Buff 1		7.5	19	o	
. Carter, Cris, 10/2/94, at Ariz		11.9	29	0	1t. McMillian, Audray, 11/22/92, vs. Cle3 73 24.3 35
. Diggs, Stefon, 11/6/16, vs. Det		6.2	12	0	1t. Glenn, Vencie, 12/27/92, vs. G.B
. Diggs, Stefon, 11/13/16, at Wash 1		12.6	36	0	1t. Del Rio, Jack, 12/5/93, at Det 3 1.0
Diggs, Stefon, 11/18/18, at Chi 1	3 126	9.7	25	1	1t. Williams, Brian, 11/23/03, vs. Det
					1t. Sharper, Darren, 11/13/05, at NYG
ECEIVING YARDS					
Player, Game No	o. Yards	Avg.	Long	TD	SACKS
. White, Sammy, 11/7/76, vs. Det		30.0	52	2	Player, Game No.
. Moss, Randy, 11/14/99, at Chi		17.0	44	0	1. Holloway, Randy, 9/16/84, vs. Atl 5.0
. Thielen, Adam, 12/24/16, at G.B1		16.8	71t	2	2. Allen, Jared, 10/5/09, vs. G.B4.5
. Flately, Paul, 10/24/65, at S.F		28.9	58t	2	3t. Doleman, Chris, 12/25/89, vs. Cin
		28.7	56	0	3t. Martin, Doug, 10/23/83, at G.B
. Rice, Sidney, 11/15/09, vs. Det					
. Moss, Randy, 10/5/98, at G.B		38.0	52t	2	3t. Millard, Keith, 9/25/88, vs. Phi
. Carter, Anthony, 11/6/88, vs. Det		23.5	40	0	3t. Williams, Kevin, 10/12/08, vs. Det
. Carter, Anthony, 11/26/87, at Dal		23.0	51	2	8t. Allen, Jared, 1/1/12, vs. Chi
l. Diggs, Stefon, 9/18/16, vs. G.B	9 182	20.2	46	1	8t. Randle, John, 9/22/96, vs. G.B
I. Jordan, Steve, 11/2/86, at Was	6 179	29.8	68t	1	8t. Robison, Brian, 10/21/12, vs. Ari
					8t. Hunter, Danielle, 11/4/18, vs. Det
USHING-RECEIVING YARD	15				
Player, Game Rus	shing R	eceiving	7	otal	TACKLES (DEFENSE ONLY)
I. Peterson, Adrian, 11/4/07, vs. S.D	296	19	)	315	Player, Game Solo Asst.
. Foreman, Chuck, 10/24/76, at Phi		65	5	265	1. Studwell, Scott, 11/17/85, at Det16 8
8. Nelson, Darrin, 11/13/83, vs. G.B		137	7	256	2. Greenway, Chad, 11/20/11, vs. Oak12 10
. Cook, Dalvin, 11/8/20, vs. Det		46		252	3t. Studwell, Scott, 9/24/89, at Pit11 10
i. Peterson, Adrian, 10/14/07, at Chi		9		233	3t. McDaniel, Ed, 9/4/94, at G.B15 6
		_		233	5t. Studwell, Scott, 10/2/83, vs. Dal
ASSER RATING (MINIMUM 20	ATTEM	DTC)			5t. Studwell, Scott, 12/8/84, at SF16 4
			2 1-4	Dan	
• •	Cmp Pct			_	5t. Blair, Matt, 11/13/83, vs. G.B
I. Frerotte, Gus, 9/28/03, vs. S.F21	16 76.2			157.2	5t. Browner, Joey, 10/27/85, at Chi15 5
P. Bridgewater, Teddy, 12/20/15, vs. Chi20	17 85.0			154.4	9. Del Rio, Jack, 12/1/94, vs. Chi
. Tarkenton, Fran, 10/13/74, vs. Hou 24	18 75.0	274 3	0	151.7	10t. Many tied w/ 18 total tackles
ACCINC VARRE (					CDECIAL TEAMS TACKLES
ASSING YARDS (MINIMUM 20					SPECIAL TEAMS TACKLES
Player, GameYds	Att Cmp	Pct TI			Player, Game Solo Asst.
. Kramer, Tommy, 11/2/86, @ Was490	35 20	57.1 4		128.0	Farwell, Heath, 11/25/07, at NYG7
. Kramer, Tommy, 12/14/80, vs. Clev 456	49 38	77.5 4	. 0	132.7	Henderson, Wymon, 11/6/88, vs. Det
. Kapp, Joe, 9/28/69, vs. Balt449	43 28	65.1 7	1	129.7	
					PUNT RETURNS (MINIMUM 3 RETURNS)
ASSING TOUCHDOWNS (M	INIMUM	20 ATT	EMP	TS)	Player, Game No. Yards Avg. Long
Player, Game TDs				-	1. West, Charlie, 11/3/68, vs. Was
. Kapp, Joe, 9/28/69, vs. Balt	43 28	65.1 449		_	2. Sherels, Marcus, 10/21/13, at NYG4 119 29.8 861
		64.0 241			
. Kramer, Tommy, 9/28/86, vs. G.B6	23 ID	υ <del>4</del> .υ Z41	U	133.2	3. Moore, Mewelde, 11/13/05, at NYG3 87 29.0 7
CORING					KICKOFF RETURNS (MINIMUM 3 RETURNS)
		DAT		T	
	2 pt.	PAT	FG	Total	Player, Game No. Yards Avg. Long
Player, Game TD	-	-	-	24	1. Patterson, Cordarrelle, 9/15/13, at Chi 3 149 49.7 105
Player, Game TD . Foreman, Chuck, 12/20/75, at Buf4		-	-	24	2. Allison, Aundrae, 12/2/07, vs. Det
	-		-	24	3. Patterson, Cordarrelle, 10/27/13 vs. G.B 5 228 45.6 1091
Player, Game         TD           a. Foreman, Chuck, 12/20/75, at Buf4         a. Rashad, Ahmad, 9/2/79, vs. SF4	_	-			
Player, Game TD :. Foreman, Chuck, 12/20/75, at Buf4	-	_	7	21	COMBINED YARDAGE
Player, Game TD . Foreman, Chuck, 12/20/75, at Buf	- - - 1	-	7		
Player, Game TD . Foreman, Chuck, 12/20/75, at Buf	- - 1	- - - 2	-	20	
Player, Game TD Foreman, Chuck, 12/20/75, at Buf4 Rashad, Ahmad, 9/2/79, vs. SF4 Cook, Dalvin, 11/1/20, at G.B4 Karlis, Rich, 11/5/89, vs. LA Rams Moss, Randy, 11/26/98, at Dal3 Anderson, Gary, 12/13/98, at Balt	-	- - 2		20 20	Int. Punt Kick
Player, Game TD Foreman, Chuck, 12/20/75, at Buf4 Rashad, Ahmad, 9/2/79, vs. SF4 Cook, Dalvin, 11/1/20, at G.B4 Karlis, Rich, 11/5/89, vs. LA Rams — Moss, Randy, 11/26/98, at Dal3 Anderson, Gary, 12/13/98, at Balt		- - 2 -	-	20	Int. Punt Kick Player, Game Total Rush Rec. Ret. Ret. Ret.
Player, Game TD Foreman, Chuck, 12/20/75, at Buf	-	- - 2 -	-	20 20	Int. Punt Kick   Player, Game   Total Rush   Rec.   Ret.   Ret.
Player, Game TD Foreman, Chuck, 12/20/75, at Buf	1	-	- 6 -	20 20 20	Int. Punt Kick   Player, Game   Total   Rush   Rec.   Ret.   Re
Player, Game TD Foreman, Chuck, 12/20/75, at Buf	- 1	– Made F	- 6 - Pct. I	20 20 20 20	Int.   Punt   Kick   Player, Game   Total   Rush   Rec.   Ret.   Ret.   Ret.   Ret.   Ret.   Ret.   Peterson, Adrian
Player, Game TD Foreman, Chuck, 12/20/75, at Buf	- 1 <b>Att.</b> 1	– <b>Made F</b> 7 10	- 6 -	20 20 20	Int. Punt Kick   Player, Game   Total   Rush   Rec.   Ret.   Re

BOLD - Active in 2021 for Vikings

# **RUSHING**

# PASSING

Vons	Player Att	Yards	Avg	Le	TD#	NFL/NFC	Var	Diamer		C	D-:	W.J.	TD	14	Dac"	AIEL /AIEC
<b>Year</b> 1961	Player Att McElhenny, Hugh120	<b>yarus</b> 570	4.8	<b>Lg</b> 41	3	INFL/NFL 15	Year 1961	Player *Tarkenton, F.	Att 280	<b>Cmp</b> 157	<b>Pct</b> 56.1	<b>Yds</b> 1,997	<b>TD</b> 18	Int 17	74.7	NFL/NFC 8
1962	Mason, Tommy167	740	4.4	71	2	10	1962	Tarkenton, F.	329	163	49.5	2,595	22	25	66.9	12
1963	Mason, Tommy166	763	4.6	70t	7	5	1963	Tarkenton, F.	297	170	57.2	2,335	15	15	78.0	6
1964	Brown, Bill	866	3.8	48	7	4	1964		306	171	55.9	2,506	22	11	91.8	2
1965	Brown, Bill160	699	4.5	40	6	6	1965	Tarkenton, F.	329	171	52.0	2,609	19	11	83.8	6
1966	Brown, Bill251	829	3.3	33t	6	4	1966	Tarkenton, F.	358	192	53.6	2,561	17	16	73.8	6
1967	Osborn, Dave215	972	4.5	73t	2	2	1967	*Kapp, J.	214	102	47.7	1,386	8	17	48.2	19
1968	Brown, Bill 222	805	3.6	32	11	8	1968	Карр, J. Карр, J.	248	129	52.1	1,695	10	17	58.8	13
1969	Osborn, Dave186	643	3.5	58t	7	10	1969	Карр, Ј.	237	120	50.6	1,726	19	13	78.5	10
1970	Osborn, Dave	681	3.2	16	5	13T/8	1970	Cuozzo, G.	257	128	49.8	1,720	7	10	64.3	20/10
1971	Jones, Clinton180	675	3.7	73t	4	20/10	1971	Cuozzo, G.	168	75	44.6	842	6	8	52.2	25T/14
1972	Reed, Oscar151	639	4.2	43	2	26/12	1972	Tarkenton, F.	378	215	56.9	2,651	18	13	80.2	3/3
1973	*Foreman, Chuck182	801	4.4	50t	4	18/9	1973	Tarkenton, F.	274	169	61.7	2,113	15	7	93.2	2/2
1974	Foreman, Chuck199	777	3.9	32	9	11/4	1974	Tarkenton, F.	351	199	56.7	2,598	17	12	82.1	7/4
1975	Foreman, Chuck 280	1,070	3.8	31t	13	5/2	1975	Tarkenton, F.	425	273	64.2	2,994	25	13	91.8	2/1
1976	Foreman, Chuck 278	1,155	4.1	46	13	6/4	1976	Tarkenton, F.	412	255	61.8	2,961	17	8	89.3	6/3
1977	Foreman, Chuck 270	1,112	4.1	51	6	6/3	1977	Tarkenton, F.	258	155	60.1	1,734	9	14	69.2	9/3
1978	Foreman, Chuck237	749	3.2	21	5	22/8	1978	Tarkenton, F.	572	345	60.3	3,468	25	32	68.9	12/4
1979	Young, Rickey188	708	3.8	23t	3	22T/10T	1979	Kramer, T.	566	315	55.7	3,397	23	24	69.3	17T/6T
1980	Brown, Ted219	912	4.2	55t	8	10/7	1980	Kramer, T.	522	299	57.3	3,582	19	23	72.2	19/9
1981	Brown, Ted274	1,063	3.9	34	6	15/9	1981	Kramer, T.	593	322	54.3	3,912	26	24	72.6	18/10
1982	Brown, Ted120	515	4.3	30	1	19T/9T	1982	Kramer, T.	308	176	57.1	2,037	15	12	77.3	13T/8
1983	Nelson, Darrin154	642	4.2	56t	1	31/16	1983	Dils, S.	444	239	53.8	2,840	11	16	66.8	22/11
1984	*Anderson, Alfred201	773	3.8	23	2	20/12	1984	Kramer, T.	236	124	52.5	1,678	9	10	70.6	23/12
1985	Nelson, Darrin200	893	4.5	37	5	19/11	1985	Kramer, T.	506	277	54.7	3,522	19	26	67.8	21/11
1986	Nelson, Darrin 191	793	4.2	42	4	16/10	1986	Kramer, T.	372	208	55.9	3,000	24	10	92.6	1/1
1987	Nelson, Darrin131	642	4.9	72	2	16/8	1987	Wilson, W.	264	140	53.0	2,106	14	13	76.7	16/8
1988	Nelson, Darrin112	380	3.4	27	1	53/23	1988	Wilson, W.	332	204	61.4	2,746	15	9	91.5	3/1
1989	Walker, Herschel169	669	4.0	47	5	20/10	1989	Wilson, W.	342	184	53.8	2,467	9	12	71.1	21/9
1990	Walker, Herschel184	770	4.2	58t	5	19/9	1990	Gannon, R.	349	182	52.1	2,278	16	16	68.9	23T/12
1991	Walker, Herschel198	825	4.2	71t	10	11/5	1991	Gannon, R.	354	211	59.6	2,166	12	6	81.5	11/6
1992	Allen, Terry 266	1,201	4.5	51	13	6/3		Gannon, R.	279	159	57.0	1,905	12	13	72.9	18/11
1993	Graham, Scottie118	488	4.1	31	3	34/16	1993	McMahon, J.	331	200	60.4	1,968	9	8	76.3	16/7
1994	Allen, Terry 255	1,031	4.0	45	8	8/4	1994	,	601	371	61.7	4,264	18	19	79.9	13/7
1995	Smith, Robert139	632	4.5	58t	5	30/15	1995	Moon, W.	606	377	62.2	4,228	33	14	91.5	7/6
1996	Smith, Robert162	692	4.3	57	3	24/10	1996	Johnson, B.	311	195	62.7	2,258	17	10	89.4	3/3
1997	Smith, Robert 232	1,266	5.5	78t	6	7/3	1997	Johnson, B.	452	275	60.8	3,036	20	12	84.5	9/4
1998	Smith, Robert 249	1,187	4.8	74t	6	11/5		Cunningham, R.	425	259	60.9	3,704	34	10	106.0	1/1
1999	Smith, Robert221	1,015	4.6	70t	2	14/7	1999	George, J.	329	191	58.1	2,816	23	12	94.2	3/3
2000	Smith, Robert	1,521	5.2	72t	7	2/1		Culpepper, D.	474	297	62.7	3,937	33	16	98.0	4/3
2001	*Bennett, Michael172	682	4.0	31t	2	27/13		Culpepper, D.	366	235	64.2	2,612	14	13	83.3	11/6
2002 2003	Bennett, Michael 255 Williams, Moe 174	1,296 745	5.1 4.3	85t 61	5 5	11/3 27/14		Culpepper, D.	549	333	60.7	3,853	18	23	75.3	26/11
2003	Smith, Onterrio124	544	4.4	38	2	36/18		Culpepper, D.	454 548	295 379	65.0 69.2	3,479 4,717	25	11	96.4 110.9	3/1 2/1
2004	Moore, Mewelde155	662	4.4	33	1	29/11		Culpepper, D. Johnson, B.	294	184	62.6	1,885	39 12	11 4	88.9	11/3
2005	Taylor, Chester303	1,216	4.0	95t	6	9/5		Johnson, B.	439	270	61.5	2,750	9	15	72.0	27/15
2007	*Peterson, Adrian 238	1,341	5.6	73t	12	2/1		Jackson, T.	294	171	58.2	1,911	9	12	70.8	28/13
2007	Peterson, Adrian 363	1,760	4.8	67t	10	1/1		Frerotte, G.	301	178	59.1	2,157	12	15	73.7	28/14
2009	Peterson, Adrian314	1,383	4.4	64t	18	5/2		Favre, B.	531	363	68.4	4,202	33	7	107.2	2/2
2010	Peterson, Adrian 283	1,298	4.6	80t	12	6/2	2010	Favre, B.	358	217	60.6	2,509	11	19	69.9	29/14
2011	Peterson, Adrian 208	970	4.7	54	12	18/8	2011	*Ponder, C.	291	158	54.3	1,853	13	13	70.1	31/16
2012	Peterson, Adrian 348	2,097	6.0	82t	12	1/1		Ponder, C.	483	300	62.1	2,935	18	12	81.2	21/12
2013	Peterson, Adrian279	1,266	4.5	78t	10	5/4	2013		254	153	60.2	1,807	11	9	81.6	25/16
2014	Asiata, Matt164	570	3.5	19	9	32/18	2014		402	259	64.4	2,919	14	12	85.2	22/12
2015	Peterson, Adrian327	1,485	4.5	80t	11	1/1	2015		447	292	65.3	3,231	14	9	88.7	22/11
2016	McKinnon, Jerick159	539	3.4	36	2	33/15	2016	Bradford, S.	552	395	71.6	3,877	20	5	99.3	6/5
2017	Murray, Latavius216	842	3.9	46	8	20/8	2017		481	325	67.6	3,547	22	7	98.3	7/5
2018	Cook, Dalvin133	615	4.6	70	2	32/16	2018		606	425	70.1	4,298	30	10	99.7	10/7
2019	Cook, Dalvin	1,135	4.5	75t	13	10/4		Cousins, K.	444	307	69.1	3,603	26	6	107.4	4/2
2020	Cook, Dalvin312	1,557	5.0	70t	16	2/1		Cousins, K.	516	349	67.6	4,265	35	13	105.0	8/4
2021	Cook, Dalvin 249	1,159	4.7	66	6	5/1		Cousins, K.	561	372	66.3	4,221	33	7	103.1	4T/3T
							1					,				,

\*rookie #rushing yards/passer rating ranks



Chuck Foreman, Adrian Peterson, Bill Brown and Robert Smith are the 4 career leading rushers in team history, the group gathered in the pregame of the playoff game vs. Philadelphia (1/4/09).

	FI		


Year	Player No.	Yds.	Avg.	Long	TD	#NFL/NFC	Year	Player No.	Avg.	Long	Blckd	#NFL/NFC
961	Reichow, Jerry50	859	17.2	51t	11	12T	1961	*Mercer, Mike 63	39.0	59	2	12
962	Reichow, Jerry39	561	14.4	41	3	22T	1962	Mercer, Mike19	43.5	77	0	12
1963	Flatley, Paul51	867	17.0	62	4	10T	1963	Cox, Fred70	38.7	57	0	15
964	Brown, Bill48	703	14.6	64	9	11	1964	Walden, Bobby 72	46.4	73	0	1
1965	Flatley, Paul50	896	17.9	58	7	10T	1965	Walden, Bobby51	42.1	61	0	8
1966	Flatley, Paul50	777	15.0	41	3	12T	1966	Walden, Bobby60	41.1	70	0	9
1967	Osborn, Dave34	272	8.0	29	1 6	30T 9	1967	Walden, Bobby 75	41.6	76	0	DNO
1968 1969	Washington, Gene46 Washington, Gene39	756 821	16.3 21.1	61 83t	9	29	1968	Hill, King	41.0	53	0	DNQ
1970	Washington, Gene44	702	15.9	49t	4	16T/11T	1969 1970	McNeill. Tom61	40.0 38.0	56 64	0	10 25/12
1971	Grim, Bob45	691	15.3	55t	7	13T/7	1971	Lee, Bob89	39.6	58	0	20/10
1972	Gilliam, John 47	1,035	22.0	66t	7	10T/5T	1972	Eischeid, Mike62	42.7	61	1	5T/2T
1973	Gilliam, John42	907	21.6	54t	8	19T/8T	1973	Eischeid, Mike66	39.8	57	0	21/12
1974	Foreman, Chuck 53	586	11.1	66t	6	8/6	1974	Eischeid, Mike 73	36.1	50	1	25/12
1975	Foreman, Chuck 73	691	9.5	33	9	1/1	1975	*Clabo, Neil 73	41.1	62	2	7/4
1976	Foreman, Chuck55	567	10.3	41t	1	5/2	1976	Clabo, Neil 69	38.8	55	0	19/8
1977	Rashad, Ahmad51	681	13.4	48t	2	5T/1	1977	Clabo, Neil83	39.8	69	0	11/7
1978	Young, Rickey88	705	8.0	48	5	1/1	1978	Coleman, Greg51	39.0	59	1	14/7
1979	Rashad, Ahmad80	1,156	14.5	52t	9	2/1	1979	Coleman, Greg90	39.5	70	1	20/10
1980	Rashad, Ahmad	1,095	15.9	76t	5	5/4	1980	Coleman, Greg81	38.8	67	0	24/13
1981 1982	Brown, Ted83	694	8.4	63 29	2	3/2 32T/17T	1981	Coleman, Greg88	41.4	73 67	0	12/7
1983	Brown, Ted31 Nelson, Darrin51	207 618	6.7	68	0	321/1/1 33T/18T	1982 1983	Coleman, Greg58 Coleman, Greg91	41.1 41.5	65	0	13/9 12T/4T
1984	Lewis, Leo47	830	12.1 17.7	56	4	44/23	1984	Coleman, Greg82	42.4	62	0	7/2
1985	Jordan, Steve68	795	11.7	32	0	15/7	1985	Coleman, Greg 67	42.4	62	0	7/4
1986	Jordan, Steve58	859	14.8	68t	6	29T/12	1986	Coleman, Greg 67	41.4	69	0	11/7
1987	Carter, Anthony38	922	24.3	73t	7	48T/19T	1987	Coleman, Greg45	39.7	54	1	19/9
1988	Carter, Anthony72	1,225	17.0	67t	6	9T/7T	1988	Scribner, Bucky84	40.3	55	2	15T/8
1989	Carter, Anthony 65	1,066	16.4	50	4	17/12	1989	Scribner, Bucky72	39.8	55	0	19/9
1990	Carter, Anthony70	1,008	14.4	56t	8	12/6	1990	Newsome, Harry78	42.3	61	1	7T/5
1991	Carter, Cris 72	962	13.4	50	5	9T/4	1991	Newsome, Harry68	45.5	65	0	2/1
1992	Carter, Cris 53	681	12.8	44	6	33T/20	1992	Newsome, Harry 72	45.0	84	1	2/1
1993	Carter, Cris86	1,071	12.5	58	9	4T/4T	1993	Newsome, Harry90	42.9	64	0	12T/6T
1994	Carter, Cris122	1,256	10.3	65t	7	1/1	1994	Saxon, Mike77	42.9	67	0	7T/5
1995	Carter, Cris122	1,371	11.2	60t	17	2T/2T	1995	Saxon, Mike72	40.9	60	0	23T/11T
1996	Carter, Cris96	1,163	12.1	43t	10	5/4	1996	Berger, Mitch88	41.1	63	2	26/13
1997	Carter, Cris89	1,069	12.0	43	13	4/3	1997	Berger, Mitch	42.9	65	0	13T/5T
1998 1999	Carter, Cris78 Carter, Cris90	1,011 1,241	13.0	54t 68	12 13	11T/5 5T/2	1998	Berger, Mitch55	44.7	67	0	7T/3
2000	Carter, Cris96		13.8	53	9	6/3	1999 2000	Berger, Mitch61	45.4 44.7	75 60	0	2/1 4T/1
2000	Moss, Randy82	1,274 1,233	13.3 15.0	73t	10	16/7	2000	Berger, Mitch	43.5	67	0	7T/2T
2002	Moss, Randy106	1,347	12.7	60	7	3/1	2002	Richardson, Kyle62	39.9	59	1	28T/14
2003	Moss, Randy111	1,632	14.7	72	17	2/2	2003	*Johnson, Eddie56	39.1	55	1	27/14
2004	Wiggins, Jermaine71	705	9.9	39	4	28/14	2004	Bennett, Darren57	39.3	61	0	29/15
2005	Wiggins, Jermaine 69	568	8.2	24	1	29T/12T	2005	*Kluwe, Chris71	44.1	62	0	6/2
2006	Taylor, Travis 57	651	11.4	36	3	48T/26T	2006	Kluwe, Chris93	42.3	68	0	25/14
2007	Wade, Bobby54	647	12.0	40	3	52T/27T	2007	Kluwe, Chris81	44.7	70	0	8/4
2008	Wade, Bobby 53	645	12.2	59t	2	56T/24T	2008	Kluwe, Chris 73	47.6	62	1	4/3
2009	Rice, Sidney83	1,312	15.8	63	8	12T/6T	2009	Kluwe, Chris 73	43.9	60	0	15/7
2010	Harvin, Percy71	868	12.2	53t	5	21T/12T	2010	Kluwe, Chris83	43.0	59	0	21/11
2011	Harvin, Percy87	967	11.1	52t	6	6/4	2011	Kluwe, Chris77	45.7	60	0	13/4
2012	Harvin, Percy62	677	10.9	45	3	42t/25	2012	Kluwe, Chris72	45.0	59	0	22/10
2013	Jennings, Greg68	804	11.8	70t	4	39/21	2013	*Locke, Jeff	44.2	65	0	24/12
2014	Jennings, Greg59	742	12.6	38	6	58t/29t	2014	Locke, Jeff75	44.2	62	1	23/10
2015	*Diggs, Stefon52	720	13.8	40t	4	62t/30t	2015	Locke, Jeff	41.6	61	0	32/16
2016	Diggs, Stefon84	903	10.8	46	3	16/8	2016	Locke, Jeff74	42.6	72	0	29/14
2017	Thielen, Adam91	1,276	14.0	65t	4 9	8/4	2017	Quigley, Ryan71	42.2	56 70	0	32/16
2018 2019	Thielen, Adam	1,373 1,130	12.2 17.9	68 66	6	4t/3t 44t/24t	2018 2019	Wile, Matt	45.2 45.2	70 59	1 0	15/10 19/9
2020	Diggs, Stefon63 *Jefferson, Justin88	1,400	15.9	71t	7	15t/10	2019	Colquitt, Britton 62 Colquitt, Britton 54	45.2	59	2	22/11
	jerrerouri, juotiir00	1,400	13.3	/11	,	121/10	2020	corquitt, Difttoll	**J.I	زر	4	44/11

# #receptions/gross punt average ranks



Gene Washington was a Pro Bowl starter in 1969 and 1970 and was the 8th overall pick in the 1967 Draft from Michigan State.

SCO	RING					FIEL	D GOALS				
Year	Player TD	PAT	FG	Tot.	#NFL/NFC	Year	Player Att.	Made	Pct.	Long	#NFL/NFC
1961	Reichow, Jerry11	-	-	66	16T	1961	*Mercer, Mike21	9	42.9	34	11
1962	Christopherson, Jim	28	11	61	20	1962	Christopherson, Jim20	11	55.0	44	6T
1963	Cox, Fred	39	12	75	10	1963	Cox, Fred24	12	50.0	46	7T
1964	Cox, Fred	40	21	103	6	1964	Cox, Fred33	21	63.6	47	3
1965	Cox, Fred	44	23	113	3	1965	Cox, Fred35	23	65.7	53	1
1966	Cox, Fred	34	18	88	11	1966	Cox, Fred33	18	54.5	44	10
1967	Cox, Fred	26	17	77	8	1967	Cox, Fred33	17	51.5	44	7
1968 1969	Cox, Fred	31 43	19 26	88 121	6 1	1968 1969	Cox, Fred29 Cox, Fred37	19 26	65.5 70.3	45 48	3 1
1970	Cox, Fred – Cox, Fred –	35	30	125	1/1	1970	Cox, Fred46	30	65.2	47	8/5
1971	Cox, Fred	25	22	91	8T/4T	1971	Cox, Fred32	22	68.7	47	5/3
1972	Cox, Fred	34	21	97	9T/5T	1972	Cox, Fred33	21	63.6	43	13T/4T
1973	Cox, Fred	33	21	96	12/8	1973	Cox, Fred35	21	60.0	41	19T/9T
1974	Foreman, Chuck15	-	_	90	4T/3	1974	Cox, Fred20	12	60.0	46	14T/7T
1975	Foreman, Chuck22	-	-	132	2/1	1975	Cox, Fred17	13	76.4	52	6/4
1976	Cox, Fred	32	19	89	5/3	1976	Cox, Fred31	19	61.3	49	11/7
1977	Foreman, Chuck9	-	-	54	24T/9T	1977	Cox, Fred17	8	47.1	42	23/12
	White, Sammy9	-	-	54	24T/9T	1978	Danmeier, Rick19	12	63.2	47	18/11
1978	Danmeier, Rick –	36	12	72	19T/7T	1979	Danmeier, Rick22	13	59.1	44	22/11
1979	Danmeier, Rick –	28	13	67	30/12	1980	Danmeier, Rick26	16	61.5	47	18T/9
1980	Danmeier, Rick –	33	16	81	16T/7T	1981	Danmeier, Rick25	21	84.0	45	2/2
1981	Danmeier, Rick –	34	21	97	15/8	1982	Danmeier, Rick14	8	57.1	43	24T/12T
1982 1983	Danmeier, Rick	23 33	8 25	47 108	26/15 13/9	1983 1984	Ricardo, Benny33	25 20	75.8	47 54	14/7
1984	Ricardo, Benny –	30	20	90	24/12	1985	Stenerud, Jan23 Stenerud, Jan26	15	87.0 57.7	49	1/1 25/12
1985	Stenerud, Jan – Stenerud, Jan –	41	15	86	25/14	1986	Nelson, Chuck28	22	78.6	53	4/2
1986	Nelson, Chuck	44	22	110	4/3	1987	Nelson, Chuck24	13	54.2	51	27/13
1987	Nelson, Chuck	36	13	75	20T/10	1988	Nelson, Chuck25	20	80.0	49	6/2
1988	Nelson, Chuck	48	20	108	9T/4T	1989	Karlis, Rich39	31	79.5	51	5/3
1989	Karlis, Rich	27	31	120	3T/3T	1990	Igwebuike, Donald 16	14	87.5	48	4/1
1990	Igwebuike, Donald	19	14	61	39/21	1991	Reveiz, Fuad24	17	70.8	50	17/9
1991	Reveiz, Fuad	34	17	85	21T/11T	1992	Reveiz, Fuad25	19	76.0	52	12/6
1992	Reveiz, Fuad	45	19	102	12/5	1993	Reveiz, Fuad35	26	74.3	51	10T/6T
1993	Reveiz, Fuad	27	26	105	14T/7	1994	Reveiz, Fuad39	34	87.2	51	3/1
1994	Reveiz, Fuad	30	34	132	2T/1T	1995	Reveiz, Fuad36	26	72.2	51	13T/6T
1995	Reveiz, Fuad	44	26	122	7T/4T	1996	Sisson, Scott29	22	75.9	44	18T/8T
1996	Sisson, Scott	30	22	96	21/9	1997	Murray, Eddie17	12	70.6	49	28T/14
1997 1998	Carter, Cris13	- 59	3 (2pt)	84 164	26T/11T 1/1	1998 1999	Anderson, Gary35	35 19	100.0	53 44	2/1 23T/9T
1999	Anderson, Gary – Anderson, Gary –	46	35 19	103	20/7	2000	Anderson, Gary30 Anderson, Gary23	22	63.3 95.7	49	17T/9
2000	Anderson, Gary	45	22	111	11/6	2000	Anderson, Gary18	15	83.3	44	29/14
2001	Anderson, Gary	29	15	74	33T/15	2002	Anderson, Gary23	18	78.3	53	23/12
2002	Anderson, Gary	36	18	90	28T/14	2003	Elling, Aaron25	18	72.0	51	23T/12
2003	Elling, Aaron	48	18	102	17T/8T	2004	Andersen, Morten22	18	81.8	48	23T/11T
	Moss, Randy17	-	-	102	17T/8T	2005	Edinger, Paul34	25	73.5	56	12T/6T
2004	Andersen, Morten	45	18	99	20T/7T	2006	Longwell, Ryan25	21	84.0	49	22T/11
2005	Edinger, Paul	31	25	106	19/7	2007	Longwell, Ryan24	20	83.3	55	28/14
2006	Longwell, Ryan	27	21	90	31/14	2008	Longwell, Ryan34	29	85.3	54	8T/5T
2007	Longwell, Ryan	39	20	99	24T/11T	2009	Longwell, Ryan28	26	92.9	52	10T/4
2008	Longwell, Ryan	40	29	127	7T/6T	2010	Longwell, Ryan18	17	94.4	48	26/15
2009	Longwell, Ryan	54	26	132	3/2	2011	Longwell, Ryan28	22	78.6	53	25T/12T
2010 2011	Longwell, Ryan	30 38	17 22	81 104	28/15 23/13	2012 2013	*Walsh, Blair38 Walsh, Blair30	35	92.1	56 54	1/1
2012	Longwell, Ryan – *Walsh, Blair –	36	35	141	4/3	2013	Walsh, Blair35	26 26	86.7 74.3	54 55	13t/6t 15t/7
2012	Walsh, Blair	43	26	121	15/7	2014	Walsh, Blair39	34	87.2	54	1/1
2013	Walsh, Blair	29	26	107	20/10	2015	Forbath, Kai15	15	100.0	51	31/15
2015	Walsh, Blair	33	34	135	4/3	2017	Forbath, Kai38	32	84.2	53	9t/4t
2016	Forbath, Kai	11	15	56	48t/25t	2018	Bailey, Dan28	21	75.0	52	20/12
2017	Forbath, Kai	34	32	130	10t/5t	2019	Bailey, Dan29	27	93.1	50	8t/3t
2018	Bailey, Dan	30	21	93	23t/14t	2020	Bailey, Dan22	15	68.2	53	28/14
2019	Bailey, Dan	40	27	121	6/4	2021	Joseph, Greg38	33	86.8	55	5/1
2020	Cook, Dalvin17		3 (2pt)	108	18t/11t						



2021

Joseph, Greg.....--

Fred Cox holds the Vikings career scoring record with 1,365 points. He made 282 field goals and converted 519 extra points in his 15 seasons.

# **KICKOFF RETURNS**

KICI	OFF REIORN	13						PUI	II KETUKNA						
Year		No.	Yds.	Avg.	Long		#NFL/NFC	Year	Player	No.	Yds.	Avg.	Long		NFL/NFC
1961	*Mason, Tommy	25	603	24.1	42	0	15	1961	*Mason, Tommy	14	146	10.4	23	0	5
1962	Butler, Billy	26	588	22.6	45 35	0	17 17	1962	Butler, Billy	12	169	14.1	46	0	DNQ
1963 1964	Butler, Billy	33 26	713 597	21.6 23.0	35 34	0	17	1963 1964	Butler, Billy Butler, Billy	21 22	220 156	10.5 7.1	60t 32	0	4 12
1965	Butler, Billy *Rentzel, Lance	23	602	26.2	101t	1	10	1965	Mason, Tommy	9	63	7.0	17	0	DNO
1966	Fitzgerald, Mike	14	301	21.5	28	0	21	1966	Sharockman, Ed	9	95	10.5	76	0	DNQ
1967	Jones, Clinton	25	597	23.8	96t	1	14	1967	Grim, Bob	25	101	4.0	81	0	12
1968	*West, Charlie	22	576	26.1	82	0	6	1968	*West, Charlie	20	201	10.0	98t	1	4
1969	Jones, Clinton	17	444	26.1	71	0	7	1969	West, Charlie	39	245	6.3	55	Ó	6
1970	Jones, Clinton	19	452	23.7	41	0	17/7	1970	West, Charlie	29	169	5.8	53	0	24/10
1971	West, Charlie	24	556	23.0	36	0	19/13	1971	West, Charlie	18	94	5.2	16	0	22/9
1972	Gilliam, John	14	369	26.3	47	0	8/6	1972	Gilliam, John	16	110	6.8	23	0	13T/6T
1973	McClanahan, Brent	16	410	25.6	45	0	14/5	1973	Bryant, Bobby	25	140	5.6	16	0	26/12
1974	McClanahan, Brent	23	549	23.9	52	0	20/10	1974	Wallace, Jackie	25	191	7.6	30	0	30/15
1975	McClanahan, Brent	17	360	21.2	42	0	30/15	1975	Bryant, Bobby	19	125	6.6	16	0	25/15
1976	*Willis, Leonard	24	552	23.0	57	0	19T/8	1976	*Willis, Leonard	30	207	6.9	29	0	27T/13T
1977	Moore, Manfred	24	523	21.8	48	0	25/15	1977	Moore, Manfred	47	277	5.9	28	0	33/15
1978	*Miller, Kevin	40	856	21.4	38	0	24T/10T	1978	*Miller, Kevin	48	239	5.0	47	0	30/15
1979	Edwards, Jimmy	44	1,103	25.1	83	0	2/1	1979	Edwards, Jimmy	33	186	5.6	42	Ō	26/12
1980	Payton, Eddie	53	1,184	22.3	59	0	14T/7	1980	Payton, Eddie	34	251	7.4	19	0	25/13
1981	Payton, Eddie	39	898	23.0	99t	1	11/6	1981	Payton, Eddie	38	303	8.0	28	0	18/10
1982	Redwine, Jarvis	12	286	23.8	76	0	5/3	1982	Payton, Eddie	22	179	8.1	35	0	13/6
1983	Nelson, Darrin	18	445	24.7	50	0	3/1	1983	Bess, Rufus	21	158	7.5	23	0	25/13
1984	Nelson, Darrin	39	891	22.8	47	0	6/3	1984	Nelson, Darrin	23	180	7.8	21	0	19/9
1985	*Rhymes, Buster	53	1,345	25.4	88	0	5/4	1985	Nelson, Darrin	16	133	8.3	21	0	DNQ
1986	Bess, Rufus	31	705	22.7	43	0	9/4	1986	Bess, Rufus	23	162	7.0	15	0	20/10
1987	Guggemos, Neal	36	808	22.4	42	0	7T/5T	1987	Lewis, Leo	22	275	12.5	78t	1	5T/3T
1988	*Harris, Darryl	39	833	21.4	30	0	12T/4T	1988	Lewis, Leo	58	550	9.5	64	0	12/5
1989	Nelson, Darrin	14	307	21.9	32	0	DNQ	1989	Lewis, Leo	44	446	10.1	65	0	8/7
1990	Walker, Herschel	44	966	22.0	64	0	7/5	1990	Lewis, Leo	25	180	7.2	30	0	18T/12
1991	Nelson, Darrin	31	682	22.0	50	0	9/6	1991	Lewis, Leo	30	225	7.5	44	0	19/14
1992	Nelson, Darrin	29	626	21.6	53	0	10T/7	1992	Parker, Anthony	33	336	10.2	42	0	9/4
1993	*Ismail, Qadry	42	902	21.5	47	0	10/7	1993	*Guliford, Eric	29	212	7.3	50	0	21/10
1994	Ismail, Qadry	35	807	23.1	61	0	13/10	1994	*Palmer, David	30	193	6.4	20	0	24/11
1995	Ismail, Qadry	42	1,037	24.7	71	0	7T/2	1995	Palmer, David	26	342	13.2	74t	1	1/1
1996	Ismail, Qadry	28	527	18.8	32	0	38/19	1996	Palmer, David	22	216	9.8	69t	1	12/6
1997	Palmer, David	32	711	22.2	62	0	20/13	1997	Palmer, David	34	444	13.1	57	0	3/1
1998	Palmer, David	50	1,176	23.5	88t	1	18/9	1998	Palmer, David	28	289	10.3	53	0	14/8
1999	Tate, Robert	25	627	25.1	76t	1	4/3	1999	Moss, Randy	17	162	9.5	64t	1	DNQ
2000	*Walters, Troy	30 46	692	23.1 22.0	38 53	0	18/9	2000	*Walters, Troy	15 29	217 219	14.5	63 23	0	DNQ
2001 2002	Jacquet, Nate		1,012 516	21.5	53 51	0	24T/13 32/20	2001 2002	Jacquet, Nate	29	190	7.6 7.9	57	0	22/12 17/12
2002	Williams, Moe *Smith, Onterrio	24 27	588	21.8	46	0	24/13	2002	*Davis, Nick	24 35	247	7.9	52	0	25/11
2003	Campbell, Kelly	35	760	21.0	55	0	26/14	2003	*Howry, Keenan Burleson, Nate	25	214	8.6	91t	1	16/7
2005	Robinson, Koren	47	1,221	26.0	86t	1	5/1	2005	Moore, Mewelde	21	245	11.7	71t	1	3/2
2005	Johnson, Bethel	45	1,054	23.4	65	0	21/10	2005	Moore, Mewelde	36	365	10.1	71t	1	11/4
2007	*Allison, Aundrae	20	574	28.7	104t	1	3/1	2007	Moore, Mewelde	13	130	10.0	42	Ó	DNO
2007	Hicks, Maurice	29	690	23.8	38	0	24/13	2007	Berrian, Bernard	7	114	16.3	82t	1	DNO
2009	*Harvin, Percy	42	1,156	27.5	101t	2	4/3T	2009	Reynaud, Darius	30	308	10.3	36	ò	9T/4
2010	Harvin, Percy	40	933	23.3	95t	1	21/9	2010	Camarillo, Greg	39	359	9.2	52	0	16/9
2011	Harvin, Percy	16	520	32.5	104	1	DNO	2011	Sherels, Marcus	33	277	8.4	53	0	23/10
2012	Harvin, Percy	16	574	35.9	105t	1	DNQ	2012	Sherels, Marcus	32	287	9.0	77t	1	17/7
2013	*Patterson, Cordarrelle		1,393	32.4	109t	2	1/1	2013	Sherels, Marcus	22	335	15.2	86t	1	2/1
2014	Patterson, Cordarrelle		871	25.6	51	0	6/2	2013	Sherels, Marcus	27	297	11.0	35	ò	6/3
2015	Patterson, Cordarrelle		1,019	31.8	101t	2	1/1	2015	Sherels, Marcus	34	311	9.1	65t	1	12/7
2016	Patterson, Cordarrelle		792	31.7	104t	1	1/1	2016	Sherels, Marcus	21	292	13.9	79t	2	2/1
2017	McKinnon, Jerick	12	312	26.0	39	0	DNQ	2017	Sherels, Marcus	39	372	9.5	46	0	7/4
2018	Abdullah, Ameer	10	258	25.8	33	0	DNQ	2018	Sherels, Marcus	23	276	12.0	70	0	6/2
2019	Abdullah, Ameer	13	325	25.0	38	Ö	DNQ	2019	Hughes, Mike	14	104	7.4	23	Ö	DNQ
2020	Abdullah, Ameer	15	352	23.5	33	0	DNQ	2020	Beebe, Chad	9	42	4.7	13	0	DNQ
2021	*Nwangwu, Kene	18	579	32.2	99t	2	DNQ	2021	Westbrook, Dede	22	183	8.3	45	0	10/5
			5,5	32.2	336	-	20		beac		.03	0.5		-	

**PUNT RETURNS** 



Marcus Sherels holds the Vikings record with 5 career punt return TDs and holds the record with 2 in a season in 2016.

# INTERCEPTIONS

INTERCEPTIONS											
Year	Player	No.	Yds.	Avg.	Long		NFL/NFC				
1961	*Hawkins, Rip	5	70	14.0	34	0	16T				
1962	Sharockman, Ed	6	92	15.3	32	0	9T				
1963	Sharockman, Ed	5	93	18.6	47	1	14T				
1964	*Rose, George	6	48	8.0	32	1	5T				
1965	Sharockman, Ed	6	118	19.7	40	1	3T				
1966	Hackbart, Dale	5	73	14.6	41t	1	9T				
1967	Mackbee, Earsell	5	98	19.6	40	1	13T				
1968	Krause, Paul	7	82	11.7	29	0	7T				
1969	Bryant, Bobby	8	97	12.1	56	0	2T				
1970	Sharockman, Ed	7	132	18.8	43	1	5T/2T				
1971	West, Charlie	7	236	33.7	89	0	6T/3				
1972	Krause, Paul	6	109	18.1	35	2	7T/3T				
1973	Bryant, Bobby	7	105	15.0	46	1	3/1				
1974	Wright, Nate	6	91	15.2	44	Ó	9T/4T				
1975	Krause, Paul	10	201	20.1	81	Ö	2/1				
1976	Wright, Nate	7	47	6.6	21	Ö	6T/4T				
1977	Bryant, Bobby	4	44	11.0	41	0	29T/15T				
1978	Bryant, Bobby	7	69	9.9	23	0	6T/4T				
1979	Hannon, Tommy	4	85	21.3	52	0	32T/13T				
13/3		4	44		32	n					
1000	Wright, Nate			11.0			32T/13T				
1980	Turner, John	6	22	3.7	13	0	13T/4T				
1981	Hannon, Tommy	4	28	7.0	28	0	32T/20T				
	Teal, Willie	4	23	5.8	15	0	32T/20T				
1982	Teal, Willie	4	15	3.8	13	0	9T/4T				
1983	Turner, John	6	37	6.7	22	0	15T/8T				
	Swain, John	6	12	2.0	11	0	15T/8T				
1984	Bess, Rufus	3	7	2.4	7	0	53T/24T				
1985	Turner, John	5	62	12.4	25	0	21T/10T				
1986	Holt, Issiac	8	54	6.8	27	0	5T/4T				
1987	Browner, Joey	6	67	11.2	23	0	2T/2T				
1988	Lee, Carl	8	118	14.8	58t	2	2T/2T				
1989	Browner, Joey	5	70	14.0	34	ō	16T/9T				
1990	Browner, Joey	7	103	14.7	31	1	3T/2T				
1991	Browner, Joey	5	97	19.4	45	Ó	8T/5T				
1997		8		19.4							
	McMillian, Audray		157 49		61t 23	2	1T/1				
1993	Glenn, Vencie	5		9.8		0	14T/6T				
1994	Parker, Anthony	4	99	24.8	44t	2	21T/12T				
	Glenn, Vencie	4	55	13.8	32	0	21T/12T				
1995	*Thomas, Orlando	9	108	12.0	45t	1	1/1				
1996	Thomas, Orlando	5	57	11.4	34	0	11T/6T				
1997	Washington, D.	4	71	17.8	27	0	23T/16T				
1998	Hitchcock, Jimmy	7	242	34.6	79t	3	5T/2T				
1999	Griffith, Robert	3	0	0.0	0	0	43/21				
2000	Wong, Kailee	2	28	14.0	14	0	65T/34T				
	Tate, Robert	2	12	6.0	12	0	65T/34T				
2001	Griffith, Robert	2	25	12.5	14	0	72T/37T				
	*Kelly, Eric	2	-7	-3.5	2	0	72T/37T				
2002	Biekert, Greg	4	26	6.5	20	Ō	22T/11T				
2003	Russell, Brian	9	185	20.6	50	Ö	1T/1T				
2003	Winfield, Antoine	3	89	29.7	56	0	48T/23T				
2004	Sharper, Darren	9	276	30.7	92t	2	3/1				
2005		4	2/6 81	20.7	47	0	18T/7T				
2000	Smith, Dwight		33								
	Winfield, Antoine	4		8.3	26	1	18T/7T				
2007	Sharper, Darren	4	10	2.5	10	0	18T/7T				
2007	Smith, Dwight	4	112	28.0	93t	1	23T/11T				
	Sharper, Darren	4	61	15.3	41	1	23T/11T				
2008	Leber, Ben	2	29	14.5	28	0	31T/15T				
	Sapp, Benny	2	13	6.5	14	0	31T/15T				
	Winfield, Antoine	2	5	2.5	4	0	31T/15T				
	Williams, Madieu	2	-1	-0.5	0	0	31T/15T				
2009	Griffin, Cedric	4	-2	-0.5	0	0	23T/14T				
2010	Henderson, E.J.	3	10	3.3	10	0	31T/21T				
	Abdullah, Husain	3	5	1.7	5	Ō	31T/21T				
2011	Sanford, Jamarca	2	69	34.5	52	Ö	62T/41T				
2012	*Smith, Harrison	3	87	29.0	56t	2	29T/17T				
	Winfield, Antoine	3	37	12.3	31	0	29T/17T				
2013	Greenway, Chad	3	23	7.7	23	0	32T/18T				
2013	Smith, Harrison	5	150	30.0	23 81t	1					
							3t/2t				
2015	Newman, Terence	3	4	1.3	4	0	24t/10t				
2016	Rhodes, Xavier	5	133	26.6	100t	1	5t/2t				
2017	Smith, Harrison	5	42	8.4	19	0	5t/2t				
2018	Smith, Harrison	3	66	22.0	52	0	18t/10t				
	Harris, Anthony	3	33	11.0	33	0	18t/10t				
2019	Harris, Anthony	6	42	7.0	20t	1	1t/1				
2020	Smith, Harrison	5	33	6.6	16	0	4t/1t				
2021	Woods, Xavier	3	54	18.0	27	Ō	23T/11T				
	Barr, Anthony	3	11	3.7	8	0	23T/11T				
	,	-		2.7	-		/				

\*rookie #interception ranks

# TACKLES (DEFENSIVE ONLY) press box statistics since 2020

IACI	TES (DELENSIVE	UNLT)	press box statist	ics since 2t
Year	Plaver	Solo	Assists	Total
1961	*Hawkins, Rip	100	26	126
1962	Hawkins, Rip	74	16	90
1963	Hawkins, Rip	94	20	114
			38	99
1964	Hawkins, Rip	61		
1965	Vargo, Larry	78	10	88
1966	Warwick, Lonnie	66	26	92
1967	Warwick, Lonnie	90	23	113
1968	Page, Alan	66	30	96
1969	Warwick, Lonnie	70	6	76
1970	Warwick, Lonnie	60	11	71
1971	Hilgenberg, Wally	87	23	110
1972	Page, Alan	99	33	132
1973	Siemon, Jeff	112	43	155
1974	Siemon, Jeff	105	46	151
1975	Page, Alan	82	40	122
1976	Siemon, Jeff	120	41	161
1977	McNeill, Fred	92	44	136
1978	Siemon, Jeff	170	59	229
1979	Blair, Matt	132	37	169
1980	Studwell, Scott	151	54	205
1981	Studwell, Scott	156	74	230
1982	Studwell, Scott	85	37	122
1983	Studwell, Scott	132	83	215
1984	Studwell, Scott	142	71	213
1985	Studwell, Scott	107	97	204
1986	Browner, Joey	98	41	139
1987	Solomon, Jesse	92	29	121
1507	Browner, Joey	87	34	121
1988	Studwell, Scott	81	45	126
1989	Studwell, Scott	101	71	172
		99	54	153
1990	Merriweather, Mike			
1991	Merriweather, Mike	101	88	189
1992	Del Rio, Jack	110	39	149
1993	Del Rio, Jack	108	61	169
1994	Del Rio, Jack	118	67	185
1995	McDaniel, Ed	96	40	136
1996	Brady, Jeff	89	57	146
1997	McDaniel, Ed	77	58	135
1998	McDaniel, Ed	100	55	155
1999	McDaniel, Ed	110	56	166
2000	Wong, Kailee	94	40	134
2001	Wong, Kailee	90	26	116
2002	Biekert, Greg	72	75	147
2003	Chavous, Corey	86	22	108
2004	Henderson, E.J.	92	43	125
2005	Cowart, Sam	70	34	104
2005	Henderson, E.I.	95	47	142
		117	38	155
2007	Henderson, E.J.			
2008	Greenway, Chad	103	47	150
2009	Greenway, Chad	88	39	127
2010	Greenway, Chad	106	43	149
2011	Greenway, Chad	104	70	174
2012	Greenway, Chad	121	70	191
2013	Greenway, Chad	113	54	167
2014	Smith, Harrison	82	38	120
2015	*Kendricks, Eric	80	25	105
2016	Kendricks, Eric	86	40	126
2017	Kendricks, Eric	87	49	136
2018	Kendricks, Eric	77	43	120
2019	Kendricks, Eric	88	42	130
2020	Wilson, Eric	62	60	122
2020	Kendricks, Eric	81	62	143
2021	Nemantiko, Ent	01	UZ	140



Bobby Bryant is 2nd in Vikings history with 50 career interceptions.

# SACKS

SAL					
Year	Player Sac	:ks	1978 Mullaney, Mark9.0	1992 Doleman, Chris14.5	2009 Allen, Jared14.5
1961	Marshall, Jim6	5.0	1979 Mullaney, Mark8.0	1993 Doleman, Chris12.5	2010 Allen, Jared11.0
1962	Marshall, Jim	9.0	1980 *Martin, Doug5.0	Randle, John12.5	2011 Allen, Jared22.0
1963	Hultz, Don10	0.5	Mullaney, Mark5.0	1994 Randle, John13.5	2012 Allen, Jared 12.0
	Marshall, Jim 10	0.5	Sutherland, Doug5.0	1995 Randle, John 10.5	2013 Allen, Jared 11.5
1964	Marshall, Jim1	1.5	1981 Blair, Matt6.0	1996 Randle, John 11.5	2014 Griffen, Everson 12.0
1965	Marshall, Jim	7.5	Holloway, Randy6.0	1997 Randle, John15.5	2015 Griffen, Everson 10.5
1966	Marshall, Jim	7.0	Martin, Doug6.0	1998 Randle, John 10.5	2016 Hunter, Danielle 12.5
1967	*Page, Alan	3.5	1982 Martin, Doug 10.5	1999 Randle, John 10.0	2017 Griffen, Everson 13.0
1968	Page, Alan1	1.0	1983 Martin, Doug 12.0	2000 Randle, John8.0	2018 Hunter, Danielle14.5
	Eller, Carl15		1984 Holloway, Randy 5.0	2001 Hovan, Chris6.0	2019 Hunter, Danielle14.5
	Marshall, Jim15	5.0	Johnson, Charlie5.0	2002 Johnstone, Lance 7.0	2020 Ngakoue, Yannick5.0
1970	Eller, Carl 13	3.0	1985 Millard, Keith11.0	2003 *Williams, Kevin 10.5	2021 Wonnum, D.J8.0
	Page, Alan		1986 Millard, Keith 10.5	2004 Williams, Kevin 11.5	*rookie
1972	Eller, Carl	7.0	1987 Doleman, Chris 11.0	2005 Johnstone, Lance7.5	
	Eller, Carl1		1988 Millard, Keith8.0	2006 Scott, Darrion 5.5	
	Page, Alan1		Doleman, Chris8.0	2007 Edwards, Ray5.0	
	Page, Alan1		1989 Doleman, Chris 21.0	Leber, Ben5.0	
	Page, Alan 18		1990 Doleman, Chris 11.0	Udeze, Kenechi5.0	
1977	Eller, Carl19	5.0	1991 Randle, John9.5	2008 Allen, Jared14.5	
SPE	CIAL TEAM TAC	KLE!	5 citing press box statistics sinc	e 2020	
Year	Player Tack	les	1978 Allen, Nate20	1996 Walsh, Chris16	2014 Sendejo, Andrew13

Year	Player	Tackles	1978 Allen, Nate20	1996 Walsh, Chris16
	*Morris, Jack		1979* Nord, Keith21	1997 Morrow. Harold32
	Sumner, Charlie		1980 Nord, Keith26	1998 * Mavs. Kivuusama20
	Dillon, Terry		1981 Nord, Keith	1999 Morrow. Harold
	Sharockman, Ed		1982 Nord, Keith23	2000 Nelson, Jim29
	Barnes, Bill		1983 *Browner, Joey38	2001 Morrow, Harold17
	Hackbart, Dale		1984 Ashlev. Walker Lee28	2002 * Brewer, lack26
	Kirby, John		1985 Lee. Carl23	2003 *Henderson, E.J
	Denny, Earl		1986 Ashley, Walker Lee 25	2004 Winfield, Antoine 18
	Mike Reilly		1987 Ashley, Walker Lee21	2005 Owens, Richard22
	Hackbart, Dale		1988 Henderson, Wyman23	2006 Farwell, Heath
	Gersbach, Carl		1989 Dusbabek, Mark23	2007 Farwell. Heath
	West, Charlie		1990 McMillian, Audray20	2008 Abdullah, Husain24
	Martin, Amos		1991 Eilers. Pat	2009 Onatolu, Kenny24
	Martin, Amos		1992 Reed, Jake21	2010 Farwell, Heath19
	McNeill, Fred		1993 Manusky, Greg26	2011 Frampton, Eric
	Blair, Matt		1994 Abrams. Bobby28	2012 McKenzie. Tvrone20
	Allen, Nate		1995 Griffith. Robert29	2013 Blanton, Robert

2014	Sendejo, Andrew13	
2015	*Waynes, Tre16	
2016	Cole, Audie13	
2017	*Gedeon, Ben16	
	Kearse, Jayron 18	
2019	*Boyd, Kris11	
2020	*Metellus, Josh7	
2021	Dye, Troy 10	

\*rookie



From 1987-92, the Vikings were represented by either Chris Doleman ('87, '88, '89, '90, '92), Keith Millard ('88, '89) or Henry Thomas ('91, '92) in the Pro Bowl. Millard was the 1989 NFL Defensive Player of the Year by Associated Press, only the 2nd Vikings player to earn the award.

# VIKINGS INDIVIDUAL RECORDS

1961-77 - 14 games; 1978-2020 - 16 games; 2021- 17 games

Note: The 1982 regular season was reduced to nine games and the 1987 season to 15 games due to players' strike

# COACHES

# Games

- 259 Bud Grant, 1967-83, 85
- 100 Dennis Green, 1992-01
- 129 Mike Zimmer, 2014-21
- 95 Jerry Burns, 1986-91

# Wins

- Bud Grant, 1967-83, '85 158
- Dennis Green, 1992-01 97
- Mike Zimmer, 2014-21

## Jerry Burns, 1986-91 **Consecutive Wins**

- Bud Grant, 1974-75
  - Bud Grant, 1969
  - Dennis Green, 1999-00 10
  - Bud Grant, 1973
  - Dennis Green, 1998-99
- Mike Tice, 2002-03 Losses

# Bud Grant, 1967-83, 85

- Dennis Green, 1992-01
- Mike Zimmer, 2014-21 **Consecutive Losses**

# Norm Van Brocklin, 1961

- Norm Van Brocklin, 1961-62 Les Steckel, 1984
- Leslie Frazier, 2011

- Winning Percentage 62.0 Bud Grant, 1967-83, 85 (158-96-5)
  - 61.0 Dennis Green, 1992-01 (97-62)
  - Mike Zimmer, 2014- (72-56-1) 56.2 54.7 Jerry Burns, 1986-91 (52-43)

# Seasons

- Bud Grant, 1967-83, 85 10
- Dennis Green, 1992-01 Mike 7immer, 2014-21
- Norm Van Brocklin, 1961-66

## lerry Burns, 1986-91 Consecutive Winning Seasons

# Bud Grant, 1973-78

- Dennis Green, 1996-00
- Bud Grant, 1968-71
- Jerry Burns, 1986-89

# **Division Titles**

- Bud Grant, 1968-71, '73-78, '80
- Dennis Green, 1992, '94, '98, 2000
- Mike Zimmer, 2015, '17
- Brad Childress, 2008-09

# Jerry Burns, 1989

# Consecutive Division Titles

- Bud Grant, 1973-78
  - Bud Grant, 1968-71
  - 2 Brad Childress, 2008-09

# **SERVICE**

# Most Seasons

- lim Marshall, 1961-79 19 Mick Tingelhoff, 1962-78 17
- Carl Eller, 1964-78
- Ron Yary, 1968-82
- Roy Winston, 1962-76
- Fred Cox, 1963-77

# **Most Games Played**

- lim Marshall, 1961-79 270
- Mick Tingelhoff, 1962-78 24N Fred Cox. 1963-77 210
- 2019 Carl Eller, 1964-78
- 202 Scott Studwell, 1977-90
- lost Consecutive Games Played

#### 270 Jim Marshall, 1961-79

- Mick Tingelhoff, 1962-78
- 210 Fred Cox. 1963-77

# Most Games Started

- 270 Iim Marshall, 1961-79
- Mick Tingelhoff, 1962-78 24N Carl Filer 1964-78 201

- Most Consecutive Games Started
  - 270 Jim Marshall, 1961-79
  - Mick Tingelhoff, 1962-78

# 181 Tim Irwin, 1982-93

# SCORING

# **Most Seasons Leading Team**

- Fred Cox, 1963-73, 1976
- Ryan Longwell, 2006-11
- Rick Danmeier 1978-82
- Fuad Reveiz, 1991-95
- 5 Gary Anderson, 1998-02

# Most Consecutive Seasons Leading Team

- Fred Cox. 1963-73
- Ryan Longwell, 2006-11
- Rick Danmeier, 1978-82
- Fuad Reveiz, 1991-95
- Gary Anderson, 1998-02

# DUINTS

#### Career

- 1.365 Fred Cox. 1963-77 (519-pat. 282-fg)
- 670 Cris Carter, 1990-01 (110-td, 5-2 pt)
- 633 Ryan Longwell, 2006-11 (228-pat, 135-fg)
- Adrian Peterson, 2007-16 (102-td, 1-2 pt) 598 Fuad Reveiz, 1991-95 (199-pat, 133-fg)

#### Season 164

- Gary Anderson, 1998 (59-pat, 35-fg) 141
- Blair Walsh, 2012 (36-pat, 35-fg) Blair Walsh, 2015 (33-pat, 34-fg)
- 132 Ryan Longwell, 2009 (54-pat, 26-fg)
- Fuad Reveiz, 1994 (30-pat, 34-fg) 132
- 132 Chuck Foreman, 1975 (22-td) Most Seasons, 100 or More Points
  - Fred Cox, 1964-65, 1969-70
    - Fuad Reveiz, 1992-95
    - Blair Walsh, 2012-15

    - Gary Anderson, 1998-2000 Ryan Longwell, 2008-09, 2011

# Season, Rookie

- 141 Blair Walsh, 2012 (36-pat, 35-fg)
- 106 Randy Moss, 1998 (17-td, 2-2 pt)

#### 78 Adrian Peterson, 2007 (13-td)

- Chuck Foreman, @ Buf., 12/20/75 (4-tds)
- Ahmad Rashad, vs. SF, 9/2/79 (4-tds)

  Dalvin Cook, @ GB, 11/1/20, (4-tds)
- 24 Rich Karlis, vs. LA Rams, 11/5/89 (7-fg)

## 71 Game, Opponent

- Shaun Alexander. @ Sea., 9/29/02 (5-tds)
- Paul Hornung, @ G.B., 9/16/62 (3-tds, 4-pat, 2-fg)

# **Most Consecutive Games Scoring**

#### 151 Fred Cox, 1963-73 TOUCHDOWNS

# **Most Seasons Leading Team**

- Adrian Peterson, 2007-13, 2015
- Bill Brown, 1964, 1966-68, 1972
- Ted Brown, 1980-81, 1983-85 Cris Carter, 1993, 1995-97, 1999

# Randy Moss, 1998, 2000-01, 2003-04

- Most Consecutive Seasons Leading Team
  - Adrian Peterson, 2007-13 Chuck Foreman, 1974-77

## Career

- 110 Cris Carter, 1990-01 (110-p)
- 102 Adrian Peterson, 2007-16 (97-r, 5-p)
- Randy Moss, 1998-04, 10 (92-p, 1-rt) 93
- Bill Brown, 1962-74 (52-r, 23-p, 1-rt) 76 75 Chuck Foreman, 1973-79 (52-r. 23-n)

## Season

- Chuck Foreman, 1975 (13-r, 9-p)
- Adrian Peterson, 2009 (18-r)
- 17 Cris Carter, 1995 (17-p)
- Randy Moss, 1998 (17-p) 17
- Randy Moss, 2003 (17-p) 17 Dalvin Cook, 2020 (16-r, 1-p)

#### 16 Bill Brown, 1964 (7-r, 9-p)

Season. Rookie Randy Moss, 1998 (17-p)

#### 13 Adrian Peterson, 2007 (12-r, 1-p) Game

- Chuck Foreman, @ Buf.,12/20/75 (2-r, 2-p)
- Ahmad Rashad, vs. S.F., 9/2/79 (4-p) Dalvin Cook, @ GB, 11/1/20, (3-r, 1-p)

# Game, Opponent

- 6 Alvin Kamara, @ N.O., 12/25/20 Most Consecutive Games Scoring TD
  - Randy Moss, 2003-04 10
  - Dalvin Cook, 2020 7
  - Moe Williams, 2002
  - Cris Carter, 1999 Randy Moss, 1998
  - Chuck Foreman, 1974
  - Tommy Mason, 1965 Bill Brown, 1968
  - Ted Brown 1980 Cris Carter, 1996-1997
  - Cris Carter 1998-99 6 Adrian Peterson, 2011
  - Cordarrelle Patterson, 2013-14 Adam Thielen, 2018

- Most Attempted, Career 538 Fred Cox, 1963-77
- 233 Ryan Longwell, 2006-11 217 Gary Anderson, 1998-02

POINTS AFTER TOUCHDOWN

# Most Attempted, Season

- 59 Gary Anderson, 1998
- 55 Ryan Longwell, 2009
- 49 Chuck Nelson, 1988
- 48 Fred Cox, 1975 48

# Aaron Elling, 2003 Most Attempted, Game

- Fred Cox, vs. Bal., 9/28/69 Fred Cox, vs. Pit., 11/23/69
- Fred Cox, vs. Hou., 10/13/74 Chuck Nelson, @ T.B., 10/23/88

#### Most Made, Career

- 519 Fred Cox. 1963-77
- 228 Ryan Longwell, 2006-11

# Gary Anderson, 1998-02

- Most Made, Season
  - 59 Gary Anderson, 1998
  - 54 Ryan Longwell, 2009
  - 48 Chuck Nelson, 1988 48 Aaron Elling, 2003
- Most Made, Game Fred Cox vs Bal 9/28/69
  - Fred Cox vs Pit 11/23/69

# Chuck Nelson, @ T.B., 10/23/88

- Most Made, Game, Opponent
  - Jim Bakken, @ Stl., 10/6/63 Roger LeClerc, @ Chi., 12/17/61

# Will Lutz, @ N.O., 12/25/20

- **Most Consecutive Made** 
  - 199 Fred Cox 1968-74 151 Gary Anderson, 1998-01

# 133 Fred Cox. 1964-68

Highest Percentage, Career (minimum 200 made)

#### 99.1 Gary Anderson, 1998-02 (215-217)

- Most Made, No Misses, Season
  - 59 Gary Anderson, 1998 48 Aaron Elling, 2003

#### 46 Gary Anderson, 1999 FIFI D COALS

- Most Attempted, Career
- 455 Fred Cox. 1963-77 Fuad Reveiz, 1990-95 171

#### 158 Blair Walsh, 2012-16

- Most Attempted, Season
  - 46 Fred Cox, 1970
  - 39 Rich Karlis, 1989
  - 39 Fuad Reveiz, 1994
- 39 Blair Walsh, 2015 Most Attempted, Game

  - Rich Karlis, vs. LA Rams, 11/5/89
  - Fred Cox, vs. N.O., 9/27/70 Fred Cox, @ Chi., 9/23/73
  - Fred Cox, vs. Cle., 11/4/73
  - Rich Karlis, vs. Cin., 12/25/89
  - Fuad Reveiz, vs. G.B., 9/26/93
  - Gary Anderson, @ Bal., 12/13/98 Ryan Longwell, vs. Ind., 9/14/08
  - Blair Walsh, @ Tenn., 9/11/16

# Kai Forbath, vs. Bal., 10/22/17

# Most Attempted, Game, Opponent

#### Garo Yepremian, vs. Det., 11/13/66 7 Jason Hanson, @ Det., 10/17/99

## Most Made, Career 282 Fred Cox, 1963-77

#### 135 Ryan Longwell, 2006-11 Fuad Reveiz, 1990-95 133

34

- 133 Blair Walsh, 2016 Most Made, Season
  - Gary Anderson, 1998 Blair Walsh, 2012 25 35

#### Fuad Reveiz, 1994 34 Blair Walsh, 2015 Most Made, Season, Rookie

- Blair Walsh, 2012 Mike Mercer, 1961 Most Made, Game
  - Rich Karlis, vs. LA Rams, 11/5/89 6 Gary Anderson, @ Bal., 12/13/98 6 Kai Forbath, vs. Bal., 10/22/17

## Most Made, Game, Opponent 6 Garo Yepremian, vs. Det., 11/13/66

- 6 Jason Hanson, @ Det., 10/17/99
- MINNESOTA VIKINGS | VIKINGS.1RMG.COM

# Most Made, No Misses, Game

Rich Karlis, vs. LA Rams, 11/5/89

# Most Made, One Quarter

Many times, last Blair Walsh, @ Stl., 12/16/12 (2nd)

# Most Consecutive Field Goals Made

35 Gary Anderson, 1998
 31 Fuad Reveiz, 1994-95

Most Consecutive Games Made FG

# 31 Fred Cox, 1968-70

# **Longest Field Goal**

56 Paul Edinger, vs. G.B., 10/23/05 Blair Walsh, @ Hou., 12/23/12

Greg Joseph, vs. Det., 10/10/21

55 Ryan Longwell, @ Chi., 10/14/07

Blair Walsh, vs. Jax., 9/9/12 55

55 Blair Walsh. @ Sea., 11/4/12

55 Blair Walsh vs Atl 9/28/14 55 Blair Walsh, @Buf., 10/19/14

54 lan Stenerud, vs. Atl., 9/16/84

Paul Edinger, vs. Chi., 1/1/06 Ryan Longwell, vs. G.B., 11/9/08

54 Ryan Longwell, @ Jax., 11/23/08

54 Blair Walsh, vs. G.B., 12/20/12 54 Blair Walsh, vs. Pit., 9/29/13

54 Blair Walsh. @ Ari., 12/10/16

## Longest Field Goal, Opponent 62 Matt Prater, @ Ari., 9/19/21

61 Greg Zuerlein, vs. Stl., 11/8/15

Mason Crosby, vs. G.B., 10/23/11 58

Matt Prater, vs. Det., 11/6/16

Most Made, 50 or More Yards, Career 24 Blair Walsh, 2012-16

11 Ryan Longwell, 2006-11

8 Fuad Reveiz, 1990-95

# Most Made, 50 or More Yards, Season

10 Blair Walsh, 2012 Rvan Longwell, 2008 6

Blair Walsh, 2015

Kai Forbath, 2017

Most Made, 50 or More Yards, Game

## 3 Blair Walsh, @ StL., 12/16/12 Highest Field Goal Percentage, Career

(100 made)

86.0 Ryan Longwell, 2006-11 (135-157) 84.5 Gary Anderson, 1998-02 (109-129)

84.2 Blair Walsh, 2012-15 (133-158)

77.8 Fuad Reveiz, 1990-95 (133-171) 62.0 Fred Cox, 1963-77 (282-455)

Highest Field Goal Percentage,

## Season (Oualifiers)

100.0 Gary Anderson, 1998 (35-35) 95.7 Gary Anderson, 2000 (22-23)

94.4 Ryan Longwell, 2010 (17-18) 93.1 Dan Bailey, 2019 (27-29)

92.9 Ryan Longwell, 2009 (26-28)

#### SAFETIES Career

Jared Allen, 2008-12 2.5

Chris Doleman, 1985-93, '99

2.0 Carl Eller, 1964-78 2.0 Alan Page, 1967-78

# Season

Alan Page, 1971

2 Jared Allen, 2008 Game

Many Times, last vs. lax., M. Glennon

sacked in EZ by Ifeadi Odenigbo

# RUSHING

# Most Seasons Leading Team

Adrian Peterson, 2007-13, 2015

Chuck Foreman, 1973-78

Robert Smith, 1995-00

5 Darrin Nelson, 1983, 1985-88

#### Most Consecutive Seasons Leading Team Adrian Peterson, 2007-13

Chuck Foreman, 1973-78

Robert Smith, 1995-00

# ATTEMPTS

Career

2.418 Adrian Peterson, 2007-16 1.627 Bill Brown, 1962-74

1,529 Chuck Foreman, 1973-79

1,411 Robert Smith, 1993-00

## Season

290

363 Adrian Peterson, 2008

Adrian Peterson, 2012 348

Adrian Peterson, 2015 327

# Season, Rookie

Adrian Peterson, 2007 238

Alfred Anderson, 1984 182 Chuck Foreman, 1973

# Game

35 Adrian Peterson, vs. Chi., 12/1/13

34 Adrian Peterson, vs. G.B., 12/30/12

Chuck Foreman, vs. S.D., 11/23/75 33

Chuck Foreman, @ Det., 12/17/77 33

22 Terry Allen, @ Pit., 12/20/92

33 Scottie Graham, vs. K.C., 12/26/93

# Game, Opponent

Walter Payton, @ Chi., 11/20/77 40

36 James Jones, vs. Det., 9/7/86

Earl Campbell, vs. N.O., 11/24/85

Consecutive Attempts Without Fumble

478 Robert Smith, 1996-98

349 Scottie Graham, 1993-96

# VARDS

# Career

11,747 Adrian Peterson, 2007-16

Robert Smith 1993-00 6.818

Chuck Foreman, 1973-79 5.887 5.757 Bill Brown, 1962-74

Season 2.097

Adrian Peterson, 2012 Adrian Peterson, 2008 1,760

Dalvin Cook, 2020 1,557

1 521 Robert Smith, 2000 1485 Adrian Peterson, 2015

1383 Adrian Peterson 2009

Adrian Peterson, 2007 1 341

1,298 Adrian Peterson, 2010 1,296 Michael Bennett, 2002

#### Season, Rookie 1,341 Adrian Peterson, 2007

801 Chuck Foreman, 1973

773 Alfred Anderson 1984 Game

> 296 Adrian Peterson, vs. S.D., 11/4/07

Adrian Peterson, @ Chi., 10/14/07 224 Adrian Peterson, @ Stl., 12/16/12

211 Adrian Peterson, vs. Chi., 12/1/13

210 Adrian Peterson, @ G.B., 12/2/12

Dalvin Cook, vs. Det., 11/8/20

Dalvin Cook, vs. Pit., 12/9/21 205

203 Adrian Peterson, @ Oak., 11/15/15 200 Chuck Foreman, @ Phi., 10/24/76

199 Adrian Peterson, vs. G.B., 12/30/12

#### 192 Adrian Peterson, vs. G.B., 11/9/08 Game, Rookie

Adrian Peterson, vs. S.D., 11/4/07 296

Adrian Peterson, @ Chi., 10/14/07 224 Onterrio Smith, @ Chi., 12/14/03

# Game, Opponent

Walter Payton, @ Chi., 11/20/77

Barry Sanders, vs. Det., 11/24/91 220

719 James Wilder, vs. T.B., 11/6/83

#### 203 Earl Campbell, @ Hou., 12/21/80

Longest Run (All TDs)

Chester Taylor, @ Sea., 10/22/06 95

Michael Bennett, @ T.B., 11/3/02 85

Chester Taylor, @ S.F., 12/9/07

Adrian Peterson, @ G.B., 12/2/12

Adrian Peterson, @ St.L., 12/16/12

80 Clinton Jones, vs. Chi., 11/2/69

Adrian Peterson, vs. Det., 9/26/10 80

Adrian Peterson, @ Oak., 11/15/15 80

72 Robert Smith, @ Buf., 8/31/97

Michael Bennett, vs. NYG, 11/10/02 78

Adrian Peterson, vs. Det., 9/8/13 78

# Longest Run, Opponent

Tony Dorsett, vs. Dal., 1/3/83 (td)

91 Damien Williams, @ KC, 11/3/19 (td) Robert Griffin III, @ Was., 10/14/12 (td)

James Wilder, vs. T.B., 11/6/83 (td)

Kalen Ballage, vs. Mia, 12/16/18(td)

# Most Seasons, 1,000+ Yards

Adrian Peterson, 2007-10, 2012-13, 2015 4 Robert Smith 1997-00

Chuck Foreman, 1975-77

Most Consecutive Seasons, 1,000+ Yards

4 Robert Smith, 1997-00

4 Adrian Peterson, 2007-10

Chuck Foreman, 1975-77 Most Games, 100+ Yards, Career

49 Adrian Peterson, 2007-16 Robert Smith, 1993-00 29

19 Dalvin Cook, 2017-Chuck Foreman 1973-79

Michael Bennett, 2001-05 Bill Brown, 1962-74

## Most Games, 100+ Yards, Season 10 Adrian Peterson, 2008

10 Adrian Peterson, 2012

8 Robert Smith, 2000

8 Dalvin Cook, 2020

Adrian Peterson, 2015 Robert Smith, 1997

Adrian Peterson, 2007

Chuck Foreman, 1975

Robert Smith, 1998 Michael Bennett, 2002

Adrian Peterson, 2010

Adrian Peterson, 2013

Dalvin Cook, 2019

# Most Consecutive Games, 100+ Yards

Adrian Peterson, 10/21/12-12/16/12 Robert Smith, 11/6/00-11/30/00

Michael Bennett, 10/27/02-11/17/02 4

4 Adrian Peterson, 10/12/08-11/9/08

Chuck Foreman, 11/9/75-11/23/75 Adrian Peterson, 9/23/07-10/14/07

Adrian Peterson, 11/30/08-12/14/08 Adrian Peterson, 11/1/15-11/15/15

Dalvin Cook, 9/8/19-9/22/19

Dalvin Cook, 12/6/20-12/20/20

## AVERAGE GAIN Career (700 att.)

4.90 Adrian Peterson, 2007-16 (2,418-11,747)

4.75 Robert Smith, 1993-99 (1.116-5.297)

4.45 Michael Bennett, 2001-05 (723-3.174) Season (Qualifiers)

6.0 Adrian Peterson, 2012 (348-2,097)

5.6 Adrian Peterson, 2007 (238-1,341)

5.5 Robert Smith, 1997 (232-1,266)

Game (10 att.) 12.2 Tommy Mason, vs. Bal., 11/17/63 11.7 Terry Allen, @ G.B., 9/6/62

# 11.4 Michael Bennett, @ T.B., 11/3/02

TOUCHDOWNS

Most Seasons Leading Team 8 Adrian Peterson, 2007-13, 2015

6 Chuck Foreman, 1973-78

Ted Brown, 1980-81, 1983-86

**Most Consecutive Seasons** Leading Team

Adrian Peterson, 2007-13

6 Chuck Foreman, 1973-78 4 Ted Brown 1983-86

Career Adrian Peterson, 2007-16 97

Chuck Foreman, 1973-79 52

52 Bill Brown, 1962-74 40 Ted Brown, 1979-86

Season Adrian Peterson, 2009 18

Dalvin Cook, 2020

13 Dalvin Cook, 2019 13 Chuck Foreman, 1975

12

Chuck Foreman, 1976 13 Terry Allen, 1992

Season, Rookie

Adrian Peterson, 2007 12 5 Fran Tarkenton, 1961 D.I. Dozier, 1987

Onterrio Smith, 2003

Game

3 Tommy Mason, @ S.F., 10/24/65

Clinton Jones, vs. Det., 11/15/70 3

Chuck Foreman, @ G.B., 9/15/74 Chuck Foreman, vs. S.D., 11/23/75

D.I. Dozier, vs. Den., 10/26/87

Herschel Walker, @ Phoe., 10/27/91 3 Daunte Culpepper, vs. Chi., 9/3/00

Onterrio Smith, vs. K.C., 12/20/03

Artose Pinner, @ Det., 12/10/06 Adrian Peterson, @ Chi., 10/14/07

Adrian Peterson, vs. S.D., 11/4/07

Chester Taylor, vs. Oak., 11/18/07 Adrian Peterson, @ Cle., 9/13/09

Adrian Peterson, vs. Buf., 12/5/10 Adrian Peterson, vs. Ari., 10/9/11

Matt Asiata, vs. Phi., 12/15/13

Matt Asiata, vs. Atl., 9/28/14 Matt Asiata, vs. Was., 11/2/14

Dalvin Cook, @ GB, 11/1/20 Game, Opponent ĥ Alvin Kamara, @ N.O., 12/25/20

> 4 Lenny Moore, @ Bal., 10/1/61 Billy Kilmer, vs. S.F., 10/15/61 4

Barry Sanders, vs. Det., 11/24/91 4 Marshall Faulk, @ St.L, 12/10/00

#### Shaun Alexander, @ Sea., 9/29/02 Most Consecutive Games w/Rushing TD

Moe Williams, 2002 Dalvin Cook, 2020

6 Bill Brown, 1968

# PASSING

# **Most Seasons Leading Team**

- Fran Tarkenton, 1961-66, 1972-78 13
- Tommy Kramer, 1979-82, 1984-86

## **Most Consecutive Seasons** Leading Team

- Fran Tarkenton, 1972-78
  - Fran Tarkenton, 1961-66
  - Daunte Culpepper, 2000-04
  - Tommy Kramer, 1979-82

# RATING

# Highest, Career (1.500 att.)

- 103.5 Kirk Cousins, 2018-Present
- Daunte Culpepper, 1999-05 91.5
- Brad Johnson, 1992-98, 2005-06
- Fran Tarkenton, 1961-66, 1972-78

# Highest, Season (qualifiers)

- 110.9 Daunte Culpepper, 2004
- 107.4 Kirk Cousins, 2019
- 107.2 Brett Favre, 2009
- 106.0 Randall Cunningham, 1998 Game (20 att.)

- 157.2 Gus Frerotte, vs. S.F., 9/28/03
- 154.4 Teddy Bridgewater, vs. Chi., 12/20/15
- Fran Tarkenton, vs. Hou., 10/13/74 151.3 Daunte Culpepper, vs. G.B., 12/24/04

# **ATTEMPTS**

- Career 4 569 Fran Tarkenton, 1961-66, 1972-78
  - 3 648 Tommy Kramer, 1977-89
  - 2.607 Daunte Culpepper, 1999-05

- Season
  - Warren Moon, 1995 606
  - 606 Kirk Cousins, 2018
  - Warren Moon, 1994 601
- Tommy Kramer, 1981 593 Game

#### 63 Rich Gannon, @ N.E., 10/20/91

- 62 Steve Dils, @ T.B., 9/5/81
- 61 Tommy Kramer, @ N.E., 12/16/79

#### Game, Opponent

- Drew Bledsoe, @ N.E., 11/13/94 70
- Troy Aikman, @ Dal., 11/26/98
- Doug Williams, vs. T.B., 11/16/80 Sam Bradford, @ Stl., 12/16/12

# COMPLETIONS

- Career 2.635
  - Fran Tarkenton, 1961-66, 1972-78 Tommy Kramer, 1977-89 2 011
- 1.678 Daunte Culpepper, 1999-05 Season

#### 425 Kirk Cousins, 2018

- 395 Sam Bradford, 2016
- 379 Daunte Culpepper, 2004
- 377 Warren Moon, 1995

## Game

- 40 Kirk Cousins, vs. Buf., 9/23/18 38 Tommy Kramer, vs. Cle., 12/14/80
- Tommy Kramer, vs. G.B., 11/29/81 Steve Dils. @ T.B., 9/5/81 38
- 37 Daunte Culpepper, @ Phi., 9/20/04

#### Game, Opponent 45

- Drew Bledsoe, @ N.E., 11/13/94
- Ben Roethlisberger, vs. Pit., 9/29/13 Drew Bledsoe, vs. Buf., 9/15/02
- Sam Bradford, Stl., 12/16/12
- Ryan Tannehill, @ Mia., 12/21/14 35

- Consecutive Passes Completed
  16 Tommy Kramer, @ G.B., 11/11/79

14 Wade Wilson, vs. Det., 11/6/88

#### COMPLETION PERCENTAGE Career (1,500 att.)

# 68.3 Kirk Cousins, 2018- (1,453-2,127)

- Daunte Culpepper, 1999-05 (1,678-2,607)
- Brad Johnson, 1992-98, 2005-06 (1 036-1 670)
- 576 Fran Tarkenton, 1961-66, 1972-78
- (2,635-4,569) Season (qualifier)

## 71.6

- 70.1
- Sam Bradford, 2016 (395-552) Kirk Cousins, 2018 (425-606) 69.2
- Daunte Culpepper, 2004 (379-548) Kirk Cousins, 2019 (307-444) 69.1
- Brett Favre, 2009 (363-531) 68.4

# Game (20 attempts)

# 88.5 Kirk Cousins, vs. Wash., 10/24/19 (23-26)

- 88.0 Brett Favre, vs. Sea., 11/22/09 (22-25)
- 87 N Case Keenum, vs. Cin., 12/17/17 (20-23))

#### **YARDS GAINED** Career

33,098 Fran Tarkenton, 1961-66, 1972-78

24.775 Tommy Kramer, 1977-89 Daunte Culpepper, 1999-05 20 162

# Season

- 4.717 Daunte Culpepper, 2004
- Kirk Cousins, 2018 4.298
- 4,265 Kirk Cousins, 2020
- 4.264 Warren Moon, 1994 4,228 Warren Moon, 1995

# Game

- 490 Tommy Kramer, @ Was., 11/2/86 (OT)
  - 456 Tommy Kramer, vs. Cle., 12/14/80
- 449 loe Kapp. vs. Bal., 9/28/69

#### 446 Brett Favre, vs. Ari., 11/7/10

- Game, Opponent Doug Williams, vs. T.B., 11/16/80 486
  - Jared Goff, @ L.A.R., 9/27/18
  - Drew Bledsoe, vs. Buf., 9/15/02

# Most Seasons, 3,000+ Passing Yards 5 Tommy Kramer, 1979-81, 1985-86

- 4 Daunté Culpepper, 2000, 2002-04
- 4 Kirk Cousins, 2018-21

# Most Games, 300+ Passing Yards, Career 20 Kirk Cousins, 2018-

- 19 Tommy Kramer, 1977-89
- 19 Daunte Culpepper, 1999-05
- Most Games, 300+ Passing Yards, Season

# Warren Moon, 1994

- 6 Daunte Culpepper, 2004
- Brett Favre, 2009
- Kirk Cousins, 2021 Tommy Kramer, 1981
- Tommy Kramer, 1985
- Daunte Culnenner, 2000 Kirk Cousins, 2020

## Most Consecutive Games, 300+ Passing Yards

- Daunte Culpepper, 2004 4
- Kirk Cousins, 2020 3
- Kirk Cousins, 2019
- Randall Cunningham, 1998 Warren Moon, 1994
- Warren Moon, 1995

#### Tommy Kramer, 1985 Longest Pass Completion (All TDs, \*Overtime)

- Gus Frerotte (to B. Berrian),
- vs. Chi.. 11/30/08 Fran Tarkenton (to C. Ferguson),
- @ Chi., 11/11/62 Teddy Bridgewater (to J. Wright),
- vs. N.Y.J., 12/7/14 (OT)
- 86 Gus Frerotte (to B. Berrian), vs. Det., 10/12/08
- 85 Joe Kapp (to G. Washington),
- vs. Stl., 10/8/67
- Warren Moon (to Q. Ismail),
- vs. Det.,9/10/95 Joe Kapp (to G. Washington), 83
- vs. Bal., 9/28/69 82 Brad Johnson (to J. Reed),
- @ Oak., 11/17/96 Daunte Culnenner (to R. Moss)
- @ Det., 12/19/04
- Fran Tarkenton (to I. Gilliam). vs. Hou., 10/13/74
- Jeff George (to M. Hatchette),
- vs. S.F., 10/24/99 Todd Bouman (to M. Bennett),
- @ Pit., 12/2/01 RΠ Brad Johnson (to K. Robinson).

# @ Det., 12/4/05

- Opponent/Longest Pass Comp. (All TDs) 95 Lynn Dickey (to Steve Odom)
  - vs. G.B., 10/2/77 Ken Anderson (to Billy Brooks),
  - vs. Cin., 11/13/77 Rodney Peete (to Herman Moore), vs. Det., 10/31/93

## AVERAGE GAIN

8.72

- Career (1.500 att.)
  - Daunte Culpepper, 1999-05 (2,607-20,162) 773

Randall Cunningham, 1998 (425-3,704)

- Kirk Cousins, 2018- (2,127-16,387) 7.70 Wade Wilson, 1981-91 (1,665-12,135) 7.29
- Season (qualifiers)
- 8.61 Daunte Culpepper, 2004 (548-4,717)

#### 8.56 Jeff George, 1999 (329-2,816)

# 8.31 Daunte Culpepper, 2000 (474-3,937) Game (20 att.)

- 14.0 Tommy Kramer, @ Was.,11/2/86 (35-490) Fran Tarkenton, vs. Det., 11/7/76 (25-347) 13.9
- Randall Cunningham, @ G.B., 10/5/98 13.8 (32-442)

## TOUCHDOWNS

#### Career 239 Fran Tarkenton, 1961-66, 1972-78

- Tommy Kramer, 1977-89 159
- 135 Daunte Culpepper, 1999-05

#### Season

- 39 Daunte Culpepper, 2004
- 35 Kirk Cousins, 2020
- Randall Cunningham, 1998 34
- Warren Moon, 1995 Daunte Culpepper, 2000 33
- Brett Favre 2009 33

#### 33 Kirk Cousins, 2021 Game

- Joe Kapp, vs. Bal., 9/28/69
- Tommy Kramer, vs. G.B., 9/28/86
- Tommy Kramer, vs. Chi., 11/28/82 Daunte Culpepper, vs. Dal., 9/12/04
- Daunte Culpepper, @ Hou., 10/10/04

#### 5 Daunte Culpepper, @ N.O., 10/17/04 Game, Rookie

- Fran Tarkenton, vs. Chi., 9/17/61 4
- Fran Tarkenton, vs. LA Rams, 12/3/61 4 Fran Tarkenton, @ Chi., 12/17/61

# Game, Opponent

- Gary Cuozzo, vs. Bal., 11/14/65
- 5 John Brodie, vs. S.F., 11/28/65
- Gary Danielson, @ Det., 12/9/78
- John Elway, @ Den., 11/18/84
- Brett Favre, @ G.B., 9/21/97 Brad Johnson, @ T.B., 11/3/02
- Drew Brees, vs. N.O., 12/18/11 Jared Goff, @ L.A.R., 9/27/18

## Most Games, Four or More Touchdown Passes, Career

- Tommy Kramer, 1977-89
- Fran Tarkenton, 1961-66, 1972-78
- 6 Daunte Culpepper, 1999-05

# Most Games, Four or More Touchdown

- Passes, Season Randall Cunningham, 1998 4
  - Daunte Culpepper, 2004 4

#### 3 Fran Tarkenton, 1961 Tommy Kramer, 1981

- Most Consecutive Games, Four or More Touchdown Passes
  - Tommy Kramer, 1981 Warren Moon, 1995
  - Randall Cunningham, 1998 Randall Cunningham, 1998
  - Daunte Culpepper, 2004 Kirk Cousins, 2019

# Most Consecutive Games, Touchdown Pass

# 30 Kirk Cousins, 2020-present

# 24 Daunte Culpepper, 2000-01

- 21 Daunte Culpepper, 2003-04 HAD INTERCEPTED
- Career
  - 194 Fran Tarkenton, 1961-66, 1972-78 157
  - Tommy Kramer, 1977-89 Daunte Culpepper, 1999-2005 86
- Season 32 Fran Tarkenton, 1978
  - Tommy Kramer, 1985 26

#### 25 Fran Tarkenton, 1962 Game

#### 5 Many times, last by Daunte Culpepper, @ Cin., 9/18/05

- Game, Opponent
  - Vinny Testaverde, @ T.B., 10/23/88 6 Billy Wade, @ Chi., 11/11/62
- Kim McQuilken vs Atl 11/9/75 Eric Hipple, vs. Det., 9/25/83
- Ryan Fitzpatrick, vs. Stl., 12/11/05 Consecutive Attempts, No Interceptions
  - Kirk Cousins, 2020-21 210 Kirk Cousins, 2021
  - 201 Kirk Cousins, 2019

#### 193 Warren Moon, 1995 Most Attempts, No Interceptions, Game 63 Rich Gannon @ N F 10/20/91 Most Attempts, No Interceptions,

# Game, Opponent 70 Drew Bledsoe, @ N.E., 11/13/94 LOWEST PERCENTAGE

- PASSES INTERCEPTED Career (1,500 att.)
  - 1.7 Kirk Cousins, 2018- (2,127-36) 2.9 Brad Johnson, 1992-98, 2005-06 (1,670-48)
  - 3.3 Daunte Culpepper, 1999-05 (2,607-86)

\* Denotes overtime

291

Season (qualifiers)

Sam Bradford 2016 (552-5) η 9

Kirk Cousins, 2021 (561-7) 1.2

Brett Favre, 2009 (531-7) 13 1.4 Brad Johnson, 2005 (294-4)

Kirk Cousins, 2019 (444-6)

# TIMES SACKED

# Career

417 Fran Tarkenton, 1961-66, 1972-78

247 Tommy Kramer, 1977-89

Daunte Culpepper, 1999-05 228

# Season

Daunte Culnenner 2002 47

Fran Tarkenton, 1964 46 46 Daunte Culpepper, 2004

45 Fran Tarkenton, 1962

# Game

Archie Manning, @ Chi., 10/28/84

q Fran Tarkenton, @ Chi., 12/17/61

Fran Tarkenton, vs. Bal., 9/23/62

Fran Tarkenton, vs. Det., 10/11/64 9 Daunte Culpepper, @ Atl., 10/2/05

Game, Opponent Matthew Stafford, vs. Det., 11/4/18 10

Bill Munson, vs. Det., 10/6/68 Bobby Douglass, vs. Chi., 11/2/69

Randy Johnson, @ Atl., 12/20/70

a Jim Harbaugh, @ Chi., 10/25/93

9 Ryan Tannehill, vs. Mia., 12/16/18

## Highest Attempts/Sack Ratio, Career (1,000 att.)

18.0 Warren Moon, 1994-95 (1,207-67)

16.7 Brad Johnson, 1992-98, '05-06 (1,670-100) 14.7 Tommy Kramer, 1977-89 (3,648-248)

# Highest Attempts/Sack Ratio,

Season (qualifiers)

Tommy Kramer, 1981 (593-19) 21.9 Case Keenum, 2017 (481-22)

21.3 Randall Cunningham, 1998 (425-20)

# PASS RECEIVING

#### RECEPTIONS

# Most Seasons, Leading Team

Cris Carter, 1991-00 10 Anthony Carter, 1987-90

Most Consecutive Seasons, Leading Team

#### 10 Cris Carter, 1991-00 1 Anthony Carter, 1987-90

# Career

1 በበ4 Cris Carter, 1990-01 587

Randy Moss, 1998-04, '10 498 Steve Jordan, 1982-94

## Season

Cris Carter, 1994 122

122 Cris Carter, 1995

Adam Thielen, 2018 Randy Moss, 2003 111

Season, Rookie

88 Justin Jefferson, 2020 69 Randy Moss, 1998

60 Percy Harvin, 2009

# Game

Rickey Young, @ N.E., 12/16/79 Cris Carter, @ Ari., 10/2/94 15

14 Adam Thielen, vs. Buf., 9/23/18

Stefon Diggs, vs. Det., 11/6/16

Stefon Diggs, @ Wash., 11/13/16 13

13 Stefon Diggs, @ Chi., 11/18/18

#### Game, Rookie q

Sammy White, vs. LA Rams, 9/19/76

Sammy White, @ Mia., 12/11/76 9

Justin Jefferson, vs. Atl., 10/18/20 Justin Jefferson, vs. Jax., 12/6/20

Justin Jefferson, @ Det., 1/3/21

James Brim, @ Chi., 10/11/87

Randy Moss, vs. G.B., 11/22/98

Randy Moss, vs. Chi., 12/6/98

Cordarrelle Patterson, at G.B., 11/24/13

Justin Jefferson, @ Chi, 11/16/20

Q Justin Jefferson, vs. Chi., 12/20/20

# Game, Opponent 14 Jerry Rice, @ S.F., 12/18/95

13 lames Wilder, @ T.B., 9/15/85

13 Peerless Price, vs. Buf., 9/15/02

# Most Consecutive Games, Pass Reception

111 Cris Carter, 1991-98

Anthony Carter, 1985-92 105

#### Randy Moss, 1998-04, '10 105 Most Seasons 50 or More Pass Receptions

Cris Carter, 1991-01

292

Ahmad Rashad 1976-81 6

Randy Moss, 1998-03

Steve Iordan, 1985-86, '88, '91, '93

5 Anthony Carter, 1988-91, '93 Adam Thielen, 2016-18, '20, '21

## YARDS Most Seasons Leading Team

Randy Moss, 1998-03

6 Anthony Carter, 1985, 1987-90

Cris Carter, 1991-95

Most Consecutive Seasons Leading Team

Randy Moss, 1998-03

5 Cris Carter, 1991-95

Gene Washington, 1967-70 4 Anthony Carter, 1987-90

# Career

12,383 Cris Carter, 1990-01

9.316 Randy Moss, 1998-04, '10

Anthony Carter, 1985-93 7.635

#### Season 1632 Randy Moss, 2003

lustin lefferson, 2021 1.509

1.437 Randy Moss, 2000

1 413

Randy Moss, 1999 Adam Thielen, 2018 1.373

Season, Rookie 1.400

Justin Jefferson, 2020 1 313

Randy Moss, 1998 906 Sammy White, 1976

Game 210 Sammy White, vs. Det., 11/7/76

Randy Moss, @ Chi., 11/14/99 204 Paul Flatley, @ S.F., 10/24/65 202

202 Adam Thielen, @ G.B., 12/24/16

201 Sidney Rice, vs. Det., 11/5/09

Game, Rookie Sammy White, vs. Det., 11/7/76

Randy Moss. @ G.B., 10/5/98 190

Justin Jefferson, vs. Ten., 9/27/20 175

Game, Opponent Jerry Rice, @ S.F., 12/18/95

249 Alshon Jeffrey, vs. Chi., 12/1/13

207 Calvin Johnson, vs. Det., 11/11/12

Longest Pass Reception (All TDs)

99 Bernard Berrian (from G. Frerotte),

vs. Chi., 11/30/08 Charley Ferguson (from F. Tarkenton),

@ Chi., 11/11/62

Jarius Wright (from T. Bridgewater), vs. NYJ, 12/7/14 (OT)

86 Bernard Berrian (from G. Frerotte), vs Net 10/12/08

85 Gene Washington (from I. Kapp).

vs. St.L., 10/8/67 Qadry Ismail (from W. Moon),

vs. Det., 9/10/95 83 Gene Washington (from J. Kapp),

vs. Bal., 9/28/69 87 lake Reed (from B. Johnson). @ Ωak.. 11/17/96

Randy Moss (from D. Culpepper), 82 @ Det., 12/19/04

80 John Gilliam (from F. Tarkenton), s. Hou., 10/13/74

80 Matthew Hatchette (from J. George), vs. S.F., 10/24/99 ۸n Michael Bennett (from T. Bouman).

@ Pit., (12/2/01) Koren Robinson (from B. Johnson).

@ Det., 12/4/05

#### Most Seasons, 1,000+ Yards Pass Receiving

8 Cris Carter, 1993-00 ĥ Randy Moss. 1998-03

lake Reed, 1994-97

Most Games, 100+ Yards, Career

Randy Moss, 1998-04 40 Cris Carter, 1990-01

Anthony Carter, 1985-93 Adam Thielen, 2014-71

Most Games, 100+ Yards, Season 9 Adam Thielen, 2018

8 Randy Moss, 2000

8 Randy Moss, 2003

Randy Moss, 1999 Randy Moss, 2002

Justin Jefferson, 2020

Most Consecutive Games, 100+ Yards 8 Adam Thielen, 2018

Jake Reed, 1997 4 Cris Carter, 1999

Randy Moss, 2000

Randy Moss, 2003 AVERAGE GAIN

# Career (200 receptions) 16.8 Hassan Jones, 1986-92 (222-3,733)

16.3 Sammy White 1976-86 (393-6.400)

16.0 Paul Flatley, 1963-67 (202-3,222)

# 16.0 Anthony Carter, 1985-93 (478-7,635)

Season (25 receptions)

Anthony Carter, 1987 (38-923) 24.3

22.2 John Gilliam, 1974 (26-577)

John Gilliam, 1972 (47-1,034) 22.0 Game (3 receptions)

# 54.3 Randy Moss, @ Dal., 11/26/98 (3-163)

53.0 Leo Lewis, @ Was., 11/2/86 (3-159) 44.0 Hassan Jones, @ Dal., 11/13/88 (3-132)

TOUCHDOWNS

# Career

110 Cris Carter, 1990-01

Randy Moss, 1998-04, '10 92

52 Anthony Carter, 1985-93 5N Sammy White, 1976-86

#### 49 Adam Thielen, 2014-Season

Cris Carter, 1995

Randy Moss, 1998

17 Randy Moss, 2003 15 Randy Moss, 2000

Adam Thielen, 2020

Cris Carter, 1997

13 Cris Carter, 1999 13 Randy Moss, 2004

Season, Rookie Randy Moss, 1998

Sammy White, 1976 Justin Jefferson, 2020 10

Game Ahmad Rashad, vs. S.F., 9/2/79

Jerry Reichow, @ Chi., 12/17/61 Charley Ferguson, @ Chi., 11/11/62

Gene Washington, vs. Cle., 11/9/69

Sammy White, @ Mia., 12/11/76 Sammy White, vs. Chi., 11/28/82

Cris Carter, vs. Mia., 9/25/94 Cris Carter, vs. Ind., 12/21/97

Randy Moss @ Dal 11/26/98

Randy Moss, vs. Chi., 12/6/98

Cris Carter, @ Chi., 11/14/99 Randy Moss, @ Det., 10/1/00

Randy Moss, vs. NYG, 11/19/01 Randy Moss, vs. S.F., 9/28/03

Marcus Robinson, vs. Cle., 11/27/05 Stefon Diggs, vs. Phil., 10/13/19

#### Game, Opponent 3 Many times, last by lordan Cameron, vs.

TIP 9/22/13

Most Consecutive Games, Touchdown Randy Moss, 1998

Cris Carter, 1999 Cris Carter, 1996-97

# Cris Carter, 1998-99

RUSHING-RECEIVING

Most Seasons Leading Team
7 Adrian Peterson, 2007-10, 2012-13, 2015

Chuck Foreman, 1973-78 Most Consecutive Seasons Leading Team

6 Chuck Foreman, 1973-78 Adrian Peterson, 2007-10

Bill Brown, 1964-66

Ted Brown, 1980-82 Anthony Carter, 1987-89

#### Cris Carter, 1993-95 **ATTEMPTS**

357

Career Adrian Peterson, 2007-16 (ru-2 418, re-241)

2 659 Bill Brown, 1962-74 (ru-1,627, re-284) 1,911

1.865 Chuck Foreman, 1973-79 (ru-1,529, re-336) Season

Adrian Peterson, 2012 (ru-348, re-40)

384 Adrian Peterson, 2008 (ru-363, re-21) 357 Ted Brown, 1981 (ru-274, re-83) 357 Adrian Peterson, 2009 (ru-314, re-43)

Adrian Peterson, 2015 (ru-327, re-30) Season, Rookie Adrian Peterson, 2007 (ru-238, re-19) 257

219 Chuck Foreman, 1973 (ru-182, re-37) Alfred Anderson, 1984 (ru-201, re-17) 218 Game

39 Ted Brown, vs. T.B., 11/8/81 (ru-31, re-8) 38 Dalvin Cook, vs. Jax., 12/6/20 (ru-32, re-6) Chuck Foreman, vs. S.D., 11/23/75

(ru-33 re-4) Adrian Peterson, vs. Chi., 12/1/13 (ru-35, re-2)

Chuck Foreman, vs. NYJ, 10/12/75 (ru-25, re-9)

Scottie Graham, vs. K.C., 12/26/93 (ru-33, re-2)

35 Adrian Peterson, vs. G.B., 12/30/12 (ru-34 re-1)

**Consecutive Attempts Without Fumble** 

Robert Smith, 9/8/96-10/25/98 532 Ted Brown, 10/18/81-9/8/83 299

# VARDS

# Career

# 13,692

Adrian Peterson, 2007-16 (ru-11,747, re-1,945) Cris Carter, 1990-01 (ru-24, re-12,383) 12,407

9.475 Randy Moss, 1998-04,10 (ru-159, re-9,316) Chuck Foreman, 1973-79 (ru-5,879, re-3,057) 8 936

Bill Brown, 1962-74 (ru-5.757.re-3.177) 8 934

## Season

2.314

Adrian Peterson, 2012 (ru-2,097, re-217) 1.918 Dalvin Cook, 2020 (ru-1,557, re-361) 1.885

Adrian Peterson, 2008 (ru-1,760, re-125) Robert Smith, 2000 (ru-1,521, re-348) 1.869

# Season, Rookie

1 609 Adrian Peterson, 2007 (ru-1,341, re-268) 1 317 Randy Moss, 1998 (re-1,313, ru-4)

1163 Chuck Foreman, 1973 (ru-801, re-362)

#### Game 315 Adrian Peterson, vs. S.D., 11/4/07

(ru-296, re-19) Chuck Foreman, @ Phi., 10/24/76

(ru-200, re-65) 256 Darrin Nelson, vs. G.B., 11/13/83

(ru-119, re-137)

# **PUNTING**

#### PIINTS Career

Greg Coleman, 1978-87 720

Chris Kluwe, 2005-12 623

386 Mitch Berger, 1996-01 Season

# 93

Chris Kluwe, 2006 91 Greg Coleman, 1983

Greg Coleman, 1979 90

٩n Harry Newsome, 1993

#### Season, Rookie

leff Locke, 2013 75

Neil Clabo, 1975 71 Chris Kluwe, 2005

## Game

12 Greg Coleman, @ G.B., 11/21/82

Bucky Scribner, @ Cle., 12/17/89 10

Neil Clabo, @ Det., 9/26/76 10 Greg Coleman, vs. Buf., 12/9/79

10 Mike Saxon, vs. G.B., 10/20/94

10 Chris Kluwe, @ G.B., 12/21/06

10 Chris Kluwe, vs. NYG, 12/13/10

# Game, Opponent

Tom Blanchard, @ N.O., 11/16/75

11 King Hill, @ Stl., 10/19/69

# Longest Punt

84 Harry Newsome, @ Pit., 12/20/92 77 Mike Mercer, @ G.B., 9/16/62

**Longest Punt, Opponent** 

82 Tommy Davis, @ S.F., 9/30/62 75 Boyd Dowler, vs. G.B., 10/22/61

AVERAGE GROSS YARDS

# Career (200 punts)

44.4 Chris Kluwe, 2005-12 (623-27.683) 43.8 Harry Newsome, 1990-93 (308-13,501)

43.5 Mitch Berger, 1996-01 (386-16,795)

# Season (Qualifiers)

47.6 Chris Kluwe, 2008 (73-3,473)

46.5 Jordan Berry, 2021 (78-3,624)

# Season, Rookie

46.4 Bobby Walden, 1964 (72-3,341)

Jeff Locke, 2013 (75-3,316) 44.2 Chris Kluwe, 2005 (71-3,130) 441

#### 411 Neil Clabo, 1975 (73-2,997)

Game (4 punts)

Chris Kluwe, @ Det., 9/16/07 (4-230) Jeff Locke, vs. Ariz., 11/20/16 (4-225)

55.8 Mitch Berger, vs. Cin., 11/15/98 (4-223)

# Game, Opponent (4 punts)

54.9 Mike Scifres, vs. S.D., 11/4/07 54.8 Tom Rouen, @ Den., 10/31/99

## AVERAGE NET YARDS

# Career (200 punts)

38.8 Jeff Locke, 2013-16 (290-11,261)

38.2 Bobby Walden, 1964-67 (258-9,856) 37.3 Chris Kluwe, 2005-12 (623-23,210)

Season

Britton Colquitt, 2019 (62-2,802) 42.6

41.8 Bobby Walden, 1964 (72-3,010) 41.5 Matt Wile, 2018 (72-3,255)

# Game (4 punts)

51.8 Matt Wile, vs. Chi., 12/30/18 (5-257)

48.3 Mitch Berger, vs. Cin., 11/15/98 (4-193)

48.0 Jeff Locke, @ Det., 12/24/16 (4-195)

# Game, Opponent (4 punts)

48.8 Britton Colquitt, vs. Den., 12/4/11 (6-293)

# HAD BLOCKED

Many Players

# Career

Greg Coleman, 1978-87

# Season

Mike Mercer, 1961

# Neil Clabo, 1975

Mike Wood 1978

Bucky Scribner 1988

Mitch Berger, 1996

# Britton Colquitt, 2020

Most Consecutive Punts, None Blocked 565 Greg Coleman, 1979-87

# INSIDE 20

# Career

198 Chris Kluwe 2005-12

Greg Coleman, 1978-87

#### 155 109 Mitch Berger, 1996-01

Season Jeff Locke, 2016 34

> 34 Chris Kluwe, 2007 32 Chris Kluwe, 2010

## Game

Fred Cox, vs. LA Rams, 11/3/63

Mike Saxon, vs. N.O., 11/6/94

Mitch Berger, @ Chi., 9/15/96

Mitch Berger, @ Ind., 12/24/00 Chris Kluwe, vs. Atl., 9/9/07

leff Locke, vs. G.B., 9/18/16

## Ryan Quigley, vs. Chi., 12/31/17 Fewest Touchbacks in a Season

# (Minimum 30 punts)

Ryan Quigley, 2017

n Britton Colquitt, 2019

King Hill, 1968

John McCormick, 1962 Bobby Walden, 1967

Greg Coleman, 1984

## Chris Kluwe, 2012 Matt Wile, 2018

# PUNT RETURNS

# Most Seasons Leading Team

Marcus Sherels, 2011-18 Charlie West, 1968-72

Leo Lewis, 1987-91

# David Palmer, 1994-98

Most Consecutive Seasons Leading Team

Marcus Sherels, 2011-18

Charlie West, 1968-72

Leo Lewis, 1987-91 David Palmer, 1994-98

# RETURNS

# Career

237 Marcus Sherels, 2011-19

194 Leo Lewis, 1981-91

David Palmer, 1994-00 162

# Season

58 Leo Lewis, 1988

Kevin Miller, 1978 48

## 47

Manfred Moore, 1977 Season, Rookie

Kevin Miller, 1978 48

# 35

Keenan Howry, 2003 Leonard Willis, 1976 ZΠ

30 David Palmer, 1994

# Game

Kevin Miller, @ LA Rams, 12/2/79 Manfred Moore, vs. G.B., 10/2/77 8

Kevin Miller, vs. Buf., 12/9/79

Nate Jacquet, vs. Chi., 11/25/01

Greg Camarillo, vs. Ari., 11/7/10 Marcus Sherels, vs. Chi., 12/31/17

# Game, Opponent

Phillip Epps, @ G.B., 11/21/82

Johnnie Gray, @ G.B., 11/21/76

Robbie Martin, vs. Det., 10/21/84 Evan Cooper, @ Phi., 12/1/85

## Charles Woodson, @ G.B., 12/21/06 FAIR CATCHES

27

Career 173 Marcus Sherels, 2011-19

David Palmer, 1994-00 96 91 Leo Lewis, 1981-91

76 Bobby Bryant, 1967-80 Season

> Len Lewis 1989 27 Marcus Sherels, 2012 27 Marcus Sherels, 2013

#### Game

5 Rilly Butler vs Bal 11/17/63

Anthony Carter, vs. T.B., 9/30/90

Greg Camarillo, @ NYI, 10/11/10

Marcus Sherels, vs. Chi., 1/1/12

Marcus Sherels, @ Chi., 12/9/12

# Game, Opponent

Bobby Engram, @ Chi., 9/15/96

# YARDS GAINED

Career 2 480 Marcus Sherels 2011-19

1 812 Len Lewis 1981-91 1 610 David Palmer 1994-00

## Season

Leo Lewis, 1988 550 Leo Lewis, 1989 446

#### 444 David Palmer, 1997

Season, Rookie 247 Keenan Howry, 2003

239 Kevin Miller 1978

#### 212 Fric Guliford 1993 Game

Marcus Sherels, @ NYG, 10/21/13 119

Marcus Sherels, vs. Mia., 12/16/18 116

107 Charlie West, vs. Was., 11/3/68 Game, Opponent

#### 176 Reggie Bush, @ N.O., 10/6/08

131 Dexter Carter, @ S.F., 10/3/93

126 Dexter Carter. @ S.F., 12/18/95

Longest Punt Return 98 Charlie West, vs. Was., 11/3/68 (td) 91 Nate Burleson, @ Ind., 11/8/04 (td)

Marcus Sherels, @ NYG, 10/21/13 (td) 86

Bernard Berrian, @ Ari., 12/14/08 (td) 82 Hugh McElhenny, @ Chi., 12/17/61 (td) 81

Bob Grim, vs. NYG, 11/5/67

Marcus Sherels, vs. Hou., 10/9/16 (td) 79

Leo Lewis, vs. Atl., 11/22/87 (td) 78 77

Marcus Sherels, @ Det., 9/30/12 (td) 76 Ed Sharockman, vs. LA Rams, 10/16/66

Longest Punt Return, Opponent (All TDs) 93 Micah Hyde, vs. G.B., 10/27/13

#### Devin Hester, @ Chi., 10/14/07 89 Eddie Payton, @ Det., 12/17/77

AVERAGE YARDAGE

Career (50 returns)

10.4 Marcus Sherels, 2011-19 (236-2,466) 10.4 Mewelde Moore, 2004-07 (74-768)

q q David Palmer, 1994-00 (162-1,610)

#### 9.9 Bill Butler, 1963-64 (55-545) Season (Qualifiers)

15.2 Marcus Sherels, 2013 (22-335)

13.9 Marcus Sherels, 2016 (21-292)

13.2 David Palmer, 1995 (26-342) Season, Rookie (Qualifiers)

## 10.4 Tommy Mason, 1961 (14-146)

10.0 Charlie West, 1968 (20-201) 7.9 Nick Davis, 2002 (24-190)

Game (3 returns)

35.6 Charlie West, vs. Was., 11/3/68 (3-107) 29.8 Marcus Sherels, @ NYG, 10/21/13 (4-119)

# 29.0 Mewelde Moore, @ NYG, 11/13/05 (3-87) Game, Opponent (3 returns)

# 35.2 Reggie Bush @ N.O., 10/6/08 (5-176)

TOUCHDOWNS

Career Marcus Sherels, 2011-19

David Palmer, 1994-00

Mewelde Moore, 2004-07 Billy Butler, 1962-64

Len Lewis 1981-91 Hugh McFlhenny 1961-62

Charlie West, 1968-73 Randy Moss, 1998-04, '10

#### Nate Burleson, 2003-05 Bernard Berrian, 2008-11

Season Marcus Sherels 2016

> Hugh McElhenny, 1961 Billy Butler, 1963

Charlie West 1968 Leo Lewis, 1987 David Palmer, 1995

David Palmer, 1996

Randy Moss, 1999 Nate Burleson, 2004

Mewelde Moore, 2005 Mewelde Moore, 2006

Bernard Berrian, 2008 Marcus Sherels, 2012

Marcus Sherels, 2013 Marcus Sherels, 2015

## Game

- Hugh McElhenny, 81 vds. @ Chi., 12/17/61 Billy Butler, 60 yds, vs. S.F., 9/29/63
- Charlie West, 98 vds, vs. Was., 11/3/68
- Leo Lewis, 78 vds, vs. Atl., 11/22/87
- David Palmer, 74 yds, @ Det., 11/23/95
- David Palmer, 69 yds, @ NYG, 9/29/96 Randy Moss, 64 yds, @ K.C., 12/12/99
- Nate Burleson, 91 yds, @ Ind., 11/8/04
- Mewelde Moore, 71 yds, @ NYG, 11/13/05 Mewelde Moore, 71 yds, vs. N.E., 10/30/06
- Bernard Berrian, 82 yds, @ Ari., 12/14/08
- Marcus Sherels, 77 yds, @ Det., 12/30/12 Marcus Sherels, 86 yds, @ NYG, 10/21/13
- Marcus Sherels, 65 vds, @ Chi., 11/1/15
- Marcus Sherels, 54 yds, @ Car., 9/25/16 Marcus Sherels, 79 yds, vs. Hou., 10/9/16

# Game, Opponent

2 Reggie Bush, 71 & 64 yds, @ N.O., 10/6/08

# KICKOFF RETURNS

# Most Seasons Leading Team

- Darrin Nelson, 1983-84, '89, '91-92 Qadry Ismail, 1993-96
- Percy Harvin, 2009-12
- Cordarrelle Patterson, 2013-16 Most Consecutive Seasons Leading

# Qadry Ismail, 1993-96

- Δ Percy Harvin, 2009-12
- Cordarrelle Patterson, 2013-16
- 3 Billy Butler, 1962-64
- Brent McClanahan, 1973-75

#### RETURNS Career

- 159 Darrin Nelson, 1982-89, 1991-92
- Qadry Ismail, 1993-96 147
- David Palmer, 1994-00

# Season

- Eddie Payton, 1980 George "Buster" Rhymes, 1985 53
- 50 David Palmer, 1998

# Game

- Nate Jacquet, @ Phi., 11/11/01 Qadry Ismail, @ Det., 11/23/95
- Troy Walters, vs. G.B., 12/17/00
- Troy Walters, @ N.O., 10/7/01
- Nate Jacquet, vs. Jax.., 12/23/01 Bethel Johnson, vs. Stl., 12/31/06 8 8 Lorenzo Booker, vs. Chi., 12/20/10

# Game, Opponent

- Vernon Turner, @ T.B., 10/30/94
- Tyrone Hughes, @ N.O., 11/19/95 Roell Preston, @ G.B., 10/5/98 8
- Corey Harris, @ Bal., 12/13/98
- Charlie Rogers, vs. Buf., 9/15/02
- Ahmad Bradshaw, @ NYG, 11/25/07 Domenik Hixon, vs. NYG, 1/3/10

#### YARDS Career

- Cordarrelle Patterson, 2013-16 4.075
- 3.623 Darrin Nelson, 1982-89, 1991-92 David Palmer, 1994-00

#### 3.274 Season

- Cordarrelle Patterson, 2013 1.393
- 1.345 Buster Rhymes, 1985
- 1.221 Koren Robinson, 2005

## Game

- 237 Nate Jacquet, @ Phi., 11/11/01
- 228 Cordarrelle Patterson, vs. G.B., 10/27/13

#### 225 Bethel Johnson, vs. Stl., 12/31/06

- Game, Opponent Roell Preston, @ G.B., 10/5/98 256
  - Devin Hester, @ Chi., 9/15/13 249

- 243 Corey Harris, @ Bal., 12/13/98
- Longest Kickoff Return

# Cordarrelle Patterson, vs. G.B., 10/27/13 (td)

- Percy Harvin, @ Det., 9/30/12 (td)
- Cordarrelle Patterson, @ Chi., 9/15/13 (td)
- Aundrae Allison, vs. Det., 12/2/07 (td) 104
- 104 Percy Harvin, @ Atl., 11/27/11
- Cordarrelle Patterson vs Ariz 11/20/16 (td)
- 103 Percy Harvin. @ S.D., 9/11/11 (td)
- Lance Rentzel, vs. Bal., 11/14/65 (td)
- Percy Harvin, vs. S.F., 9/27/09 (td)
- Cordarrelle Patterson, vs. Sea., 12/6/15 (td)

# Longest Kickoff Return,

# Opponent (All TDs)

- Cordarrelle Patterson, @ Chi., 11/16/20 104
- Abe Woodson, @ S.F., 9/29/63 103 101
- Don McCall, @ Pit., 11/23/69 Dave Hamnton @ G B 10/4/70 101
- Roell Preston. @ G.B., 10/5/98

#### AVERAGE YARDAGE Career (75 returns)

- 30.4 Cordarrelle Patterson 2013-16 (134-4 075)
- 27.9 Percy Harvin, 2009-12 (114-3.183) Charlie West, 1968-73 (78-1,991) 25.5

# Season (Qualifiers)

- 32.4 Cordarrelle Patterson, 2013 (43-1,393)
- 31.8 Cordarrelle Patterson, 2015 (32-1,019) Cordarrelle Patterson, 2016 (25-792) 31.7

- Game (3 returns) 49.7 Cordarrelle Patterson, @ Chi., 9/15/13 (3-149)
  - 48.0 Aundrae Allison, vs. Det., 12/2/07 (3-144) 45.6 Cordarrelle Patterson, vs. G.B. 10/27/13 (5-228)

# Game, Opponent (3 returns)

- Tyrone Hughes, vs. N.O., 11/28/93 (3-171)
- 49.8 Devin Hester, @ Chi., 9/15/13 (5-249) TOUCHDOWNS

#### Career

- 5 Percy Harvin, 2009-12
- 5 Cordarrelle Patterson, 2013-16 Season

  - Percy Harvin, 2009
  - Cordarrelle Patterson, 2013
  - Cordarrelle Patterson, 2015 Kene Nwangwu, 2021

#### Game

- Bill Brown, 78 yds, @ LA Rams, 10/20/63
- Lance Rentzel, 101 yds, vs. Bal., 11/14/65 Clint Jones, 96 yds, vs. NYG, 11/5/67 Keith Nord, 70 yds, @ Was., 11/2/80
- Eddie Payton, 99 yds, vs. Oak., 9/14/81 Herschel Walker, 93 yds, @ Phi., 11/19/89
- David Palmer, 88 yds, @ Bal., 12/13/98 Robert Tate, 76 vds, @ K.C., 12/12/99
- Moe Williams, 85 vds, @ NYG, 12/26/99 Koren Robinson, 86 yds, @ NYG, 11/13/05
- Audrae Allison, 104 yds, vs. Det., 12/2/07 Percy Harvin, 101 yds, vs. S.F., 9/27/09
- Percy Harvin, 88 yds, @ Pit., 10/25/09 Percy Harvin, 95 yds, vs. Dal., 10/17/10
- Percy Harvin, 103 yds, @ S.D., 9/11/11 Percy Harvin, 105 yds, @ Det., 9/30/12
- Cordarrelle Patterson, 105 vds. @ Chi., 9/15/13 Cordarrelle Patterson, 109 yds, vs. G.B., 10/27/13 Cordarrelle Patterson, 93 yds, @ Oak., 11/15/15
- Cordarrelle Patterson, 101 yds, vs. Sea., 12/6/15 Cordarrelle Patterson, 104 yds, vs. Ari., 11/20/16
- Kene Nwangwu, 98 yds, @ Bal., 11/7/21 Kene Nwangwu, 99 yds, @ 5.F., 11/28/21

# Game, Opponent

Many times, last by Cordarrelle Patterson, at Chi., 11/16/20

# COMBINED KICK RETURNS

# MOST RETURNS

- 307
- David Palmer, 1994-00 (p-162, k-145) 284 Marcus Sherels, 2010-18 (p-231, k-53) 202 Leo Lewis, 1981-91 (p-194, k-8)

# Season

- 88 Kevin Miller, 1978 (p-48, k-40) Eddie Payton, 1980 (p-34, k-53) 87
- David Palmer, 1998 (n-28, k-50) 78 Game

# David Palmer, vs. G.B.,12/1/97 (p-5, k-6)

#### 10 Darrin Nelson, vs. Chi., 11/25/84 (p-3, k-7) Game, Opponent

#### Tyrone Hughes, vs. Chi., 11/9/97 (p-5, k-5) 10 YARDS GAINED

#### Career 4.884 David Palmer, 1994-00, (p-1,610, k-3,274)

4.075 Cordarrelle Patterson, 2013-16 (k-4,075)

# (p-313, k-3,619)

3.932 Darrin Nelson, 1982-89, 1991-92

Season 1.465 David Palmer, 1998 (p-289, k-1,176)

#### Eddie Payton, 1980 (p-251, k-1,184) 1,435 1,393 Cordarrelle Patterson, 2013 (p-0, k-1,393)

- Game Nate Jacquet, @ Phi., 11/11/01 (p-0, k-237) Cordarrelle Patterson, vs. G.B., 10/27/13 227 778
  - (p-0, k-228) 225 Bethel Johnson, vs. Stl., 12/31/06 (p-0, k-225)

#### Game, Opponent Eddie Payton, @ Det., 12/17/77 (p-105, k-184z) TOUCHDOWNS

- Career Marcus Sherels, 2010-18 (p-5, k-0)
  - Cordarrelle Patterson, 2013-16 (p-0, k-5) Percy Harvin, 2009-12 (p-0, k-5) 5
  - David Palmer, 1994-00 (p-2, k-1)

#### Season

- Percy Harvin 2009 (k-2)
  - Cordarrelle Patterson 2013 (k-2)
    - Cordarrelle Patterson, 2015 (k-2) Marcus Sherels, 2016 (p-2)

# Game

## Many times, last by Cordarrelle Patterson, vs. Ariz., 11/20/16

- Game, Opponent
  - Eddie Payton, @ Det., 12/17/77 (p-1,k-1) Reggie Bush, @ N.O., 10/6/08 (p-2)

# COMBINED NET YARDS Rushing, receiving, interception returns, kickoff

#### returns, punt returns and fumble returns Most Seasons Leading Team

- 6 Chuck Foreman, 1973-78
- 4 Bill Brown, 1964-66, 1968
- Adrian Peterson, 2007-08, 2012, 2015 4

# Consecutive Seasons Leading Team

- Chuck Foreman, 1973-78
- 3 Many times, last by Percy Harvin, 2009-11

# **ATTEMPTS**

- Career 2.676 Adrian Peterson, 2007-16
  - 1 931 Bill Brown, 1962-74
- Chuck Foreman, 1973-79 1 867

# Season

- 388 Adrian Peterson, 2012 385 Adrian Peterson, 2008
- 357 Ted Brown, 1981
- 357 Adrian Peterson, 2009 357 Adrian Peterson, 2015

# Game

- Ted Brown vs. T.B., 11/8/81 (ru-31, re-8) 39
- Chuck Foreman vs. S.D.,
- 11/23/75 (ru-33, re-4) Adrian Peterson, vs. Chi. 12/1/13 (ru-35, re-2)

# VARDS

- Career Adrian Peterson, 2007-16 14.120
- 12,410 Cris Carter, 1990-01 10.365 Darrin Nelson, 1982-89, 1991-92 Season
  - 2 314 Adrian Peterson, 2012 (ru-2,097, re-217)
  - 2.081 Percy Harvin, 2009 (ru-135, re-790, rt-1,156) Herschel Walker, 1990
  - 2 051 (ru-770, re-315, rt-966) Adrian Peterson, 2007
- (ru-1,341, re-268, rt-412) 2.020 Cordarrelle Patterson, 2013

# (ru-158, re-469, rt-1,393)

- Season, Rookie
  - 2.081 Percy Harvin, 2009 (ru-135, re-790, rt-1,156)
- 2.021 Adrian Peterson, 2007 (ru-1,341, rt-412, re-268) 2.020 Cordarrelle Patterson, 2013

- Game 361 Adrian Peterson, @ Chi.
  - 10/14/07 (ru-224, rt-128, re-9) Adrian Peterson, vs. S.D.,

(ru-158, re-469, rt-1,393)

11/4/07 (ru-296, re-19) Darrin Nelson, vs. G.B.

# INTERCEPTIONS BY

- 11/13/83 (ru-119, re-137, rt-22) Most Seasons Leading Team Harrison Smith, 2012, '14, '17, '18, '20
  - Ed Sharockman, 1962-63, 1965, 1970 Bobby Bryant, 1969, 1973, 1977-78

## Joey Browner, 1987, 1989-91 Antoine Winfield, 2004, '06, '08, '12

#### Most Consecutive Seasons Leading Team 3 Joey Browner, 1989-91

#### 3 Darren Sharper, 2005-07 Career

Season

- Paul Krause, 1968-79 53 51 Bobby Bryant, 1967-80
- 40 Ed Sharockman, 1962-72
  - 10 Paul Krause, 1975 Orlando Thomas, 1995
  - Brian Russell, 2003
  - Darren Sharper, 2005 Bobby Bryant, 1969 Issiac Holt, 1986
- Carl Lee, 1988
- 2022 MINNESOTA VIKINGS TEAM GUIDE

Audray McMillian, 1992 8 Corey Chayous 2003

#### Game

Many times, last time by Darren Sharper. @ NYG, 11/13/05

# Game, Opponent

Many times, last time by Deltha O'Neal, @ Cin., 9/18/05

# Consecutive Games With Interception

# Paul Krause, 1968

- Brian Russell, 2003
- Issiac Holt, 1986
- Carl Lee, 1988
- Orlando Thomas, 1995

#### YARDS Career

- 857
- Paul Krause, 1968-79 Q n A
- Ed Sharockman, 1962-72 749 Bohby Bryant, 1967-80

#### Season

- Darren Sharper, 2005 276
- limmy Hitchcock, 1998 242 236 Charlie West, 1971

- 123 Darren Sharper, @ NYG, 11/13/05
- Dwight Smith, @ NYG, 11/25/07 112 100 Xavier Rhodes, vs. Ariz., 11/20/16

#### Game, Opponent

Tommy Myers, @ N.O., 9/3/78 151

# Longest Returns

- Xavier Rhodes, vs. Ariz., 11/20/16 (td) 100t
- 97t Reggie Rutland, vs. LA Rams, 12/15/91
  - Walker Lee Ashley, vs. Chi., 12/19/88
  - Dwight Smith, @ NYG, 11/25/07
  - Darren Sharper, @ NYG, 11/13/05 92t

  - 92t Chad Greenway, vs. S.D., 9/27/15 90t
  - Issiac Holt, vs. Det., 10/8/89 QΩ Charlie West, @ Chi., 12/19/71
  - Darren Sharper, vs. T.B., 9/11/05 88t
  - 84t lack Del Rio, @ Chi., 11/2/92
  - Paul Krause, vs. S.D., 11/23/75 81
  - Dewayne Washington, @ Chi., 9/18/94 81t

#### Harrison Smith, @ Stl., 9/7/14 **81**t

Longest Return, Opponent (all TDs)

# 100 Barry Wilburn, vs. Was., 12/26/87

#### 97 Tommy Myers, @ N.O., 9/3/78

#### TOUCHDOWNS Career

- Harrison Smith, 2012-
- Rip Hawkins, 1961-65 Ed Sharockman, 1962-72
- Bobby Bryant, 1967-80
- Joey Browner, 1983-91
- Audray McMillian, 1989-93
- Dewayne Washington, 1994-97
- Jimmy Hitchcock, 1998-99
- 3 Darren Sharper, 2005-08

# Season

- Jimmy Hitchcock, 1998 Rin Hawkins, 1964
  - Carl Lee, 1988
  - Audray McMillian, 1992
  - Anthony Parker, 1994
  - Dewayne Washington, 1994
  - Darren Sharper, 2005 Kevin Williams, 2007
  - Harrison Smith, 2012

# PASSES DEFENSED

## Most Seasons Leading Team

- Carl Lee
  - Bobby Bryant

# Antoine Winfield

# Most Consecutive Seasons Leading Team

- Nate Wright, 1976-77
- Carl Lee, 1987-88 limmy Hitchcock, 1998-99
- Brian Williams, 2002-03
- Antoine Winfield 2008-09
- Xavier Rhodes 2013-14
- Trae Waynes, 2016-17

# Career

- 128 Carl Lee, 1983-93
  - 77 Bobby Bryant, 1968-80

# Antoine Winfield, 2004-12

## Season

- 30 Jimmy Hitchcock, 1998
- 23 Xavier Rhodes, 2013
- 22 Carl Lee, 1988 Game

#### 6 Nate Wright, vs. N.O., 9/12/76

- Bobby Bryant, vs. N.O., 11/16/75 last by Terence Newman, @ Oak., 11/15/15

# **FUMBLES**

## OPPONENTS' FUMBLES RECOVERED

- 28 lim Marshall 1961-79
- Carl Eller, 1964-78 Matt Blair, 1974-85
- Alan Page, 1967-78

Career

- Don Hultz 1963 9
- Alan Page, 1970 Fred McNeil, 1978

#### Game

- Joey Browner, vs. S.F., 9/8/85
- Many times, last by Anthony Barr,

#### @ Atl., 11/25/15 Longest Fumble Returns (All TDs)

- Dwavne Rudd, vs. Chi., 12/6/98 94t
- Ed Sharockman, @ Det., 12/9/62 Kevin Williams, vs. Jax.., 11/28/04 88t
- 77t
- Paul Krause, @ Det., 12/14/75 70t
- 69t Alan Page, @ Chi., 10/11/70 65t
- Willie Teal, @ Phi., 12/1/85 63t
- Joey Browner, vs. S.D., 9/2/84 Dwavne Rudd, vs. Cin., 11/15/98 63t
- 61t Brian Robison, @ Chi., 9/15/13 58t Anthony Parker, vs. Hou., 11/15/92
- Captain Munnerlyn, @ G.B., 1/3/16 55t
- Long Fumble Returns, Opponents (All TDs)
  - Adrian Wilson, vs. Ari., 11/26/06 99 ٩n Aeneas Williams, @ Stl., 11/30/03

# 80 Bobby Jackson, vs. NY Jets, 12/26/82 OPPONENTS' FUMBLES

## RETURNED FOR TOUCHDOWNS Career

- 2 Roy Winston, 1962-76
- Paul Krause, 1968-79
- Charlie Johnson, 1982-84
- Chris Martin, 1983-88 Henry Thomas, 1987-92
- Anthony Parker 1992-94
- Orlando Thomas, 1995-01
- Dwayne Rudd, 1997-00 Kevin Williams, 2003-12
- Antoine Winfield, 2004-12
- Everson Griffen, 2010-19

#### Season Dwayne Rudd, 1998

# **SACKS**

# Most Seasons Leading Team

- John Randle, 1991, 1993-2000
- Jim Marshall, 1961-66
- Alan Page, 1967-68, 1971, 1975-77
- Chris Doleman, 1987-90, 1992-93 lared Allen, 2008-13

# Most Consecutive Seasons Leading Team 8 John Randle, 1993-2000

- Jim Marshall, 1961-66
- Jared Allen, 2008-13
- Doug Martin, 1980-83 Chris Doleman, 1987-90

## ΤΠΤΔΙ SACKS

## Career

- 13 n n Carl Filer 1964-78
- 127.0 Jim Marshall, 1961-79
- 114.0 John Randle, 1990-2000
- 22 N
- Jared Allen, 2011 21 N Chris Doleman, 1989
- 18.0 Alan Page, 1976
- Keith Millard, 1989 18.0
- Game

#### 5.0 Randy Holloway, vs. Atl., 9/16/84

- Jared Allen, vs. G.B., 10/5/09 Many times, last by Kevin Williams, 4.0
- vs. Det., 10/12/08 Game, Rookie

# 3.0 Kevin Williams, @ Ari., 12/28/03

2.5 Gerald Robinson, vs. Chi., 10/19/86 Game, Opponent 4.0 Many times, last by Peter Boulware,

# @ Bal., 1/7/02 **TACKLES**

# COMBINED TACKLES

#### (DEFENSE & SPECIAL TEAMS TACKLES) Career

- 1.981 Scott Studwell, 1977-90 1.452 Matt Blair, 1974-85
- 1.382 Jeff Siemon, 1972-82 Chad Greenway, 2006-16

# DEFENSIVE TACKLES

# 1350 Career

- Scott Studwell, 1977-90
- Matt Blair 1974-85 1404 1 375
- leff Siemon 1972-87 Chad Greenway, 2006-16 1.334
- Season
- 230 Scott Studwell, 1981
- 229 Jeff Siemon, 1978
- 220 Matt Blair 1981 Game
  - 24 Scott Studwell, @ Det., 11/17/85 22
  - Chad Greenway, vs. Oak., 11/20/11 Scott Studwell, @ Pit., 9/24/89 21
- Ed McDaniel, @ G.B., 9/4/94 SOLO COMBINED TACKLES

# Caree

- 1.308 Scott Studwell, 1977-90
- Jeff Siemon, 1972-82 1.008 Matt Blair, 1974-85 986
- Season
  - 170 leff Siemon, 1978
  - Scott Studwell, 1981 156 153 Scott Studwell, 1980
- Game
  - 18 Rip Hawkins, vs. Det., 11/18/62

#### Rip Hawkins, vs. S.F., 12/2/62 18 17 Rip Hawkins, vs. Bal., 11/12/61

- ASSISTED COMBINED TACKLES Career
  - 673 Scott Studwell 1977-90 Matt Blair, 1974-85 466
  - 449 Chad Greenway, 2006-16
- Season Scott Studwell, 1985

#### 88 Mike Merriweather, 1991 Scott Studwell, 1983 83

Game

#### 13 Wally Hilgenberg, @ Chi., 10/23/72 Scott Studwell, vs. T.B., 9/30/90 13

# SPECIAL TEAMS TACKLES

- Career
- Chris Walsh, 1994-02
- Harold Morrow, 1996-02 140 120
- Walker Lee Ashley, 1983-88 112 Keith Nord, 1979-85
- 113 Heath Farwell, 2005-10 Season
- 38 loev Browner, 1989 35 Nate Allen 1977

#### 32 32

- Heath Farwell, 2007
- Heath Farwell, @ NYG, 11/25/07
- Wymon Henderson, vs. Det., 11/6/88 **BLOCKED KICKS**
- 20 Matt Blair, 1974-85 (FG-3, P-1, PAT-16)

Harold Morrow, 1997

- Alan Page, 1967-78 (FG-8, P-1, PAT-7) 16 Tim Irwin, 1981-93 (FG-8, PAT-2) 10
- Carl Eller, 1964-78 (FG-9, PAT-1) 10
- Season Alan Page, 1976 (3 FG, 2 PAT)

- Matt Blair, 1977 (1 FG, 2 P, 2 PAT) Matt Blair, 1979 (5 PAT)
- Game
  - Alan Page, vs. Pit., 10/4/76 (1 FG, 1 PAT) Matt Blair, vs. Dal., 10/7/79 (2 PAT)
- Matt Blair, @ G.B., 11/11/79 (2 PAT) Matt Blair, vs. Oak., 9/14/81 (2 PAT)

Matt Blair

# VIKINGS ROOKIE RECORDS (\*NFL RECORD, #NFL ROOKIE RECORD)

# SERVICE

#### Starts, Season

- 16 Gary Zimmerman, T, 1986
- 16 Todd Steussie, T, 1994
- 16 Dewayne Washington, CB, 1994
- 16 Kevin Williams, DT, 2004 16 Matt Kalil, T, 2012
- 16 Harrison Smith, S. 2012
- 16 T.J. Clemmings, T, 2015
- 16 Garrett Bradbury, C. 2019

# SCORING

# **Total Points, Season**

- 141 Blair Walsh, 2012 (36-pat, 35-fg)
- 106 Randy Moss, 1998 (17-td, 2-2pt) 78 Adrian Peterson, 2007 (13-td)

# Total Points. Game

- 20 Randy Moss, @ Dal., 11/16/98 (3-rec. td, 1-2pt) 18 Sammy White, @ Mia., 12/11/76 (3-rec. td)
- 18 D.J. Dozier, vs. Den., 10/26/87 (3-rush td)
- 18 Randy Moss, vs. Chi., 12/6/98 (3-rec. td)
- 18 Onterrio Smith, vs. K.C.,12/20/03 (3-rush td)
- 18 Adrian Peterson, @ Chi.,10/14/07 (3-rush td)
- 18 Adrian Peterson, vs S.D., 11/4/07 (3-rush td) 18 Blair Walsh, @ St.L., 12/16/12 (3-pat, 5-fg)

# Touchdowns, Season

- 17 Randy Moss, 1998#
- 13 Adrian Peterson, 2007 10 Sammy White, 1976
- 9 Cordarrelle Patterson, 2013

# Touchdowns, Game

- 3 Sammy White, vs. Cle., 11/9/69 (3-rec. td)
- 3 D.J. Dozier, vs. Den., 10/26/87 (3-rush td)
- 3 Randy Moss, @ Dal., 11/16/98 (3-rec. td)
- 3 Randy Moss, vs. Chi., 12/6/98 (3-rec. td)
- Onterrio Smith, vs. K.C., 12/20/03 (3-rush td)
   Adrian Peterson, @ Chi., 10/14/07 (3-rush td)
- 3 Adrian Peterson, vs S.D., 11/4/07 (3-rush td)

#### Field Goals Made, Season 35 Blair Walsh 2012

Field Goals Made, Game

#### 5 Blair Walsh @ Stl 12/16/12

- Longest Field Goal
- 56 Blair Walsh @ Hou 12/23/12
- 55 Blair Walsh, vs. Jax., 9/9/12 55 Blair Walsh, @ Sea., 11/4/12

## Field Goals Attempted, Season 38 Blair Walsh, @ Stl., 12/16/12

Field Goals Attempted, game

# 5 Blair Walsh, @ Stl., 12/16/12 Highest Field Goal Percentage, Season

(Qualifiers) 92.1 Blair Walsh, 2012 (35-38)

# RUSHING

# Yards, Season

- 1,341 Adrian Peterson, 2007
- 801 Chuck Foreman, 1973
- 773 Alfred Anderson, 1984

# Yards, Game (\*-NFL record)

- 296 Adrian Peterson, vs. S.D., 11/4/07\* 224 Adrian Peterson, @ Chi., 10/14/07
- 148 Onterrio Smith, @ Chi., 12/14/03
- Rushing Attempts, Season

# 238 Adrian Peterson, 2007

- 201 Alfred Anderson, 1984
- 182 Chuck Foreman, 1973

# Rushing Attempts, Game

- 30 Adrian Peterson, vs. S.D., 11/4/07
- 27 Onterrio Smith, @ Chi., 12/14/03
- 27 Dalvin Cook, vs. T.B., 9/24/17 Touchdowns Rushing, Season

# 12 Adrian Peterson, 2007

- 5 Onterrio Smith, 2003
- D.J. Dozier, 1987
- 5 Fran Tarkenton, 1961

# Touchdowns Rushing, Game

- 3 Adrian Peterson, vs. S.D., 11/4/07 3 Adrian Peterson, @ Chi., 10/14/07
- Onterrio Smith, @ Chi., 12/20/03
- 3 D.J. Dozier, vs. Den., 10/26/87

# Rushing Average, Season

- 5.6 Adrian Peterson, 2007 5.4 Onterrio Smith, 2003
- 4.8 Jerick McKinnon, 2014

# Rushing Average (Min. 10 Attempts), Game

- 11.2 Adrian Peterson, @ Chi., 10/14/07
- 9.9 Adrian Peterson, vs. S.D., 11/4/07
- 9.3 Adrian Peterson, vs. G.B. 9/30/07

# Longest Run

**PASSING** 

- 73 Adrian Peterson, @ Chi., 10/14/07 (td)
- 64 Adrian Peterson, vs. S.D., 11/4/07 (td)
- 55 Adrian Peterson, vs. G.B., 9/30/07
- 55 Jerick McKinnon, vs. Atl., 9/28/14

#### Passing Yards, Season

- 2,919 Teddy Bridgewater, 2014
- 1 997 Fran Tarkenton 1961 1.853 Christian Ponder, 2011

#### Passing Yards, Game

- 381 Christian Ponder, vs. Den., 12/4/11
- Teddy Bridgewater, vs. Atl., 9/28/14 315 Teddy Bridgewater, @ Det., 12/14/14
- Pass Attempts, Season
- 402 Teddy Bridgewater, 2014
- 291 Christian Ponder, 2011
- 280 Fran Tarkenton, 1961

# Pass Attempts, Game

- 47 Christian Ponder, vs. Den., 12/4/11 42 Teddy Bridgewater, @ T.B., 10/26/14
- 42 Teddy Bridgewater, Was., 11/2/14
- Pass Completions, Season 259 Teddy Bridgewater, 2014
- 158 Christian Ponder, 2011
- 157 Fran Tarkenton 1961
- Pass Completions, Game Teddy Bridgewater, @ Det., 12/14/14 31
- 29 Christian Ponder, vs. Den., 12/4/11

## Teddy Bridgewater, vs. Was., 11/2/14 Touchdown Passes, Season

- 18 Fran Tarkenton, 1961
- 14 Teddy Bridgewater, 2014
- 13 Christian Ponder, 2011
- Touchdown Passes, Game
  - 4 Fran Tarkenton, vs. Chi., 9/17/61
  - 4 Fran Tarkenton, vs. LA Rams, 12/3/61
- 4 Fran Tarkenton, @ Chi., 12/17/61 Passes Had Intercepted, Season

# 17 Fran Tarkenton, 1961

- 13 Christian Ponder 2011
- Passes Had Intercepted, Game 3 8 times, last Teddy Bridgewater.

# vs. Det., 10/12/14

- Vs. Det., 10/12/14

  Lowest Percentage Passes Intercepted,
  Season (qualifiers)
  3.0 Teddy Bridgewater, 2014 (402-12)
  4.5 Christian Ponder, 2011 (291-13)
- 6.1 Fran Tarkenton, 1961 (280-17) Highest QB Rating, Season
- 85.2 Teddy Bridgewater, 2014
- 74.7 Fran Tarkenton, 1961

# 70.1 Christian Ponder, 2011 Highest QB Rating, Game

- 148.6 Fran Tarkenton, vs. Chi., 9/17/61 121.1 Fran Tarkenton, L.A., 12/3/61
- 120.7 Teddy Bridgewater, vs. Car., 11/30/14

# PASS RECEIVING

# Receptions, Season

- 88 Justin Jefferson, 2020 69 Randy Moss, 1998
- Percy Harvin, 2009 60
- Stefon Diggs, 2015 52
- Paul Flatley, 1963
- Sammy White, 1976 51
- Cordarrelle Patterson, 2013
- 37 Chuck Foreman (RB), 1973

# 36 Irv Smith, Jr. (TE), 2019

- Receptions, Game Sammy White, vs. LA Rams, 9/19/76
  - 9 Sammy White, @ Mia., 12/11/76
  - Justin Jefferson, vs. Atl., 10/18/20
  - Justin Jefferson, vs. Jax., 12/6/20
  - Justin Jefferson, @ Det., 1/3/21 Ω
  - James Brim, @ Chi., 10/11/87 Randy Moss, vs. G.B., 11/22/98
  - Randy Moss, vs. Chi., 12/6/98 Cordarrelle Patterson, at G.B., 11/24/13

## Justin Jefferson, @ Chi., 11/16/20 Justin Jefferson, vs. Chi., 12/20/20

#### Receiving Yards, Season 1,400 Justin Jefferson, 2020

- 1,313 Randy Moss, 1998
- 906 Sammy White, 1976 867 Paul Flatley, 1963 Receiving Yards, Game
- 210 Sammy White, vs. Det., 11/7/76

- 190 Randy Moss, @ G.B., 10/5/98
- 175 Justin Jefferson, vs. Ten., 9/27/20
- Touchdowns Receiving, Season (#-NFL record)
- 17 Randy Moss, 1998#
- 10 Sammy White, 1976 7 Justin Jefferson, 2020
- Touchdowns Receiving, Game
  - Sammy White, @ Mia., 12/11/76 Randy Moss, @ Dal., 11/26/98
  - Randy Moss, vs. Chi., 12/6/98

# **COMBINED VARDAGE**

# Yards, Season

- 2,081 Percy Harvin, 2009 (ru-135, re-790, rt-1,156)
- 2,021 Adrian Peterson, 2007 (ru-1,341, re-268, rt-412) 2.020 Cordarrelle Patterson, 2013

# (ru-158, re-469, rt-1,393)

- Yards, Game 361 Adrian Peterson, @ Chi., 10/14/07
- (ru-248, re-9, rt-128) 315 Adrian Peterson, vs. S.D., 11/4/07 (ru-296 re-19)

# **PUNTING**

# Punts, Season

- 75 Jeff Locke, 2013
- 73 Neil Clabo, 1975
- 71 Chris Kluwe, 2005
- Punts, Game

# 9 Bobby Walden, vs. L.A., 11/29/64 9 Jeff Locke, @ Bal., 12/8/13

- 8 Chris Kluwe, vs. NYG, 11/13/05 Punt Average, Season
- 46.4 Bobby Walden, 1964 (72-3,341)
- 44.2 Jeff Locke, 2013 (75-3,316) 44.1 Chris Kluwe, 2005 (71-3,130)
- Punt Average (Min. 4 punts), Game
- 54.3 Chris Kluwe, vs. T.B., 9/11/05 (4-217) 52.4 Bobby Walden, vs. S.F., 11/8/64 (5-262) 52.0 Bobby Walden, @ Bal., 11/15/64 (4-208)

# **PUNT RETURNS**


- Punt Returns, Season
- 48 Kevin Miller, 1978
- 35 Keenan Howry, 2003 33 Jimmy Edwards, 1979
- **Punt Returns, Games** 6 Kevin Miller, vs. T.B., 9/17/78
- 6 David Palmer, vs. Det., 9/11/94
- Punt Return Yards, Season

#### 247 Keenan Howry, 2003 239 Kevin Miller, 1978

- 217 Troy Walters, 2000
- Punt Return Yards, Game
- 107 Charlie West, vs. Was., 11/3/68 78 Troy Walters, vs. Det., 11/30/00

# 77 Bob Grim, vs. NYG, 11/5/67 Longest Punt Return

- 98t Charlie West, vs. Was., 11/3/68
- 81 Bob Grim, vs. NYG, 11/5/67
- 63 Troy Walters, vs. Det., 11/30/00 Punt Return Average, Season
- 10.1 Charlie West, 1968 (20-201)
- 7.9 Nick Davis, 2002 (24-190)



WR Sammy White set the team record with 210 yards receiving in a game and earned 1976 NFL Rookie of the Year.

#### Punt Return Average (3 returns), Game

35.7 Charlie West, vs. Was., 11/3/68 (3-107) 26.0 Troy Walters, vs. Det., 11/30/00 (3-78) 25.7 Bob Grim, vs. NYG, 11/5/67 (3-77)

# KICKOFF RETURNS

#### Kickoff Returns, Season

- 53 Buster Rhymes, 1985
- 44 Jimmy Edwards, 1979 43 Cordarrelle Patterson, 2013

# Kickoff Returns, Game

- 8 Troy Walters, vs. G.B., 12/17/00
- Jimmy Edwards, @ St.L., 11/4/79

# Darryl Harris, vs. G.B., 10/16/88

- Kickoff Return Yards, Seaso 1,393 Cordarrelle Patterson, 2013
- 1,345 Buster Rhymes, 1985
- 1,156 Percy Harvin, 2009

# Kickoff Return Yards, Game

- 228 Cordarrelle Patterson, vs. G.B., 10/27/13
- 182 Buster Rhymes, vs. Chi., 9/19/85
- 180 Percy Harvin, vs. S.F., 9/27/09
- Longest Kickoff Return (All TDs) 109 Cordarrelle Patterson, vs. G.B., 10/27/13\*
- 105 Cordarrelle Patterson, at Chi., 9/15/13
- 104 Aundrae Allison, vs. Det., 12/2/07 Kickoff Return Average, Season
- 32.4 Cordarrelle Patterson, 2013
- 28.7 Aundrae Allison, 2007
- 27.5 Percy Harvin, 2009

# Kickoff Return Average (3 returns), Game

- 49.7 Cordarrelle Patterson @ Chi 9/15/13 (3-149) 48.0 Aundrae Allison, vs. Det., 12/2/07 (3-144) 45.6 Cordarrelle Patterson, vs. G.B., 10/27/13 (5-228)
- INTERCEPTIONS

#### Passes Defensed, Season

- 23 Xavier Rhodes, 2013
- Orlando Thomas, 1995
- Dewayne Washington, 1994 Brian Williams, 2002
- Interceptions, Season

# 9 Orlando Thomas, 1995

- George Rose, 1964
- 5 Rip Hawkins, 1961

# Interceptions, Game

- 2 Rip Hawkins, vs. Dal, 9/24/61
- 2 Jeff Siemon, vs. S.F., 12/16/72 Interception Return Yards, Season

- 135 Dewayne Washington, 1994
- 108 Orlando Thomas, 1995
- 87 Harrison Smith, 2012

## Interception Return Yards, Game Dewayne Washington, @ Chi., 9/18/94

- Mike Nattiel, vs. Sea., 12/7/03 70 Orlando Thomas, @ Pit., 9/24/95

# Longest Interception Return

- Dewayne Washington, @ Chi., 9/18/94 (td) 80 Mike Nattiel, vs. Sea., 12/7/03 (td)
- 63 Tim Newton, @ Buf., 9/25/85

# **TACKLES**

#### Total Tackles, Season 129 Harrison Smith, 2012

- 126 Rin Hawkins 1961
- 109 Chris Doleman, 1985
- 105 Eric Kendricks, 2015
- 102 Tim Newton, 1985
- 99 Anthony Barr, 2014

## Total Tackles, Game 13 Malik Boyd, @ N.E., 11/13/94

- 13 Harrison Smith, vs. T.B., 10/25/12
- 13 Eric Kendricks, vs. K.C., 10/18/15

# SACKS

# Sacks, Season

10.5 Don Hultz 1963

#### 10.5 Kevin Williams 2003 Sacks, Game

- 3.0 Kevin Williams, vs. Ari., 12/28/03
- 2.5 Gerald Robinson, Chi., 10/19/86
- 2.0 10 times, last Danielle Hunter. vs. Chi., 12/20/15

\*NFL Record #NFL Rookie Record

# VIKINGS ROOKIE NFL AWARDS

1963-Paul Flatley, WR (AP, UPI, NEA, TSN)

1973-Chuck Foreman, RB (AP, PFWA)

1976-Sammy White, WR (AP, PFWA) 1998-Randy Moss, WR (TSN, FN. PFW. SI) 2007-Adrian Peterson, RB (TSN, PFW, SI)

# 2020-Justin Jefferson, WR (TSN) PEPSI ROOKIE OF THE YEAR

2007-Adrian Peterson, RB 2009-Percy Harvin, WR

# 2014-Teddy Bridgewater, QB NFL OFFENSIVE ROOKIE OF THE YEAR

1973-Chuck Foreman, RB, (PFW) 1976-Sammy White, WR, (PFW, PD)

1998-Randy Moss, WR (AP ED CPEW) 2007-Adrian Peterson, RB (AP. PFW)

# 2009-Percy Harvin, WR/KR (AP, PFW)

NFL DEFENSIVE ROOKIE OF THE YEAR 1994-Dewayne Washington, CB (PFN)

# NFC ROOKIE OF THE YEAR

1973-Chuck Foreman, RB (Wheaties, TSN) 1976-Sammy White, WR (UPI, TSN, NEA)

1998-Randy Moss, WR (PFWA)

# NFC OFFENSIVE ROOKIE OF THE YEAR

# 1998-Randy Moss, WR (PFWA)

1ST-TEAM A.P. ALL-PRO

1998-Randy Moss, WR

2012-Blair Walsh, K

2013-Cordarrelle Patterson, WR/KR

# ALL-ROOKIE HONORS (PEWA)

1972-Jeff Siemon, LB

1973-Chuck Foreman, RB

1974-Matt Blair, LB 1976-Sammy White. WR

1984-Alfred Anderson, RB

1988-Randall McDaniel, G 1994-Todd Steussie, G

Andrew Jordan, TE

Dewayne Washington, CB

1995-Orlando Thomas, S

1998-Randy Moss, WR 2000-Chris Hovan, DT

2003-Onterrio Smith RR

Kevin Williams, DT

Eddie Johnson, P

2005-Chris Kluwe, P

2007-Adrian Peterson, RB Brian Robison, DE

2009-Phil Loadholt, 1

Percy Harvin, WR/KR

2011-Kyle Rudolph, TE

2012-Blair Walsh K

Matt Kalil T Harrison Smith, S

2013-Cordarrelle Patterson, WR/KR

2014-Teddy Bridgewater, QB

2015-Stefon Diggs, WR Danielle Hunter, DE

Eric Kendricks, LB

2017-Pat Elflein C

2020- Justin Jefferson, WR Cameron Dantzler, CB 2021- Kene Ngwangwu, RB

# NEL BOOKIE OF THE WEEK

2004-Mewelde Moore, RB, vs. Ten., 10/24, Offense 2007-Adrian Peterson, RB, @ Chi., 10/14, Offense 2007-Adrian Peterson, RB, vs. S.D., 11/4, Offense 2009-Percy Harvin, WR, @ Pit., 10/25, Special Teams 2009-Percy Harvin, WR, @ G.B., 11/1, Special Teams 2014-Teddy Bridgewater, QB, vs. Atl., 9/28, Offense 2014-Teddy Bridgewater, QB, vs. Car., 11/30, Offense 2015- Stefon Diggs, WR, vs. K.C., 10/18, Offense 2021-Kene Nwangwu, RB, @ Bal., 11/7, Special Teams

# NFL ROOKIE OF THE MONTH

1997-Dwavne Rudd, LB, December, Defense 1998-Randy Moss, WR, November, Offense 2003-Kevin Williams, DT, December, Defense 2007-Adrian Peterson, RB, September, Offense 2007-Adrian Peterson, RB, October, Offense 2009-Percy Harvin, WR, November, Offense 2013-Cordarrelle Patterson, WR, December, Offense 2015-Eric Kendricks, LB, October, Defense

# PRO BOWL HONORS

1973-Chuck Foreman, RB 1976-Sammy White, WR

1998-Randy Moss, WR 2007-Adrian Peterson, RR

2009-Percy Harvin, WR/KR 2012-Matt Kalil, T

Blair Walsh, K 2013-Cordarrelle Patterson, WR/KR 2020-Justin Jefferson, WR



Paul Flatley was the 1963 NFL Rookie of the Year and the 1st Vikings player to be selected for the honor.



Orlando Thomas was an All-Rookie choice in 1995 and set the team record for INTs in a season by a rookie with 9.

# VIKINGS BIG DAYS

296 Adrian Peterson vs. S.D., 11/4/07 (30 att.) 224 Adrian Peterson @ Chi., 10/14/07 (20 att.) 212 Adrian Peterson @ Stl., 12/16/12 (24 att.) 212 Adrian Peterson @ Sti., 12/16/12 (24 att.) 211 Adrian Peterson vs. Chi., 12/1/13 (35 att.) 210 Adrian Peterson @ C.B., 12/2/12 (21 att.) 265 Balvin Cook vs. Det., 11/8/20 (22 att.) 255 Balvin Cook vs. Pit., 12/9/21 (27 att.) 203 Adrian Peterson @ O.B., 11/15/15 (25 att.) 200 Chuck Foreman @ Phi., 10/24/76 (28 att.) 199 Adrian Peterson vs. G.B., 12/30/12 (34 att.) 192 Adrian Peterson vs. G.B., 11/9/08 (30 att.) 182 Adrian Peterson @ Sea., 11/4/12 (17 att.) 181 Dalvin Cook vs. Ten., 9/27/20 (22 att.) 181 Dalvin Cook vs. Ten., 9/27/20 (22 att.)
180 Adrian Peterson © (Ele., 9/13/09 (25 att.)
179 Ted Brown © G.B., 10/23/83 (29 att.)
179 Robert Smith © St.J., 47/3/89 (23 att.)
175 Adrian Peterson vs. G.B., 10/23/11 (24 att.)
175 Terry Allen © Pit., 17/20/97 (33 att.)
170 Robert Smith © Chi., 10/15/00 (15 att.)
170 Robert Smith © Buf., 8/13/97 (16 att.)
189 Robert Smith © Buf., 8/13/97 (16 att.)
189 Chester Taylor © Sea., 10/22/06 (24 att.)
189 Chester Taylor © Sea., 10/22/06 (24 att.) 169 Robert Smith @ Buf., 8/3/197 (if art.)
169 Robert Smith @ Buf., 8/3/197 (if art.)
167 Michael Bennett vs. NVG., 17/10/02 (if att.)
168 Scottie Graham vs. K.C., 12/26/39 (33 att.)
168 Scottie Graham vs. K.C., 12/26/39 (33 att.)
168 Chester Taylor vs. Oak., 17/14/08 (28 att.)
169 Chester Taylor vs. Oak., 17/14/08 (22 att.)
160 Robert Smith vs. Ind., 12/21/37 (17 att.)
160 Adrian Peterson vs. Ind., 9/14/08 (23 att.)
160 Adrian Peterson vs. Det., 9/26/10 (23 att.)
161 Terry Allen @ Chi., 9/18/94 (22 att.)
162 Terry Allen @ Chi., 9/18/94 (22 att.)
163 Adrian Peterson vs. Det., 9/26/10 (23 att.)
164 Chuck Foreman @ Det., 12/18/77 (33 att.)
165 Chuck Foreman @ Det., 12/18/77 (33 att.)
165 Chuck Foreman @ Det., 10/14/18 (24 att.)
164 Adrian Peterson vs. Chi., 12/3/12 (31 att.)
165 Adrian Peterson vs. Chi., 12/9/12 (31 att.)
167 Chuck Foreman vs. Chi., 10/16/77 (25 att.)
168 Chuck Foreman vs. Pit., 10/16/77 (25 att.)
169 Chuck Foreman vs. Pit., 10/16/77 (27 att.)
160 Chuck Foreman vs. Pit., 10/16/77 (27 att.)
161 Chuck Foreman vs. Pit., 10/16/77 (27 att.)
162 Chuck Foreman vs. Dit., 10/16/77 (27 att.)
163 Chuck Foreman vs. Chi., 12/12/10 (31 att.)
164 Chuck Foreman vs. Chi., 12/14/10 (32 att.)
165 Chuck Foreman vs. Chi., 12/14/10 (32 att.)
167 Chuck Foreman vs. Chi., 12/14/10 (31 att.)
168 Chuck Foreman vs. Chi., 12/14/10 (31 att.)
169 Chuck Foreman vs. Chi., 12/14/10 (31 att.)
160 Chuck Foreman vs. Chi., 12/14/10 (31 att.)
161 Chuck Foreman vs. Chi., 12/14/10 (31 att.)
162 Chuck Foreman vs. Chi., 12/14/10 (31 att.)
163 Chuck Foreman vs. Chi., 12/14/10 (31 att.)
164 Chuck Foreman vs. Chi., 12/14/10 (32 att.)
165 Chuck Foreman vs. Chi., 12/14/10 (32 att.)
167 Chuck Foreman vs. Chi., 12/14/10 (32 att.)
168 Chuck Foreman vs. Chi., 12/14/10 (32 att.)
169 Chuck Foreman vs. Chi., 12/14/10 (32 att.)
160 Chuck Foreman vs. Chi., 12/14/10 (32 att.)
161 Chuck Foreman vs. Chi., 12/14/10 (32 att.)
162 Chuck Foreman vs. Chi., 12/14/10 (32 att.)
163 Chuck Foreman vs. Chi., 12/14/10 (32 att.)
164 Chuck Foreman vs. Chi., 12/14/10 (3 143 Tommy Mason @ Bal., 12/16/62 (20 att.) 143 Adrian Peterson vs. Bal., 10/18/09 (22 att.) 142 Dalvin Cook @ Det., 9/20/19 (25 att.) 140 Dalvin Cook @ Car., 10/17/21 (29 att.) 140 Terry Allen @ G.B., 9/6/92 (12 att.) 140 Adrian Peterson vs. Pit., 9/29/13 (23 att.) 140 Adrian Peterson @ Dal., 11/3/13 (25 att.) Dave Osborn vs. Chi., 12/5/70 (29 att.) Scottie Graham @ G.B., 12/19/93 (30 att.) Adrian Peterson vs. Hou., 11/2/08 (25 att.) 139 Adrian Peterson vs. Hou., 11/2/08 (25 att.)
138 Tommy Mason Get., 12/95 (16 att.)
138 Bill Brown © Cle., 10/31/65 (26 att.)
138 Mewelde Moore vs. Ten., 10/24/04 (20 att.)
137 Tommy Mason vs. Bal., 9/13/64 (20 att.)
137 Robert Smith vs. N.O., 11/8/98 (20 att.)
137 Robert Smith vs. N.O., 11/8/98 (20 att.)
136 Chester Taylor vs. Ari., 11/26/06 (27 att.)
136 Dalvin Cook vs. Mia., 12/16/18 (19 att.)
135 Jerick McKinnon vs. Att., 9/28/14 (18 att.)
134 Robert Smith vs. Det., 10/25/98 (19 att.)
134 Adrian Peterson vs. Det., 9/20/15 (29 att.)
135 Robert Smith @ Det., 10/1/3/96 (18 att.)
136 Robert Smith @ LB., 10/13/96 (18 att.)
137 Robert Smith @ LB., 10/13/96 (18 att.)
138 Robert Smith @ LB., 10/13/96 (18 att.)
139 Adrian Peterson vs. Det., 11/15/09 (18 att.)
130 Adrian Peterson vs. Det., 10/19/96 (18 att.)
131 Adrian Peterson vs. Det., 10/19/96 (18 att.) Dalvin Cook @ NYG, 10/6/19 (21 att.)
Dalvin Cook vs. Chi, 12/20/20 (24 att.)
Dalvin Cook @ Ari, 9/19/21 (22 att.) 132 Robert Smith @ G.B., 9/21/97 (28 att.) Adrian Peterson vs. Chi., 11/30/08 (28 att.) Adrian Peterson @ G.B., 10/24/10 (28 att.) 132 Dalvin Cook @ Hou, 10/4/20 (27 att.)
Michael Bennett vs. C.B., 11/17/02 (19 att.)
Ted Brown vs. T.B., 11/8/81 (31 att.)
Chuck Foreman vs. S.D., 11/23/75 (33 att.) Cliuk Folerial IV. S. J.B., 11/2/3/15 (33 dt.) Terry Allen vs. T.B., 11/2/3/1 (14 att.) Dalvin Cook vs. N.O., 9/11/17 (22 att.) Herschel Walker @ T.B., 12/8/31 (16 att.) Adrian Peterson vs. S.D., 9/27/15 (20 att.) Herschel Walker @ Att., 9/8/31 (25 att.) Robert Smith vs. Phi., 9/28/97 (22 att.) Artose Pinner @ Det., 12/10/06 (29 att.) Adrian Peterson vs. Stl., 11/8/15 (29 att.) Tommy Mason vs. Pit., 10/18/64 (20 att.) Oscar Reed vs. Det., 11/12/72 (23 att.) Raymond Hayes vs. LA Rams, 12/3/61 (18 att.)

123 Chester Taylor vs. Det., 10/8/06 (26 att.) 123 Adrian Peterson vs. T.B., 10/25/12 (15 att.) 122 Chuck Foreman @ N.O., 9/3/78 (18 att.) Darrin Nelson vs. Det., 11/3/85 (25 att.) 122 Odmin reison v. Det., 11/3/36/25 dt.) 122 Robert Smith @ C.B., 11/9/00 (24 att.) 122 Mewelde Moore @ C.B., 11/2/105 (22 att.) 122 Adrian Peterson vs. Ari., 10/9/11 (29 att.) 121 Mel Triplett @ Chi., 12/17/61 (15 att.) 121 Adrian Peterson @ Chi., 10/19/08 (22 att.) 120 Alfred Anderson @ Det., 9/23/84 (19 att.) 22 Aurilan Pretason (© Det. ) /23/94 (19 att.)
20 Alfred Anderson (© Det. ) /23/94 (19 att.)
210 Robert Smith vs. Car., 10/12/97 (23 att.)
210 Michael Bennett (© C.B., 12/800 (19 att.)
210 Dalvin Cook vs. Jax., 12/6/20 (33 att.)
210 Dalvin Cook vs. Jax., 12/6/20 (33 att.)
210 Dalvin Cook vs. Jax., 12/6/20 (33 att.)
211 Dalvin Cook vs. Jax., 12/6/20 (33 att.)
212 Dalvin Cook vs. Jax., 12/6/36 (19 att.)
213 Darvin Nelson (9 C.B., 11/3/8) (16 att.)
214 Darvin Nelson (9 C.B., 11/2/8/70 (23 att.)
215 Darvin Nelson (9 C.B., 12/12/9/9 (21 att.)
216 Adrian Peterson, (9 Phi. 12/6/70 (25 att.)
217 Robert Smith vs. Ari., 11/12/00 (20 att.)
218 Chuck Foreman (9 M.O., 11/6/75 (16 att.)
219 Dave (9 Davon vs. NYC., 11/5/57 (16 att.)
210 Dave (9 Davon vs. NYC., 11/5/57 (6) att.)
210 Dave (9 Davon vs. NYC., 11/5/57 (6) att.) 115 Dave Osborn vs. NYG, 11/5/67 (16 att.) 115 Dave Osborn vs. NYG, 11/5/67 (16 att.) 115 Robert Smith vs. Det., 10/31/93 (23 att.) 115 Scottie Graham @ Cinn., 12/24/95 (25 att.) 115 Robert Smith vs. Det., 11/30/00 (17 att.) 115 Matt Asiata vs. Det., 12/29/13 (14 att.) 115 Dalvin Cook vs. Dal., 11/22/20 (27 att.) 114 Chuck Foreman @ Det., 10/7/73 (16 att.) 114 Michael Bennett @ T.B., 11/3/02 (10 att.) 113 Ted Brown @ Chi., 9/21/80 (22 att.) Terry Allen vs. Mia., 9/25/94 (15 att.) Terry Allen @ T.B., 10/30/94 (17 att.) Robert Smith vs. Det., 9/1/96 (22 att.) Michael Bennett, vs. Tenn., 12/9/01 (16 att.) II3 Micnael Bennetry, Vs. lenn., 12/3/U (16 att.)

113 Chester Taylor, vs. Car., 9/7/106 [24 att.)

113 Alexander Mattison vs. Det., 10/10/21 (25 att.)

114 Adrian Peterson vs. Ca. 9/3/0/07 (12 att.)

115 Alexander Mattison © Sea., 10/11/20 (20 att.)

116 Alexander Mattison os. Sea., 9/26/21 (20 att.)

117 Dalvin Cook vs. Atl., 9/8/19 (21 att.) 111 Dalvin Cook vs. Atl., 3/8/19 [21 att.]
111 Latavius Murray vs. Bal., 10/22/17 (16 att.)
111 Latavius Murray vs. Bal., 10/22/17 (16 att.)
111 Adrian Peterson vs. Det., 10/12/08 (25 att.)
111 Adrian Peterson vs. Det., 10/12/08 (25 att.)
111 Latavius Murray vs. Chi., 12/31/17 (20 att.)
110 Dalvin Cook vs. Dalv., 9/22/19 (16 att.)
110 Dalvin Cook e Bal., 11/72/1 (17 att.)
110 Bill Brown vs. Chi., 9/29/68 (12 att.)
110 Ted Brown e C.B., 9/27/81 (21 att.)
110 Ted Brown e C.B., 9/27/81 (21 att.)
110 Ted Brown e C.B., 10/11/1/1 (17 att.)
110 Ted Brown e Att., 11/23/18 (16 att.)
110 Ted Brown e Att., 11/23/18 (16 att.)
110 Leony Hoard vs. Oak., 11/17/96 (20 att.)
110 Moe Williams vs. Chi., 9/14/03 (21 att.)
110 Adrian Peterson e Chi., 11/125/12 (18 att.)
110 Robert Smith vs. Chi., 10/10/95 (22 att.)
110 Robert Smith vs. Chi., 10/10/95 (22 att.) 107 Childer Preferance S. Dec., 10/19/75 (22 att.) 107 Robert Smith vs. Chi., 10/10/199 (12 att.) 107 Adrian Peterson vs. Buf., 12/5/10 (16 att.) 106 Bill Brown @ Bal., 11/16/66 (14 att.) 106 Dave Osborn @ Chi., 10/12/69 (15 att.) 106 Michael Bennett vs. Chi., 10/27/02 (29 att.) 106 Michael Bennett vs. Det., 11/6/05 (16 att.) 105 Alfred Anderson @ Phi., 9/9/84 (20 att.) IDS Airred Andleston & Pril., 3/9/84 (20 att.) 105 Leroy Hoard vs. S.F. 10/24/99 (17 att.) 105 Adrian Peterson & Det., 12/7/08 (22 att.) 104 Tony Calberath e Chi., 10/9/83 (16 att.) 104 Robert Smith vs. S.D., 11/28/99 (20 att.) 104 Michael Bennett & G. B., 12/30/01 (25 att.) 104 Adrian Peterson vs. NYG, 12/27/15 (22 att.) 103 Bill Brown vs. Bal., 9/13/64 (20 att.) 103 Bill Brown @ NYG, 12/6/64 (18 att.) 103 Dave Osborn @ Atl., 10/29/67 (19 att.) 103 Dave Osbom @ Atl., 10/23/67 (19 att.)
103 Dave Osbom @ Atl., 10/23/67 (19 att.)
103 Darrin Nelson vs. T.B., 11/15/87 (7 att.)
103 Herschel Walker vs. Den., 9/29/91 (12 att.)
103 Robert Smith vs. Car., 11/19/100 (22 att.)
103 Robert Smith vs. Car., 11/19/100 (23 att.)
103 Adrian Peterson vs. Atl., 9/9/107 (19 att.)
103 Adrian Peterson @ C.B., 9/8/108 (19 att.)
103 Adrian Peterson @ C.B., 9/8/108 (19 att.)
103 Adrian Peterson @ C.B., 11/1/15 (20 att.)
103 Adrian Peterson @ C.B., 11/1/15 (20 att.)
104 Chuck Foreman @ C.B., 10/27/75 (26 att.)
105 Chuck Foreman @ C.B., 10/27/75 (26 att.)
106 Robert Smith vs. Car., 10/6/96 (27 att.)
107 Adrian Peterson @ C.B., 9/33/07 (25 att.)
108 Adrian Peterson @ C.B., 9/33/07 (25 att.)
109 Adrian Peterson @ Det., 9/33/07 (23 att.)
100 Adrian Peterson @ Det., 9/33/07 (23 att.)
101 Dalvin Cook @ T.B., 12/13/20 (22 att.)
102 Dalvin Cook @ T.B., 12/13/20 (22 att.) 102 Dalvin Cook @ T.B., 12/13/20 (22 att.) 101 Tommy Mason @ G.B., 12/5/65 (21 att.)

101 Clinton Jones vs. Atl., 9/14/58 (f 2 tt.)
101 Bill Brown vs. Det., 1/11/73 (9 stt.)
101 Chuck Foreman @ G.B., 11/27/77 (26 att.)
101 Chuck Foreman @ G.B., 11/27/77 (26 att.)
101 Leroy Hoard vs. T.B., 72/15/75 (20 att.)
101 Robert Smith vs. Det., 12/14/97 (20 att.)
101 Robert Smith vs. Det., 12/14/97 (20 att.)
101 Robert Smith vs. Jax., 12/20/98 (f9 att.)
101 Check Foreman vs. C.B., 12/8/73 (9 att.)
100 Chuck Foreman vs. C.B., 12/8/73 (9 att.)
100 Tery Allen vs. C.B., 12/27/92 (20 att.)
100 Tery Allen vs. C.B., 12/27/92 (20 att.)
100 Adrian Peterson @ Chi., 9/15/73 (26 att.)

# | Career 100-Yard Rushing Games | No. Player | W-L | 49.. Adrian Peterson | 33-15-1 | 29.. Robert Smith | 22-7 | 17.. Chuck Foreman | 16-1 | 39.. Michael Bennett | 5-4 | 48.. Bill Brown | 4-4 | 7-0 | 6... Tommy Mason | 2-4 | 6... Dave Osborn | 3-3 | 6... Ted Brown | 5-1 | 6... Dave Osborn | 3-3 | 6... Ted Brown | 5-1 | 6... Darin Nelson | 3-3 | 6... Chester Taylor | 6-0 | 4... Herschiel Walker | 3-1 | 4... Mewelde Moore | 4-0 | 31... Alexander Mattison | 2-1 | 31... Latavius Murray | 3-0 | 32... Cottie Graham | 2-1 | 33... Letory Hoard | 3-0 | 34... Chester Taylor | 1-1 | 35... Latavius Murray | 3-0 | 36... Chester | 1-1 | 37... Letory Hoard | 3-1 | 38... Letory Hoard | 3-1 | 39... Letory Hoard | 3-1 | 39... Cottie Graham | 1-1 | 39... Chester | 1-1 | 39... Ch

PASSING

490 Tommy Kramer @ Was., 11/2/86 (20 of 35)
455 Tommy Kramer e. Cle., 12/14/80 (38 of 49)
449 [ox Kapp vs. Bal., 9/28/65 (20 of 43)
446 Brett Favre vs. Ari., 11/7/10 (35 of 47)
444 Tommy Kramer e. S.D., 10/11/81 (27 of 43)
442 Randall Cunningham ⊕ C.B., 10/5/98 (20 of 32)
435 Tommy Kramer e. S.D., 10/11/81 (27 of 43)
442 Randall Cunningham ⊕ C.B., 10/5/98 (20 of 32)
435 Tommy Kramer vs. Chi., 9/19/85 (20 of 55)
425 Kirk Cousins ⊕ C.B., 19/16/18 (35 of 48)
425 Daunte Culpepper @ N.D., 10/17/04 (25 of 37)
420 Kirk Cousins ⊕ LR Rams, 9/27/18 (36 of 50)
420 Warren Moon vs. N.D., 11/6/94 (33 of 57)
405 Kirk Cousins ⊕ Det., 17/2/12/8 of 40)
405 Kirk Cousins ⊕ Det., 17/2/12/8 of 40)
404 Daunte Culpepper @ Det., 17/19/04 (25 of 35)
400 Warren Moon vs. NYI, 11/20/94 (33 of 50)
395 Daunte Culpepper @ Det., 11/16/03 (27 of 49)
396 Daunte Culpepper @ Det., 11/16/03 (27 of 49)
397 Daunte Culpepper @ Det., 11/16/03 (27 of 49)
398 Tommy Kramer vs. Al., 9/7/80 (30 of 42)
399 Brett Favre vs. Chi., 11/29/19/04 (27 of 47)
390 Warren Moon @ Det., 11/23/95 (30 of 47)
391 Wade Wilson vs. Det., 11/6/18 (28 of 35)
392 Matt Cassel vs. Phi., 12/15/13 (25 of 35)
393 Matt Cassel vs. Phi., 12/15/13 (25 of 35)
394 Tommy Kramer vs. Ga., 11/2/3/18 (34 of 50)
395 Loams Endorfor @ C.B., 12/24/16 (34 of 50)
396 Casse Keenum vs. T.B., 9/24/17 (25 of 33)
396 Sean Salisbury @ Den., 11/14/93 (90 of 37)
397 Mark Cousins vs. N.O., 12/21/85 (30 of 39)
398 Kirk Cousins © C.B., 11/14/93 (90 of 37)
399 Sirk Cousins vs. N.O., 12/21/85 (30 of 39)
399 Kirk Cousins vs. N.O., 11/4/18 (30 of 31)
399 Sirk Cousins vs. N.O., 11/4/18 (30 of 31)
390 Sirk Cousins vs. N.O., 11/4/18 (30 of 37)
391 Kirk Cousins e. Cl., 11/22/18 (34 of 39)
392 Sirk Favren Moon @ Chart, 11/19/00 (22 of 29)
395 Warren Moon @ Chart, 11/19/00 (22 of 27)
395 Warren Moon @ Chart, 11/19/00 (23 of 37)
395 Lonite Culpepper e. S. D., 11/28/12 (36 of 39)
397 Lonite Culpepper vs. C. L., 11/29/13 (30 of 37)
398 Kirk Cousins vs. N.O., 11/4/18 (30 of 31)
399 Kirk Cousins vs. N.O., 11/4/18 (30

349 Warren Moon @ N.E., 11/13/94 (26 of 42) 349 Randall Cunningham vs. Chi., 12/6/98 (21 of 31) 348 Todd Bouman vs. Tenn., 12/9/01 (21 of 31)
349 Kandali Lunningnam vs. Lini, 12/6/18 (21 of 31) 348 Todd Bouman vs. Tenn, 12/9/01 (21 of 31) 347 Fran Tarkenton e Was., 11/30/75 (27 of 37) 347 Fran Tarkenton vs. Det., 11/7/76 (77 of 25) 347 Sean Salisbury vs. S.D., 11/7/83 (29 of 47) 346 Sam Bradforf vs. N.O., 9/11/17 (27 of 32) 345 Randall Cunningham @ Bal., 12/13/98 (32 of 55) 344 Brett Earway C. Det. 11/17/16/07 (07 of 55)
346 Sam Bradford vs. S.O., 9/11/17 (27 of 32) 345 Randall Cunningham @ Ral. 12/13/98 (32 of 55)
344 Brett Favre vs. Det., 11/15/09 (20 of 29)
343 Daunte Culpepper @ Phi., 9/20/04 (37 of 47) 343 Kirk Cousins vs. Atl., 10/18/20 (24 of 36)
344 Birett Havie vs. Det., 17/15/US (2U of 29) 343 Tommy Krame (S. E., 10/25/81 (25 of 55) 343 Daunte Culpepper @ Phi., 9/20/04 (37 of 47) 343 Kirk Cousins vs. Atl., 10/18/20 (24 of 45) 342 Kirk Cousins vs. G.B., 11/25/18 (29 of 38) 342 Tommy Kramer vs. Chi., 11/28/82 (25 of 35) 342 Warren Moon @ Ari., 11/27/52 (24 of 43) 341 Kirk Cousins vs. G.B. 11/21/21 (24 of 43)
342 Warren Moon @ Ari., 11/12/95 (24 of 43) 341 Kirk Cousins vs. G.B., 11/21/21 (24 of 35)
34K irk Cousins vs. G.B., 17/2/32 (4 0 43) 41K irk Cousins vs. G.B., 17/2/21 (24 0 43) 40K irk Cousins © Bet., 12/5/21 (30 of 40) 39 Wade Wilson vs. T.B., 11/30/86 (22 of 33) 338 Waren Moon vs. N.O., 11/30/95 (25 of 32) 337 Kirk Cousins © Bet., 10/20/19 (24 of 34) 335 Wade Wilson © T.B., 10/23/88 (22 of 30)
338 Warren Moon vs. N.U., 11/19/95 (25 of 32) 337 Kirk Cousins @ Det., 10/20/19 (24 of 34)
335 Daurite Curpepper Vs. G.B., 12/17/00 (23 01 38)
334 Brad Johnson vs. T.B., 9/14/97 (29 of 44) 334 Bratt Favre @ Pit., 10/25/09 (34 of 51) 333 Kirk Cousins vs. Phil., 10/13/19 (22 of 29)
332 Warren Mon @ T.B., 10/15/95 (33 of 48) 332 Daunte Culpepper @ N.O., 10/7/01 (23 of 34) 330 Daunte Culpepper @ N.O., 10/7/01 (23 of 34) 330 Daunte Culpepper @ St.L., 11/30/03 (33 of 47) 320 Tommy Kramer vs. NVJ, 12/26/82 (32 of 56)
330 Tommy Kramer @ Atl., 11/23/81 (24 of 47) 330 Daunte Culpepper @ St.L., 11/30/03 (33 of 47)
324 Tommy Kramer vs. T.B., 11/16/80 (24 of 37)
32F Warren Moon vs. Mia., 9/25/94 (26 of 37) 326 Warren Moon vs. Mia., 9/25/94 (26 of 37) 324 Tommy Kramer vs. T.B., 11/16/80 (24 of 37) 323 Kirk Cousins vs. Sea., 9/26/21, (30 of 38) 322 Tommy Kramer @ S.F., 10/12/86 (26 of 41) 322 Daunte Culpepper vs. T.B., 9/30/01 (30 of 44)
321 Brett Favre @ Chi., 12/28/09 (26 of 40) 319 Kirk Cousins vs. Den., 11/17/19, (29 of 35) 319 Fran Tarkenton vs. LA Rams, 11/19/22 (14 of 28)
318 Rich Gannon @ Cinn., 9/27/92 (25 of 32) 317 Fran Tarkenton vs. N.O., 12/1/74 (20 of 29) 317 Rich Gannon @ N.E., 10/20/91 (35 of 63)
317 Teddy Bridgewater vs. Atl., 9/28/14 (19 of 30) 316 Fran Tarkenton @ Oak., 12/17/78 (23 of 38)
316 Brad Johnson vs. N.O., 11/8/98 (28 of 38) 316 Brett Favre vs. NYG., 1/3/10 (25 of 31)
317 Red/y Bridgewater vs. Atl., 9/28/14 (19 of 30) 316 Fran Tarkenton © Oak., 12/17/78 (23 of 38) 316 Brad plonson vs. No., 118/98 (28 of 38) 316 Brad plonson vs. No., 118/98 (28 of 38) 316 Brett Favre vs. NVC., 1/3/10 (25 of 31) 316 Teddy Bridgewater © Det., 10/25/15 (25 of 35) 315 Tommy Kramer @ Atl., 12/15/85 (22 of 43) 315 Teddy Bridgewater © Det., 13/14/14 (21 of 37) 317 Teddy Bridgewater © Det., 13/14/14 (21 of 37) 317 Teddy Bridgewater © Det., 13/14/14 (21 of 37) 318 Teddy Bridgewater © Det., 13/14/14 (21 of 37) 318 Teddy Bridgewater © Det., 13/14/14 (21 of 37)
315 Teddy Bridgewater @ Det., 12/14/14 (23 of 37) 315 Kirk Cousins vs. LAR, 12/26/21, (27 of 38) 314 Steve Dils @ St.L., 10/30/83 (27 of 38)
314 Kirk Cousins vs. Dal., 11/22/20, (22 of 30)
312 Brad Johnson @ NYJ, 11/23/97 (24 of 35) 312 Daunte Culpepper @ N.O., 12/15/02 (26 of 36)
313 Daunte Culpepper © 1.6., 10/23/00 (25 of 35) 312 Brad Johnson @ N/J, 11/23/97 (24 of 35) 312 Daunte Culpepper @ N.O., 12/15/02 (26 of 36) 312 Daunte Culpepper @ Det., 12/29/02 (21 of 29) 311 Fran Tarkenton vs. Chi., 9/20/64 (22 of 34)
309 Tommy Kramer vs. T.B., 12/8/85 (21 of 36)
309 Wade Wilson @ G.B., 11/26/89 (23 of 38) 309 Randall Cunningham vs. Chi., 10/10/99 (25 of 47) 309 Teddy Bridgewater vs. NVI 12/7/14 (19 of 27)
309 Randall Cunningham vs. Chi., 10/10/99 (25 of 47) 309 Teddy Bridgewater vs. NYJ, . 12/7/14 (19 of 27) 308 Tommy Kramer @ N.E., 12/16/79 (35 of 61) 307 Fran Tarkenton @ N.O., 11/16/75 (25 of 39) 307 Sam Bradford @ Wash., 11/13/16 (31 of 40)
307 Kirk Cousins vs. Car., 11/29/20, (34 of 45)
306 Warren Moon vs. Chi., 12/1/94 (27 of 48)
305 Kirk Cousins vs. Jax., 12/6/20, (28 of 43) 304 Case Keenum @ Wash., 11/12/17 (21 of 29) 303 Steve Dils vs. C.B., 11/13/83 (21 of 37) 303 Wade Wilson vs. Cinn., 12/25/89 (19 of 35)
303 Wade Wilson vs. Cinn., 12/25/89 (19 of 35) 302 Daunte Culpenner vs. Ari 11/12/00 (25 of 32)
302 Daunte Culpepper vs. Ari., 11/12/00 (25 of 32) 301 Kirk Cousins @ Phil., 10/7/18, (30 of 37) 301 Brett Favra vs. S.E. 9/7/09 (24 of 46)

N.O., 9/25/05 (21 of 29)
ng Games
W-L-T
12-7-1
9-10
11-8
5-5
6-3
5-2
5-2
4-2
3-2
0-3
1-2
1-2
1-1
1-1
2-0
0-2

2... Case Keenum ......2-0

301 Brett Favre vs. S.F., 9/27/09 (24 of 46)

1 Joe Kapp1-0
1 Todd Bouman1-0
1 Matt Cassel1-0

RECEIVING 210 Sammy White vs. Det., 11/7/76 (7 rec.) 204 Randy Moss @ Chi., 11/14/99 (12 rec.) 202 Paul Flatley @ S.F., 10/24/65 (7 rec.) 202 Adam Thielen @ C.B., 12/24/16 (12 rec.) 203 Sidney Rice vs. Det., 11/15/09 (7 rec.) 190 Randy Moss @ G.B., 10/5/98 (5 rec.) 188 Anthony Carter vs. Det., 11/6/88 (8 rec.) 184 Anthony Carter @ Dal., 11/26/87 (8 rec.) 182 Stefon Diggs vs. G.B., 9/18/16 (9 rec.) 182 Justin Jefferson @ Det., 12/5/21 (11 rec.) 179 Steve Jordan @ Was., 11/2/86 (6 rec.) 177 Sammy White vs. Chi., 11/28/82 (10 rec.) 1/1/ Sammy Winte vs. Lin., 11/28/82 (U rec.)
1/6 Sidney Ricevs. Bal., 10/18/09 (6 rec.)
1/5 Justin Jefferson vs. Ten., 9/27/20 (7 rec.)
1/4 Paul Flatley vs. Det., 11/24/63 (6 rec.)
1/3 Stefon Diggs vs. T.B., 9/24/17 (8 rec.)
1/2 Gene Washington vs. Bal., 9/28/69 (6 rec.)
1/2 Randy Moss vs. S.F., 9/28/03 (8 rec.)
1/1 Randy Moss vs. NYC, 11/19/01 (10 rec.) 171 Randy Moss vs. NYC, 11/19/01 (10 rec.)
169 Justin Jefferson vs. G.B., 17/21/21 (8 rec.)
168 Cris Carter vs. Mia., 9/10/00 (9 rec.)
168 Randy Moss @ Det., 10/1/10/ (7 rec.)
167 Cris Carter @ Ari., 10/1/30/ (7 rec.)
167 Cris Carter @ Ari., 10/2/94 (14 rec.)
166 Adam Thielen @ Wash., 11/2/217 (8 rec.)
164 Anthony Carter vs. S.D., 11/7/93 (10 rec.)
163 Randy Moss @ Dal., 11/2/6/98 (3 rec.)
163 Randy Moss @ Dal., 11/2/6/98 (3 rec.) 163 Greg Jennings vs. Phi., 12/15/13 (11 rec.) 162 Hassan Jones @ T.B., 12/16/90 (7 rec.) 160 Ahmad Rashad vs. Atl., 9/7/80 (11 rec.) 160 Randy Moss @ Stl., 11/30/03 (10 rec.) 159 Leo Lewis @ Was., 11/2/86 (3 rec.) 158 Randy Moss vs. Tenn, 12/9/01 (7 rec.) 157 Cris Carter @ Ari., 11/12/95 (12 rec.) 157 Jake Reed vs. N.O.,11/6/94 (8 rec.) 157 Adam Thielen vs. N.O., 9/11/17 (9 rec.) 156 Paul Flatley vs. Bal., 11/17/63 (7 rec.) 156 Percy Harvin vs. Den., 12/4/11 (8 rec.) 155 Randy Moss vs. Det., 1/2/00 (5 rec.) 153 Jake Reed vs. Chi., 10/28/96 (11 rec.) 153 Randy Moss vs. G.B., 11/22/98 (8 rec.) 152 Gene Washington @ NYG, 9/21/69 (7 rec.) 152 Ahmad Rashad vs. S.F., 9/2/79 (7 rec.) 151 Ahmad Rashad @ Atl., 11/23/81 (9 rec.) 151 Cris Carter @ Phi., 10/15/90 (6 rec.) 151 Cris Carter vs. N.O., 11/6/94 (12 rec.) 151 Randy Moss vs. Den., 10/19/03 (10 rec.) 150 Jake Reed @ NYJ, 11/23/97 (8 rec.) 150 Randy Moss @ G.B., 9/7/03 (9 rec.) 150 Marcus Robinson @ Hou., 10/10/04 (9 rec.) 149 Jake Reed @ Det., 11/23/95 (6 rec.) 148 Jake Reed @ Atl., 9/8/96 (4 rec.) 148 Jake Reeu e 4.1., 79/5796 (19.1) 148 Koren Robinson @ Det, 12/4/05 (4 rec.) 146 Anthony Carter vs. Den., 11/4/90 (5 rec.) 144 Anthony Carter @ Atl., 12/15/85 (7 rec.) 144 James Brim vs. G.B., 10/4/87 (6 rec.) 144 Ciris Carter @ Den., 10/31/99 (8 rec.) 144 Randy Moss @ Dal., 11/23/00 (7 rec.) 144 Randy Moss @ Pit., 12/2/01 (8 rec.) 144 Randy Moss @ Det., 12/16/01 (7 rec.) 143 Stefon Diggs vs. Wash., 10/24/19 (7 rec.) 143 Justin Jefferson @LAC, 11/14/21 (9 rec.) 142 Jim Phillips vs. LA, 10/16/66 (6 rec.) 142 Ahmad Rashad vs. Cle., 12/14/80 (9 rec.) Sammy White @ Buf., 9/16/82 (9 rec.) Qadry Ismail vs. N.O., 11/19/95 (5 rec.) 142 142 142 Cris Carter @ Sea., 11/10/96 (7 rec.) Lris Later @ Sea., 1/10/30 (1920/19) (7 rec.)
Stefon Diggs @ Det., 10/20/19 (7 rec.)
Anthony Carter @ C.B., 10/28/90 (9 rec.)
Cris Carter @ C.B., 11/14/99 (9 rec.)
Nate Burleson @ C.B., 11/14/94 (11 rec.)
Cordarrelle Patterson @ Bal., 12/8/13 (5 rec.) 142 Ted Brown vs. Det., 11/9/80 (9 rec.) 140 Sammy White vs. Oak., 9/14/81 (7 rec.) 140 Hassan Jones vs. Pit., 9/21/86 (6 rec.) 140 Jerome Simpson @ Det., 9/8/13 (7 rec.) John Gilliam vs. Chi., 11/25/73 (5 rec.) John Gilliam @ N.O., 11/16/75 (6 rec.) 139 Sammy White vs. LA Rams, 9/19/76 (9 rec.) 139 Sammy White vs. LA Rams, 9/19/76 (9 in 139 Ahmad Rashad @ Det. 12/18/77 (8 rec.) 138 Cris Carter vs. Car., 11/19/00 (8 rec.) 137 Ray Poage vs. S.F., 9/29/63 (4 rec.) 137 John Henderson @ Bos., 12/13/70 (8 rec.) 137 Darrin Nelson vs. C.B., 11/13/83 (7 rec.) 137 Cris Carter vs. N.O., 11/19/55 (12 rec.) 136 Jim Lash vs. C.B., 11/19/74 (6 rec.) 136 Ahmad Rashad vs. G.B., 9/23/79 (9 rec.) 136 Cris Carter vs. T.B., 12/3/95 (6 rec.) 136 Cris Carter vs. S.D., 11/28/99 (11 rec.) Randy Moss vs. G.B., 12/17/00 (4 rec

136 Sidney Rice @ Pit., 10/25/09 (10 rec.) 135 Cris Carter @ Dal., 11/26/98 (7 rec.) 135 Adam Thielen @ LA Rams., 9/27/18 (8 rec.) 135 Justin Jefferson @ Chi., 11/16/20 (8 rec.) Rickey Young @ N.O., 9/3/78 (12 rec.) 134 Cris Carter @ Den., 11/14/93 (6 rec.) 134 Jake Reed @ Oak., 11/17/96 (4 rec.) 134 Jake Reed vs. Phi., 9/28/97 (6 rec.) 134 Randy Moss vs. Atl., 12/1/02 (9 rec.) 134 Nate Burleson @ N.O., 10/17/04 (6 rec.) 134 Nate Burleson @ Det., 12/19/04 (5 rec.) 133 Paul Flatley vs. G.B., 11/21/65 (6 rec.) 133 Gene Washington @ Chi., 10/27/68 (6 rec.) 133 Randy Moss vs. Sea., 12/7/03 (8 rec.) 133 Percy Harvin @ Was., 10/14/12 (11 rec.) 133 Justin Jefferson @ Det., 1/3/21 (9 rec.) 132 Mike Jones @ LA Raiders, 10/14/84 (5 rec.) 132 Anthony Carter vs. Phi., 12/22/85 (6 rec.) 132 Antitionly Carter vs. Pril., 12/22/35 (6 ret.) 132 Hassan Jones © Dal., 11/3/88 (3 rec.) 131 Chuck Foreman © Dal., 10/6/74 (5 rec.) 131 Cammy White vs. Dal., 10/7/79 (7 rec.) 131 Jake Reed vs. T.B., 9/14/97 (6 rec.) 131 Randy Moss vs. C.B., 12/20/99 (5 rec.) Cris Carter @ NYG, 12/26/99 (5 rec.)
Bernard Berrian vs. Det., 10/12/08 (5 rec.)
Adam Thielen @ G.B., 9/16/18 (12 rec.) 131 130 Charley Ferguson @ Chi., 11/11/62 (3 rec.) 130 Leo Lewis vs. Was., 11/29/84 (7 rec.) 130 Randy Moss @ G.B., 11/6/00 (6 rec.) 130 Adam Thielen @ NYG, 10/6/19 (7 rec.) 129 John Henderson @ Atl., 12/20/70 (7 rec.) 129 John Gilliam vs. Det., 11/11/73 (5 rec.) 129 John Lilliam vs. Det., 11/11/3 (s. Pec.) 129 Jake Red vs. G.B., 9/22/9 (f. Pec.) 129 Stefon Diggs vs. K.C., 10/18/15 (7 Pec.) 128 Bill Brown e Chi., 12/13/64 (s. Pec.) 128 Stefon Diggs e G.B., 9/16/18 (9 Pec.) 127 Cris Carter vs. LA Raiders, 12/22/90 (8 Pec.) 127 Jake Reed vs. Mia., 9/25/94 (9 rec.) 127 Randy Moss vs. S.D., 11/28/99 (7 rec.) 127 Adam Thielen vs. Hou., 10/9/16 (7 rec.) 126 Bob Crim @ Det., 9/20/71 (7 rec.) 126 Moe Williams @ S.D., 11/9/03 (11 rec.) 126 Percy Harvin vs. Ari., 11/17/10 (9 rec.) 126 Stefon Diggs @ Chi., 11/18/18 (13 rec.) 126 Adam Thielen @ Car., 10/17/21 (11 rec.) 125 Randy Moss @ Det., 10/17/99 (10 rec.) 125 Randy Moss vs. NYG, 10/26/03 (7 rec.) 125 Adam Thielen vs. G.B., 11/25/18 (8 rec.) 124 Anthony Carter @ Phi., 12/1/85 (5 rec.) 124 Cris Carter @ Cinn., 9/27/92 (11 rec.) 124 Cris Carter vs. Chi., 12/1/94 (9 rec.) 124 Cris Carter vs. Cle., 12/9/95 (8 rec.) 124 Jerome Simpson vs. Pit., 9/29/13 (7 rec.) **124** Justin Jefferson vs. Det., 10/10/21 (7 rec.) 123 Gordon Smith @ S.F., 11/26/61 (3 rec.) 123 Anthony Carter @ T.B., 10/23/88 (6 rec.) 123 Anthony Carter vs. Hou., 9/10/89 (7 rec.) 123 Iarius Wright vs. NYJ., 12/7/14 (4 rec.) 123 Adam Thielen vs. L.A.R, 11/19/17 (6 rec.) 123 Adam I hielen vs. L.A.R., 11/19/17 (6 rec.) 123 Adam Thielen vs. Aiz., 10/14/18 (11 rec.) 123 Atem Thielen vs. Dal., 11/22/20 (8 rec.) 123 Stefon Diggs @ LA Rams, 9/27/18 (4 rec.) 122 Gene Washington @ Chi., 10/11/20 (8 rec.) 122 Randy Moss vs. Chi., 10/10/99 (8 rec.) 122 Bernard Berrian vs. Chi., 11/30/08 (4 rec.) 122 Evile Rudolph @ Det., 12/23/18 (9 rec.) 121 Ahmad Rashad vs. S.F., 12/4/77 (7 rec.) 121 Jake Reed vs. NYJ, 11/20/94 (5 rec.) 121 Cris Carter @ Buf., 8/31/97 (8 rec.) Stefon Diggs vs. Den., 11/17/19 (5 rec.) 121 Stefon Diggs vs. Den., 11/17/19 (5 rec.)
121 Justin Jeffeson vs. Jax., 12/6/20 (9 rec.)
120 Sammy White vs. IB., 11/16/80 (6 rec.)
120 Sammy White vs. IB., 11/16/80 (6 rec.)
120 Terry LeCount @ S.D., 10/11/81 (6 rec.)
120 Sammy White & S.L. Lards, 10/25/81 (7 rec.)
120 Randy Moss vs. IB., 10/39/94 (rec.)
120 Randy Moss ws. IB., 10/39/94 (rec.)
121 Tenmy Mason vs. LA Rans, 11/25/62 (5 rec.)
122 Gene Washington vs. Cle., 11/9/69 (7 rec.) 119 Jake Reed @ G.B., 9/21/97 (9 rec.) Cris Carter @ G.B., 10/5/98 (8 rec.) Cris Carter vs. Ari., 11/12/00 (11 rec.) 119 119 Randy Moss vs. Chi., 10/27/02 (9 rec.) 119 Randy Moss vs. Chi., 9/26/04 (7 rec.) 119 Stefon Diggs vs. N.O. (10 rec.) 119 Stefon Diggs vs. NJ. (10 rec.)
118 Hugh McElhenny vs. Ch. J. (10/4/62 (5 rec.)
118 Paul Flatley vs. Chi. 10/2/56 (5 rec.)
118 Sam McCullum @ K.C., 12/14/74 (6 rec.)
118 Chuck Foreman vs. NVC, 10/17/76 (8 rec.)
118 Anthony Carter vs. Clinn, 12/25/89 (7 rec.)
118 Jake Reed @ Chi., 9/7/97 (12 rec.) Jank Reed C. (11., 37) (12162.) Randy Moss vs. T.B., 10/9/00 (5 rec.) Justin Jefferson vs. Sea., 9/26/21 (9 rec.) John Gilliam vs. N.E., 10/27/74 (5 rec.) 117 Ahmad Rashad vs. T.B., 10/28/79 (7 rec.) 117 Anthony Carter @ LA Rams, 9/20/87 (4 rec.) 117 Jake Reed @ T.B., 11/1/98 (6 rec.) 136 Visanthe Shiancoe vs. Atl., 12/21/08 (7 rec.)

117	Qadry Ismail @ NYG, 10/10/94 (7 rec.)
117	Kyle Rudolph vs. Chi., 1/1/17 (11 rec.)
116	Bill Brown @ LA Rams, 11/19/72 (5 rec.)
116	John Gilliam vs. Phi., 10/21/73 (6 rec.)
	Dieles Verma @ N. F. 13/16/70 (15)
116	Rickey Young @ N.E., 12/16/79 (15 rec.)
116	Cris Carter vs. N.E., 11/2/97 (8 rec.)
116	Cris Carter vs. N.E., 11/2/97 (8 rec.) Cris Carter vs. Dal., 11/8/99 (9 rec.)
116	Adam Thielen @ Phil., 10/7/18 (7 rec.)
	Audin Tillelen @ Pilli., 10/7/10 (7 rec.)
116	Justin Jefferson vs LAR, 12/26/21 (8 rec.)
115	Justin Jefferson vs LAR, 12/26/21 (8 rec.) Ahmad Rashad @ Oak., 12/17/78 (5 rec.)
115	Ted Brown vs. Det., 9/20/81 (9 rec.)
115	les Carrer vs. NVI. 12 (20/01 (5 100)
	Jue Seriser vs. INYJ, 12/26/82 (10 rec.)
115	Joe Senser vs. NYJ, 12/26/82 (10 rec.) Cris Carter vs. Hou. Oilers, 10/8/95 (12 rec.)
115	Cris Carter @ T.B., 10/29/00 (7 rec.)
115	Randy Moss vs. G.B., 11/17/02 (6 rec.)
115	Kelly Campbell @ Oak., 11/16/03 (4 rec.)
115	Percy Harvin vs. Chi., 1/1/12 (10 rec.)
114	Cris Carter @ N.E., 10/20/91 (10 rec.)
114	Jerick McKinnon vs. Cin., 12/17/17 (7 rec.) Tommy Mason vs. Phi., 10/28/62 (4 rec.) Anthony Carter vs. Phi., 9/25/88 (6 rec.)
	Tomas Massa vs. Db. 10/20/62 (4 see)
113	iommy Mason vs. Pni., IU/28/62 (4 rec.)
113	Anthony Carter vs. Phi., 9/25/88 (6 rec.)
113	Cris Carter @ Was., 12/31/93 (7 rec.)
113	Randy Moss @ N.O., 12/15/02 (11 rec.)
113	Adam Thielen @ Hou., 10/4/20 (8 rec.)
112	Jerry Reichow vs. LA Rams, 12/3/61 (6 rec.)
112	Jim Lash vs. N.O., 12/1/74 (3 rec.)
112	Cammu Mhita @ Chi 12 /C /01 /0 roc \
	Sammy White @ Chi., 12/6/81 (8 rec.) Steve Jordan vs. G.B., 9/28/86 (6 rec.)
112	Steve Jordan vs. G.B., 9/28/86 (6 rec.)
112	Cris Carter vs. G.B., 12/21/91 (7 rec.)
112	Sidney Rice vs. NYG., 11/15/09 (7 rec.) John Gilliam vs. N.O., 11/5/72 (4 rec.) John Gilliam vs. Chi., 12/3/72 (5 rec.)
111	John Cilliam vs. N.O. 11/E/72 (4 roc.)
	John Gilliam vs. N.O., 11/3/72 (4 IEC.)
111	John Gillam Vs. Chi., 12/3/72 (5 rec.)
111	Anthony Carter @ Det., 11/9/86 (5 rec.)
111	Cris Carter vs. Det., 11/24/91 (7 rec.)
111	Anthony Carter @ Den., 11/14/93 (4 rec.)
111	Cris Carter @ Buf., 12/11/94 (9 rec.)
111	Jake Reed @ Cinn., 12/24/95 (5 rec.)
111	Jake Reed @ Cinn., 12/24/95 (5 rec.) Cris Carter @ Chi., 10/15/00 (7 rec.)
111	Cris Carter vs. Det., 10/14/01 (8 rec.)
	Dandy Mass vs. Det., 10/14/01 (0 1ec.)
111	Randy Moss vs. Buf., 9/15/02 (11 rec.) Randy Moss vs. K.C., 12/20/03 (7 rec.)
111	Randy Moss vs. K.C., 12/20/03 (7 rec.)
111	Michael Jenkins vs. G.B., 10/23/11 (3 rec.) Tony Galbreath vs. T.B., 11/6/83 (11 rec.)
110	Tony Calbreath vs. T.B. 11/6/83 (11 rec.)
	Mile I O. T.D. 40 (7/04 (6)
110	Mike Jones @ T.B., 10/7/84 (6 rec.)
110	Terry Allen @ LA Rams, 11/29/92 (10 rec.)
110	Randy Moss vs. Buf., 10/22/00 (5 rec.)
110	Randy Moss vs. Mia., 12/21/02 (7 rec.)
110	Nata Dudasanus C.D. 12/24/04 (2)
	Nate Burleson vs. G.B., 12/24/04 (2 rec.)
110	Bernard Berrian @ N.O., 10/6/08 (6 rec.)
110	Adam Thielen @ NY Jets, 10/21/18 (9 rec.)
110	Adam Thielen G.B., 9/13/20 (6 rec.) Bill Brown vs. St.L., 10/8/67 (3 rec.)
109	Dill Proup vs. C+ L 10/9/67 (2 ros.)
	DIII DIUWII VS. St.L., IU/O/D/ (S IEC.)
109	John Gilliam @ Det., 9/24/72 (4 rec.)
109	John Gilliam vs. N.O., 12/1/74 (5 rec.)
109	Ahmad Rashad vs. Chi., 10/10/76 (7 rec.)
109	Tod Proup @ C.D. 10/11/01 (Free)
	Ted Brown @ S.D., 10/11/81 (5 rec.)
109	Anthony Carter vs. Det., 10/15/92 (5 rec.)
109	Cris Carter vs. Was., 10/18/98 (5 rec.)
109	Randy Moss @ Det., 12/29/02 (6 rec.)
108	Jake Reed @ G.B., 9/26/99 (6 rec.)
	Jake Neeu & U.D., 3/20/33 (0 IEL.)
108	Percy marvin vs. ien., 10/7/12 (8 fec.)
108	Steton Diggs @ Det., 10/25/15 (6 rec.)
108	Percy Harvin vs. Ten., 10/7/12 (8 rec.) Stefon Diggs @ Det., 10/25/15 (6 rec.) Stefon Diggs @ Chi., 9/29/19 (7 rec.) Paul Flatley @ C.B., 11/10/63 (3 rec.) John Gilliam @ S.F., 10/14/73 (7 rec.)
107	Paul Flatley @ G. B. 11/10/63 (3 rec.)
	Iohn Cilliam @ C E 10/14/73 /7 rc- \
107	juini annaili @ 3.F., 10/14/73 (/ 18L.)

107	Jake Reed vs. Dal., 9/17/95 (7 rec.)
107	Cris Carter @ Chi., 9/7/97 (9 rec.)
107	Cris Carter vs. Buf., 10/22/00 (7 rec.)
107	Justin Jefferson vs. Chi., 1/9/21 (5 rec.) Charley Ferguson @ Pit., 11/3/62 (4 rec.)
106	Charley Ferguson @ Pit., 11/3/62 (4 rec.)
106	Ray Poage vs. G.B., 10/13/63 (3 rec.)
106	John Gilliam @ G.B., 10/29/72 (5 rec.)
106	Chuck Foreman @ N.O., 9/12/76 (7 rec.)
106	Hassan Jones vs. G.B., 9/28/86 (6 rec.)
106	Anthony Carter vs. Chi., 12/6/87 (3 rec.)
	Anthony Carter @ T.P. 12/16/00 (0 rec.)
106	Anthony Carter @ T.B., 12/16/90 (8 rec.)
106	Cris Carter @ G.B., 12/19/93 (6 rec.)
106	Randy Moss vs. Chi., 12/6/98 (8 rec.) Randy Moss vs. Car., 11/19/00 (5 rec.)
106	Randy Moss vs. Lar., 11/19/UU (5 rec.)
106	Kyle Rudolph vs. G.B., 11/22/15 (6 rec.)
105	Paul Flatley vs. L.A Rams, 11/7/65 (5 rec.)
105	John Gilliam @ LA Rams, 11/19/72 (4 rec.)
105	Chuck Foreman vs. NYJ, 10/12/75 (9 rec.)
105	Cris Carter @ NYJ, 11/23/97 (6 rec.)
105	Sidney Rice vs. Buf., 12/5/10 (5 rec.)
105	Adam Thielen @ Car., 12/10/17 (6 rec.)
105	Adam Thielen vs. Buff., (14 rec.)
104	Sammy White vs. Det., 10/9/77 (4 rec.)
104	Mike Innec vs. T.R. 17/8/85 (4 rec.)
104	Anthony Carter @ T.B., 11/21/93 (9 rec.)
104	Anthony Carter @ T.B., 11/21/93 (9 rec.) Randy Moss vs. Ari., 11/12/00 (7 rec.)
104	Onterrio Smith vs. Chi., 9/26/04 (6 rec.)
104	Randy Moss vs. Seattle, 12/12/04 (4 rec.)
104	Bernard Berrian vs. Hou., 11/2/08 (2 rec.)
104	Percy Harvin @ N.E., 10/31/10 (6 rec.)
104	Percy Harvin @ Ind., 9/16/12 (12 rec.)
104	
103	Jerry Reichow vs. Chi., 9/17/61 (3 rec.) Tom Hall @ G.B., 10/4/64 (7 rec.)
103	Tom Hall @ G.B., 10/4/64 (7 rec.)
103	Ahmad Rashad @ S.F., 11/19/76 (6 rec.)
103	Anthony Carter @ G.B., 11/26/89 (6 rec.)
103	Anthony Carter @ G.B., 11/26/89 (6 rec.) Hassan Jones vs. N.O., 9/16/90 (4 rec.)
103	Charles Johnson vs. NYJ., 12/7/14 (4 rec.)
103	Stefon Diggs @ Tenn., 9/11/16 (7 rec.)
103	Adam Thielen vs. N.O., 10/28/18 (7 rec.)
103	Justin Jefferson @ Hou., 10/4/20 (4 rec.)
103	Ihmir Smith-Marsette vs. Chi., 1/9/21 (5 re
102	Ihmir Smith-Marsette vs. Chi., 1/9/21 (5 re John Gilliam vs. Hou., 10/13/74 (2 rec.)
102	Ahmad Rashad @ LA Rams, 12/2/79 (6 rec.)
102	Anthony Carter vs. Chi., 9/19/85 (4 rec.)
102	Anthony Carter @ Det., 11/17/85 (6 rec.)
102	Randy Moss @ Det., 12/19/04 (4 rec.)
102	Troy Williamson vs. Car., 9/17/06 (6 rec.)
102	Adam Thielen vs. S.F. (6 rec.)
101	Gene Washington @ Bos., 12/13/70 (7 rec.)
101	Bob Grim @ G.B., 10/17/71 (7 rec.)
101	Joe Senser vs. T.B., 11/8/81 (8 rec.)
101	Leo Lewis @ Det., 9/23/84 (5 rec.)
101	Haccan longs vs. T.R. 9/20/90 (5 roc.)
101	Hassan Jones vs. T.B., 9/30/90 (5 rec.) Adrian Cooper vs. NYJ, 11/20/94 (7 rec.)
	Onder Ismail vs. T.P. 11/27/04 (C.ms.)
101	Qadry Ismail vs. T.B., 11/27/94 (6 rec.) Percy Harvin vs. Chi., 11/29/09 (6 rec.)
101	Adam Thiolog @ Jack 13/11/15 / 4 \
101	Adam Thielen @ Jack., 12/11/16 (4 rec.) Sammy White @ Det., 9/30/79 (6 rec.)
100	Sammy write @ Det., 9/30//9 (6 rec.)
100	Joe Senser @ S.D., 10/11/81 (7 rec.) Joe Senser @ St L Cards, 10/25/81 (5 rec.)
100	
100	Hassan Jones vs. N.O., 12/21/86 (5 rec.)
100	Cris Carter vs. NYJ, 11/20/94 (9 rec.)
100	Jake Reeu VS. Oak., 9/19/99 (5 rec.)
100	Percy Harvin @ Phi., 12/26/10 (7 rec.)

Career 100-Yard Receiving Gan	nes
No. Player W-L-T	
41 Randy Moss 29-12	
40Cris Carter 30-10	
22Anthony Carter 12-10	
<b>21 Adam Thielen 14-6-1</b> 18Jake Reed	
18 Jake Reed 7-11	
15 Stefon Diggs 9-5-1	
14 Justin Jefferson 9-5	
13 John Gilliam 12-1	
13Sammy White 6-6-1	
13 Ahmad Rashad 8-5	
9Percy Harvin 5-4	
7Paul Flatley 3-4	
7Hassan Jones 5-2	
6Gene Washington 4-2	
5 Sidney Rice 4-1	
4Bernard Berrian 4-0	
4 Chuck Foreman 4-0	
4 Joe Senser 2-2	
4Nate Burleson 2-2	
3Qadry Ismail 2-1	
3Bill Brown 2-1	
3Ted Brown 3-0	
3Leo Lewis1-2	
3Mike Jones 2-1	
3Kyle Rudolph 2-1	
2Jerry Reichow 2-0	
2Tommy Mason1-1	
2Charley Ferguson 0-2	
2Ray Poage1-1	
2John Henderson 2-0	
2Bob Grim2-0	
2Jim Lash 2-0	
2Rickey Young 0-2	
2Terry LeCount 1-1	
2Steve  ordan 1-1	
2Jeromé Simpson 1-1	
2Jarius Wright 2-0	
1Gordie Smith 0-1	
1Hugh McElhenny 0-1	
1Tom Hall1-0	
1Jim Phillips1-0	
1Sam McCullum 1-0	
1Terry Allen1-0 1Tony Galbreath 0-1	
1Darrin Nelson 0-1	
1James Brim 0-1	
1Adrian Cooper 0-1	
1Moe Williams 0-1	
1Kelly Campbell 0-1	
1Marcus Robinson 1-0	
10nterrio Smith1-0	
1Koren Robinson 1-0	
1Troy Williamson1-0	
1Visanthe Shiancoe 0-1	
1Michael Jenkins 0-1	
1Greg Jennings1-0	
1Cordarrelle Patterson 0-1	
1 Charles Johnson1-0	
1Jerick McKinnon1-0	
1 İhmir Smith-Marsette 1-0	

BOLD - Active in 2021 for Vikings



Sammy White was the NFL's Rookie of the Year in 1976 and had 13 career 100+ yard receiving games in his 11 seasons with the Vikings.

# VIKINGS 100-YARD AND 300-YARD PERFORMANCE LEADERS

# Season 100+ Receiving Games

# No. Player 9... Adam Thielen, 2018

8....Randy Moss, 2003

8....Randy Moss, 2000

Randy Moss, 2002

7....Randy Moss, 1999

7... Justin Jefferson, 2020 7... Justin Jefferson, 2021

# Season Consecutive 100+ Receiving Games

#### No. Player 8... Adam Thielen. 2018

- 4....Randy Moss, 2002
- 4....Randy Moss, 2000
- 4....Jake Reed, 1997 4....Cris Carter, 1999

#### Season 100+ Receiving Games by Rookie No. Player

- 7... Justin Jefferson, 2020
- 4....Randy Moss, 1998 3....Sammy White, 1976
- 3....Hassan Jones, 1986

# Season 100+ Rushing Games

#### No. Player 10 ... Adrian Peterson, 2010

10 ... Adrian Peterson, 2008 Dalvin Cook, 2020

8....Robert Smith, 2000

7....Adrian Peterson, 2015

#### Season Consecutive 100+ Rushing Games No. Player

- 8....Adrian Peterson, 2012
- .Robert Smith, 2000
- 4....Adrian Peterson, 2008 4....Adrian Peterson, 2002

# Season 100+ Rushing Games by Rookie

No. Player

6....Adrian Peterson, 2007 3....Chuck Foreman, 1973

#### Season 300+ Passing Games No. Player

- 6....Warren Moon, 1994
- 6....Daunte Culpepper, 2004
- ..Kirk Cousins, 2021
- 5....Tommy Kramer, 1985
- 5....Tommy Kramer, 1981
- Daunte Culpepper, 2000
- 5....Brett Favre, 2009
- 5...Kirk Cousins, 2018 5...Kirk Cousins, 2020

#### Season Consecutive 300+ Passing Games No. Player

- 4....Daunte Culpepper, 2004
- 3....Warren Moon, 1994 3....Warren Moon, 1995
- .Tommy Kramer, 1985
- 3....Randall Cunningham, 1998 3....Kirk Cousins, 2019
- 3...Kirk Cousins, 2020

# Season 300+ Passing Games by Rookie No. Player 3....Teddy Bridgewater, 2014

1 Christian Ponder 2011

# VIKINGS 300+ PASSER, 100+ RUSHER, 100+ RECEIVER IN A GAME

GAME	300+ YARD PASSER
vs. Tampa Bay, 11/8/81	Steve Dils, 361
at Atlanta, 11/23/81	Tommy Kramer, 330
vs. Green Bay, 11/13/83	Steve Dils, 303
vs. Miami, 9/25/94	Warren Moon, 326
vs. Chicago, 10/10/99	Randall Cunningham, 309
vs. San Diego, 11/28/99	Jeff George, 363
vs. Arizona, 11/12/00	Daunte Culpepper, 302
vs. Carolina, 11/19/00	
vs. Tennessee, 12/9/01	Todd Bouman, 348
at New Orleans, 10/27/04	Daunte Culpepper, 425
vs. Detroit, 11/15/09	
vs. Atlanta, 9/28/14	
vs. New Orleans, 9/11/17	
at NY Giants, 10/6/19	Kirk Cousins, 306
at Detroit, 10/20/19	
vs. Dallas, 11/22/20	
vs. Jacksonville, 12/6/20	
vs. Seattle, 9/26/21	
at Carolina 10/17/21	Kirk Cousins, 373

100+ YARD RUSHER Ted Brown, 129 Ted Brown, 108 Darrin Nelson, 119 Terry Allen, 113 Robert Smith, 107 Robert Smith, 104 Robert Smith, 117 Robert Smith, 103 Michael Bennett, 113 Mewelde Moore, 109 Adrian Peterson, 133 Jerick McKinnon, 135 Dalvin Cook, 127 Dalvin Cook, 132 Dalvin Cook, 149 Dalvin Cook, 115 Dalvin Cook, 120 Alexander Mattison, 112

Dalvin Cook, 140

100+ YARD RECEIVER(S) Joe Senser, 101 Ahmad Rashad, 151 Darrin Nelson, 137 Jake Reed, 127 Randy Moss, 122 Cris Carter, 136; Randy Moss, 127 Cris Carter, 119; Randy Moss, 104 Cris Carter, 138; Randy Moss, 106 Randy Moss, 158 Nate Burleson, 134 Sidney Rice, 201 Jarius Wright, 132 Adam Thielen, 157 Adam Thielen, 130 Stefon Diggs, 142 Adam Thielen, 123 Justin Jefferson, 121 Justin lefferson, 118 Adam Thielen, 123

# VIKINGS 100-YARD RECEIVING PERFORMANCE LEADERS

# Receiving Yards in a game by a TE

No.	Player, Game
179	Steve Jordan at Washington, 11/2/86
137	Ray Poage vs. San Francisco, 9/29/63
136	Visanthe Shiancoe vs. Atlanta, 12/21/08
123	Gordon Smith at San Francisco, 11/26/61
122	Kyle Rudolph at Detroit, 12/23/18
117	Kyle Rudolph vs. Chicago, 1/1/17
115	Joe Senser vs. NY Jets, 12/26/82
112	Steve Jordan vs. Green Bay, 9/28/86
	Ray Poage vs. Green Bay, 10/13/63
106	Kyle Rudolph vs. Green Bay, 11/22/15

	ng Yards in a game by a RB
No.	Player, Game
140	Ted Brown vs. Detroit, 11/9/80
137	Darrin Nelson vs. Green Bay, 11/13/83
	Rickey Young at New Orleans, 9/3/78
131	Chuck Foreman at Dallas, 10/6/74
	Bill Brown at Chicago, 12/13/64
126	Moe Williams at San Diego, 11/9/03
119	Tommy Mason vs. Los Angeles, 11/25/62
118	Hugh McElhenny vs. Green Bay, 10/14/62
118	Chuck Foreman vs. NY Giants, 10/17/76



Ted Brown holds the Vikings record for receiving yards in a game by a RB, a mark that has stood since 1980.

# 116...... Rickey Young at New England, 12/16/79 Most Players with 100+ Yards Receiving in a Game

Players (vards), Game

.....Terry LeCount (120), Ted Brown (109), Joe Senser (100), at San Diego, 10/11/81 3......Jake Reed (121), Adrian Cooper (101), Cris Carter (100), vs. NY Jets, 11/20/94

# **VIKINGS ALL-TIME SCORING**

PLAYER	YRS	TDR	TDP	TDRt	FGM/FGA (type of return)	1PT	2PT	SAF	POINT
Fred Cox, K, 1963-77 Cris Carter. WR. 1990-2001									
Ryan Longwell, K, 2006-11		0 N		0 N	135/157	778/733		0 N	67
Adrian Peterson, RB . 2007-16	10	97	5	0	-/-	/	1	0	61
Fuad Reveiz, K, 1990-95									
Randy Moss, WR, 1998-2004, '10									
Blair Walsh, K, 2012-16	5	0	0	0	133/158	156/165	0	0	55
Gary Anderson, K, 1998-2002									
Bill Brown, RB, 1962-74									
Chuck Foreman, RB, 1973-79 Rick Danmeier, K, 1978-83									
Anthony Carter, WR, 1985-93									
Ted Brown, RB, 1979-86									
Adam Thielen, WR. 2014									
Sammy White, WR, 1976-86	11	O	50	0		/	0	0	30
Chuck Nelson, K, 1986-88									
Kyle Rudolph, TE, 2011-20	10	0	48	0	/	/	2	0	29
Dan Bailey, K, 2018									
Dalvin Cook, RB, 2017									
Tommy Mason, RB, 1961-66 Robert Smith, RB, 1993-2000									
Dave Osborn, RB, 1965-75									
Ahmad Rashad, WR, 1976-82									
lake Reed, WR, 1991-99, 2001									
Kai Forbath, K, 2016-17									
Daunte Culpepper, QB, 1999-2005	7	29	O	0	/	/	4	0	18
Stefon Diggs, WR, 2015-19	5	O	30	0	/	/	1	0	18
an Stenerud, K, 1984-85	2	O	0	0	35/49	71/74	0	0	1
Percy Harvin, WR, 2009-12									
Steve Jordan, TE, 1982-94									17
John Gilliam, WR, 1972-75 Alfred Anderson, RB, 1984-91	4	1	27	0	/	/	0		16
Alfred Anderson, RB, 1984-91	8	22	5	0	/		0		16
Leroy Hoard, RB, 1996-99 Terry Allen, RB, 1990-94									16
Moe Williams, RB, 1996-2000, '02-05		23 21		U 1	/1 VD\	-/-	U 1		
Herschel Walker, RB, 1989-91									
Rickey Young, RB, 1978-83	6	10	14	Π	-/-	-/-	n	n	14
Hassan Jones, WR, 1986-92									
Visanthe Shiancoe, TE, 2007-11	5	0	24	0		/	0	0	14
Gene Washington, WR, 1967-72	6	O	23	0	/	/	0	0	13
Darrin Nelson, RB, 1982-89, 91-92	10	18	5	0	/	/	0	0	13
Greg Joseph, K, 2021									
Fran Tarkenton, QB, 1961-66, 72-78									
Chester Taylor, RB, 2006-09 Clinton Jones, RB, 1967-72	4	18		U	/		U	U	12
Rich Karlis, K, 1989									
Matt Asiata, RB, 2012-16									
erry Reichow, WR, 1961-64									
Allen Rice, RB, 1984-90									
Sidney Rice, WR, 2007-10									
Stu Voigt, TE, 1970-80	11	1	17	0	/	/	0	0	10
Benny Ricardo, K, 1983-84									
Paul Edinger, K, 2005	1	O	0	0	25/34	31/31	0	0	10
ustin Jefferson, WR, 2020									
Marcus Robinson, WR, 2004-06									
Paul Flatley, WR, 1963-67									
Leo Lewis, WR, 1981-91									
Michael Bennett, RB, 2001-2005 Aaron Elling, K, 2003-04	5 າ	IZ n	5 n	U n	/ 10/7F	/	U	U	الال
Morten Andersen. K. 2004									
oe Senser, TE, 1979-84									
Scott Sisson, K, 1996	1	O	0	0	22/29	30/30	0	0	
Cordarrelle Patterson, WR, 2013-16	4	4	7	5	(5 KR)	/	0	0	
Latavius Murray, RB, 2017-18	2	14	0	0	(-/-)	/	1	0	8
Nate Burleson, WR, 2003-05	3	0	12	1	(1 PR)	/	1	0	
Gordon Smith, TE, 1961-65	5	0	13	0	-/-	/	0	0	
ohn Beasley, TE, 1967-73	7	0	12	1	(1 FR)	/	0	0	
Rick Fenney, RB, 1987-91									
erick McKinnon, 2014-17 Bernard Berrian, WR, 2008-11									
Bernard Berrian, W.R., 2008-11 Dadry Ismail. W.R., 1993-96									
Jadry Ismaii, WR, 1993-96 Mike Mercer, K, 1961-62									
im Lindsey, RB, 1966-72									
Oscar Reed. RB. 1968-74		8	3		/-				
Ed Marinaro, RB, 1972-75		4	7						
im Christopherson, K, 1962	1	0	O	0	11/20	28/28	0	0	
Donald Igwebuike, K, 1990	1	O	O	0	14/16	19/19	0	0	
Brent McClanahan, RB, 1973-80	8	6	4	0	/	/	0	0	£
Greg Jennings, WR, 2013-14	2	O	10	0	/	/	0	0	£
arius Wright, WR, 2012-17	6	0	10	0	/	/	0	0	£
ddie Murray, K, 1997									
Onterrio Smith, RB, 2003-04									
Bob Grim, WR, 1967-71, 76-77	7	<u>0</u>	9		/	/,	ō	ō	
ohn Henderson, WR, 1968-72 Tommv Kramer. OB. 1977-89									
Tommy Kramer, QB, 1977-89 Wade Wilson. OB. 1981-91									
Tony Calbroath DR 1001 03									
Tony Galbreath, RB, 1981-83 D.J. Dozier, RB, 1987-91									

PLAYER	YRS	TDR	TDP	TDRt	FGM, (type of	return)	IPT	2PT	SAF	POINTS
Hal Bedsole, TE, 1964-66										
Robert Miller, RB, 1975-80	6	7	1	0		/	-/	0	0.	48
Kelly Campbell, WR, 2002-04 Toby Gerhart, RB, 2010-13	3	U	8	U		! !	-/	U	U.	48
Christian Ponder, OB, 2011-14										
Alexander Mattison, RB, 2019	3	6	2			//	-/	0	0.	48
Irv Smith, Jr., TE, 2019	3	0	7	0		/	-/	1	0.	44
Hugh McElhenny, RB, 1961-62	2	3	3	1	(1 F	PR)	-/	0	0.	42
Tom Hall, WR, 1964-66, 68-69	5	0	7	0	,	/	-/	0	0.	42
Jim Phillips, WR, 1965-67										
Terry LeCount, WR, 1979-83										
Bob Bruer, TE, 1980-84 Scottie Graham, RB, 1993-96	5 1	U 7	/ n	U		! !-	-/ -/-	U n	U.	42
Amp Lee, RB, 1994-96										
lim Kleinsasser FR/TF 1999-2011	13	1	6	n	-	I-	-/-	n	n	42
Travis Taylor, WR. 2005-06	2		7	O	i	l	·/	n		42
K.J. Osborn, WR, 2020	2	0	7	0		/	-/	0	0.	42
Charley Ferguson, WR, 1962	11	0	6	0		/	-/	0	0.	36
Ed Sharockman, S, 1962-72 Roger Craig, RB, 1992-93	11	0	0	6	(3 INT, 2	BP, 1 FR)	-/	0	0.	36
Mewelde Moore, RB, 2004-07	Z			U		r nn\	-/	U	U.	
Jermaine Wiggins, TE, 2004-06		n	5	I	\2 !	-r.)	-/ -/-	U		36
Charles Evans, RB, 1993-98	6	4	1	O		l	-/	1	0.	32
Greg Davis, K, 1997	1	0	0	0	7/	101	0/10	0	0.	31
Antoine Winfield, CB, 2004-12	9	0	0	5	(2 INT, 2 F	R, 1 BLK)	-/	0	0.	30
Joe Kapp, QB, 1967-69	3	5	0	0	,	!	-/	0	0.	30
Sam McCullum, WR, 1974-75, 82-83										
Bob Tucker, TE, 1977-80 Mike Mularkey, TE, 1983-88										
Mike A. Iones, WR. 1983-85										
lim Gustafson, WR, 1985-90	6	0	5	0		/	·/	Ö	Ö.	30
David Palmer, RB, 1994-2000	7	1	1	3	(2 PR,	1 KR)	-/	0	0.	30
D'Wayne Bates, WR, 2002-2003	2	0	5	O		/ <sup>*</sup>	·/	O	0.	30
Ciatrick Fason, RB, 2005-06	2	5	0	0	,	/	-/	0	0.	30
Bobby Wade, WR, 2007-08										
Michael Jenkins, WR, 2011-12 Marcus Sherels, CB, 2010-19	2	0	5	0	/	/	-/	0	0.	30
Aldrick Robinson, WR, 2018										
Andrew Jordan, TE, 1994-97, 99-01	7	 N	4	0 N		// / -	-/ -/-	0		
Tarvaris Jackson, OB, 2006-10										
Chris Walsh, WR, 1994-2002										
Teddy Bridgewater, QB, 2014-17	3	4	0	0		/	-/	2	0.	26
TEAM, 1961-2021										
Mel Triplett, RB, 1961-62 Tom Wilson, RB, 1963										
Preston Carpenter, WR, 1966										
Bobby Bryant, CB, 1968-80	13	U	4 n	U A	(3 INT	1 FD)	-/ -/-	U N		24
Paul Krause, S, 1968-79	12	0	0	4	(2 INT	2 FR)	-/	O		24
Jim Lash, WR, 1973-76	4	0	3	1	(1 F	R)	-/	0	0.	24
Joey Browner, S, 1983-91	9	0	0	4	(3 INT	, 1 FR)	-/	0	0.	24
Anthony Parker, CB, 1992-94	3	0	0	4	(2 FR,	2 INT)	-/	0	0.	24
Dewayne Washington, CB, 1994-97 Orlando Thomas, S, 1995-2001										
Matthew Hatchette WD 1997-2000	л	U	U //	4 n	(Z FK,	Z IN I J	-/ -/-	U n		24
Matthew Hatchette, WR, 1997-2000 Kevin Williams, DT, 2003-13	11	 N	n	Δ	(2 FR	2 INT)	-/ -/-	0 N		24
Ine Wehh, OB/WR, 2010-13	4	4	O	0		l	-/	O	0.	24
Harrison Smith, S, 2012	10	0	0	4	(4 أ	NT)	-/	0	0.	24
Rhett Ellison, TE, 2012-16										
Mike Boone, RB, 2018-20										
Kirk Cousins, QB, 2018 Tyler Conklin, TE, 2018-21										
Brad Johnson, OB, 1992-98, 2005-06	9		4	n	/ 	// /	-, -/	0 7		24
Roy Winston, LB, 1962-76	15	0	0	3	(2 FR,	1 INT)	-/	0	1.	20
Mike Merriweather, LB, 1989-92	4	0	0	3	(2 INT	1 FR)	-/	0	1.	20
Doug Brien, K, 2002	1	0	0	0	5,	/6	5/7	0	0.	20
Jared Allen, DE, 2008-13	6	0	0	2	(1 FR,	1 INT)	-/	0	4.	20
Olabisi Johnson, WR, 2019 Rip Hawkins, LB, 1961-65	2	0	3	0	/o /	/ NT\	-/	1	ō.	20
Carl Hilton. TE. 1986-89										
Rich Gannon, QB, 1987-92										
James Brim, WR, 1987	11	1	2	0		/	-/	0	0.	18
Audray McMillian, CB, 1989-93	5	0	0	3	(3 i	NT)	-/	0	0.	18
Jimmy Hitchcock, CB, 1998-99										
Johnny McWilliams, TE, 2000	1	D	3	0		/	-/	0	0.	18
Byron Chamberlain, TE, 2001-02 Koren Robinson, WR, 2005	2 1	U 1		U 1	j	r (D)	-/ -/-	U n		18
Darren Sharper, S. 2005-08	4			3.	(3 I	NT)	-/	O		18
Troy Williamson, WR, 2005-07 Billy McMullen, WR, 2006	1	O	2	1	(1 f	R)	-/	0		18
Artose Pinner, RB, 2006	11	3	O	0		l	-/	0	0.	18
Jeff Dugan, TE/FB, 2004-10	7	0	3	0		!	-/	<u>0</u>	0.	18
Zach Line, FB, 2013-16 Everson Griffen, DE, 2010-19	4	2	1	Q	(1 JAIT 4	/ pn 1 En\	-/	0	ō.	18
C.J. Ham, RB, 2016-	(U	U	U	5	(1 fN 1, 1	or, I FKJ	-/ -/-	U n	ປ.	18
Ameer Abdullah. RB. 2018-21										
Alan Page, DT, 1967-78										
Chris Doleman, DE, 1985-93, '99	10	0	0	2	(2 l	NT)	-/	0	2.	16
Wally Hilgenberg, LB, 1968-79	12	<u>0</u>	<u>0</u>	2	(1 INT	1 BP)	-/	ō	1.	14
Issiac Holt, CB, 1985-89	5	0	0	2	(1 INT	, 1 BP)	-/	0	1.	14
Henry Thomas, DT, 1987-94	8	0	0	Z	(2 ا	-кј	-/	0	1.	14

harles Johnson, WR, 2014-16	3 0 <b>7</b> 0		U	/ /		J14 1 14
Raymond Hayes, RB, 1961	12	0	0/	/	0	)1
Dave Middleton, WR, 1961	1	2	0/	/	0	11
Doug Mayberry, RB, 1961-62 Billy Butler, RB/S, 1962-64	21	1	0//-	/,	0	]1
Ray Poage, WR. 1963	3 U		2(I INI, I PR)		U l	J
arsell Mackbee, CB, 1965-69						
Phil King RR 1965-66	2 N	2	n -/-	-/-	n r	1 1
Dale Hackbart, CB, 1966-70	5 0	<u>0</u>	2(2 INT)	/	<u>0</u>	)1
Bob Lee, QB, 1969-72, 75-78 Ferry Brown, S, 1972-75	82		O//-	/	0	]1
Aatt Blair, LB, 1974-85	4 U 17 N	 N	2(I INI, I FR)	-/-		J
Sammy Johnson, RB, 1976-78						
Villie Teal, CB, 1980-86	7 0	O	2(1 INT, 1 FR)	/	00	)1
harlie Johnson, NT, 1982-84						
arl Lee, CB, 1983-93 hris Martin, LB. 1983-88	11		2(2 INT)	/	0	]1
Najee Mustafaa, CB, 1983-88	6 U 6 N	 N	2(2 FK)	-/-	U I	J
Noga, DE, 1988-92	5 0		2(1 INT, 1 FR)	/	0	)1
Brent Novoselsky, TE, 1989-94						
Mike L. Jones, TE, 1990-91						
Carlos Jenkins, LB, 1991-94 Mike Tice, TE, 1992-93, '95	4 0		2(1 INT, 1 FR)	/	0	]1
Barry Word, RB, 1993	1 7	n	U/	-/-	U l	J1
Dwayne Rudd, LB, 1997-00	4 0	0	2(2 FR)	/	0	)1
ravis Prentice, RB, 2001	12	0	0/	/	0	)1
orey Chavous, S, 2002-05						
Vaufahu Tahi, FB, 2006-10 Chad Greenway, LB, 2006-16	5 0	1	U/	/		J1
nao Greenway, LB, 2006-16						
ric Kendricks, LB, 2015	70	0	2(2 INT)	/	0	)1
.aquon Treadwell, WR, 2016-19	0	2	0/	/	0	)1
Mike Boone, RB, 2018						
had Beebe, WR, 2018-20	5 0		U/	/		J1
hmir Smith-Marsette. WR. 2021-						
eddy Garcia, K. 1989	1	0	0	8/8	0	11
arl Éller, DE, 1964-78	15 0	O	1(1 FR)	/	0	21
Randy Holloway, DE, 1978-84						
Daniel Carlson, K, 2018 im Marshall. DE. 1961-79						
im Prestel, DE, 1961-65						
ommy Hannon, S, 1977-84						
lunter Goodwin, TE, 1996-98, '02-03	5 0	1	0/	/	1	)
Randall Cunningham, QB, 1997-99	31	O	0/	/	1	)8
Anthony Barr, LB, 2014-21	80	0	1 (1 FR)	/	1	
feadi Odenigbo, DE, 2018 Dale Dawson, K. 1987	3	O	1(1 FR)	/	0	1
Bob Schnelker, WR. 1961						
A.D. Williams, WR, 1961	1	1	0//-	/	0	)
Oscar Donahue, TE, 1962	1	1	0/	/	00	)
3ob Reed, RB, 1962-63	2 0	1	0/	/	<u>0</u>	)
iteve Stonebreaker, TE, 1962-63 Don Hultz, DE, 1963	2 0	1	O/	/	0	]
Jon Huitz, DE, 1963	I	 N	(   INI )	-/-		J
im Boylan, WR, 1963-64						
Ron VanderKelen, QB, 1963-67						
Bill McWatters, RB, 1964	11	<u>0</u>	0/	/	0	]
George Rose, CB, 1964-66						
3ill Barnes, RB, 1965-66	2	O	1(1 KO)	/	O (	)
onnie Warwick, LB, 1965-72	0	0	1(1 BP)	/	00	)
im Hargrove, LB, 1967-70	4 0	O	1(1 BP)	/	00	)
Billy Martin, TE, 1968 Mike McGill, LB, 1968-70	0	1	U/	/		J
harlie West, S, 1968-73	6 N	0	1(1 PR)	/	0 1	)
(ent Kramer, TE, 1969-70	2	1	/-	/	0	1
Vorm Snead, QB, 1971 Nate Wright, CB, 1971-80	1	<u>0</u>	0/	/,	0	)
Nate Wright, CB, 1971-80 Amos Martin, LB, 1972-76	10 0	U	I	/		J 1
Steve Craig. TE. 1974-78	5 U 5 N		(I FK)	-/-	U I	J 1
red McNeill. LB. 1974-85	12 0	0	1(1 BP)	/	0	)
Nate Allen, CB, 1976-78	3 0	0	1	/	0	)
(evin Miller, WR, 1978-80	0	1	0/	/	0	)
ohn Turner, S, 1978-83, '85, '87 Kurt Knoff, S, 1979-82	0		1(1 INT)	/		J 1
(eith Nord. S. 1979-85						)
David Huffman, G/T, 1979-83, 85-90	110	Ö	1(1 BP)	/	0	)
Joug Paschal, RB, 1980-81	2	0	0/	/	0	)
Eddie Payton, RB, 1980-82	0	D	1(1 KO)	/		J
Valker Lee Ashley, LB, 1983-88, '90 Dwight Collins, WR, 1984	/ U 1 ቦ	1	(	/		) )
Darryl Ingram, TE, 1989	1	11	O/-	/	0	)
Darryl Ingram, TE, 1989 Todd Scott, S, 1991-94	4 0	1	O/-	/	0	)
(eith Henderson, RB, 1992						
oe Johnson, WR, 1992 ack Del Rio, LB, 1992-95	0	1	U/	/		J 1
ack Dei Rio, LB, 1992-95amar McGriggs, S, 1993-94			(1 INT)	/- /-		) )
ames Harris, DE, 1993-95	3 0		1(1 FR)	/	0	)
Alfred Jackson, CB, 1995-96	2 0	0	1(1 INT)	/	0	)
eff Brady, LB, 1995-97	3 0	<u>0</u>	1(1 FR)	/	00	)
Orey Fuller, CB, 1995-98	4 0	0	1(1 FR)	/		J
Robert Tate. WR/CB. 1997-2001	U 5 D			/- /-		)
(ailee Wong, LB, 1998-01						

PLAYER	YRS	TDR	TDP	TDRt	FGM/FGA (type of return)	1PT	2PT	SAF	POINTS
Carlester Crumpler, TE, 1999	1	0	1	0	/	/	0	0	6
John Davis, TE, 2000	1	0	1			/-	0		6
Tyrone Carter, S. 2000-02	3	0	0	1	(1 FR)	-/-	0	0	6
Doug Chapman, RB, 2000-03									
Lance Johnstone, DE, 2001-05	5	Π	n	1	(1 INT)	-/-	n	Λ	6
Derrick Alexander, WR. 2002	1	η	1	Λ	-/-	-/-	n	Λ	
Brian Williams, CB. 2002-05									
John Avery, RB, 2003									
Chris Claiborne, LB. 2003-04									
Mike Nattiel, LB, 2003-04									
Gus Frerotte, QB, 2003-04, 2008									
E.J. Henderson, LB, 2003-11	9	0	0	1	(1 INT)	/	0	0	6
Richard Owens, FB/TE, 2004-06	3	0	1	0	/	/	0	0	6
Dovonte Edwards, CB, 2005-06									
Napoleon Harris, LB, 2005-06, 2008									
Fred Smoot, CB, 2005-06									
Ray Edwards DE, 2006-10									
Ben Leber, LB, 2006-10	5	0	0	1	(1 FR)	/	0	0	6
Cedric Griffin, CB. 2006-11									
Dwight Smith, S. 2006-07									
Aundrae Allison, WR, 2007-08									
Robert Ferguson, WR, 2007-08	1	η	1	Λ	-/-	-/-	n	Λ	
Greg Lewis, WR, 2009-10		n	1	n				n	
Greg Camarillo, WR, 2005-10		U						U	
Donovan McNabb. OB. 2011									
Devin Aromashodu, WR, 2011-12									
Stephen Burton, WR, 2011-12									
Brian Robison, DE, 2007-17									
John Carlson, TE, 2012-13									
Jerome Simpson, WR, 2012-13									
Matt Cassel, QB, 2013-14	2	11	0	0	/	/	0	0	6
Gerald Hodges, LB, 2013-15	3	O	0	1	(1 INT)	/	0	0	6
Chase Ford, TE. 2013-15	3	0	1	0	/	/	0	0	6
lerome Felton, FB, 2012-14	3	0	0	1	(1 FR)	/-	0		6
Captain Munnerlyn, CB, 2014-16									
Xavier Rhodes, CB, 2013	7	n	n	1	(1 INT)	-/-	n	n	6
Case Keenum, OB, 2017									
David Morgan, TE, 2016-18									
Mike Hughes, CB. 2018									
Linval loseph. DT. 2014-19									
Anthony Harris, S. 2015									
Mike Boone, RB, 2018									
MIKE BOONE, RB, 2018	5		U	U		······-/-	U	U	ь
Chris Herndon, TE, 2021									
Patrick Peterson, CB, 2021									
Jim Leo, DE, 1961-62									
Joe Blahak, CB, 1974-75, '77									
Autry Beamon, S, 1975-76									
Mark Mullaney, DE, 1975-87									
Neil Elshire, DE, 1981-86									
Joe Stepanek, DT, 1987									
Ray Berry, LB, 1987-92									
Mark Dusbabek, LB, 1989-92									
Walt Williams, CB, 1981									
Robin Sendlein, LB, 1981-84		n	n	O	-/-	-/-	n	1	2
Brooks Bollinger, OB, 2006-07									
Blake Bell, TE, 2017	1	O	0	0	/	/	1	0	2



Antoine Winfield scored 5 TDs in his Vikings career, 2 INT returns, 2 FR returns and he took back a blocked FG for a score.

# **VIKINGS ALL-TIME PASSING**

QUALIFIERS - 500+ ATTEMPTS PLAYER	ATT	COMP	PCT.	YARDS	TD	INT	LG	SK/YDS	RATING
Kirk Cousins (2018-)									
Sam Bradford (2016-17)									
Randall Cunningham (1997-99)									
Brett Favre (2009-10)									
Daunte Culpepper (1999-05)									
Teddy Bridgewater (2014-17)									
Warren Moon (1994-96)									
Brad Johnson (1992-98, 2005-06)									
Fran Tarkenton (1961-66, '72-78)									
Tarvaris Jackson (2006-10)									
Christian Ponder (2011-14)									
Rich Gannon (1987-92)									
Wade Wilson (1981-91)									
Tommy Kramer (1977-89)									
Steve Dils (1979-84)									
Gary Cuozzo (1968-71)									
Joe Kapp (1967-69)									
NON-OUALIFIERS - FEWER THAN 500				,					
PLAYER	ATT	COMP	PCT.	YARDS	TD	INT	LG	SK/YDS	RATING
			56.8				280t	6/49	
Case Keenum (2017)									
Jeff George (1999)									
Brooks Bollinger (2006-07)									
Donovan McNabb (2011)									
Gus Frerotte (2003-04, 08)									
Sean Salisbury (1990-94)									
Matt Cassel (2013-14)									
Jim McMahon (1993)									
Kelly Holcomb (2007) Shaun Hill (2002-05, 2015-16)									
Bob Lee (1969-72, '75-78)									
Joe Webb (2010-13)									
Archie Manning (1983-84)									
Sean Mannion (2019-)	57	34	59.6	315	1	2	35	2/15	66.0
George Shaw (1961)									
Tony Adams (1987)									
Bob Berry (1965-67, '73-76)									
Ron VanderKelen (1963-67)									
Josh Freeman (2013) Norm Snead (1971)									
Bubby Brister (2000)									
Spergon Wynn (2001)									
Steve Bono (1985-86)									
John McCormick (1962)	18	7	39.0	104	0	5	53	3/33	19.1
FEWER THAN 10 ATTEMPTS									
PLAYER	ATT	COMP	PCT	YARDS	TD	INT	LG	SK/YDS	RATING
	1	1	100.0	36	1	0	36t	0/0	158.3
Darrin Nelson (1982-89, '91-92)	1	1	100.0	25	1	0	25t	0/0	158.3
Ryan Longwell (2006-11) Mewelde Moore (2004-07)									
D.J. Dozier (1987-91)									
Jay Walker (1996-97)									
Hassan Jones (1986-92)	1	1	100.0	18	O	0	18	0/0	118.8
Chris Kluwe (2005-12)									
Paul Krause (1968-79)									
Phil King (1965-66) Randy Moss (1998-04, '10)	1	1	100.0	9	0	0	9	0/0	104.2
Sidney Rice (2007-10)		4	5U.U		Z	I	3/ 70		
Chester Taylor (2006-09)									
Mike Eischeid (1972-74)									
Justin Jefferson (2020-)	4	2	50.0	35	0	0	24	0/0	80.2
Bill Cappleman (1970)	7	4	571	//0	Π	n	26		78.8
	_			43		U			
Herschel Walker (1989-91)	2	1	50.0	12	0	0	12	0/0	68.5
Fred Cox (1963-77)	2 1	1 1	50.0	12 1	0 0	0 0	12 1	0/0 0/0	68.5 62.5
Fred Cox (1963-77)	2 1 9	1 1 4	50.0 100.0 44.4	12 1 112	0 0 2	0 0	12 1 43t	0/0 0/0 2/8	68.5 62.5 59.3
Fred Cox (1963-77)	2 1 9 4	1 1 4 1	50.0 100.0 44.4 25.0	12 -1 112 30	0 2 1	0 0 1 2	12 1 43t 30t	0/0 0/0 2/8 0/0	68.5 62.5 59.3 58.4
Fred Cox (1963-77)	2	1411	50.0 100.0 44.4 25.0 50.0	12112	0 02 10	0	12 43t 30t 3		
Fred Cox (1963-77)	2	1	50.0	12112303	02100	0	1243t30t3		
Fred Cox (1963-77).  Alfred Anderson (1984-90).  Tommy Mason (1961-66).  Bill Brown (1962-74).  Stefon Diggs (2015-19).  Jamie Caleb (1961).  Anthony Carter (1985-93).	2	1	50.0	12112303	02100	0	1243t30t3		
Fred Cox (1963-77). Alfred Anderson (1984-90). Tommy Mason (1961-66). Bill Brown (1962-74). Stefon Diggs (2015-19). Jamie Caleb (1961). Anthony Carter (1985-93). Gree Coleman (1978-87).	2	1	50.0		0	0	12		
Fred Cox (1963-77). Alfred Anderson (1984-90). Tommy Mason (1961-66). Bill Brown (1962-74). Stefon Diggs (2015-19). Jamie Caleb (1961). Anthony Carter (1985-93). Greg Coleman (1978-87). Bob Grim (1967-71, '76-77).	2	1	50.0 100.0 44.4 25.0 50.0 0.0 0.0 0.0 0.0		0	0	12		
Fred Cnx (1963-77) Alfred Anderson (1984-90) Tommy Mason (1961-66) Bill Brown (1962-74) Stefon Diegs (2015-19) Jamie Caleb (1961) Anthony Carter (1985-93) Greg Coleman (1978-87) Bob Girm (1967-77) Jim Lash (1973-76)	2	1	50.0 100.0 44.4 25.0 50.0 0.0 0.0 0.0 0.0 0.0		0	0	1212	0/0 0/0 2/8 0/0 0/0 0/0 0/0 0/0 0/0 0/0 0/0 0/0 0	
Fred Cnx (1983-77) Alfred Anderson (1984-90) Tommy Mason (1961-66) Bill Brown (1962-74) Stefon Diegs (2005-19) Jamie Caleb (1961) Anthony Carter (1985-93) Greg Coleman (1978-87) Bib Grim (1967-77) Jim Lash (1973-76) Terry LeCount (1973-83) Hugh McKlenov (1961-62)	2	1	50.0 100.0 44.4 25.0 0.0 0.0 0.0 0.0 0.0 0.0 0.0	12	0 2 1 0		12	0/0 0/0 2/8 0/0 0/0 0/0 0/0 0/0 0/0 0/0 0/0 0/0 0	
Fred Cnx (1983-77) Alfred Anderson (1984-90) Tommy Mason (1981-66) Bill Brown (1962-74) Stefon Diggs (2015-19) Jamie Caleb (1961) Anthony Carter (1985-93) Greg Coleman (1978-87) Bob Crim (1967-77, 76-77) Jim Lash (1973-76) Terry LeCount (1979-83) Hugh MtChenny (1961-62) Harry Newsome (1990-93)	2	1	50.0 100.0 44.4 25.0 50.0 0.0 0.0 0.0 0.0 0.0 0.0				12	0/0 0/0 2/8 0/0 0/0 0/0 0/0 0/0 0/0 0/0 0/0 0/0 0	
Fred Cox (1953-77) Alfred Anderson (1984-90) Tommy Mason (1961-66) Bill Brown (1952-74) Stefon Digs; (2015-19) Jamie Caleb (1961) Anthony Carter (1985-93) Greg Coleman (1978-87) Bob Grim (1957-77) Jim Lash (1973-76) Terry LeCount (1979-83) Hugis McElhenny (1961-62) Harry Newsome (1990-93) Allen Rice (1984-90)	2	1 1 1 1 1 1 1 1 1 1 1 1 1 1 1 1 1 1 1	50.0 100.0 44.4 25.0 50.0 0.0 0.0 0.0 0.0 0.0 0.0	12	0 0		12	0/0 0/0 2/8 0/0 0/0 0/0 0/0 0/0 0/0 0/0 0/0 0/0 0	68.5 62.5 59.3 58.4 50.0 39.6 39.6 39.6 39.6 39.6 39.6 39.6
Fred Cnx (1983-77) Alfred Anderson (1984-90) Tommy Mason (1981-66) Bill Brown (1982-74) Stefon Diegs (2015-19) Jamie Caleb (1961) Anthony Carter (1985-93) Greg Coleman (1978-87) Bob Grim (1967-77, 76-77) Jim Lash (1973-76) Terry LeCount (1979-83) Hugh McElhenny (1951-62) Harry Newsome (1990-93) Allen Rice (1984-90) Milke Saxon (1994-95)	2	1	50.0 100.0 44.4 25.0 50.0 0.0 0.0 0.0 0.0 0.0 0.0	12	0 0		12	0/0 0/0 2/8 0/0 0/0 2/8 0/0 0/0 0/0 0/0 0/0 0/0 0/0 0/0 0/0 0	
Fred Cox (1963-77) Affred Anderson (1984-90) Tommy Mason (1961-66) Bill Brown (1962-74) Stefon Diggs (2015-19) Jamie Caleb (1961) Anthony Carter (1985-93) Greg Coleman (1978-87) Bob Grim (1967-77) Jim Lash (1979-76) Terry LeCount (1979-83) Hugh McEhenny (1961-62) Harry Newsome (1990-93) Allen Rice (1984-90) Mike Saxon (1994-95) Jose Senser (1979-84)	2	1	50.0 100.0 44.4 25.0 50.0 0.0 0.0 0.0 0.0 0.0 0.0	12 -1 112 30 0 0 0 0 0 0 0 0 0 0 0	0 0	0 0	12	0/0 0/0 2/8 0/0 0/0 0/0 0/0 0/0 0/0 0/0 0/0 0/0 0	68.5 52.5 59.3 58.4 50.0 39.6 39.6 39.6 39.6 39.6 39.6 39.6 39.6
Fred Cnx (1983-77) Alfred Anderson (1984-90) Tommy Mason (1961-66) Bill Brown (1962-74) Stefon Diggs (2005-19) Jamie Caleb (1961) Anthony Carter (1985-93) Greg Coleman (1978-87) Bob Gilm (1967-77, 76-77) Jim Lash (1973-68) Terry LeCount (1973-83) Hugh McChlenny (1961-62) Harry Newsome (1990-93) Allen Rice (1984-90) Mike Saxon (1934-95) Joe Senser (1973-84)	2	1		12 -1 -112 -30 -0 -0 -0 -0 -0 -0 -0 -0 -0 -0 -0 -0 -0	0 0	0 0 0 0 0 0 0 0 0 0 0 0 0 0 0 0 0 0 0	12	0/0 0/0 2/8 2/8 0/0 0/0 0/0 0/0 0/0 0/0 0/0 0/0 0/0 0	68.5 62.5 59.3 58.4 50.0 39.6 39.6 39.6 39.6 39.6 39.6 39.6 39.6 39.6 39.6 39.6 39.6 39.6
Fred Cnx (1983-77) Affred Anderson (1984-90) Tommy Mason (1961-66) Bill Brown (1962-74). Stefon Diggs (2015-19). Jamie Caleb (1961). Anthony Carter (1985-93). Greg Coleman (1978-87). Bob Grim (1967-77). Jim Lash (1973-76). Terry LeCount (1979-83). Hugh McChlenny (1961-62). Harry Newsome (1990-93). Allen Rize (1984-90). Joe Senser (1979-84). Chris Walsh (1994-90). David Palmer (1994-90). David Palmer (1994-90).	2	1		12	0 0 0 2 1 0 0 0 0 0 0 0 0 0 0 0 0 0 0 0	0 0	12	0/0 0/0 2/8 2/8 0/0 0/0 0/0 0/0 0/0 0/0 0/0 0/0 0/0 0	68.5 68.5 62.5 62.5 62.5 62.5 62.5 62.5 62.5 62
Fred Cox (1983-7). Alfred Anderson (1984-90). Tommy Mason (1981-66). Bill Brown (1952-64). Stefon Digas (2015-19). Jamie Caleb (1961). Anthony Carter (1985-93). Greg Coleman (1978-87). Bob Grim (1967-77). For Try). Jim Lash (1973-76). Trery LeCount (1979-83). Hugh McEihenny (1961-62). Harry Newsome (1990-93). Allen Ricc (1984-90). Mike Saxon (1934-95). Joe Senser (1973-84). Chris Walsh (1934-00). David Palmer (1934-00). Jerick McKinnon (2014-17). Ryan Quigley (2017).	2	1		12.	0 0 0 0 0 0 0 0 0 0 0 0 0 0 0 0 0 0 0	0 0 0 0 0 0 0 0 0 0 0 0 0 0 0 0 0 0 0	12	0/0 0/0 2/8 0/0 0/0 0/0 0/0 0/0 0/0 0/0 0/0 0/0 0	68.5 68.5 62.5 62.5 62.5 62.5 62.5 62.5 62.5 62
Fred Cox (1983-7) Affred Anderson (1984-90) Tommy Mason (1961-66) Bill Brown (1962-74) Stefon Diggs (2015-19) Jamie Caleb (1961) Anthony Carter (1985-93) Greg Coleman (1978-87) Bob Gurin (1967-77) Jim Lash (1973-76) Terry LeCount (1979-83) Hugh McChlenny (1961-62) Harry Newsome (1990-93) Allen Rize (1984-91) Mike Saxon (1994-95) David Paimer (1994-00) Jericki McKinnon (2014-77) Ryan Quigley (2017) Ryan Quigley (2017) Ryan Quigley (2017) Rya Felder (1998)	2	1 1 1 1 1 1 1 1 1 1 1 1 1 1 1 1 1 1 1		12.	0 0 0 2 2 1 0 0 0 0 0 0 0 0 0 0 0 0 0 0	0 0 0 0 0 0 0 0 0 0 0 0 0 0 0 0 0 0 0	12	0/0 0/0 2/8 0/0 0/0 0/0 0/0 0/0 0/0 0/0 0/0 0/0 0	68.5 68.5 62.5 62.5 62.5 62.5 62.5 62.5 62.5 62
Fred Cox (1963-77) Alfred Anderson (1984-90) Tommy Mason (1981-66) Bill Brown (1985-66) Bill Brown (1985-87-40). Stefon Diggs (2015-19). Jamie Caleb (1985) Anthony Carter (1985-93). Greg Coleman (1978-87). Bob Grim (1967-77, 76-77). Jim Lash (1973-76). Trery LeCount (1979-83). Hugh McElhenny (1961-62). Harry Newsome (1990-93). Allen Rice (1984-90). Milke Saxon (1984-95). Joe Senser (1979-84). Chris Walsh (1994-0). Jenick McKinnon (2014-17). Ryan Quigley (2017). Jay Fielder (1998).	2	1 1 1 1 1 1 1 1 1 1 1 1 1 1 1 1 1 1 1		12.	0 0 0 2 2 1 0 0 0 0 0 0 0 0 0 0 0 0 0 0	0 0 0 0 0 0 0 0 0 0 0 0 0 0 0 0 0 0 0	12	0/0 0/0 2/8 2/8 0/0 0/0 0/0 0/0 0/0 0/0 0/0 0/0 0/0 0	68.5 62.5 53.3 53.4 54.6 54.6 54.6 54.6 54.6 54.6 54.6 54
Fred Cox (1983-7) Affred Anderson (1984-90) Tommy Mason (1961-66) Bill Brown (1962-64) Bill Brown (1962-74) Setfen Diggs (2015-19) Jamie Caleb (1961) Jamie Caleb (1961) Jamie Caleb (1961) Greg Coleman (1978-87) Bob Grim (1967-71, 76-77) Jim Lash (1973-76) Terry LeCount (1979-83) Hugh Mt-Chenny (1961-62) Harry Newsome (1990-93) Allen Rice (1984-90) Mike Saxon (1994-95) José Senser (1979-84) Chris Walsh (1994-00) Jerick McKinnon (2014-17) Ryan Quigley (2017) Jay Fiedler (1998) Larry Miller (1996-64)	2	1 1 1 1 1 1 1 1 1 1 1 1 1 1 1 1 1 1 1		12.	0 0 0 1 0 0 0 0 0 0 0 0 0 0 0 0 0 0 0 0	0 0 0 0 0 0 0 0 0 0 0 0 0 0 0 0 0 0 0	12	0/0 0/0 0/0 2/8 0/0 0/0 0/0 0/0 0/0 0/0 0/0 0/0 0/0 0	68.5 52.5.5 59.3 59.3 39.6
Fred Cox (1963-77) Alfred Anderson (1984-90) Tommy Mason (1981-66) Bill Brown (1985-66) Bill Brown (1985-87-40). Stefon Diggs (2015-19). Jamie Caleb (1985) Anthony Carter (1985-93). Greg Coleman (1978-87). Bob Grim (1967-77, 76-77). Jim Lash (1973-76). Trery LeCount (1979-83). Hugh McElhenny (1961-62). Harry Newsome (1990-93). Allen Rice (1984-90). Milke Saxon (1984-95). Joe Senser (1979-84). Chris Walsh (1994-0). Jenick McKinnon (2014-17). Ryan Quigley (2017). Jay Fielder (1998).	2	1 1 1 1 1 1 1 1 1 1 1 1 1 1 1 1 1 1 1	.50.0100.044425.00	12.	0 0 0 2 2 1 0 0 0 0 0 0 0 0 0 0 0 0 0 0	0 0 0 0 0 0 0 0 0 0 0 0 0 0 0 0 1 1 1 1	12	0/0 0/0 0/0 2/8 0/0 0/0 0/0 0/0 0/0 0/0 0/0 0/0 0/0 0	68.5   68.5   59.3   59.3   59.4   59.6    59.6   59.6   59.6    59.6   59.6

VIKINGS ALL-	ГІМЕ	ST	·VD.	TII	NC.	OR DECODING *Sorted by wins
Plaver Yr.		Won		Tied	%	Player Yrs Starts Won Lost Tied %
Fran Tarkenton, 1961-66, 72-781	3 170	91	73	6	.553	Jeff George, 1999 1 10 8 2 0 .800
Tommy Kramer, 1977-891		54	56	0	.491	Steve Dils, 1979-84
Daunte Culpepper, 1999-05		38	42	0	.475	Sean Salisbury, 1990-94
Kirk Cousins, 20184		33	29	1	.531	Matt Cassel, 2013-14 2 9 4 5 0 .444
Brad Johnson, 1992-98, 2005-06		28	18	0	.609	Norm Snead, 1971 2 2 0 0 1.000
Vade Wilson, 1981-911		27	21	0	.563	Donovan McNabb, 2011 6 1 5 0 .167
oe Kapp, 1967-69	3 38	23	12	3	.645	George Shaw, 19611 4 1 3 0 .250
Narren Moon, 1994-96		21	18	0	.538	Todd Bouman, 1997-02 6 3 1 2 0 .333
Rich Gannon, 1987-92	5 35	19	16	0	.543	Ron VanderKelen, 1963-67 5 5 1 4 0 .200
Brett Favre, 2009-10	2 29	17	12	0	.586	Bob Berry, 1965-67, 73-76 7 2 1 1 0 .500
Feddy Bridgewater, 2014-17		17	11	0	.607	Joe Webb, 2010-13 2 2 1 1 0 .500
Randall Cunningham, 1997-99		16	7	0	.696	Shaun Hill, 2002-05, 15-16
Gary Cuozzo, 1968-714	1 21	16	5	0	.762	Tony Adams, 1987 3 0 3 0 .000
Christian Ponder, 2011-14		14	21	1	.403	Kelly Holcomb, 2007 1 3 0 3 0 .000
Case Keenum, 2017	1 14	11	3	0	.786	Archie Manning, 1983-84 2 2 0 2 0 .000
Farvaris Jackson, 2006-10	5 20	10	10	0	.500	Spergon Wynn, 2001 2 0 2 0 .000
Gus Frerotte, 2003-04, 2008		10	3	0	.769	Sean Mannion, 2019 3 2 0 2 0 .000
3ob Lee, 1969-72, 75-78		9	2	0	.818	Brooks Bollinger, 2006-07 2 1 0 1 0 .000
Sam Bradford, 2016-17		9	8	0	.529	Josh Freeman, 2013 1 1 0 1 0 .000
im McMahon, 1993		8	4	0	.667	,
		_	-	- D		NC FANCY
				PA	1551	NG FANCY
CAREER TD PASSES BY A QB/RI TOUCHDOWNS	ELEIVER DI	10		DI A	YERS	FEWEST INTERCEPTIONS THROWN IN A SEASON INTS PLAYER (ATTEMPTS
53	Daunto	Culpe	nner/D			
38						5
26						
20	v v	allell	IVIOUII/	CIII	Carter	CONSECUTIVE PASS ATTEMPTS WITHOUT AN INTERCEPTION
SEASON TD PASSES BY A QB/RI	ECEIVER DI	JO				ATTEMPTS PLAYE
TOUCHDOWNS				PLA	YERS	224 Kirk Cousins, 12/25/20-10/3/
17	Warren	Moor	ı/Cris C			
15Randal						
15 Daur						
14K						
						GAMES WITHOUT AN INTERCEPTION IN A SEASON
SEASON COMBINED TDs BY A Q	B (PASSING	J/RUS	HING)			GAMES PLAYE
TOUCHDOWNS					AYER	10 Brett Favre, 200
41						
40						
35	Randall Cu	ınning	gham, 1	1998	(34/1)	
100 - DASSED DATING CAMES II	U A CEACO	NI /:	20 -++-		-1	10Kirk Cousins, 20
100+ PASSER RATING GAMES II GAMES	N A SEASU	N (MIII	i zu atte		s) .AYER	GAMES WITHOUT BEING SACKED IN A SEASON
10			Brott E			
9						
8						
8						
8						
8						
8						
8						
8						
						GAMES PLAYE
CONSECUTIVE 100+ PASSER RA	TING GAME	S (Mir	nimum 2	20 at	tempts	) 3 Brett Favre, 200
GAMES				PL	AYER	3Sam Bradford, 20
5		. Kirk	Cousin	ıs, 20	020-21	3 Case Keenum, 20
4		К	irk Cou	ısins	, 2019	
4						
4						
4		aunte	e Culpe	pper	, 2004	
100+ PASSER RATING GAMES II	I A CAREE	D				12Sean Salisbury, 199
IUU+ PASSER RATING GAMES II GAMES	A CAREE	n.		PI	AYER	FEWEST TIMES SACKED IN A GAME (MOST ATTEMPTS)
40			Fran			
31						
30						
50+ YARD PASSES IN A GAME						WINS IN GAMES STARTED BY QBs
50+ PASSES			PLAY			
4 (56t, 56t, 54t, 51t) Randa						
3 (76t, 70t, 66t)Frar						
3 (67t, 68t, 76t)Tomm	y Kramer,	at Wa	shingt	on 11	1/2/86	
CENTER INTERCEPTIONS TURS	NA/ALIALA C	0.845				12Fran Tarkenton, 1973 (12-
FEWEST INTERCEPTIONS THRO	IVVN IN A G		/ED / 43		ADTC)	12 Brett Favre, 2009 (12-
INT  Dich Cannon as	t Nove Ex-		/ER (A1			
ORich Gannon a						
O Daunte Culpepp O Kirk Cousi						
O KITK COUSI	ns, at LA F	caifiS,	3/2//	:0 (5	o att.)	6Baunte Cuipepper, 9/3/00-10/22/0
						0 Diett Favie, 3/15/03-10/16/0

# **VIKINGS ALL-TIME RECEIVING**

PLAYER	REC.	YARDS	AVG.	TD	Rhett Ellison (2012-16)	51	515	10.1	3
Cris Carter (1990-01)		12.383	12.3	110	Adrian Cooper (1994-95)		570	11.4	Ö
Randy Moss (1998-04, 2010)		9,316	15.9	92	K.J. Osborn (2020-)	50	655	13.1	7
Steve Jordan (1982-94)		6,307	12.7	28	Bob Bruer (1980-84)	46	455	9.8	7
Anthony Carter (1985-93)		7,635	16.0	52	Olabisi Johnson (2019-)	45	483	10.7	3
Adam Thielen (2014-)		5,966	12.8	49	Matthew Hatchette (1997-00)		640	14.9	4
Kyle Rudolph (2011-20)		4,488	9.9	48	Sam McCullum (1974-75, 1982-83)	42	608	14.4	5
Jake Reed (1991-99, 2001) Ahmad Rashad (1976-82)		6,433 5,489	15.6 13.7	33 34	Mike Mularkey (1983-88) Roger Craig (1992-93)		464 333	11.0 8.1	5 1
Sammy White (1976-86)	393	6,400	16.3	50	John Carlson (2012-13)		387	9.7	1
Stefon Diggs (2015-19)	365	4,622	12.6	30	Mike Wallace (2015)	39	473	12.1	2
Ted Brown (1979-86)	339	2,850	8.4	13	Jim Gustafson (1985-90)	38	491	12.9	5
Chuck Foreman (1973-79)	336	3,057	9.1	23	Latavius Murray (2017-18)		244	6.6	Õ
Rickey Young (1978-83)		2,255	7.6	14	Devin Aromashodu (2011-12)	37	650	17.6	1
Bill Brown (1962-74)		3,177	11.2	23	Robert Ferguson (2007-08)	35	416	11.9	1
Percy Harvin (2009-12)		3,302	11.8	20	Chase Ford (2013-15)		391	11.5	1
Darrin Nelson (1982-89, 1991-92)	251	2,202	8.8	5	Naufahu Tahi (2006-10)	33	150	4.6	2
Adrian Peterson (2007-16)		1,945	8.1	5	D.J. Dozier (1987-91)		298	9.3	2
Hassan Jones (1986-92)		3,733	16.8	24	Clinton Jones (1967-72)		306	9.9	0
Visanthe Shiancoe (2007-11)		2,424	11.7	24	Dave Middleton (1961)	30	444 205	14.8	2
Paul Flatley (1963-67)		3,222 <b>3.016</b>	16.0 <b>15.4</b>	17 <b>17</b>	Greg DeLong (1995-98)		205 361	6.8 12.4	1
Justin Jefferson (2020-) Jim Kleinsasser (1999-2011)	197	1,688	8.8	6	Greg Camarillo (2010-11) Preston Carpenter (1966)	23	487	17.3	4
Jermaine Wiggins (2005-06)		1,659	8.9	6	Jeff Dugan (2004-10)		191	7.1	3
Dalvin Cook (2017-)		1,499	8.3	3	Ameer Abdullah (2018-21)		173	6.4	3
Leo Lewis (1981-91)	181	2,924	16.1	16	Hal Bedsole (1964-66)		418	16.1	8
Robert Smith (1993-00)		1,292	7.3	6	Chad Beebe (2018-20)		310	11.9	2
Stu Voigt (1970-80)		1,919	10.8	17	Greg Lewis (2009-10)		293	11.7	1
Dave Osborn (1965-75)	173	1,412	8.2	7	Tony Richardson (2006-07)	24	200	8.3	0
Gene Washington (1967-72)		3,087	18.0	23	Billy McMullen (2006)	23	307	13.3	2
Amp Lee (1994-96)	170	1,348	7.9	5	Johnny McWilliams (2000)	22	180	8.2	3
John Gilliam (1972-75)	165	3,297	20.0	27	Koren Robinson (2005)	22	347	15.8	1
Joe Senser (1979-84)		1,822	11.0	16	Joe Johnson (1992)		211	10.0	1
Chester Taylor (2006-09)		1,357	8.5	3	Hunter Goodwin (1996-98, 2002-03)	19	147	7.7	1
Jarius Wright (2012-17)		2,039	13.3	10	Scottie Graham (1993-96)		125	6.6	0
Tommy Mason (1961-66) Sidney Rice (2007-10)		1,689 2,129	11.2 14.6	11 18	Steve Craig (1974-78)		282 172	15.7 9.6	2 1
Jerry Reichow (1961-64)	140	2,123	15.2	19	Aundrae Allison (2007-08)	10	231	12.8	Ó
Jerick McKinnon (2014-17)		984	6.9	5	Aldrick Robinson (2018)		231	13.6	5
Bernard Berrian (2008-11)		1,925	14.0	11	John Davis (2000)	17	202	11.9	1
Cordarrelle Patterson (2013-16)		1,316	10.0	7	Bob Reed (1962-63)		174	10.2	1
Moe Williams (1996-00, 2002-05)		1,301	9.9	4	Doug Chapman (2000-03)		143	8.4	1
Nate Burleson (2003-05)		1,789	14.1	12	Derek Tennell (1992-93)		134	7.9	0
Greg Jennings (2013-14)		1,546	12.2	10	David Morgan (2016-18)		135	8.4	1
Michael Bennett (2001-05)		1040	8.3	5	Oscar Donahue (1962)	16	285	17.8	1
Ed Marinaro (1972-75)		1,088	8.1	.7	Richard Owens (2004-06)		132	8.3	1
Qadry Ismail (1993-96)	118	1,856	15.7	12	Raymond Hayes (1961)		121	7.6	0
Mewelde Moore (2004-07)		1,093	9.4	3	Ray Poage (1963)		354	23.6	2
John Beasley (1967-73)		1,242 1,042	10.8 9.1	12 5	Charley Ferguson (1962)		364 192	26.0 13.7	6 0
Marcus Robinson (2004-06)		1,553	14.5	17	Carroll Dale (1973)	1/1	184	13.1	0
Travis Taylor (2005-06)	107	1,255	11.7	7	Harold Morrow (1996-02)		144	10.3	0
Brent McClanahan (1973-80)	107	772	7.2	4	Derrick Alexander (2002)		134	9.6	1
Bobby Wade (2007-08)		1,292	12.1	5	Mike Tice (1992-93, 1995)		126	9.0	2
Matt Asiata (2012-16)		722	7.1	1	Phil King (1965-66)		120	8.6	2
Allen Rice (1984-90)		1,066	10.6	6	Brent Novoselsky (1989-94)		108	7.7	2
Andrew Jordan (1994-97, 1999-01)		763	7.9	4	A.D. Williams (1961)	13	174	13.4	1
Bob Grim (1967-71, 1976-77)		1,414	14.8	9	Dave Casper (1983-84)		172	13.2	0
Andrew Glover (1997-99)		1,227	12.9	9	Doug Mayberry (1961-62)		118	9.1	1
Bob Tucker (1977-80)	95	1,045	11.0	5	Lorenzo Booker (2010-11)		114	8.8	0
Robert Miller (1975-80)		771 922	8.1 9.9	1 4	Steve Stonebreaker (1962-63)		227 71	18.9 5.9	1
Tyler Conklin (2018-21) Oscar Reed (1968-74)		676	7.4	3	Mel Triplett (1961-62) Dwight Collins (1984)		143	13.0	1
Byron Chamberlain (2001-02)		1,055	11.6	3	MyCole Pruitt (2015-16)		96	8.7	Ó
Mike Anthony Jones (1983-85)		1,327	14.7	5	Al Denson (1971)		125	12.5	Ö
Herschel Walker (1989-91)		681	7.9	5	Billy Martin (1968)		101	10.1	1
John Henderson (1968-72)		1,330	16.2	9	Joe Banyard (2013-14)		73	7.3	0
Tom Hall (1964-66, 1968-69)	81	1,163	14.4	7	Michael Floyd (2017)		78	7.8	0
Tony Galbreath (1981-83)		645	8.0	2	Dede Westbrook (2021)	10	68	6.8	0
Terry LeCount (1979-83, 1987)	79	1,225	15.5	7	Bethel Johnson (2006)	9	156	17.3	0
Troy Williamson (2005-07)	79	1,067	13.5	3	Barry Word (1993)		105	11.7	0
Charles Evans (1993-98)	78	531	6.8	1	Sean Berton (2003-04)		78	8.7	0
Michael Jenkins (2011-12) Toby Gerhart (2010-13)		915 600	11.7	5	Jerome Felton (2012-14)		72	8.0	0
Jim Lash (1973-76)		1,252	7.8 16.7	3	Doug Kingsriter (1973-75)		149 116	18.6 16.6	0
Jerome Simpson (2012-13)	7/1	1,000	13.5	1	Tom Wilson (1963)	7	48	6.9	0
David Palmer (1994-00)		631	8.6	i	Garrett Mills (2007-09)	7	91	13.0	Ö
Terry Allen (1990-94)		675	9.4	3	Stephen Burton (2011-12)		73	10.4	1
Rick Fenney (1987-91)		628	8.8	2	Zach Line (2013-16)		103	14.7	1
Jim Phillips (1965-67)	68	1,091	16.0	7	Mike Boone (2018-20)	7	28	4.0	0
Chris Walsh (1994-02)	67	719	10.7	4	Bob Brown (1971)	6	141	20.8	0
Irv Smith, Jr. (2019-)		676	10.2	5	Jim Boylan (1963-64)		78	13.0	1
D'Wayne Bates (2002-03)		840	12.9	5	Bob Schnelker (1961)		70	11.7	1
Laquon Treadwell (2016-19)		701	10.8	2	Sam Harrell (1980-82, 1987)	6	43	7.2	0
Leroy Hoard (1996-99) Charles Johnson (2014-16)		577 834	9.6 13.9	1 2	Sammy Johnson (1976-78) Darryl Harris (1988)	b	43 30	7.2 5.0	0
C.J. Ham (2017-)		524	8.7	2	Charles Stackhouse (2003)	b	30 30	5.0	0
Gordon Smith (1961-65)		1,277	22.4	13	Joe Webb (2010-13)		42	7.0	0
Kelly Campbell (2002-04)		1,062	18.6	8	Billy Butler (1962-64)		97	19.4	0
Jim Lindsey (1966-72)	56	632	11.3	4	John Holland (1974)	5	84	16.8	Ö
Alexander Mattison (2019-)	55	435	7.9	2	Doug Cunningham (1979)	5	50	10.0	0
Hugh McElhenny (1961-62)	53	474	8.9	3	Darryl Ingram (1989)	5	47	9.4	1
Onterrio Smith (2003-04)	51	523	10.3	2	Jeff Womack (1987)	5	46	8.1	1

Mark Kellar (1976-78)	5 17	3.4	0	(hristian Ponder (2011-14)		-15	-15.0	0
Ihmir Smith-Marsette (2021-)		23.2	2	‡d White (1969-77)		3		0
Keith Henderson (1992)	4 60	15.0	0	Fran Tarkenton (1961-66, 1972-78)	0	-12		
Olanda Truitt (1993)	4 40	10.0	0					
Bill Barnes (1965-66)	4 35	8.8	0	VIKINGS ALL-TIM	E DIIG	HING		
Martin Nance (2006)	4 33	8.3	0					
Ronnie Hillman (2016)		10.8	ō	PLAYER	ATT.	YARDS	AVG.	TD
Chris Herndon (2021)	4 40	10.0	1	Adrian Peterson (2007-16)		11,747	4.9	97
Kene Nwangwu (2021-)		2.2	Ó	Robert Smith (1993-00)	1,411	6,818	4.8	32
Steve Finch (1987)	2 54		0	(huck Foreman (1973-79)	1,529	5,879	3.8	52
		18.0		Bill Brown (1962-74)	1,627	5,757	3.5	52
Tom Adams (1962)		17.0	0	Dalvin Cook (2017-)	1.018	4,820	4.7	39
Kent Kramer (1969-70)	3 47	15.7	1	Ted Brown (1979-86)		4,546	4.1	40
Ricky Parks (1987)	3 46	15.3	0	Dave Osborn (1965-75)		4,320	3.7	29
Dick Haley (1961)	3 43	14.3	0	Darrin Nelson (1982-89, '91-92)	981	4,231	4.3	18
Leon Clarke (1963)	3 34	11.3	0	Tommy Mason (1961-66)	761	3,252	4.3	28
John Henry Mills (1999)		10.0	0			3,174		12
Mardye McDole (1981-83)		9.7	ō	Michael Bennett (2001-05)			4.5	
David Frisch (1996)	3 27	9.0	1			2,797	4.3	18
Phil Frye (1987)	3 25	7.2	Ó	Terry Allen (1990-94)		2,795	4.4	23
Cistrial Face (2005 OC)	3 19		0	Fran Tarkenton (1961-66, '72-78)		2,548	5.5	22
Ciatrick Fason (2005-06)		6.3		Daunte Culpepper (1999-05)		2,476	5.5	29
Jesse Clarke (1989-90)		6.0	0	Alfred Anderson (1984-91)		2,374	3.8	22
Carl Hilton (1986-89)	3 17	5.6	3	Herschel Walker (1989-91)	551	2,264	4.1	20
Keenan Howry (2003-05)		6.0	0	(linton Jones (1967-72)	546	2,008	3.7	19
Blake Bell (2017)		6.3	0	0scar Reed (1968-74)	490	1,968	4.0	8
Alexander Hollins (2019)	2 46	23.0	0	Jerick McKinnon (2014-17)		1,918	4.0	7
Roc Thomas (2018)	2 21	10.5	0	Rickey Young (1978-83)	554	1,744	2.9	10
Will Sherman (1961)	2 40	20.0	0	Leroy Hoard (1996-99)	438	1,689	3.9	26
Carlester Crumpler (1999)	2 35	17.5	1	Moe Williams (1996-00, '02-05)		1,535	4.1	21
Willie Gillespie (1987)		14.0	Ó	Rick Fenney (1987-91)		1,508	4.2	11
Clint Haslerig (1975)	2 28	14.0	0	Latavius Murray (2017-18)		1,420	4.0	14
				Alamandar Massican (2010 )				
Rhett Dawson (1973)		12.0	0	Alexander Mattison (2019-)		1,387	4.2	6
John Avery (2003)		12.0	1	Toby Gerhart (2010-13)		1,305	4.7	5
Gary Ballman (1973)		11.0	0	Mewelde Moore (2004-07)		1,285	4.9	1
Ron Daugherty (1987)		10.5	0	Matt Asiata (2012-16)		1,259	3.5	18
Robert Tate (1997-01)		10.0	0	\$cottie Graham (1993-96)		1,239	3.6	7
Doug Paschel (1980-81)	2 18	9.0	0	Brent McClanahan (1973-80)	367	1,207	3.3	6
Allen Reisner (2011-12)	2 18	9.0	0	Onterrio Smith (2003-04)	231	1,123	4.9	7
Garrett Bradbury (2019-)	2 17	8.5	0	Ed Marinaro (1972-75)	306	1,007	3.3	4
Steve Harris (1987)	2 17	8.5	0	Robert Miller (1975-80)		951	3.5	7
Artose Pinner (2006)		7.5	Ô	Allen Rice (1984-90)		934	3.0	13
Brett Wilson (1987)		7.0	Ö	Tony Galbreath (1981-83)	194	788	4.1	7
Andre Thomas (1987)		6.5	0	Hugh McElhenny (1961-62)	170	770	4.5	3
			0	Rich Gannon (1987-92)		720	5.0	3
Luke Stocker (2021)		6.0		Percy Harvin (2009-12)		683	6.4	4
Albert Young (2009-10)		5.5	0	Meda Wiless (1001 01)	150	679		9
Lance Rentzel (1965-66)		5.0	0	Wade Wilson (1981-91)			4.3	
Mike L. Jones (1990-91)	2 8	4.0	2	0.J. Dozier (1987-91)		643	3.9	7
Ryan D'Imperio (2011)	2 7	3.5	0	Christian Ponder (2011-14)		639	5.1	7
Adam Walker (1987)	2 3	1.5	0	Amp Lee (1994-96)		636	4.3	2
Bill McWatters (1964)	2 -1	-0.5	0	Mel Triplett (1961-62)	132	567	4.3	3
Jamie Caleb (1961)	2 -8	-4.0	Ô	Jm Lindsey (1966-72)	177	558	3.2	6
Eric Guliford (1993-94)		45.0	Ö	Jee Kapp (1967-69)		540	5.5	5
Kevin Miller (1978-80)		35.0	1	Tarvaris Jackson (2006-10)	119	535	4.5	4
A + D (10/0°00)	1 31		Ó	Roger Craig (1992-93)	143	535	3.7	5
Art Powell (1968)	1 31	31.0		Tommy Kramer (1977-89)	713	524	2.5	8
Cedric James (2002)	1 29	29.0	0	Barry Word (1993)	147	458	3.2	2
Harry Washington (1978)		24.0	0	Kirk Cousins (2018-)	134	447	3.3	4
Brandon Zylstra (2018)		23.0	0	Phil King (1965-66)	90	405	4.6	0
Ted Dean (1964)	1 23	23.0	0	Teddy Bridgewater (2014-17)		398	4.2	4
Tommy Kramer (1977-89)	1 23	20.0	1	Mike Boone (2018-20)		379		4
Marc May (1987)	1 22	22.0	0	(hadas France (1003-00)	02	364	6.1 3.1	4
Hank Baskett (2010)	1 18	18.0	0	(harles Evans (1993-98)	110			
MarQueis Gray (2014)	1 16	16.0	0	Sammy Johnson (1976-78)		356	4.3	2
Tom Michel (1964)		14.0	0	Gordarrelle Patterson (2013-16)		333	10.7	4
Larry Vargo (1964-65)		13.0	0	Raymond Hayes (1961)	/3	319	4.4	2
Bill Harris (1969-70)		12.0	0	Randall Cunningham (1997-99)	61	317	5.2	1
Richard Angulo (2005)		11.0	Ô	Doug Chapman (2000-03)		317	3.5	0
Don Hasselbeck (1984)		10.0	0	Brad Johnson (1992-98, 2005-06)		315	2.6	2
Travis Prentice (2001)	1 10	10.0	0	Doug Mayberry (1961-62)	87	314	3.6	1
Ed Shenk (1987)	1 10	10.0	0	Anthony Carter (1985-93)	47	290	6.2	2
Robert Steele (1979)		10.0	0	Tom Wilson (1963)	73	282	3.8	4
Emmanuel Arceneaux (2011)	1 IU 1 10		0	Jpe Webb (2010-13)	41	273	6.7	4
		10.0		Artose Pinner (2006)		190	4.4	3
Larry Ned (2003-04)	1 9	9.0	0	Ameer Abdullah (2018-21)		187	4.9	0
Jaymar Johnson (2009-10)	1 9	9.0	0	Adam Thielen (2014-)	20	168	8.4	1
Jay Carroll (1985)		8.0	0	Bill Barnes (1965-66)	53	164	3.1	1
Leonard Moore (1987)		8.0	0	diatrick Fason (2005-06)	50	161	3.2	5
Thomas Tapeh (2008)	1 7	7.0	0	Case Keenum (2017)		160	4.0	1
Nate Wright (1971-80)		6.0	0	Randy Moss (1998-04)	23	159	6.9	0
Brandon Dillon (2019-21)	1 6	6.0	0	Stefon Diggs (2015-19)	29	159	5.5	Ö
Bob Goodridge (1968)	1 5	5.0	0	Marryl Harris (1988)	34	151	4.4	1
Robert Green (1997)	1 5	5.0	0	Bob Grim (1967-71, '76-77)		147	21.0	ó
Troy Walters (2000-01)		5.0	Ō	Jim Kleinsasser (1999-11)	43	147	3.4	1
Ron Yary (1968-81)		5.0	0	Ibmoc Stowart (1995)	40	147	4.6	0
Sam Bradford (2016-17)	1 5	5.0	0	James Stewart (1995)	31	144	4.b 2.1	0
Jarvis Redwine (1981-83)		4.0	0	Warren Moon (1994-96)	69			
Danta Whitakor (1993)	1 4			John Gilliam (1972-75)		136	7.6	1
Danta Whitaker (1992)		4.0	0	Tom Michel (1964)	39	129	3.3	0
John Gerak (1993-96)		3.0	0	David Palmer (1994-00)		123	3.5	1
Brad Johnson (1992-98)		3.0	1	Ron VanderKelen (1963-67)		116	4.5	1
James Stewart (1995)	1 3	3.0	0	Keith Henderson (1992)	34	113	3.3	1
Jimmy Edwards (1979)	1 2	2.0	0	Jarius Wright (2012-17)	8	111	13.9	0
John Ward (1970-74)	1 1	1.0	0	Bob Reed (1962-63)	27	110	4.1	0
Daunte Culpepper (1999-05)	1 0	0.0	0	Jesse Clark (1989-90)	26	106	4.1	0
Rich Gannon (1987-92)	1 0	0.0	Ö	Bobby Walden (1964-67)	9	100	11.1	Ö
Korey Stringer (1995-00)	1 -1	-1.0	Ö	Sammy White (1976-86)		97	5.3	Ö
Kirk Cousins (2018-)		-1.0	Ö	Im McMahon (1993)		96	2.9	Ö
Brett Favre (2009-10)		-2.0	0	Terry LeCount (1979-83, '87)		90	15.0	0
Randall Cunningham (1997-99)		-3.0	0	C.J. Ham (2017-)		90	2.8	1
(בכ-זכנו) וווייייייייייייייייייייייייייייייייי	3	3.0	U	Ty (== /		30	0	

Joe Banyard (2013-14)21	88	4.2
Kelly Campbell (2002-04)14	86	6.1
Gary Cuozzo (1968-71)36	86	2.4
Greg Coleman (1978-87)10	85	8.5
Albert Young (2009-10)25	82	3.3
Harold Morrow (1996-02)17	75	4.4
Matt Cassel (2013-14)27	75	2.7
Mark Kellar (1976-78)25	74	3.0
Steve Dils (1979-84)24	73	3.0
Todd Bouman (1997-02)10	70	7.0
Jarvis Redwine (1981-83)17	70	4.1
Spergon Wynn (2001)	61	7.6
Mike Anthony Jones (1983-85)7	60	8.6
Bill McWatters (1964)14	60	4.3
Billy Butler (1962-64)22	59	2.7
Donovan McNabb (2011)14	59	4.2
Troy Williamson (2005-07)5	57	11.4
Doug Paschal (1980-81)15	53	3.5
Hassan Jones (1986-92)5	52	10.4
Lorenzo Booker (2010-11)13	52	4.0
Ronnie Hillman (2016)18	50	2.8
Sam Bradford (2016-17)22	50	2.3
Andrew Sendejo (2011-18)1	48	48.0
Nate Burleson (2003-05)8	43	5.4
Archie Manning (1983-84)11	42	3.8
Jeff George (1999)16	41	2.6
George Shaw (1961)10	39	3.9
Ben Tate (2014)13	38	2.9
Bob Lee (1969-72, '75-78)39	37	0.9
James Brim (1987)2	36	18.0
Tony Adams (1987)11	31	2.8
Roc Thomas (2018)	30	3.8
Ted Dean (1964)5	30	6.0
Kene Nwangwu (2021-)10	28	2.8
Koren Robinson (2005)	27	6.8
Jerome Felton (2012-14)	27	6.8
Joe Johnson (1992)	26	6.5
Bobby Philips (1995)	26	1.9
Tony Richardson (2006-07)12	25	2.1
Zach Line (2013-16)13	25	1.9
Billy Waddy (1984)3	24	8.0
Adam Walker (1987)5	24	4.8
Cris Carter (1990-01)	24	2.4
Jeff Dugan (2004-10)11	23	2.1
Grady Alderman (1961-74)	22	22.0
Robert Green (1997)	22	3.7
Oadry Ismail (1993-96)	21	5.7
Naufahu Tahi (2006-10)10	21	2.1
Bubby Brister (2000)5	20	4.0
Jeff Womack (1987)	20	2.2
Cedric Smith (1990)	20 19	2.2
Leo Lewis (1981-91)16	19	1.7
Bernard Berrian (2008-11)	18	3.6
Ron Groce (1976)	18 18	6.0 4.5
Brooks Bollinger (2006-07)5	18	3.6
Brett Wilson (1987)5		3.2
Justin Jefferson (2020-)7	16	
	<b>16</b> 15	<b>2.3</b> 7.5
Eddie Payton (1980-82)2		
Eddie Johnson (2003)2	15	7.5 2.5
Sam Harrell (1980-82, '87)	15 15	
Brett Favre (2009-10)26		0.6
Wayne Wilson (1986)	14	1.8
Bob Berry (1965-67, '73-76)	13	2.6
b b	13	2.2
Jimmy Smith (1987)7	13	1.9
Travis Prentice (2001)14	13	0.9
Nick Davis (2002-03)1	11	11.0
Jamie Caleb (1961)3	11	3.7
Leonard Moore (1987)	11	2.8
Charles Johnson (2014-16)1	11	11.0

K.J. Osborn (2020-)1	10	10.0	0
Earl Denny (1967-68)2	9	4.5	0
Sean Mannion (2019-) 8	9	1.1	0
Ahmad Rashad (1976-81)1	8	8.0	0
Travis Taylor (2005-06)3	8	2.7	Ü
Bethel Johnson (2006)	8	2.0	0
Norm Snead (1971)	6	1.0	1
Mike Wallace (2015)1	6	6.0	Ó
	6	6.0	0
Bisi Johnson (2019-)	5	0.2	1
Gus Frerotte (2003-04, 08)			
Steve Jordan (1982-94)1	4	4.0	1
Robert Tate (1997-01)1	4	4.0	0
Brian Russell (2002-04)1	4	4.0	0
John McCormick (1962)2	4	2.0	0
Jim Young (1965-66)3	4	1.3	0
Phil Frye (1987)4	4	1.0	0
Andre Thomas (1987)	4	0.7	0
Aundrae Allison (2007-08)3	4	1.3	0
Dave Nelson (1984)1	3	3.0	0
Troy Walters (2000-01)1	3	3.0	Ō
Stu Voigt (1970-80)2	3	1.5	1
Steve Harris (1987)	3	0.8	Ó
Gordon Smith (1961-65)	2	2.0	0
leff Williams (1966)	2	2.0	0
Willie Spencer (1976) 4	2	0.5	0
Larry Miller (1987)1	1	1.0	0
2Joe Senser (1979-84)2	1	0.5	0
Randall McDaniel (1988-99)2	1	0.5	0
Bob Ferguson (1963)	1	0.3	0
Sean Salisbury (1990-94)15	1	0.1	0
Paul Krause (1968-79)1	0	0.0	0
Al Denson (1971)1	0	0.0	0
Jeff Siemon (1972-82)1	0	0.0	0
Mike Saxon (1994-95)1	0	0.0	0
Mitch Berger (1996-01)1	0	0.0	0
Kyle Richardson (2002)1	0	0.0	0
John Avery (2003)1	0	0.0	0
Charles Stackhouse (2003)1	0	0.0	0
Lance Rentzel (1965-66)	-1	-1.0	Ō
lim Gustafson (1985-89)1	-2	-2.0	ő
Harry Newsome (1990-93)2	-2	-1.0	Ü
Shaun Hill (2002-05, 2015-16)11	-2	-0.4	Ö
Tom Hall (1964-66, '68-69)4	-4	-1.0	0
lay Fiedler (1998)	-6	-1.5	0
Mike Mularkey (1983-88)1	-6	-6.0	0
	-6 -6	-6.0 -6.0	
Jeff Locke (2013-16)1	-ь -7		0
Bucky Scribner (1987-89)2		-3.5	0
Bobby Wade (2007-08)1	-9	-9.0	0
Preston Carpenter (1966)1	-10	-10.0	0
Jerry Reichow (1961-64)1	-12	-12.0	0
Mike Eischeid (1972-74)1	-13	-13.0	0
Dwight Collins (1984)3	-14	-4.7	0
Chris Kluwe (2005-12)3	-19	-6.3	0
Mike Mercer (1961)	-32	-32.0	0
,			



Tommy Kramer led the Vikings in passing during 7 seasons and holds the 2 passing yardage games in team history.

# VIKINGS TEAM RECORDS

1961-77 - 14 games; 1978-2020- 16 games; 2021- 17 games \*= 16-game record where applicable &= 9 games #= 15 games

Note: The 1982 regular season was reduced to 9 games and the 1987 season to 15 games due to players strike

-	8.4	EC.		~	
ĿΑ	м	ES	vv	UΝ	

Most Consecutive Games Won

(Including Postseason)

12 1969 10 1975

9 1973 9 1998

9 2002-03

Most Consecutive Games Won

(Regular Season) 13 1974-75

12 1969

10 1975 10 1999-00

9 1973

9 1998-99

9 2002-03

Most Games Won, Season (Including Postseason)

16 1998

14 1969, 1973, 2017 13 1976, 2009

Most Games Won, Season (Regular Season) 15 1998

13 2017

12 1969, 1970, 1973, 1975, 2009

11 1976, 1992, 2000, 2015 Most Consecutive Games Won,

Start of Season

10 1975 9 1973

7 1998, 2000

Most Consecutive Games Won,

**End of Season** 

8 1998

4 2012

3 1964, 1970, 1974, 1993, 1999, 2002, 2015

Most Consecutive Home Games Won

15 1974-76 14 1969-70

13 1988-90

13 1999-00

Most Consecutive Road Games Won

7 1970-71 7 1973-74

**GAMES LOST** 

Most Consecutive Games Lost

8 2001-02

7 1961 7 1961-62

Most Consecutive Games Without Victory

8 2001-02 7 1961

7 1961-62

7 1962

Most Games Lost, Season 13 1984 2011

11 1961, 1962, 2001

Most Consecutive Home Games Lost 5 1966-67

5 2011

Most Consecutive Home Games Without

Victory 7 1966-67

Most Consecutive Away Games Lost 16 2000-02

Most Consecutive Away Games Without

Victory 16, 2000-02

SCORING

Most Points, Season

556 1998

47N 2NN9

416 2003

Most Points, Opponent, Season 484 1984

Fewest Points, Season

187 19826

259 1979

Fewest Points, Opponent, Season

133 1969 139 1979\*

Most Points, Game

54 vs. Dal., 10/18/70

52 vs. Pit., 11/23/69 52 vs. Bal., 9/28/69

Most Points, Opponent, Game

56 vs. Stl., 10/6/63

Most Points, Both Teams, Game 89 @ Chi., 10/19/08 (Minn. 41, Chi. 48)

87 @ Chi., 12/17/61 (Minn. 35, Chi. 52)

86 @ LA Rams, 11/19/72 (Minn. 45, LA 41) Fewest Points, Both Teams, Game

3 vs. G.B., 11/14/71 (Minn. 3, G.B. 0)

Most Points Overcome To Win Game

24 vs. S.F., 12/4/77

23 @ Phi., 12/1/85 21 @ S.F., 10/24/65

20 vs. Den., 11/17/19 20 vs. Chi., 10/4/92

Most Points, Opponent, Overcome To Win Game

21 @ Cin., 12/24/95

20 @ N.E., 11/13/94

20 vs. Det., 9/25/11

Most Points, First Half

35 vs. G.B., 9/28/86

35 vs. Det., 12/2/07 34 vs. Dal., 10/18/70 34 vs. Chi., 11/25/90

Most Points, Opponent, First Half

45 @ Sea., 9/29/02

Most Points, Both Teams, First Half

55 @ Sea., 9/29/02 Most Points, Second Half

38 vs. Jax., 12/20/98 35 @ LA Rams, 11/19/72

35 vs Pit 11/23/69

Most Points, Opponent, Second Half 35 vs. St.L., 10/6/63 Most Points, Both Teams, Second Half

58 vs. Buf., 9/15/02

Most Points, First Quarter

28 vs. G.B., 9/28/86

28 vs. Ari., 10/9/11

21 vs. Det., 11/15/92

21 @ Dal., 11/26/98 21 vs. T.B., 10/3/99

21 @ Ari., 12/14/08

21 vs. Mia., 12/16/18 Most Points, Opponent, First Quarter

21 @ Oak., 12/11/77

21 @ Oak., 12/17/78

21 @ Den., 11/18/84

21 @ Cin., 11/23/86 21 @ S. F., 12/18/95

21 @ Det., 12/11/11 Most Points, Both Teams, First Quarter 31 @ Cin., 11/23/86

Most Points, Second Quarter

28 vs. S.F., 9/29/63

28 vs. Atl., 9/14/68

28 vs. S.D., 11/28/99

28 vs. Det., 12/2/07

24 vs. Det., 10/8/89 24 vs. Chi., 11/29/08

24 vs. NYG., 1/3/10 24 vs. Buf., 12/5/10

Most Points, Opponent, Second Quarter 31 @ Sea., 9/29/02

Most Points, Both Teams, Second Quarter

35 vs. S.F., 9/29/63 35 @ S.F., 10/24/65

35 vs. Det., 12/2/07 Most Points, Third Quarter

24 @ Pit., 9/24/95 21 @ S.F., 10/24/65

21 vs. Phi., 12/22/85 21 vs. Det., 9/13/87 Most Points, Opponent, Third Quarter

24 @ Chi., 9/19/85

Most Points, Both Teams, Third Quarter 31 @ Chi., 12/17/61

Most Points, Fourth Quarter 28 @ Phi., 12/1/85 24 @ Pit., 11/26/67

24 vs. T.B., 11/30/86

24 vs. Jax., 12/20/98 Most Points, Opponent, Fourth Quarter

28 @ Bal., 12/16/62 28 vs. St.L., 10/6/63

28 vs. G.B., 11/21/65

28 @ Chi., 9/17/89

Most Points, Both Teams, Fourth Quarter

42 @ Bal., 12/8/13 41 @ Mia., 12/21/14

35 @ Bal., 12/16/62 35 @ Chi., 12/19/65

35 @ LA Rams, 11/19/72

Most Consecutive Games Scoring

260 1991-2007 183 2007-2018

161 1962-73

Largest Margin of Victory

48 vs. Cle., 11/9/69 (51-3) 42 vs. N.O., 12/4/88 (45-3)

41 vs. Dal., 10/18/70 (54-13)

41 vs. Hou., 10/13/74 (51-10) 40 vs. Atl., 9/14/68 (47-7)

40 @ Dal., 11/13/88 (43-3)

40 vs. Jax.., 12/20/98 (50-10)

38 vs. Bal., 9/28/69 (52-14)

38 vs. Pit., 11/23/69 (52-14)

38 vs. Atl., 11/9/75 (38-0)

**Largest Margin of Defeat** 44 @ S.F., 12/8/84 (7-51) 42 vs. St. L., 10/6/63 (14-56) 38 @ Det., 12/12/81 (7-45)

38 @ G.B., 11/14/11 (7-45)

36 @ LA Rams, 9/22/67 (3-39)

35 vs. Phi., 9/14/80 (7-42) 34 @ G.B., 11/11/07 (0-34)

32 @ L.A. Rams, 10/24/77 (3-35) 32 @ G.B., 10/2/14 (10-42)

TOUCHDOWNS

Most Touchdowns, Season

64 1998

56 2009 55 2020

51 2003

50 2004 50 2020

Most Touchdowns, Opponent, Season 59 1984

Fewest Touchdowns, Season

23 19828 25 1967, 1971

28 1993\*

Fewest Touchdowns, Opponent, Season 14 1970 14 1971

24 1988\* Most Touchdowns, Game

7 vs. Bal., 9/28/69

7 vs. Pit., 11/23/69 7 @ T.B., 10/23/88

Most Touchdowns, Opponent, Game

8 vs. St.L., 10/6/63 7 @ Chi., 12/17/61

Most Touchdowns, Both Teams, Game 12 @ Chi., 12/17/61

Most Consecutive Games Scoring

Touchdown 97 1995-2001

55 1962-66

53 2010-14 POINT AFTER TOUCHDOWNS

Most Point After Touchdowns, Season 59 1998

54 2009 48 1988

48 2003 Most Point After Touchdowns

Opponent, Season 58 1984

Most Point After Touchdowns, Game

7 vs. Bal., 9/28/69 7 vs. Pit., 11/23/69

7 @ T.B., 10/23/88 Most Point After Touchdowns.

Opponent, Game

8 @ Stl., 10/6/63 7 @ Chi., 12/17/61 Most Consecutive Point After Touchdowns

Most Field Goals Attempted, Season

199 1968-74 FIELD GOALS

> 45 1970 44 1989

39 1994 2015

Most Field Goals Attempted,	Fewest First Downs, Opponent, Game	571 @ Car., 10/17/21
Opponent, Season	3 @ Det., 11/24/88	559 vs. S.F., 10/30/66
42 1999	Fewest First Downs, Both Teams, Game	Most Yards Gained, Opponent, Game
Fewest Field Goals Attempted, Season	14 @ Atl., 12/21/69	583 @ N.O., 12/25/20
14 19826	Most First Downs, Rushing, Season	Most Yards Gained, Both Teams, Game
18 2001*, 2010*	142 1975	1,013 @ Was., 11/2/86
Most Field Goals Attempted, Game 7 vs. LA Rams, 11/5/89	Most First Downs, Rushing, Opponent,	Fewest Yards Gained, Game 87 vs. G.B., 11/14/71
6 vs. N.O., 9/27/70	148 1979	Fewest Yards Gained, Opponent, Game
6 @ Chi., 9/23/73	Fewest First Downs, Rushing, Season	60 vs. Atl., 11/9/75
6 vs. Cle., 11/4/73	52 19826	60 @ N.O., 11/16/75
6 vs. Cin., 12/25/89	66 2016*, 2018*	60 @ Det., 11/24/88
6 vs. G.B., 9/26/93	Fewest First Downs, Rushing, Opponent,	Fewest Yards Gained, Both Teams, Game
6 @ Bal., 12/13/98	Season	272 vs. LA Rams, 10/26/70
6 vs. Ind., 9/14/08	53 1982 <del>6</del> 53 2006*	Most Consecutive Games, 300+ Yards 36 2002-2004
6 @ Tenn., 9/11/16 6 vs. Bal., 10/22/17	Most First Downs, Rushing, Game	Most Consecutive Games, 400+ Yards
Most Field Goals Attempted,	19 vs. Chi., 10/17/65	5 2004
Opponent, Game	Most First Downs, Rushing, Opponent, Game	
8 vs. Det., 11/13/66	21 at N.O., 12/25/20	RUSHING
Most Field Goals Attempted,	Fewest First Downs, Rushing, Game	ATTEMPTS
Both Teams, Game	0 vs. Chi., 10/28/96	Most Rushing Attempts, Season
10 @ Chi., 9/23/73	0 vs. Ind., 12/18/16	556 1975
Most Field Goals, Season 35 1998, 2012	Fewest First Downs, Rushing, Opponent, Game 0 vs. S.F., 12/14/69	551 1966
34 1994, 2015	0 © Det., 11/24/88	Most Rushing Attempts, Opponent, Seaso
32 1989, 2017	0 vs. Det., 1/2/00	583 1979
Most Field Goals, Opponent, Season	0 @ Det., 12/10/06	Fewest Rushing Attempts, Season 245 19826
34 2006	0 vs. Chi., 11/29/09	357 2018*
Fewest Field Goals, Season	0 vs. T.B., 9/24/17	Fewest Rushing Attempts, Opponent,
8 1977, 1982&	Most First Downs Passing, Season	Season
12 1978	225 2004	260 1982&
Most Field Goals, Game	Most First Downs Passing, Opponent,	338 1969
7 vs. LA Rams, 11/5/89	Season 247 2013	352 1995*
6 @ Bal., 12/13/98 6 vs. Bal., 10/22/17	Fewest First Downs Passing, Season	Most Rushing Attempts, Game
Most Field Goals, Opponent, Game	85 1967	63 vs. Atl., 11/9/75
6 vs. Det., 11/13/66	136 1987#	Most Rushing Attempts, Opponent, Game 65 vs. LA Rams, 9/19/76
6 @ Det., 10/17/99	139 2007*	Fewest Rushing Attempts, Game
Most Field Goals, Both Teams, Game	Fewest First Downs Passing, Opponent,	6 vs. Buf., 9/23/18
9 vs. Bal., 10/22/17	Season	9 vs. Ind., 12/18/16
7 vs. Det., 11/13/66	80 1977	11 vs. G.B., 11/29/81
7 @ Chi., 9/23/73 7 vs. NYG, 11/16/86	Most First Downs, Passing, Game	11 @ N.O., 10/7/01
7 vs. IA Rams, 11/5/89	24 vs. Bal., 9/28/69 Most First Downs, Passing, Opponent, Game	Fewest Rushing Attempts, Opponent, Gar
7 vs. G.B., 9/26/93	23 vs. N.O., 12/28/11	6 vs. Ari., 11/26/06
7 vs. Det., 9/20/98	23 @ Stl., 12/16/12	YARDS Most Yards Cained Bushing Season
7 @ Det., 10/17/99	23 @ Mia., 12/21/14	Most Yards Gained Rushing, Season 2,634 2007, 2012
7 vs. Chi., 9/24/06	Fewest First Downs, Passing, Game	2,507 2002
7 vs. Oak., 11/18/07	1 @ G.B., 12/21/06	2,343 2003
7 vs. Det., 9/25/11	Fewest First Downs, Passing, Opponent,	Most Yards Gained Rushing, Opponent,
7 vs. Jax., 9/9/12	Game	Season
7 vs. Jax., 12/11/16	1 vs. Chi., 10/1/67	2,667 1961
Most Consecutive Games Scoring, FGs 31 1968-70	1 @ S.F., 11/29/76 1 @ Chi., 11/20/77	Fewest Yards Gained Rushing, Season
SAFETIES	1 @ Chi., 12/3/06	912 19826
Most Safeties, Season	Most First Downs, Penalty, Season	1,205 2016*
3 1965, 1981, 2008	38 2017	Fewest Yards Gained Rushing, Opponent, Season
Most Safeties, Opponent, Season	Most First Downs, Penalty, Opponent,	985 2006*
2 1988, 1995, 1996, 2007, 2014	Season	1,020 19826
Most Safeties, Game	36 2003	1,089 1969
2 @ Atl., 10/5/03	Fewest First Downs, Penalty, Season	Most Yards Gained Rushing, Game
2 vs. G.B., 11/9/08	8 1982 <del>6</del> 16 1992*. 1993*	378 vs. S.D., 11/4/07
FIRST DOWNS	Fewest First Downs, Penalty, Opponent,	311 @ Chi., 10/14/07
Most First Downs, Season	Season	Most Yards Gained Rushing, Opponent, Game
351 2004	8 1962	343 vs. Chi., 11/20/70
350 2002	10 1974	Most Yards Gained Rushing, Both Teams,
Most First Downs, Opponent, Season	Most First Downs, Penalty, Game	Game
368 2013	7 vs. 0ak., 11/20/11	548 vs. LA Rams, 11/5/61
Most First Downs, Both Teams, Season	6 vs. Oak., 9/14/81	486 vs. Chi., 10/17/65
701 2004	6 vs. S.F., 10/24/99 6 vs. Stl., 11/8/15	Fewest Yards Gained Rushing, Game
Fewest First Downs, Season	Most First Downs, Penalty, Opponent, Game	11 vs. Chi., 10/28/96
167 19826 272 2006*	7 @ Chi., 9/25/78	Fewest Yards Gained Rushing, Opponent,
Fewest First Downs, Opponent, Season		Game
158 1969	NET YARDS GAINED	-3 @ Det., 12/10/06
243 1988	Most Yards Gained, Season	4 vs. Sea., 11/22/09
Most First Downs, Game	6,339 2004	7 @ Mia., 11/19/06  AVERAGE GAIN
34 vs. Bal., 9/28/69	6,294 2003	Highest Average Gain Rushing, Season
33 vs. Det., 11/6/88	Most Yards Gained, Opponent, Season	5.4 2012
32 @ G.B., 11/17/91	6,362 2013	5.3 2002, 2007
32 vs. N.O., 11/19/95	Fewest Yards Gained, Season	5.2 2011
Most First Downs, Opponent, Game 36 vs. N.O., 12/18/11	2,879 19826 4,316 2005*	Lowest Average Gain Rushing, Season
36 @ Mia., 12/21/14	Fewest Yards Gained, Opponent, Season	3.2 1970, 2016
36 @ N.O., 12/25/20	2,720 1969	Highest Average Gain Game (Min. 10 att.)
Most First Downs, Both Teams, Game	4,091 1988*	9.0 @ Sea., 11/4/12 TOUCHDOWNS
61 @ N.O., 12/25/20	Most Yards Gained, Game	Most Touchdowns, Rushing, Season
Fewest First Downs, Game	622 vs. Bal., 9/28/69	26 2002
3 @ G.B., 12/21/06	605 @ N.O., 10/17/04	23 2013

Most Touchdowns, Rushing, Opponent,	2,489 1988*	SACK YARDAGE
Season	Most Yards Gained, Passing, Game	Most Sack Yardage, Season
29 1961	530 vs. Bal., 9/28/69	502 1989
Fewest Touchdowns, Rushing, Season	Most Yards Gained, Passing, Opponent,	Most Sack Yardage, Opponent, Season
6 19826	Game	538 1961
7 1996*	486 @ T.B., 12/7/80	465 1984*
Fewest Touchdowns, Rushing, Opponent, Season	Most Yards Gained, Passing, Both Teams, Game	Most Sack Yardage, Game
2 1971	918 @ S.D., 11/9/03	78 vs. Chi., 11/2/69 77 @ Atl., 12/20/70
5 2009*	Fewest Yards Gained, Passing, Game	Most Sack Yardage, Opponent, Game
7 2007, 2015	21 vs. G.B., 11/14/71	104 @ Chi., 12/17/61
Most Touchdowns, Rushing, Game	21 vs. Det., 12/11/71	SACK RATIO
4 Many times, last time vs. Atl., 12/28/14	Fewest Yards Gained, Passing, Opponent,	Highest Attempts/Sack Ratio, Season
Most Touchdowns, Rushing, Opponent,	Game	24.4 1981 (709-29)
Game	-7 @ N.O., 11/16/75	21.7 1994 (673-31)
7 @ N.O., 12/25/20	Fewest Yards Gained, Passing, Both Teams,	21.1 1974 (400-19)
Most Touchdowns, Rushing, Both Teams,	Game	Highest Attempts/Sack Ratio, Opponent,
Game	102 vs. Atl., 11/9/75	Season
9 @ N.O., 12/25/20	COMPLETION PERCENTAGE	22.8 1961 (365-16)
PASSING	Highest Completion Percentage, Season	20.1 2002 (542-27)
	70.4 2016 (414-588)	20.0 2006 (599-30)
ATTEMPTS	Highest Completion Percentage, Opponent,	Fewest Attempts/Sack Ratio, Season
Most Passes Attempted, Season	Season	6.2 1961 (377-61)
709 1981 Most Passes Attempted, Opponent, Season	68.2 2011 (367-538)	6.8 1964 (326-48)
648 2013	Lowest Completion Percentage, Season	7.1 1962 (348-49)
Fewest Passes Attempted, Season	44.6 1967 (150 of 336)	Fewest Attempts/Sack Ratio, Opponent,
282 1968	Lowest Completion Percentage, Opponent, Season	Season 6.9 1989 (488-71)
432 2007*	45.6 1988 (219 of 480)	
Fewest Passes Attempted, Opponent,	Highest Completion Percentage, Game (10 att.)	7.0 1963 (404-58) 7.2 1968 (323-45)
Season	87.5 vs. Cin., 11/13/77 (21 of 24)	//E 1300 (3E3 43)
292 1982&	Highest Completion Percentage, Opponent,	INTERCEPTIONS
312 1977	Game (10 att.)	
366 1979*	85.2 @ LA Raiders, 9/5/93 (23 of 27)	TOTAL INTERCEPTIONS
Most Passes Attempted, Game	84.4 @ St.L., 12/10/00 (27 of 32)	Most Interceptions, Season
63 @ T.B., 9/5/81	Highest Completion Percentage, Both	36 1988
63 @ N.E., 10/20/91	Teams, Game	Most Interceptions, Opponent, Season 34 1978
Most Passes Attempted, Opponent, Game	77.6 @ Chi., 9/18/94 (52 of 67)	Fewest Interceptions, Season
70 @ N.E., 11/13/94	Lowest Completion Percentage, Game (10 att.)	8 2000, 2001, 2011
Most Passes Attempted, Both Teams, Game 112 @ N.E., 11/13/94	18.2 @ G.B., 10/15/67 (2 of 11)	Fewest Interceptions, Opponent, Season
Fewest Passes Attempted, Game	Lowest Completion Percentage, Opponent,	5 2016
8 @ G.B., 11/27/77	Game	Most Interceptions, Game
Fewest Passes Attempted, Opponent, Game	15.3 vs. Chi., 12/3/72 (2 of 13)	6 @ T.B., 10/23/88
6 @ Chi., 10/23/72	Lowest Completion Percentage, Both Teams,	6 @ Pit., 9/24/95
Fewest Passes Attempted, Both Teams, Game	Game	Most Interceptions, Opponent, Game
22 vs. G.B., 11/14/71	29.8 @ Det., 12/17/67 (14 of 47)	5 Many Times, last @ Cin., 9/18/05
COMPLETIONS	TOUCHDOWNS	YARDS
Most Passes Completed, Season	Most Touchdowns, Passing, Season 41 1998	Most Yards, Season
425 2018		693 2003
Most Passes Completed, Opponent, Season	Most Touchdowns, Passing, Opponent, Season	589 1988
419 2013	37 2013	Most Yards, Opponent, Season
Fewest Passes Completed, Season	Fewest Touchdowns, Passing, Season	445 1962
150 1967	9 1971	427 2010*
232 1987#	12 2007*	Fewest Yards, Season
249 2007* Fewest Passes Completed, Opponent,	Fewest Touchdowns, Passing, Opponent,	43 2009
Season	Season	Fewest Yards, Opponent, Season
149 1967	6 1970	35 2016* 27 10025
149 1977	11 1993*	37 19826 Most Yards, Camp
218 1990*	Most Touchdowns, Passing, Game	Most Yards, Game 169 @ NYG, 11/25/07
Most Passes Completed, Game	7 vs. Bal., 9/28/69	Most Yards, Opponent, Game
40 vs. Buf., 9/23/18	6 vs. G.B., 9/28/86	176 @ N.O., 9/3/78
38 vs. Cle., 12/14/80	Most Touchdowns, Passing, Opponent, Game	TOUCHDOWNS
38 vs. G.B., 11/29/81	5 9 times, last @ L.A. Rams, 9/27/18	Most Touchdowns By Interceptions, Season
37 @ T.B., 9/5/81	SACKS	6 1992, 2007
37 @ Phi., 9/20/04		Most Touchdowns By Interceptions,
Most Passes Completed, Opponent, Game	TOTAL SACKS	Opponent, Season
45 @ N.E., 11/13/94	Most Sacks, Season	4 1967, 2006
Most Pass Completions, Both Teams, Game 71 @ N.E., 11/13/94	71 1989	DUNTING
Fewest Passes Completed, Game	51 1992	PUNTING
2 @ G.B., 10/15/67	Most Sacks, Opponent, Season	TOTAL PUNTS
Fewest Passes Completed, Opponent, Game	64 1984	Most Punts, Season
2 vs. Chi., 12/3/72	61 1961 Favorat Saulas Saulas	94 2006
Fewest Pass Completions, Both Teams,	Fewest Sacks, Season	Most Punts, Opponent, Season
Game	16 1961 25 2013*	100 1969
11 vs. G.B., 11/14/71	Fewest Sacks, Opponent, Season	Most Punts, Game
YARDS	19 1974	12 @ G.B., 11/21/82
Most Yards Gained, Passing, Season	25 1998*	Most Punts, Opponent, Game
4,516 2004	Most Sacks, Game	12 @ N.O., 11/16/75 Fewest Punts, Both Teams, Game
4,333 1981	10 vs. Det., 11/4/18	1 @ T.B., 10/29/00
4,328 1988	9 vs. Det., 10/6/68	Consecutive Punts, No Blocks
Most Yards Gained, Passing, Opponent, Season	9 vs. Chi., 11/2/69	563 1979-87
4,595 2013	9 @ Atl., 12/20/70	AVERAGE YARDAGE
Fewest Yards Gained, Passing, Season	9 @ Chi., 10/25/93	Highest Average Distance, Punting, Season
1,655 1971	9 vs. Mia., 12/16/18	46.9 2008
2.745 2007*	Most Sacks, Opponent, Game	Highest Average Distance, Punting,
2,751 2012	11 @ Chi., 10/28/84	Opponent, Season
Fewest Yards Gained, Passing, Opponent,	10 vs. Bal., 9/23/62	47.1 2011
Season	Most Sacks, Both Teams, Game	Highest Average Distance, Punting, Game
1,438 1970	14 vs. Chi., 11/2/69	(4 punts)

57.5 @ Det., 9/16/07 Highest Average Distance, Punting,

Opponent, Game (4 punts) 54.9 vs. S.D., 11/4/07

# **PUNT RETURNS**

TOTAL RETURNS

Most Punt Returns, Season 59 1988

Most Punt Returns, Opponent, Season

52 1978 Most Punt Returns, Game

9 @ LA Rams, 12/2/79 Most Punt Returns, Opponent, Game

9 @ G.B., 12/21/06

VARDS GAINED Most Yards. Punt Returns. Season 553 1988

Most Yards, Punt Returns, Opponent, Season

624 2008

Most Yards, Punt Returns, Game 119 @ NYG, 10/21/13

Most Yards, Punt Returns, Opponent, Game

176 @ N.O., 10/6/08

TOUCHDOWNS

Most Touchdowns, Punt Returns, Season 2 2016

Most Touchdowns, Punt Returns, Opponent, Season 4 2008

# KICKOFF RETURNS

TOTAL RETURNS

Most Kickoff Returns, Season 86 1984, 2002

Most Kickoff Returns, Opponent, Season 91 2009

Most Kickoff Returns, Game

9 @ Phi., 11/11/01 9 @ Sea., 9/29/02

Most Kickoff Returns, Opponent, Game 10 @ Bal., 12/13/98

YARDS GAINED

Most Yards, Kickoff Returns, Season

1,775 1984, 2002 Most Yards, Kickoff Returns,

Opponent, Season 2,060 2009

Most Yards, Kickoff Returns, Game 247 vs. G.B., 10/27/13 Most Yards, Kickoff Returns, Opponent,

Game 367 @ Bal., 12/13/98

TOUCHDOWNS

Most Touchdowns, Kickoff Returns, Season

2 1999, 2009, 2013, 2015

Most Touchdowns, Kickoff Returns, Opponent, Season

4 1998

# **FUMBLES**

TOTAL FUMBLES

Most Fumbles, Season

44 1963

Most Fumbles, Opponent, Season 50 1963

Fewest Fumbles, Season

10 1998 11 2014, 2017

Fewest Fumbles, Opponent, Season 16 2002

Most Fumbles, Game

8 @ S.F., 10/24/65

Most Fumbles, Opponent, Game

10 vs Det 11/12/67

**FUMBLES LOST** 

Most Fumbles Lost, Season 25 1965

Most Fumbles Lost, Opponent, Season

31 1963

Fewest Fumbles Lost, Season

3 1980

Fewest Fumbles Lost, Opponent, Season 5 2017

6 2014

Most Fumbles Lost, Game

5 @ Atl., 12/21/69 5 @ Det., 12/9/62

Most Fumbles Lost, Opponent, Game

6 vs. Det., 11/24/63

6 vs S F 10/15/61

**Most Consecutive Games without Losing** Fumble 10 1998-99

PENALTIES

TOTAL PENALTIES

Most Penalties, Season

137 2002

Most Penalties, Opponent, Season 137 2005

Fewest Penalties, Season

36 1961 70 2013

Fewest Penalties, Opponent, Season 47 1972

81 1994

Most Penalties, Game 16 @ Det., 12/19/82

Most Penalties, Opponent, Game

17 @ Cin., 9/18/05

Fewest Penalties, Game

0 6 times, last vs. Chi., 12/3/72

Fewest Penalties, Opponent, Game

0 @ G.B., 11/27/77 0 @ Chi., 10/23/72

YARDS PENALIZED

Most Vards Penalized, Season

1,139 2002

Most Yards Penalized, Opponent, Season 1,167 1998

Fewest Yards Penalized, Opponent, Season

Fewest Yards Penalized, Season

375 1961 565 1990\*

399 1982& 614 1994\*

Most Yards Penalized, Game

173 @ L.A. Rams, 9/22/67

Most Yards Penalized, Opponent, Game 169 @ Det., 10/25/98

Fewest Yards Penalized, Game

0 6 times, last vs. Chi., 12/3/72 Fewest Yards Penalized, Opponent, Game

0 3 times, last @ NYJ, 11/23/97

# BLOCKED KICKS

Most, Season

13 1976, 1979

Most, Season, Opponent

6 1961, 1974

Most, Game

4 @ T.B., 11/25/79 (2 pat, 1-fg, 1 punt)

Most, Game, Opponent

2 vs. Dal., 10/20/68 (2-fgs) 2 vs. Buf., 12/9/79 (1-fg, 1 punt)

2 @ Atl., 12/15/85 (2-fgs)

2 vs. Chi., 10/28/96 (1 punt, 1-fg)

2 @ Det., 11/23/17 (1 fg, 1 pat)



The Vikings bid fond farewell to Met Stadium at the end of the 1981 season, the squad's home field for 21 seasons, going 97-59-4 overall.

# **VIKINGS TOUCHDOWNS BY SEASON**

			ensive			Defensi				Special '		
Year	Rush 14		Fumble	Total	Int	Fumble	Total					Total
	7							!0				
1963	17	16	0	33	2	2	4	1	1	0	0.	2
					4							
					2							
					1							
1967 1968												
					2							
1970	16	12	0 .	28	2	3	5	i0	0	2	0.	2
					1							
					2							
1973 1974												
					0							
					0							
					0							
	9				0							
					1							
1983	17	15	0 .	32	0.	1	1	I0	0	1	0.	1
					1							
					1							
					2							
					5							
					2							
					2							
					2							
					6							
	11				2							
	10	10		43	2							
					1							
	14				0.							
					3							
	13											3
												U
					1							
	15				4							
					1							
					3							
					0							
2010	16	14	0 .	30	1	1	2	!0	1	0	0.	1
					0.							1
					3							2
					0							
					2							
2016	9	20	0 .	29	2	2	4	ł2	1	0	0.	3
2017	15	25	0	40	1	0	1	l0	0	0	0.	
					1							0
2021	10	4د	U		Δ.	U		U	Z		U.	Z



Fran Tarkenton hands off to Tommy Mason, a pair of the early stars that put the Vikings franchise on the NFL map.

# VIKINGS IN FINAL NFL OFFENSIVE/DEFENSIVE RANKINGS (YARDS GAINED/ALLOWED)

	Offense			Defense			
Year	Total	Rush	Pass	Total	Rush	Pass	
				14			
	12			12			
1963						10	
				10		13	
				7			
1966		3		6			
				6			
				5			
1969	10					*1	
				*1.			
				12			
				12			
	5t				*1		
	14						
	17			14			
				18			
	11						
				19			
				19			
				28			
				16			
	4			11			
				10			
1988	7	20	4	*1	5	2	
1989	14	7	17	*1.		*1	
1990	12	15	11	13	21	3	
1991	10	4	21	14	20	13	
1992	11	7	18	8	14	7	
				*1			
1994				5			
1995		16		20			
				16			
1997				29			
1998		11		13			
	3			27			
				28			
				27			
				23			
				28			
				21			
					*1		
2008		13				19	
				8		10	
2012				16			
				31			
				14			
2015		4		13			
2016					20		
				*1		2	
	20					3	
				14			
				27			
2021	IZ	17			20	20	



From 1965-76 the vaunted Vikings defense ranked in the NFL's top 10 in 11 of the 12 seasons and was a driving force for the club's success.

	GS OPENING DAY				EINAI DECOR
0/17/1061	OPPONENT (ATTENDANCE) vs. Chicago (32,236)	\A/ 27_12	Norm Van Brocklin	Coorgo Shaw	7 INAL RECORD
9/16/1962	at Green Bay (38.669)	VV, 37-13	Morm Van Brocklin	Fran Tarkenton	7-11-
	at San Francisco (30,781)				
9/13/1964	vs. Baltimore Colts (35,563)	W 34-24	Norm Van Brocklin	Fran Tarkenton	8-5-
	at Baltimore Colts (56,562)				
	at San Francisco (29.312)				
	vs. San Francisco (29,638)				
	vs. Atlanta (45.563)				
9/21/1969	at NY Giants (62,900)	L. 23-24	Bud Grant	Garv Cuozzo	12-2#8
9/20/1970	vs. Kansas City (47,900)	W. 27-10	Bud Grant	Garv Cuozzo	12-2#8
	at Detroit (54,418)				
9/18/1972	vs. Washington (47,900)	L, 21-24	Bud Grant	Fran Tarkenton	7-7
9/16/1973	vs. Oakland (46,619)	W, 24-16	Bud Grant	Fran Tarkenton	12-2#8
	at Green Bay (56,312)				
	vs. San Francisco (48,418)				
9/12/1976	at New Orleans (58,156)	W, 40-9	Bud Grant	Fran Tarkenton	11-2-1#8
	vs. Dallas (47,678)				
9/3/1978	at New Orleans (54,187)	L, 24-31	Bud Grant	Fran Tarkenton	8-7-1#8
9/2/1979	vs. San Francisco (46,539)	W, 28-22	Bud Grant	Tommy Kramer	7-9
9/7/1980	vs. Atlanta (44,733)	W, 24-23	Bud Grant	Tommy Kramer	9-7#8
9/5/1981	at Tampa Bay (66,287)	L, 13-21	Bud Grant	Steve Dils	7-9
	vs. Tampa Bay (58,440)				
9/4/1983	at Cleveland (70,087)	W, 27-21	Bud Grant	Tommy Kramer	8-8
9/2/1984	vs. San Diego (57,276)	L, 13-42	Les Steckel	Tommy Kramer	3-13
	vs. San Francisco (57.375)				
9/7/1986	vs. Detroit (54,851)	L, 10-13	Jerry Burns	Tommy Kramer	9-7
9/13/1987	vs. Detroit (57,061)	W, 34-19	Jerry Burns	Wade Wilson	8-7#
	at Buffalo (76.783)				
9/10/1989	vs. Houston (54,015)	W. 38-7	lerry Burns	Wade Wilson	10-6#8
	at Kansas City (68,363)				
	at Chicago (64,112)				
9/6/1992	at Green Bay (58,617)		Dennis Green	Rich Gannon	11-5#8
9/5/1993	at LA Raiders (44,120)	L. 7-24	Dennis Green	lim McMahon	9-7#
9/4/1994	at Green Bay (59,487)	L, 10-16	Dennis Green	Warren Moon	10-6#8
9/3/1995	at Chicago (63,036)	L, 14-31	Dennis Green	Warren Moon	8-8
9/1/1996	vs. Detroit (52,972)	W, 17-13	Dennis Green	Warren Moon	9-7#
	at Buffalo (79,139)				
9/6/1998	vs. Tampa Bay (62,538)	W, 31-7	Dennis Green	Brad Johnson	15-1#8
9/12/1999	at Atlanta (69,555)	W, 17-14	Dennis Green	Randall Cunningham	10-6#
	vs. Chicago (64,104)				
	vs. Carolina (64,108)				
	at Chicago (63,226) *				
	at Green Bay (70,505)				
	vs. Dallas (64,105)				
	vs. Tampa Bay (63,939)				
	at Washington (90,608)				
	vs. Atlanta (62,815)				
	at Green Bay (71,004)				
9/13/2009	at Cleveland (70,560)	W, 34-20	Brad Childress	Brett Favre	12-4#8
	at New Orleans (70,051)				
	at San Diego (66,716)				
9/9/2012	vs. Jacksonville (56,607)	W, 26-23 (OT)	Leslie Frazier	Christian Ponder	10-6#
9/8/2013	at Detroit (62,461)	L, 24-34	Leslie Frazier	Christian Ponder	5-10-1
	at St. Louis (55,919)				
	at San Francisco (70,499)				
	at Tennessee (63,816)				
9/11/2017	vs. New Orleans (66,606)	W, 29-19	Mike Zimmer	Sam Bradford	13-3#8
9/9/2018	vs. San Francisco (66,673)	W, 24-16	Mike Zimmer	Kirk Cousins	8-7-
9/8/2019	vs. Atlanta (66,714)	W, 28-12	Mike Zimmer	Kirk Cousins	10-6#
	vs. Green Bay (0)				
	at Cincinnati (56,525)				
	ign, IL # qualified for playoffs	& won division			

VIKINGS OPENING DAY HIGHS PASSING YARDS
395 Tommy Kramer vs. Atl, 9/7/80
361 Steve Dils at T.B., 9/5/81
351 Kirk Cousins at Cin., 9/12/21
PASSING TDs
5Daunte Culpepper vs. Dal., 9/12/04
4
4 Fran Tarkenton vs. Chi., 9/17/61
RUSHING YARDS
180 Adrian Peterson at Cle., 9/13/09
169 Robert Smith at Buf., 8/31/97
140 Terry Allen at K.C., 9/9/90
RUSHING TDs
3 Adrian Peterson at Cle., 9/13/09
3vs. Chi., 9/3/00
LONGEST RUNS
78tRobert Smith at Buf., 8/31/97
78tAdrian Peterson at Det., 9/8/13
73Dave Osbornvs. S.F., 9/17/67
RECEIVING YARDS
160Ahmad Rashad vs. Atl., 9/7/80
157Adam Thielenvs. N.O., 9/11/17
152Gene Washington at NYG, 9/21/69
152Ahmad Rashadvs. S.F., 9/2/79

2 Rickey Young at N.O., 9/3/78
2 Herschel Walker at K.C., 9/9/90
2 Stefon Diggsvs. N.O., 9/11/17
2Adam Thielenvs. G.B., 9/13/20
2Adam Thielenat Cin., 9/12/21
PASS RECEPTIONS
12 Rickey Young at N.O., 9/3/78
12 Ted Brown at T.B., 9/5/81
11 Ahmad Rashadvs. Atl., 9/7/80
LONGEST RECEPTIONS
73t Anthony Cartervs. Det., 9/13/87
66 Randy Mossvs. Chi., 9/3/00
63t Onterrio Smithvs., Dal., 9/12/04
COMBINED NET YARDS
200 Herschel Walker at K.C., 9/9/90
198 Adrian Peterson at Cle., 9/13/09
193 Terry Allen at K.C., 9/9/90
QB SACKS
3.0 Keith Millardvs. Hou., 9/10/89
2.0 Brian Robisonvs. Atl., 9/9/07
2.0 John Randle at Buf., 8/31/97
2.0Everson Griffenat StL., 9/7/14
2.0Michael Pierceat Cin., 9/12/21
TOTAL TACKLES
21 Ed McDaniel at G.B., 9/4/94
16 Jeff Siemon at N.O., 9/3/78
16 Husain Abdullah at S.D., 9/11/11

**RECEIVING TDs**4 ...... Ahmad Rashad ......vs. S.F., 9/2/79

INTERCEPTIONS
2 Larry Vargo at Bal., 9/19/65
2Paul Krausevs. Was., 9/18/72
2Jeff Siemonvs. Was., 9/18/72
2leff Bradyvs. Det., 9/1/96
2 Corey Chavous at G.B., 9/7/03
2 Anthony Harris vs. Atl., 9/8/19
LONGEST INTERCEPTION RETURNS
88tDarren Sharpervs. T.B., 9/11/05
81t Harrison Smith at. Stl., 9/7/14
77 Brian Williams
77t Eric Kendricks at Tenn., 9/11/16
LONGEST KICKOFF RETURNS
103tPercy Harvin at S.D., 9/11/11
71Clinton Jones
61 Cordarrelle Patterson at Tenn., 9/11/16
I ONGEST PIINT DETLIBNS
36 Darius Reynaud at Cle., 9/13/09
29Leonard Willis at N.O., 9/12/76
27Mewelde Moore at Was., 9/11/06
LONGEST FIELD GOALS
55Blair Walshvs. Jax., 9/9/12
53 Greg Joseph at Cin., 9/12/21
53Paul Edingervs. T.B., 9/11/05
LONGEST PUNTS
77 Mike Mercer at G.B., 9/16/62
65Randall Cunninghamat Buf., 8/31/97

# PLAYOFF RECORDS

# **VIKINGS ALL-TIME PLAYOFF LEADERS**

## PASSING (MINIMUM 100 ATTEMPTS)

Player	c	Λ++	Cmp.	Det	Vde	TD	l«	Int	Rtg
1. Cunningham, R. (1997-99)		151		52.3	1,036		66t	3	85.9
<ol><li>Kapp, Joe</li></ol>	4	101	61	60.3	835	3	28	3	84.4
<ol><li>Culpepper, D (1999-05)</li></ol>	4	134	73	54.5	980	8	68t	5	82.3
<ol> <li>Wilson, Wade (1981-91)</li> </ol>	6	185	99	53.5	1,322	7	63	6	75.6
<ol> <li>Tarkenton, Fran. (1961-66, 72-78)</li> </ol>	11	292	149	51.0	1,803	11	57	17	58.6

### RUSHING

	Player G	Att.	Yds.	Avg.	Lg	TD
1.	Foreman, Chuck (1973-79)13	229	860	3.8	62	7
2.	Smith, Robert (1993-00)9	145	590	4.1	27	1
3.	Peterson, Adrian (2007-16)5	116	412	3.6	40t	5
4.	Osborn, Dave (1965-75)13	109	380	3.5	22	5
5.	Reed, Oscar (1968-74)9	56	229	4.1	46	0
6.	Nelson, Darrin (1982-89, '91-92)7	46	170	3.7	14	0
7.	Brown, Ted (1979-86)3	42	160	3.8	18t	3
8.	Kapp, Joe (1967-69)4	27	160	5.9	19	2
9.	Hoard, Leroy (1996-99)6	41	155	3.8	12	4
10.	Brown, Bill (1962-74)12	42	139	3.3	19	1

### RECEIVING

	Player G	No.	Yds.	Avg.	Lσ	TD	
1.	Carter, Cris (1990-01)12	60	842		66t	8	
2.	Foreman, Chuck (1973-79)13	45	447	9.9	57	0	
3.	Carter, Anthony (1985-93)8	37	644	17.4	63	1	
4.	Moss, Randy (1998-04)8	35	723	20.7	68t	9	
5.	Voigt, Stu (1970-80) 14	30	362	12.1	28	3	
6.	Jordan, Steve (1982-94)11	26	343	13.2	36	1	
7.	Henderson, John (1968-72)6	23	309	13.4	46	0	
8.	Diggs, Stefon (2015-19)5	22	279	12.7	61t	2	
9t.	Thielen, Adam (2014-)5	21	281	13.4	43	0	
9t.	Reed, Jake (1991-99, '01)8	21	353	16.8	53	2	
11t.	Rashad, Ahmad (1976-82)7	20	278	13.9	35	1	
11t.	Smith, Robert (1993-00)9	20	153	7.7	32	1	

## **PUNTING (MINIMUM 20 PUNTS)**

Player G		Avg.	Lg	Blk
1. Kluwe, Chris (2005-12)4	22	45.2	61	0
2. Berger, Mitch (1996-01)9	41	40.1	63	0
3. Clabo, Neil (1975-77)4	41	38.6	52	0
4. Coleman, Greg (1978-87)4	20	38.3	46	1
5. Eischeid, Mike (1972-74)6	31	38.1	52	1

#### INTERCEPTIONS

Player G	No.	Yds.	Avg.	Le	TD
1. Bryant, Bobby (1967-80)14	6	80	13.3		1
2t. Browner, Joey (1983-91)6	3	40	13.3	26	0
2t. Wright, Jeff (1971-77)12	3	34	11.3	18	0
2t. Wright, Nate (1971-80)12	3	26	8.7	26	0
2t. Turner, John (1979-83, 85, 87)4	3	25	8.3	17	0
2t. Krause, Paul (1968-79)19	3	14	4.7	14	0
2t. Griffith, Robert (1994-01) 8	3	46	15.3	31	0
8t. Rutland, Reggie (1987-92)6	2	45	22.5	45t	1
8t. Hilgenberg, Wally (1968-79)19	2	0	0.0	0	0
8t. Tate, Robert (1997-01)5	2	5	2.5	4	0

### **PUNT RETURNS** (MINIMUM 10 RETURNS)

Player	G	No.	Yds.	Avg.	Lg	TD
1. Carter, Anthony (1985-93)	. 8	17	259	15.2	84t	1

### **KICKOFF RETURNS** (MINIMUM 10 RETURNS)

	Player			Yards			
1.	Palmer, David (1994-00)	6	22	517	23.5	51	0
2.	West, Charlie (1968-73)	. 8	18	387	21.5	51	0
3.	Nelson, Darrin (1982-89, 91-92)	. 8	11	233	21.2	34	0

#### **SCORING**

Player G	TD	PAT	FG	2pt	Tot
1. Cox, Fred (1963-77)		38	11		71
2. Moss, Randy (1998-04) 8	9				54
3. Carter, Cris (1990-01) 12	8			- 1	50
4. Anderson, Gary (1998-02)6		17	9		44
5. Nelson, Chuck (1986-88)5		13	10		43
6. Foreman, Chuck (1973-79) 13	6				36
7t. White, Sammy (1976-86)9	5				30
7t. Gilliam, John (1972-75)7	5				30
7t. Osborn, Dave (1965-75)14	5				30
7t. Hoard, Leroy (1996-99)7	5				30
7t. Peterson, Adrian (2007-16)5	5				30

#### FIELD GOALS (MINIMUM 10 MADE)

		Made	Pct.	Lg
1. Nelson, Chuck (1986-88)5	11	10	.909	47
2. Cox, Fred (1963-77)	18	11	.611	44

# **BIG DAYS/PLAYOFFS**

# 100 YARDS RUSHING

140	Robert	Smith	٧c	Πal	1/9/00
140	KODEIL	JIIIIIII	٧5.	Dal.,	1/3/00

- 24 Robert Smith vs. Ari., 1/10/99
- 122 Adrian Peterson @ N.O., 1/24/10
- 118 Chuck Foreman vs. LA Rams, 12/26/76
- 114 Chuck Foreman vs. StL., 12/21/74
- 108 Dave Osborn vs. Cle., 1/4/70
- 105 Chuck Foreman vs. Was., 12/18/76
- 101 Brent McClanahan vs. Was., 12/18/76
- 101 Chuck Foreman @ LA Rams, 12/26/77

#### 250 YARDS PASSING

- 424 Jeff George @ StL., 1/16/00
- 331 Randall Cunningham @ S.F., 1/3/98
- 318 Case Keenum vs. N.O., 1/14/18
- 316 Daunte Culpepper @ Phi., 1/16/05
- 310 Brett Favre @ N.O., 1/24/10 302 Daunte Culpepper vs. N.O., 1/6/01
- 298 Wade Wilson @ S.F., 1/9/88
- 292 Warren Moon vs. Chi..1/1/95
- 287 Joe Kapp @ Balt., 12/22/68
- 284 Daunte Culpepper @ G.B., 1/9/05
- 271 Case Keenum @ Phil., 1/21/18
- 266 Randall Cunningham vs. Atl., 1/17/99
- 255 Wade Wilson @ S.F., 1/1/89
- 253 Tommy Kramer vs. Atl., 1/9/83
- 53 Wade Wilson vs. LA Rams, 12/26/88
- 252 Tommy Kramer @ Was., 1/15/83

# 100 YARDS RECEIVING

- 227 Anthony Carter @ S.F., 1/9/88
- 188 Randy Moss @ Stl., 1/16/00
- 159 Amp Lee vs. Chi., 1/1/95
- 149 Steve Jordan @ S.F., 1/6/90141 Sidney Rice vs. Dal., 1/17/10
- 137 Stefon Diggs vs. N.O., 1/14/18
- 129 Adam Thielen @ N.O., 1/5/20
- 127 Randy Moss vs. Dal., 1/9/00
- 121 Randy Moss vs. N.O., 1/6/01 120 Gene Washington vs. Cle., 1/4/70
- 120 Cris Carter, vs. N.O., 1/6/01
- 119 Marcus Robinson @ Phi., 1/19/05
- 114 Jake Reed @ S.F., 1/3/98
- 111 John Henderson vs. K.C., 1/11/70
- 111 Cris Carter @ Stl., 1/16/00`
- 102 Anthony Carter vs. LA Rams, 12/26/88
   102 Bernard Berrian @ N.O., 1/24/10

**BOLD - Active in 2021 for Vikings** 

# INDIVIDUAL PLAYOFF RECORDS

#### COACHES

## Playoff Seasons

- 12 Bud Grant, 1968-71, 73-78, 80, 82
- 8 Dennis Green, 1992-94,96-00
- 3 Mike Zimmer, 2015, '17, '19
  - 3 Jerry Burns, 1987-89
  - 2 Brad Childress, 2008-09

## Consecutive Playoff Seasons

- 6 Bud Grant, 1973-78
- 5 Dennis Green, 1996-00
- 4 Bud Grant, 1968-71 3 Dennis Green, 1992-94
- 3 Jerry Burns, 1987-89
- 2 Brad Childress, 2008-09

#### Playoff Wins

- 10 Bud Grant (10-12)
- 4 Dennis Green (4-8)
- 3 Jerry Burns (3-3) 2 Mike 7immer (2-3)

# **SERVICE**

#### Most Seasons

- 11 Ron Yary, 1968-71, 1973-78, 80 10 Carl Eller, 1968-71, 1973-78
- 10 Wally Hilgenberg, 1968-71, 1973-78
- 10 Paul Krause, 1968-71, 1973-78
- 10 Jim Marshall, 1968-71, 1973-78

#### 10 Mick Tingelhoff, 1968-71, 1973-78

#### Most Games Played

- 20 Ron Yary, 1968-81
- 19 Carl Eller, 1964-78
- 19 Wally Hilgenberg, 1968-79
- 19 Paul Krause, 1968-79
- 19 Jim Marshall, 1968-79 19 Mick Tingelhoff, 1968-78

#### Most Consecutive Games Played

- 20 Ron Yarv, 1968-80
- 19 Wally Hilgenherg, 1968-78
- 19 Jim Marshall, 1968-78
- 19 Mick Tingelhoff, 1968-78
- 18 Carl Eller, 1968-78

## 18 Paul Krause, 1968-78

# Most Games Started

- 19 Jim Marshall, 1968-79 19 Mick Tingelhoff, 1968-78
- 19 Carl Eller, 1968-78
- 19 Paul Krause, 1968-79

### **Most Consecutive Games Started**

- 19 Carl Eller, 1968-78
- 19 Jim Marshall, 1968-79
- 19 Mick Tingelhoff, 1968-78
- 19 Paul Krause, 1968-79

# SCORING

### Total Points

- 18 Adrian Peterson @ N.O., 1/24/10
- 18 Sidney Rice vs. Dal., 1/17/10
- 18 Leroy Hoard vs. Ari., 1/10/99 18 Chuck Nelson @ S.F., 1/9/88
- Touchdowns

## 3 Adrian Peterson @ N.O., 1/24/10 (3 rush)

- 3 Sidney Rice vs. Dal., 1/17/10 (3 pass)
- 3 Leroy Hoard vs. Ari., 1/10/99 (2 rush, 1 pass)

## **Return Touchdowns**

- 1 Paul Krause vs. S.F., 12/27/70 (22t FR)
- 1 Bobby Bryant vs. Dall., 12/30/73 (63t INT) 1 Nate Wright vs. St. L., 12/21/74 (20t FR)
- 1 Terry Brown vs. Pitt., 1/12/75 (0t BP)
- 1 Bobby Bryant vs. LA R, 12/26/76 (90t BFG)
- 1 Anthony Carter vs. N.O., 1/3/88 (84t PR) 1 Reggie Rutland vs. S.F., 1/9/88 (45t INT)

# Safeties

- 1 Carl Eller vs. LA Rams, 12/27/69 1 Alan Page vs. Dall., 12/25/71
- 1 Team vs. Phil., 1/3/81

# Field Goals Made

- 5 Chuck Nelson @ S.F., 1/9/88 3 Rick Danmeier vs. Atl., 1/9/83
- 3 Chuck Nelson @ N.O., 1/3/88
- 3 Eddie Murray @ NYG, 12/27/97
- 3 Blair Walsh vs. Sea., 1/10/16

#### **Longest Field Goal** 53 Kai Forbath vs. N.O., 1/14/18

- 52 Fuad Reveiz @ NYG, 1/9/94
- 49 Kai Forbath vs. N.O., 1/14/18

## **Field Goals Attempted**

5 Chuck Nelson @ S.F., 1/9/88 (5 FG)

#### Extra Points Attempted-Made

- 5-5 Fred Cox vs. Wash., 12/18/76 5-5 Chuck Nelson @ N.O., 1/3/88
- 5-5 Gary Anderson vs. Ari., 1/10/99

#### RUSHING

- 140 Robert Smith vs. Dal., 1/9/00
- 124 Robert Smith vs. Ari., 1/10/99 122 Adrian Peterson @ N.O., 1/24/10

#### **Rushing Attempts** 31 Chuck Foreman @ LA Rams, 12/26/77

- 28 Robert Smith vs. Dall., 1/9/00
  - 28 Dalvin Cook @ N.O., 1/5/20

# **Touchdowns Rushing**

- 3 Adrian Peterson @ N.O., 1/24/10
- 2 Dave Oshorn vs. I. A. Rams. 12/27/69
- 2 Chuck Foreman vs Was 12/18/76
- 2 Alfred Anderson vs. I. A Rams, 12/26/88
- 2 Lerny Hoard vs Ari 1/10/99
- 2 Adrian Peterson vs. Phi., 1/4/09
- 2 Dalvin Cook @ N.O., 1/5/20 Rushing Average (Min. 10 Attempts)

# 7.9 Chuck Foreman vs. LA Rams,

- 12/26/76 (15-118) 6.5 Robert Smith vs. Ari., 1/10/99 (19-124)
- 6.0 Dave Osborn vs. Cle., 1/4/70 (18-108)

### Longest Run

- 62 Chuck Foreman vs. LA Rams, 12/26/76
- 46 Oscar Reed vs. Was., 12/22/73
- 41 Brent McClanahan vs. Was., 12/18/76 40t Adrian Peterson vs. Phi., 1/4/09 (td)
- 30t Chuck Foreman vs. Was., 12/18/76 (td)
- 30 Daunte Culpepper vs. N.O.: 1/6/01

#### **PASSING**

#### Passing Yards

- 424 Jeff George @ Stl., 1/16/00
- 331 Randall Cunningham @ S.F., 1/3/98
- 318 Case Keenum vs. N.O., 1/14/18
- 316 Daunte Culpepper @ Phi., 1/16/05
- 310 Brett Favre @ N.O., 1/24/10 302 Daunte Culpepper vs. N.O., 1/6/01

## **Pass Attempts**

- 52 Warren Moon vs. Chi., 1/1/95 48 Randall Cunningham vs. Atl., 1/17/99
- **Pass Completions**

- 29 Warren Moon vs. Chi., 1/1/95 29 Randall Cunningham vs. Atl., 1/17/99
- 29 Jeff George @ Stl., 1/16/00
- Touchdown Passes
  - 4 Jeff George @ Stl., 1/16/00 4 Daunte Culpepper @ G.B., 1/9/05
  - 4 Brett Favre vs. Dal., 1/17/10
  - 3 Fran Tarkenton vs. Was., 12/18/76
  - 3 Randall Cunningham @ S.F., 1/3/98
  - 3 Randall Cunningham vs. Ari., 1/10/99
  - 3 Jeff George vs. Dal., 1/9/00
  - 3 Daunte Culpepper vs. N.O., 1/6/01
- Lowest Interception Percentage (attempts)
  - 0.0 Randall Cunningham vs. Atl., 1/17/99 (48)
  - 0.0 Tommy Kramer @ Wash., 1/15/83 (39)
- 0.0 Kirk Cousins @ N.O., 1/5/20 (31)

## Passes Had Intercepted

#### 5 Tommy Kramer @ Phi., 1/3/81 **Completion Percentage**

# (Min. 20 attempts)

72.4 Kirk Cousins @ S.F., 1/11/20 (21-29) 70.8 Teddy Bridgewater vs. Sea., 1/10/16 (17-24) 65.5 Daunte Culpepper @ C.B., 1/9/05 (19-29)

# Passer Rating

- (Min. 20 attempts)
  - 137.1 Daunte Culpepper @ G.B., 1/9/05 134.4 Brett Favre vs. Dall., 1/17/10
- 120.6 Wade Wilson @ N.O., 1/3/88 120.6 Daunte Culpepper vs. N.O., 1/6/01

### Longest Completion

- 75 Joe Kapp to Gene Washington vs. Cle., 1/4/70, (td)
- 68 Daunte Culpepper to Randy Moss vs. N.O., 1/6/01 (td) 68 Daunte Culpepper to Moe Williams,

#### @ G.B., 1/9/05 (td) 66 Randall Cunningham to Cris Carter @ S.F., 1/3/98

#### **Most Times Sacked** 8 Wade Wilson @ Was., 1/17/88

## **PASS RECEIVING**

#### Recentions

- 11 Amp Lee vs. Chi., 1/1/95
- 11 Jerick McKinnon @ Phil., 1/21/18 10 Anthony Carter @ S.F., 1/9/88
- 9 Steve Jordan @ S.F., 1/6/90
- 9 Randy Moss @ St. L., 1/16/00
- 9 Bernard Berrian @ N.O., 1/24/10

#### **Receiving Yards**

- 227 Anthony Carter @ S.F., 1/9/88
- 188 Randy Moss @ Stl., 1/16/00
- 159 Amp Lee vs. Chi., 1/1/95
- 149 Steve Jordan @ S.F., 1/6/90

#### 141 Sidney Rice vs. Dall., 1/17/10 Touchdowns Receiving

- 3 Sidney Rice vs. Dal., 1/17/10
- John Gilliam vs. Was., 12/22/73
   John Gilliam vs. Stl.., 12/21/74
- 2 Sammy White vs. Was., 12/18/76 2 Cris Carter @ S.F., 1/3/98
- 2 Randy Moss @ Stl., 1/16/00
- 2 Randy Moss vs. N.O., 1/6/01 2 Randy Moss @ G.B., 1/9/05

# RUSHING-RECEIVING

- 257 Anthony Carter @ S.F.,
  - 1/9/88, (ru-30, re-227)
- 199 Chuck Foreman @ LA Rams,
- 12/26/77, (ru-118, re-81) 198 Robert Smith vs. Dal. 1/9/00, (ru-140, re-58)

# **COMBINED YARDAGE**

#### Vards

- 278 Δnthony Carter @ S F 1/9/88
- (ru-30 re-227 rt-21) 222 Anthony Carter @ N.O., 1/3/88

#### (ru-0, re-79, rt-143) **PUNTING**

- 10 Bucky Scribner @ Was., 1/17/88
- Punt Average (Min. 4 punts)
- 50.8 Mitch Berger vs. Atl., 1/17/99 (4-203)
- 49.7 Britton Colquitt @ N.O., 1/5/20 (6-298) Long Punt

# 63 Mitch Berger vs. Atl., 1/17/99

# 61 3 times, last Britton Colquitt @ S.F., 1/11/20

# **PUNT RETURNS**

- **Punt Returns**
- 6 Anthony Carter @ N.O., 1/3/88

### 5 Rufus Bess vs. Atl., 1/9/83

Punt Return Vardage



Gene Washington's 75-yard TD catch from Joe Kapp to help the Vikings win the 1969 NFL title still stands as the longest in team history.

#### Longest Punt Return

84 Anthony Carter @ N.O., 1/3/88 (td)

26 Anthony Carter @ Was., 1/17/88

Punt Return Average (3 returns) 23.8 Anthony Carter @ N.O., 1/3/88, (6-143) 14.3 Anthony Carter @ Wash., 1/17/88, (4-57)

## Fair Catches

5 Bobby Bryant vs. S.F., 12/27/70

#### 5 Marcus Sherels @ G.B., 1/5/13

#### KICKOFF RETURNS

#### **Kickoff Returns**

7 Robert Tate @ StL., 1/16/00

#### Kickoff Return Yardage

151 Robert Tate @ StL., 1/16/00

#### 148 Ameer Abduallah @ S.F., 1/11/20 Longest Kickoff Return

61 Clinton Jones vs. Dal., 12/25/71

58 Robert Smith vs. Chi., 1/1/95

Kickoff Return Average (3 returns) 29.6 Ameer Abdullah @ S.F., 1/11/20, (5-148)

3 Matt Blair, 1974-82 2 Carl Eller, 1968-78

**BLOCKED KICKS** 

1 Carl Eller vs. S.F., 12/27/70 (FG)

# 1 Matt Blair vs. Pitt., (SB IX) 1/12/75 (Punt)

1 Nate Allen vs. LA Rams, 12/26/76 (FG)

1 Matt Blair vs. LA Rams, 12/26/76 (Punt)

1 Fred McNeill vs. Oak., (SB XI) 1/9/77 (Punt)

1 Carl Eller @ Dallas, 1/1/78 (PAT) 1 Scott Studwell @ LA Rams, 12/31/78 (Punt)

1 Matt Blair @ Phil., 1/3/81 (FG)

#### INTERCEPTIONS

### Interceptions

2 Bobby Bryant @ Dal., 12/30/73

Bobby Bryant vs. LA Rams, 12/26/76

2 John Turner vs. Atl., 1/9/83

2 Joey Browner vs. LA Rams, 12/26/88 2 Robert Griffith vs. Ari., 1/10/99

# Interception Return Yardage

63 Bobby Bryant @ Dal., 12/30/73

46 Robert Griffith vs. Ariz., 1/10/99

### Longest Interception Return

63t Bobby Bryant @ Dal., 12/30/73

45t Reggie Rutland @ S.F., 1/9/88

31 Robert Griffith vs. Ariz., 1/10/99 30 Steve Freeman @ N.O., 1/3/88

30 Anthony Harris @ N.O., 1/5/20



Anthony Carter had a remarkable series of games in the 1987 playoffs, including an 84-vard PR TD at New Orleans in the Wild Card game.

### **PASSES DEFENSED**

12 Bobby Bryant 11 Carl Lee

8 Paul Krause

#### Season

6 Jackie Wallace, 1974 6 Corey Fuller, 1998

6 Bobby Bryant, 1976

#### Game

5 Carl Lee vs. LA Rams, 12/26/88

4 Corey Fuller vs. Atl., 1/1/99 4 Jackie Wallace vs. Pitt. (SB IX), 1/12/75

# **FUMBLE RECOVERIES**

2 Paul Krause vs. S.F., 12/27/70

2 Gary Larsen @ Dall., 12/20/73

#### 2 Matt Blair vs. LA Rams, 12/26/76

Longest Fumble Return (All TDs)

22 Paul Krause vs. S.F., 12/27/70 20 Nate Wright vs. Stl., 12/21/74

### **SPECIAL TEAMS TACKLES**

### Career (solos and assists)

10 Harold Morrow

9 Mne Williams

9 Ray Berry Season (solos and assists)

8 Lemanski Hall, 2000

6 Ray Berry, 1987

### Game (solos and assists)

5 Lemanski Hall vs. N.O., 1/6/01 4 Nate Allen vs. Wash., 12/18/76

3 Jim Nelson vs. N.O., 1/6/01 3 Lemanski Hall @ NYG, 1/14/01

## **TACKLES**

#### Career Total (solos and assists)

129 Jeff Siemon

123 Wally Hilgenberg

112 Alan Page Season Total (solos and assists)

34 Jeff Siemon, 1974

32 Joey Browner, 1987

28 Roy Winston, 1969 28 Jeff Siemon, 1976

Game Total (solos and assists)

17 Jeff Siemon vs. Oak., 1/9/77

16 Wally Hilgenberg vs. Dal., 12/28/75 16 Jeff Siemon @ Phi., 1/3/81

# **SACKS**

10.5 Carl Eller (1964-78)

8.5 Alan Page (1967-78) 7.5 Jim Marshall (1961-79)

4.5 Everson Griffen (2010-19)

### Season

4.0 Ray Edwards, 2009 3.0 Bob Lurtsema, 1974

3.0 Carl Eller, 1975

3.0 Chris Doleman, 1987

### Game

3.0 Carl Eller vs. Dal., 12/28/75 3.0 Ray Edwards vs. Dal., 1/17/10

2.0 Carl Eller vs. LA Rams, 12/27/69 2.0 Alan Page vs. Dal., 12/25/71

2.0 Carl Eller vs. LA Rams, 12/26/76

2.0 Jim Marshall @ Dal., 1/1/78

2.0 Chris Doleman @ S.F., 1/9/88 2.0 Jason Fisk vs. Atl., 1/17/99

2.0 Jared Allen vs. Phi., 1/4/09

# TEAM PLAYOFF RECORDS

### **SCORING**

# **Most Points**

44 @ N.O., 1/3/88, 44-10 W

### Fewest Points

0 @ NYG, 1/14/01, 0-41 L

### Opponent/Most Points

49 @ Stl., 1/16/00, 37-49 L

### Opponent/Fewest Points

3 Dal., 1/27/10, 34-3 W

# Most Decisive Win

34 @ N.O., 1/3/88, 44-10

# Most Decisive Loss

#### 41 @ NYG, 1/14/01, 0-41 Most Points Combined

86 @ Stl., 1/16/00, 37-49 L


# 62 vs. Ari., 1/10/99, 41-21 W

Most Points Overcome To Win Game

# 16 @ NYG, 12/27/97, 23-22 W

10 vs. LA Rams, 12/27/69, 23-20 W

8 vs. Atl., 1/9/83, 30-24 W



The Vikings held Dallas to 3 points in the 2009 NFC Divisional Round, the last playoff game at the Metrodome.

#### FIRST DOWNS

Most First Downs 31 @ N.O., 1/24/10

#### 28 @ N.O., 1/3/88

Fewest First Downs

7 @ S.F., 1/11/20

# 9 vs. Pit., 1/12/75 9 @ NYG, 1/14/01

Most First Downs, Opponent

# 31 @ S.F., 1/3/98

31 @ NYG, 1/14/01

#### Fewest First Downs, Opponent

9 @ Dal., 12/30/73 9 @ N.O., 1/3/88

9 @ NYG, 1/14/01

## Most First Downs, Rushing

14 @ Dal., 12/30/73 14 @ N.O., 1/3/88

Most First Downs, Rushing, Opponent

# 16 @ Dal., 12/28/96

Most First Downs, Passing

20 @ Stl., 1/16/00 19 vs. Atl., 1/17/99

## Most First Downs, Passing, Opponent

19 @ NYG, 1/14/01 Most First Downs, Penalty

5 vs. N.O., 1/14/18

4 vs. Atl., 1/9/83 4 @ N.O., 1/24/10

4 vs. Sea., 1/10/16

# Most First Downs, Penalty, Opponent

5 @ S.F., 1/3/98

#### 5 vs. Ari., 1/10/99 Fewest First Downs, Rushing

0 @ S.F., 1/11/20 2 vs. K.C., 1/11/70

2 vs. Oak., 1/9/77 2 @ LA Rams, 12/31/78

2 @ S.F., 1/3/98

2 @ NYG, 1/14/01

# Fewest First Downs, Rushing, Opponent

0 @ N.O., 1/3/88

#### Fewest First Downs, Passing

#### 4 vs. Pit., 1/12/75

4 @ LA Rams, 12/26/77 4 vs. Was., 1/2/93

#### Fewest First Downs, Passing, Opponent

4 vs. Mia., 1/13/74

4 @ Was., 1/17/88

#### **TOTAL YARDS**

#### Most Net Vards Gained

476 @ Stl., 1/16/00

475 @ N.O., 1/24/10

429 vs. N.O., 1/6/01

**Fewest Net Yards Gained** 

114 @ NYG, 1/14/01 123 vs. Pit., 1/12/75

Most Net Yards Gained, Opponent

518 @ NYG, 1/14/01

Fewest Net Yards Gained, Opponent 149 @ N.O., 1/3/88

### RUSHING

#### Most Yards Rushing

222 vs. Cle., 1/4/70 210 @ N.O., 1/3/88

# **Fewest Yards Rushing**

21 vs. Pit., 1/12/75

21 @ S.F., 1/11/20

Most Yards Rushing, Opponent

#### 255 @ Dal., 12/28/90 Fewest Yards Rushing, Opponent

31 @ Stl., 1/16/00

50 @ Bal., 12/22/68

#### PASSING

## Most Net Yards Passing

389 @ Stl., 1/16/00 340 vs. Chi., 1/1/95

**Fewest Net Yards Passing** 

45 @ LA Rams, 12/26/77

Most Net Yards Passing, Opponent 380 @ NYG, 1/14/01

#### Fewest Net Yards Passing, Opponent

63 @ Dal., 12/30/73

#### 63 vs. Mia., 1/13/74 Most Pass Attempts

61 vs. Chi., 1/1/95

50 @ Stl., 1/16/00

Fewest Pass Attempts

10 @ LA Rams, 12/26/77

13 vs. Cle., 1/4/70

Most Pass Attempts, Opponent 48 vs. N.O., 1/6/01

45 vs. LA Rams, 12/26/88

Fewest Pass Attempts, Opponent

#### 7 vs. Mia., 1/13/74

**Most Pass Completions** 33 vs. Chi., 1/1/95

29 vs. Atl., 1/17/99

29 @ Stl., 1/16/00

## **Fewest Pass Completions**

5 @ LA Rams, 12/26/77

### 6 vs. Was., 1/2/93

Most Completions, Opponent 30 vs. N.O., 1/6/01

29 @ NYG, 1/14/01

Fewest Completions, Opponent

6 vs. Mia., 1/13/74 Most QB Sacks

6 vs. Dal., 1/17/10

Most QB Sacks, Opponent 8 @ Was., 1/17/88

### INTERCEPTIONS

### Most Passes Intercepted

4 @ Dal., 12/30/73

4 @ N.O., 1/3/88 4 @ G.B., 1/9/05

Most Passes Intercepted, Opponent

5 @ Phi., 1/3/81

### **PENALTIES**

# **Most Penalties**

11 vs. Chi., 1/1/95

est Penalties

1 vs. S.F., 12/27/70 1 @ S.F., 1/11/20

Most Penalties, Opponent

13 vs. Ari., 1/10/99

Fewest Penalties, Opponent 0 vs. Was., 12/22/73

Most Yards Penalized 108 @ Phi., 1/16/05

**Fewest Yards Penalized** 

5 vs. S.F., 12/27/70

Most Yards Penalized, Opponent 107 vs. Pit., 1/12/75

# **PUNTING**

#### Most Punts

10 @ Was., 1/17/88

**Fewest Punts** 

1 vs. Ari., 1/10/99

Most Punts, Opponent

8 vs. S.F., 12/27/70

8 @ Dal., 1/1/78

8 @ Was., 1/17/88 8 @ G.B., 1/5/13

Fewest Punts, Opponent

1 @ Dal., 12/28/96

1 @ NYG, 1/14/01

Highest Average (4 Punts)

50.8 vs. Atl., 1/17/99 Highest Average (4 Punts), Opponent

51.3 @ N.O., 1/24/10

# **PUNT RETURNS**

Most Punt Returns

6 @ N.O., 1/3/88

Most Punt Return Yards 143 @ N.O., 1/3/88

Most Punt Returns, Opponent

7 vs. LA Rams, 12/26/76 Most Punt Return Yards, Opponent 109 vs. Phi. 1/4/09

# KICKOFF RETURNS

## Most Kickoff Returns

8 @ Dal., 12/28/96

8 @ Stl., 1/16/00 8 @ NYG, 1/14/01

Most Kickoff Return Yards

174 @ Stl., 1/16/00

Most Kickoff Returns, Opponent 8 @ Was., 1/9/88

Most Kickoff Return Yards, Opponent

# 183 @ N.O., 1/24/10

# **FUMBLES**

Most Fumbles 6 @ N.O., 1/24/10

Most Fumbles Lost

4 @ Dal., 12/28/96

Most Fumbles, Opponent 5 vs. S.F., 12/27/70 Most Fumbles Lost, Opponent

3 vs. S.F., 12/27/70 3 vs. LA Rams, 12/29/74

#### **PLAYOFF RESULTS** 1968 (8-6 regular season, NFL Central Champions) 1989 (10-6 regular season, NFC Central Champions) Western Conference Championship NFC Divisional Playoffs at Baltimore (60,238) .....12/22/68.....14-24 L at San Francisco (64,585) ...... 1/6/90...... 13-41 L 1969 (12-2 regular season, NFL Central Champions) 1992 (11-5 regular season, NFC Central Champions) Western Conference Championship NFC First-Round Playoffs vs. L.A. Rams (47,900) ......12/27/69......23-20 W NFL Championship vs. Cleveland (47,900) ......1/4/70......27-7 W 1993 (9-7 regular season, NFC Central runner-up) Super Bowl IV (New Orleans, LA) NFC First-Round Playoffs vs. Kansas City (80,562) ......7-23 L at N.Y. Giants (75,089) ......1/9/94......10-17 L 1970 (12-2 regular season, NFC Central Champions) 1994 (10-6 regular season, NFC Central Champions) NFC Divisional Playoffs NFC First-Round Playoffs vs. San Francisco (46,050) ......12/27/70......14-17 L 1971 (11-3 regular season, NFC Central Champions) 1996 (9-7 regular season, NFC Central runner-up) NFC Divisional Playoffs NFC First-Round Playoffs vs. Dallas (49,100) ......12/25/71.....12-20 L at Dallas (64,682) .......12/28/96.......15-40 L 1973 (12-2 regular season, NFC Central Champions) 1997 (9-7 regular season, NFC Central 4th place) NFC First-Round Playoffs NFC Divisional Playoffs vs. Washington (46,409) ......12/22/73......27-20 W at N.Y. Giants (77,710) ......12/27/97......23-22 W NFC Championship Game NFC Divisional Playoffs at Dallas (60,272) ......12/30/73......27-10 W at San Francisco (65,018) ......1/3/98......22-38 L Super Bowl VIII (Houston, TX) 1998 (15-1 regular season, NFC Central Champions) NFC Divisional Playoffs 1974 (10-4 regular season, NFC Central Champions) vs. Arizona (63, 760) ......1/10/99......41-21 W NFC Divisional Playoffs NFC Championship vs. St. Louis (44,626) ......12/21/74......30-14 W NFC Championship Game vs. L.A. Rams (47,404) ......12/29/74......14-10 W Super Bowl IX (New Orleans, LA) 1999 (10-6 regular season, NFC Central runner-up) NFC First-Round Playoffs vs. Pittsburgh (80,997) ......1/12/75......6-16 L NFC Divisional Playoffs 1975 (12-2 regular season, NFC Central Champions) at St. Louis (66,194) .......1/16/00......37-49 L NFC Divisional Playoffs 2000 (11-5 regular season, NFC Central Champions) NFC Divisional Playoffs 1976 (11-2-1 regular season, NFC Central Champions) vs. New Orleans (63,881) ......1/6/01.....34-16 W NFC Divisional Playoffs NFC Championship NFC Championship Game vs. L.A. Rams (47,191) ......12/26/76......24-13 W 2004 (8-8 regular season, NFC North runner-up) Super Bowl XI(Pasadena, CA) NFC First-Round Playoffs vs. Oakland (103,438) ......1/9/77.....14-32 L at Green Bay (71,075) ...... 1/9/05...... 31-17 W NFC Divisional Playoffs 1977 (9-5 regular season, NFC Central Champions) at Philadelphia (67,222)......1/16/05.....14-27 L NFC Divisional Playoffs 2008 (10-6 regular season, NFC North Champions) NFC First-Round Playoffs NFC Championship Game at Dallas (61,968) ...... 1/1/78..... 6-23 L vs. Philadelphia (61,746)......1/4/09.....14-26 L 1978 (8-7-1 regular season, NFC Central Champions) 2009 (12-4 regular season, NFC North Champions) NFC Divisional Playoffs NFC Divisional Playoffs at L.A. Rams (69,631) ......12/31/78......10-34 L vs. Dallas (63,547).......1/17/10......34-3 W NFC Championship at New Orleans (71,276) ......1/24/10.....28-31 L (OT) 1980 (9-7 regular season, NFC Central Champions) NFC Divisional Playoffs at Philadelphia (68,434) .......1/3/81......16-31 L 2012 (10-6 regular season, NFC North runner-up) NFC First-Round Playoffs 1982 (5-4 regular season, strike-shortened season) NFC First-Round Playoffs..... 2015 (11-5 regular season, NFC North Champions) NFC Second-Round Playoffs NFC First-Round Playoffs at Washington (54, 593) .......1/15/83......7-21 L vs. Seattle (52,090) ...... 9-10 L 1987 (8-7 regular season, NFC Central runner-up) 2017 (13-3 regular season, NFC North Champions) NFC First-Round Playoffs NEC Divisional Playoffs at New Orleans (68,127) .......1/3/88......44-10 W vs. New Orleans (66,612)......1/14/18.....29-24 W

NFC Championship

NFC First-Round Playoffs

NFC Divisional Playoffs

at New Orleans (73,308) ......1/5/20.....26-20 W (OT)

at San Francisco ......1/11/20......10-27 L

2019 (10-6 regular season, NFC North runner-up)

vs. L.A. Rams (57,666) ......12/26/88......28-17 W

1988 (11-5 regular season, NFC Central runner-up)

NFC Divisional Playoffs

NFC Championship Game

NFC First-Round Playoffs

NFC Divisional Playoffs

# THE LAST TIME - PLAYOFFS

430 yards, sv New Orleans, 174/18         400 Yards Total Offense         456 yards, at N.X. Glants, 174/18           Ras never happened         500 Yards Total Offense         S18 yards, at N.X. Glants, 174/18           Case Keenum, 318, yards, sv. New Orleans, 174/18         300 Yards Passing in A Came By A Player         Nick Foles, 352 yards, at Philadelpinia, 172/18           Piff George, 424 yards, at New Orleans, 174/10         470 Passes in A Came By A Player         Kerry Collins (S), at N.X. Glants, 174/10           Adrian Peterson, 122 yards, at New Orleans, 1724/10         100 Yards Rushing in A Came By A Player         Tevin Coleman, 105 yards, at San Francisco, 171/12           Nac never happened         200 Yards Rushing in A Came By A Player         Rice Hilliard, 155 yards, at N.X. Glants, 174/10           Admin Pielen, 123 yards, at New Orleans, 1724/10         310 Yards Receiving in A Came By A Player         Has never happened           Admin Pielen, 123 yards, at S.R. 179/18         310 Yards Receiving in A Came By A Player         Has never happened           Admin Pielen, 123 yards, at S.R. 179/18         310 Sandaling in A Came By A Player         Has never happened           Admin Pielen, 123 yards, at S.R. 179/18         310 Sandaling in A Came By A Player         Nick Foles, at Philadelphia, 172/18 (3 passing)           Admin Pielen, 124 yards, at S.R. 189/18         310 Sandalin A Came By A Player         Nick Foles, at Philadelphia, 172/18 (3 passing)           Has never happened	BY THE VIKINGS	CATEGORY	BY AN OPPONENT
Case Keenum, 318 yards, vs. New Orleans, 1/14/18 300 Yards Passing in A Game By A Player Nick Foles, 352 yards, at Philadelphia, 1/21/18 Jeff George, 424 yards, at St. Louis, 1/16/00 400 Yards Passing in A Game By A Player Kerry Collins (5), at N.Y. Cliants, 1/14/01 Adrian Peterson, 122 yards, at New Orleans, 1/24/10 100 Yards Rushing in A Game By A Player Tevin Coleman, 105 yards, at San Francisco, 1/11/20 Has never happened 200 Yards Rushing in A Game By A Player He Hilland, 155 yards, at San Francisco, 1/11/20 Has never happened 200 Yards Rushing in A Game By A Player He Hilland, 155 yards, at N.Y. Cliants, 1/14/01 Anthony Carter, 227 yards, at New Orleans, 1/5/20 100 Yards Receiving in A Game By A Player Has never happened Admin Peterson, at New Orleans, 1/24/10 3 Tos Rushing in A Game By A Player Has never happened Adrian Peterson, at New Orleans, 1/24/10 3 Tos Rushing in A Game By A Player Has never happened Adrian Peterson, at New Orleans, 1/24/10 3 Tos Rushing in A Game By A Player Has never happened Adrian Peterson, at New Orleans, 1/24/10 G rushing) 3 TO In A Game By A Player Nick Foles, at Philadelphia, 1/21/18 (3 passing) Has never happened 4 To In A Game By A Player Nick Foles, at Philadelphia, 1/21/18 (3 passing) Has never happened Arthony Carter, 84 yards, at New Orleans, 1/24/10 G rushing) Nick Foles, at New Orleans, 1/24/10 G rushing Nick Foles, at New Orleans, 1/24/10 G rushing Nick Foles, at New Orleans, 1/24/10 G rushing Nick Foles, at Philadelphia, 1/21/18 (3 passing) Has never happened Arthony Carter, 84 yards, at New Orleans, 1/24/10 G rushing Nick Foles, at Philadelphia, 1/21/18 (3 passing) Has never happened Nick Foles, at San Francisco, 1/16/10 Golden Richards, 63 yards, at San Francisco, 1/16/10 Form Nick Foles, ick Foles, at San Francisco, 1/16/10 Form Nick Foles Nick Fole	403 yards, vs New Orleans, 1/14/18	400 Yards Total Offense	456 yards, at Philadelphia, 1/21/18
Brett Favre, v. 8 Dallas, 1/15/10   A TD Passes In A Game By A Player   Kerry Collins (S), at N.Y. Glants, 1/14/01   Adrian Peterson, 122 yards, at New Orleans, 1/24/10   100 Yards Rushing In A Game By A Player   Tevin Coleman, 105 yards, at San Francisco, 1/11/20   Has never happened   200 Yards Rushing In A Game By A Player   Tevin Coleman, 105 yards, at San Francisco, 1/11/20   Has never happened   200 Yards Rushing In A Game By A Player   Rice Hilliard, 155 yards, at N.Y. Glants, 1/14/01   Anthony Carter, 227 yards, at New Orleans, 1/5/10   3 TDs Rushing In A Game By A Player   Has never happened   Has never happened   Has never happened   Adrian Peterson, at New Orleans, 1/24/10   3 TDs Rushing In A Game By A Player   Has never happened   Has never	Has never happened	500 Yards Total Offense	518 yards, at N.Y. Giants, 1/14/01
Brett Favre, vs Dallas, 1/17/10 4 TD Passes in A Game By A Player Adrian Peterson, 122 yards, at New Orleans, 1/24/10 100 Yards Rushing in A Game By A Player Adam Thielen, 129 yards, at New Orleans, 1/24/10 100 Yards Rushing in A Game By A Player Adam Thielen, 129 yards, at Sen, 1/18/20 100 Yards Rushing in A Game By A Player Adam Thielen, 129 yards, at S.F., 1/9/88 200 Yards Receiving in A Game By A Player Adam Thielen, 129 yards, at S.F., 1/9/88 200 Yards Receiving in A Game By A Player Adrian Peterson, at New Orleans, 1/24/10 3 TDs Rushing in A Game By A Player Adrian Peterson, at New Orleans, 1/24/10 3 TDs Rushing in A Game By A Player Adrian Peterson, at New Orleans, 1/24/10 3 TD Catches in A Game By A Player Adrian Peterson, at New Orleans, 1/24/10 3 TD Catches in A Game By A Player Adrian Peterson, at New Orleans, 1/24/10 (3 rushing) 3 TD in A Game By A Player Adrian Peterson, at New Orleans, 1/24/10 (3 rushing) 3 TD in A Game By A Player Adrian Peterson, at New Orleans, 1/24/10 (3 rushing) 3 TD in A Game By A Player Adrian Peterson, at New Orleans, 1/24/10 (3 rushing) 3 TD in A Game By A Player Adrian Peterson, at New Orleans, 1/24/10 (3 rushing) 3 TD in A Game By A Player Adrian Peterson, at New Orleans, 1/24/10 (3 rushing) 3 TD in A Game By A Player Adrian Peterson, at New Orleans, 1/24/10 (3 rushing) 4 TD in A Game By A Player Adam Peterson, at New Orleans, 1/24/10 (3 rushing) 4 TD in A Game By A Player Adam Peterson, at New Orleans, 1/24/10 (3 rushing) 4 TD in A Game By A Player Adam Peterson, at New Orleans, 1/24/10 (3 rushing) 4 TD in A Game By A Player Adam Peterson, at New Orleans, 1/24/10 (3 rushing) 4 TD in A Game By A Player Anthony Carter, 84 yards, at New Orleans, 1/2/8/8  Punt Returned For A TD Arching Arch	Case Keenum, 318 yards, vs. New Orleans, 1/14/18	300 Yards Passing In A Game By A Player	Nick Foles, 352 yards, at Philadelphia, 1/21/18
Adrian Peterson, 122 yards, at New Orleans, 1/24/10  Nas never happened  200 Yards Rushing in A Game By A Player  Adam Thielen, 129 yards, at Sen Francisco, 1/14/01  Anthony Carter, 227 yards, at S.F., 1/9/88  200 Yards Rusching in A Game By A Player  Anthony Carter, 227 yards, at S.F., 1/9/88  200 Yards Rusching in A Game By A Player  Anthony Carter, 227 yards, at S.F., 1/9/88  200 Yards Rusching in A Game By A Player  Adrian Peterson, at New Orleans, 1/24/10  3 TD SRushing in A Game By A Player  Has never happened  Adrian Peterson, at New Orleans, 1/24/10  3 TD In A Game By A Player  Adrian Peterson, at New Orleans, 1/24/10 (3 rushing)  3 TD In A Game By A Player  Nick Foles, at Philadelphia, 1/21/18 (3 passing)  Has never happened  4 TD In A Game By A Player  Has never happened  Anthony Carter, 84 yards, at New Orleans, 1/3/88  Punt Returned For A TD  Colden Richards, 63 yards, at Dallas, 1/17/8  Bas never happened  Kickoff Returned For A TD  Tony Horne, 95 yards, at St. Louis, 1/2/18  Nate Wright, 20 yards, vs. S San Francisco, 1/9/88  INT Returned For A TD  Punt Blocked For To  Specific Studdell, at L.A. Rams, 1/2/31/78  Punt Blocked For TD  Dug Rogers recovered blocked kick vs. Pittsburgh 1/17/27/5 (Blocked by Matt Blain)  Has never happened  Ron Jawasski tzckled in end zone  by Dug Martin and Matt Blair, at Philadelphia, 1/3/81  Biblocked For Safety  Biblocked For TD  Carl Eller, at Dallas, 1/1/89  PAT Missed († pt.)  Mike Cofer, at San Francisco, 1/1/89  PAT Blocked  Biblocked For ATD  All Ras never happened  Anthony Carter, 84 yards, vs. S. La. Rams, 12/25/76  Biblocked For Safety  Has never happened  Anthony Carter, 84 yards, vs. La. Rams, 12/25/76  Biblocked For Safety  Has never happened  Anthony Carter, 84 yards, vs. La. Rams, 12/25/76  Biblocked For Safety  Has never happened  Anthony Carter, 84 yards, vs. La. Rams, 12/25/76  Biblocked For Safety  Biblocked For ATD  All Ras never happened  Chuck Nelson, at San Francisco, 1/1/89  PAT Biblocked  Has never happened  Anthony Carter at Dallas, 1/1/78	Jeff George, 424 yards, at St. Louis, 1/16/00	400 Yards Passing In A Game By A Player	Has never happened
Adam Thielen, 129 yards, at New Orleans, 1/5/20 100 Yards Receiving in A Game By A Player	Brett Favre, vs Dallas, 1/17/10	4 TD Passes In A Game By A Player	Kerry Collins (5), at N.Y. Giants, 1/14/01
Admin Thielen, 129 yards, at New Orleans, 1/5/20  200 Yards Receiving in A Game By A Player  Has never happened Adrian Peterson, at New Orleans, 1/24/10  3 TDs Rushing in A Game By A Player  Has never happened Adrian Peterson, at New Orleans, 1/24/10  3 TDs Rushing in A Game By A Player  Has never happened Adrian Peterson, at New Orleans, 1/24/10  3 TD Catches In A Game By A Player  Nick Foles, at Philadelphia, 1/21/18 (3 passing) Has never happened Adrian Peterson, at New Orleans, 1/24/10 (3 rushing) 3 TD In A Game By A Player  Nick Foles, at Philadelphia, 1/21/18 (3 passing) Has never happened A TD In A Game By A Player  Has never happened Anthony Carter, 84 yards, at New Orleans, 1/3/88  Punt Returned For A TD  Golden Richards, 63 yards, at Dallas, 1/2/0/73 Has never happened  Kickoff Returned For A TD  Golden Richards, 63 yards, at Dallas, 1/2/0/73  Reggle Rutland, 27 yards, at San Francisco, 1/9/88  Nate Wright, 20 yards, vs. St. Louis, 1/2/11/4  Fumble Returned For A TD  Revin Miniefield, 48 yards, vs. Chicago, 1/1/35  Scott Studwell, at L.A. Rams, 12/31/78  Punt Blocked For TD  Doug Rogers recovered blocked kick in end zone, vs. Pittsburgh 1/12/75 (Blocked by Matt Blair)  Punt Blocked For Safety  Has never happened  Ron Jaworski tackled in end zone by Doug Martin and Matt Blair, at Philadelphia, 1/3/81  Field Goal Blocked For ATD  Chuck Nelson, at San Francisco, 1/1/89  PAT Blocked  Goal Blocked For ATD  Mike Cofer, at San Francisco, 1/6/80  Chuck Nelson, at San Francisco, 1/1/89  PAT Blocked  Has never happened  Minnesota 41, Miami 17, 12/16/18  AD Points Scored in A Game  N.Y. Giants 41, Minnesota 0, 1/14/01  Minnesota 41, Miami 17, 12/16/18  N.Y. Giants 41, Minnesota 0, 1/14/01  Minnesota 26, New Orleans 32, 1/24/10	Adrian Peterson, 122 yards, at New Orleans, 1/24/10	100 Yards Rushing In A Game By A Player	Tevin Coleman, 105 yards, at San Francisco, 1/11/20
Anthony Carter, 227 yards, at S.F., 1/9/88  Adrian Peterson, at New Orleans, 1/24/10  3 TDs Rushing in A Game By A Player  Has never happened  Adrian Peterson, at New Orleans, 1/24/10  3 TD Catches In A Game By A Player  Adrian Peterson, at New Orleans, 1/24/10 (3 rushing)  3 TD In A Game By A Player  Nick Foles, at Philadelphia, 1/21/18 (3 passing)  Has never happened  ATD In A Game By A Player  Has never happened  ATD In A Game By A Player  Has never happened  Has never happened  ATD In A Game By A Player  Has never happened  Anthony Carter, 84 yards, at New Orleans, 1/3/88  Punt Returned For A TD  Colden Richards, 63 yards, at Dallas, 1/2/30/73  Has never happened  Kickoff Returned For A TD  Colden Richards, 63 yards, at Philadelphia, 1/21/18  Nate Wright, 20 yards, vs. Sci. Louis, 1/21/14  Fumble Returned For A TD  Reggie Rutland, 27 yards, at Sci. Louis, 1/21/14  Nate Wright, 20 yards, vs. Sci. Louis, 1/21/17  Fumble Returned For A TD  Revin Minieffeld, 48 yards, vs. Chicago, 1/1/95  Scott Studwell, at L.A. Rams, 1/2/31/78  Punt Blocked For TD  Spence Tillman, at San Francisco, 1/6/90  Terry Brown, recovered in end zone, vs. Pittsburph 1/1/2/75 (Blocked by Matt Blair)  Punt Blocked For Safety  Has never happened  Ron Jaworski tackled in end zone by Dugu Martin and Matt Blair, at Philadelphia, 1/3/81  Field Goal Blocked For Safety  Has never happened  Ron Jaworski tackled in end zone by Dugu Martin and Matt Blair, at Philadelphia, 1/3/81  Field Goal Blocked  Ron Jaworski tackled in end zone by Dugu Martin and Matt Blair, at Philadelphia, 1/3/81  Field Goal Blocked  Ron Jaworski tackled in end zone by Dugu Martin and Matt Blair, at Philadelphia, 1/3/81  Field Goal Blocked  Ron Jaworski tackled in end zone by Dugu Martin and Matt Blair, at Philadelphia, 1/3/81  Field Goal Blocked  Ron Jaworski tackled in end zone by Dugu Martin and Matt Blair, at Philadelphia, 1/3/81  Field Goal Blocked  Ron Jaworski tackled in end zone by Dugu Martin and Matt Blair, at Philadelphia, 1/3/81  Field Goal Blocked  Ron Jaworski t	Has never happened	200 Yards Rushing In A Game By A Player	Has never happened
Adrian Peterson, at New Orleans, 1/24/10  3 TD S Rushing in A Game By A Player  Has never happened  Adrian Peterson, at New Orleans, 1/24/10 (3 rushing)  3 TD In A Game By A Player  Nick Foles, at Philadelphia, 1/21/18 (3 passing)  Has never happened  4 TD In A Game By A Player  Has never happened  4 TD In A Game By A Player  Has never happened  Anthony Carter, 84 yards, at New Orleans, 1/3/88  Punt Returned For A TD  Golden Richards, 63 yards, at Dallas, 12/30/73  Has never happened  Kickoff Returned For A TD  Tony Horne, 95 yards, at 5L. Louis, 1/6/00  Reggie Rutland, 27 yards, at 5an Francisco, 1/9/88  INT Returned For A TD  Active Wright, 20 yards, vs. St. Louis, 12/21/74  Fumble Returned For A TD  Revin Miniefield, 48 yards, vs. Chicago, 1/1/35  Scott Studwell, at L.A. Rams, 12/31/78  Punt Blocked For TD  Doug Rogers recovered blocked kick in end zone, vs. Pittsburgh 1/12/75 (Blocked by Matt Blair)  Terry Brown, recovered in end zone, vs. Pittsburgh 1/12/75 (Blocked by Matt Blair)  Field Goal Blocked  Ron Jaworski tackled in end zone by Doug Martin and Matt Blair, at Philadelphia, 1/3/81  Field Goal Blocked  Firan Tarkenton tackled in end zone by Doug Martin and Matt Blair, at Philadelphia, 1/3/81  Field Goal Blocked  Firan Tarkenton tackled in end zone by Doug Martin and Matt Blair, at Philadelphia, 1/3/81  Field Goal Blocked  Active Happened  Has never happened  Has never happened  Minnesota 24, Mamil T, 1/2/16/8  AD Points Scored In A Game  NY. Giants 41, Minnesota 20, 1/14/01  Has never happened  Shutout Scored  NY. Giants 41, Minnesota 20, 1/14/01  Minnesota 26, New Orleans 31, Minnesota 20, 1/14/01  Minnesota 26, New Orleans 31, Minnesota 20, 1/14/01	Adam Thielen, 129 yards, at New Orleans, 1/5/20	100 Yards Receiving In A Game By A Player	Ike Hilliard, 155 yards, at N.Y. Giants, 1/14/01
Sydney Rice, (47, 16, 45) vs. Dallas, 1/17/10  3 TD Catches in A Game By A Player  Adrian Peterson, at New Orleans, 1/24/10 (3 rushing)  3 TD In A Game By A Player  Has never happened  4 TD In A Game By A Player  Has never happened  Anthony Carter, 84 yards, at New Orleans, 1/3/88  Punt Returned For A TD  Golden Richards, 63 yards, at Dallas, 12/30/73  Has never happened  Kickoff Returned For A TD  Tony Horne, 95 yards, at Dallas, 12/30/73  Has never happened  Kickoff Returned For A TD  Tony Horne, 95 yards, at Dallas, 12/30/73  Has never happened  Kickoff Returned For A TD  Tony Horne, 95 yards, at St. Louis, 1/16/00  Reggie Rutland, 27 yards, at San Francisco, 1/9/88  INT Returned For A TD  Patrick Robinson, 50 yards, at Philadelphia, 1/22/18  Nate Wright, 20 yards, vs. St. Louis, 12/21/74  Fumble Returned For A TD  Kevin Miniefield, 48 yards, vs. Chicago, 1/1/95  Scott Studwell, at L.A. Rams, 12/31/78  Punt Blocked For TD  Doug Rogers recovered blocked kick in end zone, vs. Pittsburgh 1/12/75 (Blocked by Matt Blair)  Punt Blocked For Safety  Has never happened  Punt Blocked For Safety  Has never happened  Ron Jaworski tackled in end zone by Doug Martin and Matt Blair, at Philadelphia, 1/3/81  Field Goal Blocked  Blocked FG Returned For A TD  Has never happened  Chuck Nelson, at San Francisco, 1/1/89  PAT Missed (1 pt.)  Mike Cofer, at San Francisco, 1/6/90  Carl Eller, at Dallas, 1/1/78  PAT Blocked  Minnesota 24, Miami 17, 12/15/18  40 Points Scored in A Game  Ny. Giants 41, Minnesota 0, 1/14/10  Minnesota 26, New Orleans 31, Minnesota 0, 1/14/10	Anthony Carter, 227 yards, at S.F., 1/9/88	200 Yards Receiving In A Game By A Player	Has never happened
Adrian Peterson, at New Orleans, 1/24/10 (3 rushing)  3 TD in A Game By A Player  Nick Foles, at Philadelphia, 1/21/18 (3 passing)  Has never happened  4 TD in A Game By A Player  Has never happened  Anthony Carter, 84 yards, at New Orleans, 1/3/88  Punt Returned For A TD  Colden Richards, 63 yards, at Dallas, 12/30/73  Has never happened  Kickoff Returned For A TD  Tony Horne, 95 yards, at Sallas, 12/30/73  Has never happened  Kickoff Returned For A TD  Patrick Robinson, 50 yards, at Philadelphia, 1/21/18  Nate Wright, 20 yards, vs. St. Louis, 12/21/74  Fumble Returned For A TD  Regio Rutland, 27 yards, vs. St. Louis, 12/21/74  Fumble Returned For A TD  Revin Miniefield, 48 yards, vs. Chicago, 1/1/95  Scott Studwell, at L.A. Rams, 12/31/78  Punt Blocked  Spencer Tillman, at San Francisco, 1/6/90  Terry Brown, recovered in end zone, vs. Punt Blocked For TD  Doug Rogers recovered blocked kick in end zone, vs. Punt Blocked For Safety  Has never happened  Punt Blocked For Safety  Fran Tarkenton tackled in end zone, by Doug Martin and Matt Blair, at Philadelphia, 1/3/81  Field Goal Blocked  Fran Tarkenton tackled in end zone, vs. Pittsburgh, 1/12/75  Bobby Bryant, 90 yards, vs. L.A. Rams, 12/26/76  Blocked FG Returned For A TD  Has never happened  Chuck Nelson, at San Francisco, 1/1/89  PAT Blocked  PAT Blocked  Has never happened  Minnesota 41, Miami 17, 12/16/18  40 Points Scored in A Game  Minnesota 41, Miami 17, 12/16/18  Minnesota 26, New Orleans 20, 1/15/20  Dovertime Victory  New Orleans 31, Minnesota 2, 1/14/10	Adrian Peterson, at New Orleans, 1/24/10	3 TDs Rushing In A Game By A Player	Has never happened
Has never happened Has never happened Has never happened ATD In A Game By A Player Has never happened Anthony Carter, 84 yards, at New Orleans, 1/3/88 Punt Returned For ATD Colden Richards, 63 yards, at Dallas, 12/30/73 Has never happened Kickoff Returned For ATD Tony Horne, 95 yards, at 5t. Louis, 17/6/00 Reggie Rutland, 27 yards, at San Francisco, 1/9/88 Nate Wright, 20 yards, vs. 5t. Louis, 12/21/74 Fumble Returned For ATD Revin Miniefield, 48 yards, vs. Chicago, 1/1/95 Scott Studwell, at L.A. Rams, 12/31/78 Punt Blocked Spencer Tillman, at San Francisco, 1/6/90 Terry Brown, recovered in end zone, vs. Punt Blocked For TD Punt Blocked For Safety Has never happened Punt Blocked For Safety Has never happened Punt Blocked For Safety Has never happened Ron Jaworski tackled in end zone, vs. Pittsburgh 1/12/75 (Blocked by Matt Blair, at Philadelphia, 1/3/81 Safety Recorded Punt Blocked For Safety Has never happened Ron Jaworski tackled in end zone, vs. Pittsburgh, 1/12/75 Matt Blair, at Philadelphia, 1/3/81 Field Goal Blocked Fran Tarkenton tackled in end zone, vs. Pittsburgh, 1/12/75 Blobby Bryant, 90 yards, vs. L.A. Rams, 12/26/76 Blocked FG Returned For A TD Has never happened Chuck Nelson, at San Francisco, 1/1/89 PAT Blocked Has never happened Minnesota 41, Miami 17, 12/16/18 40 Points Scored In A Game Minnesota 41, Miami 17, 12/16/18 Ny. Ciants 41, Minnesota 0, 1/14/01 Has never happened Shutout Scored Ny. Ciants 41, Minnesota 0, 1/14/01 Minnesota 26, New Orleans 20, 1/5/20 New Orleans 21, 1/5/20	Sydney Rice, (47, 16, 45) vs. Dallas, 1/17/10	3 TD Catches In A Game By A Player	Has never happened
Has never happened Anthony Carter, 84 yards, at New Orleans, 1/3/88 Punt Returned For A TD Golden Richards, 63 yards, at Dallas, 12/30/73 Has never happened Rickoff Returned For A TD Tony Horne, 95 yards, at St. Louis, 12/16/00 Reggle Rutland, 27 yards, at San Francisco, 1/9/88 INT Returned For A TD Patrick Robinson, 50 yards, at St. Louis, 12/17/8 Nate Wright, 20 yards, vs. St. Louis, 12/21/74 Fumble Returned For A TD Rewind Miniefield, 48 yards, vs. Chicago, 1/1/95 Scott Studwell, at L. A. Rams, 12/31/78 Punt Blocked Spencer Tillman, at San Francisco, 1/6/90 Terry Brown, recovered in end zone, vs. Pittsburgh 1/12/75 (Blocked by Matt Blair) Punt Blocked For TD Doug Rogers recovered blocked kick in end zone, vs. Atlanta, 1/9/83 (Blocked by Paul Davis) Has never happened Ron Jaworski tackled in end zone by Dent Blocked For Safety Fran Tarkenton tackled in end zone, vs. Pittsburgh 1/12/75 Matt Blair, at Philadelphia, 1/3/81 Field Goal Blocked Bobby Bryant, 90 yards, vs. L.A. Rams, 12/26/76 Blocked FG Returned For A TD Has never happened So Points Scored In A Game NY. Giants 41, Minnesota 0, 1/14/01 Has never happened Shutout Scored NY. Giants 41, Minnesota 0, 1/14/01 Minnesota 26, New Orleans 20, 1/5/20 Overtime Victory New Orleans 31, Minnesota 28, 1/24/10	Adrian Peterson, at New Orleans, 1/24/10 (3 rushing)	3 TD In A Game By A Player	Nick Foles, at Philadelphia, 1/21/18 (3 passing)
Anthony Carter, 84 yards, at New Orleans, 1/3/88  Punt Returned For A TD  Golden Richards, 63 yards, at Dallas, 12/30/73  Has never happened  Kickoff Returned For A TD  Tony Horne, 95 yards, at St. Louis, 1/16/00  Reggie Rutland, 27 yards, at San Francisco, 1/9/88  INT Returned For A TD  Patrick Robinson, 50 yards, at Philadelphia, 1/21/18  Nate Wright, 20 yards, vs. St. Louis, 12/21/74  Fumble Returned For A TD  Revin Miniefield, 48 yards, vs. Chicago, 1/1/95  Scott Studwell, at L.A. Rams, 12/31/78  Punt Blocked  Spencer Tillman, at San Francisco, 1/6/90  Terry Brown, recovered in end zone, vs. Pittsburgh 1/12/75 (Blocked by Matt Blair)  Punt Blocked For TD  Doug Rogers recovered blocked kick in end zone, vs. Atlanta, 1/9/83 (Blocked by Paul Davis)  Has never happened  Punt Blocked For Safety  Has never happened  Ron Jaworski tackled in end zone by Doug Martin and Matt Blair, at Philadelphia, 1/3/81  Field Goal Blocked  Fran Tarkenton tackled in end zone, vs. Pittsburgh, 1/12/75  Matt Blair, at Philadelphia, 1/3/81  Field Goal Blocked  Blocked FG Returned For A TD  Has never happened  Chuck Nelson, at San Francisco, 1/1/89  PAT Missed (1 pt.)  Mike Cofer, at San Francisco, 1/6/90  Carl Eller, at Dallas, 1/1/78  PAT Blocked  NY. Giants 41, Minnesota 0, 1/14/01  Has never happened  Minnesota 41, Miami 17, 12/16/18  A0 Points Scored In A Game  NY. Giants 41, Minnesota 0, 1/14/01  Minnesota 26, New Orleans 20, 1/5/20  New Orleans 31, Minnesota 28, 1/24/10	Has never happened	4 TD In A Game By A Player	Has never happened
Reggie Rutland, 27 yards, at San Francisco, 1/9/88  INT Returned For A TD Patrick Robinson, 50 yards, at Philadelphia, 1/21/18  Nate Wright, 20 yards, vs. St. Louis, 12/21/74  Fumble Returned For A TD Revin Miniefield, 48 yards, vs. Chicago, 1/1/95  Scott Studwell, at L.A. Rams, 12/31/78  Punt Blocked For TD Doug Rogers recovered blocked kick in end zone, vs. Plittsburgh 1/12/75 (Blocked by Matt Blair)  Punt Blocked For TD Punt Blocked For Safety Has never happened  Ron Jaworski tackled in end zone by Doug Martin and Matt Blair, at Philadelphia, 1/3/81  Field Goal Blocked  Blocked FG Returned For A TD At Blair, at Philadelphia, 1/3/81  Field Goal Blocked  Blocked FG Returned For A TD At Miske Cofer, at San Francisco, 1/6/90  Carl Eller, at Dallas, 1/1/78 PAT Missed (1 pt.)  Minnesota 41, Miami 17, 12/16/18  Au Points Scored In A Game N.Y. Giants 41, Minnesota 0, 1/14/01  Minnesota 26, New Orleans 20, 1/5/20  Overtime Victory New Orleans 31, Minnesota 28, 1/24/10	Has never happened	3 INTs In A Game By A Player	Has never happened
Reggie Rutland, 27 yards, at San Francisco, 1/9/88  INT Returned For A TD  Revin Miniefield, 48 yards, vs. Chicago, 1/1/95  Scott Studwell, at L.A. Rams, 12/31/78  Punt Blocked  Spencer Tillman, at San Francisco, 1/6/90  Terry Brown, recovered in end zone, vs. Pittsburgh 1/12/75 (Blocked by Matt Blair)  Punt Blocked For TD  Doug Rogers recovered blocked kick in end zone, vs. Atlanta, 1/9/83 (Blocked by Paul Davis)  Has never happened  Punt Blocked For Safety  Has never happened  Ron Jaworski tackled in end zone by Doug Martin and Matt Blair, at Philadelphia, 1/3/81  Field Goal Blocked  Fran Tarkenton tackled in end zone, vs. Pittsburgh, 1/12/75  Matt Blair, at Philadelphia, 1/3/81  Field Goal Blocked  Blocked FG Returned For A TD  Has never happened  Chuck Nelson, at San Francisco, 1/1/89  PAT Missed (1 pt.)  Mike Cofer, at San Francisco, 1/6/90  Carl Eller, at Dallas, 1/1/78  PAT Blocked  Minnesota 41, Miami 17, 12/16/18  40 Points Scored In A Game  N.Y. Glants 41, Minnesota 0, 1/14/01  Has never happened  N.Y. Glants 41, Minnesota 0, 1/14/01  Minnesota 26, New Orleans 20, 1/5/20  Overtime Victory  New Orleans 31, Minnesota 28, 1/24/10	Anthony Carter, 84 yards, at New Orleans, 1/3/88	Punt Returned For A TD	Golden Richards, 63 yards, at Dallas, 12/30/73
Nate Wright, 20 yards, vs. St. Louis, 12/21/74  Fumble Returned For A TD  Kevin Miniefield, 48 yards, vs. Chicago, 1/1/95  Scott Studwell, at L.A. Rams, 12/31/78  Punt Blocked  Spencer Tillman, at San Francisco, 1/6/90  Terry Brown, recovered in end zone, vs. Pittsburgh 1/12/75 (Blocked by Matt Blair)  Punt Blocked For TD  Doug Rogers recovered blocked kick in end zone, vs. Atlanta, 1/9/83 (Blocked by Paul Davis)  Has never happened  Punt Blocked For Safety  Has never happened  Ron Jaworski tackled in end zone by Doug Martin and Matt Blair, at Philadelphia, 1/3/81  Field Goal Blocked  Fran Tarkenton tackled in end zone, vs. Pittsburgh, 1/12/75  Matt Blair, at Philadelphia, 1/3/81  Field Goal Blocked  at Green Bay, 1/9/05  Bobby Bryant, 90 yards, vs. L.A. Rams, 12/26/76  Blocked FG Returned For A TD  Has never happened  Chuck Nelson, at San Francisco, 1/1/89  PAT Missed (1 pt.)  Mike Cofer, at San Francisco, 1/6/90  Carl Eller, at Dallas, 1/1/78  PAT Blocked  Has never happened  Minnesota 41, Miami 17, 12/16/18  40 Points Scored in A Game  N.Y. Giants 41, Minnesota 0, 1/14/01  Has never happened  Minnesota 26, New Orleans 20, 1/5/20  Overtime Victory  New Orleans 31, Minnesota 28, 1/24/10	Has never happened	Kickoff Returned For A TD	Tony Horne, 95 yards, at St. Louis, 1/16/00
Scott Studwell, at L.A. Rams, 12/31/78  Punt Blocked For TD  Doug Rogers recovered blocked kick in end zone, vs. Plittsburgh 1/12/75 (Blocked by Matt Blair)  Punt Blocked For Safety  Has never happened  Punt Blocked For Safety  Has never happened  Ron Jaworski tackled in end zone by Doug Martin and Matt Blair, at Philadelphia, 1/3/81  Field Goal Blocked  Blocked FG Returned For ATD  Has never happened  Chuck Nelson, at San Francisco, 1/1/89  PAT Blocked  PAT Blocked  Blocked FG Returned For ATD  Has never happened  Minnesota 41, Miami 17, 12/16/18  AD Points Scored In A Game  Minnesota 26, New Orleans 20, 1/5/20  Overtime Victory  New Orleans 31, Minnesota 28, 1/24/10	Reggie Rutland, 27 yards, at San Francisco, 1/9/88	INT Returned For A TD	Patrick Robinson, 50 yards, at Philadelphia, 1/21/18
Punt Blocked For TD Doug Rogers recovered blocked kick in end zone, vs. Pittsburgh 1/12/75 (Blocked by Matt Blair) Punt Blocked For Safety Has never happened Punt Blocked For Safety Recorded Ron Jaworski tackled in end zone by Doug Martin and Matt Blair, at Philadelphia, 1/3/81 Field Goal Blocked Blocked FG Returned For A TD Bobby Bryant, 90 yards, vs. L.A. Rams, 12/26/76 Blocked FG Returned For A TD Has never happened Chuck Nelson, at San Francisco, 1/1/89 PAT Missed (1 pt.) Mike Cofer, at San Francisco, 1/6/90 Carl Eller, at Dallas, 1/1/78 PAT Blocked Minnesota 41, Miami 17, 12/16/18 40 Points Scored in A Game N.Y. Giants 41, Minnesota 0, 1/14/01 Has never happened Minnesota 26, New Orleans 20, 1/5/20 Overtime Victory New Orleans 31, Minnesota 28, 1/24/10	Nate Wright, 20 yards, vs. St. Louis, 12/21/74	Fumble Returned For A TD	Kevin Miniefield, 48 yards, vs. Chicago, 1/1/95
vs. Atlanta, 1/9/83 (Blocked by Paul Davis)  Has never happened Punt Blocked For Safety Has never happened  Ron Jaworski tackled in end zone by Doug Martin and Matt Blair, at Philadelphia, 1/3/81 Fleld Goal Blocked  Bobby Bryant, 90 yards, vs. L.A. Rams, 12/26/76 Blocked FG Returned For ATD Has never happened  Chuck Nelson, at San Francisco, 1/1/89 PAT Missed (1 pt.) Mike Cofer, at San Francisco, 1/6/90  Carl Eller, at Dallas, 1/1/78 PAT Blocked Has never happened  Minnesota 41, Miami 17, 12/16/18 40 Points Scored In A Game N.Y. Glants 41, Minnesota 0, 1/14/01  Has never happened Shutout Scored  Minnesota 26, New Orleans 20, 1/5/20 Overtime Victory New Orleans 31, Minnesota 28, 1/24/10	Scott Studwell, at L.A. Rams, 12/31/78	Punt Blocked	Spencer Tillman, at San Francisco, 1/6/90
Ron Jaworski tackled in end zone by Doug Martin and Matt Blair, at Philadelphia, 1/3/81  Safety Recorded  Fran Tarkenton tackled in end zone by Doug Martin and Matt Blair, at Philadelphia, 1/3/81  Field Goal Blocked  at Green Bay, 1/9/05  Bobby Bryant, 90 yards, vs. L.A. Rams, 12/26/76  Blocked FG Returned For A TD  Has never happened  Chuck Nelson, at San Francisco, 1/1/89  PAT Missed (1 pt.)  Mike Cofer, at San Francisco, 1/6/90  Carl Eller, at Dallas, 1/1/78  PAT Blocked  Has never happened  Minnesota 41, Miami 17, 12/16/18  40 Points Scored In A Game  N.Y. Glants 41, Minnesota 0, 1/14/01  Has never happened  Shutout Scored  N.Y. Glants 41, Minnesota 0, 1/14/01  Minnesota 26, New Orleans 20, 1/5/20  Overtime Victory  New Orleans 31, Minnesota 28, 1/24/10		Punt Blocked For TD	
by Doug Martin and Matt Blair, at Philadelphia, 1/3/81  Matt Blair, at Philadelphia, 1/3/81  Field Goal Blocked  at Green Bay, 1/9/05  Blocked FG Returned For ATD  Has never happened  Chuck Nelson, at San Francisco, 1/1/89  PAT Missed (1 pt.)  Mike Cofer, at San Francisco, 1/6/90  Carl Eller, at Dallas, 1/1/78  PAT Blocked  Has never happened  Minnesota 41, Miami 17, 12/16/18  40 Points Scored In A Game  N.Y. Giants 41, Minnesota 0, 1/14/01  Has never happened  Shutout Scored  N.Y. Giants 41, Minnesota 0, 1/14/01  Minnesota 26, New Orleans 20, 1/5/20  Overtime Victory  New Orleans 31, Minnesota 28, 1/24/10	Has never happened	Punt Blocked For Safety	Has never happened
Blobby Bryant, 90 yards, vs. L.A. Rams, 12/26/76 Blocked FG Returned For ATD Has never happened Chuck Nelson, at San Francisco, 1/1/89 PAT Missed (1 pt.) Mike Cofer, at San Francisco, 1/6/90 Carl Eller, at Dallas, 1/1/78 PAT Blocked Has never happened Has never happened Minnesota 41, Miami 17, 12/16/18 40 Points Scored In A Game N.Y. Giants 41, Minnesota 0, 1/14/01 Has never happened Shutout Scored N.Y. Giants 41, Minnesota 0, 1/14/01 Minnesota 26, New Orleans 20, 1/5/20 Overtime Victory New Orleans 31, Minnesota 28, 1/24/10			
Chuck Nelson, at San Francisco, 1/1/89  PAT Missed (1 pt.)  Mike Cofer, at San Francisco, 1/6/90  Carl Eller, at Dallas, 1/1/78  PAT Blocked  Has never happened  Has never happened  Minnesota 41, Miami 17, 12/16/18  40 Points Scored In A Game  N.Y. Giants 41, Minnesota 0, 1/14/01  Has never happened  Shutout Scored  N.Y. Giants 41, Minnesota 0, 1/14/01  Minnesota 26, New Orleans 20, 1/5/20  Overtime Victory  New Orleans 31, Minnesota 28, 1/24/10	Matt Blair, at Philadelphia, 1/3/81	Field Goal Blocked	at Green Bay, 1/9/05
Carl Eller, at Dallas, 1/1/78  PAT Blocked  Has never happened  Has never happened  Minnesota 41, Miami 17, 12/16/18  40 Points Scored In A Game  N.Y. Giants 41, Minnesota 0, 1/14/01  Has never happened  Shutout Scored  N.Y. Giants 41, Minnesota 0, 1/14/01  Minnesota 26, New Orleans 20, 1/5/20  Overtime Victory  New Orleans 31, Minnesota 28, 1/24/10	Bobby Bryant, 90 yards, vs. L.A. Rams, 12/26/76	Blocked FG Returned For A TD	Has never happened
Has never happened  50 Points Scored In A Game  Has never happened  Minnesota 41, Miami 17, 12/16/18  40 Points Scored In A Game  N.Y. Giants 41, Minnesota 0, 1/14/01  Has never happened  Shutout Scored  N.Y. Giants 41, Minnesota 0, 1/14/01  Minnesota 26, New Orleans 20, 1/5/20  Overtime Victory  New Orleans 31, Minnesota 28, 1/24/10	Chuck Nelson, at San Francisco, 1/1/89	PAT Missed (1 pt.)	Mike Cofer, at San Francisco, 1/6/90
Minnesota 41, Miami 17, 12/16/18  40 Points Scored In A Game  N.Y. Giants 41, Minnesota 0, 1/14/01  Has never happened  Shutout Scored  N.Y. Giants 41, Minnesota 0, 1/14/01  Minnesota 26, New Orleans 20, 1/5/20  Overtime Victory  New Orleans 31, Minnesota 28, 1/24/10	Carl Eller, at Dallas, 1/1/78	PAT Blocked	Has never happened
Has never happened Shutout Scored N.Y. Giants 41, Minnesota 0, 1/14/01 Minnesota 26, New Orleans 20, 1/5/20 Overtime Victory New Orleans 31, Minnesota 28, 1/24/10	Has never happened	50 Points Scored In A Game	Has never happened
Minnesota 26, New Orleans 20, 1/5/20 Overtime Victory New Orleans 31, Minnesota 28, 1/24/10	Minnesota 41, Miami 17, 12/16/18	40 Points Scored In A Game	N.Y. Giants 41, Minnesota 0, 1/14/01
·	Has never happened	Shutout Scored	N.Y. Giants 41, Minnesota 0, 1/14/01
Leroy Hoard run, at St. Louis, 1/16/00 Successful Two-Point Conversion Has never happened	Minnesota 26, New Orleans 20, 1/5/20	Overtime Victory	New Orleans 31, Minnesota 28, 1/24/10
	Leroy Hoard run, at St. Louis, 1/16/00	Successful Two-Point Conversion	Has never happened

# **VIKINGS LORE**

FRANCHISE FOUNDED – Minnesota was granted an NFL franchise at the league owners' meetings in Miami on Jan. 28, 1960. The team began play in 1961. The founding group consisted of Max Winter, E. William Boyer, H.P. Skoglund, Ole Haugsrud and Bernard H. Ridder, Jr.

ROSE NAMED GENERAL MANAGER – In August 1960, former Los Angeles Rams Public Relations Director Bert Rose was named the team's first General Manager.

TEAM NICKNAMED — In one of his first moves with the team, Bert Rose recommended the inckname "Vikings" to the Board of Directors. The name was selected because it represented both an aggressive person with the will to win and the Nordic tradition in the upper Midwest FIRST COLLEGE DRAFT — On Dec. 27, 1960. RB Tommy Mason of Tulane was taken with the 1st overall choice and the first-ever draft pick utilized by the Vikings. Also selected that year were 0B Fran Tarkenton (3rd round) and DB Ed Sharockman (5th round).

FIRST HEAD COACH — Norm Van Brocklin was selected as the first head coach in franchise history on Jan. 18, 1961. He retired as a player in 1960 after 12 seasons in the NFL as a Hall of Fame QB who led Philadelphia to the NFL title in his final season on the field in 1960. Known as "The Dutchman" his tenacious style was infamous as a player and coach.

EXPANSION DRAFT – Following the 1960 season, the Vikings were allowed to select 3 players from the roster of each team after each team was allowed to protect 30 of their 38 players. Dallas, a 1960 expansion team, was exempt from this process. Among the future Vikings stalwarts selected in the Jan. 26, 1961 Expansion Draft were OL Grady Alderman (Detroit) and RB Hugh McElhenny (San Francisco).

ASSIGNED CONFERENCE — On April 12, 1961, the NFL assigned the Vikings to the Western Conference. Minnesota joined Baltimore, Chicago, Detroit, Green Bay, Los Angeles and San Francisco in the conference.

TRAINING CAMP OPENS IN BEMIDJI – The fledgling Vikings opened their debut training camp on the campus of Bemidji State University on July 7, 1961.

FIRST GAME — In the first game in franchise history, the Vikings played the Dallas Cowboys in a preseason game in Sloux Falls, 5D, on Aug. 5, 1961. The Cowboys defeated the Vikings, 38-13. FIRST HOME GAME — The Minnesota Vikings played the Los Angeles Rams in preseason action at Metropolitan Stadium in Bloomington, MN, on Sept. 10, 1961, the team's first game in the Twin Cities. The Rams defeated the Vikings, 27-14.

FIRST REGULAR-SEASON GAME – In a stunning upset, the Vikings defeated the Chicago Bears, 37-13, at Metropolitan Stadium in the Vikings' first NFL regular-season game on Sept. 17, 1961. Kicker Mike Mercer scored the first points in team history with a 12-yard field goal. Bob Schnelker scored the team's first touchdown on a 14-yard pass from Fran Tarkenton. In his NFL debut Tarkenton came off the bench to complete 17-of-23 passes for 250 yards and 4 touchdowns. FIRST PRO BOWLERS – On Jan. 14, 1952. RB Hugh McElhenny and WR Jerry Reichow became the first Vikings to compete in the Pro Bowl. They were part of the Western Conference All-Stars who beat the Eastern Conference All-Stars who beat the Eastern Conference squad. 31-30. at the Los Angeles Coliseum.

FIRST ALL-PRO – In '1963 RB Tommy Mason, who was the team's first ever draft choice, was the first Vikings player to earn All-Pro recognition. He was a consensus pick after rushing for 763 yards and 7 TDs on 166 carries (4.6 avg.). FLATLEY HONORED – Rookle WR Paul Flatley capped an impressive debut season by earning NFL Rookke of the Year honors from AP and UPI. Flatley hauled in 51 passes for 867 yards and 4 TDs on the season.

FINIS HIRED – On Sept. 11, 1964, Jim Finks was named the team's second general manager, succeeding Bert Rose, who resigned in June, 1964. Finks previously had served as general manager for Calgary of the Canadian Football League for Years.

FIRST WINNING SEASON – Minnesota won its final 3 regular-season games in 1964 to achieve

the first winning season in team history with an R-S-1 record. The Vikings teld for 2nd in the NEW Western Conference behind the Baltimore Colts. MET EXPANDED – A new grandstand was constructed on the east side of Metropolitan Stadium that increased capacity from 41,200 to 47,200. The new seats were formally dedicated on Aug. 20, 1965, when Minnesota played Philadelphia in a preseason game.

NFL RE-ALIGNED – On Dec. 2, 1966, Minnesota, Chicago, Detroit and Green Bay were chosen to make up the newly-formed Central Division of the Western Conference of the NFL.

VAN BROCKLIN RESIGNS – After compiling a 29-51-4 record while leading the Vikings in their first six years of existence, Head Coach Norm Van Brocklin resigned in Feb. 11, 1967. His best season was 1964, when he led the team to a tie for 2nd place in the NFL Western Conference with an 8-5-1 record.

TARKENTON TRABED — On March 7, 1967, QB Fran Tarkenton is traded to the NV Giants for a 1st and 2nd-round choice in 1967, a 1st-round choice in '68 and a 2nd-round choice in 69. With the picks Minnesota selected Clinton Jones and Bob Grim in '67, Ron Yary in '68 and Ed White in '64.

GRANT NAMED HEAD COACH – Bud Grant was named the 2nd head coach in Vikings history on March 10, 1967. He came to Minnesota after leading the Winnipeg Blue Bombers to 4 Grey Cup titles in 10 years as head coach.

FIRST DIVISION TITLE – On Dec. 15, 1968, the Vikings defeated the Philadelphia Eagles, 24-17, at Franklin Field then retired to the dressing room to listen to the Chicago-Green Bay game on the radio. Minnesota needed the Bears to lose to clinch the Vikings' 1st Division title. Chicago tried to rally from a 28-10 4th quarter deficit but eventually fell 28-17.

FIRST PLAYOFF GAME – On Dec. 22, 1968, in the first playoff game in franchise history, the Colts defeated the Vikings, 24-14, in the Western Conference Championship Game at Baltimore's Memorial Stadium. Minnesota trailed 21-0 in the 4th quarter. The Vikings railied but fell short. SECOND DIVISION TITLE – On Nov. 27, 1969, the Vikings shut out Detroit, 27-0, at Tiger Stadium to clinch the franchise's 2nd division title. The victory over the Lions was the 10th of a 12-game win streak, the longest in the NFL in 35 years. Minnesota finished the season with the NFL's hest record (12-2) of 169.

FIRST PLAYOFF WIN — On Dec. 27, 1959, in the 1st playoff game in Minnesota, the Vikings came back to defeat the LA Rams, 23-20, in the Western Conference Championship. Minnesota overcame deficits of 17-7 at 14f and 20-14 in 4th quarter for the 1st postseason win. FIRST NFL CHAMPIONSHIP GAME — The Vikings

FIRST NFL CHAMPIONSHIP CAME – The Vikings defeated the Browns, 27-7, in the NFL Championship Game on Jan. 4, 1970, at Metropolitan Stadium. Minnesota became the 1st modern NFL expansion team to win an NFL Championship Game. The Vikings dominated the game, leading 27-0 at one point

FIRST SUPER BOWL - On Jan. 11, 1970, the Vikings lost to Kansas City, 23-7, in Super Bowl IV at Tulane Stadium in New Orleans. Not only was the game the 1st Super Bowl in franchise history, but it was the 1st Super Bowl played by a modern expansion team.

AFL.NET. MERGER LEADS TO RE-ALIGNMENT — In January 1970 the modern NFL was divided into the American Conference (AFC) and National Conference (NFC) with an Eastern, Central and Western Division in each Conference. Minnesota is assigned to the NFC Central with foes Chicago, Detroit and Green Bay.

THIRD DIVISION TITLE — On Dec. 5, 1970, the VIkings defeated the Bears, 16-13, at Metropolitan Stadium to clinch their 3rd straight division title. Minnesota hosted San Francisco in a divisional playoff game but lost, 17-14. For the 2nd consecutive season, the Vikings had the league's best record with a 12-2 mark.

FOURTH DIVISION TITLE – On Dec. 11, 1971, the Vikings defeated the Lions, 29-10, at Metropolitan Stadium to clinch their 4th-straight division title. Minnesota finished the year with an 11-3 mark, which tide Dallas for the league's best record in '71. The Vikings lost to the eventual Super Bowl champion Cowboys, 20-12, in a divisional playoff game at Metropolitan Stadium.

PAGE NAMED NFL'S MVP — In 1971 Alan Page became the first defensive player to be named the Most Valuable Player of the National Football League by the Associated Press. Page headed a Vikings defense that held opponents to fewer than 10 points a game to lead the league in scoining defense for the 3rd consecutive year.

VIKINGS RE-ACQUIRE TARKENTON — On January 27, 1972 the Vikings traded Norm Snead, Bob Grim, Vince Clements and a 1st-round choice in 72 and 73 to the NY Glants for Fran Tarkenton. BOYER DIES — On February 19, 1973 E. William Boyer passed away. He was one of the prime forces in the drive to bring an NFL franchise to Minnesota. Boyer was president of the Vikings from 1960-64 and sat on the Board of Directors to the first 12 years of the team's existence. He was replaced on the team's Board of Directors by his som-in-19ay Jack Steele.

FIFTH DIVISION TITLE — The Vikings began the '73 season with 9 straight victories and clinched the NFC Central championship before they even lost a game. Minnesota clinched the division crown by defeating Detroit, 28-7, at Metropolitan Stadium on Nov. 11, 1973. The Vikings finished with a 12-2 mark, which tied for the best record in the league that year.

SECOND SUPER BOWL – On Jan. 13, 1974, the Vikings played in the 2nd Super Bowl in franchise history against the Miami Dolphins at Rice Stadium in Houston, TX. The Dolphins prevailed, 24-7. Minnesota earned the trip to Super Bowl VIII by defeating Dallas, 27-10, in the NFC Championship game.

FINKS RESIGNS — After the 1973 season, Executive Vice President and General Manager Jim Finks resigned. Under Finks, who was hired in 1964, the Vikings won 5 division titles and appeared in 2 Super Bowls. He also hired Bud Grant as head coach in '67.

SIXTH DIVISION TITLE – On Dec. 1, 1974, the Vikings clinched the NFC Central crown by



The Vikings were well represented at the Pro Bowl following the 1970 season by (L-R): K Fred Cox, S Karl Kassulke, WR Gene Washington, DE Carl Eller, DT Gary Larsen, DT Alan Page, RB Dave Osborn.

defeating the Saints, 29-9, at Metropolitan Stadium, while the Packers lost, 36-14, at Philadelphia. Minnesota tied for the best record in the NFC with a 10-4 mark.

THIRD SUPER BOWL - The Vikings played in their 2nd straight Super Bowl, losing to the Pittsburgh Steelers, 16-6, at Tulane Stadium in New Orleans on Jan. 12, 1975. Minnesota earned a trip to Super Bowl IX by defeating the Los Angeles Rams, 14-10, at Metropolitan Stadium on Dec. 29, 1974.

FRONT OFFICE CHANGES - In the spring of 1975. Max Winter, one of the team's founders and its president since 1965, took over active management of the franchise. In addition, Mike Lynn, who was hired as an assistant to the president on Aug. 15, 1974, was named the team's general manager.

SEVENTH DIVISION TITLE - The Vikings clinched their 3rd straight NFC Central title and their 7th division championship in 8 years on Thanksgiving Day Nov. 27, 1975, when the Lions lost to the Rams, 20-0. Minnesota won 10 consecutive games to start the season and finished the year with the best record (12-2) in the NFL The Vikings were upset, 17-14, in the divisional playoffs at Metropolitan Stadium on Dec. 28. 1975, when the Dallas Cowboys scored on a last minute 50-yard touchdown pass.

TARKENTON NAMED LEAGUE MVP — Ouarterback Fran Tarkenton was named the NFL's Most Valuable Player for 1975 after leading the Vikings to the league's best record (12-2). He led the NFC and finished 2nd in the NFL in passing with a 91.7 rating. He completed 273-of-425 passes for 2,994 yards and 25 TDs with 13 INTs.

HAUGSRUD DIES - Ole Haugsrud passed away on March 13, 1976. He was one of the prime forces in the drive to bring an NFL franchise to Minnesota. Haugsrud sat on the Board of Directors for 16 years of the team's existence. He was replaced on the team's Board of Directors by his widow Margaret Haugsrud.

EIGHTH DIVISION TITLE – The Vikings clinched their 4th consecutive NFC Central championship and their 8th division title in 9 years by defeating the Packers, 17-10, at Milwaukee County Stadium on Nov. 21, 1976. Minnesota finished the season with the best record in the NFC at 11-2-1.

FOURTH SUPER BOWL - The Vikings played in their 3rd Super Bowl in 4 years against the Oakland Raiders at the Rose Bowl in Pasadena, CA, on Jan. 9, 1977. Minnesota lost, 32-14. The Vikings earned a trip to Super Bowl XI by defeating the Rams, 24-13, at Metropolitan Stadium on Dec. 26, 1976, in what ended up being the last Vikings nlayoff game at the Met

KAPLAN NAMED TO BOARD - In 1977 team attorney Sheldon Kaplan was named to the Vikings Board of Directors, He replaced Bernard H. Ridder, Jr., who was one of the team's 5

NINTH DIVISION TITLE - The Vikings clinched the NFC Central crown on the season's final weekend by defeating the Lions, 30-21, in Detroit on Dec. 17, 1977. Minnesota wrapped up its 5th straight NFC Central title and its 9th division crown in 10 seasons

FOURTH NFC CHAMPIONSHIP GAME - On Jan 1, 1978 the Vikings played Dallas in their 4th NFC Championship Game in 5 years at Texas Stadium. Minnesota lost 23-6 to the Super Bowl champs

CHANGES ON BOARD - John Skoglund and Vi-

kings General Manager Mike Lynn were named to the team's Board of Directors replacing Margaret Haugsrud and H.P. Skoglund, who was one of the team's founders and passed away on November 5, 1977. Haugsrud joined the board in 1976, replacing her husband Ole, who passed away 10TH DIVISION TITLE - Despite losing in the regular-season finale to the Raiders, 27-20, on Dec. 17, 1978, at Oakland-Alameda County Coliseum, the Vikings captured the NFC Central title when the Packers, who played at the same time as Minnesota, lost to the Rams, 31-14, at the LA Coliseum. It was the Vikings' 6th straight NFC Central crown and their 10th division championship in 11 years

METRODOME GROUND BREAKING - In Decem ber, 1979, ground was broken for construction of the Hubert H. Humphrey Metrodome in downtown Minneapolis. The stadium, designed to house both the Vikings and Twins, was scheduled to open in April, 1982.

11TH DIVISION TITLE - Minnesota clinched its 7th NFC Central title in 8 years by defeating the Browns, 28-23, at Met Stadium on Dec. 14, 1980. It also was the Vikings' 11th division title in 13 seasons. Minnesota lost to the NFC Champion Eagles, 31-16, at Veterans Stadium on Jan. 3, 1981 in the divisional playoffs.

WINTER PARK OPENS - On May 15, 1981, the Vikings moved into a new facility in Eden Prairie that houses the team's offices, locker room and practice fields. The complex was named "Winter Park" after Max Winter, one of the Vikings founders who served as the team's president from 1965-87. FAREWELL MET - On Dec. 20, 1981, the Vikings

hosted the Chiefs in Minnesota's final game at

Metropolitan Stadium, The Vikings lost, 10-6. The final points at the stadium were scored on a 33-yard field goal by Minnesota kicker Rick Danmeier. The last Vikings touchdown at Met Stadium was scored on a 6-yard run by Ted Brown against Green Bay on Nov. 29, 1981. METRODOME OPENS - The Vikings played their 1st game at the Metrodome in a preseason matchup against Seattle on Aug. 21, 1982. Minnesota prevailed, 7-3. The 1st touchdown in the new facility was scored by Joe Senser on an 11-yard pass from Tommy Kramer. The 1st regular-season game in the Metrodome was the 1982 onener on Sentember 12, when the Vikings

defeated Tampa Bay, 17-10. Rickey Young scored

the 1st regular-season touchdown in the facility on a 3-yard run in the 2nd quarter. 12TH PLAYOFF APPEARANCE - In a strike-shortened 9-game 1982 season, the Vikings won 3-of-their-last-4 regular-season

games to earn a post-season berth. FIRST DOME PLAYOFF GAME - On Jan. 9, 1983, the Vikings defeated Atlanta, 30-24, in a 1stround game that was the 1st playoff matchup in the Metrodome. Minnesota lost to the eventua Super Bowl Champion Redskins, 21-7, in the NFC semi-finals at RFK Stadium on Ian, 15, 1983. GRANT RETIRES - On Jan. 27, 1984, Bud Grant retired as Head Coach of the Vikings. In 17 seasons Grant led Minnesota to 12 playoff appearances, 11 division titles and 4 Super Bowls. His career regular-season record was 151-87-5 (.632)

STECKEL HIRED - Les Steckel, who was an offensive assistant with the Vikings for 5 seasons, was named the 3rd head coach in franchise history on Jan. 29, 1984. Steckel, who came to

the Vikings in 1979 after working as an assistant with the 49ers, was the youngest head coach in the NFL in '84 at age 38.

GRANT RETURNS - On Dec. 18, 1984, Bud Grant was re-hired as head coach. He replaced Les Steckel who guided the team in 1984 after Grant retired following the 1983 season.

GRANT RE-RETIRES - On Jan. 6, 1986 following the 1985 season, Bud Grant retired as head coach of the Vikings. He originally retired after the 1983 season but returned in '85. At the time of his retirement he was the 6th winningest coach in NEL history with 168 career wins, including playoffs. In 18 seasons he led the team to a 158-96-5 regular-season record.

BURNS HIRED - Longtime Vikings assistant coach Jerry Burns was named the 4th head coach in team history on Ian. 6, 1986. He served as the Vikings offensive coordinator from 1968-85. when the team won 11 division titles and played in 4 Super Bowls

TARKENTON ENSHRINED - On Aug. 2, 1986, Fran Tarkenton became the 1st player who spent the majority of his career with the Vikings to be inducted into the Pro Football Hall of Fame. He retired following the 1978 season with then NFL career records for passing yards (47,003), completions (3,686) and touchdown passes (342). He led the team to 6 NFC Central titles, 4 NFC Championship Games and 3 Super Bowls.

13TH PLAYOFF APPEARANCE — Despite a strike replacement unit that saddled the Vikings with 3 losses, the team made the playoffs as a wild-card entrant with an 8-7 record in 1987. It was the team's 1st postseason appearance under Jerry Burns

FIFTH NEC CHAMPIONSHIP GAME - The Vikings played the Redskins in the NFC Championship Game on Jan. 17, 1988, at RFK Stadium. Trailing 17-10, the Vikings drove to the Redskins' 6-yard line with a little over a minute left in the game but failed to get the ball into the end zone. Minnesota upset New Orleans, 44-10, at the Superdome and San Francisco, 36-24, at Candlestick Park in the first 2 rounds of the playoffs to earn a trip to the conference title game.

BOARD ADDS MEMBERS - Four people were added to the Vikings Board of Directors in 1988. Joining Max Winter, John Skoglund, Jack Steele, Sheldon Kaplan and Mike Lynn were Wheelock Whitney, Jave Dyer, Irwin Jacobs and Carl Poblad. PAGE ENSHRINED - On July 30, 1988, Alan Page became the 2nd player who spent the majority of his career with the Vikings to be inducted into the Pro Football Hall of Fame. Drafted by Minnesota in the 1st round in 1967, Page made the Pro Rowl 9 times. In 1971 he hecame the 1st defensive player to be named the NFI's Most Valuable Player by Associated Press. Page played on teams that won 10 NFC Central titles and played in 4 Super Bowls.

14TH PLAYOFF APPEARANCE - The Vikings won 6-of-their-last-7 games in 1988 to earn a wild-card berth into the playoffs. Minnesota finished with an 11-5 record then defeated the Rams, 28-17, on December 26 in a first-round playoff game at the Metrodome. The Vikings fell the following week to eventual Super Bowl winner San Francisco at Candlestick Park.

REMAINING FOUNDER LEAVES BOARD - In 1989, Max Winter, the last of the original 5 Vikings' founders on the team's Board of Directors, left the board. He also served as the team's president from 1965-87. He was replaced on the board by Gerald Schwalbach.

WALKER ACQUIRED - On Oct. 12, 1989, the Vikings acquired Herschel Walker from Dallas for Issiac Holt, David Howard, Darrin Nelson, Jesse Solomon, Alex Stewart, a 1st-round choice in 1992, conditional 1st-round choices in 1990 and '91, conditional 2nd-round choices in 1990, '91 and '92, and a conditional 3rd-round choice in 1992. The final result of the trade gave the Vikings Walker, a 3rd (Mike Jones), 5th (Reggie Thornton) and 10th-round choice (Pat Newman) in 1990 and a 3rd-round choice in 1991 (Jake Reed), while Dallas received all 5 players, a 1st, 2nd and 6th-round choice in 1990, a 1st and 2ndround choice in 1991 and a 1st, 2nd and 3rd-round choice in 1992

12TH DIVISION TITLE - The Vikings captured their 12th division title since 1968 by defeating the Cincinnati Bengals, 29-21, at the Metrodome in a Monday night game on Christmas Day in



The home-field advantage at Met Stadium helped the club become a perennial NFC power and claim the NFC Central title

1989. It also was Minnesota's 15th postseason appearance in the past 22 years. The Vikings finished the season with a 10-6 record but lost to eventual Super Bowl Champion San Francisco, 41-13, at Candlestick Park in the divisional playoffs on Ian. 6. 1990.

HEADRICK NAMED TEAM PRESIDENT — On Jan. 1, 1991, Roger Headrick became president and CEO of the Vikings. He replaced Mike Lynn as the person in charge of day-to-day operations of the club. In addition Headrick and Philip Mass replaced Jack Steele and Sheldon Kaplan on the board of directors.

BURNS RETIRES — On Dec. 3, 1991, Jerry Burns announced his retirement effective at the end of the season. In 6 seasons as Head Coach of the Vikings, Burns compiled a career record of 52-43 (547). He also led Minnesota to 3 playoff appearances, including a division title and an NFC Chambionship Game.

CHANGES ON BOARD — On Dec. 16, 1991, the team's ownership structure was reorganized. Inwin Jacobs and Carl Pohlad sold their shares to a group consisting of Vikings President/CEO Roger Headrick, John Skoglund, Jaye Dyer, Philip Mass, Mike Lynn, Wheelock Whitney, James Binger, Bud Grossman, Elizabeth MacMillan and Caml Sperry.

GREEN NAMED HEAD COACH — On Jan. 10, 1992, Dennis Green was named the 5th Head Coach in team history. He came to Minnesota after turning around a struggling Stanford University football program as head coach there from 1989–91.

13TH DIVISION TITLE — On Dec. 20, 1992 the Vikings defeated the Steelers, 6-3, at Three Rivers Stadium to earn the franchise's 13th divvision title. It also was Minnesota's 16th playoff season since 1968. Dennis Green also posted the most victories (11) and the 1st division title by a 1st-year head coach in team history.

17TH PLAYOFF APPEARANCE — In 1993, for the first time since 1974, the Vikings won their final 3 regular-season games to earn a Wild-Card playoff berth. It was the team's 17th postseason appearance since 1968. Minnesota lost to the Ciants, 17-10, in Ciants Stadium in a first-round playoff game on Jan. 9, 1994.

MOON ACQUIRED — On April 14, 1994 the Vikings taded a 4th-round draft choice in 1994 and a 3rd-round draft choice in 1995 to the Houston Oillers for quarterback Warrem Moon, who has thrown for more yardage and touchdowns as a professional than any other player. He set team season records for passing yards (4,264) in '94 and for completions (377) and touchdown passes (33) in '95.

GRANT ENSHRINED — On July 30, 1994, Bud Grant was inducted into the Pro Football Hall of Fame. He coached the Vikings from 1967-83 then again in '85. During his tenure Minnesota made the playoffs 12 times, won 11 division titles and played in 4 Super Bowls. Grant was the first person to be elected to the Pro Football Hall of Fame and the Canadian Football League Hall of Fame.

14TH DIVISION TITLE – On the final day of the 1994 regular season, the Vikings defeated the 49ers, 21-14, in a Monday night game to earn their 2nd NFC Central title in 3 seasons and their 3rd straight playoff berth. It also was Minnesota's 14th division title and 18th postseason appearance since 1966. Dennis Green became only the 7th NFL coach to lead his team to the playoffs in his first 3 seasons.

FINKS ENSHRINED — Former Vikings General Manager Jim Finks was inducted into the Pro Football Hall of Fame on July 29, 1995. During his decade with Minnesota, the team won 5 division titles and appeared in 2 Super Bowls. Finks passed away on May 8, 1994, and was inducted posthumously, represented by his family.

WINTER PASSES AWAY — Max Winter, who served as the owner and President of the Vikings from 1965-87, passed away on July 26, 1996. He was one of the prime forces bringing an NFL franchise to Minnesota and was a big factor in the building of the Metrodome and attracting Super Bowl XXVI to the Twin Cities.

1996, the Vikings defeated the Buccaneers, 21-10, in the Metrodome. After a Washington loss to Arizona later that day, Minnesota was guaranteed a playoff berth for the 19th time since 1968

and the 4th in 5 seasons under Dennis Green. The Vikings lost, 40-15, at Dallas in a first-round game on Dec. 28, 1996.

20TH PLAYOFF APPEARANCE – On Dec. 21, 1997, the Vikings beat the Colts in the regular season finale to reach the playoffs for the 20th time in team history and the 5th time in 6 seasons under Dennis Green. The Vikings went on the road and came back from 16 points down to defeat the NY Glants 23-22 at the Meadowlands on Dec. 27, 1997. It was the biggest comeback win in team playoff history and the 5th biggest postessons comeback in NFL history. The following week the Vikings lost, 38-22, to the San Francisco 49ers at 21cm Park in the Divisional Playoffs on Jan. 3, 1998.

KRAUSE ENSHRINED – On Aug. 1, 1998, Paul Krause was inducted into the Pro Football Hall of Fame. Krause played free safety with the Vikings from 1968-79 and the Redskins from 1964-67. He holds the NFL record for career interceptions with 81. Krause was selected to 8 Pro Bowls in his 15-year career.

BOARD AGREES TO SELL — On July 3, 1998, The Minnesota Vikings 10 owners voted unanimously to accept the bid of Texas businessman BJ. "Red" McCombs to purchase the Vikings. NFL APPROVES McCOMBS — On July 28, 1998, the NFL owners unanimously approved Red McCombs' purchase of the Vikings, finalizing

the change of ownership from the 10 previous owners to sole ownership by McCombs. GREEN CONTRACT EXTENDED — Head Coach Dennis Green received a 3-year contract extension on September 5, the day before the 1998

opener vs. Tampa Bay.
VIKINCS 15 WINS BEST IN TEAM HISTORY —
The VIKIngs won their 15th NFC Central Division
title in 1998 and became only the 3rd team in
NFL history to go 15-1 through the regular season
with their 26-16 win at Tennessee in the regular
season finale. The Vikings also established a
new NFL scoring record with 556 points, breaking
the mark of 54 set by the 1938 Redskins.

SIXTH NFC CHAMPIONSHIP GAME — The Vikings hosted Atlanta in the 6th NFC Championship game in franchise history with a berth in Super Bowl XXXIII on the line. The teams played to a 27-27 deadlock during regulation, forcing the game into overtime where the Falcons claimed a 30-27 Win. It was the first NFC Championship game played in the Metrodom.

ZZND PLÁYOFF APPEARANCE — The Vikings turned their 1999 season around, winning eight of the final 10 games to finish 10-6 and host a 1st-round playoff game vs. Dallas. Robert Smith set a team post-season record with 140 rushing yards in the Z7-10 win over the Cowboys. The Vikings fell 49-37 to eventual Super Bowl XXXIV champion St. Louis in the Divisional Round at the TMA Dome

CARTER NAMED MAN OF THE YEAR — Cris Carter was honored as the first recipient of the Walter Payton NFL Man of the Year Award for civic involvement, charity work and displaying high character on January 29, 2000, in a ceremony during Super Bowl week in Atlanta. The award was re-named after Payton, a Hall of Fame runnine back who died in 1993.

SMITH BREAKS TEAM RUSHING RECORD— Robert Smith surpassed Chuck Foreman's 20-year-old career rushing record in the team's 28-16 win at Chicago (10/15/00). Smith ended his career with 6,818 yards. He also established a new team record with 1,521 ushing yards on the season and held the team record with 29 career 100-yard games at the time of his retrement. 40th ANNIVERSARY TEAM ANNOUNCED — The

Vikings celebrated their 40th season of NFL flotball in 2000, highlighted by a luncheon on Neurona November 30 to introduce the Vikings 40th Anniversary Team. That night the Vikings topped Detroit 24-17 and Cris Carter caught his 1,000th pass on a 4-yard TD from Daunte Culpepper. Carter was only the 2nd player in NFL history to record 1,000 career receptions.

16TH DIVISION TITLE — The Vikings overcame every critic's expectations in 2000 to post an 11-5 regular-season record, win the franchise's 16th NFC Central title and made the 23rd playoft appearance in team history, ending in the 7th NFC Championship game at Ciants Stadium. YARY ENSHRINED — On August 4, 2001, Ron Yary was enshrined in the Pro Football Hall of



Orlando Thomas (42) and the Vikings defense was opportunistic in forcing turnovers under Dennis Green.

Fame. Yary played 14 seasons with Minnesota and played in 4 Super Bowls and 7 Pro Bowls during his career.

TICE REPLACES GREEN — On January 4, 2002, Mike Tice replaced Dennis Green on the sideline for the Vikings. Tice coached the 2001 regular season finale at Baltimore. Green assembled a 97-62 regular season record at the helm of the Vikings. Green led the team to 4 NFC Central Division titles and twice played in the NFC Championship game.

TICE NAMED HEAD COACH — On January 10, 2002 Mike Tice was named the 6th Head Coach in Vikings history. Tice is the 3rd of the 6 Vikings Head Coaches to be promoted from within the team's coaching ranks but is the 1st Head Coach to have played for the Vikings.

NFL RE-ALIGNS — The 2002 season marked the re-alignment of the NFL as the League expanded to 32 teams when the Houston Texans joined as an expansion franchise. The NFL re-aligned into 8 divisions of 4 teams each. The Viklings moved into the newly-formed NFC North after years in the NFC Central

VIKINGS LEAD NFL IN RUSHING – The 2002 Vikings led the NFL in rushing for the first time in team history with 2,507 yards for the season, an average of 156.7 yards per game. The team also established an NFL mark by becoming the 1st team to make a successful 2-point conversion to win a game when Daunte Culpepper scored on a 2-point run with .05 remaining in the game to give the Vikings a 32-31 win at New Orleans on December 15, 2002. Culpepper proved to be a dangerous runner himself in 2002, setting team records for attempts (106), yards (609) and rushing TDs (10) by a QB.

VIKINGS OFFENSE RANKS #1 — The 2003 VIkings became the 1st squad in franchise history to finish the season with the #1 ranked offense in the NFL, averaging 393.4 yards per game and scoring an average of 26.0 points per game. ELLER ENSHRINED — On August 8, 2004, Carl Eller was enshrined in the Pro Football Hall of Fame. Eller, the Vikings career sacks leader, was a member of the vaunted Purple People Eaters defense.

WILF FAMILY TAKES OWNERSHIP – An investment group led by brothers Zygmunt and Mark Wilf were unanimously approved as the new owners of the Vikings by their fellow NFL owners on May 25, 2005. The Wilfs, owners of a real estate development company in New Jersey, took ownership in mid-June from former owner Red McCombs, who had owned the club since 1998. Joining the Wilfs ownership group is cousin Leonard Wilf, Reggle Fowler, David Mandelbaum and Alan Landis.

CHILDRESS TAKES THE HELM — The Vikings named Brad Childress the 7th head coach in

the history of the franchise on January 6, 2006. Childress comes to the Vikings after seven seasons with the Philadelphia Eagles, spending the 2002-05 seasons as offensive coordinator. VIKINGS UNVEIL NEW UNIFORMS — The franchise made the most dramatic change to its uniforms in the history of the team during the 2006 offseason. The team unveiled the new uniforms before an enthusiastic crowd at Mall of America on April 27, 2006.

#### VIKINGS SEND 4 LINEMEN TO PRO BOWL

 The 2006 Vikings strong play along the defensive and offensive lines was recognized league-wide as C Matt Birk, G Steve Hutchinson, DT Kevin Williams and DT Pat Williams all earned Pro Rowl honors.

ROOKIE RUNS TO RECORDS — In only his 5th NFL game, rookie RB Adrian Peterson broke the team record for rushing yards in a game with 224 at Chicago (10/14/07). Three weeks later he topped that by setting the NFL single-game rushing record with 296 yards vs. San Diego (11/4/07). He went on to lead the NFC in rushing with 1,341 yards, was named All-Pro, NFL Offensive Rookie of the Year, started in the Pro Bowl and took home game MVP honors.

SOLID FARN PRO BOWL TRIPS – The Vikings sent 7 players to Hawaii for the Pro Bowl, the most to earn the honor since the 2000 season. The team was represented by C Matt Birk, G Steve Hutchinson, 5 Darner Sharper, FP Tony Richardson, DT Kevin Williams, DT Pat Williams and RB Adrian Peterson.

BLOCKBUSTER TRADE LANDS ALLEN — The Vikings struck a deal with Kansas City to trade 2007 NFL sack leader DE Jared Allen to the club for the Vikings 1st-round (#17) pick in the 2008 Draft, a pair of 3rd-round picks in 2008 and a swap of 6th-round choices.

ZIMMERMAN ENSHRINED — On Aug. 2, 2008, T Gary Zimmerman was inducted into the Pro Football Hall of Fame. Zimmerman started all 108 games he played for the Vikings.

VIKINGS CLAIM FIRST NFC NORTH TITLE — The Vikings rattle off 9 wins in their last 12 games of 2008 to capture their 1st division title since 2000 and the team's 1st NFC North Championship since the NFC Central was realigned in 2002. PETERSON LEADS NFL IN RUSHING. — Second-year RB Adrian Peterson set a team record with 1,560 yards rushing to become the 1st-ever Viking to I set his NFL in suching Deterson broke.

with 1,760 yards rushing to become the Ist-ever Viking to lead the NFL in ushing. Peterson broke the 100-yard barrier 10 times during the season. **RUSHING DEFENSE DYNASTY** — The Vikings become the first defense since the 1970 merger to rank No. 1 in the NFL against the run for 3 straight years. Minnesota gave up just 76.9 yards per game to lead the league.

VIKÍNGS LOSE FOUNDINÉ FATHER — One of the Vikings original stockholders and most-adamant supporters, Don McNeely passed away in March of 2009. In addition to his role in helping build the Vikings tradition, McNeely was revered as one of Minnesota's great philanthropists. McNeely was an ardent supporter of the arts and also donated large gifts to the Minnesota State Fair, St. John's University, the Warner Nature Center and the Como Conservatory.

MCDANIEL ENSHRINED — G Randall McDaniel was inducted in the Pro Football Hall of Fame on August 8, 2009. McDaniel started 12 consecutive Pro Bowls (1989-2000), 202 consecutive games and missed only 2 games his entire career after being a 1st-round pick by the Vikings in 1988. FAVRE SIGNS WITH VIKINGS — A long-time nemesis, Brett Favre signed with the Vikings on August 18, 2009. Favre went on to have the best statistical season of his career, throwing for 4, 202 yards, 33 TDs and 7 INTs with a 107.2 passer rating, while also setting the NFL record for consecutive games started, a mark formerly held by Viking Lepend lim Marshall.

BACK-TO-BACK DIVISION TITLES — The Vikings finished the regular season with a 12-4 mark to capture its 2nd consecutive NFC North title. It marked the first time Minnesota achieved the feat since 1977-78.

HARVIN NAMED RODKIE OF THE YEAR — Rookie WR/KR Percy Harvin burst on the scene and earned Associated Press Offensive Rookie of the Year and was also named Pro Football Weekly/ PFWA Offensive Rookie of the Year and Pepsi NFL Rookie of the Year. Harvin set team records with 2,081 all-purpose yeards and 2 TDs on kick



The Vikings 2009 season was one of the most memorable in team history. The advanced to the NF title game at New Orleans and featured 10 players who earned Pro Bowl honors. L-R: Bryant McKinnie, Steve Hutchinson, Brett Favre, Adrian Peterson, Jared Allen, Heath Farwell, Kevin Williams, Percy Harvin and Sidney Rice. Not pictured, Antoine Winfield.

returns, while sharing the NFL rookie lead with 60 receptions for 790 yards. He earned a Pro Bowl berth as a return man.

10 VIKINGS EARN PRO BOWL BERTHS — The Vikings led the NFL and tied a team record with 10 players earning Pro Bowl honors. The unit featured 4 players who made their 1st Pro Bowl-Heath Farwell, Bryant McKinnie, Sidney Rice and Percy Harvin. They were joined by Brett Favre, Steve Hutchinson, Adrian Peterson, Jared Allen, Keyin Williams and Antoline Winfield.

EIGHTH NFC CHAMPIONSHIP GAME – The Vikings traveled to New Orleans in the 8th NFC Championship game in franchise history for a chance to play in Super Bowl XLIV in South Florida. The teams played to a 28-28 tie in regulation, forcing the game into OT where the Saints hit a 40-yard FC in the extra period to claim a 31-28 victory.

RANDLE ENSHRINED — DT John Randle was inducted into the Pro Football Hall of Fame on August 7, 2010 following a 14-year career, including 11 years as a Vikings (1990-2000). He was named to NFL Team of the Decade for the 1990s and led or tied for the team lead in sacks 9 times in his 11 Vikings seasons.

FRAZIER REPLACES CHILDRESS — Defensive Coordinator/Asst. Head Coach Leslie Frazier took over coaching the team after 10 games in 2010 when Brad Childress was replaced. Frazier won his 1st game as Interim Head Coach on 11/28/10 at Washington.

RODE COLLAPSE CAUSES CHAOTIC 2010 – Heavy snows and inclement weather caused the Metrodome roof to collapse in the early morning hours of December 12, 2010, forcing the final 2 home games of the 2010 season to be moved from the facility. The Vikings played host to the NY Giants in Detroit at Ford Field on 12/13 and the club's final home game was played at the University of Minnesots's TCF Bank Stadium, a Monday Night Football contest against Chicago on 12/20. The team had a road game against Philadelphia postponed due to weather from Sunday night, 12/26, to Tuesday night, 12/28. SO GREATEST VIKINGS CAPS 50TH SEASON

– Vikings legends reunited for a celebration of the storied history of the Vikings' franchise during a weekend of activities leading up to the Monday Night Football game versus Chicago on December 20, 2010. The team unveiled the 50 greatest Vikings and they were introduced to fans at halftime of the snowy game at TCF Bank Stadium. The snowy atmosphere was fitting and marked the first outdoor home game for the Vikings since the 1981 Met Stadium finale on 12/20/81, 30 years to the day.

FRAZIER NAMED HEAD COACH — After serving as Interim Head Coach for the final 6 games of the 2010 season, Leslie Frazier was named the Head Coach on Monday, January 3, 2011, the day after the 2010 regular season finale. Frazier moster d 3-3 mark in the interim role.

MADIEU WILLIAMS NAMED NFL MAN OF THE YEAR – On Feb. 6, 2011 Vikings S Madieu Williams became only the 2nd Vikings player, joining Cris Carter, to earn Walter Payton Man of the Year honors from the NFL.

ALLEN BREAKS TEAM SACK RECORD — DE Jared Allen had one of the best seasons for a pass rusher in NFL history in 2011. Recording 22.0 sacks, Allen broke Chris Doleman's team record of 21.0 sacks in a season and fell just .5 sack short of the NFL's single-season sack record.

SPIELMAN NAMED GENERAL MANAGER — On January 3, 2012, Rick Spielman was named the team's General Manager. He had previously been the Vikings Vice President of Player Personnel from 2006-2011.

DOLEMAN ENSHRINED — DE Chris Doleman was inducted into the Pro Football Hall of Fame on Aug. 3, 2012 following a 15-year career, including 10 as a Viking. His 150.5 sacks was 4th all-time in the NFL at the time of his retirement.

NEW STADIUM DEAL APPROVED – In May 2012, a bill for a new Minnesota Vikings stadium was passed through the Minnesota legislature and signed by Governor Mark Dayton. Funded by the Vikings, the State of Minnesota, and the City of Minneapolis, the new stadium will be located on the current Metrodome site. Cround was broke for the stadium in December of 2013.

PETERSON POSTS EPIC SEASON — Adrian Peterson had a season for the ages, coming back from a severe knee injury at the end of 2012 to set a franchise record and post the 2nd-best rushing season in NFL history with 2,097 yards. Peterson broke Robert Smith's Vikings career rushing mark in the 1st game of the season. Peterson went on to become only the 3rd Vikings player to earn Associated Press MVP honors for his efforts along with AP Offensive Player of the Year, 1st-Team All-Pro and Pro Bowl honors.

TURNAROUND EARNS PLAYOFF BERTH — The Vikings rebounded from a 3-13 mark in 2012 to go 10-6 and earn a Wild Card Playoff berth in 2013, the biggest single-season win improvement in team history at +7.

CARTER ENSHRINED – WR Cris Carter was inducted into the Pro Football Hall of Fame on Aug. 4, 2013. Carter holds the Vikings career receptions, yards and TDs records. Carter was a 4-time All-Pro and 8-time Pro Bowler during his 16 NFL seasons.

VIKINGS HOST REGULAR SEASON NOME GAME IN LONDON — The Vikings played the 1st regular season game in franchise history outside of the United States in a 34-27 win over Pittsburgh at London's Wembley Stadium in the International Series on September 29, 2013. The Vikings had previously played a preseason game at Wembley in 1983 against the St. Louis Cardinals.

ROOKIE CORDARRELLE PATTERSON SETS UNBREAKABLE RECORD – In only his 7th career game, rookie WR/KR Cordarrelle Patterson tied an NFL record for the longest play in league history and set the mark for longest KD return with his 109-yard TD vs. Green Bay on Dct. 27, 2013. The only other 109-yard play came in 2007 against the Vikings at Mall of America Field when Antonio Cormartie returned a Vikings

GROUNDBREAKING ON NEW STADIUM — Vikings ownership and management, state leaders and elected officials joined together to officially break ground on the new stadium building project on December 3, 2013.

missed FG 109 yards for a score

ALL MALL OF AMERICA FIELD TEAM TEAM — Fan voting on Vikings.com selected a 27-member team and head coach of Vikings alums that played most of their careers with the club at Mall of America Field at HHH Metrodome.

LAST GAME IN THE DOME – After calling Mall of America Field at HHH Metrodome home for 32 seasons, the Vikings played the final game in the stadium in the 2013 season finale. Minnesota topped Detroit 14-13 to send the stadium out on a winning note.

#### ZIMMER HIRED AS 9TH COACH IN TEAM HISTORY

 Cincinnati Bengals defensive coordinator Mike Zimmer was hired as the 9th coach in Vikings history on January 15, 2014. The veteran defensive coach comes to Minnesota with 20 seasons of NFL experience under his belt and a Super Bowl victory with Dallas.
 MINNESOTA AWARDED SUPER BOWL LII AT

MINNESOTA AWÁRDED SUPER BOWL LII AT NEW STADIUM IN 2018 – Minnesota's bid for Super Bowl LII was successful when selected on May 20, 2014 as the host community for the world-renowned event. The game itself will be played at the New Minnesota Stadium but the entire greater Twin Cities metro area will accomodate the week lone festivities.

VIKINGS RETURN TO OUTDOOR FOOTBALL – On August 8, 2014 in a preseason game vs. Oakland, the Vikings returned to the elements playing home games outdoors for the first time since 1981 for 2 seasons at TCF Bank Stadium on the campus of the University of the Minnesota while U.S. Bank Stadium was being constructed. ZIMMER REA BEGINS WITH WIN – On September 7, 2014, Head Coach Mike Zimmer won his first game in dominating fashion beating the St. Louis Rams 34-6 on the road in the

season onener

BUD GRANT WAY UNVEILED - At an unveiling ceremony on December 1, 2014, the Vikings and the city of Minneapolis honored former Head Coach Bud Grant with a street named in his honor outside of the new Minnesota Stadium TINGELHOFF ENSHRINED - C Mick Tingelhoff was inducted into the Pro Football Hall of Fame on August 8, 2015. Tingelhoff played in 240 consecutive games and didn't miss a game in his 17-year career. Tingelhoff was a 7-time All-League selection and was named to 6 consecutive Pro Bowls. As a part of Tingelhoff's enshrinement, the Vikings played the Steelers in the Hall of Fame Game on August, 9, the 4th time the Vikings have participated in the Hall of Fame Game.

ZIMMER CAPTURES 1ST NFC NORTH TITLE — The Vikings closed the 2015 regular season with 3 straight wins, including a 20-13 victory over the Packers at Lambeau Field in the finale on

the Packers at Lambeau Field in the finale on Jan. 3, 2016. The road win secured Minnesota's 1st NFC North title since 2009 and 1st playoff appearance since 2012.

ADRIAN PETERSON WINS RUSHING TITLE — For the 3rd time in his career, Adrian Peterson lead the NFL in rushing yards running for 1,485 yards in 2015.

COLDEST GAME IN FRANCHISE HISTORY – The Vikings hosted the Seattle Seahawks on Jan. 10, 2016, in the Wildcard Round of the playoffs in the coldest game in franchise history. The temperature at kickoff was minus-6 degrees Fahrenheit with a wind chill of negative 25 with a capacity crowd at TCF Bank Stadium in the last outdoor game played in Minnesota.

U.S. BANK STADIUM OPENS – Erected at the site of the Metrodome, U.S. Bank Stadium opened it's doors in July 2016. Luke Bryan and Metallica concerts and an international soccer match between Chelsea and AC Milan were the

opening events in the new stadium.

BREAKING GROUNDIN IN EAGAM — The Vikings broke ground on their new training facility- the Twin Cities Orthopedics Performance Center- in Eagan on August 2. The facility will open in spring 2018 as the Vikings headquarters for football and business operations.

U.S. BANK STADIUM OPENS FOR PLAY — The Vikings hosted the San Diego Chargers in a preseason contest played on Aug. 28, 2016 and the Green Bay Packers in the first regular season game at U.S. Bank Stadium in a primetime game on Sunday Night Football on Sept. 18, 2016, a 17-14 Vikings win to kick off the home slate. Kyle Rudolph scored the 1st Vikings TD on a pass from Sam Bradford.

#### NINTH NFC CHAMPIONSHIP GAME BERTH

— The Vikings overcame key injuries early in the season to notch a 13-3 regular season and advance to the NFC Championship Game, earning the 2nd NFC North title and 2nd playoff berth in head coach Mike Zimmer's 4 seasons. The Vikings hosted New Orleans for an NFC Divisional Round playoff, the 1st playoff game at U.S. Bank Stadium.

MINNESOTA HOSTS SUPER BOWL LII - The state hosted the Super Bowl for the 2nd time, 26 years after playing host to Super Bowl XXVI at the Metrodome. Philadelphia topped New England 41-33 to claim the Lombardi Trophy, Justin Timberlake performed at halftime and Pink sang the national anthem.

TWIN CITIES ORTHOPEDICS PERFORMANCE CENTER OPENS — State of the art TCO Performance Center opened as the new daily home of the Minnesota Vikings in Eagan. The facility features 4 outdoor practice fields, an indoor field and TCO Stadium field. The facility opened for business on March 5, 2018 and houses all football and business functions for the team. COUSINS SIGNS AS TOP FREE AGENT — The Vikings signed coveted free agent QB Kirk Cousins to a blockbuster deal on the first day of free agency in 2018, luring the former Washington signal-caller to take the helm of the Vikines of ffers.

VIKINGS MUSEUM OPENS — As part of the TCO Performance Center complex, the team opened the Minnesota Vikings Museum, an interactive look at the history of the team

NEW TRAINING CAMP TRADITION – The Vikings spent the 2018 training camp at TCO Performance Center, a first for the club after holding training camps on-campus at Bemidji (1961-65) and Mankato (1966-2017).

MOSS ENSHRINED – WR Randy Moss was inducted into the Pro Football Hall of Fame on Aug. 4, 2018. Moss was Rookie of the Year in 1998, ranks 2nd in team history for catches, yards and receiving TDs. Earned 3 All-Pro and 5 Pro Bowl honors with the Vikings in 8 seasons. JORDAN HONORED – TE Steve Jordan was inducted into the Vikings Ring of Honor on Oct. 24, 2019 at halftime of the Thursday Night Football win over Washington at U.S. Bank Stadium. The 3rd-leading recewier in team history, Jordan went

UNSETTLEO OFFSEASON—The spring of 2020 was one of the most unprecedented in the history of the nation as the Coronavirus pandemic forced businesses to close, travel to shut down and social distancing became the norm. The Vikings were unable to hold a normal offseason with players and coaches working on-site. The 2020 Draft was de remotely and the club's offseason meetings were done by video conference.

SOCIAL JUSTICE AWARENESS RISES—The aftermath of George Floyd's death in Minneapolis led to protests in the Twin Cities and across the world calling for reform and renewed emphasis on social justice. The Vikings leaned on their player-led Social Justice Committee and support from ownership to help navigate the emotional times. The team announced a S5 million donation from the Wilf family for social justice initiatives in Minnesota and across the country and a scholarship funded in Floyd's name for African American students going on to post-secondary education.

HUTCHINSON iNDUCTED - G Steve Hutchinson was slated for inducted into the Pro Football Hall of Fame on August 8, 2020 but ceremonies were postponed until 2021. Hutchinson played for the Vikings 2006-11, helping Adrian Peterson set the NFL record with 296 rushing yards against San Diego in 2007. Hutchinson was a 7-time AP All-Pro honoree, was selected to the 2000's Team of the Decade.

COVID19 ALTERS PLANS- The 2020 NFL offseason program became a virtual experience with meetings taking place remotely. The preseason was cancelled and crowds for home games were eliminated or severely limited. The Vikings opened their 60th season of play to an empty U.S. Bank Stadium when hosting Green Bay in the season opener. The Vikings were unable to welcome fans to home games in 2020 and had severly limited crowds in only 4 road games - at Indianapolis, Houston, Tampa Bay and New Orleans, drawing a season-high 16,031 at Tampa. WILLIAMS RECOGNIZED - DT Kevin Williams was named to the Vikings Ring of Honor in 2021. making him only the 3rd DT in team history to reach the Ring. A 1st-round pick in 2003 (#9 overall), Williams played 11 seasons with the Vikings, earning 6 Pro Bowl berths and 5 times was a 1st-Team Associated Press All-Pro. LEADERSHIP CHANGES - The team hired Kwesi Adofo-Mensah as General Manager and Kevir O'Connell as Head Coach entering the 2022 season. Both enter their first seasons in the roles, replacing Rick Spielman and Mike Zimmer respectively.



U.S. Bank Stadium's state-of-the-art features have attracted top national events. The stadium hosted Super Bowl LII 2018, the X Games for several years and the NCAA Men's Final Four in 2019.

# VIKINGS COACHING HISTORY

Years	Head Coach	Total Games	Regular Season (%)	Playoffs (%)	Overall (%)
1961-66	Norm Van Brocklin	84	29-51-4 (.369)	0-0-0 (.000)	29-51-4 (.369)
1967-83, '85	Bud Grant	281	158-96-5 (.620)	10-12-0 (.454)	168-108-5 (.607)
1984	Les Steckel	16	3-13-0 (.188)	0-0-0 (.000)	3-13-0 (.188)
1986-91	Jerry Burns	101	52-43-0 (.547)	3-3-0 (.500)	55-46-0 (.544)
1992-2001	Dennis Green	171	97-62-0 (.610)	4-8-0 (.250)	101-70-0 (.591)
2001-05	Mike Tice	67	32-33-0 (.492)	1-1-0 (.500)	
2006-10	Brad Childress	77	39-35-0 (.527)	1-2-0 (.333)	40-37-0 (.519)
2010-13	Leslie Frazier	55	21-32-1 (.398)	0-1-0 (.000)	21-33-1 (.391)
2014-21	Mike Zimmer	134	72-56-1 (.558)	2-3-0 (.400)	74-59-1 (.552)
2022	Kevin O'Connell				
Total		986	503-421-11 (.544)	21-30-0 (.412)	524-451-11 (.537)











Norm Van Brocklin

Bud Grant

Les Steckel

Jerry Burns

Dennis Green











Mike Tice

**Brad Childress** 

Leslie Frazier

Mike Zimmer

Kevin O'Connell

Norm Van Brocklin - Named Vikings Head Coach on January 18, 1961...The former quarterback had retired from the NFL following the 1960 season after 12 professional seasons with the Los Angeles Rams (1949-57) and Philadelphia Eagles (1958-60)..."The Dutchman" led the Eagles to the NFL crown in 1960 and was the League MVP... Set an NFL record with 554 passing yards in the 1951 season opener...Threw for 23,611 yards and 173 TDs in his NFL career and played in 10 Pro Bowls...Inducted into the Pro Football Hall of Fame in 1971...Coached 84 games with the Vikings with a 29-51-4 record....Went on to coach the Atlanta Falcons from 1968-73...Born March 15, 1926, in Eagle Butte, SD...Died May 2, 1983...Attended Oregon where he was an Ali-American.

Bud Grant - Named Vikings Head Coach on March 10, 1967...Came to Minnesota following a successful coaching career in the Canadian Football League with the Winnipeg Blue Bombers, leading the team to 4 Grey Cup championships and playing in the game 6 times...Coached the Vikings in 281 total games, retiring after the 1983 season only to be coaxed back to coach the team again in 1985 before retiring for good...Led Vikings to Super Bowl IV, VIII, IX and XI...Won 11 Central Division titles and made 12 appearances in the playoffs...Member of both the CFL and Pro Football Halls of Fame...Inducted into Vikings Ring of Honor in 1998...Born May 20, 1927 in Superior. WII. Resides in Bloomington. MMI...An avid outdoorsman who travels the world hunting and fishing.

Les Steckel - Named Head Coach on January 29, 1984...Coached the Vikings for the 1984 season, finishing 3-13...Served as an offensive assistant with the Vikings 1979-83...Came to Minnesota in 1979 after working on the San Francisco 49ers staff....Was the youngest Head Coach in the NFL in 1984 at age 38...Born July 1, 1946, in Whitehall, PA...Began his playing career at Kansas as a walk-on, playing 4 seasons for the Jayhawks as a running back...Worked for Senator Robert Kennedy's campaign as a volunteer following his 1968 graduation...Joined the Marine Corps and served as an infantry Lieutenant, seeing combat in Vietnam...Left the service in 1972 and began his coaching career at Colorado, working with the Buffaloes from 1972-76, the US Naval Academy in 1977 and the 49ers in 1978.

Jerry Burns - Named Vikings Head Coach on January 6, 1986...Served as Vikings offensive coordinator from 1968-85, guiding the team to 4 Super Bowl berths and 11 Central Division titles...Served as Vikings Head Coach 6 seasons, 1986-91...Coached the team in 101 total games, going 52-43 in the regular season and 3-3 in the play-offs...Led the Vikings to the NFC Championship game in 1987. earning upset wins at New Orleans and San Francia ongs the way before failing to the Redskins 17-10 in Washington...Won the NFC Central in 1989...Coached in 6 Super Bowls, 4 as Vikings offensive coordinator and 2 as the Green Bay Packers' defensive backs coach in Super Bowls I and III. Played QB for Michigan on the 1950 Rose Bowl team...Began his caching career in 1951 at University of Hawaii...Head Coach at the University of lower from 1961-65...Inducted into Vikings Ring of Honor in 2003...Bom planuary 4, 1972...Resides in Eden Prairie, MN.

Dents Green - Named Vikings Head Coach on January 10, 1992...Came to Minnesota after reviving the Stanford University football program, serving as Head Coach from 1989-91, the only Vikings Head Coach to come directly from the college ranks...Coached 171 total games in 10 seasons with the Vikings, leading the team to 4 Central Division titles and the NFC Championship game twice...Wikings made the playoffs 8 of Green's 10 seasons and the 1998 club set the NFL single-season scoring record at 556 points, averaging 34.8 points per game...An advocate of community involvement, Green initiated Community Tuesdays, which had players active in the Twin Cities on their day off, a concept that spread to the entire National Football League...Born February 17, 1949 in Harrisburg, PA...Died July 21, 2016...Named NFL Coach of the Verai in 1992 by the Washington Touchdown Club and in 1998 by Sports Illustrated and the Maxwell, In...Inducted into Vikings Ring of Honor in 2018.

Mike Tice - Named Vikings Head Coach on January 10, 2002 after serving as the team's coach for the final regular season game of the 2001 season...Became the 1st Vikings player to go on and serve as Head Coach...Enjoyed a 14-year NFL playing career as a TE, including 1992-93, '95 with the Vikings...Played in 177 career games with Seattle, Washington and Minnesota...Originally signed by Seattle as a rookie free agent QB in 1981...Born February 2, 1995, in Bayshore, NY...Began coaching career with Minnesota Vikings as TE coach in 1996...Coached offensive line from 1997-2001 and added title of Assistant Head Coach in 2001.

Brad Childress - Named Vikings Head Coach on January 6, 2006...Led Vikings to consecutive NFC North titles in 2008-09...Won first game with Vikings over Washington on Monday Night Football...Joined the Vikings after 7 seasons with Philadelphia, working from 2002-05 as the Eagles' offensive coordinator...Helped guide Eagles to Super Bowl XXXIX...Coached at University of Wisconsin from 1991-98...Cot first taste of NFL coaching with Indianapolis Colts in 1985...Started coaching career at University of Illinois from 1998-84...Born June 27, 1956 and raised in Aurora, I.L.

Leslie Frazier - Named Vikings Head Coach on January 3, 2011 after serving as Interim Head Coach for final 6 games of 2010 season, going 3-3...Finished 21-32-1 as Head Coach in the regular season...Made his 1st and only playoff appearance as Vikings head coach in 2012 after going 10-6... Led the the biggest single-season tumaround in team history and finished tied for 3rd in Coach of the Year voting in 2012...Won 1st game as interim coach at Washington (11/28/10)...Wikings Defensive Coordinator

2007-10...Played for Divison rival Chicago from 1981-86, starting at CB on Bears Super Bowl XX championship team...Entered NFL as assistant coach with Philadelphia in 1999...Began coaching career in 1988 at tiny Trinity College in suburban Chicago, starting the football program from the ground up as the 1st coach in program history...Part of Super Bowl winner with Chicago as a olaver and Indianaoolis as an assistant coach...Bom Andril 3, 1959 in Columbus. MS.

Mike Zimmer - Named Vikings Head Coach on January 15, 2014...Posted 74 wins, including playoffs, in 8 seasons as head coach, advancing to 2017 NFC Championship Came after a 13-3 regular season...Earned 2015 and 2017 NFC North Division titles and led team to 5 playoff games...Vikings ranked #1 in NFL total defense in 2017...Served as a defensive coordinator for the previous 14 seasons for Cincinnati (2008-13), Atlanta (2007) and Dallas (2000-65)...Part of 13 playoff teams in his NFL tenure and teams that have won 9 Division titles...Coached Cowboys DBs when team won Super Bowl XXX over Pittsburgh...Had a top-7 defense 4 of his final 5 seasons with Cincinnati...Before moving to the NFL ranks with Dallas in 1994 he spent 15 seasons coaching at the collegiate level where he spent his final 5 seasons as defensive coordinator at Washington State from 1989-93...Was at Weber State from 1981-88 serving as defensive coordinator from 1989-88...Entered the coaching profession at Missouri where he served as an assistant from 1979-80...Played QB and then later LB at Illinois State...Wife, Vikki, passed in 2009...Born June 5, 1956 in Peoria, IL.

Kevin O'Connell - Named 10th Vikings Head Coach on February 16, 2022... Joined Vikings from Super Bowl LVI champion LA Rams, where he served as Offensive Coordinator in 2020 and '21 and was O C in Washington in 2019... Helped Rams WR Cooper Kupp earn 2021 NFL Offensive Player of the Year and Super Bowl MVP honors... Began coaching career with Cleveland in 2015... Coached in San Francisco ('16) and Washington ('17-19)...Was a 3rd-round draft pick by New England in 2008, going on to play for NY Jets from 2009-11 when the Jets went to consecutive AFC title games in 2009 and '10...Played (0B at San Diego State from 2004-07...Born May 25, 1985 in Nashville, TN.

# VIKINGS ALL-TIME COACHING STAFFS

#### HEAD COACH

#### YEARS

orm Van Brocklin 1961-6

Walt Yowarsky, Darrel Brewster (1961-63), Harry Gilmer (1961-64), Stan West (1961-63), Tom McCormick (1963-66), Marion Campbell (1964-66), Lew Carpenter (1964-66), Jack Faulkner (1965), Jim Carr (1966).

#### Bud Grant 1967-

Buster Mertes, John Michels, Jim Carr (1967-68, 1978-81), Bob Hollway 1967-70, '78-83), Jerry Burns (1968-83), Neill Armstrong (1969-77), Jack Patera (1969-75), Jocko Nelson (1977-78), Buddy Ryan (1976-77), Murray Warmath (1978-79), Floyd Reese (1979-83), Les Steckel (1979-83), Tom Cecchini (1980-83), Jed Hughes (1982-83).

#### Les Steckel 198

Tom Batta, Raymond Berry, Bud Bjornaraa, Dean Brittenham, Jerry Burns, Ross Fichtner, Bob Hollway, Bob Leahy, Buster Mertes, John Michels, Dan Radakovich, Floyd Reese, Dick Rehbein, Mike Sweatman.

#### ud Grant 1985

Tom Batta, Jerry Burns, Pete Carroll, Bob Hollway, John Michels, Floyd Reese, Dick Rehbein, Marc Trestman, Paul Wiggin.

#### lerry Burns 1986-9

Tom Batta, John Michels, Dick Rehbein, Paul Wiggin, Pete Carroll (1986-89), Bob Hollway (1986), Monte Kiffin (1986-89, '91), Floyd Peters (1986-90), Bob Schnelker (1986-90), Marc Trestman (1986, '89-91), John Brunner (1987-91), Rollie Dotsch (1987), Jerry Brown (1988-91), Maxie Baughan (1989-91), Tom Moore (1989-91), Tom M

#### Dennis Green 1992-2001 (Mike Tice coached last game of 2001)

Richard Solomon (1927-01), Steve Wetzel (1992-01), Tom Batta (1992-93), Jack Burns (1992-93), Brian Billick (1992-98), Tom Dungy (1992-95), Monte Kiffin (1992-94), John Michels (1992-93), Tom Mone (1992-93), Willie Shaw (1992-93, 2001), John Teerlinck (1992-94), Tyrone Willingham (1992-94), Mike Wolf (1992-94), Chris Foerster (1993-95), Carl Hargrave (1994-2001), Foge Fazio (1995-99), John Levra (1995-97), Chip Myers (1995-98), Ray Sherman (1995-97, '99), Jeff Friday (1996-98), Tom Olivadotti (1996-99), Mike Tice (1996-2001), Dave Atkins (1997-99), Wade Harman (1997-98), Hubbard Alexander (1998-99), Andre Patterson (1998-99), Dan Dalton (1999-2001), John Kasper (1999), John Tice (1999-2001), Alex Wood (1999-2001), Charlie Baggett (2000-01), John Fontes (2000), Chuck Knox, Jr. (2000-01), Daryl Lawrence (2000-01), Sherman Lewis (2000-01), Emmitt Thomas (2000-01), Fred von Appen (2000), Brian Baker (2001), Gary Zauner (1994-01), Trent Walters (1994-01), Keith Rowen (1994-96), Jerry Rhome (1994), Mark Asanovich (1995)

#### Mike Tice 2002-05

Charlie Baggett (2002-04), Brian Baker (2002-05), Pete Bercich (2002-05), Ted Cottrell (2004-05), Dean Dalton (2002-05), Mark Ellis (2004-05), Jay Hayes (2002), Chuck Knox, Jr. (2002-05), Dayl Lawrence (2002-03), Scott Linehan (2002-04), Steve Loney (2002-05), George O'Leary (2002-03), Jim Panagos (2002-05), Willie Shaw (2002-03), John Tice (2002-05), Steve Wetzel (2002-03), Alex Wood (2002), Randy Hanson (2003-05), Kevin Ross (2003-05), Kurtis Shultz (2004-05), Busty Tillman (2003-05), Wes Chandler (2005), Foge Fazio (2005), Bright Olson (2005), Jerry Rhome (2005).

#### Brad Childress, Leslie Frazier 2006-10 (Frazier coached final 6 games of 2010)

Juney Barnett (2006-10), Darrell Bevell (2006-10), Eric Bieniemy (2006-10), Brendan Daly (2006-08), Karl Dunbar (2006-10), Paul Ferraro (2006-08), Ryan Ficken (2007-10), Leslie Frazier (2007-10), Igono Glenn (2009), Jim Hueber (2006-10), Jeff Imamura (2006-10), Jimmie Johnson (2006-10), Tom Kanavy (2006-10), Derek Mason (2007-09), Clay Matchett (2006), Pat Morris (2006-10), Brian Murphy (2006-10), Chad O'Shea (2006-10) Agard Pagac (2006-10), Dennis Polian (2009-10), Diron Reynolds (2009-10), Kevin Rogers (2006-10), Matt Sheldon (2010), Ryan Silverfield (2008-10), Kevin Stefanski (2006-10), George Stewart (2007-10), Martin Streight (2006-10), Mike Tomlin (2006), Chris White (2009-10), De Woods (2006-10), Darrell Wyatt (2006).

#### Leslie Frazier 2011-13

Juney Barnett (2011), Brendan Daly (2012-13), Jeff Davidson (2011-13), Karl Dunbar (2011), Ryan Ficken (2011-13), Jeff Howard (2013) Jeff Imamura (2011-13), Craig Johnson (2011-13), Jimmie Johnson (2011-13), Tom Kanavy (2011-13), Klint Kubiak (2013), Aaron McLaurin (2011-13), Bill Musgrave (2011-13), Fred Pagac (2011-13), Mike Priefer (2011-13), Diron Reynolds (2011-13), James Saxon (2011-13), Matt Sheldon (2011), Ryan Silverfield (2011-13), Mike Singletary (2011-13), Kevin Stefanski (2011-13), George Stewart (2011-13), Martin Streight (2011-13), Cameron Turner (2011-12), Chris White (2011-12), Alan Williams (2012-13), Joe Woods (2011-13)

#### Mike 7immer 2014-2

Imaijave Albury (2020-21), Robb Akey (2014), Roy Anderson (2020-21), Clancy Barone (2017-18), Dom Capers (2020), Jeff Davidson (2014-15), John DeFilipo (2018), Rick Bennison (2019-21), Todd Downing (2018), George Edwards (2014-19), Ryan Ficken (2014-21), Hank Fraley (2014-16), Jonathan Cannon (2014-17), Jerry Gray (2014-19), Darrell Hazell (2017-18), Josh Hingst (2021), Ellis Hill (2018), Jeff Howard (2014-19), Leff Hurd (2014-16), Andrew Jancoko (2015-21), Marquis Johnson (2021), Christian Jones (2019-21), Daronte Jones (2020), Derik Keyes (2017-21), Gary Kubiak (2019-20), Klint Kubiak (2014, '19-21), Reshard Langford (2017), Chaz Mahle (2015-20), Marwan Maalouf (2019-20), Evan Marcus (2014-15), Keenan McCardell (2021), Terence Newman (2018), Brian Pariani (2019-21), A.C. Patterson (2019-21), Andre Patterson (2014-21), Drew Petzing (2014-19), Kennedy Polamalu (2017-21), Mike Priefer (2014-18), Nick Rallis (2018-20), Pill Rausscher (2020-21), Robert Rodriguez (2015-19), Brent Salazar (2016), Karl Scott (2021), Sam Seifkes (2021), Pat Shurmur (2016-17), Tony Sparano (2016-17), Ben Steele (2021), Robert Steeples (2021), Kevin Stefanski (2014-19), Ceorge Stewart (2014-16), Norv Turner (2014-16), Scott Turner (2014-16), Mark Uyeyama (2017-20), Kirly Wilson (2014-15), Josh Woods (2021), Adam Cirmmer (2014-21).

#### Kevin O'Connell 202

Roy Anderson (2022-), Brian Angelichio (2022-), Ryan Cordell (2022-), Matt Daniels (2022-), Ed Donatell (2022-), Steve Donatell (2022-), Josh Hingst (2022-), Jerrod Johnson (2022-), Marquis Johnson (2022-), Derik Keyes (2022-), Ben Kotwicka (2022-), Chris Kuper (2022-), Greg Manusky (2022-), Keenan McCardell (2022-), Curtis Modkins (2022-), Derik Meyer (2022-), Chris O'Hara (2022-), Mike Pettine (2022-), Wes Phillips (2022-), Justin Rascati (2022-), Dan Ridenour (2022-), Chris Rumph (2022-), Sam Siefkes (2022-), Mike Smith (2022-), Tony Sorrentino (2022-), A'Lique Terry (2022-), Grant Udinski (2022-), Chris Chr

# VIKINGS ALL-TIME ASSISTANT COACHES ROSTER

Albury, Imarjaye, 2020-21 Akey, Robb, 2014 Alexander, Hubbard, 1998-99 Anderson, Roy, 2020-Angelichio, Brian, 2022-Armstrong, Neill, 1969-77 Atkins, Dave, 1997-99 Asanovich, Mark, 1995 Baggett, Charlie, 2000-04 Baker, Brian, 2001-03 Barnett, Juney, 2006-11 Barone, Clancy, 2017-18 Batta, Tom, 1984-93 Baughan, Maxie, 1989-91 Bercich, Pete, 2002-05 Berry, Raymond, 1984 Revell Darrell 2006-10 Bieniemy, Eric, 2006-10 Billick, Brian, 1992-98 Bjornaraa, Bud, 1984 Brewster, Darrel, 1961-63 Brittenham, Dean, 1984 Brown, Jerry, 1988-91 Brunner, John, 1987-91 Burns, Jerry, 1968-85 Burns, Jack, 1992-93 Campbell, Marion, 1964-66 Capers, Dom, 2020 Carpenter, Lew, 1964-66 Carr. lim. 1966-68: 1978-81 Carroll, Pete, 1985-89 Cecchini, Tom, 1980-83 Cordell, Ryan, 2022-Cotttrell, Ted, 2004-05 Dalton, Dean, 1999-2005 Daly, Brendan, 2006-08; '12-13 Daniels Matt 2022-Davidson, Jeff, 2011-15 DeFilippo, John, 2018 Dennison, Rick, 2019-21 Donatell, Ed, 2022-Donatell, Steve, 2022-Dotsch, Rollie, 1987 Downing, Todd, 2018 Dunbar, Karl, 2006-11 Dungy, Tony, 1992-95 Edwards, George, 2014-19 Ellis, Mark, 2004-05 Faulkner, Jack, 1965 Fazio, Foge, 1995-99, 2005 Ferraro, Paul, 2006-08 Fichtner, Ross, 1984 Ficken, Ryan, 2007-21

Foerster, Chris, 1993-95 Fontes, John, 2000 Fraley, Hank, 2014-16 Frazier, Leslie, 2007-10 Friday, Jeff, 1996-98 Gannon, Jonathan, 2014-17 Gilmer, Harry, 1961-64 Glenn, Jason, 2009 Gray, Jerry, 2014-19 Hanson, Randy, 2003-05 Hargrave, Carl, 1994-2001 Harman, Wade, 1997-98 Hayes, Jay, 2002 Hazell, Darrell, 2017-18 Hill, Ellis, 2018 Hingst, Josh, 2021-Hollway, Bob, 1967-70; '78-86 Howard, leff, 2013-19 Hueber, Jim, 2006-10 Hughes, Jed, 1982-83 Hurd, Jeff, 2014-16 Imamura, Jeff, 2006-13 Janocko, Andrew, 2015-21 Johnson, Craig, 2011-13 Johnson, Jerrod, 2022-Johnson, Jimmie, 2006-13 Johnson, Marquis, 2021-Jones, Christian, 2019-21 Jones, Daronte, 2020, '22-Kanavy, Tom, 2006-13 Kasper, John, 1999 Keyes, Derik, 2018 Kiffin, Monte, 1986-89; '91-94 Knox, Jr., Chuck, 2000-05 Kotwicka, Ben, 2022-Kubiak, Gary, 2019-20 Kubiak, Klint, 2013-14, '19-21 Kuper, Chris, 2022-Langford, Reshard, 2017 Lawrence, Daryl, 2000-03 Leahy, Bob, 1984 Levra, John, 1995-97 Lewis, Sherman, 2000-01 Linehan, Scott, 2002-04 Loney, Steve, 2002-05 Maalouf, Marwan, 2019-20 Mahle, Chaz, 2015-20 Manusky, Greg, 2022-Mason, Derek, 2007-09 Marcus, Evan, 2014-15 Matchett, Clay, 2006 McCardell, Keenan, 2021-McCormick, Tom, 1963-66

McLaurin, Aaron, 2012-13 Mertes, Buster, 1967-84 Michels, John, 1967-93 Modkins, Curtis, 2022-Montgomery, Derron, 2022-Moore, Tom, 1989-93 Morris, Pat, 2006-10 Murphy, Brian, 2006-10 Musgrave, Bill, 2011-13 Myers, Chip, 1995-98 Nelson, Jocko, 1971-78 Newman, Terence, 2018 O'Hara, Chris, 2022-O'Leary, George, 2002-03 O'Shea, Chad, 2006-08 Olivadotti, Tom, 1996-99 Olson Rich 2005 Pagac, Fred, 2006-13 Panagos, Jim, 2002-05 Pariani, Brian, 2019-21 Patera, Jack, 1969-75 Patterson, A.C., 2019-21 Patterson, Andre, 1998-99, 2014-Peters, Floyd, 1986-90 Pettine, Mike, 2022-Petzing, Drew, 2014-19 Phillips, Wes, 2022-Polamalu, Kennedy, 2017-21 Polian, Dennis, 2009-10 Priefer, Mike, 2011-18 Radakovich, Dan, 1984 Rallis, Nick, 2018-20 Rascati, Justin, 2022-Rauscher, Phil, 2020-21 Reese, Floyd, 1979-85 Rehbein, Dick, 1984-91 Reynolds Diron 2009-13 Rhome, Jerry, 1994, 2005 Ridenour, Dan, 2022-Rodriguez, Robert, 2015-19 Rogers, Kevin, 2006-10 Ross, Kevin, 2003-05 Rowen, Keith, 1994-96 Rvan, Buddy, 1976-77 Salazar, Brent, 2016 Saxon, James, 2011-13 Schnelker, Bob, 1986-90 Scott, Karl, 2021 Siefkes, Sam, 2021-Sheldon, Matt, 2010-11 Shultz, Kurtis, 2004-05 Shurmur, Pat, 2016-17 Shaw, Willie, 1992-93; 2001-02

Sherman, Ray, 1995-97; '99 Silverfield, Ryan, 2008-13 Singletary, Mike, 2011-13 Smith, Mike, 2022-Solomon, Richard, 1992-2001 Sorrentino, Tony, 2022 Sparano, Tony, 2016-17 Steckel, Les, 1979-83 Stefanski, Kevin, 2006-19 Steeples, Robert, 2021-Stewart, George, 2007-16 Streight, Martin, 2006-13 Sweatman, Mike, 1984 Teerlinck, John, 1992-94 Terry, A'Lique, 2022-Thomas, Emmitt, 2000-01 Tice, John, 1999-2005 Tice, Mike, 1996-2001 Tillman, Rusty, 2003-05 Tomlin, Mike, 2006 Trestman, Marc, 1985-86; '89-91 Turner, Cameron, 2011-12 Turner, Norv. 2014-16 Turner, Scott, 2014-16 Udinski, Grant, 2022-Uyeyama, Mark, 2017-20 von Appen, Fred, 2000 Walters, Trent, 1994-2001 Warmath, Murray, 1978-79 White, Chris, 2009-12 West, Stan, 1961-63 Wetzel, Steve, 1992-2003 Wiggin, Paul, 1985-91 Williams, Alan, 2012-13 Willingham, Tyrone, 1992-94 Wilson, Kirby, 2014-15 Wolf, Mike, 1992-94 Wood, Alex, 1999-2002 Woods, Joe, 2006-13 Woods, Josh, 2021 Wyatt, Darrell, 2006 Yowarsky, Walt, 1961-66 Zauner, Gary, 1994-2001 Zimmer, Adam, 2014-21



Bud Grant's coaching staff in 1976 and '77 included future NFL head coaches Jerry Burns (2nd from right) and Buddy Ryan (4th from right).

# **VIKINGS YEAR-BY-YEAR**

(Home Fields: 1961-81 Metropolitan Stadium, 1982-2013 HHH Metrodome, 2014-15 TCF Bank Stadium, 2016-present U.S. Bank Stadium)

ALL-TIME RECORD	: REGULAR SEASON 503-421-11 / POST SEASON 21-30 / OVERTI	ME 26-21-4

ALL-TIM	МE	RECORD: REGULAR	SEAS	ON 50	3-4	421	-11 / POST SEASON 2	1-3
1961				10/20	L	24	at L.A. Rams (30,555)	27
Hood Co	ach	: Norm Van Brocklin		10/27	L	10	at Detroit (44,509)	28
Preseaso				11/3	W	21	L.A. Rams (33,567)	13
8/5 L		Dallas at Sioux Falls (4,954)	38	11/10	L	7	at Green Bay (42,327)	28
				11/17	L	34	Baltimore Colts (33,136)	37
8/18 L 8/26 L		at Baltimore Colts (10,203) San Fran. at Portland (27,044	13 ) 14	11/24	W	34	Detroit (28,763)	3
9/26 L		Chicago at Cedar Rapids (12,5		12/1	Τ	17	at Chicago (47,249)	17
9/10 L		L.A. Rams (27,982)	21	12/8	L	10	at Baltimore Colts (54,122)	4
		son (3-11)	21	12/15	W	34	at Philadelphia (54,403)	13
		son (3-11) 1 NFL Western Conference			- 3	309		390
		Chicago (32,236)	13					
9/24 L		at Dallas (12,992)	21	1964				
10/1 L	33		34	Head	l Co	ach	: Norm Van Brocklin	
		Dallas (33,070)	28	Prese				
10/15 L		San Francisco (34,415)	38	8/8			N.Y. Giants (31,581)	- 1
10/13 L		Green Bay (42,007)	33	8/15	W	24	St. L Cards at Atlanta (9,500)	10
10/29 L		at Green Bay (Milw.) (44,112)	28	8/22	W	24	San Fran. at Salt Lake (20,207)	2
11/5 L		at L.A. Rams (38,594)	31	8/29	W	34	at L.A. Rams (39,938)	23
		Baltimore Colts (38,010)	20	9/5			Philadelphia at Hershey (9,212)	20
11/19 L		Detroit (32,296)	37	Regu	lar	Sea:	son (8-5-1)	
11/26 L		at San Francisco (43,905)	38	Finis	h: T	ied .	2nd in NFL Western Confer	ence
		L.A. Rams (30.068)	21	9/13	W	34	Baltimore Colts (35,563)	24
		at Detroit (42,655)	13	9/20	L	28	Chicago (41,387)	34
12/17 L			52	9/27	L	13	at L.A. Rams (50,009)	22
	285		407	10/4	W	24	at Green Bay (42,327)	2
				10/11	L	20	Detroit (40,840)	24
1962				10/18	W	30	Pittsburgh (39,873)	10
Hood Co	ach	: Norm Van Brocklin		10/25	W	27	at San Francisco (31,845)	22
Preseaso				11/1	L	13	Green Bay (44,278)	42
8/11 L		San Francisco at Seattle (22,5	nn) an	11/8			San Francisco (40,408)	7
8/18 L		L.A. Rams at Portland (23.54		11/15			at Baltimore Colts (60,213)	17
8/25 L		St. L Cards at MplsParade (15,5		11/22			at Detroit (48,291)	23
		Baltimore Colts (29,544)	13	11/29			L.A. Rams (31,677)	13
		Dallas at Atlanta (12,500)	26	12/6			at N.Y. Giants (62,802)	2
		son (2-11-1)	20	12/13			at Chicago (46,486)	14
		n NFL Western Conference	,			355		298
9/16 L		at Green Bay (38,669)	34					
9/23 L		Baltimore Colts (30,787)	34	1965				
9/30 L	7		21	Head	l Co	ach	: Norm Van Brocklin	
10/7 L		Chicago (33,141)	13	Prese	asc	n (5	i-O)	
10/14 L		Green Bay (41,475)	48	8/14	W	31	Pittsburgh at Atlanta (39,240)	2
		at L.A. Rams (33,071)	14	8/20	W	35	Philadelphia (43,125)	2
10/28 W		Philadelphia (30,071)	21	8/28	W	20	Washington at Charlotte, NC	16
11/4 L	31		39				(20,426)	
11/11 L	30		31	9/3	W	57	Dallas at Birmingham (41,500)	17
		Detroit (31,257)	17	9/11	W	24	N.Y. Giants at Omaha (14,250)	9
11/25 T		L.A. Rams (26,728)	24	Regu	lar	Sea:	son (7-7)	
12/2 L		San Francisco (33,076)	35	Finis	h: 5	th ir	n NFL Western Conference	
12/9 L		at Detroit (42,256)	37	9/19	L	16	at Baltimore Colts (56,562)	35
12/16 L		at Baltimore Colts (53,645)	42	9/26	L	29	Detroit (46,826)	3
			440	10/2	۱۸/	20	at I A Dame (26 755)	20

410

1	9	6	3	

254

# Head Coach: Norm Van Brocklin Preseason (4-1) 8/10 W 43 San Francisco at Portland, OR 28

			(20,837)	
8/17	W	27	at L.A. Rams (42,966)	3
8/25	W	17	N.Y. Giants (29,815)	16
8/31	L	27	Philadelphia at Hershey, PA (15,	861) 34
9/6	W	35	at St. Louis (30,842)	0

negu	·ui	Jeu.	, on (5 o i)	
Finis	h: T	ied 4	4th in NFL Western Conf	erenc
9/15	W	24	at San Francisco (30,781)	2
9/22	L	7	Chicago (33,923)	2
9/29	W	45	San Francisco (28,567)	1
10/6	L	14	St. Louis Cards (30,220)	5
10/13	L	28	Green Bay (42,567)	3


10/27	L	10	at Detroit (44,509)	28
11/3	W		L.A. Rams (33,567)	13
11/10	L		at Green Bay (42,327)	28
11/17			Baltimore Colts (33,136)	37
11/24			Detroit (28,763)	31
12/1	Ţ		at Chicago (47,249)	17 41
12/8	L W	34	at Baltimore Colts (54,122)	13
12/15		34 3 <b>09</b>	at Philadelphia (54,403)	390
	-	,05		330
1964		_		
Prese			: Norm Van Brocklin	
8/8	W			7
8/15	W		St. L Cards at Atlanta (9,500)	10
8/22			San Fran. at Salt Lake (20,207)	
8/29	W		at L.A. Rams (39,938)	23
9/5	W	21	Philadelphia at Hershey (9,212)	20
			son (8-5-1)	
			2nd in NFL Western Confer	
			Baltimore Colts (35,563)	24
9/20	L		Chicago (41,387)	34 22
9/27 10/4	W		at L.A. Rams (50,009) at Green Bay (42,327)	23
10/4			Detroit (40,840)	24
10/18			Pittsburgh (39,873)	10
10/25			at San Francisco (31,845)	22
11/1	Ľ		Green Bay (44,278)	42
11/8	W		San Francisco (40,408)	7
11/15	L		at Baltimore Colts (60,213)	17
11/22	Τ		at Detroit (48,291)	23
11/29			L.A. Rams (31,677)	13
12/6	W		at N.Y. Giants (62,802)	21
12/13		41 <b>355</b>	at Chicago (46,486)	14 <b>296</b>
4065				
1965	1.0	ach	: Norm Van Brocklin	
Prese				
8/14	W	31	Pittsburgh at Atlanta (39,240)	
8/20		35	Philadelphia (43,125)	21
8/28	W	20	Washington at Charlotte, NC (20,426)	16
9/3	W	57	Dallas at Birmingham (41,500)	
9/11	W			9
			son (7-7)	
			NFL Western Conference	35
9/19 9/26	L		at Baltimore Colts (56,562) Detroit (46,826)	31
10/3	W		at L.A. Rams (36,755)	35
10/5			N.Y. Giants (44,283) Sat. night	14
10/17	ĭ		Chicago (47,426)	45
10/24	w		at San Francisco (42,680)	41
			at Cleveland (83,505)	17
			L.A. Rams (47,426)	13
11/14			Baltimore Colts (47,426)	41
11/21	L	13	Green Bay (47,426)	38

11/28 L 24 San Francisco (40,306)

17/25 L 24 Sain Frial (150, 140, 352) 12/5 L 19 at Green Bay (40,852) 12/12 W 29 at Detroit (45,420) 12/19 W 24 at Chicago (46,604) 383

45

24 17 40



From 1968-78 the Vikings won 10 division titles in 11 seasons, posting a 112-42-2 record in regular season play and advanced to 4 Super Bowls.

1966	L 20-21- <del>4</del>	
	h: Norm Van Brocklin	_
Preseason ( 8/6 T 6	<b>3-1-1)</b> Detroit at New Orleans (38,500)	6
8/13 W 35	Pittsburgh at Portland (21,228)	6
8/20 W 24	L.A. Rams (40,270)	10
8/26 W 30 9/2 L 24	Washington at Clev. (83,414) at Dallas (58,316)	27 28
Regular Sed	rson (4-9-1)	
	6th in NFL Western Conferent at San Francisco (29,312)	1 <b>се</b> 20
9/18 L 23	Baltimore Colts (47,426)	38
9/25 L 17 10/2 L 10	at Dallas (64,116)	28 13
10/2 L 10	Chicago (47,426) L.A. Rams (47,426)	7
10/23 L 17	L.A. Rams (47,426) at Baltimore Colts (60,238)	20
10/30 W 28 11/6 W 20	San Francisco (45,077) at Green Bay (50,861)	3 17
11/13 L 31	Detroit (43,939)	32
	at L.A. Rams (38,775) Green Bay (47,426)	21 28
	Atlanta (37,117)	20
12/11 W 28	at Detroit (43,022)	16
12/18 L 28 <b>292</b>	at Chicago (45,191)	41 <b>04</b>
	-	
1967 Head Coar	h: Bud Grant	_
Preseason (		
8/12 W 34	Philadelphia at Tulsa (24,500)	0
8/18 L 9 8/27 L 3		14 21
9/2 W 16	Atlanta at Cleveland (84,236)	3
9/10 L 14		42
Regular Sec Finish: 4th	ison (3-8-3) in NFL Central	
9/17 L 21	San Francisco (39.638)	27
9/22 L 3 10/1 L 7		39 17
10/8 L 24	St. Louis Cards (40,017)	34
10/15 W 10 10/22 T 20	D-11 C-11- (47.003)	7 20
10/22 1 20 10/29 L 20		21
11/5 W 27	14.1. Glaffts (44,300)	24
11/12 T 10 11/19 L 10		10 14
11/26 W 41		27
12/3 L 27 12/10 T 10		30 10
12/17 L 3	at Detroit (44,874)	14
233		94
1968		
	h: Bud Grant	
Preseason ( 8/10 L 10		13
8/17 W 39	at Denver (20,901)	16
8/24 W 52 9/1 L 28		10 31
9/6 W 20		17
Regular Sec	at Shreveport, LA (23,000)	
	Central Champions	
9/14 W 47	Atlanta (45,563) Sat. night	7 13
9/29 L 17	Chicago (47,644)	27
10/6 W 24	Detroit (44,289)	10
10/13 L 17 10/20 L 7	' at New Orleans (71,105) ' Dallas (47,644)	20 20
10/27 L 24	at Chicago (46,562)	26
11/3 W 27 11/10 W 14	at Chicago (46,562) Washington (47,644) Green Bay (47,644)	14 10
11/1/ VV 13	at Detroit (48,654)	6
11/24 L 9	at Baltimore Colts (60,238) L.A. Rams (47,644)	21
12/1 L 3 12/8 W 30	L.A. Rams (47,644) at San Francisco (29,049)	31 20
12/15 W 24	at Philadelphia (54,530)	17
282 Western Co	nference Championship	242
(Memorial S	itadium, Baltimore, MD)	
12/22 L 14	Baltimore Colts (60,238)	24
NFL Playof (Orange Boy	r Bowl vl, Miami, FL)	
1/5/69 L 13	Dallas (22,961)*	17
*Statistics fro	m game do not count.	

			: Bud Grant	
Prese 8/2	aso W	<b>n (5</b> 45	-1) Miami at Tampa (37,219)	10
8/9	W		Denver (45,916)	6
8/23	W	41	St.L. Cards at Memphis (34,417)	13
8/30	L		N.Y. Jets at Winston-Salem (31,500)	
9/6	W	28	N.Y. Giants (47,900)	27
9/13 <b>Doo</b> u	W	23	Cleveland at Akron (28,561) son (12-2)	16
			Central Champions	
9/21	L	23	at N.Y. Giants (62,900)	24
9/28	W	52	Baltimore Colts (47,900)	14
10/5	W		Green Bay at U. of MN (60,740)	7
10/12 10/19	W	31 27	at Chicago (45,757) at St. Louis Cards (49,430)	10
10/15	W		Detroit (47,900)	10
11/2	W		Chicago (47,900)	14
11/9	W	51	Cleveland (47,900)	3
11/16	W	9	at Green Bay (Milw.) (48,321)	.7
11/23 11/27	W	52 27	Pittsburgh (47,202) at Detroit (57,906) Thanksgiving	14
12/7	W	20	at L.A. Rams (80,430)	13
12/14	W	10	San Francisco (43,028)	7
12/21	L	3	at Atlanta (52,872)	10
		379		33
			ference Championship Stadium, Bloomington, MN)	
12/27		23	L.A. Rams (47,900)	20
			onship	
(Metro	opol	itan	Stadium, Bloomington, MN)	
1/4/70		27	Cleveland (47,900)	7
Supe (Tulai			<b>v</b> ium, New Orleans, LA)	
1/11/70	L		Kansas City (80,562)	23
1970				
	Co	ach	: Bud Grant	
Prese	aso	n (4	1-2)	
8/8	L	13	New Orleans at Canton (17,932)	14
8/15 8/22	L W	13 14	Pittsburgh (45,591) at Houston (44,563)	20 7
8/30	W	52	N.Y. Jets (47,900)	21
9/5	W	24	at Cleveland (83,043)	21
			at Chicago (46,630)	
	W	31		30
Regu	lar .	Sea:	son (12-2)	30
Regu Finisi	lar h: N	Seas IFC	son (12-2) Central Champions	
<b>Regu</b> <b>Finis</b> 9/20	lar h: N W	Seas IFC ( 27	son <b>(12-2)</b> C <b>entral Champions</b> Kansas City (47,900)	10
<b>Regu</b> <b>Finis</b> 9/20 9/27	lar h: N	Seas IFC	son (12-2) Central Champions Kansas City (47,900) New Orleans (47,900)	
Regu Finisi 9/20 9/27 10/4 10/11	lar h: N W W L W	27 26 10 24	son (12-2) Central Champions Kansas City (47,900) New Orleans (47,900) at Green Bay (Milw.) (47,967) at Chicago (45,485)	10 0 13 0
Regu Finisi 9/20 9/27 10/4 10/11 10/18	lar h: N W W L W W	5eas 1FC 1 27 26 10 24 54	son (12-2) Central Champions Kansas City (47,900) New Orleans (47,900) at Green Bay (Milw.) (47,967) at Chicago (45,485) Dallas (47,900)	10 0 13 0 13
Regu Finisi 9/20 9/27 10/4 10/11 10/18 10/26	h: N W W L W W W	27 26 10 24 54 13	son (12-2) Central Champions Kansas City (47,900) New Orleans (47,900) at Green Bay (Milw.) (47,967) at Chicago (45,485) Dallas (47,900) L.A. Rams (47,900) Mon. night	10 0 13 0 13 3
Regu Finisi 9/20 9/27 10/4 10/11 10/18 10/26 11/1	h: N W W L W W W	5eas IFC 1 27 26 10 24 54 13 30	son (12-2) Central Champions Kansas City (47,900) New Orleans (47,900) at Green Bay (Milw.) (47,967) at Chicago (45,485) Dallas (47,900) L.A. Rams (47,900) Mon. night at Detroit (58,210)	10 0 13 0 13 3
Regu Finisi 9/20 9/27 10/4 10/11 10/18 10/26 11/1 11/8	h: N W W L W W W	27 26 10 24 54 13	son (12-2) Central Champions Kansas City (47,900) New Orleans (47,900) New Orleans (47,900) at Chicago (45,485) Dallas (47,900) L.A. Rams (47,900) Mon. night at Detroit (58,210) at Washington (50,415)	10 0 13 0 13 3
Regu Finisi 9/20 9/27 10/4 10/11 10/18 10/26 11/1 11/8 11/15	lar W W L W W W W	5eas 1FC 1 27 26 10 24 54 13 30 19	son (12-2)  Central Champions  Kansas City (47,900)  New Orleans (47,900)  At Chicago (45,485)  Dallas (47,900)  L.A. Rams (47,900)  Mon. night at Detroit (58,210)  at Washington (50,415)  Detroit (47,900)  Green Bay (47,900)	10 0 13 0 13 3 17
Regu Finisi 9/20 9/27 10/4 10/11 10/18 10/26 11/1 11/8 11/15 11/22 11/29	lar h: N W W W W W W W W	5eas IFC 1 27 26 10 24 54 13 30 19 24 10 10	con (12-2) Central Champions Kansas City (47,900) New Orleans (47,900) New Orleans (47,900) at Chicago (45,485) Dallas (47,900) La.A. Rams (47,900) Mon. night at Detroit (58,210) at Washington (50,415) Detroit (47,900) Green Bay (47,900) at N. Jets (62,333)	10 0 13 0 13 3 17 10 20 3
Regu Finisi 9/20 9/27 10/4 10/11 10/18 10/26 11/1 11/8 11/15 11/22 11/29 12/5	lar W W W W W W W W W W	5eas 1FC 0 27 26 10 24 54 13 30 19 24 10 10 10 10	son (12-2) Central Champions Kansas City (47,900) New Orleans (47,900) At Creen Bay (Milw.) (47,967) at Chicago (45,485) Dallas (47,900) L.A. Rams (47,900) Mon. night at Detroit (82,10) at Washington (50,415) Detroit (47,900) Green Bay (47,900) at N.Y. Jets (62,333) Chicago (47,900) Sat. day	10 0 13 0 13 3 17 10 20 3 20
Regu Finisi 9/20 9/27 10/4 10/11 10/26 11/1 11/8 11/15 11/22 11/29 12/5 12/13	lar W W L W W W W W W W W W	27 26 10 24 54 13 30 19 24 10 10 16 35	son (12-2) Central Champions Kansas City (47,900) New Orleans (47,900) New Orleans (47,900) At Chicago (45,485) Dallas (47,900) L.A. Rams (47,900) Mon. night at Detroit (58,210) at Washington (50,415) Detroit (47,900) at N.Y. Jets (62,333) Chicago (47,900) Sat. day at Boston (37,819)	10 0 13 0 13 3 17 10 20 3 20 13
Regu Finisi 9/20 9/27 10/4 10/11 10/26 11/1 11/8 11/15 11/22 11/29 12/5 12/13	##: N W W L W W W W W W W W W W W W W W W W W	27 26 10 24 54 13 30 19 24 10 10 16 35 37	con (12-2) Central Champions Kansas City (47,900) New Orleans (47,900) New Orleans (47,900) at Chicago (45,485) Dallas (47,900) La. Rams (47,900) Mon. night at Detroit (58,210) at Washington (50,415) Detroit (47,900) Green Bay (47,900) at N.y. Jets (62,333) Chicago (47,900) Sat. day at Boston (37,819) at Atlanta (57,992)	10 0 13 0 13 17 10 20 3 20 13 14 7
Regu Finisi 9/20 9/27 10/4 10/11 10/18 10/26 11/1 11/8 11/15 11/22 11/29 12/5 12/13 12/20	lar W W W W W W W W W W W W W W W W W W W	5eas IFC (27 26 10 24 54 13 30 19 24 10 10 16 35 37	con (12-2) Central Champions Kansas City (47,900) New Orleans (47,900) New Orleans (47,900) at Chicago (45,485) Dallas (47,900) La. Rams (47,900) Mon. night at Detroit (58,210) at Washington (50,415) Detroit (47,900) Green Bay (47,900) at N.y. Jets (62,333) Chicago (47,900) Sat. day at Boston (37,819) at Atlanta (57,992)	10 0 13 0 13 3 17 10 20 3 20 13
Regu Finisi 9/20 9/27 10/4 10/11 10/18 11/26 11/1 11/18 11/15 11/29 12/5 12/13 12/20 MEC I	lar N W W L W W W W W W W W W W W W W W W W W	27 26 10 24 54 13 30 19 24 10 16 35 37 37 335 sion	son (12-2) Central Champions Kansas City (47,900) New Orleans (47,900) New Orleans (47,900) at Creen Bay (Milw.) (47,967) at Chicago (45,485) Dallas (47,900) L.A. Rams (47,900) Mon. night at Detroit (58,210) at Washington (50,415) Detroit (47,900) Green Bay (47,900) at N.Y. Jets (62,333) Chicago (47,900) Sat. day at Boston (37,819) at Atlanta (57,992) at Playoffs Stadium, Bloomington, MN)	10 0 13 0 17 10 20 3 20 13 14 7
Regu Finisi 9/20 9/27 10/4 10/11 10/18 11/26 11/1 11/18 11/15 11/29 12/5 12/13 12/20 MEC I	lar WWW WWW WWW WWW WWW WWW WWW	5eas 1FC (27 26 10 24 54 13 30 19 24 10 16 35 37 335 sion	Central Champions Kansas City (47,900) New Orleans (47,900) New Orleans (47,900) New Orleans (47,900) At Chicago (45,485) Dallas (47,900) At Chicago (45,485) Dallas (47,900) Mon. night at Detroit (58,210) at Washington (50,415) Detroit (47,900) Green Bay (47,900) Green Bay (47,900) Sat NY. Jets (62,333) Chicago (47,900) Sat. day at Boston (37,819) at Atlanta (57,992)  All Playoffs	10 0 13 0 13 17 10 20 3 20 13 14 7
Regu Finisi 9/20 9/27 10/4 10/11 10/18 11/26 11/1 11/18 11/15 11/29 12/5 12/13 12/20 MEC I	lar N W W L W W W W W W W W W W W W W W W W W	27 26 10 24 54 13 30 19 24 10 16 35 37 37 335 sion	son (12-2) Central Champions Kansas City (47,900) New Orleans (47,900) New Orleans (47,900) at Creen Bay (Milw.) (47,967) at Chicago (45,485) Dallas (47,900) L.A. Rams (47,900) Mon. night at Detroit (58,210) at Washington (50,415) Detroit (47,900) Green Bay (47,900) at N.Y. Jets (62,333) Chicago (47,900) Sat. day at Boston (37,819) at Atlanta (57,992) at Playoffs Stadium, Bloomington, MN)	10 0 13 0 17 10 20 3 20 13 14 7
Regu Finisi 9/20 9/27 10/4 10/11 10/18 10/26 11/1 11/8 11/15 11/22 11/29 12/5 12/13 (Metro (Metro	lar N W W L W W W W W W W W W W W W W W W W W	27 26 10 24 54 13 30 19 24 10 16 35 37 37 335 sion	son (12-2) Central Champions Kansas City (47,900) New Orleans (47,900) New Orleans (47,900) at Creen Bay (Milw.) (47,967) at Chicago (45,485) Dallas (47,900) L.A. Rams (47,900) Mon. night at Detroit (58,210) at Washington (50,415) Detroit (47,900) Green Bay (47,900) at N.Y. Jets (62,333) Chicago (47,900) Sat. day at Boston (37,819) at Atlanta (57,992) at Playoffs Stadium, Bloomington, MN)	10 0 13 0 17 10 20 3 20 13 14 7
Regu Finisi 9/20 9/27 10/4 10/11 10/18 11/26 11/1 11/18 11/15 11/29 12/5 12/13 12/20 MEC I	lar N W W L W W W W W W W W W W W W W W W W W	27 26 10 24 54 13 30 19 24 10 16 35 37 37 335 sion	son (12-2) Central Champions Kansas City (47,900) New Orleans (47,900) New Orleans (47,900) at Creen Bay (Milw.) (47,967) at Chicago (45,485) Dallas (47,900) L.A. Rams (47,900) Mon. night at Detroit (58,210) at Washington (50,415) Detroit (47,900) Green Bay (47,900) at N.Y. Jets (62,333) Chicago (47,900) Sat. day at Boston (37,819) at Atlanta (57,992) at Playoffs Stadium, Bloomington, MN)	10 0 13 0 17 10 20 3 20 13 14 7
Regu Finisi 9/20 9/27 10/4 10/11 10/18 10/26 11/1 11/8 11/15 11/22 11/29 12/5 12/13 (Metro (Metro	lar N W W L W W W W W W W W W W W W W W W W W	27 26 10 24 54 13 30 19 24 10 16 35 37 37 335 sion	son (12-2) Central Champions Kansas City (47,900) New Orleans (47,900) New Orleans (47,900) at Creen Bay (Milw.) (47,967) at Chicago (45,485) Dallas (47,900) L.A. Rams (47,900) Mon. night at Detroit (58,210) at Washington (50,415) Detroit (47,900) Green Bay (47,900) at N.Y. Jets (62,333) Chicago (47,900) Sat. day at Boston (37,819) at Atlanta (57,992) at Playoffs Stadium, Bloomington, MN)	10 0 13 0 17 10 20 3 20 13 14 7
Finisi 9/20 9/27 10/4 10/11 10/18 10/26 11/1 11/8 11/15 11/22 11/29 12/5 12/13 12/20	lar N W W L W W W W W W W W W W W W W W W W W	27 26 10 24 54 13 30 19 24 10 16 35 37 37 335 sion	son (12-2) Central Champions Kansas City (47,900) New Orleans (47,900) New Orleans (47,900) at Creen Bay (Milw.) (47,967) at Chicago (45,485) Dallas (47,900) L.A. Rams (47,900) Mon. night at Detroit (58,210) at Washington (50,415) Detroit (47,900) Green Bay (47,900) at N.Y. Jets (62,333) Chicago (47,900) Sat. day at Boston (37,819) at Atlanta (57,992) at Playoffs Stadium, Bloomington, MN)	10 0 13 0 17 10 20 3 20 13 14 7



The 1970s Vikings dominated the NFC Central Division, winning the title in 8 of 10 seasons.

1971				
Head	l Co	ach	: Bud Grant	_
Prese	aso	n (5	i-1)	
8/8	W	17	New England at U of M (31,813)	10
8/14	W	34		7
8/21	W	34	Chicago (47,900)	14
8/28	W	26	at Pittsburgh (46,276)	21
9/4	L	7	at Denver (43,000)	14
9/11	W	24	Miami (47,900)	0
			son (11-3)	
			Central Champions	
9/20				13
	L	17		20
10/3				0
10/10			at Philadelphia (65,258)	0
10/17				13
10/25				
			at N.Y. Giants (62,829)	10
11/7		9	San Francisco (49,784)	13
11/14				0
			at New Orleans (83,130)	10
11/28				7
12/5		14	at San Diego (54,505)	30
,	W		Detroit (49,784) Sat. day	10
12/19		27	at Chicago (55,049)	10
NEC I		245		139
			nal Playoffs	
			Stadium, Bloomington, MN) Dallas (49,100)	20
12/25	L	12	Dallas (49,100)	20
1972				
	1.6.	1.	D. 16	
			: Bud Grant	
Prese				
8/12	W	24	San Diego (47,900)	13

Prese	asc	n (3	-2)	
8/12	W	24	San Diego (47,900)	13
8/18	L	10	at Buffalo (41,006)	21
8/26	W	20	at Cleveland (70,583)	17
9/4	W	26	Houston (47,900)	14
9/10	L	19	at Miami (74,298)	21
Requ	lar	Seas	son (7-7)	
Finis	h: 3	rd in	n NFC Central	
9/18	L	21	Washington (47,900) Mon. night	t 24
9/24	W	34	at Detroit (54,418)	10
10/1	L	14	Miami (47,900)	16
10/8	L	17	St. Louis Cards (49,784)	19
10/15	W	23	at Denver (51,656)	20
10/23	L	10	at Chicago (55,701) Mon. night	13
10/29	W	27	at Green Bay (56,263)	13
11/5	W	37	New Orleans (49,784)	6
11/12	W	16	Detroit (49,784)	14
11/19	W	45	at L.A. Rams (77,982)	41
11/26	L	10	at Pittsburgh (50,348)	23
12/3	W	23	Chicago (49,784)	10
12/10	L	7	Green Bay (49,784)	23
12/16	L	17	at San Francisco (61,214) Sat. da	y 20
		301		252

1973				
Head	l Co	ach	: Bud Grant	
Prese	asc	n (5	·-o)	
8/11	W	10	Pittsburgh (46,619)	6
8/18	W	13	at Kansas City (72,676)	10
8/25	W	34	at Oakland (57,515)	10
8/31	W	20	Miami (46,619)	17
9/8	W	24	at San Diego (42,007)	16
			son (12-2)	
Finis			Central Champions	
9/16		24	Oakland (46,619)	16
9/23				13
9/30				3
		23		9
10/14				13
10/21				21
10/28				9
11/4	W	26		3
11/11				7
11/19				20
11/25			Chicago (48,503)	13
12/2		0	at Cincinnati (59,580)	27
12/8			at Green Bay (56,267) Sat. day	7
12/16	W	31	at N.Y. Giants (New Haven) (70,04	
	29			168
			al Playoffs	
			Stadium, Bloomington, MN)	
12/22	W	27	Washington (46,409)	20

NFC Championship Game							
(Texas Stadium, Irving, TX)							
12/30 W 27 Dallas (60,272) 10							
Super Bowl VIII (Rice Stadium, Houston,TX)							
1/13/74   7 Miami (68 142)	24						

# 1974

1974				
			: Bud Grant	
Prese				27
8/10 8/19	L	21 9	at Denver (23,822) at Miami (67,963)	27 21
8/25	W		Buffalo (46,553)	13
8/31	W		at St. Louis Cards (42,544)	10
9/7		42	San Diego (46,553)	0
			son (10-4)	
<b>Finis</b> 9/15	h: N W	1 <b>FC</b> ( 32	Central Champions	17
9/22	W	7	at Green Bay (56,312) at Detroit (49,703)	17 6
9/29			Chicago (46,619)	7
10/6	W		at Dallas (60,817)	21
10/13			Houston (48,490)	10
10/20			Detroit (48,501)	20
10/27 11/3	W	14	New England (48,497) at Chicago (55,753)	17 0
11/11	W		at St.L Cards (51,392) Mon. night	
11/17	Ĺ	7	Green Bay (48,480)	19
11/24	L		at L.A. Rams (90,266)	20
12/1	W		New Orleans (48,456)	9
12/7	W		Atlanta (48,480) Sa at Kansas City (72,474) Sat. day	10
12/14	W	35 <b>310</b>		15 1 <b>95</b>
NFC			ial Playoffs	,,,
			Stadium, Bloomington, MN)	
			St. Louis Cards (44,626)	14
			onship Game	
			Stadium, Bloomington, MN) L.A. Rams (47,404)	10
Supe				IU
			ium, New Orleans, LA)	
1/12/7			6 Pittsburgh (80,997)	16
4075				
1975		1.	D. 161	_
			: Bud Grant	
Prese 8/9	L	15	N.Y. Jets at Tempe (51,323)	20
8/17	Ĺ	10	at New England (40,218)	36
8/23	W	16	at Dallas (45,395)	13
9/1	W	20	Miami (47,653)	7
9/6	L	6	St. Louis Cards (46,975)	13
9/13 <b>Deau</b>	T Jar	14 <b>Sea</b> s	at San Diego (31,642) son (12-2)	14
Finis	h: N	IFC (	Central Champions	
9/21	W	27	San Francisco (48 418)	17
9/28	W	42	at Cleveland (65,419) Chicago (48,446) N.Y. Jets (48,444) Detroit (48,446)	10
10/5	W	28	Chicago (48,446)	3
10/12 10/19	W	25	N.Y. JELS (48,444) Detroit (48,446)	21 19
10/27		13	at Chicago (56,302) Mon. night	9
11/2	W	28	at Green Bay (55,279)	17
11/9	W	38	Atlanta (48,446)	0
11/16	W	20	at New Orleans (60,214)	7
11/23		28	San Diego (48,443)	13
11/30 12/7	L W	30 24	at Washington (54,311) Green Bay (48,446)	31 3
12/14	L	10	at Detroit (78,990)	17
12/20		35	at Buffalo (73,391) Sat. day	13
		377		80
			sal Playoffs	
12/28			Stadium, Bloomington, MN) Dallas (46,425)	17
	-	1-7	Dalla3 (40,423)	"
1976				
Head	l Co	ach	: Bud Grant	
Prese	aso	n (3		
7/31	L	3		16
8/7	W	13	at Kansas City (32,851)	10
8/16 8/22	L W	7 23	at Cleveland (44,336) Cincinnati (43,784)	31 17
8/28			Philadelphia (46,512)	16
9/5	L	17	at Denver (52,129)	30
Regu	lar	Sea:	son (11-2-1)	
			Central Champions	_
9/12	W T	40	at New Orleans (58,156)	9
9/19 9/26	W	10 10	L.A. Rams (47,310) (OT) at Detroit (77,292)	10 9
10/4	W	17	Pittsburgh (47,809) Mon. night	6
10/10	W	20	Chicago (47,948)	19
10/17	W	24	N.Y. Giants (47,156)	7
10/24	W	31	at Philadelphia (56,233)	12
10/31	L	13	at Chicago (56,602)	14
11/7	W	31	Detroit (46,735)	23
11/14 11/21	W	27 17	Seattle (45,087) at Green Bay (Mil.) (53,104)	21 10
	L	16	at San Fran. (56,775) Mon. night	20

305

24

10/24 W 31 at Philadelphia (56,233) 12
10/31 L 13 at Chicago (56,602) 14
11/7 W 31 Detroit (46,735) 23
11/4 W 27 Seattle (45,087) 23
11/21 W 17 at Green Bay (Mil.) (53,104) 10
11/29 L 16 at San Fran. (56,775) Mon. night 20
12/11 W 29 at Miami (46,543) Sat. day 7
305
305

176

NFC Divisional Playoffs		
	OF THE	
(Metropolitan Stadium, Bloomington, MN)	PLE EATER!	Wall File.
12/18 W 35 Washington (47,221) 20	THE RESERVE STREET, ST	S VIKINGS
NFC Championship Game		THE STATE OF THE S
(Metropolitan Stadium, Bloomington, MN)	MY AND THE FACE !!	中華は
(Metropolitari Stauluri, biodiffiligiori, Min)		A THE PARTY OF THE
12/26 W 24 L.A. Rams (47,191) 13		ro Can 1979 no 12
Super Bowl XI	AL TO THE TOTAL TO	DE TO STATE OF
(Rose Bowl, Pasadena, CA)		THE STATE OF THE S
1/9/77 L 14 Oakland (103,438) 32		
1/9/// L 14 Uakianu (103,438) 32		
1977	MARKET AND AND AND AND AND AND AND AND AND AND	
Head Coach: Bud Grant	<b>経済の大型 (基本) に ままな   「 「 」</b>	THE PARTY OF THE PARTY OF THE
Preseason (4-2)	A STATE OF THE STA	Man Jun - July 16
8/6 W 22 at L.A. Rams (55,168) 17	- 12	30 - 2
8/13 W 34 Cleveland (45,370) 33		
	The Vikings moved downtown to the Metrod	ome in 1982 and called it home until 2013.
8/26 W 33 Miami (44,396) 7	The vikings moved downtown to the Metrod	one in 1502 and cance it nome until 2015.
9/3 L 7 at Cincinnati (52,942) 26	10/20 I 10 Tamas Day/46 006) 13	1 8/21 W 7 Seattle (57,880) 3
9/10 W 30 at Buffalo (35,017) 6	10/28 L 10 Tampa Bay (46,906) 12	
	11/4 L 7 at St. Louis (47,213) 37	8/28 L 17 at Denver (73,371) 27
Regular Season (9-5)	11/11 L 7 at Green Bay (Milw.) (52,706) 19	9/3 W 24 New Orleans (59,810) 21
Finish: NFC Central Champions	11/18 W 14 Detroit (43,650) 7	Regular Season (5-4)
9/18 L 10 Dallas (47,678) (OT) 16		
9/24 W 9 at Tampa Bay (66,272) Sat. night 3	11/25 W 23 at Tampa Bay (70,039) 22	Finish: 2nd in NFC Central
	12/2 L 21 at L.A. Rams (56,700) (OT) 27	9/12 W 17 Tampa Bay (58,440) 10
10/2 W 19 Green Bay (47,143) 7	12/9 W 10 Buffalo (42,239) 3	9/16 L 22 at Buffalo (77,753) Thurs. night 23
10/9 W 14 Detroit (45,860) 7	12/16 L 23 at New England (54,710) 27	11/21 L 7 at Green Bay (Milw.) (44,681) 26
10/16 W 22 Chicago (47,708) (OT) 16		
10/24 L 3 at L.A. Rams (62,414) Mon. night 35	259 337	11/28 W 35 Chicago (54,724) 7
	1	12/5 L 14 at Miami (45,721) 22
10/30 W 14 at Atlanta (59,257) 7	1980	12/12 W 13 Baltimore (53,981) 10
11/6 L 7 St. Louis (47,066) 27		12/19 W 34 at Detroit (73,058) 31
11/13 W 42 Cincinnati (47,371) 10	Head Coach: Bud Grant	12/15 W 34 at Dettot (13,036) 31 12/26 L 14 N.Y. Jets (58,672) 42
11/20 L 7 at Chicago (49,563) 10	Preseason (3-1)	
	8/9 W 21 San Diego (45,179) 17	1/3/83 W 31 Dallas (60,007) Mon. night 27
11/27 W 13 at Green Bay (52,267) 6	8/18 L 10 at Kansas City (39,879) 14	187 198
12/4 W 28 San Francisco (40,745) 27		NFC First-Round Playoffs
12/11 L 13 at Oakland (52,771) 35	8/23 W 17 at Miami (36,116) 10	
12/17 W 30 at Detroit (78,572) Sat. night 21	8/30 W 38 Cleveland (47,262) 16	(Metrodome, Minneapolis, MN)
	Regular Season (9-7)	1/9/83 W 30 Atlanta (60,560) 24
231 227	Finish: NFC Central Champions	NFC Second-Round Playoffs
NFC Divisional Playoffs	9/7 W 24 Atlanta (44,733) 23	(RFK Stadium, Washington, DC)
(L.A. Coliseum, Los Angeles, CA)		1/15/83 L 7 Washington (54,593) 21
12/26 W 14 L.A. Rams (62,538) 7	9/14 L 7 Philadelphia (46,460) 42	1,15,05 2 7 1105111151011 (5 1,555)
NFC Championship Game	9/21 W 34 at Chicago (59,983) 14	1983
(Texas Stadium, Irving, TX)	9/28 L 7 at Detroit (80,291) 27	
	10/5 L 17 Pittsburgh (47,583) 23	Head Coach: Bud Grant
1/1/78 L 6 Dallas (61,968) 23	10/12 W 13 Chicago (46,751) 7	Preseason (3-1)
4000	10/19 L O at Cincinnati (44,487) 14	8/6 W 28 St. Louis Cards at London (32,847)^ 10
1978		8/13 L 7 Baltimore (56,061) 10
Head Coach: Bud Grant		
	11/2 W 39 at Washington (52,060) 14	8/19 W 19 at Seattle (54,402) 17
Preseason (2-2)	11/9 W 34 Detroit (46,264) 0	8/26 W 34 Denver (59,435) 3
8/5 W 20 Washington (46,212) 13	11/16 W 38 Tampa Bay (46,032) 30	Regular Season (8-8)
8/12 L 13 at Kansas City (41,092) 17	11/23 L 13 Green Bay (47,234) 25	Finish: 4th in NFC Central
8/18 L 22 at Miami (46,316) 30	11/30 W 23 at New Orleans (30,936) 20	9/4 W 27 at Cleveland (70,087) 21
8/26 W 30 Buffalo (45,062) 27		
Regular Season (8-7-1)	12/7 W 21 at Tampa Bay (65,649) 10	9/8 L 17 San Francisco (58,167) Thur. night 48
	12/14 W 28 Cleveland (42,202) 23	9/18 W 19 at Tampa Bay (47,567) (OT) 16
Finish: NFC Central Champions	12/21 L 16 at Houston (51,064) 20	9/25 W 20 Detroit (58,254) 17
9/3 L 24 at New Orleans (54,187) 31	317 308	10/2 L 24 Dallas (62,136) 37
9/11 W 12 Denver (46,508) (OT) Mon. night 9	NFC Divisional Playoffs	10/9 W 23 at Chicago (59,632) 14
9/17 L 10 Tampa Bay (46,152) 16		10/16 W 34 Houston (58,910) 14
	(Veterans Stadium, Philadelphia, PA)	
9/25 W 24 at Chicago (53,561) Mon. night 20	1/3/81 L 16 Philadelphia (68,434) 31	10/23 W 20 at Green Bay (55,236) (OT) 17
9/25 W 24 at Chicago (53,561) Mon. night 20 10/1 W 24 at Tampa Bay (65,972) 7		10/23 W 20 at Green Bay (55,236) (OT) 17
9/25 W 24 at Chicago (53,561) Mon. night 20	1/3/81 L 16 Philadelphia (68,434) 31	10/23 W 20 at Green Bay (55,236) (OT) 17 10/30 L 31 at St. Louis Cards (38,796) 41
9/25 W 24 at Chicago (53,561) Mon. night 20 10/1 W 24 at Tampa Bay (65,972) 7 10/8 L 28 at Seattle (62,031) 29	1/3/81 L 16 Philadelphia (68,434) 31  1981	10/23 W 20 at Green Bay (55,236) (OT)
9/25 W 24 at Chicago (53,561) Mon. night 20 10/1 W 24 at Tampa Bay (65,972) 7 10/8 L 28 at Seattle (62,031) 29 10/15 L 17 L.A. Rams (46,551) 34	1/3/81 L 16 Philadelphia (68,434) 31	10/23 W 20 at Green Bay (55,236) (OT)
9/25 W 24 at Chicago (53,561) Mon. night 20 10/1 W 24 at Tampa Bay (65,572) 7 10/8 L 28 at Seattle (62,031) 29 10/15 L 17 L.A. Rams (46,551) 34 10/22 W 21 Green Bay (47,411) 7	1/3/81 L 16 Philadelphia (68,434) 31 1981 Head Coach: Bud Grant	10/23 W 20 at Green Bay (55,236) (OT)   17   10/30 L 31 at 5t. Louis Cards (38,796)   41   11/6 L 12 Tampa Bay (59,239)   17   11/13 L 21 Green Bay (60,113)   29   11/20 W 17 at Pittsburgh (58,417)   14
9/25         W         24         at Chicago (\$3,561) Mon. night         20           10/1         W         24         at Tampa Bay (65,972)         7           10/8         L         28         at Seattle (62,031)         29           10/15         L         17         L.A. Rams (45,551)         34           10/22         W         21         Green Bay (47,411)         34           10/26         W         21         at Dallas (61,848) Thurs. night         10	1/3/81 L 16 Philadelphia (68,434) 31  1981  Head Coach: Bud Grant  Preseason (1-3)	10/23 W 20 at Green Bay (55,236) (OT)   17   10/30 L 31 at 5t. Louis Cards (38,796)   41   11/6 L 12 Tampa Bay (59,239)   17   11/13 L 21 Green Bay (60,113)   29   11/20 W 17 at Pittsburgh (58,417)   14
9/25 W 24 at Chicago (53,561) Mon. night 20 10/1 W 24 at Tampa Bay (65,572) 7 10/8 L 28 at Seattle (62,031) 29 10/15 L 17 L.A. Rams (46,551) 34 10/22 W 21 Green Bay (47,411) 7	1/3/81 L 16 Philadelphia (68,434) 31  1981  Head Coach: Bud Grant  Preseason (1-3)  8/8 L 6 Miami (45,165) 20	10/23 W 20 at Green Bay (55,236) (07)   10/30 L 31 at St. Louis Cards (38,796)   41   11/6 L 12 Tampa Bay (59,239)   17   11/13 L 21 Green Bay (60,113)   29   11/20 W 17 at Pittsburgh (58,417)   11/27 L 16 at New Orleans (59,502)   17
9/25         W         24         at Chicago (\$3,561) Mon. night         20           10/1         W         24         at Tampa Bay (65,972)         7           10/8         L         28         at Seattle (62,031)         29           10/15         L         17         L.A. Rams (45,551)         34           10/22         W         21         Green Bay (47,411)         34           10/26         W         21         at Dallas (61,848) Thurs. night         10	1/3/81 L 16 Philadelphia (58,434) 31  1981  Head Coach: Bud Grant  Preseason (7-3)  8/8 L 6 Miami (45,165) 20  8/14 L 13 at Washington (44,662) 27	10/23 W 20 at Green Bay (55,236) (07)   10/30 L 31 at 5t. Louis Cards (38,796)   41   11/6 L 12   Tampa Bay (59,239)   17   11/13 L 21   Green Bay (59,139)   27   11/20 W 17 at Pittsburgh (58,417)   14   11/27 L 16 at New Orleans (59,502)   17   12/5 L 2 at Detroit (79,169) Mon. night 13
9/25         W         24         at Tampa Bay (65,972)         7           10/1         W         24         at Tampa Bay (65,972)         7           10/8         L         28         at Seattle (62,031)         29           10/15         L         7         L.A. Rams (46,551)         34           10/22         W         21         Green Bay (47411)         7           10/26         W         21         at Dallas (61,848) Thurs. night         10           11/5         W         17         Ehicago (43,286)         14	1/3/81 L 16 Philadelphia (68,434) 31  1981  Head Coach: Bud Grant  Preseason (1-3)  8/8 L 6 Miami (45,165) 20  8/14 L 13 at Washington (44,662) 27  8/22 W 20 Atlanta (42,908) 19	10/23 W 20 at Green Bay (55,236) (017)   10/30 L 31 at St. Louis Cards (38,796) 41   11/6 L 12 Tampa Bay (59,239) 17   11/13 L 21 Green Bay (60,113) 29   11/20 W 17 at Pittsburgh (58,417) 14   11/27 L 16 at New Orleans (59,502) 17   12/5 L 2 at Detroit (79,180) Mon. night 1   12/11 L 13 Chicago (57,880) 19
9/25         W         24         at Chicago (\$3,561) Mon. night         20           10/1         W         24         at Chicago (\$3,561) Mon. night         20           10/18         L         28         at Seattle (\$62,031)         29           10/15         L         71         L.A. Rams (46,551)         34           10/25         W         21         Green Bay (47,411)         37           10/26         W         21         at Dallas (61,848) Thurs. night         10           11/5         W         17         Detroit (46,008)         7           11/12         W         17         Chicago (43,286)         14           11/19         L         7         San Diego (38,859)         13	1/3/81 L 16 Philadelphia (68,434) 31  1981  Head Coach: Bud Grant  Preseason (1-3)  8/8 L 6 Miami (45,165) 20  8/14 L 13 at Washington (44,662) 27  8/22 W 20 Atlanta (42,908) 19	10/23 W 20 at Green Bay (55,236) (07)   17   10/30 L 31 at St. Louis Cards (38,796)   47   11/6 L 12 Tampa Bay (59,239)   17   11/13 L 21 Green Bay (60,13)   29   11/20 W 17 at Pittsburgh (58,417)   12/5 L 2 at Detroit (79,169) Mon. night   13   12/11 L 13   Chicago (57,880)   19   12/17 W 20   Cincinnati (51,565) Mon. night   14   14   14   14   14   14   14   1
9/25 W 24 at Chicago (53,561) Mon. night 20 10/1 W 24 at Tampa Bay (65,972) 7 10/8 L 28 at Seattle (62,031) 29 10/15 L 17 L.A. Rams (46,551) 34 10/22 W 21 ar Dallas (61,848) Thurs. night 10 11/5 W 17 Detroit (46,008) 7 11/12 W 17 Chicago (43,286) 14 11/19 L 7 San Diego (13,859) 11 11/26 T 10 at Creen Bay (51,737) (071) 13	1/3/81 L 16 Philadelphia (58,434) 31  1981  Head Coach: Bud Grant  Preseason (1-3) 20  8/14 L 13 at Washington (44,662) 27  8/22 W 20 Atlanta (42,08) 19  8/27 L 31 at L.A. Rams (60,141) 34	10/23 W 20 at Green Bay (55,236) (017)   10/30 L 31 at St. Louis Cards (38,796)   41   11/6 L 12   Tampa Bay (59,239)   17   11/13 L 21 Green Bay (60,113)   29   11/20 W 17 at PlitStburgh (58,417)   14   11/27 L 16 at New Orleans (59,502)   17   12/5 L 2 at Detroit (79,169) Mon. night   13   12/11 L 13 Chicago (57,880)   19   12/17 W 20 Chicinati (51,565) Mon. night   346
9/25         W         24         at Tchicago (53,561) Mon. night         20           10/1         W         24         at Tampa Bay (65,972)         7           10/8         L         28         at Seattle (62,031)         29           10/15         L         7         L.A. Rams (46,551)         34           10/26         W         21         Green Bay (47,411)         7           11/5         W         17         Detroit (46,008)         11           11/12         W         17         Chicago (43,286)         14           11/19         L         7         San Diego (38,859)         13           11/26         T         10         7         San Diego (38,8737) (071)         10           12/3         W         28         Philadelphia (38,722)         27	1/3/81 L 16 Philadelphia (68,434)   31     1981	10/23 W 20 at Green Bay (55,236) (07)   17   10/30 L 31 at St. Louis Cards (38,796)   47   11/6 L 12 Tampa Bay (59,239)   17   11/13 L 21 Green Bay (60,13)   29   11/20 W 17 at Pittsburgh (58,417)   12/5 L 2 at Detroit (79,169) Mon. night   13   12/11 L 13   Chicago (57,880)   19   12/17 W 20   Cincinnati (51,565) Mon. night   14   14   14   14   14   14   14   1
9/25 W 24 at Chicago (53,561) Mon. night 20 10/1 W 24 at Tampa Bay (65,972) 7 10/8 L 28 at Seattle (62,031) 29 10/15 L 17 L.A. Rams (46,551) 34 10/22 W 21 at Dallas (61,848) Thurs. night 10 11/5 W 17 Detroit (46,008) 7 11/12 W 17 Chicago (43,286) 14 11/19 L 7 San Diego (38,859) 13 11/16 T 10 at Green Bay (51,737) (0T) 10 12/3 W 28 Philadelphia (38,722) 27 12/9 L 14 at Detroit (78,865) Sat. day 45	1/3/81 L 16 Philadelphia (68,434) 31  1981  Head Coach: Bud Grant  Preseason (1-3)  8/8 L 6 Miami (45,165) 20  8/14 L 13 at Washington (44,662) 27  8/22 W 20 Atlanta (42,908) 19  8/27 L 31 at LA. Rams (60,141) 34  Regular Season (7-9)  Finish: 4th in NFC Central	10/23 W 20 at Green Bay (55,236) (017)   10/30 L 31 at St. Louis Cards (38,796)   41   11/6 L 12   Tampa Bay (59,239)   17   11/13 L 21 Green Bay (60,113)   29   11/20 W 17 at PlitStburgh (58,417)   14   11/27 L 16 at New Orleans (59,502)   17   12/5 L 2 at Detroit (79,169) Mon. night   13   12/11 L 13 Chicago (57,880)   19   12/17 W 20 Chicinati (51,565) Mon. night   346
9/25 W 24 at Chicago (53,561) Mon. night 20 10/1 W 24 at Tampa Bay (65,972) 7 10/8 L 28 at Seattle (62,031) 29 10/15 L 17 L.A. Rams (46,551) 34 10/22 W 21 at Dallas (61,848) Thurs. night 10 11/5 W 17 Detroit (46,008) 7 11/12 W 17 Chicago (43,286) 14 11/19 L 7 San Diego (38,859) 13 11/16 T 10 at Green Bay (51,737) (0T) 10 12/3 W 28 Philadelphia (38,722) 27 12/9 L 14 at Detroit (78,865) Sat. day 45	1/3/81 L 16 Philadelphia (68,434) 31  1981  Head Coach: Bud Grant Preseason (1-3) 20 8/84 L 6 Miami (45,165) 20 8/14 L 13 at Washington (44,662) 27 8/22 W 20 Atlanta (42,080) 19 8/27 L 31 at L.A. Rams (60,141) 34 Regular Season (7-9) Finish: 4th in NFC Central 9/5 L 13 at Tampa Bay (66,287) Sat. night 21	10/23 W 20 at Green Bay (55,236) (017)   10/30 L 31 at 5t. Louis Cards (38,796)   41   11/6 L 12 Tampa Bay (59,239)   17   11/73 L 21 Green Bay (59,239)   17   11/20 W 17 at Pittsburgh (58,417)   14   11/27 L 16 at New Orleans (59,502)   12/5 L 2 at Detroit (79,169) Mon. night   13   12/11 L 13 Chicago (57,880)   12/17 W 20 Cincinnati (51,565) Mon. night   346   346   348
9/25         W         24         at Tampa Bay (65,972)         7           10/1         W         24         at Tampa Bay (65,972)         7           10/8         L         28         at Seattle (62,031)         29           10/15         L         17         L.A. Rams (46,551)         34           10/22         W         21         Green Bay (47411)         7           10/26         W         21         at Dallas (61,848) Thurs. night         10           11/5         W         12         at Dallas (61,848) Thurs. night         10           11/12         U         17         Chicago (43,266)         14           11/19         L         7         San Diego (38,859)         14           11/26         T         10         at Creen Bay (51,737) (07)         10           12/3         W         28         Philadelphia (38,722)         27           12/9         L         14         at Daklandi (44,643)         27	1/3/81 L 16 Philadelphia (68,434) 31  1981  Head Coach: Bud Grant Preseason (1-3)  8/8 L 6 Miami (45,165) 20  8/14 L 13 at Washington (44,662) 27  8/22 W 20 Atlanta (42,908) 19  8/27 L 31 at L.A. Rams (60,141) 34  Regular Season (7-9)  Finish: 4th in NFC Central  9/5 L 13 at Tampa Bay (66,287) Sat. night 21  9/14 L 10 Oakland (4/186) M 36	10/23 W 20 at Green Bay (55,236) (01)   17   10/30 L 31 at St. Louis Cards (38,796)   41   11/6 L 12 Tampa Bay (59,239)   17   11/13 L 21 Green Bay (69,13)   29   11/20 W 17 at Plttsburgh (58,417)   14   11/27 L 16 at New Orleans (59,502)   17   12/5 L 2 at Detroit (79,169) Mon. night 13   12/11 L 13 Chicago (57,880)   19   12/17 W 20 (Lincinnati (51,565) Mon. night 336   348   336   348   3
9/15   W 24 at Chicago (\$3.561) Mon. night   20	1/3/81 L 16 Philadelphia (68,434) 31  1981  Head Coach: Bud Grant Preseason (1-3) 20 8/84 L 6 Miami (45,165) 20 8/14 L 13 at Washington (44,662) 27 8/22 W 20 Atlanta (42,080) 19 8/27 L 31 at L.A. Rams (60,141) 34 Regular Season (7-9) Finish: 4th in NFC Central 9/5 L 13 at Tampa Bay (66,287) Sat. night 21	10/23 W 20 at Green Bay (55,236) (017)   10/30 L 31 at 5t. Louis Cards (38,796)   41   11/6 L 12 Tampa Bay (59,239)   17   11/73 L 21 Green Bay (59,239)   17   11/20 W 17 at Pittsburgh (58,417)   14   11/27 L 16 at New Orleans (59,502)   12/5 L 2 at Detroit (79,169) Mon. night   13   12/11 L 13 Chicago (57,880)   12/17 W 20 Cincinnati (51,565) Mon. night   346   346   348
9/25 W 24 at Chicago (53,561) Mon. night 20 10/1 W 24 at Tampa Bay (65,972) 7 10/8 L 28 at Seattle (62,031) 29 10/15 L 17 L.A. Rams (46,551) 34 10/22 W 21 are Dallas (61,848) Thurs. night 10 11/5 W 17 Detroit (46,008) 7 11/12 W 17 Chicago (43,286) 14 11/19 L 7 San Diego (13,859) 11 11/26 T 10 at Creen Bay (51,737) (071) 10 12/3 W 28 Philadelphia (38,722) 27 12/9 L 14 at Detroit (78,885) Sat. day 294 12/17 L 20 at Oakland (44,643) 27 294 306  NFC Divisional Playoffs	1/3/81 L 16 Philadelphia (58,434) 31  1981  Head Coach: Bud Grant Preseason (1-3) 8/8 L 6 Miami (45,165) 20 8/14 L 13 at Washington (44,662) 27 8/12 W 20 Atlanta (42,908) 19 8/27 L 31 at L.A. Rams (60,141) 34 Regular Season (7-9) Finish: 4th in NFC Central 9/5 L 13 at Tampa Bay (56,287) Sat. night 21 9/14 L 10 Oakland (47,186) M 34 9/20 W 26 Detroit (45,340) 24	10/23 W 20 at Green Bay (55,236) (01)   17   10/30 L 31 at St. Louis Cards (38,796)   41   11/6 L 12 Tampa Bay (59,239)   17   11/13 L 21 Green Bay (69,13)   29   11/20 W 17 at Plttsburgh (58,417)   14   11/27 L 16 at New Orleans (59,502)   17   12/5 L 2 at Detroit (79,169) Mon. night 13   12/11 L 13 Chicago (57,880)   19   12/17 W 20 (Lincinnati (51,565) Mon. night 336   348   336   348   3
9/25 W 24 at Chicago (53,561) Mon. night 20 10/11 W 24 at Tampa Bay (65,972) 7 10/18 L 28 at Seattle (62,031) 29 10/15 L 17 L.A. Rams (46,551) 34 10/22 W 21 Green Bay (47,411) 7 10/26 W 21 at Dallas (61,848) Thurs. night 11/5 W 17 Etnicit (46,008) 14 11/19 L 7 San Diego (38,859) 13 11/26 T 10 at Green Bay (51,737) (0T) 10 12/3 W 28 Philadelphia (38,722) 27 12/9 L 14 at Detroit (78,685) 5at. day 294 NFC Divisional Playoffs (L.A. Coliseum, Los Angeles, CA)	1/3/81 L 16 Philadelphia (68,434) 31  1981  Head Coach: Bud Grant Preseason (1-3)  8/8 L 6 Miami (45,165) 20  8/14 L 13 at Washington (44,662) 27  8/22 W 20 Atlanta (42,908) 19  8/27 L 31 at LA. Rams (60,141) 34  Regular Season (7-9)  Finish: 4th in NFC Central  9/5 L 13 at Tampa Bay (65,287) Sat. night 21  9/14 L 10 Oakland (47,186) M 36  9/20 W 26 Detoit (45,340) M36  9/27 W 30 at Green Bay (Mil.) (55,012) 13	10/23 W 20 at Green Bay (55,236) (017)   10/30 L 31 at 5t. Louis Cards (38,796)   41   11/6 L 12 Tampa Bay (59,239)   17   11/73 L 21 Green Bay (59,239)   17   11/73 L 21 Green Bay (50,113)   29   11/20 W 17 at Pittsburgh (58,417)   14   11/27 L 16 at New Orleans (59,502)   12/5 L 2 at Detroit (79,169) Mon. night   13   12/11 L 13 Chicago (57,880)   12/17 W 20 Cincinnati (51,565) Mon. night   346   346   348
9/25 W 24 at Chicago (53,561) Mon. night 20 10/1 W 24 at Tampa Bay (65,972) 7 10/8 L 28 at Seattle (62,031) 29 10/15 L 17 L.A. Rams (46,551) 34 10/22 W 21 are Dallas (61,848) Thurs. night 10 11/5 W 17 Detroit (46,008) 7 11/12 W 17 Chicago (43,286) 14 11/19 L 7 San Diego (13,859) 11 11/26 T 10 at Creen Bay (51,737) (071) 10 12/3 W 28 Philadelphia (38,722) 27 12/9 L 14 at Detroit (78,885) Sat. day 294 12/17 L 20 at Oakland (44,643) 27 294 306  NFC Divisional Playoffs	1/3/81 L 16 Philadelphia (68,434) 31  1981  Head Coach: Bud Grant Preseason (1-3) 8/8 L 6 Miami (45,165) 20 8/14 L 13 at Washington (44,662) 27 8/12 W 20 Atlanta (42,908) 19 8/27 L 31 at L.A. Rams (60,141) 34 Regular Season (7-9) Finish: 4th in NFC Central 9/5 L 13 at Tampa Bay (66,287) Sat. night 21 9/14 L 10 Oakland (47,866) M 36 9/20 W 26 Detroit (45,340) 24 9/27 W 30 at Green Bay (Mil.) (55,012) 13 10/4 W 24 Chicago (43,827) 21	10/23 W 20 at Green Bay (55,236) (017)   17   10/30 L 31 at St. Louis Cards (38,796)   41   11/6 L 12 Tampa Bay (59,239)   17   11/13 L 21 Green Bay (60,113)   29   11/20 W 17 at Plttsburgh (58,417)   14   11/27 L 16 at New Orleans (59,502)   17   12/5 L 2 at Detroit (79,169) Mon. night 12/11 L 13 Chicago (57,880)   19   12/17 W 20 (Lincinati (51,565) Mon. night 376   348
9/25 W 24 at Chicago (53,561) Mon. night 20 10/11 W 24 at Tampa Bay (65,972) 7 10/18 L 28 at Seattle (62,031) 29 10/15 L 17 L.A. Rams (46,551) 34 10/12 W 21 at Dallas (61,848) Thurs. night 10 11/5 W 17 Eutorit (46,008) 14 11/19 L 7 San Diego (38,859) 13 11/26 T 10 at Green Bay (51,737) (07) 10 12/3 W 28 Philadelphia (38,722) 27 12/9 L 14 at Detroit (78,685) 5at. day 45 12/17 L 20 at Oakland (44,643) 27 12/17 L 20 at Oakland (44,643) 27 12/17 L 20 at Oakland (45,633) 306  MFC Divisional Playeffs (L.A. Coliseum, Los Angeles, CA) 12/31 L 10 L.A. Rams (69,631) 34	1/3/81 L 16 Philadelphia (58,434)   31   1981	10/23 W 20 at Green Bay (55,236) (07)   10/30 L 31 at 5t. Louis Cards (38,796)   41   11/6 L 12   Tampa Bay (59,239)   17   11/13 L 21   Green Bay (59,239)   17   11/13 L 21   Green Bay (59,137)   14   11/27 L 16 at New Orleans (59,502)   17   11/27 L 12 at Detroit (79,169) Mon. night   13   12/11 L 13   Chicago (57,880)   12/17 W 20   Cincinnati (51,565) Mon. night   376   376   376   376   378
9/25 W 24 at Chicago (53,561) Mon. night 20 10/11 W 24 at Tampa Bay (65,972) 7 10/18 L 28 at Seattle (62,031) 29 10/15 L 17 L.A. Rams (46,551) 34 10/22 W 21 Green Bay (47,411) 7 10/26 W 21 at Dallas (61,848) Thurs. night 11/5 W 17 Etnicit (46,008) 14 11/19 L 7 San Diego (38,859) 13 11/26 T 10 at Green Bay (51,737) (0T) 10 12/3 W 28 Philadelphia (38,722) 27 12/9 L 14 at Detroit (78,685) 5at. day 294 NFC Divisional Playoffs (L.A. Coliseum, Los Angeles, CA)	1/3/81 L 16 Philadelphia (68,434) 31  1981  Head Coach: Bud Grant Preseason (1-3)  8/8 L 6 Miami (45,165) 20  8/14 L 13 at Washington (44,662) 27  8/22 W 20 Atlanta (42,908) 19  8/27 L 31 at L.A. Rams (60,141) 34  Regular Season (7-9)  Finish: 4th in NFC Central  9/5 L 13 at Tampa Bay (66,287) Sat. night 21  9/14 L 10 Oakland (47,186) M 36  9/20 W 26 Detroit (45,340) 24  9/27 W 30 at Green Bay (Mil.) (55,012) 13  10/4 W 24 Chicago (43,827) 21  10/11 W 33 et 3an Diego (50,708) 31  10/18 W 35 Philadelphia (45,455) 23	10/23 W 20 at Green Bay (55,236) (017)   10/30 L 31 at St. Louis Cards (38,796)   41   11/6 L 12   Tampa Bay (59,239)   17   11/13 L 21 Green Bay (60,113)   29   11/20 W 17 at PlitStburgh (58,417)   14   11/27 L 16 at New Orleans (59,502)   17   11/27 L 2 at Detroit (79,169) Mon. night   13   12/11 L 13 Chicago (57,880)   19   12/17 W 20 Cincinnati (51,565) Mon. night   13   14   13   16   16   16   16   16   16   16
9/25 W 24 at Chicago (53,561) Mon. night 20 10/11 W 24 at Tampa Bay (65,972) 7 10/18 L 28 at Seattle (62,031) 29 10/15 L 17 L.A. Rams (46,551) 34 10/22 W 21 at Dallas (61,848) Thurs. night 10 11/5 W 17 Euroti (46,008) 14 11/19 L 7 San Diego (38,859) 13 11/26 T 10 at Green Bay (51,737) (0T) 10 12/3 W 28 Philadelphia (38,722) 27 12/9 L 14 at Detroit (78,685) 5at. day 29 12/17 L 20 at Oakland (44,643) 27 12/17 L 20 at Oakland (44,643) 27 12/17 L 20 at Oakland (46,643) 37 12/31 L 10 L.A. Rams (69,631) 34 1979	1/3/81 L 16 Philadelphia (58,434)   31   1981	10/23 W 20 at Green Bay (55,236) (07)   10/30 L 31 at 5t. Louis Cards (38,796)   41   11/6 L 12   Tampa Bay (59,239)   17   11/13 L 21   Green Bay (59,239)   17   11/13 L 21   Green Bay (59,137)   14   11/27 L 16 at New Orleans (59,502)   17   11/27 L 12 at Detroit (79,169) Mon. night   13   12/11 L 13   Chicago (57,880)   12/17 W 20   Cincinnati (51,565) Mon. night   376   376   376   376   378
9/25 W 24 at Chicago (53,561) Mon. night 20 10/1 W 24 at Tampa Bay (65,972) 7 10/8 L 28 at Seattle (62,031) 29 10/15 L 17 L.A. Rams (46,551) 34 10/22 W 21 at Dallas (61,848) Thurs. night 10 11/5 W 17 Detroit (46,008) 7 11/12 W 17 Chicago (43,286) 14 11/19 L 7 San Diego (38,859) 14 11/19 L 7 San Diego (38,859) 14 11/26 T 10 at Creen Bay (51,737) (07) 10 12/3 W 28 Philadelphia (38,722) 27 12/9 L 14 at Detroit (78,865) Sat. day 45 12/17 L 20 at Oakland (44,643) 27 294 306  NFC Divisional Playoffs (L.A. Coliseum, Los Angeles, CA) 12/31 L 10 L.A. Rams (69,631) 34 1979  Head Coach: Bud Grant	1/3/81 L 16 Philadelphia (58,434) 31  1981  Head Coach: Bud Grant Preseason (1-3) 8/8 L 6 Miami (45,165) 20 8/14 L 13 at Washington (44,662) 27 8/12 W 20 Atlanta (42,908) 19 8/27 L 31 at L.A. Rams (60,141) 34 Regular Season (7-9) Finish: 4th in NFC Central 9/5 L 13 at Tampa Bay (65,287) Sat. night 21 9/14 L 10 Oakland (47,186) M 36 9/20 W 26 Detroit (45,340) 24 9/27 W 30 at Green Bay (Mil.) (55,012) 13 10/4 W 24 Chicago (43,827) 21 10/11 W 33 at San Diego (50,708) 31 10/18 W 35 Philadelphia (45,459) 30	10/23 W 20 at Green Bay (55,236) (01)   17   10/30 L 31 at St. Louis Cards (38,796)   17   10/30 L 31 at St. Louis Cards (38,796)   17   11/6 L 12 Tampa Bay (59,239)   17   11/13 L 21 Green Bay (60,113)   29   11/20 W 17 at Pittsburgh (58,417)   14   11/27 L 16 at New Orleans (59,502)   17   12/5 L 2 at Detroit (79,163) Mon. night 13   12/11 L 13 Chicago (57,880)   19   12/17 W 20 Cincinnati (51,565) Mon. night 37   37   37   37   37   38   38   38
9/25 W 24 at Chicago (53,561) Mon. night 20 10/1 W 24 at Tampa Bay (65,972) 7 10/18 L 28 at Seattle (62,031) 29 10/15 L 17 L.A. Rams (46,551) 34 10/12 W 21 Green Bay (47,411) 7 10/26 W 21 at Dallas (61,848) Thurs. night 10 11/5 W 17 Detroit (46,008) 14 11/19 L 7 San Diego (43,286) 14 11/19 L 7 San Diego (43,286) 14 11/19 L 7 San Diego (38,859) 17 11/26 T 10 at Green Bay (51,737) (07) 10 12/3 W 28 Philadelphia (38,722) 27 12/9 L 14 at Detroit (78,685) Sat. day 45 12/17 L 20 at Dakland (44,643) 27 294 306 MFC Divisional Playoffs (L.A. Coliseum, Los Angeles, CA) 12/31 L 10 L.A. Rams (69,631) 34 1979  Head Coach: Bud Grant Preseason (0-4)	1/3/81 L 16 Philadelphia (68,434) 31  1981  Head Coach: Bud Grant Preseason (1-3)  8/8 L 6 Miami (45,165) 20  8/14 L 13 at Washington (44,662) 27  8/22 W 20 Atlanta (42,908) 19  8/27 L 31 at LA. Rams (60,141) 34  Regular Season (7-9)  Finish: 4th in NFC Central  9/5 L 13 at Tampa Bay (66,287) Sat. night 21  9/14 L 10 Oakland (4/186) M 36  9/20 W 26 Detroit (45,340) 36  9/20 W 26 Detroit (45,340) 10/11 W 36  10/14 W 24 Chicago (43,827) 21  10/14 W 33 et Sat. Diego (50,708) 31  10/18 W 35 Philadelphia (45,459) 23  10/25 L 17 at St. Louis Cards (48,039) 30  11/2 L 17 at Benever (44,834) Mon. night 19	10/23 W 20 at Green Bay (55,236) (017)   10/30 L 31 at St. Louis Cards (38,796)   41   11/6 L 12 Tampa Bay (59,239)   17   11/73 L 21 Green Bay (60,113)   29   11/20 W 17 at PlitStburgh (58,417)   14   11/27 L 16 at New Orleans (59,502)   17   12/5 L 2 at Detroit (79,169) Mon. night   13   12/11 L 13 Chicago (57,880)   19   12/17 W 20 Chicmanati (51,565) Mon. night   348
9/25 W 24 at Chicago (53,561) Mon. night 20 10/1 W 24 at Tampa Bay (65,972) 7 10/8 L 28 at Seattle (62,031) 29 10/15 L 17 L.A. Rams (46,551) 34 10/22 W 21 at Dallas (61,848) Thurs. night 10 11/5 W 17 Detroit (46,008) 7 11/12 W 17 Chicago (43,286) 14 11/19 L 7 San Diego (38,859) 14 11/19 L 7 San Diego (38,859) 14 11/26 T 10 at Creen Bay (51,737) (07) 10 12/3 W 28 Philadelphia (38,722) 27 12/9 L 14 at Detroit (78,865) Sat. day 45 12/17 L 20 at Oakland (44,643) 27 294 306  NFC Divisional Playoffs (L.A. Coliseum, Los Angeles, CA) 12/31 L 10 L.A. Rams (69,631) 34 1979  Head Coach: Bud Grant	1/3/81 L 16 Philadelphia (68,434) 31  1981  Head Coach: Bud Grant  Preseason (1-3)  8/8 L 6 Miami (45,165) 20  8/14 L 13 at Washington (44,662) 27  8/12 W 20 Atlanta (42,908) 19  8/27 L 31 at L.A. Rams (60,141) 34  Regular Season (7-9)  Finish: 4th in NFC Central  9/5 L 13 at Tampa Bay (66,287) Sat. night 21  9/14 L 10 Oakland (47,186) M 36  9/20 W 26 Detroit (45,340) 24  9/27 W 30 at Creen Bay (Mil.) (55,012) 13  10/14 W 24 Chicago (43,827) 21  10/11 W 33 at San Diego (50,708) 31  10/18 W 35 Philadelphia (64,545) 23  10/25 L 17 at St. Louis Cards (48,039) 30  11/2 L 17 at St. Louis Cards (48,039) 30  11/2 L 17 at St. Louis Cards (48,039) 10	10/23 W 20 at Green Bay (55,236) (01)   17     10/30 L 31 at St. Louis Cards (38,796)   17     10/30 L 31 at St. Louis Cards (38,796)   17     11/6 L 12 Tampa Bay (59,239)   17     11/13 L 21 Green Bay (60,113)   29     11/20 W 17 at Pittsburgh (58,417)   14     11/27 L 16 at New Orleans (59,502)   17     12/5 L 2 at Detroit (79,169) Mon. night   13     12/11 L 13 Chicago (57,880)   19     12/17 W 20 (Lincinati (51,565) Mon. night   376     2376 agme played at Wembley Stadium     1984   Head Coach: Les Steckel     Presenson (1-3)   6     8/11 L 7 Miami (54,003)   29     8/18 L 10 Philadelphia (51,743)   31     8/24 L 0 at St. Louis Cards (35,864)   31     Regular Season (3-73)   5     Finish: Sth in NFC Central
9/25 W 24 at Chicago (53,561) Mon. night 20 10/1 W 24 at Tampa Bay (65,972) 7 10/8 L 28 at Seattle (62,031) 29 10/15 L 17 L.A. Rams (46,551) 34 10/22 W 21 at Dalla's (61,848) Thurs. night 1 10/26 W 21 at Dalla's (61,848) Thurs. night 1 11/5 W 17 Chicago (43,286) 14 11/19 L 7 San Diego (38,289) 14 11/19 L 7 San Diego (38,289) 14 11/26 T 10 at Creen Bay (51,737) (07) 10 12/3 W 28 Philadelphia (38,722) 27 294 NFC Divisional Playoffs (L.A. Colliseum, Los Angeles, CA) 12/31 L 10 L.A. Rams (69,631) 34  1979  Head Coach: Bud Grant Preseason (0-4) 8/2 L 9 at Seattle (60,881) 12	1/3/81 L 16 Philadelphia (68,434) 31  1981  Head Coach: Bud Grant Preseason (1-3)  8/8 L 6 Miamil (45,165) 20  8/14 L 13 at Washington (44,662) 27  8/22 W 20 Atlanta (42,908) 19  8/27 L 31 at LA. Rams (60,141) 34  Regular Season (7-9)  Finish: 4th in NFC Central  9/14 L 10 Oakland (47,186) M 36  9/20 W 26 Detroit (45,340) 36  9/20 W 26 Detroit (45,340) 21  10/4 W 24 Chicago (43,827) 21  10/11 W 30 at Green Bay (50,789) 23  10/18 W 35 Philadelphia (45,459) 23  10/25 L 17 at St. Louis Cards (48,039) 30  11/2 L 17 at Denver (74,834) Mon. night 19  11/8 W 25 Tampa Bay (47,038) 10  11/15 W 25 Tampa Bay (47,038) 10	10/23 W 20 at Green Bay (55,236) (017)   10/30 L 31 at 5t. Louis Cards (38,796)   41   11/6 L 12 Tampa Bay (59,239)   17   11/73 L 21 Green Bay (59,239)   17   11/73 L 21 Green Bay (59,131)   29   11/20 W 17 at Pittsburgh (58,417)   14   11/27 L 16 at New Orleans (59,502)   12/17 L 13 Chicago (57,880)   12/11 L 13 Chicago (57,880)   12/17 W 20 Clincinnati (51,565) Mon. night   316   316   316   316   318   31
9/25	1/3/81 L 16 Philadelphia (68,434) 31  1981  Head Coach: Bud Grant Preseason (1-3)  8/8 L 6 Miami (45,165) 20  8/14 L 13 at Washington (44,662) 27  8/22 W 20 Atlanta (42,908) 19  8/27 L 31 at LA. Rams (60,141) 34  Regular Season (7-9)  9/15 L 13 at Tampa Bay (66,287) Sat. night 21  9/5 L 13 at Tampa Bay (66,287) Sat. night 21  9/14 L 10 Oakland (47,186) M 36  9/20 W 26 Detroit (45,340) 24  9/27 W 30 at Green Bay (Mil.) (55,012) 13  10/4 W 24 Chicago (43,827) 21  10/11 W 33 at San Diego (S0,708) 31  10/18 W 35 Philadelphia (45,459) 23  10/25 L 17 at St. Louis Cards (48,039) 32  10/25 L 17 at St. Louis Cards (48,039) 31  11/17 W 20 New Orleans (45,215) 10  11/18 W 25 Tampa Bay (47,038) 10  11/17 W 20 New Orleans (45,215) 11  11/17 W 20 New Orleans (45,215) 31	10/23 W 20 at Green Bay (55,236) (017)
9/25 W 24 at Chicago (53,561) Mon. night 20 10/1 W 24 at Tampa Bay (65,972) 7 10/8 L 28 at Seattle (62,031) 29 10/15 L 17 L.A. Rams (46,551) 34 10/22 W 21 at Dallas (61,848) Thurs. night 10 10/26 W 21 at Dallas (61,848) Thurs. night 10 11/5 W 17 Detroit (46,008) 7 11/12 W 17 Chicago (43,286) 14 11/19 L 7 San Diego (38,859) 13 11/26 T 10 at Creen Bay (51,737) (0T) 10 12/3 W 28 Philadelphia (38,722) 27 12/9 L 14 at Detroit (78,865) Sat. day 45 12/17 L 20 at Oakland (44,643) 27 12/17 L 20 at Oakland (44,643) 306  NFC Divisional Playoffs (L.A. Coliseum, Los Angeles, CA) 12/31 L 10 L.A. Rams (63,631) 34  1979  Head Coach: Bud Grant Preseason (0-4) 8/2 L 9 at Seattle (60,881) 12 8/11 L 0 at San Diego (49,037) 19 8/18 L 10 Mainti (45,790) 21	1/3/81 L 16 Philadelphia (68,434) 31  1981  Head Coach: Bud Grant Preseason (7-3)  8/8 L 6 Miamii (45,165) 20  8/14 L 13 at Washington (44,662) 27  8/22 W 20 Atlanta (42,908) 19  8/77 L 31 at L.A. Rams (60,141) 34  Regular Season (7-9)  Finish: 4th in NFC Central  9/5 L 13 at Tampa Bay (65,287) Sat. night 21  9/14 L 10 Oakland (47,186) M 36  9/20 W 26 Detroit (45,340) 24  9/17 W 30 at Green Bay (Mil.) (55,012) 13  10/14 W 24 Chicago (43,827) 21  10/11 W 33 at San Diego (50,708) 31  10/18 W 35 Philadelphia (45,459) 23  10/25 L 17 at St. Louis (carls (48,039) 30  11/2 L 17 at Denver (74,834) Mon. night 19  11/8 W 25 Tampa Bay (47,038) 10  11/23 L 30 at Kalanta (54,085) Mon. night 11  11/23 L 30 at Green Bay (66,025) 35	10/23 W 20 at Green Bay (55,236) (07)   10/30 L 31 at 5t. Louis Cards (38,796)   41   11/6 L 12   Tampa Bay (59,239)   17   11/13 L 21   Green Bay (59,239)   17   11/13 L 21   Green Bay (59,137)   14   11/27 L 16 at New Orleans (59,502)   17   11/27 L 12 at Detroit (79,169) Mon. night   13   12/11 L 13   Chicago (57,880)   12/17 W 20   Cincinnati (51,565) Mon. night   316   316   316   316   318
9/25	1/3/81 L 16 Philadelphia (68,434) 31  1981  Head Coach: Bud Grant Preseason (1-3)  8/8 L 6 Miami (45,165) 20  8/14 L 13 at Washington (44,662) 27  8/22 W 20 Atlanta (42,908) 19  8/27 L 31 at LA. Rams (60,141) 34  Regular Season (7-9)  9/15 L 13 at Tampa Bay (66,287) Sat. night 21  9/5 L 13 at Tampa Bay (66,287) Sat. night 21  9/14 L 10 Oakland (47,186) M 36  9/20 W 26 Detroit (45,340) 24  9/27 W 30 at Green Bay (Mil.) (55,012) 13  10/4 W 24 Chicago (43,827) 21  10/11 W 33 at San Diego (S0,708) 31  10/18 W 35 Philadelphia (45,459) 23  10/25 L 17 at St. Louis Cards (48,039) 32  10/25 L 17 at St. Louis Cards (48,039) 31  11/17 W 20 New Orleans (45,215) 10  11/18 W 25 Tampa Bay (47,038) 10  11/17 W 20 New Orleans (45,215) 11  11/17 W 20 New Orleans (45,215) 31	10/23 W 20 at Green Bay (55,236) (017)
9/25	1/3/81 L 16 Philadelphia (68,434) 31  1981  Head Coach: Bud Grant Preseason (1-3)  8/8 L 6 Miami (45,165) 20  8/14 L 13 at Washington (44,662) 27  8/22 W 20 Atlanta (42,908) 19  8/27 L 31 at LA. Rams (60,141) 34  Regular Season (7-9)  Finish: 4th in NFC Central  9/5 L 13 at Tampa Bay (66,287) Sat. night 21  9/14 L 10 Oakland (4/186) M 36  9/20 W 26 Detroit (45,340) 9/27 W 30 at Green Bay (Mil.) (55,012) 13  10/4 W 24 Chicago (43,827) 21  10/18 W 35 Philadelphia (45,453) 23  10/25 L 17 at St. Louis Cards (48,039) 30  11/2 L 17 at Denver (14,834) Mon. night 19  11/8 W 25 Tampa Bay (47,038) 11  11/8 W 25 Tampa Bay (47,038) 11  11/15 W 20 New Orlean (45,215) 10  11/15 L 30 at Atlanta (54,086) Mon. night 31  11/29 L 23 Green Bay (46,025) 10	10/23 W 20 at Green Bay (55,236) (017)   10/30 L 31 at St. Louis Cards (38,796)   41   11/6 L 12 Tampa Bay (59,239)   17   11/13 L 21 Green Bay (60,113)   29   11/20 W 17 at Pittsburgh (58,417)   14   11/27 L 16 at New Orleans (59,502)   17   11/27 L 12 at Detroit (79,169) Mon. night   13   12/11 L 13 Chicago (57,880)   19   12/17 W 20 Chicinnati (51,565) Mon. night   14   376
9/25 W 24 at Chicago (53,561) Mon. night 20 10/1 W 24 at Tampa Bay (65,972) 7 10/8 L 28 at Seattle (62,031) 29 10/15 L 17 L.A. Rams (46,551) 34 10/22 W 21 at Dallas (61,848) Thurs. night 10 11/5 W 17 Detroit (46,008) 7 11/12 W 17 Chicago (43,286) 14 11/19 L 7 San Diego (38,859) 14 11/19 L 7 San Diego (38,859) 14 11/19 L 7 San Diego (38,859) 14 12/7 L 20 at Creen Bay (51,737) (07) 10 12/3 W 28 Philadelphia (38,722) 27 294 306  NFC Divisional Playoffs (L.A. Coliseum, Los Angeles, CA) 12/31 L 10 L.A. Rams (69,631) 34 1979  Head Coach: Bud Grant Preseason (0-4) 8/18 L 10 Miami (45,790) 21 8/18 L 10 Miami (45,790) 25 Regular Season (7-9) Finish: 3rd in NFC Central	1/3/81 L 16 Philadelphia (68,434) 31  1981  Head Coach: Bud Grant  Preseason (1-3)  8/8 L 6 Miami (45,165) 20  8/14 L 13 at Washington (44,662) 27  8/12 W 20 Atlanta (42,908) 19  8/27 L 31 at LA. Rams (60,141) 34  Regular Season (7-9)  Finish: 4th in NFC Central  9/5 L 13 at Tampa Bay (66,287) Sat. night 21  9/14 L 10 Oakland (47,186) M 36  9/20 W 26 Detroit (45,340) 24  9/27 W 30 at Green Bay (Mil.) (55,012) 13  10/14 W 24 Chicago (43,827) 21  10/11 W 33 at San Diego (50,708) 31  10/18 W 35 Philadelphia (64,545) 23  10/25 L 17 at St. Louis Cards (48,039) 30  11/2 L 17 at Detroit (74,834) Mon. night 19  11/8 W 25 Tampa Bay (47,038) 10  11/15 W 20 New Orleans (45,215) 10  11/15 W 20 New Orleans (45,215) 35  12/6 L 3 at Chicago (50,766) 31  11/29 L 23 Green Bay (46,025) 35  12/6 L 9 at Chicago (50,766) 31	10/23 W 20 at Green Bay (55,236) (07)   17   10/30 L 31 at 5t. Louis Cards (38,796)   47   11/6 L 12 Tampa Bay (59,239)   17   11/13 L 21 Green Bay (60,113)   29   11/20 W 17 at Pittsburgh (58,417)   14   11/27 L 16 at New Orleans (59,502)   17   12/5 L 2 at Detroit (79,169) Mon. night   13   12/11 L 13 Chicago (57,880)   19   12/17 W 20 (Lincinati (51,565) Mon. night   376   376   376   376   378   376   378   376   378
9/25 W 24 at Chicago (53,561) Mon. night 20 10/1 W 24 at Tampa Bay (65,972) 7 10/8 L 28 at Seattle (62,031) 29 10/15 L 17 L.A. Rams (46,551) 34 10/22 W 21 at Dallas (61,848) Thurs. night 10 11/5 W 17 Detroit (46,008) 7 11/12 W 17 Chicago (43,286) 14 11/19 L 7 San Diego (38,859) 14 11/19 L 7 San Diego (38,859) 14 11/19 L 7 San Diego (38,859) 14 12/7 L 20 at Creen Bay (51,737) (07) 10 12/3 W 28 Philadelphia (38,722) 27 294 306  NFC Divisional Playoffs (L.A. Coliseum, Los Angeles, CA) 12/31 L 10 L.A. Rams (69,631) 34 1979  Head Coach: Bud Grant Preseason (0-4) 8/18 L 10 Miami (45,790) 21 8/18 L 10 Miami (45,790) 25 Regular Season (7-9) Finish: 3rd in NFC Central	1/3/81 L 16 Philadelphia (68,434) 31  1981  Head Coach: Bud Grant Preseason (1-3)  8/8 L 6 Miami (45,165) 20  8/14 L 13 at Washington (44,662) 27  8/8 L 7	10/23 W 20 at Green Bay (55,236) (017)   10/30 L 31 at 5t. Jouis Cards (38,796)   41   11/6 L 12 Tampa Bay (59,239)   17   11/73 L 21 Green Bay (59,239)   17   11/73 L 21 Green Bay (59,139)   19   11/20 W 17 at Pittsburgh (58,417)   14   11/27 L 16 at New Orleans (59,502)   12/17 L 13 Chicago (57,880)   12/11 L 13 Chicago (57,880)   12/17 W 20 Chicnatai (51,565) Mon. night   14   17/27 W 20 Chicnatai (51,565) Mon. night   18/27 W
9/25	1/3/81 L 16 Philadelphia (68,434) 31  1981  Head Coach: Bud Grant  Preseason (1-3)  8/8 L 6 Miami (45,165) 20  8/14 L 13 at Washington (44,662) 27  8/12 W 20 Atlanta (42,908) 19  8/27 L 31 at LA. Rams (60,141) 34  Regular Season (7-9)  Finish: 4th in NFC Central  9/5 L 13 at Tampa Bay (66,287) Sat. night 21  9/14 L 10 Oakland (47,186) M 36  9/20 W 26 Detroit (45,340) 24  9/27 W 30 at Green Bay (Mil.) (55,012) 13  10/14 W 24 Chicago (43,827) 21  10/11 W 33 at San Diego (50,708) 31  10/18 W 35 Philadelphia (64,545) 23  10/25 L 17 at St. Louis Cards (48,039) 30  11/2 L 17 at Detroit (74,834) Mon. night 19  11/8 W 25 Tampa Bay (47,038) 10  11/15 W 20 New Orleans (45,215) 10  11/15 W 20 New Orleans (45,215) 35  12/6 L 3 at Chicago (50,766) 31  11/29 L 23 Green Bay (46,025) 35  12/6 L 9 at Chicago (50,766) 31	10/23 W 20 at Green Bay (55,236) (017)   10/30 L 31 at St. Louis Cards (38,796)   41   11/6 L 12 Tampa Bay (59,239)   17   11/13 L 21 Green Bay (69,13)   29   11/20 W 17 at Pittsburgh (58,417)   14   11/27 L 16 at New Orleans (59,502)   17   12/5 L 2 at Detroit (79,169) Mon. night   13   12/11 L 13 Chicago (57,880)   19   12/17 W 20 Cincinnati (51,565) Mon. night   13   316   316   348   316   348
9/25	1/3/81 L 16 Philadelphia (68,434) 31  1981  Head Coach: Bud Grant Preseason (1-3)  8/8 L 6 Miami (45,165) 20  8/14 L 13 at Washington (44,662) 27  8/22 W 20 Atlanta (42,908) 19  8/27 L 31 at LA. Rams (60,141) 34  Regular Season (7-9)  Finish: 4th in NFC Central  9/5 L 13 at Tampa Bay (65,287) Sat. night 21  9/14 L 10 Oakland (47,186) M 36  9/20 W 26 Detroit (45,340) 91  10/14 W 24 Chicago (43,827) 21  10/14 W 24 Chicago (43,827) 21  10/14 W 33 at San Diego (50,708) 31  10/18 W 35 Philadelphia (45,459) 23  10/25 L 17 at St. Louis Cards (48,039) 30  11/2 L 17 at Denver (74,834) Mon. night 19  11/8 W 25 Tampa Bay (47,038) 11  11/8 W 25 Tampa Bay (47,038) 11  11/15 W 20 New Orleans (45,215) 10  11/23 L 30 at Atlanta (54,085) Mon. night 31  11/29 L 23 Green Bay (46,025) 35  12/6 L 9 at Chicago (50,766) 10  12/12 L 7 at Detroit (79,428) Sat. day 41  12/20 L 6 Kansas City (41,110) 10	10/23 W 20 at Green Bay (55,236) (017)   10/30 L 31 at 5t. Louis Cards (38,796)   41   11/6 L 12 Tampa Bay (59,239)   17   11/73 L 21 Green Bay (59,239)   17   11/73 L 21 Green Bay (60,113)   29   11/20 W 17 at Pittsburgh (58,417)   14   11/27 L 16 at New Orleans (59,502)   17   11/27 L 2 at Detroit (79,169) Mon. night   13   12/11 L 13 Chicago (57,880)   12/17 W 20 Cincinnati (51,565) Mon. night   316   316   316   316   318
9/25	1/3/81 L 16 Philadelphia (68,434) 31  1981  Head Coach: Bud Grant Preseason (1-3)  8/8 L 6 Miami (45,165) 20  8/14 L 13 at Washington (44,662) 27  8/8 L 7	10/23 W 20 at Green Bay (55,236) (017)   10/30 L 31 at St. Louis Cards (38,796)   41   11/6 L 12 Tampa Bay (59,239)   17   11/13 L 21 Green Bay (69,13)   29   11/20 W 17 at Pittsburgh (58,417)   14   11/27 L 16 at New Orleans (59,502)   17   12/5 L 2 at Detroit (79,169) Mon. night   13   12/11 L 13 Chicago (57,880)   19   12/17 W 20 Cincinnati (51,565) Mon. night   13   316   316   348   316   348
9/25	1/3/81 L 16 Philadelphia (68,434) 31  1981  Head Coach: Bud Grant Preseason (1-3)  8/8 L 6 Miami (45,165) 20  8/14 L 13 at Washington (44,662) 27  8/22 W 20 Atlanta (42,908) 19  8/27 L 31 at LA. Rams (60,141) 34  Regular Season (7-9)  Finish: 4th in NFC Central  9/5 L 13 at Tampa Bay (66,287) Sat. night 21  9/14 L 10 Oakland (4/186) M 36  9/20 W 26 Detroit (45,340) 9/27 W 30 at Green Bay (Mil) (55,012) 13  10/4 W 24 Chicago (43,827) 21  10/11 W 33 Philadelphia (45,453) 23  10/25 L 17 at St. Louis Cards (48,039) 30  11/2 L 17 at Denver (14,834) Mon. night 19  11/8 W 25 Tampa Bay (47,038) 11/15 W 20 New Orlean (45,215) 10  11/15 W 20 New Orlean (45,215) 10  11/23 L 30 at Atlanta (54,086) Mon. night 31  11/29 L 23 Green Bay (46,025) 10  12/12 L 7 at Detroit (79,428) Sat. day 45  12/20 L 6 Kansas City (41,110) 10	10/23 W 20 at Green Bay (55,236) (017)   10/30 L 31 at St. Louis Cards (38,796)   41   11/6 L 12 Tampa Bay (59,239)   17   11/13 L 21 Green Bay (60,113)   29   11/20 W 17 at Plitsburgh (58,417)   14   11/27 L 16 at New Orleans (59,502)   17   11/27 L 12 at Detroit (79,169) Mon. night   13   12/11 L 13 Chicago (57,880)   19   12/17 W 20 Cincinnati (51,565) Mon. night   14   14/27 W 20 Cincinnati (51,565) Mon. night   14/27 W 20 Cincinnation (51,565) Mon. night   14/27 W 20 Cincinnation (51,565) Mon. night   14/2
9/25	1/3/81 L 16 Philadelphia (68,434) 31  1981  Head Coach: Bud Grant Preseason (1-3) 8/8 L 6 Miami (45,165) 20 8/14 L 13 at Washington (44,662) 27 8/12 W 20 Atlanta (42,908) 19 8/27 L 31 at LA. Rams (60,141) 34  Regular Season (7-9) Finish: 4th in NFC Central 9/5 L 13 at Tampa Bay (65,287) Sat. night 21 9/14 L 10 Oakland (47,186) M 36 9/20 W 26 Detroit (45,340) 21 10/14 W 24 Chicago (43,827) 21 10/11 W 33 at San Diego (50,708) 31 10/18 W 35 Philadelphia (45,459) 23 10/25 L 17 at St Louis Cards (48,039) 30 11/2 L 17 at Denver (74,834) Mon. night 19 11/15 W 20 New Orleans (45,215) 10 11/15 W 20 Season (46,025) 35 11/26 L 9 at Chicago (50,766) 10 12/12 L 7 at Detroit (79,428) Sat. day 45 12/20 L 6 Kanasa City (41,110) 10 325 369  1982  Head Coach: Bud Grant	10/23 W 20 at Green Bay (55,236) (07)   10/30 L 31 at 5t. Louis Cards (38,796)   41   11/6 L 12   Tampa Bay (59,239)   17   11/13 L 21   Green Bay (60,113)   29   11/20 W 17 at Pittsburgh (58,417)   14   11/27 L 16 at New Orleans (59,502)   17   11/27 L 2 at Detroit (79,169) Mon. night   13   12/11 L 13   Chicago (57,880)   12/17 W 20   Cincinnati (51,565) Mon. night   316   316   316   316   318
9/25	1/3/81 L 16 Philadelphia (68,434) 31  1981  Head Coach: Bud Grant Preseason (1-3)  8/8 L 6 Miami (45,165) 20  8/14 L 13 at Washington (44,662) 27  8/22 W 20 Atlanta (42,908) 19  8/27 L 31 at LA. Rams (60,141) 34  Regular Season (7-9)  Finish: 4th in NFC Central  9/15 L 10 Oakland (47,186) M 36  9/20 W 26 Detroit (45,340) 34  9/27 W 30 at Green Bay (Mil.) (55,012) 13  10/4 W 24 Chicago (43,827) 21  10/11 W 33 at San Diego (50,708) 31  10/18 W 35 Philadelphia (45,459) 23  10/25 L 17 at St. Louis Cards (48,039) 30  11/2 L 17 at Denver (74,834) Mon. night 19  11/8 W 25 Tampa Bay (47,038) 11  11/8 W 25 Tampa Bay (47,038) 11  11/8 U 25 Tampa Bay (47,038) 11  11/15 W 20 New Orleans (45,215) 10  11/23 L 30 at Atlanta (54,085) Mon. night 31  11/29 L 23 Green Bay (46,025) 35  12/6 L 9 at Chicago (50,766) 10  12/12 L 7 at Detvoit (79,428) Sat. day 43  12/20 L 6 Kansas City (41,110) 10  325  1882  Head Coach: Bud Grant Preseason (3-21)	10/23   W   20   at Green Bay (55,236) (017)   10/30   L   12   Tampa Bay (59,239)   17   11/16   L   12   Tampa Bay (59,239)   17   11/17   L   21   Green Bay (60,113)   29   11/20   W   17   at Pittsburgh (58,417)   14   11/27   L   16   at New Orleans (59,502)   17   11/27   L   16   at New Orleans (59,502)   19   12/17   W   20   Etinomatic (51,565)   Mon. night   13   12/11   L   13   Chicago (57,880)   19   12/17   W   20   Etinomatic (51,565)   Mon. night   13   13/16   Mon. night   14   14   15   16   16   16   16   16   16   16
9/25   W 24 at Chicago (53,561) Mon. night   20	1/3/81 L 16 Philadelphia (68,434) 31  1981  Head Coach: Bud Grant Preseason (1-3) 8/8 L 6 Miami (45,165) 20 8/14 L 13 at Washington (44,662) 27 8/12 W 20 Atlanta (42,908) 19 8/27 L 31 at LA. Rams (60,141) 34  Regular Season (7-9) Finish: 4th in NFC Central 9/5 L 13 at Tampa Bay (65,287) Sat. night 21 9/14 L 10 Oakland (47,186) M 36 9/20 W 26 Detroit (45,340) 21 10/14 W 24 Chicago (43,827) 21 10/11 W 33 at San Diego (50,708) 31 10/18 W 35 Philadelphia (45,459) 23 10/25 L 17 at St Louis Cards (48,039) 30 11/2 L 17 at Denver (74,834) Mon. night 19 11/15 W 20 New Orleans (45,215) 10 11/15 W 20 Season (46,025) 35 11/26 L 9 at Chicago (50,766) 10 12/12 L 7 at Detroit (79,428) Sat. day 45 12/20 L 6 Kanasa City (41,110) 10 325 369  1982  Head Coach: Bud Grant	10/23 W 20 at Green Bay (55,236) (017)   10/30 L 31 at St. Louis Cards (38,796)   41   11/6 L 12 Tampa Bay (59,239)   17   11/13 L 21 Green Bay (60,113)   29   11/20 W 17 at Pittsburgh (58,417)   14   11/27 L 16 at New Orleans (59,502)   17   12/5 L 2 at Detroit (79,169) Mon. night   13   12/11 L 13 Chicago (57,880)   19   12/11 W 20 Cincinnati (51,565) Mon. night   13   316   376   376   376   376   378   376   378   376   378   37
9/25	1/3/81 L 16 Philadelphia (68,434) 31  1981  Head Coach: Bud Grant Preseason (1-3)  8/8 L 6 Miami (45,165) 20  8/14 L 13 at Washington (44,662) 27  8/22 W 20 Atlanta (42,908) 19  8/27 L 31 at LA. Rams (60,141) 34  Regular Season (7-9)  Finish: 4th in NFC Central  9/15 L 10 Oakland (47,186) M 36  9/20 W 26 Detroit (45,340) 34  9/27 W 30 at Green Bay (Mil.) (55,012) 13  10/4 W 24 Chicago (43,827) 21  10/11 W 33 at San Diego (50,708) 31  10/18 W 35 Philadelphia (45,459) 23  10/25 L 17 at St. Louis Cards (48,039) 30  11/2 L 17 at Denver (74,834) Mon. night 19  11/8 W 25 Tampa Bay (47,038) 11  11/8 W 25 Tampa Bay (47,038) 11  11/8 U 25 Tampa Bay (47,038) 11  11/15 W 20 New Orleans (45,215) 10  11/23 L 30 at Atlanta (54,085) Mon. night 31  11/29 L 23 Green Bay (46,025) 35  12/6 L 9 at Chicago (50,766) 10  12/12 L 7 at Detvoit (79,428) Sat. day 43  12/20 L 6 Kansas City (41,110) 10  325  1882  Head Coach: Bud Grant Preseason (3-21)	10/23   W   20   at Green Bay (55,236) (017)   10/30   L   12   Tampa Bay (59,239)   17   11/16   L   12   Tampa Bay (59,239)   17   11/17   L   21   Green Bay (60,113)   29   11/20   W   17   at Pittsburgh (58,417)   14   11/27   L   16   at New Orleans (59,502)   17   11/27   L   16   at New Orleans (59,502)   19   12/17   W   20   Etinomatic (51,565)   Mon. night   13   12/11   L   13   Chicago (57,880)   19   12/17   W   20   Etinomatic (51,565)   Mon. night   13   13/16   Mon. night   14   14   15   16   16   16   16   16   16   16

11/29 L 17 Washington (55,017) Thurs. r			
			22 Houston (46,191) 2
12/8 L 7 at San Francisco (61,384) Sat 12/16 L 14 Green Bay (51,197)	. day 51 38		20 at Miami (44,689) 1: Geason (6-10)
276	484		h in NFC Central
			21 at Kansas City (68,363) 2
1985			32 New Orleans (56,272)
Head Coach: Bud Grant		11/26 W 44 at Dallas (54,229) (OT) Thanks. 38 9/23 L	16 at Chicago (65,420) 19
Preseason (3-1)			20 Tampa Bay (54,462) (OT) 2: 27 Detroit (57,586) 3:
8/10 W 16 at Miami (41,129)	13		<ul> <li>27 Detroit (57,586)</li> <li>24 at Philadelphia (66,296) Mon. night</li> <li>32</li> </ul>
8/17 W 41 Pittsburgh (56,887)	34 27	12/26 L 24 Washington (59,160) (OT) Sat. day 27 10/21 BYE	
8/24 L 10 Seattle (56,562) 8/30 W 13 at Denver (69,373)	9		10 at Green Bay (Milw.) (55,125) 24
Regular Season (7-9)	٠,١	NFC First-Round Playoffs 11/4 W	27 Denver (57,331) Sun. night 23
Finish: 3rd in NFC Central			17 at Detroit (68,264)
9/8 W 28 San Francisco (57,375)	21		24 at Seattle (59,735) 2
9/15 W 31 at Tampa Bay (46,188)	16	NFC Divisional Playoffs 11/25 W (Candlestick Park, San Francisco, CA) 12/2 W	41 Chicago (58,866) 1: 23 Green Bay (62,058) Sun. night
9/19 L 24 Chicago (61,242) Thurs. night		1/9/88 W 36 San Francisco (62,547) 24 12/9 L	15 at N.Y. Giants (76,121) 2:
9/29 W 27 at Buffalo (45,667) 10/6 L 10 at L.A. Rams (61,139)	20 13	NFC Championship Game 12/16 L	13 at Tampa Bay (47,272) 21
10/13 L 17 at Green Bay (Mil.) (54,674)	20	(RFK Stadium, Washington, DC) 12/22 L	24 L.A. Raiders (53,899) Sat. day 28
10/20 W 21 San Diego (61,670)	17		17 San Francisco (51,590) 20
10/27 L 9 at Chicago (63,815)	27		151 320
11/3 W 16 Detroit (58,012)	13	1988 Head Coach: Jerry Burns 1991	
11/10 L 17 Green Bay (59,970)	27	neau coaciii jerry burns	- L. L B
11/17 L 21 at Detroit (54,647) 11/24 L 23 New Orleans (54,117)	41 30		ach: Jerry Burns
11/24 L 25 New Orleans (54,117) 12/1 W 28 at Philadelphia (54,688)	23	0.44 144 00 511 15 1 5 1 (0045) 04	<b>n (2-2)</b> 21 at New Orleans (58,953) 24
12/8 W 26 Tampa Bay (51,593)	7	0.004 101 40 1 70 1 745 400 (07) 45	34 Pittsburgh (44,959) 24
12/15 L 13 at Atlanta (14,167)	14	8/26 W 24 Miami (51,463) 17 8/17 L	24 at Cincinnati (56,358) (OT) 2
12/22 L 35 Philadelphia (49,722)	37	Regular Season (11-5) 8/23 W	31 Cleveland (45,925)
346	359		ieason (8-8)
1986			d in NFC Central
			6 at Chicago (64,112) 10 20 at Atlanta (50,936) 19
Head Coach: Jerry Burns Preseason (3-1)			17 San Francisco (59,148)
8/9 W 30 Miami (52,865)	16	10/2 L 7 at Miami (59,867) 24 9/22 L	0 at New Orleans (68,591) 2
8/16 W 29 Denver (53,193)	27	10/9 W 14 Tampa Bay (55,374) 13 9/29 L	6 Denver (55,031) Sun. night 1:
8/22 L 17 at Seattle (57,730)	27	10/16 L 14 Green Bay (59,053) 34 10/6 L	20 at Detroit (63,423) 24
8/30 W 23 at Indianapolis (57,969)	20		34 Phoenix Cards (51,209)
Regular Season (9-7)		10/20 2	23 at New England (45,367) (OT) 21 28 at Phoenix Cards (45,447)
Finish: 2nd in NFC Central 9/7 L 10 Detroit (54,851)	13		28 at Phoenix Cards (45,447) ( 28 Tampa Bay (35,737) 1:
9/14 W 23 at Tampa Bay (34,579)	10	11/20 W 12 Indianapolis Colts (58,342) 3 11/11 L	17 Chicago (59,001) Mon. night 34
9/21 W 31 Pittsburgh (56,795)	7	11/24 W 23 at Detroit (46,379) Thanksgiving 0 11/17 W	35 at Green Bay (57,614) 2
9/28 W 42 Green Bay (60,478)	7	12/4 W 45 New Orleans (61,215) 3 11/24 L	14 Detroit (51,644) 34
10/5 L 0 at Chicago (63,921)	23	12/11 L 6 at Green Bay (48,892) 18 12/1 BYE	
10/12 W 27 at San Francisco (58,637) (0"			26 at Tampa Bay (41,091) Sun. night 24
10/19 W 23 Chicago (62,851)	7	NFC First-Round Playoffs 12/21 L	20 L.A. Rams (61,518) 14 7 Green Bay (52,860) Sat. day 2
10/26 L 20 Cleveland (59,133) 11/2 L 38 at Washington (51,928) (OT)	23 44		7 Green Bay (52,000) Sat. day 2
11/9 W 24 at Detroit (53,725)	10	12/26 W 28 L.A. Rams (57,666) 17	
11/16 L 20 N.Y. Giants (62,003)	22	NFC Divisional Playoffs 1992	
11/23 L 20 at Cincinnati (53,003)	22 24	(Candlestick Park, San Francisco, CA)	ach: Dennis Green
11/23 L 20 at Cincinnati (53,003) 11/30 W 45 Tampa Bay (56,235)	22 24 13	(Candlestick Park, San Francisco, CA)	ach: Dennis Green n (4-0)
11/23 L 20 at Cincinnati (53,003) 11/30 W 45 Tampa Bay (56,235) 12/7 W 32 at Green Bay (47,637)	22 24 13 6	(Candlestick Park, San Francisco, CA) 1/1/89 L 9 San Francisco (61,848) 34  Head Co: Preseaso.	<b>n (4-0)</b> 24 Buffalo (36,603)
11/23 L 20 at Cincinnati (53,003) 11/30 W 45 Tampa Bay (56,235) 12/7 W 32 at Green Bay (47,637) 12/14 L 10 at Houston (32,738)	22 24 13 6 23	(Candlestick Park, San Francisco, CA) 1/1/89 L 9 San Francisco (61,848) 34 1989 3/8 W 8/15 W	<b>n (4-0)</b> 24 Buffalo (36,603) 30 Kansas City (38,132)
11/23 L 20 at Cincinnati (53,003) 11/30 W 45 Tampa Bay (56,235) 12/7 W 32 at Green Bay (47,637) 12/14 L 10 at Houston (32,738)	22 24 13 6	(Candlestick Park, San Francisco, CA) 1/1/89 L 9 San Francisco (61,848)  1989  Head Coach: Jerry Burns  Head Coach: Jerry Burns  Head Coach: Jerry Burns	7 <b>(4-0)</b> 24 Buffalo (36,603) 30 Kansas City (38,132) 56 at Cleveland (55,775)
11/23 L 20 at Cincinnati (53,003) 11/30 W 45 Tampa Bay (56,235) 12/7 W 32 at Green Bay (47,637) 12/14 L 10 at Houston (32,738) 12/21 W 33 New Orleans (51,209) 398	22 24 13 6 23 17	(Candlestick Park, San Francisco, CA) 1/1/89 L 9 San Francisco (61,848) 14 1989 Head Coach: Jerry Burns Preseason (3-1) 14 Head Co Preseason 18/8 W 8/15 W 8/12 W 8/12 W	n (4-0)  24 Buffalo (36,603)  30 Kansas City (38,132)  56 at Cleveland (55,775)  30 at Washington (55,855)
11/23 L 20 at Cincinnati (53,003) 11/30 W 45 Tampa Bay (56,235) 12/7 W 32 at Green Bay (47,637) 12/14 L 10 at Houston (32,738) 12/21 W 33 New Orleans (51,209) 398	22 24 13 6 23 17	(Candlestick Park, San Francisco, CA) 1/1/89 L 9 San Francisco (61,848) 34  1989  Head Coach: Jerry Burns Preseason (3-1)  8/12 W 23 Kansas City at Memphis (63,528) 13  Regular 13	n (4-0)  24 Buffalo (36,603)  30 Kansas City (38,132)  56 at Cleveland (55,775)  30 at Washington (55,855)  5eason (11-5)
11/23 L 20 at Cincinnati (53,003) 11/30 W 45 Tampa Bay (56,235) 12/77 W 32 at Green Bay (47,637) 12/14 L 10 at Houston (32,738) 12/21 W 33 New Orleans (51,209) 398  1987  Head Coach: Jerry Burns	22 24 13 6 23 17	(Candlestick Park, San Francisco, CA) 1/1/89 L 9 San Francisco (61,848)  1989  Head Coach: Jerry Burns Preseason (3-1)  8/12 W 23 Kansas City at Memphis (63,528) 13  8/21 W 24 Washington (50,273) 13  8/26 L 14 at L.A. Rams (45,087) 24  1987	n (4-0) 24 Buffalo (36,603) 25 Buffalo (36,603) 30 Kansas City (38,132) 56 at Cleveland (55,775) 30 at Washington (55,855) 66cason (11-5) FC Central Champions
11/23 L 20 at Cincinnati (53,003) 11/30 W 45 Tampa Bay (56,235) 12/7 W 32 at Green Bay (47,637) 12/14 L 10 at Houston (32,738) 12/21 W 33 New Orleans (51,209) 398  1987  Head Coach: Jerry Burns  Preseason (2-2)	22 24 13 6 23 17 <b>273</b>	(Candlestick Park, San Francisco, CA) 1/1/89 L 9 San Francisco (61,848)  1989  Head Coach: Jerry Burns Preseason (3-1)  8/12 W 23 Kansas City at Memphis (63,528) 13  8/21 W 24 Washington (50,273) 13  8/26 L 14 at LA. Rams (45,087) 24  9/1 W 17 Cincinnati (49,867) 10  9/13 L	n (4-0) 24 Buffalo (36,603) 30 Kansas City (38,132) 56 at Cleveland (55,775) 30 at Washington (55,855) ieason (11-5) FC Central Champions 23 at Green Bay (58,617) (0T) 21 17 at Detroit (57,519) 3
1/23 L 20 at Cincinnati (53,003) 1/30 W 45 Tampa Bay (56,235) 2/7 W 32 at Green Bay (47,637) 2/14 L 10 at Houston (32,738) 2/21 W 33 New Orleans (51,209) 398  1987  Head Coach: Jerry Burns Pressason (2-2) 1/15 L 17 at New Orleans (52,884)	22 24 13 6 23 17 <b>273</b>	(Candlestick Park, San Francisco, CA) 1/1/89 L 9 San Francisco (61,848)  1989  Head Coach: Jerry Burns Preseason (3-1) 8/12 W 23 Kansas City at Memphis (63,528) 13 8/21 W 24 Washington (50,213) 13 8/26 L 14 at LA. Rams (45,087) 24 9/1 W 17 Cincinnati (49,867) 10 9/13 L Regular Season (10-6)  9/20 W 9/13 L	n (4-0) 24 Buffalo (36,603) 30 Kansas City (38,132) 56 at Cleveland (55,775) 30 at Washington (55,855) ieason (11-5) FC Central Champions 23 at Green Bay (58,617) (0T) 2 17 at Detroit (57,519) 2 5 Tampa Bay (48,113) 2
11/23 L 20 at Cincinnati (53,003) 11/30 W 45 Tampa Bay (56,235) 12/7 W 32 at Green Bay (47,637) 12/14 L 10 at Houston (32,738) 12/21 W 33 New Orleans (51,209) 398  1987  Head Coach: Jerry Burns Preseason (2-2) 13/22 U 37 Indianapolis (49,304)	22 24 13 6 23 17 <b>273</b>	(Candlestick Park, San Francisco, CA) 1/1/89 L 9 San Francisco (61,848)  1989  Head Coach: Jerry Burns Preseason (3-1)  8/12 W 24 Washington (50,213)  8/26 L 14 at L.A. Rams (45,087)  9/1 W 17 Cincinnati (49,867)  Finish: NFC Central Champions  14  Head Co Preseason 8/8 W  8/15 W  8/12 W  8/12 W  Regular Senson (10-6)  9/13 L  9/20 W  Finish: NFC Central Champions	n (4-0) 24 Buffalo (36,603) 25 Buffalo (36,603) 26 at Cleveland (55,775) 26 at Cleveland (55,775) 27 at Green (11-5) 28 at Green (14-5) 29 at Green Bay (58,617) (017) 21 at Detroit (57,519) 21 at Green Bay (58,617) (017) 22 at Green Bay (58,617) (21) 23 at Green Bay (58,617) (21) 24 at Cincinnati (53,847)
11/23 L 20 at Cincinnati (53,003) 11/30 W 45 Tampa Bay (56,235) 12/7 W 32 at Green Bay (47,637) 12/14 L 10 at Houston (32,738) 12/21 W 33 New Orleans (51,209) 398 1987 Head Coach: Jerry Burns Preseason (2-2) 8/15 L 17 at New Orleans (52,884) 8/22 W 37 Indianapolis (49,304) 8/29 L 27 New England (49,339)	22 24 13 6 23 17 <b>273</b> 23 13 38	(Candlestick Park, San Francisco, CA) 1/1/89 L 9 San Francisco (61,848)  1889  Head Coach: Jerry Burns Preseason (3-1) 8/12 W 23 Kansas City at Memphis (63,528) 13 8/26 L 14 at L.A. Rams (45,087) 24 9/1 W 17 (Lincinnait (48,867) 10 9/1 W 17 (Lincinnait (48,867) 10 18 Regular Season (10-6) 19 (10 W 38 Houston (50,015) 7 10 (10 W 39 Houston	n (4-0) 24 Buffalo (36,603) 30 Kansas City (38,132) 55 at Cleveland (55,755) 60 at Washington (55,755) 60 at Washington (55,755) 60 at Washington (55,755) 60 at Washington (71-5) 61 Central Champions 62 at Green Bay (58,617) (0T) 62 Tampa Bay (48,113) 63 Tampa Bay (48,113) 64 at Cincinnati (53,847) 61 Chicago (60,992) 62 1 Chicago (60,992) 62 2 1
11/23 L 20 at Cincinnati (53,003) 11/30 W 45 Tampa Bay (56,235) 12/74 U 32 at Creen Bay (47,637) 12/74 L 10 at Houston (32,738) 12/21 W 33 New Orleans (51,209) 398  1987  Head Coach: Jerry Burns Presseason (2-2) 8/72 W 37 Indianapolis (49,304) 8/72 U 37 at New Orleans (52,884) 8/72 U 27 New England (49,339) 19/8 W 27 at Denver (74,081)	22 24 13 6 23 17 <b>273</b>	(Candlestick Park, San Francisco, CA) 1/1/89 L 9 San Francisco (61,848)  1989  Head Coach: Jerry Burns Preseason (3-1) 8/12 W 23 Kansas City at Memphis (63,528) 13 8/21 W 24 Washington (50,213) 13 8/26 L 14 at L.A. Rams (45,087) 24 9/1 W 17 Cincinnati (49,867) 10 9/13 W 17 Cincinnati (49,867) 10 9/13 L 7 10/14 W 38 Houston (54,015) 7 10/17 L 7 at Chicago (66,475) 38 10/11 BYE	n (4-0) 24 Buffalo (36,603) 30 Kansas City (38,132) 55 at Cleveland (55,775) 30 at Washington (55,855) ieason (11-5) FC Central Champions 23 at Green Bay (58,617) (01) 17 at Detroit (57,519) 26 Tampa Bay (48,113) 27 chicago (60,992) 28 degree (10,100) 29 degree (10,100) 20 degree (10,100) 21 Chicago (60,992) 21 Chicago (60,992) 22 WEEK
11/23 L 20 at Cincinnati (53,003) 11/30 W 45 Tampa Bay (56,235) 12/7 W 32 at Green Bay (47,637) 12/14 L 10 at Houston (32,738) 12/21 W 33 New Orleans (51,209) 398  1987  Head Coach: Jerry Burns Preseason (2-2) 13/15 L 17 at New Orleans (52,884) 13/15 W 37 Indianapolis (49,304) 13/22 W 37 Indianapolis (49,304) 13/23 W 27 at Denver (74,081) 14 Regular Season (8-7) 15 Finish: 2nd in NFC Central	22 24 13 6 23 17 <b>273</b> 23 13 38 17	(Candlestick Park, San Francisco, CA) 1/1/89 L 9 San Francisco (61,848)  1989  Head Coach: Jerry Burns Preseason (3-1) 8/12 W 23 Kansas City at Memphis (63,528) 13 8/21 W 24 Washington (50,213) 13 8/26 L 14 at L.A. Rams (45,087) 10 9/11 W 17 Cincinnat (49,867) 10 9/12 W 38 Houston (50,015) 7 9/10 W 38 Houston (50,015) 7 9/17 L 7 at Chicago (66,475) 38 10/11 BVE 9/24 L 14 at Pittsburgh (50,744) 27 10/15 W 10/15 W 10/15 W 10/15 W 10/15 W 10/15 W 10/15 W 10/16	n (4-0)  24 Buffalo (36,603)  30 Kansas City (38,132)  56 at Cleveland (55,775)  30 at Washington (55,855)  10 at Washington (55,855)  10 at Washington (57,519)  17 at Detroit (57,519)  18 Tampa Bay (48,113)  20 thicago (60,992)  WEEK  31 Detroit (52,816) Thurs. night  19 Abassas City (38,617) (11)
11/23 L 20 at Cincinnati (53,003) 11/30 W 45 Tampa Bay (56,235) 12/7 W 32 at Green Bay (47,637) 12/14 L 10 at Houston (32,738) 12/21 W 33 New Orleans (51,209) 398  1987  Head Coach: Jerry Burns Preseason (2-2) 81/55 L 17 at New Orleans (52,884) 81/22 W 37 Indianapolis (49,304) 13/29 L 27 New England (49,339) 13/3 W 27 at Denver (74,081) Regular Season (8-7) Finish: 2nd in NFC Central 1/13 W 34 Detroit (57,061)	22 24 13 6 23 17 <b>273</b> 23 13 38 17	(Candlestick Park, San Francisco, CA) 1/1/89 L 9 San Francisco (61,848)  1989  Head Coach: Jerry Burns Preseason (3-1) 8/12 W 23 Kansas City at Memphis (63,528) 13 8/21 W 24 Washington (50,213) 13 8/26 L 14 at L.A. Rams (45,087) 24 9/1 W 17 Cincinnati (49,867) 10 Regular Season (10-6) Finish: NFC Central Champions 9/10 W 38 Houston (54,015) 7 9/10 W 38 Houston (54,015) 7 9/10 L 7 at Chicago (66,475) 38 10/18 W 17 Tampa Bay (54,817) 3 10/8 W 24 Detroit (55,380) 17 11/2 W	n (4-0)  24 Buffalo (36,603)  25 at Cleveland (55,775)  30 at Washington (55,855)  30 at Washington (55,855)  30 at Washington (55,855)  31 at Green Bay (58,617) (0T)  32 at Green Bay (58,617) (0T)  32 at Green Bay (58,617) (0T)  33 at Green Bay (58,617) (0T)  34 at Cincinnati (53,847)  21 Chicago (60,992)  2 WEEK  31 Detroit (52,816) Thurs. night  31 Washington (59,098)  38 at Chicago (61,257) Mon. night
11/23 L 20 at Cincinnati (53,003) 11/30 W 45 Tampa Bay (56,235) 12/7 W 32 at Creen Bay (47,637) 12/14 L 10 at Houston (32,738) 12/21 W 33 New Orleans (51,209) 398 1987 Head Coach: Jerry Burns Preseason (2-2) 8/15 L 17 at New Orleans (52,884) 8/22 L 27 New England (49,339) 9/3 W 27 at Denver (74,081) Regular Season (8-7) Finish: 2nd in NFC Central 19/30 W 21 at L.A. Rams (63,367) 19/30 W 21 at L.A. Rams (63,367)	22 24 13 6 23 17 <b>273</b> 23 13 38 17	(Candlestick Park, San Francisco, CA) 1/1/89 L 9 San Francisco (61,848)  1989  Head Coach: Jerry Burns Preseason (3-1) 8/12 W 23 Kansas City at Memphis (63,528) 13 8/26 L 14 at L.A. Rams (45,087) 24 9/1 W 17 Cincinnati (49,867) 10 Regular Season (10-6) Pinish: NFC Central Champions 9/10 W 38 Houston (50,015) 7 10/14 V 7 10/15 W 24 Detroit (55,380) 17 10/18 W 24 Detroit (55,380) 17 10/18 W 24 Detroit (55,380) 17 10/18 W 24 Detroit (55,580) 17 10/18 W 26 Green Bay (56,075) 14 1/18 W	n (4-0) 24 Buffalo (36,603) 30 Kansas City (38,132) 56 at Cleveland (55,755) 50 at Washington (55,755) 6 ason (11-5) 6 Central Champions 23 at Green Bay (58,617) (0T) 24 at Detroit (57,519) 25 Tampa Bay (48,113) 26 Lincinnati (53,847) 21 Chicago (60,992) 28 WEEK 29 WEEK 31 Detroit (52,816) Thurs. night 31 Washington (53,098) 32 at Chicago (61,257) Mon. night 35 at Tampa Bay (49,095) 35 at Tampa Bay (49,095) 35 at Tampa Bay (49,095) 35 at Tampa Bay (49,095) 36 at Tampa Bay (49,095) 37 at Tampa Bay (49,095) 38 at Tampa Bay (49,095) 37 at Tampa Bay (49,095) 38 at Tampa Bay (49,095) 38 at Tampa Bay (49,095) 38 at Tampa Bay (49,095) 38 at Tampa Bay (49,095) 39 at Tampa Bay (49,095) 30 at Week Bay (49,095) 30 at Week Bay (49,095) 30 at Week Bay (49,095) 30 at Week Bay (49,095) 30 at Week Bay (49,095) 30 at Week Bay (49,095) 30 at Week Bay (49,095) 30 at Week Bay (49,095) 30 at Week Bay (49,095) 30 at Week Bay (49,095) 30 at Week Bay (49,095) 30 at Week Bay (49,095) 30 at Week Bay (49,095) 30 at Week Bay (49,095) 31 at Week Bay (49,095) 32 at Week Bay (49,095) 33 at Chicago (49,095) 34 at Chicago (49,095) 35 at Tampa Bay (49,095) 36 at Tampa Bay (49,095)
11/23 L 20 at Cincinnati (53,003) 11/30 W 45 Tampa Bay (56,235) 12/7 W 32 at Green Bay (47,637) 12/14 L 10 at Houston (32,738) 12/21 W 33 New Orleans (51,209) 398  1987  Head Coach: Jerry Burns Preseason (2-2) 18/15 L 17 at New Orleans (52,884) 18/22 W 37 Indianapolis (49,304) 18/29 L 27 New England (49,339) 18/33 W 27 at Denver (74,081) 18/29 Regular Season (8-7) 18/11/18/19/19/19/19/19/19/19/19/19/19/19/19/19/	22 24 13 6 23 17 <b>273</b> 23 13 38 17	(Candlestick Park, San Francisco, CA) 1/1/89 L 9 San Francisco (61,848)  1989  Head Coach: Jerry Burns Preseason (3-1) 8/12 W 23 Kansas City at Memphis (63,528) 13 8/21 W 24 Washington (50,213) 13 8/26 L 14 at L.A. Rams (45,087) 24 9/1 W 17 Cincinnati (49,867) 10 9/13 W 17 Cincinnati (49,867) 7 9/17 L 7 at Chicago (66,475) 38 9/24 W 9/10 W 38 Houston (54,015) 7 9/17 L 7 at Chicago (66,475) 38 10/18 W 24 Detroit (55,380) 17 10/18 W 24 Detroit (55,380) 17 10/18 W 24 Detroit (55,380) 17 11/12 W 10/15 W 26 Green Bay (62,075) 14 10/12 W 20 at Detroit (51,579) 7 11/15 L	n (4-0)  24 Buffalo (36,603)  35 Kansas City (38,132)  55 at Cleveland (55,775)  50 at Washington (55,855)  64 Sanjington (55,855)  64 Sanjington (55,855)  64 Sanjington (57,95)  75 at Green Bay (58,617) (017)  75 at Detroit (57,519)  75 at Green Bay (48,113)  75 at Green Bay (8,86,617)  75 at Detroit (53,847)  75 (10,6392)  76 Tanga Bay (48,113)  77 at Detroit (52,816) Thurs. night  78 at Chicago (60,992)  78 at Chicago (61,257) Mon. night  79 at Tampa Bay (49,095)  79 at Tampa Bay (49,095)  70 at Tampa Bay (49,095)  71 at Tampa Bay (49,095)
11/23 L 20 at Cincinnati (53,003) 11/30 W 45 Tampa Bay (56,235) 12/74 W 32 at Creen Bay (47,637) 12/14 L 10 at Houston (32,738) 12/21 W 33 New Orleans (51,209) 398  1987  Head Coach: Jerry Burns Preseason (2-2) 8/15 L 17 at New Orleans (52,884) 8/15 L 07 at New Orleans (52,884) 8/15 L 17 at New Orleans (52,884) 8/15 L 27 New England (49,304) 8/19 U 27 at Denver (74,081) 8/29 L 27 New England (49,339) 9/3 W 27 at Denver (74,081) 8/29 Regular Season (8-7) Finish: 2nd in NFC Central 9/13 W 34 Detroit (57,061) 9/10 W 21 at L.A. Rams (63,367) 10/14 L 16 Green Bay (13,911)	22 24 13 6 23 17 <b>273</b> 23 13 38 17	(Candlestick Park, San Francisco, CA) 1/1/89 L 9 San Francisco (61,848)  Head Coach: Jerry Burns Preseason (3-1) 8/12 W 23 Kansas City at Memphis (63,528) 13 8/26 L 14 at L.A. Rams (45,087) 24 9/1 W 17 Cincinnati (49,887) 10 Regular Season (10-6) Finish: NFC Central Champions 9/10 W 38 Houston (54,015) 7 10/17 L 7 at Chicago (66,475) 38 19/12 L 7 at Chicago (66,475) 38 19/12 L 7 at Chicago (66,475) 38 10/14 W 17 Tampa Bay (54,817) 3 10/15 W 26 Creen Bay (62,075) 14 10/15 W 26 Creen Bay (62,075) 14 11/18 W 10/122 W 20 at Detroit (51,579) 7 10/10 L 14 at N.M. Ciantic (76,041) Mon. night 24	n (4-0)  24 Buffalo (36,603)  25 Buffalo (36,603)  26 Asinaso City (38,132)  26 at Cleveland (55,775)  27 Certaral Champions  FC Central Champions  FC Central Champions  27 at Green Bay (58,617) (017)  28 at Green Bay (58,617) (017)  29 at Green Bay (48,113)  40 at Cincinnati (53,847)  21 Chicago (60,992)  21 WEEK  31 Detroit (52,816) Thurs. night  31 Washington (52,098)  32 at Chicago (61,257) Mon. night  35 at Tampa Bay (49,095)  31 Houston (56,726)  12 Cleveland (53,323)  13
11/23 L 20 at Cincinnati (53,003) 11/30 W 45 Tampa Bay (56,235) 12/7 W 32 at Green Bay (47,637) 12/14 L 10 at Houston (32,738) 12/21 W 33 New Orleans (51,209) 398  1987  Head Coach: Jerry Burns Preseason (2-2) 18/15 L 17 at New Orleans (52,884) 18/22 W 37 Indianapolis (49,304) 18/29 L 27 New England (49,339) 18/33 W 27 at Denver (74,081) 18/29 Regular Season (8-7) 18/11/18/19/19/19/19/19/19/19/19/19/19/19/19/19/	22 24 13 6 23 17 <b>273</b> 23 13 38 17	(Candlestick Park, San Francisco, CA) 1/1/89 L 9 San Francisco (61,848)  1989  Head Coach: Jerry Burns Preseason (3-1) 8/12 W 23 Kansas City at Memphis (63,528) 13 8/26 L 14 at L.A. Rams (45,087) 10 9/1 W 17 Cincinnati (49,867) 10 9/1 W 17 Cincinnati (49,867) 10 9/10 W 38 Houston (50,015) 7 9/10 W 38 Houston (50,015) 7 9/10 W 14 at L.A. Rams (45,087) 10 9/10 W 38 Houston (50,015) 7 10/14 W 17 10/15 W 26 Green Bay (54,817) 3 10/25 L 10/15 W 26 Green Bay (52,075) 14 10/18 W 24 Detroit (51,579) 7 10/10 W 23 LA. Rams (50,041) Mon. night 24 11/15 W 23 LA. Rams (95,601) (01) 21 11/12 W	n (4-0)  24 Buffalo (36,603)  30 Kansas City (38,132)  55 at Cleveland (55,785)  61 at Washington (55,855)  62 at Green Bay (58,617) (0T)  72 at Detroit (57,519)  73 at Betroit (57,519)  74 at Detroit (57,519)  75 Tampa Bay (48,113)  72 Cl Thicago (60,932)  WEEK  73 Detroit (52,816) Thurs. night  74 Washington (59,098)  75 at Tampa Bay (49,095)  75 at Tampa Bay (49,095)  76 Illiand (53,323)  77 Cleveland (53,323)  78 at LA. Rans (54,831)  78 at Enrans (54,831)
11/23 L 20 at Cincinnati (53,003) 11/30 W 45 Tampa Bay (56,235) 12/74 W 32 at Creen Bay (47,637) 12/14 L 10 at Houston (32,738) 12/21 W 33 New Orleans (51,209) 398  1987  Head Coach: Jerry Burns Preseason (2-2) 8/75 L 17 at New Orleans (52,884) 8/75 L 7 at New Orleans (52,884) 8/75 L 27 New England (49,304) 8/75 W 37 Indianapolis (49,304) 8/75 W 37 Legal (49,304) 8/75 W 37 Legal (49,305) 1/75 Regular Season (8-7) 1/75 Finish: 2nd in NFC Central 1/75 W 34 Detroit (57,061) 1/75 W 37 La Rams (63,367) 1/76 L 16 Green Bay (13,911)	22 24 13 6 23 17 <b>273</b> 23 13 38 17	(Candlestick Park, San Francisco, CA) 1/1/89 L 9 San Francisco (61,848)  1989  Head Coach: Jerry Burns Preseason (3-1) 8/12 W 23 Kansas City at Memphis (63,528) 13 8/26 L 14 at L.A. Rams (45,087) 10 8/12 W 17 Cincinnati (49,867) 10 9/17 W 17 Cincinnati (49,867) 10 9/18 W 17 Cincinnati (49,867) 10 9/10 W 18 Houston (50,015) 7 9/10 W 18 Houston (54,015) 7 9/17 L 7 at Chicago (66,475) 38 9/24 L 14 at Pittsburgh (50,744) 27 10/18 W 24 Detroit (51,380) 17 10/18 W 24 Detroit (55,380) 17 10/18 W 24 Detroit (51,579) 17 10/28 L 14 at NJ. Clants (76,041) Mon. night 24 11/5 W 23 L.A. Rams (59,600) (07) 21 11/12 W 11/19 L 9 at Philadelphia (55,944) 10 11/19 L 9 at Philadelphia (55,	n (4-0)  24 Buffalo (36,603)  25 Buffalo (36,603)  26 Asinaso City (38,132)  26 at Cleveland (55,775)  27 Certaral Champions  FC Central Champions  FC Central Champions  27 at Green Bay (58,617) (017)  28 at Green Bay (58,617) (017)  29 at Green Bay (48,113)  40 at Cincinnati (53,847)  21 Chicago (60,992)  21 WEEK  31 Detroit (52,816) Thurs. night  31 Washington (52,098)  32 at Chicago (61,257) Mon. night  35 at Tampa Bay (49,095)  31 Houston (56,726)  12 Cleveland (53,323)  13
1/23 L 20 at Cincinnati (53,003) 1/30 W 45 Tampa Bay (56,235) 1/37 W 32 at Green Bay (47,637) 1/31 L 10 at Houston (32,738) 1/32 W 33 New Orleans (51,209) 1/398 1/32 L 27 New England (49,304) 1/31 W 27 at Denver (74,081) 1/32 W 37 Indianapolis (49,304) 1/33 W 27 at Denver (74,081) 1/34 W 34 Detroit (57,061) 1/35 W 34 Detroit (57,061) 1/35 W 27 at Denver (74,081) 1/38 W 34 Detroit (57,061) 1/39 W 27 at Denver (74,081) 1/39 W 34 Detroit (57,061)	22 24 13 6 23 17 <b>273</b> 23 13 38 17	(Candlestick Park, San Francisco, CA) 1/1/89 L 9 San Francisco (61,848)  1989  Head Coach: Jerry Burns Preseason (3-1) 8/12 W 23 Kansas City at Memphis (63,528) 13 8/21 W 24 Washington (50,213) 13 8/26 L 14 at L.A. Rams (45,087) 10 9/11 W 17 Cincinnat (49,867) 10 9/12 W 38 Houston (50,015) 7 9/17 L 7 at Chicago (66,475) 38 9/24 L 14 at Plitsburgh (50,744) 7 9/17 L 7 at Chicago (66,475) 38 10/18 W 24 Detroit (55,380) 17 10/18 W 24 Detroit (55,380) 17 10/19 W 25 Green Bay (62,075) 14 10/122 W 20 at Detroit (51,579) 7 10/30 L 14 at N.W. Giants (76,041) Mon. night 24 11/12 W 24 at Tampa Bay (55,271) 10 11/12 L 19 at Creen Bay (Milw.) (55,592) 20 11/20 W 12/16 L 11/16 L 19 at Creen Bay (Milw.) (55,592) 20 11/20 W	n (4-0)  24 Buffalo (36,603)  25 at Cleveland (55,775)  30 at Washington (55,855)  25 at Cleveland (55,776)  27 at Green Bay (58,617) (0T)  28 at Green Bay (58,617) (0T)  29 at Green Bay (58,617) (0T)  20 at Green Bay (58,617) (0T)  21 at Detroit (57,519)  22 at Green Bay (88,113)  23 at Green Bay (68,113)  24 at Cincinnati (53,847)  21 Chicago (60,992)  21 Chicago (60,992)  22 WEEK  23 Detroit (52,816) Thurs. night  23 Washington (59,098)  24 at Chicago (61,257) Mon. night  25 at Tampa Bay (49,095)  26 at Pittsburgh (53,613)  27 at LA Rans (54,831)  28 at Chicago (61,257)  29 at Tampa Bay (49,095)  20 at Pittsburgh (53,613)
11/23 L 20 at Cincinnati (53,003) 11/30 W 45 Tampa Bay (56,235) 12/7 W 32 at Green Bay (47,637) 12/14 L 10 at Houston (32,738) 12/21 W 33 New Orleans (51,209) 398  1987  Head Coach: Jerry Burns Preseason (2-2) 18/15 L 17 at New Orleans (52,884) 18/22 W 37 Indianapolis (49,304) 18/29 L 27 New England (49,339) 18/33 W 27 at Denver (74,081) 18/29 Regular Season (8-7) 18/11/18/19/19/19/19/19/19/19/19/19/19/19/19/19/	22 24 13 6 23 17 <b>273</b> 23 13 38 17	(Candlestick Park, San Francisco, CA) 1/1/89 L 9 San Francisco (61,848)  Head Coach: Jerry Burns Preseason (3-7) 8/12 W 23 Kansas City at Memphis (63,528) 13 8/26 L 14 at L.A. Rams (45,087) 24 9/1 W 17 Cincinnait (98,867) 10 Printsh: NFC Central Champions 9/10 W 38 Houston (50,015) 7 10/14 V 7 at Chicago (66,475) 38 9/12 W 14 at Hay Pitts burgh (50,744) 27 10/1 W 17 Tampa Bay (54,817) 3 10/18 W 24 Detroit (55,380) 17 10/18 W 25 Green Bay (62,075) 14 10/19 W 26 Green Bay (62,075) 14 10/19 W 27 Lat A at N. Glants (50,644) Mon. night 24 11/5 W 23 L.A. Rams (59,600) (071) 21 11/19 L 9 at Philadelphia (65,944) 10 11/19 L 9 at Philadelphia (65,944) 10 11/19 L 9 at Chicago (66,644) 10 11/19 L 9 at Chicago (66,644) 10 11/19 L 9 at Philadelphia (65,944) 10 11/19 L 9 at Philadelphia (65,944) 10 11/19 L 9 at Chicago (66,644) Sun. night 16 11/19 L 9 at Chicago (66,644) Sun. night 16 11/19 L 17/19 L 17	n (4-0) 24 Buffalo (36,603) 30 Kansas City (38,132) 55 at Cleveland (57,855) 63 at Washington (55,855) 64 Sandra (14-5) 64 Sandra (14-5) 65 Sandra (14-5) 65 Sandra (14-5) 66 Sandra (14-5) 67 Sandra (14-5) 67 Sandra (14-5) 67 Sandra (14-5) 67 Sandra (14-5) 67 Sandra (14-5) 67 Sandra (14-5) 67 Sandra (14-5) 67 Sandra (14-5) 67 Sandra (14-5) 67 Sandra (14-5) 67 Sandra (14-5) 67 Sandra (14-5) 67 Sandra (14-5) 67 Sandra (14-5) 67 Sandra (14-5) 67 Sandra (14-5) 68 Sa
11/23 L 20 at Cincinnati (53,003) 11/30 W 45 Tampa Bay (56,235) 12/7 W 32 at Green Bay (47,637) 12/14 L 10 at Houston (32,738) 12/21 W 33 New Orleans (51,209) 398  1987  Head Coach: Jerry Burns Preseason (2-2) 18/15 L 17 at New Orleans (52,884) 18/22 W 37 Indianapolis (49,304) 18/29 L 27 New England (49,339) 18/33 W 27 at Denver (74,081) 18/29 Regular Season (8-7) 18/11/18/19/19/19/19/19/19/19/19/19/19/19/19/19/	22 24 13 6 23 17 <b>273</b> 23 13 38 17	(Candlestick Park, San Francisco, CA) 1/1/89 L 9 San Francisco (61,848)  1989  Head Coach: Jerry Burns Preseason (3-f) 8/12 W 23 Kansas City at Memphis (63,528) 13 8/26 L 14 at L.A. Rams (45,087) 13 8/26 L 14 at L.A. Rams (45,087) 10 9/17 W 17 Cincinnati (49,867) 10 9/18 W 17 Cincinnati (49,867) 10 9/10 W 18 Houston (50,015) 7 10/10 W 17 Tampa Bay (50,744) 27 10/18 W 24 Detroit (51,579) 7 10/18 W 24 Detroit (55,380) 17 10/18 W 24 Detroit (55,380) 17 10/19 W 24 Detroit (55,380) 17 10/15 W 26 Green Bay (62,075) 14 11/12 W 17 11/12 W 24 at Tampa Bay (56,271) 10 11/26 L 19 at Circen Bay (Milw.) (55,592) 20 11/26 L 19 at Circen Bay (Milw.) (55,592) 20 12/20 W 27 Chicago (60,664) Sun. night 16 12/10 W 43 Atlanta (58,116) 17	n (4-0) 24 Buffalo (36,603) 30 Kansas City (38,132) 55 at Cleveland (55,775) 30 at Washington (55,855) 6esson (11-5) FC Central Champions 23 at Green Bay (58,617) (0T) 17 at Detroit (57,519) 32 at Green Bay (88,113) 42 at Cincinnati (53,847) 42 at Cincinnati (53,847) 42 at Cincinnati (53,847) 43 Washington (59,998) 45 at Tampa Bay (49,095) 47 at Chicago (60,925) 48 at Chicago (61,257) Mon. night 49 at Chicago (61,257) Mon. night 41 at LA, Rans (54,831) 41 at LA, Rans (54,831) 41 at LA, Rans (54,831) 41 at LA, Rans (54,831) 41 at LA, Rans (54,831) 41 at LA, Rans (54,831) 41 at LA, Rans (54,831) 41 at LA, Rans (54,831) 42 at Philadelphia (65,280) 43 at Pittsburgt (53,613) 44 at Pittsburgt (53,613) 45 at Pittsburgt (53,613) 47 at Pittsburgt (53,613) 47 at Pittsburgt (53,613) 47 at Cheen Bay (61,461) 47 at Pittsburgt (53,613)
11/23 L 20 at Cincinnati (53,003) 11/30 W 45 Tampa Bay (56,235) 12/7 W 32 at Green Bay (47,637) 12/14 L 10 at Houston (32,738) 12/21 W 33 New Orleans (51,209) 398  1987  Head Coach: Jerry Burns Preseason (2-2) 18/15 L 17 at New Orleans (52,884) 18/22 W 37 Indianapolis (49,304) 18/29 L 27 New England (49,339) 18/33 W 27 at Denver (74,081) 18/29 Regular Season (8-7) 18/11/18/19/19/19/19/19/19/19/19/19/19/19/19/19/	22 24 13 6 23 17 <b>273</b> 23 13 38 17	(Candlestick Park, San Francisco, CA) 1/1/89 L 9 San Francisco (61,848)  Head Coach: Jerry Burns Preseason (3-1) 8/12 W 23 Kansas City at Memphis (63,528) 13 8/26 L 14 at L.A. Rams (45,087) 24 9/1 W 17 Cincinnati (49,887) 10 Regular Season (10-6) Finish: NFC Central Champions 9/10 W 38 Houston (50,713) 37 10/1 L 7 at Chicago (66,475) 38 10/1 W 17 Tampa Bay (54,817) 3 10/1 W 17 Tampa Bay (54,817) 3 10/1 W 17 Tampa Bay (54,817) 3 10/1 W 17 Tampa Bay (54,817) 3 10/1 W 17 Tampa Bay (54,817) 3 10/1 W 17 Tampa Bay (54,817) 3 10/1 W 17 Tampa Bay (54,817) 3 10/1 W 17 Tampa Bay (54,817) 3 10/1 W 17 Tampa Bay (54,817) 3 10/1 W 17 Tampa Bay (54,817) 3 10/1 W 17 Tampa Bay (54,817) 3 10/1 W 17 Tampa Bay (54,817) 3 10/1 W 17 Tampa Bay (54,817) 3 10/1 W 17 Tampa Bay (54,817) 3 10/1 W 17 Tampa Bay (54,817) 3 10/1 W 17 Tampa Bay (54,817) 3 10/1 W 17 Tampa Bay (54,817) 3 10/1 W 17 Tampa Bay (54,817) 17 10/1 W 17 Tampa Bay (54,817) 18 10/1 W 17 Tampa Bay (54,817) 17 10/1 W 17 Tampa Bay (54,817) 17 10/1 W 17 Tampa Bay (54,817) 17 10/1 W 17 Tampa Bay (54,817) 17 10/1 W 17 Tampa Bay (54,817) 17 10/1 W 17 Tampa Bay (54,817) 17 10/1 W 17 Tampa Bay (54,817) 17 10/1 W 17 Tampa Bay (54,817) 17 10/1 W 17 Tampa Bay (54,817) 17 10/1 W 17 Tampa Bay (54,817) 17 10/1 W 17 Tampa Bay (54,817) 17 10/1 W 17 Tampa Bay (54,817) 17 10/1 W 17 Tampa Bay (54,817) 17 10/1 W 17 Tampa Bay (54,817) 17 10/1 W 17 Tampa Bay (54,817) 17 10/1 W 17 Tampa Bay (54,817)	n (4-0) 24 Buffalo (36,603) 30 Kansas City (38,132) 55 at Cleveland (55,755) 50 at Washington (55,855) 64 San (14-5) 64 Cleveland (56,776) 65 Cleveland (14-5) 64 Cleveland (14-5) 65 Cleveland (14-5) 66 Cleveland (14-5) 67 Alberton (14-5) 67 Cleveland (14-5) 68 at Clincinnat (53,847) 67 Cleveland (15,2816) 67 Thurs. night 67 Cleveland (15,2816) 67 Cleveland (15,322) 68 at Chicago (61,257) Mon. night 67 Cleveland (15,322) 68 at Chicago (61,257) Mon. night 79 Cleveland (15,322) 71 Cleveland (15,322) 71 Cleveland (15,322) 71 T at Philadelphia (65,280) 72 Green Bay (61,461) 73 Creen Bay (61,461) 74 Cleveland (15,461) 75 Creen Bay (61,461) 76 Creen Bay (61,461) 77 Green Bay (61,461) 78
1/23 L 20 at Cincinnati (53,003) 1/30 W 45 Tampa Bay (56,235) 1/37 W 32 at Green Bay (47,637) 1/31 L 10 at Houston (32,738) 1/32 W 33 New Orleans (51,209) 1/398 1/32 L 27 New England (49,304) 1/31 W 27 at Denver (74,081) 1/32 W 37 Indianapolis (49,304) 1/33 W 27 at Denver (74,081) 1/34 W 34 Detroit (57,061) 1/35 W 34 Detroit (57,061) 1/35 W 27 at Denver (74,081) 1/38 W 34 Detroit (57,061) 1/39 W 27 at Denver (74,081) 1/39 W 34 Detroit (57,061)	22 24 13 6 23 17 <b>273</b> 23 13 38 17	(Candlestick Park, San Francisco, CA) 1/1/89 L 9 San Francisco (61,848)  1989  Head Coach: Jerry Burns Preseason (3-1) 8/12 W 23 Kansas City at Memphis (63,528) 13 8/26 L 14 at L.A. Rams (45,087) 13 8/26 L 14 at L.A. Rams (45,087) 14 9/1 W 17 Cincinnati (49,867) 10 Regular Season (10-6) Flinish: NFC Central Champions 9/10 W 18 Houston (5,015) 7 10/14 W 17 Tampa Bay (56,475) 38 10/18 W 24 Detroit (51,328) 17 10/18 W 24 Detroit (55,380) 17 10/15 W 26 Green Bay (68,075) 14 10/22 W 20 at Detroit (51,579) 17 11/12 W 24 at Tampa Bay (56,277) 10 11/19 L 9 at Dreen Bay (Milo, 14) 11/25 C Cicago (60,644) 5,014 11/26 L 19 at Green Bay (Milo, 14) 11/27 C Cicago (60,644) 5,014 11/28 W 24 at Tampa Bay (56,271) 10 11/19 L 9 at Philadelphia (55,344) 10 11/26 L 19 at Green Bay (Milo, 15,592) 20 11/27 W 24 at Tampa Bay (56,271) 10 11/19 L 9 at Philadelphia (55,544) 10 11/27 W 24 at Tampa Bay (56,271) 10 11/17 1 Tat Cleveland (70,777) (77) 23 12/27 W 23 Cincinnati (58,829) Mon. night 21 12/10 W 23 Cincinnati (58,829) Mon. night 21 12/17 L 17 at Cleveland (70,777) (77) 23 12/25 W 23 Cincinnati (58,829) Mon. night 21 12/10 W 45 Cincinnati (58,829) Mon. night 21 12/10 W 25 Cincinnati (58,829) Mon. night 21 12/17 L 17 at Cleveland (70,777) (77) 23 12/25 W 23 Cincinnati (58,829) Mon. night 21 12/10 W 45 Cincinnati (58,829) Mon. night 21 12/10 W 25 Cincinnati (58,829) Mon. night 21 12/10 W 45 Cincinnati (58,829) Mon. night 21 12/10 W 50 Cincinnati (58,829) Mon. night 21 12/10 W 50 Cincinnati (58,829) Mon. night 21 12/10 W 50 Cincinnati (58,829) Mon. night 21 12/10 W 50 Cincinnati (58,829) Mon. night 21 12/10 W 50 Cincinnati (58,829) Mon. night 21 12/10 W 50 Cincinnati (58,829) Mon. night 21 12/10 W 50 Cincinnati (58,829) Mon. night 21 12/10 W 50 Cincinnati (58,829) Mon. night 21 12/10 W 50 Cincinnati (58,829) Mon. night 21 12/10 W 50 Cincinnati (58,829) Mon. night 21 12/10 W 50 Cincinnati (58,829) Mon. night 21 12/10 W 50 Cincinnati (58,829) Mon. night 21 12/10 W 50 Cincinnati (58,829) Mon. night 21 12/10 W 50 Cincinnati (58,829) Mon.	n (4-0) 24 Buffalo (36,603) 30 Kansas City (38,132) 56 at Cleveland (57,855) 61 at Washington (55,855) 625 on (11-5) 62 Central Champions 62 at Green Bay (58,617) (0T) 63 at Usshington (55,855) 64 at Green Bay (58,617) (0T) 64 at Detroit (57,519) 65 Tampa Bay (48,113) 62 Tampa Bay (48,113) 62 Tampa Bay (48,113) 63 At Cincinnati (53,847) 61 Chicago (60,992) 62 WEEK 63 Bay (61,857) Mon. night 63 Bay (61,857) Mon. night 64 at Chicago (61,257) Mon. night 65 at Tampa Bay (49,095) 66 At Philadelphia (63,323) 67 Cleveland (53,323) 67 Cleveland (53,280) 67 At Philadelphia (65,280) 67 At Chicago (61,657) 67 Cleveland (53,613) 67 Creen Bay (61,461) 67 Green Bay (61,461) 67 Green Bay (61,461) 68 At Sanda (61,616) 68 At Chicago (61,616) 68 At Chicago (61,616) 69 At Chicago (61,616) 69 At Chicago (61,616) 69 At Chicago (61,616) 69 At Chicago (61,616) 60 At Chicago (61,616) 60 At Chicago (61,616) 60 At Chicago (61,616) 60 At Chicago (61,616) 60 At Chicago (61,616) 60 At Chicago (61,616) 61 At Chicago (61,616)
11/23 L 20 at Cincinnati (53,003) 11/30 W 45 Tampa Bay (56,235) 12/7 W 32 at Green Bay (47,637) 12/14 L 10 at Houston (32,738) 12/21 W 33 New Orleans (51,209) 398  1987  Head Coach: Jerry Burns Preseason (2-2) 18/15 L 17 at New Orleans (52,884) 18/22 W 37 Indianapolis (49,304) 18/29 L 27 New England (49,339) 18/33 W 27 at Denver (74,081) 18/29 Regular Season (8-7) 18/11/18/19/19/19/19/19/19/19/19/19/19/19/19/19/	22 24 13 6 23 17 <b>273</b> 23 13 38 17	(Candlestick Park, San Francisco, CA) 1/1/89 L 9 San Francisco (61,848)  1989  Head Coach: Jerry Burns Preseason (3-7) 8/12 W 23 Kansas City at Memphis (63,528) 13 8/26 L 14 at L.A. Rams (45,087) 24 9/1 W 17 Clincinnati (49,867) 10 Regular Season (10-6) Plinish: NFC Central Champions 9/10 W 38 Houston (50,015) 7 10/14 W 17 Tampa Bay (54,817) 33 10/8 W 24 Detroit (51,328) 17 10/15 W 26 Green Bay (66,0475) 17 10/10 W 17 Tampa Bay (54,817) 3 10/15 W 26 Green Bay (66,0475) 17 10/10 W 17 Tampa Bay (54,817) 17 10/10 W 18 at NN. Glants (76,041) Mon. night 24 11/5 W 23 L.A. Rams (59,600) (17) 21 11/12 W 24 at Tampa Bay (56,271) 10 11/19 L 9 at Philadelphia (55,344) 10 11/16 L 19 at Creen Bay (Milly S5,592) 20 11/17 L 17 at Cleveland (70,777) (07) 23 11/27 W 29 Cincinnati (58,829) Mon. night 15 12/10 W 43 Atlanta (58,116) 17 12/17 L 17 at Cleveland (70,777) (07) 23 12/25 W 29 Cincinnati (58,829) Mon. night 27 12/17 L 17 at Cleveland (70,777) (07) 23 12/17 L 17 at Cleveland (70,777) (07) 23 12/17 L 17 at Cleveland (70,777) (07) 23 12/17 L 17 at Cleveland (70,777) (07) 23 12/17 L 17 at Cleveland (70,777) (07) 23 12/17 L 17 at Cleveland (70,777) (07) 23 12/17 L 17 at Cleveland (70,777) (07) 23 12/17 L 17 at Cleveland (70,777) (07) 23 12/17 L 17 at Cleveland (70,777) (07) 23 12/17 L 17 at Cleveland (70,777) (07) 23 12/18 SF	n (4-0) 24 Buffalo (36,603) 30 Kansas City (38,132) 56 at Cleveland (57,855) 61 at Washington (55,855) 625 on (11-5) 62 Central Champions 62 at Green Bay (58,617) (0T) 63 at Usshington (55,855) 64 at Green Bay (58,617) (0T) 64 at Detroit (57,519) 65 Tampa Bay (48,113) 62 Tampa Bay (48,113) 62 Tampa Bay (48,113) 63 At Cincinnati (53,847) 61 Chicago (60,992) 62 WEEK 63 Bay (61,857) Mon. night 63 Bay (61,857) Mon. night 64 at Chicago (61,257) Mon. night 65 at Tampa Bay (49,095) 66 At Philadelphia (63,323) 67 Cleveland (53,323) 67 Cleveland (53,280) 67 At Philadelphia (65,280) 67 At Chicago (61,657) 67 Cleveland (53,613) 67 Creen Bay (61,461) 67 Green Bay (61,461) 67 Green Bay (61,461) 68 At Sanda (61,616) 68 At Chicago (61,616) 68 At Chicago (61,616) 69 At Chicago (61,616) 69 At Chicago (61,616) 69 At Chicago (61,616) 69 At Chicago (61,616) 60 At Chicago (61,616) 60 At Chicago (61,616) 60 At Chicago (61,616) 60 At Chicago (61,616) 60 At Chicago (61,616) 60 At Chicago (61,616) 61 At Chicago (61,616)
1/23 L 20 at Cincinnati (53,003) 1/30 W 45 Tampa Bay (56,235) 1/77 W 32 at Creen Bay (47,637) 1/2/14 L 10 at Houston (32,738) 1/2/21 W 33 New Orleans (51,209) 1/38 1/38 1/38 1/38 1/39 1/39 1/30 1/30 1/30 1/30 1/30 1/30 1/30 1/30	22 24 13 6 23 17 <b>273</b> 23 13 38 17	(Candlestick Park, San Francisco, CA) 1/1/89 L 9 San Francisco (61,848)  1989  Head Coach: Jerry Burns Preseason (3-7) 8/12 W 23 Kansas City at Memphis (63,528) 13 8/26 L 14 at L.A. Rams (45,087) 19 8/12 W 17 Cincinnat (49,867) 10 9/10 W 38 Houston (50,015) 7 9/17 L 7 at Chicago (66,475) 38 10/8 W 24 Detroit (55,380) 17 10/18 W 24 Detroit (55,380) 17 10/19 W 17 Cincinnat (49,867) 19 10/19 W 27 Central Champions 10/8 W 24 Detroit (55,360) 17 10/10 W 17 Tampa Bay (56,271) 10 10/15 W 26 Green Bay (62,075) 14 10/122 W 20 at Detroit (51,579) 7 10/30 L 14 at N.W. Giants (76,041) Mon. night 24 11/12 W 24 at Tampa Bay (55,271) 10 11/12 L 17 at Cleveland (70,777) (07) 23 12/13 W 27 Chicago (60,664) Sun. night 10 11/10 W 34 Atlanta (58,116) 17 12/17 L 17 at Cleveland (70,777) (07) 23 12/15 W 27 Chicago (60,664) Sun. night 12 12/17 W 27 Stantant (58,829) Mon. night 21 12/17 L 17 at Cleveland (70,777) (07) 23 12/15 W 27 Chicago (60,664) Sun. night 12 12/17 L 17 at Cleveland (70,777) (07) 23 12/15 W 27 Chicago (60,664) Sun. night 21 12/17 L 17 at Cleveland (70,777) (07) 23 12/15 W 27 Chicago (60,664) Sun. night 21 12/17 L 17 at Cleveland (70,777) (07) 23 12/15 W 27 Chicago (60,664) Sun. night 21 12/17 L 17 at Cleveland (70,777) (07) 23 12/15 W 27 Chicago (60,664) Sun. night 21 12/17 L 17 at Cleveland (70,777) (07) 23 12/15 W 27 Chicago (60,664) Sun. night 21 12/17 L 17 at Cleveland (70,777) (07) 23 12/18 W 27 Chicago (60,664) Sun. night 21 12/19 L 27 W 27 Chicago (60,664) Sun. night 21 12/17 L 17 at Cleveland (70,777) (07) 23 12/18 W 27 Chicago (60,664) Sun. night 21 12/19 L 27 W 27 Chicago (60,664) Sun. night 21 12/17 L 17 at Cleveland (70,777) (07) 23 12/18 W 27 Chicago (60,664) Sun. night 21 12/19 L 27 W 27 Chicago (60,664) Sun. night 21 12/19 L 27 W 27 Chicago (60,664) Sun. night 21 12/19 L 27 W 27 Chicago (60,664) Sun. night 21 12/19 L 27 W 27 Chicago (60,664) Sun. night 21 12/19 L 27 W 27 Chicago (60,664) Sun. night 21 12/19 L 27 W 27 Chicago (60,664) Sun. night 21 12/19 L 27 W 27 Chicago (60,664) Sun. night 21 12/19	n (4-0) 24 Buffalo (36,603) 30 Kansas City (38,132) 56 at Cleveland (57,855) 61 at Washington (55,855) 625 on (11-5) 62 Central Champions 62 at Green Bay (58,617) (0T) 63 at Usshington (55,855) 64 at Green Bay (58,617) (0T) 64 at Detroit (57,519) 65 Tampa Bay (48,113) 62 Tampa Bay (48,113) 62 Tampa Bay (48,113) 63 At Cincinnati (53,847) 61 Chicago (60,992) 62 WEEK 63 Bay (61,857) Mon. night 63 Bay (61,857) Mon. night 64 at Chicago (61,257) Mon. night 65 at Tampa Bay (49,095) 66 At Philadelphia (63,323) 67 Cleveland (53,323) 67 Cleveland (53,280) 67 At Philadelphia (65,280) 67 At Chicago (61,657) 67 Cleveland (53,613) 67 Creen Bay (61,461) 67 Green Bay (61,461) 67 Green Bay (61,461) 68 At Sanda (61,616) 68 At Chicago (61,616) 68 At Chicago (61,616) 69 At Chicago (61,616) 69 At Chicago (61,616) 69 At Chicago (61,616) 69 At Chicago (61,616) 60 At Chicago (61,616) 60 At Chicago (61,616) 60 At Chicago (61,616) 60 At Chicago (61,616) 60 At Chicago (61,616) 60 At Chicago (61,616) 61 At Chicago (61,616)
11/23 L 20 at Cincinnati (53,003) 11/30 W 45 Tampa Bay (56,235) 12/7 W 32 at Green Bay (47,637) 12/14 L 10 at Houston (32,738) 12/21 W 33 New Orleans (51,209) 398  1987  Head Coach: Jerry Burns Preseason (2-2) 18/15 L 17 at New Orleans (52,884) 18/22 W 37 Indianapolis (49,304) 18/29 L 27 New England (49,339) 18/33 W 27 at Denver (74,081) 18/29 Regular Season (8-7) 18/11/18/19/19/19/19/19/19/19/19/19/19/19/19/19/	22 24 13 6 23 17 <b>273</b> 23 13 38 17	(Candlestick Park, San Francisco, CA) 1/1/89 L 9 San Francisco (61,848)  1989  Head Coach: Jerry Burns Preseason (3-7) 8/12 W 23 Kansas City at Memphis (63,528) 13 8/26 L 14 at L.A. Rams (45,087) 24 9/1 W 17 Clincinnati (49,867) 10  Regular Season (10-6)  Pinish: NFC Central Champions 9/10 W 38 Houston (50,15) 7 9/17 L 7 at Chicago (66,475) 38 9/27 W 9/27 W 10/11 BV5 9/24 L 14 ar Pittsburgh (50,744) 27 10/1 W 17 Tampa Bay (54,817) 3 10/8 W 24 Detroit (51,539) 17 10/15 W 26 Green Bay (66,047) 17 10/20 L 14 at N.W. Glants (76,041) Mon. night 24 1/5 W 23 L.A. Rams (59,600) (17) 21 1/1/2 W 20 at Detroit (51,579) 17 1/1/2 W 24 at Tampa Bay (56,277) 10 1/1/19 L 9 at Philadelphia (55,544) 10 1/1/26 L 19 at Circen Bay (Millor) 17 1/27 W 27 1/27 L 17 at Cleveland (50,777) (07) 23 1/2/3 W 27 Chicago (66,044) Sun. night 15 1/2/10 W 43 Atlanta (58,116) 17 1/2/10 L 14 at Cleveland (50,777) (07) 23 1/2/17 L 17 at Cleveland (50,777) (07) 23 1/2/17 L 17 at Cleveland (50,777) (07) 23 1/2/17 L 17 at Cleveland (50,777) (07) 23 1/2/17 L 17 at Cleveland (50,777) (07) 23 1/2/17 L 17 at Cleveland (50,777) (07) 23 1/2/17 L 17 at Cleveland (50,777) (07) 23 1/2/17 L 17 at Cleveland (50,777) (07) 23 1/2/17 L 17 at Cleveland (50,777) (07) 23 1/2/17 L 17 at Cleveland (50,777) (07) 23 1/2/17 L 17 at Cleveland (50,777) (07) 23 1/2/17 L 17 at Cleveland (50,777) (07) 23 1/2/17 L 17 at Cleveland (50,777) (07) 23 1/2/17 L 17 at Cleveland (50,777) (07) 23 1/2/18 L 3 and Francisco (64,585) 41	n (4-0) 2
1/23 L 20 at Cincinnati (53,003) 1/30 W 45 Tampa Bay (56,235) 1/37 W 32 at Green Bay (47,637) 1/31 L 10 at Houston (32,738) 1/32 W 33 New Orleans (51,209) 1/398 1/38 Preseason (2-2) 1/31 L 17 at New Orleans (52,884) 1/32 L 27 New England (49,339) 1/32 W 27 at Denver (74,081) 1/33 W 27 at Denver (74,081) 1/34 W 34 Detroit (57,061) 1/35 W 34 Detroit (57,061) 1/36 W 34 L 1A LA. Rams (63,367) 1/37 U 1 at LA. Rams (63,367) 1/38 W 34 Detroit (57,061) 1/39 W 34 Detroit (57,061) 1/39 W 34 Detroit (57,061) 1/39 W 34 L LA. Rams (63,367) 1/31 L 16 Green Bay (13,911) 1/31 L 7 at Chicago (32,113)	224 13 6 23 23 17 273 23 13 38 17 17 273 19 16 22 27 27 27 27 27 27 27 27 27 27 27 27	(Candlestick Park, San Francisco, CA) 1/1/89 L 9 San Francisco (61,848)  1989  Head Coach: Jerry Burns Preseason (3-7) 8/12 W 23 Kansas City at Memphis (63,528) 13 8/26 L 14 at L.A. Rams (45,087) 19 8/12 W 17 Cincinnat (49,867) 10 9/1 W 18 Houston (50,015) 7 9/17 L 7 at Chicago (66,475) 38 9/24 L 14 at Pittsburgh (50,744) 27 9/10 W 18 Houston (56,475) 38 10/8 W 24 Detroit (51,538) 17 10/1 W 17 Tampa Bay (54,817) 3 10/8 W 24 Detroit (51,539) 7 10/15 W 26 Green Bay (60,604) Mon. night 24 11/5 W 23 L.A. Rams (59,600) (017) 21 11/12 W 24 at Tampa Bay (56,277) 10 11/26 L 19 at Green Bay (Milw), (55,592) 20 11/12 W 24 at Tampa Bay (56,277) 10 11/26 L 19 at Green Bay (Milw), (55,592) 20 12/10 W 43 Atlanta (58,16) 17 12/17 L 17 at Cleveland (70,777) (01) 23 12/17 L 17 at Cleveland (70,777) (01) 23 12/17 L 17 at Cleveland (70,777) (01) 23 12/17 L 17 at Cleveland (70,777) (01) 23 12/17 L 17 at Cleveland (70,777) (01) 23 12/17 L 17 at Cleveland (70,777) (01) 23 12/17 L 17 at Cleveland (70,777) (01) 23 12/17 L 17 at Cleveland (70,777) (01) 23 12/17 L 17 at Cleveland (70,777) (01) 23 12/17 L 17 at Cleveland (70,777) (01) 23 12/17 L 17 at Cleveland (70,777) (01) 23 12/17 L 17 at Cleveland (70,777) (01) 23 12/17 L 17 at Cleveland (70,777) (01) 23 12/17 L 17 at Cleveland (70,777) (01) 23 12/17 L 17 at Cleveland (70,777) (01) 23 12/17 L 17 at Cleveland (70,777) (01) 23 12/19 L 13 San Francisco (64,585) 41  Head Co.	n (4-0) 24 Buffalo (36,603) 25 at Buffalo (36,603) 30 Kansas City (38,132) 55 at Cleveland (55,775) 30 at Washington (55,855) season (11-5) FC Central Champions 23 at Green Bay (58,617) (0T) 24 at Detroit (57,519) 25 Tampa Bay (48,113) 242 at Cincinnati (53,847) 21 Chicago (60,92) WEEK 31 Detroit (52,816) Thurs. night 13 Washington (59,098) 13 Washington (59,098) 13 Houston (56,726) 14 Cleveland (53,323) 15 at Tampa Bay (49,095) 15 Houston (56,726) 17 Cleveland (53,323) 17 at LA. Rans (54,831) 17 at Philadelphia (65,280) 27 Green Bay (61,461) 74 24:  **Round Playoffs** me, Minneapolis, MN) 7 Washington (57,353) 2ch:
1/23 L 20 at Cincinnati (53,003) 1/30 W 45 Tampa Bay (56,235) 2/7 W 32 at Green Bay (47,637) 2/14 L 10 at Houston (32,738) 1/21 W 33 New Orleans (51,209) 1/21 W 33 New Orleans (51,209) 1/21 W 33 New Orleans (51,209) 1/21 W 33 New Orleans (52,884) 1/21 W 31 Indianapolis (49,304) 1/22 W 37 Indianapolis (49,304) 1/22 W 37 Indianapolis (49,304) 1/23 W 27 at Denver (74,081) 1/24 W 21 Detroit (57,061) 1/25 W 21 at L.A. Rams (63,367) 1/26 W 21 at L.A. Rams (63,367) 1/27 W 21 at Chicago (32,113) 1/28 W 34 Green Bay (13,911) 1/29 W 21 at Chicago (32,113)	222 224 31 6 223 17 273 38 17 19 16 23 22 27 Vikings,	(Candlestick Park, San Francisco, CA) 1/1/89 L 9 San Francisco (61,848)  1989  Head Coach: Jerry Burns Preseason (3-7) 8/12 W 23 Kansas City at Memphis (63,528) 13 8/26 L 14 at L.A. Rams (45,087) 10 8/12 W 17 Cincinnati (49,867) 10 9/11 W 17 Cincinnati (49,867) 10 9/12 W 19 Cincinnati (49,867) 10 9/10 W 18 Houston (50,115) 7 9/17 L 7 at Chicago (66,475) 38 10/18 W 24 Detroit (55,380) 17 10/18 W 24 Detroit (55,380) 17 10/19 W 24 Detroit (55,380) 17 10/19 W 24 Detroit (55,380) 17 10/19 W 24 Detroit (55,380) 17 10/19 W 24 Detroit (55,380) 17 10/19 W 24 Detroit (55,380) 17 10/19 W 24 ar Tampa Bay (56,277) 10 10/19 L 14 art N.Y. Giants (76,041) Mon. night 24 11/12 W 24 ar Tampa Bay (56,277) 10 11/19 L 9 at Green Bay (Milw.) (55,592) 20 12/3 W 27 Chicago (60,664) Sun. night 16 11/19 L 9 at Green Bay (Milw.) (55,592) 20 12/19 W 27 Chicago (60,664) Sun. night 16 11/19 L 17 at Cleveland (70,777) (07) 23 12/15 W 27 Chicago (60,664) Sun. night 21 12/17 L 17 at Cleveland (70,777) (07) 23 12/15 W 27 Clicianol (58,828) Mon. night 21 12/17 L 17 at Cleveland (70,777) (07) 23 12/15 W 27 Clicianol (58,828) Mon. night 21 12/17 L 17 at Cleveland (70,777) (07) 23 12/15 W 29 Clicinnati (58,828) Mon. night 21 12/17 L 17 at Cleveland (70,777) (07) 23 12/15 W 29 Clicinnati (58,828) Mon. night 21 12/17 L 17 at Cleveland (70,777) (07) 23 12/15 W 29 Clicinnati (58,828) Mon. night 21 12/17 L 17 at Cleveland (70,777) (07) 23 12/15 W 29 Clicinnati (58,828) Mon. night 21 12/17 L 17 at Cleveland (70,777) (07) 23 12/18 W 27 Clicinnatic (58,828) Mon. night 21 12/19 W 24 Sample (64,588) 41 1990	n (4-0) 24 Buffalo (36,603) 30 Kansas City (38,132) 56 at Cleveland (57,855) 56 at Cleveland (57,855) 61 at Washington (55,855) 62 at Washington (55,855) 62 at Washington (55,855) 62 at Washington (57,819) 62 at Green Bay (58,617) (0T) 63 at Green Bay (58,617) (0T) 64 at Green Bay (58,617) (0T) 65 at Tampa Bay (48,113) 66 at Chicago (51,257) Mon. night 67 at Tampa Bay (48,059) 68 at Chicago (61,257) Mon. night 67 at Tampa Bay (48,059) 68 at Tampa Bay (48,059) 69 at Philadelphia (65,280) 60 at Phitadelphia (65,280) 61 at Phitsburgh (53,613) 62 at Tampa (61,461) 63 at Tampa (61,461) 64 at Phitsburgh (53,613) 65 at Tampa (61,461) 66 at Phitsburgh (53,613) 67 at Green Bay (61,461) 67 at Phitsburgh (53,613) 67 at Green Bay (61,461) 67 at Phitsburgh (53,613) 67 at Green Bay (61,461) 67 at Phitsburgh (53,613) 67 at Green Bay (61,461) 67 at Phitsburgh (57,353) 68 at Chicago (61,533) 68 at Chicago (61,533) 69 at Washington (57,353) 60 at Phitsburgh (57,353) 60 at Phitsburgh (57,353) 60 at Phitsburgh (57,353) 60 at Phitsburgh (57,353) 60 at Chicago (61,557) 61 at Chicago (61,557) 62 at Chicago (61,557) 63 at Chicago (61,557) 64 at Chicago (61,557) 65 at Chicago (61,557) 66 at Chicago (61,557) 67 at Chicago (61,557) 68 at Chicago (61,557) 69 at Chicago (61,557) 69 at Chicago (61,557) 69 at Chicago (61,557) 69 at Chicago (61,557) 60 at Chicago (61,557) 60 at Chicago (61,557) 60 at Chicago (61,557) 60 at Chicago (61,557) 60 at Chicago (61,557) 60 at Chicago (61,557) 60 at Chicago (61,557) 60 at Chicago (61,557) 60 at Chicago (61,557) 60 at Chicago (61,557) 60 at Chicago (61,557) 60 at Chicago (61,557) 61 at Chicago (61,557) 61 at Chicago (61,557) 61 at Chicago (61,557) 61 at Chicago (61,557) 61 at Chicago (61,557) 61 at Chicago (61,557) 61 at Chicago (61,557) 61 at Chicago (61,557) 61 at Chicago (61,557) 61 at Chicago (61,557) 61 at Chicago (61,557) 61 at Chicago (61,557) 61 at Chicago (61,557) 61 at Chicago (61,557) 61 at Chicago (61,557) 61 at Chicago (61,557) 61 at Chicago (61,557) 61 at Chicago (61,557) 61 at Chicago (6
11/23 L 20 at Cincinnati (53,003) 11/30 W 45 Tampa Bay (56,235) 12/7 W 32 at Green Bay (47,637) 12/14 L 10 at Houston (32,738) 12/21 W 33 New Orleans (51,209) 1987  Head Coach: Jerry Burns Preseason (2-2) 18/15 L 17 at New Orleans (52,884) 18/15 W 37 Indianapolis (49,304) 18/29 L 27 New England (49,339) 18/20 W 27 at Denver (74,081) 18/20 Regular Season (8-7) 18/15 W 34 Detroit (57,061) 18/10 W 21 at L.A. Rams (63,367) 18/10 W 21 at L.A. Rams (63,367) 18/10 W 21 at L.A. Rams (63,367) 18/10 W 21 at Chicago (32,113)	22 22 24 31 3 6 23 17 <b>273</b> 23 13 38 17 19 16 23 27 Vikings, 1386-31 1386-31	(Candlestick Park, San Francisco, CA) 1/1/89 L 9 San Francisco (61,848)  1989  Head Coach: Jerry Burns Preseason (3-7) 8/12 W 23 Kansas City at Memphis (63,528) 13 8/26 L 14 at L.A. Rams (45,087) 24 9/1 W 17 Cincinnati (98,867) 10 Regular Season (10-6) Pinish: NFC Central Champions 9/10 W 38 Houston (50,015) 7 9/17 L 7 at Chicago (66,475) 38 9/24 L 14 at Pittsburgh (50,744) 27 10/1 W 17 Tampa Bay (54,817) 3 10/28 W 20 Jerotic (51,579) 17 10/15 W 26 Green Bay (62,075) 14 10/29 W 20 at Detroit (51,579) 17 10/30 L 14 at NN. Clants (50,641) Mon. night 24 11/5 W 23 L.A. Rams (59,600) (071) 21 11/19 L 9 at Philadelphia (65,944) 10 11/19 L 9 at Philadelphia (65,944) 10 11/19 L 9 at Philadelphia (65,944) 10 11/19 L 9 at Philadelphia (65,944) 10 11/19 L 9 at Philadelphia (65,944) 10 11/19 L 9 at Philadelphia (65,944) 10 11/19 L 9 at Philadelphia (65,944) 10 11/19 L 9 at Cheen Bay (Milw) (55,592) 20 12/3 W 27 Chicago (60,664) Sun. night 23 12/17 L 17 at Cleveland (70,777) (07) 23 12/25 W 29 Cincinnati (58,829) Mon. night 21 12/10 L 13 San Francisco (64,585) 41  1990  Head Coach: Jerry Burns	n (4-0) 24 Buffalo (36,603) 30 Kansas City (38,132) 55 at Cleveland (57,855) 63 at Washington (55,855) 64 Sandra (14-5) 64 Sandra (14-5) 65 Sa
11/23 L 20 at Cincinnati (53,003) 11/30 W 45 Tampa Bay (56,235) 12/7 W 32 at Green Bay (47,637) 12/14 L 10 at Houston (32,738) 12/21 W 33 New Orleans (51,209) 398  1987  Head Coach: Jerry Burns Preseason (2-2) 18/15 L 17 at New Orleans (52,884) 18/22 W 37 Indianapolis (49,304) 18/22 W 37 Indianapolis (49,304) 18/29 L 27 New England (49,339) 19/3 W 27 at Denver (74,081) 18 Regular Season (8-7) 19/13 W 34 Detroit (57,061) 19/14 L 16 Green Bay (13,911) 10/11 L 7 at Chicago (32,113)  Jerry Burns spent 24 seasons with the 1968-85 as offensive coordinator and as head coach, taking the team to the 1	22 24 24 31 36 52 23 27 27 27 27 27 27 27 27 27 27 27 27 27	(Candlestick Park, San Francisco, CA) 1/1/89 L 9 San Francisco (61,848)  1989  Head Coach: Jerry Burns Preseason (3-1) 8/12 W 23 Kansas City at Memphis (63,528) 13 8/26 L 14 at L.A. Rams (45,087) 14 8/12 W 17 Cincinnati (49,867) 10 9/1 W 17 Cincinnati (49,867) 10 9/10 W 18 Houston (50,115) 7 9/17 L 7 at Chicago (66,475) 38 9/10 W 18 Houston (50,115) 7 10/18 W 17 Tampa Bay (54,817) 3 10/18 W 24 Detroit (51,538) 17 10/19 W 17 Tampa Bay (54,817) 3 10/18 W 24 Detroit (51,539) 17 10/19 W 18 at N. Giants (76,041) Mon. night 24 11/5 W 23 L.A. Rams (59,600) (17) 17 11/12 W 24 at Tampa Bay (56,271) 10 11/12 L 9 at Drene Bay (Milu) (55,592) 20 11/12 L 13 Chicago (66,645) 10 11/16 L 19 at Green Bay (Milu) (55,592) 20 11/17 L 17 at Cleveland (70,777) (07) 23 12/25 W 29 Cincinnati (58,829) Mon. night 15 12/10 W 43 Atlanta (58,116) 17 12/17 L 17 at Cleveland (70,777) (07) 23 12/25 W 29 Cincinnati (58,829) Mon. night 24 12/19 L 13 San Francisco (CA) 1/6/90 L 13 San Francisco (CA) 1/6/90 L 13 San Francisco (64,585) 41  1990  Head Coach: Jerry Burns Preseason (3-1)	n (4-0) 2
11/23 L 20 at Cincinnati (53,003) 11/30 W 45 Tampa Bay (56,235) 12/7 W 32 at Green Bay (47,637) 12/14 L 10 at Houston (32,738) 12/21 W 33 New Orleans (51,209)	22 24 24 31 36 52 23 27 27 27 27 27 27 27 27 27 27 27 27 27	(Candlestick Park, San Francisco, CA) 1/1/89 L 9 San Francisco (61,848)  Head Coach: Jerry Burns Preseason (3-1) 8/26 L 14 art.L. Rams (45,087) 9/1 W 17 Cincinnati (49,887) 10 Regular Season (10-6) Finish: NFC Central Champions 9/10 W 38 Houston (45,015) 9/17 L 7 at Chicago (66,475) 9/17 L 7 at Chicago (66,475) 10/18 W 26 Levine (15,0744) 10/18 W 27 Levine (15,0744) 10/18 W 27 Levine (15,0744) 10/19 W 17 Tampa Bay (54,817) 10/19 W 18 Levine (15,0744) 10/19 W 19 Levine (15,0744) 10/10 W 19 Levine (15,0	n (4-0) 24 Buffalo (36,603) 30 Kansas City (38,132) 55 at Cleveland (55,855) 63 at Washington (55,855) 64 Sandra (14-5) 64 Sandra (14-5) 65 at Creen Bay (58,617) (0T) 65 at Green Bay (58,617) (0T) 67 at Detroit (57,519) 68 at Green Bay (58,617) (0T) 69 Sandra (14-5) 60 Sandra (14-5) 60 Sandra (14-5) 60 Sandra (14-5) 61 Sandra (14-6) 61 Sandra (14-6) 61 Sandra (14-6) 62 Sandra (14-6) 63 Sandra (14-6) 64 Sandra (14-6) 64 Sandra (14-6) 64 Sandra (14-6) 65 Sandra (14-7) 66 Sandra (14-7) 67 Sandra (14-7) 68 Sandra (

Regular Season (9-7)	10/15 L 17 at Tampa Bay (55,703) (OT) 20	NFC First-Round Playoffs
Finish: 2nd in NFC Central 9/5 L 7 at L.A. Raiders (44.120) 24	10/22 L 21 at Green Bay (60,332) 38 10/30 L 6 Chicago (61,238) M 14	(Giants Stadium, East Rutherford, NJ) 12/27 W 23 N.Y. Giants (77,710) 22
9/5 L 7 at L.A. Raiders (44,120) 24 9/12 W 10 Chicago (57,921) 7	10/30 L 6 Chicago (61,238) M 14 11/5 W 27 Green Bay (62,839) 24	12/27 W 23 N.Y. Giants (77,710) 22 NFC Divisional Playoffs
9/19 BYE WEEK	11/12 W 30 at Arizona Cards (51,342) (OT) 24	(3COM Park, San Francisco, CA)
9/26 W 15 Green Bay (61,746) 13 10/3 L 19 at San Francisco (63,071) 38	11/19 W 43 New Orleans (58,108) 24 11/23 L 38 at Detroit (74,559) Thanksgiving 44	1/3/98 L 22 San Francisco (65,018) 38
10/10 W 15 Tampa Bay (54,215) 0	12/3 W 31 Tampa Bay (52,879) 17	1998
10/7 BYE WEEK	12/9 W 27 Cleveland (47,984) Sat. day 11	Head Coach: Dennis Green
10/25 W 19 at Chicago (64,677) Mon. night 12 10/31 L 27 Detroit (53,428) Sun. night 30	12/18 L 30 at San Francisco (64,975) Mon. night 37 12/24 L 24 at Cincinnati (34,568) 27	Preseason (4-0)
11/7 L 17 San Diego (55,527) 30	412 385	8/9 W 28 at New England (54,111) 0 8/15 W 34 Kansas City (60,995) 0
11/14 W 26 at Denver (67,329) 23 11/21 L 10 at Tampa Bay (40,848) Sun. night 23	1996	8/22 W 25 at Carolina (64,569) (OT) 22
11/28 L 14 New Orleans (53,030) 17	Head Coach: Dennis Green	8/28 W 42 San Diego (62,127) 28 Regular Season (15-1) 28
12/5 W 13 at Detroit (63,216) 0 12/12 L 20 Dallas (63,321) 37	Preseason (1-3)	Finish: NFC Central Champions
12/12 L 20 Dallas (63,321) 37 12/19 W 21 at Green Bay (Milw.) (54,773) 17	8/3 W 23 San Diego (34,367) (OT) 20	9/6 W 31 Tampa Bay (62,538) 7
12/26 W 30 Kansas City (59,236) Sun. night 10	8/8 L 12 Buffalo (36,297) 35 8/19 L 17 at Miami (55,598) 24	9/13 W 38 at St. Louis Rams (56,234) 31 9/20 W 29 Detroit (63,107) 6
12/31 W 14 at Washington (42,836) Fri. day 9 <b>277 290</b>	8/23 L 13 at New Orleans (35,728) 16	9/27 W 31 at Chicago (57,783) 28
NFC First-Round Playoffs	Regular Season (9-7) Finish: Second in NFC Central	10/5 W 37 at Green Bay (59,849) Mon. night 24 10/11 BYE WEEK
(Giants Stadium, East Rutherford, NJ) 1/9/94 L 10 N.Y. Giants (75,089) 17	9/1 W 17 Detroit (52,972) 13	10/18 W 41 Washington (64,004) 7
1/5/54 L 10 N.F. Glaffes (/5,005) 1/	9/8 W 23 at Atlanta (42,688) 17	10/25 W 34 at Detroit (77,885) 13
1994	9/15 W 20 at Chicago (61,301) 14 9/22 W 30 Green Bay (64,168) 21	11/1 L 24 at Tampa Bay (64,979) 27 11/8 W 31 New Orleans (63,779) 24
Head Coach: Dennis Green	9/29 L 10 at N.Y. Giants (70,970) 15	11/15 W 24 Cincinnati (64,232) 3
<b>Preseason (3-2)</b> 7/31 L 9 at Dallas (59,062) 17	10/6 W 14 Carolina (60,894) 12 10/13 L 13 at Tampa Bay (32,175) 24	11/22 W 28 Green Bay (64,471) 14 11/26 W 46 at Dallas (64,366) Thanksgiving 36
8/7 W 17 Kansas City at Tokyo, Japan (49,555) 9	10/20 BYE WEEK	12/6 W 48 Chicago (64,247) Sun. night 22
8/13 W 21 New Orleans (46,067) 17 8/20 L 19 at Seattle (45,497) 30	10/28 L 13 Chicago (60,774) M 15 11/3 L 6 Kansas City (59,552) 21	12/13 W 38 at Baltimore Ravens (69,074) 28 12/20 W 50 Jacksonville (64,363) Sun. night 10
8/26 W 31 Miami (46,933) 16	11/10 L 23 at Seattle (50,794) 42	12/26 W 26 at Tennessee (41,121) Sat. day 16
Regular Season (10-6)	11/17 W 16 at Oakland (41,183) (OT) Sun. night 13	556 296
Finish: NFC Central Champions 9/4 L 10 at Green Bay (59,487) 16	11/24 L 17 Denver (59,142) 21 12/1 W 41 Arizona (45,767) 17	NFC Divisional Playoffs (Metrodome, Minneapolis, MN)
9/11 W 10 Detroit (57,349) 3	12/8 W 24 at Detroit (46,043) Sun. night 22	1/10/99 W 41 Arizona (63,760) 21
9/18 W 42 at Chicago (61,073) 14 9/25 W 38 Miami (64,035) 35	12/15 W 21 Tampa Bay (49,302) 10 12/22 L 10 at Green Bay (59,306) 38	NFC Championship Game
9/25 W 38 Miami (64,035) 35 10/2 L 7 at Arizona Cards (67,950) 17	12/22 L 10 at Green Bay (59,306) 38 298 315	(Metrodome, Minneapolis, MN) 1/17/99 L 27 Atlanta (64,060) (OT) 30
10/10 W 27 at N.Y. Giants (77,294) Mon. night 10	NFC First-Round Playoffs	
10/16 BYE WEEK 10/20 W 13 Green Bay (63,041) (0T) Thurs. night 10	(Texas Stadium, Irving, TX) 12/28 L 15 Dallas (64,682) 40	1999
10/30 W 36 at Tampa Bay (42,110) 13		Head Coach: Dennis Green Preseason (2-2)
11/6 W 21 New Orleans (57,564) 20 11/13 L 20 at New England (58,382) (OT) 26	1997	8/13 L 21 N.Y. Giants (63,434) 36
11/20 L 21 N.Y. Jets (60,687) 31	Head Coach: Dennis Green Preseason (3-2)	8/21 W 24 at Cleveland (71,398) 17 8/26 W 17 Philadelphia (63,387) 13
11/27 L 17 Tampa Bay (47,259) (OT) 20	7/26 W 28 Seattle at Canton (23,846) 26	8/26 W 17 Philadelphia (63,387) 13 9/3 L 17 at N.Y. Jets (76,782) 38
12/1 W 33 Chicago (61,483) (OT) Thurs. night 27 12/11 W 21 at Buffalo (66,501) 17	8/2 W 26 St. Louis Rams (36,971) 6	Regular Season (10-6)
12/17 L 19 at Detroit (73,881) Sat. day 41	8/8 L 3 at Buffalo (32,559) 19 8/16 L 13 at Cincinnati (44,316) 37	Finish: 2nd in NFC Central 9/12 W 17 at Atlanta (69,555) 14
12/26 W 21 San Francisco (63,326) Mon. night 14 356 314	8/22 W 28 San Diego (44,300) 22	9/19 L 17 Oakland (64,080) 22
NFC First-Round Playoffs	Regular Season (9-7) Finish: 4th in NFC Central	9/26 L 20 at Green Bay (59,868) 23 10/3 W 21 Tampa Bay (64,106) 14
(Metrodome, Minneapolis, MN) 1/1/95 L 18 Chicago (60,347) 35	8/31 W 34 at Buffalo (79,139) 13	10/10 L 22 Chicago (64,107) 24
<u>-</u>	9/7 W 27 at Chicago (59,263) 24 9/14 L 14 Tampa Bay (63,697) 28	10/17 L 23 at Detroit (76,516) 25 10/24 W 40 San Francisco (64,109) 16
1995	9/14 L 14 Tampa Bay (63,697) 28 9/21 L 32 at Green Bay (60,115) 38	10/31 W 23 at Denver (75,021) 20
Head Coach: Dennis Green	9/28 W 28 Philadelphia (55,149) Sun. night 19	11/8 W 27 Dallas (64,111) Mon. night 17
<b>Preseason (2-2)</b> 8/7 W 23 at San Diego (47,934) 19	10/5 W 20 at Arizona (45,550) 19 10/12 W 21 Carolina (62,625) 14	11/14 W 27 at Chicago (66,944) (OT) 24 11/21 BYE WEEK
8/12 L 14 at New England (56,241) 21	10/19 BYE WEEK	11/28 W 35 San Diego (64,232) 27
8/18 W 20 Oakland (45,306) 17 8/26 L 13 Kansas City (39,349) 17	10/26 W 10 at Tampa Bay (66,815) 6 11/2 W 23 New England (62,917) 18	12/6 L 17 at Tampa Bay (65,741) Mon. night 24 12/12 L 28 at Kansas City (78,932) Sun. night 31
Regular Season (8-8)	11/9 W 29 Chicago (63,443) 22	12/20 W 24 Green Bay (64,203) Mon. night 20
Finish: 4th in NFC Central 9/3 L 14 at Chicago (63.036) 31	11/16 L 15 at Detroit (68,910) 38	12/26 W 34 at N.Y. Giants (78,095) 17
9/3 L 14 at Chicago (63,036) 31 9/10 W 20 Detroit (52,234) 10	11/23 L 21 at N.Y. Jets (77,716) 23 12/1 L 11 Green Bay (64,001) Mon. night 27	1/2/00 W 24 Detroit (64,103) 17 399 335
9/17 L 17 Dallas (60,088) (OT) Sun. night 23	12/7 L 17 at San Francisco (55,761) 28	NFC First-Round Playoffs
9/24 W 44 at Pittsburgh (57,853) 24 10/1 BYE WEEK	12/14 L 13 Detroit (60,982) 14 12/21 W 39 Indianapolis (54,107) 28	(Metrodome, Minneapolis, MN) 1/9/00 W 27 Dallas (64,056) 10
10/8 W 23 Houston (56,430) (OT) 17		
	354 359	NFC Divisional Playoffs
	354 359	(TWA Dome, St. Louis, MO)
	354 359	
	354 359	(TWA Dome, St. Louis, MO)
	354	(TWA Dome, St. Louis, MO) 1/16/00 L 37 St. Louis Rams (66,194) 49 2000 Head Coach: Dennis Green
	354	(TWA Dome, St. Louis, MO) 1/16/00 L 37 St. Louis Rams (66,194) 49 2000  Head Coach: Dennis Green Preseason (1-3)
	354	(TWA Dome, St. Louis, MO) 1/16/00 L 37 St. Louis Rams (66,194) 49 2000 Head Coach: Dennis Green Preseason (1-3) 8/5 L 24 New Orleans (63,445) 25 8/12 L 7 at San Dieco (43,805) 31
	354	(TWA Dome, St. Louis, MO) 1/16/00 L 37 St. Louis Rams (66,194) 49  2000  Head Coach: Dennis Green Preseason (1-3) 8/5 L 24 New Orleans (63,445) 25 8/12 L 7 at 25 an Diego (43,805) 31 8/18 W 35 Arizona Cards (63,563) 17
	359	(TWA Dome, St. Louis, MO) 1/16/00 L 37 St. Louis Rams (66,194) 49  2000  Head Coach: Dennis Green Preseason (1-3) 8/5 L 24 New Orleans (63,445) 25 8/12 L 7 at San Diego (43,805) 31 8/18 W 35 Arizona Cards (63,563) 17 8/24 L 30 at Indianapolis (51,337) 32
	359	(TWA Dome, St. Louis, MO) 1/16/00 L 37 St. Louis Rams (66,194) 49  2000  Head Coach: Dennis Green Preseason (1-3) 8/5 L 24 New Orleans (63,445) 25 8/12 L 7 at San Diego (43,805) 31 8/18 W 35 Arizona Cards (63,563) 17 8/24 L 30 at Indianapolis (51,337) 32 Regular Season (11-5) Finish: NFC Central Champions
	359	(TWA Dome, St. Louis, MO) 1/16/00 L 37 St. Louis Rams (66,194) 49  2000  Head Coach: Dennis Green Preseason (1-3) 8/5 L 24 New Orleans (63,445) 25 8/12 L 7 at San Diego (43,805) 31 8/18 W 35 Arizona Cards (63,563) 17 8/24 L 30 at Indianapolis (51,337) 32 Regular Season (11-5) Finish: NFC Central Champions 9/3 W 30 Chicago (64,104) 27
	359	(TWA Dome, St. Louis, MO) 1/16/00 L 37 St. Louis Rams (66,194) 49  2000  Head Coach: Dennis Green Preseason (1-3) 8/5 L 24 New Orleans (63,445) 25 8/12 L 7 at San Diego (43,805) 31 8/18 W 35 Arizona Cards (63,563) 17 8/24 L 30 at Indianapolis (51,337) 32 Regular Season (11-5) Finish: NFC Central Champions 9/3 W 30 Chicago (64,104) 27 9/10 W 13 Miami (64,102) 7
The Vikings defense in the early 1990s was talen in NFL total defense in 1993.	354 359  Ted and thrived on turnovers. The club ranked #1	(TWA Dome, St. Louis, MO) 1/16/00 L 37 St. Louis Rams (66,194) 49  2000  Head Coach: Dennis Green Preseason (1-3) 8/5 L 24 New Orleans (63,445) 25 8/12 L 7 at San Diego (43,805) 31 8/18 W 35 Arizona Cards (63,563) 17 8/24 L 30 at Indianapolis (51,337) 32 Regular Season (11-5) Finish: NFC Central Champions 9/3 W 30 Chicago (64,104) 27

10/15 W 28 at Chicago (66,944) Sun. night 10/22 W 31 Buffalo (64,116) 10/29 L 13 at Tampa Bay (65,589) 11/6 L 20 at Green Bay (59,854) (OT) MNF 11/12 W 31 Arizona (64,228) 11/13 W 27 at Dalias (64,208) 11/23 W 27 at Dalias (63,878) Thanksgiving 11/30 W 24 Detroit (64,24) Thurs. night 12/10 L 29 at 5t. Louis Rams (66,273) 12/17 L 28 Green Bay (64,183) 12/14 L 10 at Indianapolis Colts (56,672) 397 NFC Divisional Playoffs (Metrodome, Minneapolis, MN)	16 9 27 11 41 11 26 11 17 11 17 11 17 11 17 11 18 11 18 11 18 11 18 11 18 11 18 11 18 11 18 11 18 11 18 11 18 11 18 11 18 11 18 11 18 11 18 11 18 11	9/22 L 14 Carolina (63,945) 9/29 L 23 at Seattle (65,212) Sun. night 10/5 BYE WEEK 10/13 W 31 Detroit (64,013) 10/27 W 25 Chicago (64,122) 11/3 L 24 at Tampa Bay (65,667) 11/17 L 20 NY. Giants (64,005) 11/17 W 31 Green Bay (64,153) 11/17 L 12 At New England (68,456) 12/1 L 24 Atlanta (63,947) (0T) 12/8 L 27 at Unew Degland (68,456) 12/1 L 24 Atlanta (63,947) (0T) 12/8 L 27 at Ween Degland (67,851) 12/12 W 20 Miami (64,285) Sat. day 12/29 W 38 at Detroit (60,233)	20 7 38 27 21 24 30 26 31	9/25 W 33 New Orleans (63,952) 16 10/2 L 10 at Atlanta (69,552) 30 10/9 BYE-WEK 10/16 L 3 at Chicago (62,143) 28 10/123 W 23 Green Bay (64,278) 20 10/1030 L 13 at Carolina (73,502) 38 11/6 W 27 Detroit (63,813) 14 11/13 W 24 at N.N. Giants (78,637) 21 11/21 W 20 at Green Bay (70,610) Mon. night 17 11/27 W 24 at N.S. Giants (78,637) 16 12/11 W 27 St. Louis (64,005) 13 12/18 L 3 Pittsburgh (64,136) 18 12/25 L 23 at Baltimore (70,246) Sun. night 30 11/106 W 34 Chicago (64,023) 144
(Giants Stadium, East Rutherford, NJ) 1/14/01 L 0 NY Giants (79,310)	41 2	2003		2006
		Head Coach: Mike Tice Preseason (1-3)		Head Coach: Brad Childress Preseason (2-1-1)
2001 Head Coach: Dennis Green (first 15 games), Mike Tice (final game) Preseason (4-0)	- 8 8 8	8/9 L 14 Jacksonville (63,370) 8/16 L 16 at Kansas City (75,634) 8/22 W 21 at Oakland (37,411) 8/28 L 27 Arizona (63,473)	16 26 6 31	8/14 L 13 Oakland (63,278) 16 8/19 W 17 at Pittsburgh (57,813) 10 8/25 W 30 Baltimore (63,257) 7 8/31 T 10 at Dallas (60,299) 10
8/11 W 28 New Orleans (46,752) at San Antonio, TX		Regular Season (9-7) Finish: 2nd in NFC North		Regular Season (6-10) Finish: 3rd in NFC North
	10 9 21 9 7 9	Finisis: 2nd in NFL North 9/7 W 30 at Creen Bay (70,505) 9/14 W 24 Chicago (64,144) Sun. night 9/21 W 23 at Detroit (60,865) 9/28 W 35 San Francisco (64,111) 10/5 W 39 at Atlanta (70,427)		9/11 W 19 at Washington (90,608) Mon. night 16 9/17 W 16 Carolina (63,623) (OT) 13 9/24 L 16 Chicago (63,754) 19 10/1 L 12 at Buffalo (71,972) 17
9/9 L 13 Carolina (64,108)	24 1	10/12 BYE WEEK		10/15 BYE WEEK
9/30 W 20 Tampa Bay (64.105) 10/7 L 13 at New Orleans (70.020) 10/14 W 31 Detroit (64.048) 10/21 W 35 Green Bay (64.165) 10/28 L 14 at Tampa Bay (65.558) 11/4 BYE WEEK 11/11 L 17 at Philadelphia (65.638) 11/19 W 28 N.Y. Giants (64.283) Mon. night 11/25 L 6 Chicago (64.214) Sun. night 11/25 L at Pittsburgh (62.661)	16 11 28 1 <sup>*</sup> 26 1 <sup>*</sup> 13 1 <sup>*</sup> 41 1 <sup>*</sup> 148 1 <sup>*</sup> 16 1 <sup>*</sup> 13 1 <sup>*</sup> 21 1 <sup>*</sup>	12/7 W 34 Seattle (63,968) 12/14 L 10 at Chicago (61,804) 12/20 W 45 Kansas City (64,291) Sat. day 12/28 L 17 at Arizona (52,734)	29 30 42 28 14 48 7 13 20 18	10/22         W         31 at Seattle (63.18)         13           10/30         L         7 New England (63,819) Mon. night         31           11/5         L         3 at San Francisco (68,088)         9           11/12         L         17 Green Bay (63,924)         23           11/19         L         20 at Miamir (73,070)         24           11/26         W         31 Arizona (63,483)         26           12/3         L         13 at Chicago (62,221)         23           12/10         W         30 t Detroit (60,861)         20           12/17         L         13 N.V. Jets (63,677)         26           12/21         L         7 at Creen Bay (70,864) Thurs. night 9         41           12/31         L         21 St. Louis (63,575)         41
	24	416	353	282 327
12/23 L 3 Jacksonville (64,150)	33 2	2004	_	2007
1/7/02 L 3 at Baltimore (69,465) Mon. night	19   [	Head Coach: Mike Tice Preseason (2-2)		Head Coach: Brad Childress Preseason (2-2)
2002 Head Coach: Mike Tice Preseason (2-2)	- 8 - 8 9	8/14 W 23 Arizona (63,658) 8/20 L 24 at Atlanta (70,623) 8/27 W 23 San Francisco (63,960) 9/2 L 21 at Seattle (50,198) Regular Season (8-8)	6 27 10 23	8/10 L 10 St. Louis (62,666) 13 8/17 W 37 at NX. Jets (75,851) 20 8/25 L 13 at Seattle (66,723) 30 8/30 W 23 Dallas (62,938) 14 Regular Season (8-8)
8/16 W 24 at Buffalo (46,027)		Finish: 2nd in NFC North 9/12 W 35 Dallas (64,105)	17	Finish: 2nd in NFC North 9/9 W 24 Atlanta (62,815) 3
8/23 W 14 Tennessee (63,845) 8/29 L 14 at Pittsburgh (57,062) <b>Regular Season (6-10)</b> <b>Finish: 2nd in NFC North</b> 9/8 L 23 at Chicago (63,226) (Champaign, IL)	10 9 17 9 11 11 27 1	9/20 L 16 at Philadelphia (67,676) Mon. night 9/26 W 27 Chicago (64,163) 10/3 BYE WEEK 10/10 W 34 at Houston (70,718) (0T) 10/17 W 38 at New Orleans (64,900) Sun. night 10/24 W 20 Tennessee (64,108)	22 28 : 31	9/16 L 17 at Detroit (61,771) (0T) 20 9/23 L 10 at Knasas City (78,038) 13 9/30 L 16 Green Bay (63,779) 23 10/7 BYE WEEK 10/14 W 34 at Chicago (62,174) 31 10/21 L 14 at Dallas (63,432) 24
	1 1	10/31 L 13 N.Y. Giants (64,012) 11/8 L 28 at Indianapolis (57,307) Mon. night	34	10/28 L 16 Philadelphia (63,019) 23
	11	11/14 L 31 at Green Bay (70,671) 11/21 W 22 Detroit (64,156) 11/28 W 27 Jacksonville (64,004)	34 19	11/4     W     35     San Diego (63,043)     17       11/11     L     0     at Green Bay (70,945)     34       11/18     W     29     Oakland (62,960)     22       11/25     W     41     at N.Y. Giants (78,591)     17
	11 11 12 13 13 14 14 15 17	11/14 L 31 at Green Bay (70,671) 11/21 W 22 Detroit (64,156) 11/28 W 27 Jacksonville (64,004) 12/5 L 14 at Chicago (62,051) 12/12 L 23 Seattle (64,110) 12/19 W 28 at Detroit (62,337) 12/14 L 31 Green Bay (64,311) Fri. day 11/2 L 18 at Washington (76,876) 405	34 19 16 24 27 27 34	11/11 L 0 at Green Bay (70,945) 34 11/18 W 29 Oakland (62,960) 22
	11 11 12 13 13 14 14 16 17	11/14 L 31 at Green Bay (70,67) 11/21 W 22 Detroit (64,156) 11/28 W 27 Jacksonville (64,004) 12/5 L 14 at Chicago (62,051) 12/19 W 28 at Detroit (62,337) 12/24 L 31 Green Bay (64,311) Fri. day 1/2 L 18 at Washington (76,876) 405 NFC First-Round Playoffs (Lambeau Field, Green Bay, WI)	34 19 16 24 27 27 34 21	11/11         L         0 at Green Bay (70,945)         34           11/18         W         29         Oakland (62,950)         22           11/25         W         41         at N.V. Clants (78,591)         17           12/2         W         42         Detroit (62,996)         10           12/19         W         27         at San Francisco (68,050)         7           12/17         W         20         Chicago (63,800) Mon. night         13           12/23         L         21         Washington (63,634) Sun. night         13           12/23         L         31         demor (76,084) (017)         22
	11 11 11 11 11 11 11 11 11 11 11 11 11	11/14 L 31 at Green Bay (70,67) 11/21 W 22 Detroit (64,56) 11/28 W 27 Jacksonville (64,004) 12/5 L 14 at Chicago (62,051) 12/19 W 28 at Detroit (62,337) 12/24 L 31 Green Bay (64,311) Fri. day 1/2 L 18 at Washington (76,876) 405 NFC First-Round Playoffs (Lambeau Field, Green Bay, WI) 1/9/05 W 31 Green Bay (71,705) NFC Divisional Playoffs	34 19 16 24 27 27 34 21	11/11   L   0   at Green Bay (70,945)   34     11/18   W   29   Oakland (62,956)   22     11/25   W   41   at N.Y. Giants (78,591)   17     12/2   W   42   Detroit (62,995)   17     12/17   W   27   at San Francisco (68,050)   7     12/17   W   20   Chicago (63,800) Mon. night   13     12/23   L   21   Washington (63,634) Sun. night   32     12/30   L   19   at Denver (76,084) (0T)   22     365   37     2008   Head Coach: Brad Childress     12/18   12/18   12/18   12/18     13/18   12/18   12/18   12/18     14/18   14/18   14/18   14/18     15/18   14/18   14/18   14/18     15/18   14/18   14/18     15/18   14/18   14/18     15/18   14/18   14/18     15/18   14/18
	11 11 11 11 11 11 11 11 11 11 11 11 11	11/14 L 31 at Green Bay (70,67) 11/21 W 22 Detroit (64,156) 11/28 W 27 Jacksonville (64,004) 11/25 L 14 at Chicago (62,051) 12/12 L 23 Seattle (64,110) 12/19 W 28 at Detroit (62,337) 12/12 L 35 Green Bay (64,311) Fri. day 1/2 L 18 at Washington (76,876) 405  NFC First-Round Playoffs (Lambeau Field, Green Bay, WI) 1/9/05 W 31 Green Bay (7,705) NFC Divisional Playoffs (Lincoln Financial Field, Philadelphia, PA) 1/16/05 L 14 Philadelphia (67,722)	34 19 16 24 27 27 34 21	11/11   L   0   at Green Bay (70,945)   34     11/18   W   29   Oakland (62,956)   22     11/25   W   41   at N.Y. Giants (78,591)   17     12/2   W   42   Detroit (62,956)   17     12/17/9   W   27   at San Franticso (68,050)   7     12/17   W   20   Chicago (63,800) Mon. night   13     12/23   L   21   Washington (63,634) Sun. night   32     12/30   L   19   at Denver (76,084) (0T)   22     2008    2008   20
Attala Winfield www. Wiff Tabala Re	1 1 1 1 1 1 1 1 1 1 1 1 1 1 1 1 1 1 1	11/14 L 31 at Green Bay (70,671) 11/21 W 22 Detroit (64,156) 11/28 W 27 jacksonville (64,004) 12/5 L 14 at Chicago (62,051) 12/19 L 23 Seattle (64,110) 12/19 W 28 at Detroit (62,337) 12/24 L 31 Green Bay (64,311) Fri. day 1/2 L 18 at Washington (76,876) 405  NFC First-Round Playoffs (Lambeau Field, Green Bay, WI) 1/9/05 W 31 Green Bay (71,705) NFC Divisional Playoffs (Lincoln Financial Field, Philadelphia, PA) 1/16/05 L 14 Philadelphia (67,722) 2005  Head Coach: Mike Tice Preseason (3-1) 8/12 W 27 Kansas City (63,621) 8/19 L 21 at NN_jets (76,441) 8/26 W 19 San Diego (64,172) 18/27 W 23 at Seattle (63,746) Regular Season (9-7)	34 19 16 24 27 27 34 21 395	11/11   L   0   at Green Bay (70,945)   34     11/18   W   29   Oakland (62,950)   22     11/25   W   41   at N.V. Glants (78,591)   17     12/2   W   42   Detroit (62,995)   17     12/3   W   27   at San Francisco (68,050)   7     12/17   W   20   Chicago (63,800) Mon. night   13     12/23   L   21   Washington (63,634) Sun. night   32     12/30   L   19   at Deriver (76,084) (01)   22     365   37     2008
Antoine Winfield was NFC Defensive Play of the Week for the 2004 Wild Card Playo	1 1 1 1 1 1 1 1 1 1 1 1 1 1 1 1 1 1 1	11/14 L 31 at Green Bay (70,67) 11/21 W 22 Detroit (64,156) 11/28 W 27 jacksonville (64,004) 12/5 L 14 at Chicago (62,051) 12/19 L 23 Seattle (64,110) 12/19 W 28 at Detroit (62,337) 12/19 W 28 at Detroit (62,337) 12/19 L 31 Green Bay (64,311) Fri. day 1/2 L 18 at Washington (76,876) 405  NFC First-Round Playoffs (Lambeau Field, Green Bay, WI) 19/05 W 31 Green Bay (71,705) NFC Divisional Playoffs (Lincoln Financial Field, Philadelphia, PA) 17/16/05 L 14 Philadelphia (67,722) 2005  Head Coach: Mike Tice Preseason (3-1) 8/12 W 27 Kansas City (63,621) 8/19 L 21 at NY, Jets (76,441) 8/12 W 27 Kansas City (63,621) 8/19 L 21 at NY, Jets (76,441) 8/12 W 27 Kansas City (63,621) 8/19 L 21 at NY, Jets (76,441) 8/10 W 27 Kansas City (63,621) 8/19 L 21 at NY, Jets (76,441) 8/10 W 27 Kansas City (63,746)	34 19 16 24 27 27 34 21 395 17 27	11/11 L 0 at Green Bay (70,945) 34 11/18 W 29 Oakland (62,956) 22 11/25 W 41 at N.Y. Giants (78,591) 17 12/2 W 42 Detroit (62,996) 17 12/17 W 20 Chicago (63,800) Mon, night 13 12/23 L 21 Washington (63,800) Mon, night 13 12/30 L 19 at Denver (76,084) (0T) 22 12/30 L 19 at Denver (76,084) (0T) 22 12/30 L 19 at Denver (76,084) (0T) 36 12/30 L 19 at Denver (76,084) (0T) 37 12/30 L 19 at Denver (76,084) (0T) 37 12/30 L 19 at Denver (76,084) (0T) 37 12/30 L 19 at Denver (76,084) (0T) 37 12/30 L 19 at Denver (76,084) (0T) 37 13/30 L 17 Seattle (62,545) 34 13/31 L 10 Pittsburgh (62,625) 12 13/32 L 10 Pittsburgh (62,625) 12 13/32 L 10 Pittsburgh (62,625) 12 13/32 L 10 Ridiangolis (63,6385) 12 14/34 L 15 Indianapolis (63,585) 18 15/24 L 17 at Tennessee (63,143) 10 19/28 L 17 at Tennessee (63,143) 10 10/5 W 30 at New Orleans (70,015) Mon. night 27

11/9 W 28 Green Bay (63,845)	27 , 9	18 L 20 Tampa Bay (62, 461)	24	9/21 L 9 at New Orleans (73,005) 20
11/16 L 13 at Tampa Bay (65,278)		25 L 23 Detroit (62, 466)		9/28 W 41 Atlanta (52,173) 28
11/23 W 30 at Jacksonville (65,064)		/2 L 17 at Kansas City (72, 931)		10/2 L 10 at Green Bay (78,054) Thurs. night 42
11/30 W 34 Chicago (63,722) Sun. night 12/7 W 20 at Detroit (50,444)		/9 W 34 Arizona (62, 479) /16 L 10 at Chicago (62, 322) Sun. night		10/12 L 3 Detroit (52,213) 17 10/19 L 16 at Buffalo (68,477) 17
12/14 W 35 at Arizona (64,457)		/23 L 27 Green Bay (63, 946)		10/26 W 19 at Tampa Bay (56,577) (OT) 13
12/21 L 17 Atlanta (62,889)	24 10	/30 W 24 at Carolina (72, 095)		11/2 W 29 Washington (52,252) 26
12/28 W 20 N.Y. Giants (63,761)		/6 BYE WEEK		11/9 BYE WEEK
379 NFC First-Round Playoffs		/14 L 7 at Green Bay (70, 519) Mon. night /20 L 21 Oakland (62, 748)		11/16 L 13 at Chicago (61,792) 21 11/23 L 21 Green Bay (52,386) 24
(Metrodome, Minneapolis, MN)		/20 L 21 Oakland (62, 748) /27 L 14 at Atlanta (68, 115)		11/23 L 21 Green Bay (52,386) 24 11/30 W 31 Carolina (52,016) 13
1/4/09 L 14 Philadelphia (61,746)		/4 L 32 Denver (62, 939)		12/7 W 30 N.Y. Jets (52,152) (OT) 24
•		/11 L 28 at Detroit (63, 988)	34	12/14 L 14 at Detroit (62,490) 16
2009		/18 L 20 New Orleans (62,623)		12/21 L 35 at Miami (66,203) 37
Head Coach: Brad Childress		/24 W 33 at Washington (63,370) Sat. day 1/12 L 13 Chicago (62,867)	17	12/28 W 13 Chicago (52,364) 9 325 343
<b>Preseason (3-1)</b> 8/14 W 13 at Indianapolis (65,484)	3			2015
8/21 W 17 Kansas City (62,782)	43	042		Head Coach: Mike Zimmer
8/31 W 17 at Houston (70,191)	10 4	012		Preseason (4-1)
9/4 L 31 Dallas (62,334)		ead Coach: Leslie Frazier		8/9 W 14 Pittsburgh at Canton (23,379) 3
Regular Season (12-4) Finish: NFC North Champions		reseason (1-3) 110 L 6 at San Francisco (69,732)		8/15 W 26 Tampa Bay (50,610) 16 8/22 W 20 Oakland (50,656) 12
9/13 W 34 at Cleveland (70,560)		10 L 6 at San Francisco (69,732) 17 W 36 Buffalo (56,430)		8/29 W 28 at Dallas (86,082) 14
9/20 W 27 at Detroit (56,269)		724 L 10 San Diego (56,521)		9/3 L 17 at Tennessee (61,294) 24
9/27 W 27 San Francisco (63,398)	24 8	'30 L 24 at Houston (71,116)	28	Regular Season (11-5)
10/5 W 30 Green Bay (63,846) Mon. night		egular Season (10-6)		Finish: 1st in NFC North
10/11 W 38 at St. Louis (60,166) 10/18 W 33 Baltimore (63,689)	10 <b>F</b> 31 9	inish: 2nd in NFC North  9 W 26 Jacksonville (56,607) (OT)		9/14 L 3 at San Francisco (70,499) Mon. night 20 9/20 W 26 Detroit (52,319) 16
10/25 L 17 at Pittsburgh (65,597)		16 L 20 at Indianapolis (63,912)		9/27 W 31 San Diego (52,400) 14
11/1 W 38 at Green Bay (71,213)	26 9	23 W 24 San Francisco (57,288)	13	10/4 L 20 at Denver (77,029) 23
11/8 BYE WEEK		30 W 20 at Detroit (63,616)		10/11 BYE WEEK
11/15 W 27 Detroit (63,854)		/7 W 30 Tennessee (57,652)		10/18 W 16 Kansas City (52,480) 10 10/25 W 28 at Detroit (60,231) 19
11/22 W 35 Seattle (63,854) 11/29 W 36 Chicago (63,854)		/14 L 26 at Washington (78,476) /21 W 21 Arizona (61,068)		10/25 W 28 at Detroit (60,231) 19 11/1 W 23 at Chicago (62,231) 20
12/6 L 17 at Arizona (64,121) Sun. night		/25 L 17 Tampa Bay (60,860) Thurs. night		11/8 W 21 St. Louis (52,406) (OT) 18
12/13 W 30 Cincinnati (63,854)	10 11	/4 L 20 at Seattle (67,584)	30	11/15 W 30 at Oakland (54,700) 14
12/20 L 7 at Carolina (73,515) Sun. night		/11 W 34 Detroit (64,059)		11/22 L 13 Green Bay (52,529) 30
12/28 L 30 at Chicago (62,479) (OT) Mon. nigh 1/3/10 W 44 N.Y. Giants (63,854)		/18 BYE WEEK /25 L 10 at Chicago (62,306)		11/29 W 20 at Atlanta (70,610) 10 12/6 L 7 Seattle (52,430) 38
470		/2 L 14 at Green Bay (70,567)		12/10 L 20 at Arizona (64,784) Thurs. night 23
NFC Divisional Playoffs	12	/9 W 21 Chicago (64,134)	14	12/20 W 38 Chicago (52,421) 17
(Metrodome, Minneapolis, MN)		/16 W 36 at St. Louis (55,751)		12/27 W 49 N.Y. Giants (52,455) Sun. night 17
1/17/10 W 34 Dallas (63,547) NFC Championship		/23 W 23 at Houston (71,688) /30 W 37 Green Bay (64,134)	6 34	1/3/16 W 20 at Green Bay (78,412) Sun. night 13 365 302
(Superdome, New Orleans, LA)	"			NFC First-Round Playoffs
1/24/10 L 28 New Orleans (71,276) (OT)		FC First-Round Playoffs		(TCF Bank Stadium, Minneapolis, MN)
2010		ambeau Field, Green Bay, WI)		1/10/16 L 9 Seattle (52,090) 10
2010	—   <sup>1</sup> /	5/13 L 10 at Green Bay (71,548)	24	2016
Head Coach: Brad Childress (first 10 games), Leslie Frazier (final 6 games	. 2	013		Head Coach: Mike Zimmer
Preseason (3-1)		ead Coach: Leslie Frazier		Preseason (4-0)
8/14 W 28 at St. Louis (40,801)		reseason (1-3)		8/12 W 17 at Cincinnati (50,737) 16
8/22 L 10 at San Francisco (69,732)	15 8	9 L 13 Houston (62,306)	27	8/18 W 18 at Seattle (68,469) 11
8/28 W 24 Seattle (63,550) 9/2 W 31 Denver (63,328)		16 L 16 at Buffalo (60,164)		8/28 W 23 San Diego (66,143) 10 9/1 W 27 LA Rams (66,262) 25
Regular Season (6-10)	0	725 L 14 at San Francisco (69,732) 729 W 24 Tennessee (62,603)		8/1 W 2/ LA RAITIS (66,262) 25  Regular Season (8-8)
Finish: 4th in NFC North	R	eqular Season (5-10-1)	23	Finish: 3rd in NFC North
9/9 L 9 at New Orleans (70,051) Thu. nigh	it 14 F	inish: 4th in NFC North		9/11 W 25 at Tennessee (63,816) 16
9/19 L 10 Miami (63,846) 9/26 W 24 Detroit(63,377)		8 L 24 at Detroit (62,461)	٠, ١	9/18 W 17 Green Bay (66,813) Sun. night 14 9/25 W 22 at Carolina (73,818) 10
10/3 BYE WEEK	,	15 L 30 at Chicago (62,181) 122 L 27 Cleveland (63,672)		10/3 W 24 N.Y. Giants (66,690) Mon. night 10
10/11 L 20 at N.Y. Jets (77,909) Mon. night	29 9	22 L 27 Cleveland (63,672) 29 W 34 Pittsburgh at London ^ (83,518)	27	10/9 W 31 Houston (66,683) 13
10/17 W 24 Dallas (64,120)	21 10	/6 BYE WEEK		10/16 BYE WEEK
10/24 L 24 at Green Bay (71,107) Sun. night 10/31 L 18 at New England (68,756)		/13 L 10 Carolina (63,963)	22	10/23 L 10 at Philadelphia (69,596) 21 10/31 L 10 at Chicago (60,422) Mon. night 20
11/7 W 27 Arizona (64,120) (OT)		/21 L 7 at N.Y. Giants (79,314) Mon. night /27 L 31 Green Bay (64,134) Sun. night	t 23 44	10/51 E 10 at Chicago (00,422) Moli. Hight 20
11/14 L 13 at Chicago (62,206)	27 11	/27 L 31 Green Bay (64,134) Sun. night /3 L 23 at Dallas (85,360)	27	
11/21 L 3 Green Bay (64,120)	31 11	/7 W 34 Washington (64,011) Thurs. night		
11/28 W 17 at Washington (83,602)	13 11	/17 L 20 at Seattle (68,235)	41	
12/5 W 38 Buffalo (64,012) 12/13 L 3 N.Y. Giants (45,910)# Mon. nigh		/24 T 26 at Green Bay (77,871) (OT)	26	
12/20 L 14 Chicago (45,504)* Mon. night	40 "	/1 W 23 Chicago (64,134) (OT) /8 L 26 at Baltimore (70,921)	20 29	
12/28 W 24 at Philadelphia (69,144)^ Tue. nigh	nt 14 12	/15 W 48 Philadelphia (64,087)	30	
1/2/11 L 13 at Detroit (57,013)	20 12	/22 L 14 at Cincinnati (61,555)	42	
281 # Played at Ford Field, Detroit, moved d	<b>348</b> 12	/29 W 14 Detroit (64,134)	13	No.
to weather-related Metrodome collapse		391 4 Played at Wembley Stadium, London	480	
* Played at TCF Bank Stadium, Univ. of N	MN	rayed at vvernoley Staululli, LUIIUUII		
^ Delayed from 12/26 by blizzard in Philadelphia	a 2	014		
2011	H	ead Coach: Mike Zimmer		
		reseason (4-0)		
Head Coach: Leslie Frazier	8	'8 W 10 Oakland (51,752)	6	
<b>Preseason (2-2)</b> 8/13 L 3 at Tennessee (69,143)		(16 W 38 Arizona (51,763)	28	75
8/20 W 20 at Seattle (65,599)	0	723 W 30 at Kansas City (73,442) 728 W 19 at Tennessee (69,143)	12	
8/27 L 17 Dallas (62,800)	. 0	28 W 19 at 16nnessee (69,143) egular Season (7-9)	3	
9/1 W 28 Houston (62,148)		inish: 3rd in NFC North		
Regular Season (3-13)	9	7 W 34 at St. Louis (55,919)		The Vikings won their 1st regular season
<b>Finish: 4th in NFC North</b> 9/11 L 17 at San Diego (66, 716)	24 9	14 L 7 New England (52,350)		international game in 2013 over Pittsburgh.
2/ 11 F 1/ at 2011 DIEZO (00, /10)	2-7		1	_

11/6 L 16 Detroit (66,807) (OT) 11/13 L 20 at Washington (78,216)	22 26	11/18 L 20 at Chicago (61,651)	25 17	2021
11/13 L 20 at Washington (78,216) 11/20 W 30 Arizona (66,808)	26 24	11/25 W 24 Green Bay (66,872) Sun. night 12/2 L 10 at New England (65,878)	24	Head Coach: Mike Zimmer
11/24 L 13 at Detroit (63,793) Thanksgiving		12/10 L 7 at Seattle (69,007) Mon. night		Preseason (0-3)
12/1 L 15 Dallas (66,860) Thurs. night	17	12/16 W 41 Miami (66,841)	17	8/13 L 6 Denver (66,028)
12/11 W 25 at Jacksonville (62,701)	16	12/23 W 27 at Detroit (61,641)	9	8/20 L 10 Indianapolis (66,022) 8/27 L 25 at Kansas City (72.680)
12/18 L 6 Indianapolis (66,820)	34	12/30 L 10 Chicago (66,878)	24	8/27 L 25 at Kansas City (72,680)  Regular Season (8-9)
12/24 L 25 at Green Bay (77,856) Sat. day	38 10	360	341	Finish:
1/1/17 W 38 Chicago (66,808) 327	307	2019		9/12 L 24 at Cincinnati (56,525) OT
	,,,	Head Coach: Mike Zimmer		9/19 L 33 at Arizona (60,115)
2017	_	Preseason (3-1)		9/26 W 30 Seattle (66,729) 10/3 L 7 Cleveland (66, 703)
Head Coach: Mike Zimmer		8/9 W 34 at New Orleans (73,018)	25	10/10 W 19 Detroit (66,538)
Preseason (2-2) 8/10 W 17 at Buffalo (60.459)	10	8/18 W 25 Seattle (66,636) 8/24 W 20 Arizona (66,698)	19 9	10/17 W 34 at Carolina (72,104) OT
8/18 L 13 at Seattle (68,550)	20	8/29 L 23 at Buffalo (57,765)	27	10/24 BYE WEEK 10/31 L 16 Dallas Sun. night (66,633)
8/27 W 32 San Francisco (66,551)	31	Regular Season (10-6)		11/7 L 31 at Baltimore (70,599)
8/31 L 9 Miami (66,409)	30	Finish: 2nd in NFC North		11/14 W 27 at LA Chargers (70,240)
Regular Season (13-3)		9/8 W 28 Atlanta (66,714)	12	11/21 W 34 Green Bay (66,959)
Finish: 1st in NFC North	40	9/15 L 16 at Green Bay (78,416)	28	11/28 L 26 at San Francisco (71,493)
9/11 W 29 New Orleans (66,606) Mon. night 9/17 L 9 at Pittsburgh (65,971)	19 26	9/22 W 34 Oakland (66,738) 9/29 L 6 at Chicago (62,131)	14 16	12/5 L 27 at Detroit (45,691)
9/24 W 34 Tampa Bay (66,390)	17	10/6 W 28 at NY Giants (75,041)	10	12/9 W 36 Pittsburgh (66,718) Thurs. night 12/20 W 17 at Chicago (60,082) Mon. night
10/1 L 7 Detroit (66,730)	14	10/13 W 38 Philadelphia (66,837)	20	12/26 L 30 LA Rams (66,708)
10/9 W 20 at Chicago (61,834) Mon. night	17	10/20 W 42 at Detroit (60,314)	30	1/2/22 L 10 at Green Bay (77,832) Sun. night
10/15 W 23 Green Bay (66,848)	10	10/24 W 19 Washington (66,776) Thurs. n		1/9/22 W 31 Chicago (66,625)
10/22 W 24 Baltimore (66,751)	16	11/3 L 23 at Kansas City (73,615)	26	425 43
10/29 W 33 at Cleveland (London) ^ (74,237)	16	11/10 W 28 at Dallas (91,188) Sun. night 11/17 W 27 Denver (66,883)	24 23	2022
11/5 BYE WEEK 11/12 W 38 at Washington (74,476)	30	11/1/ W 2/ Denver (66,883) 11/24 BYE WEEK	23	2022
11/19 W 24 Los Angeles Rams (66,809)	7	12/2 L 30 at Seattle (69,080) Mon. nigh	t 37	Head Coach: Kevin O'Connell
11/23 W 30 at Detroit (66,613) Thanksgiving		12/8 W 20 Detroit (66,776)	7	Preseason
12/3 W 14 at Atlanta (71,185)	9	12/15 W 39 at LA Chargers (25,445)	10	8/14 at Las Vegas
12/10 L 24 at Carolina (73,728)	31	12/23 L 10 Green Bay (67,167) Mon. night	23	8/20 San Francisco 8/27 at Denver
12/17 W 34 Cincinnati (66,833)	7	12/29 L 19 Chicago (66,913) 407	21 303	Reaular Season
12/23 W 16 at Green Bay (78,092) Sat. night 12/31 W 23 Chicago (66,808)	10	NFC First-Round Playoffs	303	Finish:
	252	(Mercedes-Benz Stadium, New Orleans	: ΙΔ)	9/11 Green Bay
^ Played at Twickenham Stadium, Londo		1/5/20 W 26 at New Orleans (73,038) (OT)	20	9/19 at Philadelphia Mon. night
NFC Divisional Round Playoffs		NFC Divisional Round Playoffs		9/25 Detroit
(U.S. Bank Stadium, Minneapolis, MN)		(Levi's Stadium, Santa Clara, CA)		10/2 vs. New Orleans (London) 10/9 Chicgao
1/14/18 W 29 New Orleans (66,612)  NFC Championship Game	24	1/11/20 L 10 at San Francisco (71,649)	27	10/16 at Miami
(Lincoln Financial Field, Philadelphia, PA)		2020		10/23 BYE WEEK
1/21/18 L 7 Philadelphia (69,596)	38			10/30 Arizona
		Head Coach: Mike Zimmer		11/6 at Washington
2018		Regular Season (7-9) Finish: 3rd in NFC North		11/13 at Buffalo 11/20 Dallas
Head Coach: Mike Zimmer		9/13 L 34 Green Bay (0)	43	11/24 New England (Thanksgiving)
Preseason (3-1)		9/20 L 11 at Indianapolis (2,500)	28	12/4 NY Jets
8/11 W 42 at Denver (75,530)	28	9/27 L 30 Tennessee (0)	31	12/11 at Detroit
8/18 L 10 Jacksonville (66,637)	14	10/4 W 31 at Houston (12,102)	23	12/17-18 Indianapolis
8/24 W 21 Seattle (66,676) 8/30 W 13 at Tennessee (61,455)	20	10/11 L 26 at Seattle (0) Sun. night	27	12/24 NY Giants Sat. day
Regular Season (8-7-1)	١	10/18 L 23 Atlanta (0) 10/25 BYE WEEK	40	1/1 at Green Bay 1/7-8 at Chicago
Finish: 2nd in NFC North		11/1 W 28 at Green Bay (0)	22	177 at clinidgo
9/9 W 24 San Francisco (66,673)	16	11/8 W 34 Detroit (0)	20	
9/16 T 29 at Green Bay (78,461) (OT)	29	11/16 W 19 at Chicago (0) Mon. night	13	
9/23 L 6 Buffalo (66,800)	27	11/22 L 28 Dallas (0)	31	
9/27 L 31 at L.A. Rams (72,027) Thurs. night 10/7 W 23 at Philadelphia (69,696)	38 21	11/29 W 28 Carolina (0)	27	
10/14 W 27 Arizona (66,801)	17	12/6 W 27 Jacksonville (0) (OT) 12/13 L 14 at Tampa Bay (16,031)	24 26	
10/21 W 37 at N.Y. lets (77,982)	17	12/13 L 14 at Tampa Bay (16,U31) 12/20 L 27 Chicago (0)	26 33	
10/28 L 20 New Orleans (66,801) Sun. night	30	12/25 L 33 at New Orleans (3,000) Fri. da		
11/4 W 24 Detroit (66,825)	9	1/3/21 W 37 at Detroit (0)	35	
11/11 BYE WEEK		430	475	I
			-12	A CONTRACT OF THE PARTY OF THE
	-		1	THE RESERVE OF THE PARTY OF THE
WIDE REC		THE PARTY OF THE P	AND NOT	
WIDEREC				
WIDE REC				
WIDS REC				
WIDERE				
WIDE REC				



# VIKINGS SUPER BOWL SEASONS

# 1969 - Super Bowl IV vs. Kansas City at Tulane Stadium, New Orleans

The Vikings advanced to the first Super Bowl in franchise history by capping a 12-2 regular season with playoff wins over the LA Rams in Western Conference Championship at Stadium on December 27 and

Met topping the Cleveland Browns USUAL STARTERS: the following week in the final OFFENSE NFL Championship game in WR league history at the Met. The LT games were the first playoff LG wins in franchise history and came in Bud Grant's 3rd RG season as head coach. The KI 1969 season was the last WR under the AFL-NFL format OB before the rival leagues RB merged for the 1970 campaign FB as the NFL and adopted the

Gene Washington Grady Alderman Jim Vellone Mick Tingelhoff Milt Sunde Doug Davis John Beasley John Henderson loe Kapp . Dave Osborn Bill Brown

AFC and NFC conferences and re-alignment.

Grant earned his only NFL Coach of the Year honors for the '69 season. An estimated TV audience of 44.3 million tuned in to CBS to hear Jack Buck and Pat Summerall call the action. The halftime show featured the Southern University

marching band and a tribute to Mardi Gras. AWARD WINNERS:

ALL-PRO: Carl Eller, Alan Page, Mick Tingelhoff

PRO BOWL: Carl Eller, Joe Kapp, Paul Krause, Gary Larsen, Jim Marshall, Mick Tingelhoff, Gene Washington

NFL COACH OF THE YEAR: Bud Grant

TEAM LEADERS:

RUSHING: Dave Osborn- 186 attempts, 643 yards, 7 TDs

PASSING: Joe Kapp- 237 attempts, 120 completions, 1,726 yards, 19 TDs, 13 INTS RECEIVING: Gene Washington- 39 receptions, 821 yards, 9 TDs

SCORING: Fred Cox- 43 PAT, 26 FG, 121 points INTERCEPTIONS: Bobby Bryant- 9 INT, 87 yards

TACKLES: Lonnie Warwick- 76 tackles

SACKS: Carl Eller- 15.0

# **USUAL STARTERS:**

1969

Head Coach: Bud Grant

Regular Season (12-2)

DEFENSE Carl Eller DT Gary Larsen Alan Page DT

Jim Marshall DE LB Roy Winston LB Lonnie Warwick LB Wally Hilgenberg Earsell Mackbee CB CB Bobby Bryant Karl Kassulke

Paul Krause

Finish: NFL Central Champions 9/21 I 23 at N.V. Giants (62 900) 24 9/28 W 52 Baltimore Colts (47,900) 10/5 W 19 Green Bay at U. of MN (60,740) 7 10/12 W 31 at Chicago (45.757) Λ 10/19 W 27 at St Louis Cards (49 430) 10/26 W 24 Detroit (47.900) 10 11/2 W 31 Chicago (47,900) 14 11/9 W 51 Cleveland (47,900) 3 11/16 W 9 at Green Bay (Milw.) (48,321) 11/23 W 52 Pittsburgh (47,202) 11/27 W 27 at Detroit (57,906) Thanksgiving 12/7 W 20 at L.A. Rams (80,430) 12/14 W 10 San Francisco (43,028) at Atlanta (52,872) 10 12/21 L 379 133 Western Conference Championship (Metropolitan Stadium, Bloomington, MN) 12/27 W 23 L.A. Rams (47,900) 20 NFL Championship (Metropolitan Stadium, Bloomington, MN) 1/4/70 W 27 Cleveland (47,900) Super Bowl IV

(Tulane Stadium, New Orleans, LA) 1/11/70 L 7 Kansas City (80.562)

23

16

20

10

24

# 1973 - Super Bowl VIII vs. Miami at Rice Stadium. Houston

The Vikings earned the 2nd Super Bowl berth in club history following the season, riding a 12-2 regular season into playoff wins over season into playorr wins over Washington at Met Stadium USUAL STARTERS: in the Divisional Round and OFFENSE then capturing the NFC title WR Carroll Dale in Dallas, which remains the Tonly road NFC Championship LG Ed White Manner the Vivings have won. Game the Vikings have won. The team was spearheaded RG by QB Fran Tarkenton, who RT was back with the club for RI the 2nd season as the starter WR following a 1972 trade that QB brought the scrambler back RB from New York. Tarkenton got RB a new weapon in NFL Rookie of the Year RB Chuck Foreman

**USUAL STARTERS:** 

DEFENSE

ΠF

Grady Alderman Mick Tingelhoff Milt Sunde Ron Yary Stu Voigt John Gilliam Fran Tarkenton Chuck Foreman

Carl Eller Gary Larsen Alan Page Jim Marshall DE LB Roy Winston LB leff Siemon Wally Hilgenberg LB Nate Wright CB CB Bobby Bryant SS Jeff Wright Paul Krause Oscar Reed

and Page was recognized as the NFL's Defensive Player of the Year for the 2nd time in 3 seasons (1971, '73).

An estimated TV audience of 41.6 million heard the CBS crew of Ray Scott, Pat Summerall and Bart Starr do the game. The halftime show featured the University of Texas marching band with Miss Texas as a fiddle accompaniment in the A Muscial America program

AWARD WINNERS:

ALL-PRO: Carl Eller, John Gilliam, Alan Page, Fran Tarkenton, Ron Yary

PRO BOWL: Carl Eller, Chuck Foreman, John Gilliam, Paul Krause, Alan Page, Jeff Siemon, Ron Yarv

NFL DEFENSIVE PLAYER OF THE YEAR: Alan Page NFL ROOKIE OF THE YEAR: Chuck Foreman

TEAM LEADERS:

RUSHING: Dave Osborn- 182 attempts, 801 yards, 4 TDs

PASSING: Fran Tarkenton- 378 attempts, 215 completions, 2,651 yards, 18 TDs, 13 INTs

RECEIVING: John Gilliam- 42 receptions, 907 yards, 8 TDs SCORING: Fred Cox- 33 PAT, 21 FG, 96 points INTERCEPTIONS: Bobby Bryant- 7 INT, 105 yards, 1 TD

TACKLES: Jeff Siemon- 155 tackles

SACKS: Carl Eller- 11.0

Head Coach: Bud Grant Regular Season (12-2) Finish: NFC Central Champions 9/16 W 24 Oakland (46,619) 9/23 W 22 at Chicago (55,701) 9/30 W Green Bay (48,503) 11

13 10/7 W 23 at Detroit (54,418) 10/14 W 17 at San Francisco (59,359) 13 10/21 W 28 Philadelphia (48,503) 21 10/28 W 10 L.A. Rams (48,503) 11/4 W 26 Cleveland (48,503) W 28 11/11 Detroit (48,503) 11/19 14 at Atlanta (50,850) Mon. night 20 11/25 W 31 Chicago (48,503) 12/2 0 at Cincinnati (59,580) 12/8 W 31 at Green Bay (56,267) Sat. day 12/16 W 31 at N.Y. Giants (New Haven) (70,041) 296 168

**NFC Divisional Playoffs** (Metropolitan Stadium, Bloomington, MN) 12/22 W 27 Washington (46,409) NFC Championship Game (Texas Stadium, Irving, TX)

12/30 W 27 Dallas (60,272) Super Bowl VIII (Rice Stadium, Houston,TX) 1/13/74 L 7 Miami (68,142)

2022 MINNESOTA VIKINGS TEAM GUIDE

# VIKINGS SUPER BOWL SEASONS

# 1974 - Super Bowl IX vs. Pittsburgh at Tulane Stadium, New Orleans

Vikings notched consecutive Suner Bowl berths in 1973 and 1974, advancing with a 10-4 regular season mark to the NFC Playoffs in '74 with an offense that ranked #3 in the NEL and a defense ranked #10. Having both units in the top 10 was the 1st time achieving the feat USUAL STARTERS: in franchise history and the OF offense didn't reach #3 again WF until 1994. The Vikings hosted both the Divisional Round game vs. St. Louis and the RG NFC title game against Los RT Angeles at the Met, grinding TE out a 14-10 win in the game. WF The game was broadcast QB on NBC with Curt Gowdy, AI RB DeRogatis and Don Meredith RB on the call for an estimated



FE	NSE
2	Jim Lash
	Charles Goodrun
	Ed White
	Mick Tingelhoff
	Andy Maurer
	Ron Yary
	Stu Voigt
2	John Gilliam
	Fran Tarkenton
	Chuck Foreman

# USUAL STARTERS:

DEF	ENSE
DE	Carl Eller
DT	Doug Sutherland
DT	Alan Page
DE	Jim Marshall
LB	Roy Winston
LB	Jeff Siemon
LB	Wally Hilgenberg
CB	Nate Wright
CB	Jackie Wallace
SS	Jeff Wright
FS	Paul Krause

Dave Oshorn audience of 42.4 million. The Grambling Band led a tribute to Duke Ellington at half. AWARD WINNERS:

ALL-PRO: Alan Page, Ed White, Ron Yary

PRO BOWL: Carl Eller, Chuck Foreman, John Gilliam, Paul Krause, Alan Page, Fran Tarkenton, Ron Yary

TEAM LEADERS:

RUSHING: Chuck Foreman- 199 attempts, 777 yards, 9 TDs

PASSING: Fran Tarkenton- 351 attempts, 199 completions, 2,598 yards, 17 TDs, 12 INTs

RECEIVING: Chuck Foreman- 53 receptions, 586 yards, 6 TDs

SCORING: Chuck Foreman- 15 TDs, 90 points INTERCEPTIONS: Nate Wright- 6 INT, 91 yards

TACKLES: leff Siemon- 151 tackles SACKS: Alan Page- 11.0

#### 9/15 W 32 at Green Bay (56,312) 9/22 W 7 at Detroit (49,703) 9/29 W 11 Chicago (46,619) 10/6 W 23 at Dallas (60.817) 10/13 W 51 Houston (48 490) 10/20 I 16 Detroit (48 501) 14 New England (48,497) 10/27 I 11/3 W 17 at Chicago (55.753)

**Head Coach: Bud Grant** 

Finish: NFC Central Champions

Regular Season (10-4)

1974

1/12/75

10 2N 0 W 28 at St.L Cards (51,392) Mon. night 24 11/11 11/17 7 Green Bay (48,480) 19 11/24 I 17 at L.A. Rams (90,266) 20 12/1 W 29 New Orleans (48,456) 12/7 W 23 Atlanta (48,480) Sa 12/14 W 35 at Kansas City (72,474) Sat. day 310 195

17

6

21

14

16

**NFC Divisional Playoffs** (Metropolitan Stadium, Bloomington, MN) 12/21 W 30 St. Louis Cards (44,626) **NFC Championship Game** 

(Metropolitan Stadium, Bloomington, MN) 12/29 W 14 L.A. Rams (47,404) 10 Super Bowl IX (Tulane Stadium, New Orleans, LA) L 6 Pittsburgh (80.997)

# 1976 - Super Bowl XI vs. Oakland at Rose Bowl, Pasadena

Vikings celebrated Bicentennial America's with the 3rd Super Bowl appearance in 4 seasons, advancing to Super Bowl XI against Oakland, playing the 1st Super Bowl at the USUAL STARTERS: venerable Rose Bowl. The '76 OFFENSE NFC title made the Vikings WF the 1st team to play in 4 Super LT Bowls and the berth was the LG 4th in 8 seasons for the club. C The Vikings 24-13 NFC title RC game win included one of RT the most memorable plays TE in team history when Bobby WI Bryant returned a blocked QB Rams FG 90 yards to open RB the scoring. The Rams cut the RB lead to 17-13 before a Sammy



FS

2	Ahmad Rashad
	Steve Riley
	Charles Goodrun
	Mick Tingelhoff
	Ed White
	Ron Yary
	Stu Voigt
2	Sammy White
	Fran Tarkenton
	Chuck Foreman
	Brent McClanahan

DEFENSE Carl Eller Doug Sutherland DT DT Alan Page ΠF Jim Marshall I R Matt Blair I R Jeff Siemon I R Wally Hilgenberg ſΒ Nate Wright Nate Allen ſΒ leff Wright 55

Paul Krause

Johnson TD run put the game away in the 4th quarter of what would be the last home NFC Championship game for the Vikings until the 1998 season.

The offense gained a pair of valuable playmakers that set the tone for the season by trading for Ahmad Rashad and drafting Sammy White, who went on to be the NFL's Rookie of the Year.

The crowd of 103,438 remains the biggest audience the Vikings have played in front of and was the 1st Super Bowl crowd over 100,000, a mark that still stands 3rd in the history of the game, all 3 crowds coming at the Rose Bowl. An estimated TV audience of 44.4 million heard Curt Gowdy and Don Meredith relay the action on NBC A Disney production entertained at halftime with a program called It's a Small World, including a stadium-wide card stunt.

, J & C	-							
1976								
Head	l Co	ach	: Bud Grant					
			son (11-2-1)					
			Central Champions					
9/12			at New Orleans (58,156)	9				
			L.A. Rams (47,310) (OT)	10				
9/26				9				
10/4	W	17	Pittsburgh (47,809) Mon. night	6				
10/10	W	20	Chicago (47,948)	19				
10/17	W	24	N.Y. Giants (47,156)	7				
10/24		31	at Philadelphia (56,233)	12				
10/31	L	13	at Chicago (56,602)	14				
11/7	W	31	Detroit (46,735)	23				
11/14	W	27	Seattle (45,087)	21				
11/21	W	17	at Green Bay (Mil.) (53,104)	10				
11/29	L	16		20				
12/5	W	20	Green Bay (43,700)	9				
12/11	W	29	at Miami (46,543) Sat. day	7				
	3	305		176				
NFC	NFC Divisional Playoffs							
(Metr	opol	itan	Stadium, Bloomington, MN)					
12/18	W	35	Washington (47,221)	20				
NFC Championship Game								

(Metropolitan Stadium, Bloomington, MN)

12/26 W 24 L.A. Rams (47:191)

(Rose Bowl, Pasadena, CA)

1/9/77 L 14 Oakland (103,438)

Super Bowl XI

### AWARD WINNERS:

ALL-PRO: Chuck Foreman, Ron Yary

PRO BOWL: Chuck Foreman, Alan Page, Jeff Siemon, Fran Tarkenton, Ed White, Sammy White, Ron Yary

NFL ROOKIE OF THE YEAR: Sammy White

TEAM LEADERS:

RUSHING: Chuck Foreman- 278 attempts, 1,155 yards, 13 TDs

PASSING: Fran Tarkenton- 412 attempts, 255 completions, 2,961 yards, 17 TDs, 8 INTs

RECEIVING: Chuck Foreman- 55 receptions, 567 yards, 1 TD SCORING: Fred Cox- 32 PAT. 19 FG. 89 points

INTERCEPTIONS: Nat Wright- 7 INT, 47 yards, 0 TD

TACKLES: Jeff Siemon- 161 tackles

SACKS: Alan Page- 18.0

13

32

# YEAR-BY-YEAR CHAMPIONS

WESTE	WESTERN CONFERENCE: Minnesota, Baltimore, Chicago, Detroit, Green Bay, Los Angeles, San Francisco							
	VIKINGS	CONFERENCE CHAMP	NFL CHAMP	SUPER BOWL	NFL MVP	COACH OF THE YEAR		
1961	3-11 (7th Western)	Green Bay	Green Bay		Paul Hornung, Green Bay	Allie Sherman, NY Giants		
1962	2-11-1 (6th Western)	Green Bay	Green Bay		Jim Taylor, Green Bay	Allie Sherman, NY Giants		
1963	5-8-1 (T4th Western)	Chicago	Cleveland		Y.A. Tittle, NY Giants	George Halas, Chicago		
1964	8-5-1 (T2nd Western)	Baltimore Colts	Cleveland		Johnny Unitas, Baltimore	Don Shula, Baltimore		
1965	7-7 (T5th Western)	Green Bay	Green Bay		Jim Brown, Cleveland	George Halas, Chicago		
1966	4-9-1 (T6th Western)	Green Bay	Green Bay	Green Bay (I)	Bart Starr, Green Bay	Tom Landry, Dallas		

#### NATIONAL FOOTBALL LEAGUE - WESTERN CONFERENCE-CENTRAL DIVISION

	VIKINGS	DIVISION CHAMP	NFL CHAMP	SUPER BOWL	NFL MVP	COACH OF THE YEAR
1967	3-8-3 (4th Central)	Green Bay	Green Bay	Green Bay (II)	Johnny Unitas, Baltimore	Shula & George Allen, LA Rams
1968	8-6 (1st Central)	Minnesota	Baltimore	NY Jets (III)	Earl Morrall, Baltimore	Don Shula, Baltimore
1969	12-2 (1st Central)	Minnesota	Minnesota	Kansas City (IV)	Roman Gabriel, LA Rams	Bud Grant, Minnesota

# NATIONAL FOOTBALL LEAGUE - NATIONAL FOOTBALL CONFERENCE-CENTRAL DIVISION

CENTRAL DIVISION: Minnesota, Chicago, Green Bav. Detroit, Tampa Bav (1977-2001)

CENTRAL DIVISION: Minnesota, Unicago, Green Bay, Detroit, Tampa Bay (1977-2001)								
VIKINGS	DIVISION CHAMP	NFC CHAMP	SUPER BOWL	NFL MVP	COACH OF THE YEAR			
12-2 (1st Central)	Minnesota	Dallas	Baltimore (V)	John Brodie, San Francisco	Paul Brown, Cincinnati			
11-3 (1st Central)	Minnesota	Dallas	Dallas (VI)	Alan Page, Minnesota	George Allen, Washington			
7-7 (3rd Central)	Green Bay	Washington	Miami (VII)	Larry Brown, Washington	Don Shula, Miami			
12-2 (1st Central)	Minnesota	Minnesota	Miami (VIII)	O.J. Simpson, Buffalo	Chuck Knox, LA Rams			
10-4 (1st Central)	Minnesota	Minnesota	Pittsburgh (IX)	Ken Stabler, Oakland	Don Coryell, St. Louis			
12-2 (1st Central)	Minnesota	Dallas	Pittsburgh (X)	Fran Tarkenton, Minnesota	Ted Marchibroda, Baltimore			
11-2-1 (1st Central)	Minnesota	Minnesota	Oakland (XI)	Bert Jones, Baltimore	Forrest Gregg, Cleveland			
9-5 (1st Central)	Minnesota	Dallas	Dallas (XII)	Walter Payton, Chicago	Red Miller, Denver			
8-7-1 (1st Central)	Minnesota	Dallas	Pittsburgh (XIII)	Terry Bradshaw, Pittsburgh	Jack Patera, Seattle			
7-9 (3rd Central)	Tampa Bay	Los Angeles	Pittsburgh (XIV)	Earl Campbell, Houston	Jack Pardee, Washington			
9-7 (1st Central)	Vikings	Philadelphia	Oakland (XV)	Brian Sipe, Cleveland	Chuck Knox, Buffalo			
7-9 (4th Central)	Tampa Bay	San Francisco	San Francisco (XVI)	Ken Anderson, Cincinnati	Bill Walsh, San Francisco			
5-4 (2nd Central)	none (strike)	Washington	Washington (XVII)	Mark Moseley, Washington	Joe Gibbs,Washington			
8-8 (4th Central)	Detroit	Washington	Oakland (XVIII)	Joe Theismann, Washington	Joe Gibbs, Washington			
3-13 (5th Central)	Chicago	San Francisco	San Francisco (XIX)	Dan Marino, Miami	Chuck Knox, Seattle			
7-9 (3rd Central)	Chicago	Chicago	Chicago (XX)	Marcus Allen, LA Raiders	Mike Ditka, Chicago			
9-7 (2nd Central)	Chicago	NY Giants	NY Giants (XXI)	Lawrence Taylor, NY Giants	Bill Parcells, NY Giants			
8-7 (2nd Central)	Chicago	Washington	Washington (XXII)	John Elway, Denver	Jim Mora, New Orleans			
11-5 (2nd Central)	Chicago	San Francisco	San Francisco (XXIII)	Boomer Esiason, Cincinnati	Mike Ditka, Chicago			
10-6 (1st Central)	Minnesota	San Francisco	San Francisco (XXIV)	Joe Montana, San Francisco	Lindy Infante, Green Bay			
6-10 (5th Central)	Chicago	NY Giants	NY Giants (XXV)	Joe Montana, San Francisco	Jimmy Johnson, Dallas			
8-8 (3rd Central)	Detroit	Washington	Washington (XXVI)	Thurman Thomas, Buffalo	Wayne Fontes, Detroit			
11-5 (1st Central)	Minnesota	Dallas	Dallas (XXVII)	Steve Young, San Francisco	Bill Cowher, Pittsburgh			
9-7 (2nd Central)	Detroit	Washington	Washington (XXVIII)	Emmitt Smith, Dallas	Dan Reeves, NY Giants			
10-6 (1st Central)	Minnesota	San Francisco	San Francisco (XXIX)	Steve Young, San Francisco	Bill Parcells, New England			
8-8 (4th Central)	Green Bay	Dallas	Dallas (XXX)	Brett Favre, Green Bay	Ray Rhodes, Philadelphia			
9-7 (2nd Central)	Green Bay	Green Bay	Green Bay (XXXI)	Brett Favre, Green Bay	Dom Capers, Carolina			
9-7 (4th Central)	Green Bay	Green Bay	Denver (XXXII)	Brett Favre, Green Bay	Jim Fassel, NY Giants			
15-1 (1st Central)	Minnesota	Atlanta	Denver (XXXIII)	Terrell Davis, Denver	Dan Reeves, Atlanta			
10-6 (2nd Central)	Tampa Bay	St. Louis Rams	St. Louis Rams (XXXIV)	Kurt Warner, St. Louis	Dick Vermeil, St. Louis			
11-5 (1st Central)	Minnesota	NY Giants	Baltimore (XXXV)	Marshall Faulk, St. Louis	Jim Haslett, New Orleans			
5-11 (4th Central)	Chicago	St. Louis Rams	New England (XXXVI)	Kurt Warner, St. Louis	Dick Jauron, Chicago			
	VIKINGS 12-2 (1st Central) 13-3 (1st Central) 13-6 (1st Central) 12-2 (1st Central) 12-2 (1st Central) 13-4 (1st Central) 13-5 (1st Central) 13-5 (1st Central) 13-5 (1st Central) 13-7 (1st Central) 13-7 (1st Central) 13-9 (1st Central) 13-9 (1st Central) 13-9 (1st Central) 13-9 (1st Central) 13-13 (5th Central) 13-13 (5th Central) 13-15 (2nd Central) 13-16 (1st Central) 13-16 (1st Central) 13-16 (1st Central) 13-16 (1st Central) 13-17 (1st Central) 13-18 (1st Central) 13-19 (1st Central) 13-19 (1st Central) 14-19 (1st Central) 15-19 (1st Central)	VIKINGS         DIVISION CHAMP           12-2 (1st Central)         Minnesota           13-3 (1st Central)         Minnesota           17-7 (3rd Central)         Green Bay           12-2 (1st Central)         Minnesota           10-4 (1st Central)         Minnesota           11-21 (1st Central)         Minnesota           15-5 (1st Central)         Minnesota           8-7-7 (1st Central)         Minnesota           8-7-9 (3rd Central)         Vikings           7-9 (4th Central)         Tampa Bay           7-9 (4th Central)         Tampa Bay           8-8 (4th Central)         Detroit           3-13 (5th Central)         Chicago           9-7 (2nd Central)         Chicago           9-7 (2nd Central)         Chicago           11-5 (2nd Central)         Chicago           11-5 (1st Central)         Chicago           11-5 (1st Central)         Detroit           11-5 (1st Central)         Detroit           11-6 (1st Central)         Green Bay           9-7 (2nd Central)         Green Bay           9-7 (2nd Central)         Green Bay           9-7 (2nd Central)         Green Bay           9-7 (2nd Central)         Green Bay           9-7	VIKINGS         DIVISION CHAMP         NFC CHAMP           12-2 (1st Central)         Minnesota         Dallas           17-7 (3rd Central)         Green Bay         Washington           12-2 (1st Central)         Minnesota         Minnesota           10-4 (1st Central)         Minnesota         Dallas           11-2-1 (1st Central)         Minnesota         Dallas           11-2-1 (1st Central)         Minnesota         Dallas           9-5 (1st Central)         Minnesota         Dallas           8-7-1 (1st Central)         Minnesota         Dallas           8-7-9 (1st Central)         Minnesota         Dallas           9-7 (1st Central)         Tampa Bay         Los Angeles           9-7 (1st Central)         Tampa Bay         San Francisco           5-4 (2nd Central)         Tampa Bay         San Francisco           8-8 (4th Central)         Detroit         Washington           8-8 (4th Central)         Chicago         Chicago           9-7 (2nd Central)         Chicago         N Giants           8-7 (2nd Central)         Chicago         San Francisco           8-7 (2nd Central)         Chicago         San Francisco           8-7 (2nd Central)         Chicago         San Francisco     <	VIKINGS         DIVISION CHAMP         NFC CHAMP         SUPER BOWL           12-2 (1st Central)         Minnesota         Dallas         Baltimore (V)           11-3 (1st Central)         Minnesota         Dallas         Dallas (VII)           7-7 (3rd Central)         Green Bay         Washington         Miami (VII)           12-2 (1st Central)         Minnesota         Minnesota         Pittsburgh (X)           10-4 (1st Central)         Minnesota         Minnesota         Dallas         Pittsburgh (X)           11-21 (1st Central)         Minnesota         Dallas         Dallas (XII)         Dallas (XII)           9-5 (1st Central)         Minnesota         Dallas         Dallas (XII)         Dallas (XII)           8-7-1 (1st Central)         Minnesota         Dallas (XII)         Pittsburgh (XII)           9-7 (1st Central)         Minnesota         Dallas (XII)         Pittsburgh (XII)           9-7 (1st Central)         Tampa Bay         Los Angeles         Pittsburgh (XII)           9-7 (1st Central)         Tampa Bay         San Francisco         San Francisco (XIV)           5-4 (2nd Central)         Tome (1stike)         Washington         Washington (XII)           8-8 (4th Central)         Detroit         Washington         Washington (XIII)	VIKINGS         DIVISION CHAMP         NFC CHAMP         SUPER BOWL         NFL MVP           12-2 (1st Central)         Minnesota         Dallas         Baltimore (V)         John Brodie, San Francisco           17-3 (1st Central)         Minnesota         Dallas         Dallas (VI)         Alan Page, Minnesota           7-7 (3rd Central)         Green Bay         Washington         Miami (VII)         Larry Brown, Washington           10-4 (1st Central)         Minnesota         Minnesota         Minnesota         Pittsburgh (X)         Ken Stabler, Oakland           11-21 (1st Central)         Minnesota         Dallas         Pittsburgh (XI)         Ken Stabler, Oakland           9-5 (1st Central)         Minnesota         Dallas         Pittsburgh (XII)         Bert Jones, Baltimore           9-5 (1st Central)         Minnesota         Dallas         Pittsburgh (XII)         Parry Bradshaw, Pittsburgh           7-9 (3rd Central)         Minnesota         Dallas         Pittsburgh (XII)         Parry Stadshaw, Pittsburgh           7-9 (4st Central)         Vikings         Philadelphia         Oakland (XV)         Brain Sipe, Cleveland           8-8 (4th Central)         Detroit         Washington         Washington (XVII)         Mark Moseley, Washington           9-7 (2nd Central)         Chicago </td			

### NATIONAL FOOTBALL LEAGUE - NATIONAL FOOTBALL CONFERENCE- NORTH DIVISION

NORTH DIVISION: Minnesota, Chicago, Detroit, Green Bay

	VIKINGS	DIVISION CHAMP	NFC CHAMP	SUPER BOWL		
2002	6-10 (2nd North)	Green Bay	Tampa Bay	Tampa Bay (XXXVII)	Rich Gannon, Oakland	Andy Reid, Philadelphia
2003	9-7 (2nd North)	Green Bay	Carolina	New England (XXXVIII)	Manning, Ind./McNair, Tenn.	Bill Belichick, New England
2004	8-8 (2nd North)	Green Bay	Philadelphia	New England (XXXIX)	Peyton Manning, Indianapolis	Marty Schottenheimer, San Diego
2005	9-7 (2nd North)	Chicago	Seattle	Pittsburgh (XL)	Shaun Alexander, Seattle	Lovie Smith, Chicago
2006	6-10 (3rd North)	Chicago	Chicago	Indianapolis (XLI)	LaDainian Tomlinson, S.D.	Sean Payton, New Orleans
2007	8-8 (2nd North)	Green Bay	NY Giants	NY Giants (XLII)	Tom Brady, New England	Bill Belichick, New England
2008	10-6 (1st North)	Minnesota	Arizona	Pittsburgh (XLIII)	Peyton Manning, Indianapolis	Mike Smith, Atlanta
2009	12-4 (1st North)	Minnesota	New Orleans	New Orleans (XLIV)	Peyton Manning, Indianapolis	Marvin Lewis, Cincinnati
2010	6-10 (4th North)	Chicago	Green Bay	Green Bay (XLV)	Tom Brady, New England	Bill Belichick, New England
2011	3-13 (4th North)	Green Bay	NY Giants	NY Giants (XLVI)	Aaron Rodgers, Green Bay	Jim Harbaugh, San Francisco
2012	10-6 (2nd North)	Green Bay	San Francisco	Baltimore (XLVII)	Adrian Peterson, Minnesota	Bruce Arians, Indianapolis
2013	5-10-1 (4th North)	Green Bay	Seattle	Seattle (XLVIII)	Peyton Manning, Denver	Ron Rivera, Carolina
2014	7-9 (3rd North)	Green Bay	Seattle	New England (XLIX)	Aaron Rodgers, Green Bay	Bruce Arians, Arizona
2015	11-5 (1st North)	Minnesota	Carolina	Denver (50)	Cam Newton, Carolina	Ron Rivera, Carolina
2016	8-8 (3rd North)	Green Bay	Atlanta	New England (LI)	Matt Ryan, Atlanta	Jason Garrett, Dallas
2017	13-3 (1st North)	Minnesota	Philadelphia	Philadelphia (LII)	Tom Brady, New England	Sean McVay, LA Rams
2018	8-7-1 (2nd North)	Chicago	Los Angeles	New England (LIII)	Patrick Mahomes, Kansas City	Matt Nagy, Chicago
2019	10-6 (2nd NFC North)	Green Bay	San Francisco	Kansas City (LIV)	Lamar Jackson, Baltimore	John Harbaugh, Baltimore
2020	7-9 (3rd NFC North)	Green Bay	Tampa Bay	Tampa Bay (LV)	Aaron Rodgers, Green Bay	Kevin Stefanski, Cleveland
2021	8-9 (2nd NFC North)	Green Bay	Los Angeles	Los Angeles (LVI)	Aaron Rodgers, Green Bay	Mike Vrabel, Tennessee

# **ALL-TIME SUPER BOWL RESULTS**

	PER BUWL RESUL		
SUPER BOWL DATE	RESULT	SITE	MVP
		-	QB Bart Starr, Green Bay
			QB Bart Starr, Green Bay
	-		QB Joe Namath, NY Jets
	·		QB Len Dawson, Kansas City
			LB Chuck Howley, Dallas
			QB Roger Staubach, Dallas
	_	-	S Jake Scott, Miami
			RB Larry Csonka, Miami
	_		
	-		
			DT Randy White/DE Harvey Martin, Dallas
	-		QB Terry Bradshaw, Pittsburgh
			QB Terry Bradshaw, Pittsburgh
			QB Jim Plunkett, Oakland
			QB Joe Montana, San Francisco
	_		RB John Riggins, Washington
	_		RB Marcus Allen, LA Raiders
			QB Joe Montana, San Francisco
	-		DE Richard Dent, Chicago OB Phil Simms, NY Giants
			QB Doug Williams, Washington
	<b>J</b>	-	
			RB Ottis Anderson, NY Giants
			QB Mark Rypien, Washington
	_		QB Mark Rypieri, Washington
			RB Emmitt Smith, Dallas
	-		CB Larry Brown, Dallas
			KR/PR Desmond Howard, Green Bay
			RB Terrell Davis, Denver
	·	-	QB John Elway, Denver
			QB Kurt Warner, St. Louis
			LB Ray Lewis, Baltimore
			QB Tom Brady, New England
XXXVII 1/26/03	Tampa Bay 48, Oakland 21	San Diego	S Dexter Jackson, Tampa Bay
XXXVIII2/1/04	New England 32, Carolina 29	Houston	QB Tom Brady, New England
XXXIX2/6/05	New England 24, Philadelphia 21	Jacksonville	WR Deion Branch, New England
XL2/5/06	Pittsburgh 21, Seattle 10	Detroit	WR Hines Ward, Pittsburgh
XLI2/4/07	Indianapolis 29, Chicago 17	South Florida	QB Peyton Manning, Indianapolis
XLII2/3/08	NY Giants 17, New England 14	Glendale	QB Eli Manning, NY Giants
XLIII 2/1/09	Pittsburgh 27, Arizona 23	Tampa	WR Santonio Holmes, Pittsburgh
XLIV2/7/10	New Orleans 31, Indianapolis 17	South Florida	QB Drew Brees, New Orleans
XLV2/6/11	Green Bay 31, Pittsburgh 25	North Texas	QB Aaron Rodgers, Green Bay
XLVI 2/5/12	NY Giants 21, New England 17	Indianapolis	QB Eli Manning, NY Giants
XLVII 2/3/13	Baltimore 34, San Francisco 31	New Orleans	QB Joe Flacco, Baltimore
			LB Malcolm Smith, Seattle
XLIX 2/1/15	New England 28, Seattle 24	Glendale	QB Tom Brady, New England
			LB Von Miller, Denver
			QB Tom Brady, New England
			QB Nick Foles, Philadelphia
			WR Julian Edelman, New England
			QB Patrick Mahomes, Kansas City
			QB Tom Brady, Tampa Bay
LVI2/13/22	Los Angeles 23, Cincinnati 20	Los Angeles	WR Cooper Kupp, Los Angeles
	FUTURE SI	IPER BOWLS	

LVII..... 2/12/23.....State Farm Stadium, Glendale, AZ

# VIKINGS ALL-TIME RECORD

	Won	Lost	Tied	Pct.	Games		Won	Lost	Tied	Pct.	Games
Preseason (1961-2021)	160	104	3	604	267	NFC Regular and Post-Season	425	350	11	548	786
Regular Season (1961-2021)	503	421	11	544	935	AFC Regular and Post-Season	99	101	0	495	200
Postseason (1961-2021)	21	30	0	412	51	All Regular and Post-Season	524	451	11	536	986
All Games (1961-2021)	684	555	14	552	1,253*						
						*Vikings faced Dallas in Playoff Bo					
AFC Regular Season	99	97	0	502	196	after being eliminated from playor	ffs. The ga	me does r	ot count	in all-tir	ne

Playoff Bowl.

# **VIKINGS VS. NFC CENTRAL**

# **SERIES VS. NFC NORTH**

\*\*\*1970-2001 Tampa Bay was not in NFC Central in 1976 and moved to NFC South for the 2002 season

layoff Appearances (Since 1961)	Western Conf./Division Titles (Since 1961)
30- Minnesota Vikings	20- Minnesota Vikings
30- Green Bay Packers	20- Green Bay Packers
17- Chicago Bears	9-Chicago Bears
11-Detroit Lions	3- Detroit Lions
6- Tampa Bay Buccaneers	3- Tampa Bay Buccaneers

		N	FC North
Team	Total Games (incl. Playoffs)	All-Time Series	Titles
Chicago Bears.	122	63-57-2	4
Detroit Lions.	121	79-40-2	0
Green Bay Packers.	123	56-64-3	11
Minnesota Vikings.			4

postseason record and statistics from the game do not count. Total is 1,253 with

# **VIKINGS ALL-TIME RECORDS BY MONTH (REGULAR & POST SEASON)**

Total	August	September	October	November	December	lanuary	
Games	W-L-T	W-L-T	W-L-T	W-L-T	W-L-T	W-L-T	Totals
Arizona/St. Louis 29	0-0-0	0-1-0	7-6-0	6-2-0	3-3-0	1-0-0	17-12-0
Atlanta 32	0-0-0	9-0-0	2-3-0	4-3-0	4-5-0	1-1-0	20-12-0
Baltimore7	0-0-0	0-0-0	2-0-0	0-1-0	1-2-0	0-1-0	3-4-0
Buffalo14	1-0-0	1-4-0	2-2-0	0-0-0	4-0-0	0-0-0	8-6-0
Carolina16	0-0-0	3-2-0	4-2-0	3-0-0	0-2-0	0-0-0	10-6-0
Chicago122	0-0-0	14-15-0	17-18-0	13-9-0	16-13-2	3-2-0	63-57-2
Cincinnati 14	0-0-0	1-2-0	0-1-0	2-1-0	4-3-0	0-0-0	7-7-0
Cleveland17	0-0-0	3-1-0	2-2-0	4-1-0	2-1-0	1-0-0	12-5-0
Dallas33	0-0-0	1-4-0	4-6-0	6-2-0	1-5-0	3-1-0	15-18-0
Denver15	0-0-0	1-1-0	4-1-0	3-3-0	0-2-0	0-0-0	8-7-0
Detroit 121	0-0-0	18-7-0	17-10-0	25-9-2	17-13-0	2-1-0	79-40-2
Green Bay123	0-0-0	11-8-1	15-15-0	18-22-2	10-17-0	2-2-0	56-64-3
Houston5							
Indianapolis26							
Jacksonville7							
Kansas City13							
Las Vegas/Oakland16							
Los Angeles/St. Louis 47							
Los Angeles/San Diego 14							
Miami13							
New England13							
New Orleans36							
New York Giants 29							
New York Jets11							
Philadelphia29							
Pittsburgh19							
San Francisco49							
Seattle19							
Tampa Bay56							
Tennessee 14							
Washington 27							
Totals986	1-0-0	109-90-3	132-110-1	141-105-5	122-117-2	19-29-0	524-451-11

# **VIKINGS OVERTIME GAMES**

OVE	RTI	ИE	RE	CORD		9/6/92	W	23	at Green Bay	20	1/24/10	L	28	*at New Orleans	31
				23. Tied 4		10/20/94	W	13	Green Bay	10	11/7/10	W	27	Arizona	24
(H: 15						11/13/94	L	20	at New England	26	9/25/11	L	23	Detroit	26
9/19/	76	Т	10	L.A. Rams	10	11/27/94	L	17	Tampa Bay	20	9/9/12	W	26	Jacksonville	23
9/18/	77	L	10	Dallas	16	12/1/94	W	33	Chicago	27	11/24/13	Т	26	at Green Bay	26
10/16	/77	W	22	Chicago	16	9/17/95	L	17	Dallas	23	12/1/13	W	23	Chicago	20
9/11/	78	W	12	Denver	9	10/8/95	W	23	Houston Oilers	17	10/26/14	W	19	at Tampa Bay	13
11/26	/78	Т	10	at Green Bay	10	10/15/95	L	17	at Tampa Bay	20	12/7/14	W	30	N.Y. Jets	24
9/23/	79	W	27	Green Bay	21	11/12/95	W	30	at Arizona	24	11/8/15	W	21	St. Louis	18
12/2/	79	L	21	at L.A. Rams	27	11/17/96	W	16	at Oakland	13	11/6/16	L	16	Detroit	22
9/18/	83	W	19	at Tampa Bay	16	1/17/99	L	27	*Atlanta	30	9/16/18	Τ	29	at Green Bay	29
10/23	/83	W	20	at Green Bay	17	11/14/99	W	27	at Chicago	24	1/5/20	W	26	^at New Orleans	20
10/12	/86	W	27	at San Francisco	24	11/6/00	L	20	at Green Bay	26	12/6/20	W	27	Jacksonville	24
11/2/	86	L	38	at Washington	44	9/15/02	L	39	Buffalo	45	9/12/21	L	24	at Cincinnati	27
11/26	/87	W	44	at Dallas	38	12/1/02	L	24	Atlanta	30	10/17/21	W		at Carolina	28
12/26	/87	L	24	Washington	27	10/10/04	W	34	at Houston	28	11/7/21	L	31	at Baltimore	34
11/5/	89	W	23	L.A. Rams	21	9/17/06	W	16	Carolina	13	^NFC Wild	Card	d Ga	me	
12/17	/89	L	17	at Cleveland	23	9/16/07	L	17	at Detroit	20	*NFC Char	npio	nshi	ip Game	
9/30,	/90	L	20	Tampa Bay	23	12/30/07	L	19	at Denver	22					
10/20	)/91	L	23	at New England	26	12/28/09	L	30	at Chicago	36					

# VIKINGS PRIME TIME/THANKSGIVING RECORD (\*- SEASON OPENER)

#### MONDAY NIGHT DECODE

			T RECORD	
Won 31,			5	
(H: 19-9, A				_
10/26/70	W	13	LA Rams	3
9/20/71	W	16 10	at Detroit *	13 3
10/25/71 9/18/72	L	21	Baltimore Washington *	24
10/23/72	L	10	Washington * at Chicago	13
11/19/73	Ĺ	14	at Atlanta	20
11/11/74	W	28	at St. Louis	24
10/27/75	W	13	at Chicago	9
10/4/76	W	17	Pittsburgh	6
11/29/76	L	16	at San Francisco	20
10/24/77	L	3	at LA Rams	35
9/11/78	W	12	Denver (OT)	9
9/25/78	W	24	at Chicago	20
10/15/79	L	7	at NY Jets	14
9/14/81	L	10	Oakland	36
11/2/81	L	17	at Denver	19
11/23/81	L	30	at Atlanta	31
1/3/83	W	31	Dallas	27
12/5/83	L W	2 34	at Detroit	13
10/26/87	W	28	Denver Chicago	27 27
12/19/88 10/30/89	L	14	at NY Giants	24
12/25/89	W	29	Cincinnati	21
10/15/90	L	24	at Philadelphia	32
11/11/91	Ĺ	17	Chicago	34
11/2/92	w	38	at Chicago	10
10/25/93	W	19	at Chicago	12
10/10/94	W	27	at NY Giants	10
12/26/94	W	21	San Francisco	14
10/30/95	L	6	Chicago	14
12/18/95	L	30	at San Francisco	37
10/28/96	L	13	Chicago	15
12/1/97	L	11	Green Bay	27
10/5/98	W	37	at Green Bay	24
11/8/99	W	27	Dallas	17
12/6/99	L W	27 24	Tampa Bay	24 20
12/20/99 10/9/00	W	30	Green Bay Tampa Bay	23
11/6/00	L	20	at Green Bay (OT)	26
11/19/01	W	28	NY Giants	16
1/7/02	L	3	at Baltimore	19
9/20/04	L	16	at Philadelphia	27
11/8/04	L	28	at Indianapolis	31
11/21/05	W	20	at Green Bay	17
9/11/06	W	16	at Washington *	13
10/30/06	L	7	New England	31
12/17/07	W	20	Chicago	13
9/8/08	L	19	at Green Bay *	24
10/6/08	W	30	at New Orleans	27
10/5/09	W	30	Green Bay	23
12/28/09	L	30	at Chicago (OT)	36
10/11/10	L	20	at NY Jets	29
12/13/10	L	3 14	NY Giants+	21 40
12/20/10 11/14/11	L L	7	Chicago# at Green Bay	45
10/21/13	Ĺ	7	at NY Giants	23
9/14/15	Ĺ	3	at San Francisco *	20
10/3/16	w	24	NY Giants	10
10/31/16	Ĺ	10	at Chicago	20
9/11/17	W	29	New Orleans *	19
10/9/17	W	20	at Chicago	17
12/10/18	L	7	at Seattle	21
12/2/19	L	30	at Seattle	37
12/23/19	L	10	Green Bay	23
11/16/20	W	19	at Chicago	13
12 / 20 / 21	W	17	at Chicago	9
+ Game pla	ayed	at F	ord Field in Detroit	
weather-re	elate	12/1 d M	Ford Field in Detroit 2/10, moved due to etrodome collapse)	

# Game played at TCF Bank Stadium, U of M

# TUESDAY NIGHT RECORD

# Won 1, Lost 0 (H: 0-0, A: 1-0)

12/28/10 W 24 at Philadelphia<sup>^</sup> ^Originally scheduled for Sunday night, 12/26/10 but delayed by weather.

#### THURSDAY NIGHT RECORD

۷	۷	10	1	7,	Lo	st	11

(H: 6-5, A:	1-6)			
10/26/78	W	21	at Dallas	10
9/16/82	L	22	at Buffalo	2
9/8/83	L	17	San Francisco	48
11/29/84	L	17	Washington	3
9/19/85	L	24	Chicago	33
10/15/92	W	31	Detroit	14
10/20/94	W	13	Green Bay (OT)	10
12/1/94	W	33	Chicago (OT)	27
11/30/00	W	24	Detroit	17
12/21/06	L	7	at Green Bay	9
9/9/10	L	9	at New Orleans *	14
10/25/12	L	17	Tampa Bay	36
11/7/13	W	34	Washington	27
10/2/14	L	10	at Green Bay	42
12/10/15	L	20	at Arizona	23
12/1/16	L	15	Dallas	17
9/27/18	L	31	at LA Rams	38
10/24/19	W	19	Washington	9
12/9/21	W	36	Pittsburgh	28

### FRIDAY DAY/NIGHT RECORD

Won 1, Lost 3 (H: 0-1, A: 1-2) 2/22/67 L 3 at L.A. Rams (night) 39 3 wWashington (day) 9 4 washington (day) 3 3 at L.A. Rams (night) 39 12/24/04 L 31 Green Bay (day) 34 12/25/20 L 33 at New Orleans (day) 52

#### SATURDAY DAY/NIGHT RECORD

## Won 18, Lost 10

(H: 9-3, A:	9-7)			
10/9/65	W	40	NY Giants (night)	14
9/14/68	W	47	Atlanta * (night)	7
12/5/70	W	16	Chicago (day)	13
12/11/71	W	29	Detroit (day)	10
12/16/72	L	17	at San Francisco (day)	20
12/8/73	W	31	at Green Bay (day)	7
12/7/74	W	23	Atlanta (day)	10
12/14/74	W	35	at Kansas City (day)	15
12/20/75	W	35	at Buffalo (day)	13
12/11/76	W	29	at Miami (day)	7
9/24/77	W	9	at Tampa Bay (night)	
12/17/77	W	30	at Detroit (night)	21
12/9/78	L	14	at Detroit (day)	45
9/5/81	L	13	at Tampa Bay * (night)	
12/12/81	L	7	at Detroit (day)	45
12/17/83	W	20	Cincinnati (day)	14
12/8/84	L	7	at San Francisco (day)	51
12/26/87	L	38	Washington (day)	44
12/22/90	L	24	LA Raiders (day)	28
12/21/91	L	7	Green Bay (day)	27
12/17/94	L	19	at Detroit (day)	41
12/9/95	W	27	Cleveland (day)	11
12/26/98	W	26	at Tennessee (day)	16
12/21/02	W	20	Miami (day)	17
12/20/03	W	45	Kansas City (day)	20
12/24/11	W	33	at Washington (day)	26
12/24/16	L	25	at Green Bay (day)	38
12/23/17	W	16	at Green Bay (night)	0

### SUNDAY NIGHT RECORD

# Won 20, Lost 21

(H: 12-9, A	: 8-1	2)		
12/6/87	L	24	Chicago	30
11/13/88	W	43	at Dallas	3
12/3/89	W	27	Chicago	16
11/4/90	W	27	Denver	22
12/2/90	W	23	Green Bay	7
9/29/91	L	6	Denver	13
12/8/91	W	26	at Tampa Bay	24
10/31/93	L	27	Detroit	30
11/21/93	L	10	at Tampa Bay	23
12/26/93	W	30	Kansas City	10
9/17/95	L	17	Dallas (OT)	23
11/17/96	W	16	at Oakland (OT)	13
12/8/96	W	24	at Detroit	22
9/28/97	W	28	Philadelphia	19
12/6/98	W	48	Chicago	22
12/20/98	W	50	Jacksonville	10
12/12/99	L	28	at Kansas City	31
10/15/00	W	28	at Chicago	16
11/25/01	L	6	Chicago	13
9/29/02	L	23	at Seattle	48
12/8/02	L	22	at Green Bay	26
9/14/03	W	24	Chicago	14
11/2/03	L	27	Green Bay	30
10/17/04	W	38	at New Orleans	31
12/25/05	L	23	at Baltimore	30
12/23/07	L	21	Washington	32
11/30/08	W	34	Chicago	14
12/6/09	L	17	at Arizona	30
12/20/09	L	7	at Carolina	26
10/24/10	L	24	at Green Bay	28
10/16/11	L	10	at Chicago	39
10/27/13	L	31	Green Bay	44
12/27/15	W	49	NY Giants	17
1/3/16	W	20		13
9/18/16	W	17		14
10/28/18	L	20		30
11/18/18	L	20	at Chicago	25
11/25/18	W	24		17
11/10/19 10/11/20	W	28 26	at Dallas	24 27
	L		at Seattle Dallas	20
10/31/21 1/2/22	Ĺ	16 10		20 37
1////	-	ıIJ	ar creen Bav	3/

### THANKSGIVING DAY RECORD

# Won 6, Lost 2

(H: 0-0, A:	6-2)			
11/27/69	W	27	at Detroit	0
11/26/87	W	44	at Dallas (OT)	38
11/24/88	W	23	at Detroit	0
11/23/95	L	38	at Detroit	44
11/26/98	W	46	at Dallas	36
11/23/00	W	27	at Dallas	15
11/24/16	L	13	at Detroit	16
11/23/17	W	30	at Detroit	23



The Vikings played the only Tuesday game in franchise history at Philadelphia in 2010 after the game was postponed from Sunday due to weather.

VIKINGS MONDAY NIGHT BESTS	PASSING YARDS	LONG KICKOFF RETURNS
	442Randall Cunningham at G.B., 10/5/98	99t Eddie Paytonvs. Oak., 9/14/8
RUSHING ATTEMPTS	343Daunte Culpepper at Phi., 9/20/04 330Tommy Kramer at Atl., 11/23/81	71 Qadry Ismailat S.F., 12/18/9! 69 Cordarrelle Patterson at NYG, 10/21/1:
31 Chester Taylor at Was., 9/11/06	330 Tottilly Klattlet at Att., 11/23/81	65 Colualiene Patterson at NYG, 10/21/1:
29Ted Brown vs. Dal., 1/3/83 27Chuck Foremanvs. Pit., 10/4/76	PASSING TDs	LONG PUNT RETURNS
27VS. PIL., 10/4/76	4Tommy Kramer at Atl., 11/23/81	91t Nate Burleson at Ind., 11/8/04
RUSHING YARDS	4Randall Cunningham . at G.B., 10/5/98	86t Marcus Sherels at NYG, 10/21/13
148Chuck Foremanvs. Pit., 10/4/76	4Daunte Culpeppervs. NYG, 11/19/01	
127 Dalvin Cookvs. N.O., 9/11/17		SACKS
122Robert Smithat G.B., 11/6/00	PASSER RATING	4.5Jared Allenvs. G.B., 10/5/09
122Mewelde Moore at G.B., 11/21/05	145.9 Randall Cunningham at G.B., 10/5/98 134.3Brett Favrevs. G.B., 10/9/09	4.0Chris Dolemanvs. Cin., 12/25/89
RUSHING TOS		INTERCEPTIONS
3D.J. Doziervs. Den., 10/26/87	RECEPTIONS	2Robert Griffithat G.B., 10/5/98
2 Chuck Foremanvs. Pit., 10/4/76	12 Cris Carterat S.F., 12/18/95	2Jack Del Rio at Chi., 11/2/92
2Adrian Petersonat Chi., 12/28/09	11 Jake Reedvs. Chi., 10/28/96	2Nate Allenvs. Pit., 10/4/76
2Adrian Petersonvs. Chi., 12/17/07	10 Randy Mossvs. NYG, 11/19/01	2Ed Sharockman vs. Bal., 10/25/7
	10 Cris Cartervs. NYG, 11/19/01	
LONG RUNS	DESCRIVING VADDS	LONG INTERCEPTION RETURNS
72 Darrin Nelsonvs. Den., 10/26/87	RECEIVING YARDS	94tWalker Lee Ashley vs. Chi., 12/19/88
58Jerick McKinnon@ Chi., 10/9/17	190 Randy Moss at G.B., 10/5/98	84tJack Del Rio at Chi., 11/2/92
34 Adrian Peterson @ G.B., 9/8/08	171 Randy Mossvs. NYG, 11/19/01	TACKLES
33 Dalvin Cookvs. N.O., 9/11/17	157Adam Thielenvs. N.O., 9/11/17	16Antoine Winfield at Ind., 11/8/04
DACCING ATTEMPTS	RECEIVING TDs	15Jack Del Rioat NYG, 10/10/94
PASSING ATTEMPTS	3 Randy Mossvs. NYG, 11/19/01	13 Jack Dei Klu at NYU, 10/10/34
53 Josh Freeman	J Nating 141033	
48 Tommy Kramerat NYJ, 10/15/79	LONGEST FGs	
47Tommy Kramer at Atl., 11/23/81	53 Ryan Longwellat N.O., 10/6/08	
47Daunte Culpepperat Phi., 9/20/04	52 Fred Coxat Chi., 10/27/75	
PASSING COMPLETIONS	321 ica cox	
37Daunte Culpepperat Phi., 9/20/04	FGs MADE	
28Tommy Kramerat NYJ, 10/15/79	5 Rich Karlisvs. Cinn., 12/25/89	
20 (10, 13, 73	4 Rick Danmeiervs. Denver, 9/11/78	
VIKINGS THANKSGIVING BESTS	149 Jake Reed@ Det., 11/23/95	LONG KICKOFF RETURNS
	144 Randy Moss@ Dal., 11/23/00 135 Cris Carter@ Dal., 11/26/98	44 David Palmer@ Dal., 11/26/98
RUSHING ATTEMPTS	135 Cris Carter	43 Qadry Ismail@ Det., 11/23/95
21Robert Smith @ Dal., 11/23/00	RECEIVING TDs	LONG PUNT RETURNS
20Latavius Murray @ Det., 11/23/17	3 Randy Moss@ Dal., 11/26/98	74t David Palmer@ Det., 11/23/95
19 Alfred Anderson @ Det., 11/24/88	2 Kyle Rudolph	38 Leo Lewis @ Dal., 11/26/8
RUSHING YARDS	2 Randy Moss@ Dal., 11/23/00	50 200 ECWIS C Dail, 11/20/0.
148Robert Smith @ Dal., 11/23/00	2 Cris Carter@ Det., 11/23/95	SACKS
118Darrin Nelson@ Det., 11/24/88	2 Anthony Carter @ Dal., 11/26/87	3.5Carl Eller@ Det., 11/27/69
110Daniii Neison	, , , , , , , , , , , , , , , , , , , ,	3.0Chris Doleman@ Dal., 11/26/87
RUSHING TDs	PASSING YARDS	
2 Leroy Hoard@ Dal., 11/26/98	384 Warren Moon@ Det., 11/23/95	INTERCEPTIONS
2 Alfred Anderson @ Det., 11/24/88	359Randall Cunningham@ Dal., 11/26/98	18 times, last by
2 Darrin Nelson @ Dal., 11/26/87	224Sam Bradford@ Det., 11/24/16	Xavier Rhodes@ Det., 11/23/17
	PASSING TDs	LONG INTERCEPTION RETURNS
LONG RUNS	4Randall Cunningham@ Dal., 11/26/98	30lim Marshall@ Det., 11/27/69
52t Darrin Nelson	4Warren Moon @ Det., 11/25/98	25Robert Griffith @ Dal., 11/23/00
50tLeroy Hoard@ Dal., 11/26/98	J Wallell Moull @ Det., 11/23/95	23 Robert Giffitif @ Dal., 11/23/00
39 Robert Smith@ Dal., 11/23/00	LONGEST FGs	TACKLES
PASSING ATTEMPTS	49 Gary Anderson@ Dal., 11/23/00	14Joey Browner@ Dal., 11/26/8:
	49 Fuad Reveiz@ Det., 11/23/95	14Ed McDaniel@ Dal., 11/26/98
47 Warren Moon@ Det., 11/23/95 37 Sam Bradford@ Det., 11/24/16	666 167612	14Ed McDaniel @ Dal., 11/23/00
35Randall Cunningham @ Dal., 11/24/16	FGs MADE	
المانا المانا المانا المانا المانا المانا المانا المانا المانا المانا المانا المانا المانا المانا المانا المانا	3 Chuck Nelson @ Det., 11/24/88	
PASSING COMPLETIONS	2 2 2 1 1 1 7 2 1 7 3 3	
31 Sam Bradford@ Det., 11/24/16		
30Warren Moon @ Det., 11/23/95		
21Case Keenum @ Det., 11/23/17	0.777	
PASSER RATING		
128.0Daunte Culpepper @ Dal., 11/23/00		
128.0Daunte Culpepper @ Dal., 11/23/00 121.8Case Keenum @ Det., 11/23/17		
128.0Daunte Culpepper @ Dal., 11/23/00 121.8Case Keenum @ Det., 11/23/17		
128.0Daunte Culpepper @ Dal., 11/23/00 121.8Case Keenum @ Det., 11/23/17 111.5Randall Cunningham.@ Dal., 11/26/98		
128.0Daunte Culpepper @ Dal., 11/23/00 121.8Case Keenum @ Det., 11/23/17 111.5Randall Cunningham.@ Dal., 11/26/98 PASSING YARDS		
128.0. Daunte Culpepper		
128.0. Daunte Culpepper @ Dal., 11/23/00 121.8. Case Keenum @ Det., 11/23/17 111.5Randall Cunningham.@ Dal., 11/26/98 PASSING YARDS 384Warren Moon @ Det., 11/23/95 359Randall Cunningham @ Dal., 11/26/98		
PASSER RATING 128.0. Daunte Culpepper @ Dal., 11/23/00 121.8. Case Keenum		
128.0. Daunte Culpepper @ Dal., 11/23/00 121.8. Case Keenum @ Det., 11/23/71 11.5. Randall Cunningham. @ Dal., 11/26/98  PASSING YARDS 384 Warren Moon @ Det., 11/23/95 359 Randall Cunningham @ Dal., 11/26/98 282 Case Keenum @ Det., 11/23/17		
128.0.Daunte Culpepper		
128.0.Daunte Culpepper @ Dal., 11/23/00 121.8.Case Keenum @ Det., 11/23/70 121.8.Case Keenum @ Det., 11/23/98 PASSING YARDS 384Warren Moon @ Det., 11/23/95 359Randall Cunningham @ Dal., 11/26/98 282Case Keenum @ Det., 11/23/17 PASSING TDs 4Randall Cunningham @ Dal., 11/26/98		
128.0.Daunte Culpepper @ Dal., 11/23/00 121.8. Case Keenum		



RB Leroy Hoard had a 50-yard TD, the 2nd-longest in team history on Thanksgiving, and scored 2 TDs, the most in team history on Thanksgiving, at Dallas in 1998.

RECEPTIONS

RECEIVING VARDS

9...... Kyle Rudolph.....@ Det., 11/24/16 9...... Amp Lee.....@ Det., 11/23/95 8......Adam Thielen ...... @ Det., 11/23/17 8....... Adam Thielen ...... @ Det., 11/24/16 8 ...... Anthony Carter ..... @ Dal., 11/26/87

184 .... Anthony Carter ...... @ Dal., 11/26/87

163 .... Randy Moss ......@ Dal., 11/26/98

# SERIES STANDINGS

#### ARIZONA

Won Hom					
1963	(H)	St.	Loui	s 56	-14
40.07	(1.1)	C+	1	- 24	24

Minnesota 27-10 1969 St. Louis 19-17 Minnesota 28-24 1972 (A) 1974 1974 Minnesota 30-14 1977 St. Louis 27-7 St. Louis 37-7 1979 (A) St. Louis 30-17 1981 1983

(A) (H) St. Louis 41-31 Minnesota 34-7 Minnesota 28-0 1994 (A) Arizona 17-7 Minnesota 30-24 (OT) (A) (H) 1995 Minnesota 41-17 1996 1997

Minnesota 20-19 1998 (H) (H) Minnesota 41-21 \* Minnesota 31-14 2000 (A) (H) 2003 Arizona 18-17 Minnesota 31-26 2006 2008 Minnesota 35-14 (A) 2009 Arizona 30-17 Minnesota 27-24 (OT) 2010 2011 Minnesota 34-10

Minnesota 21-14 (H) 2012 (E) (H) (H) 2015 Arizona 23-20 Minnesota 30-24 2016 2018 Minnesota 27-17 11 (A) Arizona 34-33 \*NFC Divisional Playoff Game

#### ΔΤΙ ΔΝΤΔ

## Won 20, Lost 12, Tied 0 Home 12-5, Away 8-7 1966 (H) Atlanta 20-13

(A) Atlanta 21-20 1967 1968 (H) Minnesota 47-7 Atlanta 10-3 1969 Minnesota 37-7 1970 (A) (H) Minnesota 24-7 1971 (A) (H) Atlanta 20-14 Minnesota 23-10 1974 Minnesota 38-0 1975 1977 (Δ) Minnesota 14-7 (H) (H) Minnesota 24-23 1980 Atlanta 31-30 1987 Minnesota 30-24 Minnesota 27-20 1984 (A) (H) Atlanta 14-13 Minnesota 24-13 1985 1987 1989 (H) Minnesota 43-17 Minnesota 20-19 Minnesota 23-17 1991 (A) 1996 1998 (H) (A) Atlanta 30-27 (OT) 1999 Minnesota 17-14 (H) (A) Atlanta 30-24 (OT) 2002 2003 Minnesota 39-26 (A) (H) Atlanta 30-10 2005 2007 Minnesota 24-3 2008 (H) Atlanta 24-17 Atlanta 24-14 2011 2014 Minnesota 41-28 Minnesota 20-10 2015 2017 Minnesota 14-9 2019 Minnesota 28-12

(H) Atlanta 40-23 ^Super Bowl Tournament \*\*\*NFC Championship Game

## **BALTIMORE**

2020

# Won 3, Lost 4, Tied 0

Home 2-0, Away 1-4 1998 (A) Minnesota 38-28 (A) Baltimore 19-3 (A) Baltimore 30-23 2001 2005 (H) (A) 2009 Minnesota 33-31 2013 Baltimore 29-26 Minnesota 24-16 (A) Baltimore 34-31 OT 2021

# **BUFFALO**

# Won 8, Lost 6, Tied 0

Home 4-2, Away 4-4 1971 (H) Minnesota 19-0 Minnesota 35-13 1975 1979 Minnesota 10-3 Buffalo 23-22 1987 (A) (A) (A) Minnesota 27-20 1988 Buffalo 13-10 Minnesota 21-17 1994 1997 Minnesota 34-13 2000 Minnesota 31-27 Buffalo 45-39 (OT) (H) 2002 (A) (H) 2006 Buffalo 17-12 2010 Minnesota 38-14 Buffalo 17-16

2018 (H) Buffalo 27-6

#### CAROLINA

Won 9, Lost 6, Tied 0

Home 7-3, Away 2-3 1996 (H) Minnesota 14-12 1997 (H) Minnesota 21-14 2000 Minnesota 31-17 Carolina 24-13 2001 2002 Carolina 21-14 2005 Carolina 38-13 2005 Minnesota 16-13 (OT) (H) (A) (A) Minnesota 20-10 2008 2009 Carolina 26-7 2011 Minnesota 24-21

2013 Carolina 35-10 Minnesota 31-13 2014 (A) (A) 2016 Minnesota 22-10 2017 Carolina 31-24 2020 Minnesota 28-27 Minnesota 34-28 (OT)

#### CHICAGO

# Won 62, Lost 57, Tied 2 e 37-24, Away 25-33-2

(0-1 In Champaign, IL) 1961 (H) Minnesota 37-13 Chicago 52-35 1962 Chicago 13-0 Chicago 31-30 1963 Chicago 28-7 Tie, 17-17 1964 Chicago 34-28 Minnesota 41-14 1965 Chicago 45-37

Minnesota 24-17 Chicago 13-10 1966 (A) (H) Chicago 41-28 Chicago 17-7 1967 Tie, 10-10 (A) (H) 1968 Chicago 27-17

Chicago 26-17 1969 Minnesota 31-0 Minnesota 31-14 1970 Minnesota 24-0 Minnesota 16-13 Chicago 20-17 1971 Minnesota 27-10

(A) (A) 1972 Chicago 13-10 Minnesota 23-10 Minnesota 22-13 Minnesota 31-13 1973 (A) 1974 Minnesota 11-7 Minnesota 17-0

Minnesota 28-3 1975 Minnesota 13-9 1976 Minnesota 20-19 Chicago 14-13 Minnesota 22-16 (OT) 1977 (A) (A) Chicago 10-7 Minnesota 24-20 1978

Minnesota 17-14 1979 Chicago 26-7 Minnesota 30-27 1980 Minnesota 34-14 Minnesota 13-7

1981 Minnesota 24-21 Chicago 10-9 Minnesota 35-7 1982 1983 Minnesota 23-14

Chicago 19-13 1984 Chicago 16-7 Chicago 34-3 1985 Chicago 33-24 (A) Chicago 27-9

1986 Chicago 23-0 Minnesota 23-7 1987 Chicago 27-7 (A) Chicago 30-24 1988 Minnesota 31-7 Minnesota 28-27 1989

Chicago 38-7 Minnesota 27-16 Chicago 19-16 1990 Minnesota 41-13 1991 Chicago 10-6 Chicago 34-17 1992

Minnesota 21-20 Minnesota 38-10 1993 Minnesota 10-7 Minnesota 19-12 Minnesota 42-14 1994 Minnesota 33-27(OT) Chicago 35-18

1995 Chicago 31-14 Chicago 14-6 Minnesota 20-14 1996 Chicago 15-13 Minnesota 27-24 1997 Minnesota 29-22

Minnesota 48-22 1999 Chicago 24-22 Minnesota 27-24 (OT) 2000 Minnesota 30-27 Minnesota 28-16 Chicago 17-10 2001 (Δ)

Minnesota 31-28

1998

Chicago 13-6 2002 @(A) Chicago 27-23 (H) Minnesota 25-7 2003 ĺΗÌ Minnesota 24-13 Chicago 13-10 2004 ĺΗÌ Minnesota 27-23 Chicago 24-14

2005 (A) Chicago 28-3 Minnesota 34-10 2006 (H) Chicago 19-16 Chicago 23-13 2007 ÌΔĺ Minnesota 34-31

Minnesota 20-13 2008 ÌΔ Chicago 48-41 Minnesota 34-14 Minnesota 36-10 2009 Chicago 36-30 (OT) Chicago 27-13 2010

Chicago 40-14 Chicago 39-10 #(H) 2011 (A) Chicago 17-13 2012 (A) Chicago 28-10 Minnesota 21-14 2013 ÌΔĺ Chicago 31-30

Minnesota 23-20 (OT) 2014 (A) Chicago 21-13 #(H) Minnesota 13-9 (A) Minnesota 23-20 #(H) Minnesota 38-17 (A) Chicago 20-10

Minnesota 38-10 2017 Minnesota 20-17 (A) Minnesota 23-10 2018 (Δ) Chicago 25-20 Chicago 24-10 2019 (A) Chicago 16-6 Chicago 21-19 2020 (A) Minnesota 19-13

Chicago 33-27 Minnesota 17-9 (A) (H) Minnesota 31-17 \*NFC Wild Card Game @ Champaign, IL-Memorial Stadium # TCF Bank Stadium- II of M

#### CINCINNATI

# Won 7. Lost 7. Tied 0

Home 6-0, Away 1-7 1973 (A) Cincinnati 27-0 Minnesota 42-10 Cincinnati 14-0 1980 1983 Minnesota 20-14 1986 Cincinnati 24-20 Minnesota 29-21 Minnesota 42-7 1989 1992 1995 Cincinnati 27-24 1998 Minnesota 24-3 Cincinnati 37-8 2005 2009 Minnesota 30-10 2013 Cincinnati 42-14 (H) (A) 2017 Minnesota 34-7

## **CLEVELAND**

Won 12, Lost 5, Tied 0 Home 7-3, Away 5-2, Neutral 1-0 1965 (A) Minnesota 27-17

Cincinnati 27-24 (OT)

Cleveland 14-10 1969 Minnesota 51-3 Minnesota 27-7 + 1969 1973 (H) Minnesota 26-3 Minnesota 42-10 1975 1980 Minnesota 28-23 Minnesota 27-21 1983 Cleveland 23-20 1986 Cleveland 23-17 (OT) Minnesota 17-13 1989 (A) 1992 Minnesota 27-11 2005 (H) Minnesota 24-12

2017 #(N) Minnesota 33-16 2021 (H) Cleveland 14-7 + NFL Championship Game # Played in London at Twickenham Stadium. Minnesota designated as road team.

Minnesota 34-20

Cleveland 31-27

#### DALLAS

2009 (A)

2013 (H)

Won 15, Lost 17, Tied 0

Home 7-11, Away 8-6 1961 (A) Dallas 21-7 (H) Dallas 28-0

Dallas 20-17 1968 Minnesota 54-13 1970 Dallas 20-12 \* 1971 Minnesota 27-10 \*\*\* 1974 Minnesota 23-21 Dallas 17-14 \*\* 1975 1977 Dallas 16-10 (OT) 1977 Dallas 23-6 \* 1978 Minnesota 21-10 1979 Dallas 36-20 Minnesota 31-27 1982 1983 Dallas 37-24 Minnesota 44-38 (OT) 1987 1988 Minnesota 43-3 Dallas 37-20 Dallas 23-17 (OT) 1993 1995 (A) (A) (H) Dallas 40-15 1996 Minnesota 46-36 Minnesota 27-17 (H) (A) Minnesota 27-10 วกกก Minnesota 27-15 (HAH) 2004 Minnesota 35-17 2007 Dallas 24-14 2009 Minnesota 34-3 \*\* Minnesota 24-21 Dallas 27-23 2010 2013 (H) (A) 2016 Dallas 17-15 2019 Minnesota 28-24 (H) Dallas, 31-28 (H) Dallas, 20-16 2020 Dallas, 31-28 2021 \*NFC Wild Card Game \*\*NFC Divisional Playoff Game \*\*\*NFC Championship Game

Dallas 28-17

#### DENVER

1066

# Won 8, Lost 7, Tied 0

Home 5-3, Away 3-4 1972 Minnesota 23-20 Minnesota 12-9 (OT) 1981 Denver 19-17 1984 Denver 42-21 1987 Minnesota 34-27 1990 Minnesota 27-22 1991 Denver 13-6 1992 Minnesota 26-23 Denver 21-17 1996 1999 Minnesota 23-20 Minnesota 28-20 2003 (A) Denver 22-19 (OT) (H) Denver 35-32 (A) Denver 23-20 (H) Minnesota 27-23 2007 Denver 22-19 (OT) 2011 2015 2019

#### DETROIT

Won 79, Lost 40, Tied 2 Home 43-16-1, Away 36-24-1 1961 (H) Detroit 37-10 (A) Detroit 13-7 Detroit 17-6 1962

Detroit 37-23 Detroit 28-10 1963 Minnesota 34-31 1964 Detroit 24-20

Tie, 23-23 Detroit 31-29 1965 Minnesota 29-7 1966

Detroit 32-31 Minnesota 28-16 1967 Tie, 10-10 Detroit 14-3

1968 Minnesota 24-10 Minnesota 13-6 Minnesota 24-10 1969 Minnesota 27-0 1970 Minnesota 30-17 Minnesota 24-20

1971 Minnesota 16-13 Minnesota 29-10 1972 Minnesota 34-10 Minnesota 16-14 1973 Minnesota 23-9 Minnesota 28-7 Minnesota 7-6 1974

Detroit 20-16 1975 Minnesota 25-19 Detroit 17-10 Minnesota 10-9 Minnesota 31-23 1976 1977 Minnesota 14-7

Minnesota 30-21 1978 Minnesota 17-7 Detroit 45-14 1979 Minnesota 13-10 Minnesota 14-7

1980 Detroit 27-7 Minnesota 34-0 1981 Minnesota 26-24 Detroit 45-7 (A) Minnesota 34-31 1982

1983	(H)	Minnesota 20-17	1970	(A)	Croon Ray 12-10 (Milw.)
1984	(A) (A)	Detroit 13-2 Minnesota 29-28	1971	(H)	Green Bay 13-10 (Milw.) Minnesota 10-3 Minnesota 24-13
	(H)	Detroit 16-14		(H)	Minnesota 10-3 Minnesota 24-13 Minnesota 27-13 Minnesota 27-13 Green Bay 23-7 Minnesota 11-3 Minnesota 11-3 Minnesota 11-7 Minnesota 11-7 Minnesota 21-7 Green Bay 19-7 Minnesota 28-17 Minnesota 28-17 Minnesota 24-3 Minnesota 24-3 Minnesota 19-7 Minnesota 19-7 Minnesota 19-7 Minnesota 19-7 Minnesota 19-7 Minnesota 19-7 Minnesota 21-7 Minnesota 27-21 Green Bay 16-3 Green Bay 16-3 Green Bay 25-13 Minnesota 20-17 Green Bay 25-20 Green Bay 25-20 Green Bay 25-20 Green Bay 25-21 Minnesota 20-17 Minneso
1985		Minnesota 16-13 Detroit 41-21	1972	(H)	Green Bay 23-7
1986	(A)	Detroit 13-10 Minnesota 24-10	1973	(A)	Minnesota 31-7
1987	(A)	Minnesota 34-19 Minnesota 17-14	1974	(A) (H)	Green Bay 19-7
1988	(H) (A)	Minnesota 44-17 Minnesota 23-0	1975	(A) (H)	Minnesota 28-1/ Minnesota 24-3
1989	(A)	Minnesota 24-17 Minnesota 20-7	1976	(A) (H)	Minnesota 17-10 (Milw.) Minnesota 20-9
1990	(H) (A)	Detroit 34-27 Minnesota 17-7	1977	(H) (A)	Minnesota 19-7 Minnesota 13-6
1991	(H)	Detroit 24-20 Detroit 34-14	1978	(H) (A)	Minnesota 21-7 Tie, 10-10 (OT)
1992	(A) (H)	Detroit 31-17 Minnesota 31-14	1979	(H) (A)	Minnesota 27-21 (OT) Green Bay 19-7 (Milw.)
1993	(A)	Detroit 30-27 Minnesota 13-0	1980	(A) (H)	Green Bay 16-3 Green Bay 25-13
1994	(A)	Minnesota 10-3 Detroit 41-19	1981	(A) (H)	Minnesota 30-13 (Milw.) Green Bay 35-23
1995	(H)	Minnesota 20-10 Detroit 44-38	1982 1983	(A) (A)	Green Bay 26-7 (Milw.) Minnesota 20-17 (OT)
1996	(H) (A)	Minnesota 17-13 Minnesota 24-22	1984	(H) (A)	Green Bay 29-21 Green Bay 45-17 (Milw.)
1997	(A) (H)	Detroit 38-15 Detroit 14-13	1985	(H) (A)	Green Bay 38-14 Green Bay 20-17 (Milw.)
1998	(H) (A)	Minnesota 29-6 Minnesota 34-13	1986	(H)	Green Bay 27-17 Minnesota 42-7
1999	(A)	Detroit 25-23 Minnesota 24-17	1987	(A)	Minnesota 32-6 Green Bay 23-16
2000	(A)	Minnesota 31-24 Minnesota 24-17	1988	(A)	Green Bay 16-10 (Milw.)
2001	(H)	Minnesota 31-26 Detroit 27-24	1989	(A)	Green Bay 18-6
2002	(H)	Minnesota 31-24	1990	(A)	Green Bay 20-19 (Milw.)
2003	(A)	Minnesota 38-36 Minnesota 23-13		(H)	Minnesota 23-7
2004	(H)	Minnesota 24-14 Minnesota 22-19	1991	(A) (H)	Green Bay 27-7
2005	(H)	Minnesota 28-27 Minnesota 27-14	1992	(A) (H)	Minnesota 23-20 (01) Minnesota 27-7
2006	(A) (H)	Minnesota 21-16 Minnesota 26-17	1993	(H) (A)	Minnesota 15-13 Minnesota 21-17 (Milw.)
2007	(A)	Minnesota 30-20 Detroit 20-17 (OT)	1994	(A) (H)	Green Bay 25-7 (Milw.) Minnesota 20-17 (OT) Green Bay 29-21 Green Bay 45-17 (Milw.) Green Bay 38-14 Green Bay 38-14 Green Bay 20-17 (Milw.) Green Bay 20-17 (Milw.) Green Bay 20-17 (Milw.) Green Bay 23-16 Green Bay 23-16 Green Bay 23-16 Green Bay 23-16 Green Bay 23-16 Green Bay 23-16 Green Bay 24-10 Green Bay 24-10 Griban 20-19 Minnesota 25-14 Green Bay 27-7 Minnesota 25-17 Green Bay 27-7 Minnesota 27-7 Minnesota 27-7 Minnesota 27-7 Minnesota 27-17 Minnesota 30-21 Green Bay 38-10 Green Bay 38-10 Green Bay 38-10
2008	(H)	Minnesota 42-10 Minnesota 12-10	1995	(A) (H)	Minnesota 27-24
2009	(A)	Minnesota 20-16 Minnesota 27-13	1996	(H) (A)	Green Bay 38-10
2010	(H) (H)	Minnesota 27-10 Minnesota 24-10	1997	(A) (H)	Green Bay 38-32 Green Bay 27-11
2011	(H)	Detroit 20-13 Detroit 26-23 (OT)	1998	(A) (H)	Minnesota 3U-21 Green Bay 38-10 Green Bay 38-32 Green Bay 27-11 Minnesota 37-24 Minnesota 28-14 Green Bay 23-20 Minnesota 24-20 Green Bay 26-20 OT Green Bay 23-28
2012	(A)	Detroit 34-28 Minnesota 20-13	1999	(A) (H)	Green Bay 23-20 Minnesota 24-20
2013	(A)	Minnesota 34-24 Detroit 34-24	2000	(A) (H)	Green Bay 26-20 OT Green Bay 33-28
2014	(H)	Minnesota 14-13 Detroit 17-3	2001	(H) (A)	Minnesota 35-13 Green Bay 13-24
2015	(A)	Detroit 16-14 Minnesota 26-16	2002	(H) (A)	Green Bay 26-20 OT Green Bay 33-28 Minnesota 35-13 Green Bay 13-24 Minnesota 31-21 Green Bay 26-22 Minnesota 30-25 Green Bay 30-27 Green Bay 34-31 Minnesota 31-17 * Minnesota 23-20 Minnesota 23-20 Minnesota 23-20 Green Bay 23-17 Green Bay 23-17 Green Bay 23-17 Green Bay 23-17
2016		Minnesota 28-19 Detroit 22-16 (OT)	2003	(A) (H)	Minnesota 30-25 Green Bay 30-27
2017	(A)	Detroit 16-13 Detroit 14-7	2004	(A) (H)	Green Bay 34-31 Green Bay 34-31
2018		Minnesota 30-23 Minnesota 24-9	2005	(A) (H)	Minnesota 31-17 * Minnesota 23-20
2019	(A)	Minnesota 27-9 Minnesota 42-30	2006	(A) (H)	Minnesota 20-17 Green Bay 23-17
2020	(H) (H)	Minnesota 20-7 Minnesota 34-20	2007	(A) (H)	Green Bay 9-7 Green Bay 23-16 Green Bay 34-0 Green Bay 24-19 Minnesota 28-27
2021	(A) (H)	Minnesota 37-35 Minnesota 19-17	2008	(A) (A)	Green Bay 34-0 Green Bay 24-19
	(A)	Detroit 29-27		(H)	Minnesota 28-27 Minnesota 30-23
GRE			2010	(A)	Minnesota 30-23 Minnesota 38-26 Green Bay 28-24 Green Bay 31-3
		, Lost 64, Tied 3 0-30, Away 26-34-3	2011	(H)	Green Bay 31-3 Green Bay 33-27
<b>(6-9</b> 1961		<b>Milwaukee)</b> Green Bay 33-7	2012	(A) (A)	Green Bay 45-7 Green Bay 23-14
1962	(A)	Green Bay 28-10 (Milw.) Green Bay 34-7	2012	(H)	Minnesota 37-34
1963	(H)	Green Bay 48-21 Green Bay 37-28	2013	(H)	Green Bay 24-10 * Green Bay 44-31 Tie, 26-26 (OT)
1964	(A) (A)	Green Bay 28-7 Minnesota 24-23	2014	(A) (A)	Green Bay 42-10
1965	(H) (H)	Green Bay 42-13 Green Bay 38-13	2015	(H) (H)	Green Bay 24-21 Green Bay 30-13 Minnesota 20-13
1966	(A) (A)	Green Bay 24-19 Minnesota 20-17	2016	(H)	Minnesota 17-14
	(H)	Green Bay 28-16	2017	(H)	Green Bay 38-25 Minnesota 23-10
1967	(H)	Minnesota 10-7 (Milw.) Green Bay 30-27	2018	(A) (A)	Minnesota 16-0 Tie, 29-29 (OT)
1968	(A) (H)	Minnesota 26-13 (Milw.) Minnesota 14-10 Minnesota 19-7	2019	(H) (A)	Minnesota 24-17 Green Bay, 28-16 Green Bay, 23-10
1969		Minnesota 19-7 Minnesota 9-7 (Milw.)	2020	(H) (H)	Green Bay, 23-10 Green Bay, 43-34

(A) Minnesota, 28-22	1963 (A) Los Angeles 27-24
2021 (H) Minnesota, 34-31 (A) Green Bay, 37-10	(H) Minnesota 21-13 1964 (A) Los Angeles 22-13
*NFC Wild Card Game	(H) Minnesota 34-13
	1965 (A) Minnesota 38-35
HOUSTON	(H) Minnesota 24-13
Won 5, Lost 0, Tied 0 Home 2-0, Away 3-0	1966 (H) Minnesota 35-7 (A) Los Angeles 21-6
2004 (A) Minnesota 34-28 (OT)	1967 (A) Los Angeles 39-3
2008 (H) Minnesota 28-21	1968 (H) Los Angeles 31-3
2012 (A) Minnesota 23-6	1969 (A) Minnesota 20-13
2016 (H) Minnesota 31-13	1969 (H) Minnesota 23-20 & 1970 (H) Minnesota 13-3
2020 (A) Minnesota 31-23	1972 (A) Minnesota 45-41
INDIANAPOLIS	1973 (H) Minnesota 10-9
Won 7, Lost 18, Tied 1	1974 (A) Los Angeles 20-17
Home 7-6-1, Away 0-12	1974 (H) Minnesota 14-10 *** 1976 (H) Tie, 10-10 (OT)
1961 (A) Baltimore 34-13	1976 (H) Minnesota 24-13 ***
(H) Minnesota 28-20	1977 (A) Los Angeles 35-3
1962 (H) Baltimore 34-7 (A) Baltimore 42-14	1977 (A) Minnesota 14-7**
1963 (H) Baltimore 37-34	1978 (H) Los Angeles 34-17 1978 (A) Los Angeles 34-10 **
(A) Baltimore 41-10	1979 (A) Los Angeles 27-21 (OT)
1964 (H) Minnesota 34-24 (A) Baltimore 17-14	1985 (A) Los Angeles 13-10
(A) Baltimore 17-14 1965 (A) Baltimore 35-16	1987 (A) Minnesota 21-16 1988 (H) Minnesota 28-17 *
(H) Baltimore 41-21	1988 (H) Minnesota 28-17 * 1989 (H) Minnesota 23-21 (OT)
1966 (H) Baltimore 38-23	1991 (H) Minnesota 20-14
(A) Baltimore 20-17 1967 (H) Tie, 20-20	1992 (A) Minnesota 31-17 1998 (A) Minnesota 38-31
1967 (H) Tie, 20-20 1968 (A) Baltimore 24-9	1998 (A) Minnesota 38-31 1999 (A) St. Louis 49-37 **
1968 (A) Baltimore 24-14 %	2000 (A) St. Louis 40-29
1969 (H) Minnesota 52-14	2003 (A) St. Louis 48-17
1971 (H) Minnesota 10-3 1982 (H) Minnesota 13-10	2005 (H) Minnesota 27-13
1988 (H) Minnesota 12-3	2006 (H) St. Louis 41-21 2009 (A) Minnesota 38-10
1997 (H) Minnesota 39-28	2012 (A) Minnesota 36-22
2000 (A) Indianapolis 31-10	2014 (A) Minnesota 34-6
2004 (A) Indianapolis 31-28 2008 (H) Indianapolis 18-15	2015 (H) Minnesota 21-18 (OT)
2012 (A) Indianapolis 23-20	2017 (H) Minnesota 24-7 2018 (A) Los Angeles 38-31
2016 (H) Indianapolis 34-6	2021 (H) Los Angeles 30-23
2020 (A) Indianapolis 28-11	& NFL Western Conf. Championship
% NFL Western Conference Championship Game	*NFC Wild Card Game
	**NFC Divisional Playoffs ***NFC Championship Game
JACKSONVILLE	
Won 6, Lost 1, Tied 0	MIAMI
Home 4-1, Away 2-0	Won 5, Lost 8, Tied 0
1998 (H) Minnesota 50-10 2001 (H) Jacksonville 33-3	1972 (H) Miami 16-14
2001 (H) Jacksonville 33-3 2004 (H) Minnesota 27-16	1972 (H) Miami 16-14 1973* (N) Miami 24-7
2001 (H) Jacksonville 33-3 2004 (H) Minnesota 27-16 2008 (A) Minnesota 30-12	Won 5, Lost 8, Tied 0 Home 4-3, Away 1-4, Neutral 0-1 1972 (H) Miami 16-14 1973* (N) Miami 24-7 1976 (A) Minnesota 29-7
2001 (H) Jacksonville 33-3 2004 (H) Minnesota 27-16 2008 (A) Minnesota 30-12 2012 (H) Minnesota 26-23 (OT)	1976 (A) Minnesota 29-7 1979 (H) Miami 27-12
2001 (H) Jacksonville 33-3 2004 (H) Minnesota 27-16 2008 (A) Minnesota 30-12 2012 (H) Minnesota 26-23 (OT)	1976 (A) Minnesota 29-7 1979 (H) Miami 27-12 1982 (A) Miami 22-14
2001 (H) Jacksonville 33-3 2004 (H) Minnesota 27-16 2008 (A) Minnesota 30-12 2012 (H) Minnesota 26-23 (OT) 2016 (A) Minnesota 25-16 2020 (H) Minnesota 27-24 (OT)	1976 (A) Minnesota 29-7 1979 (H) Miami 27-12 1982 (A) Miami 22-14 1988 (A) Miami 24-7 1994 (H) Minnesota 38-35
2001 (H) Jacksonville 33-3 2004 (H) Minnesota 27-16 2008 (A) Minnesota 30-12 2012 (H) Minnesota 26-23 (OT) 2016 (A) Minnesota 25-16 2020 (H) Minnesota 27-24 (OT)	1979 (H) Miami 27-12 1982 (A) Miami 22-14 1988 (A) Miami 22-14 1988 (A) Miami 24-7 1994 (H) Minnesota 38-35 2000 (H) Minnesota 13-7
2001 (H) Jacksonville 33-3 2004 (H) Minnesota 27-16 2008 (A) Minnesota 20-12 2012 (H) Minnesota 26-23 (OT) 2016 (A) Minnesota 25-16 2020 (H) Minnesota 27-24 (OT) KANSAS CITY	1976 (A) Minnesota 29-7 1979 (H) Miami 27-12 1982 (A) Miami 22-14 1988 (A) Miami 24-7 1994 (H) Minnesota 38-35 2000 (H) Minnesota 13-7 2002 (H) Minnesota 20-17
2001 (H) Jacksonville 33-3 2004 (H) Minnesota 27-16 2008 (A) Minnesota 20-12 2012 (H) Minnesota 26-23 (OT) 2016 (A) Minnesota 25-16 2020 (H) Minnesota 27-24 (OT) KANSAS CITY	1976 (A) Minnesota 25-7 1979 (H) Miami 27-12 1982 (A) Miami 22-14 1988 (A) Miami 24-7 1994 (H) Minnesota 38-35 2000 (H) Minnesota 13-7 2002 (H) Minnesota 20-17 2006 (A) Miami 24-20
2001 (H) Jacksonville 33-3 2004 (H) Minnesota 27-16 2008 (A) Minnesota 30-12 2012 (H) Minnesota 26-23 (OT) 2016 (A) Minnesota 25-67 2020 (H) Minnesota 27-24 (OT) KANSAS CITY Won 5, Lost 8, Tied 0 Home 4-2, Away 1-5, Neutral 0-1 1959 (N) Kansas City 23-7 § 1970 (H) Minnesota 27-10	1976 (A) Minnesota 29-7 1979 (H) Miami 27-12 1982 (A) Miami 22-14 1998 (A) Miami 22-14 1998 (A) Miami 24-7 1994 (H) Minnesota 38-35 2000 (H) Minnesota 38-35 2006 (A) Miami 24-20 2010 (H) Miami 24-20 2010 (H) Miami 37-35
2001 (H) Jacksonville 33-3 2004 (H) Minnesota 27-16 2008 (A) Minnesota 30-12 2012 (H) Minnesota 25-24 (OT) 2016 (A) Minnesota 25-16 2020 (H) Minnesota 27-24 (OT) KANSAS CITY Won 5, Lost 8, Tied 0 Home 4-2, Away 1-5, Neutral 0-1 1959 (N) Kansas City 23-7 5 1970 (H) Minnesota 27-10 1974 (A) Minnesota 37-16	1976 (A) Minnesota 29-7 1979 (H) Miami 27-12 1988 (A) Miami 22-14 1998 (A) Miami 22-14 1998 (A) Miami 24-7 1994 (H) Minnesota 38-35 2000 (H) Minnesota 38-35 2000 (H) Minnesota 20-17 2006 (A) Miami 42-20 2010 (H) Miami 14-10 2014 (A) Miami 37-35 2018 (H) Minnesota 41-17
2001 (H) Jacksonville 33-3 2004 (H) Minnesota 27-16 2008 (A) Minnesota 26-23 (OT) 2012 (H) Minnesota 26-23 (OT) 2016 (A) Minnesota 27-24 (OT) KANSAS CITY Won 5, Lost 8, Tied 0 Home 4-2, Away 1-5, Neutral 0-1 1969 (N) Kansas City 23-7 5 1970 (H) Minnesota 27-10 1974 (A) Minnesota 35-15 1981 (H) Kansas City 10-6	1976 (A) Minnesota 29-7 1979 (H) Miami 27-12 1982 (A) Miami 22-14 1998 (A) Miami 22-14 1998 (A) Miami 24-7 1994 (H) Minnesota 38-35 2000 (H) Minnesota 38-35 2006 (A) Miami 24-20 2010 (H) Miami 24-20 2010 (H) Miami 37-35
2001 (H) Jacksonville 33-3 2004 (H) Minnesota 27-16 2008 (A) Minnesota 20-12 2012 (H) Minnesota 25-26 (OT) 2016 (A) Minnesota 27-24 (OT) 2016 (A) Minnesota 27-24 (OT) KANSAS CITY Won 5, Lost 8, Tied 0 Home 4-2, Away 1-5, Neutral 0-1 1959 (N) Kansas City 23-7 5 1970 (H) Minnesota 27-10 1974 (A) Minnesota 35-15 1981 (H) Kansas City 10-6	1976 (A) Minnesota 29-7 1979 (H) Miami 27-12 1988 (A) Miami 22-14 1998 (A) Miami 22-14 1998 (A) Miami 24-7 1994 (H) Minnesota 38-35 2000 (H) Minnesota 38-35 2000 (H) Minnesota 20-17 2006 (A) Miami 42-20 2010 (H) Miami 14-10 2014 (A) Miami 37-35 2018 (H) Minnesota 41-17
2001 (H) Jacksonville 33-3 2004 (H) Minnesota 27-16 2008 (A) Minnesota 20-12 2012 (H) Minnesota 26-23 (OT) 2016 (A) Minnesota 27-24 (OT) KANSAS CITY Won 5, Lost 8, Tied 0 Home 4-2, Away 1-5, Neutral 0-1 1969 (I) Kansas City 23-7 5 1970 (H) Minnesota 27-10 1981 (H) Kansas City 10-6 1991 (A) Minnesota 35-15 1981 (H) Kansas City 10-6 1993 (H) Minnesota 30-10	1976 (A) Minnesota 29-7 1979 (H) Miami 27-12 1982 (A) Miami 22-14 1998 (A) Miami 22-14 1998 (A) Miami 24-7 1994 (H) Minnesota 38-35 2000 (H) Minnesota 38-35 2000 (H) Minnesota 38-3-7 2002 (H) Minnesota 20-17 2006 (A) Miami 34-20 2010 (H) Miami 14-10 2014 (A) Miami 14-10 2014 (A) Miami 37-35 2018 (H) Minnesota 41-17 *Super Bowl VIII, Jan. 13, 1974  NEW ENGLAND
2001 (H) Jacksonville 33-3 2004 (H) Minnesota 27-16 2008 (A) Minnesota 30-12 2012 (H) Minnesota 26-23 (OT) 2016 (A) Minnesota 27-24 (OT) <b>KANSAS CITY Won 5, Lost 8, Tied 0 Home 4-2, Away 1-5, Neutral 0-1</b> 1969 (N) Kansas City 23-7 S 1970 (H) Minnesota 27-10 1981 (H) Kansas City 24-21 1991 (A) Minnesota 35-15 1991 (A) Kansas City 24-21 1993 (H) Minnesota 30-10 1996 (H) Kansas City 14-6 1999 (A) Kansas City 14-6 1999 (A) Kansas City 17-6	1976 (A) Minnesota 29-7 1979 (H) Miami 27-12 1982 (A) Miami 22-14 1998 (A) Miami 22-14 1998 (A) Miami 24-7 1994 (H) Minnesota 38-35 2000 (H) Minnesota 38-35 2000 (H) Minnesota 39-7 2002 (H) Minnesota 20-17 2006 (A) Miami 34-20 2010 (H) Miami 14-10 2014 (A) Miami 37-35 2018 (H) Minnesota 41-17 *Super Bowl VIII, Jan. 13, 1974  NEW ENGLAND Won 4, Lost 9, Tied 0 Home 2-3, Away 2-5
2001 (H) Jacksonville 33-3 2004 (H) Minnesota 27-16 2008 (A) Minnesota 30-12 2012 (H) Minnesota 26-23 (OT) 2016 (A) Minnesota 25-6 2020 (H) Minnesota 27-24 (OT)  KANSAS CITY  Won 5, Lost 8, Tied 0 Home 4-2, Away 1-5, Neutral 0-1 1969 (N) Kansas City 23-7 \$ 1970 (H) Minnesota 27-10 1974 (A) Minnesota 27-10 1981 (H) Kansas City 10-6 1990 (A) Kansas City 10-6 1999 (H) Kansas City 10-6 1999 (A) Kansas City 11-6 1990 (A) Kansas City 11-8 1990 (A) Kansas City 11-8 1990 (A) Kansas City 11-8 1990 (A) Kansas City 11-8 1990 (A) Kansas City 11-8	1976 (A) Minnesota 29-7 1979 (H) Miami 27-12 1982 (A) Miami 22-14 1988 (A) Miami 22-14 1988 (A) Miami 22-14 1988 (A) Miami 24-7 1994 (H) Minnesota 38-35 2000 (H) Minnesota 38-35 2016 (A) Miami 24-20 2010 (H) Miami 24-20 2010 (H) Miami 24-20 2010 (H) Miami 37-35 2018 (H) Minnesota 41-17 *Super Bowl VIII, Jan. 13, 1974  **NEW ENGLAND  Won 4, Lost 9, Tied 0 Home 2-3, Away 2-5 1970 (A) Minnesota 55-14
2001 (H) Jacksonville 33-3 2004 (H) Minnesota 27-16 2008 (A) Minnesota 30-12 2012 (H) Minnesota 26-23 (OT) 2016 (A) Minnesota 25-6 2020 (H) Minnesota 25-6 2020 (H) Minnesota 27-24 (OT)  KANSAS CITY  Won 5, Lost 8, Tied 0 Home 4-2, Away 1-5, Neutral 0-1 1959 (N) Kansas City 23-7 \$ 1970 (H) Minnesota 27-10 1974 (A) Minnesota 27-10 1981 (H) Kansas City 10-6 1990 (A) Kansas City 10-6 1999 (A) Kansas City 11-6 1990 (A) Kansas City 11-20 2001 (A) Kansas City 12-17	1976 (A) Minnesota 29-7 1979 (H) Miami 27-12 1982 (A) Miami 22-14 1988 (A) Miami 22-14 1998 (A) Miami 22-14 1998 (A) Miami 24-7 1994 (H) Minnesota 38-35 2000 (H) Minnesota 38-3-7 2002 (H) Minnesota 20-17 2006 (A) Miami 24-20 2010 (H) Miami 14-10 2014 (A) Miami 37-35 2018 (H) Minnesota 41-17 *Super Bowl VIII, Jan. 13, 1974  NEW ENGLAND Won 4, Lost 9, Tied 0 Home 2-3, Away 2-5 1970 (A) Minnesota 35-14 1974 (H) New England 17-14
2001 (H) Jacksonville 33-3 2004 (H) Minnesota 27-16 2008 (A) Minnesota 30-12 2012 (H) Minnesota 25-36 2012 (H) Minnesota 25-36 (OT) 2016 (A) Minnesota 27-24 (OT)  KANSAS CITY  Won 5, Lost 8, Tied 0 Home 4-2, Away 1-5, Neutral 0-1 1959 (N) Kansas City 23-7 S 1970 (H) Minnesota 27-10 1974 (A) Minnesota 35-15 1981 (H) Kansas City 24-21 1993 (H) Minnesota 30-10 1993 (H) Minnesota 30-10 1993 (H) Kansas City 21-6 1990 (A) Kansas City 21-6 1990 (A) Kansas City 21-6 2003 (H) Minnesota 45-20 2007 (A) Kansas City 21-6 2001 (A) Kansas City 21-6 2001 (A) Kansas City 21-6 2001 (A) Kansas City 21-6 2001 (A) Kansas City 21-6 2001 (A) Kansas City 21-6 2010 (A) Kansas City 21-6 2011 (A) Kansas City 21-7 2011 (A) Kansas City 21-7 2011 (H) Minnesota 16-10	1976 (A) Minnesota 29-7 1979 (H) Miami 27-12 1982 (A) Miami 22-14 1988 (A) Miami 22-14 1988 (A) Miami 22-14 1998 (A) Miami 24-7 1994 (H) Minnesota 38-3-5 2000 (H) Minnesota 38-3-7 2002 (H) Minnesota 20-17 2005 (A) Miami 24-20 2010 (H) Miami 24-20 2010 (H) Miami 24-30 2018 (H) Minnesota 41-17 "Super Bowl VIII, Jan. 13, 1974  NEW ENGLAND Won 4, Lost 9, Tied 0 Home 2-3, Away 2-5 1970 (A) Minnesota 35-14 1979 (A) New England 77-24 1979 (A) New England 77-24
2001 (H) Jacksonville 33-3 2004 (H) Minnesota 27-16 2008 (A) Minnesota 30-12 2012 (H) Minnesota 25-36 2012 (H) Minnesota 25-36 (OT) 2016 (A) Minnesota 27-24 (OT)  KANSAS CITY  Won 5, Lost 8, Tied 0 Home 4-2, Away 1-5, Neutral 0-1 1959 (N) Kansas City 23-7 S 1970 (H) Minnesota 27-10 1974 (A) Minnesota 35-15 1981 (H) Kansas City 24-21 1993 (H) Minnesota 30-10 1993 (H) Minnesota 30-10 1993 (H) Kansas City 21-6 1990 (A) Kansas City 21-6 1990 (A) Kansas City 21-6 2003 (H) Minnesota 45-20 2007 (A) Kansas City 21-6 2001 (A) Kansas City 21-6 2001 (A) Kansas City 21-6 2001 (A) Kansas City 21-6 2001 (A) Kansas City 21-6 2001 (A) Kansas City 21-6 2010 (A) Kansas City 21-6 2011 (A) Kansas City 21-7 2011 (A) Kansas City 21-7 2011 (H) Minnesota 16-10	1976 (A) Minnesota 29-7 1979 (H) Miami 27-12 1982 (A) Miami 22-14 1988 (A) Miami 22-14 1998 (A) Miami 22-14 1998 (A) Miami 24-7 1994 (H) Minnesota 38-3-5 2000 (H) Minnesota 38-3-7 2000 (A) Miami 24-20 2010 (H) Miami 24-20 2010 (H) Miami 24-20 2010 (H) Miami 27-35 2018 (H) Minnesota 41-17 "Super Bowl VIII., Jan. 13, 1974  NEW ENGLAND  Won 4, Lost 9, Tied 0 Home 2-3, Away 2-5 1970 (A) Minnesota 35-14 1974 (H) New England 17-14 1979 (A) New England 27-23 1988 (H) Minnesota 36-6
2001 (H) Jacksonville 33-3 2004 (H) Minnesota 27-16 2008 (A) Minnesota 30-12 2012 (H) Minnesota 25-23 (OT) 2016 (A) Minnesota 25-6 2020 (H) Minnesota 25-6 2020 (H) Minnesota 27-24 (OT)  KANSAS CITY  Won 5, Lost 8, Tied 0 Home 4-2, Away 1-5, Neutral 0-1 1969 (N) Kansas City 23-7 \$ 1970 (H) Minnesota 27-10 1974 (A) Minnesota 27-10 1981 (H) Kansas City 10-6 1990 (A) Kansas City 10-6 1999 (A) Kansas City 10-6 1999 (A) Kansas City 11-8 1990 (A) Kansas City 11-8 1990 (A) Kansas City 11-2 1993 (A) Kansas City 11-2 1994 (A) Kansas City 11-2 1995 (H) Minnesota 45-20 2001 (A) Kansas City 13-12 2011 (A) Kansas City 13-12 2011 (A) Kansas City 13-12 2015 (H) Minnesota 16-10 2019 (A) Kansas City 12-6 2019 (A) Kansas City 12-6 2019 (A) Kansas City 12-6 2019 (A) Kansas City 12-6 2019 (A) Kansas City 12-6 2019 (A) Kansas City 12-6 2019 (A) Kansas City 12-6 203 (H) Minnesota 16-10 2019 (A) Kansas City 12-6 203 (S) Super Bowl IV, Jan. 11, 1970	1976 (A) Minnesota 29-7 1979 (H) Miami 27-12 1982 (A) Miami 22-14 1988 (A) Miami 22-14 1988 (A) Miami 22-14 1988 (A) Miami 24-7 1994 (H) Minnesota 38-3-5 2000 (H) Minnesota 38-3-7 2002 (H) Minnesota 20-17 2005 (A) Miami 24-20 2010 (H) Miami 44-10 2014 (A) Miami 37-35 2018 (H) Minnesota 41-17 "Super Bowl VIII, Jan. 13, 1974  NEW ENGLAM Won 4, Lost 9, Tied 0 Home 2-3, Away 2-5 1970 (A) Minnesota 35-14 1979 (A) New England 27-23 1988 (H) Minnesota 35-16 1991 (A) New England 27-23 1998 (H) Minnesota 36-20 (OT) 1994 (A) New England 26-20 (OT)
2001 (H) Jacksonville 33-3 2004 (H) Minnesota 27-16 2008 (A) Minnesota 30-12 2012 (H) Minnesota 25-36 2012 (H) Minnesota 25-36 (OT) 2016 (A) Minnesota 27-24 (OT)  KANSAS CITY  Won 5, Lost 8, Tied 0 Home 4-2, Away 1-5, Neutral 0-1 1959 (N) Kansas City 23-7 S 1970 (H) Minnesota 27-10 1974 (A) Minnesota 35-15 1981 (H) Kansas City 24-21 1993 (H) Minnesota 30-10 1993 (H) Minnesota 30-10 1993 (H) Kansas City 21-6 1990 (A) Kansas City 21-6 1990 (A) Kansas City 21-6 2003 (H) Minnesota 45-20 2007 (A) Kansas City 21-6 2001 (A) Kansas City 21-6 2001 (A) Kansas City 21-6 2001 (A) Kansas City 21-6 2001 (A) Kansas City 21-6 2001 (A) Kansas City 21-6 2010 (A) Kansas City 21-6 2011 (A) Kansas City 21-7 2011 (A) Kansas City 21-7 2011 (H) Minnesota 16-10	1976 (A) Minnesota 29-7 1979 (H) Miami 27-12 1982 (A) Miami 22-14 1988 (A) Miami 22-14 1988 (A) Miami 22-14 1998 (A) Miami 22-14 1998 (A) Miami 24-7 2000 (H) Minnesota 38-3-5 2000 (H) Minnesota 20-17 2016 (A) Miami 24-20 2010 (H) Miami 44-10 2014 (A) Miami 37-35 2018 (H) Minnesota 41-17 "Super Bowl VIII, Jan. 13, 1974  NEW ENGLAND Won 4, Lost 9, Tied 0 Home 2-3, Away 2-5 1970 (A) Minnesota 35-14 1979 (A) New England 27-23 1988 (H) Minnesota 35-14 1979 (A) New England 27-23 1998 (H) Minnesota 23-18 1994 (A) New England 26-20 (07) 1997 (H) Minnesota 23-18
2001 (H) Jacksonville 33-3 2004 (H) Minnesota 27-16 2008 (A) Minnesota 30-12 2012 (H) Minnesota 26-23 (OT) 2016 (A) Minnesota 25-6 2020 (H) Minnesota 25-6 2020 (H) Minnesota 27-24 (OT)  KANSAS CITY  Won 5, Lost 8, Tied 0 Home 4-2, Away 1-5, Neutral 0-1 1969 (N) Kansas City 23-7 \$ 1970 (H) Minnesota 27-10 1974 (A) Minnesota 27-10 1981 (H) Kansas City 10-6 1990 (A) Kansas City 10-6 1999 (A) Kansas City 10-6 1999 (A) Kansas City 11-8 1993 (H) Minnesota 30-10 1996 (H) Kansas City 11-8 1999 (A) Kansas City 11-2 2003 (H) Minnesota 45-20 2003 (H) Minnesota 45-20 2001 (A) Kansas City 13-12 2011 (A) Kansas City 13-12 2015 (H) Minnesota 16-10 2019 (A) Kansas City 13-19 2019 (A) Kansas City 13-19 2019 (A) Kansas City 13-19 2019 (A) Kansas City 13-19 2019 (A) Kansas City 13-10 2019 (A) Kansas City 13-10 2019 (A) Kansas City 13-10 2019 (A) Kansas City 13-10 2019 (A) Kansas City 13-10 2019 (A) Kansas City 13-10 2019 (A) Kansas City 13-10 2019 (A) Kansas City 14-6 2019 (A) Kansas City 24-7 2019 (A) Kansas City 24-7 2019 (A) Kansas City 24-7 2019 (A) Kansas City 24-7 2019 (A) Kansas City 24-7 2019 (A) Kansas City 24-7 2019 (A) Kansas City 24-7 2019 (A) Kansas City 24-7 2019 (A) Kansas City 24-7 2019 (A) Kansas City 24-7 2019 (A) Kansas City 24-7 2019 (A) Kansas City 24-7 2019 (A) Kansas City 24-7 2019 (A) Kansas City 24-7 2019 (A) Kansas City 24-7 2019 (A) Kansas	1976 (A) Minnesota 29-7 1979 (H) Miami 27-12 1982 (A) Miami 22-14 1988 (A) Miami 22-14 1998 (A) Miami 22-14 1998 (A) Miami 22-14 1998 (A) Miami 24-2 1000 (H) Minnesota 38-3-5 1000 (H) Minnesota 20-17 1000 (A) Miami 24-20 1001 (A) Miami 24-20 1001 (A) Miami 24-20 1001 (A) Miami 24-35 1008 (H) Minnesota 41-17 1009 (A) Minnesota 35-14 1974 (H) New England 37-14 1974 (H) New England 37-14 1979 (A) Minnesota 36-6 1991 (A) New England 27-23 1988 (H) Minnesota 36-6 1991 (A) New England 26-20 (0T) 1994 (A) New England 26-20 (0T) 1994 (A) Minnesota 21-18 1000 (A) Minnesota 21-18 1000 (A) Minnesota 21-18 1000 (A) Minnesota 21-18 1000 (A) Minnesota 21-18 1000 (A) Minnesota 21-18 1000 (A) Minnesota 21-18
2001 (H) Jacksonville 33-3 2004 (H) Minnesota 27-16 2008 (A) Minnesota 30-12 2012 (H) Minnesota 26-23 (OT) 2016 (A) Minnesota 25-6 2020 (H) Minnesota 25-6 2020 (H) Minnesota 27-24 (OT)  KANSAS CITY  Won 5, Lost 8, Tied 0 Home 4-2, Away 1-5, Neutral 0-1 1969 (N) Kansas City 23-7 \$ 1970 (H) Minnesota 27-10 1974 (A) Minnesota 27-10 1981 (H) Kansas City 10-6 1990 (A) Kansas City 10-6 1999 (A) Kansas City 10-6 1999 (A) Kansas City 11-8 1993 (H) Minnesota 30-10 1996 (H) Kansas City 11-8 1999 (A) Kansas City 11-2 2003 (H) Minnesota 45-20 2003 (H) Minnesota 45-20 2001 (A) Kansas City 13-12 2011 (A) Kansas City 13-12 2015 (H) Minnesota 16-10 2019 (A) Kansas City 13-19 2019 (A) Kansas City 13-19 2019 (A) Kansas City 13-19 2019 (A) Kansas City 13-19 2019 (A) Kansas City 13-10 2019 (A) Kansas City 13-10 2019 (A) Kansas City 13-10 2019 (A) Kansas City 13-10 2019 (A) Kansas City 13-10 2019 (A) Kansas City 13-10 2019 (A) Kansas City 13-10 2019 (A) Kansas City 14-6 2019 (A) Kansas City 24-7 2019 (A) Kansas City 24-7 2019 (A) Kansas City 24-7 2019 (A) Kansas City 24-7 2019 (A) Kansas City 24-7 2019 (A) Kansas City 24-7 2019 (A) Kansas City 24-7 2019 (A) Kansas City 24-7 2019 (A) Kansas City 24-7 2019 (A) Kansas City 24-7 2019 (A) Kansas City 24-7 2019 (A) Kansas City 24-7 2019 (A) Kansas City 24-7 2019 (A) Kansas City 24-7 2019 (A) Kansas City 24-7 2019 (A) Kansas	1976 (A) Minnesota 29-7 1979 (H) Miami 27-12 1982 (A) Miami 22-14 1988 (A) Miami 22-14 1988 (A) Miami 22-14 1988 (A) Miami 22-14 1988 (A) Miami 22-17 1994 (H) Minnesota 38-3-5 2000 (H) Minnesota 30-17 2005 (A) Miami 24-20 2010 (H) Miami 41-10 2014 (A) Miami 37-35 2018 (H) Minnesota 24-17 *Super Bowl VIII, Jan. 13, 1974  NEW ENGLAND Won 4, Lost 9, Tied 0 Home 2-3, Away 2-5 1970 (A) Minnesota 35-14 1974 (A) New England 27-23 1978 (H) Minnesota 35-14 1979 (A) New England 26-20 (071 1997 (H) Minnesota 23-18 2000 (A) Minnesota 23-18 2000 (A) Minnesota 21-13 2000 (A) Minnesota 21-13 2000 (A) Minnesota 21-13 2000 (A) Minnesota 31-7
2001 (H) Jacksonville 33-3 2004 (H) Minnesota 27-16 2008 (A) Minnesota 30-12 2012 (H) Minnesota 25-36 2012 (H) Minnesota 25-36 (OT) 2016 (A) Minnesota 25-36 2020 (H) Minnesota 27-24 (OT)  KANSAS CITY  Won 5, Lost 8, Tied 0 Home 4-2, Away 1-5, Neutral 0-1 1959 (N) Kansas City 23-7 S 1970 (H) Minnesota 27-10 1974 (A) Minnesota 27-10 1974 (A) Minnesota 27-10 1974 (A) Minnesota 35-15 1981 (H) Kansas City 10-6 1990 (A) Kansas City 10-6 1990 (A) Kansas City 24-21 1993 (H) Minnesota 30-10 1996 (H) Kansas City 21-6 1990 (A) Kansas City 21-6 2007 (A) Kansas City 21-7 2007 (A) Kansas City 21-7 2010 (A) Kansas City 21-7 2011 (A) Kansas City 21-7 2015 (H) Minnesota 16-10 2019 (A) Kansas City 22-17 2015 (H) Minnesota 16-10 2019 (A) Kansas City 22-17 2015 (H) Minnesota 16-10 2019 (A) Kansas City 22-17 2015 (H) Minnesota 16-10 2019 (A) Kansas City 22-17 2015 (H) Minnesota 16-10 2019 (A) Kansas City 22-17 2015 (H) Minnesota 16-10 2019 (A) Kansas City 22-17 2015 (H) Minnesota 16-10 2019 (A) Kansas City 22-17 2015 (H) Minnesota 25-20 2016 (A) Kansas City 22-17 2017 (A) Kansas City 22-17 2017 (A) Kansas City 22-17 2019 (A) Kansas	1976 (A) Minnesota 29-7 1979 (H) Miami 27-12 1982 (A) Miami 22-14 1988 (A) Miami 22-14 1988 (A) Miami 22-14 1988 (A) Miami 22-14 1988 (A) Miami 22-14 1988 (A) Miami 24-20 2000 (H) Minnesota 38-3-5 2018 (H) Minnesota 20-17 2016 (A) Miami 24-20 2010 (H) Miami 24-20 2010 (H) Miami 24-35 2018 (H) Minnesota 41-17 *Super Bowl VIII. Jan. 13, 1974  NEW ENGLAND  Won 4, Lost 9, Tied 0 Home 2-3, Away 2-5 1970 (A) Minnesota 35-14 1974 (H) New England 27-23 1988 (H) Minnesota 36-6 1979 (A) New England 26-23 (OT) 1994 (A) New England 26-20 (OT) 1995 (H) Minnesota 21-18 2000 (A) Wew England 24-17 2006 (H) New England 24-17 2006 (H) New England 28-18
2001 (H) Jacksonville 33-3 2004 (H) Minnesota 27-16 2008 (A) Minnesota 30-12 2012 (H) Minnesota 26-23 (OT) 2016 (A) Minnesota 25-6 2020 (H) Minnesota 25-6 2020 (H) Minnesota 27-24 (OT)  KANSAS CITY  Won 5, Lost 8, Tied 0 Home 4-2, Away 1-5, Neutral 0-1 1969 (N) Kansas City 23-7 \$ 1970 (H) Minnesota 27-10 1974 (A) Minnesota 27-10 1981 (H) Kansas City 10-6 1990 (A) Kansas City 10-6 1999 (A) Kansas City 10-6 1999 (A) Kansas City 11-8 1993 (H) Minnesota 30-10 1996 (H) Kansas City 11-8 1999 (A) Kansas City 11-2 2003 (H) Minnesota 45-20 2003 (H) Minnesota 45-20 2001 (A) Kansas City 13-12 2011 (A) Kansas City 13-12 2015 (H) Minnesota 16-10 2019 (A) Kansas City 13-19 2019 (A) Kansas City 13-19 2019 (A) Kansas City 13-19 2019 (A) Kansas City 13-19 2019 (A) Kansas City 13-10 2019 (A) Kansas City 13-10 2019 (A) Kansas City 13-10 2019 (A) Kansas City 13-10 2019 (A) Kansas City 13-10 2019 (A) Kansas City 13-10 2019 (A) Kansas City 13-10 2019 (A) Kansas City 14-6 2019 (A) Kansas City 24-7 2019 (A) Kansas City 24-7 2019 (A) Kansas City 24-7 2019 (A) Kansas City 24-7 2019 (A) Kansas City 24-7 2019 (A) Kansas City 24-7 2019 (A) Kansas City 24-7 2019 (A) Kansas City 24-7 2019 (A) Kansas City 24-7 2019 (A) Kansas City 24-7 2019 (A) Kansas City 24-7 2019 (A) Kansas City 24-7 2019 (A) Kansas City 24-7 2019 (A) Kansas City 24-7 2019 (A) Kansas City 24-7 2019 (A) Kansas	1976 (A) Minnesota 29-7 1979 (H) Miami 27-12 1982 (A) Miami 22-14 1988 (A) Miami 22-14 1988 (A) Miami 22-14 1988 (A) Miami 22-14 1988 (A) Miami 22-17 1994 (H) Minnesota 38-3-5 2000 (H) Minnesota 30-17 2005 (A) Miami 24-20 2010 (H) Miami 41-10 2014 (A) Miami 37-35 2018 (H) Minnesota 24-17 *Super Bowl VIII, Jan. 13, 1974  NEW ENGLAND Won 4, Lost 9, Tied 0 Home 2-3, Away 2-5 1970 (A) Minnesota 35-14 1974 (A) New England 27-23 1978 (H) Minnesota 35-14 1979 (A) New England 26-20 (071 1997 (H) Minnesota 23-18 2000 (A) Minnesota 23-18 2000 (A) Minnesota 21-13 2000 (A) Minnesota 21-13 2000 (A) Minnesota 21-13 2000 (A) Minnesota 31-7
2001 (H) Jacksonville 33-3 2004 (H) Minnesota 27-16 2008 (A) Minnesota 20-12 2012 (H) Minnesota 25-24 (OT) 2015 (A) Minnesota 25-56 2020 (H) Minnesota 25-56 2020 (H) Minnesota 27-24 (OT)  KANSAS CITY  Won 5, Lost 8, Tied 0 Home 4-2, Away 1-5, Neutral 0-1 1959 (N) Kansas City 23-7 5 1970 (H) Minnesota 27-10 1991 (A) Kansas City 10-6 1990 (A) Kansas City 10-6 1990 (A) Kansas City 10-6 1999 (A) Kansas City 10-6 1999 (A) Kansas City 10-6 1999 (A) Kansas City 10-6 1999 (A) Kansas City 10-7 1001 (A) Kansas City 10-10 2011 (A) Kansas City 10-10 2011 (A) Kansas City 10-10 2011 (A) Kansas City 10-10 2019 (A) Kansas City 20-17 2015 (H) Minnesota 16-10 2019 (A) Kansas City 20-17 2015 (H) Minnesota 16-10 2019 (A) Kansas City 26-23 \$ Super Bowl IV, Jan. 11, 1970  LOS ANGELES CHARGERS Won 7, Lost 6, Tied 0 Home 5-3, Away 2-3 1971 (A) San Diego 30-14 1975 (H) Minnesota 28-13 1978 (H) San Diego 13-7	1976 (A) Minnesota 29-7 1979 (H) Miami 27-12 1982 (A) Miami 22-14 1988 (A) Miami 22-14 1988 (A) Miami 22-14 1988 (A) Miami 22-14 1988 (A) Miami 22-17 1994 (H) Minnesota 38-3-5 2010 (H) Minnesota 38-3-7 2010 (A) Miami 24-20 2010 (H) Miami 24-20 2010 (H) Miami 24-20 2010 (H) Miami 37-3-5 2018 (H) Minnesota 41-17 "Super Bowl VIII], Jan. 13, 1974  NEW ENGLAND Won 4, Lost 9, Tied 0 Home 2-3, Away 2-5 1970 (A) Minnesota 35-14 1974 (H) New England 17-14 1979 (A) New England 27-23 1988 (H) Minnesota 36-6 1991 (A) New England 26-20 (07) 1997 (H) Minnesota 23-18 2000 (A) Minnesota 23-18 2000 (A) Minnesota 23-18 2000 (A) Minnesota 23-13 2000 (A) Minnesota 23-13 2000 (A) Minnesota 23-13 2000 (A) New England 31-7 2010 (A) New England 31-7 2010 (A) New England 31-7 2010 (A) New England 30-7 2018 (A) New England 30-7
2001 (H) Jacksonville 33-3 2004 (H) Minnesota 27-16 2008 (A) Minnesota 20-12 2012 (H) Minnesota 20-12 2016 (A) Minnesota 25-36 2020 (H) Minnesota 25-16 2020 (H) Minnesota 25-16 2020 (H) Minnesota 27-24 (OT)  Won 5, Lost 8, Tied 0 Home 4-2, Away 1-5, Neutral 0-1 1896 (N) Kansas City 23-7 \$ 1970 (H) Minnesota 27-10 1991 (A) Kansas City 10-6 1991 (A) Kansas City 10-6 1990 (A) Kansas City 10-6 1990 (A) Kansas City 10-6 1990 (A) Kansas City 21-6 1993 (H) Minnesota 30-10 1996 (H) Kansas City 21-6 1999 (A) Kansas City 21-6 1990 (A) Kansas City 21-6 1990 (A) Kansas City 21-6 1990 (A) Kansas City 21-7 2017 (A) Kansas City 21-7 2017 (A) Kansas City 21-7 2019 (A) Kansas	1976 (A) Minnesota 29-7 1979 (H) Miami 27-12 1982 (A) Miami 22-14 1988 (A) Miami 22-14 1988 (A) Miami 22-14 1988 (A) Miami 22-14 1988 (A) Miami 22-14 1988 (A) Minnesota 38-35 2000 (H) Minnesota 38-35 2010 (H) Minnesota 20-17 2010 (A) Miami 24-20 2010 (H) Miami 41-0 2014 (A) Miami 37-35 2018 (H) Minnesota 41-17 *Super Bowl VIII. Jan. 13, 1974  NEW ENGLAND  Won 4, Lost 9, Tied 0 Home 2-3, Away 2-5 1970 (A) Minnesota 35-14 1974 (H) New England 27-23 1988 (H) Minnesota 35-6 1979 (A) New England 27-23 1988 (H) Minnesota 36-6 1991 (A) New England 26-20 (OT) 1994 (A) New England 26-20 (OT) 1994 (A) New England 26-20 (OT) 1997 (H) Minnesota 21-13 2000 (A) Minnesota 21-13 2000 (A) Minnesota 21-13 2000 (A) Minnesota 21-13 2000 (A) New England 24-17 2006 (H) New England 31-7 2010 (A) New England 31-7 2010 (A) New England 30-7 2010 (A) New England 31-7 2016 (A) New England 30-7 2018 (A) New England 30-7 2018 (A) New England 30-7 2018 (A) New England 30-7
2001 (H) Jacksonville 33-3 2004 (H) Minnesota 27-16 2008 (A) Minnesota 20-12 2012 (H) Minnesota 25-16 2012 (H) Minnesota 25-16 2020 (H) Minnesota 25-16 2020 (H) Minnesota 27-24 (OT)  KANSAS CITY  Won 5, Lost 8, Tied 0 Home 4-2, Away 1-5, Neutral 0-1 1959 (N) Kansas City 23-7 5 1970 (H) Minnesota 27-10 1991 (A) Kansas City 10-6 1991 (A) Kansas City 10-6 1991 (A) Kansas City 10-6 1992 (A) Kansas City 10-16 1993 (A) Kansas City 10-16 1993 (A) Kansas City 10-16 1994 (A) Kansas City 10-16 1995 (H) Minnesota 30-10 1904 (A) Kansas City 31-28 2003 (H) Minnesota 30-10 2011 (A) Kansas City 13-12 2015 (H) Minnesota 16-10 2011 (A) Kansas City 13-10 2015 (H) Minnesota 16-10 2019 (A) Kansas City 13-17 2015 (H) Minnesota 16-10 2019 (A) Kansas City 13-19 2019 (A) Kansas City 13-19 2019 (A) Kansas City 13-19 2019 (A) Kansas City 26-23 \$ Super Bowl IV, Jan. 11, 1970  LOS ANGELES CHARGERS  Won 7, Lost 6, Tied 0 Home 5-3, Away 2-3 1971 (A) San Diego 30-14 1975 (H) Minnesota 28-13 1978 (H) San Diego 13-7 1981 (A) Minnesota 33-31 1984 (H) San Diego 42-13 1985 (H) Minnesota 21-17	1976 (A) Minnesota 29-7 1979 (H) Miami 27-12 1982 (A) Miami 22-14 1988 (A) Miami 22-14 1988 (A) Miami 22-14 1988 (A) Miami 22-14 1988 (A) Miami 22-14 1988 (A) Minnesota 38-35 2000 (H) Minnesota 38-35 2010 (H) Minnesota 20-17 2010 (A) Miami 24-20 2010 (H) Miami 41-0 2014 (A) Miami 37-35 2018 (H) Minnesota 41-17 *Super Bowl VIII. Jan. 13, 1974  NEW ENGLAND  Won 4, Lost 9, Tied 0 Home 2-3, Away 2-5 1970 (A) Minnesota 35-14 1974 (H) New England 27-23 1988 (H) Minnesota 35-6 1979 (A) New England 27-23 1988 (H) Minnesota 36-6 1991 (A) New England 26-20 (OT) 1994 (A) New England 26-20 (OT) 1994 (A) New England 26-20 (OT) 1997 (H) Minnesota 21-13 2000 (A) Minnesota 21-13 2000 (A) Minnesota 21-13 2000 (A) Minnesota 21-13 2000 (A) New England 24-17 2006 (H) New England 31-7 2010 (A) New England 31-7 2010 (A) New England 30-7 2010 (A) New England 31-7 2016 (A) New England 30-7 2018 (A) New England 30-7 2018 (A) New England 30-7 2018 (A) New England 30-7
2001 (H) Jacksonville 33-3 2004 (H) Minnesota 27-16 2008 (A) Minnesota 20-12 2016 (A) Minnesota 20-12 2016 (A) Minnesota 25-6 2020 (H) Minnesota 25-6 2020 (H) Minnesota 27-24 (OT)  KANSAS CITY  Won 5, Lost 8, Tied 0 Home 4-2, Away 1-5, Neutral 0-1 1959 (N) Kansas City 23-7 1970 (H) Minnesota 27-10 1981 (H) Kansas City 10-6 1981 (A) Kansas City 10-6 1990 (A) Kansas City 10-6 1990 (A) Kansas City 10-16 1990 (A) Kansas City 13-12 2003 (H) Minnesota 30-10 1990 (A) Kansas City 13-12 2011 (A) Kansas City 13-12 2011 (A) Kansas City 13-12 2011 (A) Kansas City 13-12 2019 (A) Kansas City 13-12 2019 (A) Kansas City 13-10 2019 (A) Kansas City 13-10 2019 (A) Kansas City 13-10 2019 (A) Kansas City 13-10 2019 (A) Kannas City 10-6 2019 (A) Kannas City 13-10 2019 (A) Kannas City 13-10 2019 (A) Kannas City 26-23 2 Super Bowl IV, Jan. 11, 1970  LOS ANCELES CHARGERS  Won 7, Lost 6, Tied 0 Home 5-3, Away 2-3 1971 (A) San Diego 30-14 1975 (H) Minnesota 28-13 1978 (H) San Diego 13-7 1981 (A) Minnesota 33-31 1984 (H) San Diego 30-17 1993 (H) Minnesota 5-27	1976 (A) Minnesota 29-7 1979 (H) Miami 27-12 1982 (A) Miami 22-14 1988 (A) Miami 22-14 1988 (A) Miami 22-14 1988 (A) Miami 22-14 1988 (A) Miami 22-14 1988 (A) Miami 24-7 1994 (H) Minnesota 38-3-5 2000 (H) Minnesota 38-3-7 2000 (A) Miami 24-20 2010 (H) Miami 24-20 2010 (H) Miami 24-20 2010 (H) Miami 24-3-5 2018 (H) Minnesota 41-17 *Super Bowl VIII., Jan. 13, 1974  NEW ENGLAND  Won 4, Lost 9, Tied 0 Home 2-3, Away 2-5 1970 (A) Minnesota 35-14 1974 (H) New England 17-14 1979 (A) New England 27-23 1988 (H) Minnesota 36-6 1979 (A) New England 26-20 (OT) 1994 (A) New England 26-20 (OT) 1994 (A) New England 26-20 (OT) 1994 (A) New England 26-20 (OT) 1995 (H) Minnesota 37-18 2000 (A) Minnesota 21-13 2000 (A) Minnesota 21-13 2000 (A) Mew England 24-17 2006 (H) New England 30-7 2018 (A) New England 24-10  NEW ORLEANS  WON 23, Lost 13, Tied 0  Home 14-4, Away 9-9 1986 (A) New Orleans 20-17
2001 (H) Jacksonville 33-3 2004 (H) Minnesota 27-16 2008 (A) Minnesota 20-12 2012 (H) Minnesota 20-12 2016 (A) Minnesota 25-36 (OT) 2016 (A) Minnesota 25-36 2020 (H) Minnesota 25-36 2020 (H) Minnesota 27-24 (OT)  KANSAS CITY  Won 5, Lost 8, Tied 0 Home 4-2, Away 1-5, Neutral 0-1 1896 (N) Kansas City 23-7 \$ 1970 (H) Minnesota 27-10 1991 (A) Kansas City 10-6 1990 (A) Kansas City 10-6 1990 (A) Kansas City 10-6 1990 (A) Kansas City 10-19 1990 (A) Kansas City 21-19 1990 (A) Kansas City 21-10 1991 (A) Kansas City 21-10 1001 (A) Kansas City 21-10 2017 (A) Kansas City 21-10 2017 (A) Kansas City 21-10 2018 (H) Minnesota 45-20 2017 (A) Kansas City 21-10 2019 (A) Kansas City 21-10 2019 (A) Kansas City 21-10 2019 (A) Kansas City 21-17 2019 (A) Kansas C	1976 (A) Minnesota 29-7 1979 (H) Miami 27-12 1982 (A) Miami 22-14 1988 (A) Miami 22-14 1988 (A) Miami 22-14 1988 (A) Miami 22-14 1988 (A) Miami 22-14 1998 (H) Minnesota 38-35 2000 (H) Minnesota 38-35 2010 (H) Minnesota 20-17 2010 (A) Miami 24-20 2010 (H) Miami 24-20 2010 (H) Miami 24-5 2018 (A) Minnesota 41-17 *Super Bowl VIII. Jan. 13, 1974  NEW ENGLAND  Won 4, Lost 9, Tied 0 Home 2-3, Away 2-5 1970 (A) Minnesota 35-1 1974 (H) New England 17-14 1979 (A) New England 27-23 1988 (H) Minnesota 36-6 1991 (A) New England 25-23 (0T) 1994 (A) New England 25-20 (0T) 1995 (H) Minnesota 24-13 2000 (A) New England 24-17 2006 (H) New England 31-18 2014 (H) New England 32-18 2014 (H) New England 34-17 2006 (H) New England 34-17 2006 (H) New England 34-17 2007 (A) New England 34-17 2008 (A) New England 34-19 2018 (A) New England 34-10  NEW ORLEANS Won 23, Lost 13, Tied 0  NEW ORLEANS
2001 (H) Jacksonville 33-3 2004 (H) Minnesota 27-16 2008 (A) Minnesota 20-12 2016 (A) Minnesota 20-12 2016 (A) Minnesota 25-6 2020 (H) Minnesota 25-6 2020 (H) Minnesota 25-74 (OT)  KANSAS CITY  Won 5, Lost 8, Tied 0 Home 4-2, Away 1-5, Neutral 0-1 1959 (N) Kansas City 23-7 \$ 1970 (H) Minnesota 27-10 1974 (A) Minnesota 27-10 1981 (H) Kansas City 10-6 1990 (A) Kansas City 10-10 1990 (A) Kansas City 13-12 1903 (H) Minnesota 30-10 1904 (A) Kansas City 13-12 2003 (H) Minnesota 16-10 2011 (A) Kansas City 13-12 2015 (H) Minnesota 16-10 2019 (A) Kansas City 13-12 2015 (H) Minnesota 16-10 2019 (A) Kansas City 13-10 2019 (A) Kansas City 13-10 2019 (A) Kansas City 13-13 1971 (A) San Dilego 30-14 1975 (H) Minnesota 28-13 1978 (H) San Dilego 30-14 1978 (H) San Dilego 30-14 1978 (H) San Dilego 30-17 1993 (H) San Dilego 30-17 1993 (H) Minnesota 21-17 1993 (H) Minnesota 35-27 2003 (A) San Dilego 42-28 2007 (H) Minnesota 35-17	1976 (A) Minnesota 29-7 1979 (H) Miami 27-12 1982 (A) Miami 22-14 1988 (A) Miami 22-14 1988 (A) Miami 22-14 1988 (A) Miami 22-14 1988 (A) Miami 22-14 1988 (A) Miami 24-7 2000 (H) Minnesota 38-3-5 2010 (H) Minnesota 20-17 2010 (A) Miami 24-20 2010 (H) Miami 24-20 2010 (H) Miami 24-20 2010 (H) Miami 24-35 2018 (H) Minnesota 41-17 *Super Bowl VIII., Jan. 13, 1974  NEW ENGLAND  Won 4, Lost 9, Tied 0 Home 2-3, Away 2-5 1970 (A) Minnesota 35-14 1974 (H) New England 37-14 1979 (A) New England 27-23 1988 (H) Minnesota 36-6 1999 (H) Minnesota 36-6 1999 (H) Minnesota 23-18 2000 (A) Minnesota 21-13 2000 (A) Minnesota 21-13 2000 (A) Minnesota 21-13 2000 (A) Minnesota 21-13 2000 (A) Minnesota 21-13 2000 (A) Minnesota 21-13 2000 (A) Minnesota 21-13 2000 (A) Mew England 36-7 2010 (A) New England 36-7 2010 (A) New England 30-7 2010 (A) New England 30-7 2010 (A) New England 31-7 2010 (A) New England 31-7 2010 (A) New England 32-18 2014 (H) New England 39-7 2018 (A) New England 39-7 2019 (A) New England 39-7 2019 (A) New England 39-7 2010 (A) New England 39-7
2001 (H) Jacksonville 33-3 2004 (H) Minnesota 27-16 2008 (A) Minnesota 20-12 2012 (H) Minnesota 25-16 2012 (H) Minnesota 25-16 2020 (H) Minnesota 25-16 2020 (H) Minnesota 27-24 (OT)  KANSAS CITY  Won 5, Lost 8, Tied 0 Home 4-2, Away 1-5, Neutral 0-1 1896 (N) Kansas City 23-7 5 1970 (H) Minnesota 27-10 1991 (A) Kansas City 10-6 1991 (A) Kansas City 10-6 1991 (A) Kansas City 10-6 1990 (A) Kansas City 10-16 1990 (A) Kansas City 21-17 1991 (A) Kansas City 13-12 2003 (H) Minnesota 30-10 2011 (A) Kansas City 13-12 2015 (H) Minnesota 16-10 2011 (A) Kansas City 13-19 2015 (A) Kansas City 26-23 \$ Super Bowl IV, Jan. 11, 1970  LOS ANGELES CHARGERS  Won 7, Lost 6, Tied 0 Home 5-3, Away 2-3 1971 (A) San Diego 30-14 1975 (H) Minnesota 28-13 1978 (H) San Diego 30-14 1979 (H) Minnesota 28-13 1978 (H) San Diego 30-17 1993 (H) Minnesota 21-17 1999 (H) Minnesota 21-17 1999 (H) Minnesota 21-17 1999 (H) Minnesota 21-17 1999 (H) Minnesota 21-17 1990 (H) Minnesota 21-17 1991 (M) Minnesota 21-17	1976 (A) Minnesota 29-7 1979 (H) Miami 27-12 1982 (A) Miami 22-14 1988 (A) Miami 22-14 1988 (A) Miami 22-14 1988 (A) Miami 22-14 1988 (A) Miami 22-14 1988 (A) Miami 24-7 2000 (H) Minnesota 38-3-5 2010 (H) Minnesota 20-17 2010 (A) Miami 24-20 2010 (H) Miami 24-20 2010 (H) Miami 24-20 2010 (H) Miami 24-35 2018 (H) Minnesota 41-17 *Super Bowl VIII., Jan. 13, 1974  NEW ENGLAND  Won 4, Lost 9, Tied 0 Home 2-3, Away 2-5 1970 (A) Minnesota 35-14 1974 (H) New England 37-14 1979 (A) New England 27-23 1988 (H) Minnesota 36-6 1999 (H) Minnesota 36-6 1999 (H) Minnesota 23-18 2000 (A) Minnesota 21-13 2000 (A) Minnesota 21-13 2000 (A) Minnesota 21-13 2000 (A) Minnesota 21-13 2000 (A) Minnesota 21-13 2000 (A) Minnesota 21-13 2000 (A) Minnesota 21-13 2000 (A) Mew England 36-7 2010 (A) New England 36-7 2010 (A) New England 30-7 2010 (A) New England 30-7 2010 (A) New England 31-7 2010 (A) New England 31-7 2010 (A) New England 32-18 2014 (H) New England 39-7 2018 (A) New England 39-7 2019 (A) New England 39-7 2019 (A) New England 39-7 2010 (A) New England 39-7
2001 (H) Jacksonville 33-3 2004 (H) Minnesota 27-16 2008 (A) Minnesota 20-12 2012 (H) Minnesota 20-12 2012 (H) Minnesota 25-36 (OT) 2016 (A) Minnesota 25-36 2020 (H) Minnesota 27-24 (OT)  KANSAS CITY  Won 5, Lost 8, Tied 0 Home 4-2, Away 1-5, Neutral 0-1 1959 (N) Kansas City 23-7 5 1970 (H) Minnesota 27-10 1991 (A) Kansas City 10-6 1990 (A) Kansas City 10-6 1990 (A) Kansas City 10-6 1990 (A) Kansas City 10-6 1990 (A) Kansas City 10-10 1991 (H) Minnesota 30-10 1993 (H) Minnesota 30-10 1993 (H) Minnesota 45-20 2003 (H) Minnesota 45-20 2003 (H) Minnesota 45-20 2001 (A) Kansas City 31-28 2001 (A) Kansas City 22-17 2019 (A) Kansas City 21-70 2019 (A) Kansas City 22-17 2019 (A) Kansas City 22-17 2019 (A) Kansas City 23-19 2011 (A) San Diego 30-14 1975 (H) Minnesota 33-3 1971 (A) San Diego 30-14 1975 (H) Minnesota 33-3 1984 (H) San Diego 30-17 1993 (H) San Diego 30-17 1993 (H) San Diego 30-17 1993 (H) San Diego 30-17 1993 (H) San Diego 30-17 1993 (H) San Diego 30-17 1993 (H) San Diego 30-17 1993 (H) San Diego 30-17 1993 (H) San Diego 30-17 2015 (H) Minnesota 35-17 2011 (A) San Diego 30-17 2015 (H) Minnesota 31-14 2011 (A) San Diego 24-17 2015 (H) Minnesota 31-14	1976 (A) Minnesota 29-7 1979 (H) Miami 27-12 1982 (A) Miami 22-14 1988 (A) Miami 22-14 1988 (A) Miami 22-14 1988 (A) Miami 22-14 1988 (A) Miami 22-14 1998 (H) Minnesota 38-3-5 2000 (H) Minnesota 38-3-7 2000 (H) Minnesota 20-17 20016 (A) Miami 24-20 2010 (H) Miami 24-20 2010 (H) Miami 24-5 2018 (H) Minnesota 41-17 *Super Bowl VIII. Jan. 13, 1974  NEW ENGLAND  Won 4, Lost 9, Tied 0 Home 2-3, Away 2-5 1970 (A) Minnesota 35-14 1974 (H) New England 17-14 1979 (A) New England 26-23 (OT) 1988 (H) Minnesota 36-6 1991 (A) New England 26-20 (OT) 1994 (A) New England 26-20 (OT) 1994 (A) New England 28-18 2000 (A) Minnesota 21-13 2000 (A) Minnesota 21-13 2000 (A) New England 24-17 2006 (H) New England 31-7 2010 (A) New England 32-18 2014 (H) New England 32-19 1988 (A) New Orleans 20-19 1979 (H) Minnesota 23-10 1977 (H) Minnesota 23-10 1977 (H) Minnesota 23-10 1977 (H) Minnesota 23-10 1977 (H) Minnesota 23-16 1977 (H) Minnesota 23-16
2001 (H) Jacksonville 33-3 2004 (H) Minnesota 27-16 2008 (A) Minnesota 20-12 2012 (H) Minnesota 25-16 2012 (H) Minnesota 25-16 2020 (H) Minnesota 25-16 2020 (H) Minnesota 27-24 (OT)  KANSAS CITY  Won 5, Lost 8, Tied 0 Home 4-2, Away 1-5, Neutral 0-1 1896 (N) Kansas City 23-7 5 1970 (H) Minnesota 27-10 1991 (A) Kansas City 10-6 1991 (A) Kansas City 10-6 1991 (A) Kansas City 10-6 1990 (A) Kansas City 10-16 1990 (A) Kansas City 21-17 1991 (A) Kansas City 13-12 2003 (H) Minnesota 30-10 2011 (A) Kansas City 13-12 2015 (H) Minnesota 16-10 2011 (A) Kansas City 13-19 2015 (A) Kansas City 26-23 \$ Super Bowl IV, Jan. 11, 1970  LOS ANGELES CHARGERS  Won 7, Lost 6, Tied 0 Home 5-3, Away 2-3 1971 (A) San Diego 30-14 1975 (H) Minnesota 28-13 1978 (H) San Diego 30-14 1979 (H) Minnesota 28-13 1978 (H) San Diego 30-17 1993 (H) Minnesota 21-17 1999 (H) Minnesota 21-17 1999 (H) Minnesota 21-17 1999 (H) Minnesota 21-17 1999 (H) Minnesota 21-17 1990 (H) Minnesota 21-17 1991 (M) Minnesota 21-17	1976 (A) Minnesota 29-7 1979 (H) Miami 27-12 1982 (A) Miami 22-14 1988 (A) Miami 22-14 1988 (A) Miami 22-14 1988 (A) Miami 22-14 1988 (A) Miami 22-14 1988 (A) Miami 22-14 1988 (A) Miami 24-20 2000 (H) Minnesota 38-3-5 2018 (H) Minnesota 20-17 2016 (A) Miami 24-20 2010 (H) Miami 24-20 2010 (H) Miami 24-5 2018 (H) Minnesota 41-17 *Super Bowl VIII, Jan. 13, 1974  NEW ENGLAND  Won 4, Lost 9, Tied 0 Home 2-3, Away 2-5 1970 (A) Minnesota 35-14 1974 (H) New England 27-23 1988 (H) Minnesota 36-6 1979 (A) New England 26-20 (07) 1994 (A) New England 26-20 (07) 1995 (H) Minnesota 21-13 2000 (A) Minnesota 21-13 2000 (A) Minnesota 21-13 2000 (A) Minnesota 21-13 2000 (A) New England 31-7 2006 (H) New England 31-7 2010 (A) New England 31-7 2010 (A) New England 31-7 2010 (A) New England 31-7 2018 (A) New England 31-7 2018 (A) New England 31-7 1970 (H) Minnesota 25-10 1977 (H) Minnesota 25-10 1977 (H) Minnesota 25-10 1977 (H) Minnesota 25-10 1977 (H) Minnesota 29-9 1975 (A) Minnesota 20-7 1976 (A) Minnesota 20-7
2001 (H) Jacksonville 33-3 2004 (H) Minnesota 27-16 2008 (A) Minnesota 30-12 2012 (H) Minnesota 25-23 (OT) 2016 (A) Minnesota 25-23 (OT) 2016 (A) Minnesota 25-24 (OT) 2020 (H) Minnesota 27-24 (OT)  KANSAS CITY  Won 5, Lost 8, Tied 0 Home 4-2, Away 1-5, Neutral 0-1 1896 (N) Kansas City 23-7 5 1970 (H) Minnesota 27-10 1991 (A) Kansas City 10-6 1990 (A) Kansas City 10-6 1990 (A) Kansas City 10-6 1990 (A) Kansas City 10-6 1990 (A) Kansas City 10-2 1993 (H) Minnesota 30-10 1993 (H) Minnesota 30-10 1993 (H) Minnesota 45-2 2003 (H) Minnesota 45-2 2007 (A) Kansas City 31-28 2001 (A) Kansas City 22-17 2019 (A) Kansas City 22-17 2019 (A) Kansas City 22-17 2019 (A) Kansas City 23-19 2011 (A) Kansas City 23-19 2015 (H) Minnesota 45-20 2016 (A) Kansas City 31-31 2019 (A) Kansas City 31-31 2019 (A) Kansas City 31-7 2019 (A) Kansas City 24-17 2019 (A) Kansas City 31-7 1971 (A) San Diego 30-14 1975 (H) Minnesota 33-3 1971 (A) San Diego 30-17 1993 (H) San Diego 30-17 2019 (A) Minnesota 35-17 2011 (A) San Diego 24-17 2015 (H) Minnesota 31-14 2021 (A) Minnesota 31-14	1976 (A) Minnesota 29-7 1979 (H) Miami 27-12 1982 (A) Miami 22-14 1988 (A) Miami 22-14 1988 (A) Miami 22-14 1988 (A) Miami 22-14 1988 (A) Miami 22-14 1988 (A) Miami 24-20 2000 (H) Minnesota 38-35 2000 (H) Minnesota 38-37 2010 (A) Minnesota 20-17 2010 (A) Minnesota 20-17 2010 (A) Minnesota 41-17 2010 (A) Minnesota 41-17 2010 (A) Minnesota 35-14 1974 (H) New England 27-23 1988 (H) Minnesota 35-6 1991 (A) New England 27-23 1998 (H) Minnesota 23-18 2000 (A) Minnesota 21-13 2000 (A) New England 30-7 2016 (H) New England 30-7 2016 (H) New England 31-7 2010 (A) New England 24-17 2011 (A) New England 24-17 2011 (A) New England 24-17 2011 (A) New England 24-17 2011 (A) New England 24-17 2011 (A) New England 24-17 2011 (A) New England 24-17 2011 (A) Minnesota 23-19 1976 (A) Minnesota 23-19 1977 (H) Minnesota 23-19 1978 (A) New Orleans 20-7 1976 (A) Minnesota 23-19 1977 (A) Minnesota 23-19 1977 (A) Minnesota 23-10 1977 (B) Minnesota 23-10 1978 (B) New Orleans 31-24
2001 (H) Jacksonville 33-3 2004 (H) Minnesota 27-16 2008 (A) Minnesota 20-12 2012 (H) Minnesota 25-16 2012 (H) Minnesota 25-23 (OT) 2016 (A) Minnesota 25-24 (OT) 2016 (A) Minnesota 25-36 2020 (H) Minnesota 25-16 2020 (H) Minnesota 25-16 2016 (H) Minnesota 25-16 2017 (H) Minnesota 27-10 2019 (A) Kansas City 23-7 5 2019 (H) Minnesota 27-10 2019 (A) Kansas City 10-6 2019 (A) Kansas City 10-6 2019 (A) Kansas City 10-6 2019 (A) Kansas City 21-2 2010 (A) Kansas City 21-2 2010 (A) Kansas City 21-2 2011 (A) Kansas City 21-2 2011 (A) Kansas City 21-2 2011 (A) Kansas City 21-2 2011 (A) Kansas City 21-2 2015 (H) Minnesota 26-10 2019 (A) Kansas City 22-17 2015 (H) Minnesota 16-10 2019 (A) Kansas City 26-23 2 Super Bowl IV, Jan. 11, 1970 2019 (A) Kansas City 26-23 2 Super Bowl IV, Jan. 11, 1970 2019 (A) Kansas City 26-23 2 Super Bowl IV, Jan. 11, 1970 2019 (A) Kansas City 26-23 2 Super Bowl IV, Jan. 11, 1970 2019 (A) Kansas City 26-23 2 Super Bowl IV, Jan. 11, 1970 2019 (A) Minnesota 28-13 2019 (A) Minnesota 28-13 2019 (A) Minnesota 28-13 2019 (A) San Dilego 30-14 2019 (A) San Dilego 24-77 2001 (A) San Dilego 24-77 2001 (A) San Dilego 24-77 2001 (A) Minnesota 39-10 2011 (A) Minnesota 39-10	1976 (A) Minnesota 29-7 1979 (H) Miami 27-12 1982 (A) Miami 22-14 1988 (A) Miami 22-14 1988 (A) Miami 22-14 1988 (A) Miami 22-14 1988 (A) Miami 22-14 1988 (A) Miami 24-20 2000 (H) Minnesota 38-3-5 2010 (H) Minnesota 20-17 2010 (A) Miami 24-20 2010 (H) Miami 24-20 2010 (H) Miami 24-5 2018 (H) Minnesota 41-17 *Super Bowl VIII, Jan. 13, 1974  NEW ENGLAND  Won 4, Lost 9, Tied 0 Home 2-3, Away 2-5 1970 (A) Minnesota 35-14 1974 (H) New England 27-23 1988 (H) Minnesota 36-6 1979 (A) Minnesota 21-13 2000 (A) Mex England 26-20 (07) 1994 (A) New England 26-20 (07) 1995 (H) Minnesota 21-18 2000 (A) Minnesota 21-18 2000 (A) Minnesota 21-18 2000 (A) We England 24-17 2006 (H) New England 37-7 2010 (A) New England 38-18 2014 (H) New England 31-7 2016 (A) New England 31-7 2016 (A) New England 31-7 2016 (A) New England 31-7 2018 (A) New England 32-10 1970 (H) Minnesota 25-10 1977 (H) Minnesota 25-10 1977 (H) Minnesota 25-10 1977 (H) Minnesota 29-9 1975 (A) Minnesota 20-7 1976 (A) Minnesota 20-7 1976 (A) Minnesota 20-7 1978 (A) Minnesota 20-7 1978 (A) Minnesota 21-20
2001 (H) Jacksonville 33-3 2004 (H) Minnesota 27-16 2008 (A) Minnesota 30-12 2012 (H) Minnesota 25-16 2012 (H) Minnesota 25-23 (OT) 2016 (A) Minnesota 25-24 (OT) 2016 (A) Minnesota 25-36 2020 (H) Minnesota 25-36 2020 (H) Minnesota 25-36 2020 (H) Minnesota 25-36 2016 (H) Minnesota 27-10 2017 (H) Minnesota 27-10 2019 (A) Kansas City 20-6 2019 (A) Kansas City 10-6 2019 (A) Kansas City 10-6 2019 (A) Kansas City 21-2 2010 (A) Kansas City 21-2 2010 (A) Kansas City 21-2 2011 (A) Kansas City 21-2 2011 (A) Kansas City 21-2 2011 (A) Kansas City 21-2 2015 (H) Minnesota 30-10 2019 (A) Kansas City 22-17 2015 (H) Minnesota 16-10 2019 (A) Kansas City 21-2 2019 (A) Kansas City 21-2 2019 (A) Kansas City 21-2 2019 (A) Kansas City 21-2 2019 (A) Kansas City 31-2 2019 (A) Kansas City 31-2 2019 (A) Minnesota 31-3 21 (A) San Dilego 30-14 2175 (H) Minnesota 28-13 2184 (H) San Dilego 30-17 2193 (H) Minnesota 33-31 2184 (H) San Dilego 30-17 2193 (H) Minnesota 31-17 2193 (H) Minnesota 31-17 2193 (H) Minnesota 31-17 2193 (H) Minnesota 31-17 2101 (A) San Dilego 30-17 2103 (A) San Dilego 30-17 2103 (A) San Dilego 30-17 2103 (A) San Dilego 30-17 2103 (A) San Dilego 30-17 2103 (A) San Dilego 30-17 2103 (A) San Dilego 30-17 2103 (A) San Dilego 30-17 2103 (A) San Dilego 30-17 2103 (A) San Dilego 30-17 2103 (A) San Dilego 30-17 2103 (A) San Dilego 30-17 2104 (A) Minnesota 33-31 2104 (A) Minnesota 33-31 2105 (H) Minnesota 33-31 2107	1976 (A) Minnesota 29-7 1979 (H) Miami 27-12 1982 (A) Miami 22-14 1988 (A) Miami 22-14 1988 (A) Miami 22-14 1988 (A) Miami 22-14 1988 (A) Miami 22-14 1988 (A) Miami 24-7 2000 (H) Minnesota 38-3-5 2010 (H) Minnesota 20-17 2010 (A) Miami 24-20 2010 (H) Miami 24-20 2010 (H) Miami 24-5 2018 (H) Minnesota 41-17 *Super Bowl VIII. Jan. 13, 1974  NEW ENGLAND  Won 4, Lost 9, Tied 0 Home 2-3, Away 2-5 1970 (A) Minnesota 35-14 1974 (H) New England 37-14 1974 (H) New England 27-23 1988 (H) Minnesota 36-6 1997 (H) Minnesota 23-18 2000 (A) New England 26-20 (07) 1994 (A) New England 26-20 (07) 1995 (H) Minnesota 21-13 2000 (A) New England 31-7 2006 (H) New England 31-7 2006 (H) New England 31-7 2010 (A) New England 31-7 2018 (A) New England 31-7 1970 (H) Minnesota 21-19 1971 (A) Minnesota 23-10 1977 (H) Minnesota 25-0 1977 (H) Minnesota 29-9 1978 (A) Ninnesota 20-17 1976 (A) Minnesota 20-19 1978 (A) Ninnesota 20-19 1978 (A) Minnesota 20-19
2001 (H) Jacksonville 33-3 2004 (H) Minnesota 27-16 2008 (A) Minnesota 20-12 2012 (H) Minnesota 25-16 2012 (H) Minnesota 25-26 (OT) 2016 (A) Minnesota 25-16 2020 (H) Minnesota 27-24 (OT)  KANSAS CITY  Won 5, Lost 8, Tied 0 Home 4-2, Away 1-5, Neutral 0-1 1959 (N) Kansas City 23-7 5 1970 (H) Minnesota 27-10 1991 (A) Kansas City 10-6 1991 (A) Kansas City 10-6 1999 (A) Kansas City 10-6 1999 (A) Kansas City 10-6 1999 (A) Kansas City 31-28 2003 (H) Minnesota 30-10 1996 (H) Kansas City 31-28 2003 (H) Minnesota 16-10 2011 (A) Kansas City 13-12 2011 (A) Kansas City 13-12 2011 (A) Kansas City 13-19 2019 (A) Kansas City 26-23 5 Super Bowl IV, Jan. 11, 1970  LOS ANGELES CHARGERS Won 7, Lost 6, Tied 0 Home 5-3, Away 2-3 1971 (A) San Diego 30-14 1975 (H) Minnesota 33-31 1984 (H) San Diego 13-7 1981 (A) Minnesota 33-31 1984 (H) San Diego 14-73 1999 (H) Minnesota 31-7 1999 (H) Minnesota 31-17 1993 (H) Minnesota 31-17 1999 (H) Minnesota 31-17 1999 (H) Minnesota 31-17 1999 (H) Minnesota 31-17 1999 (H) Minnesota 31-17 2001 (A) San Diego 24-17 2001	1976 (A) Minnesota 29-7 1979 (H) Miami 27-12 1982 (A) Miami 22-14 1988 (A) Miami 22-14 1988 (A) Miami 22-14 1988 (A) Miami 22-14 1988 (A) Miami 22-14 1988 (A) Miami 24-20 2000 (H) Minnesota 38-35 2000 (H) Minnesota 38-37 2010 (A) Minnesota 20-17 2010 (A) Minnesota 20-17 2010 (H) Miami 14-10 2011 (A) Minnesota 41-17 2010 (A) Minnesota 41-17 2010 (A) Minnesota 35-14 1974 (H) New England 27-23 1988 (H) Minnesota 35-6 1991 (A) New England 27-23 1998 (H) Minnesota 23-18 2000 (A) Minnesota 21-13 2000 (A) New England 30-7 2018 (A) New England 24-17 2010 (A) New England 24-17 2010 (A) New England 24-17 2010 (A) New England 24-17 2010 (A) New England 24-17 2011 (A) New England 24-17 2011 (A) New England 24-17 2011 (A) New England 24-17 2011 (A) New England 24-17 2011 (A) New England 24-17 2011 (A) New England 24-17 2012 (A) New England 24-17 2013 (A) New England 24-17 2016 (A) Minnesota 23-3-0 1977 (H) Minnesota 23-10 1977 (H) Minnesota 23-10 1977 (H) Minnesota 23-10 1977 (H) Minnesota 23-10 1977 (A) Minnesota 23-10 1978 (A) New Orleans 31-24 1980 (A) Minnesota 20-0 1983 (H) New Orleans 31-24
2001 (H) Jacksonville 33-3 2004 (H) Minnesota 27-16 2008 (A) Minnesota 20-12 2012 (H) Minnesota 25-6 2012 (H) Minnesota 25-6 2020 (H) Minnesota 25-6 2020 (H) Minnesota 25-6 2020 (H) Minnesota 27-24 (OT)  KANSAS CITY  Won 5, Lost 8, Tied 0 Home 4-2, Away 1-5, Neutral 0-1 1859 (N) Kansas City 23-7 1870 (H) Minnesota 27-10 1891 (A) Kansas City 10-6 1892 (A) Kansas City 10-6 1893 (A) Kansas City 10-6 1893 (A) Kansas City 10-6 1893 (A) Kansas City 13-12 1893 (H) Minnesota 30-10 1893 (H) Kansas City 31-28 2003 (H) Minnesota 30-10 1894 (A) Kansas City 13-12 2007 (A) Kansas City 13-12 2007 (A) Kansas City 13-12 2007 (A) Kansas City 22-17 2015 (H) Minnesota 16-10 2019 (A) Kansas City 13-12 2019 (A) Kansas City 26-23 5 Super Bowl IV, Jan. 11, 1970  LOS ANGELES CHARGERS  Won 7, Lost 6, Tied 0 Home 5-3, Away 2-3 1971 (A) San Diego 30-14 1975 (H) Minnesota 28-13 1985 (H) Minnesota 33-31 1895 (H) Minnesota 31-17 1999 (H) Minnesota 35-17 2011 (A) San Diego 41-7 2015 (H) Minnesota 35-17 2011 (A) San Diego 41-7 2015 (H) Minnesota 31-14 2011 (A) San Diego 41-7 2015 (H) Minnesota 31-14 2011 (A) San Diego 41-7 2011 (A) Minnesota 31-14 2011 (A) Los Angeles 31-17 (H) Minnesota 31-14 (H) Minnesota 27-20  LOS ANGELES RAMS  Won 27, Lost 18, Tiled 2 Home 16-4-2, Away 11-14 1961 (A) Los Angeles 31-17 (H) Minnesota 27-21	1976 (A) Minnesota 29-7 1979 (H) Miami 27-12 1982 (A) Miami 22-14 1988 (A) Miami 22-14 1988 (A) Miami 22-14 1988 (A) Miami 22-14 1988 (A) Miami 22-14 1988 (A) Miami 24-7 2000 (H) Minnesota 38-3-5 2010 (H) Minnesota 20-17 2010 (A) Miami 24-20 2010 (H) Miami 24-20 2010 (H) Miami 24-20 2010 (H) Miami 24-5 2018 (H) Minnesota 41-17 *Super Bowl VIII. Jan. 13, 1974  NEW ENGLAND  Won 4, Lost 9, Tied 0 Home 2-3, Away 2-5 1970 (A) Minnesota 35-14 1974 (H) New England 27-23 1988 (H) Minnesota 36-6 1979 (A) New England 26-20 (OT) 1994 (A) New England 26-20 (OT) 1994 (A) New England 26-20 (OT) 1995 (H) Minnesota 21-13 2000 (A) Minnesota 21-13 2000 (A) Minnesota 21-13 2000 (A) Minnesota 21-13 2000 (A) New England 34-17 2006 (H) New England 34-17 2006 (H) New England 31-7 2010 (A) New England 31-7 2010 (A) New England 31-7 2010 (A) New England 31-7 2016 (H) New England 32-10 1971 (A) Minnesota 21-19 1973 (A) Minnesota 22-10 1974 (H) Minnesota 23-10 1977 (H) Minnesota 23-10 1977 (A) Minnesota 23-10 1978 (A) Minnesota 20-1 1978 (A) Minnesota 20-1 1978 (A) Minnesota 20-1 1988 (A) New Orleans 31-24 1988 (A) New Orleans 31-20 1988 (A) New Orleans 31-20 1988 (A) New Orleans 31-20 1988 (H) Minnesota 20-10
2001 (H) Jacksonville 33-3 2004 (H) Minnesota 27-16 2008 (A) Minnesota 20-12 2012 (H) Minnesota 25-16 2012 (H) Minnesota 25-26 (OT) 2016 (A) Minnesota 25-16 2020 (H) Minnesota 27-24 (OT)  KANSAS CITY  Won 5, Lost 8, Tied 0 Home 4-2, Away 1-5, Neutral 0-1 1959 (N) Kansas City 23-7 5 1970 (H) Minnesota 27-10 1991 (A) Kansas City 10-6 1991 (A) Kansas City 10-6 1999 (A) Kansas City 10-6 1999 (A) Kansas City 10-6 1999 (A) Kansas City 31-28 2003 (H) Minnesota 30-10 1996 (H) Kansas City 31-28 2003 (H) Minnesota 16-10 2011 (A) Kansas City 13-12 2011 (A) Kansas City 13-12 2011 (A) Kansas City 13-19 2019 (A) Kansas City 26-23 5 Super Bowl IV, Jan. 11, 1970  LOS ANGELES CHARGERS Won 7, Lost 6, Tied 0 Home 5-3, Away 2-3 1971 (A) San Diego 30-14 1975 (H) Minnesota 33-31 1984 (H) San Diego 13-7 1981 (A) Minnesota 33-31 1984 (H) San Diego 14-73 1999 (H) Minnesota 31-7 1999 (H) Minnesota 31-17 1993 (H) Minnesota 31-17 1999 (H) Minnesota 31-17 1999 (H) Minnesota 31-17 1999 (H) Minnesota 31-17 1999 (H) Minnesota 31-17 2001 (A) San Diego 24-17 2001	1976 (A) Minnesota 29-7 1979 (H) Miami 27-12 1982 (A) Miami 22-14 1988 (A) Miami 22-14 1988 (A) Miami 22-14 1988 (A) Miami 22-14 1988 (A) Miami 22-14 1988 (A) Miami 24-20 2000 (H) Minnesota 38-35 2000 (H) Minnesota 38-37 2010 (A) Minnesota 20-17 2010 (A) Minnesota 20-17 2010 (H) Miami 14-10 2011 (A) Minnesota 41-17 2010 (A) Minnesota 41-17 2010 (A) Minnesota 35-14 1974 (H) New England 27-23 1988 (H) Minnesota 35-6 1991 (A) New England 27-23 1998 (H) Minnesota 23-18 2000 (A) Minnesota 21-13 2000 (A) New England 30-7 2018 (A) New England 24-17 2010 (A) New England 24-17 2010 (A) New England 24-17 2010 (A) New England 24-17 2010 (A) New England 24-17 2011 (A) New England 24-17 2011 (A) New England 24-17 2011 (A) New England 24-17 2011 (A) New England 24-17 2011 (A) New England 24-17 2011 (A) New England 24-17 2012 (A) New England 24-17 2013 (A) New England 24-17 2016 (A) Minnesota 23-3-0 1977 (H) Minnesota 23-10 1977 (H) Minnesota 23-10 1977 (H) Minnesota 23-10 1977 (H) Minnesota 23-10 1977 (A) Minnesota 23-10 1978 (A) New Orleans 31-24 1980 (A) Minnesota 20-0 1983 (H) New Orleans 31-24

1000	411	M'
1990 1991	(H) (A)	Minnesota 32-3 New Orleans 26-0
1993		
1994		Minnesota 21-20
1995		Minnesota 43-24
1998	(H)	Minnesota 31-24
2000		
2000	(A)	
2001	(A)	
2002	(A)	
2005	(H)	
2008	(A)	Minnesota 30-27
2009	(A)	
		New Orleans 14-9
2011		
		New Orleans 20-9
2017		Minnesota 29-19
		Minnesota 29-24 **
2018	(H)	New Orleans 30-20
2019	(A)	Minnesota 26-20 (OT)*
2020	(A)	New Orleans 52-33
		/ild Card Game
**N	FC D	ivisional Playoff Game
***N	FC C	hampionship Game
NEW	v	ORK GIANTS
vvon	1/. L	ost 12. Tied 0

# Home 8-5, Away 9-7

Minnesota 30-21 1965 Minnesota 40-14 Minnesota 27-24 1967 New York 24-23 1969 Minnesota 17-10 1971 Minnesota 31-7 1976 Minnesota 24-7 New York 22-20 1986 1989 New York 24-14 New York 23-15 1990 (A) (A) New York 17-10 1993 Minnesota 27-10 1994 1996 (A) New York 15-10 1997 (A) Minnesota 23-22 Minnesota 34-17 1999

New York 41-0 \*\*\* 2000 2001 Minnesota 28-16 2002 New York 27-20 2003 New York 29-17 2004 New York 34-13 2005 Minnesota 24-21 2007 Minnesota 41-17

2008

Minnesota 20-19 2009 Minnesota 44-7 2010 New York 21-3 @ 2013 New York 23-7 Minnesota 49-17 2015 (H) Minnesota 24-10 (A) Minnesota 28-10 2016 NFC Wild Card Game

### \*\*\*NFC Championship Gam @at Ford Field in Detroit, MI **NEW YORK JETS**

#### Won 3, Lost 8, Tied 0 Home 2-3, Away 1-5 1970 (A) New York 20-10

(H) Minnesota 29-21 1979 New York 14-7 New York 42-14 1982 New York 31-21 1994 1997 New York 23-21 (A) (H) (H) (H) (A) 2002 New York 20-7 New York 26-13 New York 29-20 2006 2010 Minnesota 30-24 (OT) Minnesota 37-17 2014

#### OAKLAND

Won 6, Lost 10, Tied 0

Home 4-4, Away 2-5, Neutral 0-1 (H) Minnesota 24-16 1973 1976 Oakland 32-14 \$ 1977 Oakland 35-13 Oakland 27-20 (H) (A) Oakland 36-10 1981 1984 Los Angeles 23-20 Minnesota 31-20 Los Angeles 28-24 Los Angeles 24-7 1990 1993 (A) Minnesota 16-13 (OT) 1996 Nakland 22-17 Oakland 28-18 2003 2007 Minnesota 29-22 2011 Oakland 27-21 2015 (A) Minnesota 30-14 2019 (H) Minnesota 34-14

### **PHILADELPHIA**

# Won 15, Lost 14, Tied 0 Home 8-4, Away 7-10

1962 (H) Minnesota 31-21 1963 (A) Minnesota 34-13

\$ Super Bowl XI, Jan. 9, 1977

סטכו	(A)	MITTHESOLA 24-17
1971	(A)	Minnesota 13-0
1973	(H)	Minnesota 28-21
1976	(A)	Minnesota 31-12
1978	(H)	Minnesota 28-27
1980	(H)	Philadelphia 42-7
1980	(A)	Philadelphia 31-16 **
1981	(H)	Minnesota 35-23
1984	(A)	Philadelphia 19-17
1985	(A)	
	(H)	Philadelphia 37-35
1988	(H)	Minnesota 23-21
1989	(A)	Philadelphia 10-9
1990	(A)	Philadelphia 32-24
1992	(A)	Philadelphia 28-17
1997	(H)	Minnesota 28-19
2001	(A)	Philadelphia 48-17
2004	(A)	Philadelphia 27-16
	(A)	Philadelphia 27-14 **
2007	(H)	Philadelphia 23-16
2008	(H)	Philadelphia 26-14 *
2010	(A)	
2013	(H)	
2016	(A)	Philadelphia 21-10
2017	(A)	Philadelphia 38-7 ***
2018	(A)	
2019		Minnesota 38-20
*NF	-L W	ild Card Playoff Game visional Playoff Game nampionship Game
**NF	-L Di	visional Playoff Game
^ ^ N	-L Lr	nampionship Game
DITT	CDI	IDCH
71 I I	SBI	URGH

1968 (A) Minnesota 24-17

	25		
Won 10, Lost 9, Tied 0			
Hom	e 5-2	2, Away 4-6, Neutral 1-1	
1962	(A)	Pittsburgh 39-31	
1964	(H)	Minnesota 30-10	
1964	(H)	Minnesota 30-10	

Minnesota 41-27 1969 Minnesota 52-14 (A) (N) Pittsburgh 23-10 1972 1974 Pittsburgh 16-6 \$ 1976 Minnesota 17-6 1980 Pittsburgh 23-17 1983 Minnesota 17-14 1986 Minnesota 31-7 1989 Pittsburgh 27-14 1992 Minnesota 6-3 1995 Minnesota 44-24 (A) Pittsburgh 21-16 2001 Pittsburgh 18-3 2009 Pittsburgh 27-17 Minnesota 34-27 # 2013 (A) (H) Pittsburgh 26-9 2017

Minnesota 36-28 \$ Super Bowl IX, Jan. 12, 1975 # Played in London at Wembley Stadium. Minnesota designated

## SAN FRANCISCO

2021

1990

1991

1997

1994

1995 1997

1997

1999

2003 (H) (A) (A)

2007

# Won 23. Lost 25. Tied 1 Home 15-9, Away 8-16-1 1961 (H) San Francisco 38-24 (A) San Francisco 38-28

San Francisco 21-7 San Francisco 35-12 1962 1963 Minnesota 24-20 Minnesota 45-14 1964 Minnesota 27-22 Minnesota 24-7 1965 Minnesota 42-41 San Francisco 45-24 Tie, 20-20 1966 Minnesota 28-3 San Francisco 27-21 1968 Minnesota 30-20 Minnesota 10-7 1969 San Francisco 17-14 1970 1971 San Francisco 13-9 San Francisco 20-17 1972 1973 1975 Minnesota 17-13 Minnesota 27-17 1976 San Francisco 20-16 1977 Minnesota 28-27 1979 Minnesota 28-22 1983 San Francisco 48-17 San Francisco 51-7 Minnesota 28-21 1984 Minnesota 27-24 (OT) 1986 Minnesota 36-24 \*\* San Francisco 24-21 1987 1988 1988 San Francisco 34-9 San Francisco 41-13 1989

San Francisco 20-17 Minnesota 17-14

San Francisco 20-17 San Francisco 38-19

San Francisco 37-30 San Francisco 28-17

San Francisco 38-22

Minnesota 21-14

Minnesota 40-16

San Francisco 9-3

Minnesota 27-7 Minnesota 27-24

Minnesota 35-7

2012 (H) (A) Minnesota 24-13 San Francisco 20-3 Minnesota 24-16 San Francisco 27-10 \*\* San Francisco 34-26 2015 2018 2010 \*NFC Divisional Playoff Game

#### SEATTLE

Won 6, Lost 13, Tied 0 Home 4-3, Away 2-10 1976 (H) Minnesota 27-21 Seattle 29-28 1978 (A) (H) (A) Seattle 20-12 1984 1987 Seattle 28-17 Minnesota 24-21 1990 1996 2002

Seattle 42-23 Seattle 48-23 2003 Minnesota 34-7 2003 Seattle 27-23 2006 Minnesota 31-13 2009 2012 Minnesota 35-9 Seattle 30-20 (A) Seattle 41-20 2015 Seattle 38-7 Seattle 10-9 \* 2018 (A) Seattle 21-7 2019 (A) Seattle 37-30 (A) (H) 2020 Seattle 27-26

Minnesota 30-17

#### TAMPA BAY

2021

# Won 33, Lost 22, Tied 0 Home 19-9, Away 14-13 1977 (A) Minnesota 9-3

\*NFC Wild Card Game

1978 Tampa Bay 16-10 Minnesota 24-7 1979 Tampa Bay 12-10 Minnesota 23-22 1980 Minnesota 38-30 Minnesota 21-10 1981 (A) Tampa Bay 21-13 Minnesota 25-10 Minnesota 17-10 1982 (A) Minnesota 19-16 (OT) 1983 Tampa Bay 17-12 1984 Tampa Bay 35-21 (A) Minnesota 27-24 1985 (A Minnesota 31-16 Minnesota 26-7 1986 ÌΔ Minnesota 23-10 Minnesota 45-13 Tampa Bay 20-10 Minnesota 23-17 1987 ÌΔĺ 1988 Minnesota 14-13 (A) Minnesota 49-20 Minnesota 17-3 1989 Minnesota 24-10 Tampa Bay 23-20 1990 Tampa Bay 26-13 1991 Minnesota 28-13 Minnesota 26-24 Minnesota 26-20 Minnesota 35-7 1992 (A 1993 Minnesota 15-0 Tampa Bay 23-10 Minnesota 36-13 1994 Tampa Bay 20-17 (OT) 1995 (A) Tampa Bay 20-17 (OT) Minnesota 31-17 1996 (A) Tampa Bay 24-13 Minnesota 21-10 1997 Tampa Bay 28-14 Minnesota 10-6 Α 1998 Minnesota 31-7 (A) Tampa Bay 27-24 1999 Minnesota 21-14 Tampa Bay 24-17 2000 Minnesota 30-23 Tampa Bay 41-13 2001 ÌΗĺ Minnesota 20-16 Tampa Bay 41-14 2002 (A) Tampa Bay 38-24 Tampa Bay 24-13 2005 2008 (A) (H) Tampa Bay 19-13 Tampa Bay 24-20 Tampa Bay 36-17 2011 2012 (A) (H) 2014 Minnesota 19-13 (OT)

#### **TENNESSEE**

2017

Won 9, Lost 5, Tied 0 Home 7-2, Away 2-3 1974 (H) Minnesota 51-10 (H) (A) (H) 1980 Houston 20-16 1983 Minnesota 34-14 1986 Houston 23-10 1989 Minnesota 38-7 1992 Houston 17-13 1995 (H) (A) Minnesota 23-17 (OT) 1998 Minnesota 26-16 2001 Minnesota 42-24 2004 Minnesota 20-3

Minnesota 34-17

2008 (A) 2012 (H) 2016 (A) 2020 (H) Tennessee 30-17 Minnesota 30-7 Minnesota 25-16 Tennessee 31-30

#### WASHINGTON

#### Won 14, Lost 13, Tied 0 Home 7-6, Away 7-7 Minnesota 27-14 1970 Minnesota 19-10 1972 Washington 24-21 Minnesota 27-20 1973 1975 Washington 31-30 Minnesota 35-20 \* 1976 (H) (A) (H) 1980 Minnesota 39-14 1982 Washington 21-7 1984 Washington 31-17 (A) (H) (A) (H) Washington 44-38 (OT) Washington 27-24 (OT) 1986 1987 1987 Washington 17-10 \* Washington 15-13 1992 (H) (H) (H) (H) (A) 1007 Washington 24-7 1993 Minnesota 14-9 Minnesota 41-7 1998 2004 Washington 21-18 2006 Minnesota 19-16 2007 Washington 32-21

(A) (A) (H) 2016 Washington 26-20 Minnesota 38-30 2019 Minnesota 19-9 Super Bowl Tournament \*NFC Wild Card Game

\*\*NFC Divisional Playoff Game \*\*\*NFC Championship Game

Minnesota 17-13

Minnesota 33-26

Minnesota 29-26

Washington 38-26 Minnesota 34-27

2010

2011

2012

2013

2014

# VIKINGS ALUMNI Players must be on active roster for one game to qualify

VIKINGS ALOMINI	layers m	ist be on active roster for one game to	qualify		
AAA		5/78 Birk, Matt, C, Harvard	1998-08	81 Carter, Anthony, WR, Michigan	1985-93
31 Abdullah, Ameer, RB, Nebraska 201		'3 Bishop, Bill, DT, North Texas St.	1961	80 Carter, Cris, WR, Ohio State	1990-01
39 Abdullah, Husain, S, Washington St. 200		9 Bishop, Desmond, LB, California	2013	21 Carter, Dale, CB, Tennessee	2001
50 Abrams, Bobby, LB, Michigan 1993		2 Bishop, Keith, QB, Wheaton	1987	11 Carter, Jason, WR, Texas A&M	2006
			1974-75; '77	86 Carter, Kyle, TE, Penn State	2017
		59 Blair, Matt, LB, Iowa State	1974-85 1990	22/37 Carter, Tyrone, S, Minnesota 56 Carson, Malcolm, G, TennChatt.	2000-02 1984
		58 Blair, Paul, T, Oklahoma State 8/84 Bland, Tony, WR, Florida A&M	1996-98	44 Casper, Dave, TE, Notre Dame	1983
		86 Blanton, Robert, S, Notre Dame	2012-15	16 Cassel, Matt, QB, USC	2013-14
		20 Blue, Greg, S, Georgia	2006	48/89 Cercone, Matt, TE, Arizona St.	2000-02
		4 Bobo, Orlando, G, NE Louisiana	1997-98	87 Chamberlain, Byron, TE, Wayne St.	2001-02
67 Alderman, Grady, T, Detroit 196		32/96 Boireau, Michael, DE, Miami (FL)	2000	23/34 Chapman, Doug, RB, Marshall	2000-03
		66 Bolin, Bookie, G, Mississippi	1968-69	25 Charles, John, S, Purdue	1970
90 Alexander, Derrick, DE, Florida St. 1995		9 Bollinger, Brooks, QB, Wisconsin	2006-07	21 Chavous, Corey, S/CB, Vanderbilt	2002-05
		60 Bolston, Conrad, DT, Maryland	2007	16 Chealander, Hal, QB, Mississippi St.	1974
20/24 Alexander, Mackensie, CB, Clemson 2016-18		3 Bomar, Rhett, QB, Sam Houston St.	2010	85 Chisena, Dan, WR, Penn State	2020-
		3 Bono, Steve, QB, UCLA	1985-86	36 Christopherson, Jim, K/LB, Concordia	1962
		7 Booker, Lorenzo, RB, Florida State	2010-11	62 Christy, Jeff, C, Pittsburgh	1993-99
21 Allen, Asher, CB, Georgia 200	3-11	6 Boone, Alex, G, Ohio State	2016	50 Chukwurah, Patrick, LB/DE, Wyoming	2001-02
69 Allen, Jared, DE, Idaho State 200		11 Boone, David, DE, Eastern Michigan	1974	50/54 Ciurciu, Vinny, LB, Boston College 12 Clabo, Neil, P, Tennessee	2007-08 1975-77
25 Allen, Nate, DB, Texas Southern 1970 21 Allen, Terry, RB, Clemson 1997		23/44 Boone, Mike, RB, Cincinnati 4 Booty, John David, QB, USC	2018-20 2008	12 Clabo, Neil, P, Tennessee 55 Claiborne, Chris, LB, USC	2003-04
84 Allison, Aundrae, WR, East Carolina 2007		17 Borland, Tuf, LB, Ohio State	2021	33 Clark, Jesse, RB, Arkansas	1989-90
	104	8 Bouman, Todd, QB, St. Cloud State	1997-02	89 Clark, Kenny, WR, Central Florida	2003-04
			2017-18, '21	71 Clarke, Ken, DT, Syracuse	1989-91
46 Anderson, Alfred, RB, Baylor 1984		51 Bowie, Larry, G, Purdue	1962-68	81 Clarke, Leon, WR, USC	1963
1 Anderson, Gary, K, Syracuse 1998		52 Boyd, Brent, G, UCLA	1980-86	68 Clemmings, T.J., T, Pittsburgh	2015-16
56 Anderson, Scott, C, Missouri 1974	'76	8 Boyd, Kris, CB, Texas	2019-	92 Clemons, Duane, DE, California	1996-99
86 Angulo, Richard, TE, West. New Mex. 2003	-05	86 Boyd, Malik, CB, Southern	1994	72 Cleveland, Ezra, OL, Boise State	2020-
53 Anno, Sam, LB, USC 1987		30 Boylan, Jim, WR, Washington St.	1963	26 Cobb, Marvin, S, USC	1980
		6 Bradbury, Garrett, C, North Carolina S		63 Cobb, Robert, DE, Texas	1984
		6 Bradford, Ronnie, S, Colorado	2002	89 Coffman, Paul, TE, Kansas State	1988
	011	8 Bradford, Sam, QB, Oklahoma	2016-17	57 Cole, Audie, LB, North Carolina State	2012-16
		O Brady, Jeff, LB, Kentucky	1995-97	92 Cole, Colin, DT, Iowa	2003
19 Aromashodu, Devin, WR, Auburn 201		57 Brailford, Jordan, DE, Oklahoma Stat		52 Cole, Mason, C, Michigan	2021
<ul><li>79 Arrobio, Chuck, T, USC</li><li>58 Ashley, Walker Lee, LB, Penn St. 1983-88;</li></ul>		51 Bramlett, Don, DT, Carson-Newman 54 Brandel, Blake, T, Oregon State	1987 2021	37 Coleman, Al, CB, Tennessee State 91 Coleman, Dan, DE, Murray State	1967 1987
44/48 Asiata, Matt, RB, Utah 201		3 Braxton, David, LB, Wake Forest	1989-90	91 Coleman, Dan, DE, Murray State 8 Coleman, Greg, P, Florida A&M	1978-87
		21 Breeland, Bashaud, CB, Clemson	2021	13 Coley, Stacy, WR, Miami (Fla)	2017-18
		'5 Breitenstein, Bob, T, Tulsa	1967	99/93 Colinet, Stalin, DE, Boston College 1	
		2 Brewer, Jack, S, Minnesota	2002-03	76 Collins, Aviante, T, TCU	2017-
	011	5 Bridgewater, Teddy, QB, Louisville	2014-17	65 Collins, Calvin, G, Texas A&M	2001
49 Ayanbadejo, Obafemi, FB, San Diego St. 1998	-99	4 Brien, Doug, K, California	2002	84 Collins, Dwight, WR, Pittsburgh	1984
92 Ayodele, Remi, DT, Oklahoma	011	13/54 Briggs, Greg, S, Texas Southern	1997-98	59 Collins, Fabray, LB, So. Illinois	1987
<u>B B B</u>	1	34 Brim, James, WR, Wake Forest	1987	2 Colquitt, Britton, P, Tennessee	2019-20
	013 -	14 Brim, Michael, CB, Virginia Union	1989-90	43 Colter, Jeff, CB, Kansas	1984
74 Badger, Brad, G, Stanford 2000			2009-12,'14	79 Compton, Tom, G, South Dakota	2018
5 Bailey, Dan, K, Oklahoma State 2018		6 Brister, Bubby, QB, NE Louisiana	2000	63 Conaty, Billy, C, Virginia Tech	2004
		28 Britt, Charlie, S, Georgia 4 Brock, Tramaine, CB, Belhaven	1964	57 Connelly, Ryan, LB, Wisconsin	2020-
		4 Brock, Tramaine, CB, Belhaven 11 Bromell, Lorenzo, DE, Clemson	2017 2002	83 Conklin, Tyler, TE, Central Michigan 20/31 Cook, Chris, CB, Virginia	2018-21 2010-13
		O Brothers, Kentrell, LB, Missouri	2016-19	33 Cook, Dalvin, RB, Florida State	2010-13
		BO Brown, Bill, RB, Illinois	1962-74	62 Cook, Ryan, T, New Mexico	2006-10
96 Ball, Jerry, DT, SMU 1997		22 Brown, Ivory Lee, RB, Ark Pine Bluf		20 Cooks, Kerry, S, Iowa	1998
99 Ballard, Christian, DT/DE, Iowa 201		0 Brown, Larry, WR, Mankato State	1987	87 Cooper, Adrian, TE, Oklahoma	1994-95
		1 Brown, Mack, RB, Florida	2017	68 Cooper, Jon, C, Oklahoma	2009-10
30 Banks, Antonio, S, Virginia Tech 1998	-00	6 Brown, Norris, TE, Georgia	1983	50 Cooper, Marquis, LB, Washington	2006
23 Banyard, Joe, RB, Texas-El Paso 201		9 Brown, Pat, T, Central Florida	2010-11	63 Cornish, Frank, C, UCLA	1994
		3 Brown, Ralph, CB, Nebraska	2004-05	<ol> <li>Cortez, Jose, K, Oregon State</li> </ol>	2003-04
92 Barker, Roy, DT, No. Carolina 1992-95,		2 Brown, Richard, LB, San Diego St.	1994-96	95 Council, Keith, DE, Hampton	1999
33 Barnes, Bill, RB, Wake Forest 1965		39 Brown, Robert, TE, Alcorn A&M	1971	8 Cousins, Kirk, QB, Michigan State	2018-
		33 Brown, Ted, RB, North Carolina St.	1979-86	55 Cowart, Sam, LB, Florida State 14 Cox. Fred. K. Pittsburgh	2005
		24 Brown, Terry, S, Oklahoma St. 17 Browner, Joey, S, USC	1972-75 1983-91		1963-77 1992-93
		17 Browner, Joey, S, USC 32 Bruer, Bob, TE, Mankato State	1980-84	33 Craig, Roger, RB, Nebraska 84 Craig, Steve, TE, Northwestern	1974-78
32/38 Bass, Anthony, DB, Bethune-Cookman 1998		24 Brune, Larry, S, Rice	1980	73 Crawford, Brian, T, Western Oregon	2001
85 Bates, D'Wayne, WR, Northwestern 2007		3 Bruno, Dave, P, Moraine Valley	1987	95 Crichton, Scott, DE, Oregon State	2014-16
		20 Bryant, Bobby, CB, South Carolina	1967-80	52 Crockett, Henri, LB, Florida State	2002-03
		34 Bryant, Tim, LB, So. Mississippi	1987	87 Crumpler, Carlester, TE, E. Carolina	1999
		4 Buetow, Bart, T, Minnesota	1976-77	77 Culpepper, Brad, DT, Florida	1992-93
47 Baylor, Tim, S, Morgan State 1979		'S Bundra, Mike, DT, USC	1964	12/11 Culpepper, Daunte, QB, UCF	1999-05
27 Beamon, Autry, S, East Texas St. 197!		31 Burleson, Nate, WR, Nevada	2003-05	71 Culpepper, Ed, DT, Alabama	1961
87 Beasley, John, TE, California 196		Burrough, John, DE, Wyoming	1999-00	89 Cunningham, Doug, WR, Rice	1979
		86/27 Burton, Brandon, CB, Utah	2011-12	7 Cunningham, Randall, QB, UNLV	1997-99
		11 Burton, Derek, T, Oklahoma St.	1987 CM 2011 12	67 Cunningham, Rick, T, Texas A&M 15 Cuozzo, Garv. OB. Virginia	1995 1968-71
86 Bedsole, Hal, TE, USC 1964 12 Beebe, Chad, WR, Northern Illinois 2018	21	36/11 Burton, Stephen, WR, West Texas A 22 Butler, Billy, S/RB, TennChattanoos	TIVI ZUII-IZ		1989
		Butler, Duane, S, Illinois State	1997-98	49 Curtis, Travis, S, West Virginia 58 Cutting, Austin, LS, Air Force	2019-20
		66 Byers, Ken, G, Cincinnati	1964-66	D D D	2013-20
78 Bennett, Barry, DE, Concordia 1		50 Bykowski, Carter, T, Iowa State	2014	71/75 Dafney, Bernard, G. Tennessee	1992-94
		13 Bynum, Cameron, S, California	2021	84 Dale, Carroll, WR, Virginia Tech	1973
2 Bennett, Darren, P, no college 2004		C C		50 Dalton, Antico, LB, Hampton	1999
23 Bennett, Michael, RB, Wisconsin 2001	-05	63 Caesar, Ivan, LB, Boston College	1991	63 Daniels, Brian, G, Colorado	2007
56/50 Bercich, Pete, LB, Notre Dame 1995	-00	23 Caleb, Jamie, RB, Grambling	1961	69 Daniels, LeShun, G, Ohio State	1997
61 Berger, Joe, G/C, Michigan Tech 201	I-17 :	23 Calland, Lee, CB, Louisville	1963-65	7 Danmeier, Rick, K, Sioux Falls	1977-83
		S Camarillo, Greg, WR, Stanford	2010-11	27 Dantzler, Cameron, CB, Mississippi St.	
17 Berger, Mitch, P, Colorado 1996		55 Campbell, John, LB, Minnesota	1963-64	32/25 Darden, Tony, CB, Texas Tech	1998
87 Berrian, Bernard, WR, Fresno State 200		C/16 Campball Vally M/D Coc-sis Task	2002 04	71 Darricaus Christian T Virginia Teah	
87 Berrian, Bernard, WR, Fresno State 200 17 Berry, Bob, QB, Oregon 1965-67; '73	-76 8	16/16 Campbell, Kelly, WR, Georgia Tech		71 Darrisaw, Christian, T, Virginia Tech	2021
87 Berrian, Bernard, WR, Fresno State 200 17 Berry, Bob, QB, Oregon 1965-67; '7: 3 Berry, Jordan, P, Eastern Kentucky 21	-76 8 21-	7 Cappleman, Bill, QB, Florida St.	1970	71 Darrisaw, Christian, T, Virginia Tech 82 Daugherty, Ron, WR, Northeastern	1987
87     Berñan, Bernard, WR, Fresno State     200       17     Berry, Bob, QB, Oregon     1965-67; 73       3     Berry, Jordan, P, Eastern Kentucky     2       50     Berry, Ray, LB, Baylor     1983	-76 8 21- -92	7 Cappleman, Bill, QB, Florida St. 7 Carlson, Daniel, K, Auburn	1970 2018	71 Darrisaw, Christian, T, Virginia Tech 82 Daugherty, Ron, WR, Northeastern 40 Davidson, Zach, TE, Central Missouri	1987 2021
87         Berrian, Bernard, WR, Fresno State         200           17         Berry, Bob, QB, Oregon         1965-67; 7:           3         Berry, Jordan, P, Eastern Kentucky         20           5         Berry, Ray, LB, Baylor         198:           45/87/44 Berton, Sean, TE, North Carolina St.         200:	-76 8 21- -92 -04	7 Cappleman, Bill, QB, Florida St. 7 Carlson, Daniel, K, Auburn 89 Carlson, John, TE, Notre Dame	1970 2018 2012-13	71 Darrisaw, Christian, T, Virginia Tech 82 Daugherty, Ron, WR, Northeastern 40 Davidson, Zach, TE, Central Missouri 34 Davis, Brian, CB, Nebraska	1987 2021 1994
87 Berrian, Bernard, WR, Fresno State     200       17 Berry, Bob, QB, Oregon     1965-67; 73       3 Berry, Jordan, P, Eastern Kentucky     2       50 Berry, Ray, LB, Baylor     198.       45/87/44 Berton, Sean, TE, North Carolina St.     200.       21 Bess, Rufus, CB, So. Carolina St.     198.	-76 8 21- -92 -04 8	7 Cappleman, Bill, QB, Florida St. 7 Carlson, Daniel, K, Auburn 89 Carlson, John, TE, Notre Dame 55 Carman, Jon, T, Georgia Tech	1970 2018 2012-13 2002	71 Darrisaw, Christian, T, Virginia Tech 82 Daugherty, Ron, WR, Northeastern 40 Davidson, Zach, TE, Central Missouri 34 Davis, Brian, CB, Nebraska 16 Davis, Davion, WR, Sam Houston St.	1987 2021 1994 2019
87 Berrian, Bernard, WR, Fresno State     200       17 Berry, Bob, QB, Oregon     1965-67; 73       3 Berry, Iordan, P, Eastern Kentucky     20       50 Berry, Ray, LB, Baylor     198.       45/87/44 Berton, Sean, TE, North Carolina St.     200.       1 Bess, Rufus, CB, So. Carolina St.     198.	-76 8 21- -92 -04 -87 8	7 Cappleman, Bill, QB, Florida St. 7 Carlson, Daniel, K, Auburn 89 Carlson, John, TE, Notre Dame	1970 2018 2012-13	71 Darrisaw, Christian, T, Virginia Tech 82 Daugherty, Ron, WR, Northeastern 40 Davidson, Zach, TE, Central Missouri 34 Davis, Brian, CB, Nebraska 16 Davis, Davion, WR, Sam Houston St.	1987 2021 1994

86 Davis, John, TE, Emporia St. 2000	18 Floyd, Michael, WR, Notre Dame 2017	44 Harris, John, S, Arizona St. 1985-86
17/86 Davis, Nick, WR, Wisconsin 2002-03	73/95 Floyd, Sharrif, DT, Florida 2013-17	79 Harris, Mike, T, UCLA 2014-16
58/50 Davis, Rod, LB, Southern Miss. 2004-06	79 Fonoti, Toniu, G, Nebraska 2005	58/99Harris, Napoleon, LB, Northwestern 2005-06, 08
40 Davis, Todd, LB, Sacramento State 2020	62 Foote, Chris, C, USC 1987-91	57 Harris, Paul, LB, USC 1978
51 Davis, Wyatt, G, Ohio State 2021	2 Forbath, Kai, K, UCLA 2016-17	90 Harris, Robert, DE, Southern 1992-94
4 Dawson, Dale, K, E. Kentucky 1987	86 Ford, Chase, TE, Miami (Fla.) 2013-15	32 Harris, Steve, RB, Northern Iowa 1987
86 Dawson, Rhett, WR, Florida State 1973 51 Dean, Larry, LB, Valdosta State 2011-13	44 Foreman, Chuck, RB, Miami (Fla.) 1973-79 67 Fowler, Melvin, C, Maryland 2005	95/91 Harrison, Martin, DE, Washington 1994-96, 99 48 Harrison, Todd, TE, North Carolina St. 1993
51 Dean, Larry, LB, Valdosta State 2011-13 24 Dean, Ted, S, Wichita 1964	67 Fowler, Melvin, C, Maryland 2005 50 Fowlkes, Dennis, LB, West Virginia 1983-85	78 Hartenstine, Mike, DT, Penn State 1987
72 DeGeare, Chris, G, Wake Forest 2010	37 Frampton, Eric, S, Washington State 2007-11	86 Hartwig, Keith, WR, Arizona 1977
55 Del Rio, Jack, LB, USC 1992-95	40 Franckhauser, Tom, S, Purdue 1962-63	12 Harvin, Percy, WR, Florida 2009-12
89 Delaney, Jarrod, WR, TCU 1989	37 Frank, Donald, CB, Winston-Salem 1995	87 Haslerig, Clint, WR, Michigan 1975
85 DeLong, Greg, TE, North Carolina 1995-98	12 Freeman, Josh, QB, Kansas State 2013	88 Hasselbeck, Don, TE, Colorado 1984
27 Demery, Calvin, WR, Arizona State 1972	22 Freeman, Steve, S, Mississippi 1987	89/19 Hatchette, Matthew, WR, Langston 1997-00
28 Denny, Earl, RB, Missouri 1967-68	12 Frerotte, Gus, QB, Tulsa 2003-04, '08	37 Hawkins, Mike, CB, Oklahoma 2006
86 Denson, Al, WR, Florida A&M 1971	83 Frisch, David, TE, Colorado State 1996	58 Hawkins, Rip, LB, North Carolina 1961-65
62 Denton, Bob, DE, Pacific 1961-64	15 Fruechte, Isaac, WR, Minnesota 2016	44 Hayden, Leo, RB, Ohio State 1971
41 DePaola, Andrew, LS, Rutgers 2020-	37 Frye, Phil, RB, California Lutheran 1987	32 Hayes, Ray, RB, Cent. Oklahoma 1961
<ul> <li>Derby, Dean, DB, Washington</li> <li>Devine, Kevin, CB, California</li> <li>1961-62</li> <li>Devine, Kevin, CB, California</li> </ul>	<ul><li>27 Fuller, Corey, CB, Florida State</li><li>29 Fullington, Darrell, S, Miami (Fla.)</li><li>1988-90</li></ul>	36 Hayes, Tae, CB, Appalachian State 2020 90 Hazuga, Jeff, DE, Wisconsin-Stout 2001
27 Devine, Kevin, CB, California 1999 52 Dick, Jim, LB, North Dakota St. 1987	63 Fusco, Brandon, G, Slippery Rock 2011-16	90 Hazuga, Jeff, DE, Wisconsin-Stout 2001 6 Heinicke, Taylor, QB, Old Dominion 2015-16
76 Dickson, Paul, DT, Baylor 1961-70	G G G	56 Henderson, E.J., LB, Maryland 2003-11
14 Diggs, Stefon, WR, Maryland 2015-19	32 Galbreath, Tony, RB, Missouri 1981-83	50 Henderson, Erin, LB, Maryland 2008-13
76 Dill, Scott, T, Memphis 1996-97	66 Gallagher, Frank, G, North Carolina 1973	80 Henderson, John, WR, Michigan 1968-72
86 Dillon, Brandon, TE, Marian 2019-21	6 Gallery, Jim, K, Minnesota 1990	30 Henderson, Keith, RB, Georgia 1992
25 Dillon, Terry, CB, Montana 1963	28 Gallishaw, Laroni, CB, Murray St. 2005	24 Henderson, Wymon, CB, UNLV 1987-88
12 Dils, Steve, QB, Stanford 1979-84	31 Gallman, Wayne, RB, Clemson 2021	87 Hentges, Hale, TE, Alabama 2020
44 D'Imperio, Ryan, FB, Rutgers 2011	90 Galvin, John, LB, Boston College 1989	60 Hernandez, Matt, T, Purdue 1984
25 Dishman, Cris, CB, Purdue 2000	16 Gannon, Rich, QB, Delaware 1987-92	89 Herndon, Chris, TE, Miami (Fla.) 2021
26 Dixon, Ahmad, S, Baylor 2014	2 Garcia, Teddy, K, NE Louisiana 1989	67/64 Herrera, Anthony, G, Tennessee 2004-11
71 Dixon, David, G, Arizona St. 1994-04 13 Doctson, Josh, WR, TCU 2019	54 Garnett, David, LB, Stanford 1993-94; '96	58 Herron, David, LB, Michigan State 2007-08
<ul><li>Doctson, Josh, WR, TCU</li><li>Doleman, Chris, DE/LB, Pittsburgh 1985-93; '99</li></ul>	92 Garnett, Winfield, DT, Ohio State 2001 44 Gault, Billy, CB, Texas Christian 1961	79 Hicks, Artis, G, Memphis 2006-09 43 Hicks, Maurice, RB, North Carolina A&T 2008
84 Donahue, Oscar, WR, San Jose 1962	78 Gay, William, DE, USC 1988	58 Hilgenberg, Wally, LB, Iowa 1968-79
46 Dorn, Myles, S, North Carolina 2021-	42 Gedeon, Ben, LB, Michigan 2017-20	43 Hill, Gary, S, USC 1965
65 Dorsey, Nat, T, Georgia Tech 2004	3 George, Jeff, QB, Illinois 1999	24 Hill, Holton, CB, Texas 2018-20
21 Doss, Mike, S, Ohio State 2007	55 George, Ron, LB, Stanford 1997	10 Hill, King, P-QB, Rice 1968
57 Downs, Devante, LB, California 2018-19	46/66 Gerak, John, TE/G, Penn St. 1993-96	69 Hill, Rashod, T, Southern Mississippi 2016-21
78 Dozier, Dakota, G, Furman 2019-21	32 Gerhart, Toby, RB, Stanford 2010-13	12/13 Hill, Shaun, QB, Maryland 2002-05, '15-16
42 Dozier, D.J., RB, Penn State 1987-91	56 Gersbach, Carl, LB, West Chester 1971-72	89 Hillary, Ira, WR, South Carolina 1990
48 Dozier, Ukee, CB, Minnesota 2005	86 Gillespie, Willie, WR, TennChattanooga 1987	33 Hillman, Ronnie, RB, San Diego State 2016
90 DuBose, B.J., DT, Louisville 2015	42 Gilliam, John, WR, South Carolina St. 1972-75	82 Hilton, Carl, TE, Houston 1986-89
62 Ducasse, Vladimir, G, Massachusetts 2014	20 Gladney, Jeff, CB, Texas Christian 2020	85 Hilton, John, TE, Richmond 1970
56 Dugan, Bill, G, Penn State 1984 83 Dugan, leff, TE, Maryland 2004-10	55 Glenn, Jason, LB, Texas A&M 2006	98 Hinkle, George, DT, Arizona 1992 75/78 Hinton, Chris, T, Northwestern 1994-95
83 Dugan, Jeff, TE, Maryland 2004-10 57 Dumler, Doug, C, Nebraska 1976-77	25 Glenn, Vencie, S, Indiana St. 1992-94 82 Glover, Andrew, TE, Grambling 1997-99	75/78 Hinton, Chris, T, Northwestern 1994-95 68 Hinton, Kyle, G, Washburn 2020
59 Dusbabek, Mark, LB, Minnesota 1989-92	94 Goff, Robert, DT, Auburn 1996	37 Hitchcock, Jimmy, CB, North Carolina 1998-99
45 Dye, Troy, LB, Oregon 2020-	73 Goldberg, Adam, G, Wyoming 2004-05	18 Hoag, Ryan, WR, Gustavus Adolphus 2004
EEE	82 Goodridge, Bob, WR, Vanderbilt 1968	44 Hoard, Leroy, RB, Michigan 1996-99
64 Early, Michael, G, Norfolk State 2002	68 Goodrum, Charles, G, Florida A&M 1972-78	50/54 Hodges, Gerald, LB, Penn State 2013-15
62 Easton, Nick, C, Harvard 2015-17	87/83 Goodwin, Hunter, TE, Texas A&M 1996-98, '02-03	<ol> <li>Holcomb, Kelly, QB, Middle Tenn. St. 2007</li> </ol>
39 Echemandu, Adimchinobe, RB, California 2005	41 Gordon, Charles, CB, Kansas 2006-08	93 Holland, Darius, DT, Colorado 2002
1 Edinger, Paul, K, Michigan St. 2005	87 Gray, MarQueis, TE, Minnesota 2014	85 Holland, John, WR, Tennessee St. 1974
67 Edison, Cornelius, C, Portland State 2017	31 Graham, Scottie, RB, Ohio St. 1993-96	15 Hollins, Alexander, WR, Eastern Illinois 2019
<ul><li>27 Edwards, Brad, S, South Carolina 1988-89</li><li>59 Edwards, Dixon, LB, Michigan St. 1996-98</li></ul>	73 Graves, Rory, T, Ohio State 1993 23 Gray, Torrian, S, Virginia Tech 1997-98	75 Holloway, Randy, DE, Pittsburgh 1978-84 51 Holmberg, Rob, LB, Penn State 1999
36 Edwards, Dovonte, CB, N.C. State 2005-06	50 Grecni, Dick, LB, Ohio 1961	54 Holmes, Bruce, LB, Minnesota 1993
32 Edwards, Jimmy, RB, NE Louisiana 1979	32 Green, Robert, RB, William & Mary 1997	92/90 Holmes, Jalyn, DT, Ohio State 2018-20
91 Edwards, Ray, DE, Purdue 2006-10	25 Greene, Marcellus, CB, Arizona 1984	30 Holt, Issiac, CB, Alcorn State 1985-89
24 Eilers, Pat, S, Notre Dame 1990-91	52 Greenway, Chad, LB, Iowa 2006-16	2 Horan, Mike, P, Long Beach St. 1986
11 Eischied, Mike, P, Upper Iowa 1972-74	97 Griffen, Everson, DE, USC 2010-19, '21	51 Hough, Jim, G, Utah State 1978-86
86 Eley, Clifton, TE, Mississippi St. 1987	23 Griffin, Cedric, CB, Texas 2006-11	55 Houston, Bobby, LB, North Carolina St. 1998
65 Elflein, Pat, C, Ohio State 2017-20	24 Griffith, Robert, S, San Diego St. 1994-01	99 Hovan, Chris, DT, Boston College 2000-04
82 Ellefson, Ben, TE, North Dakota State 2021	73 Grigsby, Otis, DE, Kentucky 2007-08	24 Howard, Bryan, S, Tennessee St. 1982
81 Eller, Carl, DE, Minnesota 1964-78	27/26 Grim, Bob, WR, Oregon St. 1967-71; '76-77	51/99 Howard, David, LB, Long Beach St. 1985-89
8 Elling, Aaron, K, Wyoming 2003-04 72 Ellis, Kenrick, DT, Hampton 2015	47 Groce, Ron, RB, Macalester 1976 41 Guggemos, Neal, DB, St. Thomas 1986-87	91 Howard, Willie, DL, Stanford 2001-02 92 Howell, Leroy, DT, Appalachian St. 1986
72 Ellis, Kenrick, DT, Hampton 2015 40/85 Ellison, Rhett, FB, USC 2012-16	41 Guggemos, Neal, DB, St. Thomas 1986-87 98 Guion, Letroy, DT, Florida State 2008-13	92 Howell, Leroy, DT, Appalachian St. 1986 82 Howry, Keenan, WR, Oregon 2003-05
65/73 Elshire, Neil, DE, Oregon 1981-86	84 Guliford, Eric, WR, Arizona State 1993-94	56/72 Huffman, David, G/T, Notre Dame 1979-83; 85-90
47 Emmanuel, Charles, S, W. Virginia 1997	80 Gustafson, Jim, WR, St. Thomas 1985-90	21 Hughes, Mike, CB, Central Florida 2018-20
39 Epps, Marcus, S, Wyoming 2019	<u>H H H</u>	83 Hultz, Don, DE, Southern Miss. 1963
6 Epstein, Hayden, K, Michigan 2002	72 Haayer, Adam, T, Minnesota 2002, '04	67 Humphrey, Jay, T, Texas 1999
29 Evans, Charles, RB, Clark 1993-98	91/74 Habib, Brian, G, Washington 1988-92	99 Hunter, Danielle, DE, LSU 2015-19
26 Evans, David, CB, Central Arkansas 1986-87	49 Hackbart, Dale, S, Wisconsin 1966-70	25/31 Hunter, Will, S, Syracuse 2005-06
90 Evans, Fred, DT, Texas StSan Marcos 2007-13	90 Haines, John, DT, Texas 1984	76 Hutchinson, Steve, G, Michigan 2006-11
31 Everett, Eric, CB Texas Tech 1992 32 Exum. Antone. S. Virginia Tech 2014-17	28 Haley, Dick, WR, Pittsburgh 1961 55 Hall, Lemanski, LB, Alabama 2000-02	65 Huth, Gerry, G, Wake Forest 1961-63
32 Exum, Antone, S, Virginia Tech 2014-17	55 Hall, Lemanski, LB, Alabama 2000-02 23 Hall, Steven, S, Kentucky 1996	111 84 Iglesias, Juaquin, WR, Oklahoma 2010
51 Farber, Hap, LB, Mississippi 1970	86/28 Hall, Tom, WR, Minnesota 1964-66; 68-69	4 Igwebuike, Donald, K, Clemson 1990
59 Farwell, Heath, LB, San Diego St. 2005-10	40 Hall, Windlan, S, Arizona St. 1976-77	28/43 Iloka, George, S, Boise State 2018, '20
35 Fason, Ciatrick, RB, Florida 2005-06	30 Ham, C.J., FB, Augustana (SD) 2016-	86 Ingram, Darryl, TE, California 1989
54 Faust, Paul, LB, Minnesota 1967	61 Hamilton, Wes, G, Tulsa 1976-85	22 Irvin, Ken, CB/S, Memphis 2003-05
4 Favre, Brett, QB, Southern Mississippi 2009-10	23 Hammonds, Shelly, CB, Penn St. 1995	76 Irwin, Tim, T, Tennessee 1981-93
91 Fears, Willie, DT, Northwestern St. 1990	25 Hampton, Alonzo, CB, Pittsburgh 1990	63 Isidora, Danny, G, Miami (Fla) 2017-18
64 Feasel, Grant, T, Abilene Christian 1984-86	38/20 Hand, Harrison, DB, Temple 2020-	82 Ismail, Qadry, WR, Syracuse 1993-96
42 Felton, Jerome, FB, Furman 2012-14	51 Hanks, Ben, LB, Florida 1996	37 Israel, Ron, DB, Notre Dame 2003
31 Fenney, Rick, RB, Washington 1987-91	45 Hannon, Tom, S, Michigan St. 1977-84 55 Hansen, Don, LB, Illinois 1966-67	25 Jackson Alfred CR San Diago St 1995-96
35 Ferguson, Bob, RB, Ohio State 1963 84 Ferguson, Charley, WR, Tennessee St. 1962	55 Hansen, Don, LB, Illinois 1966-67 63 Hanson, Mark, G, Mankato St. 1987	<ul><li>Jackson, Alfred, CB, San Diego St. 1995-96</li><li>Jackson, Harold, WR, Colorado 1982</li></ul>
89 Ferguson, Robert, WR, Texas A&M 2007-08	50 Hargrove, Jim, LB, Howard Payne 1967-70	76 Jackson, Joe, DT, New Mexico St. 1977
11 Fiedler, Jay, QB, Dartmouth 1998	8 Harnish, Chandler, QB, Northern Illinois 2014	7 Jackson, Tarvaris, QB, Alabama St. 2006-10
32 Fields, Mark, CB, Clemson 2019-	36 Harrell, Sam, RB, E. Carolina 1980-82; 87	83 Jacquet, Nate, WR, San Diego St. 2000-01
85 Finch, Steve, WR, Elmhurst 1987	41 Harris, Anthony, S, Viginia 2015-20	89/13 James, Cedric, WR, TCU 2002
72 Fisk, Jason, DT, Stanford 1995-98		
	35 Harris, Bill, RB, Colorado 1969-70	36 James, Craig, CB, Southern Illinois 2018
29 Fitzgerald, Jamie, CB, Idaho St. 1987	32 Harris, Darryl, RB, Arizona St. 1988	47 James, Dick, RB, Oregon 1965
<ul> <li>Fitzgerald, Jamie, CB, Idaho St. 1987</li> <li>Fitzgerald, Mike, CB, Iowa St. 1966-67</li> </ul>	32 Harris, Darryl, RB, Arizona St. 1988 99 Harris, James, DE, Temple 1993-95	47 James, Dick, RB, Oregon 1965 99 James, Erasmus, DE, Wisconsin 2005-07
29 Fitzgerald, Jamie, CB, Idaho St. 1987	32 Harris, Darryl, RB, Arizona St. 1988	47 James, Dick, RB, Oregon 1965

18 Jefferson, Justin, WR, LSU	2020-	58 Langer, Jim, C, South Dakota St. 1980-81 54 McNeill, Fred, LB, UCLA	1974-85
52 Jenke, Noel, LB, Minnesota	1971	52 Lapham, Bill, C, Iowa 1961 60 McQuaid, Dan, T, UNLV	1988
51 Jenkins, Carlos, LB, Michigan St.	1991-94	77 Larsen, Gary, DT, Concordia 1965-74 32 McWatters, Bill, RB, North Texas	1964
28 Jenkins, Izel, CB, North Carolina St.	1993	82 Lash, Jim, WR, Northwestern 1973-76 87 McWilliams, Johnny, TE, USC	2000
84 Jenkins, Michael, WR, Ohio State	2011-12	65 Lawson, Steve, G, Kansas 1973-75 44/26 Meadors, Nate, CB, UCLA	2019-20
15 Jennings, Greg, WR, Western Michigan		51 Leber, Ben, LB, Kansas State 2006-10 53 Meamber, Tim, LB, Washington	1985
57 Jobko, Bill, LB, Ohio State	1963-65	80 LeCount, Terry, WR, Florida 1979-83; '87 18 Mercer, Mike, K, Arizona St.	1961-62
81 Johnson, Bethel, WR, Texas A&M	2006	32 Lee, Amp, RB, Florida State 1994-96 57 Merriweather, Mike, LB, Pacific	1989-92
14 Johnson, Brad, QB, Florida St. 1992-9		19 Lee, Bob, QB/P, Pacific 1969-72; '75-78 44 Metellus, Josh, S, Michigan	2020-
12 Johnson, Charles, WR, Grand Valley Stat		39 Lee, Carl, CB, Marshall 1983-93 56 Meylan, Wayne, LB, Nebraska	1970
65 Johnson, Charlie, NT, Colorado	1982-84	57 Leman, J, LB, Illinois 2009 98 Micech, Phil, DE, Wisconsin-Platteville	1987
74 Johnson, Charlie, G/T, Oklahoma St.	2011-14	59 Leo, Jim, DE, Cincinnati 1961-62 21 Michel, Tom, RB, East Carolina	1964
75 Johnson, Chase, T, Wyoming	2007	31 Lester, Darrell, RB, McNeese St. 1964 84 Middleton, Dave, WR, Auburn	1961
35 Johnson, Chris, S, San Diego St.	1996	49 Lewis, Dave, RB, Northern Iowa 1987 75 Millard, Keith, DT, Washington St.	1985-91
52 Johnson, Dennis, LB, USC	1980-85	17 Lewis, Greg, WR, Illinois 2009-10 55/59 Miller, Corey, LB, South Carolina	1999
4 Johnson, Eddie, P, Idaho State	2003	87 Lewis, Leo, WR, Missouri 1981-91 87 Miller, Kevin, WR, Louisville	1978-80
41 Johnson, Gene, S, Cincinnati	1961	67 Lichtensteiger, Kory, C, Bowling Green 2009 5 Miller, Larry, QB, Northern Iowa	1987
92 Johnson, George, DE, Rutgers	2012-13	43 Liddiard, Brody, TE/LS, Colorado 2001-03 35 Miller, Robert, RB, Kansas	1975-80
53 Johnson, Henry, LB, Georgia Tech	1980-83	73 Linden, Errol, T, Houston 1962-65 14 Miller, Romaro, QB, Mississippi	2001
94 Johnson, Jaleel, DT, Iowa	2017-20	61/62 Lindsay, Everett, OL, Mississippi 1993-98; '01-03 64 Million, Ted, G, Duke	1987
11 Johnson, Jaymar, WR, Jackson St.	2009-10	21 Lindsey, Jim, RB, Arkansas 1966-72 21 Mills, Bryan, CB, North Carolina Central	2021
89 Johnson, Joe, WR, Notre Dame	1992		2007-09
22 Johnson, Ken, S, Florida A&M	1989-90	76 Lingenfelter, Bob, T, Nebraska 1978 45 Mills, John Henry, FB, Wake Forest	1999
12 Johnson, Lee, P, BYU	2001	55 Livingston, Cliff, LB, UCLA 1962 21 Mincy, Charles, S, Washington	1995
72 Johnson, Marcus, T, Mississippi	2005-08		2006-10
81 Johnson, Olabisi, WR, Colorado State	2019-	76 Liwienski, Chris, T/G, Indiana 1998-05 55 Mitchell, Marvin, LB, Tennessee	2012-13
55 Johnson, Olrick, LB, Florida A&M	1999	71 Loadholt, Phil, T, Oklahoma 2009-15 68 Mitchell, Mel, G, Tennessee St.	1980
48 Johnson, Sammy, RB, North Carolina	1976-78	12/18 Locke, Jeff, P, UCLA 2013-16 87 Mitchell, Myron, WR, AlaBirmingham	2021
97 Johnson, Spencer, DT, Auburn	2004-07	46 Loeffler, Cullen, LS, Texas 2004-14 71 Mitrione, Matt, DT, Purdue	2005
90 Johnson, Toby, DT, Georgia	2016		2002-04
92/96 Johnson, Tom, DT, Southern Miss.	2014-18	8 Longwell, Ryan, K, California 2006-11 90 Molden, Fred, DT, Jackson State	1987
25 Johnson, Tyrell, S, Arkansas State	2008-11	38 Louallen, Fletcher, S, Livingston 1987 11 Mond, Kellen, QB, Texas A&M	2021
51 Johnstone, Lance, DE, Temple	2001-05	75/73Love, DeMarcus, OT, Arkansas 2011-12 94 Monty, Pete, LB, Wisconsin	2001
61 Jones, Brett, C, Regina (Canada)	2018-20	23 Love, Terry, S, Murray State 1987 1 Moon, Warren, QB, Washington	1994-96
15 Jones, Chris, WR, Jackson St.	2005	63 Lowdermilk, Kirk, C, Ohio State 1985-92 45 Moore, Leonard, RB, Jackson St.	1987
26 Jones, Chris, CB, Nebraska	2020	25 Lowe, Omare, S, Washington 2004 36 Moore, Manfred, RB, USC	1977
26 Jones, Clinton, RB, Michigan St.	1967-72	57 Luce, Derrel, LB, Baylor 1979-80 30 Moore, Mewelde, RB, Tulane	2004-07
84 Jones, Hassan, WR, Florida St.	1986-92	75 Lurtsema, Bob, DE, Western Michigan 1971-76 91 Moore, Zach, DE, Concordia-St. Paul	2015
21 Jones, Henry, S, Illinois	2001		2016-19
82 Jones, Mike A., WR, Tennessee St.	1983-85	48 Lynch, Blake, LB, Baylor 2020- 31 Morgan, Don, S, Nevada-Reno	1999-01
89 Jones, Mike L., TE, Texas A&M	1990-91		1985-86
93 Jones II, Patrick, DE, Pittsburgh	2021-	92 Lynch, James, DT, Baylor 2020- 40 Morris, Jack, CB, Oregon	1961
31 Jones, Rushen, CB, Vanderbilt	2003-04	96 Lyon, Billy, DL, Marshall 2003 68 Morris, Mike, C, NE Missouri St.	1991-99
32 Jones, Shawn, S, Georgia Tech	1993	M M M 33 Morrow, Harold, RB, Auburn	1996-02
69 Jones, Wayne, T, Utah	1987	39 Mabin, Dylan, CB, Fordham 2020 96 Mosley, C.J., Missouri	2005
85/43/83/89 Jordan, Andrew, TE, Western		71 MacDonald, Mark, G, Boston College 1985-88 79 Moss, Eric, OL, Ohio State	1997
1994-	97: '99-01		8-04, '10
22 Jordan, Jeff, S, Tulsa	1965-67	69 Malano, Mike, G, San Diego St. 2002 24 Mostardi, Rich, S, Kent State	1961
83 Jordan, Steve, TE, Brown	1982-94		1983-88
1 Joseph, Greg, K, Florida Atlantic	2021-	17 Mann, Maurice, WR, Washington 2006 77 Mullaney, Mark, DE, Colorado St.	1975-87
98 Joseph, Linval, DT, East Carolina	2014-19	4 Manning, Archie, QB, Mississippi 1983-84 24 Munnerlyn, Captain, CB, South Carolina	
33 Josey, Henry, RB, Missouri	2014	4/14 Mannion, Sean, QB, Oregon State 2019- 31 Munsey, Nelson, CB, Wyoming	1978
83 Joyce, Don, DE, Tulane	1961	91 Manusky, Greg, LB, Colgate 1991-93 88 Murphy, Fred, TE, Georgia Tech	1961
KKK		49 Marinaro, Ed, RB, Cornell 1972-75 68 Murphy, Kevin, T, Harvard	2013
51 Kaddu, Josh, LB, Oregon	2014	70 Marshall, Jim, DE, Ohio State 1961-79 19 Murphy, Yo, WR, Idaho	1999
75 Kalil, Matt, T, USC	2012-16	48 Marshall, Larry, S, Maryland 1974 3 Murray, Eddie, K, Tulane	1997
69 Kalis, Todd, G, Arizona State	1988-93	55 Martin, Amos, LB, Louisville 1972-76 25 Murray, Latavius, RB, Central Florida	2017-18
11 Kapp, Joe, QB, California	1967-69	89 Martin, Billy, TE, Georgia Tech 1968 74 Myers, Frank, T, Texas A&M	1978-80
3 Karlis, Rich, K, Cincinnati	1989	56/94/98/57 Martin, Chris, LB, Auburn 1984-88 NNN	
29 Kassulke, Karl, DB, Drake	1963-72	79 Martin, Doug, DE, Washington 1980-89 51/59 Najarian, Pete, LB, Minnesota	1987
48 Katula, Matt, LS, Wisconsin	2011	90 Martin, Steve, DT, Missouri 2004 15 Nance, Martin, WR, Miami (OH)	2006
27 Kearse, Jayron, S, Clemson	2016-19		2003-04
7 Keenum, Case, QB, Houston	2017		2003-04
39 Kellar, Mark, RB, No. Illinois	1976-78	25 Mattison, Alexander, RB, Boise State 2019- 17 Nelson, Ben, WR, Saint Cloud State	2004
25 Kelly, Eric, CB, Kentucky	2001-03	66 Maurer, Andy, G, Oregon 1974-75 1 Nelson, Chuck, K, Washington	1986-88
61 Kelly, Lewis, T/G, South Carolina St.	2001-03		-89;91-92
54 Kendricks, Eric, LB, UCLA	2015-	5 May, Chad, QB, Kansas State 1995 32 Nelson, David, RB, Heidelberg	1984
73 Kennedy, Jimmy, DT, Penn State	2008-10		2000-02
83 Kent, Joey, WR, Tennessee	2000		2003-04
67 Kerin, Zac, G, Toledo	2015-16	23 Mayes, Mike, CB, LSU 1991 53 Newbill, Richard, LB, Miami (Fla.)	1990
43 Keys, Brady, CB, Colorado St.	1967		2004-05
80 Kidd, Keith, WR, Arkansas	1987	73 Mays, Stafford, DT, Washington 1987-88 86 Newman, Pat, WR, Utah State	1990
95 Killings, Cedric, DT, Carson-Newman	2002-03	31/21 McCauley, Marcus, CB, Fresno St. 2007-08 23 Newman, Terence, CB, Kansas State	2015-17
38 King, Caleb, RB, Georgia	2011	33 McClanahan, Brent, RB, Arizona St. 1973-80 18 Newsome, Harry, P, Wake Forest	1990-93
24 King, Phil, RB, Vanderbilt	1965-66		1985-89
89 Kingsriter, Doug, TE, Minnesota	1973-75	15 McCormick, John, QB/P, Massachusetts 1962 91 Ngakoue, Yannick, DE, Maryland	2020-
36 Kirby, John, LB, Nebraska	1964-68	84/80 McCullum, Sam, WR, Montana St. 1974-75; '82-83 47 Nickerson, Hardy, LB, California	2020
35 Kirk, Luther, DB, Illinois State	2020	74 McCurry, Mike, G, Indiana 1987 39 Nickerson, Parry, CB, Tulane	2021
52 Kirksey, William, LB, Southern Miss.	1990	58 McDaniel, Ed, LB, Clemson 1992-01 71 Niehaus, Steve, DT, Notre Dame	1979
40/85 Kleinsasser, Jim, TE/FB, No. Dakota		64 McDaniel, Randall, G, Arizona St. 1988-99 79 Nix, Roosevelt, DT, Cental State	1994
64 Kline, Josh, G, Kent State 4/5 Kluwe, Chris, P, UCLA	2019	47 McDermott, Kevin, LS, UCLA 2015-18 99 Noga, Al, DE, Hawaii 88 McDole, Mardye, WR, Mississippi St. 1981-83 49 Nord, Keith, S, St. Cloud St.	1988-92
25 Knoff, Kurt, S, Kansas	2005-12		1979-85
68 Koch, Greg, G, Arkansas	1979-82 1987		1987 2000
96 Kolodziej, Ross, Wisconsin	2006	39 McElhenny, Hugh, RB, Washington 1961-62 90 Northern, Gabe, DE/LB, LSU 60 McElroy, Reggie, T, West Texas St. 1994 72 Norton, Storm, T, Toledo	2018
26 Kosens, Terry, S, Hofstra	1963	55 McGill, Mike, LB, Notre Dame 1968-70 85 Novoselsky, Brent, TE, Pennsylvania	1989-94
	1969-70	91 McGill, T.Y., DT, North Carolina St. 2021 26 Nwangwu, Kene, RB, Iowa State	2021-
9 Kramer, Tommy, QB, Rice 22 Krause, Paul, S, Iowa	1977-89 1968-79	37 McGriggs, Lamar, S, West. Illinois 1993-94 0 0 0	1991
22 Krause, Paul, S, Iowa 78 Kropog, Troy, G, Tulane	2012	86 McKeever, Marlin, TE, USC 1967 89 Obee, Terry, WR, Oregon 58 McKenzie, Tyrone, LB, South Florida 2012 74 O'Brien, Dave, G, Boston College	1963-64
5 Krueger, Todd, QB, Northern Michigan	1987	74 McKinnie, Bryant, T, Miami (Fla.) 2002-10 96 O'Neal, Andre, LB, Marshall	2001
	138/		
LLL 59 Lacey, Bob, C, North Carolina	1964	21/31 McKinnon, Jerick, RB, Georgia Southern 2014-17 75 O'Neill, Brian, T, Pitt 9 McMahon, Jim, QB, BYU 1993 7 O'Sullivan, J.T., QB, Cal-Davis	2018- 2005
26 Lacey, Jacob, CB, Oklahoma State	2013	26 McMillian, Audray, CB, Houston 1989-93 95 Odenigbo, Ifeadi, DE, Northwestern	2019-20
			2002-05
63 Lacina, Corbin, G, Augustana 21 Lamson, Chuck S, Wyoming	1999-02	12 McMullen, Billy, WR, Virginia 2006 24 Offord, Willie, S, South Carolina	2002-05
21 Lamson, Chuck, S, Wyoming 59 Lamur, Emmanuel, LB, Kansas State			2002-05 2009-11 1987

41 Osborn, Dave, RB, North Dakota 1965-75 17 Osborn, K.J., WR, Miami (Fla.) 2020- 31 Osborne, Clancy, LB, Arizona St. 1961-62		
<ol> <li>Osborn, K.J., WR, Miami (Fla.) 2020-</li> </ol>	58 Rogers, Nick, LB, Georgia Tech 2002-03	44 Snider, Matt, FB, Richmond 2001
	76 Roller, Dave, DT, Kentucky 1979-80	69 Solomon, Ariel, G, Colorado 1996
	47 Rose, George, CB, Auburn 1964-66	54 Solomon, Jesse, LB, Florida State 1986-89
31 Osborne, Clancy, LB, Arizona St. 1961-62 44 Overbaugh, Jeff, LS, San Diego St. 2017	2/18 Rosenfels, Sage, QB, Iowa St. 2009, '11	31 Spencer, Willie, RB, no college 1976
		44/45 Stackhouse, Charles, FB, Mississippi 2003
PPP	28 Rosnagle, Ted, S, Portland St. 1985, 87	34 Starks, Tim, CB, Kent State 1987
88 Page, Alan, DT, Notre Dame 1967-78	37 Ross, Derek, CB, Ohio St. 2004	82 Steele, Robert, WR, North Alabama 1979
24 Page, Jarrad, S, UCLA 2011	68 Rouse, Curtis, G, TennChattanooga 1982-86	26 Steeples, Robert, CB, Memphis 2013
22 Palmer, David, WR/RB, Alabama 1994-00	89 Rowe, Ray, TE, San Diego State 1994	52 Stein, Bob, LB, Minnesota 1975
51 Palmer, Mitch, LS, Colorado State 2000	47 Rowland, Justin, CB, Tex. Christian 1961	3 Stenerud, Jan, K, Montana St. 1984-85
27 Parker, Anthony, CB, Arizona State 1992-94	54 Rubke, Karl, LB, USC 1961	74 Stensrud, Mike, DT, Iowa State 1986
81 Parks, Rickey, WR, ArkPine Bluff 1987	57 Rudd, Dwayne, LB, Alabama 1997-00	73 Stepanek, Joe, DT, Minnesota 1987
95 Parry, David, DT, Stanford 2018	82 Rudolph, Kyle, TE, Notre Dame 2011-20	93 Stephen, Shamar, DT, Connecticut 2014-17, '19-20
40 Paschal, Doug, RB, North Carolina 1980-81	65 Ruether, Mike, C, Texas 1994	95 Stephens, Mac, LB, Minnesota 1991
84 Patterson, Cordarrelle, WR, Tennessee 2013-16	75 Russ, Pat, DT, Purdue 1963	73 Steussie, Todd, T, California 1994-00
79 Patton, Jerry, DT, Nebraska 1971	27 Russell, Brian, S, San Diego State 2002-04	28 Stewart, James, RB, Miami (Fla.) 1995
95 Paup, Bryce, DE, Northern Iowa 2000	48 Rutland, Reggie, CB, Georgia Tech 1987-92	95 Stewart, Mark, LB, Washington 1983-84
	555	
31 Payton, Eddie, RB, Jackson State 1980-82	12 Salisbury, Sean, QB, USC 1990-94	35 Stocker, Luke, TE, Tennessee 2021
24 Pearson, Jayice, S, Washington 1993	73 Samia, Dru, G, Oklahoma 2019-	82 Stonebreaker, Steve, LB/TE, Detroit 1962-63
66 Pentecost, John, G, UCLA 1967	72 Sams, Ron, C, Pittsburgh 1984	94 Strauthers, Thomas, DE, Jackson St. 1989-91
68 Perreault, Pete, G, Long Beach State 1971	89 Sanders, Ken, DE, Howard Payne 1980-81	53 Strickland, Fred, LB, Purdue 1993
31 Perry, Jason, S, North Carolina State 2002	33 Sanford, Jamarca, S, Mississippi 2009-14	77 Stringer, Korey, T, Ohio State 1995-00
22 Pesonen, Dick, CB, Minnesota-Duluth 1961	22 Sapp, Benny, CB, Northern Iowa 2008-09, '11	55 Studwell, Scott, LB, Illinois 1977-90
28 Peterson, Adrian, RB, Oklahoma 2007-16	78 Sapp, Bob, G, Washington 1997-98	65 Sullivan, John, C, Notre Dame 2008-15
66 Peterson, Ken, C, Utah 1961	59 Sauer, Craig, LB, Minnesota 2000	26 Sumner, Charlie, CB, William & Mary 1961-62
7 Peterson, Patrick, CB, LSU 2021-	97 Sawyer, Talance, DE, UNLV 1999-03	64 Sunde, Milt, G, Minnesota 1964-74
28 Phillips, Anthony, CB, Texas A&M-Kingsville 1998	4 Saxon, Mike, P, San Diego St. 1994-95	41 Surratt, Chazz, LB, North Carolina 2021
75/79/91 Phillips, Joe, DT, SMU 1986; '99	68 Schmidt, Roy, G, Long Beach St. 1971	94 Sverchek, Paul, DT, Cal-Poly SLO 1984
58 Pierce, Michael, DT, Samford 2021	54 Schmitz, Bob, LB, Montana 1966	52 Swain, Bill, LB, Oregon 1964
22 Pinner, Artose, RB, Kentucky 2006	85 Schnelker, Bob, TE, Bowling Green 1961	29 Swain, John, CB, Miami 1981-84
63 Ploeger, Kurt, DT, Gustavus Adolphus 1987	60 Schreiber, Adam, C, Texas 1990-93	67 Swilley, Dennis, C, Texas A&M 1977-83; 85-87
86 Poage, Ray, TE, Texas 1963	53 Schuh, Jeff, LB, Minnesota 1986	<u>TTT</u>
29 Poltl, Randy, S, Stanford 1974	76 Schwartz, Geoff, G, Oregon 2012	38 Tahi, Naufahu, FB, BYU 2006-10
7 Ponder, Christian, QB, Florida St. 2011-14	41 Scott, Carey, CB, Kentucky St. 2002	55 Talley, Darryl, LB, West Virginia 1996
52 Porter, Ron, LB, Idaho 1973	98 Scott, Darrion, DE, Ohio St. 2004-07	20 Tankersley, Cordrea, CB, Clemson 2020
24 Powell, Art, WR, San Jose St. 1968	50 Scott, Randy, LB, Alabama 1987	44 Tapeh, Thomas, FB, Minnesota 2008
83 Powers, John, TE, Notre Dame 1966	38 Scott, Todd, S, SW Louisiana 1991-94	10 Tarkenton, Fran, QB, Georgia 1961-66; '72-78
27 Prater, Shaun, CB, Iowa 2013-15	13 Scribner, Bucky, P, Kansas 1987-89	33 Tate, Ben, RB, Auburn 2014
		28/83 Tate, Robert, CB/WR, Cincinnati 1997-01
39 Price, Jabari, CB, North Carolina 2014-16	57 Sendlein, Robin, LB, Texas 1981-84	66 Tausch, Terry, G, Texas 1982-88
40 Prior, Anthony, CB, Washington St. 1996-97	81 Senser, Joe, TE, West Chester St. 1979-84	29 Taylor, Chester, RB, Toledo 2006-09
28 Provost, Ted, CB, Ohio State 1970	29 Serwanga, Wasswa, CB, UCLA 2000-01	90 Taylor, Eric, DE, Memphis 2005
83 Pruitt, MyCole, TE, Southern Illinois 2015-16	45 Sharockman, Ed, CB, Pittsburgh 1962-72	89 Taylor, Travis, WR, Florida 2005-06
66 Pyle, Palmer, G, Michigan St. 1964	11 Sharpe, Tajae, WR, Massachusetts 2020	37 Teal, Willie, CB, LSU 1980-86
000	42 Sharper, Darren, S, William & Mary 2005-08	67 Teeter, Mike, DT, Michigan 1991
4 Quigley, Ryan, P, Boston College 2017	14 Shaw, George, QB, Oregon 1961	46 Tennell, Derek, TE, UCLA 1992-93
92 Quinn, Kelly, LB, Michigan St. 1987	25 Shaw, Terrance, CB, S.F. Austin 2004	27 Thibodeaux, Keith, CB, Northwestern St. 1999-01
RRR	73 Shay, Jerry, DT, Purdue 1966-67	19 Thielen, Adam, WR, Minnesota State 2014-
64 Rabold, Mike, G, Indiana 1961-62	59 Sheppard, Ashley, LB, Clemson 1993-95	35 Thomas, Andre, RB, Mississippi 1987
93 Randle, John, DT, Texas A&I 1990-00	35 Sherels, Marcus, CB, Minnesota 2010-19	97 Thomas, Henry, DT, LSU 1987-94
34 Randolph, Al, CB, Iowa 1973	43 Sherman, Will, WR, St. Mary's 1961	42/43 Thomas, Orlando, S, SW Louisiana 1995-01
28 Rashad, Ahmad, WR, Oregon 1976-82	81 Shiancoe, Visanthe, TE, Morgan State 2007-11	32 Thomas, Roc, RB, Jacksonville State 2018
52 Rasmussen, Randy, G, Minnesota 1987-89	77 Shields, Lebron, DE, Tennessee 1961	94 Thornton, John, DT, Cincinnati 1993
	82/86 Shuler, Mickey, TE, Penn State 2010-11	87/83 Tice, Mike, TE, Maryland 1992-93; '95
30/41 Raymond, Mistral, S, South Florida 2011-14		
30/41 Raymond, Mistral, S, South Florida 2011-14 11 Reaves, John, QB, Florida 1979	3 Siemian, Trevor, QB, Northwestern 2018	74 Tilleman, Mike, DT, Montana 1966
11 Reaves, John, OB, Florida 1979 22 Redwine, Jarvis, RB, Nebraska 1981-83	3 Siemian, Trevor, QB, Northwestern 2018 50 Siemon, Jeff, LB, Stanford 1972-82	53 Tingelhoff, Mick, C, Nebraska 1962-78
11       Reaves, John, QB, Florida       1979         22       Redwine, Jarvis, RB, Nebraska       1981-83         27       Reed, Bob, RB, Pacific       1962-63		
11 Reaves, John, OB, Florida 1979 22 Redwine, Jarvis, RB, Nebraska 1981-83	50 Siemon, Jeff, LB, Stanford 1972-82	53 Tingelhoff, Mick, C, Nebraska 1962-78 51 Tobey, Dave, LB, Oregon 1966-67
11     Reaves, John, QB, Florida     1979       22     Redwine, Jarvis, RB, Nebraska     1981-83       27     Reed, Bob, RB, Pacific     1962-63       91     Reed, D'Aundre, DE, Arizona     2011-12	50         Siemon, Jeff, LB, Stanford         1972-82           69         Simkus, Arnold, DT, Michigan         1967           75         Simpson, Howard, T, Auburn         1964	53 Tingelhoff, Mick, C, Nebraska       1962-78         51 Tobey, Dave, LB, Oregon       1966-67         29 Todman, Jordan, RB, Connecticut       2011
11         Reaves, John, QB, Florida         1979           22         Redwine, Jarvis, RB, Nebraska         1981-83           27         Reed, Bob, RB, Pacific         1962-63           91         Reed, D'Aundre, DE, Arizona         2011-12           86         Reed, Jake, WR, Grambling         1991-99;01	50 Siemon, Jeff, LB, Stanford 1972-82 69 Simkus, Arnold, DT, Michigan 1967 75 Simpson, Howard, T, Auburn 1964 81 Simpson, Jerome, WR, Coastal Carolina 2012-14	53 Tingelhoff, Mick, C, Nebraska         1962-78           51 Tobey, Dave, LB, Oregon         1966-67           29 Todman, Jordan, RB, Connecticut         2011           94 Tomilinson, Dalvin, DT, Alabama         2021
11. Reaves, John, QB, Florida     1979       22. Redwine, Jarvis, RB, Nebraska     1981-83       27. Reed, Bob, RB, Pacific     1962-63       91. Reed, D'Aundre, DE, Arizona     2011-21       81. Reed, Jake, WR, Grambling     1991-99;01       32. Reed, Oscar, RB, Colorado St.     1968-74	50         Siemon, Jeff, LB, Stanford         1972-82           69         Simkus, Arnold, DT, Michigan         1967           75         Simpson, Howard, T, Aubum         1964           81         Simpson, Jerome, WR, Coastal Carolina         2012-14           57         Sims, William, LB, SW Louisiana         1994	53 Tingelhoff, Mick, C, Nebraska     1962-78       51 Tobey, Dave, LB, Oregon     1966-67       29 Todman, Jordan, RB, Connecticut     94       74 Tomlinson, Dalvin, DT, Alabama     2021       13 Torretta, Cino, QB, Miami (FL)     1993
11. Reaves, John, OB, Florida     1979       22. Redwine, Jarvis, RB, Nebraska     1981-83       27. Reed, Bob, RB, Pacific     1962-63       29. Reed, D'Aundre, DE, Arizona     2011-12       86. Reed, Jake, WR, Grambling     1991-99,01       32. Reed, Oscar, RB, Colorado St.     1968-74       37. Rehder, Tom, G, Notre Dame     1992	50 Siemon, Jeff, LB, Stanford         1972-82           69 Simkus, Amold, DT, Michigan         1967           75 Simpson, Howard, T, Auburn         1964           81 Simpson, Jerome, WR, Coastal Carolina 2012-14         25 Sims, William, LB, SW Louisiana         1994           78/75 Sirtes, Jeremiah, T, Nebraska         2015-17	33 Tingelhoff, Mick, C, Nebraska         1962-78           51 Tobey, Dave, LB, Oregon         1966-67           29 Todman, Jordan, RB, Connecticut         2011           94 Tomlinson, Dalvin, DT, Alabama         2021           13 Torretta, Gino, QB, Miami (FL)         1993           4 Trattou, Justin, DE, Florida         2013-16
11 Reaves, John, QB, Florida     1979       22 Redwine, Jarvis, RB, Nebraska     1981-83       27 Reed, Bob, RB, Pacific     1962-63       91 Reed, D'Aundre, DE, Arizona     2011-12       86 Reed, Jake, WR, Crambling     1991-99:01       32 Reed, Oscar, RB, Colorado St.     1968-74       23 Reichow, Jerry, WR, Iowa     1961-64	50 Siemon, Jeff, LB, Stanford         1972-82           69 Simkus, Arnold, DT, Michigan         1967           75 Simpson, Howard, T, Auburn         1964           81 Simpson, Jenone, WR, Coastal Carolina         2012-14           57 Sims, William, LB, SW Louislana         1994           78/75 Sirles, Jeremiah, T, Nebraska         2015-17           9 Sison, Scott, K, Georgia Tech         1996	53 Tingelhoff, Mick, C, Nebraska     1962-78       51 Tobey, Dave, LB, Oregon     1966-67       29 Todman, Jordan, RB, Connecticut     2011       194 Tomilrison, Dalvin, DT, Alabama     2021       3 Torretta, Gino, QB, Miami (FL)     1993       94 Trattou, Justin, DE, Florida     2013-16       1 Treadwell, Laquon, WR, Mississippi     2016-19
11 Reaves, John, OB, Florida     1979       22 Redwine, Jarvis, RB, Nebraska     1981-83       27 Reed, Bob, RB, Pacific     1962-63       21 Reed, D'Aundre, DE, Arizona     2011-12       86 Reed, Jake, WR, Grambling     1991-99;01       32 Reed, Oscar, RB, Colorado St.     1968-74       37 Rehder, Tom, G, Notre Dame     1992       88 Reichow, Jerry, WR, Iowa     1961-64       71 Reiff, Rilley, T, Iowa     2017-20	50 Siemon, Jeff, IL, Stanford         1972-82           69 Simkus, Arnold, DT, Michigan         1967           75 Simpson, Howard, T, Aubum         1964           81 Simpson, Jerome, WR, Coastal Carolina         2012-14           87 Sims, William, IL, SW Louisiana         1994           78/75 Sirles, Jeremlah, T, Nebraska         2015-17           9 Sisson, Scott, K, Ceorgia Tech         1996           35 Slaton, Mark, S, South Dakota         1987	53 Tingelhoff, Mick, C, Nebraska         1962-78           51 Tobey, Dave, LB, Oregon         1966-67           29 Todman, Jordan, RB, Connecticut         2011           94 Tomlinson, Dalvin, DT, Alabama         2021           13 Torretta, Gino, QB, Miamir (FL)         1993           94 Trattou, Justin, DE, Florida         2013-16           13 Triplett, Mel, RB, Toledo         1961-62
11. Reaves, John, QB, Florida     1979       22. Redwine, Jarvis, RB, Nebraska     1981-83       27. Reed, Bob, RB, Pacific     1962-63       31. Reed, D'Aundre, DE, Arizona     2011-12       32. Reed, Oscar, RB, Colorado St.     1987-93       32. Reed, Oscar, RB, Colorado St.     1968-74       37. Rehder, Tom, C, Notro Dame     1992       39. Reichow, Jerry, WR, Iowa     1961-64       71. Reiff, Riley, T, Iowa     2017-20       55. Reilly, Mike, LB, Iowa     1969	50 Siemon, Jeff, I.B., Stanford         1972-82           69 Simkus, Arnold, D.T., Michigan         1967           75 Simpson, Howard, T. Auburn         1964           81 Simpson, Jerome, WR, Coastal Carolina         2012-14           57 Sims, William, I.B., SW Louisiana         1994           78/75 Sirles, Jeremiah, T. Nebraska         2015-17           79 Sisson, Scott, K., Ceorgia Tech         1996           35 Slaton, Mark, S. South Dakota         1996           172 Sloter, Kyle, OB, Northern Colorado         2017-18; 21	53 Tingelhoff, Mick, C, Nebraska         1962-78           51 Tobey, Daye, LB, Oregon         1966-67           29 Todman, Jordan, RB, Connecticut         2011           94 Tominson, Dalvin, DT, Alabama         2021           13 Torretta, Gino, QB, Miami (FL)         1993           94 Trattou, Justin, DE, Florida         2013-16           11 Treadwell, Laquon, WR, Mississipi         2016-19           23 Trulelove, Tony, RB, Livingston         1987
11 Reaves, John, OB, Florida     1979       22 Redwine, Janvis, RB, Nebraska     1981-83       27 Reed, Bob, RB, Pacific     1962-63       21 Reed, D'Aundre, DE, Arizona     1962-63       28 Reed, Jake, WR, Grambling     1991-99;01       32 Reded, Oscar, RB, Colorado St.     1968-74       23 Reitchow, Jerry, WR, Iowa     1951-89       24 Reitfi, Rilley, T, Iowa     1951-90       55 Reilly, Milke, LB, Iowa     1965-64       23/89 Reisner, Allen, TE, Iowa     2011-12	50 Siemon, Jeff, ILB, Stanford         1972-82           69 Simkus, Arnold, DT, Michigan         1967           75 Simpson, Howard, T, Aubum         1964           81 Simpson, Howard, T, Aubum         1994           87 Sims, William, ILB, SW Louisian         1994           78/FS Sirles, Jeremiah, T, Nebraska         2015-17           9 Sisson, Scott, K, Ceorgia Tech         1996           35 Slaton, Mark, S, South Dakota         1987           1/2 Sloter, Kyle, QB, Northern Colorado         2017-18, 21           4 Smilley, Larry, DE, Texas Southern         1973	53 Tingelhoff, Mick, C, Nebraska     1962-78       51 Tobey, Dave, LB, Oregon     1966-67       29 Todman, Jordan, RB, Connecticut     2011       94 Tomilinson, Dainin, DT, Alabama     2021       13 Torretta, Gino, QB, Miami (FL)     1993       94 Trattou, Justin, DE, Florida     2013-16       11 Treadwell, Laquon, WR, Mississipipi     2016-19       33 Triplett, Mel, RB, Toledo     1987       38 Truttu, Olanda, WR, Mississippi St.     1987       39 Truttu, Olanda, WR, Mississippi St.     1993
11 Reaves, John, QB, Florida     1979       22 Redwine, Jarvis, RB, Nebraska     1981-83       27 Reed, Bob, RB, Pacific     1962-63       31 Reed, D'Aundre, DE, Arizona     2011-12       26 Reed, Jake, WR, Grambling     199-99,01       32 Reed, Oscar, RB, Colorado St.     1968-74       32 Reichow, Jerry, WR, Iowa     1951-64       47 Reiff, Riley, T, Iowa     2017-20       56 Reilly, Mike, LB, Iowa     1963-83       67/74 Remmers, Mike, T, Gregon State     2013, 17-18	50 Siemon, Jeff, I.B., Stanford         1972-82           69 Simkus, Arnold, D.T., Michigan         1967           75 Simpson, Howard, T. Aubum         1964           81 Simpson, Jerome, WR. Coastal Carolina         2012-14           57 Sims, William, I.B., SW Louisiana         1994           78 Jisson, Scott, K., Georgia Teth         1996           35 Slaton, Mark, S. South Dakot         1996           72 Sloter, Kyle, OB, Northent Colorado         2017-18, '21           74 Smiley, Larry, DE, Texas Southern         1973           75 Smith, Andre, T, Alabama         2016	53 Tingelhoff, Mick, C, Nebraska     1962-78       51 Tobey, Dave, LB, Oregon     1966-67       29 Todman, Jordan, RB, Connecticut     2011       40 Tomlinson, Dalvin, DT, Alabama     2021       13 Torretta, Gino, QB, Miami (FL)     1993       94 Trattou, Justin, DE, Florida     2016-19       13 Triplett, Mel, RB, Toledo     1961-62       23 Truelove, Tony, RB, Livingston     1987       85 Truitt, Olanda, WR, Mississippi St.     1993       29 Trusnik, Jason, LB, Ohlo Northern     2015
11 Reaves, John, QB, Florida     1979       22 Redwine, Jarvis, RB, Nebraska     1981-83       27 Reed, Bob, RB, Pacific     1962-63       91 Reed, D'Aundre, DE, Arizona     2011-12       26 Reed, Jake, WR, Grambling     23 Pil-99,101       27 Reed, Oscar, RB, Colorado St.     1998-19-70       28 Reichow, Jerny, WR, Iowa     1951-64       27 Reiff, Riley, T, Iowa     2017-20       28 Reifs, We, LB, Iowa     1968-74       27 Reigh, RW, LB, Iowa     1969-83/89 Reisner, Allen, TE, Iowa       6/7/4 Remmers, Mike, T, Oregon State     2013-17-18       41 Renfroe, Gilbert, QB, Tennessee St.     1990	50 Siemon, Jeff, I.B., Stanford         1972-82           69 Simkus, Arnold, DT, Michigan         1967           75 Simpson, Howard, T, Auburn         1964           81 Simpson, Jerome, WR, Coastal Carolina         2012-14           57 Sims, William, IB., SW Louisiana         1994           78/75 Sirles, Jeremiah, T, Nebraska         2015-17           9 Sisson, Scott, K, Georgia Tech         1996           35 Slaton, Mark, S, South Dakota         1887           1/2 Sloter, Kyle, QB, Northern Colorado         2017-18, '21           4 Smiley, Larry, DE, Texas Southern         1973           71 Smith, Andre, T, Alabama         2016           59 Smith, Cameron, LB, USC         2019	53 Tingelhoff, Mick, C, Nebraska         1962-78           51 Tobey, Dave, LB, Oregon         1966-67           29 Todman, Jordan, RB, Connecticut         2011           34 Tomilrison, Daivin, DT, Alabama         2021           13 Torretta, Clino, QB, Miami (FL)         1993           94 Trattou, Justin, DE, Florida         2013-16           11 Treadwell, Laquon, WR, Mississippi         2016-19           23 Trujelett, Mel, RB, Toledo         1961-62           22 Truelove, Tony, RB, Livingston         1987           83 Truitt, Olanda, WR, Mississippi St.         1993           53 Trusnik, Jason, LB, Ohlo Northern         2015           88/95 Tsuolo, Esera, DT, Oregon St.         1992-96
11 Reaves, John, QB, Florida     1979       22 Redwine, Jarvis, RB, Nebraska     1981-83       27 Reed, Bob, RB, Pacific     1982-83       21 Reed, D'Aundre, DE, Arizona     2011-12       22 Reed, Oscar, RB, Colorado St.     1991-99,01       23 Reded, Tom, G, Notre Dame     1992       28 Reichow, Jerry, WR, Iowa     1951-64       21 Reiff, Rilley, T, Iowa     1961-64       25 Reilly, Mike, LB, Iowa     1969       38/89 Reisner, Allen, TE, Iowa     2011-12       67/74 Remmers, Mike, T, Oregon State     14       14 Renfroe, Gilbert, QB, Tennessee St.     1955-66       19 Rentzel, Lance, WR, Oklahoma     1965-66	50 Siemon, Jeff, IL, Stanford         1972-82           69 Simkus, Arnold, DT, Michigan         1967           75 Simpson, Howard, T, Aubum         1964           81 Simpson, Jerome, WR, Coastal Carolina         2012-14           87 Sims, William, IB, SW Louisiana         1994           78/J7S Sirles, Jeremiah, T, Nebraska         2015-17           9 Sisson, Scott, K, Georgia Tech         1996           35 Slaton, Mark, S, South Dakota         1987           1/2 Sloter, Kyle, QB, Northern Colorado         2017-18, 21           24 Smilley, Larry, DE, Texas Southern         1973           71 Smith, Andre, T, Alabama         2016           59 Smith, Cameron, LB, USC         2019           30 Smith, Cedir, RB, Florida         1990	33 Tingelhoff, Mick, C, Nebraska         1962-78           51 Tobey, Dave, LB, Oregon         1966-67           29 Todman, Jordan, RB, Connecticut         2011           94 Tomlinson, Dalvin, DT, Alabama         2021           13 Torretta, Gino, QB, Miamir (FL)         1993           94 Trattou, Justin, DE, Florida         2013-16           11 Treadwell, Laquon, WR, Mississippi         2016-19           33 Triplett, Mel, RB, Toledo         1987           29 Truslic, Jonda, WR, Mississippi         1987           89 Trutti, Olanda, WR, Mississippi         1993           59 Trusnik, Jason, LB, Dhio Northern         2015           58/95 Tuaolo, Esera, D, Oregon St.         1992-96           38 Tucke, Bob, TE, Bloomsburg St.         1977-80
11 Reaves, John, QB, Florida     1979       22 Redwine, Jarvis, RB, Nebraska     1962-63       27 Reed, Bob, RB, Pacific     1962-63       31 Reed, D'Aundre, DE, Arizona     2011-12       28 Reed, Oscar, RB, Colorado St.     1987-93       28 Reed, Oscar, RB, Colorado St.     1998-93       29 Reichow, Jerry, WR, Iowa     1961-64       71 Reiff, Riley, T, Iowa     2017-20       56 Reilly, Mike, LB, Iowa     38/89 Reisner, Allen, TE, Iowa       26/7/A Renmers, Mike, T, Oregon State     2011-21       14 Renfroe, Gilbert, QB, Tennessee St.     199       19 Rentzel, Lance, WR, Oldahoma     1965-66       7 Reveiz, Fuad, K, Tennessee     1990-95	50 Siemon, Jeff, I.B., Stanford         1972-82           59 Simkus, Arnold, D.T., Michigan         1967           75 Simpson, Howard, T., Auburn         1964           81 Simpson, Jerone, WR, Coastal Carolina         2012-14           57 Sims, William, IB., SW Louisiana         1994           78/75 Sirles, Jeremiah, T., Nebraska         2015-17           9 Sisson, Scott, K., Georgia Tech         1996           35 Slaton, Mark, S., South Dakota         1987           1/2 Sloter, Kyle, QB., Northern Colorado         2017-18, '21           74 Smiley, Larry, DE, Texas Southern         1973           75 Smith, Andre, T., Alabama         2016           30 Smith, Cameron, I.B., USC         2019           30 Smith, Lanyl, CB, North Alabama         1980	53 Tingelhoff, Mick, C, Nebraska     1962-78       51 Tobey, Dave, LB, Oregon     1966-67       29 Todman, Jordan, RB, Connecticut     2011       34 Tomilinson, Dalvin, DT, Alabama     2021       35 Torretta, Gino, QB, Miami (FL)     1993       94 Trattou, Justin, DE, Florida     2013-16       11 Treadwell, Laquon, WR, Mississippi     1961-62       23 Truelove, Tony, RB, Livingston     1987       85 Truitt, Olanda, WR, Mississippi 5t     1993       95 Tursnik, Jason, LB, Ohio Northern     2015       98/95 Tuaolo, Esera, DT, Oregon St.     1992-96       38 Tucker, Bob, TE, Bloomsburg St.     1977-80       27 Turner, John, S, Miami     1978-83/38/58
11 Reaves, John, QB, Florida     1972       22 Redwine, Jarvis, RB, Nebraska     1981-83       27 Reed, Bob, RB, Pacific     1982-83       28 Reed, D'Aundre, DE, Arizona     2011-12       86 Reed, Jake, WR, Grambling     1991-99,01       32 Reed, Oscar, RB, Colorado St.     1988-74       38 Reichow, Jerry, WR, Iowa     1961-64       41 Reiff, Rilley, T, Iowa     2017-20       55 Reilly, Mike, LB, Iowa     1969-84       33/89 Reisner, Allen, TE, Iowa     2011-12       67/74 Remmers, Mike, T. Oregon State     2011-12       41 Renfroe, Gilbert, QB, Tennessee St.     1990-95       19 Rentzel, Lance, WR, Olkáloma     7 Reveiz, Fuad, K, Tennessee       28 Reynaud, Darius, WR, West Viiginia     2008-09	50 Siemon, Jeff, IL, Stanford         1972-82           69 Simkus, Arnold, DT, Michigan         1967           75 Simpson, Howard, T, Aubum         1964           81 Simpson, Jerome, WR, Coastal Carolina         2012-14           87 Sims, William, IL, SW Louisiana         1994           78/75 Sirles, Jeremiah, T, Nebraska         2015-17           9 Sisson, Scott, K, Georgia Tech         1996           35 Slaton, Mark, S, South Dakota         1987           1/2 Sloter, Kyle, QB, Northern Colorado         2017-18, 21           24 Smith, Larry, DE, Texas Southern         1973           27 Smith, Andre, T, Alabama         2016           29 Smith, Cameron, LB, USC         2019           20 Smith, Cedric, RB, Florida         1990           25 Smith, Davigh, C, Morth Alabama         1980           25 Smith, Dwight, S, Akron         2006-07	53 Tingelhoff, Mick, C, Nebraska         1962-78           51 Tobey, Dave, LB, Oregon         1966-67           29 Todman, Jordan, RB, Connecticut         2011           94 Tomlinson, Dalvin, DT, Alabama         2021           13 Torretta, Gino, QB, Miami (FL)         1993           94 Trattou, Justin, DE, Florida         2013-16           11 Treadwell, Laquon, WR, Mississippi         2016-19           32 Triuelove, Tony, RB, Livingston         1987           38 Truttu, Olanda, WR, Mississippi St.         1993           59 Trusnik, Jason, LB, Ohio Northern         2015           58/95 Tusolo, Esera, DT, Torgon St.         1992-96           38 Tucker, Bob, TE, Bloomsburg St.         1977-80           27 Turner, John, S, Marmi         1978-83;85:87           24 Turner, Maurice, RB, Utah St.         1984-85
11 Reaves, John, QB, Florida     1979       22 Redwine, Jarvis, RB, Nebraska     1962-63       27 Reed, Bob, RB, Pacific     1962-63       31 Reed, D'Aundre, DE, Arizona     2011-12       32 Reed, Oscar, RB, Colorado St.     198-89.01       32 Reder, Tom, C, Notre Dame     1992       38 Relichow, Jerry, WR, Iowa     1961-64       71 Reiff, Riley, T, Iowa     2017-20       56 Reilly, Mike, LB, Iowa     2017-12       67/74 Remmers, Mike, T, Oregon State     2011-12       19 Rentzel, Lance, WR, Olklahoma     7 Reveiz, Fuad, K, Tennessee     1955-66       19 Rentzel, Lance, WR, Olklahoma     7 Reveiz, Fuad, K, Tennessee     2008-03       28 Reynaud, Darius, WR, West Virginia     2018-03       29 Rhodes, Xavier, CB, Florida State     2013-19	50 Siemon, Jeff, LB, Stanford 1972-82 95 Simkus, Arnold, DT, Michigan 1967 75 Simpson, Howard, T, Auburn 1964 81 Simpson, Jenne, WR, Coastal Carolina 2012-14 57 Sims, William, LB, SW Louislana 1994 78/75 Sirles, Jeremiah, T, Nebraska 2015-17 9 Sisson, Scott, K, Georgia Tech 1996 35 Slaton, Mark, S, South Dakota 1994 7/2 Sloter, Kyle, QB, Northern Colorado 2017-18, 21 7/2 Sloter, Kyle, QB, Northern Colorado 2017-18, 21 7/2 Sloter, Kyle, QB, Northern Colorado 2017-18, 21 7/3 Smith, Andre, T, Alabama 2016 59 Smith, Cameron, LB, USC 2019 30 Smith, Cedric, RB, Florida 1990 25 Smith, Daryl, CB, North Alabama 1983 24 Smith, Dwight, S, Akron 2016-07 5/92 Smith, Fernando, DE, Jackson St. 1994-97, 700	53 Tingelhoff, Mick, C, Nebraska     1962-78       51 Tobey, Dave, LB, Oregon     1966-67       29 Todman, Jordan, RB, Connecticut     2011       31 Torretta, Gino, QB, Miami (FL)     1993       94 Trattou, Justin, DE, Florida     2013-16       11 Treadwell, Laquon, WR, Mississipi     2016-19       23 Truelove, Tony, RB, Livingston     1987       83 Truitt, Olanda, WR, Mississipi St.     1993       29 Trusuni, Jason, LB, Ohlo Northern     2015-69       29/95 Tuasoli, Jason, LB, Ohlo Northern     2915-79       38 Tucker, Bob, TE, Bloomsburg St.     1992-96       27 Turner, John, S, Mlami     1978-83:85:87       24 Turner, Maurlee, RB, Utah St.     1984-85       61 Turner, Mike, T, Louisiana St.     1987
11 Reaves, John, QB, Florida     1972       22 Redwine, Jarvis, RB, Nebraska     1981-83       27 Reed, Bob, RB, Pacific     1982-83       28 Reed, D'Aundre, DE, Arizona     1982-83       38 Reed, Jake, WR, Grambling     1991-99;01       32 Reed, Oscar, RB, Colorado St.     1988-84       33 Reichow, Jerry, WR, Iowa     1961-84       47 Reiff, Rilley, T, Iowa     1951-84       58 Reilly, Milke, LB, Iowa     1965-84       83/89 Reisner, Allen, TE, Iowa     2011-12       84 Renfroe, Gilbert, QB, Tennessee St.     1990-95       58 Reweiz, Fuad, K, Tennessee     1990-95       28 Reynaud, Darius, WR, West Virginia     1950-56       29 Reynaud, Darius, WR, West Virginia     290-89       28 Rhymes, Buster, WR, Oklahoma     1968-87       38 Rhymes, Buster, WR, Oklahoma     1980-95       390-95     1986-87	50 Siemon, Jeff, ILB, Stanford         1972-82           69 Simkus, Arnold, DT, Michigan         1967           75 Simpson, Howard, T, Auburn         1964           81 Simpson, Jerome, WR, Coastal Carolina         2012-14           57 Sims, William, ILB, SW Louisiana         1994           78/75 Sirles, Jeremiah, T. Nebraska         2015-17           9 Sisson, Scott, K, Georgia Tech         1996           35 Slaton, Mark, S, South Dakota         1887           1/2 Sloter, Kyle, QB, Northern Colorado         2017-18, '21           47 Smiley, Larry, DE, Texas Southern         1973           71 Smith, Andre, T, Alabama         2016           30 Smith, Gedric, RB, Florida         1990           25 Smith, Laryl, CB, North Alabama         208-67           24 Smith, Enayl, CB, North Alabama         2006-67           25 Smith, Davljet, S, Akron         2006-07           95/92 Smith, Temando, DE, Jackson St.         1994-97, '00           95 Smith, Gordon, TE, Missouri         1994-97, '00	53 Tingelhoff, Mick, C, Nebraska     1962-78       51 Tobey, Dave, LB, Oregon     1966-67       29 Todman, Jordan, RB, Connecticut     2011       34 Tomilinson, Dalvin, DT, Alabama     2021       13 Torretta, Clino, QB, Miamir (EL)     1993       94 Trattou, Justin, DE, Florida     2013-16       13 Triplett, Mel, RB, Toledo     1961-62       23 Truelove, Tony, RB, Livingston     1987       83 Truitt, Olanda, WR, Mississippi St.     1993       59 Trusnik, Jason, LB, Ohlo Northern     2015-8       88/95 Tuaolo, Esera, DT, Cregon St.     1977-80       38 Tucker, Bob, TE, Bloomsburg St.     1978-83:85:87       24 Turner, Maurice, RB, Utah St.     1984-85       61 Turner, Mike, T, Louisiana St.     1987
11 Reaves, John, QB, Florida     1979       22 Redwine, Jarvis, RB, Nebraska     1962-63       27 Reed, Bob, RB, Pacific     1962-63       31 Reed, D'Aundre, DE, Arizona     2011-12       26 Reed, Jake, WR, Grambling     12 Reder, Tom, G, Notte Dame       28 Reichow, Jerry, WR, Iowa     1991-99, 01       28 Reichow, Jerry, WR, Iowa     1961-64       27 Reiff, Rilley, T, Iowa     2017-20       56 Reilly, Mike, LB, Iowa     1965-63       287/74 Remmers, Mike, T, Oregon State     2017-20       14 Renfroe, Gilbert, QB, Tennessee St.     1990-95       27 Reveiz, Fuad, K, Tennessee     1990-95       28 Reynaud, Darius, WR, West Virginia     2008-09       29 Rhodes, Xavier, CB, Florida State     2013-19       88 Rhymes, Buster, WR, Oklahoma     1985-63       7 Ricardo, Benny, K, San Diego St.     1983-87	50 Siemon, Jeff, LB, Stanford 1972-82 9 Simkus, Arnold, DT, Michigan 1967 75 Simpson, Howard, T. Auburn 1964 81 Simpson, Jerome, WR, Coastal Carolina 2012-14 75 Sims, William, LB, SW Louislana 1994 78/75 Sirles, Jeremiah, T. Nebraska 2015-17 9 Sisson, Scott, K., Georgia Tech 1996 35 Slaton, Mark, S, South Dakota 1996 172 Sloter, Kyle, QB, Northern Colorado 2017-18, 21 74 Smiley, Larry, DE, Texas Southern 1973 173 mith, Andre, T. Alabarna 2016 59 Smith, Cameron, LB, USC 2019 30 Smith, Cedric, RB, Florida 1990 25 Smith, Daryl, CB, North Alabama 1899 24 Smith, Daryl, CB, North Alabama 2006-07 872 Smith, Pemando, DE, Jackson St. 1994-97, 00 87 Smith, Gordon, TE, Missouri 1951-65 15 Smith, Gordon, TE, Missouri 1951-65 15 Smith, Gerg, DT, Kansas 1984	53 Tingelhoff, Mick, C, Nebraska     1962-78       51 Tobey, Dave, LB, Oregon     1966-67       29 Todman, Jordan, RB, Connecticut     2011       31 Torretta, Gino, QB, Miami (FL)     1993       94 Trattou, Justin, DE, Florida     2013-16       11 Treadwell, Laquon, WR, Mississipi     2016-19       23 Truelove, Tony, RB, Livingston     1987       83 Truitt, Olanda, WR, Mississipi St.     1993       29 Trusuni, Jason, LB, Ohlo Northern     2015-69       29/95 Tuasoli, Jason, LB, Ohlo Northern     2915-79       38 Tucker, Bob, TE, Bloomsburg St.     1992-96       27 Turner, John, S, Mlami     1978-83:85:87       24 Turner, Maurlee, RB, Utah St.     1984-85       61 Turner, Mike, T, Louisiana St.     1987
11 Reaves, John, OB, Florida 22 Redwine, Jarvis, RB, Nebraska 27 Reed, Bob, RB, Pacific 31 Reed, D'Aundre, DE, Arizona 86 Reed, Jake, WR, Grambling 32 Reed, Oscar, RB, Colorado St. 37 Rehder, Tom, G, Notre Dame 83 Reichow, Jerry, WR, Iowa 47 Reiff, Riley, T, Iowa 58 Reichow, Jerry, WR, Iowa 56 Reilly, Milke, LB, Iowa 58 Rejlly, Milke, LB, Iowa 58/89 Reisner, Allen, TE, Iowa 67/74 Remmers, Milke, T, Oregon State 19 Rentzel, Lance, WR, Oklahoma 1 Ricardo, Benny, K, San Diego St. 1988 Rhymes, Buster, WR, Oklahoma 1 Ricardo, Benny, K, San Diego St. 1988-87 1884-90 1884-90	50 Siemon, Jeff, I.B., Stanford         1972-82           69 Simkus, Arnold, DT, Michigan         1967           75 Simpson, Howard, T, Auburn         1964           81 Simpson, Jerome, WR, Coastal Carolina         2012-14           57 Sims, William, LB, SW Louisiana         1994           78/75 Sirles, Jeremiah, T, Nebraska         2015-17           9 Sisson, Scott, K, Georgia Tech         1996           35 Slaton, Mark, S, South Dakota         1887           1/2 Sloter, Kyle, QB, Northern Colorado         2017-18, '21           47 Smiltey, Larry, DE, Texas Southern         1973           71 Smith, Andre, T, Alabama         2016           59 Smith, Cameron, LB, USC         2019           30 Smith, Gayl, CB, North Alabama         1980           24 Smith, Dayl, CB, North Alabama         2006-07           25 Smith, Dayl, CB, North Alabama         2006-07           25 Smith, Fernando, DE, Jackson St.         1994-97, '00           87 Smith, Gordon, TE, Missouri         1967-65           91 Smith, Larrison, S, Notre Dame         2012-	53 Tingelhoff, Mick, C, Nebraska     1962-78       51 Tobey, Dave, LB, Oregon     1966-67       29 Todman, Jordan, RB, Connecticut     2011       34 Tomilinson, Dalvin, DT, Alabama     2021       13 Torretta, Clino, QB, Miamir (EL)     1993       94 Trattou, Justin, DE, Florida     2013-16       13 Triplett, Mel, RB, Toledo     1961-62       23 Truelove, Tony, RB, Livingston     1987       83 Truitt, Olanda, WR, Mississippi St.     1993       59 Trusnik, Jason, LB, Ohlo Northern     2015-8       88/95 Tuaolo, Esera, DT, Cregon St.     1977-80       38 Tucker, Bob, TE, Bloomsburg St.     1978-83:85:87       24 Turner, Maurice, RB, Utah St.     1984-85       61 Turner, Mike, T, Louisiana St.     1987
11 Reaves, John, QB, Florida     1979       22 Redwine, Jarvis, RB, Nebraska     1962-63       27 Reed, Bob, RB, Pacific     2011-12       28 Reed, Jake, WR, Crambling     1299-99,01       32 Reed, Oscar, RB, Colorado St.     1988-84       28 Reichow, Jerry, WR, Iowa     1951-64       27 Reifler, Tom, G, Notte Dame     1982       28 Reichow, Jerry, WR, Iowa     1951-64       25 Reilly, Mike, LB, Iowa     2017-20       25 Reilly, Mike, LB, Iowa     2017-20       26 Red, Lance, WR, Oklahoma     1965-66       27 Reveiz, Fuad, K, Tennessee     2013-17       28 Reynaud, Darius, WR, West Viignia     1965-66       29 Reynaud, Darius, WR, West Viignia     2008-09       29 Reynaud, Darius, WR, West Viignia     2018-09       29 Reynaud, Darius, WR, Sulshoma     1895-87       18 Rice, Allen, RB, Baylor     1985-87       36 Rice, Allen, RB, Baylor     1884-90       18 Rice, Sidney, WR, South Carolina     2007-10	50 Siemon, Jeff, I.B., Stanford         1972-82           69 Simkus, Arnold, D.T., Michigan         1967           75 Simpson, Howard, T. Auburn         1964           81 Simpson, Jerome, WR, Coastal Carolina         2012-14           75 Sims, William, I.B., SW Louisiana         1994           78/75 Sirles, Jeremiah, T. Nebraska         2015-17           9 Sisson, Scott, K., Georgia Tech         1996           35 Slaton, Mark, S., South Dakota         1997           172 Sloter, Kyle, QB, Northern Colorado         2017-18, '21           74 Smiley, Larry, DE, Texas Southern         1973           73 Smith, Andre, T., Alababam         2016           59 Smith, Cadirc, RB, Florida         1990           25 Smith, Daryl, CB, North Alabama         1899           24 Smith, Davyl, CB, North Alabama         1989           25 Smith, Gordon, TE, Missouri         1964-97, '00           87 Smith, Gordon, TE, Missouri         1961-97           91 Smith, Gordon, TE, Missouri         1961-98           92 Smith, Harrison, S, Notre Dame         2012-           84 Smith, Ji, In, TE, Alabama         2019-	53 Tingelhoff, Mick, C, Nebraska     1962-78       51 Tobey, Dave, LB, Oregon     1966-67       29 Todman, Jordan, RB, Connecticut     2011       34 Tomelta, Gino, QB, Miami (FL)     1993       94 Trattou, Justin, DE, Florida     2013-16       11 Treadwell, Laquon, WR, Mississippi     2016-19       33 Triplett, Mel, RB, Toleda     1961-62       25 Truelove, Tony, RB, Livingston     1987       89 Truitt, Olanda, WR, Mississippi St.     1993       29 Trusnil, Jason, LB, Ohlo Northern     2015       38/D5 Tuaolo, Esera, DT, Oregon St.     1992-96       27 Turner, John, S, Miami     1978-83;85;87       27 Turner, Mike, T, Louislana St.     1984-85       61 Turner, Mike, T, Louislana St.     1987       95 Udeze, Kenechi, DE, USC     2004-08
11 Reaves, John, QB, Florida       1972         22 Redvine, Jarvis, RB, Nebraska       1981-83         27 Reed, Bob, RB, Pacific       1982-83         31 Reed, D'Aundre, DE, Arizona       2011-12         28 Reed, Oscar, RB, Colorado St.       1993-93,01         28 Reichow, Jerry, WR, Iowa       1951-64         27 Reiffer, Tom, G, Notre Dame       1982         83 Reichow, Jerry, WR, Iowa       1951-64         24 Reiff, Rilley, T, Iowa       2017-20         55 Reillly, Mike, LB, Iowa       1969-8         38/89 Reisner, Allen, TE, Iowa       2011-12         67/74 Remmers, Mike, T. Oregon State       1983-8         17 Rentzel, Lante, WR, Oklahoma       1965-66         28 Reynaud, Darius, WR, West Vilgnia       1985-87         29 Reynaud, Darius, WR, West Vilgnia       2008-09         29 Reynaud, Darius, WR, West Vilgnia       1985-87         36 Rice, Allen, RB, Baylor       1983-87         316 Rice, Allen, RB, Baylor       1984-90         317 Ricardo, Benny, K, San Diego St.       1983-87         318 Rice, Sidney, WR, South Carolina       2007-10	50 Siemon, Jeff, ILB, Stanford         1972-82           50 Simkus, Arnold, DT, Michigan         1967           75 Simpson, Howard, T, Auburn         1964           81 Simpson, Jerome, WR, Coastal Carolina         2012-14           57 Sims, William, ILB, SW Louisiana         1994           78/75 Sirles, Jeremiah, T, Nebraska         2015-17           9 Sisson, Scott, K, Georgia Tech         1996           35 Slaton, Mark, S, South Dakota         1887           1/2 Sloter, Kyle, QB, Northern Colorado         2017-18, '21           7/2 Sinter, Kyle, QB, Northern Colorado         2017-18, '21           7/3 Smith, Andre, T, Alabarma         2016           59 Smith, Cameron, IB, USC         2019           30 Smith, Gedric, RB, Florida         1990           25 Smith, Davije, IS, Akron         2006-07           59/29 Smith, Fernando, DE, Jackson St.         1994-97, '00           87 Smith, Cordon, TE, Missouri         1961-65           91 Smith, Larrison, S, Notre Dame         2012-	53 Tingelhoff, Mick, C, Nebraska     1962-78       51 Tobey, Dave, LB, Oregon     1966-67       29 Todman, Jordan, RB, Connecticut     2011       34 Tomilinson, Dalvin, DT, Alabama     2021       13 Torretta, Clino, QB, Miami (FL)     1993       94 Trattou, Justin, DE, Florida     2013-16       11 Treadwell, Laquon, WR, Mississippi     2016-19       23 Trueleve, Tony, RB, Livingston     1987       89 Truitt, Olanda, WR, Mississippi St.     1993       59 Trusnik, Jason, LB, Ohlo Northern     2015-16       88/95 Tuaolo, Esera, DT, Oregon St.     1978-83       38 Tucker, Bob, TE, Bloomsburg St.     1978-83       27 Turmer, Maurice, RB, Utah St.     1984-85       51 Turmer, Mike, T, Louisiana St.     1984-85       U U     U U       95 Udeze, Kenechi, DE, USC     2004-08       4 Udo, Olisaemeka, TV, Elon     2019-
11 Reaves, John, OB, Florida 22 Redwine, Jarvis, RB, Nebraska 27 Reed, Bob, RB, Pacific 31 Reed, D'Aundre, DE, Arizona 86 Reed, Jake, WR, Grambling 32 Reed, Oscar, RB, Colorado St. 32 Rehder, Tom, G, Notre Dame 83 Reichow, Jerry, WR, Iowa 47 Reiff, Rilley, T, Iowa 58 Reilly, Mike, LB, Iowa 83/89 Reisner, Allen, TE, Iowa 63/89 Reisner, Allen, TE, Iowa 63/87 Remmers, Mike, T, Oregon State 14 Renfroe, Gilbert, OB, Tennessee St. 19 Rentzel, Lance, WR, Oklahoma 1 Richardo, Benny, K, San Diego St. 88 Rhymes, Buster, WR, Oklahoma 1 Ricardo, Benny, K, San Diego St. 81 Rick, Sidney, WR, South Carolina 81 Rick, Sidney, WR, South Carolina 82 Richardson, Greg, WR, Alabama 8187-88	50 Siemon, Jeff, I.B., Stanford         1972-82           50 Simkus, Arnold, DT, Michigan         1967           75 Simpson, Howard, T, Auburn         1964           81 Simpson, Jerome, WR, Coastal Carolina         2012-14           57 Sims, William, IB., SW Louisiana         1994           78/75 Sirles, Jeremiah, T, Nebraska         2015-17           9 Sisson, Scott, K, Georgia Tech         1996           35 Slaton, Mark, S, South Dakota         1987           71 Solter, Kyle, QB, Northern Colorado         2017-18, '21           74 Smilley, Larry, DE, Texas Southern         1973           71 Smith, Adre, T, Alabarma         2016           30 Smith, Cedric, RB, Florida         1990           24 Smith, Dwight, S, Akron         2006-07           87 Smith, Dwight, S, Akron         2006-07           87 Smith, Gordon, TE, Missouri         1964-97, '00           87 Smith, Gordon, TE, Missouri         1956-65           91 Smith, Harrison, S, Notre Dame         2012-201           84 Smith, Jin, I.R, Jin, TE, Alabama         2019-201           43 Smith, Jin, RB, Elon         2012-201           34 Smith, Jin, RB, Elon         2012-201	33 Tingelhoff, Mick, C, Nebraska 51 Tobey, Dave, LB, Oregon 51 Tobey, Dave, LB, Oregon 52 Todman, Jordan, RB, Connecticut 54 Tomilinson, Dalvin, DT, Alabama 52031 53 Torretta, Gino, QB, Miami (FL) 54 Trattou, Justin, DE, Florida 55 Trattou, Justin, DE, Florida 56 Trattou, Justin, DE, Florida 57 Truder, Cony, RB, Livingston 58 Truitt, Olanda, WR, Mississippi 5t. 58 Truitt, Olanda, WR, Mississippi 5t. 59 Trusnik, Jason, LB, Ohio Northen 59 Truitt, Olanda, WR, Mississippi 5t. 59 Truitt, Olanda, WR, Mississippi 5t. 50 Trumer, Hollom State 50 Trumer, Hollom State 50 Trumer, Hollom State 50 Trumer, Maurice, RB, Utah St. 51 Trumer, Mike, T, Louisiana 5t. 52 U Utah 5t. 53 Ulmer, Artie, LB, Valdosta 5t. 51 Trunder, John S, Miami 1978 51 Ulmer, Artie, LB, Valdosta 5t. 51 Trunder, Mike, T, Louisiana 5t. 51 Trunder, Mike, T, Louisiana 5t. 51 Trunder, Mike, T, Louisiana 5t. 52 U Utah 5t. 53 Ulmer, Artie, LB, Valdosta 5t. 51 Trunder, Mike, T, Louisiana 5t. 51 Trunder,
11 Reaves, John, QB, Florida 12 Redwin, Jarvis, RB, Nebraska 13 Reed, D'Aundre, DE, Arizona 14 Reed, Diake, WR, Grambling 15 Reed, Jake, WR, Grambling 15 Reed, Oscar, RB, Colorado St. 178 Rehder, Tom, C, Notre Dame 18 Reichow, Jerry, WR, Iowa 178 Reiffer, Tom, C, Notre Dame 189 Reichow, Jerry, WR, Iowa 179 Reintzer, Len, Gwa 189/89 Reisner, Allen, TE, Iowa 197/74 Remmers, Mike, T, Oregon State 14 Renfroe, Gilbert, QB, Tennessee St. 1987/84 Remmers, Mike, T, Oregon State 179 Rentzel, Lance, WR, Oklahoma 1 Reveiz, Fuad, K, Tennessee 12 Reynaud, Darius, WR, West Viignila 129 Rhodes, Xavier, CB, Florida State 180 Rhymes, Buster, WR, Oklahoma 1 Ricardo, Benny, K, San Diego St. 1818 Rhymes, Buster, WR, Oklahoma 1 Ricardo, Benny, K, San Diego St. 1818 Rhymes, Buster, WR, Oklahoma 1 Ricardo, Benny, K, San Diego St. 1818 Richardson, Greg, WR, Alabama 1 Richardson, Greg, WR, Alabama 1 Richardson, Kyle, P, Arknasas St. 2002	50 Siemon, Jeff, LB, Stanford         1972-82           69 Simkus, Arnold, DT, Michigan         1967           75 Simpson, Howard, T. Auburn         1964           81 Simpson, Jeome, WR, Coastal Carolina         2012-14           87 Sims, William, LB, SW Louisiana         1994           78/75 Sirles, Jeremiah, T. Nebraska         2015-17           9 Sisson, Scott, K., Georgia Tech         1996           35 Slaton, Mark, S. South Dakota         1996           172 Sloter, Kyle, DB, Northern Colorado         2017-18, '21           74 Smilley, Larry, DE, Texas Southern         1973           73 Smith, Andre, T., Alabama         2016           59 Smith, Cardin, CB, Florida         1990           25 Smith, Daryl, CB, North Alabama         1889           45 Smith, Daryl, CB, North Alabama         1989           45 Smith, Fernando, DE, Jackson St.         1994-97, '00           87 Smith, Grordon, TE, Missouri         1961-65           98 Smith, Grordon, TE, Missouri         1961-65           98 Smith, Grandon, S, Notre Dame         2012-20           44 Smith, Jir, Irv, TE, Alabama         2019-30           90 Smith, Khreem, DE, Oklahoma State         2006	53 Tingelhoff, Mick, C, Nebraska 51 Tobey, Dave, LB, Oregon 29 Todman, Jordan, RB, Connecticut 2011 30 Torretta, Gino, DB, Miami (FL) 1934 Tirattou, Justin, DB, Florida 2013-16 11 Treadwell, Laquon, WR, Mississippi 31 Triplett, Mel, RB, Toledo 21 Truelove, Tony, RB, Livingston 83 Trutt, Olanda, WR, Mississippi St. 93 Trustli, Japon, LB, Ohio Northern 98/795 Tuasoli, Japon, LB, Ohio Northern 98/795 Tuasoli, Japon, LB, Ohio Northern 98/795 Tuasoli, Japon, LB, Ohio Morthern 997-804, Japon, LB, Ohio Morthern 998/795 Tuasoli, Japon, LB, Ohio Morthern 9998/795 Tuasoli, Japon, LB, Ohio Morthe
11 Reaves, John, OB, Florida 22 Redwine, Jarvis, RB, Nebraska 27 Reed, Bob, RB, Pacific 31 Reed, D'Aundre, DE, Arizona 86 Reed, Jake, WR, Crambling 312 Reed, Oscar, RB, Colorado St. 32 Rehder, Tom, G, Notre Dame 83 Reichow, Jerry, WR, Iowa 47 Reiff, Rilley, T, Iowa 83 Reichow, Jerry, WR, Iowa 47 Reiff, Rilley, T, Iowa 83 Rejectow, Jerry, WR, Jowa 56 Reilly, Milke, LB, Iowa 83/89 Reisner, Allen, TE, Iowa 67/74 Remmers, Mike, T, Oregon State 14 Renfroe, Gilbert, OB, Tennessee St. 19 Rentzel, Lance, WR, Oklahoma 1 Richards, Xavier, CB, Florida State 88 Rhymes, Buster, WR, Oklahoma 1 Richards, Xavier, CB, Florida State 88 Rhymes, Buster, WR, Oklahoma 1 Richardson, Kejnd Carolina 88 Richardson, Greg, WR, Alabama 5 Richardson, Krej, WR, Alabama 5 Richardson, Krej, WR, Alabama 5 Richardson, Krej, P, Arkansas St. 23/90 Richardson, Sheldon, DT, Missouri 203,790 Richardson, Sheldon, DT, Missouri	50 Siemon, Jeff, ILB, Stanford         1972-82           50 Simkus, Arnold, DT, Michigan         1967           75 Simpson, Howard, T, Auburn         1964           81 Simpson, Jenne, WR, Coastal Carolina         2012-14           57 Sims, William, ILB, SW Louisiana         1994           78 JSson, Scott, K, Georgia Tech         1996           35 Slaton, Mark, S, South Dakota         1987           72 Sloter, Kyle, QB, Northern Colorado         2017-18, '21           74 Smiley, Larry, DE, Texas Southern         1973           75 Smith, Andre, T, Alabarma         2016           59 Smith, Cameron, LB, USC         2019           30 Smith, Gedic, RB, Florida         1980           24 Smith, Dwight, S, Akron         2006-07           87 Smith, Cordon, TE, Missouri         1994-97, '00           87 Smith, Gordon, TE, Missouri         1961-65           51 Smith, Harrison, S, Notre Dame         2012-           84 Smith, Harrison, S, Notre Dame         2012-           84 Smith, Him, RB, Elon         2013-           90 Smith, Khreem, DE, Oklahoma State         2006-           70 Smith, Lyman, DT, Duke         2006-	53 Tingelhoff, Mick, C, Nebraska         1962-78           51 Tobey, Dave, LB, Oregon         1966-67           29 Todman, Jordan, RB, Connecticut         2011           34 Tomitnson, Dalvin, DT, Alabama         2021           31 Torretta, Gino, QB, Miami (FL)         1993           94 Trattou, Justin, DE, Florida         2013-16           11 Treadwell, Laquon, WR, Mississippi         1961-62           23 Truelove, Tony, RB, Livingston         1987           85 Truitt, Olanda, WR, Mississippi St.         1993           39 Trusnik, Jason, LB, Dioi Northern         2015           98/95 Tuaolo, Esera, DT, Oregon St.         1992-96           31 Tucker, Bob, TE, Bloomsburg St.         1977-80           27 Turmer, Maurice, RB, Utah St.         1987-83/58/7           24 Turmer, Maurice, RB, Utah St.         1987           95 Udeze, Kenechi, DE, USC         2004-08           74 Udo, Olisaemeka, T/G, Elon         2019-           31 Umrer, Artie, LB, Valdosta St.         YV           YNA         1996-67           31 Vanhorse, Sean, CB, Howard         1996
11 Reaves, John, QB, Florida 12 Redwin, Jarvis, RB, Nebraska 17 Reed, Boh, RB, Pacific 1981-83 18 Reed, D'Aundre, DE, Arizona 18 Reed, Jake, WR, Grambling 12 Reed, Oscar, RB, Colorado St. 1981-83 18 Reded, Oscar, RB, Colorado St. 1981-83 18 Reichow, Jerry, WR, Iowa 1992 18 Reifchow, Jerry, WR, Iowa 1993 18 Reifchew, Jerry, WR, Iowa 1993 18 Reifley, T, Iowa 1997 19 Rentzel, Lance, WR, Oldahoma 1 Ricardo, Benny, K, San Diego St. 1981 Rehyme, Buster, WR, Olklahoma 1 Ricardo, Benny, K, San Diego St. 18 Richardson, Greg, WR, Alabama 1 Richardson, Kyle, P. Arkansas St. 1997 18 Rice, Sidney, WR, South Carolina 18 Richardson, Kyle, P. Arkansas St. 1997 1987-88 1987-88 2002 2007-194 1987-88 1988-89 1988-89 1988-99 1989 198	50 Siemon, Jeff, I.B., Stanford         1972-82           69 Simkus, Arnold, D.T., Michigan         1967           75 Simpson, Howard, T. Auburn         1964           81 Simson, Jerome, WR, Coastal Carolina         2012-14           57 Sims, William, LB, SW Louisiana         1994           78/75 Sirles, Jeremiah, T. Nebraska         2015-17           9 Sisson, Scott, K., Georgia Teth         1996           35 Slaton, Mark, S. South Dakota         1974           71/2 Sloter, Kyle, OB, Northern Colorado         2017-18, '21           74 Smilley, Larry, DE, Texas Southern         1973           73 Smith, Andre, T., Alabama         2016           59 Smith, Cardin, C.B., Florida         1990           25 Smith, Darly, C.B., North Alabama         1990           25 Smith, Darly, C.B., North Alabama         2006-07           95/92 Smith, Fernando, DE, Jackson St.         1994-97, '00           25 Smith, Gordon, TE, Missouri         1961-65           91 Smith, Gordon, TE, Missouri         1961-65           92 Smith, Jarly, L., I., I., TE, Alabama         2019-43           24 Smith, Jim, RB, Elon         1987           27 Smith, Mreem, DE, Oklahoma State         2006-07           29 Smith, Lyman, DT, Duke         2006-07           20 Smith, Jortervia, RB, Oregon         <	53 Tingelhoff, Mick, C, Nebraska 51 Tobey, Dave, LB, Oregon 51 Tobey, Dave, LB, Oregon 52 Todman, Jordan, RB, Connecticut 52 Todman, Jordan, RB, Connecticut 53 Torretta, Gino, QB, Miami (FL) 54 Tintatou, Justin, DE, Florida 55 Tintatou, Laquon, WR, Mississippi 56 Tingeltt, Mel, RB, Toledo 57 Tinglett, Mel, RB, Toledo 58 Trutt, Olanda, WR, Mississippi St. 59 Trusnik, Jason, LB, Ohio Northern 58/JS Tuavolo, Lsora, DT, Oregon St. 59 Trusnik, Jason, LB, Ohio Northern 58/JS Tuavolo, Esera, DT, Oregon St. 50 Tuden, Bob, TE, Bloomsburg St. 51 Turmer, John, S, Miami 57 Turmer, John, S, Miami 58 Tudeke, Bob, TE, Bloomsburg St. 51 Turmer, Mike, T, Louisiana St. 51 Turmer, Mike, T, Louisiana St. 51 U U U 55 Udeze, Kenechi, DE, USC 71 Untrant, Mike, T, Louisiana St. 71 VVV 71 VINTS VanderKelen, Ron, QB, Wisconsin 71 Vanhorse, Sean, CB, Howard 71 Vanhorse, Sean, CB, Howard 71 Vanhorse, Sean, CB, Howard 71 Vanhorse, Sean, CB, Howard 71 Vanhorse, Sean, CB, Howard 71 Vanhorse, Sean, CB, Howard 71 Vanhorse, Sean, CB, Howard 71 Vanhorse, Sean, CB, Howard 71 Vanhorse, Sean, CB, Howard 72 Vango, Larry, S, Detroit 71 Ved-65
11 Reaves, John, QB, Florida       1972         22 Redvine, Jarvis, RB, Nebraska       1962-63         27 Reed, Bob, RB, Pacific       1962-63         31 Reed, D'Aundre, DE, Arizona       2011-22         26 Reed, Jake, WR, Grambling       1298-99,01         32 Reed, Oscar, RB, Colorado St.       1998-99,01         38 Reichow, Jerry, WR, Iowa       1991-99,01         41 Reliff, Rilley, T, Iowa       2017-20         56 Reilly, Mike, LB, Iowa       2017-20         38/89 Reisner, Allen, TE, Iowa       1969-8         67/74 Remmers, Mike, T, Oregon State       2017,72         14 Renfroe, Gilbert, QB, Tennessee St.       1990-9         19 Rentzel, Lance, WR, Oklahoma       1865-66         27 Reveiz, Fuad, K, Tennessee       2008-09         28 Reynaud, Darius, WR, West Virginia       2008-09         29 Rhodes, Xavier, CB, Florida State       1990-95         88 Rhymes, Buster, WR, Oklahoma       1885-87         18 Rice, Allen, RB, Baylor       1983         18 Rice, Allen, RB, Baylor       1983         18 Rice, Sidney, WR, South Carolina       1987-88         28 Richardson, Teng, WR, Alabama       5 Richardson, Tong, FB, Auburn         39/90 Richardson, Tong, FB, Auburn       2002         37 Riley, Curtis, S, Fresno State <t< td=""><td>50 Siemon, Jeff, LB, Stanford         1972-82           69 Simkus, Arnold, DT, Michigan         1967           75 Simpson, Howard, T, Auburn         1964           81 Simpson, Howard, T, Auburn         1994           75 Sims, William, LB, SW Louislana         1994           78/75 Sirles, Jeremiah, T, Nebraska         2015-17           9 Sisson, Scott, K, Georgia Tech         1996           35 Slaton, Mark, S, South Dakota         1987           7/2 Sloter, Kyle, QB, Northern Colorado         2017-18, 21           7/2 Sloter, Kyle, QB, Northern Colorado         2017-18, 21           7/2 Sloter, Kyle, QB, Northern Colorado         2016-07           7/2 Smith, Larry, El, E, Texas Southern         2016           7/2 Smith, Cameron, LB, USC         2019           30 Smith, Cameron, LB, USC         2019           30 Smith, Cameron, LB, Horida         1990           25 Smith, Davyl, CB, North Alabama         1984           24 Smith, Davyl, CB, North Alabama         1961-65           27 Smith, Gordon, TE, Missouri         1961-65           91 Smith, Harrison, S, Notre Dame         2019-           20 Smith, Jim, RB, Elon         1984           20 Smith, Lyman, DT, Duke         2008-           20 Smith, Lyman, DT, Duke         1978           2</td><td>53 Tingelhoff, Mick, C, Nebraska     1962-78       51 Tobey, Dave, LB, Oregon     1966-67       29 Todman, Jordan, RB, Connecticut     2011       13 Torretta, Gino, QB, Miami (FL)     1993       94 Trattou, Justin, DE, Florida     2013-16       11 Treadwell, Laquon, WR, Mississippi     2016-19       23 Truelove, Tony, RB, Livingston     1987       29 Truslove, Tony, RB, Livingston     1987       29 Truslove, Tony, RB, Livingston     1987       29 Truslit, Jason, LB, Obin Onothern     2015-       39 Trusriki, Jason, LB, Obin Onothern     2015-       39 Trusriki, Jason, LB, Obin Onothern     1997-80       21 Turlere, John, S, Mlarni     1978-83:85:87       24 Turner, Maurice, RB, Utah St.     1987-80       25 Udrue, LB, Valdosta St.     1987       19 Udrue, John, S, Mlarni     1987       30 Ulmer, Artie, LB, Valdosta St.     1997       YYY     11/15 VanderKelen, Ron, QB, Wisconsin     1963-67       31 Vanhorse, Sean, CB, Howard     1996       25 Vargo, Larry, S, Detroit     1984-85       93 Vagn, Larry, S, Detroit     1984-85       94 Vagn, Ruben, DT, Colorado     1984</td></t<>	50 Siemon, Jeff, LB, Stanford         1972-82           69 Simkus, Arnold, DT, Michigan         1967           75 Simpson, Howard, T, Auburn         1964           81 Simpson, Howard, T, Auburn         1994           75 Sims, William, LB, SW Louislana         1994           78/75 Sirles, Jeremiah, T, Nebraska         2015-17           9 Sisson, Scott, K, Georgia Tech         1996           35 Slaton, Mark, S, South Dakota         1987           7/2 Sloter, Kyle, QB, Northern Colorado         2017-18, 21           7/2 Sloter, Kyle, QB, Northern Colorado         2017-18, 21           7/2 Sloter, Kyle, QB, Northern Colorado         2016-07           7/2 Smith, Larry, El, E, Texas Southern         2016           7/2 Smith, Cameron, LB, USC         2019           30 Smith, Cameron, LB, USC         2019           30 Smith, Cameron, LB, Horida         1990           25 Smith, Davyl, CB, North Alabama         1984           24 Smith, Davyl, CB, North Alabama         1961-65           27 Smith, Gordon, TE, Missouri         1961-65           91 Smith, Harrison, S, Notre Dame         2019-           20 Smith, Jim, RB, Elon         1984           20 Smith, Lyman, DT, Duke         2008-           20 Smith, Lyman, DT, Duke         1978           2	53 Tingelhoff, Mick, C, Nebraska     1962-78       51 Tobey, Dave, LB, Oregon     1966-67       29 Todman, Jordan, RB, Connecticut     2011       13 Torretta, Gino, QB, Miami (FL)     1993       94 Trattou, Justin, DE, Florida     2013-16       11 Treadwell, Laquon, WR, Mississippi     2016-19       23 Truelove, Tony, RB, Livingston     1987       29 Truslove, Tony, RB, Livingston     1987       29 Truslove, Tony, RB, Livingston     1987       29 Truslit, Jason, LB, Obin Onothern     2015-       39 Trusriki, Jason, LB, Obin Onothern     2015-       39 Trusriki, Jason, LB, Obin Onothern     1997-80       21 Turlere, John, S, Mlarni     1978-83:85:87       24 Turner, Maurice, RB, Utah St.     1987-80       25 Udrue, LB, Valdosta St.     1987       19 Udrue, John, S, Mlarni     1987       30 Ulmer, Artie, LB, Valdosta St.     1997       YYY     11/15 VanderKelen, Ron, QB, Wisconsin     1963-67       31 Vanhorse, Sean, CB, Howard     1996       25 Vargo, Larry, S, Detroit     1984-85       93 Vagn, Larry, S, Detroit     1984-85       94 Vagn, Ruben, DT, Colorado     1984
11 Reaves, John, QB, Florida 12 Redwin, Jarvis, RB, Nebraska 17 Reed, Boh, RB, Pacific 1981-83 18 Reed, D'Aundre, DE, Arizona 18 Reed, Jake, WR, Grarmbling 12 Reed, Oscar, RB, Colorado St. 1981-93,01 13 Reded, Tom, G, Notre Dame 18 Reichow, Jerry, WR, Iowa 1991-93,01 15 Reilly, Mike, LB, Iowa 1992-101-12 15 Reilly, Mike, LB, Iowa 18/89 Reisner, Allen, TE, Iowa 1914 Renfroe, Gilbert, QB, Tennessee St. 1918 Rentzel, Lance, WR, Qldahoma 1 Ricardo, Bartis, West Virginia 192 Rhodes, Xavier, CB, Florida State 182 Reynaud, Darius, WR, West Virginia 193 Richardson, Grag, WR, West Virginia 183 Rick, Sidney, WR, South Carolina 18 Rick, Sidney, WR, South Carolina 18 Rick, Sidney, WR, South Carolina 18 Rick, Sidney, WR, South Carolina 18 Rick, Sidney, WR, South Carolina 18 Rick, Sidney, WR, South Carolina 18 Rick, Sidney, WR, South Carolina 18 Rick, Sidney, WR, South Carolina 18 Rick, Sidney, WR, South Carolina 18 Rick, Sidney, WR, South Carolina 18 Rick, Sidney, WR, South Carolina 18 Rick, Sidney, WR, South Carolina 1983-88 1983-88 1983-88 1983-88 1983-88 1983-88 1983-88 1983-88 1983-88 1983-88 1983-88 1983-88 1983-88 1983-88 1983-88 1983-88 1990-98 1990-98 1990-99 1990-99 1990-99 1901-99 1	50 Siemon, Jeff, ILB, Stanford         1972-82           50 Simkus, Arnold, DT, Michigan         1964           81 Simpson, Howard, T, Auburn         1964           81 Simpson, Howard, T, Auburn         1994           87 Sims, William, IB, SW Louisiana         1994           78/75 Sirles, Jeremiah, T, Nebraska         2015-17           9 Sisson, Scott, K, Georgia Tech         1996           35 Slaton, Mark, S, South Dakota         1987           1/2 Sloter, Kyle, QB, Northern Colorado         2017-18, '21           7/2 Sloter, Kyle, QB, Northern Colorado         2017-18, '21           7/2 Sinter, Kyle, QB, Northern Colorado         2018           5 Smith, Cameron, LB, USC         2019           30 Smith, Gedric, RB, Florida         1990           25 Smith, Dayl, CB, North Alabama         1989           24 Smith, Dayl, CB, North Alabama         2006-07           27 Smith, Larry, CB, CR, Kansas         1984-97, '00           28 Smith, Larry, CB, CR, Kansas         1984-97, '00           28 Smith, Larry, Larry, LB, LB, Alabama         2012-08           25 Smith, Harrison, S, Notre Dame         2012-08           25 Smith, Lyman, DT, Duka         2006-07           27 Smith, Lyman, DT, Duka         2006-07           27 Smith, Robert, RB, Ohlo State         2006-07<	53 Tingelhoff, Mick, C, Nebraska         1962-78           51 Tobey, Dave, LB, Oregon         1966-67           29 Todman, Jordan, RB, Connecticut         2011           34 Tomilinson, Dalvin, DT, Alabama         2021           13 Torretta, Clino, QB, Miami (FL)         1993           94 Trattou, Justin, DE, Florida         2013-16           11 Treadwell, Laquon, WR, Mississippi         2016-19           23 Truelove, Tony, RB, Livingston         1987           89 Truitt, Olanda, WR, Mississippi St.         1993           93 Trusnik, Jason, LB, Ohlo Northern         2015-16           38 Tucker, Bob, TE, Bloomsburg St.         1977-80           27 Turmer, Ghon, S, Miami         1978-83-85-87           24 Turmer, Maurice, RB, Utah St.         1984-85           51 Turner, Mike, T, Louisiana St.         1984-85           U U         U           95 Udeze, Kenechi, DE, USC         2004-08           V UV         11/15 Vanderkélen, Ron, QB, Wisconsin         1963-67           71 Vanhorse, Sean, CB, Howard         1996-67           25 Vargo, Larry, S, Detroit         1964-65           50 Vaughn, Ruben, DT, Colorado         1984-65           70 Valla, John, T, USC         1980
11 Reaves, John, QB, Florida     1972       22 Redwine, Jarvis, RB, Nebraska     1962-63       27 Reed, Bob, RB, Pacific     2011-12       28 Reed, Jake, WR, Grambling     1297-99,01       32 Rede, Oscar, RB, Colorado St.     1987-89       38 Reichow, Jerry, WR, Iowa     1951-64       41 Reiff, Rilley, T, Iowa     2017-20       55 Reilly, Mike, LB, Iowa     2017-20       38/89 Reisner, Allen, TE, Iowa     2017-20       67/74 Remmers, Mike, T. Oregon State     14 Renfroe, Gilbert, QB, Tennessee St.       19 Rentzel, Lance, WR, Oklahoma     1965-66       29 Reynaud, Darius, WR, West Virginia     1965-66       38 Rhymes, Buster, WR, Oklahoma     1965-66       38 Richardson, Greg, WR, Alabama     1990-95       18 Rice, Allen, RB, Baylor     1985-87       38 Richardson, Kyle, P, Arkansas St.     2007-10       39/90 Richardson, Sheldon, DT, Missouri     2007-10       49 Richardson, Tony, FB, Auburn     2006-07       37 Riley, Curtis, S, Fresno State     2006-07       38 Robbins, Fred, DT, Wake Forest     2000-03	50 Siemon, Jeff, LB, Stanford         1972-82           69 Simkus, Arnold, DT, Michigan         1967           75 Simpson, Howard, T, Aubum         1964           81 Simpson, Jerome, WR, Coastal Carolina         2012-14           87 Sims, William, LB, SW Louislana         1994           78 JSson, Scott, K, Georgia Tech         1996           35 Slaton, Mark, S, South Dakota         2017-18, 21           74 Smiley, Larry, DE, Texas Southern         2016           73 Smith, Andre, T, Alabama         2016           59 Smith, Cadric, RB, Florida         1990           90 Smith, Cadric, RB, Florida         1990           91 Smith, Cadric, RB, Florida         1990           92 Smith, Daryl, CB, North Alabama         1980           24 Smith, Daryl, CB, North Alabama         1980           95 Smith, Gordon, TE, Missouri         1961-67           91 Smith, Fernando, DE, Jackson St.         1994-97           92 Smith, Harrison, S, Notre Dame         2012-70           93 Smith, Lyman, DT, Duke         1978           93 Smith, Lyman, DT, Duke         1978           93 Smith, Lyman, DT, Duke         2002-05           94 Smith, Rowall, LB, Washington State         2002-05           95 Smith, Robert, DE, Cambling         1993-00	53 Tingelhoff, Mick, C, Nebraska     1962-78       51 Tobey, Dave, LB, Oregon     1966-67       29 Todman, Jordan, RB, Connecticut     2011       31 Torretta, Gino, QB, Miami (FL)     1993       94 Trattou, Justin, DE, Florida     2033-16       31 Triplett, Mel, RB, Toleda     1961-62       22 Truelove, Tony, RB, Livingston     1987       89 Truitt, Olanda, WR, Mississippi St.     1993       39 Trusnik, Jason, LB, Ohlo Northern     2015       38 Tucker, Bob, TE, Bloomsburg St.     1992-96       27 Turmer, John, S, Miami     1978-83;85;87       28 Turmer, Maurice, RB, Utah St.     1984-85       28 Turmer, John, S, Miami     1978-83;85;87       21 Turmer, John, S, Miami     1984-85       25 Udo, Olisaemeka, T/C, Elon     2004-08       31 Ulmer, Artie, LB, Valdosta St.     1997       VVV     11/JS VanderKelen, Ron, OB, Wisconsin     1963-67       37 Vanhorse, Sean, CB, Howard     1964-65       50 Vaughn, Ruben, DT, Colorado     1964-76       50 Vellone, Jim, G, USC     1966-70
11 Reaves, John, QB, Florida 12 Redwin, Jarvis, RB, Nebraska 17 Reed, Boh, RB, Pacific 19 Reed, D'Aundre, DE, Arizona 18 Reed, Jake, WR, Grarmbling 12 Reed, Oscar, RB, Colorado St. 1981-83 17 Reider, Tom, C, Notre Dame 18 Reichow, Jerry, WR, Iowa 17 Reidf, Rilley, T, Iowa 1981-83/89 Reisner, Allen, TE, Iowa 1987-84 Renfmers, Mike, T, Oregon State 1987-84 Renfmers, Mike, T, Oregon State 1987-84 Renfmers, Mike, T, Oregon State 1987-84 Renfmers, Mike, T, Oregon State 1988-87 Reveiz, Fuad, K, Tennessee St. 1988 Rentymes, Cilbert, QB, Tennessee St. 1988 Rehymes, Buster, WR, Oklahoma 1 Ricardo, Benny, K, San Diego St. 188 Rhymes, Buster, WR, Oklahoma 1 Ricardo, Benny, K, San Diego St. 188 Richardson, Greg, WR, Alabama 5 Richardson, Greg, WR, Alabama 5 Richardson, Greg, WR, Alabama 5 Richardson, Greg, WR, Alabama 5 Richardson, Keyle, P, Arkansas St. 193/90 Richardson, Sheldon, DT, Missouri 1987-88 1987-88 1987-88 2006-07 2018. 72 2018. 72 2018. 72 2018. 73 2018-73 20	50 Siemon, Jeff, ILB, Stanford         1972-82           50 Simkus, Arnold, DT, Michigan         1967           75 Simpson, Howard, T, Auburn         1964           81 Simpson, Jerome, WR, Coastal Carolina         2012-14           57 Sims, William, ILB, SW Louisiana         1994           78/75 Sirles, Jeremiah, T, Nebraska         2015-17           9 Sisson, Scott, K, Georgia Tech         1996           35 Slaton, Mark, S, South Dakota         1987           172 Sloter, Kyle, QB, Northern Colorado         2017-18, '21           74 Smilley, Larry, DE, Texas Southern         1973           71 Smith, Andre, T, Alabarma         2016           30 Smith, Cameron, IB, USC         2019           30 Smith, Baryl, CB, North Alabarn         1989           24 Smith, Dwight, S, Akron         2006-07           57 Smith, Cordon, TE, Missouri         1967-65           91 Smith, Fernando, DE, Jackson St.         1994-97, '00           87 Smith, Harrison, S, Notre Dame         2012-           24 Smith, Harrison, S, Notre Dame         2012-           25 Smith, Tyman, DT, Duke         2003-04           37 Smith, Rheem, DE, Oklahoma State         2006-           57 Smith, Robert, RB, Ohio State         2002-05           58 Smith, Robert, DE, Grambling         1985 <td>53 Tingelhoff, Mick, C, Nebraska         1962-78           51 Tobey, Dave, LB, Oregon         1966-67           29 Todman, Jordan, RB, Connecticut         2011           34 Tomilinson, Dalvin, DT, Alabama         2021           13 Torretta, Clino, QB, Miami (FL)         1993           94 Trattou, Justin, DE, Florida         2013-16           11 Treadwell, Laquon, WR, Mississippi         2016-19           23 Truelove, Tony, RB, Livingston         1987           89 Truitt, Olanda, WR, Mississippi St.         1993           93 Trusnik, Jason, LB, Ohio Northern         2015-18           38/95 Tuaolo, Esera, DT, Oregon St.         1992-96           38 Tucker, Bob, TE, Bloomsburg St.         1977-80           27 Turnere, John, S, Miami         1978-833-85,87           24 Turner, Maurice, RB, Utlah St.         1984-85           15 Turner, Like, T, Louisiana St.         1984-85           14 Udo, Olisaemeka, T/C, Elon         2019-53           23 Ulmer, Artie, LB, Valdosta St.         1997           17/5 Vanderkelen, Ron, OB, Wisconsin         1963-67           25 Vargo, Larry, S, Detroit         1964-65           29 Vigal, Nick, LB, Utlah State         1986-70           29 Vigl, Nick, LB, Utlah State         2021</td>	53 Tingelhoff, Mick, C, Nebraska         1962-78           51 Tobey, Dave, LB, Oregon         1966-67           29 Todman, Jordan, RB, Connecticut         2011           34 Tomilinson, Dalvin, DT, Alabama         2021           13 Torretta, Clino, QB, Miami (FL)         1993           94 Trattou, Justin, DE, Florida         2013-16           11 Treadwell, Laquon, WR, Mississippi         2016-19           23 Truelove, Tony, RB, Livingston         1987           89 Truitt, Olanda, WR, Mississippi St.         1993           93 Trusnik, Jason, LB, Ohio Northern         2015-18           38/95 Tuaolo, Esera, DT, Oregon St.         1992-96           38 Tucker, Bob, TE, Bloomsburg St.         1977-80           27 Turnere, John, S, Miami         1978-833-85,87           24 Turner, Maurice, RB, Utlah St.         1984-85           15 Turner, Like, T, Louisiana St.         1984-85           14 Udo, Olisaemeka, T/C, Elon         2019-53           23 Ulmer, Artie, LB, Valdosta St.         1997           17/5 Vanderkelen, Ron, OB, Wisconsin         1963-67           25 Vargo, Larry, S, Detroit         1964-65           29 Vigal, Nick, LB, Utlah State         1986-70           29 Vigl, Nick, LB, Utlah State         2021
11 Reaves, John, QB, Florida       1972         22 Redwine, Jarvis, RB, Nebraska       1981-83         27 Reed, Bob, RB, Pacific       1982-83         28 Reed, Jake, WR, Grambling       1291-99,01         21 Reed, Oscar, RB, Colorado St.       1982-83         23 Rehder, Tom, C, Notre Dame       1992         28 Reichow, Jerry, WR, Iowa       1951-64         21 Reiff, Rilley, T, Iowa       2017-20         25 Reilly, Mike, LB, Iowa       1965-64         26/74 Remmers, Mike, T. Oregon State       1983/89 Reisner, Allen, TE, Iowa         6/74 Remmers, Mike, T. Oregon State       2011-12         14 Renfroe, Gilbert, QB, Tennessee       2021-20         28 Reynaud, Darius, WR, West Viignia       1955-66         29 Reynaud, Darius, WR, West Viignia       1965-66         29 Reynaud, Darius, WR, West Viignia       2008-09         2018 Rile, Allen, RB, Baylor       1983-87         18 Richardson, Grey, WR, Alabama       1985-87         2007-10       1987-88         2017-20       2007-10         2018-19       2006-07         2018-19       2006-07         2018-19       2006-07         2018-19       2006-07         2018-19       2006-07         2018-19       2008-	50 Siemon, Jeff, ILB, Stanford         1972-82           69 Simkus, Arnold, DT, Michigan         1967           75 Simpson, Howard, T. Auburn         1964           81 Simpson, Jerome, WR, Coastal Carolina         2012-14           87 Sims, William, IB, SW Louislana         1994           78/75 Sirles, Jeremiah, T. Nebraska         2015-17           9 Sisson, Scott, K., Georgia Tech         1996           35 Slaton, Mark, S., South Dakota         1987           74 Smiley, Larry, DE, Texas Southern         1973           75 Smith, Andre, T., Alabama         2016-97           59 Smith, Cameron, IB, USC         2019           50 Smith, Cadric, RB, Florida         1990           25 Smith, Daryl, CB, North Alabama         1898           24 Smith, Dwigh, S., Akron         1994-97, 00           87 Smith, Freen, DE, Glackson St.         1994-97, 00           87 Smith, Freen, DE, Olkaboma         2019-           48 Smith, Lyman, DT, Duke         2019-           49 Smith, Lyman, DT, Duke         2008-07           90 Smith, Kheem, DE, Oklahoma State         2009-04           91 Smith, Nobert, DR, Oregon         2003-04           92 Smith, Nobert, DR, Oregon         2003-04           93 Smith, Robert, DR, Grambling         1988-           47 Smi	53 Tingelhoff, Mick, C, Nebraska     1962-78       51 Tobey, Dave, LB, Oregon     1966-67       29 Todman, Jordan, RB, Connecticut     2011       31 Torretta, Gino, QB, Miami (FL)     1993       94 Trattou, Justin, DE, Florida     2031-16       11 Treadwell, Laquon, WR, Mississippi     2016-19       33 Triplett, Mel, RB, Toledo     1961-62       25 Truelove, Tony, RB, Livingston     1987       89 Truitt, Olanda, WR, Mississippi St.     1993       29 Trusnik, Jason, LB, Ohlo Northern     2015       38/95 Tuaolo, Esera, DT, Oregon St.     1992-96       24 Turmer, Maurice, RB, Utah St.     1978-83;85;87       27 Turmer, John, S, Miami     1978-83;85;87       24 Turmer, Maurice, RB, Utah St.     1987-80       25 Udege, Kenechi, DE, USC     2004-08       74 Udo, Olisaemeka, T/G, Elon     2019-39       37 Vanhorse, Sean, CB, Howard     1967-67       25 Vargo, Larry, S, Detroit     1964-65       26 Vallone, Jim, G, USC     1986-76       28 Vallone, Jim, G, USC     1986-76       29 Vigil, Nick, LB, Utah State     2021       39 Valgik, Kit, LB, Wisconsin     1966-70       39 Valgik, Vist, LE, Wisconsin     1970-80
11 Reaves, John, QB, Florida 22 Redwine, Jarvis, RB, Nebraska 27 Reed, Bob, RB, Pacific 21 Reed, D'Aundre, DE, Arizona 86 Reed, Jake, WR, Grambling 31 Reed, Oscar, RB, Colorado St. 32 Rehder, Tom, G, Notre Dame 83 Reichow, Jerry, WR, Iowa 47 Reiff, Rilley, T, Iowa 58 Reikinow, Jerry, WR, Iowa 56 Reilly, Mike, LB, Iowa 58 Rejlly, Mike, LB, Iowa 58 Rejlly, Mike, LB, Iowa 58 Rejlly, Mike, T, Oregon State 1992 2017-20 218 Rentzel, Lance, WR, Oklahoma 1 Richardson, Gibert, QB, Telorida State 18 Rhymes, Buster, WR, Oklahoma 1 Ricardo, Benny, K, San Diego St. 18 Richardson, Kellen, RB, Baylor 18 Richardson, Kellen, RB, Baylor 18 Richardson, Kellen, RB, Baylor 18 Richardson, Kellen, RB, Baylor 18 Richardson, Kellen, RB, Baylor 18 Richardson, Kellen, DT, Missouri 24 Richardson, Tomy, FB, Auburn 5 Richardson, Tomy, FB, Auburn 7 Rilley, Cutrits, S, Freson State 7 Reley, Steve, T, USC 7 Riley, Steve, T, USC 7 Robinson, Edmond, LB, Newberry 7 Robinson, Gerald, DE, Auburn 7 Robinson, Edmond, LB, Newberry 7 Robinson, Gerald, DE, Auburn 7 Riley, Steve, T, USC 7 Robinson, Gerald, DE, Auburn 7 Riley, Steve, T, USC 7 Riley, Steve, T, USC 7 Riley, Steve, T, USC 7 Riley, Steve, T, USC 8 Robinson, Gerald, DE, Auburn 7 Riley, Cunno, Gerald, DE, Auburn 7 Riley, Steve, T, USC 7 Riley, Steve, T, USC 8 Robinson, Gerald, DE, Auburn 7 Riley, Steve, T, USC 8 Robinson, Gerald, DE, Auburn 8 Riley, Steve, T, USC 8 Robinson, Gerald, DE, Auburn 8 Riley, Steve, T, USC 8 Robinson, Ge	50 Siemon, Jeff, ILB, Stanford         1972-82           50 Simkus, Arnold, DT, Michigan         1967           75 Simpson, Howard, T, Auburn         1964           81 Simpson, Jerome, WR, Coastal Carolina         2012-14           57 Sims, William, ILB, SW Louisiana         1994           78 JSson, Scott, K, Georgia Tech         1996           35 Slaton, Mark, S, South Dakota         1987           72 Sloter, Kyle, QB, Northern Colorado         2017-18, '21           74 Smilley, Larry, DE, Texas Southern         1973           75 Smith, Andre, T, Alabama         2016           80 Smith, Cameron, IB, USC         2019           30 Smith, Cedric, RB, Florida         1990           25 Smith, Davyl, CB, North Alabama         1989           24 Smith, Davyl, CB, North Alabama         1989           25 Smith, Davyl, CB, North Alabama         1964-97.00           87 Smith, Cordon, TE, Missouri         1964-97.00           87 Smith, Grap, DT, Kansas         1984           22 Smith, Harrison, S, Notre Dame         2012-2012           84 Smith, Jim, RB, Elon         2006-07           95 Smith, Robert, DE, Chambling         1987           30 Smith, Robert, DE, Chambling         1987           31 Smith, Robert, DE, Crambling         1985-00	33 Tingelhoff, Mick, C, Nebraska 51 Tobey, Dave, LB, Oregon 51 Tobey, Dave, LB, Oregon 52 Todman, Jordan, RB, Connecticut 54 Tomilinson, Dalvin, DT, Alabama 52021 53 Torretta, Gino, QB, Miami (FL) 54 Trattou, Justin, DE, Florida 55 Trattou, Justin, DE, Florida 56 Trattou, Justin, DE, Florida 57 Truder, Chop, RB, Livingston 58 Truitt, Clanda, WR, Mississippi 5t. 59 Trustin, Jason, LB, Ohio Northern 58 Truitt, Olanda, WR, Mississippi 5t. 51 Truder, Bob, TE, Bloomsburg 5t. 51 Trumer, Bob, TE, Bloomsburg 5t. 51 Trumer, Maurice, RB, Utlah 5t. 61 Turmer, Mile, T, Louisiana 5t. 51 Turmer, Mile, T, Louisiana 5t. 51 Turmer, Mile, T, Louisiana 5t. 51 Turmer, Mile, T, Louisiana 5t. 52 U U U 53 Ulmer, Artie, LB, Valdosta 5t. 51 VanderKelen, Ron, OB, Wisconsin 53 Vanhors, Sean, CB, Howard 55 Vaugh, Tarry, S, Detroit 59 Vaugh, Ruben, DT, Colorado 71 Vella, John, T, USC 78 Vigli, Nick, LB, Utah State 79 Vigli, Nick, LB, Utah State 70 Vigli, Nick, LB, Utah State 70 Vigli, Nick, LB, Utah State 70 Vigli, Nick, LB, Utah State 70 Vigli, Nick, LB, Utah State 70 Vigli, Nick, LB, Utah State 70 Vigli, Stick, LB, Utah State
11 Reaves, John, QB, Florida 12 Redwin, Jarvis, RB, Nebraska 127 Reed, Bob, RB, Pacific 186 Reed, Jake, WR, Grambling 18 Reed, Oscar, RB, Colorado St. 1981-83 18 Reded, Oscar, RB, Colorado St. 1981-83 18 Reder, Tom, C, Notre Dame 198 Reichow, Jerry, WR, Iowa 1991-93 18 Reichow, Jerry, WR, Iowa 1991-93 18 Reither, Tome C, State 1991-95 18 Rentzel, Lance, WR, Oklahoma 1 Ricardo, Benny, K, San Diego St. 2018-12 21 Rehtzel, Lance, WR, Oklahoma 1 Ricardo, Benny, K, San Diego St. 21 Rehtzel, Lance, WR, Oklahoma 1 Ricardo, Benny, K, San Diego St. 21 Rehtzel, Sidney, WR, South Carolina 28 Richardson, Greg, WR, Alabama 1 Richardson, Greg, WR, Alabama 28 Richardson, Kyle, P, Arknasa St. 2007-10 21 Riley, Curtis, S, Fresno State 21 Robinson, Grand, DT, Wake Forest 21 Robinson, Aldrick, WR, SMU 21 Robinson, Gerdind, DE, Auburn 21 Robinson, Gerdind, DE, Auburn 21 Robinson, Gerdind, DE, Auburn 21 Robinson, Gerdind, DE, Auburn 22 Robinson, Gerdind, DE, Auburn 23 Robinson, Gerdind, DE, Auburn 24 Robinson, Gerdind, DE, Auburn 25 Robinson, Gerdind, DE, Auburn 26 Robinson, Gerdind, DE, Auburn 27 Richardson, Josh, CB, Central Florida	50 Siemon, Jeff, I.B., Stanford         1972-82           69 Simkus, Arnold, D.T., Michigan         1967           75 Simpson, Howard, T. Auburn         1964           81 Simpson, Jerome, WR, Coastal Carolina         2012-14           87 Sims, William, I.B., SW Louisiana         1994           78/75 Sirles, Jeremiah, T. Nebraska         2015-17           9 Sisson, Scott, K., Georgia Tech         1996           35 Slaton, Mark, S., South Dakota         1986           172 Sloter, Kyle, QB, Northern Colorado         2017-18, 21           74 Smiley, Larry, DE, Texas Southern         1973           73 Smith, Andre, T., Alabama         2016           59 Smith, Cameron, I.B., USC         2019           20 Smith, Lediric, RB, Florida         1980           23 Smith, Daryl, CB, North Alabama         1899           24 Smith, Daryl, CB, North Alabama         1984-97, '00           27 Smith, Fernando, DE, Jackson St.         1994-97, '00           87 Smith, Fordon, TE, Missouri         1961-69           29 Smith, Harrison, S, Notre Dame         2012-69           29 Smith, Hyman, DT, Duke         2008-07           29 Smith, Lyman, DT, Duke         2008-04           29 Smith, Nonterior, RB, Oregon         2003-04           20 Smith, Rodney, WR, Floriofd State         2003-	53 Tingelhoff, Mick, C, Nebraska         1962-78           51 Tobey, Dave, LB, Oregon         1966-67           29 Todman, Jordan, RB, Connecticut         2011           34 Tornetta, Gino, QB, Miami (FL)         1993           34 Trattou, Justin, DE, Florida         2013-16           31 Triplett, Mel, RB, Toledo         1961-62           23 Truelove, Tony, RB, Livingston         1987           89 Truitt, Olanda, WR, Mississippi St.         1993           29 Trusnik, Jason, LB, Ohlo Northern         2015           38/PS Tuaolo, Esera, DT, Oregon St.         1992-96           37 Turner, John, S, Miami         1978-83:85:87           27 Turner, John, S, Miami         1978-83:85:87           27 Turner, Mike, T, Louisiana St.         1987           19 St. Ude, Olisaemeka, T/G, Elon         2004-08           74 Udo, Olisaemeka, T/G, Elon         2019-3           37 Vanhorse, Sean, CB, Howard         1997           37 Vanhorse, Sean, CB, Howard         1964-65           59 Vaughn, Ruben, DT, Colorado         1984-65           63 Vellone, Jim, G, USC         1986-70           38 Volgil, Nick, LB, Utah State         2021           38 Volgil, Nick, LB, Utah State         2021           38 Waddy, Bill, WR, Colorado         1984
11 Reaves, John, QB, Florida 12 Redwin, Jarvis, RB, Nebraska 12 Reed, DS, RB, Pacific 13 Reed, DAundre, DE, Arizona 14 Reed, Jake, WR, Grambling 12 Reed, Oscar, RB, Colorado St. 13 Reded, Tom, G, Notre Dame 18 Reichow, Jerry, WR, Iowa 15 Reilly, Milke, LB, Iowa 18 Reichow, Jerry, WR, Iowa 16 Reilly, Milke, LB, Iowa 18 Reyners, Allen, TE, Iowa 1991–99,01 1963–80 1971–199,01 1963–199,01 19	50 Siemon, Jeff, ILB, Stanford         1972-82           50 Simkus, Arnold, DT, Michigan         1967           75 Simpson, Howard, T, Auburn         1964           81 Simpson, Jerome, WR, Coastal Carolina         2012-14           57 Sims, William, ILB, SW Louisiana         1994           78 JSson, Scott, K, Georgia Tech         1996           35 Slaton, Mark, S, South Dakota         1987           72 Sloter, Kyle, QB, Northern Colorado         2017-18, '21           74 Smilley, Larry, DE, Texas Southern         1973           75 Smith, Andre, T, Alabama         2016           80 Smith, Cameron, IB, USC         2019           30 Smith, Cedric, RB, Florida         1990           25 Smith, Davyl, CB, North Alabama         1989           24 Smith, Davyl, CB, North Alabama         1989           25 Smith, Davyl, CB, North Alabama         1964-97.00           87 Smith, Cordon, TE, Missouri         1964-97.00           87 Smith, Grap, DT, Kansas         1984           22 Smith, Harrison, S, Notre Dame         2012-2012           84 Smith, Jim, RB, Elon         2006-07           95 Smith, Robert, DE, Chambling         1987           30 Smith, Robert, DE, Chambling         1987           31 Smith, Robert, DE, Crambling         1985-00	53 Tingelhoff, Mick, C, Nebraska       1962-78         51 Tobey, Dave, LB, Oregon       1966-67         29 Todman, Jordan, RB, Connecticut       2011         34 Tomitrison, Dalvin, DT, Alabama       2021         35 Torretta, Gino, QB, Miami (FL)       1993         94 Trattou, Justin, DE, Florida       2013-16         11 Treadwell, Laquon, WR, Mississippi       1961-62         23 Truelove, Tony, RB, Livingston       1987         85 Trustit, Qiaon, LB, Obin Northern       2015         98 Trustili, Jaoon, LB, Obin Northern       2015         98 Tusunik, Jaoon, LB, Obin Northern       1977-80         36 Tucker, Bob, TE, Bloomsburg St.       1978-83/85/87         27 Turmer, Maurice, RB, Utah St.       1987-83/85/87         24 Turmer, Maurice, RB, Utah St.       1984-85         75 Udo, Olisaemeka, T/G, Elon       2004-08         74 Udo, Olisaemeka, T/G, Elon       2019-3         31 Umer, Artle, LB, Valdosta St.       1977-80         7 Vanhorse, Sean, CB, Howard       1996-70         25 Vargo, Larry, S, Detroit       1966-76         59 Vaughn, Ruben, DT, Colorado       1986-70         71 Vella, John, T, USC       1986-70         50 Valone, Jim, G, USC       1966-70         59 Vaigh, Nick, LB, Utah State       32 </td
11 Reaves, John, QB, Florida 12 Redwin, Jarvis, RB, Nebraska 12 Reed, DS, RB, Pacific 13 Reed, DAundre, DE, Arizona 14 Reed, Jake, WR, Grambling 12 Reed, Oscar, RB, Colorado St. 13 Reded, Tom, G, Notre Dame 18 Reichow, Jerry, WR, Iowa 15 Reilly, Milke, LB, Iowa 18 Reichow, Jerry, WR, Iowa 16 Reilly, Milke, LB, Iowa 18 Reyners, Allen, TE, Iowa 1991–99,01 1963–80 1971–199,01 1963–199,01 19	50 Siemon, Jeff, I.B., Stanford         1972-82           69 Simkus, Arnold, D.T., Michigan         1967           75 Simpson, Howard, T., Auburn         1964           81 Simpson, Jenene, WR, Coastal Carolina         2012-14           57 Sims, William, I.B., SW Louislana         1994           78/75 Sirles, Jeremiah, T., Nebraska         2015-17           9 Sisson, Scott, K., Georgia Tech         1996           35 Slaton, Mark, S., South Dakota         1987           172 Sloter, Kyle, QB., Northern Colorado         2017-18, 21           74 Smilley, Larry, DE, Texas Southern         1973           73 Smith, Andre, T., Alabara         2016           59 Smith, Cameron, LB, USC         2019           30 Smith, Cameron, LB, USC         2019           30 Smith, Davyl, CB, North Alabama         1984           24 Smith, Davyl, CB, North Alabama         1984           25 Smith, Davyl, CB, North Alabama         1984-97, '00           87 Smith, Gordon, TE, Missouri         194-79, '00           87 Smith, Harrison, S, Notre Dame         2012-95           81 Smith, Jin, RB, Elon         1987           90 Smith, Lyman, DT, Duke         1978           91 Smith, Mohert, BB, Othio State         2003-04           92 Smith, Robert, RB, Othio State         1993-00 <td>53 Tingelhoff, Mick, C, Nebraska         1962-78           51 Tobey, Dave, LB, Oregon         1966-67           29 Todman, Jordan, RB, Connecticut         2011           34 Tornetta, Gino, QB, Miami (FL)         1993           34 Trattou, Justin, DE, Florida         2013-16           31 Triplett, Mel, RB, Toledo         1961-62           23 Truelove, Tony, RB, Livingston         1987           89 Truitt, Olanda, WR, Mississippi St.         1993           29 Trusnik, Jason, LB, Ohlo Northern         2015           38/PS Tuaolo, Esera, DT, Oregon St.         1992-96           37 Turner, John, S, Miami         1978-83:85:87           27 Turner, John, S, Miami         1978-83:85:87           27 Turner, Mike, T, Louisiana St.         1987           19 St. Ude, Olisaemeka, T/G, Elon         2004-08           74 Udo, Olisaemeka, T/G, Elon         2019-3           37 Vanhorse, Sean, CB, Howard         1997           37 Vanhorse, Sean, CB, Howard         1964-65           59 Vaughn, Ruben, DT, Colorado         1984-65           63 Vellone, Jim, G, USC         1986-70           38 Volgil, Nick, LB, Utah State         2021           38 Volgil, Nick, LB, Utah State         2021           38 Waddy, Bill, WR, Colorado         1984</td>	53 Tingelhoff, Mick, C, Nebraska         1962-78           51 Tobey, Dave, LB, Oregon         1966-67           29 Todman, Jordan, RB, Connecticut         2011           34 Tornetta, Gino, QB, Miami (FL)         1993           34 Trattou, Justin, DE, Florida         2013-16           31 Triplett, Mel, RB, Toledo         1961-62           23 Truelove, Tony, RB, Livingston         1987           89 Truitt, Olanda, WR, Mississippi St.         1993           29 Trusnik, Jason, LB, Ohlo Northern         2015           38/PS Tuaolo, Esera, DT, Oregon St.         1992-96           37 Turner, John, S, Miami         1978-83:85:87           27 Turner, John, S, Miami         1978-83:85:87           27 Turner, Mike, T, Louisiana St.         1987           19 St. Ude, Olisaemeka, T/G, Elon         2004-08           74 Udo, Olisaemeka, T/G, Elon         2019-3           37 Vanhorse, Sean, CB, Howard         1997           37 Vanhorse, Sean, CB, Howard         1964-65           59 Vaughn, Ruben, DT, Colorado         1984-65           63 Vellone, Jim, G, USC         1986-70           38 Volgil, Nick, LB, Utah State         2021           38 Volgil, Nick, LB, Utah State         2021           38 Waddy, Bill, WR, Colorado         1984
11 Reaves, John, QB, Florida 22 Redwine, Jarvis, RB, Nebraska 27 Reed, Bob, RB, Pacific 21 Reed, D'Aundre, DE, Arizona 86 Reed, Jake, WR, Grambling 31 Reed, Oscar, RB, Colorado St. 32 Rehder, Tom, G, Notre Dame 83 Reichow, Jerry, WR, Iowa 47 Reiff, Rilley, T, Iowa 58 Reilly, Mike, LB, Iowa 83/89 Reisner, Allen, TE, Iowa 63/89 Reisner, Allen, TE, Iowa 63/89 Reisner, Allen, TE, Iowa 64/74 Remmers, Mike, T, Oregon State 19 Rentzel, Lance, WR, Oklahoma 1 Richardson, Gilbert, OB, Tennessee St. 22 Reynaud, Darius, WR, West Virginia 29 Rhodes, Xavier, CB, Florida State 88 Rhymes, Buster, WR, Oklahoma 1 Ricardo, Benny, K, San Diego St. 38 Ricka, Allen, RB, Baylor 18 Rickardson, Krejk, WR, Alabama 5 Richardson, Krejk, WR, Alabama 5 Richardson, Krejk, WR, Alabama 5 Richardson, Teng, WR, Alabama 5 Richardson, Torg, WR, Alabama 5 Richardson, Teng, WR, South Carolina 98/10 Richardson, Sheldon, DT, Missouri 49 Richardson, Thordon, DT, Missouri 40 Richardson, Thordon, DT, Missouri 40 Richardson, Thordon, DT, Missouri 40 Richardson, Thordon, DT, Missouri 41 Richardson, Thordon, DT, Missouri 42 Richardson, Thordon, DT, Missouri 43 Richardson, Thordon, DT, Missouri 44 Richardson, Thordon, DT, Missouri 45 Richardson, Thordon, DT, Missouri 46 Richardson, Thordon, DT, Missouri 47 Richardson, Thordon, DT, Missouri 48 Richardson, Thordon, DT, Missouri 49 Richardson, Thordon, DT, Missouri 40 Rich	50 Siemon, Jeff, I.B., Stanford         1972-82           69 Simkus, Arnold, D.T., Michigan         1967           75 Simpson, Howard, T., Auburn         1964           81 Simpson, Jenene, WR, Coastal Carolina         2012-14           57 Sims, William, I.B., SW Louislana         1994           78/75 Sirles, Jeremiah, T., Nebraska         2015-17           9 Sisson, Scott, K., Georgia Tech         1996           35 Slaton, Mark, S., South Dakota         1987           172 Sloter, Kyle, QB., Northern Colorado         2017-18, 21           74 Smilley, Larry, DE, Texas Southern         1973           73 Smith, Andre, T., Alabara         2016           59 Smith, Cameron, LB, USC         2019           30 Smith, Cameron, LB, USC         2019           30 Smith, Davyl, CB, North Alabama         1984           24 Smith, Davyl, CB, North Alabama         1984           25 Smith, Davyl, CB, North Alabama         1984-97, '00           87 Smith, Gordon, TE, Missouri         194-79, '00           87 Smith, Harrison, S, Notre Dame         2012-95           81 Smith, Jin, RB, Elon         1987           90 Smith, Lyman, DT, Duke         1978           91 Smith, Mohert, BB, Othio State         2003-04           92 Smith, Robert, RB, Othio State         1993-00 <td>53 Tingelhoff, Mick, C, Nebraska       1962-78         51 Tobey, Dave, LB, Oregon       1966-67         29 Todman, Jordan, RB, Connecticut       2011         34 Tomitrison, Dalvin, DT, Alabama       2021         35 Torretta, Gino, QB, Miami (FL)       1993         94 Trattou, Justin, DE, Florida       2013-16         11 Treadwell, Laquon, WR, Mississippi       1961-62         23 Truelove, Tony, RB, Livingston       1987         85 Trustit, Qiaon, LB, Obin Northern       2015         98 Trustili, Jaoon, LB, Obin Northern       2015         98 Tusunik, Jaoon, LB, Obin Northern       1977-80         36 Tucker, Bob, TE, Bloomsburg St.       1978-83/85/87         27 Turmer, Maurice, RB, Utah St.       1987-83/85/87         24 Turmer, Maurice, RB, Utah St.       1984-85         75 Udo, Olisaemeka, T/G, Elon       2004-08         74 Udo, Olisaemeka, T/G, Elon       2019-3         31 Umer, Artle, LB, Valdosta St.       1977-80         7 Vanhorse, Sean, CB, Howard       1996-70         25 Vargo, Larry, S, Detroit       1966-76         59 Vaughn, Ruben, DT, Colorado       1986-70         71 Vella, John, T, USC       1986-70         50 Valone, Jim, G, USC       1966-70         59 Vaigh, Nick, LB, Utah State       32     <!--</td--></td>	53 Tingelhoff, Mick, C, Nebraska       1962-78         51 Tobey, Dave, LB, Oregon       1966-67         29 Todman, Jordan, RB, Connecticut       2011         34 Tomitrison, Dalvin, DT, Alabama       2021         35 Torretta, Gino, QB, Miami (FL)       1993         94 Trattou, Justin, DE, Florida       2013-16         11 Treadwell, Laquon, WR, Mississippi       1961-62         23 Truelove, Tony, RB, Livingston       1987         85 Trustit, Qiaon, LB, Obin Northern       2015         98 Trustili, Jaoon, LB, Obin Northern       2015         98 Tusunik, Jaoon, LB, Obin Northern       1977-80         36 Tucker, Bob, TE, Bloomsburg St.       1978-83/85/87         27 Turmer, Maurice, RB, Utah St.       1987-83/85/87         24 Turmer, Maurice, RB, Utah St.       1984-85         75 Udo, Olisaemeka, T/G, Elon       2004-08         74 Udo, Olisaemeka, T/G, Elon       2019-3         31 Umer, Artle, LB, Valdosta St.       1977-80         7 Vanhorse, Sean, CB, Howard       1996-70         25 Vargo, Larry, S, Detroit       1966-76         59 Vaughn, Ruben, DT, Colorado       1986-70         71 Vella, John, T, USC       1986-70         50 Valone, Jim, G, USC       1966-70         59 Vaigh, Nick, LB, Utah State       32 </td
11 Reaves, John, QB, Florida 12 Redwin, Jarvis, RB, Nebraska 17 Reed, D'Aundre, DE, Arizona 18 Reed, Jake, WR, Grambling 12 Reed, Oscar, RB, Colorado St. 1981–83 17 Reide, Jake, WR, Grambling 18 Reed, Oscar, RB, Colorado St. 1981–83 18 Reichow, Jerry, WR, Iowa 1992 18 Reitchow, Jerry, WR, Iowa 1993 18 Reitchelle, T, Iowa 1997 18 Reitzel, Lance, WR, Oldahoma 17 Reveiz, Fuad, K, Tennessee St. 19 Rentzel, Lance, WR, Oldahoma 17 Reveiz, Fuad, K, Tennessee 18 Rehymes, Buster, WR, Olklahoma 18 Richardson, Greig, WR, Alabama 1 Ricardo, Benny, K, San Diego St. 18 Rick, Sidney, WR, South Carolina 18 Richardson, Greg, WR, Alabama 1 Richardson, Fued, Dr, Hakbama 1 Richardson, Fued, Dr, Wake Forest 1997 18 Riley, Curtis, S, Fresno State 1987 18 Riley, Steve, T, USC 198 Robbinson, Hdrick, WR, SMU 151 Robinson, Aldrick, WR, SMU 151 Robinson, Edmond, LB, Newberry 1986-87 2002 1986-87 2012-15 2012-15 2018-12 2018	50 Siemon, Jeff, I.B., Stanford         1972-82           69 Simkus, Arnold, D.T., Michigan         1967           75 Simpson, Howard, T. Auburn         1964           81 Simpson, Jerome, WR, Coastal Carolina         2012-14           81 Simpson, Jerome, WR, Coastal Carolina         2012-14           79 Sisson, Scott, K., Georgia Tech         1994           36 Sison, Scott, K., Georgia Tech         1996           35 Slaton, Mark, S., South Dakota         1973           74 Smiley, Larry, DE, Texas Southern         1973           73 Smith, Andre, T., Alabama         2016           59 Smith, Cameron, LB, USC         2019           50 Smith, Eddir, ER, Florida         1990           25 Smith, Darly, LG, North Alabama         1883           4 Smith, Davly, LG, North Alabama         1883           4 Smith, Li, Ly, TE, Alabama         2016-165           87 Smith, Grodon, TE, Missouri         1961-65           91 Smith, Grodon, TE, Missouri         2017-49           43 Smith, Jir, I., Iv, TE, Alabama         2019-49           43 Smith, Lyman, DT, Duke         2006-07           95 Smith, Robert, BB, Oregon         2003-04           95 Smith, Robert, BB, Orbio State         2002-05           56/202 Smith, Robert, BB, Ohlo State         2002-05	53 Tingelhoff, Mick, C, Nebraska         1962-78           51 Tobey, Dave, LB, Oregon         1966-67           29 Todman, Jordan, RB, Connecticut         2011           34 Torretta, Gino, OB, Miami (FL)         1993           34 Trattou, Justin, DE, Florida         2013-16           31 Triedwell, Laquon, WR, Mississipin         2016-19           32 Truelove, Tony, RB, Livingston         1987           89 Truitt, Olanda, WR, Mississipipi St.         1993           39 Trusili, Jason, LB, Ohio Northern         2015           38/75 Tuaolo, Esera, DT, Oregon St.         1992-96           37 Turder, John, S, Miami         1978-83:85:87           27 Turner, John, S, Miami         1978-83:85:87           24 Turner, Malire, RB, Utah St.         1987           35 Uleze, Kenechi, DE, USC         2004-08           24 Ulu         2019           30 Ulmer, Artie, LB, Valdosta St.         1997           11/15 VanderKelen, Ron, OB, Wisconsin         37 Vanhorse, Sean, CB, Howard         1964-65           25 Vargo, Larry, S, Detroit         1964-65           26 Vallone, Jim, C, USC         1964-65           29 Vigil, Nick, LB, Utah State         2021           39 Vigil, Nick, LB, Utah State         2021           38 Waddy, Bill, WR, Colorado         1984
11 Reaves, John, QB, Florida 12 Redwin, Jarvis, RB, Nebraska 17 Reed, Boh, RB, Pacific 19 Reed, D'Aundre, DE, Arizona 18 Reed, Jake, WR, Grarmbling 12 Reed, Oscar, RB, Colorado St. 1981-83 17 Reed, Oscar, RB, Colorado St. 1991-99,01 17 Reidre, Tom, C, Notre Dame 18 Reichow, Jerry, WR, Iowa 17 Reiff, Rilley, T, Iowa 18 Rejlly, Milke, LB, Iowa 18 J89 Reisner, Allen, TE, Iowa 1974 Remmers, Mike, T. Oregon State 198 Rentree, Gilbert, QB, Tennessee St. 19 Rentzel, Lance, WR, Oklahoma 1 Ricardo, Benny, K, San Diego St. 198 Rehymes, Buster, WR, Oklahoma 1 Ricardo, Benny, K, San Diego St. 188 Rhymes, Buster, WR, Oklahoma 1 Ricardo, Benny, K, San Diego St. 189 Richardson, Greg, WR, Malbama 5 Richardson, Greg, WR, Alabama 5 Richardson, Greg, WR, Alabama 5 Richardson, Greg, WR, Alabama 5 Richardson, Tomy, FB, Auburn 17 Riley, Curtis, S, Fresno State 1897-88 1988-89 1988-89 1989-89 1999-90 199	50 Siemon, Jeff, LB, Stanford         1972-82           69 Simkus, Arnold, DT, Michigan         1967           75 Simpson, Howard, T, Auburn         1964           81 Simpson, Howard, T, Auburn         1994           75 Sims, William, LB, SW Louislana         1994           78 JSson, Scott, K, Georgia Tech         1996           35 Slaton, Mark, S, South Dakota         1978           72 Sloter, Kyle, QB, Northern Colorado         2017-18, 21           74 Smilley, Larry, DE, Texas Southern         1973           73 Smith, Andre, T, Alabama         2016           59 Smith, Cameron, LB, USC         2019           30 Smith, Cameron, LB, USC         2019           31 Smith, Daryl, CB, North Alabama         1980           24 Smith, Davyl, CB, North Alabama         1984           25 Smith, S, Akron         1984-97.00           87 Smith, Gordon, TE, Missouri         1961-65           51 Smith, Harrison, S, Notre Dame         2012-75           42 Smith, Harrison, S, Notre Dame         2019-43           43 Smith, Jim, RB, Elon         1978           43 Smith, Jim, RB, Elon         1978           45 Smith, Hobert, DE, Cambling         1978           46 Smith, Tyann, OT, Duke         1978           47 Smith, Robert, DE, Grambling <t< td=""><td>53 Tingelhoff, Mick, C, Nebraska       1962-78         51 Tobey, Dave, LB, Oregon       1966-67         29 Todman, Jordan, RB, Connecticut       2011         13 Torretta, Gino, QB, Miami (FL)       1993         94 Trattou, Justin, DE, Florida       2013-16         11 Treadwell, Laquon, WR, Mississippi       2016-19         23 Truelove, Tony, RB, Livingston       1987         83 Truitt, Olanda, WR, Mississippi St.       1993         29 Trusurik, Jason, LB, Ohlo Northern       2015-19         39/55 Tuasolo, Esera, DT, Oregon St.       1992-96         31 Turker, Bob, TE, Bloomsburg St.       1997-80         27 Turmer, John, S, Mlami       1978-83:85:87         24 Turmer, Maurice, RB, Utah St.       1984-85         15 Turmer, Mike, T, Louisiana St.       1987         29 Udez, Kenechi, DE, USC       2004-08         74 Udo, Olisaemeka, 7/G, Elon       2019-30         31 Ulmer, Artie, LB, Valdosta St.       1997         YYY       11/15 VanderKelen, Ron, QB, Wisconsin       1963-67         25 Vargo, Larry, S, Detroit       1986-70         29 Valgil, Nick, LB, Utah State       2021         29 Vigil, Nick, LB, Utah State       2021         29 Vigil, Nick, LB, Utah State       2021         31 Vogil, Statu, TE, Wisconsin</td></t<>	53 Tingelhoff, Mick, C, Nebraska       1962-78         51 Tobey, Dave, LB, Oregon       1966-67         29 Todman, Jordan, RB, Connecticut       2011         13 Torretta, Gino, QB, Miami (FL)       1993         94 Trattou, Justin, DE, Florida       2013-16         11 Treadwell, Laquon, WR, Mississippi       2016-19         23 Truelove, Tony, RB, Livingston       1987         83 Truitt, Olanda, WR, Mississippi St.       1993         29 Trusurik, Jason, LB, Ohlo Northern       2015-19         39/55 Tuasolo, Esera, DT, Oregon St.       1992-96         31 Turker, Bob, TE, Bloomsburg St.       1997-80         27 Turmer, John, S, Mlami       1978-83:85:87         24 Turmer, Maurice, RB, Utah St.       1984-85         15 Turmer, Mike, T, Louisiana St.       1987         29 Udez, Kenechi, DE, USC       2004-08         74 Udo, Olisaemeka, 7/G, Elon       2019-30         31 Ulmer, Artie, LB, Valdosta St.       1997         YYY       11/15 VanderKelen, Ron, QB, Wisconsin       1963-67         25 Vargo, Larry, S, Detroit       1986-70         29 Valgil, Nick, LB, Utah State       2021         29 Vigil, Nick, LB, Utah State       2021         29 Vigil, Nick, LB, Utah State       2021         31 Vogil, Statu, TE, Wisconsin
11 Reaves, John, QB, Florida 12 Redwin, Jarvis, RB, Nebraska 17 Reed, Bob, RB, Pacific 19 Reed, D'Aundre, DE, Arizona 18 Reed, Jake, WR, Grarmbling 12 Reed, Oscar, RB, Colorado St. 1981–83 17 Reed, D'Aundre, DE, Arizona 18 Reed, Jake, WR, Grarmbling 17 Rehder, Tom, C, Notre Dame 18 Reichow, Jerry, WR, Iowa 1991–93,01 1981–83 1981–81 1991–93,01 1981–9	50 Siemon, Jeff, ILB, Stanford         1972-82           69 Sifmus, Arnold, DT, Michigan         1967           75 Simpson, Howard, T. Auburn         1964           81 Simpson, Jeome, WR, Coastal Carolina         2012-14           87 Sims, William, LB, SW Louisiana         1994           78/75 Sirles, Jeremiah, T. Nebraska         2015-17           9 Sisson, Scott, K., Georgia Tech         1996           35 Slaton, Mark, S. South Dakota         1974           71/2 Sloter, Kyle, OB, Northern Colorado         2017-18, '21           71 Smith, Andre, T., Alabama         2016           59 Smith, Earle, Florida         1990           25 Smith, Baryl, CB, North Alabama         1990           25 Smith, Baryl, CB, North Alabama         1990           25 Smith, Baryl, CB, North Alabama         1990           25 Smith, Gregon         2006-07           95/92 Smith, Fernando, DE, Jackson St.         1994-97, '00           95 Smith, Gregon, T., Kansas         1961-65           91 Smith, Gregon, T., Kansas         2012-18           20 Smith, Jama, DT, Duke         1994-97, '00           20 Smith, Lyman, DT, Duke         1984           20 Smith, Robert, RB, Oregon         2003-04           25 Smith, Robert, RB, Ohlo State         2012-04           2	53 Tingelhoff, Mick, C, Nebraska         1962-78           51 Tobey, Dave, LB, Oregon         1966-67           29 Todman, Jordan, RB, Connecticut         2011           31 Torretta, Gino, O, Bulmani (FL)         1993           94 Trattou, Justin, DE, Florida         2013-16           13 Triedwell, Laquon, WR, Mississipin         2016-19           32 Truelove, Tony, RB, Livingston         1987           83 Trutt, Olanda, WR, Mississipip St.         1993           29 Trusrill, Jason, LB, Ohlo Northern         2015           88 Trutker, Bob, TE, Bloomsburg St.         1992-96           27 Turmer, John, S, Miami         1978-833-85.87           27 Turmer, John, S, Miami         1978-83-85.87           24 Turmer, Maurice, RB, Utah St.         1987-80           24 Turner, Maurice, RB, Utah St.         2019-84-85           25 Udeze, Kenechi, DE, USC         2004-08           24 U U         201           35 Ulmer, Artie, LB, Valdosta St.         1997           VVV         1996-67           25 Vargo, Larry, S, Detroit         1964-65           26 Vaughn, Ruben, DT, Colorado         1984-65           27 Vallollone, Jim, C, USC         1966-70           28 Vaiglone, Jim, T, WK, Alrzona         1976-80           38 Walder, Bolby, WR, Arlzona

	Walker, Denard, CB, LSU	2003		White, Ed, G, California	1969-77	79 Wisne, Jerry, T, Notre Dame 200	
41	Walker, Frank, CB, Tuskegee	2010 1989-91		White, James, DT, Oklahoma State	1976-83 1995	60 Withrow, Cory, C, Washington St. 1999-0. 78 Witzmann, Bryan, T, South Dakota State 201	
6	Walker, Herschel, RB, Georgia Walker, Jay, QB, Howard	1996-97		White, Jose, DT, Howard White, Sammy, WR, Grambling	1976-86	44 Wofford, James, RB, UNLV 200	
	Walker, Jimmy, DT, Arkansas	1987		Whittle, Jason, C, SW Missouri State	2006	73 Wolfley, Craig, G, Syracuse 1990-9	
	Wallace, Jackie, CB, Arizona	1973-74		Wiggins, Jermaine, TE, Georgia	2004-06	33 Womack, leff, RB. Memphis St. 198	
11	Wallace, Mike, WR, Mississippi	2015		Wilcots, Solomon, S. Colorado	1991	52 Wong, Kailee, LB, Stanford 1998-0	
	Walsh, Blair, K, Georgia	2013-16			2018	98 Wonnum, D.J., DE, South Carolina 2020	
81		1994-02		Wiley, Chuck, DE, LSU	2002-04	5 Wood, Mike, P. Missouri State 1978	
		2000-01		Willekes, Kenny, DE, Michigan State	2002-04	23 Woods, Xavier, S. Louisiana Tech 202	
	Walters, Troy, WR, Stanford Ward, John, G/DT, Oklahoma State	1970-75		Williams, A.D., WR, Pacific	1961	99 Wootton, Corev. DE. Northwestern 201	
	Warwick, Lonnie, LB, Tenn, Tech	1965-72		Williams, Ben. DE. Minnesota	1998	23 Word, Barry, RB, Virginia 199:	
	Washington, Dewayne, CB, N.C. State	1994-97		Williams, Brian, CB, North Carolina State		95 Worthen, Shawn, DT, TCU 200	
	Washington, Gene, WR, Michigan State	1967-72		Williams, Jeff, RB, Oklahoma State	1966	59 Wright, Fearon, LB, Rhode Island 200	
	Washington, Harry, WR, Colorado Stat			Williams, Jimmy, LB, Nebraska	1990-91	22 Wright, Felix, S. Drake 1991-9:	
	Washington, Keith, DE, UNLV	1995		Williams, Kevin, DT, Oklahoma St.	2003-13	17 Wright, Iarius, WR, Arkansas 2012-1	
	Watts, Armon, DT, Arkansas	2019-		Williams, Madieu, S. Marvland	2003-13	23 Wright, Jeff, S, Minnesota 1971-76	
	Watts, Brandon, LB, Georgia Tech	2014-15			00,02-05	20 Wright, Kenny, CB, Northwestern St. 1999-0	
	Waynes, Trae, CB, Michigan State	2015-19		Williams, Pat. DT. Texas A&M	2005-10	43 Wright, Nate, CB, San Diego St. 1971-8	
91				Williams, Tank, S. Stanford	2006-07	97 Wyms, Ellis, DT, Mississippi St. 2008	
	73 Webb, I'Marcus, T, West Texas A&M			Williams, Tony, DT, Memphis	1997-00	3 Wynn, Spergon, QB, SW Texas St. 200	
	Webb, Joe, QB/WR, UAB	2010-13		Williams, Walt, CB, New Mexico St.	1981-82	Y Y Y	
	Webster, Kevin, C, Northern Iowa	1987		/82 Williamson, Troy, WR, So. Carolina	2005-07	91 Yakavonis, Ray, DT, E. Stroudsburg 1980-8:	13
	Welborne, Tripp, S, Michigan	1992		Willis, Leonard, WR. Ohio State	1976	66 Yankey, David, G, Stanford 2014	
66		2010		/54 Wilson, Antonio, LB, TX A&M-Comm.	2000-02	52/66 Yarbrough, Eddie, LB, Wyoming 2019-20, '2	21
15		1973-74		Wilson, Brett, RB, Illinois	1987	73 Yary, Ron, T, USC 1968-8	
72	Wentworth, Austin, G. Fresno State	2014		Wilson, David, S. California	1992	50 Yates, Max, LB, Marshall 2003-04	4
	West, Charlie, S, Texas-El Paso	1968-73		Wilson, Eric, LB, Cincinnati	2017-20	34 Young, Albert, RB, Iowa 2009-1	0
	West, Ronnie, WR, Pittsburgh State	1992		Wilson, Tom, RB, no college	1963	34 Young, Jim, RB, Queens Ontario 1965-6	6
12		2021	11	Wilson, Wade, OB, East Texas St.	1981-91	34 Young, Rickey, RB, Jackson St. 1978-8	13
92	Westbrooks, David, DE, Howard	1990	45	Wilson, Wayne, RB, Shepherd	1986	72 Youso, Frank, T, Minnesota 1961-63	2
37	Wheeler, Leonard, CB, Troy St.	1997	26	Winfield, Antoine, CB, Ohio St.	2004-12	ZZZ	
82	Whitaker, Danta, TE, Miss. Valley State	e 1992	36	Winfrey, Carl, LB, Wisconsin	1971	51 Zaunbrecher, Godfrey, C, LSU 1971-7:	3
	Whitaker, Ronyell, CB, Virginia Tech	2006-07		Winston, Roy, LB, LSU	1962-76	65 Zimmerman, Gary, T, Oregon 1986-9:	J2
62	White, Brad, DT, Tennessee	1987	29	Wise, Phil, S, Nebraska-Omaha	1977-79	15 Zylstra, Brandon, WR, Concordia (MN) 2018	8



# **VIKINGS ALL-TIME GAMES PLAYED/STARTED**

711111111111111111111111111111111111111			
	_		Regular Season Games
Player	Pos.	Years	Played/Started
			270/270
			240/240
			210/0
			209/201
			202/160
Ron Yary	. T	1968-81	199/180
			194/178
Randall McDaniel	. G	1988-99	190/188
Roy Winston	.LB	1962-76	190/160
Tim Irwin	. T	1981-93	188/181
Cris Carter	.WR	1990-01	188/177
lim Kleinsasser	.TE	1999-11	181/130
Bill Brown	.RB	.1962-74	180/111
Steve Iordan	.TE	.1982-94	178/149
Fran Tarkenton	OB.	1961-66 '72	-78177/171
			176/150
Brian Rohison	DF	2007-17	173/103
			171/171
Paul Krause	S	1968-79	171/150
Cullen Loeffler	15	2004-14	171/0
			169/144
			160/157
			160/130
			160/128
			157/121
Wally Hilgophora	. LD	100 70	157/121
			156/149
			156/149
			156/94
Chris Dalaman	DE	. 2010-19, '21	154/142
			152/134
			152/134
			146/123
			146/113
			145/144
			144/0
			141/126
			140/50
			140/132
			-87 139/101
			138/128
			138/115
			138/0
Doug Sutherland	.DT	1971-80	136/90
			135/115
Dave Osborn	.RB	1965-75	135/69

LD/ SIAKI			
Jake Reed	WR	.1991-99, '01	. 134/83
		.1994-02	
		.1985-93	
		.2002-10	
		.1963-72	
Stu Voigt	TE	.1970-80	131/80
		.1982-89, '91-92	
Paul Dickson	DT	.1961-70	. 128/83
David Huffman	0L	.1979-83, '85-90	. 128/22
Sammy White	WR	.1976-86	. 127/117
Tommy Kramer	QB	.1977-89	.127/110
Chris Kluwe	P	.2005-12	127/0
Doug Martin	DE	.1980-89	. 126/94
Nate Wright	CB	.1971-80	. 126/89
Ed McDaniel	LB	.1992-01	.125/110
E.I. Henderson	LB	.2003-11	125/105
Marcus Sherels	CB	.2010-19	123/6
Adrian Peterson	RB	.2007-16	.123/116
Ed White	G	.1969-77	122/95
Antoine Winfield	CB	.2004-12	. 119/115
		.1976-85	
Robert Griffith	S	.1994-01	119/88
		.1987-94	
Adam Thielen	WR	2014	118/84
Tommy Hannon	S	.1977-84	.117/103
Moe Williams	RB	.1996-00, '02-05	117/10
lames White	DT	.1976-83	116/77
Kirk Lowdermilk	C	.1985-92	114/86
Randy Moss	WR	.1998-04, '10	113/108
Todd Steussie	T	.1994-00	111/111
Jim Hough	G	.1978-86	111/78
John Sullivan	C	.2008-15	. 109/93
Gary Zimmerman	T	.1986-92	108/108
Alfred Anderson	RB	.1984-91	108/71
Joe Berger	C/G	.2011-17	107/64
		.2013-19	
		.1993-98, '01-03	
Ted Brown	RB	.1979-86	. 104/75
Randy Holloway	DE	.1978-84	103/31
John Turner	DB	.1978-83, '85, '87	101/70
Jeff Christy	C	.1993-99	101/92
Hassan Jones	WR	.1986-92	.100/55

# GAMES STARTED BY ROOKIES (1961-77: 14 GAMES, '78-2020: 16 GAMES, '21-: 17 GAMES)

Player	Pos.	Year	Acquired	Starts
Gary Zimmerman	T	1986	FA (ÚSFL)	16
Todd Steussie	T	1994	D1a (19)	16
Dewayne Washington	CB	1994	D1a (18)	16
Kevin Williams	DT	2003	D1 (9)	16
Matt Kalil	T	2012	D1a (4)	16
Harrison Smith	S	2012	D1b (29)	16
T.J. Clemmings	T	2015	D4 (110)	16
Garrett Bradbury	C	2019	D1 (18)	16
Anthony Carter	WR	1985	FA (USFL)	15
Randall McDaniel	G	1988	D1 (19)	15
Korey Stringer	T	1995	D1b (24)	15
Kenechi Udeze	DE	2004	D1 (20)	15
Phil Loadholt	T	2009	D2 (54)	15
Jeff Gladney				

Rip Hawkins	LB	1961	D2 (15)	14
Chuck Lamson	S	1962	D4 (43)	14
Mick Tingelhoff	C	1962	FA	14
Lee Calland	CB	1963	FA	14
Paul Flatley	WR	1963	D4 (44)	14
Carl Eller	DE	1964	D1 (6)	14
Sammy White	WR	1976	D2 (54)	14
Alfred Anderson	RB	1984	D3 (67)	14
Tim Newton	DT	1985	D6 (164)	14
Pat Elflein	C	2017	D3 (70)	14
Justin Jofferson	WD	2020	N1= (22)	14

Bold- player active for Vikings in 2021

# VIKINGS ALL-TIME DRAFTS

- TOMMY MASON (1st overall), RB, Tulane RIP HAWKINS (15), LB, North Carolina FRAN TARKENTON (29), QB, Georgia 3.

- FRAN TARKENTÓN (29), OB, Georgia CHUCK LAMSON (43), DB, Wyoming ED SHAROCKMAN (57), DB, Pittsburgh GERALD BURCH (71), WR, Georgia ALLEN FERRIE (85), WR, Wagner PAUL LINDQUIST (19), T, New Hampshire DANI SHEEHAN (113), T, Tenn-Chattanooga DOUG MAYBEARY (14), T, SMU STEVE STONEBREAKER (155), LB, Detroit RAYMOND HAVES (169), RB, Cent Oklahoma KEN PETERSON (183), T, Utah MIKE MERCER (197), K, Altzona State TED KARPOWICZ (211), RB, Detroit WILLE IGNES (225), RB, Purdue

- WILLIE JONES (225), RB, Purdue
  BOB VOIGHT (239), T, Los Angeles State
  BILL HILL (253), RB, Presbyterian
  MIKE McFARLAND (267), QB, Western Illinois
- 1962 (Drafted 2nd)

- NO CHOICE, traded to New York for George Shaw.
   NO CHOICE, traded, along with 11th rounder, to Cleveland for Jim Prestel, Jim Marshall, Dick
- Grecni, Jamie Caleb, Billy Gault and Paul Dickson. BILL MILLER (30), WR, Miami
- ROY WINSTON (45), LB, LSU NO CHOICE, traded to New York for Mel Triplett, Bob Schnelker, and B. Schmidt. LARRY BOWIE (73), G, Purdue
- NO CHOICE, traded to Philadelphia in Jerry Reichow trade

- Reichow trade.

  PAUL WHITE (101), RB, Buffalo
  MARSHALL SHIRK (114), T. UCLA
  NO CHOICE, traded to Cleveland for Bob Denton.
  NO CHOICE, traded to Cleveland along with 2nd
  rounder in 1952.
  GARY FALLON (157), RB, Syracuse
  ROCER VAN CLEEF (170), T, SW Oklahoma
  PAT RUSS (183), T, Purdue
  LARRY CUILFORD (198), RB, Pacific
  JOHN CONTOULS (213), T, Connecticut
  RON STALEY (226), WR, Wisconsin
  JUNIOR HAWTHORNE (241), T, Kentucky
  TOMMY MINTER (254), RB, Baylor
  TERRY CAGARANTO (567) AB, IT Lab State

- 19
- TERRY CAGAANEN (269), RB, Utah State
- 1963 (Drafted 3rd)
- IIM DUNAWAY (3), DT. Mississippi
- 3.
- JIM DUNAWAY (3), DT, Mississippi BOBBY BELL (ib., Ib. Minnesota RAY PDAGE (3), WR, Texas PAUL FLATLEY (44), WR, Northwestern GARY KALTENBACH (59), C, Pittsburgh NO CHOICE, traded to Cleveland for T. Franchkauser, F. Cov., C. Ferguson and E. Linden. NO CHOICE, traded to New York for Jim Leo. JIM O'MANONEY (100), LB, Mississippi M

- BOB HOOVER (ITS), RB, Florida TERRY KOSENS (128), RB, Hofstra JOHN CAMPBELL (143), LB, Minnesota JOHN SKLI DPAK (156), RB, Southern Miss. DAVE O'BRIEN (171), G, Boston College RALPH FERRISI (184), RB, So. Conn. St. JOHN MURIO (1939), MR, Whitwork REX MIRICH (212), T, Arizona. St.-Flagstaff TOM MUNSEY (227), RB, Concordat TOM MUNSEY (227), RB, Concordat TOM MUNSEY (227), RB, Concordat TOM MUNSEY (240), T, St. John's FEANK HOPSWATT (255), RP, Vouncetown

- 17
- FRANK HORVATH (255), RB, Youngstown
- 20. MAILON KENT (268), QB, Auburn

# 1964 (Drafted 6th)

- 4 (Urated 6th)
  CARL ELLER (6). DE, Minnesota
  HAL BEDSOLE (19). TE, USC
  GEORGE ROSE (24). DB, Auburn
  (A) NO CHOICE, traded to Chicago for Bill Brown.
  (B) TOM KEATING (53). T, Michigan, from N.Y.
  Giants as part of Hugh McElhenny trade.
  JOHN KIRBY (62). LB, Nebraska
  BOB LACEY (75), WR, North Carolina
  WES BRYANT (90). T, Arkansas
  RILL MWWATERS (103). BR. North Tayas St
- 6. 7.

- WES BRYANT (90), T. Arkansas BILL MWATTERS (103), RB, North Texas St. DARREL LESTER (118), RB, McNess NO CHOICE, traded to L.A. Rams for Tom Wilson. H.O. ESTES (146), G. East Central Olda. WALTER SANDS (159), WR, Texas RUSS VOLLMER (174), DB, Memphis St. TOM MICHEL (197), RB, East Carolina MONTE KIFFIN (202), T. Rebraska CARLTON OATES (215), DE, Florida AGM JERRY MCLURG (230), DE, Colorado CARL ROBINSON (243), DT, Prairie View DICK SCHOTT (258), DE, Louisville
- 13

- 17
- DICK SCHOTT (258), DE, Louisville MILT SUNDE (271), G, Minnesota

# 1965 (Drafted 8th)

- JACK SNOW (8), WR, Notre Dame (A) ARCHIE SUTTON (15), T, Illinois, from N.Y.
- Giants as part of the Hugh McElhenny trade.

  2. (B) LANCE RENTZEL (23), RB, Oklahoma

- 3. NO CHOICE, traded to Pittsburgh for Bob
- Ferguson.
  (A) JIM WHALEN (51), WR, Boston Coll.
  (B) JIM HARRIS (55), DT, Utah State, from Cleveland for Mike Bundra.
- NO CHOICE, traded to Detroit for Tom Hall and
- Bruce Zellmer.
- JIM GRISHAM (79), RB, Oklahoma
- NO CHOICE, traded to Detroit for Mike Bundra and Larry Vargo.

  (A) JOHN HANKINSON (100), QB, Minnesota, from
- (A) JOHN HANKINSON (100), QB, Minness San Francisco for Roy Williams. (B) JEFF JORDAN (107), DB, Tulsa FRANK (McCLENDON (120), DT, Alabama JERRY SCHWEIGER (135), T, Superior St. JOHN THOMAS (148), WR. USC MIKE TILLEMAN (163), DT, Montana DAVE OSBORN (176), RB, North Dakota MAX LEETZOW (191), DE, Idano PHIL MORGAN (204), RB, East Tenn. PAIII J ABINSK (179) DT, St. Iohn's

- 15
- 17
- PHIL MORGAN (204), RO, EAST TEIRIN PAUL LABINSKI (219), DT, St. John's VERAN SMITH (232), LB, Utah State RICHARD KOTITE (247), WR, Wagner ELLIS JOHNSON (260), RB, SE Louisiana COSMO IACAVAZZI (275), RB, Princeton

# 1966 (Drafted 7th)

- JERRY SHAY (7), DT, Purdue JIM LINDSEY (27), RB, Arkansas DON HANSEN (42), LB, Illinois RON ACKS (57), DB, Illinois 1.
- 3.
- (A) DOUG DAVIS (72), T, Kentucky
  (B) BOB HALL (76), DB, Brown, from Chicago for
- (a) BUB HALL (76), DB, Brown, From Childge for Palmer Pyle. (A) WIBER AYLOR (83), T, S.W. Texas St., from N.Y. Giants for Bill Swain. (B) NO CHOICE, traded to Detroit for Mike Bundra
- (b) No CHOICE, traded to betroit for Mike Building and Larry Vargo.

  BOB MEERS (106), WR, Massachusetts

  NO CHOICE, traded to Baltimore for the rights to
- Larry Kramer. RON GREEN (134), WR, North Dakota
- RON GREEN (134), WR, North Dakota NO CHOICE, traded to Detroit for Gary Lowe. STAN QUINTANA (162), DB, New Mexico BOB PETRELLA (181), DB, Tennessee LARRY MARTIN (195), T. San Diego St. HOWARD TWILLEY (209), WR, Tulsa HUGH WIIGHT (223), BB, Adams State JIM WILLIAMS (237), DB, Arkansas MONDOG BEADO (155). WM, Virginia Linion.
- 12. 13.
- 15
- 17
- MONROE BEARD (256), WR, Virginia Union DALE GRECO (270), T, Illinois JESSE STOKES (284), DB, Corpus Christi NO CHOICE, traded to Philadelphia for Billy Ray Barnes. 19.



Clinton Jones, Michigan State

# 1967 (Drafted Alternately 8th and 7th)

- 1. (A) CLINTON JONES (2), RB, Michigan State, from
- (B) GENE WASHINGTON (8), WR, Michigan State
  (C) ALAN PAGE (15), DT, Notre Dame.Choice from
  L.A. Rams for Hal Bedsole, Tommy Mason and
- 2nd round draft choice in 1967. **BOB GRIM** (28), WR, Oregon State. Choice from N.Y. Giants. NO CHOICE, traded to LA Rams

- NO CHOICE, traded to LA Rams.
  EARL DENNY (5), RB, Missouri
  ALVIN COLEMAN (87), DB, Tenn. AGI
  KEN LAST (115), WR, Minnesota
  NO CHOICE, traded to Pittsburgh for Phil King.
  BOBBY BRYANT (167), DB, South Carolina
  NO CHOICE, traded to Pittsburgh for Dave Tobey,
  JOHN BEASLEY (197), TE, California, Choice from
  Machicatona.
- Washington.
  BILL MORRIS (219), G, Holy Cross
  PETE TATMAN (244), RB, Nebraska
  BOB TRYGSTAD (271), DT, Washington St.
  FRED CREMER (296), DT, St. John's
  CHARLES HARDT (323), DB, Tulsa 12.
- 13.
- JIM HARGROVE (348), LB, Howard Payne JAMES SHEA (375), DB, E. New Mexico GENE BEARD (400), DB, Virginia Union DICK WAGONER (427), DB, Bowling Green

# 1968 (Drafted 6th)

(A) RON YARY (1), T, USC, Choice from N.Y.
Giants as part of Tarkenton trade.

- 1. (B) NO CHOICE, traded to New Orleans for Gary
- CHARLIE WEST (33), DB, Texas-El Paso
- (A) NO CHOICE, traded to Pittsburgh for Brady Keys.

  (B) MIKE McGILL (76), LB, Notre Dame. Choice
- from Dallas for Lance Rentzel.
  MIKE FREEMAN (89), DB, Fresno State
- NO CHOICE, traded to Washington for Bob
- **Rreitenstein**
- BOB GOODRIDGE (144), WR, Vanderbilt (A) OSCAR REED (167), RB, Colorado State, Choice from Atlanta for Ron VanderKelen.
- CHOICE TRUIT ACIAITE TO ROIT VALUETREIN (B) LENNY SNOW (171), RB, Georgia Tech HANK URBANOWICZ (198), DT, Miami MIKE DONOHUE (225), TE, San Francisco TOM SAKAL (250), DB, Minnesota

- 13.
- 16 17.
- TOM SAKAL (250), DB. Minnesota BILL HAAS (729). WR, Omaha HOWIE SMALL (308), C. Rhode Island DICK WHERRY (333), WR, Northern St. DON EVANS (360), T. Arkansas AMGN JIM HAYNIE (387), OB. West Chester St. LARRY KUHARICH (414), DB. Boston Coll. (A) BOB LEE (441), DB. Pacific (B) BILL HULL (445), G. Tennessee Tech, Choice from Detroit.

# 1969 (Drafted 17th)

- NO CHOICE, traded to New Orleans for Gary

- (A) ED WHITE (39), G, California. Choice from N.Y. Giants as a part of Tarkenton trade. (B) VOLLY MURPHY (43), WR, UTEP NO CHOICE, traded to Philadelphia for Phil King.
- MIKE MCCAFFREY (95), LB, California (A) JIM BARNES (106), G, Arkansas. Choice from Atlanta for Ron VanderKelen. (B) MIKE O'SHEA (112), WR, Utah State. Choice
- from Pittsburgh for Bobby Walden. (C) CORNY DAVIS (121), RB, Kansas St. MARION BATES (148), DB, Tex. Southern
- NO CHOICE, traded to Washington along with Marlin McKeever for Paul Krause.

- 13
- Marlin McKeever for Paul Krause.
  HARRISON WOOD (199), WR, Washington
  TOM FINK (225), G. Minnesota
  TOM McCAULEY (253), WR, Wisconsin
  BRIAN DOWLING (277), OB, Yale
  NOEL JENKE (303), LB, Minnesota
  JIM MOYLAN (329), DT, Texas Tech
  TOMMY HEAD (355), C, S.W. Texas St.
  EULENIK MOSI EV (201) TE L'aykon St.
  - EUGENE MOSLEY (381), TE, Jackson St. NO CHOICE, traded to Detroit for 17th choice in 1968. WENDELL HOUSLEY (433), DB, Texas A&M

- 1970 (Drafted 25th)
- JOHN WARD (25), T, Oklahoma State
   BILL CAPPLEMAN (51), QB, Florida St.
   CHUCK URGOON (77), LB, North Park
- NO CHOICE, traded to New Orleans for Kent
- GREG JONES (129), RB, UCLA NO CHOICE, traded to Pittsburgh for Tony Jeter.
- NO CHOICE, traded to Pittsburgh for Tony
  HAP FARBER (RIS), LB, Missispippi
  MIKE CARROLL (206), C, Missouri
  CEORGE MORROW (233), DE, Mississippi
  STU VOIGT (260), TE, Wisconsin
  GODFREY ZAUMSRECHER (286), C, LSU
  AMES HOLLAND (311), DB, Jackson St.
  ROBERT PEARCE (337), DB, S.F. Austin
  TOM SPINKS (363), WR, Louisiana Tech
  BENNIE FRANCIS (388), DE, Chadron
  BRILLE (FRANCIS (388), DE, Chadron
  BRILLE (FRANCIS (388)), DE, Chadron

- BRUCE CERONE (417), WR, Emporia St. BRIAN HEALY (441), DB, Michigan

- 1971 (Drafted 24th) 1. LEO HAYDEN (24), RB, Ohio State
- NO CHOICE, traded to Philadelphia as part of
- Norm Snead trade.
  EDDIE HACKETT (76), WR, Alcorn AGM
  VINCE CLEMENTS (102), RB, Connecticut
  NO CHOICE, Choice traded to Pittsburgh for Kent
- Nix. NO CHOICE, traded to Philadelphia for Norm

- NO CHOILE, TRADED TO PHILIDADEPHILA TO IN SCREEN ACK (180), LB, TEXAS-EI PASO (DHN FARLEY (208), DE, J.C. Smith TIM SULLIVAN (232), RB, lowa CHRIS MORRIS (232), RB, lowa MIKE WALKER (284), LB, Tulane REGGIE HOLMES (310), DB, Stout State Paramy EN (232) (F) Moustain
- BENNY FRY (336), C, Houston IIM GALLAGHER (362), LB, Yale
- JEFF WRIGHT (388), DB, Minnesota GREG EDMONDS (413), WR, Penn State KEN DUNCAN (439), P, Tulsa

# 1972 (Drafted 24th)

- 1. (A) IEFF SIEMON (10), LB, Stanford, Choice from
- New England for Joe Kapp.

  (B) NO CHOICE, traded to NY Giants as a part of
- Tarkenton trade.

  2. ED MARINARO (50), RB, Cornell

- 3. (A) BART BUETOW (59), T, Minnesota, Choice from Green Bay for the rights to Z. Bratkowski.
  3. (B) NO CHOICE, traded to Philadelphia as part of the Norm Snead trade.
- NO C HOICE, traded to Denver for Al Denson. NO CHOICE, traded to LA Rams for Ted Provost.

- NO CHOILE, traded to LA Rams for Ted Provost.
  AMOS MARTIN (T54), LB, Louisville
  BILL SLATER (181), DE. Western Michigan
  CALVIN DEMERY (206), WR, Arizona St.
  CHARLES GOODRUM (237), C, Florida AGM
  WILLIE ALDRIDGE (258), RB, South Carolina St.
  WILLIE MCKELTON (284), DB, Southern
  BOB BANAULGH (310), DB, Montana St.
  DANIVI NJ DORDETT (234). DB, Alexya AGM 9.
- 11
- 13
- BOB BANAUGH (31), IbP, MOIITAIRI ST. FRANKLIN ROBERTS (336), RB, Alcom ABM MARV OWENS (361), RB, San Diego St. MIKE SIVERT (388), G, East Tennessee St. NEIL GRAFF (414), QB, Wisconsin DICK SCHMALZ (440), WR, Auburn 15

# 1973 (Drafted Alternately 12th,13th,14th)

- CHUCK FOREMAN (12), RB, Miami (A) IACKIE WALLACE (34), DB, Arizona, Choice from St. Louis in John Gilliam for Gary Cuozzo trade
- (B) NO CHOICE. Traded to NY Giants as a part of
- Tarkenton trade.
- (A) MIKE WELLS (80), QB, Illinois, Choice from Philadelphia in Bill Cappleman trade.

  (B) NO CHOICE, traded to Kansas City for Mike
- Eischeid
- BRENT McCLANAHAN (118), RB, Arizona St. (A) DOUG KINGSRITER (139), TE, Minnesota Choice from New Orleans along with 1974 4th

- 10.
- 11.
- 13.
- 15

# 1974 (Drafted 25th)

- (A) FRED MCNEILL (17), LB, UCLA, Choice from Atlanta along with Bob Berry for Bob Lee and Lonnie Warwick. (B) STEVE RILEY (25), T, USC
- 2. (A) JOHN HOLLAND (29), WR, Tennessee State. Choice from San Diego along with 3rd choice for C. Jones and C. Gersbach.

  (B) MATT BLAIR (51), LB, Iowa State
  (A) STEVE CRAIG (64), TE, Northwestern. Choice
- (B) SCOTT ANDERSON (77), C, Missouri (A) MIKE TOWNSEND (86), DB, Notre Dame, Choice from New Orleans as part of Bob Brown trade
- 4 (B) NO CHOICE traded to Cincinnati for Steve
- (A) JAMES FERGUSON (120), DB, Stanford, Choice from Denver along with Rod Sherman for Gene
- Washington.
  (B) NO CHOICE. Choice from Los Angeles for Charles Stukes. Choice traded to Philadelphia for Ron Porter.
- (C) Choice traded to Baltimore for Charles Stukes in 1973
- MARK KELLAR (155), RB, No. Illinois FRED TABRON (181), RB, S.W. Missouri BERL SIMMONS (207), K, TCU SAM McCULLUM (232), WR, Montana St.
- 9.
- BARRY REED (259), RB, Peru State
- DAVID BOONE (285), DE, E. Michigan RANDY POLTL (311), DB, Stanford GAPY KELLER (337), DT, Utah ALAN DIXON (363), RB, Harding KURT WACHTLER (389), DT, St. John's JOHN GOEBEL (415), RB, St. Thomas 11.
- 12.
- 13
- 14.
- 15. 16.
- EARL GARRETT (441), DB, Boston State

# 1975 (Drafted 25th)

- 1. MARK MULLANEY (25), DE, Colorado St.
- ART RILEY (52), DT, USC
- NO CHOICE, traded to New Orleans for Andy
- 4 (A) HAROLD HENSON (89), RB, Ohio St, Choice (A) HANGLO HENSON (93), MR, ORIDI SL.1 from Detroit for Charlie West. (B) BRUCE ADAMS (103), WR, Kansas ROBERT MILLER (129), RB, Kansas BUBBA BROUSSARD (155), LB, Houston HENRY GREENE (181), RB, Southern

- JOE HOLLIMON (207), DB, Arkansas St. JOHN PASSANANTI (233), G, W. Illinois
- 11.
- NEIL CLABO (258), P. Tennessee IKE SPENCER (285), RB, Utah AUTRY BEAMON (311), DB, East Texas St.

- 13. MIKE HURD (336), WR. Michigan State
- MIKE STRICKLAND (363), WR, Michigan State
  MIKE STRICKLAND (363), RB, E. Michigan
  OLLIE BAKKEN (388), LB, Minnesota
  TOM GOEDJEN (414), K, Iowa State
  ADOLPH BELLIZEARE (441), RB, Penn St.

# 1976 (Drafted Alternately 25th and 26th)

- JAMES WHITE (25), DT, Oklahoma State SAMMY WHITE (54), WR, Grambling WES HAMILTON (85), G, Tulsa
- LEONARD WILLIS (118), WR, Ohio State
  (A) STEVE WAGNER (133), DB, Wisconsin. Choice
- (A) S LEVE WALLINER (133), UB, WISCONSIN. CHOICE from Atlanta for Oscar Reed. (B) KEITH BARNETTE (150), RB, Boston Coll. TERRY ESCRUME (206), DB, Rice NO CHOICE, traded to New England along with 6th choice in 1977 for Doug Dumler. ISAAC HAGINS (DZS.) WRYRS, Southern BLL CALMON (200), DB, Nethero Jens.

- 10

- ISAAL HAUINS (262), WRYRS, SOUTHER BILL SALMON (289), QB, Northern lowa STEVE KRACHER (318), RB, Montana St. ROBERT SPARKS (345), DB, San Francisco St. GARY PAULSON (372), DE, Colorado St. JEFF STAPLETON (401), T. Purdue RON GROCE (428), RB, Macalester
- 15.
- RANDY HICKEL (457), DB, Montana St. DICK LUKOWSKI (484), DT, West Virginia

# 1977 (Drafted 27th)

- TOMMY KRAMER (27), OB, Rice
  DENNIS SWILLEY (55), G, Texas A&M
  TOM HANNON (83), S, Michigan State
  NO CHOICE, traded to Seattle along with Bob
- Lurtsema for Ahmad Rashad. KEN MOORE (138). TE. Northern Illinois
- NO CHOICE, traded to New England for Doug Dumler
- NO CHOICE, traded to Cincinnati for Orlando
- Nelson. CLINT STROZIER (222), S, USC

- SCOTT STUDWELL (250), LB, Illinois
   DAN BEAVER (278), K, Illinois
   KEITH HERTWIG (306), WR, Arizona
   JIM KELLEHER (335), RB, Colorado

# 1978 (Drafted Alternately 21st, 20th, 24th, 23rd, 22nd)

- RANDY HOLLOWAY (21), DE, Pittsburgh JOHN TURNER (48), CB, Miami
- WHIP WALTON (75), LB, San Diego State
  IIM HOUGH (100), C, Utah State
- NO CHOICE, traded to the NY Giants for Bob
- Tucker NO CHOICE, traded to San Francisco for Nate
- Allen NO CHOICE, traded to Philadelphia for Bill
- MIKE WOOD (204), K, S.E. Missouri. Choice from
- Seattle for Amos Martin and Autry Beamon. NO CHOICE, traded to NY Jets for Phil Wise in 1977
- MIKE DEUTSCH (240), P. Colorado St.
- HUGHIE SHAW (272), RB, Texas A&I RON HARRIS (299), RB, Colorado St. JEFF MORROW (326), T, Minnesota 11

# 1979 (Drafted Alternately 16th and 17th)

- TED BROWN (16), RB, North Carolina State DAVE HUFFMAN (43), C, Notre Dame Forfeited

- STEVE DILS (97), QB, Stanford JERRY METER (129), LB, Michigan JOE SENSER (152), TE, West Chester St. BOB WINKEL (181), DT, Kentucky NO CHOICE, traded to Baltimore for Frank Myers.
- NO CHOICE, traded to Markinster of Phil Wise.

  NO CHOICE, traded to NY Jets for Phil Wise.

  BRIAN NELSON (291), WR, Texas Tech

  DAVID STEPHENS (317), LB, Kentucky
- 11

# 1980 (Drafted Alternately 9th, 10th, 11th)

- DOUG MARTIN (9), DT, Washington
   (A) WILLIE TEAL (30), CB, LSU, Choice from San Francisco for 2nd and 3rd choice in 1980.

  (B) NO CHOICE, traded to San Francisco for 2nd
- rounder in 1980. (A) NO CHOICE, traded to San Francisco for 2nd
- nder in 1980 (B) BRENT BOYD (68), G/C, UCLA, Choice from
- (a) BAKEN BOYD (b.8), I./L, ULLA, CHOICE FROM New Orleans in Steve Riley Trade. DENNIS JOHNSON (92), LB, USC (A) DOUG PASCHAL (121), RB, North Carolina (B) PAUL JONES (122), RB, California, from New Orleans in Steve Riley trade.
- RAY YAKAVONIS (148), DE, East Stroudsburg St. HENRY JOHNSON (174), LB, Georgia Tech NO CHOICE, traded along with Carl Eller to Seattle for Steve Niehaus.
- DENNIS MOSLEY (232), RB/WR, low KEN BROWN (258) WR /RS Nehraska 10 SAM HARRELL (288), RB, East Carolina
- 12. THOMAS LANE (315), S. Florida A&M

# 1981 (Drafted Alternately 18th, 17th, 16th)

- NO CHOICE, traded to Baltimore for two 2nd and a 5th round choice in 1981.
- (A) MARDYE McDOLE (39), WR, Mississippi, Choice from Baltimore for 1st choice in 1981. (B) ROBIN SENDLEIN (45), LB, Texas (C) JARVIS REDWINE (52), RB, Nebraska. Choice
- from Baltimore.
  NO CHOICE, to New Orleans in Steve Riley trade.
- TIM IRWIN (74), T, Tennessee, Choice from New
- England for Chuck Foreman. JOHN SWAIN (101), DB, Miami (Fla.)
- WENDELL RAY (123), DE, Missouri. Choice from Baltimore
- NO CHOICE, traded to New Orleans in Steve Riley

- trade.

  NO CHOICE, traded to Miami for Jim Langer.

  DON SHAVER (184), RB, Kutztown St.

  WADE WILSON (210), 08/P, East Texas St.

  NO CHOICE, traded to Seattle for Nick Bebout.

  JAMES MURPHY (266), WR, Utah State

  WILLIAM STEPHANOS (239), TO, Boston Coll.

  BRIAN WILLIAMS (320), TE, Southern
- 11.

# 1982 (Drafted Alternately 7th, 11th, 10th, 9th, 8th, 7th)

- DARRIN NELSON (7), RB, Stanford TERRY TAUSCH (39), T, Texas 1.
- NO CHOICE, traded to New Orleans for Tony
- Galbreath.

  4. JIM FAHNHORST (92), LB, Minnesota

  5. NO CHOICE, traded to Miami for Langer.

  6. GREG STORE (147), LB, Boston College

  7. STEVE JORDAN (179), TE, Brown

  6. KIRK HARDMO (206), LB, Pacific

  9. BRYAN HOWARD (233), S. Tennessee S. LO

  GERALD LUCEAR (250), WR, Temple

  11. CURTIS ROUSE (286), C. Chattanooga


- HOBSON MILNER (318), RB, Cincinnati

# 1983 (Drafted Alternately 19th, 18th, 17th, 16th, 15th)

- JOEY BROWNER (19), DB, USC 1.
- NO CHOICE, traded to Philadelphia for Charlie
- WALKER LEE ASHLEY (73), LB, Penn St. MARK RUSH (100), RB, Miami (Fla.) MARK STEWART (127), LB, Washington
- MIKE JONES (159), WR, Tennessee St. CARL LEE (186), DB, Marshall
- NORRIS BROWN (213), TE, Georgia ROD ACHTER (239), WR, Toledo (A) MELVIN BROWN (255), DB, Mississippi, Choice from L.A. Rams for Ron Yary.
- (B) WALTER TATE (266), C, Tennessee St. BRIAN BUTCHER (298), G, Clemson MAURICE TURNER (325), RB, Utah St. 11.

- 1984 (Drafted Alternately 13th, 12th, 11th, 15th, 14th)

  1. KEITH MILLARD (13). DE, Washington St. NO CHOICE, traded to Houston for Archie
- Manning
  - ALFRED ANDERSON (67), RB, Baylor NO CHOICE, traded to Houston for Dave Casper. NO CHOICE, traded to LA Raiders for 5th, 7th,
- and 11th choices in 1984.
- ALLEN RICE (140), RB, Baylor, Choice from L.A.
- (B) LOYD LEWIS (196), C, Texas A & I, Choice from
- L.A. Raiders.
  PAUL SVERCHECK (208), DT. Cal Poly-SLO
- KEITH KIDD (235), WR, Arkansas JAMES SPENCER (268), LB, Oklahoma St. (A) EDGAR PICKETT (295), LB, Clemson 10



Chris Doleman, Pitt

# 1985 (Drafted Alternately 2nd, 3rd)

- (A) NO CHOICE, traded to Atlanta for 1st and 3rd choice in 1985
- (B) CHRIS DOLEMAN (4), LB, Pittsburgh. Choice
- 2. ISSIAC HOLT (30), CB, Alcorn St.

- 3. (A) KIRK LOWDERMILK (59), C, Ohio St.
  3. (B) TIM MEAMBER (60), LB, Washington. Choice
- (a) TIM MEAMBER (60), LB, WASHINGTON. from Atlanta. (C) TIM LONG (66), T, Memphis State, Choice from San Diego for John Turner. (A) GEORGE "Buster" RHYMES (85), WR,
- (B) KYLE MORRELL (106), S, BYU, Choice from LA Rams for Steve Dils
- MARK MacDONALD (115), G, Boston College (A) STEVE BONO (142), QB, UCLA
- (B) TIM NEWTON (164), NT, Florida. Choice from
- L.A. Raiders for Brad Van Pelt. NO CHOICE, traded to Green Bay for Jan Stenerud.
- 8
- NIKITA BLAIR (198), LB, Texas Él Paso JAIME COVINGTON (227), RB, Syracuse
- JUAN JOHNSON (254), WR, Langston TIM WILLIAMS (283), DB, North Carolina A&T 1N
- BYRON JONES (310), DT, Tulsa

# 1986 (Drafted Alternately 9th, 8th, 7th, 11th, 10th) (A) GERALD ROBINSON (14), DE, Auburn. Choice

- from San Diego.

  1. (B) NO CHOICE, traded to San Diego for San Diego's 1st and 3rd choice in 1986.

  2. (A) NO CHOICE, traded to N.Y. Giants for Gary
- (B) NO CHOICE, traded to Miami for Anthony
- (C) Choice from L. A. Raiders for Brad Van Pelt trade to NY Giants for Gary Zimmerman.

- trade to NY Clants for Cary Zimmerman. NO CHOICE, traded to San Dieso. Hot Not House, HASSAN JONES (193), DT., SMU HASSAN JONES (193), WR. Florida St. THOMAS ROOKS (147), RB, Illinois CARL HILTON (179), TE, HOUSTON GARY SCHIPPANG (206), T, West Chester St. MIKE SLATON (232), DB. South Dakota JDE CORMIER (259), TE/WR, USC. JOHN ARMSTROWC (286), WR. Richmond JESSE SOLOMON (318), LB, Florida St. 10. 11

# 1987 (Drafted 16th)

- 17 (Drafted 16th)
  (2) D. D. D. D. Erlen (18) Penn State. Choice from Miami for 1st and 5th choices in 1987.
  (8) NO CHOICE, traded to Miami.
  RAY BERRY (4d, 1B, Baylor HENRY THOMAS (72), NT, LSU RECGIER RUTLAND (100), S. Georgia Tech NO CHOICE, traded to Miami.
  GREG RICHARDSON (156), WIK/RR, Alabama NO CHOICE, traded to Seattle for John Harris.
  BILLY EPINNEY (21) BR Washington (18)

- 4
- 6.
- RICK FENNEY (211), RB, Washington LEONARD JONES (239), S, Texas Tech ROBERT RILEY (267), T Indiana BRENT PEASE (295), QB, Montana 8.
- 1Ñ
- KEITH WILLIAMS (323), DT, Florida

# 1988 (Drafted Alternately 19th, 15th, 16th, 17th, 18th)

- RANDALL McDANIEL (19), G, Arizona St. (A) NO CHOICE, to Denver for Denver's 2nd, 4th, and 6th choices in 1988.
- (B) BRAD EDWARDS (54), S, South Carolina, Choice from Denver. AL NOGA (71), DT, Hawaii
- 4
- (A) NO CHOICE, to New England along with 11th choice in Rich Gannon trade. (B) TODD KALIS (108), G, Arizona State. Choice
- DARRELL FULLINGTON (124), S, Miami
  (A) NO CHOICE, traded to Miami for Greg Koch.
- (B) DERRICK WHITE (164), CB, Oklahoma. Choice from Denver
- BRAD BECKMAN (183), TE, Nebraska-Omaha
- 7. BRAD BELTAININ (169), r.t., Nebraska-Unitaria 8. JOE CAIN (210), LB, Gregon Tech 9. PAUL McGOWAN (237), LB, Florida State 10. BRIAN HABIB (264), DT, Washington 11. NORMAN FLOYD (296), S, South Carolina, Choice
- from New England for 9th rounder in 1989. NO CHOICE, traded to New England in
- Rich Gannon trade.

  12. NO CHOICE, traded to NY Giants.

# 1989 (Drafted 24th)

358

- NO CHOICE, traded to Pittsburgh for Mike

- Merriweather.

  DAVID BRAXTON (52), LB, Wake Forest
  JOHN HUNTER (80), T, BYU

  DARRYL INGRAM (108), TE, California

  Exercised in 1988 Supplemental Draft for Ryan Bethea, WR, South Carolina. JEFF MICKEL (163), T, E. Washington BENJI ROLAND (191), NT, Auburn
- ALEX STEWART (219), DE, Cal. State-Fullerton NO CHOICE, traded to New England for 11th

- NO CHOICE, traded to New England 15 Mar.
  NO CHOICE, traded to Miami for Greg Koch.
  BRAD BAXTER (303), RB, Alabama State
  (A) SHAWN WOODSON (331), LB, James Madison
- (B) EVERETT ROSS (335), WR/KR, Ohio State, Choice from LA Raiders for 11th choice in 1990

- 1990 (Drafted Alternately 23rd, 22nd, 21st)
- NO CHOICE, traded to Dallas in Herschel Walker
- NO CHOICE, traded to Dallas in Herschel Walker
- (A) MIKE JONES (54), TE, Texas A&M, Choice
- (A) MRE JONES (34), 112, Texas Admi, Choice from Dallas in Herschel Walker trade. (B) MARION HOBBY (74), DE, Tennessee ALONZO HAMPTON (104), CB, Pittsburgh (A) REGGIE THORNTON (116), WR, Bowling Green,
- Choice from San Diego through Dallas in Herschel Walker trade
- (B) CEDRIC SMITH (131), RB Florida
- NO CHOICE, traded to Dallas in Herschel Walker trade. IOHN LEVELIS (188), LB, C.W. Post

- CRAIG SCHLICHTING (214), DE, Wyoming TERRY ALLEN (241), RB, Clemson (A) PAT NEWMAN (249), WR, Utah St., Choice from Dallas in Herschel Walker trade.
- (B) DONALD SMITH (271), CB, Liberty NO CHOICE, traded to LA Raiders for 12th choice
- RON GOETZ (324), LB, Minnesota

# 1991 (Drafted Alternately 12th, 11th, 10th, 9th, 8th, 7th)

- 1. NO CHOICE, traded to Dallas in Herschel Walker trade
- NO CHOICE, traded to Dallas in Herschel Walker
- (A) CARLOS JENKINS (65), LB, Michigan St. (B) JAKE REED (68), WR, Grambling, Choice from Dallas in Herschel Walker trade.
- RANDY BALDWIN (32), RB, Mississippi CHRIS THOME (119), C/G, Minnesota NO CHOICE, traded to L.A. Raiders. TODD SCOTT (163), S, SW Louisiana, Choice from
- LA Raiders.
  (A) SCOTT REAGAN (179), DT, Humboldt
  (B) TRIPP WELBORNE (180), S, Michigan. Choice
- from LA Raiders. REGGIE JOHNSON (206), DE, Arizona
- GERALD HUDSON (232), RB, Oklahoma State BRADY PIERCE (259), T, Wisconsin IVAN CAESAR (286), LB, Boston College DARREN HUGHES (313), WR, Carson-Newman

# 1992 (Drafted Alternately 13th, 12th, 15th, 14th)

- NO CHOICE to Dallas in Herschel Walker trade ROBERT HARRIS (39), DE, Southern. Choice from
- Seattle in Keith Millard trade.

  NO CHOICE, to Dallas in Herschel Walker trade.

- NO CHOICE, to Dallas in Herschel Walker trade.

  NO CHOICE, to Dallas in Herschel Walker trade.

  ROY BARKER (88), DT. North Carolina

  ED McDANIEL (192), 18, Clemson

  MIKE GADDIS (152), RB, Oklahoma

  DAVID WILSON (183), S, California

  (A) BRAD JOHNSON (277), DE, Florida St., Choice
  from Tampa Bay in Jimmy Williams trade.

  (8) RONNIE WEST (237), WR, Pittsburg St

  BRAD CULPEPPER (264), DT, Florida

  CHARLES EVANS (295), RB, Clark

  LOB RANDOLLPH (322), WR, Elon
- JOE RANDOLPH (322), WR, Elon

# 1993 (Drafted Alternately 21st, 24th, 23rd, 22nd, 21st, 20th)

- 993 (Orderd Alternately Ztst., 24th, 23rd, 23rd, 21st, 20t 1. ROBERT SMITH (2); RB, 6) in SMI, 5 yracuse 2. QADRY ISMAIL (52), WR. 5 yracuse 3. (A) JOHN GERAK (57), G. Penn St., thoice from Seattle in Keith Millard trade 3. (6) ICLBEST BROWN (79), OT, Kansas 4. ASHLEY SHEPPARD (106), I.B. Clemson 5. EVERETT LINDSAY (133), T. Mississippi 6. NO CHOICE, traded to Washington for George Hindle and lea lohnson

- Hinkle and Ine Johnson
- GINO TORRETTA (192), QB, Miami
- NO CHOICE, traded to San Francisco for Keith Henderson.

# 1994 (Drafted Alternately 19th, 18th, 17th, 16th, 20th)

- 1. (A) DEWAYNE WASHINGTON (18), CB, North Carolina St. Choice from Denver in Gary Zimmerman trade.
- (B) TODD STEUSSIE (19), T, California
   (A) DAVID PALMER (40), WR/RB, Alabama.
   Choice from Atlanta in Chris Doleman trade.
- (B) NO CHOICE. Compensation choice to Atlanta
- in Chris Doleman trade. (C) NO CHOICE. To LA Raiders for 2nd and 4th rhoires in 1994 (D) FERNANDO SMITH (55), DE, Jackson St.
- Choice from L.A. Raiders in exchange of draft

- Choice from L.A. Raiders in exchange ou urary picks.
  NO CHOICE. To Pittsburgh in Adrian Cooper trade.
  (A) NO CHOICE. To Houston in W. Moon trade.
  (B) MIKE WELLS (125), DT, Iowa. Choice from LA Raiders in exchange of draft picks.
  (A) SHELLY HAMMONDS (134), CB, Penn State. Choice from Washington in Rich Gannon trade.
  (A) ANDREW JORDAN (179), TE, Western Carolina-Picker from Ponverin Gary Zimmerman trade.
  (A) ANDREW JORDAN (179), TE, Western Carolina-Picker form Denverin Gary Zimmerman tradia.
- noice from Denver in Gary Zimmerman trade. (B) NO CHOICE. To Pittsburgh in Adrian Cooper
- 7. PETE BERCICH (211) I.B. Notre Dame

# 1995 (Drafted Alternately 24th, 23rd, 25th)

- (A) DERRICK ALEXANDER (11), DE, Florida State. Choice from Denver through Atlanta in Chris Doleman trade

- Doleman trade. (9) KOREY STRINGER (24), T, Ohio State (A) ORLANDO THOMAS (42), S, SW Louisiana. Choice from Denver in Gary Zimmerman trade. (8) COREY FULLER (SS), CB, Florida State NO LOICE. TO HOUSTON In Warmen Moon trade. (A) CHAD MAY (12), QB, Kansas St. Choice from
- Denver for 4th and 6th choices in 1995. (B) NO CHOICE traded to Denver

- (a) NO CHOICE, traded to Deriver. JAMES STEWART (157), RB, Miami (A) NO CHOICE, traded to Deriver. (B) JOHN SOLOMON (196), LB, Sam Houston State. Choice from NY Giants in Vencie Glenn
- (A) JOSE WHITE (232), DT, Howard (B) JASON FISK (243), DT, Stanford. Compensatory Selection

# 1996 (Drafted Alternately 16th, 15th, 14th, 17th)

- DUANE CLEMONS (16), LB, California
- JAMES MANLEY (45), DT, Vanderbilt MOE WILLIAMS (75), RB, Kentucky
- (A) HUNTER GOODWIN (97), TE, Texas A&M.
- Choice from Arizona in exchange of draft picks (B) NO CHOICE. Traded to Arizona in exchange of
- draft picks.

  (A) SEAN BOYD (137), S, North Carolina. Choice from NY Giants in Vencie Glenn trade.


  (B) NO CHOICE. Traded to Arizona in exchange of
- draft picks. NO CHOICE. To NY Giants in Vencie Glenn trade.
- JON MERRILL (223), OL, Duke.

# 1997 (Drafted Alternately 20th, 19th, 18th, 17th, 21st)

- DWAYNE RUDD (20), LB, Alabama TORRIAN GRAY (49), S, Virginia Tech STALIN COLINET (78), DE, Boston College
- ANTONIO BANKS (13), CB, Virginia Tech TONY WILLIAMS (131), DT, Memphis ROBERT TATE (183), WR, Cincinnati (A) ARTIE ULMER (220), LB, Valdosta St.
- (B) MATTHEW HATCHETTE (235), WR, Langston. Compensatory Selection.

# 1998 (Drafted Alternately 21st, 20th, 19th, 18th, 21st)

- RANDY MOSS (21), WR, Marshall KAILEE WONG (51), LB, Stanford
- RAMOS MCDONALD (80), DB, New Mexico KIVUUSAMA MAYS (110), LB, North Carolina KERRY COOKS (144), SS, lowa MATT BIRK (173), OT, Harvard (A) CHESTER BURNETT (208), LB, Arizona
- (B) TONY DARDEN (225), CB, Texas Tech.



Jim Kleinsasser, North Dakota

# 1999 (Drafted 29th)

- 1. (A) DAUNTE CULPEPPER (11), QB, Central Florida.
- (A) DANN'E COLPEPPER (11), 49, Central Hollod.
  Choice from Washington in Brad Johnson trade.
  (B) DIMITRIUS UNDERWOOD (29), DE, Michigan St.
  (A) JIM KLEINSASSER (44), TE, North Dakota.
  Choice from Pittsburgh in exchange of draft picks.
- (B) NO CHOICE. Traded to Pittsburgh in exchange of draft picks (A) NO CHOICE. Traded to Pittsburgh in exchange
- of draft nicks (B) NO CHOICE. Traded to New England for Jimmy
- Hitchcock in 1998. (A) KENNY WRIGHT (120), DB, Northwestern St.
- Choice from Miami for Hunter Goodwin
  (B) JAY HUMPHREY (125), T, Texas (A) NO CHOICE. Traded to Pittsburgh. (B) CHRIS JONES (169), LB, Clemson.
- (a) TALANCE SAWYER (185), DL, UNLV. Choice from Tampa Bay through Baltimore for Everett Lindsay
- 6. (B) ANTICO DALTON (199), LB, Hampton NOEL SCARLETT (236), DL. Langston

# 2000 (Drafted 26th)

- CHRIS HOVAN (26), DT, Boston College (A) FRED ROBBINS (55), DT, Wake Forest. Choice from Washington in Brad Johnson trade. (B) MICHAEL BOIREAU (56), DE, Miami (Fla.) DOUG CHAPMAN (88), RB, Marshall
- (A) ANTONIO WILSON (106), LB, Texas A&M-Commerce. Choice from Baltimore for Everett Lindsay.
  (B) TYRONE CARTER (118), DB, Minnesota
- (A) NO CHOICE. To Washington in Brad Inhoson trade
- (B) TROY WALTERS (165), WR, Stanford
- NO CHOICE. Traded to Baltimore for Everett Lindsay
  (A) NO CHOICE. Traded to Cleveland with Stalin Colinet for Jerry Ball in 1999. Compensatory
- Selection (B) MIKE MALANO (240), C, San Diego St.
- Compensatory Selection. (C) GILES COLE (244), TE, Texas A&M-Kingsville.
- Compensatory Selection.
  (D) LEWIS KELLY (248), OL, South Carolina St. Compensatory Selection

## 2001 (Drafted 27th)

- MICHAEL BENNETT (27), RB, Wisconsin
   WILLIE HOWARD (57), DT, Stanford
   (A) ERIC KELLY (69), CB, Kentucky. Choice from
- New England in exchange of draft picks. (B) NO CHOICE. Traded to New England in
- exchange of draft picks.

  (A) NO CHOICE. Traded to New England in

- 4. (A) NO LHUILE. I raided to NeW England in exchange of draft picks.
  4. (B) SHAWN WORTHEN (130), DT, TCU.
  4. (C) CEDRIC JAMES (131), WR, TCU.
  5. PATRICK CHUKWURAH (157), LB, Wyoming 6. CAREY SCOTT (189). (B. Kentucky State 7. BRIAN CRAWFORD (225), T, Western Oregon

# 2002 (Drafted 7th)

- ZUDZ (Urarted 7th)

  1. BRYANT MCKINNIE (7), T., Miami (Fla.)

  2. RAONALL SMITH (38), LB, Washington St.

  3. WILLIE OFFORD (70), DB, South Carolina

  4. (A) BRIANT WILLIAMS (105), DB, North Carolina State

  4. (B) ED TA AMU (132), G, Utah

  5. NO (HOICE: Traded to Cleveland for Travis
  Prentice and Spergon Wynn.

  6. NICK ROGERS (177), LB, Georgia Tech

  7. CHAD BEASLEY (218), DT, Virginia Tech

# 2003 (Drafted 7th)

- 2003 (Drafted 7th)

  1. KEVIN WILLIAMS (9), DT, Oklahoma State

  2. E.J. HENDERSON (40), LB, Maryland

  3. NATE BURLESON (7), WR. Nevada-Reno

  4. ONTERRIO SMITH (10S), RB, Oregon

  5. NO CHOICE: Traded to Cleveland for Everett
  Lindsay and Stalin Colinet.

  6. (A) EDDIE (DNISON (180), P, Idaho State

  6. (B) MICHAEL NATTIEL (190), LB, Florida, Choice
  from New Orleans for Todd Bournan
- from New Orleans for Todd Bouman.

  7. KEENAN HOWRY (221), WR, Oregon

# 2004 (Drafted 19th)

- (A) NO CHOICE. Traded to Miami in exchange of
- (B) KENECHI UDEZE (20), DE, USC. Choice from
- (A) DONTARRIOUS THOMAS (48), LB, Auburn.
  Choice from New Orleans.
  (B) NO CHOICE. Traded to New Orleans for 2a
- (A) NO CHOICE To Baltimore for 2a 3. DARRION SCOTT (88), DE, Ohio State. Choice
- obtained from Baltimore.
  (A) NAT DORSEY(115), T, Georgia Tech
- (B) MEWELDE MOORE (119), RB, Tulane. Choice obtained from Miami in exchange of draft picks. ROD DAVIS (155), LB, Southern Mississippi. Choice obtained from Baltimore.
- DEANDRE' EILAND (184), DB, South Carolina
   JEFF DUGAN (220), TE, Maryland

# 2005 (Drafted 18th)

- (A) TROY WILLIAMSON (7), WR, South Carolina.
  Choice from Oakland in Randy Moss trade.

- Choice from Oakland in Randy Moss trade.

  (8) ERASMUS (AMAES (18), Dt. Wisconsin
  MACUS JOHNSON (49), C. Mississippi
  DUSTIN FOX (80), S. Ohio State
  OL CLATRICK FASON (112), RB, Florida. Choice
  from Washingon in exchange of picks.
  (8) NO CHOICE. To Washington for 4a.
  NO CHOICE. Traded to Washington in exchange
- of draft picks
- C.J. MOSLEY (191), DT, Missouri (A) ADRIAN WARD (219), CB, Texas-El Paso. Choice from Oakland in Randy Moss trade.
- 7. (B) NO CHOICE. To NY Jets in Sam Cowart trade.

# 2006 (Drafted 17th)

- 1. CHAD GREENWAY (17), LB, Iowa

- 1. CHAU GREENWAY (1/), L.B., IOW
  2. (A) CEDRIC GRIFFIN (48), CB, Texas
  2. (B) RYAN COOK (51), C, New Mexico. Choice from Miami in Daunte Culpepper trade.
  2. (C) TARVARIS JACKSON (64), QB, Alabama State. Choice from Pittsburgh in exchange of picks.

- (A) NO CHOICE. Compensatory selection traded to Pittsburgh in exchange of picks.
  (B) NO CHOICE. Traded to Pittsburgh in exchange
- of picks.

  (A) Traded to Philadelphia for 4b and G Artis Hicks.
- (B) RAY EDWARDS (127), DE, Purdue. Choice from Philadelphia in exchange of draft picks.
- REG BLUE (149), S, Georgia
  NO CHOICE. Traded to Philadelphia for Artis Hicks.
  NO CHOICE. Traded to San Diego for G Toniu Fonoti.

# 2007 (Drafted 7th)

- 1. ADRIAN PETERSON (7), RB, Oklahoma
- (A) NO CHOICE. Pick to Atlanta for 2b and Denver
- Broncos 4c.

  (B) SIDNEY RICE (44), WR., South Carolina.
  Choice from Atlanta in exchange of draft picks.

  MARCUS McCAULEY (72), CB, Fresso State.

  (A) BRIAN ROBISON (102), DE, Texas. Choice
  from Tampa Bay in exchange of draft picks.

  (B) NO CHOICE. Tradet to Tampa Bay for 4a.

  (C) NO CHOICE. Pick from Denver traded back to

- Denver for 3 choices in 2008.

  AUNDRAE ALLISON (146), WR, East Carolina.
  (A) RUFUS ALEXANDER (176), LB, Oklahoma.
  Choice from Denver in exchange of draft picks.
- (B) NO CHOICE. Traded to Tampa Bay for 4a.
  (A) TYLER THIGPEN (217), OB, Coastal Carolina.
  (B) CHANDLER WILLIAMS (233), WR, Florida
- International. Choice from Denver in exchange of picks.

# 2008 (Drafted 17th)

- NO CHOICE. Traded to Kansas City for DE Jared
- (A) TYRELL JOHNSON (43), S, Arkansas State. Choice from Carolina in exchange of draft picks. (B) NO CHOICE. Traded to Philadelphia for 2a, 5c.
- (A) NO CHOICE. Traded to Kansas City for DE
- (B) NO CHOICE. Traded to Kansas City for DE Jared Allen.
- NO CHOICE. Traded to Philadelphia in exchange of draft picks.
- or drart picks.

  (A) JOHN DAVID BOOTY (137), QB, USC. Choice from Green Bay in exchange of draft picks.

  (B) NO CHOICE. Traded to Green Bay for 5a. (C) LETROY GUION (152), DT, Florida State. Choice from Philadelphia in exchange of draft
- nicks
- (A) NO CHOICE. Traded to Kansas City for Jared Allen and 6b.
- (B) JOHN SULLIVAN (187), C, Notre Dame. Choice
- (a) John Solltivan (187), c, Notre Darne, choice from Kansas City in exchange of draft picks.

  (c) JAYMAR JOHNSON (193), WR, Jackson State. Choice from Jacksonville in Troy Williamson trade.

  (A) Pick from St. Louis traded to Green Bay in
- exchange of draft picks.

  (B) NO CHOICE. Traded to N.Y. Jets in Brooks Bollinger trade.

# 2009 (Drafted 22nd)

- PERCY HARVIN (22), WR, Florida.
   PHIL LOADHOLT (54), T, Oklahoma.
   ASHER ALLEN (86), CB, Georgia.
- NO CHOICE. Traded to Houston for QB Sage Rosenfels
- (A) JASPER BRINKLEY (150), LB, South Carolina. Choice from Washington.
  (B) NO CHOICE. Traded to Washington for Sa.
- NO CHOICE. Pick from Washington traded to Philadelphia for Kelly Holcomb. (A) Choice from Washington for Erasmus James
- traded back for 5a
- 7. (B) JAMARCA SANFORD (231), S, Mississippi.

# 2010 (Drafted 30th)

- 1. NO CHOICE. Traded to Detroit in exchange of draft nicks (A) CHRIS COOK (34), CB, Virginia. Choice from
- (A) CHRIS COOK (34), US, VIRGINIA, CHOICE FOR Detroit in exchange of picks. (B) TOBY GERHART (51), RB, Stanford. Choice from Houston in exchange of picks. NO CHOICE. Traded to Houston for 2B.
- (A) EVERSON GRIFFEN (100), DE, USC. Choice from Detroit in exchange of picks.
  (B) NO CHOICE. Traded to Detroit in exchange of
- (A) CHRIS DeGEARE (161), T, Wake Forest
- (B) NATE TRIPLETT (167), LB, Minnesota. Compensatory Selection
- JOE WEBB (199), QB, UAB.
  (A) MICKEY SHULER (214), TE, Penn State.
  Choice from Cleveland through Detroit trade for draft nicks
- (B) RYAN D'IMPERIO (237), LB, Rutgers

# 2011 (Drafted Alternately 12th, 11th, 9th, 8th, 7th, 13th)

- CHRISTIAN PONDER (12), QB, Florida State KYLE RUDOLPH (43), TE, Notre Dame
- NO CHOICE. Traded to New England for Randy CHRISTIAN BALLARD (106) DT Inwa
- (A) BRANDON BURTON (139), CB, Utah (B) NO CHOICE. Traded to Cleveland for 6a and 6b.

  (A) DeMARCUS LOVE (168), OT. Arkansas, Choice

- from Cleveland in exchange of picks.

  (B) MISTRAL RAYMOND (170), S. South Florida.
- (b) MISTRAL KAYMOND (170), 5, 500th Fior Choice from Cleveland in exchange of picks. (C) BRANDON FUSCO (172), C, Slippery Rock (D) ROSS HOMAN (200), LB, Ohio State.

- (b) ROSS HOMMA (200), E.B., OHIO STATE. Compensatory Selection. (A) D'AUNDRE REED (215), DE, Arizona. (B) STEPHEN BURTON (236), WR, West Texas A&M. Compensatory Selection.

# 2012 (Drafted 3rd)

- 1. NO CHOICE. Traded to Cleveland in exchange of draft picks.
- (B) MATT KALIL (4), T, USC. Choice from Cleveland for 1A.
- (C) HARRISON SMITH (29), S, Notre Dame. (C) HARRISON SMITH (29), S, Notre Dame. Choice from Baltimore for 2 and 4A. NO CHOICE. Traded to Baltimore for 1C. JOSH ROBINSON (66), CB, Central Florida NO CHOICE. Traded to Baltimore for 1C.
- (B) JARIUS WRIGHT (118), WR, Arkansas. Choice
- (C) RHETT ELLISON (128), TE, USC. Compensatory
- Selection.
  4. (I)) GREG CHILDS, (134), WR, Arkansas.
  Compensatory Selection.
  5. NO CHOICE. Traded to Detroit for 7C and 4th in '13
  5. (B) ROBERT BLANTON (139), DB, Notre Dame.
- Choice from Cleveland for 1A 6. (A) NO CHOICE. Traded to Washington for D.
- (B) BLAIR WALSH (175), K, Georgia. Choice from Cleveland in the Jayme Mitchell trade. (A) AUDIE COLE (210), LB, North Carolina St. (B) NO CHOICE. Traded to Tennessee for 7th in '13.
- Choice from Cleveland for 1A. (C) TREVOR GUYTON (219), DL, California. Choice from Detroit for 5A.
- (D) NO CHOICE. Traded to Detroit for 5A and 4th in '13. Choice from New England for Randy Moss.

# 2013 (Drafted 23rd)

- (A) SHARRIF FLOYD (23), DT, Florida.
   (B) XAVIER RHODES (25), CB, Florida State. Choice fom Seattle for Percy Harvin. (C) CORDARRELLE PATTERSON (29), WR
- Tennessee. Choice from New England for 2, 3,
- 2. NO CHOICE. Traded to New England for 1C.
  3. NO CHOICE. Traded to New England for 1C.
  4. (A) NO CHOICE. Traded to New England for 1C.
- (B) GERALD HODGES (120), LB, Penn State. JEFF LOCKE (155), P, UCLA.

  (A) NO CHOICE. Traded to Tampa Bay for 6B. 7D.
- (B) JEFF BACA (196), G, UCLA. Choice from Tampa Ray for 6A
- (A) MICHAEL MAUTI (213), LB, Penn State. (B) TRAVIS BOND (214), G, North Carolina. Choice from Seattle for Percy Harvin.
- (C) NO CHOICE. Traded to New England for 1C. Choice from Tennessee for 7B in 2012.
- 7. (D) EVERETT DAWKINS (229), DT, Florida State.

# 2014 (Drafted 8th)

- (A) NO CHOICE. Traded to Cleveland for 1B and 5A.
- (B) ANTHONY BARR (9), LB, UCLA. Choice from
- Cleveland for 1A.

  (C) YEBDV BRIDGEWATER (32), QB, Louisville.
  Choice from Seattle for 2 and 4.
  NO CHOICE. Traded to Seattle for IC.
  (A) SCOTT CRICHTON (72), DE, Oregon State.
  (B) JERICK MCKINNON) (95), RB, Ceorgia Southern.
  Choice from Seattle for Percy Harvin.
  NO CHOICE. Traded to Seattle for IC.
  (A) DAVID YANKEY (148), G, Stanford. Choice from Cleveland for 1A.
- (A) DAVID TANKET (143), 0, Statistic Croice from Cleveland for 1A. (B) NO CHOICE. Traded to Carolina for 5C and 7C. (C) NO CHOICE. Traded to Atlanta for 6A and 7A.
- (A) ANTONE EXUM (182), S, Virginia Tech. Choice from Atlanta for 5C.
- (B) KENDALL JAMES (184), CB, Maine.

  (A) SHAMAR STEPHEN (220), DT, Connecticut. (C) JABARI PRICE (225), LB, Georgia Tech. (C) JABARI PRICE (225), CB, North Carolina.

# Choice from Carolina for 5B.

- 2015 (Drafted alternately 11th, 13th, 12th)
- TRAE WAYNES (11), CB, Michigan State. ERIC KENDRICKS (45). LB. UCLA.
- (A) NO CHOICE. Traded to Kansas City for 3b and 6c.
  (B) NO CHOICE. Traded to Detroit for 3c and 5b. (C) DANIELLE HUNTER (88), DE, LSU. Choice
- from Detroit for 3h T.J. CLEMMINGS (110), T, Pittsburgh (A) NO CHOICE. Traded to Atlanta for 5c and 6a. Choice from Buffalo via Tampa Bay for Matt
- (B) MyCOLE PRUITT (143), TE, Southern Illinois. Choice from Detroit for 3b.
  (C) STEFON DIGGS (146), WR, Maryland. Choice
- from Atlanta for 5a.
  5. (D) NO CHOICE. Traded to Miami for Mike Wallace
- 6. (A) TYRUS THOMPSON (185), T, Oklahoma. Choice

- from Atlanta for 5a.
  (B) NO CHOICE. Traded to Buffalo for 5a and Matt
- 6. (C) B.J. DuBOSE (193), DE, Louisville. Choice from Kansas City for 3a.
- (A) AUSTIN SHEPHERD (228), T, Alabama.
  (B) EDMOND ROBINSON (232), LB, Newberry. Choice from Miami for Mike Wallace.

LAQUON TREADWELL (23), WR, Mississippi MACKENSIE ALEXANDER (54), CB, Clemson. NO CHOICE, Traded to Miami for 6b, 3rd and 4th

(Conditional) in 2017

- WILLIE BEAVERS (121), T, Western Michigan.
- KENTRELL BROTHERS (160), LB, Missouri (160).
  (A) MORTIZ BÖHRINGER (180), WR, No College, Choice from San Francisco for Gerald Hodges
- (B) NO CHOICE, Traded to Miami for 6d (196) and 7a (227). Choice from Miami for 3rd.

  (C) DAVID MORGAN (188), TE, Texas-San Antonio. Choice from Philadelphia for 6d and 7b.
- (D) NO CHOICE, Traded to Philadelphia for 6c
- Choice from Miami for 6b. (A) STEPHEN WEATHERLY (227), LB, Vanderbilt. Choice from Miami for 6b.
- (B) NO CHOICE, Traded to Philadelphia for 6c. (C) JAYRON KEARSE (244), S, Clemson.

# 2017 (Drafted 14th/15th)

- 1. NO CHOICE. Traded to Philadelphia for QB Sam Bradford in 2016.
- (A) DALVIN COOK (41), RB, Florida State. Choice from Cincinnati for 2b and 4c. (B) NO CHOICE. Traded to Cincinnati for 2a
- (A) PAT ELFLEIN (70), C, Ohio State. Choice from NY Jets for 3b and 5a.
- (B) NO CHOICE. Traded to NY Jets for 3a. (C) NO CHOICE. Traded to Kansas City for 3d, 4d, and 7e Choice from Miami for 3rd in 2016
- (D) NO CHOICE. Traded to San Francisco for 4a. Choice from Kansas City for 4c.

  (A) JALEEL JOHNSON (109), DT, Iowa. Choice from
- San Francisco for 3d.
- (B) BEN GEDEON (120), LB, Michigan.
  (C) NO CHOICE. Traded to Cincinnati for 2a.
  (D) NO CHOICE. Traded to Philadelphia for 4e and Choice from Kansas City for 3c
- (E) NO CHOICE. Traded to Kansas City for 5b and 5c. Choice from Philadelphia for 4c.
- (A) NO CHOICE. Traded to NY Jets for 3a.
  (B) RODNEY ADAMS (170), WR, South Florida.
- Choice from Kansas City for 4e. (C) DANNY ISIDORA (180), G, Miami. Choice from
- Kansas City for 4e.

  (A) NO CHOICE. Traded to Washington for 6b and 7a.
- (B) BUCKY HODGES (201), TE, Virginia Tech. Choice from Washington for 6a (A) STACY COLEY (219), WR, Miami. Choice from
- San Francisco for 4d (B) IFEADI ODENIGBO (220), DE, Northwestern.
- Choice from Washington for 6a. (C) NO CHOICE. Traded to Washington for 6b and 7b. Choice from Philadelphia for 4d. (D) ELIJAH LEE (232), LB, Kansas State
- (E) JACK TOCHO (245), CB, North Carolina State.
- Choice from Kansas City for 3c.

# 2018 (Drafted 30th)

- MIKE HUGHES (30), CB, Central Florida
- BRIAN O'NEILL (62), T, Pittsburgh. NO CHOICE. Traded to Tampa Bay for 4a
- JALYN HOLMES (102), DE, Ohio State. Choice from Tampa Bay for 3.
- (A) TYLER CONKLIN (157), TE, Central Michigan.
- Choice from NY Jets for 6a. (B) DANIEL CARLSON (167), K, Auburn. Choice
- from NY lets.
- (A) NO CHOICE. Traded to NY Jets. (B) COLBY GOSSETT (213), G, Appalachian State. (C) ADE ARUNA (218), DE, Tulane. 6
- (A) DEVANTE DOWNS (225), LB, California.
- Choice from NY Jets.
  (B) NO CHOICE. Traded to Seattle

# 2019 (Drafted 18th)

- 1. GARRETT BRADBURY (18), C, North Carolina St.
- IRV SMITH, JR. (50), TE, Alabama. (A) NO CHOICE. Traded to Detroit for 3b
- (B) ALEXANDER MATTISON (102), RB, Boise
- ate. Choice from Baltimore (A) DRU SAMIA (114), G, Oklahoma. Choice from Seattle.

- Seattle.
  (B) NO CHOICE.
  (C) NO CHOICE. Traded to Seattle for 4a and 6d.
  (A) NO CHOICE. Traded to Denver.
  (B) CAMERON SMITH (162), LB, USC. Choice from
- (A) ARMON WATTS (190), DT, Arkansas.
  (B) MARCUS EPPS (191), DB, Wyoming. Choice
- from Baltimore (C) OLISAEMEKA UDOH (193), T, Elon. Choice
- from Baltimore (A) KRIS BOYD (217), CB, Texas. Choice from NY
- (B) NO CHOICE. Traded to NY Giants. (C) DILLON MITCHELL (239), WR, Oregon. Choice
- from New England (D) OLABISI JOHNSON (247), WR, Colorado St. (E) AUSTIN CUTTING (250), LS, Air Force.

# 2020 (Drafted 25th)

- (A) JUSTIN JEFFERSON (22), WR, LSU. Choice from Buffalo for Stefon Diggs.
   (B) JEFF GLADNEY (31), CB, TCU. Choice from San

- Francisco in exchange of picks.

  EZRA CLEVELAND (58), T, Boise State.

  CAMERON DANTZLER (89), CB, Mississippi St.
  (A) D.J. WONNUM (117), DE, South Carolina.
- Choice from San Francisco in exchange of picks.
  (B) JAMES LYNCH (130), DE, Baylor. Choice from
- New Orleans. (C) TROY DYE (132), LB, Oregon. (A) HARRISON HAND (169), CB, Temple. Choice
- from New Orleans. (B) K.J. OSBORN (176), WR, Miami. Choice from
- (A) BLAKE BRANDEL (203), T, Oregon State.
- (A) BLAKE BRANDLE (LUS), I, Uregon State. Cholice from New Orleans. (9) JOSH METTELUS (205), S, Michigan. (A) KENNY WILLEKES (225), DE. Michigan State. Choice from NV Jets through Baltimore. (9) NATE STANLEY (244), Bl. Jowa. Choice from Green Bay through Cleveland and New Orleans. (1) BRIAN COLE II (249), S, Mississippi St. (1) NYLE HINTON (253), G, Washburn.

# 2021 (Drafted 14th)

- NO CHOICE (14), Traded to NY lets for 1, 3a, 3d
- CHRISTIAN DARRISAW (23), T, Virginia Tech
- Choice from NY Jets in exchange of picks. NO CHOICE, Traded to Jacksonville for Yannick
- (A) KELLEN MOND (66), QB, Texas A&M. Choice
- from NY Jets in exchange of picks.
  (B) CHAZZ SURRATT (78), LB, North Carolina.
  Choice from San Francisco in exchange of picks.
- (C) WYATT DAVIS (86), G, Ohio State. Choice from NV lets in exchange of nicks
- (D) PATRICK JONES II (90), DE, Pittsburgh Choice from Baltimore for Yannick Ngakoue.
- (A) KENE NWANGWU (119), RB, Iowa State. (B) CAMRYN BYNUM (125), S, California. Choice
- (C) JANARIUS ROBINSON (134), DE, Florida State. Choice from Buffalo.
- (D) NO CHOICE. Traded to Las Vegas in
- exchange of picks.

  (A) IHMIR SMITH-MARSETTE (157), WR, Iowa.

  (B) ZACH DAVIDSON (168), TE, Central Missouri.
  Choice from Pittsburgh through Baltimore for Vannick Ngakoue
- (A) JAYLEN TWYMAN (199), DT, Pittsburgh.
- (B) NO CHOICE, Traded to Arizona for Mason Cole. Choice forfeited

# 2022 (Drafted 12th)

- (A) NO CHOICE (12). Traded to Detroit for #32,
- (B) LEWIS CINE (32), S, Georgia. Choice from
- Detroit in exchange of picks.

  2. (A) No Choice (34). Traded to Green Bay for picks #53 and #59.
- (B) ANDREW BOOTH, JR. (42), CB, CLEMSON. Choice from Indianapolis in exchange for picks #53, #77 and 192.
- 2. (C) NO CHOICE (46). Traded to Detroit in exchange for picks #32, #34 and #66.

  2. (D) NO CHOICE (53). Traded to Indianapolis in
- (b) NO CHOICE (33), INDICATOR (34), INDICATOR (34), INDICATOR (35), C, LSU. Choice from Green Bay in exchange for pick #34.
  (B) BRIAN ASAMOAH (66), LB, Oklahoma.
- Choice from Detroit in exchange for picks #12
- (A) NO CHOICE (77). Traded to Indianapolis in
- 4. (A) NO CHOICE (77). Traded to Middlapor exchange of picks.
  4. (B) NO CHOICE (117). Traded to NY Jets in exchange for TE Chris Herndon on 9/1/21
- (C) AKAYLEB EVANS (118), CB, Missouri, Choice from Cleveland in exhange for #156 and 2023 4th Round pick.
  (D) NO CHOICE (122). Traded to Las Vegas in
- exchange of picks.
  (E) NO CHOICE (126). Traded to Las Vegas in
- exchange of picks.
  (A) NO CHOICE (156). Traded to Cleveland in
- exchange of picks. (B) NO CHOICE (157). Traded to Jacksonville for
- DE Yannick Ngakoue (C) ESEZI OTOMEWO (165), DE, Minnesota. Choice from Las Vegas in exchange of picks
- (D) TY CHANDLER (169), RB, NORTH CAROLINA.
- (b) IY CHANDLER (163), RB, NORTH CAROLI. Choice from Las Vegas in exchange of picks. (A) VEDERIAN LOWE (184), T, Illinois. Choice from NY Jets in trade for TE Chris Herndon.
- (B) JALEN NAILOR (191), WR, MICHIGAN STATE. Choice from Kansas City in Mike Hughes trade.
- (C) NO CHOICE. Traded to Indianapolis in
- exchange of picks. (A) NICK MUSE (227), TE, SOUTH CAROLINA Choice from Las Vegas in exchange of picks.
  (B) NO CHOICE (233). Traded to Kansas City in
- exchange of picks.

  7. (C) NO CHOICE (250). Traded to Las Vegas in exchange of picks

BOLD denotes players who made the Vikings active roster at some point in their career.



The NFL Draft has changed tremendously over the years. Pictured, Bud Grant works through the 1973 Draft that produced Rookie of the Year RB Chuck Foreman out of Miami with the #12 overall selection.



# PRO FOOTBALL HALL OF FAME ENSHRINEES



# STEVE HUTCHINSON

Guard...6' 4" 313 lbs...Michigan...12 seasons: Seattle Seahawks (2001-05), Minnesota Vikings (2006-11), Tennessee Titans (2012)...Played in 169 regular season games and 8 playoff contests (177 total) starting them all, including 89 regular season and 3 playoffs with the Vikings...Blocked for a 1,000-yard rusher in 11 of 12 seasons...Blocked for NFL's leading rusher twice- Shaun Alexander in 2005 and Peterson in 2008...Blocked for a 100+ rusher in 72 games and a 200+ rusher 3 times, including Peterson setting the NFL record with 296 yards vs. San Diego in 2007... Named to the NFL's Team Decade for the 2000s...Earned 1st-Team Associated Press All-Pro 5 times (2003, '05, '07, '08, '09) and 2nd-Team twice (2004, '06) and went to 7 consecutive Pro Bowls (2003-09)...Named to All-Rookie team in 2001...Drafted in 2001, #17 overall, by Seattle...Born November 1, 1977 in Ft. Lauderdale, Ft... The 2020 Hall of Fame induction ceremony was postponed until 8/7/21...Other modern era induction class members: Steve Atwater, Isaac Bruce, Edgerrin James, Troy Polamalu.



# RANDY MOSS

Wide Receiver...5' 4" 198 lbs...Marshall...14 seasons: Minnesota Vikings (1998-04, '10), Oakland Raiders (2005-06), New England Patriots (2007-10), Tennessee Titans (2010), San Francisco 49ers (2012)...Played in 213 career games with 193 starts, 113 and 108 of those with the Vikings...Ranks 2nd in NFL history with 156 TD catches, 4th with 15,292 yards receiving and 15th with 982 catches...Holds NFL record with 23 TD catches in 2007...Went to 6 Pro Bowls (1998, '99, '00, '02, '03) and earned All-Pro honors (1998, '00, '03, '07)...Marmed to the NFL's Team of the Decade for the 2000s...NFL AP Offensive Rookie of the Year in 1998 and set NFL record for TD catches by a rookie with 17...Ranks 2nd in NFL history with 10 career 1,000-yard seasons and 3rd with 64 career 100-yard games...Threw 2 career TD passes, scored a punt return TD and had 4 career 2-pt. conversions...Drafted in 1998, #21 overall, by Vikings...Inducted into Pro Football Hall of Fame on August 4, 2018...Born February 13, 1977 in Rand, WV...Presented by Thaddeux Moss...Other induction class members: Bobby Beathard, Robert Brazile, Brian Dawkins, Jerry Kramer, Ray Lewis, Terrell Owens, Brian Urlacher.



# MICK TINGELHOFF

Center...6' 2" 237 lbs...Nebraska...17 seasons: Minnesota Vikings (1962-1978)...Played in and started 240 consecutive games, never missing a start in his 17 seasons..Named All-Pro 7 consecutive years...Played in 6 straight Pro Bowls...Named to the 1,000-Yard Club. in 1969, honoring the NPL's top blocker...Started at center in four Super Bowls (IV, VIII, IX, XI)...Signed with the Vikings as a rookie free agent in 1962, taking over starting duties at C in the 2nd preseason game until his retirement following the 1978 season...Born May 22, 1940 in Lexington, NE...Died September 11, 2021...Inducted in Vikings Ring of Honor November 25, 2001...Inducted into the Pro Football Hall of Fame on August 8, 2015...Presented by Fran Tarkenton...Other induction class members: Jerome Bettis, Tim Brown, Charles Haley, Bill Polian, Junior Seau, Will Shields and Ron Wolf.



# CRIS CARTER

Wide Receive....6' 3" 210 lbs...Ohio State...16 seasons: Philadelphia Eagles (1987-89), Minnesota Vikings (1990-2001), Miami Dolphins (2002)...Played 234 career games, including 188 games and 177 starts as Viking...At his retirement in 2002, ranked 2nd in NFL history with 1,101 receptions and 130 TDs...Ended career with 13,899 yards...In 8 consecutive Pro Bowls, 1993-2000...Named 1990s All-Decade...Played on only 2 teams with losing records...Holds Vikings records with 1,004 receptions, 110 TD catches and 12,383 yards...NFL's Walter Payton Man of the Year in 1999 and Byron Whizzer White Award winner from the NFLPA...Named to 50 Greatest Vikings team in 2010...Inducted into Vikings Ring of Honor on September, 14, 2003...Acquired by Vikings off waivers from Philadelphia in 1990...Born November 25, 1965 in Troy, OH...Inducted to Hall of Fame August 3, 2013...Presented by his son, Duron Carter...Other induction class members: Larry Allen, Curley Culp, Jonathan Ogden, Bill Parcels, Dave Robinson, Warner Sapp.



# CHRIS DOLEMAN

Defensive End...6' 5" 262 lbs...Pittsburgh...15 seasons: Minnesota Vikings (1985-93, '99), Atlanta Falcons (1994-95), San Francisco (1996-98)...Selected to 8 career Pro Bowls, 6 with Minnesota (1987-90, '92-93) and 1 each with Atlanta (195) and San Francisco ('97)...Named 1st or 2nd-Team All-Pro 5 times...Named to NFL Team of the Decade for the 1990s...Ranks 5th in NFL history with 150.5 sacks...Played on 4 #1-ranked defenses in the NFL- Minnesota (1988, '89, '93) and San Francisco ('97)...Started all 17 playoff games he was in...Led NFL in 1989 with 21.0 sacks, 2nd in Vikings history...Selected with #4 choice in 1985 NFL Draft...Had 3 losing seasons in his 15-year career...Inducted into Vikings Ring of Honor in 2011...Inducted into the Pro Football Hall of Fame on August 4, 2012... Born October 16, 1961...Died January 28, 2020...Presented by his son, Evan Doleman...Other induction class members: lack Butler, Demontii Dawson, Cortez Kennedy, Curtis Martin and Willie Roaf.



# JOHN RANDLE

Defensive Tackle...6' 1" 283 lbs...Texas A&I...14 seasons: Minnesota Vikings (1990-2000), Seattle Seahawks (2001-03)...Started 6-straight Pro Bowls for the NFC (1993-98) and went to the Pro Bowl with the Seahawks in 2001...Mamed to All-Decade team for 1990s...Led or tied for the team lead 9 times in his 11 Vikings seasons and had 10+ sacks in 8 straight seasons from 1993-2000...Started 150 of the 176 games he played for the Vikings...Leads all DTs in NFL history with 137.5 career sacks...His 114.0 sacks ranks 3rd in Vikings history and most by DT...Signed with Vikings as an undrafted rookie free agent in 1990...Inducted into College Football Hall of Fame for his Texas A&I career...Born December 12, 1967, in Hearne, TX...Inducted into the Vikings Ring of Honor on November 30, 2008...Inducted into the Pro Football Hall of Fame on August 7, 2010...Presented by John Teerlinck...Other induction class members: Russ Grimm, Rickey Jackson, Dick LeBeau, Floyd Little, Jerry Rice and Emmitt Smith.



# RANDALL McDANIEL

Guard...6' 3" 287 Ibs...Arizona State...14 seasons: Minnesota Vikings (1988-99), Tampa Bay Buccaneers (2000-01)...Started 12 consecutive Pro Bowls (1989-2000), setting an NFL record...Started 202 consecutive games in his career...Blocked for five 1.000-yard rushers in his career and four 3,000-yard passers...Earned spot on Pro Football Hall of Fame's Team of the Decade for the 1990s...His 190 games played as a Viking is tied for 7th in team history with offensive tackle Grady Alderman. Selected with the 19th overall pick in the 1988 NFL Draft...Born December 19, 1964, in Phoenix, AZ... Inducted into the Vikings Ring of Honor on December 17, 2006...Inducted August 8, 2009...Presented by O.K. Fulton...Other induction class members: Bob Hayes, Bruce Smith, Derrick Thomas, Ralph Wilson Ir. and Rod Woodson



# **GARY ZIMMERMAN**

Tackle...6' 6" 294 lbs...Oregon...14 seasons: LA Express (1984-85), Minnesota Vikings (1986-92), Denver Broncos (1993-97)...Played and started 108 games for the Vikings...Played in 184 career NFL games...Named All-Pro 8 times, including 3 with Minnesota in 1988, '89 and '92...Selected to 7 Pro Bowls, including 1987-89, '92 with the Vikings...Originally selected in the 1st round of the 1984 Supplemental Draft by NY Giants and in 1984 USFL Draft by LA Express where he spent 1984 and '85 seasons...Vikings acquired his rights via trade with NY Giants in 1986...Helped Vikings to 1987 NFC Championship game...Traded to Denver in 1993 preseason...Won Super Bowl XXXII with Denver... Named to NFL All-Decade teams for 1980s and 1990s...Born December 13, 1961, in Fullerton, CA... Inducted August 2, 2008...Presented by Pat Bowlen...Other induction class members: Fred Dean, Darrell Green, Art Monk, Emmitt Thomas, Andre Tippett.



# CARL ELLER

Defensive End...6' 5" 250 lbs...Minnesota...16 seasons: Minnesota Vikings (1964-1978), Seattle Seahawks (1979)...Played in 209 and started 201 games as a Viking, joining Jim Marshall and Mich Tingelhoff as the only players in team history to start 200+ games...Played in 225 career NFL games...Named All-Pro 5 times, including 4 straight from 1968-71...Played in 6 Pro Bowls, 1968-71, 73-74... Started at left defensive end in four Super Bowls (IV, VIII, IX, XI)...Vikings won the NFC Central in 10 of his final 11 seasons with the team...Vikings career record holder with 130.0 sacks... Had 1+ sacks in team-record 94 career games and is the only Viking to post 15+ sacks in a season multiple times...Selected with the 6th overall pick in the NFL Draft in 1964...Born January 25, 1942, in Winston-Salem, NC...Inducted August 8, 2004...Presented by Regis Eller ...Other induction class members: Bob Brown, John Elway, Barry Sanders.



# RON YARY

Tackle...6' 5" 255 lbs...Southern California...15 seasons: Minnesota Vikings (1968-1981), Los Angeles Rams (1982)...Drafted by Minnesota with the 1st overall pick in 1968...Took over the Vikings right tackle spot midway through the 1969 season and was a fixture there for the rest of his career... Was named All-Pro 6 consecutive times...Was All-NFC 8 straight seasons...Played in 7 Pro Bowls... Started at right tackle in Super Bowls IV, VII, IX, XI...Missed only 2 games in his career with injuries due to a broken ankle in 1980 but came back to play with the injury for the rest of the season...His blend of size, speed and strength was unique at the time and ushered in a new era of offensive line play...Born July 16, 1946, in Chicago, II...Inducted into the Hall of Fame August 4, 2001...Presented by John Michels...Other induction class members: Nick Buoniconti, Marv Levy, Mike Munchak, Jackie Slater, Lynn Swann, Jack Youngblood.



# DAIII VDAIICI

Safety...6' 3" 200 lbs...lowa...16 seasons: Washington Redskins (1964-1967) and Minnesota Vikings (1968-1979)...Second-round pick by Washington Redskins, 1964...Led NFL in interceptions with 12 as a rookie and was named 1st-team All Pro...In his 1st season as a Viking he intercepted passing to consecutive games...Still the all-time NFL leader in interceptions with 81...Also ranks 3rd all-time with 1,185 career yards on interception returns...His 10 interceptions in 1975 remains a club record... Played in 8 Pro Bowls...Started at safety in 4 Super Bowls (IV, VIII, IX, XI)...Voted All-NFL 4 times and All-NFC 5 times...Born February 19, 1942, in Flint, Ml...Inducted into the Pro Football Hall of Fame August 1, 1998....Presented by Jerry Burns...Other induction class members: Tommy McDonald, Anthony Munoz, Mike Singletary, Dwight Stephenson.



# JIM FINKS

Administrator...Tulsa...22 seasons: Minnesota Vikings (1964-1973), Chicago Bears (1974-1982), New Orleans Saints (1986-1993)...Served as Wikings general manager and vice president...Hired Budrant in 1967 from the CFL...Finks helped the Vikings win 5 NFC Central Division crowns...Vikings appeared in Super Bowls IV and VIII under Finks' guidance...Developed Vikings, Bears and Saints, all teams with losing records, into winners...1973 NFL Executive of the Year...Long-time member of the NFL competition committee...Playerd...Bd DB/QB for the Pittsburgh Steelers (1949-1955)...Born August 31, 1927, in St. Louis, MO...Died May 8, 1994...Inducted posthumously into the Hall of Fame July 29, 1995...Represented by his son, Jim Finks, Jim...Presented by Edward W. McCaskey...Other induction class members: Henry Iordan, Steve Largent, Lee Roy Selmon, Kellen Winslow.



# **BUD GRANT**

Head Coach...Minnesota...18 seasons: Minnesota Vikings (1967-1983, 1985)...NFL regular season coaching record 158-96-5...Had 10-12 mark in postseason play...Led Vikings to 11 NFC/NFL divisional championships, claiming titles in 1968-71, 1973-78, 1980...Led team to 1969 NFL title...National Football Conference Champions 1973, 1974, 1976...His Vikings teams played in Super Bowls IV, VIII, IX, XI... First person to be elected to both the Pro Football Hall of Fame and the Canadian Football League Hall of Fame (May 13, 1983)...In 28 seasons as a head coach, won a total of 290 football games...1969 NFL Coach of the Year...Came to the Vikings after a 10-year tenure (102-56-2) with the Winnipeg Blue Bombers in the Canadian Football League...Led Blue Bombers to 6 Western Conference championships...Grant brought the Bombers to 6 Grey Cups, winning the CFL Championship 4 times 1958, 1959, 1961 and 1962...Played 6 years of professional football, 2 with Philadelphia Eagles (1951-52) and 4 with the Winnipeg Blue Bombers (1953-1956)...Holds pro football record for most interceptions in a game with 5 vs. Saskatchewan (10/28/53)...Played 2 seasons with the NBA's Minneapolis Lakers (1949-1951) and won the 1949-50 NBA Championship with a 51-17 record...At an unveiling ceremony on December 1, 2014, the Vikings and the city of Minneapolis honored former Crant with a streamed in his honor outside of U.S. Bank Stadium....Born May 20, 1927, in Superior, Wil...Inducted

into the Pro Football Hall of Fame July 30, 1994...Presented by Sid Hartman...Other induction class members: Tony Dorsett, Jimmy Johnson, Leroy Kelly, Jackie Smith, Randy White.



# ALAN PAGE

Defensive Tackle...6' 4" 225 lbs...Notre Dame... 15 seasons: Minnesota Vikings (1967-1978), Chicago Bears (1978-1981)...Consensus All-America, 1966...First-round pick, 1967...Played in 236 straight games, including 4 Super Bowls (IV, VIII, IX, XI)...Named NFL Most Valuable Player 1971...Four-time NFC Defensive Player of the Year...All NFL/NFC 9 years...Played in 9 Pro Bowls...Career marks: 23 opponent fumble recoveries...Blocked 28 kicks...Recorded 148.5 sacks...Retired justice on the Minnesota Supreme Court...Remains active in the Twin Cities community through the Page Education Foundation...Born August 7, 1945, in Canton, OH...Inducted into the Hall of Fame July 30, 1988... Presented by Minneapolis public schools principal Willarene Beasley...Other HOF induction class members: Fred Biletnikoff, Mike Ditka, Jack Ham.



# FRAN TARKENTON

Quarterback...6' 0" 185 lbs...Georgia...18 seasons: Minnesota Vikings (1961-66, 1972-78) New York Giants (1967-1971)...Third-round pick, 1961...An instant star with 4 TD passes coming off the bench to beat the Bears 37-13 in the 1st game in franchise history vs. Chicago (9/17/61)...Dealt to New York Giants in 1967 and back to the Vikings in 1972 in stunning trades...At retirement, led lifetime NFL passers in attempts (6,467), completions (3,686), passing yards (47,003), TD passes (342)...1975 NFL Most Valuable Player...Rushed for 3,674 yards, 32 touchdowns...Led Vikings to 3 Super Bowls (VIII, IX, XI)...A 4-time All-NFL selection...Played in 9 Pro Bowls...Born February 3, 1940, in Richmond, VA...Inducted into Hall of Fame August 2, 1986...Presented by Max Winter...Other induction class members: Paul Hornung, Ken Houston, Willie Lanier, Doak Walker.

# OTHERS WHO PLAYED OR COACHED FOR THE VIKINGS IN THE PRO FOOTBALL HALL OF FAME

OTHERS WHO I EATED ON COACHED FOR THE VIRINGS HE THE FROM COT DATE HALL OF TAME					
Player, Position, w/Vikings	Inducted HOF				
Hugh McElhenny, Halfback, 1961-62	1970				
Norm Van Brocklin, Head Coach, 1961-66	1971				
Jim Langer, Center, 1980-81	1987				
Dave Casper, Tight End, 1983	2002				
Jan Stenerud, Kicker, 1984-85	1991				
Tony Dungy, Defensive Coordinator, 1992-95	2016				
Warren Moon, Quarterback, 1994-96	2006				
Emmitt Thomas, Defensive Coordinator, 2000-2001	2008				
Morten Andersen, Kicker, 2004	2017				
Brett Favre, Quarterback, 2009-10	2016				
Mike Singletary, LB Coach, Special Assistant to the Head Coach, 2011-13	1998				



**TONY DUNGY** 



WARREN MOON



**JAN STENERUD** 

# MINNESOTA VIKINGS RING OF HONOR

The Ring of Honor recognizes Vikings legends for their contributions to the success of the team on and off the field. Members of the Ring of Honor forever live in Vikings lore.





# FRAN TARKENTON

Quarterback...6' 0" 185 lbs...Georgia...18 seasons: Minnesota Vikings (1961-66, 1972-78) New York Giants (1967-1971)...Third-round pick, 1961...An instant star with 4 TD passes coming off the bench to beat the Bears 37-13 in the 1st game in franchise history vs. Chicago (9/17/61)...Dealt to New York Giants in 1967 and back to the Vikings in 1972 in stunning trades...At retirement, led lifetime NFL passers in attempts (6,467), completions (3,686), passing yards (47,003), TD passes (342)...1975 NFL Most Valuable Player...Rushed for 3,674 yards, 32 touchdowns...Led Vikings to 3 Super Bowls (VIII, IX, XI)...A 4-time All-NFL selection...Played in 9 Pro Bowls...Member of 50 Greatest Vikings team named in 2010...Born February 3, 1940, in Richmond, VA...Inducted into the Vikings Ring of Honor on September 9, 1998.



# **ALAN PAGE**

Defensive Tackle...6' 4" 225 lbs...Notre Dame...15 seasons: Minnesota Vikings (1967-1978), Chicago Bears (1978-1981)...First-round pick, 1967, 15th player selected...Played in 236 straight games, including 4 Super Bowls (IV, VIII, IX, XI)...Named NFL Most Valuable Player by Associated Press in 1971, the 1st defensive player to ever win the award...A 4-time NFC Defensive Player of the Year...All NFL/NFC 9 years...Played in nine Pro Bowls...Career marks: 23 opponent fumble recoveries...Blocked 28 kicks...Recorded 148.5 sacks...Leads all Vinings defensive linemen with 1,120 career tackles...Member of 50 Greatest Vikings than named in 2010... Retired in 2013 from the Minnesota Supreme Court...Active in the Twin Cities community through the Page Education Foundation...Born August 7, 1945, in Canton, OH...Inducted into the Vikings Ring of Honor on September 20, 1998.



# **IIM FINKS**

Administrator. Tulsa...22 seasons: Minnesota Vikings (1964-1973), Chicago Bears (1974-1982), New Orleans Saints (1986-1993)...Served as Vikings general manager and vice-president...Hired Bud Grant in 1967 from the CFL...Finks helped the Vikings win 5 NFC Central Division crowns...Vikings appeared in Super Bowls IV and VIII under Finks guidance...Developed Vikings, Bears and Saints, all teams with losing records, into winners...1973 NFL Executive of the Year...Long time member of the NFL competition committee...Played DB/QB for the Pittsburgh Steelers (1949-1955)...Born August 31, 1927, in St. Louis, MO...Died May 8, 1994... inducted Vikings Ring of Honor on October 18, 1998.



# BUD GRANT

Head Coach...Minnesota...18 seasons: Minnesota Vikings (1967-1983, 1985)...NFL regular season coaching record 158-95-5...Had 10-12 mark in post-season play...Led Vikings to 11 divisional championships in 1968-71, 1973-78, 1980...Led team to 1969 NFL Title...National Football Conference Champions 1973, 1974, 1976... His Vikings teams played in Super Bowls IV, VIII, IX, XI...First person to be elected to both the Por Football Hall of Fame (May 13, 1983)...In 28 seasons as a head coach, won a total of 290 football games...1969 NFL Coach of the Year...Came to the Vikings after 10-year tenure (102-56-2) with the Winnipeg Blue Bombers of the CFL... At an unveiling ceremony on December 1, 2014, the Vikings and the city of Minneapolis honored him by naming a street Bud Grant Way near U.S. Bank Stadium... Member of 50 Greatest Vikings team named in 2010...Played 2 seasons for NBA's Minneapolis Lakers...Born May 20, 1927, in Superior, WI...Inducted into the Vikings Ring of Honor on November 8, 1998.



# PAUL KRAUSE

Safety...6' 3" 200 lbs...lowa...16 seasons: Washington Redskins (1964-1967) and Minnesota Vikings (1968-1979)...Second-round pick Redskins, 1964...Led NFL in interceptions with 12 as a rookie and was named 1st-team All Pro...In his 1st season as a Viking he intercepted passes in 6 consecutive games...Still the all-time career NFL leader in interceptions with 81...Also ranks 3rd all-time with 1,185 career yards on interception returns...His 10 interceptions in 1975 remains a club record...Played in 8 Pro Bowls...Started at safety in 4 Super Bowls (IV, VIII, IX, XI)...Voted All-NFL 4 times and All-NFC 5 times... Member of 50 Greatest Vikings team named in 2010...Born February 19, 1942, in Flint, MI...Inducted into the Vikings Ring of Honor on November 15, 1998.



# FRED ZAMBERLETTI

Athletic Trainer...lowa...43 seasons: Minnesota Vikings (1961-2003)...The first athletic trainer the Vikings had not continued working with the team as a consultant and team historian until his passing in 2018... Had never missed a Vikings pre-season, regular season, post-season or all-star game until 12/24/11 at Washington, 1,049 consecutive games...Attended his 1,000th Vikings game at Pittsburgh (10/25/09)...Did not miss a day of work in 43 seasons as the trainer with the team...Has won numerous awards in his field, including being named the Professional Athletic Trainer of the Year in 1986 and in 1996 the Vikings staff was honored as the NFL Athletic Training Staff of the Year...Athletic Training Room at TCO Performance Center named in his honor..Born May 28, 1932 in Melcher, IA...Died September 2, 2018...Inducted into the Vikings Ring of Honor on December 20, 1998.



## ΙΙΜ ΜΔΡΣΗΔΙΙ

Defensive End...6' 4" 248 lbs...Ohio State...20 seasons: Cleveland Browns (1960) and Minnesota Vikings (1961-1979)...Held NFL record for many years until broken by Brett Favre with 282 consecutive games played and started, 270 of those coming with the Vikings...Ranks 2nd in Vikings history with 127 sacks...Played in 2 Pro Bowls, following the 1968 and '69 seasons...Led or tied for team lead in sacks in each of the Vikings first 6 seasons (1961-65)...Holds NFL and Vikings record with 29 career fumble recoveries..Ranks 8th in Vikings history with 988 career tackles, ranking behind only Alan Page among defensive linemen...Joined fellow Carl Eller, Gary Larsen and Page to form the vaunted Purple People Eaters, one of the top defensive units of their era...Started at DE in 4 Super Bowls (IV, VIII, IX, XI)....Originally a 4th-round draft pick by Cleveland in 1960...Played for Saskatchewan of CFL in 1959... Member of 50 Greatest Vikings team named in 2010...
Born December 30, 1937 in Danville, KY...Inducted into the Vikings Ring of Honor on November 28, 1999.



# **RON YARY**

Tackle...6' 5" 255 lbs...Southern California...15 seasons: Minnesota Vikings (1968-1981), Los Angeles Rams (1982)...Drafted by Minnesota with the 1st overall pick in 1968...The first OL to be drafted #1 overall in League history...Took over the Vikings RT spot midway through the 1969 season and was a fixture there for the rest of his career...Was named All-Pro 6 consecutive times...Was All-NFC 8 straight seasons...Played in 7 Pro Bowls...Started in Super Bowls IV, VII, IX, XI...Missed only 2 games in his career with injuries due to a broken ankle in 1980...His blend of size, speed and strength was unique when he entered the League and ushered in a new era of offensive line play...Inducted to Pro Football Hall of Fame in 2001...Member of 50 Greatest Vikings team named in 2010...Born July 16, 1946, in Chicago, IL...Inducted into the Vikings Ring of Honor September 9, 2001.



# **KOREY STRINGER**

Tackle...6' 5" 335 lbs...Ohio State...6 seasons: Minnesota Vikings (1995-2000)... Drafted by Minnesota with the 24th pick of the 1995 Draft...Took over the Vikings RT spot in the 2nd game of his rookie year and never relinquished the spot...Started 91 of the 93 games he played in the NFL and all 19 playoff games...Selected to the Pro Bowl following the 2000 season...Named a 2nd-Team All-Pro by College and Pro Football Newsweekly following the 1998 season...Named to the All-Rookie team team by College and Pro Football Newsweekly and Football News after starting 15 of 16 games as a rookie...Born May 8, 1974, in Warren, OH... Died August 1, 2001...Inducted into the Vikings Ring of Honor November 19, 2001.



# MICK TINGELHOFF

Center...6' 2" 237 lbs...Nebraska...17 seasons: Minnesota Vikings (1962-1978)...Played in and started 240 consecutive games, never missing a start in his 17 seasons...Named All-Pro 7 consecutive years...Played in 6 straight Pro Bowls...Named to the 1,000-Yard Club in 1969, honoring the NFL's top blocker...Started at center in four Super Bowls (IV, VIII, IX, XI)...Signed with the Vikings as a rookie free agent in 1962, taking over starting duties at C in the 2nd preseason game and never relinquishing them until his retirement following the 1978 season...Inducted into the Pro Football Hall of Fame on August 8, 2015... Member of 50 Greatest Vikings team named in 2010...Born May 22, 1940 in Lexington, NE... Died September 11, 2021...Inducted into the Vikings Ring of Honor November 25, 2001.



# CARL ELLER

Defensive End...6' 5" 250 lbs...Minnesota...16 seasons: Minnesota Vikings (1964-1978), Seattle Seahawks (1979)...Played in 209 and started 201 games as a Viking, joining Jim Marshall and Mick Tingelhoff as the only players in team history to start 200+ games...Played in 225 career NFL games...Named All-Pro 5 times, including 4 straight from 1968-71...Played in 6 Pro Bowls, 1968-71, 73-74...Started at LDE in four Super Bowls (IV, VIII, IX, XI)...Vikings won the NFC Central in 10 of his final 11 seasons with the team...Vikings career record holder with 13:0.0 sacks...Had 1+ sack in Vikings-record 94 career games is the only Viking to post 15+ sacks in a season multiple times...Selected with the 6th overall pick in the NFL Draft in 1964...Inducted to Pro Football Hall of Fame in 2004...Member of 50 Createst Vikings team named in 2010...Born January 25, 1942 in Winston-Salem, NC...Inducted into the Vikings Ring of Honor November 10, 2002.



# CRIS CARTER

Wide Receiver...6' 3" 210 lbs...Ohio State...16 seasons: Philadelphia Eagles (1987-1989), Minnesota Vikings (1990-01), Miami Dolphins (2002)...Played in 188 and started 177 games as a Viking, a record among Vikings WRS...Played in 234 career NFL games...Named All-Pro 4 times...Played in 8 straight Pro Bowls, 1993-00... Caught a pass in Vikings-record 111 straight games...Holds Vikings records for catches (1,004), receiving TDs (110) and receiving yards (12,383)...Ranks 2nd in Vikings history with 40 career 100-yard receiving games... Named to NFL's Team of the Decade for the 1990s...Recipient of the Byron "Whizzer" White Award by the NFLPA and the NFL Walter Payton Man of the Year Award in 1999...Claimed by Vikings off waivers from Philadelphia in 1990...Inducted to Pro Football Hall of Fame in 2013...Member of 50 Greatest Vikings team named in 2010...Selected by Philadelphia in 4th round of 1987 supplemental draft...Born November 25, 1965 in Troy, OH...Inducted into the Vikings Ring of Honor September 14, 2003.



# **BILL BROWN**

Running Back...5' 11" 230 lbs...Illinois...14 seasons: Chicago Bears (1961), Minnesota Vikings (1962-74... Ranks 2nd in Vikings history in rushing attempts with 1,627...Tied with Chuck Foreman for 2nd in team history with 5.75 career urshing TDs...Ranks 4th in team history for career combined net yards with 9,237...Selected to 4 Pro Bowls, 1964, '65, '67, '68... Played in Super Bowl IV, VIII and IX...Final game of career was Super Bowl IX vs. Pittsburgh...Led Vikings in rushing 4 times, 1964-66, '68...Led team in receiving in 1964...Played in 180 career games with 111 games started as a Viking, most by a RB in team history...Drafted in 2nd-round by Chicago in 1961...Obtained by Vikings via trade in 1962...Son-in-law is former NFL MVP Rich Gannon...During playing career, spent a 6-week tour visiting troops in Vietnam...Member of 50 Greatest Vikings team named in 2010...Born June 29, 1938 in Mendota, IL... Died November 4, 2018...Inducted into the Vikings Ring of Honor September 26, 2004.



# **JERRY BURNS**

Head Coach/Offensive Coordinator...Michigan...24 seasons: Minnesota Vikings (1968-85 Offensive Coordinator, 1986-91 Head Coach)...NFL regular season coaching record 52-43...Had 3-3 mark in postseason play... Served as Vikings' Offensive Coordinator for 18 seasons (1968-85)...Led Vikings to NFC Championship in 1987, earning upset wins over New Orleans and San Francisco along the way...First coach in Vikings history to have a winning record in his 1st season (9-7 in '86)...As offensive coordinator, helped Vikings to 4 Super Bowl appearances and 11 Central Division titles...Was part of 15 playoff teams during his 24 seasons with Minnesota...Coached in Super Bowl I and II with Creen Bay as their defensive backs coach (1966-67)...Head coach at University of Iowa from 1961-65...Played QB for Michigan on 1950 Rose Bowl team...Born January 27, 1927, in Detroit, MI...Died May 12, 2021...Inducted into the Vikings Ring of Honor on November 6, 2005.



# RANDALL MCDANIEL

Guard...6' 3" 287 lbs...Arizona State...14 seasons: Minnesota Vikings (1988-99), Tampa Bay Buccaneers (2000-01)...Started 12 consecutive Pro Bowls (1989-2000), setting an NFL record...Started 202 consecutive games in his career...Blocked for five 1,000-yard rushers in his career and four 3,000-yard passers... Earned spot on Pro Football Hall of Fame's Team of the Decade for the 1990s...His 190 games played as a Viking is tied for 7th in team history with offensive tackle Grady Alderman...Inducted to Pro Football Hall of Fame in 2009...Selected with the 19th overall pick in the 1988 NFL Draft Member of 50 Greatest Vikings team named in 2010...Born December 19, 1964, in Phoenix, AZ...Inducted into the Vikings Ring of Honor on December 17, 2006.



# **CHUCK FOREMAN**

Running Back...6' 2" 210 lbs...Miami (Fla.)...8 seasons: Minnesota Vikings (1973-79), New England Patriots (1980)...Named to 5 straight Pro Bowls (1973-77)...Team's 3rd-leading all-time rusher with 5,879 yards and tied for 2nd in team history with 52 rushing TDs...Named NFC Rookie of the Year in 1973...Integral part in the Vikings' appearance in 3 Super Bowls...Posted 17 career 100-yard games...Selected with the 12th overall pick in the 1973 NFL Draft... Member of 50 Greatest Vikings team named in 2010...Born October 26, 1950, in Frederick, MD...Inducted into the Vikings Ring of Honor on September 30, 2007.



# **IOHN RANDLE**

Defensive Tackle...6' 1" 283 lbs...Texas AGI...14 seasons: Minnesota Vikings (1990-2000), Seattle Seahawks (2001-03)...Inducted into the Pro Football Hall of Fame on August 7, 2010...Started 6-straight Pro Bowls for the NFC (1993-98) and went to the Pro Bowl with the Seahawks in 2001...Named to NFL Team of the Decade for the 1990s...Led or tied for the team lead 9 times in his 11 Vikings seasons and had 10+ sacks in 8 straight seasons from 1993-2000...Started 150 of the 176 games he played for the Vikings...His 114.0 sacks ranks 3rd in Vikings history and most by DT...Signed as an undrafted free agent in 1990...Inducted into College Football Hall of Fame for his Texas AGI career... Member of 50 Greatest Vikings team named in 2010...Born December 12, 1967, in Hearne, TX...Inducted into the Vikings Ring of Honor on November 30, 2008.



# SCOTT STUDWELL

Linebacker...6' 2" 230 lbs...Illinois...40 seasons: Minnesota Vikings player (1977-1990), staff/personnel (1991-2016)...Spent the last 20+ seasons as a member of the Vikings scouting department, serving as the Director of College Scouting since 2002...Member of the Vikings' 25th and 40th Anniversary All-Time Teams and 50 Greatest Vikings team named in 2010...Holds team records for career tackles (1,981), season tackles (230 in 1981) and tackles in a game (24 vs. Detroit in 1985)...Has 2nd-most tackles with one organization in NFL history (Ray Lewis)...Participated in 202 games and 12 playoff games...Pro Bowler in 1987 and '88... Ed Block Courage Award winner in 1987...Drafted in the 9th round from Illinois in 1977...Named to Illinois' All-Century Team in 1990...Born August 27, 1954, in Evansville, IN...Inducted into the Vikings Ring of Honor on November 29, 2009.



# **CHRIS DOLEMAN**

Defensive End....6' 5" 262 lbs...Illinois...15 seasons: Minnesota Vikings (1985-93, '99), Atlanta Falcons (1994-95), San Francisco 49ers (1996-98)...Ranks 4th in NFL history with 150.5 career sacks...Selected to 8 Pro Bowls, 6 with the Vikings (1987-90, '92-93) and 1 each with Atlanta and San Francisco...Named to NFL's Team of the Decade for 1990s...Led NFL with 21.0 sacks in 1989, tied for the 4th-most in NFL history in a single season and 2nd in Vikings history...Originally selected with #4 overall pick in 1985 Draft by Vikings. Played and started 17 career playoff games...Member of 50 Greatest Vikings team named in 2010...Born October 16, 1961, in Indianapolis, IN...Died January 28, 2020...Inducted into the Vikings Ring of Honor on November 14, 2011.



# MATT BLAIR

Linebacker...6' 5" 232 lbs...lowa State...12 seasons: Minnesota Vikings (1974-85)...Played in 160 career games (130 starts) for the Vikings and still ranks 2nd in team history with 1,452 career tackles... Was a part of Vikings playoff teams in six of his opening seven seasons with the team and played on the Vikings Super Bowl IX and XI teams...Named to 6 straight Pro Bowls from 1977-82 and was selected All-Pro in 1982...Holds the Vikings record with 20 blocked kicks, notching 2 blocks in a single game 3 times...His 23.0 sacks and 16 INTs also rank as the most by a Vikings LB...Only Scott Studwell and Roy Winston played more games as at LB...Originally a 2nd round draft pick (#51) in 1974...Member of 50 Greatest Vikings team...Born September 20, 1950 in Hilo, Hawaii...Died October 22, 2020...Inducted into Vikings Ring of Honor on October 25, 2012.



# **JOEY BROWNER**

Safety...6' 2" 221 lbs...Southern California...10 seasons: Minnesota Vikings (1983-91), Tampa Bay Buccaneers (1992)...Played in 138 games as a Viking, the 2nd-most by a DB...His 37 career INTs are 4th in team history...Posted 1,098 career combined defensive and special teams stops (987 defensive, 111 special teams)... His 9.5 career sacks are the most by a Vikings DB, his 18 career forced fumbles leads all Vikings DBs, his total tackles are 5th by a Viking and #1 by a Vikings DB...Went to 6 straight Pro Bowls from 1985-90...3-time AP All-Pro honoree...Named to the NFL's Team of the Decade for the 1980s...Member of the 50 Greatest Vikings team...Named to All-Metrodome Team in 2013...Led the team in tackles in 1986 and '87 and was a key element to the Vikings ranking #1 in NFL total defense in 1988 and '89...Drafted in 1983, the 1st Vikings DB to be drafted in the 1st round...Inducted in the Vikings Ring of Honor on October 27, 2013.



# RANDY MOSS

Wide Receiver...6' 4" 198 lbs...Marshall...14 seasons: Minnesota Vikings (1998-04, '10), Oakland Raiders (2005-06), New England Patriots (2007-10), Tennessee Titans (2010), San Francisco 49ers (2012)...Played in 213 career games with 193 starts, 113 and 108 of those with the Vikings...Ranks 2nd in NFL history with 156 TD catches and 3rd with 15,292 yards receiving and ranks 2nd in Vikings history for receptions (587), yards (9,316) and receiving TDs with 92...Holds NFL record with 23 TD catches in 2007...Went to 6 Pro Bowls, including 5 with the Vikings (1998, '99, '00, '02, '03) and earned 3 of his 4 career All-Pro honors as a Viking (1998, '00, '03)...Named to the NFL's Team of the Decade for the 2000s...Member of the 50 Greatest Vikings team...Named NFL Rookie of the Year in 1998 and set NFL record for TD catches by a rookie with 17...Tied Vikings season record with 17 TDs twice...Holds Vikings record with 41 career 100-yard seasons and ranks 2nd in NFL history with 64...Ranks 2nd in NFL history with 10 career 1,000-yard seasons and ranks 2nd in Vikings history with 6...Drafted in 1998, was the 21st selection of the 1st round...Born February 13, 1977...Inducted in the Ring of Honor on September 11, 2017...Inducted to Pro Forbstall Hall of Fame in 2018.



# AHMAD RASHAD

Wide Receiver...6' 2" 200 lbs...Oregon...10 seasons: St. Louis Cardinals (1972-73), Buffalo Bills (1974-75) Minnesota Vikings (1976-82)...Played in 98 games with 95 starts as a Viking...The 1st Vikings WR to notch back-to-back 1,000-yard seasons in 1979-80...Went to 4 straight Pro Bowls as a Viking from 1978-81 and was Pro Bowl MVP in 1978...Holds Vikings record with 4 receiving TDs in a game, set vs. San Francisco (9/2/79)... Led Vikings in receiving in 1977, '79 and '80, leading the NFC in 1977 and '79...Tied with Randy Moss for 2nd in Vikings history with 6 seasons of 50+ receptions, trailing only Cris Carter's 11...As a Viking, caught 400 passes for 5,489 yards and 34 TDs...Hauled in 46-yard Hail Mary pass from Tommy Kramer to beat the Cleveland Browns as time expired at Met Stadium (12/14/80) and secure a Vikings playoff berth...Member of the 50 Greatest Vikings team...Drafted in 1972, was the 4th selection of the 1st round...Born November 19, 1949...Inducted in the Vikings Ring of Honor on October 1, 2017.



# **DENNIS GREEN**

Head Coach...lowa...13 seasons: Minnesota Vikings (1992-2001), Arizona Cardinals (2004-06)...Coached 171 regular season and playoff games with the Vikings, going 101-70, including 97-62 mark in regular season play, the 2nd-most wins in franchise history behind Bud Grant...Earned 8 playoff berths in 10 seasons and suffered 1 losing season...Won the NFC Central title 4 times-1992, '94, '98 and '00...Advanced to NFC Championship Game in 1998 and 2000...Named Coach of the Year in 1998 by Sports Illustrated and Maxwell Club and in 1992 by Washington Touchdown Club...Pioneered the "Community Tuesday" concept to get players involved in charitable endeavors on their day off during the season, a concept that spread across the NFL and has been adopted league-wide...Served as head coach at Northwestsern (1981-85) and Stanford (1989-91)...Native of Harrisburg, PA...Born February 17, 1949...Died July 21, 2016...Inducted into Vikings Ring of Honor September 23, 2018.



# STEVE IORDAN

Tight End...Brown...13 seasons: Minnesota Vikings (1982-94)...Played in 176 games for the Vikings with 149 starts...Originally selected in the 7th round (#179 overall) of the 1982 Draft out of Ivy League school Brown... Ranks 3rd in Vikings history with 498 catches, trailing only Hall of Famers Cris Carter and Randy Moss.... Holds Vikings records for TEs in catches (498) and receiving yards (6,307)...Caught 28 TD passes...Was selected to 6 consecutive Pro Bowls (1986-91), the only offensive players in team history with more Pro Bowls are Randall McDaniel (11), Cris Carter (8), Ron Yary (7) and Adrian Peterson (7)...In his final 9 seasons, Jordan went to 6 Pro Bowls, made 6 playoff appearances, won 3 NFC Central titles, went to the 1987 NFC Championship game and suffered 1 losing season...At the time of his retirement, only Ozzie Newsome and Kellen Winslow had caught more passes as an NFL TE than Jordan's 498...Native of Phoenix, AZ...Born January 10, 1961...Inducted into Vikings Ring of Honor October 24, 2019.



# KEVIN WILLIAMS

Defensive Tackle.\_Oklahoma State...13 seasons: Minnesota Vikings (2003-13), Seattle Seahawks (2014), New Orleans Saints (2015)...Played in and started 171 regular season games for the Vikings, the 3rd-most starts by a Vikings defensive lineman behind Jim Marshall (270) and Carl Eller (201)...Originally selected in the #9 overall in the 2003 Draft...Named to All-Rookie team...Associated Press 1st-Team All-Pro 5 times (2004, '06, '07, '08, '09)...Named to NFL's Team of the Decade for 2000s...Was selected to 6 Pro Bowls (2004, '06, '07, '08, '09, '10), tied for the 2nd-most Pro Bowls by a Vikings DT with John Randle, both trailing only Alan Page's 9...Has 60.0 career sacks with the Vikings, the 3rd-most by a Vikings DT and tied for 9th overall in team history...Tied for Vikings record with 4 defensive TDs and the most by a lineman (2 INT, 2 FR)...Key part of Vikings ranking #1 in the NFL in rushing defense in 3 straight seasons (2006-08)...Native of Fordyce, AR...Born August 16, 1980...Inducted into Vikings Ring of Honor October 3, 2021.

# **VIKINGS ALL-TIME NFC PLAYERS OF THE WEEK**

VEAD	INUS ALL-IIM	LINE	C PLATERS U	PEDEODMANCE
199/	PLAYER Jan Stenerud, K	Off	OPPONENT  @ Detroit 9/23	PERFORMANCE 5/5 F.C. c. 2/2 DAT 17 pts
1985	Rufus Bess, CB	Def	vs. San Francisco, 9/8	10 tackles 3 FF FR INT
1986	Tommy Kramer, QB	Off	vs. Green Bay, 9/28	16-of-25, 241 yds, 6 TD
1986	Gerald Robinson, DE	Def	vs. Chicago, 10/19	6 tackles, 2.5 sacks
1986	Wade Wilson, QB	Off	vs. New Orleans, 10/20	24-of-39, 361 yds, 3 TD
1987	Wade Wilson, QB	Ott	@ LA Rams. 9/20	17-of-38, 285 yds, 3 TD
1987	Chris Doleman, DE Wade Wilson, QB	Det	VS. LA Raiders, 11/8	3 tackies, 2 sacks, 2 FF, PD
1988	Carl Lee, CB/	Def	vs. New Orleans, 12/4	3 tackles, INT (TD), 5 PD
	Jesse Solomon, LB	Def	vs. New Orleans, 12/4	5 tackles, sack, INT (TD), PD
1989	Keith Millard, DT	Def	vs. Detroit, 10/8	7 tackles, 3 sacks, INT, PD
1989	Mike Merriweather, LB	Def	@ Detroit, 10/22	6 tackles, 2 sacks, INT, FF, FR
	Rich Karlis, K			
	Chris Doleman, DE Chris Doleman, DE			
1990	Al Noga, DE	Der	vs Green Bay 12/23	3 tackles, 3.3 sacks, FR 3 tackles, sack FF FR (TN)
	Anthony Carter, WR			
1991	Chris Doleman, DE	Def	vs. Phoenix, 10/13	8 tackles, 2 sacks, 2 FF, FR
1991	Terry Allen, RB	Off	vs. Tampa Bay, 11/3	14 att, 127 yds, 2 TD, 55t lg
1992	Chris Doleman, DE	Det	@ Green Bay, 9/6	7 tackles, 2 sacks, 3 FF, FR
1992	Rich Gannon, QB	UTT	@ Lincinnati, 9/2/	25-01-32, 318 yas, 4 10 7 tackles, 2 INT (83t), 2 PD, FF
	Mike Merriweather, LB			
1992	Audray McMillian, CB	Def	vs. Cleveland. 11/22	5 tackles, 3 INT (25t), 3 PD
1992	Vencie Glenn, S	Def	vs. Green Bay, 12/27	2 tackles, 3 INT, 3 PD
1993	Iohn Randle. DT	Def	@ Chicago. 10/25	7 tackles. 3.5 sacks
1994	Warren Moon, QB	Off	vs. Miami, 9/25	26-of-37, 326 yds, 3 TD, 44 lg
1994	Fuad Reveiz, K	5.1	@ Tampa Bay, TU/3U	5/5 FG, 3/3 PAT, 48 lg, 18 pts
1994	Warren Moon, QB	OII	vs. Chicago 12/1	9 rec, 124 yds, 2TD (65t in OT)
1994	Jack Del Rio, LB	Def	@ Buffalo. 12/10	5 tackles, sack, INT
1994	Iohn Randle. DT	Def	vs. San Francisco. 12/26	2 tackles, 2 sacks, FF, FR
1995	Fuad Reveiz, K	S.T	vs. Detroit, 9/10	2/2 FG, 2/2 PAT, 8 pts
	Orlando Thomas, S			
1995	Jeff Brady, LB	Det	vs. Green Bay, 11/5	6 tackles, sack, INT, 2 PD
1996	Jeff Brady, LB Brad Johnson, QB	Off	@ Atlanta 9/8	4 tackies, 2 in 1, 3 PD 15-of-26 275 vds 2 TD 71 lg
1996	John Randle, DT	Def	vs. Green Bay. 9/22	3 tackles, 2 sacks, 2 FF
1996	Brad Johnson, QB	Off	vs. Arizona, 12/1	19-of-26, 238 yds, 4 TD
1996	Fernando Smith, DE	Def	@ Detroit, 12/8	3 tackles, 2 sacks
1997	Eddie Murray, K	S.T	@ Arizona, 10/5	2/2 FG, 2/2 PAT, 49 lg, 10 pts
1998	Gary Anderson, K	5.1	vs. Detroit, 9/20	5/5 Fb, 2/2 PAT, 42 Ig, 1/ pts
1998	Ranuan Cunningham, QB Pandall Cunningham, QB	OII	@ Green Ray 10/5	16-of-25, 275 yds, 4 TD, 67t lg 20-of-32, 442 yds, 4 TD, 56t lg
1998	Robert Smith, RB	Off	@ Detroit. 10/25	19 att. 134 vds. TD. 57t lg
1998	Mitch Berger, P	S.T	vs. Cincinnati, 11/15	4 punts, 55.8 avg, 2 in20, 66 lg, 4 KO TB
1998	Mitch Berger, P	S.T	vs. Green Bay, 11/22	3 punts, 54.3 avg, 1 in20, 56 lg, 5 KO TB 8 rec, 153 yds, TD, 49t lg
1998	Randy Moss, WR	Off	vs. Green Bay, 11/22	8 rec, 153 yds, TD, 49t lg
1998	Randy Moss, WR	Uff	@ Dallas, 11/26	3 rec, 163 yds, 3 TD, 56t Ig
1998	Randall Cunningham, QB	S T	@ Raltimore 12/13	6/6 FG, 2/2 PAT, 46 lg, 20 pts
1999	John Randle, DT	Def	vs. Tampa Bay, 10/3	4 tackles, 2 sacks, FF, FR, PD
1999	Jeff George, QB	Off	vs. San Fran., 10/24	15-of-28, 250 yds, 3 TD, 80t lg
1999	Cris Carter, WR	Off	@ Denver, 10/31	8 rec, 144 yds, 2 TD, 37t lg
1999	Randy Moss, WR	Off	@ Chicago, 11/14	12 rec, 204 yds, 44lg
	Cris Carter, WR			6 punts, 46.8 avg, 2 in20, 57 lg, 2 TB
1999	Moe Williams, RB	S.T		6 punts, 46.6 avg, 2 m20, 37 ig, 2 i b 1 KR. 85 vds. 85t lg
1999	John Randle, DT	Def	vs. Detroit, 1/2/00	3 tackles, 2 sacks, FF
2000	Daunte Culpepper, QB	Off	vs. Tampa Bay, 10/9	15-of-19, 231 yds, 2TD, 7 att, 35 yds, TD
2000	Gary Anderson, K	S.T	vs. Buffalo, 10/22	3/3 FG, 2/2 PAT, 38 lg, 11 pts
2000	Daunte Culpepper, QB	Off	vs. Carolina, 11/19	22-of-29, 357 yds, 3TD, 53t lg
2000	Mittin Berger, P Randy Moss, WR	5. I	ve NV Ciante 11/19	5 punts, 49.2 avg, 60 lg, 1 in20, 1 KO TB
2001	Todd Bouman. OB	Off	. vs. Tennessee. 12/9	21-of-31, 348 yds, 4 TD, 73t lg, 131.5 PR
2002	Michael Bennett, RB	Off	vs. Green Bay, 11/17	20 att, 130 yds, 62 lg,
2002	Daunte Culpepper, QB	Off	@ New Orleans, 12/15	26-of-36, 312 yds, 2 TD, 7att, 73 yds, 2 TD, 2pt. run
2002	Gary Anderson, K	S.T	vs. Miami, 12/21	2/2 FG, 2/2 PAT, 53 lg, 8 pts
2003	Corey Chavous, S	Det	@ Green Bay, 9/7	7 tackles, 2 INT, 2 PD 3 tackles, 1.5 sacks, INT (TD), 2 PD
	Lance Jonnstone, DE Brian Williams, CB			
				17-of-23, 242 yds, 5 TD, 63t lg, 147.1 PR
				19-of-30, 360 yds, 2 TD, 63 lg, 127.1 PR; 5 att, 13 yds, 1 TD
				26-of-37, 425 yds, 5 TD, 46 lg, 125.6 PR
	Kevin Williams, DT			
				25-of-35, 404 yds, 3 TD, 82t lg, 126.4 PR
2005 2005	Daunte Culpepper, QB Darren Sharper, S	UĭT Def	vs. ureen Bay, 10/23 @ N V Giants 11/12	23-of-31, 280 yds, 2 TD, 29 lg, 123.1 PR 4 tackles, 3 INT, 5 PD, 1 TD
2006	Rvan Longwell. K	S.T	vs. Carolina. 9/17	16-vard TD pass, 3/4 FG, 10 pts
2006	Cedric Griffin, CB	Def	@ Detroit, 12/10	3 tackles, FF, FR, INT, PD
2007	Adrian Peterson, RB	Off	@ Chicago, 10/14	20 att., 224 yds, 3 TD, 73t long
2007	Adrian Peterson, RB	Off	vs. San Diego, 11/4	30 att., 296 yds, 3 TD, 64t long
2007	Dwight Smith, S Aundrae Allison, WR	Det	@ N.Y. Liants, 11/25	b tackies, 2 in 1 (1 I I), 2 PU 3 KD 144 yds 104t long 1 TD
2007	Antoine Winfield CR	J. I	at New Orleans 10/6	8 tackles, 4 TFL, 1 sack, 1FF, 1 FR, returned blocked FG for TD
2008	Adrian Peterson, RB	Off	vs. Green Bay, 11/9	30 att., 192 yds, 1 TD, 29t long
			** *	

2008. Taravis Jackson, QB. Off. at Arizona, 12/14. 11-of-17, 163 yds, 4 TD, 0 INT, 135.5 rating 2008. Taravis Jackson, QB. Off. at Arizona, 12/14. 11-of-17, 163 yds, 4 TD, 0 INT, 135.5 rating 2009. Chad Greenway, LB. Def. at Detroit, 9/20. 4 tackles, 2 INT, 1 FR. PR. 2009. Percy Harvin, WR/KR. S.T. vs. SAn Francisco, 9/27. 4 KOR, 180 yards, 101-yard TD 2009. Brett Favre, QB. Off. vs. Green Bay, 11/1. 7-of-28, 244 yards, 3 TD, 0 INT, 135.3 rating 2009. Brett Favre, QB. Off. vs. Green Bay, 11/1. 7-of-28, 244 yards, 4 TD, 0 INT, 128.6 rating 2009. Brett Favre, QB. Off. vs. NY. Giants, 13/10. 25-of-31, 316 yards, 4 TD, 0 INT, 148.7 rating 2009. Brett Favre, QB. Off. vs. NY. Giants, 13/3/10. 25-of-31, 316 yards, 4 TD, 0 INT, 148.7 rating 2010. Brett Favre, QB. Off. vs. NY. Giants, 13/3/10. 25-of-31, 316 yards, 4 TD, 0 INT, 148.7 rating 2010. Percy Harvin, WR/KR. S.T. vs. Dallas, 10/17. 3 ret., 134 yards, 1 TD, 44.7 avg., 95t Ing 2010. Percy Harvin, WR/KR. S.T. vs. Dallas, 10/17. 3 ret., 134 yards, 1 TD, 44.7 avg., 95t Ing 2010. Percy Harvin, WR/KR. S.T. vs. Salas, 10/17. 4 punts, 191 yards, 47.8 avg., 56 Ing, 4 Inside 20 et at Philadelphia, 12/28. 9 tkls, 2 sacks, 1 TEL, 1 FF, 1 FR, returned FF/FR for TD 2011. Adrian Peterson, RB. Off. vs. Arizona, 10/9/11. 29 att, 122 yards, 3 TD, 24t Ing 2012. Blair Walsh, K. S.T. vs. Sakosnoville, 9/9. 4-of-4 FG, GT Ordroit, 3 TD, 24t Ing 2012. Blair Walsh, K. S.T. vs. Sakosnoville, 9/9. 4-of-6 4 FG, GT Ordroit, 3 TD, 24t Ing 2012. Blair Walsh, K. S.T. vs. Green Bay, 10/27. NFI record with 3 50 + yard FG is 0.7 10/2012. Blair Walsh, K. S.T. vs. Green Bay, 11/27. NFI record with 3 50 + yard FG is 0.7 10/2013. Cordraelle Patterson, WR/KR S.T. vs. Green Bay, 11/29. 3 13-tt, 154 yards, 2 TD, 5 ING 2 yards, 1 TD 2013. Gradraelle Patterson, WR/KR S.T. vs. Green Bay, 11/29. NFI record with 3 50 + yard FG is 0.7 10/2013. Cordraelle Patterson, WR/KR S.T. vs. Green Bay, 11/29. NFI record of 109-yard KG of 100 TD, 5 KGR, 25 yards, 1 TD 2015. Linval Joseph, DT. Def. vs. St. Louis, 11/6. 9 t				
2008         Ryan Longwell, K         S.T.         vs. NY Giants, 12/28         2-for-2 FG, 50-yd game-winner, 2-2 PAT           2009         Chad Greenway, LB         Def         at Dackles, 2 INT, 1 FR           2009         Percy Harvin, WR/KR         S.T.         vs. San Francisco, 9/27         4 KOR, 180 yards, 101-yard TD           2009         Brett Favre, QB         Off         vs. Green Bay, 1/1         17-of-28, 244 yards, 3 TD, 0 INT, 1425.6 rating           2009         Brett Favre, QB         Off         vs. Detroit, 11/15         7 rec., 201 yards, 28.7 avg., 56 lng           2009         Brett Favre, QB         Off         vs. Detroit, 11/15         7 rec., 201 yards, 28.7 avg., 56 lng           2010         Bret Favre, QB         Off         vs. Detroit, 9/26         .23 att., 160 yards, 2 TD, 80t lng           2010         Adrian Peterson, RB         Off         vs. Dallas, 10/17         .3 ret., 134 yards, 1 TD, 44.7 avg., 95t lng           2010         Chris Kluwe, P.         S.T.         vs. Dallas, 10/17         .3 ret., 134 yards, 1 TD, 44.7 avg., 95t lng           2011         Adrian Peterson, RB         Off         vs. Arizona, 10/21         .29 att., 122 yards, 3 TD, 24t lng           2012         Adrian Peterson, RB         Off         vs. Jacksonville, 9/9         .4 -of-4 Fcs, OT broing 55-yard Fc in OT <tr< td=""><td></td><td></td><td></td><td></td></tr<>				
2009         Chiad Greenway, LB         Def.         at Detroit, 9/20         4 tackles, 2 INT, 1 FR           2009         Perty Harvin, WR/KR         S.T.         v.v. San Francisco, 9/27         4 KOR, 180 yards, 101-yard TD           2009         Brett Favre, QB         Off.         v.v. Green Bay, 10/5         24-of-31, 271 yards, 3 TD, 0 INT, 128.6 rating           2009         Sidney Rice, WR         Off.         v.v. Detroit, 11/15         7 rec., 201 yards, 28.7 avg., 56 lng           2009         Brett Favre, QB         Off.         v.v. Detroit, 11/15         7 rec., 201 yards, 28.7 avg., 56 lng           2010         Adrian Peterson, RB         Off.         v.v. Detroit, 9/26         23 att., 160 yards, 4 TD, 0 INT, 148.7 rating           2010         Adrian Peterson, RB         Off.         v.v. Detroit, 9/26         23 att., 160 yards, 2 TD, 80t lng           2010         Chris Kluwe, P.         S.T.         v.v. Dallas, 10/17         3 ret., 134 yards, 1 TD, 44.7 avg., 95t lng           2010         Chris Kluwe, P.         S.T.         v.v. Dallas, 10/17         4 punts, 511 yards, 47.8 avg., 56 lng, 4 lnside 20           2010         Antoine Winfield, DB         Def.         at Philadelphia, 12/28         9 tkls., 2 yards, 1 TL, 1FF, 1FR, returned FF/FR for TD           2011         Adrian Peterson, RB.         Off.         v.s. Arizona,				
2009         Percy Harvin, WR/KR         5.Tvs. San Francisco, 9/27.         4 KOR, 180 yards, 101-yard TD           2009         Brett Favre, QB.         Offvs. Green Bay, 11/1.        7-6-13, 271 yards, 3 TD, Q INT, 135.3 rating           2009         Brett Favre, QB.         Offvs. Detroit, 11/15.        7-6-28, 244 yards, 4 TD, Q INT, 128.6 rating           2009         Brett Favre, QB.         Offvs. Detroit, 17/15.        7-6-28, 244 yards, 4 TD, Q INT, 188.7 rating           2010         Brett Favre, QB.         Offvs. Detroit, 9/26.         23 att., 160 yards, 2 TD, 801 lng           2010         Percy Harvin, WR/KR.         5.Tvs. Dallas, 10/17.         3 ret., 134 yards, 174.4 rays, 95t lng           2010         Percy Harvin, WR/KR.         5.Tvs. Arizona, 11/7.         4 punts, 191 yards, 47.8 avg, 56 lng, 4 Inside 20           2010         Artoine Winfield, DB.         Def at Philadelphia, 12/28.         9 tlks, 2 sacks, 1 TFL, 1 FF., 1 FR. returned FF/FR for TD           2011         Adrian Peterson, RB.         Off vs. Arizona, 10/21.         29 att., 122 yards, 3 TD, 24t lng           2012         Adrian Peterson, RB.         Off vs. Chicago, 12/9.         31 att., 154 yards, 1 TD, 27 lng           2012         Adrian Peterson, RB.         Off vs. Chicago, 12/1.         23 att., 154 yards, 170, 27 sard FG, 6W 29-yard FG to clinich a playoff berth <td></td> <td></td> <td></td> <td></td>				
2009         Brett Favre, QB.         Off         vs. Green Bay, 11/1s.         224-of-31, 27i yards, 3 TD, 0 INT, 138.6 rating           2009         Sidney Rice, WR.         Off         at Green Bay, 11/1s.         17-of-28, 244 yards, 4 TD, 0 INT, 138.6 rating           2009         Sidney Rice, WR.         Off         vs. N.Y. Giants, 1/3/10.         25-of-31, 316 yards, 4 TD, 0 INT, 148.7 rating           2010         Adrian Peterson, RB.         Off         vs. Detroit, 9/26.         23 att., 160 yards, 2 TD, 80t Ing           2010         Chris Kluwe, P.         S.T.         vs. Dallas, 10/17.         3 ret., 134 yards, 1 TD, 447 avg., 95t Ing           2010         Chris Kluwe, P.         S.T.         vs. Arizona, 11/7.         4 punts, 191 yards, 47.4 avg., 95t Ing           2010         Antoine Winfield, DB.         Def.         at Philadelphia, 12/28.         91 kls., 2 sacks, 1TFL, 1FF, 1FR, returned FF/FR for TD           2011         Adrian Peterson, RB.         Off.         vs. Arizona, 10/9/11.         29 att., 122 yards, 3 TD, 24t Ing           2012         Blair Walsh, K.         S.T.         vs. Arizona, 10/21.         23 att., 153 yards, 1TD, 27 Ing           2012         Blair Walsh, K.         S.T.         at 5t. Louis, 12/16.         5-of-5 FtG, Tied NFL record with 3 50+ yard FtG (50,53,51)           2012         Blair Walsh, K.         S				
2009         Brett Favre, ÖB.         Off         at Green Bay, 11/1.         17-6-728, 244 yards, 4 TD, 0 INT, 128.6 rating           2009         Sidney Rice, WR.         Off         vs. Detroit, 11/15.         7 rec., 201 yards, 28.7 ays., 56 lng           2009         Brett Favre, QB.         Off         vs. N.Y. Glants, 1/3/10.         25-6f-31, 316 yards, 4 TD, 0 INT, 148.7 rating           2010         Percy Harvin, WR/KR.         S.T.         vs. Dallas, 10/17.         3 ret, 134 yards, 1 TD, 44.7 avg., 95t lng           2010         Antone Winfield, DB.         Def.         at Philadelphia, 12/28.         9 tkls, 2 sacks, 31. TD, 44.7 avg., 95t lng           2010         Antoine Winfield, DB.         Def.         at Philadelphia, 12/28.         9 tkls, 2 sacks, 37. TD, 24t lng           2012         Adrian Peterson, RB.         Off         vs. Arizona, 10/9/11.         29 att., 122 yards, 3 TD, 24t lng           2012         Balar Walsh, K.         S.T.         vs. Dalar, 10/21.         23 att., 153 yards, 1TD, 27 lng           2012         Balar Walsh, K.         S.T.         vs. Chicago, 12/9.         31 att., 154 yards, 2 TD, 51 lng           2012         Blair Walsh, K.         S.T.         vs. Creen Bay, 12/30.         3-of-3 FGs, CW 29-yard FG to clinch a playoff berth           2013         Blair Walsh, K.         S.T.         vs. Creen	2009 Percy Harvin, WR/KR	S.T	vs. San Francisco, 9/27	4 KOR, 180 yards, 101-yard TD
Sidney Rice, WR.   Off.   vs. Detroit, 11/15   7rec., 201 yards, 28.7 avg., 56 lng	2009 Brett Favre, QB	Off	vs. Green Bay, 10/5	24-of-31, 271 yards, 3 TD, 0 INT, 135.3 rating
2009         Brett Favre, QB.         Off         vs. N.Y. Giants, 1/3/10.         25-67-31, 316 yards, 4 TD, 0 INT, 148.7 rating           2010         Adrian Peterson, RB.         Off         vs. Debroit, 9/26.         23 att., 160 yards, 2 TD, 80 ting           2010         Percy Harvin, WR/KR.         S.T.         vs. Dallas, 10/17.         3 ret., 134 yards, 1 TD, 44.7 avg., 95t Ing           2010         Antoine Winfield, DB.         Def         at Philadelphia, 12/28.         9 tkls, 2 sacks, 1 TEL, 1 FF, 1 FR, returned FF/FR for TD           2011         Adrian Peterson, RB.         Off         vs. Arizona, 10/9/11.         29 att., 122 yards, 3 TD, 24t Ing           2012         Blair Walsh, K.         S. S.T.         vs. Jacksonville, 9/9.         -4-64 FGs, OT forcing 55-yard FG, GW 38-yard FG in OT           2012         Adrian Peterson, RB.         Off         vs. Arizona, 10/21.         23 att., 153 yards, 1 TD, 27 Ing           2012         Adrian Peterson, RB.         Off         vs. Arizona, 10/21.         23 att., 150 yards, 2 TD, 51 Ing           2012         Blair Walsh, K.         S. T.         ats. Louis, 12/16.         5-67-5 FGS, 16d NFL record with 3 50+ yard FG is 05,53,51)           2012         Blair Walsh, K.         S. T.         vs. Green Bay, 10/23.         3-67-3 FGs, GW 29-yard FG to clinch a playoff berth           2013         Cordarre	2009 Brett Favre, QB	Off	at Green Bay, 11/1	17-of-28, 244 yards, 4 TD, 0 INT, 128.6 rating
2009         Brett Favre, QB.         Off         vs. N.Y. Giants, 1/3/10.         25-67-31, 316 yards, 4 TD, 0 INT, 148.7 rating           2010         Adrian Peterson, RB.         Off         vs. Debroit, 9/26.         23 att., 160 yards, 2 TD, 80 ting           2010         Percy Harvin, WR/KR.         S.T.         vs. Dallas, 10/17.         3 ret., 134 yards, 1 TD, 44.7 avg., 95t Ing           2010         Antoine Winfield, DB.         Def         at Philadelphia, 12/28.         9 tkls, 2 sacks, 1 TEL, 1 FF, 1 FR, returned FF/FR for TD           2011         Adrian Peterson, RB.         Off         vs. Arizona, 10/9/11.         29 att., 122 yards, 3 TD, 24t Ing           2012         Blair Walsh, K.         S. S.T.         vs. Jacksonville, 9/9.         -4-64 FGs, OT forcing 55-yard FG, GW 38-yard FG in OT           2012         Adrian Peterson, RB.         Off         vs. Arizona, 10/21.         23 att., 153 yards, 1 TD, 27 Ing           2012         Adrian Peterson, RB.         Off         vs. Arizona, 10/21.         23 att., 150 yards, 2 TD, 51 Ing           2012         Blair Walsh, K.         S. T.         ats. Louis, 12/16.         5-67-5 FGS, 16d NFL record with 3 50+ yard FG is 05,53,51)           2012         Blair Walsh, K.         S. T.         vs. Green Bay, 10/23.         3-67-3 FGs, GW 29-yard FG to clinch a playoff berth           2013         Cordarre	2009 Sidney Rice, WR	Off	vs. Detroit, 11/15	7 rec., 201 yards, 28.7 avg., 56 lng
2010. Perry Harvin, WR/KR. S.T. vs. Dallas, 10/17. 3 ret., 134 yards, 1.TD, 44-7 avg., 95t lng 2010. Chris Kluwe, P. S.T. vs. Arizona, 11/7. 4 punts, 191 yards, 47.8 avg., 56 lng, 4 Inside 20 2010. Antoine Winfield, DB. Def. at Philadelphia, 12/28. 9 tkls., 2 sacks, 1TFL, 1FF, 1FR, returned FF/FR for TD 2011. Adrian Peterson, RB. Off. vs. Arizona, 10/9/11. 29 att., 122 yards, 3 TD, 24t lng 2012. Blair Walsh, K. S.T. vs. Jacksonville, 9/9. 4-of-4 FGs, 0T forcing 55-yard FG, CW 38-yard FG in OT 2012. Adrian Peterson, RB. Off. vs. Arizona, 10/21. 23 att., 153 yards, 1TD, 27 lng 2012. Adrian Peterson, RB. Off. vs. Arizona, 10/21. 23 att., 154 yards, 2 TD, 51 lng 2012. Blair Walsh, K. S.T. at 5t. Louis, 12/16. 5-of-5 FGs, Tied NFL record with 3 50+ yard FGs (50,53,51) 2012. Blair Walsh, K. S.T. vs. Green Bay, 12/30. 3-of-3 FGs, GW 29-yard FG to clinch a playoff berth 2013. Cordarelle Patterson, WR/KR. S. T. vs. Green Bay, 10/27. NFL record 109-yard KOR TD, 5 KOR, 228 yards, 1TD 2013. Blair Walsh, K. S.T. vs. Green Bay, 10/27. NFL record 109-yard KOR TD, 5 KOR, 228 yards, 1TD 2014. Anthony Barr, LB. Def. at Tampa Bay, 10/26. 9 tkls, 1sack, 1FF, returned from TD 2014. Adam Thielen, WR. S.T. vs. Green Bay, 11/24. 4-of-4 FGs, Game tying 35-yard FG in OT 2015. Lival Joseph, DT. Def. vs. St. Louis, 11/30. Blocked punt and returned 30 yards for TD, 2 STT 2015. Marcus Sherels, PR/CB. S.T. at Chicago, 11/1. 3 PR, 77 yards, 77-yard TD 2016. Lival Joseph, DT. Def. vs. St. Louis, 11/8. 10 tkls / 7 solo, 5 sacks, 3 TFLs and 2 QB hurries 2015. Eiron Lival Joseph, DT. Def. vs. St. Louis, 11/8. 10 tkls / 7 solo, 5 sacks, 3 TFLs and 2 QB hurries 2015. Everson Griffen, DE. Def. at Tennessee, 9/11. 7 tkls, 1TFL, 1PD, 11NT returned 77 yards for TD 2016. Evic Kendricks, LB. Def. at Tennessee, 9/11. 7 tkls, 1TFL, 1PD, 11NT returned 77 yards for TD 2016. Everson Griffen, DE. Def. at Carolina, 9/25. 3.0 sacks, 4 tkls, 3.0 TFL 2017. Sam Bradford, QB. Def. vs. Arizona, 11/20. 21NTs, returned 1 for 100yd TD, 3 tkls 2019. Dan Bradford, QB. Def	2009 Brett Favre, QB	Off	vs. N.Y. Giants, 1/3/10	25-of-31, 316 yards, 4 TD, 0 INT, 148.7 rating
2010. Perry Harvin, WR/KR. S.T. vs. Dallas, 10/17. 3 ret., 134 yards, 1.TD, 44-7 avg., 95t lng 2010. Chris Kluwe, P. S.T. vs. Arizona, 11/7. 4 punts, 191 yards, 47.8 avg., 56 lng, 4 Inside 20 2010. Antoine Winfield, DB. Def. at Philadelphia, 12/28. 9 tkls., 2 sacks, 1TFL, 1FF, 1FR, returned FF/FR for TD 2011. Adrian Peterson, RB. Off. vs. Arizona, 10/9/11. 29 att., 122 yards, 3 TD, 24t lng 2012. Blair Walsh, K. S.T. vs. Jacksonville, 9/9. 4-of-4 FGs, 0T forcing 55-yard FG, CW 38-yard FG in OT 2012. Adrian Peterson, RB. Off. vs. Arizona, 10/21. 23 att., 153 yards, 1TD, 27 lng 2012. Adrian Peterson, RB. Off. vs. Arizona, 10/21. 23 att., 154 yards, 2 TD, 51 lng 2012. Blair Walsh, K. S.T. at 5t. Louis, 12/16. 5-of-5 FGs, Tied NFL record with 3 50+ yard FGs (50,53,51) 2012. Blair Walsh, K. S.T. vs. Green Bay, 12/30. 3-of-3 FGs, GW 29-yard FG to clinch a playoff berth 2013. Cordarelle Patterson, WR/KR. S. T. vs. Green Bay, 10/27. NFL record 109-yard KOR TD, 5 KOR, 228 yards, 1TD 2013. Blair Walsh, K. S.T. vs. Green Bay, 10/27. NFL record 109-yard KOR TD, 5 KOR, 228 yards, 1TD 2014. Anthony Barr, LB. Def. at Tampa Bay, 10/26. 9 tkls, 1sack, 1FF, returned from TD 2014. Adam Thielen, WR. S.T. vs. Green Bay, 11/24. 4-of-4 FGs, Game tying 35-yard FG in OT 2015. Lival Joseph, DT. Def. vs. St. Louis, 11/30. Blocked punt and returned 30 yards for TD, 2 STT 2015. Marcus Sherels, PR/CB. S.T. at Chicago, 11/1. 3 PR, 77 yards, 77-yard TD 2016. Lival Joseph, DT. Def. vs. St. Louis, 11/8. 10 tkls / 7 solo, 5 sacks, 3 TFLs and 2 QB hurries 2015. Eiron Lival Joseph, DT. Def. vs. St. Louis, 11/8. 10 tkls / 7 solo, 5 sacks, 3 TFLs and 2 QB hurries 2015. Everson Griffen, DE. Def. at Tennessee, 9/11. 7 tkls, 1TFL, 1PD, 11NT returned 77 yards for TD 2016. Evic Kendricks, LB. Def. at Tennessee, 9/11. 7 tkls, 1TFL, 1PD, 11NT returned 77 yards for TD 2016. Everson Griffen, DE. Def. at Carolina, 9/25. 3.0 sacks, 4 tkls, 3.0 TFL 2017. Sam Bradford, QB. Def. vs. Arizona, 11/20. 21NTs, returned 1 for 100yd TD, 3 tkls 2019. Dan Bradford, QB. Def	2010 Adrian Peterson, RB	Off	vs. Detroit. 9/26	23 att., 160 yards, 2 TD, 80t Ing
2010. Chris Kluwe, P				
2010. Antoine Winfield, DB	2010 Chris Kluwe. P	S.T	vs. Arizona. 11/7	4 punts, 191 vards, 47.8 avg., 56 lng, 4 lnside 20
2011. Adrian Peterson, R.B. Off. v.s. Arizona, 10/9/11. 29 att., 122 yards, 3 TD, 24t Ing 2012. Blair Walsh, K. S.T. vs. Jacksonville, 9/9. 4-of-4 FGs, OT forcing 55-yard FG, GW 38-yard FG in OT 2012. Adrian Peterson, R.B. Off. vs. Arizona, 10/21. 23 att., 153 yards, 1 TD, 27 Ing 2012. Adrian Peterson, R.B. Off. vs. Chicago, 12/9. 31 att., 154 yards, 2 TD, 15 Ing 2012. Blair Walsh, K. S.T. at St. Louis, 12/16. 5-of-5 FGS, Tied NFL record with 3 50+ yard FGs (50,53,51) 2012. Blair Walsh, K. S.T. vs. Green Bay, 12/30. 3-of-3 FGs, GW 29-yard FG to clinch a playoff berth 2013. Cordarrelle Patterson, WR/KR. S.T. vs. Green Bay, 10/27. NFL record 109-yard KOR TD, 5 KOR, 228 yards, 1 TD 2013. Blair Walsh, K. S.T. vs. Green Bay, 10/27. NFL record 109-yard KOR TD, 5 KOR, 228 yards, 1 TD 2014. Adam Thielen, WR. S.T. vs. Green Bay, 10/26. 91 kls, 1 sack, 1 FF, returned fumble 27 yards in OT for GW TD 2014. Adam Thielen, WR. S.T. vs. Green Bay, 10/26. 91 kls, 1 sack, 1 FF, returned fumble 27 yards in OT for GW TD 2014. Adam Thielen, WR. S.T. vs. Carolina, 11/30. Blocked punt and returned 30 yards for TD, 2 STT 2015. Marcus Sherels, PR/CB. S.T. at Chicago, 11/1. 3 PR, 77 yards, 77-yard TD 2015. Livial Joseph, DT. Def. vs. St. Louis, 11/8. 10 tkls (7 solo), 0.5 sacks, 3 TFLs and 2 QB hurries 2015. Terence Newman, CB. Def. at Oakland, 11/15. 4 tkls, 2 INTs and career-high 5 passes defensed 2015. Blair Walsh, K. S.T. vs. NV Giants, 12/27. 5-of-5 FGs and scored 19 points 2016. Exteron Griffen, DE. Def. at Tennessee, 9/11. 7 tkls, 1 TFL, 1 PD, 1 INT returned 77 yards for TD 2016. Exteron Griffen, DE. Def. at Carolina, 11/3/16. 6 tkls, 2.0 sacks, and a FF that was returned for TD 2016. Everson Griffen, DE. Def. at Carolina, 11/3/16. 6 tkls, 2.0 sacks, and a FF that was returned for TD 2016. Everson Griffen, DE. Def. at Carolina, 9/25. 3.0 sacks, 4 tkls, 3.0 TFL 2016. Stefon Diegs, WR. Off. vs. Arizona, 11/20. 21NTs, returned 1 for 1000yd TD, 3 tkls 2017. Sam Bradford, QB. Def. vs. Arizona, 11/20. 21NTs, returned 1 for 1000yd TD, 3				
2012				
2012. Adrian Peterson, RB. Off. vs. Arizona, 10/21. 23 att., 153 yards, 1 TD, 27 lng 2012. Adrian Peterson, RB. Off. vs. Chicago, 12/9. 31 att., 154 yards, 2 TD, 51 lng 2012. Blair Walsh, K. S.T. at 5t. Louis, 12/16. 5-of-5 FGs, Tied NFL record with 3 50+ yard FGs (50,53,51) 2012. Blair Walsh, K. S.T. vs. Green Bay, 12/30. 3-of-3 FGs, GW 29-yard FG to clinch a playoff berth 2013. Cordarelle Patterson, WR/KR. S.T. vs. Green Bay, 10/27. NFL record 109-yard KOR TD, 5 KOR, 228 yards, 1 TD 2013. Blair Walsh, K. S.T. vs. Green Bay, 11/24. 4-of-4 FGs, Game tying 35-yard FG in OT 2014. Anthony Barr, LB. Def. at Tampa Bay, 10/26. 9 tkls, 1 sack, 1 FF, retumed furnble 27 yards in OT for GW TD 2014. Anthony Barr, LB. Def. at Tampa Bay, 10/26. 9 tkls, 1 sack, 1 FF, retumed furnble 27 yards in OT for GW TD 2014. Adam Thielen, WR. S.T. vs. Green Bay, 11/30. Blocked punt and returned 30 yards for TD, 2 STT 2015. Lival Joseph, DT. Def. vs. St. Louis, 11/30. Blocked punt and returned 30 yards for TD, 2 STT 2015. Lival Joseph, DT. Def. vs. St. Louis, 11/8. 10 tkls / 7 solo), 5 sacks, 3 TFLs and 2 QB hurries 2015. Terence Newman, CB. Def. at Oakland, 11/15. 4 tkls, 2 liNTs and career-high 5 passes defensed 2015. Blair Walsh, K. S.T. vs. NY Giants, 12/27. 5-of-5 FGs and scored 19 points 2015. Everson Griffen, DE. Def. at Tennessee, 9/11. 7 tkls, 1 TFL, 1 PD, 1 liNT returned 77 yards for TD 2016. Stefon Diggs, WR. Off vs. Green Bay, 19/81. 9 rec., 182 yards, 1 TD 2016. Everson Griffen, DE. Def. at Carolina, 9/25. 3.0 sacks, 4 tkls, 3.0 TFL 2017. Sam Bradford, QB. Def. vs. Arizona, 11/20. 2 liNTs, returned 17 r010yd TD, 3 tkls 2017. Sam Bradford, QB. Def. vs. Arizona, 11/20. 2 liNTs, returned 17 r010yd TD, 3 tkls 2017. Sam Bradford, QB. Def. vs. New Orleans, 9/11. 27-of-32, 84.4%, 34 Gyards, 3 TD, 0 lNT, 143.0 rating 2017. Kai Forbath, K. S.T. vs. Baltimore, 10/22. 6-of-6 FGs (52, 51, 43, 43, 43, 43, 43, 43, 43, 43, 43, 43				
2012. Adrian Peterson, R.B. Off. vs. Chicago, 12/9. 31 att., 154 yards, 2 TD, 51 Ing. 2012. Blair Walsh, K. S.T. at St. Louis, 12/16. 5-6-5-65 GS, Tied Pitercord with 3 50+ yard FGs (50,53,51) 2012. Blair Walsh, K. S.T. vs. Green Bay, 12/30. 3-of-3 FGs, GW 29-yard FG to clinch a playoff berth 2013. Cordarrelle Patterson, WR/KR. S.T. vs. Green Bay, 10/27. NFL record 109-yard KOR TD, 5 KOR, 228 yards, 1 TD 2013. Blair Walsh, K. S.T. vs. Green Bay, 10/27. NFL record 109-yard KOR TD, 5 KOR, 228 yards, 1 TD 2014. Anthony Barr, L.B. Def. at Tampa Bay, 10/26. 91kls, 1 sack, 1 FF, returned fumble 27 yards in OT for GW TD 2014. Anthony Barr, L.B. Def. at Tampa Bay, 10/26. 91kls, 1 sack, 1 FF, returned fumble 27 yards in OT for GW TD 2014. Adam Thielen, WR. S.T. vs. Carolina, 11/30. Blocked punt and returned 30 yards for TD, 2 STT 2015. Marcus Sherels, PR/CB. S.T. at Chicago, 11/1. 3PR, 77 yards, 77-yard TD 2015. Linval Joseph, DT. Def. vs. St. Louis, 11/8. 10 klds, 7 solo), 0.5 sacks, 3 TFLs and 2 QB hurries 2015. Terene Newman, CB. Def. at Shaland, 11/15. 4tkls, 2 INTs and career-high 5 passes defensed 2015. Blair Walsh, K. S.T. vs. NV Giants, 12/27. 5-of-5 FGS, and scored 19 points 2015. Everson Griffen, DE. Def. at Tennessee, 9/11. 7tkls, 1 TFL, 1 PD, 1 INT returned 77 yards for TD 2016. Eric Kendricks, L.B. Def. at Tennessee, 9/11. 7tkls, 1 TFL, 1 PD, 1 INT returned 77 yards for TD 2016. Everson Griffen, DE. Def. at Carolina, 9/25. 3.0 sacks, 4 tkls, 3.0 TFL 2016. Xavier Rhodes, CB. Def. vs. Arizona, 11/20. 21NTs, returned 1 for 100yd TD, 3 tkls 2017. Sam Bradford, QB. Off vs. New Orleans, 9/11. 27-of-32, 84.449, 346 yards, 3 TD, 0 INT, 143.0 rating 2017. Kai Forbath, K. S.T. vs. Baltimore, 10/22. 6-of-6 FGs, (52, 51, 43, 43, 34, 32), 18 points 2017. Harrison Smith, S. Def. at Green Bay, 12/23. 7 kls, 11FL, 1PD, 11NT, 1PH, 1PO, 11NT, 143.0 rating 2017. Harrison Smith, S. Def. vs. San Francisco, 9/9. 8 tkls, 1.0 sack, 3 TFL, 1FR TD (32 yds) 2018. Dalnielle Hunter, DE. Def. vs. San Francisco, 9/9. 8 tkls, 1.0 sack, 3				
2012. Blair Walsh, K. S.T. at St. Loũis, 12/16. S-of-5 FGs, Tied NFL record with 3 50+ yard FGs (50,53,51) 2012. Blair Walsh, K. S.T. vs. Green Bay, 12/30. 3-of-3 FGs, GW 29-yard FG to clinch a playoff berth 2013. Cordarrelle Patterson, WR/KR. S.T. vs. Green Bay, 10/27. MFL record 109-yard KOR TD, 5 KOR, 228 yards, 1 TD 2013. Blair Walsh, K. S.T. vs. Green Bay, 11/24. 4-of-4 FGs, Game tying 35-yard FG in OT 2014. Anthony Barr, LB. Def. at Tampa Bay, 10/25. 9tkls, 1 sack, 1 Feutured fumble 27 yards in OT for GW TD 2014. Adam Thielen, WR. S.T. vs. Carolina, 11/30. Blocked punt and returned 30 yards for TD, 2 STT 2015. Marcus Sherels, PR/CB. S.T. at Chicago, 11/1. 3PR, 77 yards, 77-yards, 77-yard TD 2015. Linval Joseph, DT. Def. vs. St. Louis, 11/8. 10 tkls (7 solo), 0.5 sacks, 3 TFLs and 2 QB hurries 2015. Linval Joseph, DT. Def. at Oakland, 11/15. 4 tkls, 2 INTs and career-high 5 passes defensed 2015. Blair Walsh, K. S.T. vs. NG iants, 12/27. 5-of-5 FGs and cered 19 points 2015. Everson Griffen, DE. Def. at Green Bay, 1/3/16. 6 tkls, 2.0 sacks and a FF that was returned for TD 2016. Eric Kendricks, LB. Def. at Tennessee, 9/11. 7 tkls, 1TFL, 1 PD, 11NT returned 77 yards for TD 2016. Everson Griffen, DE. Def. at Carolina, 9/25. 3.0 sacks, 4 tkls, 3.0 TED 2016. Everson Griffen, DE. Def. at Carolina, 9/25. 3.0 sacks, 4 tkls, 3.0 TED 2016. Everson Griffen, DE. Def. vs. Arizona, 11/20. 2 INTS, returned for 100/yd TD, 3 tkls 2017. Sam Bradford, QB. Def. vs. Arizona, 11/20. 2 INTS, returned for 100/yd TD, 3 tkls 2017. Sam Bradford, QB. Def. vs. Arizona, 11/20. 2 INTS, returned for 100/yd TD, 3 tkls 2017. Sam Bradford, QB. Def. vs. San Francisco, 9/9. 8 tkls, 2.0 Sacks, 3 TFL, 1 FR TD (32 yds) 2018. Dalvin Cook, RB. Def. vs. San Francisco, 9/9. 8 tkls, 3.5 sacks, 3 TFL, 1 FR TD (32 yds) 2019. Dan Bailey, K. S.T. vs. Washington, 10/24. 4-of-4 FGs (50, 29, 27, 40), 13 points 2019. Dan Bailey, K. S.T. vs. Washington, 10/24. 4-of-4 FGs (50, 29, 27, 40), 13 points 2019. Dan Bailey, K. S.T. vs. Washington, 10/24. 4-of-4 FGs (5	2012 Adrian Peterson RB	Off	vs Chicago 12/9	31 att 154 yards 2 TD 51 lng
2012. Blair Walsh, K	2012 Blair Walsh K	S T	at St. Louis 12/16	5-of-5 FGs Tied NEL record with 3 50+ yard FGs (50 53 51)
2013. Blair Walsh, K S.T. vs. Green Bay, 10/27 NFL record 109-yard KOR TD, 5 KOR, 228 yards, 1 TD 2014. Anthony Barr, LB Def. at Tampa Bay, 10/26 9tkls, 1sack, 1 FF, returned fumble 27 yards in OT for GW TD 2014. Adam Thielen, WR S.T. vs. Carolina, 11/30 Blocked punt and returned 30 yards for TD, 2 STT 2015. Marcus Sherels, PR/CB. S.T. at Chicago, 11/1 3 PR, 77 yards, 77-yard TD 2015. Linval Joseph, DT Def. vs. St. Louis, 11/8 10 tkls (7 solo), 0.5 sacks, 3 TFLs and 2 QB hurries 2015. Linval Joseph, DT Def. at Oakland, 11/15 4 tkls, 2 lNTs and career-high 5 passes defensed 2015. Blair Walsh, K. S.T. vs. NV Giants, 12/27 5-of-5 FCs and scored 19 points 2015. Everson Griffen, DE Def. at Green Bay, 1/3/16 6 tkls, 2.0 sacks and a FF that was returned for TD 2016. Everson Griffen, DE Def. at Tennessee, 9/11 7 tkls, 1 TFL, 1 PD, 11NT returned 77 yards for TD 2016. Everson Griffen, DE Def. at Carolina, 9/25 3.0 sacks, 4 tkls, 3.0 TTD 2016. Everson Griffen, DE Def. at Carolina, 9/25 3.0 sacks, 4 tkls, 3.0 TTL 2016. Savier Rhodes, CB Def. vs. Arizona, 11/20 2 INTs, returned 1 for 100yd TD, 3 tkls 2017. Sam Bradford, QB Off. vs. New Orleans, 9/11 27-of-32, 84.4%, 346 yards, 3 TD, 0 INT, 143.0 rating 2017. Kai Forbath, K S.T. vs. Baltimore, 10/22 6-of-6 FCs (52, 51, 43, 43, 43, 21), tb points 2018. Danielle Hunter, DE Def. vs. San Francisco, 9/9 8 tkls, 1.0 sack, 2 TFL 2019. Danielle Hunter, DE Def. vs. Atlanta, 9/8 2 INTs, 1FR, 5 tkls 2019. Dan Bailey, K S.T. vs. Washington, 10/24. 4-of-4 FCs (50, 52, 27, 40), 13 points 2019. Dan Bailey, K S.T. vs. Batimore, 10/24. 4-of-4 FCs (50, 52, 27, 40), 13 points 2019. Dan Bailey, K S.T. vs. Washington, 10/24. 4-of-4 FCs (50, 52, 27, 40), 13 points 2019. Dan Bailey, K S.T. vs. Washington, 10/24. 4-of-4 FCs (50, 52, 27, 40), 13 points				
2013. Blair Walsh, K. S.T. vs. Green Bay, 11/24. 4-0f-4 FGs, Game tying 35-yard FG in OT 2014. Anthony Barr, LB. Def. at Tampa Bay, 10/26. 9 tkls., 1 sack, 1 FF, returned fumble 27 yards in OT for GW TD 2014. Anthony Barr, LB. Def. at Tampa Bay, 10/26. 9 tkls., 1 sack, 1 FF, returned fumble 27 yards in OT for GW TD 2014. Adam Thielen, WR. S.T. vs. Carolina, 11/30. Blocked punt and returned 30 yards for TD, 2 STT 2015. Marcus Sherels, PR/CB. S.T. at Chicago, 11/1. 3 PR, 77 yards, 77-yard TD 2015. Livinal Joseph, DT Def. vs. St. Louis, 11/8. 10 tkls / 7 solo), 0.5 sacks, 3 TFLs and 2 QB hurries 2015. Everson Griffen, DT Def. vs. St. Louis, 11/8. 4 tkls, 2 liNTs and career-high 5 passes defensed 2015. Blair Walsh, K. S.T. vs. NY Giants, 12/27. 5-of-5 FGs and scored 19 points 2015. Everson Griffen, DE Def. at Tennessee, 9/11. 7 tkls, 1 TFL, 1 PD, 1 INT returned 77 yards for TD 2016. Eric Kendricks, LB. Def. at Tennessee, 9/11. 7 tkls, 1 TFL, 1 PD, 1 INT returned 77 yards for TD 2016. Stefon Diggs, WR. Off vs. Green Bay, 1/81. 9 rec., 182 yards, 1 TD 2016. Everson Griffen, DE Def. at Carolina, 9/25. 3.0 sacks, 4 tkls, 3.0 TFL 2016. Xavier Rhodes, CB Def. vs. Arizona, 11/20. 2 INTs, returned 1 for 100 yd TD, 3 tkls 2017. Sam Bradford, QB. Off vs. New Orleans, 9/11. 27-of-32, 84.4%, 346 yards, 3 TD, 0 INT, 143.0 rating 2017. Kai Forbath, K. S.T. vs. Baltimore, 10/22. 6-of-6 FGs (52, 51, 43, 43, 34, 32), 18 points 2018. Dalnielle Hunter, DE Def. vs. San Francisco, 9/9. 8 tkls, 1.0 sack, 2 TFL 2018. Danielle Hunter, DE Def. vs. Atlanta, 9/8. 2 INTs, 1 FR, 5 tkls 2019. Dan Bailey, K. S.T. vs. Washington, 10/24. 4-of-4 FGs (50, 29, 27, 40), 13 points 2019. Dan Bailey, K. S.T. vs. Washington, 10/24. 4-of-4 FGs (50, 29, 27, 40), 13 points 2019. Dan Bailey, K. S.T. vs. Def. of Tolloy, 10/24. 4-of-4 FGs (50, 29, 27, 40), 13 points 2019. Dan Bailey, K. S.T. vs. Def. of Tolloy, 10/24. 4-of-4 FGs (50, 29, 27, 40), 13 points 2019. Dan Bailey, K. S.T. vs. Def. of Tolloy, 10/24. 4-of-4 FGs (50, 29, 27, 40), 13 points 2019. Dan Bail				
2014. Anthony Barr, L.B				
2014. Adam Thielen, WR. S.T. vs. Carolina, 11/30. Blocked punt and returned 30 yards for TD, 2 STT 2015. Marcus Sherels, PR/CB. S.T. at Chicago, 11/1. 3 PR, 77 yards, 77-yards TD 2015. Linval Joseph, DT. Def. vs. St. Louis, 11/8. 10 tkls (7 solo), 0.5 sacks, 3 TFLs and 2 QB hurries 2015. Terence Newman, CB. Def. at Oakland, 11/15. 4 tkls, 2 lNTs and career-high 5 passes defensed 2015. Blair Walsh, K. S. T. vs. NY Giants, 12/27. 5-of-5 FCs and cored 19 points 2015. Everson Griffen, DE. Def. at Creen Bay, 1/3/16. 6 tkls, 2.0 sacks and a FF that was returned for TD 2016. Eric Kendricks, LB. Def. at Tennessee, 9/11. 7 tkls, 1TFL, 1 PD, 11NT returned 77 yards for TD 2016. Stefon Diggs, WR. Def. at Carolina, 9/25. 3.0 sacks, 4 tkls, 3.0 TEL 2016. Everson Griffen, DE. Def. at Carolina, 9/25. 3.0 sacks, 4 tkls, 3.0 TEL 2016. Xavier Rhodes, CB. Def. vs. Arizona, 11/20. 2 lNTs, returned for 100yd TD, 3 tkls 2017. Sam Bradford, QB. Def. vs. Arizona, 11/20. 2 lNTs, returned 1 for 100yd TD, 3 tkls 2017. Sam Bradford, QB. Def. vs. New Orleans, 9/11. 27-of-32, 84.4%, 346 yards, 3 TD, 0 INT, 143.0 rating 2017. Kai Forbath, K. S.T. vs. Baltimore, 10/22. 5-of-6 FCs (52, 51, 43, 43, 43, 43, 21, 18 points 2017. Harrison Smith, S. Def. at Creen Bay, 12/23. 7 tkls, 2 INT, 1 plBH, 16-O win 1st Vikings shutout since 1993 2018. Harrison Smith, S. Def. vs. Creen Bay, 12/12. 19 yet, 13/14, 20 yet, 2018. Danielle Hunter, DE. Def. vs. Miami, 12/16. 9 att., 136 yards, 2 TDs, 1 rec., 27 yards 2019. Dan Bailey, K. S.T. vs. Washington, 10/24. 4-of-4 FCs (50, 29, 27, 40), 13 points 2019. Dan Bailey, K. S.T. vs. Washington, 10/24. 4-of-4 FCs (50, 29, 27, 40), 13 points 2019. Dan Bailey, K. S.T. vs. Weshington, 10/24. 4-of-4 FCs (50, 29, 27, 40), 13 points 2019. Dan Bailey, K. S.T. vs. Def. vs. Detroit, 11/10. 26 att., 97 yards, 3 TEL, 4 QBH				
2015. Linval Joseph, DT				
2015. Linval Joseph, DT. Def. vs. St. Löuis, 11/8. 10 kts (7 solo), 0.5 sacks, 3 TFLs and 2 QB hurries 2015. Terence Newman, CB Def. at Oakland, 11/15. 4tkls (7 slNTs and career-high 5 passes defensed 2015. Blair Walsh, K. S.T. vs. NV Giants, 12/27. 5-of-5 FGs and scored 19 points 2015. Everson Griffen, DE Def. at Green Bay, 1/3/16. 6tkls, 2.0 sacks and a FF that was returned for TD 2016. Eric Kendricks, LB Def. at Tennessee, 9/11. 7tkls, 1TFL, 1PD, 1INT returned 77 yards for TD 2016. Stefon Diggs, WR. Off. vs. Green Bay, 9/181. 9 rec., 182 yards, 1 TD 2016. Everson Griffen, DE Def. at Carolina, 9/25. 3.0 sacks, 4 tkls, 3.0 TFL 2016. Xavier Rhodes, CB Def. vs. Arizona, 11/20. 2 INTS, returned 1 for 100yd TD, 3 tkls 2017. Sam Bradford, QB. Off. vs. New Orleans, 9/11. 27-of-32, 84.4%, 346 yards, 3 TD, 0 INT, 143.0 rating 2017. Kai Forbath, K. S.T. vs. Beltimore, 10/22. 6-of-6 FGs (52, 51, 43, 43, 43, 43, 14), 18 points 2017. Harrison Smith, S. Def. at Green Bay, 12/23. 7tkls, 2 INT, 1 QBH, 16-0 win 1st Vikings shutout since 1993 2018. Harrison Smith, S. Def. vs. San Francisco, 9/9. 8 tkls, 1.0 sack, 2 TFL 2018. Dalvin Cook, RB. Off. vs. Miami, 12/16. 9 att., 136 yards, 2 TDs, 1 rec., 27 yards 2019. Anthony Harris, S. Def. vs. Atlanta, 9/8. 2 INT, 1 18, 18, 3.5 sacks, 3 TFL, 1 FR TD (32 yds) 2019. Dan Bailey, K. S.T. vs. Washington, 10/24. 4-of-4 FGs (50, 29, 27, 40), 13 points 2019. Dan Bailey, K. S.T. vs. Washington, 10/24. 4-of-4 FGs (50, 29, 27, 40), 13 points 2019. Danielle Hunter, DE Def. off. at Dallas, 11/10. 26 att., 20 yards, 3 TFL, 4 QBH				
2015. Erencé Newman, CB. Def. at Oakland, 11/15 4 tkls, 2 lNTs and career-high 5 passes defensed 2015. Blair Walsh, K 5.T. vs. NY Giants, 12/27 5-of-5 FGs and scored 19 points 2015. Everson Griffen, DE Def. at Toreen Bay, 1/3/16 6 tkls, 2.0 sacks and a FF that was returned for TD 2016. Eric Kendricks, LB. Def. at Tennessee, 9/11 7 tkls, 1 TFL, 1 PD, 1 INT returned 77 yards for TD 2016. Stefon Diggs, WR Off vs. Green Bay, 9/181 9 rec., 182 yards, 1 TD 2016. Everson Griffen, DE Def. at Carolina, 9/25 3.0 sacks, 4 tkls, 3.0 TFL 2016. Everson Griffen, DE Def. at Carolina, 9/25 3.0 sacks, 4 tkls, 3.0 TFL 2016. Xavier Rhodes, CB Def. vs. Arizona, 11/20 2 INTs, returned 1 for 100 yd TD, 3 tkls 2017. Sam Bradford, QB Off vs. New Orleans, 9/11 27-of-32, 84.4%, 346 yards, 3 TD, 0 INT, 143.0 rating 2017. Kai Forbath, K S.T. vs. Baltimore, 10/22. 6-of-6 FGs (52, 51, 43, 43, 23, 18 points 2017. Harrison Smith, S Def. at Green Bay, 12/23 7 tkls, 2 INT, 10BH, 16-0 win 1st Vikings shutout since 1993 2018. Harrison Smith, S Def. at Green Bay, 12/23 7 tkls, 2 INT, 1 DBH, 16-0 win 1st Vikings shutout since 1993 2018. Danielle Hunter, DE Def. ws. Detroit, 1/11 9 tkls, 3.5 sacks, 3 TFL, 1 FR TD (32 yds) 2018. Danielle Hunter, DE Def. ws. Atlanta, 9/8 2 INTs, 1 FR, 5 tkls 2019. Dan Bailey, K S.T. at NV Giants, 10/16 4-of-4 FGs (50, 29, 27, 40), 13 points 2019. Dan Bailey, K S.T. at NV Giants, 10/16 4-of-4 FGs (50, 29, 27, 40), 13 points 2019. Dan Bailey, K S.T. at NV Giants, 10/16 4-of-4 FGs (50, 29, 27, 40), 13 points 2019. Dan Bailey M S.T. at NV Giants, 10/16 4-of-4 FGs (50, 29, 27, 40), 13 points 2019. Dan Bailey M S.T. at NV Giants, 10/16 4-of-4 FGs (50, 29, 27, 40), 13 points 2019. Danielle Hunter, DE Def. ws. Def. with Cook, RB Off 4 tblash, 1/10 26 att., 97 yards, 3 TFL, 4 QBH				
2015. Blair Walsh, K				
2015. Everson Griffen, DE Def. at Green Bay, 1/3/16 6 tkls, 2.0 sacks and a FF that was returned for TD 2016. Eric Kendricks, LB Def at Tennessee, 9/11 7 tkls, 1TFL, 1PD, 11NT returned 77 yards for TD 2016. Stefon Diggs, WR Off vs. Green Bay, 9/181 9 rec., 182 yards, 1TD 2016. Everson Griffen, DE Def. at Carolina, 9/25 3.0 sacks, 4 tkls, 3.0 TFL 2016. Xavier Rhodes, CB Def. vs. Arizona, 11/20 21NTs, returned 1 for 100yd TD, 3 tkls 2017. Sam Bradford, QB Off vs. New Orleans, 9/11 27-of-32, 84.4%, 346 yards, 3 TD, 0 INT, 143.0 rating 2017. Kai Forbath, K 5.T. vs. Baltimore, 10/22 6-of-6 FGs (52, 51, 43, 43, 43, 21), 18 points 2017. Harrison Smith, S Def. at Green Bay, 12/23 7 tkls, 2 INT, 1 QBH, 16-O win 1st Vikings shutout since 1993 2018. Harrison Smith, S Def. vs. Green Bay, 12/23 7 tkls, 2 INT, 1 QBH, 16-O win 1st Vikings shutout since 1993 2018. Danielle Hunter, DE Def. vs. Detroit, 11/11 9 tkls, 3.5 sacks, 3 TFL, 1FR TD (32 yds) 2018 Dalvin Cook, RB Off vs. Miami, 12/16 9 att., 136 yards, 2 TDs, 1 rec., 27 yards 2019 Anthony Harris, S Def. vs. Atlanta, 9/8 2 INTs, 1FR, 5 tkls 2019 Dan Bailey, K S.T. vs. Washington, 10/24. 4-of-4 FGs (50, 29, 27, 40), 13 points 2019 Dalvin Cook, RB Off vs. Detroit, 11/10 26 att., 2019 27 yards, 3 TFL, 4 QBH				
2016. Eric Kendricks, L.B				
2016. Stefon Diggs, WR. Off. vs. Green Bay, 9/181. 9 rec., 182 yards, 1 TD 2016. Everson Griffen, DE Def. at Carolina, 9/25. 3.0 sacks, 4 tkls, 3.0 TFL 2016. Xavier Rhodes, CB Def. vs. Arizona, 11/20. 21NTs, returned 1 for 100yd TD, 3 tkls 2017. Sam Bradford, QB. Off. vs. New Orleans, 9/11. 27-of-32, 84.4%, 346 yards, 3 TD, 0 INT, 143.0 rating 2017. Kai Forbath, K. S.T. vs. Baltimore, 10/22. 6-of-6 FGs (52, 51, 43, 43, 34, 32), 18 points 2017. Harrison Smith, S. Def. at Green Bay, 17/23. 7 tkls, 2 INT, 109H, 16-0 win 1st Vikings shutout since 1993 2018. Harrison Smith, S. Def. vs. San Francisco, 9/9. 8 tkls, 1.0 sack, 2 TFL 2018. Danielle Hunter, DE. Def. vs. Detroit, 11/11. 9 tkls, 3.5 sacks, 3 TFL, 1 FR TD (32 yds) 2018. Dalvin Cook, RB. Off. vs. Miami, 12/16. 19 att., 136 yards, 2 TDs, 1 rec., 27 yards 2019. Anthony Harris, S. Def. vs. Atlanta, 9/8. 2 INTs, 1 FR, 5 tkls 2019. Dan Bailey, K. S.T. at NY Giants, 10/6. 4-of-4 FGs (50, 29, 27, 40), 13 points 2019. Dan Bailey, K. S.T. vs. Washington, 10/24. 4-of-4 FGs (50, 29, 27, 40), 13 points 2019. Danielle Hunter, DE. Def. vs. Detroit, 11/10. 26 att., 97 yards, 1 TD, 7 rec., 86 yards 2019. Danielle Hunter, DE. Def. vs. Detroit, 12/8. 7 tkls, 3.0 sacks, 3 TFL, 4 QBH				
2016. Everson Griffen, DE. Def. at Carolina, 9/25. 3.0 sacks, 4 tkls, 3.0 TFL 2016. Xavier Rhodes, CB. Def. vs. Arizona, 11/20. 21NTs, returned 1 for 100yd TD, 3 tkls 2017. Sam Bradford, QB. Off. vs. New Orleans, 9/11. 27-0f-32, 84.4%, 346 yards, 3 TD, 0 1NT, 143.0 rating 2017. Kai Forbath, K. S.T. vs. Baltimore, 10/22. 6-0f-6 FGs (52, 51, 43, 43, 21, 18 points 2017. Harrison Smith, S. Def. at Green Bay, 12/23. 7 tkls, 2 INT, 10 BH, 16-0 win 1st Vikings shutout since 1993 2018. Harrison Smith, S. Def. vs. San Francisco, 9/9. 8 tkls, 1.0 sack, 2 TFL 2018. Danielle Hunter, DE. Def. vs. Detroit, 11/11. 9 tkls, 3.5 sacks, 3 TFL, 1 FR TD (32 yds) 2018. Dalvin Cook, RB. Off. vs. Miami, 12/16. 19 att., 136 yards, 2 TDs, 1 rec., 27 yards 2019. Dan Bailey, K. S.T. at N Ciants, 10/6. 4-0f -4 FGs (31, 48, 32, 45), 14 points 2019. Dan Bailey, K. S.T. vs. Washington, 10/24. 4-0f -4 FGs (50, 29, 27, 40), 13 points 2019. Dalvin Cook, RB. Off. at Dallas, 11/10. 26 att., 97 yards, 1 TD, 7 rec., 86 yards 2019. Danlelle Hunter, DE. Def. vs. Detroit, 12/8. 7 tkls, 3.0 sacks, 3 TFL, 4 QBH	2016 Effic Kendricks, LB	Det	. at rennessee, 9/11	/ tkis, i i fl, i fl, i ini returned // yards for i b
2016.       Xavier Rhodes, CB.       Def.       vs. Arizona, 11/20.       2.1NTs, returned 1 for 100yd TD, 3 tkls         2017.       Sam Bradford, QB.       Off.       vs. New Orleans, 9/11.       27-0f-32, 84.4%, 346 yards, 3 TD, 0 INT, 143.0 rating         2017.       Kai Forbath, K.       S. T.       vs. Baltimore, 10/22.       6-of-6 FGs (52, 51, 43, 43, 34, 32), 18 points         2017.       Harrison Smith, S.       Def.       at Creen Bay, 12/23.       7 tkls, 2 INT, 1 QBH, 16-0 win 1st Vikings shutout since 1993         2018.       Harrison Smith, S.       Def.       vs. Detroit, 11/11.       9 tkls, 3.5 sacks, 3 TFL, 1 FR TD (32 yds)         2018.       Dahvin Cook, RB.       Off.       vs. Miami, 12/16.       19 att., 136 yards, 2 TDs, 1 rec., 27 yards         2019.       Dan Bailey, K.       S.T.       at NY Ciants, 10/6.       4-of-4 FGs (31, 48, 32, 45), 14 points         2019.       Dan Bailey, K.       S.T.       vs. Washington, 10/24.       4-of-4 FGs (50, 29, 27, 40), 13 points         2019.       Danielle Hunter, DE.       Def.       vs. Detroit, 12/18.       7 tkls, 3.0 sacks, 3 TEL, 4 QBH				
2017.         Sam Bradford, QB.         Off.         vs. New Orleans, 9/11.         27-0F-32, 84.4%, 346, yards, 3 TD., 0 INT, 143.0 rating           2017.         Kai Forbath, K.         S.T.         vs. Baltimore, 10/22.         6-of-6 FGs (52, 51, 43, 43, 34, 32), 18 points           2017.         Harrison Smith, S.         Def.         at Green Bay, 12/23.         7 tkls, 2 INT, 10BH, 16-0 win 1st Vikings shutout since 1993           2018.         Danielle Hunter, DE.         Def.         vs. San Francisco, 9/9.         8 tkls, 1.0 sack, 2 TFL           2018.         Dalvin Cook, RB.         Def.         vs. Detroit, 11/11.         9 tkls, 3.5 sacks, 3 TFL, 1 FR TD (32 yds)           2018.         Dalvin Cook, RB.         Off.         vs. Miami, 12/16.         19 att., 136 yards, 2 TDs, 1 rec., 27 yards           2019.         Dan Bailey, K.         S.T.         at W Giants, 10/16.         4-of 4 FGs (50, 29, 27, 40), 13 points           2019.         Dan Bailey, K.         S.T.         vs. Washington, 10/24.         4-of 4 FGs (50, 29, 27, 40), 13 points           2019.         Dan Bailey, K.         S.T.         vs. Washington, 10/24.         4-of 4 FGs (50, 29, 27, 40), 13 points           2019.         Danielle Hunter, DE.         Def.         vs. Detroit, 12/8.         7 tkls, 3.0 sacks, 3 TEL, 4 QBH				
2017. Kai Forbath, K				
2017.         Harrison Smith, S.         Def.         at Creen Bay, 12/23         7 tkls, 2 INT, 1 QBH, 16-0 win 1st Vikings shutout since 1993           2018.         Harrison Smith, S.         Def.         vs. San Francisco, 9/9         8 tkls, 1.0 sack, 2 TFL           2018.         Danielle Hunter, DE.         Def.         vs. Detroit, 11/11         9 tkls, 3.5 sacks, 3 TFL, 1 FR TD (32 yds)           2018.         Dalvin Cook, RB.         Off.         vs. Miami, 12/16         19 att., 136 yards, 2 TDs, 1 rec., 27 yards           2019.         Anthony Harris, S.         Def.         vs. Atlanta, 9/8         2 INTs, 1 FR, 5 tkls           2019.         Dan Bailey, K.         S.T.         at NY Giants, 10/6         4-0f-4 FGs (31, 48, 32, 45), 14 points           2019.         Dan Bailey, K.         S.T.         vs. Washington, 10/24         4-0f-4 FGs (50, 29, 27, 40), 13 points           2019.         Danielle Hunter, DE.         Def.         vs. Detroit, 12/8         7 tkls, 3.0 sacks, 3 TEL, 4 QBH				
2018				
2018				
2018				
2019       Anthony Harris, 5       Def       vs. Atlanta, 9/8       2 INTs, 1FR, 5 tkls         2019       Dan Bailey, K       S.T.       at NY Giants, 10/6       4-of-4 FGs (31, 48, 32, 45), 14 points         2019       Dan Bailey, K       S.T.       vs. Washington, 10/24       4-of-4 FGs (50, 29, 27, 40), 13 points         2019       Dalvin Cook, RB       Off       at Dallas, 11/10       26 att., 97 yards, 1TD, 7 rec., 86 yards         2019       Danielle Hunter, DE       Def       vs. Detroit, 12/8       7 tkls, 3.0 sacks, 3 TFL, 4 QBH				
2019       Dan Bailey, K       S.T.       at NV Giants, 10/6       4-of-4 FGs (31, 48, 32, 45), 14 points         2019       Dan Bailey, K       S.T.       vs. Washington, 10/24       4-of-4 FGs (50, 29, 27, 40), 13 points         2019       Dalvin Cook, RB       Off.       at Dallas, 11/10       26 att., 97 yards, 1 TD, 7 rec., 86 yards         2019       Danielle Hunter, DE       Def.       vs. Detroit, 12/8       7 tkls, 3.0 sacks, 3 TFL, 4 QBH				
2019Dan Bailey, K				
2019Dalvin Cook, RB				
2019 Danielle Hunter, DE Def Def. 1/2/8 7 tkls, 3.0 sacks, 3 TFL, 4 QBH				
2019 Dan Bailey V S.T. at J.Λ. Chargers 12/15 Λ-of-Λ ECs (26 ΛΛ 38 27) 15 points	2019 Danielle Hunter, DE	Def	vs. Detroit, 12/8	7 tkls, 3.0 sacks, 3 TFL, 4 QBH
2013 Dail Dailey, K	2019 Dan Bailey, K	S.T	at LA Chargers, 12/15	4-of-4 FGs (26, 44, 38, 27) 15 points
2020Mike Boone, RB S.T at Houston, 10/4 1 FF, 1 tkl				
2020Dalvin Cook, RBOff at Green Bay, 11/1 30 att., 163 yards, 3 TD, 2 rec., 63 yards, 1 TD	2020 Dalvin Cook, RB	Off	at Green Bay, 11/1	30 att., 163 yards, 3 TD, 2 rec., 63 yards, 1 TD
2020Dalvin Cook, RB				
2020Kirk Cousins, QB				
2020Kirk Cousins, OB				
2021 Kene Nwangwu, RB at Baltimore, 11/7/21 98-yard KOR TD, converted 9-yard fake punt run for 1st down				

# VIKINGS ALL-TIME NFL PLAYOFF PLAYERS OF THE WEEK

A III	MUJ ALL-I IIVIL	MILPLAIC	<i>J</i> II F <b>∟</b> <i>F</i>	ALEKO OL LILE AAFEK
YEAR	PLAYER	HONOR	ROUND	OPPONENT/PERFORMANCE
1997	. Eddie Murray, K	. Special Teams	. Wild Card	.@ NY Giants; 3-3 FG, 2-2 XP, 11 points
1998	. Robert Griffith, S	. Defense	Divisional	.vs. Arizona; 6 tackles, 2 interceptions
1999	. Robert Smith, RB	. Offense	. Wild Card	.vs. Dallas; 28 att., 140 yds., 3 rec., 58 yds, 1 TD
2000	. Daunte Culpepper, QB	. Offense	Divisional	.vs. New Orleans; 17-31-302 yds., 3 TDs
2004	Antoine Winfield CB	Defense	Wild Card	@ Green Bay: 13 tackles 1 INT 1 PD



Antoine Winfield helped lead an upset win over Green Bay in the 2004 Wild Card playoffs at Lambeau Field, the 1st playoff meeting between the border rivals.

# **VIKINGS ALL-TIME NFC PLAYERS OF THE MONTH**

	NUS ALL-IIME IN		
YEAR		HONOR	MONTH
	Doug Martin, DE		
	Keith Millard, DT		
	Chris Doleman, DE		
	. Joey Browner, S		
	Chris Doleman, DE		
	Chris Doleman, DE		
	Jack Del Rio, LB		
	Anthony Parker, CB		
	. John Randle, DT		
	. Fuad Reveiz, K		
	Warren Moon, QB		
	. John Randle, DT		
	Jake Reed, WR		
	John Randle, DT		
	Randall Cunningham, QB		
1998	Mitch Berger, P	Special Teams	. November
	John Randle, DT		
	Mitch Berger, P		
1999	Cris Carter, WR	.Offense	. November
1999	John Randle, DT	. Defense	. December
	. Robert Smith, RB		
2000	. Mitch Berger, P	Special Teams	. December
2003	Daunte Culpepper, QB	.Offense	. September
2004	Daunte Culpepper, QB	.Offense	. October
2005	Chris Kluwe, P	Special Teams	. September
2005	Darren Sharper, S	. Defense	. November
2009	Brett Favre, QB	.Offense	. November
	. Jared Allen, DE		
2012	Percy Harvin, KR	Special Teams	September
	Adrian Peterson, RB		
2012	Blair Walsh, K	Special Teams	. December
2013	Cordarrelle Patterson, WR/KR	.Special Teams	. September
2014	. Everson Griffen, DE	. Defense	. October
2015	. Adrian Peterson, RB	.Offense	. November
2017	. Everson Griffen, DE	. Defense	. October
	. Case Keenum, QB		
	. Kirk Cousins, QB		
	Dalvin Cook, RB		
	. lustin lefferson. WR		
	, u se je e . so, ***********************************		



Keith Millard

# VIKINGS ALL-TIME NFL ROOKIES OF THE MONTH

YEAR	PLAYER	HONOR	MONTH
1997	. Dwayne Rudd, LB	.Defense	. December
1998	. Randy Moss, WR	.Offense	. November
2003	. Kevin Williams, DT	.Defense	. December
2007	. Adrian Peterson, RB	.Offense	. September
2007	. Adrian Peterson, RB	.Offense	. October
2009	. Percy Harvin, WR	.Offense	. November
2013	. Cordarrelle Patterson, WR	.Offense	. December
2015	. Eric Kendricks. LB	. Defense	. October



Randall Cunningham



**Fuad Reveiz** 

# VIKINGS ALL-TIME HONORS

1971-Alan Page, DT (AP)

1975-Fran Tarkenton, QB (AP, NEA, PFW, TSN, Maxwell Club)

1998-Randall Cunningham, QB (Miller Lite, Maxwell Club)

2008-Adrian Peterson, RB (Maxwell Club) 2012–Adrian Peterson, RB (AP, Maxwell Club, PFW/PFWA)



Tommy Mason was the 1st Vikings player to earn All-Pro honors.

# **ALL-PRO** (ALL 1ST TEAM SELECTIONS EXCEPT DESIGNATED AP-2ND TEAM HONOREES)

1963-Tommy Mason, HB (AP, UPI, NEA) 1964-Mick Tingelhoff, C (AP, UPI), Bill Brown,

FR (AP-2) 1965-Mick Tingelhoff, C (AP, UPI, NEA), Grady Alderman, T (AP-2)

1966–Mick Tingelhoff, C (AP, UPI, NEA) 1967–Mick Tingelhoff, C (UPI, AP-2)

1968-Mick Tingelhoff, C (AP, UPI, NEA), Carl Eller, DE (AP, UPI, NEA), Bill Brown, FB (AP-2), Paul Krause, S (AP-2)

1969-Mick Tingelhoff, C (AP. UPI, NEA), Carl Eller, DE (AP. UPI, NEA), Alan Page, DT (AP-2, UPI), lim Marshall, DE (AP-2), Grady Alderman, T (AP), Paul Krause, S (AP-2), Gene Washington, WR (AP-2), Bobby Bryant, CB (AP-2) 1970-Alan Page, DT (AP, NEA, PFWA); Carl Eller, DE

(AP, NEA, PFWA); Mick Tingelhoff, C (PFWA) 1971–Alan Page, DT (AP, NEA, PFW); Carl Eller DE, (AP, NEA, PFW); Ron Yary, T (AP, NEA, PFW);

Paul Krause, DB (NEA) 1972-Ron Yary, T (AP); Carl Eller, DE (AP-2); Paul Krause, S (AP-2); Alan Page, DT (AP-2) 1973-Carl Eller, DE (PFWA, AP, NEA); John Gilliam,

WR (NEA); Alan Page, DT (AP, PFWA); Fran Tarkenton, QB (NEA); Ron Yary, T (AP, PFWA, NEA)

1974-Alan Page, DT (PFWA, NEA, AP, PFW); Ed White, G (NEA); Ron Yary, T (PFWA, NEA, AP, PFW); Chuck Foreman, RB (AP-2) 1975-Chuck Foreman, RB (AP, NEA, PFWA):

Paul Krause, S (AP. PFWA); Alan Page, DT (AP, PFWA); Fran Tarkenton, QB (AP, NEA PFWA); Ed White, G (NEA); Ron Yary, T (AP, NEA, PFWA)

1976-Ron Yary, T (AP, NEA, PFWA); Chuck Foreman, RB (NEA, AP-2); Alan Page, DT (AP-2) 1977-Ron Yary, T (AP-2)

1980-Matt Blair, LB (AP)

1982-Doug Martin, DE (PFW) 1984-Jan Stenerud, K (AP-2)

1986-Tommy Kramer, QB (AP-2)

1987–Joey Browner, S (AP, NEA, PFW, PFWA); Gary Zimmerman, T (AP, NEA, PFW, PFWA); Chris Doleman, DE (NEA, AP-2); Keith Millard, DT (AP-2)

1988–Joey Browner, S (AP, PFWA, PFW, CPFN, TSN, SI); Carl Lee, CB (AP, PFWA, PFW, CPFN, TSN); Keith Millard, DT (AP, PFWA, CPFN, TSN); Gary Zimmerman, T (AP. PFW, CPFN)

1989-Chris Doleman, DE (AP, CPFN, TSN, PFW); Keith Millard, DT (AP, TSN, SI, PFW); Joey Browner, S (CPFN, AP-2); Randall McDaniel, G (CPFN)

1990–Joey Browner, S (AP, CPFN, TSN, PFW, PFW, FD, NEA); Randall McDaniel, G (AP, CPFN); Chris Doleman, DE (SI)

1991–Randall McDaniel, G (AP-2, NEA, TSN, PFW)

1992-Chris Doleman, DE (AP. FD. FN. PFW. TSN. UPI); Randall McDaniel, G (AP, CPFN, FD, FN, PFW. NEA. TSN): Audray McMillian. CB (AP. CPFN, FD, PFW, UPI); Gary Zimmerman, T (FN, NEA, UPI); Todd Scott, S (FD, FN, UPI); Harry Newsome, P (FN)

1993-Randall McDaniel, G (AP, CPFN, PFW, TSN, SI); John Randle, DT (AP, PFW, FD); Chris Doleman, DE (AP-2); Henry Thomas, DT (AP-2) 1994-Cris Carter, WR (AP, PFW, PFWA, CPFN, FD,

TSN, SI, USA); Randall McDaniel, G (AP, PFW, PFWA, CPFN, FD, TSN, USA); John Randle, DT (AP, PFW, PFWA, CPFN, FD, TSN, USA); Fuad Reveiz, K (AP-2, PFW, PFWA, FD, SI)

1995-Randall McDaniel, G (AP. CPFN, PFW, PFWA): John Randle, DT (AP, CPFN, PFW, PFWA, TSN); Cris Carter, WR (AP-2)

1996-Cris Carter, WR (SI); Randall McDaniel, G (AP, CPFN, FD, PFWA, PFW, TSN, USA); John Randle, DT (AP, FD, PFW, PFWA, TSN, USA)

1997-Cris Carter, WR (USA); Randall McDaniel, G (AP-2, TSN, USA); John Randle, DT (AP, PFW. CPFW. TSN): Todd Steussie, T (AP-2, FD)

1998-Gary Anderson, K (AP, SI, PFW, CPFN, TSN, FD, USA); Jeff Christy, C (AP-2, SI); Randall Cunningham, QB (AP, SI, PFW, FD, CPFN); Robert Griffith, S (AP-2, TSN, CPFN); Jimmy Hitchcock, CB (CPFN); Randall McDaniel, G (AP, SI, PFW, CPFN, TSN, FD, USA); Randy Moss, WR (AP, SI, PFW, CPFN, TSN, FD, USA); John Randle, DT (AP, PFW, CPFN, TSN, FD, USA); Todd Steussie, T (AP-2, SI): Dwvane Rudd, LB (AP-2)

1999–Mitch Berger, P (AP-2, PFW, CPFN, TSN); Cris Carter, WR (AP, FD, PFW, SI); Jeff Christy, C (PFW); Randall McDaniel, G (USA); Randy Moss, WR (USA); John Randle, DT (USA); Robert Griffith, S (AP-2)

2000-Daunte Culpepper, QB (USA); Randy Moss, WR (AP. SI, PFW, CPFN, TSN, FD, USA): Robert Smith. RB (AP-2)

2002-Chris Hovan, DT (AP-2)

2003-Matt Birk, C (AP-2, TSN); Randy Moss, WR (AP, FD. PFW)

2004-Kevin Williams, DT (AP, PFW, TSN) 2004-Neviri Williams, DT (AP, PFW, 15N) 2005-Darren Sharper, S (PFW, SI, TSN, AP-2) 2006-Steve Hutchinson, G (AP-2, PFW, TSN); Kevin Williams, DT (AP, PFW, TSN)

2007-Steve Hutchinson, G (AP, PFW, TSN), Adrian Peterson, RB (AP-2, TSN), Kevin Williams DT (AP, PFW, TSN); Darren Sharper, S (AP-2); Pat Williams, DT (AP-2); Tony Richardson, FB (AP-2)

2008-Jared Allen, DE (AP), Steve Hutchinson, G (AP, TSN, PFW), Adrian Peterson RB (AP, TSN, PFW), Kevin Williams DT (AP), Antoine Winfield, CB (AP-2)

2009-Jared Allen, DE (AP, PFW), Steve Hutchinson G (AP, PFW), Adrian Peterson RB (AP, PFW), Kevin Williams DT (AP, PFW) 2010-Adrian Peterson, RB (AP-2)

2011-Jared Allen, DE (AP, PFW/PFWA, TSN)

2012-Adrian Peterson, RB (AP, PFW/PFWA); Blair Walsh, K (AP, PFW/PFWA); Chad Greenway, LB (AP-2); John Sullivan, C (PFW/PFWA); Jerome Felton, FB (AP-2) 2013-Cordarrelle Patterson, KR (AP, PFW/PFWA);

Adrian Peterson, RB (AP-2)

2014-Adrian Peterson, RB (AP) 2015-Adrian Peterson, RB (AP, PFWA, TSN); Cordarrelle Patterson, KR (AP-2, PFWA/TSN) 2016-Cordarrelle Patteson, KR (AP, PFWA/TSN)

2017-Everson Griffen, DE (TSN, AP-2); Xavier Rhodes, CB (AP, PFWA, TSN); Harrison Smith,

S, (AP, PFWA, TSN); Adam Thielen, WR (AP-2) 2018- Danielle Hunter, DE (AP, PFWA, TSN); Harrison Smith, S (AP)

2019- Eric Kendricks, LB (AP); Dalvin Cook, RB (TSN): Danielle Hunter DE (PEWA)

2020- Justin Jefferson, WR (AP-2), Dalvin Cook, RB (TSN)

2021- Justin Jefferson, WR (AP-2)

ALL-NFC

1970-Mick Tingelhoff, C (AP); Carl Eller, DE (AP, UPI); Alan Page, DT (AP, UPI); Paul Krause, S (UPI) 1971-Carl Eller, DE (AP, UPI, TSN); Alan Page, DT

(AP, UPI, TSN); Ron Yary, T (AP, UPI, TSN); Bob Grim, WR (UPI, TSN); Paul Krause, DB (UPI, TSN)

1972-Carl Eller, DE (TSN, AP); Paul Krause, DB (UPI, AP, TSN); Alan Page, DT (UPI, AP, TSN); Fran Tarkenton, QB (UPI, TSN); Ron Yary, T

(LIDL AD TSNI)

1973-Carl Eller, DE (PFWA, AP, UPI, TSN): Iohn Gilliam, WR (UPI, TSN): Paul Krause, S (UPI, TSN, AP, PFWA); Alan Page, DT (PFWA, AP, UPI, TSN); Ron Yary, T (AP, PFWA, TSN, UPI); Bobby Bryant, DB (PFWA)

1974-Chuck Foreman, RB (AP, UPI, TSN, PFW); Alan Page, DT (AP, UPI, TSN, PFW); NATE Wright, DB (PFW); Ron Yary, T (AP, UPI, TSN, PFW) 1975–Carl Eller, DE (AP, UPI); Chuck Foreman, RB

(AP, UPI); Paul Krause, S (AP, UPI); Alan Page, DT (AP, UPI); Fran Tarkenton, QB (AP, UPI); Ed White, G (AP, UPI); Ron Yary, T (AP, UPI) 1976-Sammy White, WR (UPI); Ron Yary, T (AP,

UPI); Ed White, G (UPI); Fran Tarkenton, QB (UPI); Chuck Foreman, RB (AP, UPI); Alan Page, DT (AP, UPI)

1977-Matt Blair, LB (TSN); Chuck Foreman, RB (PFW, TSN); Alan Page, DT (UPI); Sammy White, WR (PFW); Ron Yary, T (UPI, PFW, TSN)

1978-Matt Blair, LB (UPI, PFW): Sammy White. WR (UPI)

1979-Ahmad Rashad, WR (UPI, PFW, SN); Matt Blair, LB (PFW)

1980-Matt Blair, LB (UPI); Ahmad Rashad, WR (UPI) 1981-Joe Senser, TE (UPI)

1982-Doug Martin, DE (UPI, PFW)

1986-Tommy Kramer, QB (UPI)

1987-Joey Browner, S (UPI, PFW, FN); Chris Doleman, DE (UPI, PFW, FN); Gary Zimmerman, T (UPI, PFW, FN); Steve Jordan, TE (UPI); Anthony Carter, WR (FN)

1988–Joey Browner, S (UPI); Carl Lee, CB (UPI); Gary Zimmerman, T (UPI)

1989-Chris Doleman, DE (UPI, PFW); Keith Millard, DT (UPI, PFW); Randall McDaniel, G (PFW);

Joey Browner, S (PFW) -Joey Browner, S (UPI, FN); Randall McDaniel, G (UPI); Carl Lee, CB (FN); Henry Thomas, DT (FN)

1993-Randall McDaniel, G (UPI, FN); John Randle, DT (UPI, FN); Chris Doleman, DE (UPI)

1994-Cris Carter, WR (FN, UPI); Randall McDaniel, G (FN, UPI); John Randle, DT (FN, UPI); Fuad

Reveiz, K (FN, UPI); Jack Del Rio, LB (FN) 1995-Randall McDaniel, G (FN, UPI), David Palmer, PR (FN), John Randle, DT (FN, UPI) 1996-Randall McDaniel, G (UPI, FN); John Randle,

DT (UPI) 1997-Cris Carter, WR (FN); Randall McDaniel, G

(PFW, FN); David Palmer, PR (PFW); John Randle, DT (PFW, FN, USA); Todd Steussie. T (PFW, FN)

1998-Gary Anderson, K (FN, PFW); Jeff Christy, C (FN, PFW); Randall Cunningham, QB (FN, PFW); Randall McDaniel, G (FN, PFW); Randy Moss, WR (FN, PFW); John Randle, DT (FN, PFW); Dwayne Rudd, LB (FN); Todd Steussie, T (PFW)

1999-Mitch Berger, P (PFW); Cris Carter, WR (PFW); Jeff Christy, C (PFW) 2000–Matt Birk, C (PFW, FN); Daunte Culpepper, QB

(PFN); Randy Moss, WR (CPFW,FN); Robert Smith, RB (PFW, FN) 2002–Randy Moss, WR (PFW) 2003–Matt Birk, C (PFW); Randy Moss, WR (PFW)

2004-Daunte Culpepper, QB (PFW); Kevin Williams, DT (PFW)

2005-Koren Robinson, KR (PFW): Darren Sharper. S (PFW)

2006-Steve Hutchinson, G (PFW), Pat Williams, DT (PFW)

2007-Matt Birk, C (PFW), Steve Hutchinson, G (PFW), Adrian Peterson, RB (PFW), Darren Sharper, S (PFW), Kevin Williams, DT (PFW),

Pat Williams, DT (PFW) 2008–Steve Hutchinson, G (PFW), Adrian Peterson, RB (PFW), Kevin Williams, DT (PFW), Antoine Winfield, CB (PFW)

2009-Adrian Peterson, RB (PFW) 2010-Adrian Peterson, RB (PFW)

2011-Jared Allen, DE (PFW) 2012-Jared Allen, DE (PFWA), Adrian Peterson,

RB (PFWA), John Sullivan, C (PFWA), Blair Walsh, K (PFWA)

2013-Cordarrelle Patterson, KR (PFWA) 2015-Cordarrelle Patterson, KR (PFWA), Adrian Peterson, RB (PFWA)

2016- Cordarrelle Patterson, KR (PFWA), Marcus Sherels, PR (PFWA)

2017- Harrison Smith, S (PFWA)

- 2018- Danielle Hunter, DE (PFWA), Harrison Smith, S (PFWA)
- 2019- Eric Kendricks, LB (AP), Dalvin Cook, RB (PFWA), Danielle Hunter, DE (PFWA), Harrison Smith, S (PFWA), Anthony Harris, S (PFWA)
- 2020- Dalvin Cook, RB (PFWA)
- 2020- Dalvin Cook, RB (PFWA), Kene Nwangwu, KR (PFWA)

# NFL COACH OF THE YEAR

1969-Bud Grant (AP. PFW. TSN)

1992-Dennis Green (Washington Touchdown Club)

1998-Dennis Green (SI, Maxwell Club)

# NFC COACH OF THE YEAR

1992-Dennis Green, (UPI, CPFN)

# BERT BELL AWARD (PLAYER OF THE YEAR)

1975-Fran Tarkenton, QB 1998-Randall Cunningham, QB 2008-Adrian Peterson, RB

2012-Adrian Peterson, RB

# NFL OFFENSIVE PLAYER OF THE YEAR

1975-Fran Tarkenton, QB (PFW)

1998-Randall Cunningham, QB (CPFW) 2012-Adrian Peterson, RB (AP, PFW/PFWA)

# NFL DEFENSIVE PLAYER OF THE YEAR

1971-Alan Page, DT (PFW) 1973-Alan Page, DT (PFW)

1989-Keith Millard, DT (AP, PFW)

# NFC PLAYER OF THE YEAR

1974-Chuck Foreman (TSN) 1975-Fran Tarkenton (TSN)

1998-Randall Cunningham, QB (FN)

# NFC DEFENSIVE PLAYER OF THE YEAR

1992-Chris Doleman, DE (UPI)

2011- lared Allen, DE (TSN)

# NFL LINEMAN OF THE YEAR

1973-Alan Page, DT (PFWA)

# NFL COMEBACK PLAYER OF THE YEAR

1986-Tommy Kramer, QB (PFW)

2012-Adrian Peterson, RB (PFW/PFWA)

# NFL ROOKIE OF THE YEAR

1963-Paul Flatley, WR (AP, UPI, NEA, TSN) 1973-Chuck Foreman, RB (AP, PFWA)

1976-Sammy White, WR (AP, PFWA)

1998-Randy Moss, WR (TSN, FN, PFW, SI)

2007-Adrian Peterson, RB (TSN, PFW, SI)

2009-Percy Harvin, WR/KR (Pepsi)

2014-Teddy Bridgewater, QB (Pepsi)

2020-Justin Jefferson, WR (TSN)

NFL OFFENSIVE ROOKIE OF THE YEAR

1973-Chuck Foreman, RB, (PFW)

1976-Sammy White, WR, (PFW, PD)

1998-Randy Moss, WR (AP, FD, CPFW) 2007-Adrian Peterson, RB (AP, PFW)

2009-Percy Harvin, WR/KR (AP, PFW)

# NFL DEFENSIVE ROOKIE OF THE YEAR

1994-Dewayne Washington, CB (PFN)

# **WALTER PAYTON AWARD-**NFL MAN OF THE YEAR

1999-Cris Carte

2010-Madieu Williams

# NFL ALUMNI PLAYERS OF THE YEAR

1988-Anthony Carter (WR), Joey Browner (DB)

1992-Randall McDaniel (OL)

1994-Cris Carter (WR)

1998-Gary Anderson (ST), Randall Cunningham (OB), Randy Moss (WR), John Randle (DL)

2000-Cris Carter (WR), Daunte Culpepper (QB) 2006-Steve Hutchinson (OL)

2008-Adrian Peterson (RB)

2009-Steve Hutchinson (OL), Jared Allen (DL)

# **NFL ALUMNI CAREER ACHIEVEMENT AWARD**

1995-Alan Page

# NFC ROOKIE OF THE YEAR

1973-Chuck Foreman, RB (Wheaties, TSN) 1976-Sammy White, WR (UPI, TSN, NEA) 1998-Randy Moss, WR (PFWA)

# NFC OFFENSIVE ROOKIE OF THE YEAR

1998-Randy Moss, WR (PFWA)

# 1.000 YARD CLUB

(For the outstanding blocker in the NFL)

1969-Mick Tingelhoff, C 1975-Ron Yarv, T

# **GOLDEN TOE AWARD**

1994- Fuad Reveiz

1998- Gary Anderson

2012- Blair Walsh

# PRO BOWL PLAYERS

1961-Hugh McElhenny, HB; Jerry Reichow, E 1962-Tommy Mason, HB

1963-Tommy Mason, HB; Grady Alderman, T; Rip Hawkins, LB

- 1964-Tommy Mason, HB; Grady Alderman, T; Mick Tingelhoff, C; Fran Tarkenton, QB, Bill Brown, RB
- 1965-Grady Alderman, T; Bill Brown, FB: Fran Tarkenton, QB; Mick Tingelhoff, C
- 1966-Paul Flatley, E; Grady Alderman, T; Milt Sunde, G; Mick Tingelhoff, C
- 1967-Mick Tingelhoff, C; Grady Alderman, T; Bill Brown, FB
- 1968-Mick Tingelhoff, C; Bill Brown, FB; Carl Eller, DE; Jim Marshall, DE; Alan Page, DT
- 1969-Carl Eller, DE; Joe Kapp, OB; Paul Krause, S; Gary Larsen, DT; Jim Marshall, DE; Alan Page DT; Gene Washington, WR; Mick Tingelhoff, C
- 1970-Fred Cox, K; Carl Eller, DE; Karl Kassulke, S; Gary Larsen, DT: Dave Osborn, HB: Alan Page. DT: Gene Washington, WR
- 1971-Carl Eller, DE; Alan Page, DT; Paul Krause, DB; Ron Yary, T; Bob Grim, WR
- 1972-John Gilliam, WR; Paul Krause, DB; Alan Page, DT; Ron Yary, T 1973-Chuck Foreman, RB; John Gilliam, WR; Paul
- Krause, S; Alan Page, DT; Jeff Siemon, LB; Ron Yary, T; \*Carl Eller, DE 1974-Carl Eller, DE; Chuck Foreman, RB; John
- Gilliam, WR; Paul Krause, S; Alan Page, DT; \*Fran Tarkenton, QB; Ron Yary, T 1975-Bobby Bryant, DB: Chuck Foreman, RB: lohn Gilliam, WR; Paul Krause, S; Alan Page, DT;
- Jeff Siemon, LB; \*Fran Tarkenton, QB; Ed White, G; Ron Yary, T 1976-Jeff Siemon, LB; Ed White, G; Ron Yary, T; Sammy White, WR; \*Chuck Foreman, RB;
- \*Fran Tarkenton, QB; \*Alan Page, DT 1977-Matt Blair, LB: Chuck Foreman, RB: leff Siemon, LB; Ed White, G; Sammy White, WR; Ron Yary, T
- 1978-Matt Blair, LB; Ahmad Rashad, WR
- 1979-Matt Blair, LB; Ahmad Rashad, WR
- 1980-Matt Blair, LB; Ahmad Rashad, WR 1981-Matt Blair, LB; Ahmad Rashad, WR; \*Joe Senser, TE
- 1982-Matt Blair, LB
- 1984-lan Stenerud, K
- 1985-Joey Browner, special teams
- 1986-Tommy Kramer, QB; Joey Browner, S; Steve Jordan, TE 1987-Joey Browner, S; Chris Doleman, DE; Scott
- Studwell, LB; Anthony Carter, WR; Steve Jordan, TE; Gary Zimmerman, T
- 1988-Joey Browner, S; Chris Doleman, DE; Carl Lee, CB; Keith Millard, DT; Scott Studwell, LB; Anthony Carter, WR; Steve Jordan, TE; Wade Wilson, QB; Gary Zimmerman, T
- 1989-loev Browner, S: Chris Doleman, DE: Carl Lee, CB; Keith Millard, DT; Steve Jordan, TE; Randall McDaniel, G; Gary Zimmerman, T
- 1990-Joey Browner, S; Chris Doleman, DE; Carl Lee, CB; Steve Jordan, TE; Randall McDaniel, G
- 1991-Steve Jordan, TE; Randall McDaniel, G; Henry Thomas, NT 1992-Chris Doleman DE: Randall McDaniel G:
- Audray McMillian, CB: Todd Scott, S: Henry Thomas, DT; Gary Zimmerman, 1
- -Cris Carter, WR; Chris Doleman, DE; Randall McDaniel, G; John Randle, DT 1994-Cris Carter, WR; Jack Del Rio, LB;
- Randall McDaniel, G; Warren Moon, OB; John Randle, DT; Fuad Reveiz, K 1995-Cris Carter, WR; Randall McDaniel, G; Warren
- Moon QB; John Randle, DT 1996-Cris Carter, WR; Randall McDaniel, G; John
- Randle, DT 1997-Cris Carter, WR; Randall McDaniel, G; John Randle, DT; Todd Steussie, T
- 1998-Gary Anderson, K; Cris Carter, WR; Jeff Christy, C; Randall Cunningham, QB; \*Ed McDaniel, LB; Randall McDaniel, G; Randy Moss, WR; John Randle, DT; Robert Smith, RB; Todd Steussie, T
- 1999-Mitch Berger, P; Cris Carter, WR; Jeff Christy, C; Randall McDaniel, G; Randy Moss, WR

- 2000-Matt Birk C. Cris Carter WR: Daunte Culpepper, QB; Robert Griffith, S; \*Randy Moss, WR; \*Robert Smith, RB; Korey Stringer,
- 2001-\*Matt Birk, C; Byron Chamberlain, TE
- 2002-Michael Bennett, RB; \*Randy Moss, WR 2003-Matt Birk, C; Corey Chavous, S;
- Daunte Culpepper, QB; \*Randy Moss, WR 2004–Matt Birk, C: Daunte Culpepper, QB: **Kevin** Williams, DT
- 2005-Koren Robinson, KR; Darren Sharper, S 2006-Matt Birk, C; Steve Hutchinson, G; Kevin Williams, DT; Pat Williams, DT
- 2007-Matt Birk, C; Steve Hutchinson, G; Adrian Peterson, RB; Tony Richardson, FB; Darren Sharper, S; Kevin Williams, DT; Pat Williams, DT
- 2008-Jared Allen, DE; Steve Hutchinson, G; Adrian Peterson, RB; Kevin Williams, DT; Pat Williams, DT; Antoine Winfield, CB
- 2009-lared Allen, DE: Heath Farwell, LB: \*Brett Favre, QB; \*Percy Harvin, WR/KR; Steve Hutchinson, G; \*Bryant McKinnie, T; Adrian Peterson, RB; \*Sidney Rice, WR; \*Kevin Williams, DT; \*Antoine Winfield, DB
- 2010-\*E.J. Henderson, LB; Adrian Peterson, RB; \*Kevin Williams, DT; Antoine Winfield, CB
- 2011-Jared Allen, DE; Chad Greenway, LB 2012–Jared Allen, DE; Jerome Felton, FB; Chad Greenway, LB; Matt Kalil, T; Adrian Peterson, RB; Kyle Rudolph, TE; Blair Walsh, K
- 2013-Cordarrelle Patterson, KR; \*Adrian Peterson, RB 2015-Anthony Barr, LB; Teddy Bridgewater, QB; Everson Griffen, DE; Adrian Peterson, RB;
- Harrison Smith, S. 2016- Anthony Barr, LB; Everson Griffen, DE; Linval Joseph, DT; Cordarrelle Patterson, KR; Xavier Rhodes, CB; Harrison Smith, S
- 2017- \*Anthony Barr, LB; \*Everson Griffen, DE; Linval Joseph, DT; Xavier Rhodes, CB; Kyle Rudolph, TE: Harrison Smith. S: Adam Thielen, WR
- 2018- Anthony Barr, LB: Danielle Hunter, DE: Harrison Smith, S; Adam Thielen, WR 2019- Dalvin Cook, RB; Kirk Cousins, QB; Everson
- Griffen, DE; C.J. Ham, FB; Danielle Hunter, DE; Eric Kendricks, LB; Xavier Rhodes, CB; Harrison Smith, S
- 2020^- Dalvin Cook, RB: Justin Jefferson, WR 2021- Dalvin Cook, RB; Justin Jefferson, WR; Harrison Smith, S; Brian O'Neill, T; Kirk Cousins, QB

# Bold - Starter

^Pro Bowl hosted virtually through Madden NFL 21

\*Did not play AP-Associated Press; CPFN-College & Pro Football Newsweekly; FD-Football Digest; FN-Football News; NEA-Newspaper Enterprise Assoc.; PFW-Pro Football Weekly; PFWA-Pro Football Writers of America; SI-Sports Illustrated; TSN-The Sporting News; UPI-United Press International; USA-USA Today



loev Browner went to 6 consecutive Pro Bowls for the Vikings from 1985-90.

# **VIKINGS PRO BOWL HONOREES**

# MOST PRO BOWL SEASONS

Harrison Smith, S

MOS	T PRO BOWL SEASONS	
11	Randall McDaniel, G	1989-99
9	Alan Page, DT	1968-76
8	Cris Carter, WR	1993-00
7	Ron Yary, T	1971-77
7	Adrian Peterson, RB	2007-10, '12-13, '15
6	Joey Browner, S	1985-90
6	Matt Blair, LB	1977-82
6	Chris Doleman, DE	1987-90, '92-93
6	Carl Eller, DE	1968-71, '73-74
6	Paul Krause, S	1969, '71-75
6	Steve Jordan, TE	1986-91
6	John Randle, DT	1993-98
6	Mick Tingelhoff, C	1964-69
6	Matt Birk, C	2000-01, '03-04, '06-07
6	Kevin Williams, DT	2004, '06-10



The Vikings had 6 players earn Pro Bowl honors in 1977: Chuck Foreman, Ed White and Sammy White (back row); Ron Yary, Matt Blair and Jeff Siemon (front row).

# MOST PRO BOWL STARTS

11	Randall McDaniel, G	1989-99
7	Alan Page, DT	1968-71, '73-75
7	Ron Yary, T	1971-77
6	John Randle, DT	1993-98
5	Chris Doleman, DE	1987-90, '92
5	Adrian Peterson, RB	2007-09, '12, '15

# **VIKINGS PRO BOWL MVPs**

Fran Tarkenton, QB	1964
Ahmad Rashad, WR	1978
Randy Moss, WR	1999
Adrian Peterson, RB	2007
Kyle Rudolph, TE	2012



Fred Cox (#14) was the first Vikings kicker to earn Pro Bowl honors, joining (L-R) Karl Kassulke, Gene Washington, Carl Eller, Gary Larsen, Alan Page and Dave Osborn in 1970.

# **VIKINGS RETIRED JERSEY NUMBERS**

2015-19, '21

#10 - QB Fran Tarkenton- Retired October 7, 1979

#88 - DT Alan Page- Retired September 25, 1988 #70 - DE Jim Marshall- Retired November 28, 1999 #77 - T Korey Stringer- Retired November 19, 2001

#53 - C Mick Tingelhoff- Retired November 25, 2001

#80 - WR Cris Carter- Retired September 14, 2003





Mick Tingelhoff



Alan Pag



Jim Marshall



**Korey Stringer** 



Fran Tarkenton



Cris Carter

# WALTER PAYTON NFL MAN OF THE YEAR

A pair of Vikings players have earned the highest honor bestowed upon an NFL player for his work off the field, the Walter Payton Man of the Year award. Cris Carter earned the trophy in 1999 before it was renamed for Payton and Madieu Williams was the recipient in 2010.

1999		Cris Carter
2010	Madiei	Williams د

# **KOREY STRINGER GOOD GUY AWARD**

In 2001 the Twin Cities chapter of the Pro Football Writers of America awarded the first Korey Stringer Good Guy Award in honor of the late Vikings lineman. The award is voted on annually by members of the Twin Cities media and presented to the Vikings player who is the most cooperative and has the best

attitude	with the media.
2001	Byron Chamberlain, TE
2002	Matt Birk, C
2003	Daunte Culpepper, QB
2004	Daunte Culpepper, QB
2005	Koren Robinson, WR
2006	Antoine Winfield, CB
2007	Ben Leber, LB

2008	Bobby Wade, WR
2009	Visanthe Shiancoe,
2010	Ben Leber, LB
2011	Percy Harvin, WR
2012	Chad Greenway, LB
2013	Kevin Williams, DT
2014	Brian Robison, DE

2015 Captain Munnerlyn, CB 2016 Captain Munnerlyn, CB 2017 Adam Thielen, WR 2018 Latavius Murray, RB 2019 Anthony Harris, S 2020 Dalvin Cook, RB 2021 Justin Jefferson, WR




# **ED BLOCK COURAGE AWARD**

Each year, the Ed Block Courage Awards honors those National Football League players who exemplify commitments to the principles of sportsmanship and courage. This award is unique in that the recipients are selected solely by a vote of their teammates.

1984	Steve Riley, T
1985	Keith Nord, S
1986	Walker Lee Ashley, LB
1987	Scott Studwell, LB
1988	Leo Lewis, WR
1989	Jim Gustafson, WR
1990	Gary Zimmerman, T
1991	Terry Allen, RB
1992	Darrin Nelson, RB
1993	Henry Thomas, DT
1994	Cris Carter, WR
1995	John Randle, DT
1996	Scottie Graham, RB

1997	Robert Smith, RB
1998	Randall Cunningham, QB
1999	Robert Griffith, S
2000	Gary Anderson, K
2001	Daunte Culpepper, QB
2002	Lewis Kelly, G
2003	Eric Kelly, CB
2004	Corey Chavous, S
2005	Koren Robinson, WR
2006	Matt Birk, C
2007	Chad Greenway, LB
2008	Kenechi Udeze, DE
2009	E.J. Henderson, LB



2020 Cam Smith, LB 2021 Anthony Barr, LB



Kenechi Udeze

# VIKINGS COMMUNITY MAN OF THE YEAR

The Vikings long tradition of being active in the community through charitable contributions and activities along with focused attention on youth health, education and welfare is reflected annually when a player is selected to represent the club for the NFL-spongored Walter Payton Man of the Year award.

1996 Walter Payton Man of	
1997	Cris Carter
1998	Cris Carter
1999	Cris Carter
2000	Robert Griffith
2001	Matt Birk
2002	Matt Birk
2003	Matt Birk
2004	Matt Birk
2005	Matt Birk
2006	
2007	Matt Birk
2008	Matt Birk
2009	
2010	Madieu Williams
2011	Chad Greenway
2012	Adrian Peterson
2013	
2014	
2015	
2016	Chad Greenway
2017	Kyle Rudolph
2017 2018	
2018 2019	Kyle Rudolph Kyle Rudolph
2018	Kyle Rudolph Kyle Rudolph





Robert Griffith (far right, top photo) joined at a school visit by Orlando Thomas and Korey Stringer. Matt Birk (bottom photo) welcomed a student group to Winter Park.

# **NFL TEAMS OF THE DECADES**

# \*\*All-Decade Teams chosen by the Pro Football Hall of Fame\*\*

# 1960s ALL-DECADE TEAM OFFENSE

SE - Del Shofner

SE - Charley Taylor

FL - Gary Collins

FL - Boyd Dowler

TE - John Mackey

T - Bob Brown

T - Forrest Gregg

T - Ralph Neely

G - Gene Hickerson

G - Jerry Kramer

G - Howard Mudd G - Jim Ringo

QB - Sonny Jurgenson

OB - Bart Starr

QB - Johnny Unitas

HB - John David Crow

HB - Paul Hornung

HB - LeRoy Kelly

HB - Gale Savers

FB - Jim Brown

FB - Jim Taylor K - Jim Bakken

K - Jim Bakken

# DEFENSE

DE - Doug Atkins

DE - Willie Davis DE - Deacon Jones

DT - Alex Karras

DT - Bob Lilly

DT - Merlin Olsen

LB - Dick Butkus

LB - Larry Morris

LB - Ray Nitschke

LB - Tommy Nobis

LB - Dave Robinson

CB - Herb Adderly

CB - Lem Barney

CB - Bobby Boyd

S - Willie Wood

S - Eddie Meador

S - Larry Wilson

# SPECIALISTS

P - Don Chandler

# 1970s ALL-DECADE TEAM

# **OFFENSE**

WR - Harold Carmichael

WR - Drew Pearson

WR - Lynn Swann

WR - Paul Warfield

TE - Dave Casper

TE - Charlie Sanders T - Dan Dierdorf

T - Art Shell

T - Rayfield Wright

T - RON YARY

G - Joe DeLamielleure

G - John Hannah

G - Larry Little

G - Gene Upshaw

C - Jim Langer

C - Mike Webster

QB - Terry Bradshaw

QB - Ken Stabler

QB - Roger Staubach

RB - Earl Campbell

RB - Franco Harris

RB - Walter Payton RB - O.J. Simpson

K - Garo Yepremian

K - Jim Bakken

# DEFENSE

# **DE - CARL ELLER**

DE - L.C. Greenwood

DE - Harvey Martin

DE - Jack Youngblood

DT - Joe Greene

DT - Bob Lilly

DT - Merlin Olsen

DT - ALAN PAGE

LB - Bobby Bell

LB - Robert Brazile

LB - Dick Butkus

LB - Jack Ham

LB - Ted Hendricks

LB - Jack Lambert

CB - Willie Brown

CB - Jimmy Johnson

CB - Roger Wehrli

CB - Louis Wright

S - Dick Anderson

S - Cliff Harris

S - Ken Houston

S - Larry Wilson

**SPECIALISTS** 

P - Ray Guy

# 1980s ALL-DECADE TEAM

OFFENSE

WR - Jerry Rice

WR - Steve Largent WR - James Lofton

WR - Art Monk

TE - Kellen Winslow

TE - Ozzie Newsome

T - Anthony Munoz T - Iim Covert

T - GARY ZIMMERMAN

T - loe lacoby

G - John Hannah

G - Russ Grimm

G - Bill Fralic

G - Mike Munchak

C - Dwight Stephenson

C - Mike Webster

QB - Joe Montana

QB - Dan Fouts

RB - Walter Payton

RB - Eric Dickerson

RB - Roger Craig

RB - John Riggins

# DEFENSE

DE - Reggie White

DE - Howie Long

DE - Lee Roy Selmon

DE - Bruce Smith

DT - Randy White DT - Dan Hampton

DT - Dave Butz

**DT - KEITH MILLARD** 

LB - Mike Singletary

LB - Lawrence Taylor

LB - Ted Hendricks LB - lack Lambert

LB - Andre Tippett

LB - John Anderson

LB - Carl Banks

CB - Mike Haynes

CB - Mel Blount

CB - Frank Minnifield

CB - Lester Hayes S - Ronnie Lott

S - Kenny Easley

S - Deron Cherry

**S - JOEY BROWNER** S - Nolan Cromwell

**SPECIALISTS** 

P - Sean Landeta P - Reggie Roby

K - Morten Andersen K - Gary Anderson

K - Eddie Murray PR - Billy Johnson

PR - John Taylor KR - Mike Nelms

KR - Rick Upchurch



CARL ELLER



**GARY ZIMMERMAN** 



**KEITH MILLARD** 



**JOEY BROWNER** 



# **NFL TEAMS OF THE DECADES**

\*\*All-Decade Teams chosen by the Pro Football Hall of Fame\*\*

1990s ALI	-DECADE TEAM
OFFENSE	

# **WR - CRIS CARTER**

WR - Jerry Rice

WR - Tim Brown

WR - Michael Irvin

TE - Shannon Sharpe

TE - Ben Coates T - William Roaf

T - GARY ZIMMERMAN

T - Tony Boselli

T - Richmond Webb

G - Bruce Matthews G - RANDALL McDANIEL

G - Larry Allen

G - Steve Wisniewski

C - Dermontti Dawson

C - Mark Stepnoski

QB - John Elway

QB - Brett Favre

RB - Barry Sanders

RB - Emmitt Smith

RB - Terrell Davis

RB - Thurman Thomas

# DEFENSE

DE - Bruce Smith

DE - Reggie White

**DE - CHRIS DOLEMAN** 

DE - Neil Smith

DT - Cortez Kennedy

DT - JOHN RANDLE

DT - Warren Sapp

DT - Bryant Young

LB - Kevin Greene

LB - Junior Seau

LB - Derrick Thomas

LB - Cornelius Bennett

LB - Hardy Nickerson

LB - Levon Kirkland CB - Deion Sanders

CB - Rod Woodson

CB - Darrell Green

CB - Aeneas Williams

S - Steve Atwater

S - LeRoy Butler S - Carnell Lake

S - Ronnie Lott

# SPECIALISTS

P - Darren Bennett P - Sean Landeta

K - Morten Andersen

**K - GARY ANDERSON** 

PR - Deion Sanders

PR - Mel Gray

KR - Michael Bates

KR - Mel Gray

# 2000s ALL-DECADE TEAM

# OFFENSE

**WR - RANDY MOSS** WR - Marvin Harrison

WR - Torry Holt

WR - Terrell Owens

TE - Tony Gonzalez

TE - Antonio Gates

T - Walter Jones

T - Jonathan Ogden

T - Orlando Pace

T - Willie Roaf

G - Alan Faneca

**G - STEVE HUTCHINSON** 

G - Larry Allen

G - Will Shields

C - Kevin Mawae

C - Olin Kreutz

OB - Tom Brady

QB - Peyton Manning

RB - LaDainian Tomlinson

RB - Edgerrin James

RB - Shaun Alexander

RB - Jamal Lewis

FB - Lorenzo Neal

# DEFENSE

DE - Dwight Freeney

DE - Michael Strahan

DE - Julius Peppers

DE - Jason Taylor

DT - Warren Sapp

DT - Richard Seymour

DT - La'Roi Glover

**DT - KEVIN WILLIAMS** 

LB - Derrick Brooks

LB - Ray Lewis

LB - Brian Urlacher

LB - Joey Porter

LB - Zach Thomas

LB - DeMarcus Ware

CB - Champ Bailey

CB - Charles Woodson

CB - Ronde Barber

CB - Ty Law

S - Darren Sharper S - Ed Reed

S - Brian Dawkins

S - Troy Polamalu **SPECIALISTS** 

# P - Shane Lechler

P - Brian Moorman

K - Adam Vinatieri K - David Akers

PR - Dante Hall PR - Devin Hester

KR - Josh Cribbs KR - Dante Hall

# 2010s ALL-DECADE TEAM

OFFENSE

WR - Antonio Brown

WR - Larry Fitzgerald WR - Calvin Johnson

WR - Julio Jones

TE - Rob Gronkowski

TE - Travis Kelce T - Jason Peters

T - Tyron Smith

T - Joe Staley

T - Joe Thomas

G - Jahri Evans

G - Logan Mankins

G - Zach Martin

G - Marshal Yanda

C - Alex Mack C - Maurkice Pouncey

OB - Tom Brady

QB - Aaron Rodgers

**RB - ADRIAN PETERSON** 

RB - Frank Gore

RB - Marshawn Lynch

RB - LeSean McCoy Flex - Darren Sproles

# DEFENSE

DE - Calais Campbell

DE - Cameron Jordan

DE - Julius Peppers

DE - J.J. Watt

DT - Geno Atkins

DT - Fletcher Cox DT - Aaron Donald

DT - Ndamukong Suh

LB - Chandler Jones

LB - Luke Kuechly

LB - Khalil Mack

LB - Von Miller

LB - Bobby Wagner

LB - Patrick Willis

CB - Patrick Peterson

CB - Darrelle Revis

CB - Richard Sherman S - Eric Berry

S - Earl Thomas

S - Eric Weddle

DB - Chris Harris DB - Tyrann Mathieu

# SPECIALISTS

P - Johnny Hecker P - Shane Lechler

K - Stephen Gostkowski K - Justin Tucker

PR - Tyreek Hill PR - Darren Sproles

KR - Devin Hester

**KR - CORDARRELLE PATTERSON** 





KEVIN WILLIAMS



**JOHN RANDLE** 



# HOMES OF THE VIKINGS









The Vikings played their home games for 21 seasons (1961-81) at Metropolitan Stadium and for 32 seasons (1982-2013) at Mall of America Field at the Hubert H. Humphrey Metrodome. The Vikings then moved outdoors to the campus of the University of Minnesota for 2 seasons (2014-15) while U.S. Bank Stadium was being constructed. Ground breaking for the new facility took place in December 2013 and the Vikings played the 1st game there in the 2016 preseason opener on August 28 vs. San Diego. U.S. Bank Stadium hosted Super Bowl LII and the 2019 NCAA Men's Final Four.

The Vikings have called four stadiums "home" in their 62-season history: Metropolitan Stadium in Bloomington, Mall of America Field at the Hubert H. Humphrey Metrodome in Minneapolis, TCF Bank Stadium on the campus of the University of Minnesota and U.S. Bank Stadium, located on the same site as the Metrodome in Minneapolis. On Sept. 10, 1961, the Vikings played their first-ever home game, a 21-17 preseason loss to the L.A. Rams at Metropolitan Stadium. Over 21 seasons the Vikings compiled a 97-59-4 record, including playoffs, at Met Stadium and possessed one of the most dominant home field advantages in professional football. On Dec. 20, 1981, the Vikings played the last game at the Met, a 10-6 loss to the Kansas City Chiefs. Capacity of the Met was 48,446 in the stadium's final year. The Vikings played their last season in the Metrodome in 2013 after the passage of a new stadium bill. The new Vikings stadium, U.S. Bank Stadium, was built on the Metrodome site with the Vikings playing their home games on the University of Minnesota's campus at TCF Bank Stadium from 2014-15.

The Vikings moved indoors in 1982 to the Metrodome in downtown Minneapolis. Seating capacity for the Metrodome was 64,134. In 32 seasons at the Metrodome the Vikings owned a 168-92 record, which includes a 6-4 mark in NFL playoff action. The 2013 season marked 32nd campaign in the Metrodome, 11 seasons longer than the Vikings played at Metropolitan Stadium. The Metrodome had been host to many marquee sporting events, including Super Bowl XXVI, the 1987 and 1991 World Series, the 1985 Major League Baseball All-Star Game, the 1992 and 2001 NCAA Final Four basketball tournaments and the 1998 NFC Championship Game. The Metrodome also hosted NCAA Men's Basketball Regionals in 2000, 2003 and 2005.

During their two-year stay at TCF Bank Stadium, which has a capacity of 54,000, the Vikings had an 11-5 regular season record, giving them the highest win percentage all-time among teams in a temporary stadium and became the only team to secure a playoff berth while playing in a temporary stadium. The final game played at TCF Bank Stadium, a Wild Card Playoff game vs. Seattle (1/10/16) was the coldest game in Vikings history and the 3rd-coldest game in NFL history with a kickoff temperature of minus-6 Fahrenheit.

U.S. Bank Stadium hosted the first regular season game on Sept. 18, 2016 in prime time matchup vs. Green Bay, a 17-14 Vikings win. Vikings TE Kyle Rudolph scored the 1st TD for the club in their new home on a pass from Sam Bradford against the Packers. The 1st playoff game in the stadium was one for the ages, a 29-24 win over New Orleans in the Divisional Round with the winning TD coming on a 61-yard pass to Stefon Diggs on the final play of the game. The Packers game on 12/23/19 drew a record home crowd of 67;157.

# Metropolitan Stadium

First Vikings Regular Season Game: vs. Chicago (9/17/61), 37-13 Vikings win

Total Vikings Home Record at Met Stadium: 97-59-4 (.606), 160 games (regular season/playoffs)

# Mall of America Field at the Hubert H. Humphrey Metrodome

First Vikings Regular Season Game: vs. Tampa Bay (9/12/82), 17-10 Vikings win

Total Vikings Home Record at Metrodome: 168-92-0 (.646), 260 games (regular season/playoffs)

TCF Bank Stadium

First Vikings Regular Season Game: vs. Chicago Bears (12/20/10), 40-14 Vikings loss

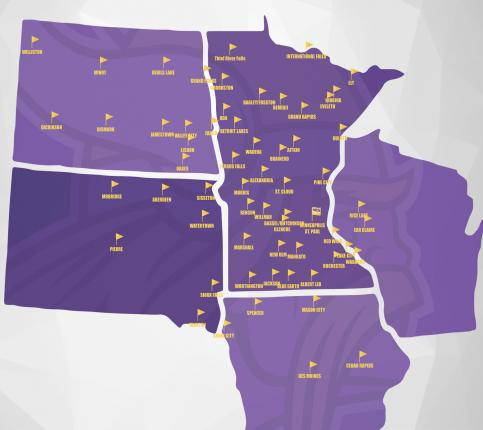
Total Vikings Home Record at TCF Bank Stadium: 11-7 (.611),18 games (regular season/playoffs)

U.S. Bank Stadium

First Vikings Regular Season Game: Green Bay Packers (9/18/16), 17-14 Vikings win

Total Vikings Home Record at U.S. Bank Stadium: 31-16 (.659),47 games (regular season/playoffs)





# ON AIR EVERYWHERE THE NFL'S LARGEST RADIO NETWORK

**WWW KFAN COM** 

2022 MINNESOTA VIKINGS

# EXTRA POINTS



# VIKINGS TRAINING CAMP TRADITION

Since 2018, the Minnesota Vikings have held their summer Training Camp at Twin Cities Orthopedics Performance Center in Eagan. Prior to that, the Vikings spent the previous 52 years on the campus of Minnesota State Mankato after hosting camp at Bemidji State from 1961-65.
















Since 2018, the Vikings have held training camp at TCO Performance Center after spending their summers on the campus of Bemidji State University (1961-65) and Minnesota State University (1966-2017).

# MINNESOTA VIKINGS RADIO NETWORK VOICES OF THE VIKINGS

Entering his 21st season in 2022 as the Vikings radio play-by-play voice is KFAN radio morning personality Paul Allen. Joining Allen as the color commentator is former Vikings LB and coach Pete



Allen's run started when he became the Vikings Internet webcast play-by-play voice during the 2000 season, and called one Vikings game during the 2001 season. Since that game, he has become the "Voice of the Vikings."

Bercich returns for his 17th season with the broadcast in 2022 and brings a decade of NFL experience from the field and sideline. A seventh-round draft pick by the Vikings in 1994, Bercich overcame the odds and played for the team from 1995-2000. A standout special teamer, Bercich parlayed his knowledge of the game into a coaching job with the team from 2002-05.

Entering his seventh season as part of the Vikings Radio Network broadcast, former Vikings LB Ben Leber reports on the game from the sideline and joins the head coach and players in the postgame segment. Leber played for the Vikings from 2006-10 and has been a regular contributor to KFAN and VEN.

KFAN-FM (100.3) and KTLK-AM (1130 AM) serve as the flagship stations for the Minnesota Vikings Radio Network, which includes outlets in five states.

# MINNESOTA

MINNESUIA		
MARKET	STATION	FREQUENCY
Twin Cities	KFAN-FM	100.3
Twin Cities	KTLK-AM	1130
Ada	KRJB-FM	106.5
Aitkin	KKÍN-FM	94.3
Albert Lea	KQPR-FM	96.1
Alexandria	KIKV-FM	100.7
Bagley/Fosston	KKCQ-FM	96.7
Benson	KSCR-FM	93.5
Bemidji	KBUN-AM	1450
Blue Earth		
Brainerd	KBLB-FM	93.3
Brainerd	KBLB-AM	1380
Crookston	KROX-FM	105.7
Dassel-Cokato	KARP-FM	106.9
Detroit Lakes		
Detroit Lakes	KDLM-AM	1340
Duluth	WEBC-AM	560
Duluth		
Ely		
Eveleth		
Fergus Falls	KBRF-AM	1250
Fergus Falls		
Grand Rapids		
Glencoe		
Hibbing		
Int'l Falls		
Jackson		
Marshall		
Mankato		
Mankato		
Pine City		
Rochester		
Rochester		
Saint Cloud		
Saint Cloud		
Wabasha		
Wadena		
Willmar		
Worthington	KWOA-AM	730
IOWA		

# **NORTH DAKOTA**

Diemarck	KFYR-AM	E20
	KDLR-AM	
Dickinson	KLTC-AM	1460
Fargo	KRWK-FM	101.9
Fargo	KVOX-AM	740
Jamestown	KXGT-FM	98.3
Lisbon	KQLX-FM	106.1
Minot	KRRZ-AM	1390
Oakes	KDDR-AM	1220
Valley City	KOVC-AM	1490
Williston	KEYZ-AM	660

# **SOUTH DAKOTA**

Aberdeen	KMOM-FM	.105.5
Mobridge	KMLO-FM	.100.7
Pierre	KPLO-FM	94.5
Sisseton	KBWS-FM	.102.9
Sioux Falls	KWSN-AM	1230
Watertown	KPHR-FM	.106.3
Yankton	WNAX-AM	570

# WISCONSIN

Eau Claire	WMEQ-AM	880
Rice Lake	WKFX-FM	99.1

Cedar Rapids	WMT-AM	600
	KXNO-AM	
Mason City	KLKK-FM	103.7
Sioux City	KMNS-AM	620
Spencer	KICD-AM	1240

# VIKINGS ENTERTAINMENT NETWORK KEEPS FANS IN THE GAME

Vikings Entertainment Network (VEN) is the umbrella for all Vikings content and entertainment initiatives, including preseason TV, team TV shows, Vikings.com, social media, in-stadium programming as well as the Minnesota Vikings Cheerleaders (MVC), Skol Line Drum Team and Viktor the Viking.

The VEN move into Twin Cities Orthopedics Performance Center and the TCO Studios enabled the Vikings to connect with fans like never before, including through a live

The prime space inside Twin Cities Orthopedics Performance Center provides various settings for different types of content, an expansion of the already robust lineup of offerings from Vikings Entertainment Network and new content.



JETWORK

"Vikings fans have consistently engaged with the inside access that VEN strives to provide, and we have a responsibility to continue to meet or exceed their programming demands," said Vikings Vice President of Content and Production Bryan Harper. "TCO Studios has provided tremendous opportunities to deliver on those demands with meaningful content for our fans."

The TCO Studios 1,750-square-foot main studio space features four scenic arrangements.

- 1. The main desk is positioned in front of a 3X3 video wall for traditional broadcasts.
- 2. An informal area for more relaxed content is positioned in front of a 2X2 video wall.
- 3. A social/interactive area features an 86-inch touchscreen.
- 4. A stand-up area features three vertical screens that can be combined.

TCO Studios' main space can connect with the auditorium that is used by the Vikings for team meetings by raising an operable acoustic wall. This versatility creates an incredible set-up for the live show and allows TCO Studios to operate as a stage for other special events.







# NAMING RIGHTS





# FOUNDING PARTNERS















# SIGNIFICANT PARTNERS



































# 2022 COMMUNICATIONS STAFF



JEFF ANDERSON **Executive Vice President & Chief Communications Officer** 612-247-4482 andersonj@vikings.nfl.net



JON EKSTROM Director. Communications 612-418-6265 ekstromj@vikings.nfl.net



SAM NEWTON **Senior Football** Communications Manager 612-965-4712 newtons@vikings.nfl.net



**CARLY BONK** Communications Manager 612-718-4093 bonkc@vikings.nfl.net

INTERVIEW REQUESTS: All interview requests for Minnesota Vikings players, coaches, executives or staff members should be directed to the Communications Department. Contact Vikings Communications for the most updated media schedules and policies. For credential information, contact Jon Ekstrom or Carly Bonk.

VIKINGS MEDIA SITE: vikings.1rmg.com. Visit the media site for press releases, schedules and information regarding covering the team.



TAYLOR GARNER Communications Coordinator 612-214-5330 garnert@vikings.nfl.net



**BOB HAGAN** Sr. Media/Historical Advisor 612-327-7069 haganb@vikings.nfl.net



RYAN GALBIERZ Communications Associate 651-350-8201 galbierzr@vikings.nfl.net

# SOCIAL MEDIA CHANNELS



MINNESOTA VIKINGS



**@VIKINGS** 



**@VIKINGS** 



@VIKINGSPR



**@VIKINGS** 

# **GJALLARHORN SOUNDERS**

NAME	GAME	DESCRIPTION  Legendary Vikings Mascot Gjallarhorn Creator Citizen Responder to I-35 Bridge Collapse Vikings Ring of Honor RB Vikings Pro Football Hall of Fame Coach Vikings Ring of Honor Coach Vikings Pro Football Hall of Fame DE Honored War Veteran Wild All-Star Right Wing 1. Twins All-Star Cather  Olympic Medalist - Wrestling
HUD Meeas TI lohnson	8/10 - Rams	Legendary Vikings Mascot Giallarhorn Creator
Rick Kraft	9/9 - Falcons	Citizen Responder to I-35 Bridge Collapse
Chuck Foreman	9/30 - Packers	Vikings Ring of Honor RB
Bud Grant	10/28 - Eagles	Vikings Pro Football Hall of Fame Coach
Carl Eller	11/4 - Clidigers	Wikings Pro Football Hall of Fame DF
lohn Kriesel	12/2 - Lions	Honored War Veteran
Mark Parrish	12/17 - Bears	Wild All-Star Right Wing
oe Mauer	12/23 - Washingtor	1 Iwins All-Star Latcher
nennis Koslowski	8/8 - Seahawks	Olympic Medalist - Wrestling Brainerd High School Football Coach Vikings Linebacker Vikings Safety Son of Former Vikings Linebacker International Tennis Pro Olympic Gold Medalist - Gymnastics Vikings Pro Football Hall of Fame DT Vikings Pro Football Hall of Fame S and NFL record holder with 81 interceptions Representing Vikings Fans Vikings Running Back
Ron Stolski	8/23 - Steelers	Brainerd High School Football Coach
leath Farwell	9/14 - Colts	Vikings Linebacker
Robert Griffith	9/21 - Panthers	Vikings Safety
Mardy Fish	11/2 - Texans	International Tennis Pro
Shawn Johnson	11/9 - Packers	Olympic Gold Medalist - Gymnastics
ohn Randle	11/30 - Bears	Vikings Pro Football Hall of Fame DT
Zaul Krause	12/21 - Falcons	VIKINGS Pro FOOTDAII HAII OT FAME 5 AND NFL record noider with 81 interceptions
Robert Smith	1/4 - Eagles	Vikings Running Back
2009	,	
rv Cross	8/21 - Chiefs	Former Sportscaster and NFL Player
RUTUS BESS	9/4 - LOWDOYS	VIKINGS LOTNETDACK Vikings Ding of Honor DE
Randall McDaniel	10/5 - Packers	Vikings Ring of Hollof BE
3rock Lesnar	10/18 - Ravens	UFC Heavyweight Champion / Gopher
apt. Dustin Snare	11/15 - Lions	MN National Guard Soldier / Live from Iraq
.om Kelly	11/22 - Seanawks	Former Sportscaster and NFL PlayerVikings CornerbackVikings Cing of Honor DEVikings Pro Football Hall of Fame GUFC Heavyweight Champion / GopherMN National Guard Soldier / Live from IraqTwins ManagerVikings Ring of Honor MemberVikings Center and Pro Football Hall of FamerHockey Legend / Olympic Gold MedalistVikings Quarterback
Mick Tingelhoff	12/13 - Bengals	Vikings Center and Pro Football Hall of Famer
Veal Broten	1/3 - Giants	Hockey Legend / Olympic Gold Medalist
oe Kapp	1/17 - Cowboys	Vikings Quarterback
<b>2010</b> Stu Vojat	8/28 - Seahawks	Vikings Tight End
Greg Coleman	9/2 - Broncos	Vikings Punter
ene Washington	9/19 - Dolphins	Vikings Wide Receiver
Mike Morris	9/26 - Lions	Vikings Tight EndVikings PunterVikings Wide ReceiverVikings Wide ReceiverVikings Long SnapperTwins First BasemanVikings Wide ReceiverVikings Wide ReceiverVikings Trainer and Ring of Honor MemberVikings Linebacker
Sidney Dice	10/1/ - COWDOYS	Wikings Wide Receiver
Fred Zamberletti	11/21 - Packers	Vikings Trainer and Ring of Honor Member
eff Siemon	12/5 - Bills	Vikings Linebacker
2011 Dish Frahm	0/27 Combous	Local C13 / Domo Doof Donais
IT Brown	6/2/ - COWDOYS 9/1 - Texans	
Mona Dohman	9/18 - Buccaneers	Minnesota Public Safety Commissioner
Fred Cox	9/25 - Lions	Vikings Kicker
Tubby Smith	10/9 - Lardinais	Uopners Basketball Loach
Stan "Krusher" Kowalski	11/20 - Raiders	Minnesota U.S. Navy World War II Veteran / Pro Wrestling Icon
Paul Molitor	12/4 - Broncos	St. Paul Native / Baseball Hall of Famer
Kevin Love	12/18 - Saints	Minnesota Timberwolves All-Star
Buttn Clayman <b>2012</b>	1/1 - Bears	Local 512 / Dome Roof RepairFrozen Four MVP / U of M DuluthFrozen Four MVP / U of M DuluthMinnesota Public Safety CommissionerVikings KickerCophers Basketball CoachVikings Pro Football Hall of Fame DEMinnesota U.S. Navy World War II Veteran / Pro Wrestling IconSt. Paul Native / Baseball Hall of FamerMinnesota Timberwolves All-StarRepresenting Vikings Fans
ack Jablonski	8/17 - Bills	Inspirational Injured Hockey Player
red Brown	8/24 - Chargers	Vikings Running Back
Larry Spooner	9/9 - Jaguars	Representing Vikings Fans Stadium Push Hollywood Actor / Vikings Fan
Flin Saunders	10/7 - Titans	NBA Coach / Gonher Alumnus
uan Berenguer	10/21 - Cardinals	Minnesota Twins Pitcher
Matt Blair	10/25 - Buccaneers	Vikings Ring of Honor LB
detty Wall Strontus	11/11- LIONS	Female World War II Aviator
Vicholas David	12/30 - Dears	Inspirational Injured Hockey PlayerVikings Running BackVikings Running BackRepresenting Vikings Fans Stadium PushHollywood Actor / Vikings FanHallywood Actor / Vikings FanMBA Coach / Gopher AlumnusMinnesota Twins PitcherVikings Ring of Honor LBFemale World War II AviatorSt. Johns University Football CoachFinalist on <i>The Voice</i> / Minnesota Native
2013		
eRoy Bendickson	8/9 - Texans	Vikings Season Ticket Holder / ActivistVikings RBGrandson of Hubert H. HumphreyBritish Professional BoxerLynx All-Star / Copher Alumni / OlympianVikings Safety and Ring of Honor memberVikings Pro Football Häll of Fame WRVikings Player PersonnelVikings QuarterbackVikings HOF CoachMinnesota Army National Guard
KICKEY YOUNG	8/29 - Htans	VIKINGS RB Grandson of Hubert H. Humphrey
David Have	9/29 - Steelers	British Professional Boxer
indsay Whalen	10/13 - Panthers	Lynx All-Star / Gopher Alumni / Olympian
oey Browner	10/27 - Packers	Vikings Safety and Ring of Honor member
rry Deichow	11// - Wasnington .	VIKINGS Pro FOOTDAII HAII OT FAME WR Vikings Diaver Personnel
Daunte Culpenner	12/15 - Eagles	Vikings Player Personner
Bud Grant	12/29 - Lions	Vikings HOF Coach
2014		
SSG Patrick Loch	8/8 - Raiders	Minnesota Army National Guard
Milt Sunde	o/10 - Carumais	Gonbers & Vikings Guard
Zach Lavine	9/28 - Falcons	Minnesota Timberwolves Guard
Rose Murphy	10/12 - Lions	Breast Cancer Survivor / Mother of Teddy Bridgewater
Iyrone Larter	11/2 - Washington . 11/23 - Packers	Minnesota Army National GuardNew Stadium Construction WorkerCophers & Vikings GuardMinnesota Timberwolves GuardBreast Cancer Survivor / Mother of Teddy BridgewaterCophers & Vikings SafetyUnited States Army RangerVikings Defensive TackleVikings Defensive Tackle
Garv Larsen	11/30 - Panthers	Vikings Defensive Tackle
erry Kill	12/7 - Jets	University of Minnesota Head Football Coach
Bryán Obadzinski <b>2015</b>	12/28 - Bears	University of Minnesota Head Football Coach Longtime Vikings Fan
ZUIS Obil Houslov	0 /1E Dussanss	
Phil Housley Maddyn Greenway	8/15 - Buccaneers 8/22 - Raiders	NHL Hall Of Famer from St. Paul, Minnesota Daughter of Vikings LB Chad Greenway
Phil Housley Maddyn Greenway Alan Page	8/15 - Buccaneers 8/22 - Raiders 9/20 - Lions	NHL Hall Of Famer from St. Paul, Minnesota Daughter of Vikings LB Chad Greenway Vikings Hall of Fame DT, MN Supreme Court Justice
Phil Housley Maddyn Greenway Alan Page Fran Tarkenton	8/15 - Buccaneers 8/22 - Raiders 9/20 - Lions 9/27 - Chargers	NHL Hall of Famer from St. Paul, Minnesota Daughter of Vikings LB Chad Greenway Vikings Hall of Fame DT, MM Supreme Court Justice Vikings Hall of Fame QB
Phil Housley Maddyn Greenway Alan Page Fran Tarkenton	8/15 - Buccaneers 8/22 - Raiders 9/20 - Lions 9/27 - Chargers 0/18 - Chiefs	NHL Hall of Famer from St. Paul, Minnesota Daughter of Vikings LB Chad Greenway Vikings Hall of Fame DT, MN Supreme Court Justice Vikings Hall of Fame QB The 2015 WNBA Champions
Phil Housley Maddyn Greenway Alan Page Fran Tarkenton	8/15 - Buccaneers 8/22 - Raiders 9/20 - Lions 9/27 - Chargers 10/18 - Chiefs 11/8 - Rams	NHL Hall of Famer from St. Paul, MinnesotaDaughter of Vikings LB Chad GreenwayVikings Hall of Fame DT, MN Supreme Court JusticeVikings Hall of Fame QBThe 2015 WNBA ChampionsArmy Master Sergeant, 34th Infantry Division Minnesota Wild Loals
Phil Housley Maddyn Greenway Alan Page Fran Tarkenton	8/15 - Buccaneers 8/22 - Raiders 9/20 - Lions 9/27 - Chargers 10/18 - Chiefs 11/8 - Rams 11/22- Packers 12/6 - Seahawks.	NHL Hall of Famer from St. Paul, MinnesotaDaughter of Vikings LB Chad GreenwayVikings Hall of Fame OT, MN Supreme Court JusticeVikings Hall of Fame QBThe 2015 WNBA ChampionsThe 2015 WNBA ChampionsArmy Master Sergeant, 34th Infantry DivisionMinnesota Wild GoalieWikings Tackle
Phil Housley	11/6 - Railis 11/22- Packers 12/6 - Seahawks 12/20 - Bears	Ariny Master Sergeatit, Seri infantry DivisionMinnesota Wild Goalie
Phil Housley	11/6 - Railis 11/22- Packers 12/6 - Seahawks 12/20 - Bears	

# **GJALLARHORN SOUNDERS**

2016		
NAME	GAME	DESCRIPTION
		Olympic Medalist and Former Gophers Swimmer
Dave Mansell	9/1 - Rams	Mortenson Construction General Superintendant on U.S. Bank Stadium
Bud Grant	9/18 - Packers	Vikings Head Coach and Pro Football HOFer
Randy Moss	10/3 - Giants	Vikings WR & ESPN Analyst
Tommy Kramer	10/9 - Texans	Vikings QB
Richard Nash	11/6 - Lions	Adjutant General of Minnesota National Guard
Pete Bercich	11/20 - Cardinals	Vikings LB, coach and Vikings Radio Network Analyst
Ron Yary	12/1 - Cowboys	Vikings OT and Pro Football HOFer
Carl Lee		
	1/1/17 - Bears	Minnesota Wild Center
2017		
NAME	GAME	DESCRIPTION
E.J. Henderson	8/27 - 49ers	Vikings LB and Vikings Youth Football Manager
Mark Sharockman	8/31 - Dolphins	Son of Late Vikings CB Ed Sharockman
Randy Moss	9/11 - Saints	Former Vikings WR and Vikings Ring of Honor Inductee
P.J. Fleck	9/24 - Buccaneers	University of Minnesota Head Football Coach
Ahmad Rashad	10/1 - Lions	Former Vikings WR and Vikings Ring of Honor Inductee
Hafpor Bjornsson	10/15 - Packers	Professional Strongman and Actor 'Mountain' on Game of Thrones
Curtis Axel	10/22 - Ravens	Star of World Wrestling Entertainment and Minnesota Native
		Major General of Minnesota National Guard
Robert J. O'Neill	12/17 - Bengals	Member of SEAL Team 6
		United States Army 4-star General
John Randle	1/14/18 - Saints	Pro Football Hall of Famer and Vikings Ring of Honor Member
2018		
NAME	GAME	DESCRIPTION
Joe Berger	8/18 - Jaguars	Vikings Offensive Lineman
Ryan Dungey	8/24 - Seahawks	Motocross/Supercross Champion and Belle Plaine, MN Native
Todd Steussie	9/9 - 49ers	Vikings Pro Bowl T and Member of 1998 Team
Zach Green	9/23 - Bills	Son of the Late Dennis Green on his Ring of Honor Induction Day
		Pro Football HOF, Ring of Honor DE Battling Glioblastoma
Jessie Diggins	10/28 - Saints	Olympic Gold Medalist Cross Country Skiier and Afton, MN Native
Antoine Winfield		
Olympic Lurling Team	11/25 - Packers	2018 Men's Gold Medal Curlers (John Shuster, Tyler George, John Landsteiner, Joe Polo)
Kent Hrbek	12/16 - Dolphins	Twins All-Star 1B, World Series Champion and Bloomington, MN Native
Brad Johnson	12/30 - Bears	Vikings QB
2019		
NAME	CAME	DESCRIPTION
	GAME	
		Childhood Burn Victim, Football Player at Minneapolis North and Mesabi Range JC
		Minnesota Twins Star OF/DH
		Vikings ROH Member, retired after 42 years with organization as player and scout
JIII Mdisildii	3/22 - Raiuers	Marshall with Purple People Eaters teammates Alan Page, Gary Larsen and Carl Eller Vikings DT and 1989 NFL Defensive Player of the Year
Ctore lordon	IU/ I3 - Edgles	Vikings D1 and 1969 NFL Defensive Player of the Year
Steve Juruan	10/24 Washington	
Inko Dotovcon	10/24 - Washington .	Vikings Ring of Honor Inductee and record-setting TE played for team 1982-94
Jake Peterson	10/24 - Washington . 11/17 - Broncos	10-vear U.S. Army veteran and Green Beret
Tyler Johnson	10/24 - Washington . 11/17 - Broncos 12/8 - Lions	10-year U.S. Army veteran and Green Beret Gophers WR from Minneapolis North HS, joined by native Minnesotan senior Gophers
Tyler Johnson Brian Robison	10/24 - Washington 11/17 - Broncos 12/8 - Lions 12/23 - Packers	10-year U.S. Army veteran and Green Beret Cophers WR from Minneapolis North HS, joined by native Minnesotan senior Gophers Vikings DE
Tyler Johnson	10/24 - Washington 11/17 - Broncos 12/8 - Lions 12/23 - Packers	10-year U.S. Army veteran and Green Beret Cophers WR from Minneapolis North HS, joined by native Minnesotan senior Gophers Vikings DE
Tyler Johnson Brian Robison David Dixon	10/24 - Washington 11/17 - Broncos 12/8 - Lions 12/23 - Packers	10-year U.S. Army veteran and Green Beret Cophers WR from Minneapolis North HS, joined by native Minnesotan senior Gophers Vikings DE
Tyler Johnson	10/24 - Washington 11/17 - Broncos 12/8 - Lions 12/23 - Packers 12/29 - Bears	10-year U.S. Army veteran and Green Beret Cophers WR from Minneapolis North HS, joined by native Minnesotan senior Gophers Vikings DE Vikings G
Tyler Johnson	10/24 - Washington 11/17 - Broncos 12/8 - Lions 12/23 - Packers 12/29 - Bears	10-year U.S. Army veteran and Green BeretGophers WR from Minneapolis North HS, joined by native Minnesotan senior GophersVikings DEVikings GDESCRIPTION
Tyler Johnson	10/24 - Wāshington 11/17 - Broncos 12/8 - Lions 12/23 - Packers 12/29 - Bears 	10-year U.S. Army veteran and Green BeretCophers WR from Minneapolis North HS, joined by native Minnesotan senior GophersVikings DEVikings GDESCRIPTIONHorn not sounded in honor of Floyd and others who no longer have a voice due to racism
Tyler Johnson Brian Robison David Dixon  2020 NAME Family of George Floyd Dr. Andrew Olson	10/24 - Wāshington 11/17 - Broncos 12/8 - Lions 	10-year U.S. Army veteran and Green BeretCophers WR from Minneapolis North HS, joined by native Minnesotan senior GophersVikings GVikings GDESCRIPTIONHorn not sounded in honor of Floyd and others who no longer have a voice due to racismBethesda Hospital Medical Director, Minnesota's COVID-19 Response Center
Tyler Johnson Brian Robison David Dixon  2020 NAME Family of George Floyd Dr. Andrew Olson Erika Rucks	10/24 - Wāshington. 11/17 - Broncos	10-year U.S. Army veteran and Green BeretCophers WR from Minneapolis North HS, joined by native Minnesotan senior GophersVikings DEVikings GDESCRIPTIONHorn not sounded in honor of Floyd and others who no longer have a voice due to racismBethesda Hospital Medical Director, Minnesota's COVID-19 Response CenterLymphoma and breast cancer survivor, pediatric nocology nurse at UMN Children's
Tyler Johnson Brian Robison David Dixon  2020 NAME Family of George Floyd Dr. Andrew Olson Erika Rucks Colonel Gregory Fix	.10/24 - Wāshington .11/17 - Broncos .12/8 - Lions. .12/23 - Packers .12/29 - Bears .12/29 - Bears .9/13 - Packers .9/27 - Titans .10/18 - Falcons .11/8 - Lions	10-year U.S. Army veteran and Green BeretCophers WR from Minneapolis North HS, joined by native Minnesotan senior GophersVikings GVikings GDESCRIPTIONHorn not sounded in honor of Floyd and others who no longer have a voice due to racismBethesda Hospital Medical Director, Minnesota's COVID-19 Response CenterLymphoma and breast cancer survivor, pediatric oncology nurse at UMN Children'sCommander of Minnesota's 34th Expeditionary Combat Aviation Brigade
Tyler Johnson Brian Robison David Dixon  2020 NAME Family of George Floyd Dr. Andrew Olson Erika Rucks Colonel Gregory Fix Ryan Burnet	10/24 - Wāshington. 11/17 - Broncos	10-year U.S. Army veteran and Green BeretCophers WR from Minneapolis North HS, joined by native Minnesotan senior CophersVikings DEVikings G DESCRIPTIONHorn not sounded in honor of Floyd and others who no longer have a voice due to racismBethesda Hospital Medical Director, Minnesota's COVID-19 Response CenterLymphoma and breast cancer survivor, pediatric oncology nurse at UMN Children'sCommander of Minnesota's 34th Expeditionary Combat Aviation BrigadeFounder of Northside Boxing Club in NE Minneapolis
Tyler Johnson Brian Robison David Dixon  2020 NAME Family of George Floyd Dr. Andrew Olson Erika Rucks Colonel Gregory Fix Ryan Burnet Adrienne Diercks	.10/24 - Wāshington 11/17 - Broncos 12/28 - Lions 12/23 - Packers 12/29 - Bears 12/29 - Bears 12/29 - Bears 12/29 - Titans 10/18 - Falcons 11/8 - Lions 11/22 - Cowboys 11/22 - Cowboys	10-year U.S. Army veteran and Green BeretCophers WR from Minneapolis North HS, joined by native Minnesotan senior GophersVikings DEVikings GDESCRIPTIONHorn not sounded in honor of Floyd and others who no longer have a voice due to racismBethesda Hospital Medical Director, Minnesota's COVID-19 Response CenterLymphoma and breast cancer survivor, pediatric nocology nurse at UMN Children'sCommander of Minnesota's 34th Expeditionary Combat Aviation BrigadeFounder of Northside Boxing Club in NE MinneapolisFounder and Executive Director of Project Success
Tyler Johnson Brian Robison David Dixon	.10/24 - Wāshington11/17 - Broncos12/8 - Lions12/23 - Packers12/29 - Bears .12/29 - Bears .9/13 - Packers9/13 - Packers10/18 - Falcons .11/8 - Lions11/22 - Cowboys .11/29 - Panthers .12/6 - Jaguars	10-year U.S. Army veteran and Green BeretCophers WR from Minneapolis North HS, joined by native Minnesotan senior GophersVikings GVikings GDESCRIPTIONHorn not sounded in honor of Floyd and others who no longer have a voice due to racismBethesda Hospital Medical Director, Minnesota's COVID-19 Response CenterLymphoma and breast cancer survivor, pediatric oncology nurse at UMN Children'sCommander of Minnesota's 34th Expeditionary Combat Aviation BrigadeFounder of Northside Boxing Club in NE MinneapolisFounder and Executive Director of Project SuccessCEO of All Square
Tyler Johnson Brian Robison David Dixon	.10/24 - Wāshington11/17 - Broncos12/8 - Lions12/23 - Packers12/29 - Bears .12/29 - Bears .9/13 - Packers9/13 - Packers10/18 - Falcons .11/8 - Lions11/22 - Cowboys .11/29 - Panthers .12/6 - Jaguars	10-year U.S. Army veteran and Green BeretCophers WR from Minneapolis North HS, joined by native Minnesotan senior GophersVikings DEVikings GDESCRIPTIONHorn not sounded in honor of Floyd and others who no longer have a voice due to racismBethesda Hospital Medical Director, Minnesota's COVID-19 Response CenterLymphoma and breast cancer survivor, pediatric nocology nurse at UMN Children'sCommander of Minnesota's 34th Expeditionary Combat Aviation BrigadeFounder of Northside Boxing Club in NE MinneapolisFounder and Executive Director of Project Success
Tyler Johnson Brian Robison David Dixon		10-year U.S. Army veteran and Green BeretCophers WR from Minneapolis North HS, joined by native Minnesotan senior CophersVikings DEVikings G DESCRIPTIONHorn not sounded in honor of Floyd and others who no longer have a voice due to racismBethesda Hospital Medical Director, Minnesota's COVID-19 Response CenterLymphoma and breast cancer survivor, pediatric oncology nurse at UMN Children'sCommander of Minnesota's 34th Expeditionary Combat Aviation BrigadeFounder of Northside Boxing Club in NE MinneapolisFounder of Northside Boxing Club in NE MinneapolisFounder and Executive Director of Project SuccessCEO of All SquareVikings Special Olympics Unified Flag Football team member
Tyler Johnson Brian Robison David Dixon  2020 NAME Family of George Floyd Dr. Andrew Olson Erika Rucks Colonel Gregory Fix Ryan Burnet Adrienne Diercks Emily Hunt Turner Patrick Healy  2021 NAME	.10/24 - Wāshington11/17 - Broncos .12/8 - Lions12/23 - Packers .12/29 - Bears .12/29 - Bears .12/29 - Bears .12/29 - Bears .11/8 - Lions .11/8 - Lions .11/22 - Cowboys .11/29 - Panthers .12/20 - Bears .12/20 - Bears	10-year U.S. Army veteran and Green BeretCophers WR from Minneapolis North HS, joined by native Minnesotan senior GophersVikings GVikings GDESCRIPTIONHorn not sounded in honor of Floyd and others who no longer have a voice due to racismBethesda Hospital Medical Director, Minnesota's COVID-19 Response CenterLymphoma and breast cancer survivor, pediatric nocology nurse at UMN Children'sCommander of Minnesota's 34th Expeditionary Combat Aviation BrigadeFounder of Northside Boxing Club in NE MinneapolisFounder and Executive Director of Project SuccessCEO of All SquareVikings Special Olympics Unified Flag Football team member
Tyler Johnson Brian Robison David Dixon		10-year U.S. Army veteran and Green BeretCophers WR from Minneapolis North HS, joined by native Minnesotan senior GophersVikings DEVikings GDESCRIPTIONHorn not sounded in honor of Floyd and others who no longer have a voice due to racismBethesda Hospital Medical Director, Minnesota's COVID-19 Response CenterLymphoma and breast cancer survivor, pediatric oncology nurse at UMN Children'sCommander of Minnesota's 34th Expeditionary Combat Aviation BrigadeFounder of Northside Boxing Club in NE MinneapolisFounder and Executive Director of Project SuccessCEO of All SquareVikings Special Olympics Unified Flag Football team memberDESCRIPTIONOlympic Gold Medalist
Tyler Johnson Brian Robison David Dixon  2020 NAME Family of George Floyd Dr. Andrew Olson Erika Rucks Colonel Gregory Fix Ryan Burnet Adrienne Diercks Emily Hunt Turner Patrick Healy  2021 NAME Gable Steveson Conrad Cardano	.10/24 - Wāshington11/17 - Broncos12/18 - Lions12/23 - Packers12/29 - Bears12/29 - Bears12/29 - Bears12/29 - Bears10/18 - Falcons11/18 - Lions11/12 - Cowboys11/20 - Bears12/20 - Bears12/20 - Bears8/14 - Broncos8/21 - Colts.	10-year U.S. Army veteran and Green BeretCophers WR from Minneapolis North HS, joined by native Minnesotan senior GophersVikings DEVikings GDESCRIPTIONHorn not sounded in honor of Floyd and others who no longer have a voice due to racismBethesda Hospital Medical Director, Minnesota's COVID-19 Response CenterLymphoma and breast cancer survivor, pediatric norcology nurse at UMN Children'sCommander of Minnesota's 34th Expeditionary Combat Aviation BrigadeFounder of Northside Boxing Club in NE MinneapolisFounder and Executive Director of Project SuccessCEO of All SquareVikings Special Olympics Unified Flag Football team memberDESCRIPTIONDlympic Gold MedalistPlayer Personnel Consultant
Tyler Johnson Brian Robison David Dixon		10-year U.S. Army veteran and Green BeretCophers WR from Minneapolis North HS, joined by native Minnesotan senior GophersVikings DEVikings GVikings GDESCRIPTIONHorn not sounded in honor of Floyd and others who no longer have a voice due to racismBethesda Hospital Medical Director, Minnesota's COVID-19 Response CenterLymphoma and breast cancer survivor, pediatric oncology nurse at UMN Children'sCommander of Minnesota's 34th Expeditionary Combat Aviation BrigadeFounder of Northside Boxing Club in NE MinneapolisFounder of Northside Boxing Club in NE MinneapolisFounder and Executive Director of Project SuccessCEO of All SquareVikings Special Olympics Unified Flag Football team memberDESCRIPTIONOlympic Gold MedalistPlayer Personnel ConsultantVikines Offensive Guard and Pro Football Hall of Famer
Tyler Johnson Brian Robison David Dixon  2020 NAME Family of George Floyd Dr. Andrew Olson Erika Rucks Colonel Gregory Fix Ryan Burnet Adrienne Diercks Emily Hunt Turner Patrick Healy  2021 NAME Gable Steveson Conrad Gardano Randall McDaniel Revin Williams		10-year U.S. Army veteran and Green BeretCophers WR from Minneapolis North HS, joined by native Minnesotan senior GophersVikings DEVikings GDESCRIPTIONHorn not sounded in honor of Floyd and others who no longer have a voice due to racismBethesda Hospital Medical Director, Minnesota's COVID-19 Response CenterLymphoma and breast cancer survivor, pediatric oncology nurse at UMN Children'sCommander of Minnesota's 34th Expeditionary Combat Aviation BrigadeFounder of Northside Boxing Club in NE MinneapolisFounder of Soxing Soxing Club in Ne MinneapolisVikings Special Olympics Unified Flag Football team memberDESCRIPTIONOlympic Gold MedalistPlayer Personnel ConsultantVikings Offensive Guard and Pro Football Hall of FamerVikings Offensive Guard and Pro Football Hall of Famer
Tyler Johnson Brian Robison David Dixon  2020 NAME Family of George Floyd Dr. Andrew Olson Erika Rucks Colonel Gregory Fix Ryan Burnet Adrienne Diercks Emily Hunt Turner Patrick Healy  2021 NAME Gable Steveson Conrad Cardano Randall McDaniel Kevin Williams Mark Rosen	.10/24 - Wāshington11/17 - Broncos .12/8 - Lions	10-year U.S. Army veteran and Green BeretCophers WR from Minneapolis North HS, joined by native Minnesotan senior GophersVikings GVikings GVikings GDESCRIPTIONHorn not sounded in honor of Floyd and others who no longer have a voice due to racismBethesda Hospital Medical Director, Minnesota's COVID-19 Response CenterLymphoma and breast cancer survivor, pediatric nocology nurse at UMN Children'sCommander of Minnesota's 34th Expeditionary Combat Aviation BrigadeFounder of Northside Boxing Club in NE MinneapolisFounder and Executive Director of Project SuccessCEO of All SquareVikings Special Olympics Unified Flag Football team memberDESCRIPTIONOlympic Gold MedalistPlayer Personnel ConsultantVikings Ring of Honor InducteeVikings Ring of Honor InducteeVikings Ring of Honor Inductee
Tyler Johnson Brian Robison David Dixon		10-year U.S. Army veteran and Green BeretCophers WR from Minneapolis North HS, joined by native Minnesotan senior CophersVikings DEVikings GVikings GDESCRIPTIONHorn not sounded in honor of Floyd and others who no longer have a voice due to racismBethesda Hospital Medical Director, Minnesota's COVID-19 Response CenterLymphoma and breast cancer survivor, pediatric oncology nurse at UMN Children'sCommander of Minnesota's 34th Expeditionary Combat Aviation BrigadeFounder of Northside Boxing Club in NE MinneapolisFounder of Northside Boxing Club in NE MinneapolisFounder of Northside Boxing Club in NE MinneapolisFounder and Executive Director of Project SuccessCEO of All SquareVikings Special Olympics Unified Flag Football team memberDESCRIPTIONOlympic Cold MedalistPlayer Personnel ConsultantVikings Offensive Guard and Pro Football Hall of FamerVikings Ring of Honor InducteeTwin Cities Broadcasting LegendVikings Ffensive Guard and Pro Football of Famer
Tyler Johnson Brian Robison David Dixon  2020 NAME Family of George Floyd Dr. Andrew Olson Erika Rucks Colonel Gregory Fix Ryan Burnet Adrienne Diercks Emily Hunt Turner Patrick Healy  2021 NAME Gable Steveson Conrad Cardano Randall McDaniel Kevin Williams Mark Rosen Steve Hutchinson Donald "Doo" E Ballard.	.10/24 - Wāshington11/17 - Broncos .12/8 - Lions12/23 - Packers .12/29 - Bears .10/18 - Falcons .11/18 - Falcons .11/22 - Cowboys .11/29 - Panthers .12/20 - Bears .12/30 - Browns .10/31 - Browns .10/31 - Cowboys .10/31 - Cowboys .11/31 - Packers	10-year U.S. Army veteran and Green BeretCophers WR from Minneapolis North HS, joined by native Minnesotan senior GophersVikings DEVikings GDESCRIPTIONHorn not sounded in honor of Floyd and others who no longer have a voice due to racismBethesda Hospital Medical Director, Minnesota's COVID-19 Response CenterLymphoma and breast cancer survivor, pediatric nocology nurse at UMN Children'sCommander of Minnesota's 34th Expeditionary Combat Aviation BrigadeCommander of Northside Boxing Club in NE MinneapolisFounder of Northside Boxing Club in NE MinneapolisFounder of Northside Boxing Club in NE MinneapolisCEO of All SquareVikings Special Olympics Unified Flag Football team memberDESCRIPTIONOlympic Gold MedalistPlayer Personnel ConsultantVikings Offensive Guard and Pro Football Hall of FamerVikings Offensive Guard and Pro Football of Famer
Tyler Johnson Brian Robison David Dixon  2020 NAME Family of George Floyd Dr. Andrew Olson Erika Rucks Colonel Gregory Fix Ryan Burnet Adrienne Diercks Emily Hunt Turner Patrick Healy  2021 NAME Gable Steveson Conrad Cardano Randall McDaniel Kevin Williams Mark Rosen Steve Hutchirson Donald "Doc" E. Ballard. Paul Krause	.10/24 - Wāshington11/17 - Broncos .12/8 - Lions12/23 - Packers .12/29 - Bears .12/29 - Bears .12/29 - Bears .12/29 - Bears .10/18 - Falcons .11/8 - Lions .11/22 - Cowboys .11/29 - Panthers .12/20 - Bears	10-year U.S. Army veteran and Green BeretCophers WR from Minneapolis North HS, joined by native Minnesotan senior GophersVikings DEVikings GVikings GDESCRIPTIONHorn not sounded in honor of Floyd and others who no longer have a voice due to racismBethesda Hospital Medical Director, Minnesota's COVID-19 Response CenterLymphoma and breast cancer survivor, pediatric oncology nurse at UMN Children'sCommander of Minnesota's 34th Expeditionary Combat Aviation BrigadeFounder of Northside Boxing Club in NE MinneapolisFounder of Northside Boxing Club in NE MinneapolisFounder of Northside Boxing Club in NE MinneapolisFounder and Executive Director of Project SuccessCEO of All SquareVikings Special Olympics Unified Flag Football team memberDESCRIPTIONOlympic Gold MedalistPlayer Personnel ConsultantVikings Cliffensive Guard and Pro Football Hall of FamerVikings Ring of Honor InducteeVikings Ring of Honor InducteeVikings Offensive Guard and Pro Football of FamerVikings Offensive Guard and Pro Football of FamerNavy and National Guard VeteranVikings Converback and Pro Football Hall of Famer
Tyler Johnson Brian Robison David Dixon  2020 NAME Family of George Floyd Dr. Andrew Olson Erika Rucks Colonel Gregory Fix Ryan Burnet Adrienne Diercks Emily Hunt Turner Patrick Healy  2021 NAME Gable Steveson Conrad Cardano Randall McDaniel Kevin Williams Mark Rosen Steve Hutchinson Donald "Doc" E. Ballard Paul Krause Tony Olivia		10-year U.S. Army veteran and Green BeretCophers WR from Minneapolis North HS, joined by native Minnesotan senior GophersVikings DEVikings GVikings GDESCRIPTIONHorn not sounded in honor of Floyd and others who no longer have a voice due to racismBethesda Hospital Medical Director, Minnesota's COVID-19 Response CenterLymphoma and breast cancer survivor, pediatric oncology nurse at UMN Children'sCommander of Minnesota's 34th Expeditionary Combat Aviation BrigadeFounder of Northside Boxing Club in NE MinneapolisFounder of Northside Boxing Club in NE MinneapolisFounder of Northside Boxing Club in NE MinneapolisFounder of Northside Boxing Club in NE MinneapolisVikings Special Olympics Unified Flag Football team memberDESCRIPTIONOlympic Gold MedalistPlayer Personnel ConsultantVikings Offensive Guard and Pro Football Hall of FamerVikings Offensive Guard and Pro Football of FamerVikings Grensive Guard and Pro Football of FamerVikings Chrensbeak and Pro Football Hall of FamerVikings Chrensbeak and Pro Football Hall of FamerVivany and National Guard VeteranVikings Chrensbeak and Pro Football Hall of FamerVivany Special Hall of Famer football Hall of Famer
Tyler Johnson Brian Robison David Dixon  2020 NAME Family of George Floyd Dr. Andrew Olson Erika Rucks Colonel Gregory Fix Ryan Burnet Adrienne Diercks Emily Hunt Turner Patrick Healy  2021 NAME Gable Steveson Conrad Cardano Randall McDaniel Kevin Williams Mark Rosen Steve Hutchinson Donald "Doc" E. Ballard Paul Krause Tony Olivia		10-year U.S. Army veteran and Green BeretCophers WR from Minneapolis North HS, joined by native Minnesotan senior GophersVikings DEVikings GVikings GDESCRIPTIONHorn not sounded in honor of Floyd and others who no longer have a voice due to racismBethesda Hospital Medical Director, Minnesota's COVID-19 Response CenterLymphoma and breast cancer survivor, pediatric oncology nurse at UMN Children'sCommander of Minnesota's 34th Expeditionary Combat Aviation BrigadeFounder of Northside Boxing Club in NE MinneapolisFounder of Northside Boxing Club in NE MinneapolisFounder of Northside Boxing Club in NE MinneapolisFounder and Executive Director of Project SuccessCEO of All SquareVikings Special Olympics Unified Flag Football team memberDESCRIPTIONOlympic Gold MedalistPlayer Personnel ConsultantVikings Cliffensive Guard and Pro Football Hall of FamerVikings Ring of Honor InducteeVikings Ring of Honor InducteeVikings Offensive Guard and Pro Football of FamerVikings Offensive Guard and Pro Football of FamerNavy and National Guard VeteranVikings Converback and Pro Football Hall of Famer

# THE VIKINGS GIALLARHORN TRADITION

In Norse myth, the god Heimdallr serves as watchman for the other gods. He sits by the bridge over the river Gjoll at the end of the world. If hostile giants approach the bridge, Heimdallr sounds his horn. At the final battle in Norse mythology, the Ragnarok, Heimdallr will sound a mighty blast on the Gjallarhorn to awaken the other gods. It is from this the Minnesota Vikings have found use of the Gjallarhorn prior to their battles on the football field.

# **2021 VIKINGS REGULAR SEASON STATISTICS**

Won 8, Lost 9							RUSHING	No		Yds	Avg	Long	TD
9/12 L, 24-27 (OT	)	at Cincir					D.Cook A.Mattison	249 134		1159 491	4.7 3.7	66 48	6 3
9/19 L, 33-34		at Arizon					K.Cousins	29		115	4.0	29	1
9/26 W, 30-17 10/3 L, 7-14		vs. Seat vs. Cleve					K.Nwangwu	13	3	61	4.7	19	0
10/10 W, 19-17		vs. Detro					C.Ham A.Abdullah	-	7	34 30	4.9 4.3	30 9	0
10/17 W, 34-28 (C	T)	at Caroli					J.Jefferson	6	6	14	2.3	11	Ö
10/31 L, 16-20		vs. Dalla					S.Mannion		2	14	7.0	11	0
11/7 L, 31-34 (OT	)	at Baltin					K.Osborn A.Thielen		1	10 2	10.0 2.0	10 2	0
11/14 W, 27-20 11/21 W, 34-31		at Los A vs. Greei		Chargers			Vikings	449		1930	4.3	66	10
11/28 L, 26-34		at San F		n			Opponents	475	5	2222	4.7	49	15
12/5 L, 27-29		at Detro					RECEIVING	No	o.	Yds	Ave	Long	TD
12/9 W, 36-28		vs. Pitts					J.Jefferson	10		1616	<b>Avg</b> 15.0	56	10
12/20 W, 17-9		at Chica					A.Thielen T.Conklin	6	57 51	726 593	10.8 9.7	35 40	10 3
12/26 L, 23-30 1/2 L, 10-37		vs. Los A at Green		Rams			K.Osborn	5		655	13.1	64t	7
1/9 W,31-17		vs. Chica					D.Cook	3.		224	6.6	24	0
, -			-5-				A.Mattison C.Ham	3		228 125	7.1 7.4	24 27	1 0
		Minne			Oppo	nent	D.Westbrook	1		68	6.8	17	0
Total First Downs Rushing			332 103			391 131	I.Smith-Marset C.Herndon		5 4	116 40	23.2 10.0	44t 17	2
Passing			202			224	K.Nwangwu		4	9	2.3	6	ó
Penalty			27			36	A.Abdullah		3	17	5.7	10 7	0
3rd Down: Made/Att			/228			3/214	L.Stocker G.Bradbury		1	12 21	6.0 21.0	/ 21	0
3rd Down Pct.			5.4%			6.4%	Vikings	39	8	4450	11.2	64t	34
4th Down: Made/Att 4th Down Pct.			2/22 4.5%			15/30 0.0%	Opponents	40	11	4678	11.7	77t	29
Possession Avg.			28:57			31:03	INTERCEPTION	NS N	о.	Yds	Avg	Long	TD
Total Net Yards			6168			6522	X.Woods		3	54	18.0	27	0
Avg. Per Game			62.8		- 3	383.6	A.Barr B.Breeland		3	11 26	3.7 13.0	8 18	0
Total Plays			1083			1152	E.Kendricks		2	22	11.0	22	0
Avg. Per Play Net Yards Rushing			5.7 1930			5.7 2222	P.Peterson N.Vigil		1	66 38	66.0 38.0	66t 38t	1
Avg. Per Game			113.5			130.7	C.Bynum		i	27	27.0	27	ó
Total Rushes			449			475	H.Smith		1	10	10.0	10	0
Net Yards Passing			4238			4300	B.Lynch C.Dantzler		1	2 0	2.0	2	0
Avg. Per Game Sacked/Yards Lost			249.3			252.9 1/378	Vikings	1	16	256	16.0	66t	2
Gross Yards			1450			4678	Opponents		7	115	16.4	41	0
Attempts/Completions		604				5/401			Yds	Avg N 46.5 40	et TB	In20 Lg 26 64	В
			- 00/										
Completion Pct.		65	5.9%		6	54.1%	J.Berry	78 3	3624	46.5 40	1.8 3	26 64	1
Had Intercepted			7			16	Vikings	79 3	3624	45.9 40	1.8 3	26 64	1
Had Intercepted Punts/Average		79/	7 /45.9			16 /46.9	Vikings Opponents	79 3 64 3	8624 8000	45.9 40 46.9 4	1.8 3 2.1 5	26 64 24 72	1 0
Had Intercepted Punts/Average Net Punting Avg.		79/	7		64,	16	Vikings Opponents PUNT RETURN	79 3 64 3	8624 8000 Ret	45.9 40 46.9 43 FC	1.8 3 2.1 5 Yds	26 64 24 72 Avg Long	1 0 TD
Had Intercepted Punts/Average		79 <i>/</i> 111/	7 /45.9 40.8		64,	16 /46.9 42.1	Vikings Opponents PUNT RETURN D.Westbrook K.Osborn	79 3 64 3	Ret 22 4	45.9 40 46.9 43 FC 18 2	7ds 183 23	26 64 24 72 Avg Long 8.3 45 5.8 11	1 0 TD 0
Had Intercepted Punts/Average Net Punting Avg. Penalties/Yards Fumbles/Ball Lost Touchdowns		79 <i>/</i> 111/	7 /45.9 40.8 1043 21/6 48		64,	16 /46.9 42.1 8/786 15/8 46	Vikings Opponents PUNT RETURN D.Westbrook K.Osborn Vikings	79 3 64 3	Ret 22 4 26	45.9 40 46.9 43 FC 18 2 20	Vds 183 23 206	26 64 24 72 Avg Long 8.3 45 5.8 11 7.9 45	1 0 TD 0 0
Had Intercepted Punts/Average Net Punting Avg. Penalties/Yards Fumbles/Ball Lost Touchdowns Rushing		79 <i>/</i> 111/	7 /45.9 40.8 1043 21/6 48 10		64,	16 /46.9 42.1 8/786 15/8 46 15	Vikings Opponents PUNT RETURN D.Westbrook K.Osborn	79 3 64 3	Ret 22 4	45.9 40 46.9 43 FC 18 2	7ds 183 23	26 64 24 72 Avg Long 8.3 45 5.8 11	1 0 TD 0
Had Intercepted Punts/Average Net Punting Avg. Penalties/Vards Fumbles/Ball Lost Touchdowns Rushing Passing		79 <i>/</i> 111/	7 /45.9 40.8 1043 21/6 48 10 34		64,	16 /46.9 42.1 8/786 15/8 46 15 29	Vikings Opponents PUNT RETURN D.Westbrook K.Osborn Vikings Opponents	79 3 64 3 IS	Ret 22 4 26 39	45.9 40 46.9 43 FC 18 2 20 15	Vds 183 23 206 339	26 64 72 Avg Long 8.3 45 5.8 11 7.9 45 8.7 61t	1 0 TD 0 0 0
Had Intercepted Punts/Average Net Punting Avg. Penalties/Yards Fumbles/Ball Lost Touchdowns Rushing		79 <i>/</i> 111/	7 /45.9 40.8 1043 21/6 48 10		64,	16 /46.9 42.1 8/786 15/8 46 15	Vikings Opponents  PUNT RETURN D.Westbrook K.Osborn Vikings Opponents  KICKOFF RETU K.Nwangwu	79 3 64 3 IS	Ret 22 4 26 39 No.	45.9 40 46.9 43 FC 18 2 20 15	Vds 183 23 206 339 32,2 4 4 4 8 9 9 9 9 9 9 9 9 9 9 9 9 9 9 9 9	26 64 72   Avg Long 8.3 45 5.8 11 7.9 45 8.7 61t   Long 99	1 0 TD 0 0 0 1
Had Intercepted Punts/Average Net Punting Avg. Penalities/Yards Fumbles/Ball Lost Touchdowns Rushing Passing Returns  SCORE BY PERIODS	Q1	79/ 111/ <b>Q2 Q</b>	7 (45.9 40.8 1043 21/6 48 10 34 4	Q4 OT	64, 93	16 /46.9 42.1 8/786 15/8 46 15 29	Vikings Opponents PUNT RETURN D.Westbrook K.Osborn Vikings Opponents KICKOFF RETU K.Nwangwu A.Abdullah	79 3 64 3 IS	Ret 22 4 26 39	45.9 40 46.9 43 FC 18 2 20 15	1.8 3 2.1 5 Yds 183 23 206 339 Avg 5 32.2 23.1	26 64 72   Avg Long 8.3 45 5.8 11   7.9 45 8.7 61t   Long 99 45	1 0 0 0 0 1 <b>TD</b>
Had Intercepted Punts/Average Net Punting Avg. Penalties/Yards Fumbles/Ball Lost Touchdowns Rushing Passing Returns SCORE BY PERIODS Vikings	86	79/ 111/ 02 Q 115 11	7 (45.9 40.8 1043 21/6 48 10 34 4	06 6	64, 93 Pts 425	16 /46.9 42.1 8/786 15/8 46 15 29	Vikings Opponents  PUNT RETURN D.Westbrook K.Osborn Vikings Opponents  KICKOFF RETU K.Nwangwu A.Abdullah I.Smith-Marset A.Mattison	79 3 64 3 IS	Ret 22 4 26 39 No. 18 7 4 1	45.9 40 46.9 4: FC 18 2 20 15 Yds 579 162 83 18	Vds 183 23 206 339  Avg 32,2 6 32,2 23,1 6 20,8 6 18,0	26 64 24 72 Avg Long 8.3 45 5.8 11 7.9 45 8.7 61t Long 99 45 24 18	1 0 TD 0 0 0 1 TD 2 0
Had Intercepted Punts/Average Net Punting Avg. Penalities/Yards Fumbles/Ball Lost Touchdowns Rushing Passing Returns  SCORE BY PERIODS		79/ 111/ <b>Q2 Q</b>	7 (45.9 40.8 1043 21/6 48 10 34 4		64, 93	16 /46.9 42.1 8/786 15/8 46 15 29	Vikings Opponents  PUNT RETURN D.Westbrook K.Osborn Vikings Opponents  KICKOFF RETU K.Nwangwu A.Abdullah I.Smith-Marset A.Mattison W.Gallman	79 3 64 3 IS	Ret 22 4 26 39 No. 18 7 4	45.9 40 46.9 4: FC 18 2 20 15	1.8 3 2.1 5 Yds 183 23 206 339 Avg 1 32.2 2 23.1 2 20.8 1 18.0 7.0	26 64 24 72 Avg Long 5.8 11 7.9 45 8.7 61t Long 99 45 24 18 7	1 0 TD 0 0 1 TD 2 0 0 0 0 0 0 0 0 0 0 0 0 0 0 0 0 0 0
Had Intercepted Punts/Average Net Puntting Avs. Penalties/Yards Furmbles/Ball Lost Touchdowns Rushing Passing Returns  SCORE BY PERIODS Vikings Opponents  TO Ru	86 53 Pa	79/ 111/ 02 Q 115 11 146 10	7 (45.9 40.8 1043 21/6 48 10 34 4  112 112 114 115 115 115 115 115 116 117 117 117 117 117 117 117 117 117	06 6 119 6 FG	93 Pts 425 426	16 /46.9 42.1 8/786 15/8 46 15 29 2	Vikings Opponents  PUNT RETURN D.Westbrook K. Osborn Vikings Opponents  KICKOFF RETU K. Nwangwu A. Abdullah I. Smith-Marset A. Mattison W. Gallman J. Metellus Vikings	79 3 64 3 IS	8624 8000 Ret 22 4 26 39 No. 18 7 4 1 1	45.9 40 46.9 4: FC 18 2 20 15 Vds 579 162 83 17 0 0	1.8 3 2.1 5 Yds 183 23 206 339 32.2 23.1 2 20.8 8 1 32.2 23.1 2 0.8 8 1 18.0 0.0	26 64 24 72 Avg Long 8.3 45 5.8 11 7.9 45 8.7 61t Long 99 45 24 18 7 0	1 0 TD 0 0 0 1 TD 2 0 0
Had Intercepted Punts   Average Net Punting Avg. Penalties   Varids Furnbles   Sall Lost Touchdowns Rushing Passing Returns  SCORE BY PENOUS Vikings Opponents  SCORING DO Ru G, Joseph 0 0 0	86 53 Pa	79/ 111/ 02 C 115 11 146 10	7 (45.9 40.8 1043 21/6 48 10 34 4  112 112 112 1136/40	06 6 119 6 FG 33/38	93 Pts 425 426 2Pt 0	16 /46.9 42.1 8/786 15/8 46 15 29 2	Vikings Opponents  PUNT RETURN D.Westbrook K.Osborn Vikings Opponents  KICKOFF RETU K.Nwangwu A.Abdullah I.Smith-Marset A.Mattison W.Gallman J.Metellus	79 3 64 3 IS	8624 8000 Ret 22 4 26 39 No. 18 7 4 1 1	45.9 40 46.9 4: FC 18 2 20 15 Yds 579 162 83 18	1.8 3 2.1 5 Yds 183 23 206 339 Avg 1 32.2 23.1 2 20.8 18.0 7 7.0 0.0 0 26.5	26 64 24 72 Avg Long 8.3 45 5.8 11 7.9 45 8.7 61t Long 99 45 24 18 7 0	1 0 TD 0 0 0 1 TD 2 0 0
Had intercepted Punts/Average Net Punting Avg. Penalties/Yards Furmbles/Ball Lost Touchdowns Rushing Passing Returns  SCORE BY PERIODS Vilkings Opponents  SCORING Ljoseph 0 0 0 1 0 0	86 53 Pa 0 10	79/ 1111/ 02 Q 115 11 146 10 Rt 0 :	7 (45.9 40.8 1043 21/6 48 10 34 4  112 112 112 PAT 36/40 0/0	06 6 119 6 FG 33/38 0/0	93 Pts 425 426 2Pt 0 0	16 /46.9 42.1 8/786 15/8 46 15 29 2	Vikings Opponents PUNT RETURN DWestbrook K.Osborn Vikings Opponents KICKOFF RETU K.Nwangwu A.Abdullah I.Smith-Marset A.Mattison W.Gallman J.Metellus Vikings Opponents FUMBLES/LOS	79 3 64 3 IS	8624 8000 Ret 22 4 26 39 No. 18 7 4 1 1	45.9 40 46.9 4: FC 18 2 20 15 Yds 5772 162 83 18 7 0 84 84 84 84 84 84 84 84 84 84 84 84 84	Vds 183 223 206 339 206 339 32.2 23.1 3 20.8 18.3 20.8 18.0 7.0 0.0 0.0 26.5 22.5	26 64 24 72 Avg Long 8.3 45 5.8 11 7.9 45 8.7 61t Long 99 45 24 18 7 0	1 0 TD 0 0 0 1 TD 2 0 0
Had Intercepted Punts (Average Net Punting Avg. Penalties/Yards Fumbles/Ball Lost Touchdowns Rushing Passing Returns  SCORE BY PERIODS Vikings Opponents  SCORING D Coloseph O O A.Thielen 10 0 0 A.Thielen 10 0 0	86 53 Pa	79/ 111/ 02 0 115 11 146 10	7 (45.9 40.8 1043 21/6 48 10 34 4  112 112 112 PAT 36/40 0/0 0/0	06 6 119 6 FG 33/38 0/0 0/0	93 Pts 425 426 2Pt 0	16 /46.9 42.1 8/786 15/8 46 15 29 2 Pts 135 60 60	Vikings Opponents  PUNT RETURN D.Westbrook K. Osborn Vikings Opponents  KICKOFF RETU K. Nwangwu A. Abdullah I. Smith-Marset A. Mattison W. Gallman J. Metellus Vikings Opponents  FUMBLES/LOS K. Cousins	79 3 64 3 IS	8624 8000 Ret 22 4 26 39 No. 18 7 4 1 1	45.9 40 46.9 4: FC 18 2 20 15 Yds 5772 162 83 18 7 0 84 84 84 84 84 84 84 84 84 84 84 84 84	18.8 3 5 5 Yds 183 23 206 339 206 33.2 2 23.1 8.0 20.8 18.0 7.70 1.0 26.5 22.5	26 64 24 72 Avg Long 8.3 45 5.8 11 7.9 45 8.7 61t Long 99 45 24 18 7 0	1 0 TD 0 0 0 1 TD 2 0 0
Had Intercepted Punts (Average Net Punting Avg. Penalties/Yards Fumbles/Ball Lost Touchdowns Rushing Passing Returns  SCORE BY PERIODS Vikings Opponents  SCORING D Coloseph O O A.Thielen 10 0 0 A.Thielen 10 0 0	86 53 Pa 0 10 10	79/ 1111/ 02 Q 115 11 146 10 Rt 0 :	7 (45.9 40.8 1043 21/6 48 10 34 4  112 112 112 PAT 36/40 0/0	06 6 119 6 FG 33/38 0/0	93 Pts 425 426 2Pt 0 0	16 /46.9 42.1 8/786 15/8 46 15 29 2	Vikings Opponents  PUNT RETURN D.Westbrook K.Osborn Vikings Opponents  KICKOFF RETU K. Nwangwu A. Abdullah I.Smith-Marset A. Mattison W.Gallman J.Metellus Vikings Opponents  FUMBLES/LOS K.Cousins D.Cook	79 3 64 3 IS	8624 8000 Ret 22 4 26 39 No. 18 7 4 1 1	45.9 40 46.9 4: FC 18 2 20 15 Yds 5772 162 83 18 7 0 84 84 84 84 84 84 84 84 84 84 84 84 84	183 2.1 5 5 Yds 183 2.3 206 339 6 339 6 32.2 23.1 20.8 20.8 20.8 20.8 20.5 20.5 22.5	26 64 24 72 Avg Long 8.3 45 5.8 11 7.9 45 8.7 61t Long 99 45 24 18 7 0	1 0 TD 0 0 0 1 TD 2 0 0
Had Intercepted  Punts (Average  Net Punting Avg.  Penalties (Yards  Furmbles (Sall Lost  Touchdowns  Rushing  Passing  Returns   SCORE BY PERIODS  Vikings  Opponents   SCORING TD Rushing  Closeph 0 0 0  A.Thielen 10 0 0  Jefferson 10 0 0  Jefferson 10 0 0  Look 6 6 0 0  D.Cook 6 6 AMattisson 4 3 3	86 53 Pa 0 10 10 7 0	79/ 1111/ 02 0 115 11 146 16 Rt 0 :	7 (45.9 40.8 1043 21/6 48 10 34 4  112 112 112 1136/40 0/0 0/0 0/0 0/0 0/0	FG 33/38 0/0 0/0 0/0 0/0 0/0 0/0 0/0	93  Pts 425 426  2Pt 0 0 0 1 0	16 /46.9 42.1 8/786 15/8 46 15 29 2 <b>Pts</b> 135 60 60 42 38 24	Vikings Opponents  PUNT RETURN D.Westbrook K.Osborn Vikings Opponents  KICKOFF RETU K.Nwangwu A. Abdullah I.Smith-Marset A. Mattison W.Gallman J.Metellus Vikings Opponents  FUMBLES/LOS K.Cousins D.Cook J.Jefferson A. Mattison	79 3 64 3 IS	8624 8000 Ret 22 4 26 39 No. 18 7 4 1 1	45.9 40 46.9 4: FC 18 2 20 15 Yds 5772 162 83 18 7 0 84 84 84 84 84 84 84 84 84 84 84 84 84	18.3 2.1 5 5 7 4 5 5 1 8 3 2 3 1 8 3 2 3 1 8 3 2 5 1 8 5 1 8 1 8 3 2 5 1 8 1 8 1 8 1 8 1 8 1 8 1 8 1 8 1 8 1	26 64 24 72 Avg Long 8.3 45 5.8 11 7.9 45 8.7 61t Long 99 45 24 18 7 0	1 0 TD 0 0 0 1 TD 2 0 0
Had intercepted   Punts/Average   Net Punting Avg.   Penalties   Varus   Penalties   Varus   Pumbles / Pail Lost   Touchdowns   Rushing   Passing   Returns    SCORE BY PENUTS   Vilkings   Opponents    SCORING   All All Colose   Digit   Di	<b>Pa</b> 0 10 10 7 0 1 1 3	79/ 111/ 02 0 115 11 146 10 Rt 0 0 0 0 0	7 (45.9 40.8 10.43 21/6 48 10 34 4  112 112 11  PAT 36/40 0/0 0/0 0/0 0/0 0/0 0/0 0/0	FG 33/38 0/0 0/0 0/0 0/0 0/0 0/0 0/0 0/0 0/0 0/	Pts 425 426 0 0 0 1 0 0 0 0	16 /46.9 42.1 3/786 15/8 46 15 29 2 2 <b>Pts</b> 135 60 42 38 24	Vikings Opponents  PUNT RETURN D.Westbrook K. Osborn Vikings Opponents  KICKOFF RETU K. Nwangwu A. Abdullah I. Smith-Marset A. Mattison W. Gallman J. Metellus Vikings Opponents FUMBLES/LOS K. Cousins D. Cook J. Jefferson A. Mattison A. Mattison D. Mattison D. Mattison D. Ook D. Westbrook	79 3 64 3 IS	8624 8000 Ret 22 4 26 39 No. 18 7 4 1 1	45.9 40 46.9 4: FC 18 2 20 15 Yds 5772 162 83 18 7 0 84 84 84 84 84 84 84 84 84 84 84 84 84	.8 3 2.1 5  Yds 183 23 206 339	26 64 24 72 Avg Long 8.3 45 5.8 11 7.9 45 8.7 61t Long 99 45 24 18 7 0	1 0 TD 0 0 0 1 TD 2 0 0
Had Intercepted  Punts   Average   Net Punting Avg. Penalties   Variety   Net Punting Avg. Penalties   Variety   Net Punting Avg. Penalties   Net Punting Avg. Pe	<b>Pa</b> 0 10 10 7 0 1 1 3 2	79/ 1111/ 02 Q 115 11 146 10	7 (45.9 40.8 10043 21/6 48 10 34 4 4 10 34 4 10 10 10 10 10 10 10 10 10 10 10 10 10	FG 33/38 0/0 0/0 0/0 0/0 0/0 0/0 0/0 0/0 0/0 0/	93 Pts 425 426 0 0 0 0 0 0 0 0 0	16 /46.9 42.1 42.1 15/8 46 15 29 2 2 Pts 135 60 60 42 38 24 18 12	Vikings Opponents  PUNT RETURN D.Westbrook K.Osborn Vikings Opponents  KICKOFF RETU K.Nwangwu A. Abdullah I.Smith-Marset A. Mattison W.Gallman J.Metellus Vikings Opponents  FUMBLES/LOS K.Cousins D.Cook J.Jefferson A. Mattison	79 3 64 3 IS	8624 8000 Ret 22 4 26 39 No. 18 7 4 1 1	45.9 40 46.9 4: FC 18 2 20 15 Yds 5772 162 83 18 7 0 84 84 84 84 84 84 84 84 84 84 84 84 84	18.3 2.1 5 5 7 4 5 5 1 8 3 2 3 1 8 3 2 3 1 8 3 2 5 1 8 5 1 8 1 8 3 2 5 1 8 1 8 1 8 1 8 1 8 1 8 1 8 1 8 1 8 1	26 64 24 72 Avg Long 8.3 45 5.8 11 7.9 45 8.7 61t Long 99 45 24 18 7 0	1 0 TD 0 0 0 1 TD 2 0 0
Had intercepted   Punts [Average   Net Punting Avg.   Penalties   Varios   Fundles   Sall   Lot   Touchdowns   Rushing   Passing   Returns   SCORE BY PERIODS   Vilkings   Opponents   SCORING   C. Joseph   0   D. Jjefferson   10   D. Jjefferson   7   D. Cook   6   A. Mattison   7   D. Cook   6   A. Mattison   3   D. Lismith Maisette   2   D. Simith Maisette   2   D. Sim	<b>Pa</b> 0 10 10 7 0 1 1 3	79/ 1111/ 02 0 115 11 146 16 0 :	7 (45.9 40.8 10043 21/6 48 10 34 4 4 1022 1 136/40 0/0 0/0 0/0 0/0 0/0 0/0 0/0 0/0 0/0	FG 33/38 0/0 0/0 0/0 0/0 0/0 0/0 0/0 0/0 0/0 0/	Pts 425 426 0 0 0 1 0 0 0 0	16 /46.9 42.1 8/786 15/8 46 15 29 2 2 <b>Pts</b> 135 60 60 42 38 24 18 12	Vikings Opponents  PUNT RETURN D.Westbrook K.Osborn Vikings Opponents  KICKOFF RETU K. Nwangwu A. Abdullah I. Smith-Marset A. Mattison W. Gallman J. Metellus Vikings Opponents  FUMBLES/LOS K. Cousins D. Cook J. Jefferson A. Mattison D. Westbrook T. Conklin A. Thielen Vikings	79 3 64 3 IS	8624 8000 Ret 22 4 26 39 No. 18 7 4 1 1	45.9 40 46.9 4: FC 18 22 10 15 Yds 575 162 183 18 18 7 7 8 49 383	.8 3  Yds 183 23 206 339  6 Avg 18.0 1 18.0 1 18.0 1 18.0 1 18.0 1 17.1 1 17.1 1 17.1 1 17.0 1 17.0 1 17.0 1 17.0 1 17.0 1 17.0 1 17.0 1 17.0 1 17.0 1 17.0	26 64 24 72 Avg Long 8.3 45 5.8 11 7.9 45 8.7 61t Long 99 45 24 18 7 0	1 0 TD 0 0 0 1 TD 2 0 0
Had Intercepted Punts/Average Net Punting Avg. Penalties/Yards Fumbles/Ball Lost Touchdowns Rushing Passing Returns  SCORE BY PENUDS Vikings Opponents  SCORING TO Ru G, Joseph 0 0 0 A.Thielen 10 0 J, Jefferson 10 0 J, Jefferson 10 0 C, Osko 6 6 A.Mattison 4 3 T, Conklin 3 0 LSmith-Masser 4 3 T, Conklin 3 0 LSmith-Masser 2 0 K, Nwangwu 2 0 C, Hemdon 1 0 C, Myigil 1 0	Pa 0 10 10 7 0 1 3 2 0 1 0 0	79/ 1111/ Q2 Q 115 11 146 10 0 0 0 0 0 0 0 0 0	7 /45.9 40.8 10043 21/6 48 10 34 4 4 10 10 10 10 10 10 10 10 10 10 10 10 10	FG 33/38 0/0 0/0 0/0 0/0 0/0 0/0 0/0 0/0 0/0 0/	Pts 425 426 0 0 0 0 0 0 0 0 0 0 0 0 0 0 0 0 0 0 0	16 /46.9 42.1 8/786 15/8 46 15 29 2 2 Pts 135 60 60 42 38 24 18 12 12 6 6 6	Vikings Opponents  PUNT RETURN D.Westbrook K.Osborn Vikings Opponents  KICKOFF RETU K.Nwangwu A. Abdullah I.Smith-Marset A. Mattison W.Gallman J.Metellus Vikings Opponents  FUMBLES/LOS K.Cousins D.Cook J.Jefferson A. Mattison D.Westbrook T.Conklin A.Thielen	79 3 64 3 IS	8624 8000 Ret 22 4 26 39 No. 18 7 4 1 1	45.9 40 46.9 4: FC 18 22 10 15 Yds 575 162 183 18 18 7 7 8 49 383	.8 3 2.1 5  Yds 183 206 339  6 Avg 20.8 2 23.2 2 20.8 2 22.5  18.0 0 0.0 0 26.5 22.5	26 64 24 72 Avg Long 8.3 45 5.8 11 7.9 45 8.7 61t Long 99 45 24 18 7 0	1 0 TD 0 0 0 1 TD 2 0 0
Had Intercepted  Punts   Average    Net Punting Avg.    Penalties / Varids    Furnibles / Ball Lost    Touchdowns    Rushing    Passing    Returns     SCORE BY PETIONS    Vikings     Dynomets     SCORE BY PETIONS    Vikings     SCORE BY PETIONS    Vikings     SCORE BY PETIONS    Vikings     SCORE BY PETIONS     Nicipal     Light     L	Pa 0 10 10 7 0 1 3 2 0 0 1 0 0 0	79/ 1111/ 02 0 115 11 146 10 0 0 0 0 0 0 0 0 0 0 0 0	7 /45.9 40.8 1043 21/6 48 10 34 4 10 21 11 11 11 11 11 11 11 11 11 11 11 11	FG 33/38 0/0 0/0 0/0 0/0 0/0 0/0 0/0 0/0 0/0 0/	Pts 425 426 0 0 0 0 0 0 0 0 0 0 0 0 0 0 0 0 0 0 0	16 /46.9 42.1 8/786 15/8 46 15 29 2 Pts 135 60 42 38 24 18 12 6 6 6 6 6	Vikings Opponents  PUNT RETURN D.Westbrook K.Osborn Vikings Opponents  KICKOFF RETU K. Nwangwu A. Abdullah I. Smith-Marset A. Mattison W. Gallman J. Metellus Vikings Opponents  FUMBLES/LOS K. Cousins D. Cook J. Jefferson A. Mattison D. Westbrook T. Conklin A. Thielen Vikings	79 3 3 3 3 3 5 5 5 5 5 5 5 5 5 5 5 5 5 5	No. 18 7 4 1 1 1 1 1 32 17	45.9 40 46.9 4: FC 18 22 20 15 Yds 579 162 83 18 84 84 383	.8 3  Yds 183 23 206 339  6 Avg 18.0 1 18.0 1 18.0 1 18.0 1 18.0 1 17.1 1 17.1 1 17.1 1 17.0 1 17.0 1 17.0 1 17.0 1 17.0 1 17.0 1 17.0 1 17.0 1 17.0 1 17.0	26 64 24 72 Avg Long 8.3 45 5.8 11 7.9 45 8.7 61t Long 99 45 24 18 7 0	1 0 TD 0 0 0 1 TD 2 0 0
Had Intercepted   Punts   Average   Net Punting Avg. Penalties   Various   Pumbles   Passing Returns	Pa 0 10 10 10 10 10 10 10 10 10 10 10 10 1	79/ 111/ 02 0 115 11 146 10 0 0 0 0 0 0 0 0 0	7 (45.9 40.8 10043 21/6 48 10 10 34 4 4 10 21 11 11 11 11 11 11 11 11 11 11 11 11	FG 33/38 0/0 0/0 0/0 0/0 0/0 0/0 0/0 0/0 0/0 0/	Pts 425 426 0 0 0 0 0 0 0 0 0 0 0 0 0 0 0 0 0 0 0	16 /46.9 42.1 8/786 15/8 46 15 29 2 Pts 135 60 60 42 24 18 12 12 6 6 6 6 6 6	Vikings Opponents  PUNT RETURN D.Westbrook K.Osborn Vikings Opponents  KICKOFF RETU K.Nwangwu A. Abdullah I.Smith-Marset A. Mattison W.Gallman J.Metellus Vikings Opponents  FUMBLES/LOS K.Cousins D.Cook J.Jefferson A. Mattison D.Westbrook T.Conklin A. Thielen Vikings Opponents  OPPONENT FU A. Bart Z. K. Boy A. Bart Z. K. Boy A. Bart Z. K. Boy A. Bart Z. K. Boy A. Bart Z. K. Boy A. Davestbrook D. Bart Z. K. Boy A. Bart Z. K.	79 3 3 15 15 1F 17 17 17 17 17 17 17 17 17 17 17 17 17	Ret 222 4 26 39 No. 18 7 4 1 1 1 22 17 17 17 17 17 17 17 17 17 17 17 17 17	45.9 40.46.9 4:  FC 18 2 20 15  Vds 57 162 88.3 8.3 38.3	.8 3 2.1 5  Yds 183 206 339 206 339  Avg 2 32.2 23.1 20.8 18.0 7.0 0.0 26.5 22.5  12/2 3/2 1/1 1/1 1/0 1/0 1/0 1/0 1/0 1/0 1/0 1/0	26 64 24 72 Long 8.3 45 5.8 11 17.9 45 8.7 61t    Long 99 99 45 24 18 7 0 99 1 36 6 6 6 6 6 6 6 6 6 6 6 6 6 6 6 6 6	1 0 0 0 1 1 TD 2 0 0 0 0 0 1 0 0 0 0 0 0 0 0 0 0 0 0 0
Had Intercepted  Punts   Average    Net Punting Avg.    Penalties / Varids    Furnibles / Ball Lost    Touchdowns    Rushing    Passing    Returns     SCORE BY PETIONS    Vikings     Dynomets     SCORE BY PETIONS    Vikings     SCORE BY PETIONS    Vikings     SCORE BY PETIONS    Vikings     SCORE BY PETIONS     Nicipal     Light     L	Pa 0 10 10 7 0 1 3 2 0 0 1 0 0 0	79/ 111/ 02 0 115 11 146 10 0 0 0 0 0 0 0 0 0 0 0 0 0 0 0 0 0 0	7 /45.9 40.8 1043 21/6 48 10 34 4 10 21 11 11 11 11 11 11 11 11 11 11 11 11	FG 33/38 0/0 0/0 0/0 0/0 0/0 0/0 0/0 0/0 0/0 0/	Pts 425 426 0 0 0 0 0 0 0 0 0 0 0 0 0 0 0 0 0 0 0	16 /46.9 42.1 8/786 15/8 46 15 29 2 Pts 135 60 42 38 24 18 12 6 6 6 6 6	Vikings Opponents  PUNT RETURN D.Westbrook K.Osborn Vikings Opponents  KICKOFF RETU K.Nwangwu A. Abdullah I.Smith-Marset A. Mattison W.Gallman J.Metellus Vikings Opponents  FUMBLES/LOS K.Cousins D.Cook J.Jefferson A. Mattison D.Westbrook T.Conklin A.Thielen Vikings Opponents  OPPONENT FU A.Bart 2, K.Boy D.Tomlinson 1-	79 3 3 15 15 1F 17 17 17 17 17 17 17 17 17 17 17 17 17	1624 1000 Ret 22 4 39 No. 18 7 4 1 1 1 32 17 RECOVE Kendricks:	45.9 446.9 47.	.8 3 2.1 5  Yds 183 206 339 206 339 32.2 2.331 3.2 2.8 32.2 2.331 3.2 2.8 3.2 2.331 3.2 2.8 3.2 2.331 3.2 3.3 3.2 3.3 3.2 3.3 3.2 3.3 3.2 3.3 3.2 3.3 3.2 3.3 3.2 3.3 3.2 3.3 3.2 3.3 3.2 3.3 3.2 3.3 3.2 3.3 3.2 3.3 3.2 3.3 3.2 3.3 3.2 3.3 3.2 3.3 3.3	26 64 64 24 72 472 8.3 45 5.8 111 8.7 99 45 24 18 18 7 0 991 36 36 36 36 36 36 36 36 36 36 36 36 36	1 0 TD 0 0 0 1 1 TD 2 0 0 0 0 0 0 0 0 0 0 0 0 0 0 0 0 0 0
Had intercepted   Punts [Average   Net Punting Avg.   Penalties   Varios   Touchdowns   Rushing   Passing   Returns   SCORE BY PERIODS   Vilkings   Opponents   SCORE BY PERIODS   OD	Pa 0 10 10 7 0 1 3 2 0 1 0 0 0 1 0 1 0 1 0 1 0 1 0 1 0 1 0	79/ 111/ 02 0 115 11 146 10 0 0 0 0 0 0 0 0 0 0 0 0 0 0 0 0 0 0	7 /45.9 40.8 10143 21/6 48 10 34 4 4 10 21 11 11 11 11 11 11 11 11 11 11 11 11	FG 33/38 0/0 0/0 0/0 0/0 0/0 0/0 0/0 0/0 0/0 0/	Pts 425 426 0 0 0 0 0 0 0 0 0 0 0 0 0 0 0 0 0 0 0	16 442.1 442.1 1/786 15/8 46 15 29 2 2 Pts 135 60 42 42 18 12 6 6 6 6 6 6 4 4 12 12 6 6 6 6 6 6 4 4 8 1 8 1 8 1 8 1 8 1 8 1 8 1 8 1 8 1	Vikings Opponents  PUNT RETURN D.Westbrook K.Osborn Vikings Opponents  KICKOFF RETU K.Nwangwu A. Addullah I.Smith-Marset A. Mattison J.Metellus Vikings Opponents  FUMBLES/LOS K.Cousins D.Cook J.Jeffreson A. Mattison D.Westbrook T.Conkiln A.Thielen Vikings Opponents  OPPONENT FU A. Bar 2, K.Boyo D.Tomilinson 1 - FIELD GOALS	79 3 3 15 15 1F 17 17 17 17 17 17 17 17 17 17 17 17 17	No. 18 1 1 1 1 1 1 1 1 1 1 1 1 1 1 1 1 1 1	45.9 40,46.9 41,46.9 42,46.9 42,46.9 42,46.9 42,46.9 42,46.9 42,46.9 44,46.9 4	.8 3 2.1 5  Yds 183 206 339  30,2 23.1 20.8 20.8 20.8 20.8 20.8 20.8 20.8 20.8	26 64 24 72 Avg Long 8.3 45 5.8 11 7.9 45 8.7 61t Long 99 45 24 18 7 0 99 99 36	1 0 TD 0 0 0 1 TD 0 0 0 0 0 0 0 0 0 0 0 0 0 0 0 0 0 0
Had Intercepted  Punts   Average   Net Punting Avg. Penalties   Variety   Net Punting Avg. Penalties   Variety   Net Punting Avg. Penalties   Variety   Net Punting Avg. Penalties   Net Punti	Pa 0 10 10 7 0 1 3 2 0 1 0 0 0 1 0 1 0 1 0 1 0 1 0 1 0 1 0	79/ 111/ 02 0 115 11 146 10 0 0 0 0 0 0 0 0 0 0 0 0 0 0 0 0 0 0	7 /45.9 40.8 10143 21/6 48 10 34 4 4 10 21 11 11 11 11 11 11 11 11 11 11 11 11	FG 33/38 0/0 0/0 0/0 0/0 0/0 0/0 0/0 0/0 0/0 0/	Pts 425 426 0 0 0 0 0 0 0 0 0 0 0 0 0 0 0 0 0 0 0	16 442.1 442.1 1/786 15/8 46 15 29 2 2 Pts 135 60 42 42 18 12 6 6 6 6 6 6 4 4 12 12 6 6 6 6 6 6 4 4 8 1 8 1 8 1 8 1 8 1 8 1 8 1 8 1 8 1	Vikings Opponents  PUNT RETURN D.Westbrook K.Osborn Vikings Opponents  KICKOFF RETU K.Nwangwu A. Abdullah I.Smith-Marset A. Mattison W.Gallman J.Metellus Vikings Opponents  FUMBLES/LOS K.Cousins D.Cook J.Jefferson A. Mattison D.Westbrook T.Conklin A.Thielen Vikings Opponents  OPPONENT FU A.Bart 2, K.Boy D.Tomlinson 1-	79 3 3 15 15 1F 17 17 17 17 17 17 17 17 17 17 17 17 17	1624 1000 Ret 22 4 39 No. 18 7 4 1 1 1 32 17 RECOVE Kendricks:	45.9 446.9 47.	.8 3 2.1 5  Yds 183 206 339 206 339 32.2 2.331 3.2 2.8 32.2 2.331 3.2 2.8 3.2 2.331 3.2 2.8 3.2 2.3 3.1 3.2 3.1 3.2 3.1 3.2 3.1 3.2 3.1 3.1 3.1 3.1 3.1 3.1 3.1 3.1 3.1 3.1	26 64 64 24 72 472 8.3 45 5.8 111 8.7 99 45 24 18 7 0 999 36 36 8.7 8.7 8.7 8.7 8.7 8.7 8.7 8.7 8.7 8.7	1 0 TD 0 0 0 1 1 TD 2 0 0 0 0 0 0 0 0 0 0 0 0 0 0 0 0 0 0
Had intercepted   Punts [Average   Net Punting Avg.   Penalties   Varios   Touchdowns   Rushing   Passing   Returns   SCORE BY PERIODS   Vilkings   Opponents   SCORE BY PERIODS   OD	Pa 0 10 10 7 0 1 3 2 0 1 0 0 0 1 0 1 0 1 0 1 0 1 0 1 0 1 0	79/ 111/ 02 0 115 11 146 10 0 0 0 0 0 0 0 0 0 0 0 0 0 0 0 0 0 0	7 /45.9 40.8 10143 21/6 48 10 34 4 4 10 21 11 11 11 11 11 11 11 11 11 11 11 11	FG 33/38 0/0 0/0 0/0 0/0 0/0 0/0 0/0 0/0 0/0 0/	Pts 425 426 0 0 0 0 0 0 0 0 0 0 0 0 0 0 0 0 0 0 0	16 442.1 442.1 1/786 15/8 46 15 29 2 2 Pts 135 60 42 42 18 12 6 6 6 6 6 6 4 4 12 12 6 6 6 6 6 6 4 4 8 1 8 1 8 1 8 1 8 1 8 1 8 1 8 1 8 1	Vikings Opponents  PUNT RETURN D.Westbrook K.Osborn Vikings Opponents  KICKOFF RETU K.Nwangwu A. Abdullah I.Smith-Marset A. Mattison W.Gallman J.Metellus Vikings Opponents  FUMBLES/LOS K.Cousins D.Cook J.Jefferson A. Mattison D.Westbrook T.Conklin A.Thielen Vikings Opponents  OPPONENT FU A.Bart Z. K.Boy D.Tomilinson 1 -  FIELD GOALS G.Joseph	79 3 3 15 15 1F 17 17 17 17 17 17 17 17 17 17 17 17 17	Ret 222 4 26 39 No. 188 7 7 4 1 1 32 17 7 SECOVE (endrick: gs: 8 1-19 0/ 0 0/ 00000000000000000000000000000	45.9 40.46.9 41.8 2 20 15 Yds 579 152 153 83 383 383 383 383 383 383 383 383 38	1.8 3 2.1 5 Yds 183 206 339 206 339 32.2 23.1 22.2 3.1 2.2 25.1 1/1 1/1 1/10 1/10 1/10 1/10 1/10 1/10	26 64 24 72 472 472 472 472 474 78 45 8.7 61 47  77 991 45 8.7 81 81 81 81 81 81 81 81 81 81 81 81 81	1 0 TD 0 0 0 1 1 TD 2 0 0 0 0 0 0 0 0 0 0 0 0 0 0 0 0 0 0
Had Intercepted  Punts [Average   Net Punting Avg. Penalties] Variots  Furmbles [All Lost Touchdowns Rushing Passing Returns   SCORE BY PERIODS  Vikings Opponents   SCORING TO RUSHING PASSING  Pa 0 10 10 7 0 1 3 2 0 1 0 0 0 1 0 3 2 0 0 1 0 0 1 0 0 1 0 0 1 0 0 0 0 0 0 0	79/ 111/ 02 0 115 11 146 10 0 0 0 0 0 0 0 0 0 0 0 0 0 0 0 0 0 0	7 /45.9 40.8 10143 21/6 48 10 34 4 4 10 21 11 11 11 11 11 11 11 11 11 11 11 11	FG 33/38 0/0 0/0 0/0 0/0 0/0 0/0 0/0 0/0 0/0 0/	Pts 425 426 0 0 0 0 0 0 0 0 0 0 0 0 0 0 0 0 0 0 0	16 442.1 442.1 1/786 15/8 46 15 29 2 2 Pts 135 60 42 42 18 12 6 6 6 6 6 6 4 4 12 12 6 6 6 6 6 6 4 4 8 1 8 1 8 1 8 1 8 1 8 1 8 1 8 1 8 1	Vikings Opponents  PUNT RETURN D.Westbrook K.Osborn Vikings Opponents  KICKOFF RETU K.Nwangwu A. Abdullah I.Smith-Marset A. Mattison W.Gallman J.Metellus Vikings Opponents  FUBLES/LOS K.Cousins D.Cook J.Jefferson A. Mattison D.Westbrook T.Conklin A.Thielen Vikings Opponents  OPPONENT FU A. Bar 2, K.Boy D.Tomilinson 1 - FIELD GOALS G.Joseph Vikings	79 3 64 3 IS IRNS tte  MBLE d J, E, King	Ret 22 4 26 39 No. 18 7 4 1 1 1 32 17 17 17 PRECOVICE (endrick: 85: 8 1-19 0/0 0/0 0/0 0/0 0/0 0000	45.9 446.9 446.9 45.9 46.9 47.0 46.9 47.0 47.0 47.0 47.0 47.0 47.0 47.0 47.0	1.8 3 2.1 5 Yds 183 206 339 206 339 32.2 23.1 22.2 3.1 2.2 25.1 1/1 1/1 1/10 1/10 1/10 1/10 1/10 1/10	26 64 24 72 472 472 472 472 474 78 45 8.7 61 47  77 991 45 8.7 81 81 81 81 81 81 81 81 81 81 81 81 81	1 0 TB 0 0 0 0 1 1 TB 2 0 0 0 0 0 0 0 0 0 0 0 0 0 0 0 0 0 0	

SACKS
D.Wonnum 8.0. D.Hunter 6.0. E.Griffen 5.0. E.Kendricks 5.0. A.Watts 5.0, H.Smith 3.0, M.Pierce 3.0, A.Barr 2.5, K.Willekes 2.5, S.Richardson 2.5, D.Tomlinson 2.5, B.Lynch 2.0, N.Vigil 1.0, C.Bynum 1.0, J.Lynch 1.0, X.Woods 1.0

Vikings: 51.0 Opponents: 30.0 G. Joseph (53G), (52G, 52G, 37), (43G, 34G, 20G), (25G, 25G, 38G, 50, 47)

Vikings

(35, 360, 426, 256), (370), (370), (250, 240, 440), (510), (390) Opponents (536, 336), (520, 776), (536, 44), (486, 536), (476, 236) (43, 386, 390), (376, 366), (466, 246), (546, 32), (466, 226, 42) (316, 416, 490), (49), (346, 49), (326, 316, 246), (356, 366, 376), (436, 466, 426)

								(436	, 466, 421	1)		
PASSING	Att	Cmp	Yds	Cmp%	Yds/Att	TD	TD%	Int	Int%	Long	Sack/Yards	Rating
K.Cousins	561	372	4221	66.3%	7.5	33	5.9%	7	1.2%	64t	28/197	103.1
S.Mannion	36	22	189	61.1%	5.2	1	2.8%	0	0.0%	30	2/15	84.2
J.Jefferson	4	2	35	50.0%	8.8	0	0.0%	0	0.0%	24	0/0	80.2
K.Mond	3	2	5	66.7%	1.7	0	0.0%	0	0.0%	6	0/0	70.1
Vikings	604	398	4450	65.9%	7.4	34	5.6%	7	1.2%	64t	30/212	101.6
Opponents	626	401	4678	64.1%	7.5	29	4.6%	16	2.6%	77t	51/378	91.4

# **2021 VIKINGS REGULAR SEASON STATISTICS**

			202	1 DEFE	NSIVE	STATS				
	TKL	AST	сомв	TFL	SACK	QBH	FF	FR	INT	PD
Eric Kendricks	81	62	143	8	5.0	5	0	1	2	4
Harrison Smith	83	31	114	3	3.0	5	1	0	1	7
Xavier Woods	71	36	107	1	1.0	1	2	0	3	10
Nick Vigil	44	39	83	4	1.0	3	0	0	1	1
Anthony Barr	38	34	72	3	2.5	6	0	2	3	5
Bashaud Breeland	47	16	63	1	0.0	0	2	0	2	5
Cameron Dantzler	44	8	52	0	0.0	0	1	0	1	8
Mackensie Alexander	32	18	50	1	0.0	0	0	0	0	5
D.J. Wonnum	29	18	47	7	8.0	15	1	0	0	4
Armon Watts	20	26	46	3	5.0	10	2	0	0	0
Patrick Peterson	34	11	45	2	0.0	0	0	0	1	5
Sheldon Richardson	24	15	39	6	2.5	13	1	1	0	4
Dalvin Tomlinson	17	22	39	2	2.5	7	0	1	0	2
Danielle Hunter	23	15	38	6	6.0	10	0	0	0	0
Blake Lynch	19	11	30	1	2.0	1	1	1	1	2
James Lynch	18	12	30	2	1.0	1	0	1	0	0
Camryn Bynum	16	8	24	1	1.0	1	0	0	1	3
Michael Pierce	12	8	20	3	3.0	4	1	0	0	0
Kris Bovd	16	3	19	0	0.0	0	0	0	0	0
Kenny Willekes	11	7	18	2	2.5	7	0	0	0	1
Everson Griffen	10	5	15	4	5.0	10	1	0	0	0
Troy Dye	3	6	9	0	0.0	0	0	0	0	0
Stephen Weatherly	5	3	8	1	0.0	0	0	0	0	0
Patrick Jones II	4	3	7	0	0.0	0	0	0	0	0
losh Metellus	4	3	7	0	0.0	0	0	0	0	1
Tye Smith	3	ō	3	ō	0.0	ō	ō	ō	Ö	0
T.J. Smith	1	2	3	ō	0.0	ō	ō	ō	Ö	0
Tashawn Bower	1	ō	1	ō	0.0	ō	ō	ō	Ö	0
Parry Nickerson	1	ō	1	ō	0.0	ō	ō	ō	Ö	ō
T.Y. McGill	o o	1	1	0	0.0	1	0	0	Ö	1
TOTALS	711	423	1134	61	51.0	100	13	7	16	68

2021	SPE	CIAL	TEAM	S STA	TS	
	SOLO	AST	сомв	FF	FR	BL
Troy Dye	9	2	11	0	0	0
Kris Boyd	5	2	7	0	2	0
Josh Metellus	4	2	6	0	0	0
Blake Lynch	4	1	5	0	0	0
Harrison Hand	5	0	5	0	0	0
Andrew Depaola	2	2	4	0	0	0
Cam Bynum	4	0	4	0	0	0
Dan Chisena	2	1	3	0	0	0
Ryan Connelly	2	1	3	0	0	0
Myles Dorn	1	2	3	0	0	0
Tye Smith	2	1	3	0	0	0
Luke Stocker	2	0	2	0	0	0
Nick Vigil	1	1	2	0	0	0
Ben Ellefson	0	2	2	0	0	0
Mackensie Alexander	1	0	1	0	0	0
Stephen Weatherly	1	0	1	0	0	0
Xavier Woods	1	0	1	0	0	0
Cameron Dantzler	0	1	1	0	0	0
C.J. Ham	0	1	1	0	0	0
Dalvin Tomlinson	0	0	0	0	0	1
Dede Westbrook	0	0	0	0	1	0
TOTALS	46	19	65	0	3	1

2	0 2 1	INTER	CEPTI	ONS	
	No.	Yds	Avg	Long	TD
Xavier Woods	3	54	18.0	27	0
Anthony Barr	3	11	3.7	8	0
Bashaud Breeland	2	26	13.0	18	0
Eric Kendricks	2	22	11.0	22	0
Patrick Peterson	1	66	66.0	66t	1
Nick Vigil	1	38	38.0	38t	1
Camryn Bynum	1	27	27.0	27	0
Harrison Smith	1	10	10.0	10	0
Blake Lynch	1	2	2.0	2	0
Cameron Dantzler	1_	0	0.0	0	0
TOTALS	16	256	16.0	66t	2

	2021 SACKS	
	SACKS	YDS
D.J. Wonnum	8.0	77
Danielle Hunter	6.0	40
Everson Griffen	5.0	42
Eric Kendricks	5.0	36
Armon Watts	5.0	34
Harrison Smith	3.0	22
Michael Pierce	3.0	20
Anthony Barr	2.5	17
Kenny Willekes	2.5	16.5
Sheldon Richardson	2.5	14.5
Dalvin Tomlinson	2.5	11
Blake Lynch	2.0	16
Nick Vigil	1.0	12
Camryn Bynum	1.0	9
James Lynch	1.0	8
Xavier Woods	1.0	3
TOTALS	51.0	378

# THE LAST TIME - REGULAR SEASON

458 yards, vs. Pittsbrugh, 12/9/21         400 Yards Total Offense         461 yards, at Carelina, 10/7/21           571 yards, at Carelina, 10/7/21         500 Yards Total Offense         500 yards, at Baltimore, 11/7/21           Kik Cousins, 315 yards, vs. LAR, 12/26/21         300 Yards Passing in A Came By A Player         Andy Dalton, 325, vs. Chicago, 1/9/22           Kik Cousins, 405 yards, at Detroit, 1/3/21         400 Yards Passing in A Came By A Player         Arran Rodges (4 Tbs), vs. Creen Bay, 11/1/21           Dalvin Cook, 110 yards, at Baltimore, 11/7/21         100 Yards Rushing in A Came By A Player         Sonry Michel, 131 yards, vs. LAR, 12/26/21           Dalvin Cook, 205, vs. Pittsbrugh, 12/9/21         200 Yards Rushing in A Game By A Player         Olamell Mooren, 126 yards, vs. Chicago, 11/20/70           Adam Thielen, 202 yards, at Green Bay, 11/1/20         310 Yards Receiving in A Game By A Player         Olamell Mooren, 126 yards, vs. Chicago, 11/20/70           Stefon Diggs (62, 51, 11), vs. Philadelphia, 10/13/19         310 Latches in A Game By A Player         Davin Kamara (6 Tbs), at New Orleans, 12/25/20           Dalvin Cook, at Green Bay, 11/1/20         310 Latches in A Game By A Player         Davin Kamara (7 Tbs), at New Orleans, 12/25/20           Stefon Diggs (62, 51, 11), vs. Philadelphia, 10/13/19         310 In A Game By A Player         Davin Kamara, at New Orleans, 12/25/20 (6 rushing)           Dalvin Cook, at Green Bay, 11/1/20 G nobing, 1 received         310 In A Game By A Player <td< th=""><th>BY THE VIKINGS</th><th>CATEGORY</th><th>BY AN OPPONENT</th></td<>	BY THE VIKINGS	CATEGORY	BY AN OPPONENT
Kirk Cousins, 315 yards, st. LAR, 12/26/21  Ado Yards Passing in A Game By A Player  Kirk Cousins, 405 yards, at Detroit, 10/20/19  Ad TB Passes in A Game By A Player  Alaron Rodgers (4 TDs), st. Circago, 1/3/21  Dalvin Cook, 110 yards, at Baltimore, 11/7/21  100 Yards Rushing in A Game By A Player  Alaron Rodgers (4 TDs), st. Circago, 1/3/21  Dalvin Cook, 205, st. Pittsbrugh, 12/9/21  Dalvin Cook, 205, st. Geren Bay, 11/1/20  D	458 yards, vs. Pittsbrugh, 12/9/21	400 Yards Total Offense	481 yards, at Green Bay, 1/3/22
Kirk Cousins, 40 Syards, at Detroit, 1/3/21	571 yards, at Carolina, 10/17/21	500 Yards Total Offense	500 yards, at Baltimore, 11/7/21
Dalvin Cook, 10 yards, at Baltimore, 11/721 100 Yards Rushing in A Game By A Player	Kirk Cousins, 315 yards, vs. LAR, 12/26/21	300 Yards Passing In A Game By A Player	Andy Dalton, 325, vs. Chicago, 1/9/22
Dalvin Cook, 110 yards, at Baltimore, 117/21  Dalvin Cook, 205, vs. Pittsbrugh, 12/9/21  Dalvin Cook, at Green Bay, 12/24/16  Dalvin Cook, at Green Bay, 117/20  Stefon Diggs (62, 51, 11), vs. Philadelphia, 10/13/19  Stefon Diggs (62, 51, 11), vs. Philadelphia, 10/13/19  Balvin Cook, at Green Bay, 117/20  Dalvin Cook, at Green Bay, 117/20  D	Kirk Cousins, 405 yards, at Detroit, 1/3/21	400 Yards Passing In A Game By A Player	Kyler Murray, 400 Yards, at Arizona, 9/19/21
Dalwin Cook, 205, vs. Pittsbrugh, 12/9/21  100 Yards Rushing In A Game By A Player  Darmell Mooen, 126 yards, vs. Chicago, 1/9/22  Adam Thielen, 202 yards, at Circen Bay, 12/24/16  200 Yards Receiving In A Game By A Player  Alshon Jeffery, 249 yards, vs. Chicago, 1/9/22  Adam Thielen, 202 yards, at Circen Bay, 12/24/16  201 Yards Receiving In A Game By A Player  Alshon Jeffery, 249 yards, vs. Chicago, 1/9/22  Adam Thielen, 202 yards, at Circen Bay, 11/1/20  3 TD- Rushing In A Game By A Player  Alvin Kamara, at New Orleans, 12/25/20  Stefon Diggs (62, 51, 11), vs. Philadelphia, 10/13/19  3 TD Catches In A Game By A Player  Alvin Kamara, at New Orleans, 12/25/20 (6 rushing)  Dalvin Cook, at Circen Bay, 11/1/20 (3 rushing, 1 receiving)  3 TD In A Game By A Player  Alvin Kamara, at New Orleans, 12/25/20 (6 rushing)  Darren Sharper, at NY Glants, 11/13/05  3 INTs In A Game By A Player  Alvin Kamara, at New Orleans, 12/25/20 (6 rushing)  Darren Sharper, at NY Glants, 11/13/05  3 INTs In A Game By A Player  Alvin Kamara, at New Orleans, 12/25/20 (6 rushing)  Darren Sharper, at NY Glants, 11/13/05  3 INTs In A Game By A Player  Alvin Kamara, at New Orleans, 12/25/20 (6 rushing)  Darren Sharper, at NY Glants, 11/13/05  3 INTs In A Game By A Player  Alvin Kamara, at New Orleans, 12/25/20 (6 rushing)  Darren Sharper, at NY Glants, 11/13/05  Baradon Powell, 61 yards, vs. LAR, 12/26/21  Kene Nwangwu, 99 yards, at San Francisco, 11/28/21  Kickoff Returned For A TD  Joe Schobert, 43 yards vs. Jacksonville, 12/6/20  Ifeadi Odenigho, 56 yards, vs. Chicago, 1/9/22  INT Returned For A TD  Jeremy Chinn (2x), 17 and 28 yards, vs. Carolina, 11/29/20  Adam Thielen, 30 yards and Everson Criffen 43 yards vs. Carolina, 11/39/14  Punt Blocked For TD  (Blocked by Adam Thielen and Jasper Brinkley, respectively)  Mike Merriweather, vs. LA Rams, 11/5/89  Punt Blocked For Safety  Terrence Fede, at Miami, 12/21/14  Mike Glennon sacked in end zone by Ifeadi Odenigbo  Safety Recorded  Kirk Cousins sacked in end zone by DeForest Buckner  at India	Kirk Cousins, at Detroit, 10/20/19	4 TD Passes In A Game By A Player	Aaron Rodgers (4 TDs), vs. Green Bay, 11/21/21
Adam Thielen, 202 yards, at Green Bay, 12/24/16  200 Yards Receiving In A Game By A Player Alshon Jeffery, 249 yards, vs. Chicago, 1/9/22 Adam Thielen, 202 yards, at Green Bay, 12/24/16  200 Yards Receiving In A Game By A Player Alshon Jeffery, 249 yards, vs. Chicago, 12/1/13 Dalvin Cook, at Green Bay, 11/1/20 Stefon Diggs (62, 51, 11), vs. Philadelphia, 10/13/19 3 TD Catches In A Game By A Player Davin Cook, at Green Bay, 11/1/20 (3 rushing, 1 receiving) Dalvin Cook, at Green Bay,	Dalvin Cook, 110 yards, at Baltimore, 11/7/21	100 Yards Rushing In A Game By A Player	Sony Michel, 131 yards, vs. LAR, 12/26/21
Adam Thielen, 202 yards, at Green Bay, 12/24/16  200 Yards Receiving In A Game By A Player Alshon Jeffery, 249 yards, vs. Chicago, 12/1/3  Dalvin Cook, at Green Bay, 11/1/20  3 TDs Rushing In A Game By A Player Alvin Kamara (6 TDs), at New Orleans, 12/25/20  Stefon Diggs (62, 51, 11), vs. Philadelphia, 10/13/19 3 TD Catches In A Game By A Player Davante Adams (5, 1, 7), at Green Bay, 11/1/20  Dalvin Cook, at Green Bay, 11/1/20 (3 rushing, 1 receiving) 3 TD In A Game By A Player Alvin Kamara, at New Orleans, 12/25/20 (6 rushing) Dalvin Cook, at Green Bay, 11/1/20 (3 rushing, 1 receiving) 4 TD In A Game By A Player Alvin Kamara, at New Orleans, 12/25/20 (6 rushing) Dalvin Cook, at Green Bay, 11/1/20 (3 rushing, 1 receiving) 4 TD In A Game By A Player Deltha O'Weal, at Cincinnast, 19/18/05  Marcus Sherels, 79 yards, vs. Houston, 10/9/16 Punt Returned For A TD Brandon Powell, 61 yards, vs. LAR, 12/26/21  Kene Nwangwu, 99 yards, at San Francisco, 11/28/21 Kickoff Returned For A TD Joe Schobert, 43 yards vs. Jacksonville, 12/6/20  Iffeadi Odenigbo, 56 yards, at Los Angeles Chargers, 12/15/19 Fumble Returned For A TD Joe Schobert, 43 yards vs. Jacksonville, 12/6/20  Eric Wilson, vs. Atlanta, 9/8/19 Punt Blocked For A TD Joe Schobert, 43 yards vs. Carolina, 11/29/20  Eric Wilson, vs. Atlanta, 9/8/19 Punt Blocked For Safety Kirk Cousins sacked in end 20 ape Brinkley, respectively Mike Merriweather, vs. LA Rams, 11/5/89 Punt Blocked For Safety Safety Recorded  Kirk Cousins sacked in end 20 and 20 and 11/5/20  Blocked Ef Returned For A TD Chandler Jones, 58 yards, vs. New England, 9/14/14  Greg Joseph, vs. Pittsburgh, 12/9/21 PAT Missed (1 pt.) Minnesota 50, Jacksonville 10, 12/20/98 So Points Scored In A Game New Orleans 52, Minnesota 0, 11/1/07  Minnesota 16, Green Bay 0, 12/23/17 Shutout Scored Minnesota 34, Carolina 28, 10/17/21 Overtime Victory Baltimore 34, Minnesota 0, 11/11/07	Dalvin Cook, 205, vs. Pittsbrugh, 12/9/21	200 Yards Rushing In A Game By A Player	Walter Payton, 275 yards, at Chicago, 11/20/77
Dalvin Cook, at Green Bay, 11/1/20 Stefon Diggs (62, 51, 11), vs. Philadelphia, 10/13/19 3 TD Gatches In A Game By A Player Davante Adams (5, 1, 7), at Green Bay, 11/1/20 Dalvin Cook, at Green Bay, 11/1/20 (3 rushing, 1 receiving) 3 TD In A Game By A Player Alvin Kamara, at New Orleans, 12/25/20 (6 rushing) Dalvin Cook, at Green Bay, 11/1/20 (3 rushing, 1 receiving) 4 TD In A Game By A Player Alvin Kamara, at New Orleans, 12/25/20 (6 rushing) Darvin Cook, at Green Bay, 11/1/20 (3 rushing, 1 receiving) 4 TD In A Game By A Player Alvin Kamara, at New Orleans, 12/25/20 (6 rushing) Darvin Cook, at Green Bay, 11/1/20 (3 rushing, 1 receiving) Alvin Came By A Player Deltha O'Neal, at Cincinnati, 9/18/05 Marcus Sherels, 79 yards, vs. Houston, 10/9/16 Punt Returned For A TD Brandon Powell, 61 yards, vs. LAR, 12/26/21 Kene Nwangwu, 99 yards, at San Francisco, 11/28/21 Kickoff Returned For A TD Ordarrelle Patterson, 104 yards, at Chicago, 11/16/20 Patrick Peterson, 66 yards, vs. Chicago, 1/9/22 INT Returned For A TD Seric Wilson, vs. Atlanta, 9/8/19 Funt Blocked Damien Williams, at Chicago, 12/20/21 Adam Thielen, 30 yards and Everson Griffen 43 yards vs. Carolina, 11/30/14 Punt Blocked For Safety Mike Glennon sacked in end zone by Headi Odenigbo Safety Recorded  Safety Recorded  Kirk Cousins sacked in end zone by Lefonst Buckner vs. Jacksonville, 12/6/20 Patrick Peterson, at Chicago, 12/20/21 PAT Missed (i pt.) Minnesota 50, Jacksonville 10, 12/20/98 PAT Blocked PAT Blocked PO Patrick Secured New Orleans, 52, Minnesota 34, 12/25/20 Minnesota 42, Detroit 30, 10/20/19 Minnesota 42, Detroit 30, 10/20/19 Minnesota 44, Cerolina 28, 10/12/1	J. Jefferson & I. Smith-Marsette, 107 & 103 yards, vs. CHI, 1/9/22	100 Yards Receiving In A Game By A Play	er Darnell Mooeny, 126 yards, vs. Chicago, 1/9/22
Dalvin Cook, at Green Bay, 11/1/20 (3 rushing, 1 receiving)  Dalvin Cook, at Green Bay, 11/1/20 (3 rushing, 1 receiving)  Dalvin Cook, at Green Bay, 11/1/20 (3 rushing, 1 receiving)  Dalvin Cook, at Green Bay, 11/1/20 (3 rushing, 1 receiving)  Dalvin Cook, at Green Bay, 11/1/20 (3 rushing, 1 receiving)  Dalvin Cook, at Green Bay, 11/1/20 (3 rushing, 1 receiving)  Dalvin Cook, at Green Bay, 11/1/20 (3 rushing, 1 receiving)  Darvin Cook, at Green Bay, 11/1/20 (3 rushing, 1 receiving)  Darvin Cook, at Green Bay, 11/1/20 (3 rushing, 1 receiving)  Darvin Cook, at Green Bay, 11/1/20 (3 rushing, 1 receiving)  Darvin Cook, at Green Bay, 11/1/20 (3 rushing, 1 receiving)  Darvin Cook, at Green Bay, 11/1/20 (3 rushing, 1 receiving)  Darvin Cook, at Green Bay, 11/1/20 (3 rushing, 1 receiving)  Darvin Cook, at Green Bay, 11/1/20 (3 rushing, 1 receiving)  Darvin Cook, at Green Bay, 11/1/20 (3 rushing, 1 receiving)  Darvin Cook, at Green Bay, 11/1/20 (3 rushing, 1 receiving)  Darvin Cook, at Green Bay, 11/1/20 (3 rushing, 1 receiving)  Darvin Cook, at Green Bay, 11/1/20 (3 rushing, 1 receiving)  Darvin Cook, at Green Bay, 11/1/20 (3 rushing)  Darvin Cook, at Green Bay, 11/1/20 (3 rushing)  Darvin Cook, at Green Bay, 11/1/20 (4 rushing)  Darvin Cook, at Green Bay, 11/1/20 (4 rushing)  Darvin Cook, at Green Bay, 11/1/20 (4 rushing)  Darvin Cook, at Green Bay, 11/1/20 (5 rushing)  Darvin Cook, at Green Bay, 11/1/20 (6 rushing)  Darvin Cook, at Green Bay, 11/1/20 (6 rushing)  Darvin Cook, at Green Bay, 11/1/20 (7 rushing)  Darvin Cook, at Green Bay, 11/1/20 (7 rushing)  Darvin Cook, at Green Bay, 11/1/20 (7 rushing)  Darvin Cook, at Green Bay, 11/1/20 (7 rushing)  Darvin Cook, at Green Bay, 11/1/20 (7 rushing)  Darvin Cook, at Green Bay, 11/1/20 (7 rushing)  Darvin Cook, at Green Bay, 11/1/20 (7 rushing)  Darvin Cook, at Green Bay, 11/1/20 (7 rushing)  Darvin Cook, at Green Bay, 11/1/20 (7 rushing)  Darvin Cook, at Green Bay, 11/1/20 (7 rushing)  Darvin Green Bay, 11/1/20 (7 rushing)  Darvin Cook, at Green Bay, 11/1/20 (7 rushing	Adam Thielen, 202 yards, at Green Bay, 12/24/16	200 Yards Receiving In A Game By A Playe	Alshon Jeffery, 249 yards, vs. Chicago, 12/1/13
Dalvin Cook, at Green Bay, 11/1/20 (3 rushing, 1 receiving)  Balvin Cook, at Green Bay, 11/1/20 (3 rushing, 1 receiving)  ATD In A Game By A Player  Alvin Kamara, at New Orleans, 12/25/20 (6 rushing)  Darren Sharper, at NY Giants, 11/13/05  Brandon Powell, 61 yards, vs. Houston, 10/9/16  Punt Returned For A TD  Brandon Powell, 61 yards, vs. LAR, 12/26/21  Kickoff Returned For A TD  Brandon Powell, 61 yards, vs. LAR, 12/26/21  Kickoff Returned For A TD  Joe Schobert, 43 yards, vs. LAR, 12/26/20  Iffeadi Odenigbo, 56 yards, at Los Angeles Chargers, 12/15/19  Fumble Returned For A TD  Jeremy Chinn (2x), 17 and 28 yards, vs. Carolina, 11/29/20  Eric Wilson, vs. Atlanta, 9/8/19  Punt Blocked  Damien Williams, at Chicago, 12/01/21  Adam Thielen, 30 yards and Everson Griffen 43 yards vs. Carolina, 11/30/14  Punt Blocked For TD  (Rickoff For A TD)  Brandon Powell, 61 yards, vs. Carolina, 11/29/20  Eric Wilson, vs. Atlanta, 9/8/19  Punt Blocked  Damien Williams, at Chicago, 12/01/21  Adam Thielen, 30 yards and Everson Griffen 43 yards vs. Carolina, 11/30/14  Punt Blocked For TD  (Rickoff For A TD)  Brandon Powell, 61 yards, vs. Carolina, 11/20/12  Kr. Robinson, recovered for 4-yard TD, at Craolina, 10/10/12  Mike Merriweather, vs. LA Rans, 11/5/89  Punt Blocked For Safety  Kr. Robinson, recovered for 4-yard TD, at Carolina, 10/10/12  Mike Glennon sacked in end zone by Ifeadi Odenigbo  Safety Recorded  Kirk Cousins sacked in end zone by DeForest Bucker  Vs. Jacksonville, 12/6/20  Balvin Tomilinson, at Chicago, 12/20/21  Field Goal Blocked  Blocked For RatD  Chandler Jones, 58 yards, vs. New England, 9/14/14  Greg Joseph, vs. Pittsburgh, 12/9/21  PAT Missed (1 pt.)  Matt Prater, at Detroit Lions, 1/3/21  Eric Wilson, vs. Dallas, 11/22/20  PAT Blocked  New Orleans 52, Minnesota 34, 12/25/20  Minnesota 42, Detroit 30, 10/20/19  Mornesota 42, Detroit 30, 10/20/19  Mornesota 42, Detroit 30, 10/20/19  Mornesota 42, Carolina 28, 10/17/21  Bratout Scored In A Game  New Orleans 52, Minnesota 34, 12/25/20	Dalvin Cook, at Green Bay, 11/1/20	3 TDs Rushing In A Game By A Player	Alvin Kamara (6 TDs), at New Orleans, 12/25/20
Dalvin Cook, at Green Bay, 11/1/20 (3 rushing, 1 receiving)  4 TD In A Game By A Player  Alvin Kamara, at New Orleans, 12/25/20 (6 rushing)  Darren Sharper, at NY Giants, 11/13/05  3 INTs In A Game By A Player  Deltha O'Neal, at Cincinnati, 9/18/05  Marcus Sherels, 79 yards, vs. Houston, 10/9/16  Punt Returned For A TD  Brandon Powell, 61 yards, vs. LAR, 12/26/21  Kene Nwangwu, 99 yards, at San Francisco, 11/28/21  Kickoff Returned For A TD  Doe Schobert, 43 yards vs. Jacksonville, 12/6/20  Ifeadi Odenigbo, 56 yards, at Los Angeles Chargers, 12/15/19  Fumble Returned For A TD  Jeremy Chinn (2x), 17 and 28 yards, vs. Carolina, 11/29/20  Eric Wilson, vs. Atlanta, 9/8/19  Punt Blocked  Damlen Williams, at Chicago, 12/20/21  Adam Thielen, 30 yards and Everson Griffen 43 yards vs. Carolina, 11/30/14  Punt Blocked For Safety  K. Robinson, recovered for 4-yard TD, at Carolina, 10/17/21  (Blocked by Adam Thielen and Jasper Brinkley, respectively)  Mike Merriweather, vs. LA Rams, 11/5/89  Punt Blocked For Safety  Terrence Fede, at Miami, 12/21/14  Mike Glennon sacked in end zone by Ifeadi Odenigbo  Safety Recorded  Akirk Cousins sacked in end zone by DeForest Bucher vs. Jacksonville, 12/6/20  Dalvin Tomilinson, at Chicago, 12/20/21  Field Goal Blocked  Blocked For A TD  Chandler Jones, 58 yards, vs. New England, 9/14/14  Greg Joseph, vs. Pittsburgh, 12/9/21  PAT Missed (1 pt.)  Matt Prater, at Detroit Lions, 1/3/21  Eric Wilson, vs. Dallas, 11/22/20  PAT Blocked  New Orleans 52, Minnesota 34, 12/25/20  Minnesota 42, Detroit 30, 10/20/19  40 Points Scored In A Game  New Orleans 52, Minnesota 34, 12/25/20  Minnesota 16, Green Bay 0, 12/23/17  Shutout Scored  Green Bay 34, Minnesota 0, 11/11/07	Stefon Diggs (62, 51, 11), vs. Philadelphia, 10/13/19	3 TD Catches In A Game By A Player	Davante Adams (5, 1, 7), at Green Bay, 11/1/20
Darren Sharper, at NV Giants, 11/13/05  3 INTs in A Game By A Player  Deltha O'Neal, at Cincinnati, 9/18/05  Marcus Sherels, 79 yards, vs. Houston, 10/9/16  Punt Returned For A TD  Brandon Powell, 61 yards, vs. LAR, 12/26/21  Kene Nwangwu, 99 yards, at San Francisco, 11/28/21  Kickoff Returned For A TD  Cordarrelle Patterson, 104 yards, at Chicago, 11/16/20  Patrick Peterson, 66 yards, vs. Chicago, 1/9/22  INT Returned For A TD  Joe Schobert, 43 yards vs. Jacksonville, 12/6/20  Ifeadi Odenigbo, 56 yards, at Los Angeles Chargers, 12/15/19  Fumble Returned For A TD  Jeremy Chinn (2x), 17 and 28 yards, vs. Carolina, 11/29/20  Eric Wilson, vs. Atlanta, 9/8/19  Punt Blocked  Damien Williams, at Chicago, 12/20/21  Adam Thielen 30 yards and Everson Griffen 43 yards vs. Carolina, 11/30/14  Punt Blocked For TD  (Blocked by Adam Thielen and Jasper Brinkley, respectively)  Mike Merriweather, vs. LA Rams, 11/5/89  Punt Blocked For Safety  Terrence Fede, at Miami, 12/21/14  Mike Glennon sacked in end zone by Ifeadi Odenigbo  Safety Recorded  Kirk Cousins sacked in end zone by DeForest Buckner  vs. Jacksonville, 12/6/20  Balvin Tomilinson, at Chicago, 12/20/21  Field Goal Blocked  Bobby Wagner, at Seattle, 12/10/18  Antoine Winfield, 59 yards, at New Orleans, 10/6/08  Blocked FG Returned For A TD  Chandler Jones, 58 yards, vs. New England, 9/14/14  Greg Joseph, vs. Pittsburgh, 12/9/21  PAT Missed (1 pt.)  Matt Prater, at Detroit Lions, 1/3/21  Eric Wilson, vs. Dallas, 11/22/20  PAT Blocked  New Orleans 52, Minnesota 34, 12/25/20  Minnesota 42, Detroit 30, 10/20/19  40 Points Scored in A Game  New Orleans 52, Minnesota 34, 12/25/20  Minnesota 42, Detroit 30, 10/20/19  Minnesota 44, Carolina 28, 10/17/21  Overtime Victory  Baltimore 34, Minnesota 31, 11/17/21	Dalvin Cook, at Green Bay, 11/1/20 (3 rushing, 1 receiving	) 3 TD In A Game By A Player	Alvin Kamara, at New Orleans, 12/25/20 (6 rushing)
Marcus Sherels, 79 yards, vs. Houston, 10/9/16 Punt Returned For A TD Cordarrelle Patterson, 104 yards, vs. LAR, 12/26/21 Kene Nwangwu, 99 yards, at San Francisco, 11/28/21 Kickoff Returned For A TD Joe Schobert, 43 yards vs. Jacksonville, 12/6/20 Patrick Peterson, 66 yards, vs. Chicago, 1/9/22 INT Returned For A TD Joe Schobert, 43 yards vs. Jacksonville, 12/6/20 Ifeadi Odenigbo, 56 yards, at Los Angeles Chargers, 12/15/19 Fumble Returned For A TD Jeremy Chinn (2x), 17 and 28 yards, vs. Carolina, 11/29/20 Eric Wilson, vs. Atlanta, 9/8/19 Punt Blocked Damien Williams, at Chicago, 12/20/21 Adam Thielen, 30 yards and Everson Griffen 43 yards vs. Carolina, 11/30/14 Punt Blocked For TD (Blocked by Adam Thielen and Jasper Brinkley, respectively) Mike Merriweather, vs. LA Rams, 11/5/89 Punt Blocked For Safety Kirk Cousins sacked in end zone by Ifeadi Odenigbo Safety Recorded Kirk Cousins sacked in end zone by DeForest Buckner at Indianapolis, 9/20/20 Dalvin Tomlinson, at Chicago, 12/20/21 Field Goal Blocked Antoine Winfield, 59 yards, at New Orleans, 10/6/08 Blocked FG Returned For A TD Chandler Jones, 58 yards, vs. New England, 9/14/14 Eric Wilson, vs. Dallas, 11/22/20 PAT Blocked Tony Brown, at Green Bay, 9/15/19 Minnesota 42, Detroit 30, 10/20/19 40 Points Scored in A Game New Orleans 52, Minnesota 34, 12/25/20 Minnesota 42, Detroit 30, 10/20/19 Minnesota 42, Detroit 30, 10/20/19 Shutout Scored Minnesota 34, Carolina 28, 10/17/21 Baltimore 34, Minnesota 31, 11/7/21	Dalvin Cook, at Green Bay, 11/1/20 (3 rushing, 1 receiving	) 4 TD In A Game By A Player	Alvin Kamara, at New Orleans, 12/25/20 (6 rushing)
Kene Nwangwu, 99 yards, at San Francisco, 11/28/21  Patrick Peterson, 66 yards, vs. Chicago, 1/9/22  INT Returned For A TD  Joe Schobert, 43 yards vs. Jacksonville, 12/6/20  Ifeadi Odenigbo, 56 yards, at Los Angeles Chargers, 12/15/19  Fumble Returned For A TD  Jeremy Chinn (2x), 17 and 28 yards, vs. Carolina, 11/29/20  Eric Wilson, vs. Atlanta, 9/8/19  Punt Blocked  Damien Williams, at Chicago, 12/20/21  Adam Thielen, 30 yards and Everson Griffen 43 yards vs. Carolina, 11/30/14  Punt Blocked For TD  K. Robinson, recovered for 4-yard TD, at Carolina, 10/17/21  (Blocked by Adam Thielen and Jasper Brinkley, respectively)  Mike Merriweather, vs. LA Rams, 11/5/89  Punt Blocked For Safety  Terrence Fede, at Miami, 12/21/14  Mike Glennon sacked in end zone by Ifeadi Odenigbo  Safety Recorded  Kirk Cousins sacked in end zone by DeForest Buckner  vs. Jacksonville, 12/6/20  Bolby Wagner, at Seattle, 12/10/18  Antoine Winffield, 59 yards, at New Orleans, 10/6/08  Blocked FG Returned For A TD  Chandler Jones, 58 yards, vs. New England, 9/14/14  Greg Joseph, vs. Pittsburgh, 12/9/21  PAT Missed (1 pt.)  Minnesota 50, Jacksonville 10, 12/20/98  50 Points Scored In A Game  New Orleans 52, Minnesota 34, 12/25/20  Minnesota 42, Detroit 30, 10/20/19  Minnesota 42, Detroit 30, 10/20/19  Minnesota 34, Carolina 28, 10/17/21  Overtime Victory  Baltimore 34, Minnesota 31, 11/7/21	Darren Sharper, at NY Giants, 11/13/05	3 INTs In A Game By A Player	Deltha O'Neal, at Cincinnati, 9/18/05
Patrick Peterson, 66 yards, vs. Chicago, 1/9/22  INT Returned For A TD  Joe Schobert, 43 yards vs. Jacksonville, 12/6/20  Ifeadi Odenigbo, 56 yards, at Los Angeles Chargers, 12/15/19  Fumble Returned For A TD  Jeremy Chinn (2x), 17 and 28 yards, vs. Carolina, 11/29/20  Eric Wilson, vs. Atlanta, 9/8/19  Punt Blocked  Damien Williams, at Chicago, 12/20/21  Adam Thielen, 30 yards and Everson Griffen 43 yards vs. Carolina, 11/30/14  Punt Blocked For TD  (Blocked by Adam Thielen and Jasper Brinkley, respectively)  Mike Merriweather, vs. LA Rams, 11/5/89  Punt Blocked For Safety  Terrence Fede, at Miami, 12/21/14  Mike Glennon sacked in end zone by Ifeadi Odenigbo  Safety Recorded  Kirk Cousins sacked in end zone by DeForest Buckner at Indianapolis, 9/20/20  Dalvin Tomlinson, at Chicago, 12/20/21  Field Goal Blocked  Bobby Wagner, at Seattle, 12/10/18  Antoine Winfield, 59 yards, at New Orleans, 10/6/08  Blocked FG Returned For A TD  Chandler Jones, 58 yards, vs. New England, 9/14/14  Greg Joseph, vs. Pittsburgh, 12/9/21  PAT Missed (1 pt.)  Matt Prater, at Detroit Lions, 1/3/21  Eric Wilson, vs. Dallas, 11/22/20  PAT Blocked  Tony Brown, at Green Bay, 9/15/19  Minnesota 42, Detroit 30, 10/20/19  40 Points Scored In A Game  New Orleans 52, Minnesota 34, 12/25/20  Minnesota 16, Green Bay 0, 12/23/17  Shutout Scored  Green Bay 34, Minnesota 31, 11/7/21	Marcus Sherels, 79 yards, vs. Houston, 10/9/16	Punt Returned For A TD	Brandon Powell, 61 yards, vs. LAR, 12/26/21
Ifeadi Odenigbo, 56 yards, at Los Angeles Chargers, 12/15/19  Fumble Returned For A TD  Fire Wilson, vs. Atlanta, 9/8/19  Punt Blocked  Damien Williams, at Chicago, 12/20/21  Adam Thielen, 30 yards and Everson Griffen 43 yards vs. Carolina, 11/30/14  Adam Thielen, 30 yards and Everson Griffen 43 yards vs. Carolina, 11/30/14  Mike Merriweather, vs. LA Rams, 11/5/89  Punt Blocked For TD  (Blocked by Adam Thielen and Jasper Brinkley, respectively)  Mike Glennon sacked in end zone by Ifeadi Odenigbo  Safety Recorded  Kirk Cousins sacked in end zone by DeForest Buckner at Indianapolis, 9/20/20  Dalvin Tomlinson, at Chicago, 12/20/21  Field Goal Blocked  Antoine Winffeld, 59 yards, at New Orleans, 10/6/08  Blocked FG Returned For A TD  Chandler Jones, 58 yards, vs. New England, 9/14/14  Greg Joseph, vs. Pittsburgh, 12/9/21  PAT Missed (1 pt.)  Matt Prater, at Detroit Lions, 1/3/21  Eric Wilson, vs. Dallas, 11/22/20  Minnesota 50, Jacksonville 10, 12/20/98  50 Points Scored In A Game  New Orleans 52, Minnesota 34, 12/25/20  Minnesota 16, Green Bay 0, 12/23/17  Shutout Scored  Minnesota 34, Carolina 28, 10/17/21  Baltimore 34, Minnesota 31, 11/7/21	Kene Nwangwu, 99 yards, at San Francisco, 11/28/21	Kickoff Returned For A TD	Cordarrelle Patterson, 104 yards, at Chicago, 11/16/20
Eric Wilson, vs. Atlanta, 9/8/19 Punt Blocked Damien Williams, at Chicago, 12/20/21 Adam Thielen, 30 yards and Everson Griffen 43 yards vs. Carolina, 11/30/14 Punt Blocked For TD (Blocked by Adam Thielen and Jasper Brinkley, respectively) Mike Merriweather, vs. LA Rams, 11/5/89 Punt Blocked For Safety Mike Glennon sacked in end zone by Ifeadi Odenigbo Safety Recorded Kirk Cousins sacked in end zone by DeForest Buckner at Indianapolis, 9/20/20 Dalvin Tomlinson, at Chicago, 12/20/21 Field Goal Blocked Antoine Winfield, 59 yards, at New Orleans, 10/6/08 Blocked FG Returned For A TD Chandler Jones, 58 yards, vs. New England, 9/14/14 Greg Joseph, vs. Pittsburgh, 12/9/21 PAT Blocked Tony Brown, at Green Bay, 9/15/19 Minnesota 50, Jacksonville 10, 12/20/98 50 Points Scored In A Game New Orleans 52, Minnesota 34, 12/25/20 Minnesota 42, Detroit 30, 10/20/19 Minnesota 34, Carolina 28, 10/17/21 Overtime Victory Baltimore 34, Minnesota 31, 11/7/21	Patrick Peterson, 66 yards, vs. Chicago, 1/9/22	INT Returned For A TD	Joe Schobert, 43 yards vs. Jacksonville, 12/6/20
Adam Thielen, 30 yards and Everson Griffen 43 yards vs. Carolina, 11/30/14 Punt Blocked For TD (Blocked by Adam Thielen and Jasper Brinkley, respectively)  Mike Merriweather, vs. LA Rams, 11/5/89  Punt Blocked For Safety Terrence Fede, at Miami, 12/21/14  Mike Glennon sacked in end zone by Ifeadi Odenigbo Safety Recorded Kirk Cousins sacked in end zone by DeForest Buckner at Indianapolis, 9/20/20  Dalvin Tomlinson, at Chicago, 12/20/21  Field Goal Blocked Bobby Wagner, at Seattle, 12/10/18  Antoine Winfield, 59 yards, at New Orleans, 10/6/08  Blocked FG Returned For A TD Chandler Jones, 58 yards, vs. New England, 9/14/14  Greg Joseph, vs. Pittsburgh, 12/9/21  PAT Missed (1 pt.) Matt Prater, at Detroit Lions, 1/3/21  Eric Wilson, vs. Dallas, 11/22/20  PAT Blocked Tony Brown, at Green Bay, 9/15/19  Minnesota 50, Jacksonville 10, 12/20/98  50 Points Scored In A Game New Orleans 52, Minnesota 34, 12/25/20  Minnesota 42, Detroit 30, 10/20/19  Minnesota 16, Green Bay 0, 12/23/17  Shutout Scored Minnesota 34, Carolina 28, 10/17/21  Baltimore 34, Minnesota 31, 11/7/21	Ifeadi Odenigbo, 56 yards, at Los Angeles Chargers, 12/	15/19 Fumble Returned For A TD Ju	eremy Chinn (2x), 17 and 28 yards, vs. Carolina, 11/29/20
(Blocked by Adam Thielen and Jasper Brinkley, respectively)  Mike Merriweather, vs. LA Rams, 11/5/89  Punt Blocked For Safety  Safety Recorded  Kirk Cousins sacked in end zone by Ifeadi Odenigbo Safety Recorded  Kirk Cousins sacked in end zone by DeForest Buckner at Indianapolis, 9/20/20  Dalvin Tomlinson, at Chicago, 12/20/21  Field Goal Blocked Bobby Wagner, at Seattle, 12/10/18  Antoine Winfield, 59 yards, at New Orleans, 10/6/08  Blocked FG Returned For A TD Chandler Jones, 58 yards, vs. New England, 9/14/14  Greg Joseph, vs. Pittsburgh, 12/9/21  PAT Missed (1 pt.) Matt Prater, at Detroit Lions, 1/3/21  Eric Wilson, vs. Dallas, 11/22/20  PAT Blocked Tony Brown, at Green Bay, 9/15/19  Minnesota 50, Jacksonville 10, 12/20/98  50 Points Scored In A Game New Orleans 52, Minnesota 34, 12/25/20  Minnesota 42, Detroit 30, 10/20/19  Minnesota 16, Green Bay 0, 12/23/17  Shutout Scored Green Bay 34, Minnesota 31, 11/7/21	Eric Wilson, vs. Atlanta, 9/8/19	Punt Blocked	Damien Williams, at Chicago, 12/20/21
Mike Glennon sacked in end zone by Ifeadi Odenigbo vs. Jacksonville, 12/6/20  Boldvin Tomlinson, at Chicago, 12/20/21  Field Goal Blocked Bobby Wagner, at Seattle, 12/10/18  Antoine Winfield, 59 yards, at New Orleans, 10/6/08  Blocked FG Returned For A TD Chandler Jones, 58 yards, vs. New England, 9/14/14  Greg Joseph, vs. Pittsburgh, 12/9/21  PAT Missed (1 pt.) Matt Prater, at Detroit Lions, 1/3/21  Eric Wilson, vs. Dallas, 11/22/20  PAT Blocked Tony Brown, at Green Bay, 9/15/19  Minnesota 50, Jacksonville 10, 12/20/98  50 Points Scored In A Game New Orleans 52, Minnesota 34, 12/25/20  Minnesota 42, Detroit 30, 10/20/19  Minnesota 16, Green Bay 0, 12/23/17  Shutout Scored Green Bay 34, Minnesota 31, 11/7/21  Minnesota 34, Carolina 28, 10/17/21  Overtime Victory Baltimore 34, Minnesota 31, 11/7/21			
vs. Jacksonville, 12/6/20  Dalvin Tomlinson, at Chicago, 12/20/21  Field Goal Blocked  Bobby Wagner, at Seattle, 12/10/18  Antoine Winffield, 59 yards, at New Orleans, 10/6/08  Blocked FG Returned For A TD  Chandler Jones, 58 yards, vs. New England, 9/14/14  Greg Joseph, vs. Pittsburgh, 12/9/21  PAT Missed (1 pt.)  Matt Prater, at Detroit Lions, 1/3/21  Eric Wilson, vs. Dallas, 11/22/20  PAT Blocked  Tony Brown, at Green Bay, 9/15/19  Minnesota 50, Jacksonville 10, 12/20/98  50 Points Scored In A Game  New Orleans 52, Minnesota 34, 12/25/20  Minnesota 42, Detroit 30, 10/20/19  Minnesota 16, Green Bay 0, 12/23/17  Shutout Scored  Minnesota 34, Carolina 28, 10/17/21  Overtime Victory  Baltimore 34, Minnesota 31, 11/7/21	Mike Merriweather, vs. LA Rams, 11/5/89	Punt Blocked For Safety	Terrence Fede, at Miami, 12/21/14
Antoine Winfield, 59 yards, at New Orleans, 10/6/08  Blocked FG Returned For A TD Chandler Jones, 58 yards, vs. New England, 9/14/14  Greg Joseph, vs. Pittsburgh, 12/9/21  PAT Missed (1 pt.) Matt Prater, at Detroit Lions, 1/3/21  Eric Wilson, vs. Dallas, 11/22/20  PAT Blocked Tony Brown, at Green Bay, 9/15/19  Minnesota 50, Jacksonville 10, 12/20/98 50 Points Scored In A Game New Orleans 52, Minnesota 34, 12/25/20  Minnesota 42, Detroit 30, 10/20/19 40 Points Scored In A Game New Orleans 52, Minnesota 34, 12/25/20  Minnesota 16, Green Bay 0, 12/23/17 Shutout Scored Green Bay 34, Minnesota 0, 11/11/07  Minnesota 34, Carolina 28, 10/17/21  Overtime Victory Baltimore 34, Minnesota 31, 11/7/21		Safety Recorded	
Greg Joseph, vs. Pittsburgh, 12/9/21  PAT Missed (1 pt.)  Matt Prater, at Detroit Lions, 1/3/21  Eric Wilson, vs. Dallas, 11/22/20  PAT Blocked  Tony Brown, at Green Bay, 9/15/19  Minnesota 50, Jacksonville 10, 12/20/98  50 Points Scored In A Game  New Orleans 52, Minnesota 34, 12/25/20  Minnesota 42, Detroit 30, 10/20/19  40 Points Scored In A Game  New Orleans 52, Minnesota 34, 12/25/20  Minnesota 16, Green Bay 0, 12/23/17  Shutout Scored  Green Bay 34, Minnesota 0, 11/11/07  Minnesota 34, Carolina 28, 10/17/21  Overtime Victory  Baltimore 34, Minnesota 31, 11/7/21	Dalvin Tomlinson, at Chicago, 12/20/21	Field Goal Blocked	Bobby Wagner, at Seattle, 12/10/18
Eric Wilson, vs. Dallas, 11/22/20  Minnesota 50, Jacksonville 10, 12/20/98  50 Points Scored In A Game  New Orleans 52, Minnesota 34, 12/25/20  Minnesota 42, Detroit 30, 10/20/19  40 Points Scored In A Game  New Orleans 52, Minnesota 34, 12/25/20  Minnesota 16, Green Bay 0, 12/23/17  Shutout Scored  Green Bay 34, Minnesota 31, 11/7/21  Minnesota 34, Carolina 28, 10/17/21  Overtime Victory  Baltimore 34, Minnesota 31, 11/7/21	Antoine Winfield, 59 yards, at New Orleans, 10/6/08	Blocked FG Returned For A TD	Chandler Jones, 58 yards, vs. New England, 9/14/14
Minnesota 50, Jacksonville 10, 12/20/98  50 Points Scored In A Game  New Orleans 52, Minnesota 34, 12/25/20  Minnesota 42, Detroit 30, 10/20/19  40 Points Scored In A Game  New Orleans 52, Minnesota 34, 12/25/20  Minnesota 16, Green Bay 0, 12/23/17  Shutout Scored  Green Bay 34, Minnesota 0, 11/11/07  Minnesota 34, Carolina 28, 10/17/21  Overtime Victory  Baltimore 34, Minnesota 31, 11/7/21	Greg Joseph, vs. Pittsburgh, 12/9/21	PAT Missed (1 pt.)	Matt Prater, at Detroit Lions, 1/3/21
Minnesota 42, Detroit 30, 10/20/19  40 Points Scored In A Game  New Orleans 52, Minnesota 34, 12/25/20  Minnesota 16, Green Bay 0, 12/23/17  Shutout Scored  Green Bay 34, Minnesota 0, 11/11/07  Minnesota 34, Carolina 28, 10/17/21  Overtime Victory  Baltimore 34, Minnesota 31, 11/7/21	Eric Wilson, vs. Dallas, 11/22/20	PAT Blocked	Tony Brown, at Green Bay, 9/15/19
Minnesota 16, Green Bay 0, 12/23/17 Shutout Scored Green Bay 34, Minnesota 0, 11/11/07 Minnesota 34, Carolina 28, 10/17/21 Overtime Victory Baltimore 34, Minnesota 31, 11/7/21	Minnesota 50, Jacksonville 10, 12/20/98	50 Points Scored In A Game	New Orleans 52, Minnesota 34, 12/25/20
Minnesota 34, Carolina 28, 10/17/21 Overtime Victory Baltimore 34, Minnesota 31, 11/7/21	Minnesota 42, Detroit 30, 10/20/19	40 Points Scored In A Game	New Orleans 52, Minnesota 34, 12/25/20
·	Minnesota 16, Green Bay 0, 12/23/17	Shutout Scored	Green Bay 34, Minnesota 0, 11/11/07
Dalvin Cook rush, vs. Green Bay, 11/21/21 Successful 2-Point Conversion B. Roethlisberger pass to D. Johnson, vs. Pittsbrugh, 12/9/21	Minnesota 34, Carolina 28, 10/17/21	Overtime Victory	Baltimore 34, Minnesota 31, 11/7/21
	Dalvin Cook rush, vs. Green Bay, 11/21/21	Successful 2-Point Conversion	B. Roethlisberger pass to D. Johnson, vs. Pittsbrugh, 12/9/21

# **2021 FINAL NFL STANDINGS**

AMERICAN FOOTBALL CONFERENCE						NATIONAL	NATIONAL FOOTBALL CONFERENCE						
		Eas	it						Eas	st			
Team	W	L	Т	Pct.	PF	PA	Team	W	L	Т	Pct.	PF	PA
xy- Buffalo	11	6	0	.647	483	289	Dallas	12	5	0	.706	530	358
New England	10	7	0	.588	462	303	Philadelphia	9	8	0	.529	444	385
Miami	9	8	0	.529	341	373	Washington	7	10	0	.412	335	434
NY Jets	4	13	0	.235	310	504	NY Giants		13	0	.235	258	416
West					West								
Team	w	L	Т	Pct.	PF	PA	Team	w	L	Т	Pct.	PF	PA
xz-Kansas City	12	5	0	.706	480	364	xz- LA Rams	12	5	0	.706	460	372
Las Vegas	10	7	0	.588	374	439	xy- Arizona	11	6	0	.647	449	366
LA Chargers	9	8	0	.529	474	459	xy-San Francisco	10	7	0	.588	427	365
Denver	7	10	0	.412	335	322	Seattle	7	10	0	.412	395	366
North							Nor	th					
Team	w	L	Т	Pct.	PF	PA	Team	w	L	Т	Pct.	PF	PA
xz- Cincinnati	10	7	0	.588	460	376	xz*- Green Bay	13	4	0	.765	450	371
xy- Pittsburgh	9	7	1	.559	343	398	Minnesota	8	9	0	.471	425	426
Cleveland	8	9	0	.471	349	371	Chicago	6	11	0	.353	311	407
Baltimore	8	9	0	.471	387	392	Detroit	3	13	1	.206	325	467
South						South							
Team	w	L	T	Pct.	PF	PA	Team	w	L	т.	Pct.	PF	PA
xz*- Tennessee	12	5	0	.706	419	354	xz- Tampa Bay	13	4	0	.765	511	353
Indianapolis	9	8	0	.529	451	365	New Orleans	9	8	0	.529	364	335
Houston	4	13	0	.235	280	452	Atlanta	7	10	0	.412	313	459
Jacksonville	3	14	0	.176	253	457	Carolina	5	12	0	.294	304	404

x-Clinched Wild Card

# 2022 NFL POSTSEASON

home team in CAPS

# AFC Wild Card Playoffs

CINCINNATI 26, Las Vegas 19 BUFFALO 47. New England 17 KANSAS CITY 42, Pittsburgh 21

# **AFC Divisional Playoffs**

Cincinnati 19, TENNESSEE 16 KANSAS CITY 42, Buffalo 36

# AFC Championship Game

KANSAS CITY 24. Cincinnati 27

# NFC Wild Card Playoffs

TAMPA BAY 31, Philadelphia 15 SAN FRANCISCO 23. Dallas 17 LA RAMS 34, Arizona 11

# NFC Divisional Playoffs

San Francisco 13, GREEN BAY 10 TAMPA BAY 27, LA Rams 30

# NFC Championship Game

LA RAMS 20, San Francisco 17

# Super Bowl LV at Sofi Stadium, Inglewood, California

LA Rams 23, Cincinnati 20








y-Clinched Division

<sup>\*-</sup>Clinched Division and Homefield Advantage

# **IN MEMORIAM**

The Vikings family suffered heartbreaking losses in 2021 and early 2022 - individuals who left their marks on the team and community and have a permanent place in the memories of the Vikings, their loved ones and and their fans.







Steve Riley





ese







Floyd Reese

**Tuineau Alipate** 

Jeff Gladney



# **2022 MINNESOTA VIKINGS SCHEDULE**

# **PRESEASON**

DAY	DATE	OPPONENT	TIME (CT)	TELEVISION	RADIO
Sun	Aug. 14	at Las Vegas	3:25 p.m.	FOX 9/NFLN	KFAN / KTLK
Sat	Aug. 20	San Francisco	6:00 p.m.	FOX 9	KFAN / KTLK
Sat	Aug. 27	at Denver Broncos	8:00 p.m.	FOX 9	KFAN / KTLK

# **REGULAR SEASON**

DAY	DATE	OPPONENT	TIME (CT)	TELEVISION	RADIO
Sun	Sept. 11	Green Bay Packers	3:25 p.m.	FOX	KFAN / KTLK
Mon	Sept. 19	at Philadelphia Eagles	7:30 p.m.	FOX	KFAN / KTLK
Sun	Sept. 25	Detroit Lions	Noon	FOX	KFAN / KTLK
Sun	Oct. 2	at New Orleans/London	8:30 a.m.	NFLN	KFAN / KTLK
Sun	Oct. 9	Chicago Bears	Noon*	FOX	KFAN / KTLK
Sun	Oct. 16	at Miami Dolphins	Noon	FOX	KFAN / KTLK
Sun	Oct. 24	BYE WEEK			
Sun	Oct. 30	Arizona Cardinals	Noon*	FOX	KFAN / KTLK
Sun	Nov. 6	at Washington Commanders	s Noon	FOX	KFAN / KTLK
Sun	Nov. 13	at Buffalo Bills	Noon	FOX	KFAN/ KTLK
Sun	Nov. 20	Dallas Cowboys	3:25 p.m.*	CBS	KFAN / KTLK
Thu	Nov. 24	at New England Patriots	7:20 p.m.	NBC	KFAN / KTLK
Sun	Dec. 4	New York Jets	Noon*	CBS	KFAN / KTLK
Sun	Dec. 11	at Detroit Lions	Noon	FOX	KFAN / KTLK
TBD	TBD	Indianapolis Colts	TBD*	TBD	KFAN / KTLK
Sun	Dec. 24	New York Giants	Noon	FOX	KFAN / KTLK
Sun	Jan. 1	at Green Bay Packers	3:25 p.m.	CBS	KFAN / KTLK
TBD	TBD	Chicago Bears	TBD	TBD	KFAN/KTLK

<sup>\*</sup> Game times subject to change due to NFL's Flexible Scheduling Wild Card Playoff Games // January 14-16 Divisional Playoff Games // January 21-22 Conference Championship Games // January 29 Super Bowl LVII, State Farm Stadium, Glendale, AZ // February 12

# A reliable teammate for all seasons.



Get a U.S. Bank Visa® Debit Card with the Minnesota Vikings design when you open any U.S. Bank consumer checking account.

Show your pride with the Vikings card design today.

The Official Bank of the Minnesota Vikings









All regular account opening procedures apply. \$25 minimum deposit is required to open a U.S. Bank consumer checking account. Deposit products offered by U.S. Bank National Association. Member FDIC. ©2022 U.S. Bank. The issuer of the U.S. Bank Visa Debit Card is U.S. Bank National Association, pursuant to a license from Visa U.S.A. Inc. The Minnesota Vikings and the Vikings logo are registered trademarks of NFL Properties, Inc.

# GET DELIVERED - FOR KICKOFF



# **CELEBRATE RESPONSIBLY®**

©2022 MILLER BREWING CO., MILWAUKEE, WI • BEER NATURALLY FLAVORED WITH OTHER NATURAL FLAVOR



