

ONE NATION. ONE TEAM.

2020 U.S. WOMEN'S NATIONAL TEAM Media Guide

TABLE OF CONTENTS

U.S. WOMEN'S NATIONAL TEAM

- 2 The Road to Tokyo
- 6 USWNT General Manager Kate Markgraf
- 8 USWNT Head Coach Vlatko Andonovski
- 10 USWNT Coaching Staff
- 13 USWNT Player Pool
- 14 USWNT Headshots
- 16 Player Bios

43 USWNT HISTORY

- 44 2019 Final Stats
- 45 2019 Final Results
- 46 Statistics 2018-1994
- 59 All-Time Results
- 70 All-Time Lineups
- 86 All-Time Head Coaches
- 86 All-Time Head-to-Head Results
- 92 Venues & Stadiums by State

105 ALL-TIME RECORDS

- 106 All-Time Player Caps
- 109 All-Time Player Register
- 122 All-Time Individual Leaders
- 124 All-Time Attendance Records
- 126 All-Time Team Records
- 131 All-Time Miscellaneous Records

133 USWNT WORLD CUP HISTORY

- 134 All-Time WNT World Cup Results
- 144 All-Time WNT Player Stats
- 146 All-Time WNT World Cup & Qualifying Caps
- 148 All-Time WNT Individual
 - World Cup & Qualifying Leaders
- 150 FIFA Women's World Cup in the USA

153 USWNT PROGRAMS

- 154 Programs Overview
- 155 U.S. Soccer YNT Talent ID Centers
- 156 Youth WNT Physiologist Ellie Maybury
- 156 Director of Talent ID Mirelle van Rijbroeck
- 157 YNT Talent ID Managers
- 158 Under-23 Women's National Team

- 164 Under-20 Women's National Team
- 179 Under-19 Women's National Team
- 181 Under-18 Women's National Team184 Under-17 Women's National Team
- 193 Under-16 Girls' National Team
- 195 Under-15 Girls' National Team
- 198 Under-14 Girls' National Team
- 199 COMPETITIONS
- 200 FIFA World Championships
- 205 U.S. Olympic History
- 210 Pan-Am Games
- 211 Concacaf Women's Championships

213 U.S. SOCCER HISTORY & INFORMATION

- 214 U.S. Soccer President Cindy Parlow
- 215 U.S. Soccer CEO and Sec. General Will Wilson
- 216 U.S. Soccer Board of Directors / Past Presidents
- 217 Referee Program
- 219 Coaching Department
- 221 U.S. Soccer National Training Center
- 222 U.S. Soccer Development Fund
- 223 U.S. Soccer Foundation
- 224 National Soccer Hall of Fame
- 228 Soccer Participation
- 229 TV Information
- 231 FIFA
- 232 Concacaf
- 234 Leagues & Affiliates
- 238 U.S. Soccer House
- 240 U.S. Soccer Timeline
- 251 U.S. Soccer Players of the Year
- 255 All Time Team & Individual Awards
- 258 Best of U.S. Soccer Awards

261 MEDIA INFORMATION

- 262 U.S. Soccer Communications Contact Info
- 263 Media Guidelines
- 308 Important Phone Numbers

269 USWNT BIO APPENDIX

U.S. SOCCER 2020 WOMEN'S NATIONAL TEAM MEDIA GUIDE

The 2020 U.S. Women's National Team Media Guide is a publication of the U.S. Soccer Communications Department. Data in this book is current through Jan. 1, 2020. If you have the USWNT version of the guide and would like a copy of the USMNT version, please contact the U.S. Soccer Communications Department at communications@ussoccer.org or 312-808-1300. A digital version of the media guide is available at ussoccer.com.

U.S. SOCCER COMMUNICATIONS DEPARTMENT: MC Barrett, Logan Buckley, Neil Buethe, Jeff Crandall, Ilyanna Gutierrez, Aaron Heifetz, Michael Kammarman, Chris Kennedy

U.S. SOCCER VIDEO DEPARTMENT: Jen Buglio, Nick Burton, Andy Sevcik

PHOTOGRAPHY MANAGER FOR U.S. SOCCER: John Todd / International Sports Images

WNT PHOTOGRAPHER: Brad Smith

COVER DESIGN: Stoneward

INTERIOR DESIGN & LAYOUT: Ron Logan

PRINTING: ABC Printing; Dean Papa; Chicago, III.

7/2/20 6:14 AM

U.S SOCCER 2020 PREVIEW

2

* * *

THE ROAD TO TOKYO

By many measures, 2019 was one of the greatest years in the history of the U.S. Women's National Team. Following the historic World Cup victory in France, the party lasted for days. No, weeks. Actually, it was months. But as the calendar turns to a new decade, all that has been left behind. There are now new goals, a new head coach and unique challenges on the horizon. Fortunately, the core of players that won the World Cup will return and it's a group that is highly motivated to accomplish a feat never seen before in women's soccer: to follow up a World Cup triumph with an Olympic gold medal.

It is with zero naiveté that new head coach Vlatko Andonovski – a veteran of seven seasons as a head coach in the NWSL – takes the reins of the program. He understands the history and the expectations but also brings a new energy to the ongoing evolution of a Women's National Team that for years has been fighting off competitors from around the globe as the women's game continues to grow by leaps and bounds.

With two training camps under his belt heading into 2020, Andonovski had already called up 50 players and will endeavor to give opportunities to younger and newer players who will challenge the veterans for roster spots, while at the same time putting high value on the talent and experience that already resides in the player pool.

In 2019, the group of players that emerged from the tests of 2017 and 2018 put together a spectacular year on the field as the USA went 20-1-3, losing only the first match of the year, against France in Le Havre. It was a result that was avenged, with interest, in the epic 2019 FIFA Women's World Cup Quarterfinal as the USA rolled through seven games at the World Cup without ever falling behind.

In 2020, the core group of players from last year will refocus on continuing to get better, continuing to develop relationships on the field and gel as a team and continuing to incorporate younger players to gain experience and improve the team's depth, all with the goal of peaking this summer at the Olympics in Japan. Of course, many of the veterans who helped the USA to so much success over the past few years will be a major part of the team moving forward, and many of those still feel the sting of an early exit at the 2016 Olympics in Brazil, providing even more motivation towards evolution and success this year. This much is clear: despite once again holding the top spot in the FIFA Women's World Rankings for the entire year, the U.S. team is working hard to evolve and improve in the increasingly competitive arena of women's international soccer.

OLYMPIC YEAR KICKS OFF IN FLORIDA

Job #1 is to qualify for the 2020 Olympics, which the USA will attempt to do when it hosts the Concacaf Women's Olympic Qualifying Tournament at the end of January and the beginning of February. The USA has faced as many of the world's top teams as possible over the past three years and played 24 matches in 2019. If all goes well on the field, the USA will play just as many games in 2020. After the completion of Olympic Qualifying, the USA will host the 2020 SheBelieves Cup, when England, Japan and Spain join the Americans in what has become the most elite four-team women's international tournament in the world. The USA will also play friendly matches in April, June and July as preparation for the Olympics, providing all goes well at qualifying, in which two berths are up for grabs among eight Concacaf nations.

U.S SOCCER 2020 PREVIEW

The annual January training camp will be staged in Tampa, Florida and will serve as a "preseason" for the players coming off a well-deserved six-week break. Olympic qualifying is being staged from Jan. 28-Feb. 9 with the USA's three group matches taking place at BBVA Stadium in Houston and the semifinals and championship games being held at Dignity Health Sports Park in Carson, Calif. From March 5-11, the fifth annual SheBelieves Cup will stage three doubleheaders, at Exploria Stadium in Orlando, Fla., at Red Bull Arena in Harrison, N.J., and at Toyota Stadium in Frisco, Texas. The U.S. players will then head to their pro clubs in the spring, but the USA will play six friendlies before departing for Japan.

TALENT, DEPTH HIGHLIGHT 2020 FOR USWNT

A solid core of veterans who played in the most recent Women's World Cup will lead the USA in 2020, but Andonovski will leave no stone unturned in his quest to strengthen the U.S. team in the starting XI and on the bench. Over the past few years, some new faces have worked their way into important roles for the U.S. team, invigorating the roster and adding valuable depth. That process will continue, but the Olympic Qualifying roster will be 20 players and the Olympic roster just 18, meaning Andonovski and his staff will face some "good problems" in choosing the best team to push the USA to new successes.

As usual for the USWNT, the selection of rosters for camps and games is a difficult proposition, but the U.S. coaches like it that way. It means the competition within the squad is always there, and players will earn playing time and roster spots based on their performance.

At the end of 2014, the U.S. Women dropped from the top spot in the FIFA Women's World Rankings, a position it had held for seven years, to second, before regaining the #1 spot in July of 2015. The USWNT has kept it ever since, meaning it once again heads into the new year as the world's top ranked team. Over the past 16 years, since the end of the 2003 FIFA Women's World Cup through the end of 2019, the U.S. team has lost just 18 matches in regulation. The American women will seek to build on the tradition that has made the USA the most successful women's soccer nation in history, winning four Olympic gold medals and four Women's World Cup tournaments, as they focus on going for gold once again in 2020.

DEPTH FUELS COMPETITION

The U.S. player pool is as deep as ever, but the challenge of blending together the best mix of young talent and experienced veterans is one that many coaches face. The USA will of course rely extensively on some of the players who featured in the most recent World Cup and Olympics tournaments, but there has been an exciting infusion of new players coming into the squad.

In goal, **Alyssa Naeher**, who has played in 47 matches over the past three years, has proven herself as the starter, and her excellent performance in France showed the world that the USA has yet another world-class 'keeper. Veteran **Ashlyn Harris** adds experience and confidence to the goalkeeping corps, and **Adrianna Franch** earned her first caps in 2019. Harris been a part of the WNT player pool since she debuted in 2013 while Franch, the two-time NWSL Goalkeeper of the Year, has played very well in helping the Portland Thorns remain among the league's elite while solidifying a consistent spot on WNT rosters. **Jane Campbell**, who has established herself as the starter for the Houston Dash, and **Casey Murphy**, who had an excellent NWSL debut season in 2019 after playing her first two professional seasons in France, are part of a group of young goalkeepers looking to break into the mix. **Aubrey Bledsoe**, who was the 2019 NWSL Goalkeeper of the Year, may also get some looks.

The U.S. team defense, led by a stingy back line, has proven tough to break down over the past few years, and the starting group of **Kelley O'Hara**, **Abby Dahlkemper**, **Becky Sauerbrunn** and **Crystal Dunn** combined to help the USA allow just three goals in seven matches at the 2019 World Cup. The USA's central defense has long featured Sauerbrunn, now one of the most experienced defenders in the world, and the rise of Dahlkemper – who had an excellent World Cup tournament – and **Tierna Davidson** has given the USA exceptional options in the middle of

U.S SOCCER 2019 PREVIEW

defense. Dahlkemper has shown her talents in NWSL and in her opportunities with the WNT, while Davidson had an excellent first year with the U.S. team in 2018 and was taken as the top pick in the 2019 NWSL Draft by the Chicago Red Stars. The USA has certainly benefited from the increased experience for Davidson, who suffered some injuries in 2019 but can also play outside back, and for Dahlkemper, a key player on the Western New York side that won the 2016 NWSL title and the North Carolina Courage team that won the league in 2018 and 2019.
 Emily Sonnett, the first pick in the 2016 NWSL Draft by the Portland Thorns (who is now with the Orlando Pride) and a vital part of their run to the title in 2017, has played mostly outside back for the USA but plays centrally in the NWSL. She has shown herself to be a solid option in the middle or on the flank whether starting or coming off the bench.

O'Hara, the 2015 Women's World Cup hero who was a starting outside back in the 2012 and 2016 Olympics, has continued to display her fitness, grit, versatility (she can play on either flank) and experience. She played a crucial role in the USA's success in France last summer, and the former forward has also proven valuable to the USA in the attacking third. The speedy Dunn returned to the defense in the spring of 2018 and has shown herself to be top choice at left back while also displaying tremendous attacking talents that come from many games played for college, club and country in the midfield or at forward.

Ali Krieger had a fairytale 2019, returning to the U.S. team in the spring after almost two years away from the squad. Her vast experience coupled with some solid play in World Cup warm-ups earned her a spot on the World Cup roster, and in France she made important contributions off the bench at outside back, but still may see some time centrally.

Casey Short had a breakout year at outside back in 2017 before being hampered by injuries in 2018. She saw little playing time for the USA in 2019 but had an excellent 2019 NWSL season, and she will be looking to rebound while showing her tremendous one-on-one defensive abilities. At the end of 2018, **Emily Fox**, a rising junior at the University of North Carolina and a veteran of the last two U-20 Women's World Cup Teams for the USA, earned her first senior team caps and has shown qualities that bode well for the future, but a major knee injury suffered in the NCAA Tournament will keep her out most of the year. The speedy **Margaret "Midge" Purce**, who has shown tremendous versatility playing with Portland Thorns FC at forward or in the back, was capped for the first time at the end of 2019 and will be looking to work her way into the mix in 2020.

One of the main positives that occurred over 2017, 2018 and 2019 was the evolution and increased depth in the center midfield positions. Of course, that was helped by the transition of **Julie Ertz**, who moved from the back to defensive midfielder and has developed into one of the world's top players. While Ertz – the 2019 U.S. Soccer Female Player of the Year – has always had world class ball-winning abilities, her growth as a goal scorer and a player who can help set the USA's attacking tempo in the center of the park has made her into one of the USA's most important players.

Lindsey Horan, the first American female to skip college and turn pro, has had an excellent run for club and country over the past three years while settling into an impactful midfield role. With seven professional seasons already on her resume at the age of 25, Horan made a big contribution in France and has shown consistently shown why she is a key player in the U.S. midfield. **Rose Lavelle**, the top pick in the 2017 NWSL Draft, has been limited by injuries since her stellar WNT debut at the 2017 SheBelieves Cup but rebounded to display her unique talents over the past two years. She was a breakout star at the 2019 Women's World Cup where she showed why a healthy Lavelle – who adds a huge helping of skill and craft to the U.S. midfield – is a truly unique and valuable player for the National Team.

The play of six-foot **Samantha Mewis** was one of the big stories of 2017, as she started every game and finished second on the team in minutes played while almost doubling her career caps and goals. A knee injury limited her in 2018, but she came on strong at the end of the year and had an excellent 2019, culminating in a stellar performance in France, where she assisted on Rose Lavelle's game-clinching goal in the World Cup Final. She gives the USA yet another versatile option in the middle with her tremendous passing, ball-winning and ability to score goals from distance and in the air.

۲

Even more midfield depth is added by **Morgan Brian**, the youngest player on the 2015 WWC Team, who has amassed almost 90 caps by the age of 26, and **Andi Sullivan**, who worked hard to return from a knee injury and make her way onto several rosters in 2018 and at the end of 2019. She had an excellent NWSL season in 2019 and will be looking to bring that form into USWNT action.

Allie Batista, who had her best year in 2016 at defensive midfield and ended up starting three matches at the Olympics in her first world championship, was a member of the 2019 Women's World Cup champions. She gives the USA an experienced presence with solid ball-winning ability and passing skill.

The USA is also deep up top with both flank players and center forwards. **Megan Rapinoe** is coming off one of the most remarkable years any soccer player has ever enjoyed. After leading the USA to the World Cup victory, and winning a slew of awards, she is refocused on helping the USA achieve more Olympic glory via her leadership, her dynamic attacking talents and her world class finishing. Having Rapinoe repeatedly involved in goal scoring sequences as the finisher or the provider has proven to be a recipe for wins. After overcoming injuries in 2018, **Tobin Heath** has played some of the best soccer of her career. Already a magical player and a fan favorite, an in-form Heath and her unique skill set go a long way towards creating success for the U.S. team. **Mallory Pugh**, who turned 21 in the spring of 2019, has continued to show her pedigree as a speedy and creative attacking player, while veteran **Christen Press** has consistently used her ability to get behind defenses and create danger, giving the USA enviable options on the forward line. Press reached 50 career goals in 2019 and her score in the World Cup Semifinal will go down as one of the most important goals in U.S. history.

Over the past few years, **Alex Morgan** has been in some of the best goal-scoring form of her career, finding the net consistently since she returned from helping Olympique Lyonnaise win the treble in France in 2017. Long one of the most dangerous players in the world running at goal and inside the penalty area, Morgan won the Silver Boot at the World Cup, set a record for goals in a World Cup match and has moved into a tie for fifth on the USA's all-time goal scoring list. Provided all goes well at Olympic Qualifying, she will be in a race to make the Olympic Team after giving birth in April, but if there's one player who can win that race, it's Alex Morgan.

Veteran **Carli Lloyd**, who has been deployed more as forward in the latter part of her career, had another memorable year in 2019 as she led the USA in scoring at age 37. She scored three times at the World Cup, and her ability to create dangerous chances from center forward and to finish inside the box, on set plays and from the run of play has given the USA a valuable dimension up top. Lloyd, who heading into 2020 had scored a truly remarkable 85 of her international goals after the age of 30, is also still an option in the midfield, giving the USA even more pieces to work with in the attacking third.

Jessica McDonald, a veteran of six different NWSL clubs who has been an important piece of the recent success of the North Carolina Courage, worked her way into WNT camps at the end of 2018, scored the game-winning goal against Portugal in her first start, and made her first World Cup Team at age 31. The tall and fast McDonald, who is one of the top scorers in NWSL history, gives the USA another powerful option on the forward line, as does her running mate with the Courage, **Lynn Williams**. Williams is also one of the all-time leading scorers in NWSL history and is perhaps the fastest player in the league. She will be looking to translate those abilities into success at the international level where she has already scored six times.

The USA's youngest player is now **Sophia Smith**, a veteran of the 2016 U-17 Women's World Cup and the 2018 U-20 Women's World Cup. She was also the 2017 U.S. Soccer Young Female Player of the year. The 19-year-old Smith helped lead Stanford to an NCAA title, and with tremendous speed and the ability to run at goal and beat players in the attacking third, she will be trying to break into a crowded group of forwards and earn her first cap.

It is clear the USA has the foundation and talent to make a run at another Olympic title, but as is the case every year, the competition is constantly improving, and every opponent strives to give the Americans their best game. Fortunately, those are the kind of challenges the U.S. players relish as they aim to expand their national and international popularity while enhancing the profile of the women's game at home and abroad.

GENERAL MANAGER KATE MARKGRAF



KATE MARKGRAF

General Manager: U.S. Women's National Team Birthdate: August 23, 1976, in Pontiac, Michigan Hometown: Bloomfield Hills, Michigan

Kate Markgraf was named as the first General Manger in U.S. Women's National Team history on Aug. 12, 2019. In the newly created position, she will be responsible for working with the head coach in creating, executing and monitoring technical plans for the USWNT, both short term and long-term, that are aligned with U.S. Soccer's Sport Development Programs while also maintaining, creating and building partnerships and networks among the American and global soccer community.

Markgraf will also be charged with overseeing the technical and administrative staffs, managing the day-to-day activities around the team, leading the planning of National Team activities, helping implement high performance programs and representing U.S. Soccer and the Women's National Team at various events around the country and the world.

The role of the Women's National Team General Manager will also have an expanded scope beyond the senior team, influencing the development of women's soccer within the Federation. The managing of the overall technical plan for the Women's National Team program will also include the hiring of Youth National Team coaches and staff.

Markgraf comes to U.S. Soccer after spending the last eight years as a soccer commentator for ESPN and NBC as well as working in the academic arena. She represented the U.S. Women's National Team 201 times from 1998 through 2010, playing in three World Cup tournaments and three Olympics Games. She was a member of one World Cup winner (1999) and two Olympic champions (2004 and 2008). She is one of just 11 American female players to appear 200 or more times for her country and started at center back in six consecutive world championship events for the USA. She played in 16 World Cup matches and 16 Olympic matches in her career.

Known as a gritty defender with excellent speed and fitness, and an ability to dominate in the air, she started in 187 of her 201 caps. She was co-captain of the National Team during the latter part of her career. She famously scored her first and only international goal on Sept. 20, 2008, against Ireland, nailing a penalty kick to break her U.S. record scoreless streak of 192 games. She had eight career assists.

In 1999, she solidified her starting spot in the central defense, playing in 21 matches, including five of the 1999 FIFA Women's World Cup games when she was most inexperienced U.S. starter in the lineup. She experienced her WNT breakthrough in 1998, playing in her first 13 games for the full national team and starting both matches as the USA won the 1998 Goodwill Games gold medal. She earned her first cap on April 26, 1998 vs. Argentina and played in her last game on July 17, 2010 vs. Sweden.

As a youth player, she represented the USA at the Under-20 level. A four-year starter at Notre Dame, she started all 96 games in her career and was a three-time NSCAA All-American, twice earning First-Team honors. She scored seven goals with 24 assists in her four years at Notre Dame and captained the Fighting Irish as a senior. Her play at marking back during her sophomore year was instrumental in the Fighting Irish winning the 1995 NCAA championship and she was the Defensive MVP of the 1995 NCAA Final Four. She was a three-time All-Big East selection and the Big East Defensive Player of the Year as a senior.



At the professional club level, Markgraf played for the Boston Breakers in the WUSA, the first professional league in the USA, for all three years of its existence and then played a few matches for the Chicago Red Stars at the tail end of her career during the startup of the second pro league, the WPS. She also did a brief stint in Sweden with KIF Orebro DFF in 2005. At the youth level, Markgraf was a product of the Michigan Hawks club.

The former Kate Sobrero, she married former Providence College soccer player Chris Markgraf on Oct. 31, 2003 and started using her married name on the back of her jersey in 2004. They have three children, 13-year-old son Keegan, and twins Xavier, a son, and daughter Carson, both age 10. Markgraf came back to the National Team twice after the birth of her children, first after Keegan was born in 2006 and then briefly after twins Xavier and Carson were born in 2009.

In 2005, she was accepted into Northwestern Law School in Chicago and Northeastern Law School in Boston but deferred to continue her soccer career. She earned her degree in Science Business at Notre Dame.

After retiring from professional soccer, Markgraf went into the academic world. She holds two graduate degrees: a Master's in Kinesiology and a Master's in Educational Psychology from the University of Wisconsin-Milwaukee. Her research on elite athletes and the influence of Grit, a psychological metric predictive of success in elite domains, was the first of its kind and was published, with her as the co-author with her advisor, in the top Sport Psychology Academic Journal, the Journal of American Sport Psychology. In addition to her work for ESPN and NBC Sports as a soccer analyst, she served as a counselor charged with the development and management of the Student Employment Program at Cardinal Stritch University, which entailed overseeing more than 200 students and more than 30 supervisors.

In addition, Markgraf has served as a volunteer assistant coach with four Division I college programs, at Marquette, Harvard, Texas and with her alma mater at Notre Dame. She also coached youth soccer in the Milwaukee area for five years.



HEAD COACH VLATKO ANDONOVSKI



VLATKO ANDONOVSKI

Head Coach: U.S. Women's National Team Birthdate: Sept. 14, 1976, in Skopje, North Macedonia Hometown: Kansas City, Missouri

Vlatko Andonovski (Ann-DON-ahv-skee) was named the ninth head coach in U.S. Women's National Team history on October 28, 2019.

Andonvoski, 43, comes to U.S. Soccer after spending seven years as a head coach in the National Women's Soccer League (NWSL), five with FC Kansas City (2013-2017) and two with Reign FC (2017-2018).

He led FC Kansas City to back-to-back NWSL Championships in 2014 and 2015 and was twice named NWSL Coach of the Year, in 2013 and again after the 2019 season. He led his teams to the NWSL Playoffs in five out of the seven seasons he coached in the league.

During his time in the NWSL Andonovski coached numerous U.S. and foreign international players who have represented their countries on the highest stage. He had an overall record of 21-13-16 record with the Reign and 51-37-27 record at FC Kansas City, giving him an overall record of 72-50-43 in NWSL play. As of the end of the 2019 NWSL season, his total of 165 games coached in the NWSL ranked him first all-time and his 72 wins tied for 2nd all-time. He guided his teams to the playoffs five times and had a playoff record of 4-3.

Andonovski was born in Skopje, North Macedonia in the former Yugoslavia. As a player, he spent six years playing professionally in Europe as a center back with Macedonian clubs FK Rabotnički, Makedonija GP and FK Vardar, before coming to the United States to play professional indoor soccer. He played in European competition for Makedonija GP in the UEFA Intertoto Cup, which served as qualifying what is now known as the UEFA Europa League. He also played with the Macedonia Under-18 National Team.

Andonovski signed with the Wichita Wings of the National Professional Soccer League in 2000 and later played for the Kansas City Comets, California Cougars and Philadelphia Kixx of the Major Indoor Soccer League. With the Comets, he was named Defender of the Year in 2002 and the team's MVP in 2005. He was a two-time MISL All-Star.

In addition to his work with FC Kansas City, Andonovski also served as the head coach for the professional indoor Kansas City Comets from 2013-2016, winning the MISL title in 2014-2015 season, and compiled a 58-15 record in the MISL and later the Major Arena Soccer League. He was also an assistant coach with the Comets for the three seasons prior to becoming head coach.

During his time in Kansas City, he also worked in youth club soccer, winning four Missouri State Championships and a girls' U.S. Youth Soccer National League title with Futura FC. He was also head coach of the girls' Olympic Development Program in Missouri for two years.

Andonovski holds a USSF "A" License, an NSCAA Goalkeeping License and an NSCAA Premier License. In 2018, he completed the U.S. Soccer Pro License Course.

Andonovski is a 2008 graduate of Park University with a Bachelor of Arts degree in business administration/management and earned a master's degree in coaching education with a soccer track from Ohio University in 2018. Andonovski resides in Kansas City, Missouri, with his wife Biljana and their three children Dragana (17), Luka (13) and Daria (7).

HEAD COACH VLATKO ANDONOVSKI

U.S. WOMEN'S NATIONAL TEAM UNDER HEAD COACH VLATKO ANDONOVSKI

Nov. 7, 2019 - Jan. 1, 2020

Since taking over as the U.S. Women's National Team head coach in October of 2019, Vlatko Andonovski has called up 50 players to take part in at least one training camp. Of those 50 players, 15 have earned at least one cap. Andonovski has given two players their first caps. Following is a breakdown of the players used by Andonovski in his time on the job.

THE 50 PLAYERS CALLED INTO AT LEAST ONE CAMP UNDER ANDONOVSKI

Balcer, Bethany ^ < Berkely, Malia ^ < Bledsoe, Aubrey ^ < Brian, Morgan Campbell, Jane ^ Cook, Alana * < Dahlkemper, Abby Davidson. Tierna ^ DiBernardo, Vanessa ^ DiBiasi. Jordan ^ < Dorsey, Imani ^ < Dunn, Crystal ^ Ertz. Julie Franch. Adrianna ^ Gomera-Stevens, Makamae ^ < Gorden. Sarah ^ < Hatch, Ashley ^

Harris, Ashlyn Heath, Tobin Howell, Jaelin ^ Horan, Lindsey Killion, Sarah ^ Krieger, Ali ^ Lavelle, Rose Lloyd, Carli Long, Allie Mace, Hailie ^ McDonald, Jessica Mewis, Kristie ^ Mewis, Samantha Monaghan, Paige ^ < Murphy, Casey ^ Naeher, Alyssa O'Hara, Kelley ^

Pickett, Kiara ^ < Pinto, Brianna ^ Press, Christen Pugh, Mallory Purce, Margaret * Rapinoe, Megan ^ Riehl, Kaleigh ^ < Sauerbrunn, Becky Sanchez, Ashley ^ Short, Casey Smith, Sophia ^ Sonnett, Emily Sullivan, Andi Watt, Ally $^{<}$ Weaver, Morgan ^ < Williams, Lynn

* Earned first international cap under Andonovski ^ Called into at least one camp, but has not earned a cap under Andonovski < Player called into the WNT for the first time

Data compiled as of Jan. 1, 2020



9

2020 USWNT COACHING STAFF



MILAN IVANOVIC

Assistant Coach: U.S. Women's National Team Born: June 25, 1985, in Belgrade, Serbia Hometown: Belgrade, Serbia

Milan Ivanovic joined U.S. Soccer in November of 2019, coming aboard as an assistant coach when Vlatko Andonovski was hired as the ninth head coach in USWNT history.

Prior to joining the U.S. Women's National Team staff, Ivanovic worked four seasons as an assistant coach under Vlatko Andonovski in the National Women's Soccer League, two for FC Kansas City (2015-2016) and two with Reign FC (2018-2019). He helped FCKC to the NWSL title in 2015.

Ivanovic played six seasons of professional indoor soccer under Andonovski for the Kansas City Comets in the Major Indoor Soccer League (later the Major Arena Soccer League) between 2012-18. He also spent the 2018-2019 season with the Tacoma Stars.

Ivanovic came to the Kansas City in 2005 to attend Park University where he played three seasons and earned a bachelor's degree in International Business. He then began coaching youth soccer in Kansas City working with girls' team at Futura FC.

In 2009, he returned to Serbia where he played with lower division side Lokomotiva Belgrade. In 2012, he returned to the USA to play with the Kansas City Comets, where Andonovski was an asstistant coach. He once again started coaching youth soccer as Futura transitioned to FC Kansas City and two years later joined the professional ranks as an assistant coach in the NWSL with Andonovski.

He grew up playing in the Red Star Belgrade youth system, one of the most renowned player development environments in the world, and then transitioned to playing with Lokomotiva before coming to the United States at age 20 to attend college.

He is married to Jovana and they have two children, Lenka (5) and Vukan (3).

2020 USWNT COACHING STAFF

ERICA DAMBACH

Assistant Coach: U.S. Women's National Team Born: November 16, 1975 in Bordentown, N.J. Hometown: Huntington Valley, Pa.



Erica Dambach joined Vlatko Andonovski's staff as an assistant coach at the beginning of 2020. It marked a return to U.S. Soccer for Dambach who served as an assistant coach for the U.S. Women's National Team under Pia Sundhage from December of 2007 through the Olympic Qualifying in 2012. She was a part of the staff that helped the USA win the 2008 Olympic gold medal in Beijing and get to the championship game of the 2011 FIFA Women's World Cup in Germany.

Dambach has served in various coaching capacities for the U.S. Women's National Team program over the years, including head coach of the U.S. U-17 Women's National Team in 2005, 2006 and 2007, after assisting Mark Krikorian on the U.S. Under-19 Women's National Team in 2004. As the U-19s top assistant, Dambach helped guide the team to a third-place finish at the 2004 FIFA U-19 Women's World Cup Thailand.

Dambach will enter her 14th season as the head coach of the Penn State women's soccer program in 2020.

During her tenure, Dambach's success is nearly unmatched. She has accumulated 259 career wins and holds a .706 winning percentage in 17 seasons as a head coach. A two-time National Coach of the Year and fourtime Big Ten Coach of the Year, Dambach has led her teams to 16 NCAA Tournaments, 10 Big Ten titles, four Big Ten Tournament titles and the 2015 NCAA National Championship. She has led Penn State to 13 consecutive NCAA Playoff appearances.

She came to Penn State after serving as the head coach at Harvard University for one season. Prior to her time with the Crimson, she was an assistant coach at Florida State under Krikorian.

Dambach spent two seasons (2003 and 2004) as the graduate assistant women's soccer coach at Lehigh University in Bethlehem, Pa., helping the team to the best season in program history before taking a position as the top assistant coach at Florida State University for the 2005 season. During 2005, Walsh helped coach the Seminoles to a record-breaking season, a 20-4-1 record and a berth in the NCAA Final Four. The Seminoles scored the most goals in a season in school history, allowed the fewest and defeated 11 ranked teams along the way.

Prior to moving to Lehigh to pursue her MBA, which she received in 2004, Walsh was the head women's soccer coach at Dartmouth College from 2000-2002. She compiled a 37-15-2 overall record, including 16-4-1 in the lvy League. The Big Green won Ivy League titles in 2000 and 2001 and earned a national ranking as high as No. 16 in 2000, No. 13 in 2001 and No. 25 in 2002. She led Dartmouth to NCAA Tournament appearances in all three of her years and made two Round of 16 appearances.

Prior to becoming the head coach at Dartmouth, she served as the assistant for two seasons, helping the Big Green to an Ivy League title in 1998, a national ranking of No. 8 and an appearance in the Final Eight of the NCAA Tournament.

Dambach's coaching path began in 1997 as a graduate assistant with Bucknell University. In 1998, she accepted the assistant coaching position at Dartmouth.

In 2009 and 2010, Dambach served as a member of the Panel of Instructors and Lecturers for FIFA Courses. She also chaired the Women's Technical Committee for Concacaf for the period of January 1, 2009 to June 30, 2011.

Walsh played college soccer for William & Mary from 1993-1997, helping the Tribe to four NCAA Tournament appearances and three Colonial Athletic Association championships. She captained the squad and was a two-time team MVP, All-Conference and All-Region selection. In 2010, she was inducted into the William & Mary Athletics Hall of Fame. She graduated with a degree in Biology in 1997.

A high school All-American at Lower Moreland, she was also a member of the U.S. Under-17 National Team.

She holds an NSCAA Advanced National Degree and a USSF "A" Coaching License.

The former Erica Walsh married Jason Dambach in January 2016 and they currently reside in State College, Pennsylvania. Erica and Jason have two daughters, Addie and Kylie.

IÌ.

2020 USWNT COACHING STAFF



PHILIP POOLE

Goalkeeper Coach: U.S. Women's National Team Birthdate: Nov. 5, 1981 in Newcastle, England Hometown: Charlotte, N.C.

Philip Poole joined head coach Vlatko Andonovski's staff in January of 2020 as the goalkeeper coach for the U.S. Women's National Team.

Poole is also the Associate Head Coach for the Wake Forest women's soccer program, joining the Demon Deacons in February of 2019 and serving his first season that fall.

Since 2015, Poole had worked at the Charlotte Soccer Academy as the Girls' U.S. Soccer Development Academy Director and Director of Goalkeeping.

Poole has been involved with U.S. Soccer since 2012, working many camps and events as a coach and scout from the U-14 level up to the senior National Team. He was the goalkeeper coach for the U.S. Under-20 Women's World Cup Team in 2014 and from 2017-2019 was the goalkeeper coach for the U.S. U-23 WNT.

Poole spent five years as the executive director of the Lake Norman Soccer Club. He also has experience working with the Charlotte Independence and Charlotte Eagles (USL Pro) and was also the goalkeeper coach for the Puerto Rico Men's National Team from 2011-12.

Poole also has prior experience in collegiate coaching, spending three years as an assistant coach at Charlotte on the men's side as well as one year at Wingate, his alma mater.

He graduated from Wingate in 2004 with a degree in Parks and Recreation Management. A four-year starter, Poole helped Wingate to a pair of conference titles, served as a two-year team captain, and was named to Wingate's All-Decade Team. He also earned conference Freshman of the Year honors his rookie season.

The Newcastle, England native played as a youth player with Newcastle United before spending three seasons with the Hull City AFC. He came to the USA to attend college in 2000 at the age of 18.

He and his wife, Melissa, have three daughters, Isabella, Jenna and Alexa. He holds a USSF National "A" license.



2020 U.S. Women's National Team Player Pool

۲

Following is the current player pool for the U.S. Women's National Team. USWNT head coach Vlatko Andonovski will, for the most part, use this pool of players for training camps and matches in 2020. The pool is constantly evolving, with additional players being added and called-up. Members of the Under-23 National Team Pool or other youth national teams may be called-up to the full National Team as well. An asterisk (*) indicates that she is also eligible to play with the Under-23 Women's National Team.

Name	Pos.	Ht.	Birthdate	Caps/G	Hometown	Club	College
Balcer, Bethany*	F	5-9	03/07/97	0/0	Hudsonville, Mich.	OL Reign	Spring Harbor
Batista, Allie	Μ	5-8	08/13/87	51/8	Northport, N.Y.	OL Reign	UNC
Brian, Morgan	Μ	5-7	02/26/93	87/8	St. Simons Island, Ga.	Chicago Red Stars	Virginia
Bledsoe, Aubrey	GK	5-9	11/20/91	0	Cincinnati, Ohio	Washington Spirit	Wake Forest
Campbell, Jane	GK	5-9	02/17/95	3	Kennesaw, Ga.	Houston Dash	Stanford
Cook, Alana*	D	5-9	04/11/97	1/0	Worcester, Mass.	Paris Saint-Germain	Stanford
Dahlkemper, Abby	D	5-7	05/13/93	53/0	Menlo Park, Calif.	NC Courage	UCLA
Davidson, Tierna*	Μ	5-10	09/19/98	25/1	Menlo Park, Calif.	Chicago Red stars	Stanford
DiBiasi, Jordan	Μ	5-6	10/28/96	0/0	Highlands Ranch, Colo.	Washington Spirit	Stanford
Dorsey, Imani	D	5-7	03/21/96	0/0	Elkridge, Md.	Sky Blue FC	Duke
Dunn, Crystal	F	5-1	07/03/92	96/24	Rockville Center, N.Y.	NC Courage	UNC
Ertz, Julie	D	5-7	04/06/92	95/19	Mesa, Ariz.	Chicago Red Stars	Santa Clara
Fox, Emily*	D	5-5	07/05/98	3/0	Ashburn, Va.	FC Virginia	UNC
Franch, Adrianna	GK	5-9	11/12/90	3	Salina, Kan.	Portland Thorns FC	Oklahoma State
Hamilton, Kristen	F	5-4	04/17/92	1/0	Littleton, Colo.	NC Courage	Denver
Hatch, Ashley	F	5-9	05/25/95	0/0	Gilbert, Ariz.	Washington Spirit	BYU
Harris, Ashlyn	GK	5-9	10/19/85	24	Satellite Beach, Fla.	Orlando Pride	UNC
Heath, Tobin	F	5-6	05/29/88	162/32	Basking Ridge, N.J.	Portland Thorns FC	UNC
Horan, Lindsey	Μ	5-9	05/26/94	78/12	Golden, Colo.	Portland Thorns FC	-
Krieger, Ali	D	5-6	07/28/84	104/1	Dumfries, Va.	Orlando Pride	Penn State
Lavelle, Rose	Μ	5-4	05/14/95	38/10	Cincinnati, Ohio	Washington Spirit	Wisconsin
Lloyd, Carli	Μ	5-6	07/16/82	288/121	Delran, N.J.	Sky Blue FC	Rutgers
Mace, Hailie*	D	5-7	03/24/97		Ventura, Calif.	NC Courage	UCLA
Mathias, Merritt	D	5-6	07/02/90	1/0	Birmingham, Ala.	NC Courage	Texas A&M
McDonald, Jessica	F	5-11	02/28/88	14/2	Phoenix, Ariz.	NC Courage	UNC
Mewis, Samantha	Μ	6-0	10/09/92	60/14	Hanson, Mass.	NC Courage	UCLA
Morgan, Alex	F	5-7	07/02/89	169/107	Diamond Bar, Calif.	Orlando Pride	California
Murphy, Casey	GK	6-1	04/25/96	0	Bridgewater, N.J.	OL Reign	Rutgers
Naeher, Alyssa	GK	5-9	04/20/88	57	Bridgeport, Conn.	Chicago Red Stars	Penn State
O'Hara, Kelley	D	5-5	08/04/88	125/2	Fayetteville, Ga.	Utah Royals FC	Stanford
Press, Christen	F	5-7	12/29/88	130/51	P. V. Estates, Calif.	Utah Royals FC	Stanford
Pugh, Mallory*	F	5-3	04/29/98	62/18	Highlands Ranch, Colo.	Sky Blue FC	UCLA
Purce, Margaret	D	5-5	09/18/95	1/0	Olney, Md.	Sky Blue FC	Harvard
Rapinoe, Megan	F	5-7	07/05/85	160/50	Redding, Calif.	OL Reign	Portland
Sauerbrunn, Becky	D	5-7	06/06/85	171/0	St. Louis, Mo.	Portland Thorns FC	Virginia
Short, Casey	D	5-7	08/23/90	31/0	Naperville, III.	Chicago Red Stars	Florida State
Smith, Sophia*	F	5-6	08/10/00	0/0	Windsor, Colo.	Portland Thorns FC	Stanford
Sonnett, Emily	D	5-7	11/25/93	40/0	Marietta, Ga.	Orlando Pride	Virginia
Sullivan, Andi	Μ	5-7	12/20/95	15/0	Lorton, Va.	Washington Spirit	Stanford
Williams, Lynn	F	5-7	05/21/93	21/6	Fresno, Calif.	NC Courage	Pepperdine
-						-	As of Jan. 1, 2020
							, .=+

Team Staff

Toulli etalli
General Manager Kate Markgraf (Milwaukee, Wisc.)
Head CoachVlatko Andonovski (Kansas City, Mo.)
Assistant Coach Milan Ivanovic (Belgrade, Serbia)
Assistant Coach Erica Dambach (Huntington Valley, Pa.)
Goalkeeper CoachPhilip Poole (Charlotte, N.C.)
High Performance Coach TBD
Team Administrator Ryan Dell (St. Louis, Mo.)
Performance Analyst A.J. Barnold (Chicago)
Technical VideographerJJ Weaver (Chino Hills, Calif.)
Head Athletic Trainer Steve Stricker (Chicago)
Physical Therapist Carlos Jimenez (Caracas, Venezuela)
Athletic TrainersGreg Banks (Charleston, S.C.)
Emily Fortunato (Fairfax, Va.)
Katie Donnelley (Portland, Ore.)

Team DoctorsDr. Monica Rho (Chicago)	
Dr. Alan Shahtaji (San Diego)	
Dr. Sameer Nagda (Washington D.C.)	
Massage TherapistsAngela Bitting (Dover, Fla.)	
Pam Durant (Charleston, S.C.)	
Traci Snyder (Cincinnati, Ohio)	
Lindsey Riggsbee (Raleigh, N.C.)	
Equipment Manager Jake Schoch (St. Louis, Mo.)	
Asst. Equipment ManagerAngelia LoDolce (Chicago)	
Press Officer Aaron Heifetz (Long Beach, Calif.)	
Manager of Social Media	
& Content MC Barrett (Ithaca, N.Y.)	
Videographer Jen Buglio (Coventry, Rhode Island)	
Team PhotographerBrad Smith (Arlington, Va.)	

JSWNT CUP HISTORY PROGRA

13

2020_WNTmg001-308(6-24).indd 13



2020 U.S. WOMEN'S NATIONAL TEAM

۲

* * * *





Allie Batista Midfielder



Morgan Brian Midfielder



Abby Dahlkemper Defender



Midfielder



Lindsey Horan Midfielder



Carli Lloyd Forward

OCCER 2020 WOMEN'S NATIONAL TEAM MEDIA GUIDE

۲



Adrianna Franch Goalkeeper



Tierna Davidson

ANG

USP

NIKE

Ashlyn Harris Goalkeeper



Ali Krieger Defender



USA

Tobin Heath Forward



Rose Lavelle Midfielder



۲





2020 U.S. WOMEN'S NATIONAL TEAM

۲



Jessica McDonald Forward



Alyssa Naeher Goalkeeper



Samantha Mewis Midfielder



Kelley O'Hara Defender



Megan Rapinoe Forward



Andi Sullivan Midfielder



Alex Morgan Forward



Christen Press Forward



Becky Sauerbrunn Defender



Lynn Williams Forward



USP

Casey Short

Defender

۲



Mallory Pugh Forward



Emily Sonnett Defender



ALLIE BATISTA

* * *



ALLIE BATISTA

Position: Midfielder Height: 5-8 (1.72 m) Born: August 13, 1987, in Huntington, N.Y. Hometown: Northport, N.Y. College: UNC Club: OL Reign

CAREER STATS	GP/GS	MIN	G	Α	Y	R	W-L-T
2014	4/2	178	0	1	0	0	2-0-2
2016	16/14	1,191	3	2	1	0	13-0-3
2017	13/7	748	3	0	0	0	9-3-1
2018	7/1	226	0	0	0	0	7-0-0
2019	11/1	339	2	0	0	0	10-0-1
5 Years	51/25	2682	8	3	1	0	41-3-7

U.S. National Teams - Debuted for the USA in 2014, but did not make a major impact until 2016 when she rode an excellent NWSL season to a spot on the 2016 Olympic Team ... She made the 2019 FIFA Women's World Cup Team, her first, at age 31 ... 2019: A member of the 2019 FIFA Women's World Cup champions, she played in one match, that coming off the bench against Chile in the second Group F match ... Played 339 minutes in 11 total matches during the year, starting one, and scored two goals ... Both of her goals came on the post-World Cup Victory Tour, against Portugal and the Korea Republic, one with her head and one with her feet ... She passed 50 caps at the end of the year, becoming the 60th U.S. female player to hit that mark ... 2018: Played 226 minutes over eight matches while starting one ... 2017: Played 748 minutes in 13 games with seven starts ... Against Russia on April 6, she scored her fourth and fifth career goals, recording the second brace of her career, and all five of her WNT goals to that point had been with her head ... She scored her first WNT goal with her feet on Oct. 22 against Korea Republic, slotting home a pass from Horan ... Also had one assist to go with her three scores on the year ... Named to the Concacaf Best XI for the first time ... 2016: Was not a part of the USA's Olympic qualifying squad and did not play her first game of the year until April 6 against Colombia, but scored two goals in that match and was a regular for the rest of the year while earning a berth on her first Olympic Team ... Played in all four games at the Olympics, starting three ... Also scored against the Netherlands and all of her goals so far have been on headers ... 2015: Did not play for the USWNT ... 2014: Made her USWNT debut on May 8 against Canada in Winnipeg, coming on as a substitute and playing the final 23 minutes the first official game as head coach for Jill Ellis ... That started a run of playing in four consecutive games, starting two against France - making her first career start on June 14 (where she earned her first WNT assist) and June 19 - and a substitute appearance against Switzerland on Sept. 20 ... 2010: Named Pia Sundhage's training camp roster for U.S. Women's National Team matches against Sweden on July 13 and 17 but did not make the 18-player game-day roster for either match ... Youth National Teams: Called into camp with the U.S. U-23 Women's National Team in January of 2010 and December of 2009 ... Played with the U-21 Women's National Team in the spring of 2007 ... Was a member of the U.S. U-20 Women's National Team that competed in 2006 FIFA U-20 Women's World Cup in Russia, falling in penalty kicks the semifinals of the tournament ... Appeared in five of the team's six games and scored against Argentina in a 4-1 win during the group stage ... Finished her U-20 international career with 14 caps and three goals ... First appearance: May 8, 2014, vs. Canada ... First goal: April 6, 2016, vs. Colombia (2 goals).

Professional / Club – 2019: Was a key player for Reign FC in its run to a fourth-place finish in NWSL and berth into the playoff Semifinal where she played all 120 minutes ... She played 1,223 total minutes during the regular season over 14 matches, all starts, and had two assists ... **2018:** On January 11, 2018, she was traded to Seattle Reign FC from Portland Thorns FC in exchange for the rights to Caitlin Foord and a conditional

ALLIE BATISTA'S BIO IS CONTINUED ON PAGE 270



MORGAN BRIAN

۲

MORGAN BRIAN

Position: Midfielder Height: 5-7 (1.70 m) Born: Feb. 26, 1993, in Kinston, N.C. Hometown: St. Simon's Island, Ga. College: Virginia Club: Chicago Red Stars

1		
	0	
D	W-I -T	1

17

CAREER STATS	GP/GS	MIN	G	Α	Υ	R	W-L-T
2013	3/0	62	1	0	0	0	3-0-0
2014	16/11	934	2	4	1	0	11-2-3
2015	24/19	1663	1	2	1	0	18-2-4
2016	20/18	1467	2	5	0	0	17-0-3
2017	6/2	235	0	0	0	0	4-2-0
2018	12/7	649	0	0	0	0	10-0-2
2019	6/5	439	2	0	0	0	4-1-1
7 Years	87/62	5449	8	11	2	0	67-7-13

U.S. National Teams - Having compiled a vast amount of experience at just 26-years-old heading into 2020, Brian has shown tremendous skill and savvy that made her one of the USA's best Youth National Team players of the recent generation ... She continued that success at the senior level, had a breakout tournament at the 2015 Women's World Cup and is now a two-time World Cup champion ... 2019: A member of the 2019 FIFA Women's World Cup champions, Brian played in one game in the tournament, starting and playing the entire 90 minutes in the second Group F match vs. Chile ... She played 439 minutes over six matches during the year, starting five, and scored two goals ... Both goals came after the World Cup, against Portugal on the Victory Tour and in the final match of the year vs. Costa Rica ... 2018: While she worked to regain her game fitness, she played 649 minutes in 12 matches, starting seven ... Played in two matches with one start at the Concacaf Women's Championship, helping the USA qualify for the 2019 FIFA Women's World Cup in France ... 2017: Hampered by injuries throughout the year, she played 236 minutes in just six games while starting two ... 2016: Dealt with some injuries, but still played in 20 matches, starting 18, and scored two goals, one in each of the last two games of the year that included a diving header against Romania in San Jose, Calif. ... Played 1,467 minutes and had five assists, which was a career high for a calendar year ... Played in her first Olympic Games, starting all four matches while playing 337 minutes ... She had one assist in Brazil, on Alex Morgan's goal vs. New Zealand, in her first Olympic match ... Ended the year with 63 caps at the age of 23 ... 2015: The youngest member of the 2015 FIFA Women's World Cup champions at 22, she played in her first WWC at the senior level, seeing action in all six games of the tournament while starting four, including the final three matches ... Made her first World Cup start against Sweden on June 12, 2015 ... Had two assists on the year, including the pass that set up Tobin Heath's clinching goal in the World Cup Final that made the final score 5-2 ... Played in 24 matches, starting 19, over 1,663 minutes ... Scored her one goal of 2015 during a 4-0 win against New Zealand in St. Louis ... Helped the USA to its 10th Algarve Cup title in Portugal ... 2014: Earned 16 caps for the National Team while also leading her college team at UVA to the NCAA championship game ... Was named the U.S. Soccer Young Female Athlete of the Year ... Played in every international tournament in which the WNT participated in 2014, including the 2014 Concacaf Women's Championship where she helped the USA qualify for the 2015 Women's World Cup ... Played in three games during qualifying, starting one, and scored one goal with one assist ... 2013: Earned first three senior team caps in 2013 as the youngest player on the WNT ... Her first call-up to the full National Team came during the USA's June friendlies against the Korea Republic ... She earned her first cap on June 15 against Korea, entering the game in the 77th minute for Lauren Cheney at Foxboro Stadium ... Scored her first goal in her second cap, finishing the scoring in a 7-0 victory vs. Mexico at RFK Stadium ... Youth National Teams: Played

MORGAN BRIAN'S BIO IS CONTINUED ON PAGE 271



ABBY DAHLKEMPER

* * *



ABBY DAHLKEMPER

Position: Defender Height: 5-7 (1.70 m) Born: May 23, 1993, in Lancaster, Pa. Hometown: Menlo Park, California College: UCLA Club: North Carolina Courage

CAREER STATS	GP/GS	MIN	G	Α	Y	R	W-L-T
2016	2/0	43	0	0	0	0	2-0-0
2017	11/10	945	0	1	0	0	9-1-1
2018	17/16	1358	0	2	0	0	15-0-2
2019	23/21	1877	0	0	1	0	19-1-3
4 Years	53/47	4223	0	3	0	0	45-2-6

U.S. National Team - A skillful, savvy and powerful central defender, she was a team captain at the U-17 Women's National Team level in 2010 and blossomed in the NWSL, making her full WNT debut at the end of 2016 ... Since then she has developed into one of the world's best and most consistent central defenders 2019: A member of the 2019 FIFA Women's World Cup champions, she played the most minutes of any U.S. player in the tournament with 622 out of a possible 630 in what was her first World Cup ... She was the only field player to start all seven games in France and one of three to play in all seven games ... She also led the USA in minutes played overall, logging 1,877 minutes over 23 matches, 21 of which she started ... Her 21 starts and 23 games played both tied for second-most on the team ... Eighteen of her starts were next to Becky Sauerbrunn, two were with Tierna Davidson in the central defense and one - the World Cup opener against Thailand - was next to Julie Ertz ... She passed 50 career caps in 2019 ... 2018: Had an excellent year in the center of the defense, playing in 17 of the USA's 20 matches while starting 16 and more than doubled her previous career cap total ... Finished third on the team in minutes played with 1,538 ... Had two assists, both in the World Cup qualifying tournament, against Panama and Jamaica ... Seven of her starts were next to Tierna Davidson and eight were next to Becky Sauerbrunn with one partnered with Hailie Mace ... Played and started all five matches at the Concacaf Women's Championship, helping the USA gualify for the 2019 FIFA Women's World Cup in France ... Named to the Concacaf Women's Championship Best XI ... 2017: Had a breakout year for the USA, making her first appearance of 2017 on June 8 against Sweden when she came into the match at halftime in Gothenburg and helped preserve the 1-0 shutout ... Three days later, she got her first career start and played 90 minutes into another 1-0 shutout, this one over Norway ... She then played all 90 minutes at center back in each of the final nine games of the year, establishing herself on the U.S. backline moving forward ... Ended up starting 10 of the 11 games she appeared in while playing 945 minutes, fifth best on the team ... Picked up her first career assist against Korea Republic on October 22, sending a corner kick that club teammate Samantha Mewis headed home in the stadium where they both play for the North Carolina Courage ... Named to the Concacaf Best XI for the first time ... 2016: Got her first WNT call-up in October after a stellar NWSL season and earned her first two caps in substitute appearances against Switzerland ... Youth National Teams: Played for the U.S. Women's U-23 National Team from 2013-2016 and ended her U-23 international career with eight caps ... At the beginning of 2016, she helped the USA win the Istria Cup in Croatia ... Also Played with the U-23 Women's National Team in Spain in 2015 ... Played in the Six Nations Tournament with the U-23s in 2014, helping the USA to the championship ... In 2013, she helped lead the U-23s team to the Four Nations tournament title ... Was captain of the U.S. Under-17 Women's National Team during the Concacaf World Cup qualifying tournament in 2010 in Costa Rica ... At that tournament, the USA out-scored the competition 38-0, but lost a penalty kick shootout in the semifinal and failed to advance to the World Cup ... Finished her U-17 international career with 11 caps ... First appearance: Oct. 19, 2016, vs. Switzerland. First goal: None.

Professional / Club – 2019: Had yet another excellent season in the NWSL, helping the North Carolina Courage

ABBY DAHLKEMPER'S BIO IS CONTINUED ON PAGE 272



TIERNA DAVIDSON

TIERNA DAVIDSON

Position: Defender Height: 5-10 (1.78 m) Born: September 19, 1998, in Santa Clara, Calif. Hometown: Menlo Park, California College: Stanford Club: Chicago Red Stars

CAREER STATS	GP/GS	MIN	G	A	Υ	R	W-L-T
2018	12/12	1049	1	2	1	0	11-0-1
2019	13/6	730	0	3	0	0	9-1-3
2 Years	25/18	1779	1	5	1	0	20-1-4

U.S. National Team - A tall, skillful and savvy central defender, she attended the USA's January training camp in 2018 and then jumped straight into the WNT starting lineup as a 19-year-old with her first four caps coming against 2017 Euro Runners-Up Denmark, and three of the best teams in the world in Germany, France and England at the SheBelieves Cup ... She was the third teenager since 2013 to earn a first cap for the WNT with Mallory Pugh (17 in 2016) and Lindsey Horan (19 in 2013) being the others ... 2019: Turned professional at the beginning of the year, forgoing her senior season at Stanford, and returned from a broken ankle suffered playing in college during the fall of 2018 to play 730 minutes in 13 games for the USA, starting six ... A member of the 2019 FIFA Women's World Cup champions, she was the youngest player on the roster at age 20 ... She played in just one match in France, but made an impact, going 90 minutes against Chile in the second Group F match and become the youngest player to start a game for the USA in a World Cup since Tiffany Roberts in 1995 ... She also had two assists against Chile, both off excellent corner kick services that led to header goals for Julie Ertz and Carli Lloyd, to become the first U.S. defender with two assists in a World Cup match ... 2018: Had an excellent and highly impressive debut year with the WNT, starting all 12 games in which she played and was named the U.S. Soccer Young Female Player of the Year ... Became first player since Julie Foudy 1994 to play 90 minutes in each of her first five senior caps ... Of her 12 starts in the central defense, seven were next to Abby Dahlkemper and five were next to Becky Sauerbrunn in the central defense ... She also played a bit at outside back ... She played 1,049 total minutes and got an assist in her first cap, setting up Julie Ertz' game-winning goal against Denmark on January 21 in San Diego ... Scored her first career goal off a header from a corner kick against Chile on Aug. 31 in Carson, Calif. ... Suffered a broken ankle early in her junior season at Stanford and missed the Concacaf Women's Championship and the USA's two matches in Europe in November ... Youth National Teams - Played with the U.S. U-18, U-19, U-20 and U-23 Women's National Teams ... Played with the U.S. U-23 WNT in 2017, earning three caps after playing against Japan, England and Norway during the La Manga tournament in Spain ... At the beginning of 2018 after earning her first cap, she joined the U.S. U-20 WNT for the Concacaf Women's U-20 Championship in Trinidad & Tobago, playing in the semifinal penalty kick victory against Haiti to help the USA qualify for the 2018 FIFA U-20 Women's World Cup in France, a tournament in which she did not play in as she was firmly entrenched with the senior side by that time ... She scored the USA's lone goal against Mexico in the title game of the Concacaf Women's Championship ... Finished her U-20 international career with 14 caps and two goals ... Was also a part of the 2015-2016 U-20 cycle and was a part of the team at the Concacaf Women's U-20 Championship in December of 2015 in San Pedro Sula, Honduras ... She played in all five games while starting four and scored one goal with one assist while helping the USA qualify for the 2016 FIFA U-20 Women's World Cup in Papua New Guinea, but did not play in that tournament due to college commitments ... Played with the U.S. U-19 WNT in 2016 on a trip to Auckland, Zealand and at a training camp in Chula Vista, Calif. ... Finisher her U-19 career with two caps and one goal, that coming against New Zealand ... Played with the U.S. U-18 WNT on a trip to Mexico City in 2015 and at two domestic training camps in 2014, two in 2015 and one in 2016 ... First appearance: January 21, 2018 vs. Denmark ... First goal: August 31, 2018 vs. Chile.

Professional / Club – 2019: Gave up her final year of college eligibility when she declared for the 2019 NWSL Draft and was taken #1 overall by the Chicago Red Stars ... Played in 13 games for the Red Stars, all starts,

TIERNA DAVIDSON'S BIO IS CONTINUED ON PAGE 273



CRYSTAL DUNN

* * *



CRYSTAL DUNN

Position: Defender Height: 5-2 (1.58 m) Born: Aug. 3, 1992, in Queens, N.Y. Hometown: Rockville Centre, N.Y. College: UNC Club: North Carolina Courage

CAREER STATS	GP/GS	MIN	G	Α	γ	R	W-L-T
2013	8/6	532	0	0	0	0	7-0-1
2014	4/1	197	0	0	0	0	3-0-1
2015	8/6	488	4	3	1	0	6-1-1
2016	25/17	1494	14	8	1	0	22-0-3
2017	12/7	657	4	1	0	0	9-3-0
2018	18/15	1411	2	2	2	0	16-0-2
2019	21/20	1617	0	3	0	0	17-1-3
7 Years	96/72	6396	24	17	4	0	80-5-11

U.S. National Team - Started her WNT career as defender and reached the full international level after featuring prominently in the back for the WNT programs at the U-17 and U-20 levels ... When she emerged as a key player for the WNT at the end of 2015 after a stellar NWSL season, she played as a winger/striker, until the final game of the 2018 SheBelieves Cup against England when she played left back, a position she then held during the entirety of 2018 and 2019 while consistently displaying her attacking abilities on the flank ... 2019: A member of the 2019 FIFA Women's World Cup champions, she had a stellar tournament going against some of the world's fastest and most dangerous attackers, and gained extra distinction for her performance against home favorites France in the USA's Quarterfinal victory ... She played every minute of all six of her starts in France at outside back and had one assist in the tournament, that coming in the opening game victory vs. Thailand ... Played in 21 total matches, starting 20, and her 1.617 minutes were fifth-best on the team ... Her 20 starts were a career-high in a calendar year ... Had three total assists on the year ... Finished the year with 96 career caps and will likely reach 100 early in 2020 ... 2018: Played in her first two games of the year off the bench at forward, but started and played 90 minutes at left back in the USA's fourth game of the year, against England at the SheBelieves Cup, in what was the first of her 15 starts on the back line ... She finished second on the team in minutes played with 1,411 while playing in 18 total matches ... Scored two goals - against Denmark in the first match of the year and against T&T in World Cup qualifying - and had two assists, including her cross to Tobin Heath against Mexico in the World Cup qualifying tournament that was voted the USA's top assist of the year by fans on social media ... Played and started four matches at the Concacaf Women's Championship, helping the USA qualify for the 2019 FIFA women's World Cup in France ... In the final game of 2018, against Scotland, she earned her 75th cap, becoming the 43rd American female player to reach that milestone ... Named to the Concacaf Women's Championship Best XI and to the overall year-end Concacaf Women's Best XI ... 2017: Played in 12 games, starting seven, while scoring four goals ... Those scores game in back-to-back two-goal games against Russia in April ... The goals in the second match on April 9 in Houston marked her third career multi-goal game and her 50th cap ... Played 657 minutes and had one assist ... 2016: Set career highs for a calendar year in numerous categories, playing in 25 games (more than her first three years on the WNT combined), while starting 17 ... She played 1,494 minutes (also more than her first three years combined) and scored 14 goals (second best on the team) with eight assists (tied for second on the team) ... Scored six goals while helping the USA win the Concacaf Women's Olympic Qualifying Championship, including a team record-tying five goals against Puerto Rico on Feb. 15, joining an elite group of six other players to have scored five times in a WNT match ... She won the Golden Boot as the top scorer at Olympic qualifying ... Scored a fantastic match-winner against England on March 3 at the

CRYSTAL DUNN'S BIO IS CONTINUED ON PAGE 274



JULIE ERTZ

JULIE ERTZ

Position: Midfielder Height: 5-7 (1.70 m) Birthdate: April 6, 1992, in Phoenix, Arizona Hometown: Mesa, Arizona College: Santa Clara Club: Chicago Red Stars

(19	
A A A A A A A A A A A A A A A A A A A	9	
E		

CAREER STATS	GP/GS	MIN	G	Α	Y	R	W-L-T
2013	2/1	98	0	0	0	0	2-0-0
2014	3/0	122	0	0	0	0	2-0-1
2015	21/21	1679	5	1	1	0	17-1-3
2016	19/15	1345	3	1	2	0	17-0-2
2017	12/8	719	6	0	0	0	9-2-1
2018	16/15	1135	4	0	1	0	15-0-1
2019	22/22	1755	1	1	0	0	19-0-3
7 Years	95/72	6853	19	3	4	0	81-3-11

U.S. National Team - The former Julie Johnston has been part of the U.S. Soccer program since 2006 when she attended a U-14 National Identification Camp ... She had tremendous success with the U.S. U-20 WNT, captaining the team to the 2012 FIFA U-20 Women's World Cup title ... The 2012 U.S. Soccer Young Female Athlete of the Year earned her first cap the next year in 2013 and was a breakout star at the 2015 Women's World Cup ... Through her first seven years on the USWNT, she has only played in three games that the USA has lost in regulation ... She is the only player to win the U.S. Soccer Young Female Player of the Year and then win the U.S. Soccer Female Player of the Year twice, which she did in 2017 and 2019 ... 2019: Had a consistently stellar year and was named the U.S. Soccer Female Player of the Year for the second time while also being named to the FIFA FIFPro Women's World XI ... She is one of 10 players to win the U.S. Soccer Player of the Year award multiple times ... A member of the 2019 FIFA Women's World Cup champions, she earned high praise for her two-way performance in France ... She started all six games in which she played, going 474 minutes at the World Cup ... She played the first match at center back (where she played during the 2015 WWC) against Thailand to open the tournament and the reminder at defensive midfield ... Scored her lone goal of the tournament and first World Cup goal on a spectacular header off a corner kick against Chile in the second Group F match ... Played and started in 22 matches, setting career highs for a calendar year, and was the only player to be in the starting XI for 22 games ... Her 1,755 minutes played were a career high in a calendar year and the third-most on the team ... 2018: Firmly entrenched as the USA's starting defensive midfielder, she once again made a huge impact while playing 1,135 minutes across 16 matches, 15 of which she started ... She played more than 1,100 minutes in a year for the third time in her career ... She scored four goals, including one in the first match of the year against Denmark, then tallied a crucial score against Brazil in the Tournament of Nations finale, and also scored against Mexico and Jamaica in the Women's World Cup qualifying tournament ... Played every minute of all five games at the Concacaf Women's Championship, helping the USA qualify for the 2019 FIFA Women's World Cup and was named MVP of the tournament and to the CWC Best XI ... 2017: Ertz had an atypical year for the USWNT, playing in just four of the USA's first eight games of the year (two of which she missed due to her wedding and honeymoon), while starting just one ... A defender in her first four years on the National Team, she came off the bench against Brazil in the Tournament of Nations to play defensive midfielder - a position she played all season for her pro club and in the past in college and for the Youth National Teams - and scored the dramatic game-winner in the 89th minute of a 4-3 comeback victory ... From there, she started the final seven games of the year at defensive mid, scoring five more goals, and played all but 67 minutes over those games ... Her six goals - scored against Brazil, New Zealand (2), Korea Republic (2) and Canada - almost equaled her total (8) from her first four years on the

JULIE ERTZ' BIO IS CONTINUED ON PAGE 276

21



ADRIANNA FRANCH



ADRIANNA FRANCH

Position: Goalkeeper Height: 5-9 (1.76 m) Born: Nov. 12, 1990, in Salina, Kansas Hometown: Salina, Kansas College: Oklahoma State Club: Portland Thorns FC

CAREER STATS	GP/GS	MIN	GF	GA	SHO	AVG	W-L-T
2019	3/2	225	10	2	1	0.80	1-0-1

U.S. National Team – Had been in training camps with the senior National Team since 2012, but had yet to earn a cap before March of 2019 at the SheBelieves Cup ... Called in to train under both Pia Sundhage and Tom Sermanni ... **2019:** Earned her first cap, at the age of 28, in the second match of the 2019 SheBelieves Cup, a 2-2 draw with England ... Earned her second cap and first shutout in a 4-0 win vs. Portugal on the post-World Cup Victory Tour ... Earned her third cap when she played the second half of the final match of the year, against Costa Rica ... A member of the 2019 Women's World Cup champions ... **2018:** Was part of the 23-player roster for 2018 the Tournament of Nations ... Participated in 2018 January camp ... Also trained during a pair of friendlies against Canada in November ... **Youth National Teams** – Played for the U.S. U-20 and U-23 Women's National Team, and was a member of the 2010 FIFA U-20 Women's World Cup Team in Germany which was coached by Jill Ellis ... Her first call-up to the U.S. Youth National Teams came at the La Manga Tournament in Spain in March 2010, where she played against Norway and Germany, earning a win and a tie ... **First Appearance:** March 2, 2019, vs. England ... **First Shutout:** Aug. 29, 2019, vs. Portugal.

Professional / Club - 2019: Had another solid season for Portland Thorns FC, playing every minute of her 14 starts and earned five shutouts ... Helped the Thorns to a third-place finish in league and into the playoff semifinal match ... Moved into third all-time in the NWSL in shutouts (29) and first in goals against average (0.80) ... 2018: Named the NWSL Goalkeeper of the Year for the second consecutive year and was on the NWSL Best XI ... Started and played in 14 games, missing the start of the season due to a knee injury ... Posted a 1.00 goals-against average, recording 45 saves and three shutouts ... Started and played in both NWSL playoff games ... 2017: Named NWSL Goalkeeper of the Year and was an NWSL Best XI selection ... Named Team MVP and Community MVP ... Also named the Concacaf Female Goalkeeper of the Year ... Started all 24 matches and compiled a record of 14-5-5 ... Set a NWSL single-season record for shutouts, logging her 11th shutout in a scoreless draw against the Orlando Pride on Sept. 23 ... Led the league in save percentage (80.0) and posted a 0.83 goals-against average ... Started both NWSL playoff matches, registering a shutout and five saves in the NWSL Championship against the North Carolina Courage on Oct. 14 ... Recorded her league-leading 10th shutout of the season, tying the NWSL single-season record of shutouts, in a 1-0 win on the road against Boston on Sept. 10 ... Set a Thorns FC single-season club record with her eighth shutout of the season in a win against Houston on Aug. 19 ... 2016: As the back-up 'keeper for the Thorns, she started and played in six matches, logging 540 minutes ... Registered three shutouts, posting a 0.50 goals-against average and made 19 saves ... Made her first career start and appearance for Thorns FC, recording a shutout and tallying four saves in a win against Boston on May 1 ... 2015: Signed to play professionally in Norway with Avaldsnes IL, appearing in 15 matches in her first season with the club ... On December 10, 2015, Franch signed with the Portland Thorns FC after her rights were traded from the expansion Orlando Pride ... 2014: Suffered a season-ending ACL injury in pre-season camp with the Western New York Flash ... 2013: The sixth-overall selection in the 2013 NWSL College Draft by the Western New York Flash ... Started all 22 regular-season games and both matches in the playoffs, posting a record of 10-4-8 during the regular season and was an NWSL Second XI selection ... Registered a league-best 0.91 goals-against average and led the NWSL in saves (98) while recorded seven clean sheets ... Youth Club - Led the KC Comets Select to a Kansas state championship in 2006 and to the Kansas state finals in 2007 and 2008.

College / High School – A four-year starter (2009-12) at Oklahoma State, Franch guided the Cowgirls to the NCAA Tournament in three of her four seasons ... A Three-Time All-American and four-time All-Big 12 First

ADRIANNA FRANCH'S BIO IS CONTINUED ON PAGE 278



ASHLYN HARRIS

ASHLYN HARRIS

۲

Position: Goalkeeper Height: 5-9 (1.76 m) Born: Oct. 19, 1985, in Cocoa Beach, Fla. Hometown: Satellite Beach, Fla. College: UNC Club: Orlando Pride

CAREER STATS	GP/GS	MIN	GF	GA	SHO	AVG	W-L-T
2013	2/2	180	4	2	0	1.00	1-0-1
2014	2/2	180	8	2	1	1.00	1-0-1
2015	4/3	270	7	2	1	0.67	2-1-0
2016	3/3	270	22	2	1	0.67	3-0-0
2017	3/3	209	9	2	0	0.86	2-1-0
2018	5/4	383	13	1	3	0.23	4-0-0
2019	5/3	315	7	0	2	0.00	3-0-0
7 Years	24/20	1807	70	11	8	0.55	16-2-2

U.S. National Team - One of the best young goalkeepers in the world while playing every minute for the USA at the 2002 and 2004 FIFA U-19 Women's World Cups ... She suffered several major injuries during her college career and didn't get her first call-up to the WNT until her final season at North Carolina in 2009, but has since fashioned an excellent professional career ... 2019: Played 315 minutes in five matches, tied for the most in her career in a calendar year, did not allow a goal and went 3-0-0 with two shutouts ... Had an excellent match while playing 90 minutes in the 1-0 victory against Brazil to finish the SheBelieves Cup, making several key stops ... A member of the 2019 FIFA Women's World Cup champions which was her second World Cup title ... 2018: Played in five games, her most-ever for the WNT in a calendar year, starting four ... Played 383 minutes and picked up four wins and three shutouts while allowing just one goal ... Played in one match at the Concacaf Women's Championship to help the USA gualify for the 2019 FIFA Women's World Cup France ... Played the full 90 minutes in the final game of the year, a 1-0 shutout victory against Scotland that capped the USA's unbeaten record for 2018 ... 2017: Suffered a major leg injury during the NWSL season that kept her out of action for several months, but still played in three matches ... 2016: Was the alternate goalkeeper on the 2016 Olympic Team ... Was a member of the Concacaf Women's Olympic Qualifying Championship team ... Played in three matches, all starts, and picked up one shutout to up her career caps to 11 ... All of her caps in 2016 came after the Olympics and she started two of the last three games of the year ... Also played against Thailand in the final international match of 2002 U-19 Women's World Cup teammate Heather O'Reilly ... Named the 2016 Concacaf Female Goalkeeper of the Year, the first time she has won the award ... 2015: One of three goalkeepers on the 2015 FIFA Women's World Cup champion, she was named to her first World Cup roster at the senior level ... Played four matches on the year – including in two matches during the Victory Tour - starting during the first match of the tour in Pittsburgh ... Also played and started in the first two matches of the year for the WNT on the road against France and England ... Earned her second career shutout in a 1-0 victory over England on Feb. 13... Member of the squad that won the USA's 10th Algarve Cup in Portugal ... 2014: Played one match and earned her first career shutout in a 6-0 win against Haiti during the 2014 Concacaf Women's Championship ... 2013: Made her long-awaited senior team debut against Sweden on March 11 at the Algarve Cup in Portugal, helping the USA to a 1-1 draw ... Earned her second cap against the Netherlands during a 3-1 win on April 9 in The Hague ... 2012: Did not play in a game, but did train in numerous camps with the USWNT ... 2011: Trained extensively with the U.S. team in the run-up to the Women's World Cup ... 2010: Got her second call-up to an extended training camp in Kennesaw, Ga., after the WPS season, and worked her way into the goalkeeping mix for the USA ... Youth National Teams -Played every minute of all 12 matches for the USA over the 2002 FIFA U-19 Women's World Cup in Canada

ASHLYN HARRIS' BIO IS CONTINUED ON PAGE 278



23

TOBIN HEATH

۲

* * * *



TOBIN HEATH

Position: Midfielder Height: 5-6 (1.70 m) Born: May 29, 1988, in Morrison, N.J. Hometown: Basking Ridge, N.J. College: UNC Club: Portland Thorns FC Pronunciation: TOE-bin

CAREER STATS	GP/GS	MIN	G	Α	Y	R	W-L-T
2008	17/3	637	2	1	0	0	16-1-0
2009	2/0	61	0	0	0	0	2-0-0
2011	15/2	526	1	2	0	0	9-2-4
2012	26/16	1479	4	7	0	0	22-1-3
2013	9/7	609	1	4	0	0	7-0-2
2014	16/10	795	3	4	2	0	11-1-4
2015	21/13	1180	1	3	1	0	16-2-3
2016	22/20	1747	6	8	1	0	20-0-2
2017	4/2	212	0	0	0	0	2-2-0
2018	10/8	657	7	6	2	0	9-0-1
2019	20/20	1417	7	5	0	0	18-0-2
11 Years	162/101	9320	32	40	6	0	132-9-21

U.S. National Team - One of the USA's most skillful players and dynamic dribblers, the fan favorite has been a member of the last six squads to compete in world championships and she surpassed 150 caps in 2019, becoming the 22nd American female player to reach that mark ... 2019: A member of the 2019 FIFA Women's World Cup champions, she started all six games she played, spanning 494 minutes ... Among several big moments for her in France was her assist to Megan Rapinoe on what would be the game-winning goal against France in the epic Quarterfinal victory ... She created the second goal in the 2-0 victory against Sweden to finish Group F play, but it was credited as an own goal to the Swedes in a game in which she was named Player of the Match ... She also earned a penalty kick early in the Round of 16 match against Spain that staked the USA to a 1-0 lead once converted by Megan Rapinoe ... Started all 20 games in which she played, spanning 1,417 minutes (the third-most she's ever played in a calendar year), while scoring seven goals with five assists ... She was fourth-best on the team for combined goals and assists ... Her seven goals in 2019 represent 22% of her career total to date and tied for most-ever in a calendar year (with 2018) ... Her five assists moved her to 12th on the USA's all-time assist list with 40 for her career ... She scored two big goals in the SheBelieves Cup, the equalizer in a 2-2 tie with England, and on a perfect strike from distance, she scored one of the USA's top goals of the year in the 1-0 win against Brazil in the final match of the tournament ... Also scored in the important 5-3 victory against Australia and against New Zealand and Mexico right before the World Cup and against Ireland and Portugal on the Victory Tour ... 2018: Heath didn't return to the U.S. lineup until June 12 after completing her long recovery from injury, but she was on fire for the rest of the year, scoring seven goals with six assists in just 10 games and 657 minutes played ... She averaged a goal or an assist for every 50 minutes on the field in the latter part of the year and scored one of the most important goals of 2018 when she tallied against Brazil in the Tournament of Nations in Chicago ... The goal made it 3-1, giving the USA the margin of goal difference it needed to win the title ... In her return to the field on June 12 (she had last played for the USA on Sept. 19, 2017 against New Zealand), she came into the match against China PR in the 64th minute and scored the game-winner in the 75th ... She also scored against Chile and had four goals in the World Cup qualifying tournament ... She started all four games she played at the Concacaf Women's

TOBIN HEATH'S BIO IS CONTINUED ON PAGE 279



LINDSEY HORAN

LINDSEY HORAN

Position: Midfielder Height: 5-9 (1.75 m) Birthdate: May 26, 1994, in Lakewood, Colo. Hometown: Golden, Colo. Club: Portland Thorns FC Pronunciation: Hor-ANN



CAREER STATS	GP/GS	MIN	G	Α	Y	R	W-L-T
2013	2/0	40	0	1	0	0	2-0-0
2015	4/3	294	1	3	1	0	3-1-0
2016	24/14	1195	2	5	1	0	21-0-3
2017	13/6	733	1	4	1	0	9-3-1
2018	19/16	1298	3	8	0	0	17-0-2
2019	16/12	986	5	4	3	0	15-1-0
6 Years	78/51	4546	12	25	6	0	67-5-6

U.S. National Teams - Made history as the first American female player to sign a professional contract straight out of high school, traveling to Europe to play for Paris Saint-Germain in July of 2012 soon after her graduation ... One of the top players in the recent history of the USA's youth National Team programs, she made her WNT debut in 2013 at the Algarve Cup, was called back in for the latter part of the Victory Tour in 2015 and has been a consistent call-up ever since ... 2019: In a triumphant return to France were she grew so much as a person and player at the beginning of her pro career, she was a member of the 2019 FIFA Women's World Cup champions in her first World Cup at the senior level ... She had an excellent World Cup tournament, scoring twice with two assists ... She played 347 minutes at the World Cup, seeing time in six games while starting four ... She scored against Thailand (and also had an assist) in the first game and also bagged a critical goal against Sweden in the final Group F match, scoring just two minutes and 39 seconds into the game off a corner kick from Megan Rapinoe ... Her second assist of the tournament was one of the USA's most important, coming on a perfect crossing pass to Alex Morgan for her header on what would be the game-winning goal in the 2-1 Semifinal victory against England ... Played 986 minutes in 16 total matches, starting 12, and scored five goals (her most ever in a calendar year) with four assists ... Also scored against Belgium, Ireland and Portugal ... After starting her pro career in France at PSG, she got the thrill of playing in two matches in their home stadium during the World Cup at the famed Parc des Princes ... 2018: At 24-years-old and as one of the youngest regulars on the U.S. team, Horan contributed greatly to the USA's attacking rhythm and defense in the midfield, especially through her aerial abilities, while playing 1,298 minutes in 19 of the USA's 20 games, 16 of which she started ... She scored three goals with was second on the team in assists with eight ... Her goals came against Mexico and T&T, as well as a dramatic late-game equalizer off a header against Australia that kept the USA's unbeaten year and its Tournament of Nations hopes alive ... She led the USA in assists during World Cup qualifying with five while playing in all five games of the Concacaf Women's Championship, four of which she started, to help the USA earn a berth to the 2019 FIFA Women's World Cup in France, the country in which she started her professional career Horan was also a nominee for the first France Football Women's Ballon d'Or ... Named to the Concacaf Women's Championship Best XI and to the overall year-end Concacaf Women's Best XI for the second year in a row ... 2017: Had an excellent year playing almost exclusively in the midfield, especially during the latter part, as she played 733 minutes in 13 matches, starting six ... Came off the bench for six of her first seven appearances of the year, but then started four of the last six games, scoring her goal and getting four assists in those games while playing 90 minutes in the last three ... Scored against New Zealand on Sept. 19 ... Named to the Concacaf Best XI for the first time ... 2016: Had her best year for the USWNT to date, playing in 24 of the USA's 25 games while starting 24 ... Made a transition into a more full-time midfielder, playing centrally and sometimes wide ... Set career highs in a calendar year for games, games started, minutes (1,119), goals (2) and assists (5), surpassing her

LINDSEY HORAN'S BIO IS CONTINUED ON PAGE 281



ALI KRIEGER

۲

* * * *



ALI KRIEGER

Position: Defender Height: 5-6 (1.68 m) Born: July 28, 1984, in Alexandria, Va. Hometown: Dumfries, Va. College: Penn State Club: Orlando Pride

CAREER STATS	GP/GS	MIN	G	Α	Y	R	W-L-T
2008	2/2	180	0	0	0	0	2-0-0
2010	8/4	447	0	0	0	0	7-0-1
2011	16/16	1341	0	2	0	0	10-2-4
2012	1/1	42	0	1	0	0	1-0-0
2013	10/9	776	1	0	1	0	8-0-2
2014	20/18	1596	0	3	0	0	13-2-5
2015	22/18	1580	0	2	0	0	18-2-2
2016	17/7	792	0	0	1	0	15-0-2
2017	2/1	135	0	0	0	0	1-1-0
2019	6/2	292	0	0	0	0	6-0-0
10 Years	104/78	7181	1	8	2	0	81-7-16

U.S. National Team - A gritty ball-winner and consistent defender, before returning to the U.S. team in 2013 she was the only U.S. regular playing her club soccer overseas where she had an excellent career and experience in Germany ... Did not play for the USA for almost exactly two years before returning to the team for friendly matches in April of 2019 and went on to make the Women's World Cup Team ... 2019: Returned to the U.S. team for the first time in two years for friendly matches in April and, two years and a day after her previous appearance, played 90 minutes against Belgium in Los Angeles to earn her 99th cap ... Earned her 100th cap on May 15 against New Zealand in St. Louis, becoming the 38th U.S. female player to hit that mark ... Played in six total matches on the year spanning 292 minutes with two starts ... A member of the 2019 FIFA Women's World Cup champions, she won her second Women's World Cup title ... She was a key reserve in France, playing in three matches while starting one, the second match of Group F against Chile, but it was her appearance off the bench in the Women's World Cup Final against the Netherlands after Kelley O'Hara was injured that defined her World Cup ... She came on at halftime with the score tied 0-0 and helped the USA secure its fourth Women's World Cup title with a clutch performance on the back line ... 2018: Did not play for the WNT ... 2017: Played in two matches, one against England at the SheBelieves Cup in March and then a friendly in April against Russia ... 2016: Played 792 minutes in 17 matches, starting seven ... 2015: A member of the 2015 FIFA Women's World Cup champions in her second World Cup, she was part of the stellar back line that helped allow just three goals in the tournament and earned five consecutive shutouts in the middle of the tournament ... She started all seven games and played all but 10 minutes of the tournament, picking up an assist in the Round of 16 match against Colombia ... Played 1,580 minutes over 22 matches this year (a career high in a calendar year), starting 18 ... Helped the USA win its 10th Algarve Cup title in Portugal ... 2014: Had her busiest year with the National Team to date, appearing in 20 of the team's 24 games while starting 18 and logging 1,596 minutes (third on the team for field players), both career highs ... Doubled her career assist total by adding three, against Russia (2/8), Korea DPR (3/12) and Argentina (12/18) ... 2013: Made her return to the U.S. team after fully recovering from knee surgery, playing 776 minutes in 10 matches while starting nine ... Scored her first WNT goal, that coming on March 8 against China PR during a 5-0 win at the Algarve Cup in Portugal ... 2012: Played in just one match at the Concacaf Olympic qualifying tournament before tearing her ACL in the 42nd minute against the Dominican

ALI KRIEGER'S BIO IS CONTINUED ON PAGE 283



ROSE LAVELLE

۲

ROSE LAVELLE

Position: Midfielder Height: 5-4 (1.62m) Birthdate: May 14, 1995, in Cincinnati Hometown: Cincinnati, Ohio College: Wisconsin Club: Washington Spirit

	1		
A	(f ?)	(6) A	
	7	4	
	(Erro		Ĩ

27

CAREER STATS	GP/GS	MIN	G	Α	Y	R	W-L-T
2017	7/7	477	2	1	0	0	5-2-0
2018	13/9	687	4	1	0	0	12-0-1
2019	18/17	1188	4	4	0	0	15-0-3
3 Years	38/33	2352	10	6	0	0	32-2-4

U.S. National Teams: One of the USA's top players in the 2014 U-20 WNT cycle, she made her full National Team debut three years later after a successful college career at Wisconsin ... Possesses a unique skill set that includes being able to break teams down with her passing and dribbling, making her a valuable addition to the U.S. midfield ... She had a breakout summer at the 2019 FIFA Women's World Cup, winning the Bronze Ball as the third-best player in the tournament ... 2019: Emerged as one of the world's top young stars at the 2019 FIFA Women's World Cup and scored what will go down as one of the most memorable and dramatic goals in U.S. history to clinch the USA's 2-0 victory against the Netherlands in the World Cup Final ... She became one of eight Americans to have scored in a World Cup Final at the senior level ... At age 24, she won the Bronze Ball as the third-best player in the tournament and drew rave reviews for her sophisticated and entertaining World Cup performance which led to her being named to the FIFA FIFPro World XI ... She started all six games she played at the World Cup, playing 427 minutes, and scored three times, which also included her brace against Thailand in the USA's opening game and her first World Cup match ... During the Round of 16 knockout match against Spain, she drew a penalty kick that was converted by Megan Rapinoe to seal the USA's 2-1 win and advance to the Quarterfinals ... She set career highs for a calendar year in total games played (18), starts (17), minutes (1,188) and assists (4), while scoring four goals, matching her output from 2018 ... Her one goal outside of the World Cup came against New Zealand in May ... 2018: Came back healthy after a long injury layoff and more than doubled her previous games played, minutes, goals, assists and starts ... She played 687 minutes over 13 games while starting nine ... She scored four goals with one assist, tallying some key, and spectacular, goals ... She scored the equalizer on a brilliant volley during a 4-1 win against Brazil in the Tournament of Nations finale, scored twice against T&T in World Cup qualifying and scored in the opening minutes of the 2-0 victory against Canada in the title game of the Concacaf Women's Championship ... Played in all five games at the CWC, starting four, and had three goals with one assist to help the USA earn a berth to the 2019 FIFA Women's World Cup in France ... 2017: Had an impressive first WNT cap, putting in a classy performance against England at the SheBelieves Cup that included several spectacular dribbling runs ... Struggled with a hamstring injury after pulling it against Norway on June 11, but ended up playing and starting in seven matches while scoring twice - against Russia and the game-winner in a 1-0 victory against Sweden in Gothenburg ... Started six straight games before being injured ... The only match she played after the injury against Norway came in her hometown of Cincinnati when she started and played the first 33 minutes in front of 30,596 fans, the largest crowd of the year ... 2016: Trained with the USA during January camp ... 2015: Trained with the USA during the last four games of the Victory Tour ... Youth National Teams - Ended her U-23 WNT career with seven caps and one goal ... In 2016, she played against the Slovenia WNT and the France "B" Team ... Helped lead the U.S. U-23 Women's National Team to the title at the 2015 Four Nations Tournament in Norway as she recorded one assist in each of the three games and added one goal in the finale vs. England ... One of the USA's best players at the 2014 FIFA U-20 Women's World Cup in Canada, she played every minute of all four matches and scored a critical goal against China PR in the final group game to push the USA through to the quarterfinal round, where it lost in penalty kicks to North Korea ... Finished her U-20 career with 19 caps and one goal ... Named the MVP of the 2014 Concacaf Women's U-20 Championship in which she played in and started four of the five matches as the USA

ROSE LAVELLE'S BIO IS CONTINUED ON PAGE 284



CARLI LLOYD

۲

* * *



CARLI LLOYD

Position: Forward Height: 5-7 (1.70 m) Born: July 16, 1982, in Marlton, N.J. Hometown: Delran, N.J. College: Rutgers Club: Sky Blue FC

CAREER STATS	GP/GS	MIN	G	Α	γ	R	W-L-T
2005	2/0	72	0	0	0	0	2-0-0
2006	19/13	1139	1	2	1	0	16-0-3
2007	23/13	1383	9	3	3	0	18-1-4
2008	35/35	2781	9	9	2	0	33-1-1
2009	6/5	485	0	0	0	0	5-0-1
2010	15/14	1177	3	5	3	0	13-1-1
2011	19/19	1654	6	3	3	0	12-3-4
2012	32/27	2441	15	1	1	0	28-1-3
2013	11/9	768	3	1	2	1	10-0-1
2014	23/23	2043	15	8	2	0	15-3-5
2015	26/24	2073	18	5	2	0	20-2-4
2016	21/20	1644	17	11	1	0	19-0-2
2017	14/8	652	2	2	1	0	10-3-1
2018	19/5	789	7	0	0	0	17-0-2
2019	23/9	974	16	5	2	0	19-1-3
15 Years	288/224	20075	121	55	23	1 237-18-33	

U.S. National Team - The WNT's all-time leading scoring midfielder, and one of the greatest overall goal scorers in U.S. and world history, Lloyd has scored many important goals for the USA during her career, most notably at the 2008 Olympics when she scored the game-winning in the gold medal match victory vs. Brazil, at the 2012 London Olympics when she scored twice in the 2-1 gold medal victory vs. Japan, in the 2014 Women's World Cup Qualifying tournament when she scored five goals with four assists in five matches, and in the 2015 FIFA Women's World Cup, when she scored six goals, all in the knockout round games, along with her famous hat trick in the championship game ... She also scored twice at the 2016 Olympics, including a game-winner against France, and three times at the 2019 FIFA Women's World Cup, including a key brace in the second Group F match vs. Chile ... Lloyd scored 36 international goals between the time she debuted six days before her 23rd birthday and when she turned 30 ... Remarkably, since she turned 30, she has scored a remarkable 85 international goals in 151 games in just over seven years leading into 2020 ... Her seven scores in 2018 brought her total to 105 international goals and made her the sixth player in U.S. history to score 100 or more ... Her 16 goals in 2019 brought her to 121 and within nine of Kristine Lilly for third on the USA's all-time goals list ... She won back-to-back FIFA Women's World Player of the Year awards in 2015 and 2016, making her only the second American and fourth female player to accomplish the feat ... Heading into 2020, Lloyd is in fifth place all-time in multi-goal games for the USA with 22, which 14 two-goal games and eight hat tricks, the latter tying her for first all-time in U.S. history with Mia Hamm ... She is the USA's highest active goal scorer, with the only three players ahead of her all retired ... Her caps total heading into 2020 (288) is the

CARLI LLOYD'S BIO IS CONTINUED ON PAGE 285



JESSICA McDONALD

JESSICA McDONALD

Position: Forward Height: 5-11 (1.80 m) Born: February 28, 1988, in Phoenix, Arizona Hometown: Phoenix, Arizona College: UNC Club: North Carolina Courage



2

CAREER STATS	GP/GS	MIN	G	Α	Y	R	W-L-T
2017	1/0	45	0	0	0	0	1-0-0
2018	2/1	67	1	0	0	0	2-0-0
2019	11/1	326	1	1	0	0	9-1-1
3 Years	14/2	438	2	1	0	0	12-1-1

U.S. National Team - First called into the U.S. Women's National Team in November of 2016 and earned her first cap in November of 2016 vs. Romania ... She was the only mother on the 2019 FIFA Women's World Cup Team ... 2019: A member of the 2019 FIFA Women's World Cup champions, she made the team at age 31 and with just seven caps ... She played in just one match in France, but it was a memorable second-half performance against Chile in the USA's second Group F match in which she hit the outside of the right post on a shot from distance ... She played 326 minutes over 11 total matches in 2019, making one start and scoring once with one assist ... Her goal, the second of her international career, capped a 6-0 victory against Belgium on April 7 ... 2018: Played in two matches - the final two games of the year - getting her first stat and first goal against Portugal in Lisbon and coming off the bench against Scotland in Glasgow ... Against Portugal on Nov. 8, she scored her first WNT goal, which was the game winner in the 1-0 victory that was the 500th win in program history ... 2017: Was called to January training camp in Carson, California and was on the U.S. roster for the 2017 SheBelieves Cup in March ... Youth National Teams - Was at the U.S. U-14 ID Camp in 2002 ... Played with the USWNT programs at the U-15, U-17, U-19 and U-20 levels ... Played for the U.S. U-23 WNT in 2009 and 2010, earning two caps ... Represented the USA with the U-20 WNT at the Pan-Am games in 2007 in Rio de Janeiro, a team coached by Jill Ellis that won the silver medal ... First Appearance: Nov. 10, 2016, vs. Romania ... First Goal: Nov. 8, 2018, vs. Portugal.

Professional / Club - 2019: Had another impactful season in helping the North Carolina Courage to the NWSL Shield and its second consecutive league title ... Plaved 860 minutes in 14 games with nine starts and scored five goals with three assists ... Played 171 minutes over the two playoff matches and scored in the championship game to make it 2-0 in the eventual 4-0 victory against the Chicago Red Stars ... Finished the NWSL season as the fourth all-time leading scorer in NWSL history with 47 career goals and tied for first in assists with 24 ... 2018: Was named MVP of the NWSL Championship after scoring two goals in the 3-0 victory against the Portland Thorns ... Played in 25 games, scoring seven regular season goals and three in the playoffs ... Also had eight assists ... She finished tied for third overall in total scoring during the regular season ... She played a total of 1,865 minutes ... Finished fourth overall in the NWSL in goals ... Finished sixth in the NWSL in total shots with 75 ... 2017: Moved to North Carolina when the Western New York Flash was relocated, playing in 21 games and starting 11 for a total of 1,122 minutes ... She had four goals with three assists in helping the Courage to the NWSL Championship Game ... 2016: Played in and started 19 games for the Western New York Flash, totaling 1,665 minutes ... Scored 10 goals and had the most assists on the team with seven in helping the Flash win the NWSL Championship ... 2015: Played for the Houston Dash and scored seven goals ... 2014: Appeared in 24 matches for Portland Thorns FC, scoring 11 goals ... 2013: Re-joined the Chicago Red Stars in 2013 in the NWSL and appeared in nine matches before being waived and eventually signed by the Seattle Reign ... Appeared in seven matches for Seattle and scored three goals ... 2012: Started in all 13 of her appearances for Melbourne Victory FC in Australia's W-League ... Tallied seven goals and helped the squad to the Grand Final ... 2010: Was the 15th overall pick by Chicago Red Stars in the 2010 WPS Draft ... She made five appearances before suffering an injury in her rookie season

JESSICA McDONALD'S BIO IS CONTINUED ON PAGE 288



SAMANTHA MEWIS

* * * *



SAMANTHA MEWIS

Position: Midfielder Height: 6-0 (1.82 m) Born: Oct. 9, 1992, in Weymouth, Mass. Hometown: Hanson, Mass. College: UCLA Club: North Carolina Courage Pronunciation: Rhymes with Lewis

CAREER STATS	GP/GS	MIN	G	Α	Y	R	W-L-T
2014	3/1	96	0	0	0	0	0-3-0
2015	1/0	19	0	0	0	0	0-0-1
2016	14/5	595	4	0	0	0	13-0-1
2017	16/16	1242	3	1	0	0	12-3-1
2018	7/2	275	1	0	0	0	7-0-0
2019	19/11	1136	6	4	0	0	17-1-1
6 Years	60/35	3363	14	5	0	0	49-7-4

U.S. National Teams - A long-time contributor to the U.S. Youth National Teams, she played in one Under-17 and two Under-20 Women's World Cups for the USA, including the 2012 U-20 Women's World Cup in Japan which the USA won ... She is the tallest player in the current player pool ... 2019: A member of the 2019 FIFA Women's World Cup champions, she had an excellent tournament, playing 467 minutes over six matches, five of which she started ... She had two goals and three assists in the tournament, including the assist on Rose Lavelle's clinching goal in 2-0 victory vs. the Netherlands in the World Cup Final ... She scored a brace in her first World Cup game against Thailand to open the tournament, a match in which she also had two assists ... GoalPoint website's statistical data showed her to be the top player in the World Cup based on several key performance indicators, most notably ball recoveries, defensive actions and aerial challenges ... She played 1,136 minutes in 19 total games (a career high for a calendar year) and started 11 games ... She was the fourth-leading scorer on the team with six goals and also had four assists ... In addition to her two World Cup goals, she also scored against Belgium, twice against South Africa and against New Zealand ... 2018: Missed the first part of the year with a knee injury suffered in the fall of 2017, but made her return against China PR in June ... Played 275 minutes in seven games, starting two and scored once, that coming against Panama in the Concacaf Women's Championship ... She played in two matches in that tourney, starting one, to help the USA earn a berth to the 2019 FIFA Women's World Cup in France ... 2017: Had her best year to date for the WNT, emerging as a key factor in the midfield and was one of just two players to start all 16 matches ... She played 1,242 minutes, which was second-most on the team ... Almost doubled her career caps and goals during the year, scoring three times which included a brace against Korea Republic on Oct. 22 in her club's home stadium in Cary, N.C. ... Also scored the first goal against Brazil during the 4-3 victory at the Tournament of Nations ... 2016: Had by far her most active year to date with the USWNT, surpassing her totals from her first two years combined by playing 595 minutes in 14 games (five of them starts) and scoring her first four goals ... Was named an alternate on the 2016 Olympic Team and traveled to Brazil with the squad ... Scored a huge goal in the inaugural SheBelieves Cup, bagging the game-winner in the 2-1 victory against Germany that clinched the tournament title ... A member of the U.S. team for the Concacaf Women's Olympic Qualifying Championship where she scored her first WNT goal, tallying against Puerto Rico on Feb. 15 ... She played in two games in Olympic qualifying ... Also scored against Switzerland on Oct. 19 on her first touch just seconds after entering the game and scored the USA's final goal of the year against Romania on Nov. 13 ... 2015: A late addition to the WNT Victory Tour roster, she made her only appearance of the year of the year on Oct. 21 against Brazil after last playing for the U.S. on Dec. 14, 2014, also against Brazil... 2014: Earned her first two caps during the 2014 Algarve Cup and also played against Brazil during a December trip to Brasilia ... At that Algarve Cup, she became a part of the second pair of sisters to play together for the U.S. National

SAMANTHA MEWIS' BIO IS CONTINUED ON PAGE 289



ALEX MORGAN

۲

ALEX MORGAN

Position: Forward Height: 5-7 (1.72 m) Born: July 2, 1989, in San Dimas, Calif. Hometown: Diamond Bar, Calif. College: California Club: Orlando Pride



CAREER STATS	GP/GS	MIN	G	Α	γ	R	W-L-T
2010	8/0	232	4	1	0	0	6-1-1
2011	19/2	654	6	2	0	0	12-3-4
2012	31/27	2319	28	21	0	0	27-1-3
2013	12/10	811	6	4	0	0	10-0-2
2014	7/4	418	5	4	0	0	6-0-1
2015	22/19	1546	7	0	1	0	17-2-3
2016	21/16	1504	17	3	0	0	18-0-3
2017	14/7	698	7	2	0	0	10-3-1
2018	19/18	1500	18	3	0	0	17-0-2
2019	16/15	1231	9	3	0	0	13-1-2
10 Years	169/118	10913	107	43	1	0	136-11-22

U.S. National Team - She burst onto the international scene at the 2008 FIFA Under-20 Women's World Cup, helping the USA to the championship and scored the winning goal in the Final against Korea DPR ... She made her U.S. debut on March 31, 2010 and after scoring 41 goals heading into a match against Germany match on April 5, 2012, she had the most goals of any player in U.S. history by the third anniversary of her debut (Abby Wambach had 32 and Natasha Kai had 24) ... In 2017, she passed Cindy Parlow to move into seventh on the all-time scoring list, ending the year with 80 career goals, and after scoring 18 more in 2018, she headed into 2019 two short of 100 ... After scoring nine in 2019, she not only became the 8th player in U.S. history to pass 100 goals, but is now tied with Michelle Akers for fifth all-time in goals for the USA ... In late October, she announced her pregnancy with her first child and will be out for the first quarter of 2020 as her baby daughter is due in April ... 2019: A member of the 2019 FIFA Women's World Cup champions, which was her second World Cup title at the senior level, she played 490 minutes while starting all six games she played in France ... She scored six goals with three assists in those games and was awarded the Silver Boot as the second-leading scorer in the tournament ... She was named the Player of the Game in the first match against Thailand and in the Semifinal ... Four of her goals against Thailand came in the second half ... Her sixth goal was one of the most important of the tournament as it came off a header off a cross from Lindsey Horan just after the half hour mark in the Semifinal against England and proved to be the game-winning goal ... In that Semifinal, she was also the recipient of a dangerous foul that earned England defender Millie Bright a red card with five minutes left in regulation time ... She had a performance for the ages against Thailand in the USA's opening game of the World Cup, tying a World Cup record with five goals while adding three assists

... She was named to the FIFA FIFPro World XI and finished second in the voting for the FIFA Best Women's Player of the Year behind Megan Rapinoe ... She finished third in the voting for France Football's Ballon d'Or ... She played a part in both goals in the epic 2-1 Quarterfinal win against France, getting fouled for the free kick that led to the first goal, and putting Tobin Heath through with a slick pass down the right side before Heath fed Rapinoe for what would be the game-winner ... She also earned a crucial penalty kick in the World Cup Final vs. Netherlands that was converted by Rapinoe to give the USA a 1-0 lead it would never relinquish ... The World Cup Final was her last game of the year as she missed the final six games of 2019 due to injury ... She played in 16 total games for the USA, starting 15, and scored nine goals with three assists while seeing

ALEX MORGAN'S BIO IS CONTINUED ON PAGE 290

UP HISTORY PRO



ALYSSA NAEHER

* * *



ALYSSA NAEHER

۲

Position: Goalkeeper Height: 5-9 (1.76 m) Born: April 20, 1988, in Bridgeport, Conn. Hometown: Stratford, Conn. College: Penn State Club: Chicago Red Stars Pronunciation: NAY-er

CAREER STATS	GP/GS	MIN	GF	GA	SHO	AVG	W-L-T
2014	1/1	90	7	0	1	0.00	1-0-0
2015	3/1	180	6	1	1	0.50	1-0-0
2016	6/5	495	26	1	4	0.18	5-0-0
2017	13/13	1170	29	11	6	0.85	10-2-1
2018	15/15	1350	47	7	9	0.47	13-0-2
2019	19/19	1620	60	14	9	0.78	16-1-2
6 Years	57/54	4905	175	34	30	0.62	46-3-4

U.S. National Team - Had been consistently in the mix with the U.S. Women's National Team between 2014-2016 before earning the starting goalkeeper position over the past three years with her leadership, confidence, consistent and sometimes spectacular play along with her excellent distribution skills ... Is a veteran of the USA's Youth National Teams and was the starting goalkeeper for the team that won the 2008 FIFA U-20 Women's World Cup in Chile ... 2019: Naeher came into the World Cup with heavy pressure on her broad shoulders and put in world-class performance that will resonate among the best-ever for a goalkeeper in a world championship for the USA ... She was calm, cool and collected as she played every minute of all seven matches in France - the only U.S. player to do so - and gave up just three goals while earning four shutouts ... She became the fifth goalkeeper in history to earn a shutout in a Women's World Cup Final ... She came up huge when called upon during the World Cup, making several crucial saves in the knockout rounds, but the most memorable was her dramatic penalty kick stop in the Semifinal against England in the 84th minute to preserve the 2-1 victory ... Naeher played every minute of her 19 matches for the USA in 2019, her most-ever in a calendar year, and compiled a record of 16-1-2 with a goals against average of 0.78 ... She had nine shutouts for the USA, upping her career total to 30 ... During the year she passed 50 caps and finished the year as the third-most capped goalkeeper in U.S. history ... 2018: Started 15 of the USA's 20 matches, piling up a 13-0-2 record while allowing just seven goals and had nine shutouts ... Made a number of important high-pressure saves during the year, especially during the SheBelieves Cup and the Tournament of Nations, in which she played every minute of all six games ... During the year, she passed 30 caps, becoming just the fifth goalkeeper in USWNT history to earn 30 or more caps ... Named the Concacaf Female Goalkeeper of the Year and to the year-end Concacaf Women's Best XI ... 2017: Had her most impactful year for the WNT to date, taking over as the first-choice goalkeeper ... Played 1,170 minutes while starting 13 of the USA's 16 matches ... She compiled a record of 10-2-1 and posted six shutouts with a 0.85 GAA ... Her 13 caps more than doubled her total from the previous three years (10) ... Played in two of three games at the SheBelieves Cup and then ended up starting 10 of the last 11 matches of the year, including all three games at the Tournament of Nations ... 2016: Played in six games, the most so far in a calendar year, starting five and had four shutouts ... Heading into 2017, had only allowed two goals in her 10 caps ... Played one match in the Concacaf Women's Olympic Qualifying Championship, earning a shutout against Puerto Rico ... 2015: Was consistently on roster - including for the Algarve Cup title in Portugal -- and was a member of the 2015 FIFA Women's World Cup champions ... Played as substitute into two Victory Tour matches and played all 90 minutes against China PR on Dec. 13 ... 2014: Earned her first cap and shutout in a victory against Argentina at the International Tournament of Brasilia in December ... Was at the January training camp and traveled with the USA in March to the Algarve Cup in Portugal ... Was on the roster for the Aug. 20, 2014

ALYSSA NAEHER'S BIO IS CONTINUED ON PAGE 293



KELLEY O'HARA

۲

KELLEY O'HARA

Position: Defender Height: 5-5 (1.65 m) Born: Aug. 4, 1988, in Fayetteville, Ga. Hometown: Fayetteville, Ga. College: Stanford Club: Utah Royals FC Pronunciation: Oh-HAIR-uh



CAREER STATS	GP/GS	MIN	G	Α	γ	R	W-L-T
2010	3/0	103	0	0	0	0	2-0-1
2011	4/1	171	0	1	1	0	3-1-0
2012	26/25	2050	0	5	1	0	22-1-3
2013	7/6	562	0	1	0	0	6-0-1
2014	12/4	529	0	0	0	0	7-2-3
2015	17/8	697	1	2	0	0	13-1-3
2016	22/16	1467	1	4	0	0	19-0-3
2017	13/11	872	0	2	1	0	10-2-1
2018	8/8	608	0	0	0	0	7-0-1
2019	13/13	903	0	3	1	0	11-0-2
10 years	125/92	7962	2	18	4	0	100-7-18

U.S. National Teams - She featured extensively for the U.S. Youth National Teams before breaking into the full team in 2010 ... Despite playing forward for her entire college career, she switched to outside back in 2012 for the USA and became a starter and an important player in the team's run to the Olympic gold medal ... Has played outside back (and a bit at flank midfield) ever since and has won two World Cup titles ... 2019: A member of the 2019 FIFA Women's World Cup champions, she played a key role at right back during the tournament, playing 492 minutes in six games, all of which she started ... Had to leave the World Cup Final with an injury at halftime, but played all but three minutes of the rest of her starts ... Had the assist on the first goal of the World Cup, crossing to Alex Morgan to get the scoring starting against Thailand ... Also had one of the most important assists of the tournament, crossing to Christen Press for her header goal to open the scoring in the 2-1 Semifinal victory against England ... Named to the FIFA FIFPro World XI ... Dealt with an ankle injury during the year, but still started all 13 matches in which she played, spanning 903 minutes ... 2018: Hindered by injuries and saw action in just eight games, all starts ... Played 608 total minutes, but did start four games at the Concacaf Women's Championship, helping the USA earn a berth to the 2019 FIFA Women's World Cup in France ... Named to the Concacaf Women's Championship Best XI ... 2017: In her eighth year on the National Team, she became the 36th female player in U.S. history to earn 100 caps, playing in her 100th game and captaining the team on Sept. 15 against New Zealand in Commerce City, Colo. ... Played 872 minutes in 13 games, starting 11, while seeing time at both outside back positions ... Had two assists ... 2016: Played the second most minutes in a calendar year in her career, logging 1,467 while playing 22 matches and starting 16 ... Scored one goal, but it was nominated for the Concacaf Goal of the Year as she sent a back-heel click into the net during the Concacaf Women's Olympic Qualifying Championship against Puerto Rico ... Also had four assists ... Played in three matches at Olympic qualifying and started all four games at outside back in Brazil at her second Olympic tournament ... 2015: A member of the 2015 FIFA Women's World Cup champions in her second World Cup, she didn't play in the first four games of the tournament then stepped up huge, starting the quarterfinal against China PR (which was her first WWC start) and then made a major impact in coming off the bench in the semifinal and championship game ... Her first career WNT goal was one to savor and one of the most memorable goals of the tournament

KELLEY O'HARA'S BIO IS CONTINUED ON PAGE 294

55

2020_WNTmg001-308(6-24).indd 33



CHRISTEN PRESS



CHRISTEN PRESS

Position: Forward Height: 5-7 (1.70 m) Born: Dec. 29, 1988, in Los Angeles, Calif. Hometown: Palos Verdes Estates, Calif. College: Stanford Club: Utah Royals FC

CAREER STATS	GP/GS	MIN	G	Α	Y	R	W-L-T
2013	12/5	554	8	2	0	0	10-0-2
2014	23/14	1322	11	5	1	0	16-3-4
2015	20/13	1159	10	3	0	0	15-2-3
2016	25/9	1122	12	6	0	0	22-0-3
2017	16/8	741	3	3	1	0	12-3-1
2018	10/4	445	2	4	0	0	8-0-2
2019	24/10	1181	5	12	0	0	20-1-3
7 Years	130/63	6524	51	35	2	0	103-9-18

U.S. National Team - A versatile and dynamic attacker, Press worked her way into an important role for the WNT based on her excellent scoring rate and ability to be effective both centrally or wide ... In 2019, she scored her 50th career goal for the U.S. Women's National Team, becoming one of just 12 American women to reach the mark ... 2019: A member of the 2019 FIFA Women's World Cup champions, she played a reserve role in the tournament but was one of only three field players to play in all seven matches ... She played 255 total minutes in the World Cup, and started two games, one of which saw her score one of the most important goals of the tournament -- and her career -- when she headed home the first goal in the 2-1 Semifinal victory against England ... She was starting that Semifinal in place of an injured Megan Rapinoe and her other start came against Chile in the second Group F match ... Showed her consistency by being the only player to play in all 24 matches in 2019, starting 10, and played 1,181 minutes, her second-most ever in a calendar year ... Scored five goals and led the USA with 12 assists (five more than any of her teammates), doubling her previous career high in a calendar year ... Her goals came on a brilliant individual run in the second game of the year against Spain, which was the game-winner in the 1-0 victory, and against Mexico, England in the World Cup, and against Sweden and Costa Rica in the final two games of the year and the first two for head coach Vlatko Andonovski ... She had assists in eight different matches, including a career-high three against Belgium in her hometown of Los Angeles on April 7 ... 2018: Played 445 minutes in 10 games, starting four, and scored twice with four assists ... Her goals came against Chile, and against Panama at the Concacaf Women's Championship, where she played in two games with one start, and also had two assists, to help the USA qualify for the 2019 FIFA Women's World Cup in France ... Earned her 100th career cap against China PR on June 12, becoming the 37th U.S. female player to reach that milestone ... 2017: One of three players to play in all 16 games, she started eight matches ... Played 741 minutes and scored three goals ... Scored the game-winner in the 1-0 victory against Norway on June 11 in Sandefjord ... Her second goal of the year ignited the amazing 4-3 comeback victory against Brazil at the Tournament of Nations in San Diego, Calif. ... Also scored against Korea Republic ... Had three assists, one coming against Brazil on the equalizing goal, one coming in a 3-0 victory against Japan and another on Alex Morgan's game-winning goal during the 3-1 win vs. Canada in the last match of the year ... 2016: Had her best scoring year for the WNT, finding the net 12 times to become just the fifth player to score in double-figures in a calendar year for three consecutive years ... She joins Mia Hamm (twice), Abby Wambach (twice), Tiffeny Milbrett, and Carli Lloyd (who also has done it over the past three years) in this elite group ... One of two players to play in all 25 matches, she started nine of them, making the most substitute appearances of any player ... Played 1,122 minutes and finished the year averaging just over a goal every two games for the WNT with 41 in 80 caps ... Her 12 goals

CHRISTEN PRESS' BIO IS CONTINUED ON PAGE 296

MALLORY PUGH

MALLORY PUGH

Position: Forward Height: 5-4 (1.62 m) Born: April 29, 1998, in Denver, Colo. Hometown: Highlands Ranch, Colo. College: UCLA Club: Sky Blue FC Pronunciation: As in "church pew" and rhymes with few



5

CAREER STATS 2016	GP/GS 17/12	MIN 1078	G 4	A 7	Y 1	R 0	W-L-T 14-0-3
2017	12/9	756	2	4	0	0	9-3-0
2018	14/10	832	6	3	0	0	13-0-1
2019	19/7	841	6	2	0	0	15-1-3
4 Years	62/38	3507	18	16	1	0	51-4-7

U.S. National Teams - By the age of 18 she had already played in three world championship events - two FIFA U-20 Women's World Cups and the 2016 Olympics ... Was named the 2015 U.S. Soccer Young Female Player of the Year ... 2019: A member of the 2019 FIFA Women's World Cup champions, she played 118 minutes in France over three matches, starting one ... Scored one goal in the tournament, that coming in her first-ever World Cup match during the USA's opening game victory vs. Thailand ... Her start was against Chile in the USA's second Group F match ... Played in 19 games total, a career high for a calendar year, starting seven ... She played a total of 841 minutes and scored six goals, tied for a career high in a calendar year, and had two assists ... She scored the USA's first goal of the year during the loss to France in Le Havre ... Scored twice against Australia in front of her hometown fans in Commerce City, Colorado on April 4, with the first goal coming seconds after she entered the match and the second off a brilliant looping finish after a long punt from Alyssa Naeher ... Also scored against Mexico, Thailand in the World Cup and vs. Korea Republic on the Victory Tour ... 2018: Missed part of the year with a knee injury, but played 832 minutes in 14 games, starting 10 ... Scored six goals - which was fifth best on the team - and had three assists ... Her six goals doubled her career total coming into the year ... She scored twice in the first game of the season, a 5-1 win against Denmark in San Diego in January at the same stadium in which she earned her first cap and scored her first goal in January of 2016 ... Scored a crucial goal in the USA's 1-1 tie with France at the SheBelieves Cup ... Also scored in both games against Mexico, and against Chile ... One of her assists was a perfect cross to Alex Morgan for the game-winner in the USA's 1-0 victory against Scotland to end the year ... She played in four matches at the Concacaf Women's Championship, starting one, to help the USA qualify for the 2019 FIFA Women's World Cup in France ... She turned 20 on April 29, 2018 and tied for third all-time in goals before the age of 20 with 11 (behind Cindy Parlow-15, Mia Hamm-14 and tied with Christie Welsh-11), was first in assists with 13, second in caps with 36 and second in starts with 28 (Tiffany Roberts is first with 41) ... 2017: Missed the last three games of the year due to a hamstring injury, but still played 756 minutes in 12 games with nine starts ... Scored two goals with four assists ... Three of her assists came in the two games vs. Russia in April ... Goals were against Japan in the Tournament of Nations and against New Zealand in Cincinnati ... Turned 19 on April 29 and was tied with Mia Hamm for third in U.S. history for goals before age of 19 (four), was fourth in caps (20) and second in starts (14) ... 2016: Became the youngest player to make her U.S. Women's National Team debut in the last 11 years, she was called into the senior team for the first time for January training camp and made the game roster for the Jan. 23 match vs. Ireland in San Diego ... She then earned her first cap at 17 years and 269 days old, coming on for Alex Morgan in the 58th minute and then scored on a header off an assist from Christen Press, making her the 19th U.S. female player to score in their debut and the 6th youngest goal scorer in U.S. history ... Had a remarkable debut year for the WNT, playing in 17 games and starting 12 ... Played 1,078 minutes and scored her first four goals ... Her seven assists were fourth best on the team ... She achieved a rare feat of helping two different teams qualify for a world championship in the same cycle ... In December of 2015, she captained the U.S. U-20 WNT to a 2016 FIFA U-20 Women's World Cup berth and the Concacaf title at the qualifying tournament in Honduras and then was called up by

MALLORY PUGH'S BIO IS CONTINUED ON PAGE 298



MEGAN RAPINOE

* * * *



MEGAN RAPINOE

۲

Position: Forward Height: 5-7 (1.70 m) Born: July 5, 1985, in Redding, Calif. Hometown: Redding, Calif. College: Portland Club: OL Reign Pronunciation: Ra-PEE-no

CAREER STATS	GP/GS	MIN	G	Α	Y	R	W-L-T
2006	4/0	74	2	0	0	0	4-0-0
2009	7/6	473	2	1	1	0	6-0-1
2010	10/8	620	4	2	2	0	7-1-2
2011	18/13	1085	3	5	1	0	12-3-3
2012	29/20	1649	8	12	0	0	26-1-2
2013	7/7	619	4	3	0	0	4-0-3
2014	21/16	1253	6	7	2	0	15-3-3
2015	17/14	983	2	9	2	0	15-0-2
2016	4/1	131	0	0	0	0	2-0-2
2017	12/8	648	3	5	0	0	10-1-1
2018	16/16	1214	7	12	0	0	14-0-2
2019	15/14	1075	9	7	2	0	12-0-3
12 Years	160/123	9824	50	63	10	01	26-10-24

U.S. National Team - One of the USA's most skillful and dynamic attackers and goal scorers, she (and her hair) gained world-wide recognition for sending in the cross that Abby Wambach headed home in the dying seconds of extra time against Brazil in the 2011 FIFA Women's World Cup quarterfinal ... Her two-goal performance in the epic semifinal match of the 2012 Olympics further cemented her star status as did her performance in the 2015 Women's World Cup ... Tore the ACL in her right knee during training in Hawaii during the Women's World Cup Victory Tour and missed most 2016 before making tremendous comeback to make the Olympic Team ... Rapinoe tore the ACL in her left knee twice in college before she embarked on her professional career that has seen her play 160 times for the USA while scoring 50 goals heading into 2020 ... Had one of the most remarkable years ever for a soccer player in 2019, helping lead the USA to the its second consecutive Women's World Cup title with her leadership and clutch scoring during the knockout rounds in France ... 2019: A member of the 2019 FIFA Women's World Cup champions, she achieved world-wide acclaim and fame for her performance (and her hair) both on-and-off the field in France ... She won the Golden Ball as the tournament's best player and the Golden Boot as the top scorer with six goals and three assists ... She became the third American player to win the Golden Ball at a World Cup and just the second to win the Golden Boot ... She scored once in the opening game victory vs. Thailand and then found the net five times during the four knockout round games, scoring both goals in the USA's 2-1 wins in the Round of 16 and Quarterfinal against Spain and France, respectively, and then the first goal in the USA's 2-0 victory vs. the Netherlands in the World Cup Final ... Three of her six goals came off clutch penalty kicks, two vs. Spain and one in the World Cup Final ... She became one of eight Americans to have scored in a World Cup Final at the senior level ... Had two assists in the opening World Cup win vs. Thailand and had a crucial assist off a corner kick against Sweden in the Group F finale as Lindsey Horan scored in just the third minute ... She was named the Player of the Game the Round of 16, Quarterfinal and Final of the World Cup ... As she became one of the world's most recognizable female athletes, she won a slew of major awards, being named to the FIFA FIFPro Best XI and

MEGAN RAPINOE'S BIO IS CONTINUED ON PAGE 299



BECKY SAUERBRUNN

۲

BECKY SAUERBRUNN

Position: Defender Height: 5-7 (1.70 m) Born: June 6, 1985, in St. Louis, Mo. Hometown: St. Louis, Mo. College: Virginia Club: Portland Thorns FC Pronunciation: SOUR-brun



57

CAREER STATS	GP/GS	MIN	G	Α	Y	R	W-L-T
2008	2/2	153	0	1	0	0	2-0-0
2010	1/0	35	0	0	0	0	1-0-0
2011	12/8	800	0	0	0	0	10-0-2
2012	22/9	1255	0	0	0	0	20-0-2
2013	12/10	940	0	0	0	0	10-0-2
2014	22/20	1757	0	1	0	0	14-3-5
2015	25/25	2184	0	0	1	0	19-2-4
2016	23/23	1897	0	3	0	0	20-0-3
2017	16/16	1350	0	1	1	0	12-3-1
2018	14/12	1109	0	1	0	0	13-0-1
2019	22/21	1785	0	0	1	0	19-1-2
11 Years	171/146	13265	0	7	3	0	140-9-22

U.S. National Team - Called into the U.S. team for the first time in January of 2008 and then earned a place on the roster for the Four Nations Tournament in China where she earned her first two caps ... Her first start and cap against Canada on Jan. 16, 2008, was also Pia Sundhage's first match as head coach ... She earned her 1st, 50th and 100th caps against Canada ... Trained with the WNT in February of 2008, but then traveled to Spain with the U.S. U-23s ... Did not get another call-up to the senior team until after the 2010 WPS season and worked her way into the mix, becoming an important player and a consistent presence in the back as one of the top defenders in U.S. history ... Passed 150 caps in 2019, making her one of just 22 U.S. female players to hit that mark ... Her 171 caps heading into 2020 were the second-most in U.S. history for players who have played almost exclusively as a defender ... 2019: A member of the 2019 FIFA Women's World Cup champions, she was a starter in her second consecutive World Cup, playing every minute of all six games in which she appeared ... Missed the opening match due to a minor injury, but then played every minute (540) thereafter to lead a defense that allowed just three goals in the tournament ... Showed her remarkable consistency once again, playing in 22 games with 21 starts and 1,785 minutes which was second most on the team ... 2018: Missed a few games at the start of the year as she recovered from a foot injury, but once she returned she started 12 of the 14 games in which she played and played more than 1,000 minutes (1,109) for the sixth time in her WNT career making her one of 16 players in U.S. history to have six or more years of playing 1,000 or more minutes ... Named to the year-end Concacaf Women's Best XI for the fourth consecutive year ... 2017: In her fourth consecutive year as a consistent starter, she was one of two players to start all 16 matches and led the team in minutes played with 1,350 ... Picked up one assist to up her career total to six ... Named to the Concacaf Best XI for the third consecutive year ... 2016: Played in more than 20 matches for the third consecutive year and fourth time in her career ... Started all 23 matches she played in and led the team in minutes played with 1,897 ... Picked up three assists, more than doubling her career total coming into the year ... Had an important assist on the game-winning goal to Lindsey Horan in the championship of Olympic qualifying ... Became the fifth most-capped player in U.S. history who has played exclusively in the back ... Played every minute of four matches at the Concacaf Women's Olympic Qualifying

BECKY SAUERBRUNN'S BIO IS CONTINUED ON PAGE 302



CASEY SHORT



CASEY SHORT

Position: Defender Height: 5-7 (1.70 m) Born: August 23, 1990, in Oak Park, III. Hometown: Naperville, III. College: Florida State Club: Chicago Red Stars

CAREER STATS	GP/GS	MIN	G	Α	Y	R	W-L-T
2016	4/4	315	0	0	1	0	4-0-0
2017	15/13	1116	0	1	1	0	12-2-1
2018	8/2	271	0	1	0	0	6-0-2
2019	4/2	247	0	0	0	0	3-0-1
4 Years	31/21	1949	0	2	2	0	25-2-4

U.S. National Team - A long-time member of the USA's youth National Teams, she broke into the senior side in 2016 after an excellent season in the NWSL with the Chicago Red Stars ... 2019: Hampered by injuries, she played just 247 minutes in four matches, starting two, all after the World Cup ... Was not initially named to the roster for Jill Ellis' final match on Oct. 6 in Chicago against the Korea Republic, but was added just two days before the game due to injuries to other players and ended up starting and playing 82 minutes in her hometown ... 2018: Injured her ankle against France at the SheBelieves Cup in her second appearance of the year and didn't return to the U.S. lineup until June at the Tournament of Nations against Australia ... Ended up playing 271 minutes over eight games with two starts ... She played in two games with one start and one assist at the Concacaf Women's Championship, helping the USA qualify for the 2019 FIFA Women's World Cup in France ... 2017: Had a break-through year for the WNT, playing in 15 matches (fourth-most on the team) while logging 1,116 minutes which was third-best on the team ... Played mostly outside back, but also played some center back and at flank midfield ... Had one assist ... Played the full 90 minutes in nine of her 15 caps, more than tripling her caps and minutes from her debut year ... 2016: Played in the final four matches of the year after getting her first-call up for the October camp ... Debuted against Switzerland with a start in Sandy, Utah, on Oct. 19 and played all 90 minutes in her first three of the games and a half in the fourth ... Youth National Teams - Attended the U.S. Soccer U-14 I.D. camp and went on to participate with national teams at the U-15, U-16, U-17, U-18 and U-20 levels ... Played for the U-20s in 2009 at the 10 Nations Tournament in La Manga, Spain, starting all three games while scoring a goal in a 1-1 tie vs. France and also had an assist ... Played with the U-20s in Germany in 2009, playing against and Germany ... Also played in a pair of friendlies against Canada ... A member of the U.S. U-20 WNT that win the Concacaf qualifying tournament to earn an automatic berth to the 2010 FIFA U-20 Women's World Cup ... Started two matches while playing the full 90 minutes against Trinidad & Tobago and in the final against Mexico ... Played with the U-20s at the Four Nations Cup in La Manga, Spain in February of 2010, started two matches, while appearing in all three ... A member of the USA's team at the 2010 FIFA U-20 Women's World Cup, playing in one match which was the quarterfinal against Nigeria ... Finished her U-20 WNT career with 18 caps and one goal ... Played with the U-23 WNT in 2013, earning one cap ... First Appearance: Oct. 19, 2016, vs. Switzerland ... First Goal: None.

Professional/Club – **2019:** Had an excellent season with the Chicago Red Stars, starting all 23 matches in which she played spanning 2,055 minutes ... She also scored twice with three assists, the best scoring output of her NWSL career, and was named to the NWSL Best XI ... Helped Chicago to a second-place finish in the league and into the championship game while playing all 180 minutes in the playoffs ... **2018:** Played 654 minutes over nine matches and scored one goal ... **2017:** Had a strong and consistent season for the Chicago Red Stars, playing 1,914 minutes over 22 matches ... Also had a goal and an assist ... Was named to the NWSL Best XI and helped lead the Red Stars to the third-best GAA in the league ... Was named to the club's Defender of the Year ... **2016:** Returned to the NWSL after her stint overseas and was acquired via discovery

CASEY SHORT'S BIO IS CONTINUED ON PAGE 304



EMILY SONNETT

EMILY SONNETT

Position: Defender Height: 5-7 (1.70 m) Born: November 25, 1993, in Arlington, Va. Hometown: Marietta, Ga. College: Virginia Club: Orlando Pride



دلا

CAREER STATS	GP/GS	MIN	G	A	Y	R	W-L-T
	4/1	170	0	0	0	0	3-1-0
2016	8/4	397	0	0	0	0	8-0-0
2018	14/9	874	0	1	1	0	13-0-1
2019	14/8	741	0	2	0	0	12-1-1
4 Years	40/22	2181	0	3	1	0	36-2-2

U.S. National Teams - First played with the USWNT on the post-World Cup Victory Tour at the end of 2015 when she earned her first four caps ... Can play in both the central defense, where she features for her club, and at outside back, where she has seen most of her minutes for the WNT ... 2019: A member of the 2019 FIFA Women's World Cup champions, she played in one match in France, coming on at the end of the USA's second Group F match vs. Chile ... Played in 14 total games (the same as 2018) and started eight games (one less than in 2018) while see 741 minutes of action ... She had two assists, both against Australia in the USA's important 5-3 win on April 4 ... 2018: After not playing in a match in 2017, she had her best year with the WNT to date, more than doubling her career caps and starts while playing in 14 games and starting nine ... Earned her first career assist ... 2017: Did not feature for the WNT ... 2016: Played in eight games, starting four, and doubled her matches from the year before, while playing 387 minutes ... Was named as an alternate to the 2016 Olympic Team and traveled to Brazil with the squad ... 2015: Joined the U.S. team for final four games on the post-World Cup Victory Tour and earned her first four caps with one start, that coming against Brazil on Oct. 25 in Orlando, Fla. when she played the full 90 minutes ... Saw action off the bench in the final three games of the year, against Trinidad & Tobago and twice against China PR ... Youth National Teams: Played for the U.S. U-18 WNT in 2010 and for the U.S. U-23 WNT in 2012-2015, earning six caps ... First appearance: Oct. 25, 2015, vs. Brazil ... First goal: None.

Professional / Club - 2020: On Jan. 8. she was traded from Portland Thorns FC to the Orlando Pride, along with the rights to Australian forward Caitlin Foord and two picks in the 2020 NWSL College Draft (No. 7 and No. 14 overall) ... In return, the Thorns received the No. 1 overall draft pick in the 2020 College Draft ... Over four seasons in Portland, the #1 pick in the 2016 Draft appeared in 72 regular season games, starting all but one, with six goals and two assists ... Overall, Sonnett has made six post-season appearances for Portland with two goals and was named to the NWSL Best XI in 2018 and Second XI in 2019 ... 2019: Played in 13 matches for Portland Thorns FC, starting 12, and saw 1,088 minutes of action ... Scored twice, upping her NWSL goals total to six (plus two in the playoffs) ... Helped the Thorns to a third-place finish in the league and into the semifinal playoff match in which she played all 90 minutes ... Named to the NWSL Second XI ... 2018: Played 1,755 minutes in 20 games (all starts) during the regular season, tallying one goal and one assist and was named to the NWSL Best XI ... Named the Thorns Co-Defender of the Year ... Logged 3,420 consecutive minutes for the Thorns, spanning Aug. 27, 2016 through May 19, 2018 across 38 games. ... 2017: Played with Sydney FC in the W-League during the NWSL offseason ... Appeared in 11 matches (9 starts), helping lead Sydney FC to the Grand Final ... Tallied a goal and one assist ... Recorded the game-winning assist in a 3-2 semifinal win over the Newcastle Jets to help send Sydney FC through to the Grand Final ... One of four players to start all 24 matches for the Thorns, playing every minute (2,160) during the regular season ... Selected as the club's Defender of the Year ... Tallied three goals with one assist ... Registered the gamewinning assist in the NWSL Championship match on Oct. 14 against the North Carolina Courage ... Tallied her second career NWSL playoff goal, starting and playing 90 minutes against Orlando on Oct. 7 ... 2016:

EMILY SONNETT'S BIO IS CONTINUED ON PAGE 305



ANDI SULLIVAN

* * *



ANDI SULLIVAN

Position: Midfielder Height: 5-7 (1.70 m) Born: Dec. 20, 1995 in Honolulu, Hawaii Hometown: Lorton, Va. College: Stanford Club: Washington Spirit

CAREER STATS	GP/GS	MIN	G	Α	Y	R	W-L-T
2016	4/4	314	0	2	0	0	4-0-0
2017	3/1	76	0	0	0	0	2-0-1
2018	4/4	241	0	0	1	0	3-0-1
2019	4/0	145	0	0	0	0	3-0-1
	15/0		•	•		•	
4 Years	15/9	776	0	2	1	0	12-0-3

U.S. National Teams - Before getting her first call-up to the senior side in the fall of 2016, she played in two youth World Cups, starting at the 2012 FIFA U-17 Women's World Cup in Azerbaijan and the 2014 FIFA U-20 Women's World Cup in Canada ... 2019: Saw action in the final four matches of the year, all off the bench, and played 145 minutes ... 2018: Played 241 minutes over four matches, all starts, seeing action in three of the USA's first five matches of the year, and then also in the last game, which was against Portugal on Nov. 8, a 1-0 win that was the 500th in program history ... 2017: After recovering from a knee injury, she returned to the U.S. team in the fall, playing 76 minutes in three games while starting one ... 2016: Called into the full U.S. National Team for the first time in October of 2016, she played in the final four games of the year, earning her first four caps in two matches against Switzerland and two against Romania while picking up her first two WNT assists ... Youth National Teams - Attended U.S. U-23 camps during 2016 and traveled with the team for the Istria Cup in Croatia and the U-23 Women's Nordic Tournament in England ... Has 12 caps and two goals at the U-23 level ... Started all four games for the USA at the 2014 FIFA Under-20 Women's World Cup ... Finished her U-20 WNT career with 19 caps and three goals ... Although she was one of youngest players on the roster, she was a co-captain and had an outstanding tournament at the 2014 Concacaf Women's U-20 Championship in the Cayman Islands while playing several positions to help the USA earn a World Cup berth ... Played every minute of all four games in which she played, scoring two goals with three assists, including a goal directly off a corner kick against Mexico in the championship game ... One of six players to make the Women's World Cup roster who had yet to begin college ... Played at the 2012 FIFA U-17 Women's World Cup in Azerbaijan, starting all three group matches ... A member of the U.S. team that won the 2012 Concacaf U-17 Women's Championship in Guatemala and qualified for the 2012 FIFA U-17 Women's World Cup, she played in three games with one start, scoring two goals - one each against Bahamas and T&T - with one assist ... Finished her U-17 career with five goals in 18 international games ... Played with the U.S. U-15s in 2010 ... First appearance: October 19, 2016, vs. Switzerland ... First goal: None.

Professional / Club – 2019: Had an excellent NWSL season, starting all 23 matches in which she played and played every minute (2,070) of those games ... Scored twice, which were her first two professional goals ... **2018:** Selected first overall by the Washington Spirit in the 2018 NWSL College Draft ... Played 1,984 minutes over 23 matches for the Spirit and had one assist ... **Youth Club** – Played from U-13s through U-18 with the Bethesda Freedom ... Also, played with U-18s for McLean Youth Soccer during her senior year ... Played from U-9 through U-13 with the LMVSC Patriots.

College / High School – Had a storybook end to her college career at Stanford University where she was a MAC Hermann Trophy finalist as a junior and won the award as the top player in college soccer in 2017 as a senior while also being named the Pac-12 Midfielder of the Year ... She was a three-time First-Team All-American (2015-17) and a four-time First-Team All-Pac-12 selection (2014-17) ... Was also a Four-Time NSCAA All-Pacific Region choice ... As a senior in 2017, she captained Stanford to the NCAA Championship, starting

ANDI SULLIVAN'S BIO IS CONTINUED ON PAGE 305



LYNN WILLIAMS

LYNN WILLIAMS

Position: Forward Height: 5-7 (1.70 m) Born: May 21, 1993, in Fresno, Calif. Hometown: Fresno, Calif. College: Pepperdine Club: North Carolina Courage



CAREER STATS	GP/GS	MIN	G	Α	Y	R	W-L-T
2016	4/3	225	1	1	0	0	4-0-0
2017	11/4	484	3	0	0	0	8-2-1
2018	4/0	67	0	0	0	0	3-0-1
2019	2/0	90	2	0	0	0	2-0-0
4 Years	21/7	866	6	1	0	0	17-2-2

U.S. National Teams - A tremendously athletic and powerful striker, she got her first call-up to the National Team during a remarkable two-week stretch in October of 2016 when she won the NWSL scoring title, the NWSL MVP, an NWSL championship and made her debut for the USA ... 2019: Played 90 minutes over the final two matches of the year, coming on in the second half against Sweden and Costa Rica, which were Vlatko Andonovski's first two games as head coach ... Scored twice in the 6-0 win vs. Costa Rica to end the year - which was her first career brace for the WNT - and upped her career WNT goals to six ... 2018: Played in four matches spanning 67 minutes ... 2017: Played 484 minutes in 11 matches, almost tripling her career caps, and started four games ... Scored the USA's first goal of the year in a 1-0 victory against Germany at the SheBelieves Cup ... Also scored against New Zealand and the Korea Republic ... 2016: Earned her first call-up to the WNT in October of 2016 after a stellar NWSL season and made her debut on Oct. 19, against Switzerland, coming into the game at halftime and setting a team record by scoring just 49 seconds into her debut (a record that was broken four days later by Kealia Ohai) ... Played in the final four games of the year, starting one, against Switzerland on Oct. 23 ... Youth National Teams - Played with the U.S. Under-23 Women's National Team in 2015, traveling to Spain to play in the La Manga tournament and scored against the Japan and England U-23 sides ... Also attended camps in 2014 ... Ended her U-23 career with two caps and two goals ... First Appearance: Oct. 19, 2016, vs. Switzerland ... First Goal: Oct. 19, 2016, vs. Switzerland.

Professional / Club - 2019: Helped the North Carolina Courage to its second consecutive NWSL title by starting 21 of the 22 games she played and scored 12 goals with five assists ... She played 1,850 minutes and was once again second in the league in goals ... Played 202 minutes over the two playoff games and had one assist ... Was first in the NWSL in shots with 88 and second in shots on goal with 44 ... Finished the second all-time in NWSL goals with 50 and tied for first all-time in assists with 24 ... Played for the Western Sydney Wanders in Australia's W-League in the NWSL off-season, scoring four goals through mid-February ... 2018: Had a spectacular season for the Courage while starting 20 of the 21 games she played, spanning 1,707 minutes ... Scored 14 goals, good for second in the league, and had five assists as she helped the Courage win the NWSL title ... She played all 180 minutes in the playoffs ... Was named to the NWSL Best XI ... 2017: Has an excellent season in her first year with the North Carolina Courage, starting all 21 matches in which she played spanning 1,826 minutes ... Scored nine goals - good for fifth in the league -- with five assists ... Started both playoff games and helped NC into the NWSL title game ... 2016: Had a breakout season for the Western New York Flash, winning the Golden Boot as the top scorer with 11 goals and five assists ... Was also named the NWSL MVP and to the NWSL Best XI ... Played 1,670 minutes over her 19 matches, all starts ... 2015: Was selected sixth in the 2015 NWSL Draft by the Western New York Flash ... Played 1,176 minutes in 17 games, starting 13 ... Scored four goals with four assists ... Missed a few games at the end the season due to a knee injury and had surgery ... Youth Club - Played with the East Fresno Fusion for three years, CVSA for two and Bullard Valley FC for three ... Won a state championship and was a regional guarterfinalist with the Fusion as an U-19.

LYNN WILLIAMS' BIO IS CONTINUED ON PAGE 306





* * * *


S. SOCCER 2020 WOMEN'S NATIONAL TEAM MEDIA GUIDE

۲



۲





2019 USWNT FINAL STATISTICS

۲

2019 U.S. Women's National Team Final Statistics Full International Record: 20-1-3 (GF: 77, GA: 16)

INDIVIDUAL STATISTICS

Name Brian, Morgan Cook, Alana Dahlkemper, Abby Davidson, Tierna Dunn, Crystal Ertz, Julie Fox, Emily Franch, Adrianna Hamilton, Kristen Harris, Ashlyn Heath, Tobin Horan, Lindsey Krieger, Ali Lavelle, Rose Lloyd, Carli Long, Allie McDonald, Jessica Mewis, Samantha Morgan, Alex Naeher, Alyssa O'Hara, Kelley Press, Christen Pugh, Mallory Purce, Margaret Rapinoe, Megan Sauerbrunn, Becky Short, Casey Sonnett, Emily Sullivan, Andi Williams, Lynn Zerboni, McCall	Pos. M D D F M D G K F M C G K F G K F D C C C C M F C C M F M C C F M C F M C F M C C F M C C F M C C C F M C C C C	GP/GS 6/5 1/1 23/21 13/6 21/20 22/22 1/1 3/2 6/2 18/17 23/9 11/1 19/11 19/11 19/19 13/13 24/10 19/19 13/13 24/10 19/19 13/13 24/10 19/19 13/13 24/10 19/19 13/13 24/10 19/19 13/13 24/10 19/19 13/13 24/10 19/19 13/13 24/10 19/19 13/13 24/10 19/19 13/13 24/10 19/19 13/13 24/10 19/19 13/13 24/10 19/19 13/15 10/10 1	433 5 1,877 7,31 1,61 1,75 222 1 1 1,41 988 977 977 977 977 977 977 977	90 77 80 75 53 52 54 45 57 86 28 84 49 86 61 81 90 55 57 71 90 55 57 71 90 55 53 74 53 84 49 86 61 81 90 55 55 55 55 77 80 75 55 53 82 54 75 55 55 75 55 55 75 55 75 55 75 55 75 55 75 55 75 55 77 75 55 77 75 55 77 75 55 77 75 55 77 75 55 77 76 77 75 55 77 76 77 75 55 77 76 77 75 55 77 76 77 76 77 76 77 76 77 76 77 76 77 77	G 2 0 0 0 1 0 0 0 7 5 0 4 1 6 9 0 0 5 6 0 9 0 0 0 2 0 0	1	A 00033310000540450014313222070020000	Y/R 0 0 0 0 0 0 0 0 0 0 0 0 0 0 0 0 0 0 0	Caps/G 3 99 99 99 99 99 99 99 99 99 99 99 99 9	87/8 1/0 53/0 25/1 5/24 5/19 3/0 3/0 3 1/0 24 2/32 8/12 0/11 8/10 5/18 14/2 5/18 14/2 0/14
Own Goal	IVI	2/0 24/24	216		2 77	6		2/0		
Opponents		24/24	216	60	16		8 2	9/2		
GOALKEEPING STAT	ISTICS									Career
Franch, Adrianna Harris, Ashlyn Naeher, Alyssa	GP/GS 3/2 5/3 19/19	Min 225 315 1,620	W 1 3 16	L 0 0 1	T 1 0 2	GF 10 7 60	GA 2 0 14	SO 1 2 9	GAA 1 0.00 0.78	Shutouts 1 8 30
TOTAL Opponents	24/24 24/24	2160 2160	20 1	1 20	3 3	77 16	16 77	15 0	0.67 3.21	

NOTE: Shutout totals include three shared shutouts: 4/7, Naeher & Harris; 8/3, Naeher & Harris, 11/10, Naeher & Harris.

2019 USWNT FINAL RESULTS

۲

2019 U.S. Women's National Team Final Results

Date Jan. 19 Jan. 22 Feb. 27 Mar. 2 Mar. 5 April 4 April 7 May 12 May 12	Japan SB England SB Brazil SB Australia Belgium South Africa ^	Result 1-3 L 1-0 W 2-2 T 2-2 T 1-0 W 5-3 W 6-0 W 3-0 W	U.S. Goals Pugh Press Rapinoe, Morgan Rapinoe, Heath Heath Morgan, Heath, Rapinoe, Pugh (2) Lloyd (2), Horan, S. Mewis, Morgan, McDonald S. Mewis (2), Lloyd Lloyd (2) S. Mewis	Location Le Havre, France Alicante, Spain Chester, Pa. Nashville, Tenn. Tampa, Fla. Commerce City, Colo. Los Angeles, Calif. Santa Clara, Calif.	Att
May 16 May 26 June 11	New Zealand ^ Mexico ^ Thailand *	5-0 W 3-0 W 13-0 W	Heath, Lavelle, Lloyd (2), S. Mewis Heath, Pugh, Press Morgan (5), Lavelle (2), Horan, S. Mewis (2), Rapinoe, Pugh, Lloyd	St. Louis, Mo. Harrison, N.J. Reims, France	
June 24	Sweden * Spain * France * England * Netherlands * Ireland Portugal Fortugal Korea Republic Korea Republic Sweden		S. mews (2), Raphice, Fugit, Lloyd Lloyd (2), Ertz Horan, Own Goal Rapinoe (2) Press, Morgan Rapinoe, Lavelle Heath, Horan, Lloyd Heath, Brian, Lloyd, Long Lloyd (2), Horan Long, Pugh Lloyd Lloyd (2), Press Lloyd, Brian, Williams (2), Press, Own Goal	Paris, France Le Havre, France Reims, France Lyon, France Lyon, France Pasadena, Calif. Philadelphia, Pa. St. Paul, Minn. Charlotte, N.C. Chicago, III. Columbus, Ohio Jacksonville, Fla.	60)

SB SheBelieves Cup

^ Send-Off Series

* FIFA Women's World Cup



*

K

2018 USWNT Final Statistics International Record: 18-0-2

INDIVIDUAL STATISTICS

Name Brian, Morgan Campbell, Jane Colaprico, Danielle Dahlkemper, Abby Davidson, Tierna Dunn, Crystal Ertz, Julie Fox, Emily Hanson, Haley Harris, Ashlyn Hatch, Ashley Heath, Tobin Horan, Lindsey Huerta, Sofia Lavelle, Rose Lloyd, Carli Long, Allie Mace, Hailie Mathias, Merritt McCaskill, Savannah McDonald, Jessica McGrady, Tegan Mewis, Samantha Morgan, Alex Naeher, Alyssa O'Hara, Kelley Press, Christen Pugh, Mallory Rapinoe, Megan Rodriguez, Amy Sauerbrunn, Becky Short, Casey Smith, Taylor Sonnett, Emily Sullivan, Andi Williams, Lynn Zerboni, McCall Own Goal	Pos. M G M D D D M G F F M D M F M D D F F D M F G D F F F F D D D M F M	GP/GS 12/7 1/1 2/0 17/16 12/12 18/15 16/15 2/2 1/0 10/8 19/16 4/1 1/0 10/8 19/16 6/1 13/9 19/5 7/1 3/1 1/0 19/5 7/1 3/1 1/0 19/5 8/8 10/4 12/12 19/18 15/15 8/8 10/4 16/16 16/16 2/0 14/12 2/0 14/12 16/16 16/16 2/0 14/12 19/18 15/15 2/2 2/2 1/0 10/8 10/16 10/8 10/16 10/8 10/16 10/8 10/16 10/8 10/8 10/8 10/8 10/8 10/8 10/8 10/8	Min. 649 67 59 1358 1049 1358 1049 50 383 100 9 202 133 100 67 769 2266 1337 1298 153 1657 677 1298 1537 1507 1328 2275 1500 608 4452 1214 433 11099 274 188 874 4241 677 2577	G 00000124000077300477000001118002667000000000000000000000000000000000	A 0 0 0 2 2 2 0 0 0 0 0 6 8 0 1 0 0 0 0 0 0 0 3 0 0 4 3 1 2 0 1 1 0 1 0 0 0 0 0 0 0 0 0 0 0 0 0	Y/R 0/0 0/0 0/0 0/0 0/0 1/0 2/0 1/0 0/0 0/0 0/0 0/0 0/0 0/0 0	
---	--	--	--	--	--	--	--

TOTAL	20/20	1800	65	46 8/0
Opponents	20/20	1800	10	2 21/0

GOALKEEPING STATISTICS

TOTAL Opponents	20/20 20/20	1800 1800	18-0-2 0-18-2	65 10	10 65	12 0	0.50 3.25
Naeher, Alyssa	15/15	1350	13-0-2	47	7	9	0.47
Harris, Ashlyn	5/4	383	4-0-0	13	1	3	0.23
Campbell, Jane	1/1	67	1-1-0	5	2	0	2.69
Name	GP/GS	Min.	W-L-T	GF	GA	SO	GAA

Note: Opponent goal totals include own goal by Tierna Davidson (Aug. 2 vs. Brazil)

2017 USWNT Final Statistics International Record: 12-3-1

INDIVIDUAL STATISTICS

Name Brian, Morgan Campbell, Jane Dahlkemper, Abby Dunn, Crystal Ertz, Julie Harris, Ashlyn Heath, Tobin Horan, Lindsey Huerta, Sofia Kingenberg, Meghan Krieger, Ali Lavelle, Rose Leroux, Sydney Lloyd, Carli Long, Allie Mewis, Samantha Morgan, Alex Naeher, Alyssa O'Hara, Kelley Oyster, Megan Press, Christen Pinto, Brianna Pugh, Mallory Rapinoe, Megan Rodriguez, Amy Sauerbrunn, Becky Short, Casey Smith, Taylor Sullivan, Andi Williams, Lynn Zerboni, McCall Own Goal	Pos. MGK DFDGK MDDDMFMMMFGDDFMFDDDMFM	GP/GS 6/2 2/0 11/10 2/7 12/8 3/3 4/2 13/6 3/1 13/6 4/4 2/1 13/7 16/16 14/7 13/13 13/11 13/11 12/1 12/8 10/10 16/16 12/9 12/8 12/8 12/8 12/8 12/8 12/8 12/8 12/8	Min. 235 61 945 657 719 209 212 733 156 225 135 477 31 652 748 1242 698 1170 872 58 741 0 756 648 100 1350 648 101 1350 648 101 1350 648 444 45	G 0 0 0 4 6 0 0 1 0 0 0 2 0 2 3 3 7 0 0 0 3 0 2 3 0 0 0 0 3 0 1 1	A Y/R 0 0/0 1 0/0 1 0/0 1 0/0 0 0/0 0 0/0 0 0/0 0 0/0 1 0/0 1 0/0 1 0/0 1 0/0 0 0/0 1 0/0 0 0/0 1 0/0 2 0/0 0 0/0 1 0/0 2 0/0 0 0/0 1 0/0 0 0/0 3 1/0 0 0/0 1 1/0 2 0/0 0 0/0 1 1/0 2 0/0 0 0/0 0 0/0	
TOTAL Opponents		16/16 16/16	1440 1440	40 13	32 8/0 7 22/0	

GOALKEEPING STATISTICS

Name	GP/GS	Min.	W-L-T	GF	GA	SO	GAA
Campbell, Jane	2/0	61	0-0-0	2	0	0	0
Harris, Ashlyn	3/3	209	2-1-0	9	2	0	0.86
Naeher, Alyssa	13/13	1170	10-2-1	29	11	6	0.85
TOTAL Opponents	16/16 16/16	1440 1440	12-3-1 3-12-1	40 13	13 40	7 3	0.81 2.50

Note: Shutout totals include one shared shutout: 10/22, Harris & Campbell

2016 USWNT Final Statistics International Record: 22-0-3

INDIVIDUAL STATISTICS

Name Brian, Morgan Dahlkemper, Abby Dunn, Crystal Engen, Whitney Harris, Ashlyn Hatch, Ashley Heath, Tobin Hinkle, Jaelene Horan, Lindsey Johnston, Julie Klingenberg, Meghan Krieger, Ali Lloyd, Carli Lloyd, Carli Lloyd, Carli McCaffrey, Stephanie McCaffrey, Stephanie McDonald, Jessica Mewis, Samantha Morgan, Alex Naeher, Alyssa Ohai, Kealia O'Hara, Kelley O'Reilly, Heather Press, Christen Pugh, Mallory Rapinoe, Megan Sauerbrunn, Becky Short, Casey Solo, Hope Sonnett, Emily	D M M F F M F G K F D M F F M D D K D G K D	20/18 2/0 25/17 11/5 3/3 1/1 22/20 22/20 22/20 22/20 22/20 10/14 22/12 20/18 17/72 21/20 6/5 3/2 22/16 6/5 3/2 22/16 4/1 25/9 17/17 8/4 17/7 17/5 1/2 1/2 1/2 1/2 1/2 1/2 1/2 1/2	Min. 1467 43 1494 507 270 165 1345 1196 1345 1562 792 1644 191 135 55 51504 495 51504 495 51504 495 1000 1467 1652 1078 131 1897 315	G 2 0 14 0 0 0 6 0 2 3 0 0 17 3 0 0 4 17 0 1 1 1 12 4 0 0 0 0 0 0 0 0 0 0 0 0 0 0 0 0 0 0	$\begin{array}{c} \textbf{A} \\ 5 \\ 0 \\ 8 \\ 0 \\ 0 \\ 0 \\ 8 \\ 0 \\ 5 \\ 1 \\ 4 \\ 0 \\ 1 \\ 1 \\ 2 \\ 1 \\ 0 \\ 0 \\ 3 \\ 0 \\ 0 \\ 4 \\ 1 \\ 6 \\ 7 \\ 0 \\ 3 \\ 0 \\ 0 \\ 0 \\ 0 \\ 0 \\ 0 \\ 0 \\ 0$	Y/R 0/0 0/0 0/0 0/0 0/0 1/0 1/0 1/0 1/0 1/0	
				-	-		
TOTAL Opponents		25/25 25/25	2266 2266	92 10	69 4	11/0 43/1	

GOALKEEPING STATISTICS

TOTAL Opponents	25/25 25/25	2266 2266	22-0-3 0-22-3	92 10	10 92	18 0	0.40 3.65
Solo, Hope	17/17	1501	14-0-3	44	7	12	0.42
Naeher, Alyssa	6/5	495	5-0-0	26	1	4	0.18
Harris, Ashlyn	3/3	270	3-0-0	22	2	1	0.67
Name	GP/GS	Min.	W-L-T	GF	GA	SO	GAA

Note: The U.S. played 120 minutes vs. Sweden on Aug. 12 ... Shutout totals include one shared shutout: 7/22, Solo & Naeher

2015 USWNT Final Statistics International Record: 20-2-4

INDIVIDUAL STATISTICS

Name Boxx, Shannon Brian, Morgan Chalupny, Lori Dunn, Crystal Engen, Whitney Harris, Ashlyn Heath, Tobin Hinkle, Jaelene Holiday, Lauren Horan, Lindsey Johnston, Julie Klingenberg, Meghan Krieger, Ali Leroux, Sydney Lewandowski, Gina Lloyd, Carli McCaffrey, Stephanie Mewis, Samantha Morgan, Alex Naeher, Alyssa O'Hara, Kelley O'Reilly, Heather Press, Christie Rapinoe, Megan Rodriguez, Amy Sauerbrunn, Becky Sonnett, Emily	D F D M F M F G K D M F D M F D G K D D C D D F D M F D D M F D D M F D D M F D D M F D D M F D D D D	GP/GS 9/2 24/19 11/5 8/6 6/3 4/3 21/13 21/13 21/21 21/21 21/21 21/21 21/21 26/24 4/1 1/0 22/19 3/1 17/14 10/2 21/19 3/1 17/14 15/5 25/25 23/22 23/22 23/22 23/22 23/22 23/22 23/22 23/22 24/0 11/1 20/13 20/	Min. 219 1663 503 488 381 270 1180 155 1468 294 1679 1970 1580 468 17 2073 101 199 1546 180 697 4455 1159 300 983 589 2184 180 170 1159 300 983 589 2184 180 170 1159 1150 1159 1159 1159 1150 1159 1150 1159 1150	G 0 1 2 4 1 0 1 0 1 1 1 5 2 0 2 0 1 8 1 0 7 0 1 5 10 0 2 2 0 0 0 0 0 0	A 1 2 1 3 1 0 3 0 6 3 1 1 2 2 0 5 1 0 0 0 2 2 3 0 9 3 0 0 0 0	Y/R 0/0 1/0 0/0 1/0 0/0 2/0 0/0 0/0 0/0 0/0 0/0 0/0 0/0 0	
Wambach, Abby Own Goal	F	23/10	979	7 1	4	0/0	
TOTAL Opponents		26/26 26/26	2340 2340	74 12		13/0 26/2	
GOALKEEPING S	STAT	ISTICS	6				
	4/3 3/1	Min. 270 180 1890	W-L-T 2-1-0 1-1-0 15-1-4	GF 7 3 61	GA 2 1 9	SO 1 1 12	GAA 0.67 0.50 0.43
	/26 /26	2340 2340	18-2-4 2-18-4	71 12	12 71	17 5	0.46
Note: Shutout tot 8/16, Harris & S & Naeher	als i	nclude	three s	share	ed s	huto	uts:

T WNT HISTORY WORL HISTORY PROGR **CUMPETITIC**

48

*

2014 USWNT Final Statistics International Record: 16-3-5

INDIVIDUAL STATISTICS

Name Brian, Morgan Chalupny, Lori Cox, Stephanie Dunn, Crystal Engen, Whitney Hagen, Sarah Harris, Ashlyn Heath, Tobin Holiday, Lauren Johnston, Julie Klingenberg, Meghan Krieger, Ali Loroux, Sydney Lloyd, Carli Loyden, Jill Mewis, Kristie Mewis, Kristie Mewis, Kristie Mewis, Kristie Morgan, Alex Naeher, Alyssa O'Hara, Kelley O'Reilly, Heather Press, Christie Rampone, Christie Rampone, Megan Rodriguez, Amy Sauerbrunn, Becky Solo, Hope Tymrak, Erika Van Hollebeke, Rachel Wambach, Abby Own Goal	D F M M G K D M F G K D M F D M F D K M F M K	GP/GS 16/11 3/3 6/6 4/1 13/11 2/2 16/10 20/19 3/0 18/17 20/18 21/15 23/23 4/2 3/1 7/4 21/15 23/23 3/1 7/4 12/4 22/10 23/14 17/14 22/10 23/20 20/20 1/0 20/20 1/0 20/20 1/0 20/20 1/0 20/20 1/0 20/20 20/20 1/0 20/20 1/0 20/20 20	Min. 934 1300 472 197 1051 19 180 795 1550 122 1325 1596 2043 1788 2043 1788 2043 1788 209 96 418 90 529 1116 1328 1328 1328 1328 1328 1328 1328 1328	$\begin{array}{c} \textbf{G} \\ 2 \\ 0 \\ 0 \\ 0 \\ 2 \\ 0 \\ 0 \\ 0 \\ 3 \\ 2 \\ 0 \\ 1 \\ 0 \\ 0 \\ 0 \\ 0 \\ 0 \\ 0 \\ 0 \\ 0$	A 3 1 2 0 0 0 0 4 3 0 0 3 5 8 1 0 0 0 4 0 0 5 5 0 7 3 1 0 0 0 3	Y/R 1/0 0/0 0/0 0/0 0/0 0/0 0/0 0/0 0/0 0/0	
TOTAL Opponents		24/24 24/24	2160 2160	79 15	58 6	17/1 16/1	

GOALKEEPING STATISTICS

Name	GP/GS	Min.	W-L-T	GF	GA	SO	GAA
Harris, Ashlyn	2/2	180	1-0-1	8	2	1	1.00
Loyden, Jill	3/1	180	1-0-0	11	0	1	0.00
Naeher, Alyssa	1/1	90	1-0-0	7	0	1	0.00
Solo, Hope	20/20	1710	13-3-4	53	13	1	0.68
TOTAL	24/24	2160	16-3-5	79	15	16	0.63
Opponents	24/24	2160	3-16-5	15	79	2	3.29

NOTE: Shutout totals include two shared shutouts: 2/14, Solo & Loyden; 4/6, Solo & Loyden

Leroux sent off in 90th+1 against Argentina on Dec. 18.

2013 USWNT Final Statistics International Record: 13-0-3

INDIVIDUAL STATISTICS

Name Averbuch, Yael Barnhart, Nicole Boxx, Shannon Brian, Morgan Brooks, Amber Buehler, Rachel Cox, Stephanie Dunn, Crystal Engen, Whitney Harris, Ashlyn Heath, Tobin Holiday, Lauren Horan, Lindsey Johnston, Julie Kingenberg, Meghan Krieger, Ali Leroux, Sydney Lindsey, Lori Lloyd, Carli Loyden, Jill Mewis, Kristie Morgan, Alex O'Hara, Kelley O'Reilly, Heather Press, Christen Rampone, Christie Rampone, Chr	D F M M GK M F D M F D M	GP/GS 10/4 8/5 6/6 3/0 1/1 10/6 8/7 2/2 9/7 12/10 2/0 2/1 4/3 10/9 15/9 1/0 11/9 3/2 10/6 12/10 7/6 14/13 12/5 11/10 7/7 2/1 12/10 8/7 2/1 14/13 12/10 8/7 2/1 12/10 8/7 2/1 12/10 8/7 2/1 12/10 8/7 2/1 12/10 8/7 2/1 11/1 10/6 12/10 8/7 11/1 10/6 12/10 8/7 10/6 12/10 8/7 10/6 12/10 8/7 10/6 12/10 8/7 10/6 12/10 8/7 10/6 12/10 8/7 10/6 11/1 10/6 11/1 10/6 11/1 10/6 11/1 10/6 11/1 10/6 11/10 8/7 2/1 10/6 11/10 8/7 2/1 10/6 11/10 8/7 2/1 10/6 11/10 8/7 2/1 11/10 8/7 2/1 10/6 11/10 8/7 2/1 11/10 8/7 2/1 10/6 11/10 8/7 2/1 11/10 8/7 2/1 11/10 8/7 2/1 11/10 8/7 2/1 11/10 8/7 2/1 11/10 8/7 2/1 11/10 8/7 2/1 11/10 8/7 2/1 11/10 8/7 2/10 8/7 8/7 8/7 8/7 8/7 8/7 8/7 8/7	Min. 438 540 485 62 800 653 74 532 602 876 835 6 98 768 835 6 768 835 6 607 835 6 8180 607 811 1143 554 619 1255 619 1255 619 540 85 990	G 0 0 2 1 0 2 0 0 1 0 1 3 0 0 1 1 3 0 0 1 1 1 8 0 4 0 0 0 1 1 1 1 1 1 1 1 1 1 1 1 1 1 1	A 1 0 1 1 0 0 0 0 0 0 0 4 6 1 0 0 4 0 1 0 2 4 1 1 3 0 0 0 0 6 6	Y/R 0/0 0/0 0/0 0/0 0/0 0/0 0/0 0/0 0/0 0	
TOTAL Opponents		16/16 16/16	1440 1440	56 11	41 4	7/1 7/0	

GOALKEEPING STATISTICS

Name	GP/GS	Min.	W-L-T	GF	GA	SO	GAA
Barnhart, Nicole	8/5	540	4-0-1	20	6	3	1.00
Harris, Ashlyn	2/2	180	1-0-1	4	2	0	1.00
Loyden, Jill	3/2	180	2-0-0	6	0	1	0.00
Solo, Hope	8/7	540	6-0-1	26	3	1	0.50
TOTAL Opponents	16/16 16/16	1440 1440	13-0-3 0-13-3	56 11	11 56	7 0	0.69 3.50

NOTE: Shutout totals include two shared shutouts: 6/20, Solo & Loyden; 9/3, Solo & Barnhart

Lloyd sent off in 90th+2 against Brazil on Nov. 10

2012 USWNT Final Statistics International Record: 28-1-3

INDIVIDUAL STATISTICS

Name	Pos.	GP/GS	Min.	G	Α	Y/R	
Barnhart, Nicole	GK	5/1	270	0	0	0/0	
Boxx, Shannon	М	27/22	1926	3	3	2/0	
Buehler, Rachel	D	31/26	2433	1	4	2/0	
Cheney, Lauren	F	31/24	2131	2	11	1/0	
Cox, Stephanie	D	4/1	239	0	1	0/0	
Heath, Tobin	Μ	26/16	1479	4	7	0/0	
Krieger, Ali	D	1/1	42	0	1	0/0	
LePeilbet, Amy	D	28/27	2041	0	0	0/0	
Leroux, Sydney	F	27/0	517	14	1	1/0	
Lindsey, Lori	Μ	6/2	283	1	0	0/0	
Lloyd, Carli	Μ	32/27	2441	15	1	1/0	
Loyden, Jill	GK	2/0	61	0	0	0/0	
Mitts, Heather	D	19/8	884	0	5	1/0	
Morgan, Alex	F	31/27	2319	28	21	0/0	
O'Hara, Kelley	Μ	26/25	2050	0	5	1/0	
O'Reilly, Heather	Μ	27/17	1458	6	13	0/0	
Rampone, Christie	D	32/31	2595	0	2	0/0	
Rapinoe, Megan	Μ	29/20	1649	8	12	0/0	
Rodriguez, Amy	F	29/5	904	9	5	0/0	
Sauerbrunn, Becky	D	22/9	1255	0	0	0/0	
Solo, Hope	GK	31/31	2579	0	1	0/0	
Wambach, Abby	F	32/32	2454	27	8	2/0	
Own Goal				2			
TOTAL Opponents		32/32 32/32	2910 2910	120 21	101 11	11/0 22/1	

GOALKEEPING STATISTICS

Name	GP/GS	Min.	W-L-T	GF	GA	SO	GAA
Barnhart, Nicol	e 5/1	270	2-0-0	8	1	1	0.33
Loyden, Jill	2/0	61	0-0-0	7	0	0	0.00
Solo, Hope	31/31	2579	26-1-3	105	20	11	0.70
TOTAL Opponents	32/32 32/32	2910 2910	28-1-3 1-28-3		21 120	16 1	0.65 3.71

NOTE: Shutout totals include four shared shutouts: 9/1, Solo & Loyden; 11/28, Solo & Barnhart; 12/1, Solo & Loyden & Barnhart; 12/8, Solo & Barnhart

2011 USWNT Final Statistics International Record: 13-3-4

INDIVIDUAL STATISTICS

Name Averbuch, Yael Barnhart, Nicole Boxx, Shannon Buehler, Rachel Cheney, Lauren Cox, Stephanie Engen, Whitney Heath, Tobin Klingenberg, Meghan Krieger, Ali LePeilbet, Amy Leroux, Sydney Lindsey, Lori Lloyd, Carli Loyden, Jill Mitts, Heather Morgan, Alex O'Hara, Kelley O'Reilly, Heather Rampone, Christie Rapinoe, Megan Rodriguez, Amy Sauerbrunn, Becky Solo, Hope Tarpley, Lindsay Taylor, Brittany Wambach, Abby Own goal	Pos. GP/GS M 3/0 GK 10/9 M 17/17 D 19/18 F 19/13 D 14/7 D 2/0 M 15/2 M 2/0 D 16/16 D 12/11 F 10/3 M 10/3 GK 1/0 D 4/1 F 19/2 M 4/1 M 18/18 D 18/18 D 18/18 M 18/13 F 18/18 D 12/8 D 12/8 D 12/1 M 5/1 D 1/1 F 17/13	Min. 115 810 1344 16090 772 45 526 22 1341 904 5466 1654 39 225 654 171 1418 1590 1002 800 1011 207 90 1330	G 0 0 1 1 5 0 0 1 0 0 0 0 6 0 0 6 0 3 0 3 4 0 0 2 0 8 1	02051020200030021305300104	Y/R 0/0 0/0 1/0 1/1 1/1 1/0 0/0 0/0
TOTAL Opponents	20/20 20/20	1860 1860	41 17		4/1 0/1
GOALKEEPING STA	TISTICS				
NameGP/GSBarnhart, Nicole 10/9Loyden, Jill1/0Solo, Hope12/11	810 6-2 39 1-0	L-T GF 2-1 19 0-0 3 1-3 19	GA 9 0 8	SO 3 0 5	GAA 1.00 0.00 0.71
TOTAL 20/20 Opponents 20/20	1860 13-3 1860 3-13		17 41	9 0	0.82 1.98
NOTE: The U.S. play July 10 and Japan includes one shared Buehler sent off in	on July 17 1 shutout: 9	Shut 9/22, Sc	out t lo &	otal Loy	den

49 NT WNT HISTORY WORL CUPHISTORY PROGRAMS COMPETITIONS **HISICK**



*

K

K

2010 USWNT Final Statistics International Record: 15-1-2

INDIVIDUAL STATISTICS

TOTAL Opponents		18/18 18/18	1620 1620	48 8	37 6	18/0 13/0
Own goal				1		
Whitehill, Cat	D	4/3	303	0	0	1/0
Wambach, Abby	F	18/18	1516	16	4	3/0
Taylor, Brittany	D	1/0	12	0	0	0/0
Tarpley, Lindsay	М	1/0	45	0	0	0/0
Solo, Hope	GK	6/6	540	0	0	0/0
Schnur, Meghan	D	6/5	384	Õ	Õ	0/0
Sauerbrunn, Becky	D	1/0	35	Ó	Ō	0/0
Rodriguez, Amy	F	17/13	991	7	1	0/0
Rapinoe, Megan	F	10/9	620	4	2	2/0
Rampone, Christie	D	10/9	831	0	0	1/0
O'Reilly, Heather	M	18/17	1211	2	6	0/0
O'Hara, Kelley	M	3/0	103	0	0	0/0
Nogueira, Casey	М	8/0 4/0	113	4	1	0/0
Morgan, Alex	F	8/0	824 232	4	1	0/0
Mitts. Heather	D	10/10	824	0	0	1/0
Markgraf, Kate	D	3/1	163	0	0	0/0
Lloyd, Carli Loyden, Jill	GK		90	0	0	0/0
Lindsey, Lori	M	13/6 15/14	1177	3	5	2/0 3/0
Lilly, Kristine	M	10/3	441 741	1	2	0/0
LePeilbet, Amy	M				2	
Krieger, Ali	D D	8/4 17/17	447 1439	0	0 0	0/0 1/0
Huffman, Sarah	M	1/0	45	0	0	0/0
Cox, Stephanie	D	9/6	557	0	0	0/0
Cheney, Lauren	F	13/6	707	7	2	1/0
Buehler, Rachel	D	17/17	1474	1	1	1/0
Boxx, Shannon	Μ	18/18	1399	1	5	1/0
Barnhart, Nicole	GK		990	0	0	0/0
Averbuch, Yael	Μ	10/5	390	1	0	1/0

GOALKEEPING STATISTICS

Barnhart, Nicole Loyden, Jill Solo, Hope	1/1 6/6	990 90 540	8-1-2 1-0-0 6-0-0	29 2 17	5 1 2	0 5	0.45 1.00 0.33
TOTAL	18/18	1620	15-1-2	48	8	12	0.44
Opponents	18/18	1620	1-15-2	8	48	0	2.67

2009 USWNT Final Statistics International Record: 7-0-1

INDIVIDUAL STATISTICS

Name	Pos. G		Min.	G	A	Y/R				
Averbuch, Yael	М	1/1	59	0	0	0/0				
Barnhart, Nicole	GK	3/2	225	0	0	0/0				
Boxx, Shannon	М	8/7	614	2	0	1/0				
Buehler, Rachel	D	8/5	547	0	0	1/0				
Chalupny, Lori	D	5/5	450	0	0	0/0				
Cheney, Lauren	F	3/0	87	1	2	0/0				
Cox, Stephanie	D	1/1	90	0	0	0/0				
Dalmy, Marian	D	1/0	30	0	0	0/0				
DiMartino, Tina	Μ	4/2	119	1	0	0/0				
Fletcher, Kendall	D	1/1	90	0	0	1/0				
Heath, Tobin	Μ	2/0	61	0	0	0/0				
Hucles, Angela	Μ	7/6	517	0	0	0/0				
Kai, Natasha	F	4/2	219	1	0	0/0				
LePeilbet, Amy	D	4/4	315	0	0	0/0				
Lloyd, Carli	Μ	6/5	485	0	0	0/0				
Masar, Ella	F	1/0	18	0	0	0/0				
Mitts, Heather	D	8/7	571	0	1	0/0				
Nairn, Christine	Μ	2/0	18	1	0	0/0				
O'Reilly, Heather	Μ	8/7	606	0	3	0/0				
Osborne, Leslie	Μ	1/0	29	0	0	0/0				
Rampone, Christie	D	5/5	450	0	1	0/0				
Rapinoe, Megan	F	7/6	473	2	1	1/0				
Rodriguez, Amy	F	7/5	396	0	1	0/0				
Solo, Hope	GK	6/6	495	0	0	0/0				
Tarpley, Lindsay	Μ	6/3	300	1	0	0/0				
Wambach, Abby	F	4/4	360	2	0	0/0				
White, Kacey	Μ	3/1	134	0	0	0/0				
Whitehill, Cat	D	1/1	45	0	0	0/0				
Woznuk, Angie	Μ	4/2	117	1	0	1/0				
TOTAL		8/8	720	12	9	5/0				
Opponents		8/8	720	1	1	4/0				

GOALKEEPING STATISTICS

Name	GP/GS	Min.	W-L-T	GF	GA	2	GAA
Barnhart, Nicole	3/2	225	2-0-0	4	0		0.00
Solo, Hope	6/6	495	5-0-1	8	1		0.18
TOTAL	8/8	720	7-0-1	12	1	7	0.13
Opponents	8/8	720	0-7-1	1	12	0	1.50

NOTE: Shutout total includes one shared shutout: 5/25, Barnhart & Solo

2008 USWNT Final Statistics International Record: 33-1-2

INDIVIDUAL STATISTICS

TOTAL		36/36	3330	84	70	12/0
Woznuk, Angie	Μ	5/1	162	1	0	0/0
Whitehill, Cat	D	6/2	323	0	0	0/0
White, Kacey	Μ	13/3	460	0	0	0/0
Wambach, Abby	F	22/21	1769	13	10	2/0
Wagner, Aly	F	14/5	586	0	2	0/0
Tarpley, Lindsay	F	34/30	2153	12	5	0/0
Solo, Hope	GK	27/27	2175	0	0	0/0
Scurry, Briana	GK	5/1	270	0	0	0/0
Sauerbrunn, Becky	D	2/2	153	0	1	0/0
Rodriguez, Amy	F	26/11	1359	6	7	0/0
Rampone, Christie	D	35/35	3066	0	0	0/0
Osborne, Leslie	M	8/3	391	1	1	0/0
O'Reilly, Heather	F	36/33	2629	10	10	1/0
Mitts, Heather	D	25/24	1866	Ō	1	3/0
Markgraf, Kate	D	29/27	2304	1	1	0/0
Lloyd, Carli	M	35/35	2781	9	9	2/0
Lilly, Kristine	M	2/0	73	Ő	ŏ	0/0
Krieger, Ali	M	2/2	180	0	Ő	0/0
Kai, Natasha	F	28/20	1594	15	8	1/0
Hucles, Angela	M	32/15	1875	8	1	0/0
Heath. Tobin	M	17/3	637	2	1	0/0
Ellertson, Tina	D	4/3	207	1	Ō	0/0
DiMartino, Tina	M	1/0	28	0	1	0/0
Dalmy, Marian	D	5/0	1515	0	0	0/0
Cox, Stephanie	г D	24/9	1315	0	4	1/0
Cheney, Lauren	F	14/3	501	2	2	1/0
Chalupny, Lori	M	34/32	2712	2	1	0/0
Buehler, Rachel	D	23/8	1217	0	4	0/0
				-	-	
				-		
Name Barnhart, Nicole Boxx, Shannon	Pos GK M	. GP/GS 13/8 33/33	Min. 885 2807	G 0 1	A 0 4	Y/F 0/0 1/0

GOALKEEPING STATISTICS

Name Barnhart, Nicole Scurry, Briana Solo, Hope	5/1	Min. 885 270 2175	W-L-T 7-0-2 3-0-0 23-1-0	22 8	GA 1 5 11	5 0 13	GAA 0.10 1.67 0.46
TOTAL Opponents	36/36 36/36	3330 3330	33-1-2 1-33-2	• •	17 84		0.46 2.27

NOTE: The USA allowed two own goals (Cat Whitehill and Christie Rampone) vs. Australia on May 3 ... The U.S. played 120 minutes vs. Canada on April 12, vs. Canada on Aug. 15 and vs. Brazil on Aug. 21 ... Shutout total includes seven shared shutouts: 7/5, Solo & Barnhart; 7/13, Solo & Barnhart; 9/13, Solo & Barnhart; 9/17, Solo & Scurry; 9/20, Solo & Barnhart; 10/5, Barnhart & Scurry; 12/17, Solo & Barnhart

2007 USWNT Final Statistics International Record: 19-1-4

INDIVIDUAL STATISTICS

Name Averbuch, Yael Barnhart, Nicole Boxx, Shannon Chalupny, Lori Cheney, Lauren Dalmy, Marian Ellertson, Tina Hucles, Angela Jobson, Marci Kai, Natasha Lilly, Kristine Lloyd, Carli Lohman, Joanna Lopez, Stephanie Markgraf, Kate Mitts, Heather Nogueira, Casey O'Reilly, Heather Osborne, Leslie Rampone, Christie Scurry, Briana Solo, Hope Tarpley, Lindsay Trotter, India Wagner, Aly Wambach, Abby Whitehill, Cat	Pos. MGK MFDDMFFMDDFFMDGGK FDMFD	GP/GS 2/(0 11/1) 18/14 24/23 2/11 5/2 13/5 11/4 4/11 18/4 4/11 18/4 4/11 18/4 21/20 21/18 8/8 15/15 8/8 15/15 21/13 21/17 22/15 21/13 21/10 21/20 21/23 21/23 21/2 21/2 21/2 21/2 21/2 21	50 50 90 90 1165 1995 54 54 155 54 165 506 348 72 1772 1383 1373 1383 1466 656 1388 1402 1388 1402 1388 1402 1388 1402 1386 1402 1385 1402 1386 1402 1388 1741 1305 13055 1305 13055 1402 29 2 288 1741 1388	$\begin{array}{c} {\bf G} \\ 0 \\ 0 \\ 3 \\ 4 \\ 1 \\ 0 \\ 0 \\ 0 \\ 0 \\ 0 \\ 0 \\ 0 \\ 0 \\ 0$	A 0 0 2 3 0 0 0 0 3 8 3 0 4 0 1 0 1 1 1 0 0 5 0 2 5 5	Y/R 0/0 0/0 0/1 2/0 0/0 0/0 0/0 0/0 0/0 0/0 1/0 1
TOTAL Opponents		24/24 24/24		63 17	44 10	20/1 29/0
GOALKEEPING ST	ATIS	TICS				
NameGP/GSBarnhart, Nicole1/1Scurry, Briana9/8Solo, Hope15/15	7	in. 90 65 05	W-L-T 1-0-0 5-1-2 13-0-2	4 19	0 9	0 GAA 1 0.00 3 1.06 9 0.55

NOTE: Boxx sent off in 45th+1 against Brazil on Sept. 27

19-1-4

1-19-4 17 63

63 17 13

2 2.63

24/24 2160

24/24 2160

TOTAL

Opponents

×

2006 USWNT Final Statistics International Record: 18-0-4

INDIVIDUAL STATISTICS

Pos. GP/GS Min. Y/R Name G Α Adams, Danesha 1/0 15 0 0/0 1 Boxx, Shannon 9/9 793 1/0 М 1 1 Branam, Jenni GΚ 1/190 0 0 0/0 Chalupny, Lori D 14/11 1083 0 1 1/0 D 14/10 1/0 Frimpong, Tina 786 0 1 Hucles, Angela 394 0 0/0 Μ 7/4 0 Kai, Natasha F 17/4 702 6 2 0 1/0D LePeilbet, Amy 13/9 815 0 0/0 Lilly, Kristine F 20/19 1727 13 7 0/1 Lloyd, Carli Μ 19/13 1144 2 2/0 1 Lohman, Joanna 0 0 0/0Μ 105 3/18/1 0/0Lopez, Stephanie D 364 0 1 Markgraf, Kate D 7/5 418 0 0 0/0 Miller, Marci Μ 11/3 464 0 0 1/0 Mitts, Heather D 22/20 1759 0 0 1/0 14/11 O'Reilly, Heather F 808 3 2 0/0Osborne, Leslie Μ 19/12 1091 2 1 0/0 Rampone, Christie D 20/17 1532 0 0 0/0 Rapinoe, Megan F 4/0 70 2 0 0/0 F 3/0 40 0 0 0/0 Rodriguez, Amy Scurry, Briana GΚ 3/3 270 0 0 0/0GK 18/18 Solo, Hope 1680 0 0 0/0 Tarpley, Lindsay М 20/14 1079 5 2 1/0 Trotter, India 0 0/0 F 1/0 0 1 1522 Wagner, Aly Μ 21/18 0/02 6 17 Wambach, Abby F 21/20 1851 8 5/0 Welsh, Christie F 7/4 307 0 2 0/0 White, Kacey F 2/1 109 0 0 0/0 Whitehill, Cat 16/15 D 1410 5 1 0/0 TOTAL 22/22 2040 57 38 14/1 **Opponents** 22/22 2040 10 4 16/2

GOALKEEPING STATISTICS

Branam, Jenni	1/1	90	1-0-0	5	0	-	0.00
Scurry, Briana	3/3	270	3-0-0	16	1		0.33
Solo, Hope	18/18	1680	14-0-4	36	9		0.48
TOTAL	22/22	2040	18-0-4	•••	10	13	0.44
Opponents	22/22	2040	0-18-4		57	13	2.51

NOTE: The U.S. played 120 minutes vs. Germany on March 15 and vs. Canada on Nov. 26 ... Lilly sent off in the 79th vs. Netherlands on Nov. 1.

2005 USWNT Final Statistics International Record: 8-0-1

INDIVIDUAL STATISTICS

GOALKEEPING STATISTICS

Name	GP/GS	Min.	W-L-T	GF	GA	SO	GAA
Barnhart, Nicole	2/2	180	2-0-0	8	0	2	0.00
Solo, Hope	7/7	630	6-0-1	16	0	7	0.00
TOTAL	9/9	810	8-0-1	24	0	9	0.00
Opponents	9/9	810	0-8-1	0	24	1	2.67

2004 USWNT Final Statistics International Record: 28-2-4

INDIVIDUAL STATISTICS

Name	Pos	s. GP/GS	Min.	G	Α	Y/R	
Barnhart, Nicole	GK	1/0	4	0	0	0/0	
Bivens, Kylie	D	1/1	45	0	0	0/0	
Boxx, Shannon	Μ	32/31	2714	8	5	4/0	
Chalupny, Lori	Μ	4/1	96	1	0	0/0	
Chastain, Brandi	D	20/13	1148	0	2	1/0	
Fawcett, Joy	D	15/15	1341	1	1	0/0	
Foudy, Julie	Μ	32/29	2445	3	6	1/0	
Hamm, Mia	F	30/28	2296	14	22	5/0	
Hucles, Angela	Μ	21/8	916	4	2	0/0	
LePeilbet, Amy	D	6/4	437	0	1	1/0	
Lilly, Kristine	Μ	28/28	2457	8	8	2/0	
Luckenbill, Kristin	GK	14/3	630	0	0	0/0	
MacMillan, Shannon	F	15/5	602	1	6	0/0	
Markgraf, Kate	D	33/32	2812	0	3	2/0	
Mitts, Heather	D	28/17	1905	2	0	0/0	
Mullinix, Siri	GK	4/4	360	0	0	0/0	
O'Reilly, Heather	F	12/0	274	1	2	0/0	
Osborne, Leslie	Μ	9/6	493	0	0	1/0	
Parlow, Cindy	F	24/11	1081	10	8	3/0	
Rampone, Christie	D	28/26	2265	0	0	1/0	
Reddick, Cat	D	32/28	2527	3	1	0/0	
Roberts, Tiffany	Μ	5/0	159	0	0	0/0	
Scurry, Briana	GK	28/27	2130	0	0	2/0	
Tarpley, Lindsay	Μ	25/13	1222	8	3	1/0	
Wagner, Aly	Μ	27/18	1586	6	6	3/0	
Wambach, Abby	F	33/26	2319	31	13	4/0	
Welsh, Christie	F	2/0	56	1	1	0/0	
Own goal				2			
TOTALS		34/34	3120	104	90	31/0	

TOTALS	34/34	3120	104	90	31/0
Opponents	34/34	3120	23	16	29/0

GOALKEEPING STATISTICS

Name Luckenbill, Kristi Mullinix, Siri Scurry, Briana	4/4	360	W-L-T 4-0-2 4-0-0 20-2-2	23 14	2	2 3	0.50
TOTAL Opponents			28-2-4 2-28-4			18 1	0.66 3.00

NOTE: The U.S. played 120 minutes vs. Germany on Aug. 23 and vs. Brazil on Aug. 26 ... Shutout totals include six shared shutouts: 5/9, Scurry & Luckenbill; 9/29, Scurry & Luckenbill; 10/3, Scurry & Luckenbill; 10/10, Scurry & Luckenbill; 10/23, Scurry & Luckenbill; 12/8, Scurry & Luckenbill ... The USA played 120 minutes vs. Germany on Aug. 23, 2004, and vs. Brazil on Aug. 26, 2004.

2003 USWNT Final Statistics International Record: 17-2-4

INDIVIDUAL STATISTICS

Name Beene, LaKeysia Benson, Jenny Bivens, Kylie Boxx, Shannon Bryan, Thori Chalupny, Lori Chastain, Brandi Fair, Lorrie Fawcett, Joy Foudy, Julie Hamm, Mia HawKins, Devvyn Hucles, Angela Kluegel, Jena Lilly, Kristine MacMillan, Shannon Milbrett, Tiffeny Mitts, Heather Mullinix, Siri O'Reilly, Heather Parlow, Cindy Pearce, Christie Reddick, Cat Roberts, Tiffany Scurry, Briana Slaton, Danielle Sobrero, Kate Tarpley, Lindsay Wagner, Aly Wambach, Abby Own goal	Pos. GDDMDMDMFMMMFFDGFFDDMGDDMMF	GP/GS 5/3 3/2 9/6 9/9 9/9 4/3 7/6 21/20 21/20 21/20 21/20 4/1 15/6 4/1 15/6 4/1 15/7 15/7 15/7 15/7 2/1 20/7 15/7 2/1 20/8 4/4 10/1 19/17 15/1 21/20 8/4 16/6 16/6 16/6 16/7 17/15 11/7 17/15 11/7 17/15 11/7 17/15 11/7 17/15 11/7 17/15 11/7 11/7	Min. 270 546 762 2788 1080 436 1727 1330 1353 62 698 172 791 78 602 791 784 602 791 781 602 285 1109 1287 781 1239 7860 325 1620 370 0370 0325	G 0 0 4 1 0 1 0 0 3 8 1 0 0 3 7 7 4 0 0 2 8 0 2 0 0 0 0 4 9 1	A 0 0 0 0 0 0 0 0 0 0 0 0 0 0 0 0 0 0 0	Y/R 0/0 1/0 0/1 0/1 0/0 0/0 0/0 0/0
TOTALS Opponents		23/23 23/23	2070 2070	58 14	38 11	1 1/1 27/0
GOALKEEPING ST	ATIS	TICS				
NameGP/GSBeene, LaKeysia5/3Mullinix, Siri8/4Scurry, Briana16/16	3 21 1 41	70 2 70 2	W-L-T 2-1-0 1-0-4 4-1-0	GF G 5 13 40	3	0 GAA 0 0.67 1 0.57 7 0.61
TOTALS23/23Opponents23/23			7-2-4 -17-4		4 1 58	3 0.61 3 2.52

NOTE: Bivens sent off in the 83rd against Mexico on Sept. 7 ... Shutout totals including five shared shutouts: 1/12, Mullinix & Beene, 2/16, Beene & Mullinix; 5/17, Beene & Mullinix; 6/14, Scurry & Beene; 9/7, Scurry & Mullinix.



×

2002 USWNT Final Statistics International Record: 15-2-2

INDIVIDUAL STATISTICS

Name Pos. GP/GS Min. G A Y/R Beene, LaKeysia GK 9/9 745 0 0 0/0 Benson, Jenny Bivens, Kylie D 4/3 254 0 0/0 1 7/0 228 0 1/0 D 1 Bryan, Thori D 4/2 151 0 0 2/0 Chastain, Brandi D 15/14 1064 4 0 0/0 Clemens, Mandy 1/0 30 0 0 0/0 F Cramer, Aleisha 0/0 Μ 3/1 136 0 0 Fair, Lorrie 18/10 1053 0 0/0 Μ 1 2 Fawcett, Joy D 18/18 1546 0/01 Fotopoulos, Danielle F 4/3 183 1 2 1/0 Foudy, Julie 18/17 1420 3 1/0 Μ 1 Hamm, Mia F 9/6 499 7 5 0/0 Hawkins, Devvyn Μ 2/1 92 0 0 0/0 0/0 Hucles, Angela Μ 9/2 440 1 2 Kluegel, Jena Μ 7/2 327 1 0 0/0 Lilly, Kristine Μ 16/16 1292 3 9 1/0 D 45 0 0 0/0 Lindsey, Kelly 1/017 MacMillan, Shannon 18/13 1142 3 0/0 F Milbrett, Tiffeny F 12/11 913 9 6 1/0 Mitts, Heather D 1/0 26 0 0 0/0 Mullinix, Siri GK 2/2 135 0 0 0/0 0/0 O'Reilly, Heather F 8/0 205 1 1 Parlow, Cindy F 14/14969 11 2 2/0 Reddick, Cat D 16/11 1195 0 1 0/0 Roberts, Tiffany Μ 10/7 498 1 0 0/0 Scurry, Briana GK 8/5 589 0 0 0/0 Slaton, Danielle 0/0 D 11/11877 0 0 Sobrero, Kate D 16/14 991 0 1 0/0 Solo, Hope GΚ 5/3 245 0 0 0/0 17/10 1035 3 0/0 Wagner, Aly Μ 11 0/0 Wambach, Abby F 7/4 357 5 4 Welsh, Christie F 1/00 0 0/0 15 Wilson, Kelly F 3/1 157 1 1 0/0 Own goal 1 TOTALS 19/19 1714 69 55 9/0 Opponents 19/19 1714 11 6 14/0

GOALKEEPING STATISTICS

Name	GP/GS	Min.	W-L-T	GF	GA	SO	GAA
Beene, LaKeysia	a 9/9	745	5-1-2	26	4	4	0.48
Mullinix, Siri	2/2	135	1-0-0	4	0	1	0.00
Scurry, Briana	8/5	589	7-0-03	1	2	3	0.31
Solo, Hope	5/3	245	2-1-0	8	5	1	1.84
TOTALS	19/19	1714	15-2-2	69	11	12	0.58
Opponents	19/19	1714	2-15-2	11	69	2	3.62

NOTE: Minute totals include Golden Goal overtime (4 minutes) vs. Canada on Nov. 9 ... Shutout totals include three shared shutouts: 4/27, Beene & Solo; 7/21, Beene & Scurry; 10/6, Mullinix & Scurry.

2001 USWNT Final Statistics International Record: 3-5-2

INDIVIDUAL STATISTICS

Beene, LaKeysia GK 1/1 90 0 0 0/0 Bell, Keisha D 2/1 101 0 0 0/0 Benson, Jenny M 1/0 21 0 0 0/0 Bryan, Thori D 2/2 90 0 0 0/0 Chastain, Brandi D 3/3 251 0 0 0/0 Chastain, Brandi M 9/4 497 0 1 0/0 Fair, Lorrie M 5/5 315 0 0 0/0 Fourcett, Joy D 1/1 78 0 0 0/0 Fourcett, Michelle D 3/3 204 0 0/0 Harm, Mia F 3/2 169 2 0 0 Kraus, Anna D 5/4 327 0 0 0 Lilly, Kristine M 3/2 218 0 0 0 0 0 <th>Name</th> <th></th> <th>GP/GS</th> <th>Min.</th> <th>G</th> <th>A</th> <th>Y/R</th>	Name		GP/GS	Min.	G	A	Y/R
Benson, Jenny M 1/0 21 0 0 0/0 Bryan, Thori D 2/2 90 0 0 0/0 Chalupny, Lori D 4/1 175 0 0/0 Chastain, Brandi D 3/3 251 0 0 0/0 Cramer, Aleisha M 9/4 497 0 1 0/0 Fair, Lorrie M 5/5 315 0 0 0/0 Fawcett, Joy D 1/1 78 0 0 0/0 French, Michelle D 3/3 204 0 0 0/0 Hamm, Mia F 3/2 169 2 2 0/0 Kraus, Anna D 5/4 327 0 0 0/0 Lilly, Kristine M 2/2 180 0 0/0 1/0 MacMillan, Shannon F 3/3 146 1 1/0 1/0			_, _		-	-	
Bryan, Thori D 2/2 90 0 0 0 Chalupny, Lori D 4/1 175 0 0/0 Chastain, Brandi D 3/3 251 0 0/0 Cramer, Aleisha M 9/4 497 0 1 0/0 Fair, Lorrie M 5/5 315 0 0 0/0 Fawcett, Joy D 1/1 78 0 0/0 Founce, Meredith F 2/2 134 0 0 0/0 French, Michelle D 3/3 270 0 1 0/0 Hamm, Mia F 3/2 169 2 0 0/0 Hawkins, Devvyn M 5/4 327 0 0 0/0 Lalor, Jennifer M 2/1 104 1 0 0/0 Lalor, Jennifer M 2/1 104 1 0 0 0/0 MacMillan, Sha							
Chalupny, Lori D 4/1 175 0 0 0/0 Chalupny, Lori D 4/1 175 0 0 0/0 Chastain, Brandi D 3/3 251 0 0 0/0 Cramer, Aleisha M 9/4 497 0 1 0/0 Fair, Lorrie M 5/5 315 0 0 0/0 Foracet, Meredith F 2/2 134 0 0 0/0 French, Michelle D 3/3 204 0 0 0/0 Hawkins, Devvyn M 5/4 327 0 0 0/0 Kluegel, Jena M 10/6 692 0 0/0 0/0 Kluegal, Jena M 10/6 692 0 0/0 0 0/0 Lilly, Kristine M 3/2 218 0 0/0 0/0 0 0/0 Lilly, Kristine M 3/3					-	-	
Chastain, Brandi D 3/3 251 0 0 0/0 Cramer, Aleisha M 9/4 497 0 1 0/0 Fair, Lorrie M 5/5 315 0 0/0 Fawcett, Joy D 1/1 78 0 0/0 Foracet, Meredith F 2/2 134 0 0 0/0 Forach, Michelle D 3/3 204 0 0 0/0 Hawkins, Devyn M 5/4 327 0 0 10/0 Kluegel, Jena M 10/6 692 0 0/0 1/0 Kluegal, Jena M 2/1 104 1 0 0/0 Lidy, Kristine M 3/2 218 0 0/0 1/0 Marquand, Ally D 4/42 168 0 1/0 Marquand, Ally 1 1/0 Milbrett, Tiffeny F 3/3 146 1 1/0<		-			-	-	
Cramer, Åleisha M 9/4 497 0 1 0/0 Fair, Lorrie M 5/5 315 0 0 0/0 Fawcett, Joy D 1/1 78 0 0 0/0 Florance, Meredith F 2/2 134 0 0 0/0 Fordox, Julie M 3/3 270 0 1 0/0 French, Michelle D 3/3 204 0 0 0/0 Hamm, Mia F 3/2 169 2 2 0/0 Hawkins, Devyn M 5/4 327 0 0 0/0 Lalor, Jennifer M 2/1 104 1 0 0/0 Lalor, Janna M 3/2 218 0 0 0/0 MacMillan, Shannon F 3/3 146 1 1 0/0 Mits, Heather D 1/0 8 0 0/0 0/0		-			-		
Fair, Lorrie M 5/5 315 0 0 0/0 Fawcett, Joy D 1/1 78 0 0/0 Florance, Meredith F 2/2 134 0 0/0 Florance, Meredith F 2/2 134 0 0/0 Foudy, Julie M 3/3 270 0 1 0/0 French, Michelle D 3/3 204 0 0 0/0 Hawkins, Devyn M 5/4 327 0 0 0/0 Kraus, Anna D 5/4 327 0 0/0 Lalor, Jennifer M 3/2 218 0 0/0 Lalor, Jennifer M 3/2 218 0 0/0 MacMillan, Shannon F 3/3 146 1 1/0 Macquand, Ally 0 0/0 Matether D 1/0 8 0 0/0 0/0 0/0 Mitts, Heather D 1/1 28 0 0/0 0/0 0/0 0/0 <td></td> <td>-</td> <td></td> <td></td> <td>-</td> <td>-</td> <td></td>		-			-	-	
Favcett, Joy D 1/1 78 0 0 0/0 Florance, Meredith F 2/2 134 0 0 0/0 Foudy, Julie M 3/3 270 0 1 0/0 French, Michelle D 3/3 204 0 0 0/0 Hamm, Mia F 3/2 169 2 2 0/0 Hawkins, Devyn M 5/4 327 0 0 0/0 Kluegel, Jena M 10/6 692 0 0 0/0 Lafor, Jennifer M 2/1 104 1 0 0/0 Lohman, Joanna M 4/2 168 0 0 0/0 Marguand, Ally D 4/4 245 1 0 0/0 Marguand, Klly D 4/4 245 1 0 0/0 Mullinkix, Siri GK 1/1 90 0 0/0					-	-	
Florance, Meredith F 2/2 134 0 0 0/0 Fordy, Julie M 3/3 270 0 1 0/0 French, Michelle D 3/3 204 0 0/0 Harm, Mia F 3/2 169 2 2 0/0 Hawkins, Devvyn M 5/4 327 0 0 0/0 Kluegel, Jena M 10/6 692 0 0/0 Lalor, Jennifer M 2/1 104 1 0 0/0 Lilly, Kristine M 3/2 218 0 0 0/0 MacMillan, Shannon F 3/3 146 1 1 0/0 Mibrett, Tiffeny F 5/4 391 3 1 1/0 Milbrett, Tiffeny F 5/4 391 3 1 0 0/0 Oleksiuk, Emily GK 2/2 180 0 0/0 0/0 </td <td>,</td> <td></td> <td></td> <td></td> <td>-</td> <td></td> <td></td>	,				-		
Foudy, Julie M 3/3 270 0 1 0/0 French, Michelle D 3/3 204 0 0 0/0 Hamm, Mia F 3/2 169 2 2 0/0 Hawkins, Devvyn M 5/4 327 0 0 1/0 Kluegel, Jena M 10/6 692 0 0/0 Kraus, Anna D 5/4 372 0 0/0 Lalor, Jennifer M 3/2 218 0 0/0 Lalor, Janna M 4/2 168 0 0/0 MacMillan, Shannon F 3/3 146 1 1 0/0 Marquand, Ally D 4/4 245 1 0 1/0 Mitts, Heather D 1/0 8 0 0/0 0/0 Oleksiuk, Emily GK 2/2 180 0 0/0 0/0 Parlow, Cindy F <					-		
French, Michelle D 3/3 204 0 0 0/0 Hamm, Mia F 3/2 169 2 2 0/0 Hawkins, Devvyn M 5/4 327 0 0 1/0 Kluegel, Jena M 10/6 692 0 0/0 Kraus, Anna D 5/4 372 0 0 0/0 Lalor, Jennifer M 2/1 104 1 0 0/0 Lohman, Joanna M 4/2 168 0 0 1/0 Marquand, Ally D 4/4 245 1 0 1/0 Milbrett, Tiffeny F 5/4 391 3 1 1/0 Milst, Heather D 1/0 8 0 0 0/0 Oleksiuk, Emily GK 2/2 180 0 0/0 Pagliarulo, Jaime GK 2/2 180 0 0/0 Pagliarulo, Jaime					-	-	
Hamm, Mia F 3/2 169 2 2 0/0 Hawkins, Devyn M 5/4 327 0 0 1/0 Kluegel, Jena M 10/6 692 0 0/0 Kraus, Anna D 5/4 372 0 0/0 Lalor, Jennifer M 2/1 104 1 0 0/0 Lilly, Kristine M 3/2 218 0 0/0 Lohman, Joanna M 4/2 168 0 1/0 Marquand, Ally D 4/4 245 1 0 0/0 Milbrett, Tiffeny F 5/4 391 3 1 1/0 Milts, Heather D 1/0 8 0 0/0 0/0 Oleksiuk, Emily GK 2/2 180 0 0/0 Parlow, Cindy F 3/3 262 1 1 1/0 Parlow, Cindy Sara D							
Hawkins, Devvyn M 5/4 327 0 0 1/0 Kluegel, Jena M 10/6 692 0 0/0 Kraus, Anna D 5/4 372 0 0/0 Lalor, Jennifer M 2/1 104 1 0 0/0 Lalor, Jennifer M 2/1 104 1 0 0/0 Lolity, Kristine M 3/2 218 0 0 0/0 Lohman, Joanna M 4/2 168 0 1/0 MacMillan, Shannon F 3/3 146 1 1 0/0 MacMillan, Shannon F 3/3 147 0 0 0/0 Mitts, Heather D 1/0 8 0 0/0 0					-		
Kluegel, Jena M 10/6 692 0 0/0 Kraus, Anna D 5/4 372 0 0/0 Lalor, Jennifer M 2/1 104 1 0 0/0 Lalor, Jennifer M 3/2 218 0 0/0 Lohman, Joanna M 4/2 168 0 0/10 Marquand, Ally D 4/4 245 1 0 1/0 Mitsr, Heather D 1/0 8 0 0/0 0/0 Monroe, Mary-Frances M 6/5 414 0 0/0 0/0 Mullinix, Siri GK 1/1 90 0 0/0 0/0 Paglarulo, Jaime GK 2/2 180 0 0/0 0/0 Paglarulo, Jaime GK 2/2 180 0 0/0 0 0/0 Randolph, Sara D 2/1 86 0 0/0 0 0/0 0		-					
Kraus, Anna D 5/4 372 0 0 0/0 Lalor, Jennifer M 2/1 104 1 0 0/0 Lilly, Kristine M 3/2 218 0 0/0 Lohman, Joanna M 4/2 168 0 0 0/0 Macquand, Ally D 4/4 245 1 0 1/0 Marquand, Ally D 4/4 391 3 1 1/0 Milbrett, Tiffeny F 5/4 391 3 1 1/0 Mullinix, Siri GK 1/1 90 0 0/0 Oleksiuk, Emily GK 2/2 180 0 0/0 Parlow, Cindy F 3/3 262 1 1 1/0 Parlow, Cindy F 3/3 262 1 1 1/0 Parlow, Cindy F 5/3 220 0 0/0 Ramsey, Alyssa F							
Lalor, Jennifer M 2/1 104 1 0 0/0 Lilly, Kristine M 3/2 218 0 0 0/0 Lohman, Joanna M 4/2 168 0 1/0 MacMillan, Shannon F 3/3 146 1 1 0/0 Marguand, Ally D 4/4 245 1 0 1/0 Milbrett, Tiffeny F 5/4 391 3 1 1/0 Multis, Heather D 1/0 8 0 0/0 0/0 Mullinix, Siri GK 1/1 90 0 0/0 0/0 Oleksiuk, Emily GK 2/2 180 0 0/0 0/0 Parlow, Cindy F 3/3 262 1 1 1/0 Parlow, Cindy F 3/3 220 0 0/0 Ramolph, Sara D 2/1 86 0 0/0 Raygor, Keri <td></td> <td></td> <td></td> <td></td> <td>-</td> <td>-</td> <td></td>					-	-	
Lilly, Kristine M 3/2 218 0 0 0/0 Lohman, Joanna M 4/2 168 0 0 1/0 MacMillan, Shannon F 3/3 146 1 1 0/0 Marquand, Ally D 4/4 245 1 0 1/0 Milbrett, Tiffeny F 5/4 391 3 1 1/0 Mitts, Heather D 1/0 8 0 0 0/0 Monroe, Mary-Frances M 6/5 414 0 0 0/0 Ollaksiuk, Emily GK 2/2 180 0 0 0/0 Orlandos, Lauren D 1/1 28 0 0/0 Pagliarulo, Jaime GK 2/2 180 0 0/0 Pagliarulo, Jaime GK 2/2 180 0 0/0 Ramsey, Alyssa F 5/3 220 0 0/0 Ramsey, Alyssa F 5/3		-			-	-	
Lohman, Joanna M 4/2 168 0 0 1/0 MacMillan, Shannon F 3/3 146 1 1 0/0 Marquand, Ally D 4/4 245 1 0 0/0 Milbrett, Tiffeny F 5/4 391 3 1 1/0 Milbrett, Tiffeny F 5/4 391 3 1 1/0 Mullinix, Siri GK 1/1 90 0 0/0 Oleksiuk, Emily GK 2/2 180 0 0/0 Pagliarulo, Jaime GK 2/2 180 0 0/0 Parlow, Cindy F 3/3 262 1 1 1/0 Pearce, Christie D 4/2 242 0 0 0/0 Randolph, Sara D 2/1 86 0 0/0 0 Randolph, Sara D 2/1 86 0 0/0 0 0							
MacMillan, Shannon F 3/3 146 1 1 0/0 Marquand, Ally D 4/4 245 1 0 1/0 Milbrett, Tiffeny F 5/4 391 3 1 1/0 Mitts, Heather D 1/0 8 0 0 0/0 Mullinix, Siri GK 1/1 90 0 0 0/0 Oleksiuk, Emily GK 2/2 180 0 0/0 0/0 Orlandos, Lauren D 1/1 28 0 0 0/0 Parlow, Cindy F 3/3 262 1 1 1/0 Pearce, Christie D 4/2 242 0 0 0/0 Randolph, Sara D 2/1 86 0 0/0 Ragor, Keri D 4/1 170 0 0 0/0 Schott, Laura F 5/4 323 1 0 0/0 Schott, Laura F					-		
Marquand, Ally D 4/4 245 1 0 1/0 Milbrett, Tiffeny F 5/4 391 3 1 1/0 Mitts, Heather D 1/0 8 0 0/0 Monroe, Mary-Frances M 6/5 414 0 0/0 Mullinix, Siri GK 1/1 90 0 0/0 Orlandos, Lauren D 1/1 28 0 0/0 Pagliarulo, Jaime GK 2/2 180 0 0/0 Parlow, Cindy F 3/3 262 1 1 1/0 Pearce, Christie D 4/2 242 0 0/0 0/0 Ramsey, Alysaa F 5/3 220 0 0/0 Ragogr, Keri D 4/1 170 0 0/0 Ramsey, Alysaa F 5/3 220 0 0/0 Schotch, Catherine D 8/7 642 1 1/0 Rigamat, St					-	-	
Milbrett, Tiffeny F 5/4 391 3 1 1/0 Mitts, Heather D 1/0 8 0 0/0 Monroe, Mary-Frances M 6/5 414 0 0/0 Mullinix, Siri GK 1/1 90 0 0/0 Oleksiuk, Emily GK 2/2 180 0 0/0 Orlandos, Lauren D 1/1 28 0 0/0 Pagliarulo, Jaime GK 2/2 180 0 0/0 Pagliarulo, Jaime GK 2/2 180 0 0/0 Ramsey, Alyssa F 5/3 220 0 0/0 Randolph, Sara D 2/1 86 0 0/0 Ragor, Keri D 4/1 170 0 0/0 Redick, Catherine D 8/7 642 1 1 1/0 Schott, Laura F 5/4 323 1 0 0/0 <					-	-	
Mits, Heather D 1/0 8 0 0/0 Mits, Heather D 1/0 8 0 0/0 Monroe, Mary-Frances M 6/5 414 0 0/0 Mullinix, Siri GK 1/1 90 0 0/0 Oleksiuk, Emily GK 2/2 180 0 0/0 Pagliarulo, Jaime GK 2/2 180 0 0/0 Parlow, Cindy F 3/3 262 1 1 1/0 Pearce, Christie D 4/2 242 0 0/0 0/0 Randolph, Sara D 2/1 86 0 0/0 Raddick, Catherine D 8/7 642 1 1 1/0 Rigamat, Stephanie F 7/2 326 0 0/0 Schott, Laura F 5/4 323 1 0 0/0 Schott, Laura F 5/4 323 1 0 0/0 Schott, Laura<							
Monroe, Mary-Frances M 6/5 414 0 0 0/0 Mullinix, Siri GK 1/1 90 0 0/0 Oleksiuk, Emily GK 2/2 180 0 0/0 Orlandos, Lauren D 1/1 28 0 0/0 Pagliarulo, Jaime GK 2/2 180 0 0/0 Parlow, Cindy F 3/3 262 1 1 1/0 Pearce, Christie D 4/2 242 0 0 0/0 Randolph, Sara D 2/1 86 0 0/0 Raggor, Keri D 4/1 170 0 0 0/0 Reddick, Catherine D 8/7 642 1 1 1/0 Rigmant, Stephanie F 7/2 326 1 0 0/0 Schott, Laura F 5/4 323 1 0 0/0 Solo, Hope GK						-	
Mullinix, Siri GK 1/1 90 0 0/0 Oleksiuk, Emily GK 2/2 180 0 0/0 Orlandos, Lauren D 1/1 28 0 0/0 Pagliarulo, Jaime GK 2/2 180 0 0/0 Pagliarulo, Jaime GK 2/2 180 0 0/0 Parlow, Cindy F 3/3 262 1 1 1/0 Pearce, Christie D 4/2 242 0 0 0/0 Ramsey, Alyssa F 5/3 220 0 0/0 Randolph, Sara D 2/1 86 0 0/0 Ragger, Keri D 4/1 170 0 0/0 Reddick, Catherine D 8/7 642 1 1 1/0 Schott, Laura F 5/4 323 1 0 0/0 Schott, Kate D 4/4 360 0 0							
Oleksiuk, Emily GK 2/2 180 0 0/0 Orlandos, Lauren D 1/1 28 0 0/0 Pagliarulo, Jaime GK 2/2 180 0 0/0 Parlow, Cindy F 3/3 262 1 1 1/0 Parlow, Cindy F 3/3 262 1 1 1/0 Pearce, Christie D 4/2 242 0 0 0/0 Randolph, Sara D 2/1 86 0 0 0/0 Raddick, Catherine D 8/7 642 1 1 1/0 Rigamat, Stephanie F 5/4 323 1 0 0/0 Schott, Laura F 5/4 323 1 0 0/0 Schotero, Kate D 4/4 360 0 0 0/0 Solo, Hope GK 4/4 360 0 0 0/0 Vard, Marcie	, ,				-	-	
Orlandos, Lauren D 1/1 28 0 0/0 Pagliarulo, Jaime GK 2/2 180 0 0/0 Parlow, Cindy F 3/3 262 1 1 1/0 Pearce, Christie D 4/2 242 0 0 0/0 Ramsey, Alyssa F 5/3 220 0 0 0/0 Raygor, Keri D 4/1 170 0 0 0/0 Raddick, Catherine D 8/7 642 1 1 1/0 Rigamat, Stephanie F 7/2 326 0 0/0 Schott, Laura F 5/4 323 0 0/0 Schott, Laura F 5/4 323 1 0 0/0 Solo, Hope GK 4/4 360 0 0 0/0 Steadman, Amy D 4/1 159 0 0 1/0 Ward, Marcie M 3/2					-	-	
Pagliarulo, Jaime GK 2/2 180 0 0 0/0 Parlow, Cindy F 3/3 262 1 1 1/0 Pearce, Christie D 4/2 242 0 0 0/0 Ramsey, Alyssa F 5/3 220 0 0 0/0 Randolph, Sara D 2/1 86 0 0/0 Raygor, Keri D 4/1 170 0 0/0 Reddick, Catherine D 8/7 642 1 1 1/0 Schott, Laura F 5/4 323 1 0 0/0 Schott, Kate D 4/4 360 0 0 1/0 Solo, Hope GK 4/4 360 0 0 0/0 Steadman, Amy D 4/1 159 0 1/0 Wambach, Abby F 1/0 14 0 0/0 Marcie M 3/2 <td< td=""><td></td><td></td><td></td><td></td><td>-</td><td>-</td><td></td></td<>					-	-	
Parlow, Cindy F 3/3 262 1 1 1/0 Pearce, Christie D 4/2 242 0 0 0/0 Ramsey, Alyssa F 5/3 220 0 0/0 Randolph, Sara D 2/1 86 0 0/0 Randolph, Sara D 2/1 86 0 0/0 Reddick, Catherine D 4/1 170 0 0/0 Rigamat, Stephanie F 5/4 323 1 0 0/0 Schott, Laura F 5/4 323 1 0 0/0 Schott, Laura F 5/4 323 1 0 0/0 Solo, Hope GK 4/4 360 0 0 0/0 Solo, Hope GK 4/4 360 0 0 0/0 Wambach, Abby F 1/0 14 0 0 0/0 Ward, Marcie M 3/2		-			-	-	
Pearce, Christie D 4/2 242 0 0 0/0 Ramsey, Alyssa F 5/3 220 0 0 0/0 Randolph, Sara D 2/1 86 0 0/0 Raygor, Keri D 4/1 170 0 0 0/0 Reddick, Catherine D 8/7 642 1 1 1/0 Rigamat, Stephanie F 7/2 326 1 0 0/0 Schott, Laura F 5/4 323 1 0 0/0 Solo, Hope GK 4/4 360 0 0 0/0 Steadman, Amy D 4/1 159 0 0 1/0 Ward, Marcie M 3/2 124 0 0 0/0 Ward, Marcie F 5/4 302 1 1 0/0 Ward, Marcie F 5/4 302 1 1 0/0					-	-	
Ramsey, Alyssa F 5/3 220 0 0 0/0 Randolph, Sara D 2/1 86 0 0/0 Raygor, Keri D 4/1 170 0 0/0 Reddick, Catherine D 4/1 170 0 0/0 Reddick, Catherine D 8/7 642 1 1 1/0 Rigamat, Stephanie F 7/2 326 1 0 0/0 Schott, Laura F 5/4 323 1 0 0/0 Solreor, Kate D 4/4 360 0 0 1/0 Solo, Hope GK 4/4 360 0 0 0/0 Steadman, Amy D 4/1 159 0 1/0 Wambach, Abby F 1/0 14 0 0/0 Ward, Marcie M 3/2 124 0 0/0 Ward, Marcie F 5/4 302							
Randolph, Sara D 2/1 86 0 0/0 Randolph, Sara D 2/1 86 0 0/0 Raggor, Keri D 4/1 170 0 0/0 Reddick, Catherine D 8/7 642 1 1 1/0 Rigamat, Stephanie F 7/2 326 1 0 0/0 Schott, Laura F 5/4 323 1 0 0/0 Schott, Laura F 5/4 323 1 0 0/0 Sobrero, Kate D 4/4 360 0 0 0/0 Solo, Hope GK 4/4 360 0 0 0/0 Steadman, Amy D 4/1 159 0 1/0 Wambach, Abby F 1/0 14 0 0/0 Ward, Marcie M 3/2 124 0 0 0/0 Weish, Christie F 5/4 302 <t< td=""><td>,</td><td></td><td></td><td></td><td>-</td><td>-</td><td></td></t<>	,				-	-	
Raygor, Keri D 4/1 170 0 0 0/0 Reddick, Catherine D 8/7 642 1 1 1/0 Rigamat, Stephanie F 7/2 326 1 0 0/0 Schott, Laura F 5/4 323 1 0 0/0 Schott, Laura F 5/4 323 1 0 0/0 Sobrero, Kate D 4/4 360 0 0 0/0 Solo, Hope GK 4/4 360 0 0 0/0 Steadman, Amy D 4/1 159 0 0 1/0 Ward, Marcie M 3/2 124 0 0 0/0 Weiss, Kristen F 5/4 302 1 1 0/0 Weish, Christie F 5/4 302 1 1 0/0					-	-	
Reddick, Catherine D 8/7 642 1 1 1/0 Rigamat, Stephanie F 7/2 326 1 0 0/0 Schott, Laura F 5/4 323 1 0 0/0 Serlenga, Nikki M 4/2 206 0 0 0/0 Sobrero, Kate D 4/4 360 0 0 1/0 Solo, Hope GK 4/4 360 0 0 0/0 Steadman, Amy D 4/1 159 0 0/0 Wambach, Abby F 1/0 14 0 0 0/0 Ward, Marcie M 3/2 124 0 0/0 0/0 Welsh, Christie F 5/4 302 1 1 0/0 ToTALS 10/10 900 13 10 8/0		-			-	-	
Rigamat, Stephanie F 7/2 326 1 0 0/0 Schott, Laura F 5/4 323 1 0 0/0 Serlenga, Nikki M 4/2 206 0 0/0 Sobrero, Kate D 4/4 360 0 0/0 Solo, Hope GK 4/4 360 0 0/0 Steadman, Amy D 4/1 159 0 0/0 Wambach, Abby F 1/0 14 0 0/0 Ward, Marcie M 3/2 124 0 0/0 Weish, Christie F 5/4 302 1 1 TOTALS 10/10 900 13 10 8/0							
Schott, Laura F 5/4 32.3 1 0 0/0 Serlenga, Nikki M 4/2 206 0 0/0 Sobrero, Kate D 4/4 360 0 0/0 Solo, Hope GK 4/4 360 0 0/0 Steadman, Amy D 4/1 159 0 0 1/0 Ward, Marcie M 3/2 124 0 0 0/0 Weiss, Kristen F 4/1 146 0 0/0 Weish, Christie F TOTALS 10/10 900 13 10 8/0		-					
Serlenga, Nikki M 4/2 206 0 0 0 Sobrero, Kate D 4/4 360 0 0 1/0 Solo, Hope GK 4/4 360 0 0 1/0 Steadman, Amy D 4/1 159 0 1/0 Wambach, Abby F 1/0 14 0 0/0 Ward, Marcie M 3/2 124 0 0/0 Weiss, Kristen F 4/1 146 0 0/0 Welsh, Christie F 5/4 302 1 1 0/0 TOTALS 10/10 900 13 10 8/0					-	-	
Sobrero, Kate D 4/4 360 0 0 1/0 Solo, Hope GK 4/4 360 0 0 0/0 Steadman, Amy D 4/1 159 0 0 1/0 Wambach, Abby F 1/0 14 0 0 0/0 Ward, Marcie M 3/2 124 0 0 0/0 Weiss, Kristen F 4/1 146 0 0 0/0 Weish, Christie F 5/4 302 1 1 0/0 TOTALS 10/10 900 13 10 8/0							
Solo, Hope GK 4/4 360 0 0 0/0 Steadman, Amy D 4/1 159 0 0 1/0 Wambach, Abby F 1/0 14 0 0 0/0 Ward, Marcie M 3/2 124 0 0 0/0 Weiss, Kristen F 4/1 146 0 0/0 Welsh, Christie F 5/4 302 1 1 0/0 TOTALS 10/10 900 13 10 8/0							
Steadman, Amy D 4/1 159 0 0 1/0 Wambach, Abby F 1/0 14 0 0 0/0 Ward, Marcie M 3/2 124 0 0 0/0 Weiss, Kristen F 4/1 146 0 0 0/0 Welsh, Christie F 5/4 302 1 1 0/0 TOTALS 10/10 900 13 10 8/0		-			-	-	
Wambach, Abby F 1/0 14 0 0 0/0 Ward, Marcie M 3/2 124 0 0 0/0 Weiss, Kristen F 4/1 146 0 0 0/0 Welsh, Christie F 5/4 302 1 1 0/0 TOTALS 10/10 900 13 10 8/0							
Ward, Marcie M 3/2 124 0 0 0/0 Weiss, Kristen F 4/1 146 0 0 0/0 Welsh, Christie F 5/4 302 1 1 0/0 TOTALS 10/10 900 13 10 8/0					-		
Weiss, Kristen F 4/1 146 0 0 0/0 Welsh, Christie F 5/4 302 1 1 0/0 TOTALS 10/10 900 13 10 8/0					-		
Weish, Christie F 5/4 302 1 1 0/0 TOTALS 10/10 900 13 10 8/0							
TOTALS 10/10 900 13 10 8/0							
	weish, Christie	F	5/4	302	1	1	0/0
opponents 10/10 900 15 10 10/0							
	opponents		10/10	900	15	10	10/0

GOALKEEPING STATISTICS

Name	GP/GS	Min.	W-L-T	GF	GA	SO	GAA
Beene, LaKeysia	1/1	90	1-0-0	4	1	0	1.00
Mullinix, Siri	1/1	90	1-0-0	1	0	1	0.00
Oleksiuk, Emily	2/2	180	1-1-0	5	4	1	2.00
Pagliarulo, Jaime	e 2/2	180	0-1-1	2	3	0	1.50
Solo, Hope	4/4	360	0-3-1	1	7	0	1.75
	10/10 10/10	900 900	3-5-2 5-3-2	13 15	15 13	2 4	1.50 1.30

2000 USWNT Final Statistics International Record: 26-6-9

INDIVIDUAL STATISTICS

		0.0.00				
Name		. GP/GS	Min.	G	A	Y/R
Akers, Michelle	M D	7/3 3/0	238 80	1	0	0/0 0/0
Aldama, Heather	GK	3/0	270	0	1	
Beene, LaKeysia				0	0	0/0
Borgman, Danielle	D	1/0	24	-	-	0/0
Branam, Jen	GK	5/5	450	0	0	0/0
Bryan, Thori	D	1/1	45	0	0	0/0
Bush, Susan	F	7/3	366	3	5	0/0
Chastain, Brandi	D	34/32	2531	4	3	1/0
Clemens, Mandy	F	3/3	205	0	1	0/0
Cramer, Aleisha	М	5/5	382	0	1	0/0
Fair, Lorrie	D	33/29	2473	6	2	1/0
Fawcett, Joy	D	31/30	2712	3	3	0/0
Foudy, Julie	М	33/31	2572	6	5	2/0
French, Michelle	D	8/6	567	0	1	0/0
Hamm, Mia	F	33/29	2571	13	14	2/0
Kester, Sherrill	F	3/3	180	3	1	0/0
Kluegel, Jena	Μ	3/2	210	0	1	0/0
Kraus, Anna	D	1/0	22	0	0	0/0
Lilly, Kristine	М	34/30	2668	6	5	1/0
Lindsey, Kelly	D	3/3	270	0	0	0/0
MacMillan, Shannon	М	35/29	2383	12	11	2/0
Mascaro, Jen	M	3/3	195	2	2	0/0
Milbrett, Tiffeny	F	35/32	2620	15	9	1/0
Monroe, Mary-Frances	Μ	3/1	155	0	1	0/0
Mullinix, Siri		29/28	2411	0	2	0/0
Overbeck, Carla	D	13/9	619	0	0	1/0
Parlow, Cindy	F	31/15	1460	19	7	4/0
Pearce, Christie	D	32/30	2540	2	2	0/0
Pryce, Nandi	D	8/7	675	0	1	0/0
Putz, Caroline	F	1/0	3	1	0	0/0
Ramsey, Alyssa	F	3/1	96	0	0	0/0
Raygor, Keri	D	1/0	31	0	0	0/0
Reddick, Catherine	D	1/0	17	0	0	0/0
Scurry, Briana	GK	5/3	301	0	0	0/0
Serlenga, Nikki	М	26/9	1376	6	2	1/0
Slaton, Danielle	D	23/13	1448	1	3	1/0
Sobrero, Kate	D	29/29	2558	0	1	1/0
Solo, Hope	G	3/1	180	0	0	0/0
Venturini, Tisha	Μ	4/4	270	1	1	0/0
Wagner, Aly	Μ	9/5	679	4	2	0/0
Webber, Saskia	GΚ	1/1	90	0	0	0/0
Welsh, Christie	F	15/5	744	11	3	0/0
Whalen, Sara	D	23/7	926	4	6	1/0
Zepeda, Veronica	F	4/0	109	1	0	0/0
TOTALS		41/41	3702	124	96	19/0

GOALKEEPING STATISTICS

Opponents

Nama	00/00		M/ 1 T	0.5	~	~~	
Name	GP/GS	Min.	W-L-T	GF	GA	SO	GAA
Beene, LaKeysi	a 3/3	270	2-0-1	11	2	1	0.67
Branam, Jen	5/5	450	5-0-0	27	4	1	0.80
Mullinix, Siri	29/28	2411	17-5-5	66	16	15	0.60
Scurry, Briana	5/3	301	0-0-3	4	4	0	1.20
Solo, Hope	3/1	180	2-0-0	14	2	1	1.00
Webber, Saskia	1/1	90	0-1-0	2	3	0	3.00
TOTALS Opponents	41/41 41/41	3702 3702	26-6-9 6-26-9	124	31 124	19 4	0.75

41/41 3702 31 18 45/0

NOTE: Opponent goal totals include own goals by Carla Overbeck (Feb 6 vs. Norway) and Christie Pearce (July 30 at Norway) ... Minutes totals include Golden Goal overtime (12 minutes) vs. Norway on Sept. 28 ... Shutout totals include one shared shutout: 5/5, Mullinix & Solo.

1999 USWNT Final Statistics International Record: 25-2-2

INDIVIDUAL STATISTICS

Name Akers, Michelle Aldama, Heather Baggett, Samantha Bush, Susan Chastain, Brandi Clemens, Mandy Cramer, Aleisha Ducar, Tracy Fair, Lorrie Fawcett, Joy Florance, Meredith Fotopoulos, Danielle Foudy, Julie French, Michelle Grubb, Jen Hamm, Mia Keller, Beth Lilly, Kristine MacMillan, Shannon Milbrett, Tiffeny Mitts, Heather Mullinix, Siri Overbeck, Carla Parlow, Cindy Pearce, Christie Roberts, Tiffany Schwoy, Laurie Scotre, Kate Streiffer, Jen Venturini, Tisha Wagner, Aly Webber, Saskia	Pos. M F D F D F M K D D F F M D D F M M F F D K D M M G D M M M K D	. GP/GS 20/18 1/0 1/1 1/1 27/21 1/1 1/0 5/3 17/6 27/26 1/0 17/1 28/27 26/10 27/26 1/0 27/26 1/0 27/26 1/0 27/26 1/0 27/27 26/10 27/20 1/0 1/0 27/23 18/8 12/4 1/1 20/20 1/1 21/20 1/1 21/20 1/1 21/2 26/23 18/8	Min. 1336 13 90 90 2038 90 2280 45 517 2025 517 2025 2397 1280 2095 27 45 2083 2095 277 45 1691 906 552 45 1785 63 1775 63 204 1785 63 205 53 274 1785 63 205 53 274 1785 63 205 53 274 1785 63 205 53 274 1691 1785 63 205 53 275 1785 63 1775 1691 1785 63 1775 1691 1785 63 1775 1785 63 1775 1785 63 1775 1785 63 1775 1785 63 1775 1785	$\begin{array}{c} \mathbf{G} \\ 6 \\ 0 \\ 1 \\ 0 \\ 5 \\ 0 \\ 0 \\ 0 \\ 0 \\ 0 \\ 0 \\ 0 \\ 0$	$\begin{array}{c} \textbf{A} \\ 1 \\ 0 \\ 0 \\ 5 \\ 0 \\ 0 \\ 0 \\ 1 \\ 4 \\ 0 \\ 1 \\ 0 \\ 1 \\ 1 \\ 0 \\ 0 \\ 1 \\ 1 \\ 0 \\ 0$	Y/R 4/0 0/0 0/0 2/0 0/0 0/0 0/0 0/0 0
TOTALS Opponents		29/29 29/29	2640 2640	111 15	93 13	13/0 44/1
GOALKEEPING ST			N-L-T	GF G	A SC	GAA
Name GP/G Ducar, Tracy 5/3 Mullinix, Siri 1/0 Scurry, Briana 20/20 Webber, Saskia 7/6	3 2)) 17	70 3 45 0 85 17	3-0-0)-0-0 7-2-1	22 5	0 2 0 0 .3 12 2 2	0.00 0.00 0.66
TOTALS 29/29 Opponents 29/29				11 1 1511	5 19 1 1	
NOTE: U.S. played 10 Shutout tota	al ind		hree sh	narec	d shu	-

10 ... Shutout total includes three shared shutouts: 1/27, Ducar & Webber; 5/2, Scurry & Mullinix; 9/4, Webber & Ducar.



×

1998 USWNT Final Statistics International Record: 22-1-2

INDIVIDUAL STATISTICS

Pos. GP/GS Min. Name G A Y/R Akers, Michelle Μ 15/15 932 5 3 0/0 Aldama, Heather М 1/0 18 0 0 0/0 Baggett, Samantha 90 0 0/0 D 1/11 Baumgardt, Justi 227 М 6/1 0/0 1 1 Bryan, Thori D 1/0 0 0 0/0 45 Bueter, Sheri F 1/0 18 0 0 0/0 Bush, Susan F 2/1 97 0 1 0/0 Chastain, Brandi 1894 2/0 D 24/22 5 5 Confer, Robin F 3/1 107 0 0 0/0 Cook, Ann 0 Μ 1/0 51 1 0/0 Cramer, Aleisha Μ 1/172 0 0 0/0 Cromwell, Amanda D 3/1 135 0 0 0/0 Ducar, Tracy GK 6/6 450 0 0 0/0 15/6801 0/0 Fair, Lorrie D 1 1 Fair, Ronnie D 1/145 0 0 0/0 Fawcett, Joy D 24/24 1992 2 3 1/0 Fotopoulos, Danielle F 1/0 14 0 0 0/0 24/23 1769 6 7 1/0 Foudy, Julie Μ French, Michelle 0 D 1/190 0 0/0 Hamm, Mia F 21/21 1576 20 20 1/0 Keller, Debbie F 23/7 955 14 2 0/0 Lilly, Kristine М 24/24 1922 8 11 3/0 MacMillan, Shannon M 24/14 1319 2/0 1 3 Milbrett, Tiffeny F 20/19 1371 14 9 Ω/Ω Neaton, Natalie F 3/1 125 2 0 0/0 Overbeck, Carla 23/23 1883 0 0/0 D 0

TOTALS Opponents		25/25 25/25	2250 2250	89 12	75 9	13/0 26/1
Own goal				1		
Zepeda, Veronica	F	1/0	29	0	0	0/0
Whalen, Sara	Μ	17/0	460	1	1	0/0
Webber, Saskia	GK	2/2	180	0	0	0/0
Wagner, Aly	Μ	1/1	39	0	0	0/0
Venturini, Tisha	M	23/10	1226	5	3	0/0
Sobrero, Kate	D	13/9	866	0	1	1/0

13/7

1/0

1/0

GK 19/17

19/14 D

765

362 0 0 0/0

21 0 0 0/0

20 0 0

1620 0 0 0/0

1164 0

3 1 1/0

1/01

0/0

F

Μ 10/2

F

Μ

GOALKEEPING STATISTICS

Parlow, Cindy

Rutten, Jill

Scurry, Briana

Pearce, Christie

Roberts, Tiffany

Rohbock, Shauna

TOTALS Opponents	25/25 25/25		22-1-2 1-22-2		12 89	17	0.48
Webber, Saskia	2/2	180	2-0-0	3	1	1	0.50
Scurry, Briana	19/17	1620	15-1-2	65	9	12	0.50
Ducar, Tracy	6/6	450	5-0-0	21	2	4	0.40
Name	GP/GS	Min.	W-L-T	GF	GA	SO	GAA

1997 USWNT Final Statistics International Record: 16-2-0

INDIVIDUAL STATISTICS

Name Akers, Michelle Baumgardt, Justi Borgman, Danielle Chastain, Brandi Confer, Robin Connors, Kerry Cromwell, Amanda Daws, Cindy Demko, Michelle DeVert, Kristi Ducar, Tracy Fair, Lorrie Fair, Ronnie Fawcett, Joy Fotopolous, Danielle Fronch, Michelle Grubb, Julie French, Michelle Grubb, Julie French, Michelle Grubb, Julie Keller, Debbie Lilly, Kristine Machtiel, Holly Meatd, Jen Milbrett, Tiffeny Overbeck, Carla Pagliarulo, Jaime Parlow, Cindy Pearce, Christie Pearman, Tammy Roberts, Tiffany Schwoy, Laurie Scury, Briana Staples, Thori	M M M D M M M M M G D D D F M M D F F M D G F D G F D D M M G D	GP/GS 2/2 9/2 1/0 15/15 4/3 4/2 2/0 1/1 2/0 1/1 2/0 1/1 6/0 1/1 16/16 1/1 16/16 1/1 16/16 1/1 16/15 1/0 2/1 1/15 1/0 2/0 1/1 1/15 1/0 2/0 1/1 1/15 1/15 1/0 2/0 1/1 1/15 1/17 1/15 1/15 1/15 1/17 1/17 1/15 1/15 1/17 1/1	Min. 180 459 1320 222 193 261 55 573 737 41 90 92 1476 37 90 1253 624 1589 983 1254 1589 1476 430 119 1378 450 16 430 119 1253 523 135 573 573 573 1476 1476 1476 1589 1195 1289 1195 1289 1195 1289 1195 1289 1195 1289 1195 1289 1195 1289 1195 1289 1195 1289 1195 1289 1195 1289 1299 1289 1295 129	$\begin{array}{c} \mathbf{G} \\ 1 \\ 2 \\ 0 \\ 2 \\ 1 \\ 0 \\ 0 \\ 0 \\ 0 \\ 0 \\ 0 \\ 0 \\ 0 \\ 1 \\ 4 \\ 0 \\ 0 \\ 0 \\ 1 \\ 8 \\ 7 \\ 4 \\ 0 \\ 0 \\ 8 \\ 0 \\ 0 \\ 6 \\ 2 \\ 0 \\ 0 \\ 0 \\ 0 \\ 0 \\ 0 \\ 0 \\ 0 \\ 0$	A 0 1 0 2 0 0 0 0 0 0 0 0 0 0 0 0 0	Y/R O/O O/O O/O O/O O/O O/O O/O O
Staples, Thori Stewart, Jill Venturini, Tisha Whalen, Sarah Own goal	D D M D	9/5 2/0 17/16 7/6	423 52 1074 532	0 6 0 1	0 0 4 0	1/0 0/0 2/0 0/0
TOTALS Opponents		18/18 18/18	1620 1620	67 13	53 7	11/0 17/0
GOALKEEPING ST	ATIS	TICS				
NameGP/GSDucar, Tracy12/3Mead, Jen3/0Pagliarulo, Jaime1/0Scurry, Briana15/15	5	73 5 19 1 16 0	-1-0 2 -0-0 -0-0	GF G 26 4 2 35	0 0	GAA 1 0.94 0 0.00 0 0.00 7 0.69

TOTALS Opponents	18/18 18/18		16-2-0 2-16-0	67 13	13 67	-	0.72 3.72
Scurry, Briana				_	-		0.69
r agnaruio, Janne		10	0-0-0	~	0		0.00

1996 USWNT Final Statistics International Record: 21-1-2

INDIVIDUAL STATISTICS

Name	Pos	GP/GS	Min.	G	Α	Y/R
Akers, Michelle	F	17/16	1253	7	3	1/0
Chastain, Brandi	D	23/23	1965	2	7	2/0
Confer, Robin	F	1/1	71	0	0	0/0
Cromwell, Amanda	Μ	1/1	90	0	0	0/0
Fair, Lorrie	D	10/2	302	0	0	0/0
Fawcett, Joy	Μ	20/20	1782	0	1	0/0
Foudy, Julie	Μ	21/21	1711	4	3	3/1
Gabarra, Carin	F	23/8	972	5	2	1/0
Garrett, Danielle	F	2/1	96	3	2	0/0
Grubb, Jen	D	6/4	304	1	0	0/0
Hamm, Mia	F	23/23	1840	9	18	1/0
Harvey, Mary	GK	7/7	540	0	0	0/0
Lilly, Kristine	М	23/23	2007	8	6	3/0
MacMillan, Shannon	F	21/18	1407	8	4	0/0
Manthei, Holly	Μ	6/2	195	0	1	1/0
Milbrett, Tiffeny	F	24/19	1524	13	3	1/0
Noonan, Tracy	GΚ	2/1	134	0	0	0/0
Overbeck, Carla	D	24/22	1984	2	0	1/0
Parlow, Cindy	F	20/5	702	8	2	0/0
Pearman, Tammy	F	3/0	51	0	0	0/0
Roberts, Tiffany	Μ	22/6	904	1	1	1/0
Rowe, Christy	D	1/0	8	0	0	0/0
Scurry, Briana	GK	17/16	1495	0	0	0/0
Staples, Thori	D	8/1	297	0	0	0/0
Venturini, Tisha	Μ	20/19	1716	9	4	0/0
Wilson, Staci	D	10/4	486	0	0	0/0
TOTALS		24/24	2170	80	57	15/1
Opponents		24/24	2170	17	11	30/1

GOALKEEPING STATISTICS

Name Harvey, Mary Noonan, Tracy Scurry, Briana	GP/GS 7/7 2/1 17/16	Min. 540 134 1495	W-L-T 4-0-1 2-0-0 15-1-1	GF 23 7 50	5 1	1	GAA 0.83 0.67 0.66
TOTALS	24/24	2170	21-1-2	80	17	11	0.71
Opponents	24/24	2170	1-21-2	17	80	1	3.32

NOTE: Minutes totals include Golden Goal overtime (10 minutes) vs. Norway on July 28 ... Foudy sent off against Brazil on Jan. 21.

1995 USWNT Final Statistics International Record: 21-2-2

INDIVIDUAL STATISTICS

Name	Pos	GP/GS	Min.	G	Α	Y/R
Akers, Michelle	FUS.	20/19	1328	17	5	1/0
Cromwell, Amanda	D	8/5	395	0	1	0/0
Fawcett, Joy	-	21/21	1845	1	3	0/0
Foudy, Julie	M	21/20	1777	2	4	2/0
Gabarra, Carin	F	21/19	1645	10	10	0/0
Grubb, Jen	D.	3/0	79	0	1	0/0
Hamilton, Linda	D	23/22	1837	Ő	Ô	0/0
Hamm. Mia	M	22/22	1958	19	19	3/0
Harvey, Mary	GK	4/3	272	0	0	0/0
Keller, Debbie	F	9/2	284	1	1	0/0
Lalor, Jennifer	М	9/1	246	0	0	0/0
Lilly, Kristine	Μ	23/22	1928	12	3	1/0
MacMillan, Shannon	F	1/0	11	0	0	0/0
Manthei, Holly	Μ	14/5	568	0	1	0/0
Milbrett, Tiffeny	F	21/10	1083	8	4	1/0
Neaton, Natalie	F	3/0	66	2	0	0/0
Overbeck, Carla	D	25/25	2252	3	1	2/0
Pearman, Tammy	Μ	1/0	25	1	0	0/0
Rafanelli, Sarah	F	8/2	264	0	1	0/0
Roberts, Tiffany	Μ	23/20	1744	1	3	0/0
Scurry, Briana	GK	17/17	1524	0	0	0/1
Staples, Thori	D	15/11	963	0	1	1/0
Venturini, Tisha	Μ	25/24	2044	12	1	1/0
Wilson, Staci	D	5/1	157	0	0	0/0
Own Goal					1	
Totals Opponent Totals		25/25 25/25	2250 2250	90 17	61 12	11/1 40/0

GOALKEEPING STATISTICS

Hamm, Mia Harvey, Mary Scurry, Briana		0-0-0 4-0-0 13-2-2 4-0-0	0 15 56 20	0 1 12 4	10	0.00 0.33 0.60 0.80
Totals Opponent Totals	25/25	 21-2-2 2-21-2	90 17	17	2 14 2	0.68

NOTE: Scurry sent off against Denmark on Jan. 8 and was replaced in goal by Hamm ... U.S. goal totals include own goal scored by Finland on April 30 ... Shutout total include one shared shutout: 4/30, Harvey & Webber.

57

2020_WNTmg001-308(6-24).indd 57



*

×

K

1994 USWNT Final Statistics

International Record: 12-1-0

INDIVIDUAL STATISTICS

Name	Pos.	GP/GS	Min.	G	Α	Y/R
Akers-Stahl, Michelle	F 53.	12/7	521	11	7	1/0
Cromwell, Amanda	D.	10/1	221	1	0	1/0
Fawcett, Joy	D	5/5	377	Ō	0	0/0
Foudy, Julie	М	12/12	1080	4	3	2/0
Gabarra, Carin	F	12/12	920	9	4	0/0
Hamilton, Linda	D	12/9	891	0	0	2/0
Hamm, Mia	Μ	9/9	810	10	5	1/0
Lalor, Jennifer	Μ	9/4	467	1	0	0/0
Lilly, Kristine	Μ	13/13	1170	7	4	1/0
MacMillan, Shannon	F	6/4	370	1	1	0/0
McCarthy, Megan	D	5/2	166	0	0	0/0
Mead, Jen	GK	1/1	90	0	0	0/0
Milbrett, Tiffeny	F	8/3	301	2	1	1/0
Overbeck, Carla	D	13/13	1170	2	2	1/0
Rafanelli, Sarah	F	12/6	686	1	4	0/0
Roberts, Tiffany	Μ	13/13	1102	4	1	1/0
Sanchez, Keri	D	2/2	90	0	0	0/0
Scurry, Briana	GK	12/12	1080	0	0	0/0
Staples, Thori	D	8/6	556	0	0	1/1
Tower, Rita	F	2/1	95	0	0	0/0
Venturini, Tisha	Μ	9/8	669	4	2	0/0
Walbert, Kelly	D	1/0	21	0	0	0/0
Own goal				2		
TOTALS Opponents		13/13 13/13	1170 1170	59 6	34 3	12/1 11

GOALKEEPING STATISTICS

Name	GP/GS	Min.	W-L-T	GF	GA	SO	GAA
Mead, Jen	1/1	90	1-0-0	3	1	0	1.00
Scurry, Briana	12/12	1080	11-1-0	56	5	7	0.42
TOTALS	13/13	1170	12-1-0	59	6	7	0.46
Opponents	13/13	1170	1-12-0	6	59	1	4.54

NOTE: Staples and assistant coach DiCicco sent off against Trinidad & Tobago on Aug. 17.

U.S. Women's National Team Year-by-Year All-Time Results

۲

All-Time Record: 521-66-77 All-Time Home Record: 294-20-31 All-Time Away Record: 53-18-13 All-Time Neutral Record: 174-28-33 All-Time World Cup Record: 40-4-6 All-Time World Cup Qualifying Record: 32-1-0 All-Time Olympic Record: 25-2-5 All-Time Olympic Qualifying Record: 23-0-1

** Women's World Cup * Women's World Cup qualifier + Olympic qualifier ^ Women's Gold Cup ++ Olympic Games (SO) Sold out Through Jan. 1, 2020

2019

		20		
Date	Opponent	Result	Location	Attendance
Jan. 19	France	1-3 L	Le Havre, France	22,780
Jan. 22	Spain	1-0 W	Alicante, Spain	9,182
Feb. 27	Japan	2-2 T	Chester, Pa.	14,555
March 2	England	2-2 T	Nashville, Tenn.	22,125
March 5	Brazil	1-0 W	Tampa, Fla.	14,009
April 4	Australia	5-3 W	Commerce City, Colo.	17,264
April 7	Belgium	6-0 W	Los Angeles, Calif.	20,941
May 12	South Africa	3-0 W	Santa Clara, Calif.	22,788
May 16	New Zealand	5-0 W	St. Louis, Mo.	35,761
May 26	Mexico	3-0 W	Harrison, N.J.	26,332
June 11	Thailand **	13-0 W	Reims, France	18,591
June 16	Chile **	3-0 W	Paris, France	45,594
June 20	Sweden **	2-0 W	Le Havre, France	22,418
June 24	Spain **	2-1 W	Reims, France	19,633
June 28	France **	2-1 W	Paris, France	45,595
July 2	England **	2-1 W	Lyon, France	53,512
	Netherlands **	2-1 W 2-0 W	5,	
July 7		2-0 W 3-0 W	Lyon, France	57,900
Aug. 3	Ireland		Pasadena, Calif.	37,040
Aug. 29	Portugal	4-0 W	Philadelphia, Pa.	49,504
Sept. 3	Portugal	3-0 W	St. Paul, Minn.	(SO) 19,660
Oct. 3	Korea Republic	2-0 W	Charlotte, N.C.	30,071
Oct. 6	Korea Republic	1-1 T	Chicago, III.	33,027
Nov. 7	Sweden	3-2 W	Columbus, Ohio	20,903
Nov. 10	Costa Rica	6-0 W	Jacksonville, Fla.	12,914
		20	18	
Date	Opponent	Result	Location	Attendance
Jan. 21	Denmark	5-1 W	San Diego, Calif.	17,526
March 1	Germany	1-0 W	Columbus, Ohio	14,591
March 4	France	1-1 T	Harrison, N.J.	25,706
March 7	England	1-0 W	Orlando, Fla.	12,351
April 5	Mexico	4-1 W	Jacksonville, Fla.	14,360
April 8	Mexico	6-2 W	Houston, Texas	15,349
June 7	China PR	1-0 W	Sandy, Utah	13,230
June 12	China PR	2-1 W	Cleveland, Ohio	12,335
July 26	Japan	4-2 W	Kansas City, Kansas	(SO) 18,467
July 29	Australia	1-1 T	East Hartford, Conn.	21,570
Aug. 2	Brazil	4-1 W	Bridgeview, III.	18,309
Aug. 31	Chile	3-0 W	Carson, Calif.	23,544
Sept. 4	Chile	4-0 W	San Jose, Calif.	14,340
Oct. 4	Mexico *	6-0 W	Cary, N.C.	5,404
Oct. 7	Panama *			
		5-0 W	Cary, N.C.	7,532
Oct. 10	Trin. & Tobago *	7-0 W	Cary, N.C.	3,996

Frisco, Texas

Frisco, Texas

Lisbon, Portugal

Glasgow, Scotland

6-0 W

2-0 W

1-0 W

1-0 W

Jamaica *

Canada *

Portugal

Scotland

WNT HISTORY WO

59

Oct. 14

Oct. 17

Nov. 8

Nov. 13

7,555 6,986

980

3,790

2017

۲

*			2017		
	Date	Opponent	Result	Location	Attendance
-	March 1	Germany	1-0 W	Chester, Pa.	16,318
ĺ.	March 4 March 7	England France	0-1 L 0-3 L	Harrison, N.J. Washington, D.C.	(SO) 26,500 21,638
-	April 6	Russia	4-0 W	Frisco, Texas	(SO) 15,191
,	April 9	Russia	5-1 W	Houston, Texas	11,347
-	June 8 June 11	Sweden Norway	1-0 W 1-0 W	Gothenburg, Sweden Sandefjord, Norway	10,011 3,866
,	July 27	Australia	0-1 L	Seattle, Wash.	15,748
	July 30	Brazil	4-3 W	San Diego, Calif.	21,096
	Aug. 3 Sept. 15	Japan New Zealand	3-0 W 3-1 W	Carson, Calif. Commerce City, Colo.	23,161 17,301
	Sept. 19	New Zealand	5-0 W	Cincinnati, Ohio	30,596
	Oct. 19	Korea Republic	3-1 W	New Orleans, La.	9,371
	Oct. 22 Nov. 9	Korea Republic Canada	6-0 W 1-1 T	Cary, N.C. Vancouver, Canada	9,727 (S0) 28,017
	Nov. 12	Canada	3-1 W	San Jose, Calif.	17,960
			2016		
	Date	Opponent	Result	Location	Attendance
	Jan. 23 Feb. 10	Republic of Ireland Costa Rica +	5-0 W 5-0 W	San Diego, Calif. Frisco, Texas	23,309 8,143
	Feb. 13	Mexico +	1-0 W	Frisco, Texas	15,032
	Feb. 15	Puerto Rico +	10-0 W	Frisco, Texas	7,658
	Feb. 19 Feb. 21	Trinidad & Tobago +	5-0 W 2-0 W	Houston, Texas	5,561
	March 3	Canada + England	1-0 W	Houston, Texas Tampa, Fla.	10,119 13,027
	March 6	France	1-0 W	Nashville, Tenn.	25,363
111	March 9 April 6	Germany Colombia	2-1 W 7-0 W	Boca Raton, Fla. East Hartford, Conn.	13,501 21,792
	April 10	Colombia	3-0 W	Chester, Pa.	(S0) 17,275
	June 2	Japan	3-3 T	Commerce City, Colo.	(SO) 18,572
Б	June 5 July 9	Japan South Africa	2-0 W 1-0 W	Cleveland, Ohio Chicago, III.	23,535 19,272
đ	July 22	Costa Rica	4-0 W	Kansas City, Kansas	12,635
	Aug. 3	New Zealand ++	2-0 W	Belo Horizonte, Brazil	9,556
EAM MEDI	Aug. 6 Aug. 9	France ++ Colombia ++	1-0 W 2-2 T	Belo Horizonte, Brazil Manaus, Brazil	11,782 30,557
5	Aug. 9 Aug. 12	Sweden ++	1-1 T (ot) (3-4 Pks)	Brasilia, Brazil	13,892
	Sept. 15	Thailand	9-0 W	Columbus, Ohio	10,490
	Sept. 18 Oct. 19	Netherlands Switzerland	3-1 W 4-0 W	Atlanta, Ga. Sandy, Utah	15,652 14,336
S	Oct. 23	Switzerland	4-0 W 5-1 W	Minneapolis, Minn.	23,400
	Nov. 10	Romania	8-1 W	San Jose, Calif.	16,425
	Nov. 13	Romania	5-0 W	Carson, Calif.	20,336
Z			2015		
2	Date	Opponent	Result	Location	Attendance
	Feb. 8 Feb. 13	France England	0-2 L 1-0 W	Lorient, France Milton Keynes, England	(SO) 15,663 14,369
	March 4	Norway	2-1 W	V.R. de S.A., Portugal	500
0	March 6	Switzerland	3-0 W	V.R. de S.A., Portugal	500
	March 9 March 11	Iceland France	0-0 T 2-0 W	Lagos, Portugal Lagos, Portugal	500 1,500
M	April 4	New Zealand	4-0 W	St. Louis, Mo.	35,817
5	May 10	Ireland	3-0 W	San Jose, Calif.	(SO) 18,000
6	May 17 May 30	Mexico Korea Republic	5-1 W 0-0 T	Carson, Calif. Harrison, N.J.	(SO) 27,000 (SO) 26,467
	June 8	Australia **	3-1 W	Winnipeg, Canada	31,148
2	June 12	Sweden **	0-0 T	Winnipeg, Canada	32,716
	June 16 June 22	Nigeria ** Colombio **	1-0 W	Vancouver, Canada	52,193
8	June 26	Colombia ** China PR **	2-0 W 1-0 W	Edmonton, Canada Ottawa, Canada	19,412 24,141
N	June 30	Germany **	2-0 W	Montreal, Canada	51,176
2	July 5 Aug. 16	Japan ** Costa Rica	5-2 W	Vancouver, Canada	53,341
Щ	Aug. 16 Aug. 19	Costa Rica Costa Rica	8-0 W 7-2 W	Pittsburgh, Pa. Chattanooga, Tenn.	44,028 (S0) 20,535
R	Sept. 17	Haiti	5-0 W	Detroit, Mich.	34,538
Z	Sept. 20	Haiti	8-0 W	Birmingham, Ala.	35,753
5	Oct. 21 Oct. 25	Brazil Brazil	1-1 T 3-1 W	Seattle, Wash. Orlando, Fla.	23,603 32,869
	Dec. 10	Trinidad & Tobago	6-0 W	San Antonio, Texas	10,690
2	Dec. 13	China	2-0 W	Glendale, Ariz.	19,066
	Dec. 16	China	0-1 L	New Orleans, La.	32,950

60

2014

۲

		6	2014	5
Date	Opponent	Result	Location	Attendance
Jan. 31	Canada	1-0 W	Frisco, Texas	(\$0) 20,862
Feb. 8	Russia	7-0 W	Boca Raton, Fla.	8,857
Feb. 13	Russia	8-0 W	Atlanta, Ga.	16,133
March. 5	Japan	1-1 T	Parchal, Portugal	500
March 7	Sweden	0-1 L	Albufeira, Portugal	2,000
March 10	Denmark	3-5 L	Albufeira, Portugal	750
March 12	Korea DPR	3-0 W	Parchal, Portugal	250
April 6	China PR	2-0 W	Commerce City, Colo.	14,903
April 10	China PR	3-0 W	San Diego, Calif.	12,857
May 8	Canada France	1-1 T	Winnipeg, Canada	28,255
June 14 June 19	France	1-0 W 2-2 T	Tampa, Fla. East Hartford, Conn.	9,799 14,695
Aug. 20	Switzerland	4-1 W	Cary, N.C.	(\$0) 9,992
Sept. 13	Mexico	8-0 W	Salt Lake City, Utah	8,849
Sept. 18	Mexico	4-0 W	Rochester, N.Y.	5,680
Oct. 15	T&T *	1-0 W	Kansas City, Kan.	3,621
Oct. 17	Guatemala *	5-0 W	Bridgeview, III.	6,796
Oct. 20	Haiti *	6-0 W	Washington, D.C.	6,421
Oct. 24	Mexico *	3-0 W	Chester, Pa.	8,773
Oct. 26	Costa Rica *	6-0 W	Chester, Pa.	11,625
Dec. 10	China PR	1-1 T	Brasilia, Brazil	300
Dec. 14	Brazil	2-3 L	Brasilia, Brazil	5,421
Dec. 18	Argentina	7-0 W	Brasilia, Brazil	750
Dec. 21	Brazil	0-0 T	Brasilia, Brazil	11,000
		2	2013	
Date	Opponent	Result	Location	Attendance
Feb. 9	Scotland	4-1 W	Jacksonville, Fla.	18,656
Feb. 13	Scotland	3-1 W	Nashville, Tenn.	14,224
March 6	Iceland	3-0 W	Albufeira, Portugal	500
March 8	China PR	5-0 W	Albufeira, Portugal	500
March 11	Sweden	1-1 T	Lagos, Portugal	750
March 13	Germany	2-0 W	Faro, Portugal	1,200
April 5	Germany	3-3 T	Offenbach, Germany	16,090
April 9	Netherlands	3-1 W	The Hague, Netherlands	8,000
June 2	Canada	3-0 W	Toronto, Canada	(SO) 22,453
June 15	Korea Rep.	4-1 W	Foxborough, Mass.	13,035
June 20 Sept. 3	Korea Rep. Mexico	5-0 W 7-0 W	Harrison, N.J. Washington, D.C.	18,961 12,594
Oct. 20	Australia	4-0 W	San Antonio, Texas	19,109
Oct. 27	New Zealand	4-0 W	San Francisco, Calif.	16,315
Oct. 30	New Zealand	1-1 T	Columbus, Ohio	15,139
Nov. 10	Brazil	4-1 W	Orlando, Fla.	20,274
			010	
			2012	
Date	Opponent	Result	Location	Attendance
Jan. 20 Jan. 22	Dominican Republic +	14-0 W	Vancouver, Canada	6,321
Jan. 24	Guatemala + Mexico +	13-0 W 4-0 W	Vancouver, Canada Vancouver, Canada	6,259 7,599
Jan. 27	Costa Rica +	3-0 W	Vancouver, Canada	22,954
Jan. 29	Canada +	4-0 W	Vancouver, Canada	(S0) 25,427
Feb. 11	New Zealand	2-1 W	Frisco, Texas	20,677
Feb. 29	Denmark	5-0 W	Lagos, Portugal	300
March 2	Norway	2-1 W	Lagos, Portugal	300
March 5	Japan	0-1 L	Faro, Portugal	1,000
March 7	Sweden	4-0 W	Parchal, Portugal	400
April 1	Japan	1-1 T	Sendai, Japan	15,159
April 3	Brazil China	3-0 W	Chiba, Japan	500s
May 27 June 16	Sweden	4-1 W 3-1 W	Chester, Pa. Halmstad, Sweden	(S0) 18,573 2,751
June 18	Japan	4-1 W	Halmstad, Sweden	1,309
June 30	Canada	2-1 W	Sandy, Utah	16,805
July 25	France ++	4-2 W	Glasgow, Scotland	18,090
July 28	Colombia ++	3-0 W	Glasgow, Scotland	11,313
July 31	Korea DPR ++	1-0 W	Manchester, England	29,522
Aug. 3	New Zealand ++	2-0 W	Newcastle, England	10,441
Aug. 6	Canada ++	4-3 W	Manchester, England	26,640
Aug. 9	Japan ++	2-1 W	London, England	80,203
Sept. 1 Sopt. 16	Costa Rica Australia	8-0 W 2-1 W	Rochester, N.Y.	(S0) 13,208
Sept. 16 Sept. 19	Australia	2-1 W 6-2 W	Carson, Calif. Commerce City, Colo.	19,851 (S0) 18,589
Oct. 20	Germany	0-2 W 1-1 T	Bridgeview, III.	(\$0) 19,522
Oct. 23	Germany	2-2 T	East Hartford, Conn.	18,870
	,			continued on next page

NMSN T WNT HISTORY WORL HISTORY PROGRAMS COMPETITION

61

18,870 continued on next page



YEAR-BY-YEAR ALL-TIME RESULTS

×	2012 (continued)					
	Date	Opponent	Result	Location	Attendance	
	Nov. 28	Ireland	5-0 W	Portland, Ore.	10.092	
	Dec. 1	Ireland	2-0 W	Glendale, Ariz.	11,570	
	Dec. 8	China PR	2-0 W	Detroit, Mich.	17,371	
	Dec. 12	China PR	4-0 W	Houston, Texas	15,643	
	Dec. 15	China PR	4-1 W	Boca Raton, Fla.	10,493	
×			2011			
<i>r</i>	Date	Opponent	Result	Location	Attendance	
	Jan. 21	Sweden	1-2 L	Chongqing, China	10,000	
	Jan. 23	Canada	2-1 W	Chongqing, China	7,000	
	Jan. 25	China PR	2-0 W	Chongqing, China	12.000	
	March 2	Japan	2-1 W	Vila Real de San Antonio, Portugal	350	
	March 4	Norway	2-0 W	Vila Real de San Antonio, Portugal	400	
	March 7	Finland	4-0 W	Quarteira, Portugal	250	
	March 9	Iceland	4-2 W	Faro, Portugal	1,500	
	April 2	England	1-2 L	London, England	5,801	
	May 14	Japan	2-0 W	Columbus, Ohio	5,234	
	May 18	Japan	2-0 W	Cary, N.C.	5,323	
	June 5	Mexico	1-0 W	Harrison, N.J.	5,852	
	June 28	Korea DPR **	2-0 W	Dresden, Germany	21,859	
	July 2	Colombia **	3-0 W	Sinsheim, Germany	(SO) 25,475	
	July 6	Sweden **	1-2 L	Wolfsburg, Germany	23,468	
	July 10	Brazil **	2-2 T (ot) (5-3 pk)	Dresden, Germany	25,598	
	July 13	France **	3-1 W	Monchengladbach, Germany	25,676	
	July 17	Japan **	2-2 T (ot) (1-3 pk)	Frankfurt, Germany	48,817	
	Sept. 17	Canada	1-1 T	Kansas City, Kan.	16,191	
	Sept. 22	Canada	3-0 W	Portland, Ore.	18,570	
цц.	Nov. 19	Sweden	1-1 T	Glendale, Ariz.	18,482	
			2010			
	Data	0	Describ	Less them	A M	
Ь	Date Feb. 24	Opponent Iceland	Result 2-0 W	Location	Attendance 250	
	Feb. 26	Norway	2-0 W	Vila Real de San Antonio, Portugal Olhao, Portugal	300	
	March 1	Sweden	2-0 W	Ferreiras, Portugal	500	
	March 3	Germany	3-2 W	Faro, Portugal	1,200	
	March 28	Mexico	3-0 W	San Diego, Calif.	3,069	
EAM MEDIA	March 31	Mexico	1-0 W	Sandy, Utah	3,732	
	May 22	Germany	4-0 W	Cleveland, Ohio	10,321	
\geq	July 13	Sweden	1-1 T	Omaha, Neb.	6,493	
	July 17	Sweden	3-0 W	East Hartford, Conn.	5,887	
	Oct. 2	China PR	2-1 W	Kennesaw, Ga.	4,759	
-	Oct. 6	China PR	1-1 T	Chester, Pa.	2,505	
1.1	Oct. 28	Haiti*	5-0 W	Cancun, Mexico	2,500	
	Oct. 30	Guatemala*	9-0 W	Cancun, Mexico	1,050	
	Nov. 1	Costa Rica*	4-0 W	Cancun, Mexico	503	
	Nov. 5	Mexico*	1-2 L	Cancun, Mexico	8,500	
	Nov. 8	Costa Rica*	3-0 W	Cancun, Mexico	2,500	
	Nov. 20 Nov. 27	Italy* Italy*	1-0 W 1-0 W	Padova, Italy Bridgoview, III	5,000	
	1100. 27	Italy	1-0 W	Bridgeview, III.	9,508	
5			2009			
Ž	Date	Opponent	Result	Location	Attendance	
	March 4	Denmark	2-0 W	Lagos, Portugal	200	
5	March 6	Iceland	1-0 W	Ferreiras, Portugal	250	
	March 9	Norway	1-0 W	Albufeira, Portugal	400	
	March 11	Sweden	1-1 T (3-4 pk)	Faro, Portugal	1,200	
	May 25	Canada	4-0 W	Toronto, Canada	10,255	
	July 19	Canada	1-0 W	Rochester, N.Y.	8,433	
	July 22 Oct 20	Canada	1-0 W	Charleston, S.C.	4,041	
JER 2020	Oct. 29	Germany	1-0 W	Augsburg, Germany	28,377	
H.						



۲

2008

Date	Opponent	Result	Location	Attendance
Jan. 16	Canada	4-0 W	Guangzhou, China	1.000
Jan. 18	Finland	4-1 W	Guangzhou, China	500
Jan. 20	China PR	1-0 W	Guangzhou, China	3,000
March 5	China PR	4-0 W	Albufeira, Portugal	250
March 7	Italy	2-0 W	Alvor, Portugal	200
March 10	Norway	4-0 W	Alvor, Portugal	300
March 12	Denmark	2-1 W	Vila Real de San Antonio, Portugal	1,000
April 4	Jamaica +	6-0 W	Ciudad Juarez, Mexico	5,038
April 6	Mexico +	3-1 W	Ciudad Juarez, Mexico	22,280
April 9	Costa Rica +	3-0 W	Ciudad Juarez, Mexico	19,850
April 12	Canada +	1-1 T (ot) (6-5 pk)	Ciudad Juarez, Mexico	4,115
April 27	Australia	3-2 W	Cary, N.C.	3,698
May 3	Australia	5-4 W	Birmingham, Ala.	5,000
May 10	Canada	6-0 W	Washington, D.C.	9,332
June 15	Australia	2-1 W	Suwon, South Korea	1,357
June 17	Brazil	1-0 W	Suwon, South Korea	1,158
June 19	Italy	2-0 W	Suwon, South Korea	1,075
June 21	Canada	1-0 W	Suwon, South Korea	25,280
July 2	Norway	4-0 W	Fredrikstad, Norway	1,900
July 5	Sweden	1-0 W	Skelleftea, Sweden	4,313
July 13	Brazil	1-0 W	Commerce City, Colo.	15,071
July 16	Brazil	1-0 W	San Diego, Calif.	(SO) 7,502
Aug. 6	Norway ++	0-2 L	Qinhuangdao, China	17,673
Aug. 9	Japan ++	1-0 W	Qinhuangdao, China	16,912
Aug. 12	New Zealand ++	4-0 W	Shenyang, China	12,453
Aug. 15	Canada++	2-1 W (ot)	Shanghai, China	26,129
Aug. 18	Japan ++	4-2 W	Beijing, China	50,937
Aug. 21	Brazil++	1-0 W (ot)	Beijing, China	51,612
Sept. 13	Ireland	2-0 W	Philadelphia, Pa.	13,176
Sept. 17	Ireland	1-0 W	East Rutherford, N.J.	4,227
Sept. 20	Ireland	2-0 W	Bridgeview, III.	5,390
Nov. 1	Korea Republic	3-1 W	Richmond, Va.	3,387
Nov. 5	Korea Republic	0-0 T	Cincinnati, Ohio	5,877
Nov. 8	Korea Republic	1-0 W	Tampa, Fla.	4,263
Dec. 13	China PR	1-0 W	Carson, Calif.	3,619
Dec. 17	China PR	1-0 W	Detroit, Mich.	11,933
		2007		
		2007		
Date	Opponent	Result	Location	Attendance
Jan. 26	Germany	0-0 T	Guangzhou, China	1,500
Jan. 28	England	1-1 T	Guangzhou, China	3.000
Jan. 30	China PR	2-0 W	Guangzhou, China	8,000
March 7	China PR	2-1 W	Silves, Portugal	500
March 9	Finland	1-0 W	Ferreiras, Portugal	500
March 12	Sweden	3-2 W	Vila Real de San Antonio, Portugal	1,000
March 14	Denmark	2-0 W	Vila Real de San Antonio, Portugal	1,000
April 14	Mexico	5-0 W	Foxborough, Mass.	18,184
May 12	Canada	6-2 W	Frisco, Texas	8,569
June 16	China PR	2-0 W	Cleveland, Ohio	8,888
June 23	Brazil	2-0 W	East Rutherford, N.J.	16.856
July 14	Norway	1-0 W	East Hartford, Conn.	9,957
July 28	Japan	4-1 W	San Jose, Calif.	11,290
Aug. 12	New Zealand	6-1 W	Chicago, III.	7,015
Aug. 25	Finland	4-0 W	Carson, Calif.	7,118
Sept. 11	Korea DPR **	2-2 T	Chengdu, China	35,100
Sept. 14	Sweden **	2-0 W	Chengdu, China	35,500
Sept. 18	Nigeria **	1-0 W	Shanghai, China	6,500
Sept. 22	England **	3-0 W	Tianjin, China	29,586
	Brazil **	0-4 L		
Sept. 27			Hangzhou, China	47,818
Sept. 30	Norway **	4-1 W	Shanghai, China	34,000
Oct. 13	Mexico	5-1 W	St. Louis, Mo.	10,861
Oct. 17	Mexico	4-0 W	Portland, Ore.	10,006
Oct. 20				
001.20	Mexico	1-1 T	Albuquerque, N.M.	8,972
001.20	Mexico	1-1 T	Albuquerque, N.M.	8,972
001.20	Mexico	1-1 T	Albuquerque, N.M.	8,972

WNT WNT HISTORY WORL HISTORY PROGRAMS COMPETITIONS S S **V & INFO**



2006

۲

*			2006	5	
	Date	Opponent	Result	Location	Attendance
	Jan. 18	Norway	3-1 W	Guangzhou, China	2.000
	Jan. 20	France	0-0 T	Guangzhou, China	2,500
	Jan. 22	China PR	2-0 W	Guangzhou, China	15,000
- K	March 9	China PR	0-0 T	Faro, Portugal	250
<i>y</i>	March 11	Denmark	5-0 W		500
				Quarteira, Portugal	
	March 13	France	4-1 W	Faro, Portugal	400
	March 15	Germany	0-0 T (ot) (3-4 pk)	Faro, Portugal	1,000
	May 7	Japan	3-1 W	Kumamoto, Japan	6,681
	May 9	Japan	1-0 W	Osaka, Japan	15,908
	July 15	Sweden	3-2 W	Blaine, Minn.	4,996
	July 23	Ireland	5-0 W	San Diego, Calif.	3,574
	July 30	Canada	2-0 W	Cary, N.C.	5,292
	Aug. 27	China PR	4-1 W	Bridgeview, III.	7,119
	Sept. 13	Mexico	3-1 W	Rochester, N.Y.	6,784
	Oct. 1	Chinese Taipei	10-0 W	Carson, Calif.	5,479
	Oct. 8	Iceland	2-1 W	Richmond, Va.	4,083
	Oct. 29	Denmark	1-1 T	Gimhae, South Korea	8,200
	Oct. 31	Australia	2-0 W	Cheonan, South Korea	8,000
	Nov. 2	Netherlands	2-0 W	Suwon, South Korea	8,900
	Nov. 4	Canada	1-0 W	Seoul, South Korea	15,881
	Nov. 22	Mexico *	2-0 W	Carson, Calif.	6,128
	Nov. 26	Canada *	2-1 W (ot)	Carson, Calif.	6,749
			2005	5	
	Date	Opponent	Result	Location	Attendance
	March 9	France	1-0 W	Ferreiras, Portugal	250
	March 11	Finland	3-0 W		250
	March 13			Guia, Portugal Vila Real de San Antonio, Portugal	
		Denmark	4-0 W	, 0	250
	March 15	Germany	1-0 W	Faro, Portugal	1,000
	June 26	Canada	2-0 W	Virginia Beach, Va.	3,215
9	July 10	Ukraine	7-0 W	Portland, Ore.	3,529
	July 24	Iceland	3-0 W	Carson, Calif.	4,378
	Oct. 16	Australia	0-0 T	Fullerton, Calif.	5,394
	Oct. 23	Mexico	3-0 W	Charleston, S.C.	4,261
EAM MEDI			2004		
\geq	Data	Opponent	Result	Location	Attendance
	Date Jan. 30	Opponent Sweden	3-0 W		
	Feb. 1	China PR	0-0 T	Shenzhen, China	3,500
				Shenzhen, China	5,000
1.1	Feb. 3	Canada	2-0 W	Shenzhen, China	1,000
	Feb. 25	Trinidad & Tobago +	7-0 W	San Jose, Costa Rica	1,500
	Feb. 27	Haiti +	8-0 W	Heredia, Costa Rica	2,000
	Feb. 29	Mexico +	2-0 W	San Jose, Costa Rica	3,000
	March 3	Costa Rica +	4-0 W	San Jose, Costa Rica	4,000
	March 5	Mexico +	3-2 W	Heredia, Costa Rica	2,500
	March 14	France	5-1 W	Ferreiras, Portugal	500
	March 16	Denmark	1-0 W	Quarteira, Portugal	500
	March 18	Sweden	1-3 L	Lagos, Portugal	500
60	March 20	Norway	4-1 W	Faro, Portugal	1,500
	April 24	Brazil	5-1 W	Birmingham, Ala.	11,527
	May 9	Mexico	3-0 W	Albuquerque, N.M.	17,805
	June 6	Japan	1-1 T	Louisville, Ky.	7,525
	July 3	Canada	1-0 W	Nashville, Tenn.	9,110
	July 21	Australia	3-1 W	Blaine, Minn.	(SO) 10,276
	Aug. 1	China PR	3-1 W	East Hartford, Conn.	15,093
	Aug. 11	Greece ++	3-0 W	Heraklio, Greece	16,000
	Aug. 14	Brazil ++	2-0 W	Thessaloniki, Greece	17,123
	Aug. 17	Australia ++	1-1 T	Thessaloniki, Greece	3,320
N	Aug. 20	Japan ++	2-1 W	Thessaloniki, Greece	1,418
	Aug. 23	Germany ++	2-1 W (ot)	Heraklio, Greece	5,165
	Aug. 26	Brazil ++	2-1 W (ot)	Athens, Greece	10,416
	Sept. 25	Iceland	4-3 W	Rochester, N.Y.	(SO) 14,870
	Sept. 29	Iceland	3-0 W	Pittsburgh, Pa.	6,386
	Oct. 3	New Zealand	5-0 W	Portland, Ore.	16,544
X	Oct. 10	New Zealand	6-0 W	Cincinnati, Ohio	18,806
2	Oct. 16	Mexico	1-0 W	Kansas City, Mo.	20,435
	Oct 20	Ireland	5-1 W	Chicago III	12 856

Oct. 20

Oct. 23

Nov. 3

Nov. 6

Dec. 8

Ireland

Ireland

Denmark

Denmark

Mexico

64



Chicago, III.

Carson, Calif.

Houston, Texas

Philadelphia, Pa.

East Rutherford, N.J.

5-1 W

5-0 W

1-1 T

1-3 L

5-0 W

12,856

16,991

18,885 14,812

15,549

2003

۲

Date	Opponent	Result	Location	Attendance
Jan. 12	Japan	0-0 T	San Diego, Calif.	5,099
Jan. 23	Norway	3-1 W	Yiwu, China	27,000
Jan. 26	China PR	0-2 L	Wuhan, China	40,000
Jan. 29	Germany	1-0 W	Shanghai, China	5,000
Feb. 16	Iceland	1-0 W	Charleston, S.C.	3,170
March 14	Canada	1-1 T	Olhão, Portugal	350
March 16	Norway	1-0 W	Ferreiras, Portugal	300
March 18	Sweden	1-1 T	Vila Real de San Antonio, Portugal	300
March 20	China PR	2-0 W	Loulè, Portugal	800
April 26	Canada	6-1 W	Washington, D.C.	5,693
May 17	England	6-0 W	Birmingham, Ala.	12,102
June 14	Ireland	5-0 W	Salt Lake City, Utah	19,584
July 13	Brazil	1-0 W	New Orleans, La.	15,074
Sept. 1	Costa Rica	5-0 W	Carson, Calif.	12,349
Sept. 7	Mexico	5-0 W	San Jose, Calif.	13,510
Sept. 21	Sweden **	3-1 W	Washington, D.C.	34,144
Sept. 25	Nigeria **	5-0 W	Philadelphia, Pa.	31,553
Sept. 28	Korea DPR **	3-0 W	Columbus, Ohio	22,828
Oct. 1	Norway **	1-0 W	Foxborough, Mass.	25,103
Oct. 5	Germany **	0-3 L	Portland, Ore.	(SO) 27,623
Oct. 11	Canada **	3-1 W	Carson, Calif.	25,253
Oct. 22	Italy	2-2 T	Kansas City, Mo.	18,263
Nov. 2	Mexico	3-1 W	Dallas, Texas	23,176
		20	002	
Date Jan. 12	Opponent Mexico	Result 7-0 W	Location Charleston, S.C.	Attendance (SO) 5,364
Jan. 23	Norway	0-1 L	Huadu, China	10,000
Jan. 25	Germany	0-0 T	Panyu, China	1,500

Date	Opponent	Result	Location	Attendance
Jan. 12	Mexico	7-0 W	Charleston, S.C.	(SO) 5,364
Jan. 23	Norway	0-1 L	Huadu, China	10,000
Jan. 25	Germany	0-0 T	Panyu, China	1,500
Jan. 27	China PR	2-0 W	Guangzhou, China	5,000
March 1	Sweden	1-1 T	Albufeira, Portugal	150
March 3	England	2-0 W	Ferreiras, Portugal	500
March 5	Norway	2-3 L	Lagos, Portugal	300
March 7	Denmark	3-2 W	Albufeira, Portugal	150
April 27	Finland	3-0 W	San Jose, Calif.	11,990
July 21	Norway	4-0 W	Blaine, Minn.	8,357
Sept. 8	Scotland	8-2 W	Columbus, Ohio	6,295
Sept. 29	Russia	5-1 W	Uniondale, N.Y.	4,322
Oct. 2	Australia	4-0 W	Cary, N.C.	2,661
Oct. 6	Italy	4-0 W	Cary, N.C.	3,144
Oct. 27	Mexico *^	3-0 W	Pasadena, Calif.	5,568
Oct. 29	Trinidad & Tobago *^	3-0 W	Fullerton, Calif.	4,210
Nov. 2	Panama *^	9-0 W	Seattle, Wash.	21,522
Nov. 6	Costa Rica *^	7-0 W	Seattle, Wash.	10,079
Nov. 9	Canada *^	2-1 W (ot)	Pasadena, Calif.	6,911

Date	Opponent	Result
Jan. 11	China PR	0-1 L
Jan. 14	China PR	1-1 T (3-4 p
March 7	Italy	0-1 L
March 11	Canada	0-3 L
March 13	Portugal	2-0 W
March 15	Sweden	0-2 L
March 17	Norway	3-4 L
June 30	Canada	2-2 T
July 3	Canada	1-0 W
Sept. 9	Germany	4-1 W

2001

	Location	Attendance
	Panyu, China	10,000
pk)	Hangzhou, China	30,000
	Rieti, Italy	750
	Lagos, Portugal	150
	Silves, Portugal	250
	Albufeira, Portugal	150
	Quarteira, Portugal	100
	Toronto, Canada	9,023
	Blaine, Minn.	(SO) 15,614
	Chicago, III.	10,325

2000

		200		
Date	Opponent	Result	Location	Attendance e
Jan. 7	Czech Republic	8-1 W	Melbourne, Australia	1,200
Jan. 10	Sweden	0-0 T	Melbourne, Australia	2,000
Jan. 13	Australia	3-1 W	Adelaide, Australia	3,500
Feb. 6	Norway	2-3 L	Ft. Lauderdale, Fla.	12,031
Feb. 9	Norway	1-2 L	Boca Raton, Fla.	Closed Door
March 12	Portugal	7-0 W	Silves, Portugal	250
March 14	Denmark	2-1 W	Faro, Portugal	300
March 16	Sweden	1-0 W	Lagos, Portugal	350
March 18	Norway	1-0 W	Loule, Portugal	850
April 5	Iceland	8-0 W	Davidson, N.C.	Closed Door
April 8	Iceland	0-0 T	Charlotte, N.C.	10,315
May 5	Mexico	8-0 W	Portland, Ore.	6,517
May 7	Canada	4-0 W	Portland, Ore.	7,659
May 31	China PR	0-1 L	Canberra, Australia	550
June 2	Canada	9-1 W	Sydney, Australia	10,049
June 4	New Zealand	5-0 W	Sydney, Australia	3,947
June 8	Japan	4-1 W	Newcastle, Australia	1,100
June 11	Australia	1-0 W	Newcastle, Australia	3,617
June 23	Trinidad & Tobago ^	11-0 W	Hershey, Pa.	10,483
June 25	Costa Rica ^	8-0 W	Louisville, Ky.	7,043
June 27	Brazil ^	0-0 T	Foxborough, Mass.	16,386
July 1	Canada ^	4-1 W	Louisville, Ky.	11,140
July 3	Brazil ^	1-0 W	Foxborough, Mass.	20,123
July 7	Italy	4-1 W	Central Islip, N.Y.	(SO) 6,022
July 16	Norway	1-0 W	Osnabruck, Germany	2,500
July 19	China PR	1-1 T	Gottigen, Germany	4,200
July 22	Germany	1-0 W	Braunschweig, Germany	6,050
July 27	Norway	1-1 T	Tromso, Norway	3,810
July 30	Norway	1-2 L	Oslo, Norway	15,762
Aug. 13	Russia	7-1 W	Annapolis, Md.	21,278
Aug. 15	Russia	1-1 T	College Park, Md.	Closed Door
Aug. 20	Canada	1-1 T	Kansas City, Mo.	21,246
Septe. 1	Brazil	4-0 W	San Jose, Calif.	(SO) 26,853
Sept. 14	Norway ++	2-0 W	Melbourne, Australia	16,043
Sept. 17	China PR ++	1-1 T	Melbourne, Australia	58,061
Sept. 20	Nigeria ++	3-1 W	Melbourne, Australia	24,623
Sept. 24	Brazil ++	1-0 W	Canberra, Australia	11,000
Sept. 28	Norway ++	2-3 L (ot)	Sydney, Australia	22,848
Nov. 11	Canada	1-3 L	Columbus, Ohio	8,569
Dec. 10	Mexico	3-2 W	Houston, Texas	11,121
Dec. 17	Japan	1-1 T	Phoenix, Ariz.	12,039
		199	99	
Date	Opponent	Result	Location	Attendance
Jan. 27	Portugal	7-0 W	Orlando, Fla.	Closed Door
Jan. 30	Portugal	6-0 W	Ft. Lauderdale, Fla.	5,152
Feb. 24	Finland	3-1 W	Orlando, Fla.	Closed Door
Feb. 27	Finland	2-0 W	Tampa, Fla.	2,641
Manak 14	Course de la	1 1 T	Cilum Destand	2,011

1-1 T

4-0 W

2-1 W

1-2 L

3-0 W

2-1 W

1-2 L

9-0 W

7-0 W

5-0 W

3-0 W

3-0 W

4-0 W

4-2 W

3-0 W

7-1 W

3-0 W

3-2 W

2-0 W

5-0 W

6-0 W

5-0 W

6-0 W

4-2 W

0-0 T (ot) (5-4 pk)

Sweden

Finland

Norway

Mexico

China PR

China PR

China PR

Netherlands

Netherlands

Japan

Japan

Brazil

Australia

Canada

Denmark **

Korea DPR **

Republic

Germany **

Nigeria **

66

* * *

July 4	Brazil **
July 10	China PR **
Sept. 4	Ireland
Sept. 26	Brazil
Oct. 3	Korea Reput
Oct. 7	Finland
Oct. 10	Brazil
_WNTmg001-30	18(6-24).indd 66

Locatio	n	Attendance
Orlando		Closed Door
	derdale, Fla.	5.152
Orlando	,	Closed Door
Tampa,	Fla.	2,641
Silves,	Portugal	400
Quartei	ira, Portugal	200
Albufei	ra, Portugal	300
Loule,	Portugal	800
Pasade	na, Calif.	27,034
Hershe		15,257
	utherford, N.J.	23,765
	te, N.C.	10,119
Clarkst		14,652
	kee, Wis.	6,767
Chicago		25,201
Orlando		10,452
Portlan	,	Closed Door
Portlan	.,	23,325
Chicage	utherford, N.J.	(S0) 79,972 (S0) 65,080
	o, m. ough, Mass.	50,484
Landov		54.642
	to, Calif.	73,123
	na. Calif.	(SO) 90,125
	ough, Mass.	30,564
Denver,		25,099
	ous, Ohio	(SO) 23,101
	City, Mo.	36,405
Louisvi		35,211
	· •	,







۲

1998

		1998	3	
Date	Opponent	Result	Location	Attendance
Jan. 18	Sweden	3-0 W	Guangzhou, China	1,500
Jan. 21	China PR	0-0 T	Guangzhou, China	3,200
Jan. 24	Norway	3-0 W	Guangzhou, China	750
March 15	Finland	2-0 W	Olhão, Portugal	250
March 17	China PR	4-1 W	Loulé, Portugal	300
March 19	Norway	1-4 L	Lagos, Portugal	200
March 21	Sweden	3-1 W	Quarteira, Portugal	250
April 24	Argentina	8-1 W	Fullerton, Calif.	(SO) 10,099 I
April 26	Argentina	7-0 W	San Jose, Calif.	14,608
May 8	Iceland	6-0 W	Indianapolis, Ind.	5,123 5,811
May 10	Iceland	1-0 W	Bethlehem, Pa.	
May 17 May 21	Japan Japan	2-1 W 2-0 W	Tokyo, Japan Kaba Japan	23,774
May 24	Japan	2-0 W 3-0 W	Kobe, Japan Yokohama, Japan	1,039 34,885
May 30	New Zealand	5-0 W	Washington, D.C.	34,885 46,037
June 25	Germany	1-1 T	St. Louis, Mo.	(\$0) 5,938
June 28	Germany	4-2 W	Chicago, III.	13.107
July 25	Denmark	5-0 W	Long Island, N.Y.	6,970
July 27	China PR	2-0 W	Long Island, N.Y.	11,307
Aug. 2	Canada	4-0 W	Orlando, Fla.	34,416
Sept. 12	Mexico	9-0 W	Foxborough, Mass.	35,462
Sept. 18	Russia	4-0 W	Rochester, N.Y.	(SO) 13,125
Sept. 20	Brazil	3-0 W	Richmond, Va.	9,147
Dec. 16	Ukraine	2-1 W	Los Angeles, Calif.	Closed Door
Dec. 20	Ukraine	5-0 W	Fresno, Calif.	5,392
		1997	1	
Date	Opponent	Result	Location	Attendance
Feb. 28	Australia	4-0 W	Melbourne, Australia	1,500
March 3	Australia	3-1 W	Bathhurst, Australia	3,228
March 5	Australia	3-0 W	Canberra, Australia	4,031
April 24	France	4-2 W	Greensboro, N.C.	3,376
April 27	France	2-1 W	Tampa, Fla.	1.803
May 2	Korea Republic	7-0 W	Milwaukee, Wis.	(\$0) 5,530
May 4	Korea Republic	6-1 W	St. Charles, III.	(SO) 4,147
May 9	England	5-0 W	San Jose, Calif.	17,358
May 11	England	6-0 W	Portland, Ore.	(SO) 5,049
May 31	Canada	4-0 W	New Britain, Conn.	6,562
June 5	Australia	9-1 W	Ambler, Pa.	(SO) 4,826
June 8	Italy	2-0 W	Washington, D.C.	11,208
Oct. 9	Germany	1-3 L	Duisburg, Germany	7,050
Oct. 12	Germany	3-0 W	Salzgitter, Germany	(SO) 4,906
Oct. 30	Sweden	3-1 W	Chattanooga, Tenn.	Closed Door
Nov. 1	Sweden	3-1 W	Chattanooga, Tenn.	13,081
Dec. 11	Brazil	2-1 W	Taubaté, Brazil	2,200
Dec. 13	Brazil	0-1 L	São Paulo, Brazil	3,000
		1996	6	
Date	Opponent	Result	Location	Attendance
Jan. 14	Russia	8-1 W	Campinas, Brazil	-
Jan. 16	Brazil	3-2 W	Campinas, Brazil	- 1
Jan. 18	Ukraine	6-0 W	Campinas, Brazil	-
Jan. 20 Feb. 2	Brazil	1-1 T (4-2 pk)	Campinas, Brazil	1,879
Feb. 2 Feb. 4	Norway Norway	3-2 W 1-2 L	Tampa, Fla. Jacksonville, Fla.	1,879 8,975
Feb. 10	Denmark	2-1 W	Orlando. Fla.	2,130
Feb. 15	Sweden	3-0 W	San Antonio, Texas	2,130
Feb. 17	Sweden	3-0 W	Houston, Texas	2,865
March 14	Germany	6-0 W	Decatur, Ga.	4,212
March 16	Germany	2-0 W	Davidson, N.C.	3,459
April 20	Netherlands	6-0 W	Fullerton, Calif.	5,116
April 26	France	4-1 W	St. Louis, Mo.	6,200
April 28	France	8-2 W	Indianapolis, Ind.	4,137
May 12	Canada	6-0 W	Worcester, Mass.	4,312
May 16	Japan	4-0 W	Horsham, Pa.	5,112
May 18	China PR	1-0 W	Washington, D.C.	6,081
July 4	Australia	2-1 W	Tampa, Fla.	5,500
July 6	Australia	2-1 W	Pensacola, Fla.	5,234
July 21	Denmark ++	3-0 W	Orlando, Fla.	25,303
July 23	Sweden ++	2-1 W	Orlando, Fla.	28,000
July 25	China PR ++	0-0 T	Miami, Fla.	43,525
July 28	Norway ++	2-1 W (ot)	Athens, Ga.	64,196 76,489
Aug. 1	China PR ++	2-1 W	Athens, Ga.	76,489

USWNT WNT HISTORY WORLD CUP HISTORY PROGRAMS COMPETITIONS U.S. HISTORY **©INFO**

67

1995

۲

	Date	Opponent	Result	Location	Attendance
4	Jan. 20	Australia	5-0 W	Phoenix, Ariz.	2,500
	Jan. 23	Australia	4-1 W	Phoenix, Ariz.	500
1	Feb. 24	Denmark	7-0 W	Orlando, Fla.	2,238
	March 14	Finland	2-0 W	Faro, Portugal	-
	March 16	Portugal	3-0 W	Portimao, Portugal	-
-	March 17	Denmark	0-2 L	Lagos, Portugal	-
	March 19	Norway	3-3 T (2-4 pk)	Quarteira, Portugal	-
	April 11	Italy	3-0 W	Poissy, France	-
	April 12	Canada	5-0 W	St. Maur, France	-
	April 15	France	3-0 W	Strasbourg, France	-
	April 28	Finland	2-0 W	Decatur, Ga.	5,432
	April 30	Finland	6-0 W	Davidson, N.C.	3,295
	May 12	Brazil	3-0 W	Tacoma, Wash.	3,291
	May 14	Brazil	4-1 W	Portland, Ore.	4,911
	May 19	Canada	9-1 W	Dallas, Texas	6,145
	May 22	Canada	2-1 W	Edmonton, Canada	500
	June 6	China PR **	3-3 T	Gavle, Sweden	4,635
	June 8	Denmark **	2-0 W	Gavle, Sweden	2,704
	June 10	Australia **	4-1 W	Helsingborg, Sweden	1,105
	June 13	Japan **	4-0 W	Gavle, Sweden	3,537
	June 15	Norway **	0-1 L	Vasteras, Sweden	2,893
	June 17	China PR **	2-0 W	Gavle, Sweden	4,335
	July 30	Chinese Taipei	9-0 W	New Britain, Conn.	3,782
	Aug. 3	Australia	4-2 W	New Brunswick, N.J.	3,352
	Aug. 6	Norway	2-1 W	Washington, D.C.	7,083

1994

Opponent	Result	
Portugal	5-0 W	
Sweden	1-0 W	
Norway	0-1 L	
Trinidad & Tobago	3-1 W	
Canada	4-1 W	
Canada	3-0 W	
Germany	2-1 W	
China PR	1-0 W	
Norway	4-1 W	
Mexico *	9-0 W	
Trinidad & Tobago *	11-1 W	
Jamaica *	10-0 W	
Canada *	6-0 W	

Location Attendance Silves, Portugal Vila Real de San Antonio, Portugal Faro, Portugal 2,000 450 1,200 250 Scarborough, Tobago San Fernando, Trinidad Port of Spain, Trinidad 1,000 500 5,731 Fairfax, Va. Piscataway, N.J. 5,826 Worcester, Mass. 6,511 Montreal, Canada Montreal, Canada Montreal, Canada 1,821 1,900 1,087 2,160 Montreal, Canada

Date

March 16

March 18 March 20

April 10

April 14

April 17

July 31

Aug. 3

Aug. 7

Aug. 13 Aug. 17

Aug. 19

Aug. 21

۲

68

×

۲

1993

1992

Result

1-3 L

2-4 L

Location

Medford, Mass. New Britain, Conn.

Date	Opponent
Aug. 14	Norway
Aug. 16	Norway

1991

	. .	.	
Date	Opponent	Result 8-0 W	Location
April 1	Yugoslavia	00	Varna, Bulgaria
April 2	Bulgaria	3-0 W	Varna, Bulgaria
April 3	Hungary	6-0 W	Varna, Bulgaria
April 5	France	2-0 W	Varna, Bulgaria
April 7	USSR	5-0 W	Varna, Bulgaria
April 18	Mexico *	12-0 W	Port-au-Prince, Haiti
April 20	Martinique *	12-0 W	Port-au-Prince, Haiti
April 22	Trin. & Tobago *	10-0 W	Port-au-Prince, Haiti
April 25	Haiti *	10-0 W	Port-au-Prince, Haiti
April 28	Canada *	5-0 W	Port-au-Prince, Haiti
May 18	France	4-0 W	Lyon, France
May 25	England	3-1 W	Hirson, France
May 28	Netherlands	3-4 L	Vianen, Netherlands
May 30	Germany	4-2 W	Kaiserslautern, Germany
June 5	Denmark	0-1 L	Odense, Denmark
Aug. 4	China PR	1-2 L	Changchun, China
Aug. 8	China PR	2-2 T	Yenji, China
Aug. 10	China PR	3-0 W	Anshan, China
Aug. 30	Norway	0-1 L	New Britain, Conn.
Sept. 1	Norway	1-2 L	Medford, Mass.
Oct. 4	China PR	1-2 L	Oakford, Pa.
Oct. 12	China PR	2-0 W	Fairfax, Va.
Nov. 17	Sweden **	3-2 W	Panyu, China
Nov. 19	Brazil **	5-0 W	Panyu, China
Nov. 21	Japan **	3-0 W	Foshan, China
Nov. 24	Chinese Taipei **	7-0 W	Foshan, China
Nov. 27	Germany **	5-2 W	Guangzhou, China
Nov. 30	Norway **	2-1 W	Guangzhou, China

1990

Date	Opponent	Result	Location
July 25	Norway	4-0 W	Winnipeg, Canada
July 27	Canada	4-1 W	Winnipeg, Canada
July 29	Norway	4-2 W	Winnipeg, Canada
Aug. 5	USSR	8-0 W	Blaine, Minn.
Aug. 9	England	3-0 W	Blaine, Minn.
Aug. 11	West Germany	3-0 W	Blaine, Minn.
Aug. 11	West Germany	3-0 W	Blaine, Minn.

1989

Date	Opponent Poland	Result	Location Sardinia, Italy
June 21	Poland	0-01	Sardinia, Italy

1988

Date	Opponent	Result	Location
June 1	Japan	5-2 W	Panyu, China
June 3	Sweden	1-1 T	Panyu, China
June 5	Czechoslovakia	0-0 T	Panyu, China
June 8	Norway	0-1 L	Panyu, China
July 22	West Germany	2-1 W	Rimini, Italy
July 24	Italy	1-2 L	Rimini, Italy
July 27	England	0-2 L	Rimini, Italy
July 29	France	1-0 W	Rimini, Italy

1987

Date	Opponent	Result	Location
July 5	Norway	3-0 W	Blaine, Minn.
July 7	Canada	4-2 W	Blaine, Minn.
July 9	Sweden	1-2 L	Blaine, Minn.
July 11	Norway	0-1 L	Blaine, Minn.
Aug. 3	China PR	2-0 W	Tianjin, China
Aug. 13	China PR	1-1 T	Shenyang, China
Dec. 12	Japan	1-0 W	Taipei, Taiwan
Dec. 15	New Zealand	0-1 L	Taipei, Taiwan
Dec. 16	Australia	6-0 W	Taipei, Taiwan
Dec. 19	Canada	4-0 W	Taipei, Taiwan
Dec. 20	Chinese Taipei	1-2 L	Taipei, Taiwan

1986

Date	Opponent	Result	Location
July 7	Canada	2-0 W	Blaine, Minn.
July 9	Canada	1-2 L	Blaine, Minn.
July 20	China PR	2-1 W	Jesolo, Italy
July 22	Brazil	2-1 W	Jesolo, Italy
July 25	Japan	3-1 W	Jesolo, Italy
July 26	Italy	0-1 L	Jesolo, Italy

1985

Date	Opponent	Result	Location
Aug. 18	Italy	0-1 L	Jesolo, Italy
Aug. 21	Denmark	2-2 T	Jesolo, Italy
Aug. 23	England	1-3 L	Caorle, Italy
Aug. 23 Aug. 24	Denmark	0-1 L	Jesolo, Italy

WNT HISTORY T **HISIUK**

ALL-TIME RESULTS AND LINEUPS

All-Time International Results and Lineups

۲

* *

- * FIFA World Cup qualifier ** FIFA World Cup
- ^ Concacaf Gold Cup
- + Olympic qualifier ++ Olympics
- (c) denotes captains since 1998
- (OG) Own goal

Note: U.S. goals always listed first in score listing in this section

	Nov. 10, 2019 vs. Costa Rica Jacksonville, Flar. 6-0 (06) Harris (Franch) Purce Cook Sauerbrunn (Sullivan) Sonnett Ertz Lavelle Brian-1 (Long) Heath (Pugh) Lloyd (c)-1 (Williams-2) Press-1 (McDonald)	Nov. 7, 2019 vs. Sweden Columbus, Ohio: 3-2 Naeher Dahlkemper Sauerbrunn Short Ertz (Sullivan) Lavelle (S. Mewis) Horan Heath (Pugh) Lloyd (c)-2 Press-1 (Williams)	Oct. 6, 2019 vs. Korea Republic Chicago, III: 1-1 Naeher Short (McDonald) Sauerbrunn Davidson Dunn (Dahlkemper) Ertz (Long) Lloyd (c)-1 Lavelle (Brian, 46) Heath (Sullivan, 59) Press Rapinoe (Pugh, 46)	Oct. 3, 2019 vs. Korea Republic Charlotte, N.C. 2-O Harris (c) Sonnett Dahlkemper Sauerbrunn Dunn (Davidson) Ertz Long-1 (Press) Lavelle (Sullivan) Pugh-1 Lloyd Rapinoe (McDonald)	Sept. 3, 2019 vs. Portugai St. Paul, Minn.: 3-0 Naeher Sonnett (Short) Dahlkemper Sauerbrunn (Horan-1) Dunn (Davidson) Ertz Brian S. Mewis (Pugh) Heath (Press) Lloyd (c)-2 McDonald (Hamilton)	Aug. 29, 2019 vs. Portugal Philadelphia, Pa.: 4-0 Franch Sonnett (Short) Dahlkemper (S. Mewis) Sauerbrunn Davidson (Dunn) Ertz Brian-1 (Long-1) Horan (Pugh) Heath-1 (McDonald) Lloyd (c)-1 Press
Ĩ	Aug. 3, 2019	July 7, 2019	July 2, 2019	June 28, 2019	June 24, 2019	June 20, 2019
	vs. Rep. of Ireland	vs. Netherlands**	vs. England**	ys. France*-	vs. Spain**	vs. Sweden**
	Psadena, Calif. 3-0	tyon, France: 2-0	Lyon, France: 2-1	Paris, France: 2-1 W	Reims, France: 2-1	Le Havre, France: 2-0 (06)
	Naeher (Harris)	Naeher	Nacher	Naeher	Nacher	Naeher
	O'Hara (Sonett)	O'Hara (Krieger)	O'Hara (Krieger)	O'Hara	O'Hara	O'Hara
	Dahlkemper	Dahlkemper	Dahlkemper	Dahlkemper	Dahlkemper	Dahlkemper
	Sauerbrunn	Sauerbrunn	Sauerbrunn	Sauerbrunn	Sauerbrunn	Sauerbrunn
	Dunn	Dunn	Dunn	Dunn	Dunn	Dunn
	Ertz	Lavelle-1	Horan	Ertz	Ertz	Horan-1
	S. Mewis (Long)	Ertz	Ertz	S. Mewis (Lloyd)	S. Mewis	S. Mewis
	Horan-1	S. Mewis	Lavelle (S. Mewis)	Lavelle (Horan)	Lavelle (Horan)	Lavelle (Press)
	Press (Lavelle)	Heath (Lloyd)	Heath (Lloyd)	Heath	Heath	Heath
	Lloyd (c)-1 (Krieger)	Morgan	Morgan (c)-1	Morgan(c)	Morgan (Lloyd)	Morgan (c) (Lloyd)
	Heath-1 (McDonald)	Rapinoe (c)-1 (Press)	Press-1	Rapinoe-2 (Press)	Rapinoe (c)-2 (Press)	Rapinoe (Pugh)
	June 16, 2019	June 11, 2019	May 26, 2019	May 16, 2019	May 12, 2019	April 7, 2019
	vs. Chile**	vs. Thailand**	vs. Mexico	vs. New Zealand	vs. South Africa	vs. Belgium
	Paris, France: 3-0	Reims, France: 13-0	Harrison, N.J.: 3-0	St. Louis, Moi: 5-0	Santa Clara, Calif.: 3-0	Los Angeles, Calif.: 6-0
	Naeher	Naeher	Nacher	Nacher	Nacher	Naeher (Harris)
	Krieger	O'Hara	O'Hara	O'Hara (Krieger)	O'Hara (Davidson)	Krieger
	Dahlkemper (Sonnett)	Dahlkemper	Dahikemper	Dahlkemper	Dahlkemper (Long)	Sauerbrunn
	Sauerbrunn	Ertz (Pugh-1)	Sauerbrunn (Pugh-1)	Sauerbrunn	Sauerbrunn	Ertz (Dahlkemper)
	Davidson	Dunn	Dunn (Long)	Dunn	Dunn	Davidson
	Ertz-1 (McDonald)	Horan-1	Ertz	Lavelle-1	Ertz	Horan-1 (Long)
	Brian	S. Mewis-2	S. Mewis	Lavelle-1	S. Mewis-2	Dunn (Morgan-1)
	Horan (Long)	Lavelle-2 (Lloyd-1)	Lavelle (Horan)	Horan (S. Mewis-1)	Lavelle (Sonnett)	S. Mewis-1 (Zerboni)
	Pugh	Heath (Press)	Heath-1 (Sonnett)	Heat -1 (Press)	Heath (Rapinoe)	Pugh (McDonald-1)
	Lloyd (c)-2	Morgan-5	Morgan (c) (Lloyd)	Morgan (Pugh)	Morgan (c) (Lloyd-1)	Lloyd (c)-2
	Press	Rapinoe (c)-1	Rapine (Press-1)	Rapinoe (c) (Lloyd-2)	Press (Pugh)	Press
	April 4, 2019 vs. Australia Commerce City, Colo.: 5-3 Naeher Sonnett (Davidson) Dahlkemper (Lloyd) Sauerbrunn Ertz Horan (Press) Lavelle (S. Mewis) Heath-1 Morgan-1 (Long) Rapinoe (c)-1 (Pugh-2)	March 5, 2019 vs. Brazil Tampa, Fla: 1-0 Harris O'Hara (Sonnett) Dahlkemper Sauerbrunn Dunn Ertz S. Mewis Pugh (Press) Heath-1 (McDonald) Morgan (c) (Lloyd) Rapinoe (Davidson)	March 2, 2019 vs. England Mashville, Tenn.: 2-2 Franch O'Hara (Sauerbrunn) Dahlkemper Davidson Dunn (Lloyd) Ertz Lavelle (S. Mewis) Pugh (Press) Heath-1 Morgan Rapinoe (c)-1	Feb. 27, 2019 vs. Japan Chester, Pa.: 2-2 Nacher O'Hara (Sonnett) Dahlkemper Davidson Dunn Ertz Pugn (Press) Lavelle Heath Morgan (c)-1 (Lloyd) Rapinoe-1	Jan. 22, 2019 vs. Spain Alicante, Spain: 1-0 Naeher Sonnett (Davidson) Dahlkemper Sauerbrunn Dunn Ertz (Zerboni) Horan (Pugh) Lavelle (S. Mewis) Heath (McDonald) Morgan Rapinoe (c) (Press-1)	Jan. 19, 2019 vs. France Le Havre, France: 1-3 Naeher Sonnett (Lloyd) Dahlkemper Sauerbrunn Fox (Davidson) Brian Horan (S. Mewis) Dunn Pugh-1 Morgan (c) (McDonald) Press
	Nov. 13, 2018	Nov. 8, 2018	Oct. 17, 2018	Oct. 14, 2018	Oct. 10, 2018	Oct. 7, 2018
	vs. Scotland	vs. Portugual	vs. Canada *	vs. Jamaica *	vs. Trinidad & Tobago *	vs. Panama *
	Glasgow, Scotland: 1-0	Lisbon, Portugal: 1-0	Frisco, Texas: 2-0	Frisco, Texas: 6-0	Cary, N.C. 7-0	Cary, N.C.: 5-0
	Harris	Nacher	Naeher	Naeher	Naeher	Harris
	Sonnett (McDonald)	Fox (Lloyd)	Dunn (Short)	Dunn	O'Hara (Pugh)	Sonnett
	Dahlkemper	Dahlkemper	Sauerbrunn	Sauerbrunn	Dahlkemper	Dahlkemper (Horan)
	Sauerbrunn	Sauebrunn	Dahlkemper	Dahlkemper	Sauerbrunn	Mace
	Fox (Colaprico)	Dunn	O'Hara	O'Hara	Dunn-1	Short
	Ertz	Sullivan (Colaprico)	Lavelle-1 (Lloyd)	Lavelle (Sonnett)	Ertz	Ertz (Lavelle)
	Lavelle	Lavelle (Ertz)	Ertz	Ertz-1 (Brian)	Lavelle-2 (Lloyd)	S. Mewis-1
	Dunn	Horan	Horan	Horan	Horan-1	Brian
	Pugh	Pugh (Sonnett)	Heath (Pugh)	Heath-2	Heath-1	Pugh
	Lloyd (c) (S. Mewis)	McDonald-1 (Morgan)	Morgan (c)-1	Morgan-2	Morgan (c)-2 (S. Mewis)	Lloyd (c)-3
	Morgan-1 (Long)	Rapinoe (c)	Rapinoe	Rapinoe (c)-1 (Press)	Rapinoe	Press-1
	Oct. 4, 2018 vs. Mexico * Cary, N.C. 6-0 Naeher O'Hara (Sonnett) Dahlkemper Sauerbrunn Durn Lavelle (Lloyd) Horan Heath-1 (Pugh) Morgan-2 Rapinoe (c)-2	Sept. 3, 2018 vs. Chile San Jose, Calif.: 4-0 Harris O'Hara (Dunn) Davidson Short Suerbar Lavelle (Horan) Zerboni (Brian) Pugh-1 (Lloyd-2) Morgan (c) Heath-1 (Rodriguez)	Aug. 31, 2018 vs. Chile Carson, Calif.: 3-0 (06) Naeher Sonnett Davidson-1 Dunn (Osco) Lavelle (Brian) Horan (Zerboni) Press (c)-1 Morgan (Lloyd) Heath (Pugh)	Aug. 2, 2018 vs. Brazil Bridgeview, III.: 4-1 Naeher Sonnett Davidson Dumn (Dahlkemper) Dumn (Dahlkemper) Dumn (Dahlkemper) Horan Heath-1 (Short) Morgan (c)-1 (Press) Rapinoe (Lloyd)	July 29, 2018 vs. Australia East Hartford, Conn.: 1-1 Naeher Sonnett (Short) Dahlkemper (Lavelle) Dunn (Lloyd) Horan-1 Brian (Zerboni) Heath (Press) Morgan (c) Rapinoe	July 26, 2018 vs. Japan Kansas City, Kansas: 4-2 Naeher Davidson Durin Durin Durin Durin Durin Durin Durin Durin Durin Horan (S. Mewis) Brian (Zerboni) Press (Heath) Morgan (ch-3 (Lloyd) Rapinoe-1 (Short)

7/2/20 6:14 AM

ALL-TIME RESULTS AND LINEUPS

۲

June 12, 2018 vs. China PR Cleveland, Ohio: 2-1 Harris Huerta (Mathias) Sauerbrun Dunn Ertz (Horan) Ertz (Horan) Brian (Long) Press Morgan (c) (Heath-1) Rapinoe-1 (Lloyd)	June 7, 2018 vs. China PR Sandy, Utah: 1-0 Naeher Sauetbrunn Dahlkemper (Press) Davidson Dunn Ertz (Long) Horan (S. Mewis) Zerboni McCaskill (Huerta) Morgan (c)-1 (Rodriguez) Rapinoe (Lloyd)	April 8, 2018 vs. Mexico Houston, Texas: 6-2 Campbell (Harris) Sonnett (Huerta) Sauerbrunn Davidson (Mace) Dunn Brian (Long) Horan-1 (Hanson) Lioyd (c)-1 Pugh-1 (McGrady) Morgan-2 Rapinoe-1	April 5, 2018 vs. Mexico Jacksonville, Fla.: 4-1 Naeher Dahikemper Davidson Dunn Sullivan (Lloyd-1) Brian (Long) Horan Pugh-1 (Sauerbrunn) Morgan (c)-2 (Hatch) Rapinoe (McCaskill)	March 7, 2018 vs. England Orlando, Fla.: 1-0 (0G) Naeher Danikemper Dahikemper Davidson Dunn Long (Huerta) Horan (Brian) Lioyd (c) Pugh (Williams) Morgan Rapinoe (McCaskill)	March 4, 2018 vs. France Harrison, N.J.: 1-1 Naeher Davikemper Davikson O'Hara Sullivan (Lloyd) Brian Horan (McCaskill) Pugh-1 (Dunn) Morgan (c) Rapinoe (Williams)	USWNT WNT
March 1, 2018 vs. Germany Columbus, Ohio: 1-0 Naeher Danidson T. Smith Danidson O'Hara (Short) Ertz (McCaskill) Horan Lloyd (c) (Brian) Pugh (Williams) Morgan (Long) Rapinoe-1 (Sonnett)	Jan. 21, 2018 vs. Denmark San Diego, Calif.: 5-1 Nachere T. Smith (Sonnett) Dahlkemper (Lloyd) Davidson O'Hara Ertz-1 Horan Sullivan (McCaskill) Pugh-2 (Williams) Morgan (c)-1 (Press) Rapinoe (Dunn-1)	Nov. 12, 2017 Canada San Jose, Calif.: 3-1 Naeher T. Smith (Short) Sauerbrunn (c) Dahlkemper O'Hara Ertz-1 (Sullivan) Horan S. Mewis (Lloyd-1) Press (Williams) Morgan-1 Rapinoe	Nov. 9, 2017 Canada Yancouver, Canada: 1-1 Naeher O'Hara Sauerbrunn (c) Dahlkemper Short (T. Smith) Ertz (Sullivan) Horan S. Mewis (Lloyd) Williams (Long) Morgan-1 Rapinoe (Press)	Oct. 22, 2017 Korea Republic Cary, N.C. 6-0 Harris (Campbell) Hiuerta Sauerbrunn (Zerboni) Dahlkemper Short (Lloyd) Ertz-1 Horan S. Mewis-2 (Long-1) Williams-1 Worgan (Dunn) Press-1 (Rapinoe)	Oct. 19, 2017 Korea Republic New Orleans, La.: 3-1 Nacher Dahlkemper Sauerbrunn (c) Short (Huerta) Ertz-1 Sullivan (Horan) S. Mewis (Lloyd) Pugh (Williams) Morgan-1 (Press) Rapinoe-1 (Dunn)	HISTORY WO
Sept. 19 2017 vs. New Zealand Cincinati, Ohio: 5-0 Naeher Short Dahlkemper O'Hara S. Mewis (Brian) Erz Lavelle (Horan-1) Rapinoe (Morgan-2) Press (Williams-1) Pugh (Heath)	Sept. 15 2017 vs. New Zealand Commerce City, Colo: 3-1 Nacher T. Smith (Huerta) Sauerbrunn Dahlkemper O'Hara (c) (Short) Ertz-2 S. Mewis (Long) Horan (Brian) Pugh (Dunn) Morgan-1 Rapinoe (Press)	Aug. 3, 2017 vs. Japan Carson, Calif.: 3-0 Nacher Sauerbrunn Dahlkemper O'Hara (T. Smith) Ertz (Long) S. Mewis Lloyd (c) (Horan) Pugh-1 (Williams) Press (Morgan-1) Rapinoe-1 (Leroux)	July 30, 2017 ys. Brazil San Diego, Calif.: 4-3 Naeher T. Smith (Ertz-1) Dahlkemper Short (Leroux) O'Hara Sauerbrunn S. Mewis-1 (Long) Lloyd (c) Dunn (Pugh) Morgan (Press-1) Rapinoe-1 (Williams)	July 27, 2017 ys. Australia Seattle, Wash.: O-1 Nacher T. Smith Sauerbrunn (c) Dahlkemper Short Pugh (Dunn) Long S. Mewis Rapinoe Horan (Lloyd) Press (Morgan)	June 11, 2017 vs. Norway Sandefjord, Norway: 1-0 Naeher O'Hara (Ertz) Sauerbrunn (c) Short Dahlkemper Lavelle (Lloyd) Long S. Mewis Klingenberg (Horan) Dunn Press-1	IRLD CUP HIST
June 8, 2017 vs. Sweden Gothenburg, Sweden: 1-0 Nacher O'Hara (Ertz) Sauerbrunn Short, Klingenberg (Dahlkemper) Long (Rapinoe) Long S. Mewis Pugh Lloyd (c) (Horan) Dunn (Press)	April 9, 2017 vs. Russia Houston, Texas: 5-1 Harris (Campbell) O'Hara (Oyster) Sauerbrunn Suerbrunn Klingenberg Lavelle-1 (Press) Long S. Mewis Pugh (Rapinoe) Lloyd (c)-1 (Morgan) Dunn-2 (Williams)	April 6, 2017 vs. Russia Frisco, Texas: 4-0 Nacher Pugh (Rodriguez) S. Mewis Sauerbrunn O'Hara (Oyster) Klingenberg (Krieger) Lloyd (c) (Morgan) Short Lavelle (Rapinoe) Dunn-2 (Press) Long-2	March 7, 2017 ys. France Washington, D.C.: 0-3 Naeher Long Short Lavelle (Pugh) S. Mewis (Horan) Brian (Johnston) Heath Lloyd (c) (0'Hara) Williams (Morgan) Press (Dunn)	March 4, 2017 ys. England Harrison, N.J.: 0-1 Harris Sauerbrunn Johnston Krieger Dunn (Williams) S. Mewis (Long) Horan (Brian) Lavelle Lloyd (c) (Heath) Pugh Morgan (Press)	March 1, 2017 ys, Germany Chester, Pa.: 1-0 Naeher Sauerbrunn Long Short Dunn (Pugh) Brian S, Mewis Heath Lloyd (c) Williams-1 (Morgan) Press (Horan)	ORY PROGRA
Nov. 13, 2016 vs. Romania (06) Carson, Calif.: 5-0 Naener Naener Stort (Kirewis-1) Short (Kireger) Ohai (Morgan) Suilivan Brian-1 Heath Dunn-1 (Horan) Williams (Johnston) Press-1	Nov. 10, 2015 vs. Romania (06) San Jose, Calif.: 8-1 Harris Sonotrunn (c) (Johnston) Short Ohai (S. Mewis) Sullivan (O'Hara) Brian-1 (Horan) Heath-1 Dunn Press-3 (Morgan-2) Williams (McDonald)	Oct. 23, 2016 vs. Switzerland Minneapolis, Minn.: 5-1 Harris Songtorunn (Dahlkemper) O'Hara (Press-1) Sullivan Brian (S. Mewis) Dunn-1 (Ohai-1) Heath Lloyd (c)-2 (Horan) Williams	Oct. 19, 2016 vs. Switzerland Sandy, Utak: 4-0 Naeher (Press-1) Long (Dahlkemper) Sauerbrunn Heath-1 (Hatch) Sullivan (S. Mewis-1) Brian Horan (Williams-1) Short Lloyd (c) (O'Hara) Dunn	Sept. 18, 2016 vs. Netherlands Atlanta, Ga.: 3-1 Nacher (rieger) Sauerbrunn Sauerbrunn Johnston (Sonnett) Johnston (Sonnett) Horan (Rapince) Long-1 Brian (S. Mewis) Heath Lloyd-1 (c) Morgan (Press)	Sept. 15, 2016 vs. Thailand Columbus, Dhio: 9-0 Harisa Sauerbrunn Johnston (Dunn) Krieger (Klingenberg) Long (Sonneth) S. Mewis (Horan) Lloyd-3 O'Reilly (c)-1 Press-1 (Morgan-2) Heath-1 (Rapinoe)	MS COMPETI
Aug. 12, 2016 vs. Sweden ++ Brasilia, Brazil: 1-1 (3.4 Pks) Solo O'Hara (Rapinoe, Press) Johnston Sauerbrunn Kingenberg Houtonn Brian Lloyd (c) Heath Morgan-1 Pugh (Horan)	Aug. 9, 2016 vs. Colombia ++ Manaus, Brazil: 2-2 Solo Krieger Sauerbrunn Engen Orrian (Long) Horan Horan Lloyd (c) (Morgan) Rapinoe (Pugh-1) Press Dunn-1	Aug. 6, 2016 vs. France ++ Belo Horizonte, Brazil: 1-0 Solo O'Hara Engen Sauerburn Kungenberg (Press) Lora Lora Lora Lora Lora Lora (Krieger) Morgan Heath	Aug. 3, 2016 vs. New Zealand ++ Beio Horizonte, Brazil: 2-0 Solo O'Hara Johnston Sauerbrunn Hingenberg Brig, (Horan) Lioyd (c)-1 Pugh (Dunn) Morgan-1 (Press) Heath	July 22, 2016 vs. Costa Rica Kansas City, Kansas: 4-0 Solo (Nacher) O'Hara Johnston Sauerbrunn (Engen) Horgenberg (Krieger) Horgen (Brian) Lloyd (c)-1 Pugh-1 (Heath) Morgan (Press-1 Dunn-1	July 9, 2016 vs. South Africa Chicago, Ill.: 1-0 Solo O'Hara (O'Reilly) Johnston (Engen) Johnston (Engen) Sauerbrunn Kingenberg Pres Pres Horan (Lloyd) Dunn-1 Morgan (Krieger) Pugh (S. Mewis)	TIONS U.S. HR
June 5, 2016 vs. Japan* Cleveland, Ohio: 2-O Solo O'Hara Johnston-1 Johnston-1 Sauerbrunn (c) Kauerbrunn (c) Press Dunn (Krieger) Morgan-1 Heath **Match abandonded after 76 min.	June 2, 2016 vs. Japan Commerce City, Colo.: 3-3 Solo O'Hara Johnston Sauerbrunn (c) Klingenberg (Krieger) Brian (Horan-1) Long Pugh Dunn (Press) Morgan-2 Heath (S. Mewis)	April 10, 2016 vs. Colombia Chester, Pa: 3-0 Naeher Heath Johnston-2 Sauerbrunn (Engen) Klingenberg (0'Hara) Horan (Long) Lloyd (c) (Krieger) Press-1 Dunn Pugh	April 6, 2016 vs. Colombia East Hartford, Conn.: 7-0 Solo O'Hara (O'Reilly) Sauerbrunn (Sonnett) Johnston (Engen) Klingenberg (Krieger) Long-2 Horan (S. Mewis) Lloyd (c) Pugh-1 (Press) Dunn-1 Heath-1	March 9, 2016 vs. Germany Boca Raton, Fla.: 2-1 Solo Krieger (O'Hara) Engen Sauerbrunn Klingenberg (Johnston) S. Mewis-1 (Horan) Brian Press (Pugh) Lloyd (c) Dunn (Heath) Morgan-1	March 6, 2016 vs. France Nashville, Tenn.: 1-0 Solo O'Hara (Press) Johnston Sauerbrunn (c) Klingenberg Brian Horan (Dunn) Heath Lloyd Pugh (Engen) Morgan-1	HISTORY & INFO



۲

ALL-TIME RESULTS AND LINEUPS

* * * *	March 3, 2016 vs. England Tampa, Fla.: 1-0 SOINera (Kreger) Sonnett Sauerbrunn Klingenberg (Engen) Brian Horan (Press) Heath Lloyd (c) Pugh (Dunn-1) Morgan (Johnston)	Feb. 21, 2016 vs. Canada + Houston, Texas: 2-0 SO'Hara Johnston Sauerbrunn Klingenberg Brian Horan-1 (Dunn) Heath-1 Lloyd (c) Pugh (Sonnett) Morgan (Press)	Feb. 19, 2016 vs. Trinidad & Tohago + Houstoon, Texas: 5-0 SO'Hara Johnston Sauerbrunn Klingenberg Brian Horan (S. Mewis) Heath-1 Lloyd-1 (c) (Dunn) Pugh (Press) Morgan-3	Feb. 15, 2016 vs. Puerto Rico (06) + Frisco, Texas: 10-0 Nother Sonnett Krieger Hinkle McCaffrey S. Mewis-1 Lloyd (c-1 (Morgan) Pugh (Klingenberg) Press-1 (Brian) Dunn-4	Feb. 13, 2016 vs. Mexico + Hisco, Texas: 1-0 Stoger (Pugh) Johnston Sauerbrunn Klingenberg Brian Horan Dunn (Press) Lloyd-1 (c) Heath Moran (Hinkle)	Feb. 10, 2016 vs, Costa Rica + Frisco, Texas: 5-0 Stroger (Hinkle) Johnston (Press-1) Sauerbrunn Klingenberg Brian Horan Dunn-1 (Pugh) Lloyd-1 (c) Heath Morgan-2
	Jan. 23, 2016 vs. Republic of Ireland San Diego: 5-0 Solo Krieger Engen Klingenberg S. Mewis Horan (Hinkle) Lloyd-3 (Press) Dunn (O'Reilly) Morgan (c)-1 (Pugh-1) Heath (McCaffrey)	Dec. 16, 2015 vs. China PR New Orleans, La.: 0-1 Solo O'Hara (Hinkle) Sauerbrunn Johnston (Sonnett) Klingenberg (McCaffrey) O'Reilly (Dunn) Brian Uoyd Heath Wambach (c) (Press) Worgan (Horan)	Dec. 13, 2015 vs. China Glendale, Ariz.: 2-0 Naeher Krieger (Hinkle) Sauerbrunn Johnston Klingenberg Brian (Sonnett) Dunn-1 (O'Reilly) Horan Heath (McCaffrey) Lloyd (c) (Wambach) Morgan (Press-1)	Dec. 10, 2015 vs. Trinidad & Tohago San Antonio, Texas: 6-0 Solo O'Hara (Hinkle) Johnston Sauerbrunn Klingenberg (Krieger) Brian (Sonnett) Horan-1 Lloyd (c)-1 (Wambach) Dunn Morgan-1 (Press-3) Heath (McCaffrey)	Oct. 25, 2015 ys. Brazil Orlando, Fla.: 3-1 Solo Krieger (Lewandowski) Sonnett Sauerbrunn Chalupny (Klingenberg) Dunn-1 (Rapinoe) Holiday (c) (Lloyd) Brian Heath (McCaffrey-1) Horan (Rodriguez) Morgan-1	Oct. 21, 2015 vs. Brazil Seattle, Wash.: 1-1 Solo O'Hara (Hinkle) Sauerbrunn Johnston Klingenberg (O'Reilly) Dunn (S. Mewis) Boxx Spearman (c) (Heath) Brian Rapinoe Lloyd-1 Morgan
ï	Sept. 20, 2015 vs. Haiti Birmingham, Ala.: 8-0 Birmingham, Ala.: 8-0 O'Hara Rampone (c) Johnston-1 (Engen) Klingenberg (O'Reilly-1) Sauerbrunn (Boxx) Brian Dunn-1 Lloyd-3 (Rodriguez-1) Rapinoe (Krieger) Morgan-1	Sept. 17, 2015 vs. Haiti Detroit, Mich.: 5-0 Solo (Harris) O'Hara (Krieger) Johnston Sauerbrunn Klingenberg Dunn-1 Brian (Holiday) Heath (Rampone) Press-1 (O'Reilly) Lloyd-3 (c) Morgan (Wambach)	Aug. 19, 2015 vs. Costa Rica Chattanooga, Tenn. 7-2 (og) Solo (Naeher) O'Hara Sauerbrunn Chalupny (c) O'Reilly-2 (Rodriguez) Holiday Heath (Boxx) Rapinoe (Klingenberg) Lloyd-2 (Press) Wambach-1 (Morgan-1)	Harris (Solo) Krieger Johnston-1 (Engen-1) Rampone (c) Klingenberg-1 O'Reilly-2 Boxx (Brian) Lloyd (Wambach) Prapinoe (Heath) Press-3	July 5, 2015 vs. Japan ** Vancouver, Canada: 5-2 Solo Krieger Sauerbrunn Johnston Klingenberg Holiday-1 Brian Lloyd (c)-3 Rapinoe (0'Hara) Morgan (Rampone) Heath-1 (Wambach)	June 30, 2015 vs. Germany ** Montreal, Canada: 2-0 Solo Solo Sauerbrunn Johnston Klingenberg Holiday Brian Lloyd-1 (c) Rapinoe (Wambach) Morgan (Leroux) Heath (0'Hara-1)
M MEUIA GUIU	June 26, 2015 vs. China PR ** Ottawa, Canada: 1-0 Solo Ottawa, Canada: 1-0 Solo Sauerbrunn Klingenberg O'Hara (Press) Brian Uoyd-1 (c) Heath Rodriguez (Wambach) Morgan (O'Reilly)	June 22, 2015 vs. Colombia ** Edmonton, Canada: 2-0 Solo Krieger (Chalupny) Johnston Sauerbrunn Klingenberg Rapiroe (Press) Holiday Lloyd-1 Heath Morgan-1 Wambach (c) (Brian)	June 16. 2015 vs. Nigeria ** Vancouver, Canada: 1-0 Solo Xolo Solo Sauerbrunn Klingenberg Rapiroe (Boxx) Holiday Lloyd Heath (Rampone) Morgan (Leroux) Wambach (c)-1	June 12, 2015 vs. Sweden ** Winnipeg, Canada: 0-0 Solo Solo Solo Solo Solo Solo Sauerbrunn Johnston Klingenberg Brian (Rodrigue2) Holiday Lloyd (c) Rapinoe Press (Wambach) Leroux (Morgan)	June 8, 2015 vs. Australia ** Winnipeg, Canada: 3-1 Solo Solo Sauerbrunn Johnston Klingenberg Press-1 (Heath) Holiday Lloyd Rapinoe-2 (Brian) Leroux (Morgan) Wambach (c)	May 30, 2015 vs. Korea Republic Harrison, N.J.: 0-0 Solo Krieger (Chalupny) Johnston (Rampone) Sauerbrunn Klingenberg (O'Hara) Brian Holiday (Heath) Lloyd Press Leroux (O'Reilly) Wambach (c) (Rodriguez)
NAIJUNAL IEF	May 17, 2015 vs. Mexico Carson, Calif.: 5-1 Solo Xrieger (O'Hara) Johnston (Rampone) Sauerbrunn (Engen) Brian Holiday (Heath) Lloyd (c) Rapinoe Leroux-2 Press (Wambach-2)	May 10, 2015 vs. Republic of Ireland San Jose, Calif.: 3-0 Solo Xireger (Chalupny) Johnston-1 Sauerbrunn Klingenberg (O'Hara) Press Holiday (O'Reilly) Lloyd (Boxx) Rapinoe (c) (Brian) Rodriguez (Leroxu) Wambach-2	April 4, 2015 vs. New Zealand St. Louis, Mo.: 4-0 Solo Xirieger (O'Hara) Johnston-1 Sauerbrunn Klingenberg-1 (Chalupney-1; Holiday Lloyd (c) Press (Heath) Rapinoe (Brian-1) Rodriguez (Leroux) Morgan (Wambach)	March 11, 2015 vs. France Faro, Portugal: 2-0 Solo Solo Solour Johnston-1 Klingenberg (Wambach) Lloyd (c) Holiday Brian (Boxx) Press-1 ((Leroux) Rodriguez (O'Hara) Morgan (Rapinoe)	O'Reilly (Holiday) Chalupny Brian (Boxx) Heath (Press) Morgan (Leroux)	March 6, 2015 vs. Switzerland WR de San Antonie, Portugal: 3-0 Solo Solo Sauerbrunn Johnston Krieger (O'Hara) Lloyd (c) Holiday (Boxx) Brian (O'Reilly) Rapinoe (Rodriguez-1) Press (Heath) Morgan-1 (Wambach-1)
IC NIJINION OZ	March 4, 2015 vs. Norway VR de San Antonio, Portugal: 2-1 Solo Krieger Sauerbrunn Johnston Chalupny (Klingenberg) Lloyd-2 Holiday (Rapinoe) Brian Press (Heath) Morgan (Leroux) Wambach (c) (Robriguez)	Harris Krieger Engen Sauerbrunn Klingenberg (Dunn) Press (O'Hara) Brian Holiday Lloyd Wambach (c)	Feb. 8, 2015 ys. France Lorient, France: 0-2 Harris Kilingenberg Engen Sauerbrunn Chalupney (Krieger) Heath (Rodriguez) Brian (Wambach) Hodd (c) Press Morgan	Dec. 21, 2014 ys. Brazil. Brasilia, Brazil: 0-O Solo Kilingenberg Rampone (c) Sauerbrunn Chalupny (Krieger) Brian Lloyd Holiday Heath (0'Reilly) Wambach (Rodriguez) O'Hara (Rapinoe)	Dec. 18, 2014 vs. Argentina Brasilta, Prazilt. 7-0 Nacher Sauerbrunn Engen Chalupny (0'Reilly) Holiday (0'Hara) Brian Lloyd-3 Heath (Rapinoe) Wambach (c) (Leroux) Press-4	Dec. 14, 2014 ys. Brazil. Brasilia, Brazil: 2-3 Solo Kilingenberg Rampone (c) Sauerbrunn Chalupny (Krieger) Holiday (Brian) Lloyd-1 Wambach Rapinoe-1 (Press) Leroux (S. Mewis) Heath
U.S. SUUCER 2U	Dec. 10, 2014 vs. China Brasilia, Brazil: 1-1 Solo Krieger Rampone (c) Sauerbrunn Klingenberg (O'Hara) Holiday (Johnston) Lloyd-1 Rapinoe (Wambach) Press Leroux Heath (O'Reilly)	Oct. 26, 2014 vs. Costa Rica Chester, Pa.: 6-0 Solo Klingenberg Rampone (c) Sauerbrunn Krieger Holiday Brian (Leroux-1) Lloyd-1 Press (O'Reilly) Wambach-4 Rapinoe (Heath)	Oct. 24, 2014 vs. Mexico Chester, Pa.: 3-0 Solo Krieger Rampone (c) Engen Holiday (O'Reilly) Lidyd-2 Rapinoe (Brian) Heath Leroux (Wambach) Press-1	Oct. 20, 2014 vs. Haiti Washington, D.C.: 6-0 Harris O'Hara Rampone (c) Engen Klingenberg-1 Holiday Lloyd-1 Lloyd-1 Rapinoe (O'Reilly) Press-1 Wambach-2 (Leroux) Heath (Brian-1)	Oct. 17, 2014 vs. Guatemala Bridgeview, III.: 5-0 Solo Krieger (O'Hara) Sauerbrunn Engen-1 Klingenberg (Rodriguez) Holiday Lloyd (c)-1 Rapinoe-1 Leroux Morgan (Press) Heath-2	Oct. 15. 2014 vs. Trinidad & Tobago Kansas City, Kan.: 1-0 Solo Krieger Sauerbrunn Rampone (c) Kilingenberg Holiday Lloyd Rapinoe (Rodriguez) Press (Leroux) Wambach-1 (O'Reilly) Morgan



ME RESULTS AND LINELIP - 11

۲

ALL-TIME RESULTS AND LINEUPS						
Sept. 18, 2014 vs. Mexico Rochester, N.Y.: 4-0 Solo (c) O staracrunn Rampone Klingenberg (Dunn) Holiday (Johnston) Lloyd Holiday (Johnston) Lloyd Rapinoa-1 (Wambach) Leroux (Press) Rodriguez-1 (Morgan-1) Heath-1 (O'Reilly)	Sept. 13, 2014 vs. Mexico Sandy, Utah: 8-0 (06) Solo Cauebrunn (Engen-1) Rampone (c) Klingenberg Holiday Lloyd (Brian) Rapinoe (Leroux-1) Press (0'Reilly-1) Wambach-2 (Heath) Morgan-2	Aug. 20, 2014 vs. Switzerland Gary, N.C. 4-1 Sop Kristerbrunn (Johnston) Rampone (c) Dunn Holiday (Long) Rapinoe-1 (Brian) Leroux (Wambach-1) Morgan (O'Reilly) Press-1	June 19, 2014 vs. France East Hartiori, Conn.: 2-2 Harris Kage development Engen (Rampone) Klingenberg (O'Hara) Long (Heath Long (Heath) Holiday O'Reilly (Morgan-2) Leroux (Rodriguez) Press	June 14, 2014 vs. France Tampa, Fla.: 1-0 Soo Krieger Kampone Sampone Cox Loyd Lloyd Holiday (c) Press Leroux-1 (0'Reilly) Heath (Morgan)	May 8, 2014 vs. Canada Winnipeg, Canada: 1-1 Sio Krigger Sauerbrunn Klingenberg (Dunn) Lloyd Brian (Long) Holiday O'Reilly Wambach (c) (Press) Leroux-1	USWNT WW
April 10, 2014 vs. China PR Solo Diego, Calif.: 3-0 Solo Diego, Calif.: 3-0 Solo Calif.: 3-0 Sauerbrunn (c) Klingenberg Brian (Wambach) Lloyd-2 Rapinoe (Heath) O'Reilly (Press) Holiday (O'Hara) Leroux-1 (Rodriguez)	April 6, 2014 vs. China PR Gommerce City, Colo.: 2-0 Golo (Loyden) Krieger Sauerbrunn Engen Klingenberg Brian Holiday-1 (Rapinoe-1) Lloyd (Heath) O'Reilly (c) (Rodriguez) Leroux Press (Wambach)	March 12, 2014 vs. Korea DPR Parohal, Portugal: 3-0 Krieger Sauerbrunn Van Hollebeke Klingenberg (O'Hara) Rapinoe Brian Lloyd Heath (O'Reilly-1) Rodriguez (Press) Wambach (c)-2	March 10, 2014 vs. Denmark Albufeira, Portugal: 3-5 Volo Klingenberg (O'Hara) Rampone (c) Engen Cox (Wambach) O'Reitiy (Rapinoe-1) S. Mewis (Sauerbrunn) Lloyd K. Mewis (Hagen) Press-1 Leroux-1	March 7, 2014 vs. Sweden Albueira, Portugal: 0-1 Klinger Rampone (c) Sauberbruun Klingenberg (0'Hara) O'Reilly Brian (S. Mewis) Lloyd Rapinoe (K. Mewis) Rodriguez (Press) Wambach (Hagen)	March 5, 2014 vs. Japan Polo Kolo Krieger Sauerbrunn (c) Engen Cox O'Reilly (Heath) Brian (K. Mewis) Lloyd Rapinoe Press Leroux-1	THISTORY W
Feb. 13, 2014 vs. Russia Atlanta, 6a.: 8-0 (2 06) Solo (Loyden) Krieger (Sauerbrunn) Engen Van Hollebeke O'Hara (K. Mewis) O'Reilly-1 Brian-1 (Holiday-1) Lloyd Rapinoe Rodriguez-1 (Leroux) Wambach (c)-1 (Press-1)	Feb. 8, 2014 vs. Russia Boca Raton, Fla.: 7-0 W Solo Krieger Sauerbrunn (Van Hollebeke) Rampone (c) Cox (Rapinoe, 74) O'Reilly-1 (Tymrak) Lloyd-2 Holiday K. Mewis Press-2 (Rodriguez) Leroux-1 (Wambach-1)	Jan. 31, 2014 ys. Canada Frisco, Texas: 1-0 W Solo Krieger Sauberbrunn Engen (Rampone) Cox O'Reilly Brian Holiday Rapinoe (Rodriguez) Leroux-1 Wambach (c) (Press)	Nov. 10, 2013 ys. Brazil Orlando, Fla.: 4-1 Solo Robinson Rampone (c) (Van Hollebeke) Sauerbrunn Cox (Tymrak-1) O'Reilly Brooks (Averbuch) Lloyd K. Mewis Leroux-2 (Morgan) Wambach-1 (Horan)	Oct. 30, 2013 ys. New Zealand Columbus, Ohio: 1-1 Solo Kampone (c) (Van Hollebeke) K. Mewis Averbuch (Lloyd) Rapinoe Holiday O'Reilly Wambach Leroux-1 (Press)	Oct. 27, 2013 vs. New Zealand San Franisco. Calif. 4-1 Solo (Barnhart) Krieger Van Hollebeke Sauerbrunn (Rampone) Klingenberg O'Reilly-1 Lloyd-1 Holiday (K. Mewis) Rapinoe-1 (Leroux) Press-1 Wambach (c)	DRLD CUP HIST
Oct. 20, 2013 vs. Australia San Antonio, Texas: 4-0 Solo Dunn Engen (Van Hollebeke) Sauerbrunn Klingenberg O'Reilly Lloyd-1 Holiday-1 (Brian) Leroux (Press-1) Morgan Wambach (c)-1	Sept. 3, 2013 vs. Mexico Washington, D.C.: 7-0 Solo (Barnhart) Dunn (Robinson) Rampone (c) (Van Hollebeke-1) Sauerbrunn K. Mewis O'Reilly Lloyd (Averbuch) Holiday Tymrak (Brian-1) Leroux-4 Wambach-1	June 20, 2013 vs. Korea Republic Harrison, N.J. 5-0 Solo (Loyden) Dunn Rampone (c) (Sauerbrunn) Engen Klingenberg (O'Hara) O'Reilly Lloyd Holíday-1 (Averbuch) Rapinoe Morgan (Leroux) Wambach-4 (Press)	June 15, 2013 vs. Korea Republic Foxborough, Mass. 4-0.1 Barnhart (Solo) Rampone Van Hollebeke (c) (Krieger) Sauerbrunn K. Mewis-1 O'Reilly Lloyd-1 (Averbuch) Holiday-1 (Brian) Heath Leroux (Wambach-1) Morgan	June 2, 2013 ys. Ganada Toronto, Canada: 3-0 Barnhart Krieger Rampone (c) Engen Dunn (K. Mewis) O'Reilly Lloyd Holiday Heath (Leroux-1) Morgan-2 (Press) Wambach	April 9, 2013 vs. Netherlands The Hague, Neth: 3-1 Harrise, Neth: 3-1 Krieger Van Hollebeke (c.) Sauerbrunn O'Hara (Morgan) O'Reilly (Klingenberg) Averbuch (Holiday) Johnston Heath-1 Press-2 Leroux	FORV PROGRA
April 5, 2013 vs. Germany Offenbach, Germany: 3-3 Barnhart Dunn Rampone (c) Engen K. Mewis O'Reilly (Heath, 77) Boxx O'Reilly (Heath, 77) Boxx Cheney Rapinoe-1 Warmbach-1 (Leroux)	March 13, 2013 ys. Germany Faro, Portugal: 2-0 Barnhart Krieger (Dunn) Van Hollebeke Engen O'Hara Press (Wambach) Boxx (c) Averbuch (Sauerbrunn) Heath (K. Mewis) Morgan-2 Leroux	March 11, 2013 vs. Sweden Lagos, Portugal: 1-1 Harris Sauerbrunn Rampone (c) O'Hara O'Reilly (Press) Boxx (Engen) Heath (Averbuch) Rapinoe Morgan-1 Wambach (Leroux)	March 8, 2013 vs. China PR Albufeira, Portugal: 5-0 Barnhart Krieger-1 Sauerbrunn (c) Engen-1 K. Mewis Heath Averbuch Press-1 (Horan) Rapinoe-1 Leroux-1 Morgan (O'Reilly)	March 6, 2013 ys, lecland Albufeira, Portugal: 3-0 Loyden Dunn Van Hollebeke (c)-1 Rampone O'Hara O'Reilly Boxx-1 Lloyd (Press) Holiday Morgan Wambach-1	Feb. 13, 2013 vs. Scotland Mastiville, Tenn; 3-1 Solo Krieger (Dunn) Engen Buehler O'Hara (Lindsey) O'Reilly Boxx (Lloyd) Holiday Rapinoe-1 Leroux (Heath) Wambach (c)-1 (Press-1)	NMS COMPETI
Feb. 9, 2013 vs. Scotland Jacksonville, Fla.: 4-1 Lyden (Barnhart) Kleger Sauerbrunn (Johnston) O'Hørren (Johnston) O'Høres-2 (K. Mewis) Boxx-1 (Averbuch) Lloyd Heath Morgan (Leroux-1) Wambach (Cheney)	Dec. 15, 2012 vs. China PR Borg Raton, Fla.: 4-1 Sevential Seventrunn) LePeilbet (Sauerbrunn) Buehler O'Hara O'Reilly (Heath) Box O'Reilly (Heath) Box Horgan (Cheney) Wambach-2 (Rodriguez)	Dec. 12, 2012 vs. China PR Houston, Taxas: 4-0 Sourchard, Standard Mitts (Brahler) Mitts (Brahler) Mitts (Brahler) Sauerbrun Lefeilbert Lloyd-1 Cheney (Boxc) Heath (Rapinoe) Morgan (Rodriguez-1) Warmbach-2 (Leroux)	Dec. 8, 2012 vs. China PR Detroit, Mich.: 2-0 SePeilbet (Mitts) Hampone Buehler O'Hara (Sauerbrunn) Rapinoe (O'Reilly) Box Cheney (Leroux-1) Rodriguez (O: (Heath) Wambach (Morgan)	Dec. 1, 2012 vs. Republic of Ireland Glendale, Ariz. 2-0 Wits (Byden, Barnhart) Mits (Byden, Barnhart) Mits (Byden, Barnhart) Sauerbrunn LePeilbet Rapinoe-1 (Rodriguez) Box Dox Deney Morgan-1 (Leroux) Wambach (c)	Nov. 28, 2012 vs. Republic of Ireland Portland, Ore.: 5-0 Witts (arrhart) Mitts (arrhart) Buehler Sauerbrunn Rapinoe (Rodriguez) Lloyd Cheney Heath (O'Reilly) Morgan 3 (Leroux-2) Wambach (Boxx)	TIONS U.S. HI
Oct. 23, 2012 vs. Bermany Est Hanfford, Conn.: 2-2 Sauerbrunn Rampone (c) O'Hara (Buehler) O'Reilly (Heath-1) Box (Ioyd Rapinoe (Cheney) Morgan Wambach-1	Oct. 20, 2012 vs. Germany Bolgoview, III.: 1-1 Nitts (LePeilbet) Rampone (c) Buehler O'Hara (Sauerbrunn) Rapinoe (O'Reilly) Boxx (Rodriguez) Cheney (Lloyd) Heath Morgan Wambach-1 (Leroux)	Sept. 19, 2012 vs. Australia Solio LePeilbet (Mitts) Rampone (c) Buehler O'Hara (Sauerbrunn) O'Reilly-1 (Rapinoe) Lloyd O'Reilly-1 (Rapinoe) Cheney (Box-1) Heath (Rodriguez) Morgan-2 (Leroux-1) Wambach-1	Sept. 16, 2012 vs. Australia Galom, Calif.: 2-1 LePeilbet (Witts) Rampone (c) (Buehler) Sauerbrunn O'Hara Rapinoe (O'Reiily) Lloyd (Boxx-1) Cheney Heath Morgan-1 (Leroux) Wambach (Rodriguez)	Sept. 1, 2012 vs. Costa Rica Norchester, N.: 8-0 Solo (Loyden) LePeilbet (Mitts) Rampone (c) Buehler (Sauerbrunn) O'Hara Rapinoe-2 (Rodriguez) Lloyd-1 Boxx (O'Reilly-1) Heath Morgan-1 Wambach-2 (Leroux-1)	Aug. 9, 2012 vs. Japan ++ Solidom, England: 2-1 LePeilbet Rampone (c) Buehler (Sauerbrunn) O'Hara Rapinoe (Cheney) Boxx Lloyd-2 Heath Morgan Wambach	S. HISTORY & INFO



74 Aug. 6, 2012 vs. Canada ++ Manchester, England: 4-3 Aug. 3, 2012 vs. New Zealand ++ Newcastle, England: 2-0 July 31, 2012 vs. Korea DPR ++ July 28, 2012 vs. Colombia ++ July 25, 2012 vs. France ++ June 30, 2012 vs. Canada (OG) Glasgow, Scotland: 4-2 Solo LePeilbet Manchester, England: 1-0 Glasgow, Scotland: 3-0 Sandy, Utah: 2-1 Solo LePeilbet (Mitts) Solo LePeilbet Solo LePeilbet 3olo ∟ePeilbet (Leroux) Solo Mitts Rampone (c) Rampone (c) (Sauerbrunn) Rampone (c) Rampone (c) Rampone (c) Rampone (c) Buehler (Sauerbrunn) Buehler O'Hara O'Reilly (Heath) Buehler O'Hara (Leroux) Rapinoe Boxx (Lloyd) Buehler Buehler (Sauerbrunn) Buehler O'Hara Rapinoe (Leroux) Boxx (Lloyd-1) O'Hara Rapinoe-2 O'Hara Rapinoe (O'Reilly) O'Hara O'Reilly Lloyd Cheney (O'Reilly) Lloyd Lloyd Chenev (Rodriguez) Lloyd-1 Cheney (Rodriguez) Cheney Heath (O'Reilly) Morgan (Rodriguez-1) Wambach Chenev Chenev Heath Morgan-1 Wambach-1 Heath Morgan (Leroux-1) Wambach-1 Rapinoe (Heath) Morgan Wambach-1 Rapinoe-1 (Rodriguez) Morgan Wambach-1 (Leroux) Heath Morgan-2 (Rodriguez) Wambach-1 June 16, 2012 vs. Sweden Halmstad, Sweden: 3-1 May 27, 2012 vs. China PR (0G) Chester, Pa.: 4-1 April 3, 2012 vs. Brazil Chiba, Japan: 3-0 April 1, 2012 vs. Japan Sendai, Japan: 1-1 March 7, 2012 vs. Sweden Parchal, Portugal: 4-0 June 18, 2012 vs. Japan Halmstad, Sweden: 4-1 Solo LePeilbet (Leroux) Solo LePeilbet Solo LePeilbet (Mitts) Solo Mitts Solo LePeilbet (Cox) Barnhart LePeilbet Rampone (c) Buehler (Sauerbrunn) O'Hara (Leroux) Rampone (c) (Sauerbrunn) Buehler LePeilbet Rampone (c) (Sauerbrunn) Buehler O'Hara Rampone (c) (Sauerbrunn) Buehler O'Hara (Mitts) Rampone (c) Buehler O'Hara Rampone (c) Buehler O'Hara O'Hara Cheney Boxx (Heath) Lloyd O'Reilly (Rodriguez) Morgan-1 (Leroux) Wambach O'Reilly (Heath-1) Boxx (Lloyd) Cheney Rapinoe (Rodriguez) O'Reilly (Rodriguez) Rapinoe (Llovd) Cheney O'Reilly (Rapinoe) Cheney Boxx-1 Lloyd-1 (Heath) O'Reilly (Rapinoe) Morgan (Rodriguez-1) Wambach Boxx Cheney (O'Reilly) Boxx Lloyd (Cheney) Boxx Lloyd (Cheney) Heath (Rodriguez) Morgan-2 (Rodriguez) Wambach-2 Rapinoe Morgan-2 Wambach-1 Morgan-1 (Leroux) Wambach-1 Morgan-3 Wambach-1 (Leroux) Feb. 11, 2012 vs. New Zealand Frisco, Texas: 2-1 Solo (Barnhart) LePeilbet Jan. 29, 2012 vs. Canada + Vancouver, Canada: 4-0 March 5, 2012 March 2, 2012 Feb. 29, 2012 Jan. 27, 2012 vs. Costa Rica + vs. Norway Lagos, Portugal: 2-1 vs. Japan vs. Denmark Faro, Portugal: 0-1 Lagos, Portugal: 5-0 Vancouver, Canada: 3-0 Solo LePeilbet (Heath) Solo LePeilbet (Mitts) Solo LePeilbet Solo Mitts (Buehler) Solo O'Hara Rampone (c) Sauerbrunn Rampone (c) (Buehler) Buehler Buehler Sauerbrunn Rampone (c) O'Hara Buehler Buehler O'Hara (Cox) Cheney (O'Reilly) Rampone (c) O'Hara (Cox) O'Reilly (Rodriguez) Boxx (Lindsey) Rampone (c) O'Hara (Leroux) O'Reilly (Rodriguez) Rampone (c) LePeilbet O'Reilly (Rodriguez) O'Reilly (Rodriguez) Rodriguez (Leroux) Lindsey Boxx Llovd (Lindsev) Boxx Boxx Llovd (Rapinoe) Lloyd-1 Boxx (Rapinoe) Llovd Llovd-1 Llovd Heath (Rapinoe) Morgan (Leroux-1) Wambach-1 (Cheney) Cheney (Leroux-1) Morgan-2 Wambach-1 (Heath) Cheney (Lindsey) Morgan-2 Wambach Rapinoe Morgan-2 Wambach-2 (Cheney) Cheney Heath-1 (Morgan-1) Wambach Rodriguez (Rapinoe) Morgan Wambach (Leroux) Jan. 24, 2012 lan 22 2012 lan 20 2012 Nov 19 2011 Sent 22 2011 Sent 17 2011 vs. Dominican Republic + Vancouver, Canada: 14-0 vs. Canada Kansas City, Kan.: 1-1 Solo (Barnhart) vs. Mexico + Vancouver, Canada: 4-0 vs. Guatemala + Vancouver, Canada: 13-0 vs. Sweden Glendale, Ariz.: 1-1 vs. Canada Portland, Ore.: 3-0 Solo Solo Mitts Solo Barnhart Krieger (Mitts) Buehler Solo (c) (Loyden) Sauerbrunn (Mitts) Solo Krieger (Mitts) Buehler-1 Rampone (c) LePeilbet O'Reilly-3 Buehle Krieger Buehler (Sauerbrunn) Rampone Buehler Sauerbrunn Sauerbrunn Rampone (c) LePeilbet O'Reilly-1 Rampone (c) O'Hara Rapinoe-1 Rampone (c) Sauerbrunn (Cox) O'Reilly Rampone (c) LePeilbet O'Reilly Cox Boxx (Morgan-1) Kapinoe-1 Lloyd-1 (Boxx) Lindsey-1 Rodriguez-1 Cheney-1 (Morgan-1) Wambach-2 (Leroux-5) Lloyd-1 Boxx Cheney-1 Heath-1 (Rodriguez-5) Wambach-2 (Morgan) Lindsey (Cheney) O'Reilly (Heath) Rapinoe Rodriguez (O'Hara) Wambach-2 Lloyd Cheney Rodriguez Rapinoe (Heath) Wambach-1 (Morgan) Lloyd-3 Boxx (Lindsey) Rodriguez (Leroux) Lloyd Boxx Rodriguez (Heath-1) Cheney Wambach (Rapinoe) Cheney Wambach (Morgan) July 17, 2011 vs. Japan ** (1-3 pk) Frankfurt, Germany: 2-2 July_13, 2011 July 10, 2011 July 6, 2011 vs. Brazil ** (5-3 pk) (0G) vs. Sweden ** Dresden, Germany: 2-2 Wolfsburg, Germany: 1-2 July 2, 2011 June 28, 2011 vs. Colombia ** vs. France ** Monchengladbach: 3-1 vs. Korea DPR ** Dresden, Germany: 2-0 Sinsheim, Germany: 3-0 Solo Krieger Buehler Solo Krieger Solo Krieger Solo Krieger Solo Solo Krieger Krieger Buehler-1 Buehler Sauerbrunn Buehler Buehler Rampone (c) LePeilbet O'Reilly (Heath) Boxx Lloyd (Rapinoe) Rampone (c) LePeilbet Rampone (c) LePeilbet (Cox) O'Reilly-1 (Heath) Lindsey Rampone (c) Rampone (c) Rampone (c) LePeilbet (Cox) I ePeilbet I ePeilbet O'Reilly (Heath) Boxx O'Reilly Boxx Rapinoe (O'Hara) Boxx O'Reilly (Rapinoe) Boxx Lloyd Lloyd Lloyd Lloyd-1 Lloyd Rapinoe (Heath) Cheney (Morgan-1) Wambach-1 Cheney-1 Rodriguez (Morgan-1) Wambach-1 Cheney (Rapinoe) Rodriguez (Morgan) Wambach-1 Cheney Rodriguez (Morgan) Wambach-1 Cheney Rodriguez (Rapinoe-1) Wambach Cheney-1 Rodriguez (Morgan) Wambach May 14, 2011 vs. Japan Columbus, Ohio: 2-0 June 5 2011 May 18, 2011 Anril 2 2011 March 9 2011 March 7, 2011 vs. Mexico Harrison, N.J.: 1-0 vs. Japan Cary, N.C.: 2-0 vs. England London, England: 1-2 vs. Iceland Faro, Portugal: 4-2 Solo Solo Barnhart (Solo) Barnhart Krieger (Cox) Solo Krieger (Mitts) Buehler (Sauerbrunn) Krieger Sauerbrunn Krieger Krieger Krieger Rampone (c) Buehler LePeilbet (Cox) O'Reilly Sauerbrunn Rampone (c) Buenier (Saueri Rampone (c) LePeilbet (Cox) O'Reilly Boxx (Lindsey) Buehler (c) Cox (LePeilbet) O'Reilly-1 (Cheney) Buehler Sauerbrunn O'Reilly-1 Buehler Buehler Cox O'Reilly (Tarpley, Morgan) Cox O'Reilly (O'Hara) Boxx (Lindsey) Boxx (Lindsey) Boxx Boxx Boxx-1 (Lindsev) Lloyd Rapinoe (Morgan) Rodriguez (Cheney-1) Lloyd Rapinoe (Heath) Rodriguez-1 (Morgan) Wambach Lloyd (c) Rapinoe (Heath) Rodriguez-1 (Cheney) Wambach-1 Lloyd Rapinoe-1 (Heath) Lloyd-1 Rapinoe (Tarpley) Lloyd-1 Heath Morgan-2 (Tarpley) Cheney (Wambach) Cheney-1 (Wambach) Rodriguez (Morgan-1) Rodriguez (Morgan) Wambach (Cheney) Wambach Nov. 27, 2010 vs. Italy * Bridgeview, III.: 1-0 Barnhart Mitts (Krieger) Jan. 23, 2011 vs. Canada Chongqing, China: 2-1 Barnhart March 4, 2011 March 2, 2011 Jan. 25, 2011 vs. China PR Jan. 21, 2011 vs. Norway vs. Japan VR de San Antonio, Portugal: 2-0 VR de San Antonio, Portugal: 2-1 vs. Sweden Chongqing, China: 1-2 Barnhart Chongqing, China: 2-1 Barnhart Barnhart Krieger (Engen) Rampone (c) Barnhart Krieger Taylor Sauerbrunn Rampone (c) (Buehler) Mitts LePeilbet Rampone (c) Sauerbrunn Rampone (c) Buehler LePeilbet (Cox) LePeilbet Rampone (c) Buehler Rampone (c) Buehler Cox (Sauerbrunn) O'Reilly (Wambach) Boxx Lloyd-1 (Lindsey) Cox O'Reilly Boxx (Lindsey) Buehler (Klingenberg) Cox Buehler Buehler O'Reilly Boxx Lloyd O'Hara (Klingenberg) Lindsey Lloyd (Averbuch) O'Reilly (Leroux) Boxx (Averbuch) Lloyd-1 (Lindsey) Heath Boxx (Averbuch) Lloyd Lloyd Rapinoe-1 (Heath) Cheney (Wambach) Rodriguez-1 (Morgan) Rapinoe (Tarpley-1) Morgan Rodriguez (Cheney-1)



Rapinoe (Heath) Tarpley-1 Rodriguez (Morgan)

2

Lloyd-1 O'Reilly Cheney (Rapinoe) Rodriguez-1 (Morgan)

Rapinoe (Heath) Cheney Rodriguez (Morgan)

vs. Finland Quarteira, Portugal: 4-0 Barnhart Krieger (Engen) Rampone (c) (Sauerbrunn)

Rapinoe (Cheney) Rodriguez-1 Wambach



ALL-TIME RESULTS AND LINEUPS						
Nov. 20, 2010 vs. Italy * Padova, Italy: 1-0 Barnhart Mitts (Krieger) LePeilbet Rampone (c) Buehler O'Reilly (Cheney) Boxx Lloyd Rapinoe Rodriguez (Morgan-1) Wambach	Nov. 8, 2010 Costa Rica * Cancún, Mexico: 3-0 Barnhart Krieger LePeilbet Rampone (c) Buehler O'Reilly (Rodriguez) Boxx (Averbuch) Lloyd Lidsey Cheney-1 Wambach-2 (Morgan)	Nov. 5, 2010 vs. Mexico * Cancún, Mexico: 1-2 Barnhart Mitts LePeilbet Rampone (c) Buehler (Lilly) O'Reilly (Morgan) Boxx Lloyd-1 Rapinoe Rodriguez Wambach	Nov. 1, 2010 vs. Costa Rica * Cancún, Mexico: 4-0 Barnhart Krieger LePeilbet Rampone (c) Buehler Averbuch-1 Boxx (0'Reilly) Lilly Lillyd (Lindsey) Lilly Cheney-1 Wambach-1 (Morgan-1)	Oct. 30, 2010 ys. Guatemala * Cancún, Mexico: 9-0 Barnhart Mitts LePeilibet (Sauerbrunn) Rampone (c) O'Reilly Boxx (Lindsey) Lloyd-1 Rapinoe-2 Rodriguez-3 Wambach-2 (Morgan-1)	Oct. 28, 2010 vs. Haiti * Cancún, Mexico: 5-0 Barnhart Mitts LePeilbet Rampone (c) Buehler-1 O'Reilly (Rapinoe) Boxx Lloyd Averbuch (Lilly) Rodriguez-1 (Cheney) Wambach-3	USWNT WN
Oct. 6, 2010	Oct. 2, 2010	July 17, 2010	July 13, 2010	May 22, 2010	March 31, 2010	THISTORY W
vs. China	vs. China	vs. Sweden	vs. Sweden	vs. Germany	ys, Meyico	
Chester, P.a.: 1-1	Kannesaw, Ga.: 2-1	E. Hartford, Conn.: 3-0	Omaha, Neb.: 1-1	Cleveland, Ohic: 4-0	Sandy, Utah: 1-0	
Barnhart	Loyden	Solo	Barnhart	Solo	Barnhart	
Mitts	Krieger	Krieger	Markgraf (c)	Witts (Krieger)	Whitehili (Taylor)	
LePeilbet	LePeilbet	LePeilbet (Markgraf)	LePeilbet (Krieger)	Buchler	Buehler	
Rampone (c)	Rampone (c)	Buehler (c.	Buehler	LePeilbert	LePeilbet	
Buehler (Cheney)	Buehler (Cox)	Schnur (Rampone)	Cox	Cox (Markgraf)	Cox (Schnur)	
O'Reilly (Tarpley)	O'Reilly-1 (Lilly)	O'Reilly	O'Reilly (Lilly)	O'Reilly-1	O'Reilly (O'Iara)	
Box (Averbuch)	Boxx (Lindsey)	Box	Lindsey (Huffman)	Boxx (c)	Boxx (c) (Lindsey)	
Lloyd	Lloyd (Averbuch)	Lindsey	Boxx	Lindsey (Averbuch)	Lloyd	
Rapinoe (Lilly)	Rapinoe-1	Rapinoe-1 (Lilly)	Rapinoe (O'Hara)	Lindsey (Averbuch)	Lily (Nogueira)	
Rodriguez (Morgan-1)	Cheney (Rodriguez)	Wambach-2	Rodriguez-	Lindsey (Averbuch)	Rodriguez (Morgan)	
Wambach	Wambach	Rodriguez (Cheney)	Wambach	Marbach-2	Wambach-1	
March 28, 2010	March 3, 2010	March 1, 2010	Feb. 26, 2010	Feb. 24, 2010	Oct. 29, 2009	ORLD CUP HIS
vs. Mexico	vs. Germany	vs. Sweden	vs. Norwey	vs. lceland (0G)	ys. Germany	
San Diego, Calif 3-0	Faro, Portugal: 3-2	Ferreiras, Portugal: 2-0	Olhao, Portugal: 2-1	VR de San Antonio, Portugal: 2-	Solo	
Solo	Solo	Solo	Barnhart	Solo	Solo	
Whitehill	Mitts	Mitts	Mitts	Whitehill	Mitts	
Buehler	Buehler	Euchler	Buehler	Buehler	LePeilbet	
LePeilbet	LePeilbet	LePeilbet	Cox	LePeilbet	Buehler	
Schnur (Cox)	Schnur	Cox	Schnur (Whitehill)	Schnur (Cox)	Chalupny (c)	
O'Reilly (O'Mara)	O'Reilly	O'Reilly (Nogueira)	O'Reilly	O'Reilly	O'Reilly	
Boxx (c)-1	Boxx (c)	Box (c)	Box (c) (Averbuch)	Boxx (c) (Nogueira)	Boxx	
Lloyd (Lindsey)	Lloyd-1	Averbuch (Lloyd)	Lloyd	Lloyd	Lloyd	
Averbuch (Lilly)	Rodriguez (Lindsey)	Lindsey	Lindsey (Rodriguez)	Averbuch (Lindsey)	Averbuch (White)	
Rodriguez-1 (cheney-1)	Cheney-1 (Nogueira)	Rodriguez (Cheney-2)	Cheney	Ccheney-1 (Rodriguez)	Rodriguez (Masar)	
Wambach	Wambach-1	Wambach	Wambach-2	Wambach	Wambach-1	
July 22, 2009	July 19, 2009	May 25, 2009	March 11, 2009	March 9, 2009	March 6, 2009	FORV PROGRA
vs. Canada	vs. Canada	vs. Canada	vs. Sweden (3-4 pk)	ys. Norway	ys. Iceland	
Charleston, S.C.: 1-0	Rochester, N.Y. 1-0	Toronto, Canada: 4-0	Faro, Portugal: 1-1	Ferreiras, Portugal: 1-0	Ferreiras, Portugal: 1-0	
Solo	Barnhart	Solo (Barnhart)	Solo	Solo	Barnhart	
Mitts	Whitehill (Mitts)	Mitts (Dalmy)	Boxx-1	Mitts (Boxx)	Mitts	
LePeilbet	LePeilbet	Rampone (c)	Boxx-1	Rampone (c)	Rampone (c)	
Buehler	Buehler	LePeilbet (Buehler)	Rampone	Fletcher	Boxx	
Cox	Chalupny (c)	Chalupny	Buehler	Buehler	Chalupny	
O'Reilly (Osborne)	O'Reilly (Heath)	O'Reilly	O'Reilly (Woznuk)	O'Reilly (Woznuk)	Rapinoe	
Box (c) (Hucles)	Hucles	Hucles (Nairn)	Hucles (DiMartino)	Hucles (Lloyd)	Hucles (Buehler)	
Lloyd (Nairn-1)	Boxx	Boxx -1	Lloyd	Tarpley	Lloyd	
Rapinoe (Heath)	Rapinoe	Rapinoe-1 (Tarpley-1)	Tarpley (Rodriguez)	White	Woznuk (0'Reilly)	
Tarpley (Cheney)	Rodriguez (Cheney)	Rodriguez (Cheney-1)	Rapinoe	Rapinoe-1 (DiMartino)	DiMartino (Tarpley)	
Wambach	Wambach-1	Wambach	Kai	Rodriguez (Kai)	Rodriguez (Kai-1)	
March 4, 2009	Dec. 17, 2008	Dec. 13, 2008	Nov. 8, 2008	Nov. 5, 2008	Nov. 1, 2008	IMS COMPETI
vs. Denmark	vs. China PR	vs. China PR	vs. Korea Republic	vs. Korea Republic	vs. Korea Republic	
Lagos, Portugal: 2-O	Detroit, Mich.: 1-0	Carson, Calif.: 1-0	Tampa, Fla.: 1-0	Cincinnati, Ohio: 0-0	Richmond, Va.: 3-1	
Solo	Solo (Barnhart)	Solo	Barnhart	Barnhart (Scurry)	Barnhart (Scurry)	
Mitts (Buehler)	Mitts (Dalmy)	Mitts	Chalupny (Cox)	Mitts	Mitts (Dalmy)	
Rampone (c)	Rampone	Rampone (c)	Rampone	Rampone (c) (Buehler)	Rampone (c)	
Boxx	Markgraf (Buehler)	Buehler (Markgraf)	Markgraf (Buehler)	Markgraf	Markgraf (Buehler)	
Chalupny	Chalupny	Chalupny (Dalmy)	Eilertson (Mitts)	Chalupny (Dalmy)	Chalupny (Cox)	
O'Reilly (White)	O'Reilly-1 (White)	O'Reilly (White)	Wagner (Kai)	O'Reilly (White)	O'Reilly-1	
Lloyd	Boxx	Boxx	Lloyd	Boxx (Cox)	Boxx	
Hucles	Lloyd	Lloyd	Boxx	Wagner	Lloyd (Wagner)	
Woznuk-1 (Rapinoe)	Hucles (Lilly)	Hucles (Lilly)	Tarpley (White)	Hucles	Hucles-1	
DiMartino-1 (Tarpley)	Eilertson (Rodriguez)	Ellertson-1 (Cheney)	Hucles	Tarpley	Tarpley-1	
Kai (Rodriguez)	Tarpley	Tarpley (Rodriguez)	O'Reiilly-1 (Dalmy)	Kai	Kai (Ellertson)	
Sept. 20, 2008 vs. relatid Bridgeview, III.: 2-0 Solo (Barnhart) Chalupny-1 Rampone (Buehler) Markgraf-1 Mitts (Cox) Hucles (Wagner) Box (c) Lloyd O'Reiily Tarpley Kai (White)	Sept. 17, 2008 ys. Ireland East Rutherford, N.J.: 1-0 Solo (Scurry) Chalupny (White) Rampone (c) Markgraf (Buehler) Mitts Boxx Wagner Lloyd O'Reilly (Cox) Kai-1 Hucles	Sept. 13, 2008 vs. Ireland Philadelphia, Pa.: 2-0 Solo (Barnhart) Chalupny Markgraf (Buehler) Mitts (Cox) Tarpley Box Lloyd Uloyd Vikite), Cl-1 Kai -1 (White) Hucles (Wagner)	Aug. 21, 2008 ys. Brazil ++ Baijing, China: 1-0 (ot) Soling, China: 1-0 (ot) Soling, China: 1-0 (ot) Soling, China: 1-0 (ot) Mitts Markgraf Rampone (c) Chalupny O'Reilly (Kai) Boxx Lloyd-1 Tarpley (Cheney) Rodriguez (Cox) Hucles	Aug. 18, 2008 vs. Japan ++ Beijing, China: 4-2 Solor Witts (Cox) Markgraf Rampone (c) Chalupny-1 O'Reilly-1 Boxx Lloyd Tarpley (Kai) Rodriguez (Cheney) Hucles-2	Aug. 15, 2008 vs. Canada ++ Shiggiai, China: 2-1 ot Shiggiai, China: 2-1 ot Witts Markgraf Rampone (c) Challupny O'Reilly (Kai-1) Boxx Lloyd Tarpley (Heath) Hucles-1 Rodriguez (Cheney)	TIONS U.S. HI
Aug. 12, 2008 vs. New Zealand ++ Shenyang, China: 4-0 Solow Mitts (Cox) Babler Rampone (c) Chalupny O'Reilly-1 (Wagner) Box O'Reilly-1 (Wagner) Box Lloyd Tarpley-1 Hucles-1 Rodriguez-1 (Kai)	Aug. 9, 2008 vs. Japan ++ Ginhaangdao, China: 1-0 Solo Mitts Rampone (c) Markgraf Cox (Buehler) O'Reilly Box Lloyd-1 Tarpley (Heath) Hucles Rodriguez (Kai)	Aug. 6, 2008 vs. Norway ++ Binhuangdao, China: 0-2 Mitts Rampone (c) Markgraf Chalupny (Cox, Heath) O'Reilly Box Lloyd Tarpley (Rodriguez) Hucles Kai	July 16, 2008 vs. Brazil San Diego, Calif.: 1-0 Schalupny Rampone Markgraf Mitts Boxx O'Reilly Tarpley (c) (Kai-1) Lloyd (Wagner) Rodriguez Wambach (Hucles)	July 13, 2008 vs. Brazil Commerce City, Colo.: 1-0 Solo (Barnhart) Chalupny Rampone (c) Markgraf (Buehler) Mitts (Cox) Boxx (Wagner) O'Reilly (Heath) Tarpley (Hucles) Lloyd Kai (Rodriguez-1) Wambach	July 5, 2008 ys, Sweden Skelleftea, Sweden: 1-0 Solo (Barnhart) Witts (Buehler) Markgraf Rampone (c) Challupny O'Reilly (Wagner) Boxx Lloyd-1 Tarpley (Hucles) Kai (Rodrigue2) Wambach	S. HISTORY & INFO



76



K

July 2, 2008 vs. Norway Fredrikstad, Norway: 4-0 Mitts Markgraf Rampone (c) Chalupny (Heath) O'Reilly (Hucles-1) Boxx Llovd-1 Tarpley-1 (Rodriguez) Kai Wambach-1

May 3, 2008 vs. Australia Birmingham, Ala.: 5-4 Solo (Scurry) Mitts (Buehler) Rampone (c) Whitehill Cox White (Hucles-1) Boxx Lloyd Tarpley-2 (O'Reilly) Kai (Cheney) Wambach-2

Markgraf

Solo

Boxx

Sept. 22, 2007

Lopez Boxx-1 (Lloyd) Osborne

Solo Rampone

Markgraf Whitehill

Chalupny

July 28, 2007

Solo

Rampone

Whitehill

Osborne (Llovd)

March 14, 2007

Solo Mitts

Whitehill

Rampone

Kai (Tarpley) Wambach Lilly (c)-1

Chalupny Tarpley (Kai)

2

2

_

Ś

March 12, 2008 March 10, 2008 vs. Denmark vs. Norway VR de San Antonio, Portugal: 2-1 Alvor, Portugal: 4-0 Solo Cox (Buehler) Barnhart Buehler Markgraf Rampone (c) Chalupny Rampone (c) (Whitehill) Chalupny (Cox) Boxx (Osborne) Osborne Lloyd (Hucles) Lloyd Lioyd (Hucles) Tarpley (Woznuk) O'Reilly (Heath) Kai-1 (Rodriguez) Wambach-1 (Cheney) Woznuk (Tarplev) O'Reilly-1 (Heath) Kai-1 (Rodriguez-1) Wambach-1

June 21, 2008 vs. Canada Suwon, South Korea: 1-0 Solo Mitts Buchter

Buehler Rampone (c) Chalupny Boxx Lloyd (Hucles-1) Wagner (O'Reilly) Tarpley (Cheney) Kai

Buehler

Kai Wambach

April 27, 2008 vs. Australia Cary, N.C.: 3-2

Solo Mitts (Buehler)

Rampone (c) Markgraf (Whitehill)

Chalupny O'Reilly (Hucles) Boxx (Tarpley) Lloyd-1 Heath (White)

Kai-1 (Rodriguez) Wambach-1

June 19, 2008

Barnhart Mitts (Chalupny)

Buehler Markgraf (c)

Cox White (Heath)

Hucles Llovd (Wagner)

April 12, 2008 vs. Canada (6-5 pk) + Ciudad Juarez, Mex.: 1-1

Barnhart

Chalupny

Rodriguez

Solo Cox

March 7, 2008

vs. Italy Alvor, Portugal: 2-0

Markgraf (Whitehill)

Rampone (c) Chalupny (Buehler) Boxx (Hucles)

Tarpley-1 (Heath) O'Reilly-1 Cheney Wambach (Rodriguez)

Lloyd (Osborne)

Oct 17 2007

Barnhart

Whitehill

vs. Mexico Portland, Ore.: 4-0

Ellertson (Hucles)

Ellertson (Hucles) Rampone Boxx (Osborne) Tarpley (Lloyd-1) Wagner (Kai-1) Chalupny O'Reilly Wambach-1 Lilly (c)-1

Sept. 14, 2007 vs. Sweden ** Chengdu, China: 2-0

Solo Rampone

Markgraf Whitehill

Lopez Osborne Chalupny Lloyd (Boxx)

lune 23 2007

Scurry

Rampone Whitehill

Markgraf

Lopez Boxx (Osborne)

March 9, 2007

Ellertson (Lopez)

Rampone (c) Boxx Hucles (Chalupny)

Wagner (Lloyd-1) O'Reilly (Wambach) Kai

Tarpley (Lilly)

Scurry Mitts Whitehill

Tarpley (O'Reilly) Wambach-2 Lilly (c)

vs. Brazil E. Rutherford, N.J.: 2-0

Chalupny Lloyd (Hucles) O'Reilly (Tarpley, Ellertson) Wambach-1 Lilly (c)-1 (Kai)

vs. Finland Ferreiras, Portugal: 1-0

Oshorne Lloyd-1 Tarpley (O'Reilly) White (Hucles) Kai (Wambach)

Rampone (c) Markgraf

Ruehler

lan 16 2008 Oct 20 2007 vs. Canada Guangzhou, China: 4-0 vs. Mexico Albuquerque, N.M.: 1-1 Scurry Chalupny Hucles Sauerbrunn (Cox) Whitehill Rampone (c) Osborne Krieger Chalupny Lilly (c) Lloyd Wagner (Boxx) O'Reilly-1 Oshorne (Hucles) Osborne (Hucles, Lloyd (Tarpley-2) O'Reilly Rodriguez-2 Tarpley Wambach (Kai) Wambach

Sept. 18, 2007 vs. Nigeria ** Shanghai, China: 1-0 vs. England ** Tianjin, China: 3-0 Solo Rampone (Ellertson) Markgraf Whitehill Lopez Boxx Chalupny-1 Lloyd (Osborne) O'Reilly O'Reilly Wambach-1 (Kai) Lilly (c)-1 Wambach Lilly (c) (Tarpley)

July 14, 2007 vs. Japan (OG) San Jose, Calif.: 4-1 vs. Norway E. Hartford, Conn.: 1-0 Solo Rampone Whitehill Markgraf Lopez (Ellertson) Boxx-1 (Hucles) Markgraf Lopez Osborne Chalupny Lloyd-1 (Hucles) Tarpley (Kai) Wambach-1 Lilly (c)-1 (Jobson) Wambach Lilly (c)

March 12, 2007 vs. Denmark vs. Sweden VR de San Antonio, Portugal: 2-0 VR de San Antonio, Portugal: 3-2 Solo Mitts Whitehill Rampone Lopez Osborne (Boxx) Chalupny (Hucles) Lloyd-1 (Wagner) Lopez Osborne Chalupny (Boxx) Lloyd-1 Lloyd-1 Tarpley (O'Reilly, Kai) Wambach-2 Lilly (c)

ALL-TIME RESULTS AND LINEUPS

June 17, 2008 vs. Brazil vs. Italy Suwon. South Korea: 2-0 Suwon, South Korea: 1-0 Solo Chalupny (Cox) Rampone (c) (Buehler) Markgraf Mitts Boxx Boxx Lloyd (Hucles) Wagner (O'Reilly) Tarpley (White) Rodriguez-1 Wambach O'Reilly Kai (Cheney) Wambach-2 (Rodriguez)

Solo Cox

Boxx Lloyd

March 5, 2008 vs. China PR

Markgraf (Cox)

Rampone (c) Chalupny Boxx (Hucles)

Oct 13 2007

Boxx

Lilly (c)-1

Solo Whitehill

Rampone

Markgraf Chalupny Boxx Lloyd

June 16 2007

Scurry

Rampone Whitehill

Markgraf

Chalupny

Wambach-2

Solo Whitehill

Ellertson

Rampone

Lopez Osborne

Lloyd-1

Lilly (c) (Tarpley)

March 7, 2007 vs. China PR Silves, Portugal: 2-1

Chalupny O'Reilly (Tarpley) Wambach Lilly (c)-1

Lloyd O'Reilly

Lopez Boxx (Osborne)

vs. China PR Cleveland, Ohio: 2-0

Lopez O'Reilly-1 (Kai) Lilly (c) Wambach-1

vs. Mexico St. Louis, Mo.: 5-1

Scurry Dalmy (Tarpley: Kai) Ellertson Whitehill Rampone

Sept. 11, 2007 vs. Korea DPR ** Chengdu, China: 2-2

Lloyd-1 Tarplev-1 (Heath-1)

O'Reilly (Woznuk) Rodriguez (Kai) Wambach-1 (Cheney)

Albufeira, Portugal: 4-0 Barnhart Buehler

Cox Rampone (c) Whitehill Chalupny O'Reilly-1 (Hucles)

June 15, 2008 vs. Australia Suwon, South Korea: 2-1 Solo Chalupny Rampone (c) Markgraf Mitts O'Reilly (Heath) Boxx Llovd (Hucles) Tarpley (Wagner) Kai-1 (Cheney) Wambach-1

April 9, 2008 vs. Costa Rica + Ciudad Juarez, Mex.: 3-0 April 6, 2008 vs. Mexico + Ciudad Juarez, Mex.: 3-1 Solo Buehler Markgraf Rampone (c) Chalupny O'Reilly Boxx (Osborne) Lloyd Heath (Tarpley) Tarpley (Heath) Kai-2 Wambach (Rodriguez) Kai-2 (Rodriguez) Wambach-1

> Jan. 20, 2008 vs. China PR Guangzhou, China: 1-0 Solo Cox Sauerbrunn Rampone (c) Chalupny Boxx-1 Lloyd (Hucles) Lloyd (Hucles) Tarpley (Woznuk) O'Reilly Cheney (Heath) Wambach (Rodriguez)

Sent 30 2007 vs. Norway ** Shanghai, China: 4-1 Scurry Dalmy Rampone (Ellertson) Whitehill Lopez Osborne Boxx Osborne (Wagner, Lloyd-1) Chalupny (Hucles) O'Reilly-1 Wambach-2 Chalupny-1 Wagner (Tarpley) O'Reilly-1 Wambach-2 Lilly (c) (Kai)

> Aug. 25, 2007 vs. Finland Carson, Calif.: 4-0 Solo Rampone Whitehill (Jobson) Markgraf (Ellertson) Markgraf (Ellertson) Lopez Boxx-1 (Wagner) Chalupny (Osborne) O'Reilly-1 Lilly (c)-1 (Kai) Tarpley-1 Wambach (Lloyd)

May 12, 2007 vs. Canada Frisco, Texas: 6-2 Solo Mitts (Lopez)

Wittehill Markgraf (Dalmy) Rampone Whitehill

Chalupny-1 (Wagner) Lloyd (Osborne) Tarpley-1 (O'Reilly-1) Wambach-2 (Kai) Lilly (c)-1

Jan. 30, 2007 vs. China PR Guangzhou, China: 2-0

Solo Markgraf (c) (Trotter)

witts Frimpong (Whitehill) Chalupny-1 Osborne Lloyd (Averbuch)

Lopez Tarpley (Lohman) Kai-1 O'Reilly (Hucles)

Boxx

Mitts

Lopez

May 10, 2008 vs. Canada Washington, D.C.: 6-0 Solo Chalupny Rampone (c) Markgraf Mitts O'Reilly (Hucles) Boxx Llovd-1 Tarpley -1 (Osborne-1) Kai-3 (Rodriguez) Wambach

April 4, 2008 vs. Jamaica + Ciudad Juarez, Mex.: 6-0 Barnhart Cox Markgraf Rampone (c) (Whitehill) Chalupny Chalupny Boxx Lloyd-1 (Heath-1) Tarpley O'Reilly-1 Cheney-1 Wambach-2 (White)

Jan. 18, 2008 vs. Finland Guangzhou, China: 4-1 Scurry Cox Krieger Rampone (c) Heath Boxx (Woznuk-1) Boxx (W02hUk-1) Lloyd (Osborne) Tarpley-2 O'Reilly (Chalupny) Rodriguez (DiMartino) Wambach (Cheney-1)

Sept. 27, 2007 vs. Brazil ** Hangzhou, China: 0-4 Scurry Rampone Markgraf (Dalmy) Whitehill Lopez (Lloyd) Boxx Oshorne Chalupny O'Reilly (Ellertson) Wambach Lilly (c)

Aug. 12, 2007 vs. New Zealand Chicago, III.: 6-1 Solo (Scurry) Rampone Whitehill Markgraf (Ellertson) Markgraf (Ellertson Lopez Boxx (Osborne) Chalupny Tarpley-1 (Kai) O'Reilly (Lloyd-2) Wambach-2 Lilly-1 (Jobson)

Anril 14 2007 vs. Mexico Foxborough, Mass.: 5-0 Solo Mitts Whitehill Rampone Chalupny Boxx (Osborne) Lloyd Lopez Tarpley-1 (O'Reilly) Wambach-1 (Dalmy) Lilly (c)-2 (Cheney-1)

Jan. 28, 2007 vs. England Guangzhou, China: 1-1 Scurry Mitts Whitehill Markgraf (c) (Lopez) Chalupny Miller (Lloyd) Osborne Hucles (Averbuch) Nogueira (Tarpley) Kai (Lohman) O'Reilly-1



۲

ALL-TIME RESULTS AND LINEUPS 7						
Jan. 26, 2007 vs. Germany Guangzhou, China: 0-0 Solo Mitts Whittshill (c) Markgraf (Frimpong) Lopez (chalupny) Hucles (Lloyd) Chalupny Tarpley Cheney (Kai) O'Reilly	Nov. 25, 2006 ys. Canada * Carson, Calif.: 2-1 (ot) Solo Mithenili Markgraf (Lopez) Mither Osborne-1 (Lloyd) Hucles (Wagner) Kai Wambach Lilly (c)-1	Nov. 22, 2006 ys. Mexico * Carson, Calif.: 2-0 Solo Mitts Rampone Whitehill Chalupny Osborne Lloyd Wagner Tarpley (0'Reilly) Wambach-2 (Kai) Lilly (c)	Nov. 4, 2006 ys. Canada Seoul, S. Korea: 1-0 Solo Markgraf (Mitts) Whitehil Chalupny Osborne Lloyd (Miller) Hucles (Wagner) Kai (Frimpong) Tarpley (White) Lilly (c)-1	Nov. 2, 2006 ys. Netherlands Solio Mitts Markgraf (c) (Rampone) Whitehilt- Chalupny Osborne (Miller) Lloyd (Lohman) Wagner (Hucles) White Kai (Wambach) Tarpley-1 (Lilly)	Oct. 31, 2006 vs. Australia Cheonan, S. Korea: 2-0 Scurry Whites (Chalupny) Whitehill Frimpong (Markgraf) Rampone Miller Lohman Hucles Kai-1 Wambach Lilly (c)-1 (Tarpley)	USWNT WN
Oct. 29, 2006 vs. Denmark Gimhae, S. Korea: 1-1 Solo Mitts Whittshill (Markgraf) Rampone Chalupny Osborne Lloyd (Miller) Wagner Tarpley (Kai) Wambach Lilly (c)-1	Oct. 8, 2006 ys. lecland Richmond, Va.: 2-1 Solo Chalupny Rampone Mitts Osborne Lloyd Wagner Tarpley (Kai) Wambach-2 Lilly (c)	Oct. 1, 2006 vs. Chinese Taipei Carson, Calif. 10-0 Scurry Chalupny Rampone Mitts (Lopez) Osborne-1 (Miller) Hucles Wagner (Lloyd-1) Tarpley-2 (Rapinoe-2) Wambach-3 Lilly (c)-1 (Adams)	Sept. 13, 2006 ys. Mexico Rochester, N.Y.: 3-1 Solo Chalupny (Frimpong) LePeilbet (Lopez) Rampone Mitts Osborne Lloyd (Hucles) Wagner (Rapinoe) Tarpley-1 (Kai) Wambach-2 Lilly (c)	Aug. 27, 2006 ys. China PR Bridgeview. III: 4-1 Scurry. Rampone Whitehill-1 LePeilbet (Chalupny) Mitts Osborne Wagner-1 (Hucles) Lidy (c)-2 (Lohman) O'Reilly (Charley) Wambach	July 30, 2006 vs. Canada Cary, N.C. 2-0 Solo Chalupny Whitehill Frimpong (LePeilbet) Mitts Osborne Miller Wagner (c) (Lloyd) Weish (Kai-1) O'Reilly (Rapince) Wambach-1	THISTORY W
July 23, 2006 vs. Ireland San Diego, Calif.: 5-0 Solo Whites (Rampone) Whitehill-2 Frimpong (LePeilbet) Chalupny Osborne (Miller) Lloyd (Tarpley) Wagner Welsh (Kai-1) O'Reilly-1 (Rapince) Wambach (c)-1	July 15. 2006 vs. Sweden Blaine, Minn.: 3-2 Solo Mitts (Chaluony) Whitehill-1 Frimpong (LePeilbet) Rampone Osborne Lloyd Wagner (Tarpley) O'Reilly (Kai) Wambach-1 Lilly (c)-1	May 9, 2006 ys, Japan Osaka, Japan: 1-0 Solo Mitts Whitehill Frimpong (LePeilbet) Rampone (Lopez) Boxx Lloyd (Tarpley) Wagner (Osborne) O'Reilly (Kai-1) Wambach (Welsh) Lilly (c)	May 7, 2006 ys. Japan Kumamoto, Japan: 3-1 Solo Mitts Whitehill LePeilbet (Frimpong) Rampone (Lopez) Boxx Lloyd (Osborne) Tarpley (Wagner) O'Reilly (Kai) Wambach-3 Lilly (c)	March 15, 2006 ys. Germany (3-4 pk) Faro, Portugal: 0-0 Solo Whitts Whitehill LePeilbet Rampone Boox Lloyd (Tarpley, Miller) Wagner O'Reilly (Kai, Rodriguez) Wambach Lilly (c)	March 13, 2006 vs. France Faro, Portugal: 4-1 Solo Whites (Rampone) Whitehill Frimpong Lopez Boxx (Osborne) Tarpley-1 (Lloyd) Wagner-1 (Willer) O'Reilly (Kai-1) Wambach Lilly (c)-1	DRLD CUP HIST
March 11, 2006 vs. Denmark Quarteira, Portugal: 5-0 Branam Mitts Whittehill LePeilbet Rampone (Lopez) Boxx (Miller) Lloyd (Osborne) Wagner (Tarpley) O'Reilly-2 Wambach-1 (Rodriguez) Lilly (c)-1 (Kai-1)	March 9, 2006 ys. China PR Faro, Portugal: 0-0 Solo Witts Frimpong (Whitehill) LePeilbet Rampone Boxx Tarpley (Lloyd) Wagner O'Reilly (Welsh) Wambach Lilly (c)	Jan. 22, 2006 ys. China PR Guangzhou, China: 2-0 Solo Mitts Frimpong LePeilbet Rampone Boxx Tarpley (Osborne) Wagner Wambach Welsh (O'Reilly) Lilly (c)-2	Jan. 20, 2006 vs. France Guangzhou, China: 0-0 Solo Mitts Frimpong LePeilbet Chalupny Boxx Tarpley (Osborne) Wagner Wambach O'Reilly (Welsh) Lilly (c)	Jan. 18, 2006 ys. Norway Buangzhou, China: 3-1 Solo Rampone (Mitts) Chalupny Frimpong LePeilbet Boxx-1 Tarpley (Osborne) Wagner (Lloyd) Wagner (Lloyd) Washach-1 (Trotter) Welsh (O'Reilly) Lilly (c)-1	Oct. 23, 2005 vs. Mexico Charleston, S.C.: 3-0 Solo Reddick (Frimpong) LePeilbet Markgraf Mitts Boox (Osborne) Wagner (Lloyd) Lilly (c)-1 Welsh (MacMillan) O'Reilly (Mibrett) Wambach-2 (Fotopoulos)	TORY PROGRA
Oct. 16, 2005 vs. Australia Fullerton, Calif.: 0-O Solo Solo Kaddick LePeilbet Markgraf Mitler Boxx Lilly (c) Lilly (c) Welsh (Milbrett) Fotopolous (Wagner) Wambach	July 24, 2005 vs. lceland Carson, Calif.: 3-0 Solo Mitts Reddick (LePeilbet) Markgraf (c) Frimpong Fair (Osborne) Boxx-1 (Woznuk) Hucles (Lindsey) Welsh (MacMillan) Milbrett (Foxpulos-2) Wambach	July 10, 2005 vs. Ukraine Portland, Ore. 7-0 Barnhart Mitts (Frimpong) Reddick Markgraf Fair (Tarpley) Boxx (Hucles) Wagner-1 (Lloyd Lilly (c)-1 Chalupny Welsh-1 (Fotopoulos-2) Milbrett-1 (O'Reilly-1)	June 26, 2005 vs. Canada Virginia Bch., Va.: 2-0 Solo LePeilbet Reddick Markgraf Chalupny-1 Boxx (Miler) Wagner (Fair) Lilly (c) Welsh-1 (Milbrett) O'Reilly (Hucles) Wambach (Fotopoulos)	March 15, 2005 ys. Germany Faro, Portugal: 1-0 Solo Witts Markgraf Reddick Chalupny Tarpley Boxx Wagner (Hucles) Lilly (c) Welsh-1 (0'Reilly) Weshbach	March 13, 2005 vs. Denmark VR de San Antonio, Portugal: 4-0 Solo Mitts Markgraf Reddick Chalupny (Lope2) Boxx (Oakes) Hucles (Fair) Wagner (Tarpley) Welsh-1 Wambach-1 (Rodrigue2) Lilly (c)-2 (O'Reilly)	IMS COMPETI
March 11, 2005 vs. Finland Bia, Portugal: 3-0 Sia, Portugal: 3-0 Mitts Markgraf Reddick Chalupny (Huie) Box (Fair) Hucles (Wagner) Lilly (c) (Wilson) Welsh-2 (Rodriguez) Wambach-1 O'Reilly (Clarpley)	March 9, 2005 vs. France Fareniras, Portugal: 1-0 Bartenias, Portugal: 1-0 Mittenat Markgraf Reddick Chalupny Boox Tarpley (Fair) Wagner (Hucles) Wagner (Hucles) Weish-1 (O'Reilly) Wambach Lilly (c)	Dec. 8, 2004 vs. Mexico Carson, Calif. 5-0 Sump (Luckenbill) Markgraf Reddick Chastain (Mitts) Boxx-1 Foudy (c) (Tarpley) Wagner-2 (Hucles) Lilly (Parlow) Hamm (O'Reilly) Wambach-2	Nov. 6, 2004 vs. Denmark Philadelphia, Pa.: 1-3 Unite Mitte Rampone Markgraf (Chastain) Reddick Boox Foudy (c) Hucles (Wagner) Lilly Hamm Parlow (Wambach-1)	Nov. 3, 2004 vs. Denmark Escarty (Liord, N.J.: 1-1 Escarty (Liordenbill) Witts (Parlow) Ramport Chastain (Reddick) Boox Foudy (c) Wagner (Hucles) Lilly Hamm-1 Wambach	Oct. 23, 2004 vs. Ireland Houston, Texas: 5-0 Skitts Reddick (Markgraf) Chastain Rampone Foudy (c) (Hucles) Box Elilly Parlow (Wagner) Hamm Wambach-5	TIONS U.S. HI
Oct. 20, 2004 vs. Ireland Dicago (LL: 5-1 Stampone (Mitts) Rampone (Mitts) Radick-1 Markgraf Chastain Foudy (c) Boxx Wagner (Wambach-1) Lilly Parlow-3 Hamm	Oct. 16, 2004 vs. Mexico Kansas City, Mo.: 1-0 Lampone Reddick Markgraf Chastain (Mitts) Wagner Boxx Hucles-1 (Barnhart) Lilly Hamm (c) (Parlow) Wambach	Oct. 10, 2004 vs. New Zealand Sociumati, Ohio: 6-0 Sociumati, Ohio: 6-0 Mitts Reddick (Rampone) Markgraf Chastain Boxx (Hucles) Wagner-1 Foudy-1 Lilly-1 Hamm-1 (Parlow-2) Wambach	Oct. 3, 2004 vs. New Zealand Portland, Ore: 5-0 Sampoluckenbill) Reddick-1 Warkgraf Chastain (Mitts) Wagner (Hucles) Boxx Foudy (c) Lilly-1 (Roberts) Hamm-2 (Parlow) Wambach-1 (MacMillan	Sept. 29, 2004 vs. Iceland Pitsburgh, Pa.: 3-0 Stampol-tuckenbill) Reddick Markgraf (Mitts) Chastain Wagner (Hucles) Box Foudy (c) (Roberts) Lilly-1 Varman-1 (MacMillan)	Sept. 25, 2004 vs. Iceland Rochester, N.Y.: 4-3 Stampohe Reddick (Mitts-1) Chastain Markgraf Wagner Foudy (c) Hucles Hamm-1 (Roberts) Parlow (MacMilan) Wambach-2	HISTORY & INFO

USWNT WNTHISTORY WORLD CUPHISTORY PROGRAMS COMPETITIONS U.S. HISTORY & INFO



۲

* * * *	Aug. 26, 2004 ys. Brazil ++ Athens, Greece: 2-1 (ot) Scurryn Markgraf Fawcett Chastain (Reddick) Boxx Tarpley-1 (O'Reilly) Foudy (c) Lilly Wambach-1 Hamm	Aug. 23, 2004 ys. Germany ++ Heraklio, Greece: 2-1 (ot) Scury Markgraf Fawcett Chastain (Reddick) Boxx Tarpley (O'Reilly-1) Foudy (c) (Wagner) Lilly-1 Wambach Hamm	Aug. 20, 2004 ys. Japan ++ Thessaloniki, Greece: 2-1 Scurry Markgraf Fawcett Chastain Boox Tarpley Foudy (c) Lilly-1 Wambach-1 Hamm	Aug. 17, 2004 ys. Australia ++ Thessaloniki, Greece: 1-1 Scurry Mitts Reddick Fawcett Markgraf Boxx (Tarpley) Wagner (Hucles) Foudy (c) Foudy (c) Parlow Hamm (O'Reilly)	Aug. 14, 2004 vs. Brazil ++ Thessaloniki, Greece: 2-0 Scurry Radnjone Reddick (Mitts) Fawcett Markgraf Boxx Wagner (Tarpley) Foudy (c) Lilly (O'Reilly) Hamm-1 Wambach-1	Aug. 11, 2004 vs. Greece ++ Heraklio, Greece: 3-0 Scurry Redick Fawcett Markgraf Foudy (c) (Hucles) Box-1 Wagner (Tarpley) Lilly Hamm-1 Wambach-1 (Parlow)
	Aug. 1, 2004 ys. China PR East Harftor, Com.: 3-1 Scurry Rampone Reddick Fawcett (Chastain) Markgraf Boxx Wagner-1 (Tarpley) Foudy (c) (O'keilly) Lilly Hamm-1 Wambach-1 (Parlow)	July 21, 2004 ys. Australia Blaine, Minn. 3-1 Scurry Mirts Markgraf Reddick Rampone Chastain (Box-1) Hucles (Foudy) Wagner (O'Reilly) Tarpley (Wambach-1) Parlow (Hamm-1) Lilly (c)	July 3, 2004 vs. Canada Mashville, Tenn: 1-0 Luckenbill Mitts-1 Reddick Markgraf Rampone Boox Foudy (c) (O'Reilly) Lilly (Tarpley) Wagner (Hucles) Wambach (Parlow) Hamm	June 6, 2004 vs. Japan Louisville, Ky.: 1-1 Scurry (Luckenbill) Mitts (Rampone) Reddick (Chastain) Fawcett Markgraf Boox Foudy (c) Lilly Wambach-1 (Parlow) Tarpley (Wagner) Hamm (MacMillan)	May 9, 2004 vs. Mexico Albuquerque, N.M.: 3-0 Scurry (Luckenbill) Reddick Markgraf Foudy (c) (Wagner) Lilly (Chalupny-1) Boxx Wambach (Tarpley) Parlow-1 (Welsh) Hamm-1 (O'Reilly)	April 24, 2004 vs. Brazil Birningham, Ala: 5-1 Scurry (Luckenbill) Rampone (Chastain) Reddick Markgraf Foudy (c)-1 (Tarpley) Lilly (Chalupny) Box Wagner (Welsh-1) Wambach-2 (Parlow) Hamm-1
E	March 20, 2004 ys. Norway Faro, Portugal: 4-1 Scurry Mitts Reddick Markgraf Foudy (c) (MacMillan) Boxx Tarpley-1 (Wagner) Hucles (Osborne) Wambach-3 Hamm (Parlow)	March 18, 2004 vs. Sweden Lagos, Portugal: 1-3 Scurry Bivens (Chastain) Reddick-1 Mirts Markgraf Foudy (c) Boxx Osborne (Hamm) Wagner (Tarpley) MacMillan (Parlow) Wambach	March 16, 2004 vs. Denmark Quarteira, Portugal: 1-0 Mullinix Reddick LePeilbet Rampone (Chastain) Hucles-1 Boxx Tarpley (Wagner) Chalupny (Foudy) Parlow (Wambach) Hamm (c)	March 14, 2004 vs. France Ferreiras, Portugal: 5-1 Scurry, Mitts Reddick Markgraf Foudy (c) (Tarpley-1) Boxx (Wagner) Hucles-2 (Chalupny) Osborne Wambach-1 (Parlow) Hamm-1 (MacMillan)	March 5, 2004 vs. Mexico + Heredia, Costa Rica: 3-2 Mullinix Mitts Fawcett (Reddick) LePeilbet Markgraf Foudy (c)-1 Osborne Tarpley-1 (Hamm) Lilly MacMillan (Wambach-1) Parlow	March 3, 2004 vs. Oosta Rica + San Jose, Costa Rica: 4-0 Scurry Mitts Fawcett Reddick Markgraf (LePeilbet) Foudy (c) Boxx-1 (Tarpley) Lilly-1 Wagmer-1 Wagmer-1 Wagmer-1 Hamm
M MEDIA GUID	Feb. 29, 2004 vs. Mosico + (06) San Jose, Costa Rica: 2-0 Scurpse, Costa Rica: 2-0 Fauropent (Mitts) Fauropent (Mitts) Fa	Feb. 27, 2004 ys. Haiti + (06) Huulinia Kiitta Reddick LePeilbet Markgraf (Wambach-1) Hucles Boxx (Tarpley-1) Osborne Vagner-1 Hanm (c) (MacMillan-1) Parlow-3	Feb. 25, 2004 vs. Trinidad & Tohago + Sanses, Costa Rica: 7-0 Sourry Harkgrof Reddick Rampone Boxx-3 Foudy (c) (Osborne) Lilly-1 Tarpley (Wagner) Wambach-1 (MacMillan) Hamm-2	Feb. 3, 2004 ys. Canada Shenzhen, China: 2-0 Mitts Fawcett-1 LeFeilbet Markgraf Boxx Osborne (Hucles) Foudy (c) (Wambach) Lilly Tarpley-1 MacMillan (O'Reilly)	Feb. 1, 2004 ys. China PR Shenzhen, China: 0-0 Sourry Narkgraf Fawcett Reddick Rampone (Mitts) Boxx (Osborne) Foudy (c) Tarpley (Hucles) Lilly MacMilan (O'Reilly) Wambach (Roberts)	Jan. 30, 2004 vs. Sweden Shenzhen, China: 3-0 Markgraf Fawcett Readdick (LePeilbet) Rampone (Mitts) Boxx-1 Foudy (c) (Osborne) Tarpley-2 (Hucles) Lilly MacMillan (Roberts) Wambach (O'Reilly)
NATIONAL TEA	Nov. 2, 2003 vs. Mexico Dallas, Texas: 3-1 Sturns (Mitts) Fawcett (c) Silaton Pearce (MacMillan) Boxx Roberts (Foudy) Wagner Lilly (Milbrett) Parlow-1 (Wambach-2) Hamm	Oct. 22, 2003 vs. Italy (06) Kansas City, Mo.: 2-2 Mullinix Sobrero (c) Fawcett (Slaton) Bivens Boxx Foudy (Roberts) Lilly (Chalupny) Wagner Wambach (MacMillan-1) Milbrett (Tarpley)	Oct. 11, 2003 vs. Canada ** Carson, Calif.: 3-1 Seurco Reddicik Foawcett Sobrero (MacMillan) Booc1 Foudy (c) (Bivens) Lilly-1 Hamm Wambach Parlow (Milbrett-1)	Oct. 5, 2003 vs. Germany ** Portland, Ore.: 0-3 Sturn Bildos (Milbrett) Fawcett Sobrero Boxx Foudy (c) Lilly Hamm Wambach Parlow (Wagner)	Oct. 1, 2003 vs. Norway ** Foxborough, Mass.: 1-0 Scarry Reddicik Fawcett Sobrero Boxx Foudy (c) (Bivens) Lilly Hamm Wambach-1 Parlow (Milbrett)	Sept. 28, 2003 vs. Korea DPR ** Columbus, Ohio: 3-0 Sourry (Slaton) Fawcett (c) Bivens Reddick-2 Pearce Roberts Wagner Lilly (Foudy) Warmbach-1 (MacMillan) Milbrett
D20 WOMEN'S	Sept. 25, 2003 vs. Nigeria ** Philadelphia, Pa.: 5-0 Scurry Sobrero Fawcett Reddick Bivens Boxx (Roberts) Wagner (Wambach-1) Foudy (c)-1 Liy Parlow-1 (Milbrett) Hamm-2	Sept. 21, 2003 vs. Sweden ** Washington, D.C.: 3-1 Sourry Sobrero Fawcett Dearce Boox-1 Foudy (c) LiN- Parlow Hombach (Wilbrett) Parlow-1 (Wagner) Hamm	Sept. 7, 2003 vs. Mexico San Jose, Calif.: 5-0 Scurry (Mullinix) Sobrero (Reddick) Fawcett Chastain-1 Pearce (Bivens) Poudy (c) (Roberts) Foudy (c) (Roberts) Lilly (Wagner-1) Wanbach-1 Parlow (Milbrett) Hamm-1	Sept. 1, 2003 vs. Costa Rica Carson, Calif.: 5-0 Mullinix Bivens Sobrero (Favcett) Reddick (Chastain) Slaton (Pearce) Box-1 Hucles (Lilly) Wagner-1 (Hamm-1) Wagner-1 (Hamm-1) Wanbach-1 (MacMillan) Parlow-1	July 13, 2003 vs. Brazil New Orleans, La.: 1-0 Scurry Sobrero (Slaton) Reddick Fawcett Pearce (c) Roberts (Hucles) Foudy (Tarpley) Wagner (Wambach) Lily Parlow (Milbrett-1) Hamm	June 14, 2003 vs. Ireland Salt Lake City, Utah: 5-0 Scurry (Beene) Bryan Reddick Reddick Pearce (Slaton) Fair Fouty (c)-1 (Roberts) Lilly (Hucles) Vanne (Alverer) Wanne (Alverer) Wanne (Alverer)
U.S. SOCCER 21	May 17, 2003 vs. England Birmingham, Ala.: 6-0 Beene (Mullinix) Reddick Fawcett (Sobrero) Chastain (Mitts) Pearce Foudy (c) (Roberts) Lilly Wagner (Hucles) Parlow-4 (Wambach) MacMillan (Milbrett-1) Hamm-1	April 26, 2003 vs. Canada Washington D.C.: 6-1 Scurry Reddick Fawcett (Slaton) Chastain Sobrero Foudy (c)-1 (Hucles) Lilly-1 MacMillan-4 Wagner Parlow Hamm (O'Reilly)	March 20, 2003 vs. China PR Loule, Portugal: 2-0 Scurry Reddick Fawcett Chastain Sobrero Fair Foudy (c) Lilly (O'Reilly) Wagner (Hucles) MacMillan-1 (Roberts) Hamm-1	March 18, 2003 vs. Sweden VR de San Antonio, Portugal: 1-1 Mullinix Pearce Fawcett Chastain (Reddick) Sobrero Roberts Foudy (c) Lilly (Tarpley) Wagner-1 (Hucles) Hamm (MacMillan) Milbrett (Parlow)	March 16, 2003 vs. Norway Fereiras, Portugal: 1-0 Scurry Pearce (Reddick) Fawcett Chastain Sobrero (Slaton) Fair (Hucles) Foudy (c) Wagner Lilly Hamm MacMillan-1 (O'Reilly)	March 14, 2003 vs. Canada Olhao, Portugal: 1-1 Scurry (Mullinix) Pearce Fawcett Chastain Sobrero (Reddick) Foudy (c) Tarpley (Wagner-1) Lilly Hucles (Parlow) Milbrett (O'Reilly) Hamm

78

۲

Feb. 16, 2003 vs. Iceland Charleston, S.C.: 1-0 Beene (Mullinix) Pearce Sobrero Chastain Benson Hucles (Tarpley) Foudy (c) Lilly Wagner (Kleugel) Parlow (O'Reilly) Hamm-1	Jan. 29, 2003 vs. Germany Shanghai, China:1-0 Scurry Pearce Fawcett (c) Chastain Sobrero Hawkins-1 (Fair, Roberts) Hucles Tarpley Wagner Wagner Parlow (O'Reilly) Milbrett (MacMillan)	Jan. 26, 2003 vs. China PR Wuhan, China: 0-2 Beene Bryan Fawcett (c) Chastain Benson (Pearce) Roberts Hucles Kleugel (Wagner) Fair (Tarpley) Parlow (Milbrett) MacMillan (O Reilly)	Jan. 23, 2003 vs. Norway Yiwu, China: 3-1 Scurry Sobrero Fawcett (c) Chastain Bryan-1 (Benson) Hucles (Kleugel) Roberts Fair Wagner (Hawkins) Wagner (Hawkins) Maibrett-1 (O'Reilly-1)	Jan. 12, 2003 vs. Japan San Diego, Calif.: 0-0 Mullinix (Beene) Sobrero (Bryan) Chastain Fawcett (c) Reddick Roberts (Hucles) Fair (Tarpley) Wagner MacMilan (Kleugel) Milbrett (O'Reilly) Parlow (Wambach)	Nov. 9, 2002 vs. Canada * Pasadena, Calif.: 2-1 (ot) Sourry Sobrero Chastain Fawcett Reddick Roberts (Fair) Foudy (c) Lilly Wagner Parlow Milbrett-1 (Hamm-1)	NM LINNSN
Nov. 6, 2002 vs. Costa Rica * (06) Seattle, Wash.: 7-0 Scurry Reddick Chastain Fawcett Benson (Fair) Roberts (Hucles-1) Wagner Foudy (c) MacMillan-1 Parlow-3 (Hamm) Lilly-1	Nov. 2, 2002 vs. Panama * Seattle, Wash.: 9-0 Beene Reddick Chastain (Roberts-1) Fawcett (c) (Sobrero) Benson Fair Hucles Wagner (Foudy) MacMillan-2 Millbrett-5 Wambach-1	Oct. 29, 2002 vs. Trinidad & Tobago * Fullerton, Calif.: 3-0 Scurry Sobrero (Wagner) Chastain-1 Fawcet Reddick Roberts (Fair) Lilly Koberts (Fair) Lilly Foudy (c) MacMillan Parlow-1 Hamm (Milbrett-1)	Oct. 27, 2002 vs. Mexico * Pasadena, Calif.: 3-0 Scurry Sobrero Chastain Fawcett Reddick Roberts (Hucles) Lilly Foudy (c) Wagner-1 Hamm (O'Reilly) Parlow-1 (MacMillan-1)	Oct. 6, 2002 vs. Italy Cary, N.C.: 4-0 Mullinix (Scury) Sobrero (Roberts) Chastain-1 Fawcett-1 Slaton (Reddick) Lilly-1 Fair Foudy (c) Hucles (O'Reilly-1) MacMillan (Hamm) Parlow (Wambach)	Oct. 2, 2002 ys. Australia Cary, N.C.: 4-0 Mullinix Sobrero (Reddick) Chastain-1 Fawcett Slaton (Roberts) Lilly Fair Foudy (c) (Hucles) Wagner (O'Reilly) Warr (O'Reilly) Parlow-2 (Wambach)	THISTORY WO
Sept. 29, 2002 vs. Russia Uniondale, N.Y.: 5-1 Scurry Chastain-1 Fawcett Slaton Roberts (Hucles) Lilly (Fair) Foudy (c) Hamm-2 (MacMillan) Parlow-1 (Wagner-1) Wambach (O'Reilly)	Sept. 8, 2002 vs. Scalland Columbus, Ohio: 8-2 Solo (Scurry) Sobrero (Mitts) Bryan (Lindsey) Chastain Benson Roberts (Kluegel) Fair Lilly (Hucles) Foudy (c) (MacMillan-1) Parlow-1 (Wambach-3) Hamm-3	July 21, 2002 vs. Norway Blaine, Minn: 4-0 Beene (Scurry) Sobrero (Benson) Fawcett Chastain Reddick Wagner Roberts (Fair) Foudy (c) (Hucles) Parlow-2 (Kluegel) Milbrett-1 (Hamm-1) Wambach (MacMillan)	April 27, 2002 ys. Finland San Jose, Calif.: 3-0 Beene (Solo) Reddick (Bivens) Fawcett-1 Silaton Chastain (Fair) Wagner Lilly (Kluegel-1) Foudy (c) (Hucles) Milbrett (Clemens) Wambach-1 (Welsh) MacMillan	March 7, 2002 ys, Denmark Albufeira, Portugal: 3-2 Solo Bryan (Bivens) Fawcett (c) Sobrero Kluegel Wagner Fair Hawkins K. Wilson Fotopoulos (0'Reilly) MacMillan-3	March 5, 2002 vs. Norway Lagos, Portugal: 2-3 Beene (Solo) Slaton Fawcett Reddick Foudy (c) Wagner (Fair) Lilly Kluegel (Bivens) Milbrett Fotopulos (K. Wilson) (0 Reilly) MacMillan-2	DRLD CUP HIST
March 3, 2002 ys. England Ferreirias, Portugal: 2-0 Solo Slaton (Sobrero) Fawcett Reddick Foudy (c) Wagner Lilly Fair (Bivens) Milbrett (Hawkins) Fotopoulos (K. Wilson-1) MacMillan-1 (O'Reilly)	March 1, 2002 vs. Sweden Albufeira, Portugal: 1-1 Beene Salaton Reddick Fawcett Sobrero (Bivens) Foudy (c) Fair (Wagner) Lilly Milbrett Parlow MacMillan-1 (O'Reilly)	Jan. 27, 2002 vs. China PR Guangzhou, China: 2-0 Beene Sobrero (Bryan) Reddick Fawcett Slaton Lilly (Bivens) Fair Foudy (c) MacMillan-1 (Wagner) Parlow (Chastain) Milbrett-1	Jan. 25, 2002 vs. Germany Panyu, China: 0-0 Beene Sobrero (Reddick) Fawcett Slaton Chastain (Kluegel) Lilly Cramer (Fair) Foudy (c) MacMillan (Wagner) Parlow Milbrett	Jan. 23, 2002 vs. Norway Huadu, China: 0-1 Beene Sobrero (Reddick) Fawcett Slaton Chastain (Bivens) Lilly Fair (Cramer) Foudy (c) MacMillan (Wagner) Parlow Milbrett	Jan. 12, 2002 vs. Mexico Charleston, S.C.: 7-0 Beene Sobrero (Kluegel) Fawcett (Bryan) Slaton Chastain (Reddick) Lilly-1 Fair (Cramer) Foudy (c)-1 (Wagner-1) MacMillan-3 Parlow (Fotopoulos-1) Milbrett	ORY PROGRA
Sept. 9, 2001 ys, Germany Chicago, III: 4-1 Beene Sobrero Fawcett (Reddick) Chastain Lilly Fair (Cramer) Foudy (c) MacMillan (Kluegel) Parlow-1 (Mitts) Hamm-2 Milbrett-1 (Wambach)	July 3, 2001 vs. Canada Blaine, Minn.: 1-0 Mullinix Raygor (Kluegel) Reddick Chastain French (Pearce) Foudy (c) Fair (Cramer) Lilly (Serlenga) MacMillan (Hamm) Parlow Milbrett-1	June 30, 2001 vs. Canada Toronto, Canada: 2-2 Pagliarulo Pearce (Raygor) Reddick Sobrero Chastain (Kluegel) Foudy (c) Fair (Serlenga) Cramer MacMillan-1 (Lilly) Parlow Hamm (Milbrett-1)	March 17, 2001 vs. Norway Quanteira, Portugal: 3-4 Oleksiuk Marquand-1 (Steadman) Kraus (Bell) Reddick-1 Kluegel Hawkins Cramer (Chalupny) (c) Monroe Schott-1 (Weiss) Welsh (Rigamat) Ramsey	March 15, 2001 vs. Sweden Albufeira, Portugal: 0-2 Solo Marquand (Steadman) Kraus Reddick Kluegel Hawkins (Lohman) Cramer (c) Monroe (Chalupny) Schott (Weiss) Rigamat Welsh (Ramsey)	March 13, 2001 vs. Portugal Silves, Portugal: 2-0 Oleksiuk Randolph (Hawkins) Kraus Reddick (c) Steadman Lohman (Cramer) Ward (Kluegel) Chalupny Schott (Rigamat-1) Weiss Ramsey (Welsh-1)	IMS COMPETI
March 11, 2001 vs. Canada Lagos, Portugal: 0-3 Solo Marquient (Kraus) Rell (Steadman) Ell (Steadman) Hawkins (Lohman) Cramer (c) Monroe Welsh (Ward) Schott Ramsey (Rigamat)	March 7, 2001 vs. Italy Rieti, Italy: 0-1 Solo Marquand (Randolph) Reddick (c) Krause Hawkins Lohman (Schott) Ward (Chalupny) Welsh (Ramsey) Monroe Rigamat (Weiss)	Jan. 14, 2001 vs. China PR (3-4 pk) Hangzhou, China: I-1 Solo Bryan (Raygor) Sorrero (c) Orlandos (Pearce) Fair Fair Serlenga Lalor-I (Monroe) Kluegel (Cramer) Florance (Rigamat) Milbrett	Jan. 11, 2001 vs. China PR Panyu, China: 0-1 Pagliarulo Bryan (Raygor) Sobrero (C) Frarch (Benson) Fair Serlenga (Cramer) Monroe (Larolr) Monroe (Rigamat) Milbrett	Dec. 17, 2000 vs. Japan Phoenix, Ariz.: 1-1 Mullinix Pearce (Raygor) Overbeck (c) Schaften-1 Cilly (French) Fourd Fourd Fair MacMillan Milbrett Hamm (Monroe)	Dec. 10, 2000 vs. Mexico Houston, Texas: 3-2 Mullinix (Solo) Pearce (Borgman) Openeck (c) Solaro Solaro Solaro Solaro Lilly-1 Foudy (Serlenga) Fair MacMullan (Parlow-2) Milbrett Hamm (Whalen)	TIONS U.S. HI
Nev. 11, 2000 vs. Canada Colamos, Ohio: 1-3 Mullinos, Ohio: 1-3 Mullinos, Ohio: 1-3 Fearce Fawcett Sobrero (Overbeck) Chastain (Parlow) Lilly Foudy (c) Fair (Serlenga) MacMillan (Whalen) Milbrett-1 Hamm	Sept. 28, 2000 vs. Norway ++ Sydien; Australia: 2-3 (ot) Wearce Fawcett Sobrero Chastain Lilly Foudy (c) Fair MacMillan (Parlow) Milbrett-2 Hamm	Sept. 24, 2000 vs. Brazil ++ Camberra, Australia: 1-0 Wearce Fawcett Sobrero Chastain Lilly Foudy (c) Fair MacMillan (Parlow) Milbrett Hamm-1	Sept. 20, 2000 vs. Nigeria ++ Melhowme, Australia: 3-1 Mearco Fawcett Sobrero Chastain-1 Lilly-1 (Serlenga) Foudy (c) Fair MacMillan-1 Milbrett Hamm (Parlow)	Sept. 17, 2000 vs. China PR ++ Melhourne, Australia: 1-1 Mearco Fawcett Sobrero Chastain (Parlow) Lilly Foudy (c)-1 Fair MacMillan (Serlenga) Milbrett Hamm	Sept. 14, 2000 vs. Norway ++ Melbourne, Australia: 2-0 Mearce Fawcett Sobrero Chastain Lilly Foudy (c) Fair MacMillan Milbrett-1 Hamm-1 (Parlow)	HISTORY & INFO



80



ALL-TIME RESULTS AND LINEUPS



۲

June 24, 1999 vs. Nigeria ** (06) Chricago, III: 7-1 Scurry, Overbeck Chastain Hamm-1 (MacMillan) Akers-1 (Fair, L.) Foudy Parlow-1 Lilly-1 Fawcett Milbrett-2 Sobrero (Whalen)	June 19, 1999 vs. Denmark ** E. Rutherford, N.J.: 3-O Scurry Overbeck Sobrero Fawcett Chastain Akers Lilly-1 Foudy-1 Foudy-1 Milbrett (MacMillan) Parlow Hamm-1 (Fair, L.)	June 6, 1999 ys. Canada Portland, Ore.; 4-2 Scurry Overbeck Sobrero Fawcett L. Fair Chastain Lilly-1 Foudy (Whalen) Milbrett-1 Parlow-1 Hamm-1 (MacMillan)	June 3, 1999 vs. Australia Portland, Ore.: 4-0 Webber L. Fair (Akers) Pearce (Sobrero) Roberts (Fawett) Whalen Chastain Lilly-1 Venturini (Foudy) MacMillan Milbrett-1 Fotopoulos-1 (Parlow-1)	May 22, 1999 ys. Brazil Orlando, Fla.: 3-0 Scurry Overbeck Sobrero Chastain Fawcett Akers Foudy Lilly-1 Parlow Milbrett-1 Hamm-1	May 16, 1999 vs. Netherlands Chicago, III.3-0 Scurry Overbeck Sobrero (Pearce) Chastain-2 Fawcett Akers (L. Fair) Foudy (Roberts) Lilly Parlow (Fotopoulos) Milbrett (MacMillan) Hamm-1	NM LINNSN
May 13, 1999	May 2, 1999	April 29, 1999	April 25, 1999	April 22, 1999	March 28, 1999	THISTORY W
vs Netherlands	ys Japan	vs. Japan	vs. China PR	ys. China PR	vs. Mexico	
Milwauke, Wis.: 5-0	Clarkston, Ga.: 7-0	Charlotte, N.C.: 9-0	E. Rutherford, N.J.: 1-2	Hershey, Pa. 2-1	Pasadena, Calif.: 3-0	
Webber, Wis.: 5-0	Scurry (Mullinix)	Ducar	Scurry	Scurry	Scurry,	
Verbeck (L. Fair)	Overbeck (Pearce)	Overbeck (L. Fair)	Overbeck	Overbeck (Roberts)	Fawcett	
Sobrer	L. Fair	Fawcett	Fawcett	Fawcett	Overbeck (Pearce)	
Chastain	Roberts	Sobrero	Sobrero (Roberts)	Sobrero	Chastain (L. Fair)	
Fawcett	Whalen-1	Chastain	Chastain (Pearce)	Chastain	Akers	
Akers (Pearce)	Akers (Fotopoulos-2)	Akers-1 (Whalen)	Akers	Akers-1 (Pearce)	Foudy-1 (Wagner)	
Foudy (Venturin)	Foudy (Venturini-1)	Foudy (Wagner-1)	Foudy-1 (Venturini)	Foudy	Lilly-2	
Lilly-1	Wagner	Lilly-1 (Venturini-1)	Lilly	Lilly (Venturini-1)	MacMillan (Whalen)	
Parlow-1	Parlow	Parlow-1 (Fotopoulos)	Milbrett (Fotopoulos)	Milbrett (MacMillan)	Mibirett	
Milbrett-1	MacMillan-2	Milbrett-4	Parlow (MacMillan)	Parlow (Fotopoulos)	Parlow (Fotopoulos)	
Hamm-1 (MacMillan-1)	Hamm-1 (Lilly)	Hamm	Hamm	Hamm	Hamm	
March 20, 1999	March 18, 1999	March 16, 1999	March 14, 1999	Feb. 27, 1999	Feb. 24, 1999	DRLD CUP HIS
vs. China PR	vs. Norway	vs Finland	vs Sweden	vs. Finland	vs. Finland	
Loule, Portugal: 1-2	Albufeira, Portugal: 2-1	Quarteira, Portugal: 4-0	Silves, Portugal: 1-1	Tampa, Fla: 2-0	Orlando, Fla.: 3-1	
Scurry	Scurry	Scurry	Webber	Scurry	Webber	
Overbeck	Overbeck (Pearce)	Overbeck	Overbeck	Fawcett-1	French	
Fawcett	Fawcett	Fawcett (Whalen)	Sobrero	Sobrero	Baggett-1	
Sobrero (Fotopoulos)	Sobrero	Pearce	L. Fair	Overbeck	Slaton (Mitts)	
Chastain (L. Fair)	Chastain	Akers (Chastain-1)	Fawcett	Pearce (L. Fair)	Whalen	
Akers (MacMillan)	Akers	Foudy (Venturini)	Chastain (Venturini)	Chastain	Grubb-1 (B. Keller-1)	
Foudy	Foudy-1	Lilly	Foudy	Foudy	Schwoy (Florance)	
Lilly	Lilly-1	MacMillan	Lilly	Venturini (Wagner)	Wagner (Aldma)	
Milbrett-1 (Whalen)	Milbrett (MacMillan)	Mibrett-2 (L. Fair)	MacMillan (Akers)	Milbrett (Fotopoulos)	Streilfer	
Parlow	Parlow (Fotopolous)	Parlow-1 (Fotopoulos)	Milbrett-1 (Whalen)	Lilly (Parlow)	Clemens	
Hamm	Hamm	Hamm	Hamm	Hamm-1 (MacMIllan)	Bush	
Jan. 30, 1999	Jan. 27, 1999	Dec. 20, 1998	Dec. 16, 1998	Sept. 20, 1998	Sept. 18, 1998	FORV PROGR/
vs. Portugal	vs. Portugal	ys. Ukraine	ys. Ukraine	ys. Brazil	vs. Russia	
FL Lauderdale, Fla.: 6-0	Orlando, Fla. 7-0	Fresno, Calif.: 5-0	Los Angeles, Calif. 2-1	Richmond, Va.: 3-0	Rochester, N.Y.: 4-0	
Scurry	Ducar (Webber)	Scurry	Webber	Scurry	Scurry	
Overbeck (Whalen)	Overbeck	Overbeck	R. Fair (Bryan)	Pearce	Pearce	
Sobrero	Sobrero	Sobrero	Cromwell	Overbeck (Whalen)	Overbeck	
L. Fair	L. Fair (Pearce)	Pearce	Baggett	Sobrero	Sobrero	
Fawcett (Pearce)	Fawcett	Fawcett	French	Fawcett-1	Fawcett	
Chastain (Fotopoulos-1)	Chastain-1	Chastain (Baumgardt)	Cramer (Aldama)	Chastain	Chastain (Whalen)	
Foudy (Venturini)	Foudy	Foudy-3 (Whalen)	Wagner (Cook)	Akers-1 (Venturini)	Akers (Venturini)	
Akers-1	Akers-1 (Venturini)	Lilly (Keller-1)	Baumgardt-1	Foudy (Keller-1)	Foudy (Keller)	
Lilly-2	Lilly-3	Milbrett-1 (Venturini)	Neaton-1 (Rohbock)	Lilly	Lilly	
Milbrett (MacMillan-1)	Milbrett (Fotopoulos)	MacMillan	Confer (Zepeda)	Milbrett (MacMillan)	Milbrett-2 (MacMillan)	
Hamm-1	Hamm-1 (MacMillan-1)	Hamm (Bush)	Bush (Bueter)	Hamm (Confer)	Hamm-2 (Confer)	
Sept. 12, 1998	Aug. 2, 1998	July 27, 1998	July 25, 1998	June 28, 1998	June 25, 1998	AMS COMPET
vs. Mexico	ys. Canada	ys. China PR	vs. Denmark	vs. Germany	vs. Bermany	
Foxborough, Mass.: 9-0	Orlando, Fla.: 4-0	Long Island, N.Y.: 2-0	Long Island, N.Y.: 5-0	Chicago: 4-2	Scury, Mo.: 1-1	
Ducar	Ducar	Scurry	Scurry	Scurry	Scury, Mo.: 1-1	
Pearce	Pearce	L. Fair	Urefair	Overbeck	Overbeck	
Overbeck (MacMillan-1)	Overbeck	Overbeck (Parlow)	Overbeck	Sobrero (Pearce)	Pearce	
Sobrero	Sobrero	Sobrero	Sobrero (Pearce)	L. Fair	Chastain	
Fawcett-1	Fawcett (Whalen)	Fawcett	Fawcett	Fawcett	Fawcett	
Chastain (Rutten)	Venturini	Chastain	Chastain	Chastain	Foudy (Sobrero)	
Akers (Venturini-1)	Akers (Chastain)	Foudy (MacMillan)	Foudy (Venturini)	Foudy (MacMillan)	Venturini (Parlow-1)	
Foudy	Lilly (Foudy-1)	Akers	Akers-1 (Parlow)	Lilly-1	Lilly	
Lilly-2 (Whalen)	Keller-2 (Fotopoulos)	Lilly	Lilly (MacMillan)	Keller (Parlow)	Keller (L. Fair)	
Milbrett-1 (Keller-1)	MacMillan	Milbrett (Keller)	Milbrett-1 (Keller)	Milbrett	Mibrett	
Hamm-2	Hamm (Milbrett-1)	Hamm-2	Hamm-3	Hamm-3 (Venturini)	Hamm (MacMillan)	
May 30, 1998 vs. New Zealand Washington D.C. 5-0 Scurry Overbeck Pearce (L. Fair-1) Chastain Foudy (Venturin) Foudy (Venturin) Foudy (Venturin) Parlow-1 (Roberto) Reller-2 Milbrett-1	May 24, 1998 vs Japan Yokohama, Japan: 3-0 Scurry Overbeck Pearce (Roberts) Fawcett Sobreron-1 (L. Fair.) Chastie (Whalen) Parlow Keller (Venturini-1) Lilly-1 Milbrett (MacMillan)	May 21, 1998 vs Japan Kobe, Japan: 2-0 Ducar Overbeck Pearce (Roberts) Fawcett La Fair Chasty (Sobero) Venturini (MacMillan) Keller-1 (Whalen) Lilly-1 Parlow	May 17, 1998 vs. Japan Tokyo, Japan: 2-1 Scurry Overbeck (Whalen) Chastain Pearce (L. Fair) Fawcett Forty Wilbrett (Keller-2) Lilly Hamm (Parlow)	May 10, 1998 vs. Iceland Bethlehem, Pa.: 1-0 Webber Chastain Pearce (Cromwell) Fawcett Foudy AccroMillan (Whalen) Mibrett (Keller) Lilly Hamm Parlow (Neaton-1)	May 8, 1998 vs. lceland Indianapolis, Ind.: 6-0 Scurry Overbeck (Cromwell) Chastain (Parlow) Pearce Fawcett Faucett Gudy (Venturini-1) MacMillan (Whalen-1) Mibrett-1 Lilly Hamm-2 (Keller-1)	ITIONS U.S.H
April 26, 1998 vs. Argentina (06) San Jose, Calif.: 7-0 Scurry Object Pearce (Whalen) Fewcet (Whalen) Fewcet (Whalen) Fewcet (Whalen) Fawcett HacMillan Milbrett-2 (Keller) Lilly-1 (Verlurni) Hamm (Neaton)	April 24, 1998 vs. Argentina Fullerton, Calif: 8-1 Ducar (Scurny) Object (Scurny) Pearce Fawcett (Whalen) Foudy (Baumgardt) Akers-1 (Keller-2) MacMillan Milbrett-3 Lilly (Venturini) Hamm-2	March 21, 1998 vs. Sweden Quarteira, Portugal: 3-1 Ducar (Scurry) Ou-Fair Fawcett Roberts (Whalen) Foudy-1 Akers (Venturini) MacMillan (Chastain-1) Keller (Baumgardt) Lilly-1 Hamm	March 13, 1998 vs Norway Lagos, Portugal: 1-4 Scurry Obactain-1 Fawcett Roberts (Whalen) Foudy Venturini (Keller) Lilly Akers MacMillan (L. Fair) Hamm	March 17, 1998 vs China PR Louié, Portugal.: 4-1 Scurry Obastain Fawcett (Pearce) MacMillan (Whalen) Foudy Venturini (L. Fair) Lilly-1 Akers Milbrett Hamm-3	March 15, 1998 vs. Finland Olhão, Portugal: 2-0 Ducar Obstatin-1 L. Fair Fawcett (Pearce) Foudy Venturnii (Baumgardt) Akers-1 (Keller) Lilly MacMillan (Roberts) Hamm	HISTORY & INFO



۲

* * * *	Jan. 24, 1998 vs. Norway Guangzhou, China: 3-0 Scurry Overbeck Chastain Fawcett (Pearce) Foudy (L. Fair) Venturini-1 Lilly MacMillan (Keller) Milbrett (Whalen) Parlow-1 Hamm-1 (Roberts)	Jan. 21, 1998 vs. China PR Guangzhou, China: 0-0 Scurry Overbeck Chastain Fawcett Foudy Venturini (L. Fair) Lilly MacMillan Milbrett (Keller) Parlow (Roberts) Hamm	Jan. 18, 1998 vs. Sweden Guangzhou, China: 3-0 Scurry Overbeck Chastain Fawcett Foudy Venturini-1 (Baumgardt) Lilly MacMillan Milbrett-1 (L. Fair) Parlow (Keller-1) Hamm (Roberts)	Dec. 13, 1997 vs. Brazil São Paulo, Brazil: 0-1 Ducar (Mead) Overbeck Chastain Pearce Whalen (Fotopoulos) Foudy (Cromwell) Venturini (Keller) Lilly MacMillan Milbrett (Staples) Hamm (DeVert)	Dec. 11, 1997 yes. Brazil Taubaté, Brazil: 2-1 Ducar (Mead) Overbeck Chastain Pearce MacMillan Foudy-1 Venturini Lilly Keller (Whalen) Milbrett Hamm-1	Nov. 1, 1997 vs. Sweden Chattanoga, Tenn.: 3-1 Scurry Overbeck Chastain Fawcett MacMillan (DeVert) Foudy Akers-1 Lilly-1 Parlow (Venturini-1) Milbrett (Pearce) Hamm (Fotopoulos)	
M MEDIA GUIDE	Oct. 30, 1997 vs. Sweden Chattanoga, Tenn.: 3-1 Ducar Cromwell Pearce Staples (Stewart) MacMillan Venturini (DeVert-1) Foudy-1 Akers Lilly Milbrett-1 (Fotopoulos) Hamm (Borgman)	Oct. 12, 1997 vs. Germany Satzgitter, Germany: 3-0 Scurry (Ducar) Overbeck Pearce Staples MacMillan Venturini (cromwell) Foudy Venturini (cromwell) Foudy Keller Milbrett-1 Hamm-2	Oct. 9, 1997 vs. Germany Duisburg. Germany: 1-3 Scurry. Overheck Pearce (Stewart) Stapies (Connors) MacMillan Venturini (rormwell) Foudy Venturini (rormwell) Foudy Keller (DeVert) Milbrett (Demko) Hamm	June 8, 1997 vs. Italy Washington, D.C.: 2-O Scurry Whalen (Staples) Chastain L. Fair Pearce (Keller) Schwoy Foudy Lilly Milbrett Parlow-1 Hamm-1	June 5, 1997 vs. Australia Ambler, Pa.: 9-1 Scurry (Ducar) Whalen Chastain (Staples) L. Fair Pearce-1 Venturini-1 (Schwoy) Foudy (Baumgardt) Lilly-1 Milbrett-1 Parlow-2 Hamm-2 (Keller-1)	May 31, 1997 vs. Canada New Britain, Conn.: 4-0 Scurry (Ducar) Staples (Baumgardt) Chastain L. Fair Whalen Pearce (Parlow) Venturini (Schwoy) Foudy Lilly Milbrett-1 (Keller) Hamm-3	
	May 11, 1997 vs. England Portland, Ore.: 6-0 Scurry (Mead) L. Fair Chastain Pearce Foudy (Pearman) Venturini (R. Fair) Baumgardt Lilly-1 Milbrett-1 Parlow-2 (Keller-1) Hamm-1 (French)	May 9, 1997 ys. England San Jose, Calif.: 5-0 Scurry (Ducar) L. Fair Chastain Pearce (R. Fair) MacMillan-1 Venturini (Baumgardt) Foudy-1 Lilly Milbrett Keller (Parlow) Hamm-3 (Pearman)	May 4, 1997 ys. Korea Republic (06) St. Charles, III: 6-1 Scurry (Pagliarulo) Manthei Grubb (Baumgardt-1) Pearce (Crowwell) Chastain MacMillan Venturini (Daws) Foudy Lilly-1 Milbrett (Keller-1) Hamm-2	May 2, 1997 vs. Korea Republic Milwaukee, Wis.: 7-0 Scurry (Ducar) Manthei Chastain Pearce-1 MacMillan-2 Baumgardt Venturini (Grubb) Foudy (Daws) Lilly (Cromwell) Milbrett-2 Hamm-2 (Pearman)	April 27, 1997 vs. France Tampa, Fla.: 2-1 Scurry (Ducar) Whalen Chastain Pearce Connors (Cromwell) Venturin-2 Foudy Pearman (Staples) Lilly MacMillan Confer	April 24, 1997 vs. France Greensboro, N.C.: 4-2 Scurry (Ducar) Whalen (L. Fair) Chastain Pearce Connors (Pearman) Yeutyini-1 (Cromwell) Foudy Foudy Lilly-1 MacMillan-1 Milbrett Confer-1 (Keller)	
	March 5, 1997 vs. Australia Canberra, Australia: 3-0 Scurry Chastain-1 Pearce L. Fair Roberts (Confer) Foudy-1 Venturini (Baumgardt) Lilly Milbrett-1 Hamm (Fotopoulos) Keller (Parlow)	March 3, 1997 ys, Australia Bathurst, Australia: 3-1 Scurry (Noonan) Chastain-1 L. Fair Pearce Confer (Connors) Venturini (Baumgardt-1) Foudy Lilly-1 Milbrett (Fotopoulos) Hamm Parlow (Keller)	Feb. 28, 1997 ys. Australia Melbourne, Australia: 4-0 Scurry (Noonan) Chastain L. Fair Staples (Pearce) Roberts (Fotopoulos-1) Foudy Venturini-1 (Baumgardt) Lilly Milbrett Hamm-1 Parlow-1 (Keller)	Aug. 1, 1996 ys. China PR ++ Athens, 6a. 2-1 Scurry. Chastain Overbeck Fawcett Lilly Foudy Venturini Akers Hamm (Gabarra) MacMillan-1 Milbrett-1 (Roberts)	July 28, 1996 vs. Norway ++ Athens, 6a.: 2-1(ot) Scurry Chastain Overbeck Fawcett Lilly Akers-1 Venturini Roberts Foudy Hamm Milbrett (MacMillan-1)	July 25, 1996 vs. China PR ++ Miami, Fla: O-O Scurry 1: Chastain Overbeck Fawcett Lilly Foudy Venturini (Parlow) Roberts MacMillan Akers Milbrett (Gabarra)	
NATIONAL TEA	July 23, 1996 vs. Sweden ++ Orlando, Fla: 2-1 Scurry Chastain Overbeck Fawcett Lilly Foudy Venturini-1 MacMillan-1 (Wilson) Harm (Gabarra) Akers Milbrett (Roberts)	July 21, 1996 vs. Denmark ++ Orlando, Fla.: 3-0 Scurry Chastain Overbeck Fawcett Lilly Foudy Venturini-1 MacMillan Hamm-1 (Gabarra) Akers (Parlow) Milbrett-1 (Roberts)	July 6, 1996 ys. Australia Pensacola, Fla: 2-1 Scurry, Chastain Overbeck Fawcett MacMillan (Roberts) Foudy (Parlow) Venturini-1 Lilly-1 Hamm Akers (Wilson) Milbrett (Gabarra)	July 4, 1996 vs. Australia Tampa, Fla. 2-1 Harvey (Scurry) Roberts Chastain Fawcett Lilly (Wilson) Venturini-1 Foudy MacMillan (Overbeck) Milbrett (Parlow-1) Gabarra (Akers) Hamm	May 18, 1996 vs. China PR Washington, B.C. 1-0 Scurry Chastain Overbeck Fawcett Lilly Foudy Venturini MacMillan (Parlow) Milbrett (Gabarra) Hamm Akers-1 (Roberts)	May 16, 1996 vs. Japan Horsham, Pa.: 4-0 Harvey Chastain Overbeck (Grubb) Fawcett Lilly-2 Akers (Staples) Venturini-1 MacMillan (Roberts) Milbrett (Parlow) Gabarra-1 Hamm (Fair)	
20 WOMEN'S N	May 12, 1996 ys. Canada Worcester, Mass.: 6-0 Scurry Roberts-1 Overbeck Fawcett Lilly (Staples) Venturini (L. Fair) Foudy-1 (Parlow-1) MacMillan-1 Mibrett-1 Akers Hamm (Gabarra-1)	April 28, 1996 vs. France Indianopolis, Ind.: 8-2 Scurp, Indianopolis, Ind.: 8-2 Scurp, Indianopolis, Indianop	April 25, 1996 vs. France Starvey Chastain Overbeck Fawcett MacMillan (Gabarra) Foudy Venturini Lilly-1 Akers-1 (Parlow-2) Hamm Milbrett (Roberts)	April 20, 1996 vs. Netherlands rulerton, Calif.: 6-O Scurry, Calif.: 6-O Scurry, Calif.: 6-O Scurry, Calif.: 6-O Scurry, Calif.: 6-O Venturn, 2-O Scurry, Calif.: 6-O Scurry, Calif.: 6-O	March 16, 1996 vs. Germany Davidson, N.C. 2-0 Chastain Overbeck Fawcett Lilly-1 Venturini Foudy (Roberts) MacMillan Hamm (L. Fair) Parlow (Gabarra) Milbrett-1	March 14, 1996 ys. Germany Decatur, Ga.: 6-0 Scurry, Ga.: 6-0 Charstain-1 (Wilson) Overbeck-1 Fawcett Lilly (Manthei) Venturini Foudy (L. Fair) MacMillan Hamm-1 (Staples) Parlow-1 (Gabarra) Milbrett-2	
U.S. SOCCER 2(Feb. 17, 1996 vs. Sweden Houston, Texas: 3-0 Harvey Overbeck Chastain (Roberts) Fawcett Lilly Foudy Venturin-1 MacMillan (L. Fair) Gabarra (Pearman) Milbrett-1 (Parlow-1) Hamm (Grubb)	Feb. 15, 1996 vs. Sweden San Antonio, Texas: 3-0 Scurry Overbeck Wilson (Pearman) Chastain Fawcett Lilly Foudy (Roberts) Venturini-1 MacMillan-1 (L. Fair) Milbrett (Gabarra) Hamm-1 (Parlow)	Feb. 10, 1996 vs. Denmark Orlando, Fla.: 2-1 Scurry Overbeck-1 L. Fair (Gabarra) Wilson Chastain (Manthei) Foudy (Parlow) Lilly-1 Venturini Fawcett (Roberts) Milbrett (Pearman) Hamm	Feb. 4, 1996 vs. Norway Jacksonville, Fla.: 1-2 Scurry Overbeck Chastain-1 L. Fair Roberts (Staples) Foudy Lilly Fawcett Parlow (Venturini) Hamm Gabarra (Milbrett)	Feb. 2, 1996 vs. Norway Tampa, Fia.: 3-2 Scurry Overbeck Wilson Grubb (Parlow) Chastain Hamm-1 Akers-1 (Roberts) Lilly Fawcett Venturini Gabarra (Milbrett-1)	Jan. 20, 1996 vs. Brazil (3-2 pk) Campinas, Brazil: 1-1 Harvey Overbeck Grubb (Manthei) Chastain Akers Foudy Lilly Hamm (Wilson) Gabarra (MacMillan) Milbrett-1 Parlow (Roberts)	



۲

		IL ALOULIO			
Jan. 18, 1996 vs. Ukraine Campinas, Brazil: 6-O Noonan Cromwell Grubb-1 Wilson Manthei (Milbrett-1) Chastain (Staples) Akers (Rowe) Hamm (Overbeck) Confer (Gabarra) Garrett-3 MacMillan-1	Jan. 16, 1996 vs. Brazil Campinas, Brazil: 3-2 Harvey (Noonan) Overbeck Staples Chastain Lilly Foudy Roberts MacMillan (Manthei) Gabarra-1 (Milbrett-1) Parlow Hamm-1	Jan. 14, 1996 vs. Russia Campinas, Brazil: 8-1 Harvey Overbeck (Roberts) Grubb (Wilson) Chastain Manthei Foudy-2 Lilly Hamm Milbrett-1 (Garrett) Akers-1 (Parlow-2) Gabarra-1 (MacMillan-1)	Aug. 6, 1995 vs. Norway Washington, D.C.: 2-1 Harvey Overbeck Staples Hamilton Lilly Cromwell (Grubb) Venturini Roberts Milbrett (Pearman-1) Akers (Keller) Hamm-1	Aug. 3, 1995 vs. Australia New Brunswick, N.J.: 4-2 Webber Overbeck Staples Hamilton (Grubb) Lilly-1 Cromwell Venturini (Lalor) Manthei (Roberts) Milbrett (Rafanelli) Akers-1 (Keller) Hamm-2	July 30, 1995 vs. Chinese Taipei New Britain, Conn: 9-0 Harvey Overbeck-2 Hamilton (Grubb) Staples Roberts Cromwell (Lalor) Venturini-3 Manthei Hamm-2 Keller (Akers-2) Milbrett (Rafanelli)
June 17, 1995 vs. China ** Gavle, Sweden: 2-0 Scurry Fawcett Overbeck Staples Hamilton (Roberts) Foudy Venturini-1 Milbrett (Keller) Lilly Hamm-1 Gabarra (Rafanelli)	June 15, 1995 vs. Norway ** Vasteras, Sweden: 0-1 Scurry, Sweden: 0-1 Scurry, Sweden: 0-1 Scurry, Norway, Sweden: 0-1 Poudy Venturini Roberts (Milbrett) Lilly Hamm Akers Gabarra	June 13, 1995 vs. Japan ** Gavle, Sweden: 4-0 Scurry Fawcett Overbeck Hamilton Foudy Venturini-1 Roberts Lilly-2 (Staples) Hamm (Keller) Milbrett-1 Gabarra (Cromwell)	June 10, 1995 vs. Australia ** Helsingborg, Sweden: 4-1 Webber Fawcett-1 Overbeck-1 Hamilton Staples Cromwell (Foudy-1) Venturini Manthei (Gabarra) Lilly Hamm Milbrett (Keller-1)	June 8, 1995 vs. Denmark ** Gavle, Sweden: 2-0 Scurry Fawcett Ammiton (Staples) Roberts Foudy Venturini Lilly-1 Hamm Milbrett-1(Keller) Gabarra (Rafanelli)	June 6, 1995 vs. China PR ** Gavle, Sweden: 3-3 Scurry Fawcett Aamilton Roberts Foudy Venturini-1 Lilly Hamm-1 Gabarra Akers (Milbrett-1, Manthei)
May 22, 1995 vs. Canada Gimonton, Canada: 2-1 Webber (Harvey) Overbeck Hamilton Staples Roberts Lalor (Venturini) Cromwell Manthei Milbrett-1 Keller Rafanelli (Neaton-1)	May 19, 1995 ys. Canada Dallas, Texas: 9-1 Scurry Fawcett Overbeck Hamilton (Staples) Roberts (Manthei) Foudy Venturini Lilly-2 Hamm-2 Gabarra-2 Akers-2 (Milbrett-1)	May 14, 1995 ys. Brazil Portland, Gre. 4-1 Scurry Fawcett Overbeck Hamilton (Staples) Roberts Foudy (Lalor) Venturini Lilly (Keller) Milbrett-1 Akers-2 (Manthei) Gabarra-1 (Rafanelli)	May 12, 1995 vs. Brazil Tacoma, Wash.: 3-0 Scurry Fawcett Overbeck Hamilton Roberts Foudy Venturini-1 Lilly Hamm-2 Akers (Mibrett) Gabarra	April 30, 1995 vs. Finland (06) Davidson, N.C. 6-0 Harvey (Webber) Fawcett Overbeck Staples Roberts Foudy-1 Venturini (Lalor) Lilly -1 (Manthei) Hamm-1 Gabarra (Nibrett) Akers-1 (Neaton-1)	April 28, 1995 vs. Finland Decatur, Ga.: 2-0 Scurry, Ga.: 2-0 Scurry, Fawcett Overbeck Hamilton Roberts (Milbrett) Foudy Venturini-1 Lilly Hamm Akers-1 Gabarra
April 15, 1995 Vs. France Strasbourg, France: 3-0 Sturyt Fawcetk Hamilton (Staples) Noberts Venturini Foudy Hily-1 Hamm-1 Sabarra-1 Akers	April 12, 1995 vs. Canada St. Maur, France: 5-0 Webber Fawcett (Manthei) Overbeck Staples Hamiton Lilly (Cromwell) Venturini Foudyn-3 Gabarra (Mibrett-1) Akers-1 (Roberts)	April 11, 1995 vs. Italy Poissy, France: 3-0 Scurry Fawcettek Overbeck Hamilton Roberts Lilly Roberts Lilly Foudy Hamm Gabarra-1 (Manthei) Akers-1 (Milbrett)	March 19, 1995 vs. Norway (2-4 pk) Quarteira, Portugal: 3-3 Scurry Fawcett Hamilton Roberts (Milbrett) Foudy Venturini Lilly-Venturini Lilly-M Hamm Gabarra-1 Akers-1	March 17, 1995 vs. Denmark Lagos, Portugal: 0-2 Scurry Fawcett Vertbetch Roberts Foudy Velturini (Lalor) Lilly Velturini (Lalor) Lilly Aders Gabarra (Manthei, Wilson)	March 16, 1995 vs. Portugal Portimao, Portugal: 3-0 Webber Fawcetk Wilson Staples (Lilly-1) Staples (Lilly-1) Staples (Lilly-1) Marthel Marthel Milbrett-1 Akers (Hamm) Rafanelli (Gabarra-1)
March 14, 1995 vs. Finland faro, Portugal: 2-0 Scurry Fawcett Hamilton Hamilton Hamista (Manthei) Hamista (Manthei) Ha	Feb. 24, 1995 vs. Denmark Orlando, Fla.: 7-0 Scurry Fawcett Hamite-1 Hamite-1 Hamme-2 (Milbrett) Foudy (Lalor) Venturini Lilly-1 Gabarra (Manthei) Akers-3	Jan. 23, 1995 vs. Australia Phoenix, Ariz.: 4-1 Scurry Overbeck Hamilton Fawcett Fawcett Flilly (meaton) Roberts (Manthei) Venturini-2 Akers (MacMillan) Gabarra-2 Milbrett (Wilson)	Jan. 20, 1995 vs. Australia (06) Phoenix, Ariz.: 5-0 Scurry Overbeck Fawcett Staples Litoberts Venturimi-1 Foudy Gabarra-1 Akers-2 (Milbrett) Hamm (Rafanelli)	Aug. 21, 1994 vs. Canada * (06) Montreal, Quebec: 6-0 Scurry Fawcett Hamilton Roody-1 Venturini (Cromwell) Lilly Gabarra-1 Hamm-1 Rafanelli (Akers-Stahl-1)	Aug. 19, 1994 vs. Jamaica * Montreal, Quebec: 10-0 Scurry Fawcett User Control Hamilton Roodts-1 Favorts-1 Calor Lilly-2 Gabarra-1 (Cromwell) Ratanelli-1 Akers-Stahl-2 (Milbrett-1)
Aug. 17, 1994 vs. Trinidad & Tobago* Montreal, Quebec: 11-1 Scurry Staples Overbeck Hamilton Roberts (Cromwell-1) Venturini-2 Foudy Lilly-1 Gabarra-2 Hamm-4 Akers-Stahl-1 (Rafanelli)	Aug. 13, 1994 vs. Mexico* Montreal, Quebec: 9-0 Scurry Staples Overbeck Hamilton Lilly-2 Venturni-1 (Cromwell) Lalor-1 Roberts-1 Gabarra-1 Hamm-1 Akers-Stahl-2 (Milbrett)	Aug. 7, 1994 vs. Norway (06) Worcester, Mass.: 4-1 Scurry Staples (Hamilton) Overbeck Fawcett (Lalor) Roberts Foudy Venturini Lilly Hamm-2 Gabarra (Rafanelli) Mibett (Aker-Stahl-1, Comwell)	Aug. 3, 1994 vs. China PR Piscataway, N.J.: 1-0 Scurry Staples Overbeek Fawcett Roberts Foudy-1 Venturini Lilly Hamm Gabarra (Rafanelli) Milbrett (Akers-Stahl)	July 31, 1994 vs. Germany Fairfax, Va.: 2-1 Scurry Staples Overbeck Roberts (Milbrett) Foudy Venturini (Cromwell) Lilly Hamm-1 Gabarra Akers-Stahl-1 (Rafanelli)	April 17, 1994 vs. Canada Pot of Spain, Trinidad: 3-0 Scurry Staples Overbeck Hamilton Foudy Venturini-1 (Lalor) Lilly Roberts Rafanelli Gabarra Akers-Stahl-1 (MacMillan-1)
April 14, 1994 vs. Canada San Fernando, Trinidad: 4-1 Scurry Hamilton (Staples) Overbeck McCarthy Foudy Venturini (Cromwell) Lilly Roberts (Lalor) Rafanelli Gabarra-2 (Tower) Akers-Stahl-2 (MacMillan)	April 10, 1994 vs. Trinidad & Tobago Scarborough, Tobago: 3-1 Mead Hamilton (McCarthy) Overbeck Cromwell (Staples) Roberts-1 Foudy-1 Lalor (Venturini) Lilly-1 Rafaelli Tower (Walbert) MacMillan	March 20, 1994 ys. Norway Faro, Portugal: 0-1 Scurry Hamilton Overbeck Roberts (Cromwell) Hamm Lalor Foudy MacMilan Lilly Rafanelli (McCarthy) Gabara (Akers-Stahl, Milbrett)	March 18, 1994 vs. Sweden VR de San Antonio, Portugal: 1-0 Scurry Hamilton Overbeck Roberts Hamm-1 Sanchez (Lalor) Foudy MacMillan Lilly Milbert (Akers-Stahl, McCarthy) Gabarra (Rafanelli)	Scurry McCarthy (Hamilton) Overbeck Roberts Hamm Sanchez (Cromwell) Foudy-1 Lilly-1 MacMillan (Rafanelli)	Aug. 8, 1993 vs. Canada New Hyde Park, N.Y.: 1-0 Wyant Hamilton Overbeek Cromwell Fawcett-1 Venturini Foudy Lilly Hamm Gabarra Akers-Stahl



84

ALL-TIME RESULTS AND LINEUPS

* * * *	Aug. 6, 1993 vs. Trinidad & Tobago New Hyde Park, N.Y.: 9-0 Mead Overbeck Hamilton Fawcett-1 (McCarthy) Foudy-1 Lilly-1 (Staples) Venturini-1 Hamm (Chastain) Gabarra-1 (Kaufman-1) Akers-Stahl-2 (Rafanelli-1)	Aug. 4, 1993 vs. New Zealand New Hyde Kw. X.S. 3-0 Weibber Hamilton (Staples) Cromwell (hastain) Fawcetl (chastain) Fawcetl Hamm (Kaufman) Venturini Lilly-1 Gabarra-1 (McCarthy) Akers-Stahl (Rafanelli-1)	July 17, 1993 vs. China PR Hamilton, Ont: 1-2 Webber, Ont: 1-2 Webber, Ont: 1-2 Hamilton (Staples) Venturini Hamilton (Staples) Venturini Egan Foudy-1 Hamm Milbrett Rafanelli	July 14, 1993 vs. Russia Hamilton, Ont. 2-0 Webber Cromwell Conway (Milbrett) Springer Foudy Egan Venturini Hamilton-1 Hamilton-1 Hamm (Kramarz) Lilly-1 Rafanelli	July 12, 1993 vs. Chinese Taipei Hamilton, Ont: 3-1 Webber Conway Cromwell Rafanelli (Staples) Hamilton Hamm-1 Milbrett Kramarz Lilly-1 (Springer) Egan Venturini-1	July 10, 1993 vs. Japan Hamilton, Ont: 7-0 Webber Conway Cromwell Rafanelli-3 Hamilton (Lalor) Hamm:-2 Milbrett Kramarz-1 Lilly (Springer) Egan Venturini-1
Ш	July 7, 1993 vs. Australia Hamilton, Ott.: 6-0 Webber Conway (Springer) Cromwell Egan-1 (Milbrett) Hamilton Hamilton Hamm-3 Kramarz Lilly-1 MacMillan Rafanelli-1 Venturini	June 21, 1993 vs. Canada Detroit, Mich.: 3-0 Webber (Mead) Cromwell Hamilton Staples (Berry) Fischer Venturini Fawcett-2 Rafanelli Gabarra Akers-Stahl-1 (Kramarz) Milbrett (Tower)	June 19, 1993 vs. Italy Columbus, Ohio: 1-0 Webber Staples (Cromwell) Overbeck Hamilton Fawcett Foudy Venturini Lilly Hamm-1 Gabarra Akers-Stahl	June 15, 1993 vs. Italy Mansfield, Ohio: 5-0 Webber Overbeck Hamilton (Rafanelli) Staples Fawcett Foudy Venturini-1 (Cromwell) Hamm-2 Gabarra-1 (Milbrett) Lilly-1 Akers-Stahl (Tower)	June 12, 1993 vs. Canada Cincinnati, Ohio: 7-0 Webber Fischer (Rafanelli-1) Overbeck Staples Cromwell Fawcett-1 Lilly-1 Venturini Hamm Gabarra-1 (Milbrett-1) Akers-Stahl-2 (Tower, Baumgardt)	April 10, 1993 vs. Germany Decatur, Ra. 3-0 Harvey Overbeck Staples Crownell (Hamilton, Kramarz) Foudy Foudy Lilly-2 Fawcett (Tower) Venturni-1 (Ristaa) Hamm Akers-Stahl Gabarra (Rafanelli)
	April 7, 1993 ys. Germany Oakford, Pa.: 1-2 Webber (Wyant) Overbeck Staples Cromwell (Hamilton) Foudy Lilly Fawcett-1 Venturini (Rafanelli) Hamm Akers-Stahl Gabarra	March 14, 1993 vs. Germany Agai, Cynus: 0-1 Webber (Harvey) Sanchez Ferguson (Cronwell) Egan (Lilly) Gabarra Fawcett Venturini Hamm Akers-Stahl	March 12, 1993 vs. Norway Agai, Cypus: 0-1 Harvey Staples Springer Cromwell Lilly Foudy Gabarra (Rafanelli) Fawcett Lalor (Venturini) Hamm Akers-Stahl	March 11, 1993 ys. Denmark Agai, Cyprus: 2-0 Harvey Staples Springer Cromwell Lilly Foudy Gabarra (Milbrett) Fawcett Venturini Hamm-1 Akers-Stahl-1	Aug. 16, 1992 vs. Norway New Britain, Conn.: 2-4 Harvey Jones Sanchez Hamm (Lalor) Venturini Pickering (Strong) Billet (Smith) Milbrett-1 (Cunningham) Cassella-1 Rafanelli	Aug, 14, 1992 vs. Norway Medford, Mass.: 1-3 Webber Ferguson (Poore) Springer Cromwell Berry Venturini Hamm-1 Pickering Rafanelli Milbrett (Smith) Cunningham (Cassella)
IM MEDIA GUID	Nov. 30, 1991 vs. Norway ** Guangzhou, China: 2-1 Harvey Werden Biefeld Hamilton Foilby Higgins Hamm Heinrichs Akers-Stahl-2 Jennings	Nov. 27, 1991 vs. Germany ** Guangzhou, China: 5-2 Harvey Werden Hamilton Biefeld Foldy Hamm Higgins Heinrichs-2 Jennings-3 Akers-Stahl	Nov. 24, 1991 vs. Chinese Taipei ** Foshan, China: 7-0 Harvey Werden (Henry) Biefeld-1 Hamilton Foudy-1 Hagins Higgins Higgins Higgins Jennings Akers-Stahl-5	Nov. 21, 1991 vs. Japan ** Foshan, China: 3-0 Harvey Henry Werden Hamilon Hamilon Bhastain Foody Bates Gebauer-1 Akers-Stahl-2 (Hamm) Jennings (Lilly)	Nov. 19, 1991 vs. Brazil ** Panyu, China: 5-0 Harvey Werden Hamilton Biefeln Higgims Higgims Higgims Higgims Higgims Lilly (Belkin) Akers-Stahl-1 Jennings-1 Heinrichs-2 (Chastain)	Nov. 17, 1991 vs. Sweden ** Panyu, Clina: 3-2 Harvey Biefeld Werden Belkin Heimins Foady Humiton Heimrichs Akers-Stahl Jennings-2
NATIONAL TEA	Oct. 12, 1991 vs. China PR Fairtax, Va.: 2-0 Werden Biefeld Belkin Foudy Higgins Lilly-1 Hamm Jennings (Chastain) Akers-Stahl-1 Heinrichs	Oct. 4, 1991 vs. China PR Daktord, Pa.: 1-2 Alverden Henry Beikin (Hamilton) Biefeld Hamm (Bates) Lilly Heignis-1 Heinrichs (Chastain) Akers-Stahl (Gebauer) Jennings	Sept. 1, 1991 vs. Norway Medion, Mass.: 1-2 Medion, Mass.: 1-2 Werden Belkin Biefeld Foudy Bates Higgins Lilly-1 Hamm Jennings Chastain (Cromwell)	Aug. 30, 1991 vs. Norway Massin-Lin, Conn.: 0-1 Massin-Kammerdeiner Werden Belkin McCarthy (Henry) Foudy Bates (Chastain) Higgins Biefeld Lilly Jennings Hamm	Aug. 10, 1991 vs. China PR Anshin-China: 3-0 MicCarthy Belkin Biefeld Foudy Lilly Higgins Gebauer (Hamm) Jennings Akers-Stahl-3 (Chastain)	Aug. 8, 1991 vs. China PR Yenji, China: 2-2 Wacdan ammerdeiner Wacdarthy Bieliefld Belkin Foudy Higgins Lilly Chastain (Hamm-1) Jennings (Gebauer) Akers-Stahl-1
020 WOMEN'S	Aug. 4, 1991 ys. China PR Changchun, China: 1-2 Maslin-Kammerdeiner Werden Biefeld McCarthy Belkin Foudy Lilly Hamm (Milbrett) Akers-Stahl-1 Jennings	June 5, 1991 ys. Denmark Odense, Denmark: 0-1 Maslin-Kammerdeiner Werden Belkin Biefeld Foudy Hamm (Chastain) Higgins Lilly Heinrichs (McCarthy) Jennings (Gebauer) Akers-Stahl	May 30, 1991 vs. Germany Kaiserslautern: 4-2 Maslin-Kammerdeiner Werden Belkin Biefeld Foudy Hamm Higgins Lilly Jennings-2 Akers-Stahl-2 Heinrichs	May 28, 1991 vs. Netherlands Vianen, Netherlands: 3-4 Allmann Henry (McCarthy) Cromweil (Belkin) Bates Foudy Lilly-1 (Higgins) Hamm-1 (Biefeld) Chastain (Akers-Stahl) Gebauer (Heinrichs) Jennings-1	May 25, 1991 ys. England Hirson, France: 3-1 Maslin-Kammerdeiner Werden Biefeld Belkin Higgins Hamm (McCarthy) Lilly Foudy Heinrichs-1 Akers-Stahl-1 Jennings-1	May 18, 1991 vs. France Lyon, France: 4-0 Maslin-Kammerdeiner Cromwell McCarthy Belkin-1 Hamm Higgins Lilly Jennings (Gebauer) Heinrichs-2 Akers-Stahl-1
U.S. SOCCER 2	April 28, 1991 vs. Canada * Port-au-Prince, Haiti: 5-0 Maslin-Kammerdeiner Werden Belkin Foudy Hamm (McCarthy) Higgins (Bates) Lilly-1 Jennings Akers-Stahl-3 Heinrichs-1	April 25, 1991 vs. Haiti * Port-au-Prince, Haiti: 10-0 Maslin-Kammerdeiner Werden Belkin Biefeld-1 Hamm (McCarthy) Bates-2 Foudy Lilly-1 Jennings-2 Akers-Stahl-2 (Gebauer) Heinrichs-2	April 22, 1991 vs. Trinidad & Tobago * Port-au-Prince, Haiti: 10-0 Allmann Werden Sanchez Belkin Higgins (Cromwell) Lilly Hamm-2 Bates-1 Jennings-2 Gebauer-2 Akers-Stahl-2 (Chastain-1	April 20, 1991 vs. Martinique * Port-au-Prince, Haiti: 12-0 Allmann Cromwell McCarthy Bates Biefeld-2 Higgins Foudy-1 Hamm-2 (Sanchez) Heinrichs-3 Akers-Stahl-2 (Chastain-1) Gebauer-1	April 18, 1991 vs. Mexico * Port-au-Prince, Haiti: 12-0 Maslin-Kammerdeiner Belkin Biefeld Werden Higgins Lilly Foudy-1 Hamm-1 (McCarthy) Heinrichs-2 Akers-Stahl-2 (Chastain-5) Jennings-1	April 7, 1991 vs. USSR Varna, Bulgaria: 5-0 Maslin-Kammerdeiner Werden Belkin Lilly-1 Foudy Higgins Hamm (kCcarthy) Jennings (Bates) Heinrichs-1 Akers-Stahl-3



۲

April 5, 1991 vs. France Varna, Bulgaria: 2-0 Allmann Biefeld Beikind Beikind Beikind Beikind Carthy) Higher Higher Higher Higher Lilly-1 Jennings Heinrichs Akers-Stahl-1	April 3, 1991 vs. Hungary Varna, Bulgaria: 6-0 Maslin-Kammerdeiner Biefeld Cromwel Lihy (Celkin) Lihy (Celkin) Lihy (Celkin) Huggins Huggins Hamm Heinrichs-1 Jennings-1 Akers-Stahl (Gebauer-2)	April 2, 1991 vs. Bulgaria Varna, Bulgaria: 3-0 Allmann Werden McCarthy Lilly Hates Bister Bister Jennings (Hamm-1) Gebauer Akers-Stahl-1	April 1, 1991 vs. Yugoslavia Varna, Bulgaria: 8-0 Maslin-Kammerdeiner Biefeld Belkin Werden Lihy (bates-1) Lihy (bates-1) Higgins-1 Hamm Heinrichs-2 Jennings Akers-Stahl-3 (Gebauer-1)	Aug. 11, 1990 vs. West Germany Blaine, Minn.: 3-0 Harvey Werden Hamilton Belkin Belkin Biefeld Siefeld Jelly Higgins Jennings (Hamm) Akers-Stahl-2 Heinrichs-1	Aug. 9, 1990 vs. England Blaine, Minn.: 3-0 Harvey Werden Hamilton (Henry) Belkin Higgins Biefeld Jennings (Gebauer) Akers-Stah-2 (Hamm) Heinrichs-1 (Cole)	USWNT WW
Aug. 5, 1990 vs. USSR Blaine, Minn. 8-0 Harvey Werden (McCarthy) Hamiton (Henry) Belkin Biefeld (Bates) Higgins-1 Foudy Lilly Jennings-1 (Hamm-2) Akers-Stahl-3 (Gebauer) Heinrichs-1	July 29, 1990 vs. Norway Winnipeg, Canada: 4-2 Allmann McCarthy Belkin Hamilton Biefeld Higgins Foudy Lilly Jennings-1 Akers-Stahi-1 Heinrichs-2	July 27, 1990 vs. Canada Winnipeg, Canada: 4-1 Gegg McCarthy Henry (c) Hellmuth Bates Higgins (Akers-Stahl) Foudy Lilly-1 (Jennings-1) Hamm-1 Gebauer-1 Cole	July 25, 1990 vs. Norway Winnipeg, Canada: 4-0 Alimann Henry (McCarthy) Hamilton Belkin Biefeld Lilly Higgins Foudy Jennings-1 Akers-Stahl-1 Heinrichs-1 (Hamm-1)	June 21, 1989 vs. Poland Sardinia, Italy: 0-0 Harvey Werden Biefeld Henry Hamilton Foudy Higgins Bates Bates Heinrichs Jennings Gebauer (Hamm)	July 29, 1988 vs. France Rimini, Haly: 1-0 Maslin-Kammerdeiner McCarthy Hamilton S. Gordon (Biefeld) Irazarry Higgins Bates Foudy Gebauer-1 (Jennings) Lilly Hamm (Heinrichs)	THISTORY WO
July 27, 1988 vs. England Rimini, Italy: 0-2 Allman (Masin-Kammerdeiner) Werden Henry Hamilton Bates (Lilly) Belkin Higgins Biefeld Jennings Gebauer (Hamm) Heinrichs	July 24, 1988 vs. taly Rimini, Italy: 1-2 Allmann McCarthy Henry Hamilton Lilly Higgins Belkin Biefeld-1 Hamm Jennings Heinrichs	July 22, 1988 vs. West Germany Rimini, Italy: 2-1 Allmann Henry Hamilton Lilly Heliggins Belkin Biefeld Hamm (McCarthy) Jennings-2 Heinrichs	June 8, 1988 ys. Norway Panyu, China: 0-1 Allmann Henry McCarthy (McDermott) Hamilton Belkin Bates Higgins Biefeld Lilly Jennings Hamm	June 5, 1988 vs. Czechoslovakia Panyu, China -0 Allmann Henry Hamilton Biefeld Higgins McCarthy Bates Belkin Hamm Gebauer (Werden) Lilly	June 3, 1988 vs. Sweden Panyu, China: 1-1 Allmann Henry McCarthy Hamilton Bates (Chastain: Gebauer) Higgins Belkin-1 Hamm Akers-Stahl Jennings Lilly	DRLD CUP HIST
June 1, 1988 vs. Japan Paryu, China: 5-2 Alimann Henry-1 Hamilton Belkin Biefeld Higgins Bates-1 Hamm (Chastain) Akers-Stahl Jennings-3 Lilly (Gebauer)	Dec. 20, 1987 vs. Chinese Taipei Taipei, Taiwan: 1-2 Allmann McCarthy (Higgins) S. Gordon Henry Belkin Biefeld-1 Akers Henrichs Jennings (Hamm) Gmitter	Dec. 19, 1987 vs. Canada Taipel, Taiwan: 4-0 Almann McCarthy S. Gordon Henry (C) Lilly Lilly Akers-2 (Tomek) Biefeld Biefeld Biefeld Gmitter-1 Jennings (Gebauer-1) Hamm	Dec. 16, 1987 vs. Australia Taipei, Taiwan: 6-0 Wyant Henry-1 Belkin Hamilton Akers-1 Higgins Biefeld-1 (Gebauer) Lilly Jennings Heinrichs-2 (Hamm) Gmitter-1	Dec. 15, 1987 vs. New Zealand Taipei, Taiwan: 0-1 Allmann McCarthy Henry S. Gordon Lilly Bates Diefald Heinriche Gebauer (Jennings) Hamm (Akers)	Dec. 12, 1987 vs. Japan Taipel, Taiwan: 1-0 Allmann McCarthy Henry-1 Lilly Akers Biefeld Jennings Gebauer (Hamm) Heinrichs	ORY PROGRA
Aug. 13, 1987 vs. China PR Shenyang, China: 1-1 Alimaan, China: 1-1 Bates Biefeld Belkin Hamilton Henry Jennings Higgins Lilly-1 (McCarthy) Haym Heinrichs	Aug. 3, 1987 vs. China PR Tianjin, China: 2-0 Allmann Bates Biefeld Belkin Hamilton Henry Jennings-2 Henry Higgins Hamm (McCarthy) Lilly Heinrichs	July 11, 1987 vs. Norway Blaine, Minn.: 0-1 Szpara (Alimann) Belkin S. Gordon Henry McCarthy Pickering (Higgins) Tomek (Bates) Akers Ridgewell (Gmitter) Boyer-Murdoch Heinrichs	July 9, 1987 ys. Sweden Blain, Minn: 1-2 Allimann Belkin McCarthy Henry S. Gordon Akers Pickering (Higgins) Tomek (Bates) Gmitter Heinrichs-1 Jennings (Boyer-Murdoch)	July 7, 1987 vs. Canada Blaine, Min.: 4-2 Szpara Belkin Heny (Ridgewell, Drambour) McCarthy Bates (Irizary) Higgins (Boyer-Murdoch-1) Pickern Heigns (Boyer-Murdoch-1) Pickers Jennings-1 Akers Heinrichs-2	McCarthy Belkin	IMS COMPETI
July 26, 1986 ys. Italy Jesolo, Italy: 0-1 Szpara Drambour Henry Enos Belkin Pickering Tomek McDermott Akers Heinrichs Dunlap	July 25, 1986 vs. Japan Jesolo, Italy: 3-1 Szpara Drambour Henry Enos Belkin Pickering Tomek Akers Heinrichs-1 (McDermott-2) Gmitter Dunlap	July 22, 1986 vs. Brazil Jesolo, Italy: 2-1 Szpara Drambour Henry Enos Belkin Belkin Pickering-1 Tomek McDermott Akers Heinrichs-1 Gmilter	July 20, 1986 ys. China PR Jesolo, Italy: 2-1 Szpara Drambour Henry Enos Belkin Pickering Tomek Akers Heinrichs-1 (McDermott-1) Gmitter Dunlap	July 9, 1986 vs. Canada Blaine, Minn.: 1-2 Wyant Drambour Henry Enos Belkin Belkin Belkin Cornell (Heinrichs) Akers (C. Gordon) Gmitter-1	July 7, 1986 yes, Canada Blaine, Minn.: 2-0 Wyant Drambour Henry Enos Belkin Pickering Tomek Remer (McDermott-1) Heinrichs Dunlap-1 (Corneli) Gmitter (C. Gordon)	ITIONS U.S. HI
Aug. 24, 1985 ys. Denmark Jesolo, Italy: 0-1 Wyant (Harker) Bender Enos Buckely Henry Orrison (Bylin) McMurtry Boyer Baughman (Healy) C. Gordon	Aug. 23, 1985 vs. England Caorle, Italy: 1-3 Wyant (Harker) Orrison Bender Enos Henry Bylin Bylin Pickering (McMurtry) Healy Boyer C. Gordon Akers-1	Aug. 21, 1985 ys. Denmark Jesolo, Italy: 2-2 Wyant (Buckely) Orrison Enos Bender Boyer Bylin Pickering-1 C. Gordon McMurtry Akers-1	Aug. 18, 1985 ys. Italy Jesolo, Italy: 0-1 Wyant Orrison Bender (Gancitano) Enos Henry Boyer Bylin McMurty C. Gordon Healy Ridgewell			HISTORY & INFO

85

ALL-TIME RESULTS AND LINEUPS / ALL-TIME HEAD COACHES

U.S. Women's National Team

All-Time Head Coaches Years Coach G-W-L-T Pct. 1985 Mike Ryan 4-0-3-1 .125 1986-1994 Anson Dorrance 92-65-22-5 .734 1994-1999 Tony DiCicco 121-105-8-8 .901 2000 Lauren Gregg 3-2-0-1 .833 2000-2004 124-87-17-20 April Heinrichs .782 2005-2007 Greg Ryan 55-45-1-9 .900 2008-2012 Pia Sundhage 107-91-6-10 .897 2012 Jill Ellis 7-5-0-2 .857 Tom Sermanni 2012-2014 24-18-2-4 .833 2014-2019 Jill Ellis 125-101-7-17 .876 2019 Vlatko Andonovski 2-2-0-0 1.00 664-521-66-77 .843 34-Year Totals

All-Time U.S. Women's National Team Head-to-Head Results

Argentina (3-0-0: GF 22, GA 1)

April 24, 1998 8-1 W Fullerton, Calif. July 22, 1986 April 26, 1998 7-0 W San Jose, Calif. Nov. 19, 1991 Dec. 18, 2014 7-0 W Brasilia, Brazil May 12, 1995 May 14, 1995 Jan. 16, 1996 Australia (26-1-3; GF 101, GA 27) Jan. 20, 1996 Dec. 16, 1987 6-0 W Taipei, Taiwan Dec. 11, 1997 July 7, 1993 6-0 W Hamilton, Canada Dec. 13, 1997 Jan. 20, 1995 5-0 W Phoenix, Ariz. Sept. 20, 1998 Jan. 23, 1995 4-1 W Phoenix, Ariz. 4-1 W ** May 22, 1999 June 10, 1995 Helsingborg, Sweden July 4, 1999 New Brunswick, N.J. Aug. 3, 1995 4-2 W Sept. 26, 1999 July 4, 1996 2-1 W Tampa, Fla. Oct. 10, 1999 July 6, 1996 2-1 W Pensacola, Fla. June 27, 2000 Melbourne, Australia Feb. 28, 1997 4-0 W July 3, 2000 March 3, 1997 3-1 W Bathurst, Australia Sept. 1, 2000 Canberra, Australia March 5, 1997 3-0 W June 5, 1997 9-1 W Ambler, Pa. July 13, 2003 June 3, 1999 4-0 W Portland, Ore. April 24, 2004 Jan. 13, 2000 3-1 W Adelaide, Australia Aug. 14, 2004 June 11, 2000 1-0 W Newcastle, Australia Aug. 26, 2004 Oct. 2, 2002 4-0 W Cary, N.C. June 23, 2007 July 21, 2004 3-1 W Blaine, Minn. Sept. 27, 2007 Aug. 17, 2004 Thessaloniki, Greece 1-1 T ++ June 17, 2008 Oct. 16, 2005 0-0 T Fullerton, Calif. July 13, 2008 Oct. 31, 2006 2-0 W Cheonan, South Korea July 16, 2008 April 27, 2008 3-2 W Cary, N.C. Aug. 21, 2008 May 3, 2008 5-4 W Birmingham, Ala. July 10, 2011 June 15, 2008 2-1 W Suwon, South Korea April 3, 2012 Sept. 16, 2012 2-1 W Carson, Calif. Nov. 10, 2013 Sept. 19, 2012 6-2 W Commerce City, Colo. Dec. 14, 2014 Oct. 20, 2013 4-0 W San Antonio, Texas Dec. 21, 2014 June 8, 2015 3-1 W ** Winnipeg, Canada Oct. 21, 2015 July 27, 2017 0-1 L Seattle, Washington Oct. 25, 2015 July 29, 2018 1-1 T East Hartford, Conn. July 30, 2017 April 4, 2019 5-3 W Commerce City, Colo. Aug. 2, 2018 March 5, 2019 1-0 W

Belgium (1-0-0; GF 6, GA 0) April 7, 2019 6-0 W Los Angeles, Calif.

Brazil (29-3-5; GF 84, GA 27) 2-1 W Jesolo, Italy 5-0 W ** Panyu, China Tacoma, Wash. 3-0 W 4-1 W Portland, Ore. Campinas, Brazil 3-2 W 1-1 T (4-2 pk) Campinas, Brazil Taubaté, Brazil 2-1 W 0-1 L Sâo Paulo, Brazil 3-0 W Richmond Va 3-0 W Orlando, Fla. 2-0 W ** Palo Alto, Calif. 6-0 W Denver, Colo. 4-2 W Louisville, Ky Foxborough, Mass. 0-0 T 1-0 W Foxborough, Mass. 4-0 W San Jose, Calif. Sept. 24, 2000 1-0 W ++ Canberra, Australia 1-0 W New Orleans, La. Birmingham, Ala. 5-1 W 2-0 W ++ Thessaloniki, Greece 2-1 W (ot) ++ Athens, Greece 2-0 W East Rutherford, N.J. 0-4 L ** Hangzhou, China 1-0 W Suwon, South Korea 1-0 W Commerce City, Colo. 1-0 W San Diego, Calif. 1-0 W (ot) ++ Beijing, China 2-2 T (ot) (5-3 pk) ** Dresden, Germany 3-0 W Chiba, Japan 4-1 W Orlando, Fla. 2-3 L Brasilia, Brazil 0-0 T Brasilia, Brazil 1-1 T Seattle, Wash. 3-1 W Orlando, Fla. San Diego, Calif. 4-3 W 4-1 W Bridgeview, III. Tampa, Fla.

Bulgaria (1-0-0; GF 3, GA 0)

April 2, 1991 3-0 W Varna, Bulgaria





Canada (49-3-7; GF 177, GA 39)

Canada (49-	3-7: GF 17
July 7, 1986 July 9, 1986 July 7, 1987	2-0 W
July 9, 1986	1-2 L
July 7, 1987	4-2 W
Dec. 19, 1907	4-0 W
July 27, 1990	4-1 W 5-0 W *
April 28, 1991	0011
June 12, 1993 June 21, 1993	7-0 W 3-0 W
Aug 8 1993	1-0 W
April 14, 1994	4-1 W
April 14, 1994 April 17, 1994	3-0 W
Aug. 21, 1994 April 12, 1995 May 19, 1995 May 22, 1995	6-0 W *
April 12, 1995	5-0 W
May 19, 1995	9-1 W
May 22, 1995	2-1 W
May 21 1990	6-0 W 4-0 W
Aug 2 1998	4-0 W
May 19, 1995 May 22, 1995 May 12, 1996 May 31, 1997 Aug. 2, 1998 June 6, 1999 May 7, 2000	4-2 W
May 7, 2000	4-0 W
May 7, 2000 June 2, 2000	9-1 W
JUIY 1, 2000	4-1 W
Aug 20 2000	1-1 T
Nov. 11, 2000 March 11, 2001	1-3 L 0-3 L
June 30, 2001	2-2 T
July 3, 2001	1-0 W
Nov. 9, 2002	2-1 W (ot)
Nov. 9, 2002 March 14, 2003	1-1 T
April 26, 2003	6-1 W
Oct. 11, 2003	3-1 W **
Feb. 3, 2004 July 3, 2004	2-0 W
June 26, 2004	1-0 W 2-0 W
July 30, 2006	2-0 W
July 30, 2006 Nov. 4, 2006	1-0 W
Nov. 26, 2006	2-1 W (ot)
May 12, 2007 Jan. 16, 2008	6-2 W
Jan. 16, 2008	4-0 W
April 12, 2008 May 10, 2008	1-1 T +
June 21, 2008	6-0 W 1-0 W
Aug. 15, 2008	2-1 W (ot)
May 25, 2009	4-0 W
July 19, 2009	1-0 W
July 22, 2009	1-0 W
Jan. 23, 2011	2-1 W
Sept. 17, 2011 Sept. 22, 2011	1-1 T
Jan. 29, 2011	3-0 W 4-0 W +
June 30, 2012	2-1 W
Aug. 6, 2012	4-3 W (ot)
June 2, 2013	3-0 W
June 2, 2013 Jan. 31, 2014	1-0 W
May 8, 2014	1-1 T
Feb. 21, 2016	2-0 W +
Nov. 9, 2017 Nov. 12, 2017	1-1 T 3-1 W
Oct. 17, 2018	2-0 W *
, 2010	

Blaine, Minn. Blaine, Minn, Blaine, Minn. Taipei, Taiwan Winnipeg, Canada Port-au-Prince, Haiti Cincinnati, Ohio Pontiac, Mich. New Hyde Park, N.Y. San Fernando, Trinidad Port of Spain, Trinidad Montreal, Canada St. Maur, France Dallas, Texas Edmonton, Canada Worcester, Mass. New Britain, Conn. Orlando, Fla. Portland, Ore. Portland, Ore. Sydney, Australia Louisville, Ky. Kansas City, Mo. Columbus, Ohio Lagos, Portugal Toronto, Canada Blaine, Minn. Pasadena, Calif. Olhao, Portugal Washington, D.C. Carson, Calif. Shenzhen, China Nashville, Tenn. Virginia Beach, Va. Cary, N.C. Seoul, South Korea Carson, Calif. Frisco, Texas Guangzhou, China Ciudad Juarez, Mexico (6-5 pk) Washington, D.C. Suwon, South Korea Shanghai, China Toronto, Canada Rochester, N.Y. Charleston, S.C. Chongqing, China Kansas City, Kan. Portland, Ore. Vancouver, Canada Sandy, Utah Manchester, England Toronto, Canada Frisco, Texas Winnipeg, Canada Houston, Texas Vancouver, Canada San Jose, California Frisco, Texas

Chile (3-0-0; GF 10, GA 0)

Aug. 31, 2018	3-0 W	Carson, Calif.
Sept. 4, 2018	4-0 W	San Jose, Calif.
June 16, 2019	3-0 W **	Paris, France

++

01	0 17 07 0
China PR (36	
July 20, 1986 Aug. 3, 1987	2-1 W 2-0 W
Aug. 13, 1987	1-1 T
Aug. 4, 1991	1-2 L
Aug. 4, 1991 Aug. 8, 1991	2-2 T
Aug. 10, 1991	3-0 W
Oct. 4, 1991	1-2 L
Oct 12 1991	2-0 W
July 17, 1993 Aug. 3, 1994	1-2 L
Aug. 3, 1994	1-0 W
	3-3 T ** 2-0 W **
June 17, 1995 June 17, 1995 May 18, 1996 July 25, 1996 Aug. 1, 1996	1-0 W
July 25, 1996	0-0 T ++
Aug. 1, 1996	2-1 W ++
Jan. 21, 1998	0-0 T
March 17, 1998	
July 27, 1998	2-0 W
March 20, 1999	1-2 L
April 22, 1999 April 25, 1999 July 10, 1999	2-1 W
April 25, 1999	1-2 L
May 31, 2000	0-0 T ** (5-4 p 0-1 L
July 19, 2000	1-1 T
Sept. 17, 2000	1-1 T ++
Jan. 11, 2001	0-1 L
Jan. 11, 2001 Jan. 14, 2001	1-1 T (3-4 pk)
Jan. 27, 2002	2-0 W
Jan. 26, 2003	0-2 L
March 20, 2003	
Feb. 1, 2004 Aug. 1, 2004	0-0 T 3-1 W
Aug. 1, 2004	2-0 W
Jan. 22, 2006 March 9, 2006	0-0 T
Aug. 27, 2006	4-1 W
Aug. 27, 2006 Jan. 30, 2007	2-0 W
March 7, 2007	2-1 W
June 16, 2007	2-0 W
Jan. 20, 2008	1-0 W
March 5, 2008	4-0 W
Dec. 13, 2008 Dec. 17, 2008	1-0 W
Oct. 2, 2010	1-0 W 2-1 W
Oct. 6, 2010	1-1 T
Jan. 25, 2011	2-0 W
May 27, 2012	4-1 W
May 27, 2012 Dec. 8, 2012	2-0 W
Dec. 12, 2012	4-0 W
Dec. 15, 2012	4-1 W
March 8, 2013	5-0 W
April 6, 2014	2-0 W
April 10, 2014 Dec. 10, 2014	3-0 W 1-1 T
lune 26 2015	1-1 T 1-0 W **
Dec. 13, 2015	2-0 W
Dec. 13, 2015 Dec. 16, 2015	0-1 L
June 7, 2018	1-0 W
June 12, 2018	2-1 W

Chinese Taipei (3-0-0; GF 22, GA 1)

011110000 101p		
July 12, 1993	3-1 W	Hamilton, Canada
July 30, 1995	9-0 W	New Britain, Conn.
Oct. 1, 2006	10-0 W	Carson, Calif.

Colombia (6-0-0; GF 20; GA 2)

July 2, 2011	3-0 W **	Sinsheim, Germany
July 28, 2012	3-0 W ++	Glasgow, Scotland
June 22, 2015	2-0 W **	Edmonton, Canada
April 6, 2016	7-0 W	East Hartford, Conn.
April 10, 2016	3-0 W	Chester, Penn.
Aug. 9, 2016	2-2 T ++	Manaus, Brazil

9, GA 37) Jesolo, Italy Tianiin, China Shenyang, China Changchun, China Yenji, China Anshan, China Oakford, Pa. Fairfax, Va. Hamilton, Canada Piscataway, N.J. Gavle, Sweden Gavle, Sweden Washington, D.C. Miami, Fla. Athens, Ga. Guangzhou, China Loulé, Portugal Long Island, N.Y. Loule, Portugal Hershey, Pa. East Rutherford, N.J. ok) Pasadena, Calif. Canberra, Australia Gottigen, Germany Melbourne, Australia Panyu, China) Hangzhou, China Guangzhou, China Wuhan, China Loule, Portugal Shenzhen, China East Hartford, Conn. Guangzhou, China Faro, Portugal Bridgeview, III. Guangzhou, China Silves, Portugal Cleveland, Ohio Guangzhou, China Albufeira, Portugal Carson, Calif. Detroit, Mich. Kennesaw, Ga. Chester, Pa. Chongqing, China Chester, Pa. Detroit, Mich. Houston, Texas Boca Raton, Fla. Albufeira, Portugal Commerce City, Colo. San Diego, Calif. Brasilia, Brazil Ottawa, Canada Glendale, Ariz. New Orleans, La. Sandy, Utah Cleveland, Ohio

-7 T WNT HISTORY WORLD **D CUP HISTORY PROGRAMS** COMPETI

Costa Rica (15-0-0; GF 81; GA 2)

	uusta nica j
	June 25, 2000
	Nov. 6, 2002
K	Sept. 1, 2003
,	March 3, 2004
	April 9, 2008
Κ.	Nov. 1, 2010
	Nov. 8, 2010
	Jan. 27, 2012
	Sept. 1, 2012
	Oct. 26, 2014
	Aug. 16, 2015
	Aug. 19, 2015
	Feb. 10, 2016
	July 22, 2016
	Nov. 10, 2019

Louisville, Ky. 8-0 W 7-0 W * Seattle, Wash. 5-0 W Carson, Calif. San Jose, Costa Rica 4-0 W + 3-0 W + Ciudad Juarez, Mexico Cancun, Mexico 4-0 W * 3-0 W * Cancun, Mexico 3-0 W + Vancouver, Canada 8-0 W Rochester, N.Y. 6-0 W * Chester, Pa. Pittsburgh, Pa. 8-0 W 7-2 W Chattanooga, Tenn. 5-0 W + Frisco, Texas 4-0 W Kansas City, Kan. 6-0 W Jacksonville, Fla.

Czechoslovakia (0-0-1; GF 0, GA 0)

June 5, 1988 0-0 T Panyu, China

Czech Republic (1-0-0; GF 8, GA 1) Jan. 7, 2000 8-1 W

Melbourne, Australia

Denmark (17-5-3; GF 63, GA 22)

Aug. 21, 1985 2-2 T Aug. 24, 1985 0-11 June 5, 1991 0-1 L March 11, 1993 2-0 W Feb. 24, 1995 7-0 W March 17, 1995 0-2 L 2-0 W ** June 8, 1995 Feb. 10, 1996 2-1 W July 21, 1996 3-0 W ++ July 25, 1998 5-0 W June 19, 1999 3-0 W ** March 14, 2000 2-1 W March 7, 2002 3-2 W March 16, 2004 1-0 W Nov. 3, 2004 1-1 T Nov. 6, 2004 1-3 L March 13, 2005 4-0 W March 11, 2006 5-0 W Oct. 29, 2006 1-1 T March 14, 2007 2-0 W March 12, 2008 2-1 W March 4, 2009 2-0 W Feb. 29, 2012 5-0 W March 10, 2014 3-5 L Jan. 21, 2018 5-1 W

Jesolo, Italy Jesolo, Italy Odense, Denmark Agai, Cyprus Orlando, Fla. Lagos, Portugal Gavle, Sweden Orlando, Fla. Orlando, Fla. Long Island, N.Y. East Rutherford, N.J. Faro, Portugal Albufeira, Portugal Quarteira, Portugal East Rutherford, N.J. Philadelphia, Pa. VR de San Antonio, Portugal Quarteira, Portugal Gimhae, South Korea VR de San Antonio, Portugal VR de San Antonio, Portugal Lagos, Portugal Lagos, Portugal Albufeira, Portugal San Diego, Calif.

Dominican Republic (1-0-0; GF 14, GA 0)

Jan. 20, 2012 14-0 W + Vancouver, Canada

England (11-4-2: GF 38: GA 13)

Aug. 23, 1985 1-3 L July 27, 1988 0-21 Aug. 9, 1990 3-0 W May 25, 1991 3-1 W May 9, 1997 5-0 W May 11, 1997 6-0 W March 3, 2002 2-0 W May 17, 2003 6-0 W Jan. 28, 2007 1-1 T Sept. 22, 2007 3-0 W ** April 2, 2011 1-2 L Feb. 13, 2015 1-0 W March 3, 2016 1-0 W March 4, 3017 March 7, 2018 March 2, 2019 0-1 L 1-0 W 2-2 T 2-1 W** July 2, 2019

Caorle, Italy Rimini, Italy Blaine, Minn. Hirson, France San Jose, Calif. Portland, Ore. Ferreiras, Portugal Birmingham, Ala. Guangzhou, China Tianjin, China London, England Milton Keynes, England Tampa, Fla. Harrison, N.J. Orlando, Fla. Nashville, Tenn. Lyon, France

Finland (14-0-0; GF 46, GA 2) Faro, Portugal

March 14, 1995 2-0 W April 28, 1995 2-0 W April 30, 1995 6-0 W March 15, 1998 2-0 W Feb. 24, 1999 3-1 W Feb. 27, 1999 2-0 W March 16, 1999 4-0 W Oct. 7, 1999 6-0 W April 27, 2002 3-0 W March 11, 2005 3-0 W March 9, 2007 1-0 W Aug. 25, 2007 4-0 W Jan. 18, 2008 4-1 W March 7, 2011 4-0 W France (18-3-3; GF 56, GA 23) July 29, 1988 1-0 W April 5, 1991 2-0 W May 18, 1991 4-0 W April 15, 1995 3-0 W April 26, 1996 4-1 W April 28, 1996 8-2 W 4-2 W April 24, 1997 April 27, 1997 2-1 W March 14, 2004 5-1 W March 9, 2005 1-0 W Jan. 20, 2006 0-0 T

March 13, 2006 4-1 W

March 11, 2015 2-0 W

March 7, 2017 0-3 L

June 28, 2019 2-1 W**

July 25, 2012

June 14, 2014

June 19, 2014

March 6, 2016

March 4, 2018

Jan. 19, 2019

Aug. 6, 2016

Feb. 8, 2015

July 13, 2011 3-1 W **

Ferreiras, Portugal Carson, Calif. Guangzhou, China Quarteira, Portugal Rimini, Italy Varna, Bulgaria Lyon, France Strasbourg, France St. Louis, Mo. Indianapolis, Ind. Greensboro, N.C. Tampa, Fla. Ferreiras, Portugal Ferreiras, Portugal Guanzhou, China Faro, Portugal Monchengladbach, Germany Glasgow, Scotland Tampa, Fla. East Hartford, Conn. Lorient, France Faro, Portuga Nashville, Tenn. Belo Horizonte, Brazil Washington D.C. Harrison, N.J. Le Havre, France

Decatur, Ga.

Davidson, N.C.

Olhão, Portugal

Quarteira, Portugal

Kansas City, Mo.

San Jose, Calif.

Guia, Portugal

Orlando, Fla.

Tampa Fla

Germany (22-4-7; GF 66, GA 30)

4-2 W ++

1-0 W

2-2 T

0-2 L

1-0 W

1-1 T

1-3 L

1-0 W ++

May 30, 1991 4-2 Ŵ Nov. 27, 1991 5-2 W ** March 14, 1993 0-1 L April 7, 1993 1-2 L April 10, 1993 3-0 W July 31, 1994 2-1 W March 14, 1996 6-0 W March 16, 1996 2-0 W Oct. 9, 1997 1-3 L Oct. 12, 1997 3-0 W June 25, 1998 1-1 T June 28, 1998 4-2 W July 1, 1999 3_2 W ** July 22, 2000 1-0 W Sept. 9, 2001 4-1 W Jan. 25, 2002 0-0 T Jan. 29, 2003 1-0 W 0-3 L ** Oct. 5, 2003 Aug. 23, 2004 2-1 W (ot) ++ March 15, 2005 1-0 W March 15, 2006 0-0 T (3-4 pk) Jan. 26, 2007 0-0 T Oct. 29, 2009 1-0 W March 3, 2010 3-2 W May 22, 2010 4-0 W Oct. 20, 2012 1-1 T Oct. 23, 2012 2-2 T March 13, 2013 2-0 W April 5, 2013 3-3 T June 30, 2015 2-0 W ** March 9, 2016 2-1 W March 1, 2017 1-0 W March 1, 2018 1-0 W

Paris, France Kaiserslautern, Germany Guangzhou, China Agai, Cyprus Oakford, Pa. Atlanta, Ga. Fairfax, Va. Decatur, Ga Davidson, N.C. Duisburg, Germany Salzgitter, Germany St. Louis, Mo. Chicago, III. Landover, Md. Braunschweig, Germany Chicago, III. Panyu, China Shanghai, China Portland, Ore. Heraklio, Greece Faro, Portugal Faro, Portugal Guangzhou, China Augsburg, Germany Faro, Portugal

Cleveland, Ohio

Bridgeview, III.

Faro, Portugal Offenbach, Germany

Chester, Pa.

Montreal, Canada Boca Raton, Fla.

Columbus, Ohio

East Hartford, Conn.

2020_WNTmg001-308(6-24).indd 88



Greece (1-0-0; GF 3, GA 0)

Aug. 11, 2004 3-0 W ++ Heraklio, Greece

Guatemala (3-0-0; GF 27, GA 0)

Oct. 30, 2010 9-0 W Jan. 22, 2012 13-0 W + Oct. 17, 2014 5-0 W *

Cancun, Mexico Vancouver, Canada Bridgeview, III.

Port-au-Prince, Haiti

Heredia, Costa Rica

Cancun, Mexico

Washington, D.C.

Indianapolis, Ind.

Bethlehem, Pa.

Davidson, N.C.

Charlotte, N.C.

Charleston, S.C

Rochester, N.Y.

Pittsburgh, Pa.

Carson, Calif.

Richmond, Va.

Faro Portugal

Lagos, Portugal

Ferreiras, Portugal

Albufeira, Portugal

Foxborough, Mass.

Chicago, III.

Houston, Texas

Bridgeview, III.

Portland, Ore.

Glendale, Ariz.

San Jose, Calif.

San Diego, Calif.

Pasadena, Calif.

San Diego, Calif.

Philadelphia, Pa.

East Rutherford, N.J.

Salt Lake City, Utah

Vila Real de SA, Portugal

Detroit, Mich.

Haiti (6-0-0; GF 42; GA 0)

April 25, 1991 10-0 Ŵ Feb. 27, 2004 8-0 W + Oct. 28, 2010 5-0 W * Oct. 20, 2014 6-0 W * Sept. 17, 2015 5-0 W Sept. 20, 2015 8-0 W

Birmingham, Ala. Hungary (1-0-0; GF 6, GA 0)

April 3, 1991 6-0 W Varna, Bulgaria

Iceland (12-0-2; GF 38, GA 6)

May 8, 1998 6-0 W May 10, 1998 1-0 W April 5, 2000 8-0 W April 8, 2000 0-0 T Feb. 16, 2003 1-0 W Sept. 25, 2004 4-3 W Sept. 29, 2004 3-0 W July 24, 2005 3-0 W Oct. 8, 2006 2-1 W March 6, 2009 1-0 W Feb. 24, 2010 2-0 W March 9, 2011 4-2 W March 6, 2013 3-0 W March 9, 2015 0-0 T

Ireland (13-0-0; GF 48, GA 1)

Sept. 4, 1999 5-0 W June 14, 2003 5-0 W Oct. 20, 2004 5-1 W Oct. 23, 2004 5-0 W July 23, 2006 5-0 W Sept. 13, 2008 2-0 W Sept. 17, 2008 1-0 W Sept. 20, 2008 2-0 W Nov. 28, 2012 5-0 W Dec. 1, 2012 2-0 W May 10, 2015 3-0 W Jan. 23, 2016 5-0 W Aug. 3, 2019 3-0 W

Italy (10-4-1; GF 28, GA 8)

Aug. 18, 1985 0-1 L July 26, 1986 0-1 L July 24, 1988 1-2 L June 15, 1993 5-0 W June 19, 1993 1-0 W April 11, 1995 3-0 W June 8, 1997 2-0 W July 7, 2000 4-1 W March 7, 2001 0-11 Oct. 6, 2002 4-0 W Oct. 22, 2003 2-2 T March 7, 2008 2-0 W June 19, 2008 2-0 W Nov. 20, 2010 1-0 W * Nov. 27, 2010 1-0 W *

Jesolo, Italy Jesolo, Italy Rimini, Italy Mansfield Ohio Columbus, Ohio Poissy, France Washington, D.C. Central Islip, N.Y. Rieti, Italy Cary, N.C. Kansas City, Mo. Alvor, Portugal Suwon, South Korea Padova, Italy Bridgeview, III.

Jamaica (3-0-0; GF 22, GA 0)

Aug. 19, 1994 10-0 W April 4, 2008 6-0 W + Oct. 14, 2018 6-0 W *

Montreal, Canada Ciudad Juarez, Mexico Frisco, Texas

July 25, 1986 3-1 W Dec. 12, 1987 1-0 W June 1, 1988 5-2 W Nov. 21, 1991 3-0 W ** July 10, 1993 7-0 W 4-0 W ** June 13, 1995 May 16, 1996 4-0 W May 17, 1998 2-1 W May 21, 1998 2-0 W May 24, 1998 3-0 W April 29, 1999 9-0 W May 2, 1999 7-0 W June 8, 2000 4-1 W Dec. 17, 2000 Jan. 12, 2003 1-1 T 0-0 T June 6, 2004 1-1 T Aug. 20, 2004 2-1 W ++ May 7, 2006 3-1 W May 9, 2006 1-0 W 4-1 W July 28, 2007 Aug. 9, 2008 1-0 W ++ Aug. 18, 2008 4-2 W ++ March 2, 2011 2-1 W May 14, 2011 2-0 W May 18, 2011 2-0 W July 17, 2011 2-2 T (ot) (1-3 pk) * March 5, 2012 0-1 L April 1, 2012 1-1 T June 16, 2012 4-1 W Aug. 9, 2012 2-1 W ++ March 5, 2014 1-1 T July 5, 2015 5-2 W ** June 2, 2016 3-3 T June 5, 2016 2-0 W Aug. 3, 2017 3-0 W July 26, 2018 4-2 W Feb. 27, 2019 2-2 T

Japan (28-1-8; GF 106, GA 29)

Halmstad, Sweden London, England Parchal, Portugal Vancouver, Canada Commerce City, Colo. Cleveland, Ohio Carson, Calif. Kansas City, Kan. Chester, Pa.

Foxborough, Mass.

Columbus, Ohio

Chengdu, China

Dresden, Germany

Parchal, Portugal

Manchester, England

Jesolo, Italy

Taipei, Taiwan

Panyu, China

Foshan, China

Gavle, Sweden

Horsham, Pa.

Tokyo, Japan

Kobe, Japan

Atlanta, Ga.

Yokohama, Japan

Newcastle, Australia

Thessaloniki, Greece

Kumamoto, Japan

Qinhuandao, China

Vila de Real SA, Portugal

Charlotte, N.C.

Phoenix, Ariz.

Louisville, Ky.

Osaka, Japan

San Jose, Calif

Beijing, China

Columbus, Ohio

Faro, Portugal

Sendai, Japan

Frankfurt, Germany

Cary, N.C.

San Diego, Calif.

Hamilton, Canada

Korea DPR (5-0-1; GF 14, GA 2)

June 27, 1999 3-0 W ** Sept. 28, 2003 3-0 W ** Sept. 11, 2007 2-2 T ** June 28, 2011 2-0 W ** July 31, 2012 1-0 W ++ March 12, 2014 3-0 W

Korea Republic (10-0-3; GF 43, GA 5)

May 2, 1997	7-0 W	Milwaukee, Wis.
May 4, 1997	6-1 W	St. Charles, III.
Oct. 3, 1999	5-0 W	Columbus, Ohio
Nov. 1, 2008	3-1 W	Richmond, Va.
Nov. 5, 2008	0-0 T	Cincinnati, Ohio
Nov. 8, 2008	1-0 W	Tampa, Fla.
June 15, 2013	4-1 W	Foxborough, Mass.
June 20, 2013	5-0 W	Harrison, N.J.
May 30, 2015	0-0 T	Harrison, N.J.
Oct. 19, 2017	3-1 W	New Orleans, La.
Oct. 22, 2017	6-0 W	Cary, N.C.
Oct. 3, 2019	2-0 W	Charlotte, N.C.
Oct. 6, 2019	1-1 T	Chicago, III.

Martinique (1-0-0; GF 12, GA 0)

April 20, 1991 12-0 W *

Port-au-Prince, Haiti

: WNT HISTORY HISTORY PROGRAMS COMPETITIC

Port-au-Prince, Haiti

Montreal, Canada

Foxborough, Mass.

Pasadena, Calif.

Portland, Ore.

Houston, Texas

Charleston, S.C.

Pasadena, Calif.

San Jose, Calif.

San Jose, Costa Rica

Heredia, Costa Rica

Albuquerque, N.M.

Kansas City, Mo.

Charleston, S.C.

Rochester, N.Y.

Foxborough, Mass.

Albuquerque, N.M.

San Diego, Calif.

Cancun, Mexico

Vancouver, Canada

Salt Lake City, Utah

Washington, D.C.

Rochester, N.Y.

Chester, Pa.

Carson, Calif.

Frisco, Texas

Cary, N.C.

Jacksonville, Fla.

New Hyde Park, N.Y.

Washington, D.C.

Sydney, Australia

Cincinnati, Ohio

Shenyang, China

Columbus, Ohio

Cincinnati, Ohio

St. Louis, Mo.

St. Louis, Mo.

Newcastle, England

San Francisco, Calif.

Belo Horizonte, Brazil

Commerce City, Colo.

Portland, Ore.

Chicago, III.

Frisco, Texas

Houston, Texas

Harrison, N.J.

Harrison, N.J.

Sandy, Utah

Ciudad Juarez, Mexico

Carson, Calif.

St. Louis, Mo.

Portland, Ore.

Carson, Calif.

Dallas, Texas

Mexico (36-1-1; GF 159, GA 15) April 18, 1991 12-0 W * Aug. 13, 1994 9-0 W * Sept. 12, 1998 9-0 W March 28, 1999 3-0 W May 5, 2000 8-0 W Dec. 10, 2000 3-2 W Jan. 12, 2002 7-0 W Oct. 27, 2002 3-0 W * Sept. 7, 2003 5-0 W Nov. 2, 2003 3-1 W Feb. 29, 2004 2-0 W + March 5, 2004 3-2 W + May 9, 2004 3-0 W Oct. 16, 2004 1-0 W 5-0 W Dec. 8, 2004 Oct. 23, 2005 3-0 W Sept. 13, 2006 3-1 W Nov. 22, 2006 2-0 W * April 14, 2007 5-0 W Oct. 13, 2007 5-1 W Oct. 17, 2007 4-0 W Oct. 20, 2007 1-1 T April 6, 2008 3-1 W + March 28, 2010 3-0 W March 31, 2010 1-0 W Nov. 5, 2010 1-2 L * June 5, 2011 1-0 W Jan. 24, 2012 4-0 W + Sept. 3, 2013 7-0 W Sept. 13, 2014 8-0 W Sept. 18, 2014 4-0 W Oct. 24, 2014 May 17, 2015 3-0 W * 5-1 W Feb. 13, 2016 1-0 W April 5, 2018 4-1 W April 8, 2018 6-2 W Oct. 4, 2018 6-0 W * May 26, 2019 3-0 W

90

Netherlands (7-1-0; GF 27, GA 6) 3-41

May 28, 1991 April 20, 1996 6-0 W May 13, 1999 5-0 W May 16, 1999 3-0 W Nov. 2, 2006 April 9, 2013 Sept. 18, 2016 3-1 W July 7, 2019

Vianen, Holland Fullterton, Calif. Milwaukee, Wisc. Chicago, III. 2-0 W Suwon, South Korea 3-1 W The Hague, Netherlands Atlanta, Ga. 2-0 W** Lyon, France

New Zealand (15-1-1; GF 62, GA 6) Taipei, Taiwan

Dec. 15, 1987 0-1 L 3-0 W Aug. 4, 1993 May 30, 1998 5-0 W June 4, 2000 5-0 W Oct. 3, 2004 5-0 W Oct. 10, 2004 6-0 W Aug. 12, 2007 6-1 W Aug. 12, 2008 4-0 W ++ Feb. 11, 2012 2-1 W Aug. 3, 2012 2-0 W ++ Oct. 27, 2013 4-1 W Oct. 30, 2013 1-1 T April 4, 2015 4-0 W Aug. 3, 2016 2-0 W ++ Sept. 15, 2017 3-1 W Sept. 19, 2017 5-0 W May 16, 2019 5-0 W

Nigeria (5-0-0; GF 17, GA 2)

June 24, 1999 7-1 W * Sept. 20, 2000 3-1 W ++ Sept. 25, 2003 5-0 W ** Sept. 18, 2007 1-0 W ** June 16, 2015 1-0 W ** Chicago, III. Melbourne, Australia Philadelphia, Pa. Shanghai, China Vancouver, Canada

Norway (29-19-2; GF 93, GA 61)

July 5, 1987 July 11, 1987 3-0 W 0-1 L June 8, 1988 0-11 July 25, 1990 4-0 W July 29, 1990 4-2 W Aug. 30, 1991 0-11 Sept. 1, 1991 1-2 L Nov. 30, 1991 2-1 W ** Aug. 14, 1992 1-3 L Aug. 16, 1992 2-4 L March 12, 1993 0-1 L March 20, 1994 0-1 L Aug. 7, 1994 4-1 W March 19, 1995 3-3 T June 15, 1995 0-1 L ** Aug. 6, 1995 2-1 W Feb. 2, 1996 3-2 W Feb. 4, 1996 1-2 L July 28, 1996 2-1 W (ot) ++ Jan. 24, 1998 3-0 W March 19, 1998 1-4 L March 18, 1999 2-1 W Feb. 6, 2000 2-31 Feb. 9, 2000 1-2 L March 18, 2000 1-0 W July 16, 2000 1-0 W July 27, 2000 July 30, 2000 1-1 T 1-2 L Sept. 14, 2000 2-0 W ++ Sept. 28, 2000 2-3 L (ot) ++ March 17, 2001 3-4 L Jan. 23, 2002 0-1 L March 5, 2002 2-3 L July 21, 2002 4-0 W Jan. 23, 2003 3-1 W March 16, 2003 1-0 W Oct. 1, 2003 1-0 W ** March 20, 2004 4-1 W Jan. 18, 2006 3-1 W July 14, 2007 1-0 W Sept. 30, 2007 4-1 W ** March 10, 2008 4-0 W July 2, 2008 4-0 W Aug. 6, 2008 0-2 L March 9, 2009 1-0 W Feb. 26, 2010 2-1 W March 4, 2011 2-0 W March 2, 2012 2-1 W March 4, 2015 2-1 W

Blaine, Minn. Blaine, Minn. Pun-Yu, China Winnipeg, Canada Winnipeg, Canada New Britain, Conn. Medford, Mass Guangzhou, China Medford, Mass New Britain, Conn. Agai, Cyprus Faro, Portugal Worcester, Mass. Quarteira, Portugal (2-4 pk) Vasteras, Sweden Washington, D.C. Tampa, Fla. Jacksonville, Fla. Athens, Ga. Guangzhou, China Lagos, Portugal Albufeira, Portugal Ft. Lauderdale, Fla. Ft. Lauderdale, Fla. Loule, Portugal Osnabruck, Germany Trosmo, Norway Oslo, Norway Melbourne, Australia Sydney, Australia Quarteira, Portugal Huadu, China Lagos, Portugal Blaine, Minn. Yiwu, China Ferreiras, Portugal Foxborough, Mass. Faro, Portugal Guangzhou, China East Hartford, Conn. Shanghai, China Alvor, Portugal Fredrikstad, Norway Qinhuangdao, Norway Albufeira, Portugal Olhao, Portugal Vila Real de SA, Portugal Lagos, Portugal Vila Real de SA, Portugal Sandefjord, Norway

Panama (2-0-0; GF 14, GA 0) Seattle, Wash.

1-0 W

Nov. 2, 2002 Oct. 7, 2018 9-0 W * 5-0 W *

June 11, 2017

Poland (0-0-1; GF 0, GA 0)

June 21, 1989 0-0 T Sardinia, Italy

Cary, N.C.

Portugal (9-0-0: GF 38, GA 0)

March 16, 1994	5-0 W	Silves, Portugal
March 16, 1995	3-0 W	Portimao, Portugal
Jan. 27, 1999	7-0 W	Orlando, Fla.
Jan. 30, 1999	6-0 W	Ft. Lauderdale, Fla
March 12, 2000		Silves, Portugal
March 13, 2001	2-0 W	Silves, Portugal
Nov. 8, 2018		Lisbon, Portugal
Aug. 29, 2019	4-0 W	Philadelphia, Pa.
Sept. 3, 2019	3-0 W	St. Paul, Minn.

Puerto Rico (1-0-0: GF 10. GA 0)

Feb. 15, 2016 10-0 W + Frisco, Texas

Romania (2-0-0: GF13. GA 1)

Nov.	10, 2016	8-1 W	San Jose, Calif.
Nov.	13, 2016	5-0 W	Carson, Calif.

Russia (9-0-1; GF 51, GA 5)

July 14, 1993	2-0 W
Jan. 14, 1996	8-1 W
Sept. 18, 1998	4-0 W
Aug. 13, 2000	7-1 W
Aug. 15, 2000	1-1 T
Sept. 29, 2002	5-1 W
Feb. 8, 2014	7-0 W
Feb. 13, 2014	8-0 W
April 6, 2017	4-0 W
April 9, 2017	5-1 W

Scotland (4-0-0; GF 16, GA 4)

Sept. 8, 2002 8-2 W Feb. 9, 2013 4-1 W Feb. 13, 2013 Nov. 13, 2018 3-1 W 1-0 W Columbus, Ohio lacksonville Fla Nashville, Tenn. Glasgow, Scotland

Hamilton, Canada

Campinas, Brazil

Rochester, N.Y.

Annapolis, Md. College Park, Md.

Uniondale, N.Y.

Boca Raton, Fla. Atlanta, Ga.

Frisco, Texas

Houston, Texas

South Africa (2-0-0; GF 4, GA 0)

July 9, 2016 1-0 W May 12, 2019 3-0 W Chicago, III. Santa Clara, Calif.

Alicante, Spain

Reims, France

Spain (2-0-0; GF 3, GA 1)

Jan. 22, 2019 1-0 W June 24, 2019 2-1 W**

Sweden (23-6-11; GF 71, GA 35)

OWCUCII (LJ	0 11, 01 7 1, 01	a JJ/
July 9, 1987	1-2 L	Blaine, Minn.
June 3, 1988	1-1 T	Panyu, China
Nov. 17, 1991	3-2 W **	Panyu, China
March 18, 1994	1-0 W	V.R. San. Antonio, Portugal
Feb. 15, 1996	3-0 W	San Antonio, Texas
Feb. 17, 1996	3-0 W	Houston, Texas
July 23, 1996	2-1 W ++	Orlando, Fla.
Oct. 30, 1997	3-1 W	Chattanooga, Tenn.
Nov. 1, 1997	3-1 W	Chattanooga, Tenn.
Jan. 18, 1998	3-0 W	Guangzhou, China
March 21, 1998	3-1 W	Quarteira, Portugal
March 14, 1999	1-1 T	Silves, Portugal
Jan. 10, 2000	0-0 T	Melbourne, Australia
March 16, 2000	1-0 W	Lagos, Portugal
March 15, 2001	0-2 L	Albufeira, Portugal
March 1, 2002	1-1 T	Albufeira, Portugal
March 18, 2003	1-1 T	V.R. San Antonio, Portugal
Sept. 21, 2003	3-1 W **	Washington, D.C.
Jan. 30, 2004	3-0 W	Shenzhen, China
March 18, 2004	1-3 L	Lagos, Portugal
July 15, 2006	3-2 W	Blaine, Minn.
March 12, 2007	3-2 W	VR de San Antonio, Portugal
Sept. 14, 2007	2-0 W **	Chengdu, China
July 5, 2008	1-0 W	Skelleftea, Sweden
March 11, 2009	1-1 T (3-4 pk)	Faro, Portugal
March 1, 2010	2-0 W	Ferreiras, Portugal
July 13, 2010	1-1 T	Omaha, Neb.
July 17, 2010	3-0 W	East Hartford, Conn.
Jan. 21, 2011	1-2 L	Chongqing, China
July 6, 2011	1-2 L **	Wolfsburg, Germany
Nov. 19, 2011	1-1 T	Glendale, Ariz.
March 7, 2012	4-0 W	Parchal, Portugal
June 16, 2012	3-1 W	Halmstad, Sweden
March 11, 2013	1-1 T	Lagos, Portugal
March 7, 2014	0-1 L	Albufeira, Portugal
June 12, 2015	0-0 T **	Winnipeg, Canada
Aug. 12, 2016	1-1 T (3-4 pk) ++	Brasilia, Brazil
June 8, 2017	1-0 W	Gothenburg, Sweden
June 20, 2019	2-0 W**	Le Havre, France
Nov. 7, 2019	3-2 W	Columbus, Ohio

Switzerland (4-0-0; GF 16, GA 2)

Aug. 20, 2014 4-1 W March 6, 2015 3-0 W Oct. 19, 2016 4-0 W Oct. 23, 2016 5-1 W Cary, N.C. Vila Real de SA, Portugal Sandy, Utah Minneapolis, Minn.

Taiwan (1-1-0; GF 8, GA 2)

Dec. 20, 1987 1-2 L Nov. 24, 1991 7-0 W ** Taipei, Taiwan Foshan, China

Thailand (2-0-0: GF 22, GA 0)

Sept. 15, 2016 9-0 W June 11, 2019 13-0 W** Columbus, Ohio Reims, France

Trinidad & Tobago (11-0-0; GF 73, GA 2) W

W *

Port-au-Prince Haiti

New Hyde Park, N.Y

Scarborough, Tobago

San Jose, Costa Rica

Kansas City, Kan.

Campinas, Brazil

Fresno, Calif.

Portland, Ore.

Blaine, Minn.

Varna, Bulgaria

Los Angeles, Calif.

San Antonio, Texas Houston, Texas

Montreal, Canada

Hershey, Pa.

Cary, N.C.

Fullerton, Calif.

April 22, 1991	10-0 W
Aug. 6, 1993	9-0 W
April 10, 1994	3-1 W
Aug. 17, 1994	11-1 W
June 23, 2000	11-0 W
Oct. 29, 2002	3-0 W *
Feb. 25, 2004	7-0 W +
Oct. 15, 2014	1-0 W *
Dec. 10, 2015	6-0 W
Feb. 19, 2016	5-0 W +
Oct. 10, 2018	7-0 W *

Ukraine (4-0-0; GF 20, GA 1)

6-0 W	
2-1 W	
5-0 W	
7-0 W	
	2-1 W 5-0 W

USSR (2-0-0; GF 13. GA 0)

Aug. 5, 1990 8-0 W April 7, 1991 5-0 W

West Germany (2-0-0; GF 5, GA 1)

July 22, 1988 2-1 W Rimini, Italy Aug. 11, 1990 3-0 W Blaine, Minn.

Yugoslavia (1-0-0; GA 8, GA 0)

April 1, 1991 Varna, Bulgaria 8-0 W

All-Time Record: 521-66-77 All-Time Home Record: 294-20-31 All-Time Away Record: 53-18-13 All-Time Neutral Record: 174-28-33 All-Time World Cup Record: 40-4-6 All-Time World Cup Qualifying Record: 32-1-0 All-Time Olympic Record: 25-2-5 All-Time Olympic Qualifying Record: 23-0-1

Women's World Cup qualifier

** Women's World Cup

- Olympic qualifier
- Olympic Games ++

91

2020_WNTmg001-308(6-24).indd 91

۲

* **USWNT All-Time Venue and Stadium Listing by State**

*	Please note: Average state attendance totals do not factor closed door games				
*	ALABAMA (4-0-0)	GF: 24	GA: 5	Total Attendance: 64,264 Average Attendance: 16,091	
*	Birmingham Legion Field: 4-0-0 May 17, 2003 vs. England April 24, 2004 vs. Brazil May 3, 2008 vs. Australia Sept. 20, 2015 vs. Haiti	GF: 24 6-0 W 5-1 W 5-4 W 8-0 W	GA: 5	Average Attendance: 16,091 12,102 11,527 5,000 35,735	
	ARIZONA (4-0-2)	GF: 15	GA: 3	Total Attendance: 64,157 Average Attendance: 10,692	
	Glendale University of Phoenix Stadium: 2-0-1 Nov. 19, 2011 vs. Sweden Dec. 1, 2012 vs. Ireland Dec. 13, 2015 vs. China PR	GF: 5 1-1 T 2-0 W 2-0 W	GA: 1	Average Attendance: 16,372 18,482 11,570 19,066	
	Phoenix Bank One Ballpark: 0-0-1 Dec. 17, 2000 vs. Japan	GF: 1 1-1 T	GA: 1	Average Attendance: 12,039 12,039	
GUDE	Cave Creek Complex: 2-0-0 Jan. 20, 1995 vs. Australia Jan. 23, 1995 vs. Australia	GF: 9 5-0 W 4-1 W	GA: 1	Average Attendance: 1,500 2,500 500	
EDIA	CALIFORNIA (44-0-3)	GF: 175	GA: 15	Total Attendance: 786,996 Average Attendance: 16,745	
JATIONAL TEAM MEDIA	Carson The Home Depot Center: 10-0-0 Sept. 1, 2003 vs. Costa Rica Oct. 11, 2003 vs. Canada Dec. 8, 2004 vs. Mexico July 24, 2005 vs. Iceland Oct. 1, 2006 vs. Chinese Taipei Nov. 22, 2006 vs. Mexico Nov. 26, 2006 vs. Canada Aug. 25, 2007 vs. Finland Dec. 13, 2008 vs. China PR Sept. 16, 2012 vs. Australia	GF: 37 5-0 W 3-1 W ** 5-0 W 3-0 W 10-0 W 2-0 W * 2-1 W (ot) * 4-0 W 1-0 W 2-1 W	GA: 3	Average Attendance: 10,647 12,349 25,253 15,549 4,378 5,479 6,128 6,749 7,118 3,619 19,851	
OMEN'S N	StubHub Center: 4-0-0 May 17, 2015 vs. Mexico Nov. 13, 2016 vs. Romania Aug. 3, 2017 vs. Japan Aug. 31, 2018 vs. Chile	GF: 16 5-1 W 5-0 W 3-0 W 3-0 W	GA: 1	Average Attendance: 23,510 (SO) 27,000 20,336 23,161 23,544	
20 W	Fresno Bulldog Stadium: 1-0-0 Dec. 20, 1998 vs. Ukraine	GF: 5 5-0 W	GA: 0	Average Attendance: 5,392 5,392	
SOCCER 20	Fullerton Titan Stadium: 3-0-1 April 20, 1996 vs. Holland April 24, 1998 vs. Argentina Oct. 29, 2002 vs. Trinidad & Tobago Oct. 16, 2005 vs. Australia	GF: 17 6-0 W 8-1 W 3-0 W * 0-0 T	GA: 1	Average Attendance: 6,205 5,116 10,099 4,210 5,394	

۲

Los Angeles Banc of California Stadium: 1-0-0	GF: 6	GA: 0	Average Attendance: 20,941
April 7, 2019 vs. Belgium	6-0 W		20,941
UCLA Campus: 1-0-0 Dec. 16, 1998 vs. Ukraine	GF: 2 2-1 W	GA: 1	Average Attendance: n/a Closed Door
Palo Alto			
Stanford Stadium: 1-0-0	GF: 2	GA: 0	Average Attendance: 73,123
July 4, 1999 vs. Brazil	2-0 W **		73,123
Pasadena			
Rose Bowl: 4-0-1	GF: 11	GA: 1	Average Attendance: 33,348
March 28, 1999 vs. Mexico	3-0 W		27,034
July 10, 1999 vs. China	0-0 T (5-	4 pk) **	(SO) 90,185
Oct. 27, 2002 vs. Mexico	3-0 W *		5,568
Nov. 9, 2002 vs. Canada	2-1 W (ot	() *	6,911
Aug. 3, 2019 vs. Ireland	3-0 W		37,040
San Diego			
Torero Stadium: 3-0-1	GF: 9	GA: O	Average Attendance: 4,811
Jan. 12, 2003 vs. Japan	0-0 T		5,099
July 23, 2006 vs. Ireland	5-0 W		3,574
July 16, 2008 vs. Brazil	1-0 W		(SO) 7,502
March 28, 2010 vs. Mexico	3-0 W		3,069
Qualcomm Stadium: 3-0-0	GF: 12	GA: 3	Average Attendance: 19,087
April 10, 2014 vs. China PR	3-0 W		12,857
Jan. 23, 2016 vs. Ireland	5-0 W		23,309
July 30, 2017 vs. Brazil	4-3 W		21,096
SDCCU Stadium: 1-0-0	GF: 5	GA: 1	Average Attendance: 17,526
Jan. 21, 2018 vs. Denmark	5-1 W		17,526
San Francisco			
Candlestick Park: 1-0-0	GF: 4	GA: 1	Average Attendance: 16,315
Oct. 27, 2013 vs. New Zealand	4-1 W		16,315
San Jose			
Spartan Stadium: 6-0-0	GF: 28	GA: 1	Average Attendance: 15,935
May 9, 1997 vs. England	5-0 W		17,358
April 26, 1998 vs. Argentina	7-0 W		14,608
Sept. 1, 2000 vs. Brazil	4-0 W		(SO) 26,853
April 27, 2002 vs. Finland	3-0 W		11,990
Sept. 7, 2003 vs. Mexico	5-0 W		13,510
July 28, 2007 vs. Japan	4-1 W		11,290
Avaya Stadium: 4-0-0	GF: 18	GA: 2	Average Attendance: 16,681
May 10, 2015 vs. Ireland	3-0 W		(SO) 18,000
Nov. 10, 2016 vs. Romania	8-1 W		16,425
Nov. 12, 2017 vs. Canada	3-1 W		17,960
Sept. 4, 2018 vs. Chile	4-0 W		14,340
Santa Clara			
Levi's Stadium: 1-0-0	GF: 3	GA: 0	Average Attendance: 22,788
May 12, 2019 vs. South Africa	3-0 W		22,788
COLORADO (6-0-1)	GF: 26	GA: 9	Total Attendance: 126,799
COLORADO (0-0-1)	0F: 20	UM: S	Average Attendance: 120,799
Commerce City			
Dick's Sporting Goods Park: 5-0-1	GF: 20	GA: 9	Average Attendance: 16,950
July 13, 2008 vs. Brazil	1-0 W	un. 3	15,071
Sept. 19, 2008 vs. Blazin Sept. 19, 2012 vs. Australia	6-2 W		13,071
April 6, 2014 vs. China PR	2-0 W		14,903
June 2, 2016 vs. Japan	2-0 W 3-3 T		(\$0) 18,572
Sept. 15, 2017 vs. New Zealand	3-1 W		17,301
April 4, 2019 vs. Australia	5-3 W		17,264
Denver			
Mile High Stadium: 1-0-0	GF: 6	GA: O	Average Attendance: 25,099
Sept. 26, 1999 vs. Brazil	6-0 W		25,099

93

۲

CONNECTICUT (6-2-3)	GF: 34	GA: 11	Total Attendance: 125,318 Average Attendance: 11,393
East Hartford Rentschler Field: 3-0-2 Aug. 1, 2004 vs. China July 14, 2007 vs. Norway July 17, 2010 vs. Sweden Oct. 23, 2012 vs. Germany June 19, 2014 vs. France	GF: 11 3-1 W 1-0 W 3-0 W 2-2 T 2-2 T	GA: 5	Average Attendance: 12,900 15,093 9,957 5,887 18,870 14,695
Pratt & Whitney Stadium: 1-0-1 April 6, 2016 vs. Colombia July 29, 2018 vs. Australia	GF: 8 7-0 W 1-1 T	GA: 1	Average Attendance: 21,681 21,792 21,570
Vew Britain Veterans Stadium: 1-0-0 May 31, 1997 vs. Canada	GF: 4 4-0 W	GA: 0	Average Attendance: 6,562 6,562
Willowbrook Park: 1-2-0 Aug. 30, 1991 vs. Norway Aug. 16, 1992 vs. Norway July 30, 1995 vs. China	GF: 11 0-1 L 2-4 L 9-0 W	GA: 5	Average Attendance: 3,630 5,563 1,547 3,782
DISTRICT OF COLUMBIA (9-1-0)	GF: 38	GA: 8	Total Attendance: 160,231 Average Attendance: 16,023
Washington, D.C. RFK Stadium: 9-1-0 Aug. 6, 1995 vs. Norway May 18, 1996 vs. China June 8, 1997 vs. Italy May 30, 1998 vs. New Zealand April 26, 2003 vs. Canada Sept. 21, 2003 vs. Sweden May 10, 2008 vs. Canada Sept. 3, 2013 vs. Mexico Oct. 20, 2014 vs. Haiti March 7, 2017 vs. France	GF: 38 2-1 W (ot) 1-0 W 2-0 W 5-0 W 6-1 W 3-1 W ** 6-2 W 7-0 W 6-0 W * 0-3 L	GA: 8	Average Attendance: 16,023 7,083 6,081 11,208 46,037 5,693 34,144 9,332 12,594 6,421 21,638
FLORIDA (27-3-1)	GF: 91	GA: 21	Total Attendance: 375,236 Average Attendance: 13,401
Boca Raton FAU Stadium: 3-0-0 Dec. 15, 2012 vs. China PR Feb. 8, 2014 vs. Russia March 9, 2016 vs. Germany	GF: 13 4-1 W 7-0 W 2-1 W	GA: 2	Average Attendance: 10,950 10,493 8,857 13,501
FAU Soccer Stadium: 0-1-0 Feb. 9, 2000 vs. Norway	GF: 4 1-2 L	GA: 1	Average Attendance: 10,493 Closed Door
Lockhart Stadium: 1-1-0 Jan. 30, 1999 vs. Portugal Feb. 6, 2000 vs. Norway	GF: 8 6-0 W 2-3 L	GA: 3	Average Attendance: 8,592 5,152 12,031
Jacksonville EverBank Field: 2-0-0 Feb. 9, 2013 vs. Scotland April 5, 2018 vs. Mexico	GF: 8 4-1 W 4-1 W	GA: 2	Average Attendance: 16,508 18,656 14,360
Jacksonville Municipal Stadium: 0-1-0 Feb. 4, 1996 vs. Norway	GF: 1 1-2 L	GA: 2	Average Attendance: 8,975 8,975
TIAA Bank Field: 1-0-0 Nov. 10, 2019 vs. Costa Rica	GF: 6 6-0 W	GA: 0	Average Attendance: 12,914 12,914
Miami Orange Bowl: 0-0-1 July 25, 1996 vs. China ++	gf: 0 0-0 T	GA: 0	Average Attendance: 43,525 43,525

94

 \odot

۲

Orlando Edgewater H.S.: 1-0-0 Feb. 10, 1996 vs. Denmark	GF: 2 2-1 W	GA: 1	Average Attendance: 2,130 2,130
Florida Citrus Bowl: 6-0-0 July 21, 1996 vs. Denmark ++ July 23, 1996 vs. Sweden ++ Aug. 2, 1998 vs. Canada May 22, 1999 vs. Brazil Nov. 10, 2013 vs. Brazil Oct. 25, 2015 vs. Brazil	GF: 19 3-0 W 2-1 W 4-0 W 3-0 W 4-1 W 3-1 W	GA: 3	Average Attendance: 25,316 25,303 28,000 34,416 10,452 20,274 32,869
Orlando City Stadium: 1-0-0 March 7, 2018 vs. England	GF: 1 1-0 W	GA: 0	Average Attendance: 12,351 12,351
Seminole County Training Center: 2-0-0 Jan. 27, 1999 vs. Portugal Feb. 24, 1999 vs. Finland	GF: 10 7-0 W 3-1 W	GA: 1	Average Attendance: n/a Closed Door Closed Door
Showalter Field: 1-0-0 Feb. 24, 1995 vs. Denmark	GF: 7 7-0 W	GA: 0	Average Attendance: 2,238 2,238
Pensacola Pensacola Soccer Complex: 1-0-0 July 6, 1996 vs. Australia	GF: 2 2-1 W	GA: 1	Average Attendance: 5,234 (SO) 5,234
Tampa Pepin/Rood Stadium: 3-0-0 Feb. 2, 1996 vs. Norway April 27, 1997 vs. France Feb. 27, 1999 vs. Finland	GF: 7 3-2 W 2-1 W 2-0 W	GA: 3	Average Attendance: 2,108 1,879 1,803 2,641
Raymond James Stadium: 4-0-0 Nov. 8, 2008 vs. Korea Republic June 14, 2014 vs. France March 3, 2016 vs. England March 5, 2019 vs. Brazil	GF: 4 1-0 W 1-0 W 1-0 W 1-0 W	GA: 0	Average Attendance: 10,274 4,263 9,799 13,027 14,009
Tampa Stadium: 1-0-0 July 4, 1996 vs. Australia	GF: 2 2-1 W	GA: 1	Average Attendance: 5,500 5,500
GEORGIA (9-0-0)	GF: 35	GA: 4	Total Attendance: 207,057 Average Attendance: 23,006
Athens Sanford Stadium: 2-0-0 July 28, 1996 vs. Norway ++ Aug. 1, 1996 vs. China ++	GF: 4 2-1 W 2-1 W	GA: 2	Average Attendance: 70,338 64,196 76,489
Atlanta Georgia Dome: 2-0-0 Feb. 13, 2014 vs. Russia Sept. 18, 2016 vs. Netherlands	GF: 11 8-0 W 3-1 W	GA: 1	Average Attendance: 31,785 16,133 15,652
Clarkson Dekalb Memorial Stadium: 1-0-0 May 2, 1999 vs. Japan	GF: 7 7-0 W	GA: 0	Average Attendance: 14,652 14,652
Decatur Decatur High School: 3-0-0 April 10, 1993 vs. Germany April 28, 1995 vs. Finland March 14, 1996 vs. Germany	GF: 11 3-0 W 2-0 W 6-0 W	GA: O	Average Attendance: 5,058 5,532 5,432 4,212
Kennesaw KSU Soccer Stadium: 1-0-0 Oct. 2, 2010 vs. China	GF: 2 2-1 W	GA: 1	Average Attendance: 4,759 4,759

۲

ILLINOIS (13-0-2)	GF: 54	GA: 11	Total Attendance: 256,674 Average Attendance: 17,111
<i>Bridgeview</i> Toyota Park: 5-0-1 Aug. 27, 2006 vs. China Sept. 20, 2008 vs. Ireland Nov. 27, 2010 vs. Italy Oct. 20, 2012 vs. Germany Oct. 17, 2014 vs. Guatemala Aug. 2, 2018 vs. Brazil	GF: 17 4-1 W 2-0 W 1-0 W * 1-1 T 5-0 W * 4-1 W	GA: 3	Average Attendance: 11,107 7,119 5,390 9,508 19,522 6,796 18,309
Chicago Soldier Field: 7-0-1 June 28, 1998 vs. Germany May 16, 1999 vs. Holland June 24, 1999 vs. Nigeria Sept. 9, 2001 vs. Germany Oct. 20, 2004 vs. Ireland Aug. 12, 2007 vs. New Zealand July 9, 2016 vs. South Africa Oct. 6, 2019 vs. Korea Republic	GF: 31 4-2 W 3-0 W 7-1 W ** 4-1 W 5-1 W 6-1 W 1-0 W 1-1 T	GA: 7	Average Attendance: 23,236 13,107 25,201 (SO) 65,080 10,325 12,856 7,015 19,272 33,027
<i>St. Charles</i> Norris Stadium: 1-0-0 May 4, 1997 vs. Korea Republic	GF: 6 6-1 W	GA: 1	Average Attendance: 4,147 (SO) 4,147
INDIANA (2-0-0)	GF: 14	GA: 2	Total Attendance: 9,260 Average Attendance: 4,630
Indianapolis Kuntz Field: 2-0-0 April 28, 1996 vs. France May 8, 1998 vs. Iceland	GF: 14 8-2 W 6-0 W	GA: 2	Average Attendance: 4,630 4,137 5,123
KANSAS (3-0-1)	GF: 10	GA: 3	Total Attendance: 50,914 Average Attendance: 12,729
Kansas City LIVESTRONG Sporting Park: 1-0-1 Sept. 17, 2011 vs. Canada Oct. 15, 2014 vs. Trinidad & Tobago	GF: 2 1-1 T 1-0 W *	GA: 1	Average Attendance: 9,906 16,191 3,621
Children's Mercy Park: 2-0-0 July 22, 2016 vs. Costa Rica July 26, 2018 vs. Japan	GF: 8 4-0 W 4-2 W	GA: 2	Average Attendance: 15,551 12,635 (SO) 18,467
KENTUCKY (3-0-1)	GF: 17	GA: 4	Total Attendance: 60,919 Average Attendance: 15,230
Louisville Papa John's Cardinal Stadium: 3-0-1 Oct. 10, 1999 vs. Brazil June 25, 2000 vs. Costa Rica July 1, 2000 vs. Canada June 6, 2004 vs. Japan	GF: 17 4-2 W 8-0 W 4-1 W 1-1 T	GA: 4	Average Attendance: 15,230 35,211 7,043 11,140 7,525

U.S. SOCCER 2020 WOMEN'S NATIONAL TEAM MEDIA GUIDE

96

Ю

۲

LOUISIANA (2-1-0)	GF: 4	GA: 2	Total Attendance: 57,395 Average Attendance: 19,132
New Orleans Tad Gormley Stadium: 1-0-0 July 13, 2003 vs. Brazil	GF: 1 1-0 W	GA: O	Average Attendance: 48,024 15,074
Mercedes-Benz Superdome: 1-1-0 Dec. 16, 2015 vs. China PR Oct. 19, 2017 vs. Korea Republic	GF: 3 0-1 L 3-1 W	GA: 2	Average Attendance: 21,161 32,950 9,371
MARYLAND (2-0-1)	GF: 11	GA: 4	Total Attendance: 75,920 Average Attendance: 37,960
Annapolis Navy-Marine Corps Memorial Stadium: 1-0-0 Aug. 13, 2000 vs. Russia	GF: 7 7-1 W	GA: 1	Average Attendance: 21,278 21,278
College Park Ludwig Field Stadium: 0-0-1 Aug. 15, 2000 vs. Russia	GF: 1 1-1 T	GA: 1	Average Attendance: n/a Closed Door
Landover Jack Kent Cooke Stadium: 1-0-0 July 1, 1999 vs. Germany	GF: 3 3-2 W **	GA: 2	Average Attendance: 54,642 54,642
MASSACHUSETTS (9-2-1)	GF: 40	GA: 7	Total Attendance: 227,022 Average Attendance: 18,919
Foxborough Foxboro Stadium: 4-0-1 Sept. 12, 1998 vs. Mexico June 27, 1999 vs. North Korea Sept. 4, 1999 vs. Ireland June 27, 2000 vs. Brazil July 3, 2000 vs. Brazil	GF: 18 9-0 W 3-0 W ** 5-0 W 0-0 T 1-0 W	GA: O	Average Attendance: 30,604 35,462 50,484 30,564 16,386 20,123
Gillette Stadium: 3-0-0 Oct. 1, 2003 vs. Norway April 14, 2007 vs. Mexico June 15, 2013 vs. Korea Republic	GF: 10 1-0 W ** 5-0 W 4-1 W	GA: 1	Average Attendance: 18,774 25,103 18,184 13,035
Medford Tufts University: 0-2-0 Sept. 1, 1991 vs. Norway Aug. 14, 1992 vs. Norway	GF: 2 1-2 L 1-3 L	GA: 5	Average Attendance: 3,429 4,758 2,100
Worcester Foley Stadium: 1-0-0 May 12, 1996 vs. Canada	GF: 6 6-0 W	GA: 0	Average Attendance: 4,312 (\$0) 4,312
Holy Cross: 1-0-0 Aug. 7, 1994 vs. Norway	GF: 4 4-1 W	GA: 1	Average Attendance: 6,511 6,511
MICHIGAN (4-0-0)	GF: 11	GA: 0	Total Attendance: 67,414 Average Attendance: 18,523
Detroit Ford Field: 3-0-0 Dec. 17, 2008 vs. China PR Dec. 8, 2012 vs. China PR Sept. 17, 2015 vs. Haiti	GF: 8 1-0 W 2-0 W 5-0 W	GA: O	Average Attendance: 21,280 11,933 17,371 34,538
Pontiac Pontiac Silverdome: 1-0-0 June 21, 1993 vs. Canada	GF: 3 3-0 W	GA: O	Average Attendance: 3,572 3,572

97

2020_WNTmg001-308(6-24).indd 97

 \odot

۲

* * * *	MINNESOTA (12-3-0)	GF: 44	GA: 11	Total Attendance: 83,203 Average Attendance: 9,245
	Blaine Blaine Soccer Complex: 3-3-0 July 7, 1986 vs. Canada July 9, 1986 vs. Canada July 5, 1987 vs. Norway July 7, 1987 vs. Canada July 9, 1987 vs. Sweden July 9, 1987 vs. Norway	GF: 11 2-0 W 1-2 L 3-0 W 4-2 W 1-2 L 0-1 L	GA: 7	Attendance unavailable
	National Sports Center: 7-0-0 Aug. 5, 1990 vs. Russia Aug. 9, 1990 vs. England Aug. 11, 1990 vs. West Germany July 3, 2001 vs. Canada July 21, 2002 vs. Norway July 21, 2002 vs. Australia July 15, 2006 vs. Sweden	GF: 25 8-0 W 3-0 W 3-0 W 1-0 W 4-0 W 3-1 W 3-2 W	GA: 3	Average Attendance: 5,663 150 250 500 (SO) 15,614 8,357 (SO) 10,276 4,996
	Minneapolis U.S. Bank Stadium: 1-0-0 Oct. 23, 2016 vs. Switzerland	GF: 5 5-1 W	GA: 1	Attendance: 23,400 23,400
ш	St. Paul Allianz Field: 1-0-0 Sept. 3, 2019 vs. Portugal	GF: 3 3-0 W	GA: 0	Attendance: 19,660 (SO) 19,660
3	MISSOURI (6-0-3)	GF: 29	GA: 6	Total Attendance: 190,926 Average Attendance: 21,214
IM MEDIA GUII	MISSOURI (6-0-3) <i>Kansas City</i> Arrowhead Stadium: 2-0-2 Oct. 7, 1999 vs. Finland Aug. 20, 2000 vs. Canada Oct. 22, 2003 vs. Italy Oct. 16, 2004 vs. Mexico	GF: 29 GF: 10 6-0 W 1-1 T 2-2 T 1-0 W	GA: 6 GA: 3	
AL TEAM MEDIA GUII	<i>Kansas City</i> Arrowhead Stadium: 2-0-2 Oct. 7, 1999 vs. Finland Aug. 20, 2000 vs. Canada Oct. 22, 2003 vs. Italy	GF: 10 6-0 W 1-1 T 2-2 T		Average Attendance: 21,214 Average Attendance: 24,087 36,405 21,246 18,263
2	Kansas City Arrowhead Stadium: 2-0-2 Oct. 7, 1999 vs. Finland Aug. 20, 2000 vs. Canada Oct. 22, 2003 vs. Italy Oct. 16, 2004 vs. Mexico St. Louis Edward Jones Dome: 1-0-0	GF: 10 6-0 W 1-1 T 2-2 T 1-0 W GF: 5	GA: 3	Average Attendance: 21,214 Average Attendance: 24,087 36,405 21,246 18,263 20,435 Average Attendance: 10,861
I'S NATIONAL TEAM MEDIA GUII	Kansas City Arrowhead Stadium: 2-0-2 Oct. 7, 1999 vs. Finland Aug. 20, 2000 vs. Canada Oct. 22, 2003 vs. Italy Oct. 16, 2004 vs. Mexico St. Louis Edward Jones Dome: 1-0-0 Oct. 13, 2007 vs. Mexico St. Louis Soccer Park: 1-0-1 April 26, 1996 vs. France	GF: 10 6-0 W 1-1 T 2-2 T 1-0 W GF: 5 5-1 W GF: 5 4-1 W	GA: 3 GA: 1	Average Attendance: 21,214 Average Attendance: 24,087 36,405 21,246 18,263 20,435 Average Attendance: 10,861 10,861 Average Attendance: 6,069 6,200
2	Kansas City Arrowhead Stadium: 2-0-2 Oct. 7, 1999 vs. Finland Aug. 20, 2000 vs. Canada Oct. 22, 2003 vs. Italy Oct. 16, 2004 vs. Mexico St. Louis Edward Jones Dome: 1-0-0 Oct. 13, 2007 vs. Mexico St. Louis Soccer Park: 1-0-1 April 26, 1996 vs. France June 25, 1998 vs. Germany Busch Stadium: 2-0-0 April 4, 2015 vs. New Zealand	GF: 10 6-0 W 1-1 T 2-2 T 1-0 W GF: 5 5-1 W GF: 5 4-1 W 1-1 T GF: 9 4-0 W	GA: 3 GA: 1 GA: 2	Average Attendance: 21,214 Average Attendance: 24,087 36,405 21,246 18,263 20,435 Average Attendance: 10,861 10,861 Average Attendance: 6,069 6,200 (S0) 5,938 Average Attendance: 35,789 35,817
2	Kansas City Arrowhead Stadium: 2-0-2 Oct. 7, 1999 vs. Finland Aug. 20, 2000 vs. Canada Oct. 22, 2003 vs. Italy Oct. 16, 2004 vs. Mexico St. Louis Edward Jones Dome: 1-0-0 Oct. 13, 2007 vs. Mexico St. Louis Soccer Park: 1-0-1 April 26, 1996 vs. France June 25, 1998 vs. Germany Busch Stadium: 2-00 April 4, 2015 vs. New Zealand May 16, 2019 vs. New Zealand	GF: 10 6-0 W 1-1 T 2-2 T 1-0 W GF: 5 5-1 W GF: 5 4-1 W 1-1 T GF: 9 4-0 W 5-0 W	GA: 3 GA: 1 GA: 2 GA: 0	Average Attendance: 21,214 Average Attendance: 24,087 36,405 21,246 18,263 20,435 Average Attendance: 10,861 10,861 Average Attendance: 6,069 6,200 (SO) 5,938 Average Attendance: 35,789 35,817 35,761 Total Attendance: 6,493

98

€

۲

NEW JERSEY (8-2-3)	GF: 23	GA: 7	Total Attendance: 282,701 Average Attendance: 21,746
<i>East Rutherford</i> Giants Stadium: 3-1-1 April 25, 1999 vs. China June 19, 1999 vs. Denmark Nov. 3, 2004 vs. Denmark June 23, 2007 vs. Brazil Sept. 17, 2008 vs. Ireland	GF: 8 1-2 L 3-0 W ** 1-1 T 2-0 W 1-0 W	GA: 3	Average Attendance: 23,951 23,765 (SO) 79,972 18,885 16,856 4,227
Harrison Red Bull Arena 3-1-2 June 5, 2011 vs. Mexico June 20, 2013 vs. Korea Republic May 30, 2015 vs. Korea Republic March 4, 2017 vs. England March 4, 2018 vs. France May 26, 2019 vs. Mexico	GF: 10 1-0 W 5-0 W 0-0 T 0-1 L 1-1 T 3-0 W	GA: 2	Average Attendance: 21,636 5,852 18,961 (SO) 26,467 (SO) 26,500 25,706 26,332
Piscataway Rutgers Soccer Stadium: 2-0-0 Aug. 3, 1994 vs. China Aug. 3, 1995 vs. Australia	GF: 5 1-0 W 4-2 W	GA: 2	Average Attendance: 4,589 5,826 3,352
NEW MEXICO (1-0-1)	GF: 4	GA: 1	Total Attendance: 26,777 Average Attendance: 13,389
Albuquerque University Stadium: 1-0-1 May 9, 2004 vs. Mexico Oct. 20, 2007 vs. Mexico	GF: 4 3-0 W 1-1 T	GA: 1	Average Attendance: 13,389 17,805 8,972
NEW YORK (13-0-0)	GF: 53	GA: 6	Total Attendance: 94,116 Average Attendance: 7,240
Long Island EAB Park: 1-0-0 July 7, 2000 vs. Italy	GF: 4 4-1 W	GA: 1	Average Attendance: 6,022 (SO) 6,022
North Hempstead Town Park: 3-0-0 Aug. 4, 1993 vs. New Zealand Aug. 6, 1993 vs. Trinidad & Tobago Aug. 8, 1993 vs. Canada	GF: 13 3-0 W 9-0 W 1-0 W	GA: 0	Average Attendance: 1,131 1,300 458 1,637
Rochester Frontier Field: 2-0-0 Sept. 18, 1998 vs. Russia Sept. 25, 2004 vs. Iceland	GF: 8 4-0 W 4-3 W	GA: 3	Average Attendance: 13,998 (SO) 13,125) (SO) 14,870
Rhinos Stadium: 2-0-0 Sept. 13, 2006 vs. Mexico July 19, 2009 vs. Canada	GF: 4 3-1 W 1-0 W	GA: 1	Average Attendance: 7,609 6,784 8,433
Sahlen's Stadium: 2-0-0 Sept. 1, 2012 vs. Costa Rica Sept. 18, 2014 vs. Mexico	GF: 12 8-0 W 4-0 W	GA: O	Average Attendance: 9,444 13,208 5,680
Uniondale Mitchel Athletic Complex: 3-0-0 July 25, 1998 vs. Denmark July 27, 1998 vs. China Sept. 29, 2002 vs. Russia	GF: 12 5-0 W 2-0 W 5-1 W	GA: 1	Average Attendance: 7,533 6,970 11,307 4,322

CUP HISTORY PROGRAMS COMPETITIONS



U.S. HISTORY & INFO

۲

*	NORTH CAROLINA (16-0-1)	GF: 74	GA: 5	Total Attendance: 117,404 Average Attendance: 6,906
*	•			
**	Cary WakeMed Soccer Park: 10-0-0 Oct. 2, 2002 vs. Australia Oct. 6, 2002 vs. Italy July 30, 2006 vs. Canada April 27, 2008 vs. Australia May 18, 2011 vs. Japan Aug. 20, 2014 vs. Switzerland Oct. 22, 2017 vs. Korea Republic Oct. 4, 2018 vs. Mexico Oct. 7, 2018 vs. Panama Oct. 10, 2018 vs. Trinidad & Tobago	GF: 43 4-0 W 2-0 W 3-2 W 2-0 W 4-1 W 6-0 W 6-0 W * 5-0 W * 7-0 W *	GA: 3	Average Attendance: 5,677 2,661 3,144 5,292 3,698 5,323 (SO) 9,992 9,727 5,404 7,532 3,996
	Charlotte			
	Ericsson Stadium: 1-0-1 April 29, 1999 vs. Japan April 8, 2000 vs. Iceland	GF: 9 9-0 W 0-0 T	GA: O	Average Attendance: 10,217 10,119 10,315
	Bank of America Stadium: 1-0-0 Oct. 3, 2019 vs. Korea Republic	GF: 2 2-0 W	GA: 0	Average Attendance: 30,071 30,071
W	Davidson Richardson Field: 3-0-0 April 30, 1995 vs. Finland March 16, 1996 vs. Germany April 5, 2000 vs. Iceland	GF: 16 6-0 W 2-0 W 8-0 W	GA: 0	Average Attendance: 3,377 3,295 3,459 Closed Door
A GUIC	Greensboro UNC-G Soccer Stadium: 1-0-0 April 24, 1997 vs. France	GF: 4 4-2 W	GA: 2	Average Attendance: 3,376 3,376
MEDI	OHIO (16-1-2)	GF: 67	GA: 9	Total Attendance: 246,228 Average Attendance: 12,959
AM N	Cincinnati Galbreath Field: 1-0-0 June 12, 1993 vs. Canada	GF: 7 7-0 W	GA: 0	Average Attendance: 1,100 1,100
Ε.	Nippert Stadium: 1-0-0 Sept. 19, 2017 vs. New Zealand	GF: 5 5-0 W	GA: 0	Average Attendance: 30,596 30,596
ONAL	Paul Brown Stadium: 1-0-1 Oct. 10, 2004 vs. New Zealand Nov. 5, 2008 vs. Korea Republic	GF: 6 6-0 W 0-0 T	GA: O	Average Attendance: 12,342 18,806 5,877
S NAT	Cleveland Cleveland Browns Stadium: 2-0-0 June 16, 2007 vs. China May 22, 2010 vs. Germany	GF: 6 2-0 W 4-0 W	GA: O	Average Attendance: 9,605 8,888 10,321
MEN	FirstEnergy Stadium: 2-0-0 June 5, 2016 vs. Japan June 12, 2018 vs. China	GF: 4 2-0 W 2-1 W	GA: 1	Average Attendance: 17,935 23,535 12,335
O M O	Columbus Westerville North H.S.: 1-0-0 June 19, 1993 vs. Italy	GF: 1 1-0 W	GA: 0	Average Attendance: 1,500 1,500
U.S. SOCCER 202	Columbus Crew Stadium: 4-1-1 Oct. 3, 1999 vs. Korea Republic Nov. 11, 2000 vs. Canada Sept. 8, 2002 vs. Scotland Sept. 28, 2003 vs. North Korea May 14, 2011 vs. Japan Oct. 30, 2013 vs. New Zealand MAPFRE Stadium: 3-0-0 Sept. 15, 2016 vs. Thailand March 1, 2018 vs. Germany Nov. 7, 2019 vs. Sweden	GF: 20 5-0 W 1-3 L 8-2 W 3-0 W ** 2-0 W 1-1 T GF: 13 9-0 W 1-0 W 3-2 W	GA: 6 GA: 2	Average Attendance: 13,528 (SO) 23,101 8,569 6,295 (SO) 22,828 5,234 15,139 Average Attendance: 15,328 10,490 14,591 20,903

100

7/2/20 6:14 AM

۲

Mansfield			
Arlin Field: 1-0-0 June 15, 1993 vs. Italy	GF: 5 5-0 W	GA: 0	Average Attendance: 6,120 6,120
OREGON (11-1-0)	GF: 54	GA: 6	Total Attendance: 133,815 Average Attendance: 12,165
Beaverton North Campus Field: 1-0-0 June 3, 1999 vs. Australia	GF: 4 4-0 W	GA: 0	Average Attendance: n/a Closed Door
Portland Civic Stadium: 3-0-0 June 6, 1999 vs. Canada May 5, 2000 vs. Mexico May 7, 2000 vs. Canada JELD-WEN Field: 2-0-0	GF: 16 4-2 W 8-0 W 4-0 W GF: 8	GA: 2 GA: 0	Average Attendance: 12,500 23,325 6,517 7,659 Average Attendance: 14,331
Sept. 22, 2011 vs. Canada Nov. 28, 2012 vs. Ireland	3-0 W 5-0 W		18,570 10,092
Merlo Field: 3-0-0 May 14, 1995 vs. Brazil May 11, 1997 vs. England July 10, 2005 vs. Ukraine	GF: 17 4-1 W 6-0 W 7-0 W	GA: 1	Average Attendance: 4,493 4,911 (SO) 5,039 3,529
PGE Park (2-1-0) Oct. 5, 2003 vs. Germany Oct. 3, 2004 vs. New Zealand Oct. 17, 2007 vs. Mexico	GF: 9 0-3 L ** 5-0 W 4-0 W	GA: 3	Average Attendance: 18,057 27,623 16,544 10,006
PENNSYLVANIA (15-3-2)	GF: 72	GA: 13	Total Attendance: 296,799 Average Attendance: 14,840
Ambler			
Upper Dublin High School: 1-0-0 June 5, 1997 vs. Australia	GF: 9 9-1 W	GA: 1	Average Attendance: 4,826 (SO) 4,826
Bethlehem Murray H. Goodman Stadium: 1-0-0 May 10, 1998 vs. Iceland	GF: 1 1-0 W	GA: 0	Average Attendance: 5,811 5,811
Chester PPL Park: 3-0-1 Oct. 6, 2010 vs. China PR May 27, 2012 vs. China PR Oct. 24, 2014 vs. Mexico Oct. 26, 2014 vs. Costa Rica Talen Energy Stadium: 2-0-1 April 10, 2016 vs. Colombia	GF: 14 1-1 T 4-1 W 3-0 W * 6-0 W * GF: 6 3-0 W	GA: 2 GA: 2	Average Attendance: 10,369 2,505 18,573 8,773 11,625 Average Attendance: 16,049 (SO) 17,275
March 1, 2017 vs. Germany Feb. 27, 2019 vs. Japan	1-0 W 2-2 T		16,318 14,555
Hershey Hersheypark Stadium: 2-0-0 April 22, 1999 vs. China June 23, 2000 vs. Trinidad & Toba	GF: 13 2-1 W go 11-0 W	GA: 1	Average Attendance: 12,870 15,257 10,483
Horsham Hatboro/Horsham H.S.: 1-0-0 May 16, 1996 vs. Japan	GF: 4 4-0 W	GA: 0	Average Attendance: 5,112 (SO) 5,112
Oakford United German Hungarian Club: 0-2-0 Oct. 4, 1991 vs. China April 7, 1993 vs. Germany	GF: 2 1-2 L 1-2 L	GA: 4	Average Attendance: 3,113 3,100 3,127
Philadelphia Lincoln Financial Field: 3-1-0 Sept. 25, 2003 vs. Nigeria Nov. 6, 2004 vs. Denmark Sept. 13, 2008 vs. Ireland Aug. 29, 2019 vs. Portugal	GF: 12 5-0 W ** 1-3 L 2-0 W 4-0 W	GA: 3	Average Attendance: 27,261 31,553 14,812 13,176 49,504 continued on next page

101



 \odot

۲

	Pittsburgh			
	Heinz Field: 2-0-0 Sept. 29, 2004 vs. Iceland	GF: 11 3-0 W	GA: 0	Average Attendance: 25,207 6,386
*	Aug. 16, 2015 vs. Costa Rica	8-0 W		44,028
*	SOUTH CAROLINA (4-0-0)	GF: 12	GA: 0	Total Attendance: 16,836 Average Attendance: 4,209
*	Charleston Blackbaud Stadium: 4-0-0 Jan. 12, 2002 vs. Mexico Feb. 16, 2003 vs. Iceland Oct. 23, 2005 vs. Mexico July 22, 2009 vs. Canada	GF: 12 7-0 W 1-0 W 3-0 W 1-0 W	GA: O	Average Attendance: 4,209 (S0) 5,364 3,170 4,261 4,041
	TENNESSEE (6-0-1)	GF: 20	GA: 7	Total Attendance: 82,313 Average Attendance: 14,920
	Chattanooga Baylor School: 1-0-0 Oct. 30, 1997 vs. Sweden	GF: 3 3-1 W	GA: 1	Average Attendance: n/a Closed Door
	Finley Stadium: 2-0-0 Nov. 1, 1997 vs. Sweden Aug. 19, 2015 vs. Costa Rica	GF: 10 3-1 W 7-2 W	GA: 3	Average Attendance: 16,717 13,081 20,535 (SO)
	Nashville LP Field: 1-0-0 Feb. 13, 2013 vs. Scotland	GF: 3 3-1 W	GA: 1	Average Attendance: 14,224 14,224
DE	Nissan Stadium: 1-0-1 March 6, 2016 vs. France March 2, 2019 vs. England	GF: 3 1-0 W 2-2 T	GA: 2	Average Attendance: 23,744 25,363 22,125
AG	The Coliseum: 1-0-0 July 3, 2004 vs. Canada	GF: 1 1-0 W	GA: O	Average Attendance: 9,110 9,110
VEDI	TEXAS (22-0-0)	GF: 95	GA: 10	Total Attendance: 260,981 Average Attendance: 11,863
EAM MED	TEXAS (22-0-0) Dallas Franklin Field: 1-0-0 May 19, 1995 vs. Canada	GF: 95 GF: 9 9-1 W	GA: 10 GA: 1	
L TEAM MED	Dallas Franklin Field: 1-0-0	GF: 9		Average Attendance: 11,863 Average Attendance: 6,145
JAL TEAM MED	Dallas Franklin Field: 1-0-0 May 19, 1995 vs. Canada The Cotton Bowl: 1-0-0 Nov. 2, 2003 vs. Mexico Frisco	GF: 9 9-1 W GF: 3 3-1 W	GA: 1 GA: 1	Average Attendance: 11,863 Average Attendance: 6,145 6,145 Average Attendance: 23,176 23,176
IONAL TEAM MED	Dallas Franklin Field: 1-0-0 May 19, 1995 vs. Canada The Cotton Bowl: 1-0-0 Nov. 2, 2003 vs. Mexico	GF: 9 9-1 W GF: 3	GA: 1	Average Attendance: 11,863 Average Attendance: 6,145 6,145 Average Attendance: 23,176
ATIONAL TEAM MED	Dallas Franklin Field: 1-0-0 May 19, 1995 vs. Canada The Cotton Bowl: 1-0-0 Nov. 2, 2003 vs. Mexico Frisco Pizza Hut Park: 1-0-0	GF: 9 9-1 W GF: 3 3-1 W GF: 6	GA: 1 GA: 1	Average Attendance: 11,863 Average Attendance: 6,145 6,145 Average Attendance: 23,176 23,176 Average Attendance: 8,569
) WOMEN'S NATIONAL TEAM MED	Dallas Franklin Field: 1-0-0 May 19, 1995 vs. Canada The Cotton Bowl: 1-0-0 Nov. 2, 2003 vs. Mexico Frisco Pizza Hut Park: 1-0-0 May 12, 2007 vs. Canada FC Dallas Stadium: 1-0-0 Feb. 11, 2012 vs. New Zealand Toyota Stadium: 7-0-0 Jan. 31, 2014 vs. Canada Feb. 10, 2016 vs. Costa Rica Feb. 13, 2016 vs. Costa Rica Feb. 15, 2016 vs. Puerto Rico April 6, 2017 vs. Russia Oct. 14, 2018 vs. Jamaica Oct. 17, 2018 vs. Canada	GF: 9 9-1 W GF: 3 3-1 W GF: 6 6-2 W GF: 2	GA: 1 GA: 1 GA: 2	Average Attendance: 11,863 Average Attendance: 6,145 6,145 Average Attendance: 23,176 23,176 Average Attendance: 8,569 8,569 Average Attendance: 20,677
CCER 2020 WOMEN'S NATIONAL TEAM MED	Dallas Franklin Field: 1-0-0 May 19, 1995 vs. Canada The Cotton Bowl: 1-0-0 Nov. 2, 2003 vs. Mexico Frisco Pizza Hut Park: 1-0-0 May 12, 2007 vs. Canada FC Dallas Stadium: 1-0-0 Feb. 11, 2012 vs. New Zealand Toyota Stadium: 7-0-0 Jan. 31, 2014 vs. Canada Feb. 10, 2016 vs. Costa Rica Feb. 13, 2016 vs. Mexico Feb. 15, 2016 vs. Mexico Feb. 15, 2016 vs. Puerto Rico April 6, 2017 vs. Russia Oct. 14, 2018 vs. Jamaica	GF: 9 9-1 W GF: 3 3-1 W GF: 6 6-2 W GF: 2 2-1 W GF: 29 1-0 W 5-0 W + 1-0 W + 1-0 W + 1-0 W 6-0 W *	GA: 1 GA: 1 GA: 2 GA: 1	Average Attendance: 11,863 Average Attendance: 6,145 6,145 Average Attendance: 23,176 23,176 Average Attendance: 8,569 8,569 Average Attendance: 20,677 20,677 Average Attendance: 11,632 (SO) 20,862 8,143 15,032 7,658 15,191 7,555 (SO) 20,852 (SO) 20,855 (SO) 20,555 (SO) 2
SOCCER 2020 WOMEN'S NATIONAL TEAM MED	Dallas Franklin Field: 1-0-0 May 19, 1995 vs. Canada The Cotton Bowl: 1-0-0 Nov. 2, 2003 vs. Mexico Frisco Pizza Hut Park: 1-0-0 May 12, 2007 vs. Canada FC Dallas Stadium: 1-0-0 Feb. 11, 2012 vs. New Zealand Toyota Stadium: 7-0-0 Jan. 31, 2014 vs. Canada Feb. 10, 2016 vs. Costa Rica Feb. 13, 2016 vs. Mexico Feb. 15, 2016 vs. Puerto Rico April 6, 2017 vs. Russia Oct. 17, 2018 vs. Canada Houston BBVA Compass Stadium: 2-0-0 Dec. 12, 2016 vs. China PR Feb. 19, 2016 vs. Cinada & Tobago Feb. 21, 2016 vs. Canada	GF: 9 9-1 W GF: 3 3-1 W GF: 6 6-2 W GF: 2 2-1 W GF: 29 1-0 W 5-0 W + 1-0 W + 1-0 W + 1-0 W + 1-0 W + 2-0 W * 2-0 W * 2-0 W + 2-0 W + 5-0 W + 2-0 W + 5-1 W	GA: 1 GA: 1 GA: 2 GA: 1 GA: 0	Average Attendance: 11,863 Average Attendance: 6,145 6,145 Average Attendance: 23,176 23,176 Average Attendance: 8,569 8,569 Average Attendance: 20,677 20,677 Average Attendance: 11,632 (SO) 20,862 8,143 15,032 7,658 15,191 7,555 6,986 Average Attendance: 11,604 15,643 5,561 10,119 11,347

102



 \odot


۲

Robertson Stadium: 1-0-0 Dec. 10, 2000 vs. Mexico	GF: 3 3-2 W	GA: 2	Average Attendance: 11,121 11,121
San Antonio Blossom Field: 1-0-0 Feb. 15, 1996 vs. Sweden The Alamodome: 2-0-0 Oct. 20, 2013 vs. Australia	GF: 3 3-0 W GF: 10 4-0 W	GA: 0 GA: 0	Average Attendance: 2,192 2,192 Average Attendance: 14,899 19,109
Dec. 10, 2015 vs. Trinidad & Tobago		GA : 1	10,690 Total Attendance: 76,536
			Average Attendance: 12,756
Salt Lake City Rice-Eccles Stadium: 1-0-0 June 14, 2003 vs. Ireland	GF: 5 5-0 W	GA: 0	Average Attendance: 19,584 19,584
Sandy Rio Tinto Stadium: 5-0-0 March 31, 2010 vs. Mexico June 30, 2012 vs. Canada Sept. 13, 2014 vs. Mexico Oct. 19, 2016 vs. Switzerland June 7, 2018 vs. China	GF: 16 1-0 W 2-1 W 8-0 W 4-0 W 1-0 W	GA: 1	Average Attendance: 11,390 3,732 16,805 8,849 14,336 13,230
VIRGINIA (6-0-0)	GF: 14	GA: 3	Total Attendance: Unavailable Average Attendance: Unavailable
Fairfax George Mason University: 2-0-0 Oct. 12, 1991 vs. China July 31, 1994 vs. Germany	GF: 4 2-0 W 2-1 W	GA: 1	Average Attendance: 5,731 unavailable 5,731
Richmond University of Richmond Stadium: 3-0-0 Sept. 20, 1998 vs. Brazil Oct. 8, 2006 vs. Iceland Nov. 1, 2008 vs. Korea Republic	GF: 8 3-0 W 2-1 W 3-1 W	GA: 2	Average Attendance: 5,539 9,147 4,083 3,387
Virginia Beach Virginia Beach SportsPlex: 1-0-0 June 26, 2005 vs. Canada	GF: 2 2-0 W	GA: 0	Average Attendance: 3,215 3,215
WASHINGTON (3-1-1)	GF: 20	GA: 2	Total Attendance: 74,333 Average Attendance: 14,867
Seattle SAFECO Field: 2-0-0 Nov. 2, 2002 vs. Panama Nov. 6, 2002 vs. Costa Rica	GF: 16 9-0 W * 7-0 W *	GA: 0	Average Attendance: 15,801 21,522 10,079
CenturyLink Field: 0-0-1 Oct. 21, 2015 vs. Brazil July 27, 2017 vs. Australia	GF: 1 1-1 T 0-1 L	GA: 1	Average Attendance: 23,693 23,693 15,748
<i>Tacoma</i> Franklin Pierce H.S.: 1-0-0 May 12, 1995 vs. Brazil	GF: 3 3-0 W	GA: 0	Average Attendance: 3,291 3,291
WISCONSIN (2-0-0)	GF: 12	GA: 0	Total Attendance: 12,297 Average Attendance: 6,149
Milwaukee Uihlein Soccer Facility: 2-0-0 May 2, 1997 vs. Korea Republic May 13, 1999 vs. Holland	GF: 12 7-0 W 5-0 W	GA: 0	Average Attendance: 6,149 5,530 6,767

Key:

* Women's World Cup qualifier ** Women's World Cup + Olympic qualifier ++ Olympic Games (SO) Sold out

* * * *



۲

 \bigcirc



ALL-TIME RECORDS



7/2/20 6:14 AM

106

ALL-TIME PLAYER APPEARANCES

۲

\star U.S. Women's National Team All-Time Player Appearances

		٨			1			
	Player	Caps	Goals	Era		D		
+	Adams, Danesha	1	0	2006	Player Ca	aps	Goals	Era
	Akers, Michelle	155	107	1985-2000	Dahlkemper, Abby	53	0	2016-2019
+	Aldama, Heather	5	0	1998-2000	Dalmy, Marian	11	0	2007-2009
	Allmann, Amy	24	0	1987-1991	Davidson, Tierna	25	1	2018-2019
	Averbuch, Yael	26	1	2007-2013	Daws, Cindy	2	0	1997
					Demko, Michelle	1	0	1997
		B			DeVert, Kristi	4	1	1997
	Player	Caps	Goals	Era	DiMartino, Tina Drambour, Betsy	5 7	1 0	2008-2009 1986-1987
	Baggett, Samantha	2	1	1998-1999	Ducar, Tracy (Noonan)	24	0	1986-1987
	Barnhart, Nicole	54	0	2004-2013	Dunlap-Seivold, Joan	4	1	1986
	Bates, Tracey	29	5	1987-1991	Dunn, Crystal	96	24	2013-2019
	Batista, Allie (Long)	51	8	2014-2019	. , . ,			
	Batista, Tami Baumgardt, Justi	1 16	0 3	1993 1993-1998		Ε		
	Beene, Lakeysia	18	0	2000-2003	Player Ca	aps	Goals	Era
	Belkin, Debbie	50	2	1986-1991	Egan, Danielle	aps 6	1	1993
	Bell, Keisha	2	0	2001		34	1	2005-2008
	Bender, Denise	4	0	1985	Engen, Whitney	40	4	2011-2016
	Benson, Jenny	8	0	2001-2003	Enos, Stacey	10	0	1985-1986
	Berry, Angela	2	0	1992-1993	Ertz, Julie (Johnston)	95	19	2013-2019
	Billett, Jackie	1	0	1992				
ш.	Bivens, Kylie Borgman, Danielle	17 2	0 0	2002-2004 1997-2000		F.		
	Boxx, Shannon	195	27	2003-2015	Player Ca	aps	Goals	Era
5	Boyer-Murdoch, Denise	7	1	1985-1987		20	7	1996-2005
D	Branam, Jen	6	Ō	2000-2006	Fair, Ronnie	3	0	1997-1998
	Brian, Morgan	87	8	2013-2019		241	27	1987-2004
	Brooks, Amber	1	0	2013	Ferguson, Karen	2	0	1992-1993
ш.	Bryan, Thori (Staples)	65	1	1993-2003	Fischer, Jessica	2 1	0	1993
$\mathbf{\Sigma}$	Buckley, Tara	2	0	1985	Fletcher, Kendall Florance, Meredith	1 3	0 0	2009 1999-2001
	Bueter, Sheri Bush, Susan	1 10	0 3	1998 1998-2000	Fotopoulos, Danielle (Garrett)		16	1996-2005
5	Bylin, Laurie	4	0	1998-2000		274	45	1988-2004
	Bynn, Eddile	-	0	1505	Fox, Emily	3	0	2018-2019
E.		•			Franch, Adriana	3	0	2019
1	Discourse	C	0		French, Michelle	14	0	1997-2001
	Player	Caps		Era				
Z	Campbell, Jane Cassella, Gina	3 2	0 1	2017-2018 1992		G		
9	Chalupny, Lori	106	10	2001-2015	Player Ca	aps	Goals	Era
	Chastain, Brandi	192	30	1988-2004	Gabarra, Carin (Jennings) 1	19	56	1987-1996
	Clemens, Mandy	5	0	1999-2002	Gancitano, Linda	2	0	1985
	Colaprico, Danielle	2	0	2018	Gebauer, Wendy	26	10	1987-1991
$\mathbf{\Sigma}$	Cole, Lisa	2	0	1990	Gegg, Gretchen	1	0	1990
Z	Confer, Robin	8 4	1 0	1996-1998	Gmitter, Lisa Gordon, Cindy	11 6	3 0	1986-1987 1985-1986
	Connors, Kerry Conway, Kim	4	0	1997 1993	Gordon, Sandi	7	0	1987-1988
	Cook, Alana	1	0	2019	Grubb, Jen	12	2	1995-1999
	Cook, Ann	1	Ő	1998	,			
\leq	Cornell, Pam (Baughman)	3	1	1985-1986				
0	Cox, Stephanie (Lopez)	85	0	2005-2014				
R	Cramer, Aleisha	19	0	1998-2002				
3	Cromwell, Amanda	55	1	1991-1998				
02	Cunningham, Colette	2	0	1992				
ų.								
2								
X								

U.S. SOCCER 2020 WOMEN'S NATIONAL TEAM MEDIA (

ALL-TIME PLAYER APPEARANCES

۲

					Μ		
	Н			Player	Caps	Goals	Era
Player	Caps	Goals	Era	Mace, Hailie	3	0	2018
Hagen, Sarah	2	0	2014	MacMillan, Shannon	177	60	1993-2005
Hamilton, Kristen	1	0	2019	Manthei, Holly Markgraf, Kate (Sobrero)	23 201	0 1	1995-1997 1998-2010
Hamilton, Linda Hamm, Mia	72 276	1 158	1987-1995 1987-2004	Marguand, Ally	201	1	2001
Hanson, Haley	270	158	2018	Masar, Ella	1	Ō	2001
Harker, Ruth	2	0	1985	Mascaro, Jen (Streiffer)	4	2	1999-2000
Harris, Ashlyn	24	Ő	2013-2019	Maslin-Kammerdeiner, Kir	n 17	0	1988-1991
Harvey, Mary	27	0	1989-1996	Mathias, Merritt	1	0	2018
Hatch, Ashley	2	0	2016-2018	McCaffrey, Stephanie	6	1	2015-2016
Hawkins, Devvyn	9	1	2001-2003	McCarthy, Megan	42	0	1987-1994
Healy, Tuca	3	0	1985	McCaskill, Savannah McDermott, Marcia	6 7	0 4	2018 1986-1988
Heath, Tobin	162 46	32 35	2008-2019 1986-1991	McDonald, Jessica	14	4	2016-2019
Heinrichs, April Hellmuth, Holly	40	0	1980-1991	McGrady, Tegan	1	0	2010 2019
Henry, Lori	40	3	1985-1991	Mead, Jen	6	Ő	1993-1997
Higgins, Shannon	51	4	1987-1991	Mewis, Kristie	15	1	2013-2014
Hinkle, Jaelene	8	0	2015-2016	Mewis, Samantha	60	14	2014-2019
Holiday, Lauren (Cheney)	133	24	2007-2015	Milbrett, Tiffeny	206	100	1991-2005
Horan, Lindsey	78	12	2013-2019	Mitts, Heather	137	2	1999-2012
Hucles, Angela	109	13	2002-2009	Monroe, Mary-Frances	9	0 107	2000-2001
Huerta, Sofia	7	0	2017-2018	Morgan, Alex Mullinix, Siri	169 45	107	2010-2019 1999-2004
Huffman, Sarah Huie, Lindsey	1 1	0	2010 2005		45	0	1999-2004
Thule, Linusey	1	0	2003		Ν		
	1			Player	Caps	Goals	Era
Player	Caps	Goals	Era	Naeher, Alyssa	57	0	2014-2019
Irizarry, Patty	2	0	1987-1988	Nairn, Christine	2	1	2009
				Neaton, Natalie	6	4	1995-1998
	J			Nogueira, Casey	5	0	2007-2010
Player	Caps	Goals	Era		0		
Jobson, Marci (Miller)	17	0	2005-2007	D I and a	-	0	F
Jones, Laura	1	0	1992	Player Oakes, Jill	Caps	Goals O	Era 2005
				Oleksiuk, Emily	2	0	2005
	K			Ohai, Kealia	3	1	2016
Player	Caps	Goals	Era	O'Hara, Kelley	112	2	2010-2018
Kai, Natasha	67	24	2006-2009	O'Reilly, Heather	231	47	2002-2016
Kaufman, Christina	2	1	1993	Orlandos, Lauren	1	0	2001
Keller, Beth	1	1	1999	Orrison, Ann	4	0	1985-1986
Keller, Debbie	46 3	18 3	1995-1998 2000	Osborne, Leslie	61	3	2002-2009
Kester, Sherrill Klingenberg, Meghan	3 74	3	2000 2011-2017	Overbeck, Carla (Werden)	170	7 0	1988-2000 2017
Kluegel, Jena	24	1	2000-2003	Oyster, Megan	2	U	2017
Kramarz, Nancy	6	1	1993		-		
Kraus, Anna	6	0	2000-2001		Р		_
Krieger, Ali	104	1	2008-2019	Player	Caps	Goals	Era
				Pagliarulo, Jaime	3	0	1997-2001
	L			Parlow, Cindy Pearman, Tammy	158 9	75 1	1996-2004 1995-1997
Player	Caps	Goals	Era	Pearman, Iammy Pickering, Emily	9 14	1 2	1995-1997 1985-1992
Lalor, Jennifer	23	2	1992-2001	Poore, Lou Ellen	2	0	1903 1992
Lavelle, Rose	38	10	2017-2019	Press, Christen	130	51	2013-2019
LePeilbet, Amy	84	0	2004-2012	Pryce, Nandi	8	0	2000
Leroux, Sydney	77	35	2011-2017	Pugh, Mallory	62	18	2016-2019
Lewandowski, Gina Lilly, Kristine	1 354	0 130	2015	Purce, Margaret	1	0	2019
		120	1987-2010	Putz, Caroline	1	1	2000
		\cap	2000, 2002				
Lindsey, Kelly	4	0 1	2000-2002 2005-2013				
		0 1 121	2000-2002 2005-2013 2005-2019				
Lindsey, Kelly Lindsey, Lori	4 31	1	2005-2013				
Lindsey, Kelly Lindsey, Lori Lloyd, Carli Lohman, Joanna Loyden, Jill	4 31 288 9 10	1 121 0 0	2005-2013 2005-2019 2001-2007 2010-2014				
Lindsey, Kelly Lindsey, Lori Lloyd, Carli Lohman, Joanna	4 31 288 9	1 121 0	2005-2013 2005-2019 2001-2007				

USWNT WNT HISTORY WORLD CUP HISTORY PROGRAMS COMPETITIONS **U.S. HISTORY & INFO**

ALL-TIME PLAYER APPEARANCES

۲

-	
	[[]]
	[]

K		R		
	Player	Caps	Goals	Era
X	Rafanelli, Sarah	35	8	1992-1995
	Rampone, Christie (Pearce)	311	4	1997-2015
-	Ramsey, Alyssa	8	0	2000-2001
\sim	Randolph, Sara	2	0	2001
	Rapinoe, Megan	160	50	2006-2019
K.	Raygor, Keri (Sanchez)	13	0	1991-2001
	Remer, Sharon (McMurtry) 6	0	1985-1986
	Ridgewell, Kathy	3	0	1985-1987
	Rigamat, Stephanie	7	1	2001
	Roberts, Tiffany	112	7	1994-2004
	Robinson, Leigh Ann	2	0	2013
	Rodriguez, Amy	132	30	2004-2018
	Rohbock, Shauna	1	0	1998
	Rowe, Christy	1	0	1996
	Rutten, Jill	1	0	1998

	S		
Player	Caps	Goals	Era
Sauerbrunn, Becky	171	0	2008-2019
Schmedes, Kelly (Wilson)	4	1	2002-2005
Schnur, Meghan	6	0	2010
Schott, Laura	5	1	2001
Schwoy, Laurie	4	0	1997-1999
Scurry, Briana	175	0	1994-2008
Serlenga, Nikki	30	6	2000-2001
Short, Casey	31	0	2016-2019
Slaton, Danielle	43	1	1999-2003
Smith, Gayle	2	0	1992
Smith, Taylor	10	0	2017-2018
Solo, Hope	202	0	2000-2016
Sonnett, Emily	40	0	2015-2019
Springer, Zola	9	0	1992-1993
Steadman, Amy	4	0	2001
Stewart, Jill	2	0	1997
Strong, Jennifer	1	0	1992
Sullivan, Andi	15	0	2016-2019
Szpara, Janine	6	0	1986-1987

Player Tarpley, Lindsay Taylor, Brittany Tomek, Chris Tower, Rita Trotter, India Tymrak, Erika	Caps 125 2 11 6 2 3	Goals 32 0 0 0 0 1	1986-1987 1993-1994
Player Van Hollebeke, Rachel (Buehler Venturini, Tisha	Caps 0 113 135	Goals 5 47	Era 2008-2015 1992-2000
Player Wagner, Aly Walbert, Kelly Wambach, Abby Ward, Marcie Webber, Saskia Weiss, Kristen Welsh, Christie Whalen, Sara White, Kacey Whitehill, Cat (Reddick) Williams, Lynn Wilson, Staci Woznuk, Angie Wyant, Kim	Caps 131 1 255 3 28 4 39 65 18 134 21 15 10 9	Goals 21 0 184 0 0 20 7 0 11 6 0 2 0	Era 1998-2008 1994 2001-2015 2001 1992-2000 2000-2006 1997-2000 2006-2009 2000-2010 2016-2019 1995-1996 2005-2009 1985-1993
Player	Z Caps	Goals	Era

T

	_		
Player	Caps	Goals	Era
Zepeda, Veronica	5	1	1998-2000
Zerboni, McCall	9	0	2017-2019

U.S. Women's National Team – Player Register Field Players

Midfielder / Ht.: 5-8 / Born: July 22, 1975 GP/GS R W-L-T MIN G γ Α ADAMS, DANESHA 1993 1-0-0 1/014 0 0 0 0 Midfielder / Ht.: 5-6 / Born: June 6, 1986 1997 9/2 461 2 0 0 9-0-0 Ş 1 GP/GS MIN G γ R W-L-T Α 6-0-0 1998 6/1 232 1 1 0 Z 2006 1/016 0 1 0 0 1-0-0 3 Years 16/3 707 3 2 0 0 16-0-0 AKERS, MICHELLE BELKIN, DEBBIE Forward / Ht.: 5-10 / Born: Feb. 1, 1966 Defender / Ht.: 5-7 / Born: May 27, 1966 5 GP/GS MIN G Υ R W-L-T GP/GS MIN W-L-T A G Y R A 1985 180 0-1-1 212 2 0 1986 6/6 540 0 0 4-2-0 -1986 0 5/5 420 0 0 0 3-2-0 4-3-1 1987 8/8 720 0 0 Ο 0 C 1987 9/8 720 3 0 0 5-4-0 1988 7/7 630 0 0 2-3-2 1 0 Ā 2/2 1-0-1 1988 180 1 0 1990 5/5 450 0 1 0 0 5-0-0 1990 6/5 425 9 1 0 0 6-0-0 1991 24/20 1948 2 0 0 17-6-1 1991 26/25 1941 39 8 2 21-4-1 50/46 4288 2 3 0 1 5 Years 0 32-14-4 1993 12/12 887 6 6 0 0 9-3-0 BELL, KEISHA 1994 12/7571 7 1 11-1-0 Defender / Ht.: 5-9 / Born: Dec. 20, 1979 1995 20/19 1328 17 5 1 0 16-2-2 W-I-T 1996 17/16 1246 3 0 15-0-2 GP/GS MIN G Α γ R 7 1 2001 2/10 0 0 0 0-2-0 1997 0 0 212 180 2-0-0 1 14-1-0 1998 15/15929 5 4 BENDER, DENISE 1999 20/18 1334 6 1 4 16-2-2 GP/GS MIN G Δ γ R W-I-T 2000 7/3 242 0 0 0 2-2-3 1 1985 330 0 0 0 0 0-3-1 4/414 Years 155/139 10583 107 36 9 121-22-12 1 BENSON, JENNY ALDAMA, HEATHER Midfielder / Ht.: 5-5 / Born: Jan. 25 1978 Midfielder / Ht.: 5-2 / Born: Dec. 1, 1978 GP/GS R W-L-T MIN G A γ GP/GS MIN W-L-T G A γ R 2001 1/0 22 0 0 0 0 0-1-0 19 0 0 1-0-0 1998 1/0 0 2002 255 4-0-0 4/3 0 0 0 1 1999 1/0 14 0 0 0 0 1-0-0 2-1-0 2003 3/2 161 0 0 1 0 2000 3/0 83 0 0 0 2-0-1 1 3 Years 8/5 438 0 1 0 6-2-0 1 n n 3 Years 5/0 116 n 1 4-0-1 BERRY, ANGELA AVERBUCH. YAEL Defender / Ht.: 5-7 / Born: Aug. 7, 1968 Midfielder / Ht.: 5-10 / Born: Nov. 3, 1986 GP/GS MIN G γ R W-L-T A GP/GS MIN G Δ γ R W-I -T 90 1992 1/10 0 0 0-1-0 2007 2/0 50 0 1-0-1 0 1993 1/045 0 0 0 0 1-0-0 2009 59 0 0 0 1-0-0 1/1n 0 0 1 - 1 - 02 Years 2/1 135 0 2010 10/5390 1 0 1 9-0-1 BILLET, JACKIE 2011 3/0 115 0 0 0 0 2-1-0 2013 10/4438 0 0 0 8-0-2 1 Midfielder / Ht.: 5-4 / Born: Jan. 23, 1974 0 26/10 21-1-4 5 Years 1052 1 R W-I-T 1 1 GP/GS MIN G Α γ 1992 1/133 0 0 0 0 0-1-0 BAGGETT, SAMANTHA BIVENS, KYLIE Defender / Ht.: 5-7 / Born: June 7, 1976 GP/GS R W-L-T Midfielder / Ht.: 5-5 / Born: Oct. 24, 1978 MIN G Α Υ GP/GS MIN G γ R W-L-T 1998 1/190 0 0 0 1-0-0 A 1 2002 7/0 232 0 4-2-1 1999 90 0 0 0 0 1 1 1/11-0-0 1 2003 9/6 545 0 0 0 7-1-1 2 Years 0 1 2/2 180 1 1 0 2-0-0 2004 1/145 0 0 0 0 0-1-0 BATES, TRACEY 3 Years 17/7 822 n 1 1 11-4-2 1 Midfielder / Ht.: 4-11 / Born: May 5, 1967 BORGMAN, DANIELLE GP/GS MIN G Α Υ R W-L-T Midfielder / Ht.: 5-4 / Born: April 25, 1980 1987 7/5 480 0 0 0 3-3-1 GP/GS MIN G v R W-L-T Α 1988 6/6 423 1 0 0 2-2-2 1997 0 1-0-0 1/0 14 0 1989 1/190 0 0 0 0 0-0-1 2000 1/025 0 0 0 0 1-0-0 1990 3/1 180 0 0 0 0 3-0-0 2 Years 2/0 39 0 0 n 0 2-0-0 1991 12/8873 4 2 0 0 8-4-0 29/21 2046 5 2 n n 16-9-4 5 Years BOXX, SHANNON Midfielder / Ht.: 5-8 / Born: June 29, 1977 BATISTA, ALLIE (née Allie Long) GP/GS MIN G R W-L-T γ Α Midfielder / Ht: 5-8 / Born: Aug. 13, 1987 2003 9/9 760 Δ 0 Ο 0 7-1-1 GP/GS MIN γ R W-L-T G Α 2004 32/31 2710 8 5 4 0 26-2-4 2014 4/2 178 0 0 0 2-0-2 2005 9/9 728 1 0 8-0-1 1 2016 16/14 1191 3 2 0 13-0-3 1 2006 9/9 791 0 6-0-3 1 1 2017 1.3/7748 3 0 0 0 9-3-1 2007 18/141165 3 2 6 15-1-2 1 2018 7/1226 0 0 0 7-0-0 2008 33/33 2807 4 1 31-1-1 2019 11/1339 2 0 1 0 10-0-1 2009 8/7 614 2 0 1 0 7-0-1 5 Years 51/25 2682 8 3 2 0 41-3-7 2010 18/18 1399 5 0 15-1-2 1 2011 17/17 1344 2 1 0 11-3-3 BATISTA, TAMI 1 2012 27/22 1926 3 3 2 0 23-1-3 Defender / Ht.: 5-3 / Born: Jan. 2, 1968 2013 6/6 485 2 0 4-0-2 1 1 GP/GS MIN G Α γ R W-I -T 219 0 7-0-2 2015 9/2 1 0 1993 1/0 2 0 0 0 0 1-0-0

12 Years 195/177

14948

27 25 19

160-10-25

ALL-TIME PLAYER REGISTER

****	BOYER-M 1985 1987 2 Years BRIAN, M Midfielder / 2013 2014 2015 2016 2017 2018 2019 7 Years	GP/GS 4/4 3/1 7/5 ORGAN	MIN 360 165 525	G 0 1 1	A 0 0 1993 A 0 4 2 5 0 0 0 0 11	Y 0 0 0 1 1 1 0 0 0 0 2	R 0 0 0 0 0 0 0 0 0 0 0 0 0 0 0 0 0	W-L-T 0-3-1 1-2-0 1-5-1 W-L-T 3-0-0 11-2-3 18-2-4 17-0-3 3-3-0 10-0-2 4-1-1 66-8-13	$\begin{array}{cccccccccccccccccccccccccccccccccccc$	N-L-T -0-1 -5-1 -1-2 -1-0 -1-2 -1-2 -2-2 -2-5-7 -0-1 -1-3 5-2-2 9-22
	BROOKS,				1001				CLEMENS, MANDY Forward / Ht.: 5-5 / Born: Sept. 3, 1978	
	Midfielder /	GP/GS	MIN	G	Α	Y	R	W-L-T		V-L-T
	2013	1/1	80	0	0	0	0	1-0-0		2-0-1
	BRYAN, T Defender / H)				1-0-1
		GP/GS	MIN	G	Α	Y	R	W-L-T	COLAPRICO, DANIELLE	
	1993 1994	13/8 8/6	841 555	0	0	0 0	0 1	9-4-0 8-0-0	Midfielder / Ht.: 5-5 / Born: Sept. 6, 1993	
	1995	15/10	963	0	0	0	Ō	15-0-00		V-L-T 2-0-0
	1996	8/1	302	0	0	0	0	7-1-0	2010 2/0 35 0 0 0 0 2	-0-0
	1997 1998	9/5 1/0	425 45	0	0	1 0	0 0	7-2-0 1-0-0	COLE, LISA	
Ш	2000	1/1	45	Ő	Ő	0	0	1-0-0	Forward / Ht.: 5-6 / Born: Aug. 30, 1969	
	2001	2/2	90	0	0	0	0	0-1-1		N-L-T
5	2002	4/2	152	0	0	2	0	4-0-0	1990 2/1 116 0 0 0 0 2	2-0-0
D	2003	4/3 65/38	278 3621	1	0	0 3	0	2-1-1 54-9-2	CONFER, ROBIN	
	10 Years	00/30	3021		U	3		04-9-Z	Forward / Ht.: 5-8 / Born: Feb. 21, 1976	
	BUCKLEY	, TARA								N-L-T
		GP/GS	MIN	G	Α	Y	R	W-L-T		-0-0
	1985	2/1	135	0	0	0	0	0-1-1		1-0-0
	BUETER,	QUEDI								3-0-0 3-0-0
2	Forward / H		orn: lulv 2	2. 197	5					5-0-0
A		GP/GS	MIN	G	Ā	Y	R	W-L-T	CONNORS, KERRY	
	1998	1/0	19	0	0	0	0	1-0-0	Midfielder / Ht.: 5-5 / Born: Sept. 7, 1974	
	BUSH, SU									N-L-T
	Forward / H		orn• Nov	10 10	980				1997 4/2 193 0 0 0 0 3	8-1-0
		GP/GS	MIN	G	A	Y	R	W-L-T	CONWAY, KIM	
6	1998	2/1	97	0	1	0	0	2-0-0	Defender / Ht.: 5-4 / Born: Sept. 5, 1972	
	1999	1/1	90	0	0	0	0	1-0-0		N-L-T
	2000 3 Years	7/3 10/5	366 553	3 3	5 6	0	0 0	5-1-1 8-1-1	1993 4/4 300 0 0 0 4	1-0-0
	• • • • • • • •			•	•	•	•	• • •		
	BYLIN, LO								COOK, ALANA Defender / Ht.: 5-9 / Born: April 11, 1997	
Ŋ	1005	GP/GS	MIN	G	A	Y	R	W-L-T		N-L-T
2	1985	4/3	300	0	0	0	0	0-3-1	2019 1/1 90 0 0 0 1	-0-0
	CASSELL	A, GINA							0001/ 1010	
Σ	Forward / H	t.: 5-4 / B							COOK, ANN	
	1000	GP/GS	MIN	G	A	Y	R	W-L-T	Midfielder / Ht.: 5-5 / Born: Oct. 25, 1974 GP/GS MIN G A Y R V	V-L-T
	1992	2/1	128	1	0	0	0	0-2-0		-0-0
6	CHALUPN	IY, LORI								
Ň	Defender / I			29, 1	984				CORNELL, PAM (née Pam Baughman)	
0		GP/GS	MIN	G	Α	Y	R	W-L-T		N-L-T
	2001 2003	4/1 1/0	177 30	0 0	0 0	0 0	0 0	1-3-0 0-0-1)-1-0 -1-0
	2003	4/1	99	1	0	0	0	4-0-0		1-2-0
Ж	2005	6/6	510	1	Ō	0	0	6-0-0	-	
R	2006	14/11	1083	0	1	1	0	12-0-2		
X	2007	24/23	2040	4	2	2	0	19-1-4		
X	2008 2009	34/32 5/5	2712 450	2 0	1 0	0 0	0 0	31-1-2 5-0-0		
, v	2009	3/3	130	0	1	0	0	1-1-1		
Q	2015	11/5	503	1	2	1	0	8-1-2		
5	10 Years	106/87	7734	9	7	4	0	87-7-12		

	PHANIE				ope	z)		DeVERT								C
Defender /	Ht.: 5-678 GP/GS	MIN	13, 19 G	986 A	Y	R	W-L-T	Midfielder	/ Ht.: 5-8 / GP/GS	Born: Uct MIN	L 1, 1 G	9/5 A	Y	R	W-L-T	5
2005	1/0	14	Õ	0	0	0	1-0-0	1997	4/0	99	1	0	0	0	2-2-0	2
2006	8/1	366	0	1	0	0	8-0-0									2
2007 2008	21/18 24/9	1698 1315	0	4 4	0 1	0	17-1-3 22-1-1		NO, TINA / Ht.: 5-2 /	Born, No.	. 6 1	986				
2008	1/1	90	0	0	0	0	1-0-0	WINIEINEI	GP/GS	MIN	v. 0, 1 G	300 A	Y	R	W-L-T	
2010	9/6	557	0	0	0	0	8-0-1	2008	1/0	28	0	1	0	0	1-0-0	\leq
2011	14/7	772	0	1	0	0	10-3-1	2009	4/2	119	1	0	0	0	3-0-1	
2012 2013	4/1 1/1	239 74	0	1	0	0	3-1-0 1-0-0	2 Years	5/2	147	1	1	0	0	4-0-1	Ξ.
2013	6/6	472	0	2	1	0	4-1-1	DRAMBO	OUR, BETS	SY						T
10 Years	89/50	5597	0	13	2	0	75-7-7		Born: Aug.							S
								1000	GP/GS	MIN	G	A	Y	R	W-L-T	
CRAMER Midfielder			. 20	1002				1986 1987	6/6 1/0	540 10	0	0	0	0	4-2-0 1-0-0	9
WINITEINE	GP/GS	MIN	y 2.5, G	A	Y	R	W-L-T	2 Years	7/6	550	Ő	Ő	Ő	Ő	5-2-0	2
1998	1/1	71	0	0	0	0	1-0-0									
1999	1/0	25	0	0	0	0	1-0-0		-SEIVOLD							
2000 2001	5/5 9/4	381 499	0	1	0	0 0	3-1-1 3-4-2	Forwaru / I	Born: Aug. 7 GP/GS	/, 1961 MIN	G	А	Y	R	W-L-T	5
2001	3/1	137	0	Ō	0	0	1-1-1	1986	4/4	330	1	0	0	0	3-1-0	H
5 Years	19/11	1113	0	2	0	0	9-6-4									
								DUNN, C		anna ladar 2	100	2				D
CROMWE								Forwaru / I	Ht.: 5-1 / Bo GP/GS	MIN	5, 199 G	A	Y	R	W-L-T	0
Defender /	Ht.: 5-778 GP/GS	orn: June MIN	15, 1 G	970 A	Y	R	W-L-T	2013	8/6	532	ō	0	0	0	7-0-1	č
1991	7/4	413	0	3	0	0	5-2-0	2014	4/1	197	0	0	0	0	3-0-1	T
1992	1/1	90	0	0	0	0	0-1-0	2015 2016	8/6 25/17	488 1494	4 14	3 8	1 1	0 0	6-1-1 22-0-3	22.1
1993	17/14	1221	0	1	0	0	13-4-0	2016	25/17	657	4	1	0	0	22-0-3 9-3-0	7
1994 1995	10/1 8/5	227 392	1 0	0	1	0 0	9-1-0 8-0-0	2018	18/15	1411	2	2	2	0	16-0-2	
1996	1/1	90	0	0	0	0	1-0-0	2019	21/20	1617	0	3	0	0	17-1-3	0
1997	8/1	267	0	0	0	0	6-2-0	7 Years	96/72	6396	24	17	4	0	80-5-11	J
1998 8 Years	3/1	137 2837	0	0 4	0	0 0	3-0-0	EGAN, DA	ANIELLE							\mathbf{K}
o tears	55/28	2637		4	1	U	45-10-0		/ Ht.: 5-6 /			1973				
CUNNING	GHAM, CC	DLLETTE	-					1993	GP/GS 6/6	MIN 444	G 1	A 0	Y 0	R 0	W-L-T	H
Forward / H	lt.: 5-4 / Bo	orn: July 1	, 197					1993	6/6	444	1	0	0	0	4-2-0	3
1992	GP/GS 2/1	MIN 70	G ()	A 0	Y 0	R 0	W-L-T 0-2-0	ELLERTS	SON, TINA	(née T	ina F	rimp	ong)		ā
1992	2/1	70	0	0	0	0	0-2-0	Defender /	Ht.: 5-9 / B					_		Ž
								2005	GP/GS 3/1	MIN 171	G O	A 0	Y	R	W-L-T	
DAHLKEN	MPER. AE	3BY		1993									0	0	300	
DAHLKEN Midfielder	/ Ht: 5-6 /	Born: May						2006	14/10	786	0	1	0 1	0 0	3-0-0 12-0-2	3
Midfielder	/ Ht: 5-6 / GP/GS	Born: May MIN	G	Α	Y	R	W-L-T	2007	14/10 13/5		0	1 0	1 0	0 0		S
Midfielder 2016	/ Ht: 5-6 / 1 GP/GS 2/0	Born: May MIN 43	G O	A 0	0	0	2-0-0	2007 2008	14/10 13/5 4/3	786 506 207	0 0 1	1 0 0	1 0 0	0 0 0	12-0-2 11-1-1 4-0-0	SW
Midfielder	/ Ht: 5-6 / GP/GS	Born: May MIN	G	Α				2007	14/10 13/5	786 506	0	1 0	1 0	0 0	12-0-2 11-1-1	MS C
Midfielder 2016 2017 2018 2019	/ Ht: 5-6 / GP/GS 2/0 11/10 17/16 23/21	Born: May MIN 43 945 1358 1877	G 0 0 0	A 0 1 0 0	0 0 0 1	0 0 0 0	2-0-0 9-1-1 15-0-2 19-1-3	2007 2008 4 Years	14/10 13/5 4/3	786 506 207 1670	0 0 1	1 0 0	1 0 0	0 0 0	12-0-2 11-1-1 4-0-0	MS COI
Midfielder 2016 2017 2018	/ Ht: 5-6 / 1 GP/GS 2/0 11/10 17/16	Born: May MIN 43 945 1358	G 0 0 0	A 0 1 0	0 0 0	0 0 0	2-0-0 9-1-1 15-0-2	2007 2008 4 Years ENGEN, N	14/10 13/5 4/3 34/19 WHITNEY Ht.: 5-8 / B	786 506 207 1670 Sorn: Nov.	0 1 1 28, 1	1 0 1 987	1 0 0 1	0 0 0 0	12-0-2 11-1-1 4-0-0 30-1-3	MS COM
Midfielder 2016 2017 2018 2019 4 Years	/ Ht: 5-6 / GP/GS 2/0 11/10 17/16 23/21 53/47	Born: May MIN 43 945 1358 1877	G 0 0 0	A 0 1 0 0	0 0 0 1	0 0 0 0	2-0-0 9-1-1 15-0-2 19-1-3	2007 2008 4 Years ENGEN, \ Defender /	14/10 13/5 4/3 34/19 WHITNEY Ht.: 5-8 / B GP/GS	786 506 207 1670 Sorn: Nov. MIN	0 0 1 1 28, 1 G	1 0 1 987 A	1 0 1 Y	0 0 0 0	12-0-2 11-1-1 4-0-0 30-1-3 W-L-T	MS COMPI
Midfielder , 2016 2017 2018 2019 4 Years DALMY, N	/ Ht: 5-6 / GP/GS 2/0 11/10 17/16 23/21 53/47 MARIAN	Born: May MIN 43 945 1358 1877 4223	G 0 0 0 0 D	A 0 1 0 0 1	0 0 1 1	0 0 0 0	2-0-0 9-1-1 15-0-2 19-1-3	2007 2008 4 Years ENGEN, V Defender / 2011	14/10 13/5 4/3 34/19 WHITNEY Ht.: 5-8 / B GP/GS 2/0	786 506 207 1670 Sorn: Nov. MIN 45	0 1 1 28, 1 G 0	1 0 1 987 A 0	1 0 1 Y 0	0 0 0 0 R 0	12-0-2 11-1-1 4-0-0 30-1-3 W-L-T 2-0-0	MS COMPET
Midfielder 2016 2017 2018 2019 4 Years	/ Ht: 5-6 / GP/GS 2/0 11/10 17/16 23/21 53/47 MARIAN	Born: May MIN 43 945 1358 1877 4223	G 0 0 0 0 D	A 0 1 0 0 1	0 0 1 1	0 0 0 0	2-0-0 9-1-1 15-0-2 19-1-3	2007 2008 4 Years ENGEN, \ Defender /	14/10 13/5 4/3 34/19 WHITNEY Ht.: 5-8 / B GP/GS	786 506 207 1670 Sorn: Nov. MIN	0 0 1 1 28, 1 G	1 0 1 987 A	1 0 1 Y	0 0 0 0	12-0-2 11-1-1 4-0-0 30-1-3 W-L-T	MS COMPETI
Midfielder, 2016 2017 2018 2019 4 Years DALMY, N Defender / 2007	/ Ht: 5-6 / 1 GP/GS 2/0 11/10 17/16 23/21 53/47 MARIAN Ht.: 5-10 / GP/GS 5/2	Born: May MIN 43 945 1358 1877 4223 Born: Nor MIN 182	G 0 0 0 0 0 0 0 0 0 0	A 0 1 0 1 1 1984 A 0	0 0 1 1 1 Y 0	0 0 0 0 0 R 0	2-0-0 9-1-1 15-0-2 19-1-3 45-2-6 W-L-T 4-1-0	2007 2008 4 Years ENGEN, I Defender / 2011 2013 2014 2015	14/10 13/5 4/3 34/19 WHITNEY Ht.: 5-8 / B GP/GS 2/0 8/7 13/11 6/3	786 506 207 1670 Sorn: Nov. MIN 45 602 1051 381	0 1 1 28, 1 6 0 1 2 1	1 0 1 987 A 0 0 0 1	1 0 1 1 9 0 0 0 0	0 0 0 0 8 8 0 0 0 0	12-0-2 11-1-1 4-0-0 30-1-3 W-L-T 2-0-0 6-0-2 9-1-3 5-1-0	MS COMPETITI
Midfielder, 2016 2017 2018 2019 4 Years DALMY, N Defender / 2007 2008	/ Ht: 5-6 / 1 GP/GS 2/0 11/10 17/16 23/21 53/47 MARIAN Ht.: 5-10 / GP/GS 5/2 5/0	Born: May MIN 43 945 1358 1877 4223 Born: Nor MIN 182 152	G 0 0 0 0 0 0 0 0 0 0 0 0	A 0 1 0 1 1 1984 A 0 0	0 0 1 1 1 Y 0 0	0 0 0 0 0 0 0	2-0-0 9-1-1 15-0-2 19-1-3 45-2-6 W-L-T 4-1-0 4-0-1	2007 2008 4 Years ENGEN, \ Defender / 2011 2013 2014 2015 2016	14/10 13/5 4/3 34/19 WHITNEY Ht.: 5-8 / B GP/GS 2/0 8/7 13/11 6/3 11/5	786 506 207 1670 Sorn: Nov. MIN 45 602 1051 381 507	0 1 1 28, 1 6 0 1 2 1 0	1 0 1 987 A 0 0 0 1 0	1 0 1 1 Y 0 0 0 0 0 0	0 0 0 0 8 0 0 0 0 0 0	12-0-2 11-1-1 4-0-0 30-1-3 W-L-T 2-0-0 6-0-2 9-1-3 5-1-0 10-0-1	MS COMPETITIO
Midfielder, 2016 2017 2018 2019 4 Years DALMY, N Defender / 2007	/ Ht: 5-6 / 1 GP/GS 2/0 11/10 17/16 23/21 53/47 MARIAN Ht.: 5-10 / GP/GS 5/2	Born: May MIN 43 945 1358 1877 4223 Born: Nor MIN 182	G 0 0 0 0 0 0 0 0 0 0	A 0 1 0 1 1 1984 A 0	0 0 1 1 1 Y 0	0 0 0 0 0 R 0	2-0-0 9-1-1 15-0-2 19-1-3 45-2-6 W-L-T 4-1-0	2007 2008 4 Years ENGEN, 1 Defender / 2011 2013 2014 2015 2016 5 Years	14/10 13/5 4/3 34/19 WHITNEY Ht.: 5-8 / B GP/GS 2/0 8/7 13/11 6/3 11/5 40/26	786 506 207 1670 Sorn: Nov. MIN 45 602 1051 381	0 1 1 28, 1 6 0 1 2 1	1 0 1 987 A 0 0 0 1	1 0 1 1 9 0 0 0 0	0 0 0 0 8 8 0 0 0 0	12-0-2 11-1-1 4-0-0 30-1-3 W-L-T 2-0-0 6-0-2 9-1-3 5-1-0	MS COMPETITION:
Midfielder , 2016 2017 2018 2019 4 Years DALMY, N Defender / 2007 2008 2009 3 Years	/ Ht: 5-6 // GP/CS 2/0 11/10 17/16 23/21 53/47 MARIAN Ht: 5-10 / GP/CS 5/2 5/0 1/0 11/2	Born: May MIN 43 945 1358 1877 4223 Born: Nor MIN 182 152 30 364	G 0 0 0 0 0 0 0 0 0 0 0 0 0 0 0	A 0 1 0 0 1 1984 A 0 0 0	0 0 1 1 1 Y 0 0 0	0 0 0 0 0 0 0	2-0-0 9-1-1 15-0-2 19-1-3 45-2-6 W-L-T 4-1-0 4-0-1 1-0-0	2007 2008 4 Years ENGEN, 1 Defender / 2011 2013 2014 2015 2016 5 Years ENOS, S [°]	14/10 13/5 4/3 34/19 WHITNEY Ht.: 5-8 / B GP/GS 2/0 8/7 13/11 6/3 11/5 40/26 TACY	786 506 207 1670 	0 1 1 28, 1 6 0 1 2 1 0	1 0 1 987 A 0 0 0 1 0	1 0 1 1 9 0 0 0 0 0 0	0 0 0 0 8 0 0 0 0 0 0	12-0-2 11-1-1 4-0-0 30-1-3 W-L-T 2-0-0 6-0-2 9-1-3 5-1-0 10-0-1	MS COMPETITIONS
Midfielder, 2016 2017 2018 2019 4 Years DALMY, N Defender / 2007 2008 2009 3 Years DAVIDSO	/ Ht: 5-6 // GP/CS 2/0 11/10 17/16 23/21 53/47 MARIAN Ht: 5-10 / GP/CS 5/2 5/2 5/0 1/0 11/2 NN, TIERN	Born: May 43 945 1358 1877 4223 Born: Nor MIN 182 152 30 364	G 0 0 0 0 0 0 0 0 0 0 0 0 0 0	A 0 1 0 1 1984 A 0 0 0 0	0 0 1 1 1 Y 0 0 0 O	0 0 0 0 0 0 0	2-0-0 9-1-1 15-0-2 19-1-3 45-2-6 W-L-T 4-1-0 4-0-1 1-0-0	2007 2008 4 Years ENGEN, 1 Defender / 2011 2013 2014 2015 2016 5 Years ENOS, S [°]	14/10 13/5 4/3 34/19 WHITNEY Ht.: 5-8-8 (5 2/0 8/7 13/11 6/3 11/5 40/26 TACY Born: Feb.	786 506 207 1670 corn: Nov. MIN 45 602 1051 381 507 2586 4, 1964	0 1 1 28, 1 6 1 2 1 0 4	1 0 1 987 A 0 0 0 1 0 1	1 0 1 Y 0 0 0 0 0 0 0 0 0	0 0 0 0 0 0 0 0 0 0 0 0	12-0-2 11-1-1 4-0-0 30-1-3 W-L-T 2-0-0 6-0-2 9-1-3 5-1-0 10-0-1 32-2-6	MS COMPETITIONS U
Midfielder , 2016 2017 2018 2019 4 Years DALMY, N Defender / 2007 2008 2009 3 Years	/ Ht: 5-6 / GP/GS 2/0 11/10 23/21 53/47 MARIAN Ht: 5-10 / GP/GS 5/2 5/0 1/0 11/2 N, TIERN Ht: 5-10 /	Born: May MIN 43 945 1358 1877 4223 Born: Nor MIN 182 152 30 364 A Born: Sej	G 0 0 0 0 0 0 0 0 0 0 0 0 0 0 0 0 0 0 0	A 0 1 0 0 1 1 1984 A 0 0 0 0 0 0	0 0 1 1 1 1 V 0 0 0 0 0 0 0 8	0 0 0 0 0 0 0 0	2-0-0 9-1-1 15-0-2 19-1-3 45-2-6 W-L-T 4-1-0 4-0-1 1-0-0 9-1-1	2007 2008 4 Years ENGEN, I Defender / 2011 2013 2014 2015 2016 5 Years ENOS, S' Defender /	14/10 13/5 4/3 34/19 WHITNEY Ht.: 5-8 / B GP/GS 2/0 8/7 13/11 6/3 11/5 40/26 TACY Born: Feb. GP/GS	786 506 207 1670 307 45 602 1051 381 507 2586 4, 1964 MIN	0 0 1 1 28, 1 6 0 1 2 1 0 4	1 0 1 987 A 0 0 0 1 0 1 0 1 A	1 0 1 Y 0 0 0 0 0 0 0 V	0 0 0 0 0 0 0 0 0 0 0 0 0 0 0 0 0	12-0-2 11-1-1 4-0-0 30-1-3 W-L-T 2-0-0 6-0-2 9-1-3 5-1-0 10-0-1 32-2-6 W-L-T	MS COMPETITIONS U.
Midfielder, 2016 2017 2018 2019 4 Years DALMY, N Defender / 2007 2008 2009 3 Years DAVIDSO	/ Ht: 5-6 / GP/CS 2/0 11/10 17/16 23/21 53/47 WARIAN Ht: 5-10 / GP/CS 5/2 5/0 1/0 11/2 IN, TIERN Ht: 5-10 / GP/CS	Born: May 43 945 1358 1877 4223 Born: Nor MIN 182 152 30 364	G 0 0 0 0 0 0 0 0 0 0 0 0 0 0	A 0 1 0 1 1984 A 0 0 0 0	0 0 1 1 1 Y 0 0 0 O	0 0 0 0 0 0 0	2-0-0 9-1-1 15-0-2 19-1-3 45-2-6 W-L-T 4-1-0 4-0-1 1-0-0 9-1-1 W-L-T	2007 2008 4 Years ENGEN, 1 Defender / 2011 2013 2014 2015 2016 5 Years ENOS, S [°]	14/10 13/5 4/3 34/19 WHITNEY Ht.: 5-8-8 (5 2/0 8/7 13/11 6/3 11/5 40/26 TACY Born: Feb.	786 506 207 1670 corn: Nov. MIN 45 602 1051 381 507 2586 4, 1964	0 1 1 28, 1 6 1 2 1 0 4	1 0 1 987 A 0 0 0 1 0 1	1 0 1 Y 0 0 0 0 0 0 0 0 0	0 0 0 0 0 0 0 0 0 0 0 0	12-0-2 11-1-1 4-0-0 30-1-3 W-L-T 2-0-0 6-0-2 9-1-3 5-1-0 10-0-1 32-2-6	MS COMPETITIONS U.S.
Midfielder, 2016 2017 2018 2019 4 Years DALMY, N Defender / 2007 2008 2009 3 Years DAVIDSO Defender / 2018 2019	/ Ht: 5-6 / 1 GP/CS 2/0 11/10 17/16 23/21 53/47 MARIAN Ht: 5-10 / GP/GS 5/0 1/0 11/2 IN, TIERN Ht: 5-10 / GP/CS 12/12 13/6	Born: May 43 945 1358 1877 4223 Born: Nov MIN 182 152 30 364 A Born: Sej MIN 1049 730	G 0 0 0 0 0 0 0 0 0 0 0 0 0 0 0 0 0 0 0	A 0 1 0 0 1 1 984 A 0 0 0 0 0 0 0 0 0 0 0 0	0 0 1 1 1 1 4 7 0 0 0 0 0 0 0 0 0 0 0 0 0 0 0 0 0 1 1 1	0 0 0 0 0 0 0 0 0 0 0 0	2-0-0 9-1-1 15-0-2 19-1-3 45-2-6 W-L-T 4-1-0 4-0-1 1-0-0 9-1-1 W-L-T 11-0-1 10-1-2	2007 2008 4 Years ENGEN, / Defender / 2011 2013 2014 2015 2016 5 Years ENOS, S' Defender / 1985	14/10 13/5 4/3 34/19 WHITNEY Ht: 5-8/B GP/GS 2/0 8/7 13/11 6/3 11/5 40/26 FACY Born: Feb. GP/GS 4/4	786 506 207 1670 Sorn: Nov. MIN 45 602 1051 381 507 2586 4, 1964 MIN 360	0 0 1 1 28, 1 6 0 1 2 1 0 4	1 0 1 987 A 0 0 0 1 0 1 0 1 0 1 0	1 0 1 Y 0 0 0 0 0 0 0 0 0 0 V 0	0 0 0 0 0 0 0 0 0 0 0 0 0 0 0	12-0-2 11-1-1 4-0-0 30-1-3 W-L-T 2-0-0 6-0-2 9-1-3 5-1-0 10-0-1 32-2-6 W-L-T 0-3-1	MS COMPETITIONS U.S.H
Midfielder, 2016 2017 2018 2019 4 Years DALMY, N Defender / 2007 2008 2009 3 Years DAVIDSO Defender / 2018	/ Ht: 5-6 / 1 GP/GS 2/0 11/10 17/16 23/21 53/47 MARIAN Ht: 5-10 / GP/GS 5/2 5/0 1/0 11/2 IN, TIERN Ht: 5-10 / GP/GS 12/12	Born: May 43 945 1358 1877 4223 Born: Nor MIN 182 152 30 364 A Born: Sej MIN 1049	G 0 0 0 0 0 0 0 0 0 0 0 0 0 0 0 0 0 0 0	A 0 1 0 0 1 1 984 A 0 0 0 0 0 0 0 0 0 0 0 0 0 0 0 0 0 0	0 0 1 1 1 Y 0 0 0 0 0 0 0 0 8 Y 1	0 0 0 0 0 0 0 0 0 0 0 0 0 0	2-0-0 9-1-1 15-0-2 19-1-3 45-2-6 W-L-T 4-1-0 4-0-1 1-0-0 9-1-1 W-L-T 11-0-1	2007 2008 4 Years ENGEN, / Defender / 2011 2013 2014 2015 2016 5 Years ENOS, S' Defender / 1985 1986 2 Years	14/10 13/5 4/3 34/19 WHITNEY Ht: 5-8 / B GP/GS 2/0 8/7 13/11 6/3 11/5 40/26 FACY Born: Feb. GP/CS 4/4 6/6 10/10	786 506 207 1670 	0 0 1 1 28, 1 6 0 1 2 1 0 4 6 0 0 0 0 0	1 0 0 1 987 A 0 0 0 1 0 1 0 1 0 1 0 0 0 0	1 0 1 Y 0 0 0 0 0 0 0 0 0 0 V 0 0	0 0 0 0 0 0 0 0 0 0 0 0 0 0 0	12-0-2 11-1-1 4-0-0 30-1-3 W-L-T 2-0-0 6-0-2 9-1-3 5-1-0 10-0-1 32-2-6 W-L-T 0 -3-1 4-2-0	MS COMPETITIONS U.S. HIS
Midfielder, 2016 2017 2018 2019 4 Years DALMY, N Defender / 2007 2008 2009 3 Years DAVIDSO Defender / 2018 2019 2 Years	/ Ht: 5-6 // GP/GS 2/0 11/10 23/21 53/47 MARIAN Ht: 5-10 / GP/GS 5/2 5/0 1/0 11/2 IN, TIERN Ht: 5-10 / GP/GS 12/12 13/6 25/18	Born: May 43 945 1358 1877 4223 Born: Nov MIN 182 152 30 364 A Born: Sej MIN 1049 730	G 0 0 0 0 0 0 0 0 0 0 0 0 0 0 0 0 0 0 0	A 0 1 0 0 1 1 984 A 0 0 0 0 0 0 0 0 0 0 0 0	0 0 1 1 1 1 4 7 0 0 0 0 0 0 0 0 0 0 0 0 0 0 0 0 0 1 1 1	0 0 0 0 0 0 0 0 0 0 0 0	2-0-0 9-1-1 15-0-2 19-1-3 45-2-6 W-L-T 4-1-0 4-0-1 1-0-0 9-1-1 W-L-T 11-0-1 10-1-2	2007 2008 4 Years ENGEN, / Defender / 2011 2013 2014 2015 2016 5 Years ENOS, S' Defender / 1985 1986 2 Years ERTZ, JU	14/10 13/5 4/3 34/19 WHITNEY Htt: 5-8 / B GP/CS 2/0 8/7 13/11 6/3 11/5 40/26 TACY Born: Feb. GP/CS 4/4 40/4 6/6	786 506 207 1670 ************************************	0 0 1 1 2 8, 1 6 0 1 2 1 0 4 6 0 0 0 0 0 0	1 0 0 1 987 A 0 0 0 1 0 1 0 1 0 1 0 0 0 0 0 0 0 0 0	1 0 1 Y 0 0 0 0 0 0 0 0 0 0 V 0 0	0 0 0 0 0 0 0 0 0 0 0 0 0 0 0	12-0-2 11-1-1 4-0-0 30-1-3 W-L-T 2-0-0 6-0-2 9-1-3 5-1-0 10-0-1 32-2-6 W-L-T 0 -3-1 4-2-0	MS COMPETITIONS U.S. HIST
Midfielder, 2016 2017 2018 2019 4 Years DALMY, N Defender / 2007 2008 2009 3 Years DAVIDSO Defender / 2018 2019	/ Ht: 5-6 / 1 GP/CS 2/0 11/10 17/16 23/21 53/47 S3/47 MARIAN Ht.: 5-10 / GP/CS 5/2 5/0 1/0 11/2 IN, TIERN Ht.: 5-10 / GP/CS 12/12 13/6 25/18 INDY / Ht.: 5-8 /	Born: May 43 945 1358 1877 4223 Born: Nor MIN 182 152 30 364 A Born: Sej MIN 1049 730 1779	G 0 0 0 0 0 0 0 0 0 0 0 0 0 0 0 0 0 0 0	A 0 1 0 0 1 1 9844 A 0 0 0 0 0 0 0 0 0 0 0 0 0 0 0 0 0 0	0 0 1 1 1 1 4 7 0 0 0 0 0 0 0 0 0 0 0 0 0 0 0 0 0 1 1 1	0 0 0 0 0 0 0 0 0 0 0 0	2-0-0 9-1-1 15-0-2 19-1-3 45-2-6 W-L-T 4-1-0 4-0-1 1-0-0 9-1-1 W-L-T 11-0-1 10-1-2 21-1-3	2007 2008 4 Years ENGEN, Defender / 2011 2013 2014 2015 2016 5 Years ENOS, S' Defender / 1985 1986 2 Years ERTZ, JL Defender /	14/10 13/5 4/3 34/19 WHITNEY Ht.: 5-8 / B GP/GS 2/0 8/7 13/11 6/3 11/5 40/26 TACY Born: Feb. GP/GS 4/4 6/6 10/10 JLIE (née Ht.: 5-7 / B GP/SS	786 506 207 1670 607 1670 45 602 1051 381 507 2586 4, 1964 MIN 360 540 900 Julie Jo som April	0 0 1 1 2 8, 1 6 0 1 2 1 0 4 6 0 0 0 0 0 0 0 0 0	1 0 1 987 A 0 0 0 1 0 1 0 1 0 1 0 0 0 0 0 0 0 0 0	1 0 1 Y 0 0 0 0 0 0 0 0 0 0 V 0 0 V	0 0 0 0 0 0 0 0 0 0 0 0 0 0 0 0 0 0 0	12-0-2 11-1-1 4-0-0 30-1-3 W-L-T 2-0-0 6-0-2 9-1-3 5-1-0 10-0-1 32-2-6 W-L-T 0-3-1 4-2-0 4-5-1 W-L-T	MS COMPETITIONS U.S. HISTO
Midfielder, 2016 2017 2018 2019 4 Years DALMY, N Defender / 2007 2008 2009 3 Years DAVIDSO Defender / 2018 2019 2 Years DAWS, CI Midfielder,	/ Ht: 5-6 / 1 GP/CS 2/0 11/10 17/16 23/21 53/47 MARIAN Ht: 5-10 / GP/CS 5/2 5/2 5/2 5/2 5/2 11/2 11/2 NN, TIERN Ht: 5-10 / GP/CS 12/12 13/6 25/18 INDY / Ht: 5-8 / GP/CS	Born: May MIN 43 945 1358 1877 4223 Born: Nor MIN 182 152 30 364 (A Born: Sej MIN 1049 730 1779 Born: Oct MIN	G O O O O O O O O O O O O O	A 0 1 0 0 1 1 984 A 0 0 0 0 0 0 0 0 0 0 0 0 0 0 0 0 0 0	0 0 1 1 1 Y 0 0 0 0 0 0 0 0 0 0 0 0 0 0	0 0 0 0 0 0 0 0 0 0 0 0 0 0 0	2-0-0 9-1-1 15-0-2 19-1-3 45-2-6 W-L-T 4-1-0 4-0-1 1-0-0 9-1-1 W-L-T 11-0-1 10-1-2 21-1-3 W-L-T	2007 2008 4 Years ENGEN, / Defender / 2011 2013 2014 2015 2016 5 Years ENOS, S' Defender / 1985 1986 2 Years ERTZ, JU Defender / 2013	14/10 13/5 4/3 34/19 WHITNEY Ht: 5-8/B GP/GS 2/0 8/7 13/11 6/3 11/5 40/26 TACY Born: Feb. GP/CS 4/4 6/6 10/10 JLIE (née Ht: 5-7/B GP/CS 2/1	786 506 207 1670 1670 1051 381 507 2586 4, 1964 MIN 360 540 900 Julie Jo iorn: April 98	0 0 1 1 28, 1 6 0 4 6, 19 6, 19 6 0 0	1 0 0 1 987 A 0 0 0 1 0 1 0 1 0 1 0 0 0 0 0 0 0 0 0	1 0 1 Y 0 0 0 0 0 0 0 0 0 0 0 0 0 0 0 0	0 0 0 0 0 0 0 0 0 0 0 0 0 0 0 0 0 0 0	12-0-2 11-1-1 4-0-0 30-1-3 W-L-T 2-0-0 6-0-2 9-1-3 5-1-0 10-0-1 32-2-6 W-L-T 0-3-1 4-2-0 4-5-1 W-L-T 2-0-0	MS COMPETITIONS U.S. HISTOR
Midfielder, 2016 2017 2018 2019 4 Years DALMY, N Defender / 2007 2008 2009 3 Years DAVIDSO Defender / 2018 2019 2 Years DAWS, CI	/ Ht: 5-6 / 1 GP/CS 2/0 11/10 17/16 23/21 53/47 S3/47 MARIAN Ht.: 5-10 / GP/CS 5/2 5/0 1/0 11/2 IN, TIERN Ht.: 5-10 / GP/CS 12/12 13/6 25/18 INDY / Ht.: 5-8 /	Born: May MIN 43 945 1358 1877 4223 Born: Nor MIN 182 152 30 364 A Born: Sej MIN 1049 730 1779 Born: Oct	G 0 0 0 0 0 0 0 0 0 0 0 0 0	A 0 1 0 0 1 1 9844 A 0 0 0 0 0 0 0 0 0 0 0 0 0 0 0 0 0 0	0 0 1 1 1 Y 0 0 0 0 0 0 0 0 0 0 0 1	0 0 0 0 0 0 0 0 0 0 0 0	2-0-0 9-1-1 15-0-2 19-1-3 45-2-6 W-L-T 4-1-0 4-0-1 1-0-0 9-1-1 W-L-T 11-0-1 10-1-2 21-1-3	2007 2008 4 Years ENGEN, 1 Defender / 2011 2013 2014 2015 2016 5 Years ENOS, S' Defender / 1985 1986 2 Years ERTZ, JL Defender / 2013 2014	14/10 13/5 4/3 34/19 WHITNEY Ht.: 5-8 / B GP/GS 2/0 8/7 13/11 6/3 11/5 40/26 TACY Born: Feb. GP/CS 4/4 6/6 10/10 ULLE (née Ht.: 5-7 / B GP/CS 2/1 3/0	786 506 207 1670 307 1670 402 1051 381 507 2586 4, 1964 MIN 360 540 900 Julie Jo 607 4, 2586 4, 1964 MIN 360 540 900	0 0 1 1 28, 1 6 0 1 2 1 0 4 6 0 0 0 0 0 0 0 0 0	1 0 0 1 987 A 0 0 0 1 0 1 0 1 0 1 0 0 0 0 0 0 0 0 0	1 0 0 1 Y 0 0 0 0 0 0 0 0 0 0 0 0 0 0 0	0 0 0 0 0 0 0 0 0 0 0 0 0 0 0 0 0 0 0	12-0-2 11-1-1 4-0-0 30-1-3 W-L-T 2-0-0 6-0-2 9-1-3 5 -1-0 10-0-1 32-2-6 W-L-T 2-0-0 4-5-1 W-L-T 2-0-0 4-5-1	MS COMPETITIONS U.S. HISTORY
Midfielder, 2016 2017 2018 2019 4 Years DALMY, N Defender / 2007 2008 2009 3 Years DAVIDSO Defender / 2018 2019 2 Years DAWS, CI Midfielder, 1997	/ Ht: 5-6 / GP/CS 2/0 11/10 17/16 23/21 53/47 MARIAN Ht: 5-10 / GP/CS 5/2 5/0 1/0 11/2 IN, TIERN Ht: 5-10 / GP/CS 12/12 13/6 25/18 INDY / Ht: 5-8 / GP/CS 2/0 2/0	Born: May MIN 43 945 1358 1877 4223 Born: Nor MIN 182 152 30 364 A Born: Sej MIN 1049 730 1779 Born: Oct MIN 56	G O O O O O O O O O O O O O	A 0 1 0 0 1 1 984 A 0 0 0 0 0 0 0 0 0 0 0 0 0 0 0 0 0 0	0 0 1 1 1 Y 0 0 0 0 0 0 0 0 0 0 0 0 0 0	0 0 0 0 0 0 0 0 0 0 0 0 0 0 0	2-0-0 9-1-1 15-0-2 19-1-3 45-2-6 W-L-T 4-1-0 4-0-1 1-0-0 9-1-1 W-L-T 11-0-1 10-1-2 21-1-3 W-L-T	2007 2008 4 Years ENGEN, / Defender / 2011 2013 2014 2015 2016 5 Years ENOS, S' Defender / 1985 1986 2 Years ERTZ, JU Defender / 2013	14/10 13/5 4/3 34/19 WHITNEY Ht: 5-8/B GP/GS 2/0 8/7 13/11 6/3 11/5 40/26 TACY Born: Feb. GP/CS 4/4 6/6 10/10 JLIE (née Ht: 5-7/B GP/CS 2/1	786 506 207 1670 1670 1051 381 507 2586 4, 1964 MIN 360 540 900 Julie Jo iorn: April 98	0 0 1 1 28, 1 6 0 4 6, 19 6, 19 6 0 0	1 0 0 1 987 A 0 0 0 1 0 1 0 1 0 1 0 0 0 0 0 0 0 0 0	1 0 1 Y 0 0 0 0 0 0 0 0 0 0 0 0 0 0 0 0	0 0 0 0 0 0 0 0 0 0 0 0 0 0 0 0 0 0 0	12-0-2 11-1-1 4-0-0 30-1-3 W-L-T 2-0-0 6-0-2 9-1-3 5-1-0 10-0-1 32-2-6 W-L-T 0-3-1 4-2-0 4-5-1 W-L-T 2-0-0	MS COMPETITIONS U.S. HISTORY &
Midfielder, 2016 2017 2018 2019 4 Years DALMY, N Defender / 2007 2008 2009 3 Years DAVIDSO Defender / 2018 2019 2 Years DAWS, CI Midfielder,	/ Ht: 5-6 / 1 GP/CS 2/0 11/10 17/16 23/21 53/47 MARIAN Ht: 5-10 / GP/GS 5/2 5/0 1/0 11/2 NN, TIERN Ht: 5-10 / GP/CS 12/12 13/6 25/18 INDY / Ht: 5-8 / GP/CS 2/0 MICHELL / Ht: 5-4 /	Born: May MIN 43 945 1358 1877 4223 Born: Nor MIN 182 152 30 364 A Born: Sey MIN 1049 730 1779 Born: Oct MIN 56	G 0 0 0 0 0 0 0 0 0 0 0 0 0 0 0 0 0 0 0	A 0 1 0 0 1 1 984 A 0 0 0 0 0 0 0 0 0 0 0 0 0 0 0 0 0 0	0 0 1 1 1 Y 0 0 0 0 0 0 0 0 0 0 0 0 0 0	0 0 0 0 0 0 0 0 0 0 0 0 0 0 0	2-0-0 9-1-1 15-0-2 19-1-3 45-2-6 W-L-T 4-0-1 1-0-0 9-1-1 W-L-T 11-0-1 10-1-2 21-1-3 W-L-T 2-0-0	2007 2008 4 Years ENGEN, / Defender / 2011 2013 2014 2015 2016 5 Years ENOS, S' Defender / 1985 1986 2 Years ERTZ, JL Defender / 2013 2014 2015 2016 2015 2016 2017	14/10 13/5 4/3 34/19 WHITNEY Ht.: 5-8 / B GP/CS 2/0 8/7 13/11 6/3 11/5 40/26 TACY Born: Feb. GP/CS 4/4 6/6 10/10 ULIE (née Ht.: 5-7 / B GP/CS 2/12 13/0 21/21 19/15 21/21	786 506 207 1670 607 1670 602 1051 381 507 2586 4, 1964 MIN 360 540 900 Julie Jo 540 900 Julie Jo 540 900 Julie Jo 540 900	0 0 1 1 28, 1 6 0 1 2 1 0 4 6 0 0 0 0 0 0 0 0 0 0 0 0 0 0 0 0 0	1 0 0 1 987 A 0 0 0 1 0 1 0 1 0 0 0 0 0 0 0 0 0 0 0	1 0 0 1 Y 0 0 0 0 0 0 0 0 0 0 0 0 0 0 0	0 0 0 0 0 0 0 0 0 0 0 0 0 0 0 0 0 0 0	12-0-2 11-1-1 4-0-0 30-1-3 W-L-T 2-0-0 6-0-2 9-1-3 5-1-0 10-0-1 32-2-6 W-L-T 4-2-0 4-5-1 W-L-T 2-0-0 2-0-1 17-1-3 17-0-2 9-2-1	MS COMPETITIONS U.S. HISTORY & II
Midfielder, 2016 2017 2018 2019 4 Years DALMY, N Defender / 2007 2008 2009 3 Years DAVIDSO Defender / 2018 2019 2 Years DAWS, CI Midfielder, 1997 DEMKO, 1 Midfielder,	/ Ht: 5-6 / 1 GP/CS 2/0 11/10 17/16 23/21 53/47 MARIAN Ht: 5-10 / GP/CS 5/0 1/0 11/2 IN, TIERN Ht: 5-10 / GP/CS 12/12 13/6 25/18 INDY / Ht: 5-8 / GP/CS 2/0 MICHELS-4/ GP/CS	Born: May MIN 43 945 1358 1877 4223 Born: Nor MIN 182 152 30 364 A Born: Sep MIN 1049 730 1779 Born: Oct MIN 56 E Born: Jun	G 0 0 0 0 0 0 0 0 0 0 0 0 0	A 0 1 0 0 1 1 1 9 8 4 0 0 0 0 0 0 0 0 0 0 0 0 0	0 0 1 1 1 Y 0 0 0 0 0 0 0 0 0 0 0 0 0 0	0 0 0 0 0 0 0 0 0 0 0 0 0 0 0 0 0 0	2-0-0 9-1-1 15-0-2 19-1-3 45-2-6 w-L-T 4-1-0 4-0-1 1-0-0 9-1-1 w-L-T 10-1-2 21-1-3 w-L-T 2-0-0 w-L-T	2007 2008 4 Years ENGEN, I Defender / 2011 2013 2014 2015 2016 5 Years ENOS, S' Defender / 1985 1986 2 Years ERTZ, JU Defender / 2013 2014 2015 2014 2015 2016	14/10 13/5 4/3 34/19 WHITNEY Ht.: 5-8 / B GP/GS 2/0 8/7 13/11 6/3 11/5 40/26 TACY Born: Feb. GP/GS 4/4 6/6 10/10 ULLE (née Ht.: 5-7 / B GP/SS 2/1 3/0 21/21 19/15 12/8 16/15	786 506 207 1670 3071 602 1051 381 507 2586 4, 1964 MIN 360 540 900 Julie JO 507 900 Julie JO 507 1345 1679 1345 1679	0 0 1 1 28, 1 6 0 1 2 1 0 4 6 0 0 0 0 5 3 6 4	1 0 0 1 987 A 0 0 0 1 0 1 0 1 0 1 0 0 0 0 0 0 0 0 0	1 0 0 1 Y 0 0 0 0 0 0 0 0 0 0 0 0 0 0 0	0 0 0 0 0 0 0 0 0 0 0 0 0 0 0 0 0 0 0	12-0-2 11-1-1 4-0-0 30-1-3 w-1-T 2-0-0 6-0-2 9-1-3 5 -1-0 10-0-1 32-2-6 w-1-T 2-0-0 4-5-1 w-1-T 2-0-0 4-5-1 17-1-3 17-0-2 9-2-11 15-0-1	MS COMPETITIONS U.S. HISTORY & INF
Midfielder, 2016 2017 2018 2019 4 Years DALMY, N Defender / 2007 2008 2009 3 Years DAVIDSO Defender / 2018 2019 2 Years DAWS, CI Midfielder, 1997 DEMKO, 1	/ Ht: 5-6 / 1 GP/CS 2/0 11/10 17/16 23/21 53/47 MARIAN Ht: 5-10 / GP/GS 5/2 5/0 1/0 11/2 NN, TIERN Ht: 5-10 / GP/CS 12/12 13/6 25/18 INDY / Ht: 5-8 / GP/CS 2/0 MICHELL / Ht: 5-4 /	Born: May MIN 43 945 1358 1877 4223 Born: Nor MIN 182 152 30 364 A Born: Sep MIN 1049 730 1779 Born: Oct MIN 56 E Born: Jun	G 0 0 0 0 0 0 0 0 0 0 0 0 0 0 0 0 0 0 0	A 0 1 0 0 1 1984 A 0 0 0 0 0 0 0 0 0 0 0 0 0 0 0 0 0 0	0 0 1 1 1 Y 0 0 0 0 0 0 0 0 0 0 0 0 0 0	0 0 0 0 0 0 0 0 0 0 0 0 0 0 0	2-0-0 9-1-1 15-0-2 19-1-3 45-2-6 W-L-T 4-0-1 1-0-0 9-1-1 W-L-T 11-0-1 10-1-2 21-1-3 W-L-T 2-0-0	2007 2008 4 Years ENGEN, / Defender / 2011 2013 2014 2015 2016 5 Years ENOS, S' Defender / 1985 1986 2 Years ERTZ, JL Defender / 2013 2014 2015 2016 2015 2016 2017	14/10 13/5 4/3 34/19 WHITNEY Ht.: 5-8 / B GP/CS 2/0 8/7 13/11 6/3 11/5 40/26 TACY Born: Feb. GP/CS 4/4 6/6 10/10 ULIE (née Ht.: 5-7 / B GP/CS 2/12 13/0 21/21 19/15 21/21	786 506 207 1670 607 1670 602 1051 381 507 2586 4, 1964 MIN 360 540 900 Julie Jo 540 900 Julie Jo 540 900 Julie Jo 540 900	0 0 1 1 28, 1 6 0 1 2 1 0 4 6 0 0 0 0 0 0 0 0 0 0 0 0 0 0 0 0 0	1 0 0 1 987 A 0 0 0 1 0 1 0 1 0 0 0 0 0 0 0 0 0 0 0	1 0 0 1 Y 0 0 0 0 0 0 0 0 0 0 0 0 0 0 0	0 0 0 0 0 0 0 0 0 0 0 0 0 0 0 0 0 0 0	12-0-2 11-1-1 4-0-0 30-1-3 W-L-T 2-0-0 6-0-2 9-1-3 5-1-0 10-0-1 32-2-6 W-L-T 4-2-0 4-5-1 W-L-T 2-0-0 2-0-1 17-1-3 17-0-2 9-2-1	MS COMPETITIONS U.S. HISTORY & INFO



۲

	FAIR, LO	IRRIE							FOTOPO	ULOS, DA	NIELLE	(née	Dan	ielle	Gar	rett)	
	Defender	/ Ht.: 5-2 /					_		Forward /	Ht.: 5-11/	Born: Mar	ch 24	, 197	6			
1	1996	GP/GS 10/2	MIN 310	G O	A 0	Y 0	R 0	W-L-T 9-1-0	1996	GP/GS 2/1	MIN 97	G 3	A 2	Y 0	R 0	W-L-T 2-0-0	
	1997	9/8	738	Ő	Ő	0	0	9-0-0	1997	6/0	98	1	1	0	0	5-1-0	
	1998	15/6	808	1	1	0	0	12-1-2	1998	1/0	15	0	0	0	0	1-0-0	
	1999	17/6	741	0	1	0	0	15-1-1	1999	17/1	522	7	4	1	0	15-2-0	
	2000 2001	33/29 5/5	2469 315	6 0	2 0	1 0	0	21-5-7 2-1-2	2002 2005	4/3 5/1	183 190	1 4	2 0	1 0	0 0	3-1-0 4-0-1	
	2001	18/10	1053	0	1	0	0	14-2-2	6 Years	35/6	1105	16	9	2	0	30-4-1	
	2003	7/6	435	0	0	0	0	5-1-1									
	2005	6/2	169	0 7	0	1 2	0	6-0-0	FOUDY,		D 1		1071				
	9 Years	120/74	7038	1	5	2	0	93-12-15	wiidtieldel	r / Ht.: 5-6 / GP/GS	MIN	i. 23, G	19/1 A	Y	R	W-L-T	
	FAIR, RC	DNNIE							1988	1/1	90	0	0	0	0	1-0-0	
	Defender	/ Ht.: 5-2 /				v			1989	1/1	90	0	0	0	0	0-0-1	
	1997	GP/GS 2/0	MIN 43	G O	A 1	Y 0	R 0	W-L-T 2-0-0	1990 1991	6/6 24/24	540 2160	0 5	1 8	1 0	0 0	6-0-0 18-5-1	
	1998	1/1	45	Ő	Ō	Ő	0	1-0-0	1993	12/12	1080	2	0	0	0	8-4-0	
	2 Years	3/1	88	0	1	0	0	3-0-0	1994	12/12	1080	4	3	2	0	11-1-0	
				Diofo	JA)				1995 1996	21/20 21/21	1777 1705	2 4	4 3	2 1	0 1	17-2-2 18-1-2	
		FT, JOY (r /Ht.:5-5/							1997	18/18	1474	4	2	Ō	0	16-2-0	
	Derender	GP/GS	MIN	G G	A	Y	R	W-L-T	1998	24/23	1758	6	7	1	0	21-1-2	
	1987	7/7	600	2	0	0	0	4-2-1	1999	28/26	2020	5	6	1	0	24-2-2	
	1988	7/6	621	1	0	0	0	3-3-1	2000 2001	34/32 3/3	2659 270	6 0	5 1	2 0	0 0	21-5-8 2-0-1	
	1989 1990	1/1 5/5	90 405	0 0	0 2	0 0	0 0	0-0-1 5-0-0	2001	18/17	1416	1	3	1	0	14-2-2	
	1991	25/24	2211	5	4	0	0	18-6-1	2003	19/16	1297	3	6	0	0	15-1-3	
	1993	12/12	1022	6	0	0	0	9-3-0	2004	32/30	2435	3	6	1	0	26-2-4	
	1994	5/5 21/21	376 1845	0 1	0 3	0 0	0 0	5-0-0 17-2-2	16 Years	274/262	21849	45	55	12	1	218-28-28	
Ш	1995 1996	21/21	1845	0	1	0	0	17-2-2	FOX, EM	ILY							
	1997	1/1	90	Ő	Ô	Ő	0	1-0-0		/ Ht.: 5-5 / I	Born: July		98				
5	1998	24/24	1988	2	3	1	0	21-1-2	0010	GP/GS	MIN	G	A	Y	R	W-L-T	
Б	1999 2000	27/26 31/30	2280 2712	4 3	4 3	1 0	0	23-2-2 19-5-7	2018 2019	2/2 1/1	139 53	0	0 0	0 0	0 0	2-0-0 0-1-0	
	2000	1/1	77	0	0	0	0	1-0-0	2 Years	3/3	192	ŏ	ŏ	ŏ	Ő	2-1-0	
8	2002	18/18	1544	2	1	0	0	14-2-2									
	2003 2004	21/20	1726 1340	0 1	1 1	0 0	0 0	15-2-4		ł, MICHEL r / Ht.: 5-5 /		27	1077				
Σ		15/15 241/236	20707	27	23	2	0	12-0-3 185-29-27	Minificiaci	GP/GS	MIN	G	A	Y	R	W-L-T	
Σ									1997	1/0	38	0	0	0	0	1-0-0	
A		SON, KARI							1998 1999	1/1 1/1	90 90	0	0 1	0 0	0 0	1-0-0 1-0-0	
	Forward /	Ht.: 5-5 / B GP/GS	orn: Feb. MIN	13, 19 G	972 A	Y	R	W-L-T	2000	8/6	569	0	1	0	0	5-1-2	
E	1992	1/1	84	0	ō	1	0	0-1-0	2001	3/3	203	0	0	0	0	1-1-1	
	1993	1/1	45				-								•		
	2 Years			0	0	0	0	0-1-0	5 Years	14/11	990	0	2	0	0	9-2-3	
		2/2	129	0 0	0 0	0 1	0 0			14/11 RA, CARIN				-		9-2-3	
	FISCHE		129					0-1-0	GABARF	RA, CARIN Ht.: 5-8 / B	(née Ca orn: Jan. 9	arin J 9, 196	lenni 15	ngs))		
Ó		R, JESSIC / Ht.: 5-8 /	129 A Born: Nov.	0 . 16, 1	0	1	0	0-1-0 0-2-0	GABARF Forward /	RA, CARIN Ht.: 5-8 / B GP/GS	(née Ca orn: Jan. 9 MIN	arin J 9, 196 G	lenni 15 A	ngs) Y	R	W-L-T	
IOH	Defender	R, JESSIC / Ht.: 5-8 / GP/GS	129 A Born: Nov. MIN	0 . 16, 1 G	0 1974 A	1 Y	0 R	0-1-0 0-2-0 W-L-T	GABARF	RA, CARIN Ht.: 5-8 / B	(née Ca orn: Jan. 9	arin J 9, 196	lenni 15	ngs))		
VATTON		R, JESSIC / Ht.: 5-8 /	129 A Born: Nov.	0 . 16, 1	0	1	0	0-1-0 0-2-0	GABARF Forward / 1987 1988 1989	RA, CARIN Ht.: 5-8 / B GP/GS 10/9 7/6 1/1	(née Ca orn: Jan. 9 MIN 735 589 90	arin J 9, 196 G 3 5 0	lenni 15 0 2 0	ngs) Y 0 1 0	R 0 0 0	W-L-T 6-3-1 3-3-1 0-0-1	
NATION	Defender A	R, JESSIC / Ht.: 5-8 / GP/GS 2/2	129 A Born: Nov. MIN 143	0 . 16, 1 G	0 1974 A	1 Y	0 R	0-1-0 0-2-0 W-L-T	GABARF Forward / 1987 1988 1989 1990	RA, CARIN Ht.: 5-8 / B GP/GS 10/9 7/6 1/1 6/5	(née Ca orn: Jan. 9 735 589 90 417	arin J 9, 196 3 5 0 4	lenni 5 0 2 0 2	ngs) Y 0 1 0 0	R 0 0 0 0	W-L-T 6-3-1 3-3-1 0-0-1 6-0-0	
'S NATION	Defender A 1993 FLETCH	R, JESSIC / Ht.: 5-8 / GP/GS 2/2 IER, KEND	129 A Born: Nov. MIN 143)ALL	0 . 16, 1 G O	0 1974 A 0	1 Y	0 R	0-1-0 0-2-0 W-L-T	GABARF Forward / 1987 1988 1989 1990 1991	RA, CARIN Ht.: 5-8 / B GP/GS 10/9 7/6 1/1 6/5 27/27	(née Ca orn: Jan. 9 735 589 90 417 2221	arin J 9, 196 3 5 0 4 16	lenni 5 0 2 0 2 2	ngs) Y 0 1 0 1 0 1 1	R 0 0 0 0 0	W-L-T 6-3-1 3-3-1 0-0-1 6-0-0 20-6-1	
'SNA	Defender A 1993 FLETCH	R, JESSIC / Ht.: 5-8 / GP/GS 2/2	129 A Born: Nov. MIN 143)ALL	0 . 16, 1 G O	0 1974 A 0	1 Y	0 R	0-1-0 0-2-0 W-L-T	GABARF Forward / 1987 1988 1989 1990	RA, CARIN Ht.: 5-8 / B GP/GS 10/9 7/6 1/1 6/5	(née Ca orn: Jan. 9 735 589 90 417	arin J 9, 196 3 5 0 4	lenni 5 0 2 0 2	ngs) Y 0 1 0 0	R 0 0 0 0	W-L-T 6-3-1 3-3-1 0-0-1 6-0-0	
IEN'S NATION	Defender A 1993 FLETCH	R, JESSIC / Ht.: 5-8 / GP/GS 2/2 IER, KENE / Ht.: 5-6 /	129 A Born: Nov. MIN 143 ALL Born: Nov.	0 . 16, 1 G O	0 1974 A 0	1 Y O	0 R O	0-1-0 0-2-0 W-L-T 2-0-0	GABARF Forward / 1987 1988 1989 1990 1991 1993 1994 1995	RA, CARIN Ht.: 5-8 / B GP/GS 10/9 7/6 1/1 6/5 27/27 12/12 12/12 21/19	(née Ca orn: Jan. 9 735 589 90 417 2221 832 916 1645	arin J 6 , 196 3 5 0 4 16 4 9 10	lenni 5 0 2 0 2 21 7 4 10	ngs) Y 0 1 0 1 0 0 0 0 0	R 0 0 0 0 0 0 0 0 0	W-L-T 6-3-1 3-3-1 0-0-1 6-0-0 20-6-1 9-3-0 11-1-0 17-2-2	
'SNA	Defender / 1993 FLETCH Defender / 2009	R, JESSIC / Ht.: 5-8 / GP/GS 2/2 IER, KENE / Ht.: 5-6 / GP/GS 1/1	129 A Born: Nov. MIN 143 OALL Born: Nov. 90	0 . 16, 1 G 0 . 11, 1 G	0 1974 A 0 1984 A	1 Y 0 Y	0 R 0 R	0-1-0 0-2-0 W-L-T 2-0-0 W-L-T	GABARF Forward / 1987 1988 1989 1990 1991 1993 1994 1995 1996	RA, CARIN Ht.: 5-8 / B GP/GS 10/9 7/6 1/1 6/5 27/27 12/12 12/12 21/19 23/8	(née Ca orn: Jan. 9 MIN 735 589 90 417 2221 832 916 1645 985	arin J a , 196 b c c c c c c c c	lenni 5 0 2 21 7 4 10 3	ngs) Y 0 1 0 1 0 0 1 1 0 1 1 1 1 1 1 1 1 1 1 1 1 1	R 0 0 0 0 0 0 0 0 0 0	W-L-T 6-3-1 3-3-1 0-0-1 6-0-0 20-6-1 9-3-0 11-1-0 17-2-2 20-1-2	
'SNA	Defender / 1993 FLETCH Defender / 2009 FLORAN	R, JESSIC / Ht.: 5-8 / GP/GS 2/2 IER, KENE / Ht.: 5-6 / GP/GS 1/1 ICE, MERI Ht.: 5-7 / B	129 A Born: Nov. MIN 143 OALL Born: Nov. MIN 90 EDITH iorn: May	0 . 16, 1 G . 11, 1 G 0 10, 19	0 1974 A 0 1984 A 0	1 Y 0 Y 1	0 R 0 R	0-1-0 0-2-0 W-L-T 2-0-0 W-L-T 1-0-0	GABARF Forward / 1987 1988 1989 1990 1991 1993 1994 1995 1996 9 Years	RA, CARIN Ht.: 5-8 / B 0/9 7/6 1/1 6/5 27/27 12/12 12/12 21/19 23/8 119/99	(née Ca orn: Jan. 9 735 589 90 417 2221 832 916 1645 985 8426	arin J 6 , 196 3 5 0 4 16 4 9 10	lenni 5 0 2 0 2 21 7 4 10	ngs) Y 0 1 0 1 0 0 0 0 0	R 0 0 0 0 0 0 0 0 0	W-L-T 6-3-1 3-3-1 0-0-1 6-0-0 20-6-1 9-3-0 11-1-0 17-2-2	
'SNA	Defender / 1993 FLETCH Defender / 2009 FLORAN Forward /	R, JESSIC / Ht.: 5-8 / GP/GS 2/2 IER, KENE / Ht.: 5-6 / GP/GS 1/1 ICE, MERI Ht.: 5-7 / B GP/GS	129 A Born: Nov. MIN 143 OALL Born: Nov. MIN 90 EDITH forn: May MIN	0 . 16, 1 G . 11, 1 G 10, 19 G	0 1974 A 0 1984 A 0 979 A	1 Y 0 Y 1	0 R 0 R	0-1-0 0-2-0 W-L-T 2-0-0 W-L-T	GABARF Forward / 1987 1988 1989 1990 1991 1993 1994 1995 1996 9 Years	RA, CARIN Ht.: 5-8 / B GP/GS 10/9 7/6 1/1 6/5 27/27 12/12 12/12 12/12 21/19 23/8 119/99 ANO, LINE	(née Ca orn: Jan. 9 735 589 90 417 2221 832 916 1645 985 8426	arin J 5, 196 3 5 0 4 16 4 9 10 5 56	lenni 5 0 2 21 7 4 10 3 49	Y 0 1 0 0 1 0 0 1 3	R 0 0 0 0 0 0 0 0 0 0 0 0 0 0 0 0 0	W-L-T 6-3-1 3-3-1 0-0-1 6-0-0 20-6-1 9-3-0 11-1-0 17-2-2 20-1-2 92-19-8	
'SNA	Defender / 1993 FLETCH Defender / 2009 FLORAN	R, JESSIC / Ht.: 5-8 / GP/GS 2/2 IER, KENE / Ht.: 5-6 / GP/GS 1/1 ICE, MERI Ht.: 5-7 / B	129 A Born: Nov. MIN 143 DALL Born: Nov. MIN 90 EDITH iorn: May MIN 45	0 . 16, 1 G . 11, 1 G 0 10, 19	0 1974 A 0 1984 A 0 979 A 0	1 Y 0 Y 1	0 R 0 R	0-1-0 0-2-0 W-L-T 2-0-0 W-L-T 1-0-0 W-L-T 1-0-0	GABARF Forward / 1987 1988 1989 1990 1991 1993 1994 1995 1996 9 Years GANCIT/	RA, CARIN Htt.: 5-8 / B GP/GS 10/9 7/6 1/1 6/5 27/27 12/12 12/12 12/12 21/19 23/8 119/99 ANO, LINE GP/GS	(née Ca orn: Jan. 9 735 589 90 417 2221 832 916 1645 985 8426 A MIN	arin J a, 196 3 5 0 4 16 4 9 10 5 56 G	lenni 5 0 2 21 7 4 10 3 49	rngs) Y 0 1 0 0 1 0 0 1 3 Y	R 0 0 0 0 0 0 0 0 0 0 0 0 0 0 0 0 0	W-L-T 6-3-1 0-0-1 6-0-0 20-6-1 9-3-0 11-1-0 17-2-2 20-1-2 92-19-8 W-L-T	
'SNA	Defender / 1993 FLETCH Defender / 2009 FLORAN Forward / 1999	R, JESSIC / Ht.: 5-8 / GP/GS 2/2 IER, KENL / Ht.: 5-6 / GP/GS 1/1 ICE, MERI Ht.: 5-7 / B GP/GS 1/0	129 A Born: Nov. MIN 143 OALL Born: Nov. MIN 90 EDITH forn: May MIN	0 . 16, 1 0 . 11, 1 6 0 10, 19 6 0	0 1974 A 0 1984 A 0 979 A	1 Y 0 Y 1 Y 0	0 R 0 R 0	0-1-0 0-2-0 W-L-T 2-0-0 W-L-T	GABARF Forward / 1987 1988 1989 1990 1991 1993 1994 1995 9 Years GANCIT/ 1985	RA, CARIN Htt.: 5-8 / B GP/GS 10/9 7/6 1/1 6/5 27/27 12/12 12/12 21/19 23/8 119/99 ANO, LINE GP/GS 2/1	(née Ca orn: Jan. 9 735 589 90 417 2221 832 916 1645 985 8426 A MIN 120	arin J 5, 196 3 5 0 4 16 4 9 10 5 56	lenni 5 0 2 21 7 4 10 3 49	Y 0 1 0 0 1 0 0 1 3	R 0 0 0 0 0 0 0 0 0 0 0 0 0 0 0 0 0	W-L-T 6-3-1 3-3-1 0-0-1 6-0-0 20-6-1 9-3-0 11-1-0 17-2-2 20-1-2 92-19-8	
'SNA	Defender / 1993 FLETCH Defender / 2009 FLORAN Forward / 1999 2001	R, JESSIC / Ht.: 5-8 / gP/GS 2/2 IER, KENL / Ht.: 5-6 / GP/GS 1/1 ICE, MERI Ht.: 5-7 / B GP/GS 1/0 2/2	129 A Born: Nov. MIN 143 DALL Born: Nov. MIN 90 EDITH forn: May 45 132	0 . 16, 1 0 . 11, 1 6 0 10, 19 6 0	0 1974 A 0 1984 A 0 979 A 0 0	1 Y 0 Y 1 Y 0 0	0 R 0 R 0 R	0-1-0 0-2-0 W-L-T 2-0-0 W-L-T 1-0-0 0-1-1	GABARF Forward / 1987 1988 1989 1990 1991 1993 1994 1995 1996 9 Years GANCIT/ 1985 GEBAUE	RA, CARIN Htt: 5-8 / B GP/GS 10/9 7/6 11/1 6/5 27/27 12/12 12/12 21/19 23/8 119/99 ANO, LIND GP/GS 2/1 ER, WEND	(née Ca orn: Jan. 5 589 900 417 2221 832 916 1645 985 8426 (A MIN 120 Y	arin J 5 , 196 6 3 5 0 4 16 4 9 10 5 56 6 0 6 6 6 7 7 7 6 6 7 7 7 7 7 7 7 7	lenni 55 0 2 21 7 4 10 3 49 A 0	rngs) Y 0 1 0 0 1 0 0 1 3 Y	R 0 0 0 0 0 0 0 0 0 0 0 0 0 0 0 0 0	W-L-T 6-3-1 0-0-1 6-0-0 20-6-1 9-3-0 11-1-0 17-2-2 20-1-2 92-19-8 W-L-T	
'SNA	Defender / 1993 FLETCH Defender / 2009 FLORAN Forward / 1999 2001	R, JESSIC / Ht.: 5-8 / gP/GS 2/2 IER, KENL / Ht.: 5-6 / GP/GS 1/1 ICE, MERI Ht.: 5-7 / B GP/GS 1/0 2/2	129 A Born: Nov. MIN 143 DALL Born: Nov. MIN 90 EDITH forn: May 45 132	0 . 16, 1 0 . 11, 1 6 0 10, 19 6 0	0 1974 A 0 1984 A 0 979 A 0 0	1 Y 0 Y 1 Y 0 0	0 R 0 R 0 R	0-1-0 0-2-0 W-L-T 2-0-0 W-L-T 1-0-0 0-1-1	GABARF Forward / 1987 1988 1989 1990 1991 1993 1994 1995 1996 9 Years GANCIT/ 1985 GEBAUE	RA, CARIN Htt.: 5-8 / B GP/GS 10/9 7/6 1/1 6/5 27/27 12/12 12/12 21/19 23/8 119/99 ANO, LINE GP/GS 2/1	(née Ca orn: Jan. 5 589 900 417 2221 832 916 1645 985 8426 (A MIN 120 Y	arin J 5 , 196 6 3 5 0 4 16 4 9 10 5 56 6 0 6 6 6 7 7 7 6 6 7 7 7 7 7 7 7 7	lenni 55 0 2 21 7 4 10 3 49 A 0	rngs) Y 0 1 0 0 1 0 0 1 3 Y	R 0 0 0 0 0 0 0 0 0 0 0 0 0 0 0 0 0	W-L-T 6-3-1 0-0-1 6-0-0 20-6-1 9-3-0 11-1-0 17-2-2 20-1-2 92-19-8 W-L-T	
'SNA	Defender / 1993 FLETCH Defender / 2009 FLORAN Forward / 1999 2001	R, JESSIC / Ht.: 5-8 / gP/GS 2/2 IER, KENL / Ht.: 5-6 / GP/GS 1/1 ICE, MERI Ht.: 5-7 / B GP/GS 1/0 2/2	129 A Born: Nov. MIN 143 DALL Born: Nov. MIN 90 EDITH forn: May 45 132	0 . 16, 1 0 . 11, 1 6 0 10, 19 6 0	0 1974 A 0 1984 A 0 979 A 0 0	1 Y 0 Y 1 Y 0 0	0 R 0 R 0 R	0-1-0 0-2-0 W-L-T 2-0-0 W-L-T 1-0-0 0-1-1	GABARF Forward / 1987 1988 1989 1990 1991 1993 1994 1995 1996 9 Years GANCIT/ 1985 GEBAUE Forward / 1987	RA, CARIN Htt: 5-8 / B GP/GS 10/9 7/16 6/5 27/27 12/12 12/12 12/12 12/12 23/8 119/99 ANO, LINE GP/GS 2/1 ER, WEND Htt: 5-7 / B GP/GS 4/2	(née Ca orn: Jan. 5 MIN 735 589 90 417 2221 832 916 1645 985 8426 Α ΜΙΝ 120 Υ σrn: Dec. MIN 195	arin J 3, 196 6 3 5 0 4 16 4 9 10 5 56 6 0 25, 19 6 10 5 6 0 25, 19 6 10 5 5 10 6 10 6 10 6 10 6 10 6 10 6 10 6 10 6 10 6 10 6 10 6 10 6 10 6 10 6 10 6 10 6 10 6 10 6 10 6 10 10 10 10 10 10 10 10 10 10	lenni 5 A 0 2 0 2 21 7 4 10 3 49 6 6 A 0 9 6 6 A 0 0 2 0 2 10 3 49	ngs) Y 0 1 0 0 1 0 0 1 3 Y 0 Y 0	R 0 0 0 0 0 0 0 0 0 0 0 0 0 0 0 0 0 0 0	W-L-T 6-3-1 3-3-1 0-0-1 6-0-0 20-6-1 9-3-0 11-1-0 17-2-2 20-1-2 92-19-8 W-L-T 0-2-0 W-L-T 3-1-0	
'SNA	Defender / 1993 FLETCH Defender / 2009 FLORAN Forward / 1999 2001	R, JESSIC / Ht.: 5-8 / gP/GS 2/2 IER, KENL / Ht.: 5-6 / GP/GS 1/1 ICE, MERI Ht.: 5-7 / B GP/GS 1/0 2/2	129 A Born: Nov. MIN 143 DALL Born: Nov. MIN 90 EDITH forn: May 45 132	0 . 16, 1 0 . 11, 1 6 0 10, 19 6 0	0 1974 A 0 1984 A 0 979 A 0 0	1 Y 0 Y 1 Y 0 0	0 R 0 R 0 R	0-1-0 0-2-0 W-L-T 2-0-0 W-L-T 1-0-0 0-1-1	GABARF Forward / 1987 1988 1989 1990 1991 1995 1996 9 Years GANCIT/ 1985 GEBAUE Forward / 1987 1988	RA, CARIN Htt: 5-8 / B GP/GS 10/9 7/6 11/1 6/5 27/27 12/12 12/12 21/19 23/8 119/99 ANO, LINE GP/GS 2/1 ER, WEND Htt: 5-7 / B GP/GS 4/2 5/3	(née Ca orn: Jan. 5 MIN 735 589 900 417 2221 832 916 1645 985 8426 1645 985 8426 MIN 120 Y orn: Dec. MIN 155	arin J 3, 196 6 3 5 0 4 16 4 9 10 5 5 6 0 25, 19 6 0 25, 19 6 0 25, 19 7 6 1 1	enni 5 A 0 2 0 2 21 7 4 10 3 49 6 6 A 0 0 0 0 0 0 0 0 0 0 0 0 0	Y 0 1 0 0 1 0 0 0 1 3 Y 0 Y 0 0 Y	R 0 0 0 0 0 0 0 0 0 0 0 0 0 0 0 0 0 0 0	W-L-T 6-3-1 3-3-1 0-0-1 6-0-0 20-6-1 9-3-0 11-1-0 17-2-2 20-1-2 92-19-8 W-L-T 0-2-0 W-L-T 3-1-0 2-1-2	
'SNA	Defender / 1993 FLETCH Defender / 2009 FLORAN Forward / 1999 2001	R, JESSIC / Ht.: 5-8 / gP/GS 2/2 IER, KENL / Ht.: 5-6 / GP/GS 1/1 ICE, MERI Ht.: 5-7 / B GP/GS 1/0 2/2	129 A Born: Nov. MIN 143 DALL Born: Nov. MIN 90 EDITH forn: May 45 132	0 . 16, 1 0 . 11, 1 6 0 10, 19 6 0	0 1974 A 0 1984 A 0 979 A 0 0	1 Y 0 Y 1 Y 0 0	0 R 0 R 0 R	0-1-0 0-2-0 W-L-T 2-0-0 W-L-T 1-0-0 0-1-1	GABARF Forward / 1987 1988 1990 1991 1993 1994 1995 1996 9 Years GANCIT/ 1985 GEBAUE Forward / 1988 1988	RA, CARIN Htt: 5-8 / B 6P/GS 10/9 7/6 1/1 6/5 27/27 12/12 21/19 23/8 119/99 ANO, LINE GP/GS 2/1 ER, WEND Htt: 5-7 / B GP/GS 4/2 5/3 1/1	(née Ca orn: Jan. 5 MIN 735 589 90 417 2221 832 916 1645 985 8426 (A MIN 120 Y orn: Dec. MIN 195 175 39	arin J 3, 196 6 3 5 0 4 16 4 9 10 5 56 6 0 25, 19 6 10 5 6 0 25, 19 6 10 5 5 10 6 10 6 10 6 10 6 10 6 10 6 10 6 10 6 10 6 10 6 10 6 10 6 10 6 10 6 10 6 10 6 10 6 10 6 10 6 10 10 10 10 10 10 10 10 10 10	lenni 5 A 0 2 21 7 4 10 3 49 A 0 966 A 0 0 0 0 0 0 0 2 2 1 7 4 10 3 4 9 0 0 0 0 0 0 0 0 0 0 0 0 0	ngs) Y 0 1 0 0 1 0 0 1 3 Y 0 Y 0 Y	R 0 0 0 0 0 0 0 0 0 0 0 0 0 0 0 0 0 0 0	W-L-T 6-3-1 3-3-1 0-0-1 6-0-0 20-6-1 9-3-0 11-1-0 17-2-2 20-1-2 92-19-8 W-L-T 0-2-0 W-L-T 3-1-0 2-1-2 0-0-1	
'SNA	Defender / 1993 FLETCH Defender / 2009 FLORAN Forward / 1999 2001	R, JESSIC / Ht.: 5-8 / gP/GS 2/2 IER, KENL / Ht.: 5-6 / GP/GS 1/1 ICE, MERI Ht.: 5-7 / B GP/GS 1/0 2/2	129 A Born: Nov. MIN 143 DALL Born: Nov. MIN 90 EDITH forn: May 45 132	0 . 16, 1 0 . 11, 1 6 0 10, 19 6 0	0 1974 A 0 1984 A 0 979 A 0 0	1 Y 0 Y 1 Y 0 0	0 R 0 R 0 R	0-1-0 0-2-0 W-L-T 2-0-0 W-L-T 1-0-0 0-1-1	GABARF Forward / 1987 1988 1990 1991 1995 1996 9 Years GANCIT/ 1985 GEBAUE Forward / 1987 1988 1988 1989 1990	RA, CARIN Htt: 5-8 / B GP/GS 10/9 7/6 11/1 6/5 27/27 12/12 21/19 23/8 119/99 ANO, LIND GP/GS 2/1 ER, WEND Htt: 5-7 / B GP/GS 4/2 5/3 1/1 3/1 13/6	(née Ca orn: Jan. 5 MIN 735 589 90 417 2221 916 1645 985 8426 8426 MIN 120 γ orn: Dec. MIN 195 396 1658	arin J 39, 196 3 5 0 4 16 4 9 10 5 56 6 0 25, 19 6 0 25, 19 6 1 1 0 1 7	lenni 15 A 0 2 0 2 21 7 4 10 3 49 66 A 0 0 0 1 1	rgs) r 0 1 0 0 1 0 0 1 0 0 1 3 r 0 0 0 1 3 r 0 0 0 0 1 0 0 0 1 0 0 0 1 0 0 0 1 0 0 0 1 0 0 0 1 0 0 0 1 0 0 0 1 0 0 0 1 0 0 0 0 1 0 0 0 0 1 0 0 0 0 0 1 0 0 0 0 0 0 0 0 0 0 0 0 0	R 0 0 0 0 0 0 0 0 0 0 0 0 0 0 0 0 0 0 0	W-L-T 6-3-1 0-0-1 6-0-0 20-6-1 9-3-0 11-1-0 17-2-2 20-1-2 92-19-8 W-L-T 0-2-0 W-L-T 3-1-0 2-1-2 0-0-1 3-1-0 2-1-2 0-0-1 3-0-0 9-3-1	
'SNA	Defender / 1993 FLETCH Defender / 2009 FLORAN Forward / 1999 2001	R, JESSIC / Ht.: 5-8 / gP/GS 2/2 IER, KENL / Ht.: 5-6 / GP/GS 1/1 ICE, MERI Ht.: 5-7 / B GP/GS 1/0 2/2	129 A Born: Nov. MIN 143 DALL Born: Nov. MIN 90 EDITH forn: May 45 132	0 . 16, 1 0 . 11, 1 6 0 10, 19 6 0	0 1974 A 0 1984 A 0 979 A 0 0	1 Y 0 Y 1 Y 0 0	0 R 0 R 0 R	0-1-0 0-2-0 W-L-T 2-0-0 W-L-T 1-0-0 0-1-1	GABARF Forward / 1987 1988 1990 1991 1993 1994 1995 9 Years GANCIT/ 1985 GEBAUE Forward / 1987 1988 1989	RA, CARIN Htt: 5-8 / B GP/GS 10/9 7/6 11/1 6/5 27/27 12/12 12/12 12/12 23/8 119/99 ANO, LINE GP/GS 2/1 ER, WEND Htt: 5-7 / B GP/GS 4/2 5/3 1/1 3/1	(née Ca orn: Jan. 5 MIN 735 589 90 417 2221 832 916 1645 985 8426 Λ ΜΙΝ 120 γ orn: Dec. MIN 195 175 9 166	arin J 3, 196 3 5 0 4 16 4 9 10 5 56 6 0 25, 19 6 0 25, 19 6 1 1 0 0 1	lenni 5 A 0 2 21 7 4 10 3 49 66 A 0 0 0 1	rgs) Y 0 1 0 0 1 0 0 1 3 Y 0 0 0 1 3 Y 0 0 0 1 0 0 0 1 0 0 0 1 0 0 0 1 0 0 0 1 0 0 0 1 0 0 0 1 0 0 0 1 0 0 0 1 0 0 0 1 0 0 0 0 1 0 0 0 1 0 0 0 0 1 0 0 0 0 1 0 0 0 0 0 1 0 0 0 0 0 1 0 0 0 0 1 0 0 0 0 1 0 0 0 0 0 1 0 0 0 0 0 1 0 0 0 0 0 0 0 0 0 0 0 0 0	R 0 0 0 0 0 0 0 0 0 0 0 0 0 0 0 0 0 0 0	W-L-T 6-3-1 0-0-1 6-0-0 20-6-1 9-3-0 11-1-0 17-2-2 20-1-2 92-19-8 W-L-T 0-2-0 W-L-T 3-1-0 2-1-2 0-0-1 3-0-0	

C,

112

۲

GMITTE	R. LISA							HANSO	N, HALEY							
	Ht.: 5-5 / B	orn: May	22, 1	965					r / Ht.: 5-6 /	Born: Fe	bruary	22, 1	996			5
	GP/GS	MIN	Ġ	Α	Y	R	W-L-T		GP/GS	MIN	G	Á	Y	R	W-L-T	
1986	5/5	420	1	0	0	0	4-1-0	2018	1/0	50	0	0	0	0	1-0-0	
1987	6/5	480	2	0	0	0	3-3-0									
2 Years	11/10	900	3	0	0	0	7-4-0	HATCH,	ASHLEY							
								Forward /	Ht.: 5-0 / B	orn: May	25, 19	995				
GORDON	N, CINDY								GP/GS	MIN	G	Α	Y	R	W-L-T	
Forward /	Born: Nov.	14, 1962						2016	1/0	16	0	0	0	0	1-0-0	\leq
	GP/GS	MIN	G	Α	Y	R	W-L-T	2018	1/0	10	0	0	0	0	1-0-0	
1985	4/4	360	0	0	0	0	0-3-1	2 Years	2/0	26	0	0	0	0	2-0-0	
1986	2/0	60	0	0	0	0	1-1-0									-
2 Years	6/4	420	0	0	0	0	1-4-1	HAWKIN	IS, DEVVY	'N						
									r / Ht.: 5-8 /		v. 29,	1980				5
GORDON	V, SANDI								GP/GS	MIN	G	Α	Y	R	W-L-T	
	/ Ht.: 5-6 / I	Born: Mar	rch 25	, 196	3			2001	5/4	327	0	0	1	0	1-4-0	Ö
	GP/GS	MIN	G	A	Y	R	W-L-T	2002	2/1	93	0	0	0	0	2-0-0	
1987	6/6	540	0	0	0	0	2-4-0	2003	2/1	62	1	0	1	0	2-0-0	
1988	1/1	9	0	0	0	0	1-0-0	3 Years	9/6	482	1	0	2	0	5-4-0	
2 Years	7/7	549	0	0	0	0	3-4-0									
								HEALY,	TUCKA							
GRUBB,	JEN								GP/GS	MIN	G	Α	Y	R	W-L-T	
Defender /	/ Ht.: 5-7 /	Born: July	20, 1	978				1985	3/2	210	0	0	0	0	0-3-0	
	GP/GS	MIN	G	Α	Y	R	W-L-T									
1995	3/0	82	0	1	0	0	3-0-0	HEATH,	TOBIN							
1996	6/4	303	1	0	0	0	5-0-1		r / Ht.: 5-6 /	Born: Ma	ay 29.	1988				
1997	2/1	90	0	0	0	0	2-0-0		GP/GS	MIN	G	Α	Y	R	W-L-T	
1999	1/1	67	1	0	0	0	1-0-0	2008	17/3	637	2	1	0	0	16-1-0	
4 Years	12/6	542	2	1	0	0	11-0-1	2009	2/0	61	0	0	0	0	2-0-0	
								2011	15/2	526	1	2	0	0	9-2-4	_
HAGEN,	SARAH							2012	26/16	1479	4	7	0	0	22-1-3	
	Ht.: 5-10/	Born: Nov	<i>ı</i> . 18,	1989				2013	9/7	609	1	4	0	0	7-0-2	
	GP/GS	MIN	G	Α	Y	R	W-L-T	2014	16/10	795	3	4	2	0	11-1-4	
2014	2/0	19	0	0	0	0	0-2-0	2015	21/13	1180	1	3	1	0	16-2-3	
								2016	22/20	1747	6	8	1	0	20-0-2	
HAMILT	ON, KRIST	ΓEN						2017	4/2	212	0	0	0	0	2-2-0	
Forward /	Ht.: 5-4 / B	orn: April	17, 1	992				2018	10/8	657	7	6	2	0	9-0-1	
	GP/GS	MIN	G	Α	Y	R	W-L-T	2019	20/20	1417	7	5	0	0	17-0-3	-
2019	1/0	14	0	0	1	0	1-0-0	11 Years	162/101	9320	32	40	6	0	131-9-22	
			0	0	1	0	1-0-0				32	40	6	0	131-9-22	ž
HAMILT	ON, LINDA	Ą			1	0	1-0-0	HEINRIC	CHS, APRI	L			6	0	131-9-22	RO
HAMILT	ON, LINDA / Ht.: 5-6 / I	\ Born: June	e 4, 19	969	-			HEINRIC	HS, APRI Ht.: 5-4 / B	L orn: Feb.	27, 19	964	-	-		ROG
HAMILT Defender	ON, LIND/ / Ht.: 5-6 / I GP/GS	A Born: June MIN	e 4, 19 G	969 A	Y	R	W-L-T	HEINRIC Forward /	CHS, APRI Ht.: 5-4 / B GP/GS	L orn: Feb. MIN	27, 19 G	964 A	Y	R	W-L-T	PROGR
HAMILT Defender /	ON, LIND/ / Ht.: 5-6 / 1 GP/GS 3/3	A Born: Jun Min 270	e 4, 19 G O	969 A O	Y 0	R 0	W-L-T 2-0-1	HEINRIC Forward / 1986	CHS, APRI Ht.: 5-4 / B GP/GS 6/5	L orn: Feb. MIN 420	27, 1 9 G 3	964 A 0	Y 0	R 0	W-L-T 4-2-0	PROGRA
HAMILTI Defender 1987 1988	ON, LINDA / Ht.: 5-6 / 1 GP/GS 3/3 8/8	Born: Jun MIN 270 720	e 4, 19 G O	969 A 0 0	Y 0 0	R 0 0	W-L-T 2-0-1 3-3-2	HEINRIC Forward / 1986 1987	CHS, APRI Ht.: 5-4 / B GP/GS 6/5 10/10	L orn: Feb. MIN 420 870	27, 19 G 3 7	964 A 0 0	Y 0 0	R 0 0	W-L-T 4-2-0 5-4-1	PROGRAM
HAMILTI Defender 1987 1988 1989	ON, LINDA / Ht.: 5-6 / 1 GP/GS 3/3 8/8 1/1	Born: Jun Min 270 720 90	e 4, 1 9 G 0 0 0	969 A 0 0 0	Y 0 0 0	R 0 0	W-L-T 2-0-1 3-3-2 0-0-1	HEINRIC Forward / 1986 1987 1988	CHS, APRI Ht.: 5-4 / B GP/GS 6/5 10/10 4/3	L orn: Feb. MIN 420 870 320	27, 19 G 3 7 0	964 0 0 2	Y 0 0 0	R 0 0	W-L-T 4-2-0 5-4-1 2-2-0	PROGRAM
HAMILTI Defender 1987 1988 1989 1990	ON, LINDA / Ht.: 5-6 / 1 GP/GS 3/3 8/8 1/1 5/5	Born: Jun MIN 270 720 90 379	e 4, 19 G 0 0 0 0	969 A 0 0 0	Y 0 0 0 0	R 0 0 0	W-L-T 2-0-1 3-3-2 0-0-1 5-0-0	HEINRIC Forward / 1986 1987 1988 1989	CHS, APRI Ht.: 5-4 / B GP/GS 6/5 10/10 4/3 1/1	L orn: Feb. MIN 420 870 320 90	27, 19 G 3 7 0 0	964 0 0 2 0	Y 0 0 0 0	R 0 0 0	W-L-T 4-2-0 5-4-1 2-2-0 0-0-1	PROGRAMS
HAMILTO Defender / 1987 1988 1989 1990 1991	ON, LINDA / Ht.: 5-6 / I GP/GS 3/3 8/8 1/1 5/5 7/5	A Born: June 270 720 90 379 533	e 4, 19 G O O O O O	969 A 0 0 0 0 0	Y 0 0 0 0	R 0 0 0 0	W-L-T 2-0-1 3-3-2 0-0-1 5-0-0 6-1-0	HEINRIC Forward / 1986 1987 1988 1989 1990	CHS, APRI Ht.: 5-4 / B GP/GS 6/5 10/10 4/3 1/1 5/5	L orn: Feb. MIN 420 870 320 90 384	27, 19 G 3 7 0 0 6	A 0 0 2 0 2	Y 0 0 0 0 0	R 0 0 0 0	W-L-T 4-2-0 5-4-1 2-2-0 0-0-1 5-0-0	PROGRAMS
HAMILTI Defender / 1987 1988 1989 1990 1991 1993	ON, LINDA / Ht.: 5-6 / GP/GS 3/3 8/8 1/1 5/5 7/5 13/11	Born: Jun 270 720 90 379 533 949	e 4, 19 G O O O O I	969 A 0 0 0 0 0 0 1	Y 0 0 0 0 0	R 0 0 0 0 0	W-L-T 2-0-1 3-3-2 0-0-1 5-0-0 6-1-0 11-2-0	HEINRIC Forward / 1986 1987 1988 1989 1990 1991	CHS, APRI Ht.: 5-4 / B GP/GS 6/5 10/10 4/3 1/1 5/5 20/19	L orn: Feb. 420 870 320 90 384 1566	27, 19 G 3 7 0 0 6 19	964 0 0 2 0 2 7	Y 0 0 0 0 0	R 0 0 0 0 0	W-L-T 4-2-0 5-4-1 2-2-0 0-0-1 5-0-0 17-3-0	PROGRAMS C
HAMILTI Defender / 1987 1988 1989 1990 1991 1993 1994	ON, LINDA / Ht.: 5-6 / GP/GS 3/3 8/8 1/1 5/5 7/5 13/11 12/9	Born: Jun 270 720 90 379 533 949 890	e 4, 19 G O O O O O O O O O O O O O O	969 A 0 0 0 0 0 0 1 0	Y 0 0 0 0 0 0 2	R 0 0 0 0 0 0 0	W-L-T 2-0-1 3-3-2 0-0-1 5-0-0 6-1-0 11-2-0 11-1-0	HEINRIC Forward / 1986 1987 1988 1989 1990	CHS, APRI Ht.: 5-4 / B GP/GS 6/5 10/10 4/3 1/1 5/5	L orn: Feb. MIN 420 870 320 90 384	27, 19 G 3 7 0 0 6	A 0 0 2 0 2	Y 0 0 0 0 0	R 0 0 0 0	W-L-T 4-2-0 5-4-1 2-2-0 0-0-1 5-0-0	PROGRAMS CO
HAMILTI Defender / 1987 1988 1989 1990 1991 1993 1994 1995	ON, LINDA / Ht.: 5-6 / 1 GP/GS 3/3 8/8 1/1 5/5 7/5 13/11 12/9 23/22	A Born: June 270 720 90 379 533 949 890 1837	e 4, 19 G O O O O O I O O O O	969 A 0 0 0 0 0 1 0 0 0	Y 0 0 0 0 0 0 2 1	R 0 0 0 0 0 0 0 0	W-L-T 2-0-1 3-3-2 0-0-1 5-0-0 6-1-0 11-2-0 11-1-0 19-2-2	HEINRIC Forward / 1986 1987 1988 1989 1990 1991 6 Years	CHS, APRI Ht.: 5-4 / B GP/GS 6/5 10/10 4/3 1/1 5/5 20/19 46/43	L MIN 420 870 320 90 384 1566 3650	27, 19 G 3 7 0 0 6 19	964 0 0 2 0 2 7	Y 0 0 0 0 0	R 0 0 0 0 0	W-L-T 4-2-0 5-4-1 2-2-0 0-0-1 5-0-0 17-3-0	PROGRAMS CON
HAMILTI Defender / 1987 1988 1989 1990 1991 1993 1994	ON, LINDA / Ht.: 5-6 / GP/GS 3/3 8/8 1/1 5/5 7/5 13/11 12/9	Born: Jun 270 720 90 379 533 949 890	e 4, 19 G O O O O O O O O O O O O O O	969 A 0 0 0 0 0 0 1 0	Y 0 0 0 0 0 0 2	R 0 0 0 0 0 0 0	W-L-T 2-0-1 3-3-2 0-0-1 5-0-0 6-1-0 11-2-0 11-1-0	HEINRIC Forward / 1986 1987 1988 1989 1990 1991 6 Years HELLMU	CHS, APRI Ht.: 5-4 / B GP/GS 6/5 10/10 4/3 1/1 5/5 20/19 46/43 JTH, HOLL	L orn: Feb. MIN 420 870 320 90 384 1566 3650 -Y	27, 19 G 3 7 0 0 6 19 35	A 0 2 0 2 7 11	Y 0 0 0 0 0 0 0 0	R 0 0 0 0 0	W-L-T 4-2-0 5-4-1 2-2-0 0-0-1 5-0-0 17-3-0	PROGRAMS COMI
HAMILTI Defender / 1987 1988 1989 1990 1991 1993 1994 1995 8 Years	ON, LINDA / Ht.: 5-6 / I GP/GS 3/3 8/8 1/1 5/5 7/5 13/11 12/9 23/22 72/64	A Born: June 270 720 90 379 533 949 890 1837	e 4, 19 G O O O O O I O O O O	969 A 0 0 0 0 0 1 0 0 0	Y 0 0 0 0 0 0 2 1	R 0 0 0 0 0 0 0 0	W-L-T 2-0-1 3-3-2 0-0-1 5-0-0 6-1-0 11-2-0 11-1-0 19-2-2	HEINRIC Forward / 1986 1987 1988 1989 1990 1991 6 Years HELLMU	CHS, APRI Ht.: 5-4 / B GP/GS 6/5 10/10 4/3 1/1 5/5 20/19 46/43 JTH, HOLLI / Ht.: 5-7 / I	L MIN 420 870 320 90 384 1566 3650 .Y Born: Mar	27, 19 G 3 7 0 0 6 19 35 35	A 0 2 0 2 7 11	Y 0 0 0 0 0 0 0	R 0 0 0 0 0 0 0	W-L-T 4-2-0 5-4-1 2-2-0 0-0-1 5-0-0 17-3-0 33-11-2	PROGRAMS COMPL
HAMILTI Defender / 1987 1988 1989 1990 1991 1993 1994 1995 8 Years HAMM, I	ON, LINDA (Ht.: 5-6 / 1 GP/GS 3/3 8/8 1/1 5/5 7/5 13/11 12/9 23/22 72/64 MIA	A Born: June 270 720 90 379 533 949 890 1837 5671	e 4, 19 G O O O O O I O O I O I I	969 A 0 0 0 0 0 0 1 0 0 1 0 1	Y 0 0 0 0 0 0 2 1 3	R 0 0 0 0 0 0 0 0	W-L-T 2-0-1 3-3-2 0-0-1 5-0-0 6-1-0 11-2-0 11-1-0 19-2-2	HEINRIC Forward / 1986 1987 1988 1989 1990 1991 6 Years HELLMU Defender /	CHS, APRI Ht.: 5-4 / B GP/GS 6/5 10/10 4/3 1/1 5/5 20/19 46/43 JTH, HOLL / Ht.: 5-7 / I GP/GS	L MIN 420 870 320 90 384 1566 3650 .Y Sorn: Mar MIN	27, 19 G 3 7 0 0 6 19 35 35 ch 19 G	A 0 2 0 2 7 11 A	Y 0 0 0 0 0 0 0 0	R 0 0 0 0 0 0 0 0	W-L-T 4-2-0 5-4-1 2-2-0 0-0-1 5-0-0 17-3-0 33-11-2 W-L-T	PROGRAMS COMPE
HAMILTI Defender / 1987 1988 1989 1990 1991 1993 1994 1995 8 Years HAMM, I	ON, LINDA / Ht.: 5-6 / I GP/GS 3/3 8/8 1/1 5/5 7/5 13/11 12/9 23/22 72/64 MIA Ht.: 5-5 / B	A Born: June 270 720 90 379 533 949 890 1837 5671 orn: Marc	e 4, 19 G O O O O I O I Sh 17,	969 A 0 0 0 0 0 1 0 0 1 1 972	Y 0 0 0 0 0 0 2 1 3	R 0 0 0 0 0 0 0 0 0 0 0 0	W-L-T 2-0-1 3-3-2 0-0-1 5-0-0 6-1-0 11-2-0 11-2-0 11-2-2 57-9-6	HEINRIC Forward / 1986 1987 1988 1989 1990 1991 6 Years HELLMU	CHS, APRI Ht.: 5-4 / B GP/GS 6/5 10/10 4/3 1/1 5/5 20/19 46/43 JTH, HOLLI / Ht.: 5-7 / I	L MIN 420 870 320 90 384 1566 3650 .Y Born: Mar	27, 19 G 3 7 0 0 6 19 35 35	A 0 2 0 2 7 11	Y 0 0 0 0 0 0 0	R 0 0 0 0 0 0 0	W-L-T 4-2-0 5-4-1 2-2-0 0-0-1 5-0-0 17-3-0 33-11-2	PROGRAMS COMPETI
HAMILTI Defender / 1987 1988 1989 1990 1991 1993 1994 1995 8 Years HAMM,1 Forward /	ON, LIND/ / Ht: 5-6 / GP/GS 3/3 8/8 1/1 5/5 7/5 13/11 12/9 23/22 72/64 MIA Ht: 5-5 / B GP/GS	A Born: Juna 270 720 90 379 533 949 890 1837 5671 0000: Marc MIN	e 4, 19 G O O O 1 O 1 C 1 C 1 C 1 C 1 C 1 C	969 A 0 0 0 1 0 1 1 972 A	Y 0 0 0 0 0 0 0 2 1 3 Y	R 0 0 0 0 0 0 0 0 0 0 0 0 0	W-L-T 2-0-1 3-3-2 0-0-1 5-0-0 6-1-0 11-2-0 11-1-0 19-2-2 57-9-6 W-L-T	HEINRIC Forward / 1986 1987 1988 1990 1991 6 Years HELLML Defender 1990	CHS, APRI Ht.: 5-4 / B 6/5 10/10 4/3 1/1 5/5 20/19 46/43 JTH, HOLL / Ht.: 5-7 / / GP/GS 1/1	L MIN 420 870 320 90 384 1566 3650 .Y Sorn: Mar MIN	27, 19 G 3 7 0 0 6 19 35 35 ch 19 G	A 0 2 0 2 7 11 A	Y 0 0 0 0 0 0 0 0	R 0 0 0 0 0 0 0 0	W-L-T 4-2-0 5-4-1 2-2-0 0-0-1 5-0-0 17-3-0 33-11-2 W-L-T	PROGRAMS COMPETIT
HAMILTI Defender / 1987 1989 1990 1991 1993 1994 1995 8 Years HAMM,1 Forward / 1987	ON, LIND/ / Ht.: 5-6 / / GP/GS 3/3 8/8 1/1 5/5 7/5 13/11 12/9 23/22 72/64 MIA Ht.: 5-5 / B GP/GS 7/4	A Born: Juni 2700 90 379 533 949 8900 1837 5671 orn: Marc MIN 390	e 4, 19 G O O O O I O O I O O I Sh 17, G O	969 A 0 0 0 0 0 1 1 1972 A 0	Y 0 0 0 0 0 0 0 2 1 3 Y 0	R 0 0 0 0 0 0 0 0 0 0 0 0 0 0	W-L-T 2-0-1 3-3-2 0-0-1 5-0-0 6-1-0 11-2-0 11-1-0 19-2-2 57-9-6 W-L-T 4-2-1	HEINRIC Forward / 1986 1987 1988 1989 1990 1991 6 Years HELLML Defender, 1990 HENRY,	CHS, APRI Ht.: 5-4 / B GP/GS 6/5 10/10 4/3 1/1 5/5 20/19 46/43 JTH, HOLL / Ht.: 5-7 / I GP/GS 1/1 LORI	L orn: Feb. 420 870 320 90 384 1566 3650 .Y Sorn: Mar 90	27, 19 G 3 7 0 0 6 19 35 Ch 19 G 0	964 A 0 2 0 2 7 11 , 1971 A 0	Y 0 0 0 0 0 0 0 0 0 0 0 0	R 0 0 0 0 0 0 0 0	W-L-T 4-2-0 5-4-1 2-2-0 0-0-1 5-0-0 17-3-0 33-11-2 W-L-T	PROGRAMS COMPETITIC
HAMILTI Defender / 1987 1988 1990 1991 1993 1994 1995 8 Years HAMM,1 Forward / 1987 1988	ON, LIND/ / Ht.: 5-6 / / GP/GS 3/3 8/8 1/1 15/5 7/5 13/11 12/9 23/22 72/64 MIA Ht.: 5-5 / B GP/GS 7/4 8/7	A Born: June 270 720 90 379 533 949 890 1837 5671 000: Marc MIN 390 550	e 4, 15 G O O O O O O O O I I Ch 17, G O O	969 A 0 0 0 0 0 0 1 0 0 1 1 972 A 0 0	Y 0 0 0 0 0 0 0 0 0 0 0 2 1 3 3	R 0 0 0 0 0 0 0 0 0 0 0 0 0 0 0	W-L-T 2-0-1 3-3-2 0-0-1 5-0-0 6-1-0 11-1-0 19-2-2 57-9-6 W-L-T 4-2-1 3-3-2	HEINRIC Forward / 1986 1987 1988 1989 1990 1991 6 Years HELLML Defender, 1990 HENRY,	CHS, APRI Ht.: 5-4 / B 6/5 6/5 10/10 4/3 1/1 5/5 20/19 46/43 JTH, HOLL / Ht.: 5-7 1/1 LORI / Ht.: 5-6 / J	L orn: Feb. MIN 420 870 320 90 384 1566 3650 .Y Sorn: Mar 90 Born: Mar	27, 19 6 3 7 0 0 6 19 35 35 ch 19 6 0 0	964 A 0 2 0 2 7 11 A 0 , 1966	Y 0 0 0 0 0 0 0 0 0 0 0 0	R 0 0 0 0 0 0 0 0 0 0 0 0 0	W-L-T 4-2-0 5-4-1 2-2-0 0-0-1 5-0-0 17-3-0 33-11-2 W-L-T 1-0-0	PROGRAMS COMPETITIO
HAMILTI Defender / 1987 1988 1990 1991 1993 1994 1995 8 Years HAMM,1 Forward / 1987 1988	ON, LIND/ / Ht.: 5-6 / / GP/GS 3/3 8/8 1/1 5/5 7/5 13/11 12/9 23/22 72/64 MIA Ht.: 5-5 / B GP/GS 7/4 8/7 1/0	A Born: June 270 90 379 533 949 890 1837 5671 0000 5671 0000 550 550 51	e 4, 15 G O O O O O O O O I I O O I I Ch 17, G O O O O O O O O O O O O O O O O O O	969 A 0 0 0 0 0 1 0 0 1 1 0 1 1 1 972 A 0 0 0	Y 0 0 0 0 0 0 0 0 0 0 0 0 2 1 3 Y 0 1 0	R 0 0 0 0 0 0 0 0 0 0 0 0 0 0 0	W-L-T 2-0-1 3-3-2 0-0-1 5-0-0 6-1-0 11-2-0 11-1-0 19-2-2 57-9-6 W-L-T 4-2-1 3-3-2 0-0-1	HEINRIC Forward / 1988 1988 1989 1991 6 Years HELLMU Defender 1990 HENRY, Defender	CHS, APRI Ht.: 5-4 / B GP/GS 6/5 10/100 4/3 1/1 5/5 20/19 46/43 JTH, HOLL / Ht.: 5-7 / I GP/GS GP/GS GP/GS	L orn: Feb. MIN 420 870 320 90 384 1566 3650 Y Sorn: Man 90 Born: Man MIN	27, 19 G 3 7 0 0 6 19 35 35 ch 19 G 0 vch 20 G	964 A 0 2 0 2 7 11 A 0 , 1971 A 0 , 1976 A	Y 0 0 0 0 0 0 0 0 0 0 0 0 0 0 0 0 0 0 0	R 0 0 0 0 0 0 0 0 0 0 0 0 0 0 0 8	W-L-T 4-2-0 5-4-1 2-2-0 0-0-1 5-0-0 17-3-0 33-11-2 W-L-T 1-0-0 W-L-T	PROGRAMS COMPETITION
HAMILTI Defender / 1987 1989 1990 1991 1995 8 Years HAMM,1 Forward / 1987 1988 1989 1990	ON, LIND/ / Ht.: 5-6 / / GP/GS 3/3 8/8 1/1 5/5 7/5 13/11 12/9 23/22 72/64 WIA Ht.: 5-5 / B GP/GS 7/4 8/7 1/0 5/1	A Born: Juni 270 720 90 533 949 890 1837 5671 orn: Marc MIN 390 550 51 214	e 4, 15 G O O O O O O O O O I I C h 17, G O O O O A	969 A 0 0 0 0 0 0 1 0 0 1 1 0 0 1 1 972 A 0 0 0 2	Y 0 0 0 0 0 0 0 0 0 0 2 1 3 Y 0 1 0 0	R 0 0 0 0 0 0 0 0 0 0 0 0 0 0 0	W-L-T 2-0-1 3-3-2 0-0-1 5-0-0 11-2-0 11-1-0 19-2-2 57-9-6 W-L-T 4-2-1 3-3-2 0-0-1 5-0-0	HEINRIC Forward / 1986 1987 1988 1989 1990 1991 6 Years HELLML Defender , 1990 HENRY, Defender , 1985	CHS, APRI Ht.: 5-4 / B GP/GS 6/5 10/10 4/3 1/1 5/5 20/19 46/43 JTH, HOLL / Ht.: 5-7 / J GP/GS 1/1 LORI / Ht.: 5-6 / I GP/GS 4/4	L orn: Feb. MIN 420 870 320 90 384 1566 3650 .Y Born: Mar 90 Born: Mar MIN 90 Born: Mar	27, 19 G 3 7 0 0 6 19 35 ch 19 G 0 ch 19 G 0 C ch 20 G 0 0	964 A 0 2 7 11 A 0 , 197 A 0 , 1966 A 0	Y 0 0 0 0 0 0 0 0 0 0 0 0 0 0 0 0 0 0 0	R 0 0 0 0 0 0 D R 0 R	W-L-T 4-2-0 5-4-1 2-2-0 0-0-1 5-0-0 17-3-0 33-11-2 W-L-T 1-0-0 W-L-T 0-3-1	PROGRAMS COMPETITIONS
HAMILTI Defender , 1987 1988 1990 1991 1995 8 Years HAMM,1 Forward / 1987 1988 1989 1990	ON, LIND/ / Ht.: 5-6 / / GP/GS 3/3 8/8 1/1 12/9 23/22 72/64 MIA Ht.: 5-5 / B GP/GS 7/4 8/7 1/0 5/1 28/24	A Born: Juni 270 720 90 379 533 949 890 1837 5671 001: Marc MIN 390 550 51 214 4 1933	e 4, 15 G 0 0 0 0 0 0 0 1 0 0 1 1 C h 17, G 0 0 0 1 1 1 1 1 1 1 1 1 1 1 1 1	969 A 0 0 0 0 0 1 0 0 1 1972 A 0 0 0 2 4	Y 0 0 0 0 0 0 0 0 0 0 0 2 1 3 Y 0 1 0 0 2	R 0 0 0 0 0 0 0 0 0 0 0 0 0 0 0 0 0 0 0	W-L-T 2-0-1 3-3-2 0-0-1 5-0-0 6-1-0 11-2-0 11-1-0 19-2-2 57-9-6 W-L-T 4-2-1 3-3-2 0-0-1 5-0-0 21-6-1	HEINRIC Forward / 1986 1987 1988 1990 1991 6 Years HELLMU Defender, 1990 HENRY, Defender, 1985 1986	CHS, APRI Ht.: 5-4 / B 6/5 10/10 4/3 20/19 46/43 JTH, HOLL / Ht.: 5-7 GP/GS 1/1 LORI / Ht.: 5-6 / I 6P/GS 4/4 6/6	L orn: Feb. MIN 420 870 320 90 384 1566 3650 .Y Born: Mar MIN 90 Born: Mar MIN 360 540	27, 19 G 3 7 0 0 6 19 35 35 ch 19 G 0 ch 20 G 0 0 0	a a b b b c c c c c c c c	Y 0 0 0 0 0 0 0 0 0 0 0 0 0 0 0 0 0 0 0	R 0 0 0 0 0 0 D R 0 R 0	W-L-T 4-2-0 5-4-1 2-2-0 0-0-1 5-0-0 17-3-0 33-11-2 W-L-T 1-0-0 W-L-T 0-3-1 4-2-0	PROGRAMS COMPETITIONS
HAMILTI Defender / 1987 1988 1990 1993 1994 1995 8 Years HAMM,1 Forward / 1987 1988 1989 1990 1991	ON, LIND/ / Ht:: 5-6 / / GP/GS 3/3 8/88 1/1 12/9 23/22 72/64 MIA Ht:: 5-5 / B GP/GS 7/4 8/7 1/0 5/1 28/24 2/2	A Born: Juni 270 720 90 379 533 949 890 1837 5671 001:837 5671 001:837 5671 01:837 550 550 550 550 550 550 550 550 550 55	e 4, 19 G 0 0 0 0 0 1 0 0 1 Ch 17, G 0 0 0 4 10 1 1 1 1 1 1 1 1 1 1 1 1 1	969 A 0 0 0 0 0 1 1 0 0 1 1 972 A 0 0 2 4 0	Y 0 0 0 0 0 0 0 0 0 0 0 2 1 3 Y 0 1 0 0 2 0	R 0 0 0 0 0 0 0 0 0 0 0 0 0 0 0 0 0 0 0	W-L-T 2-0-1 3-3-2 0-0-1 5-0-0 6-1-0 11-2-0 19-2-2 57-9-6 W-L-T 4-2-1 3-3-2 0-0-1 5-0-0 21-6-1 0-2-0	HEINRIC Forward / 1986 1987 1988 1989 1991 6 Years HELLML Defender, 1990 HENRY, Defender, 1985 1985 1985	CHS, APRI Ht.: 5-4 / B GP/GS 6/5 10/10 4/3 1/1 5/5 20/19 46/43 JTH, HOLL / Ht.: 5-7 / I GP/GS 1/1 LORI (Ht.: 5-6 / I GP/GS 4/4 6/6 11/11	L orn: Feb. MIN 420 870 320 90 384 1566 3650 .Y Born: Mar MIN 360 540 960	27, 19 G 3 7 0 0 6 19 35 35 ch 19 G 0 Ch 20 G 0 2	a a b b b c b c c c c c c c c	Y 0 0 0 0 0 0 0 0 0 0 0 0 0 0 0 0 0 0 0	R 0 0 0 0 0 0 0 0 0 R 0 0 0	W-L-T 4-2-0 5-4-1 2-2-0 0-0-1 5-0-0 17-3-0 33-11-2 W-L-T 1-0-0 W-L-T 0-3-1 4-2-0 6-4-1	PROGRAMS COMPETITIONS L
HAMILTI Defender / 1987 1988 1990 1991 1995 8 Years HAMM,1 Forward / 1987 1987 1989 1990 1991 1993	ON, LIND/ / Ht.: 5-6 / / GP/GS 3/3 8/8 1/1 12/9 23/22 72/64 MIA 6P/GS 7/4 8/7 1/0 5/1 28/24 2/2 16/16	A Born: Juni 270 720 90 379 533 949 890 1837 5671 000 5671 000 550 550 551 214 1933 1355 1337	e 4, 19 G 0 0 0 0 0 0 0 1 0 0 1 1 ch 17, G 0 0 0 0 1 1 1 1 1 1 1 1 1 1 1 1 1	969 A 0 0 0 0 0 1 0 0 1 1972 A 0 0 2 4 0 4	Y 0 0 0 0 0 0 0 0 0 0 0 2 1 3 Y 0 1 0 0 2 0 0 0	R 0 0 0 0 0 0 0 0 0 0 0 0 0 0 0 0 0 0 0	W-L-T 2-0-1 3-3-2 0-0-1 5-0-0 11-2-0 11-1-0 19-2-2 57-9-6 W-L-T 4-2-1 3-3-2 0-0-1 5-0-0 21-6-1 0-2-0 12-4-0	HEINRIC Forward / 1986 1987 1988 1990 1991 6 Years HELLML Defender, 1990 HENRY, Defender, 1985 1986 1987	CHS, APRI Ht.: 5-4 / B GP/GS 6/5 10/10 4/3 1/1 5/5 20/19 46/43 JTH, HOLL / Ht.: 5-7 / I GP/GS 1/1 LORI CHR 6/6 11/11 7/7	L orn: Feb. MIN 420 870 320 90 384 1566 3650 .Y Born: Mar MIN 90 Born: Mar MIN 360 540 960	27, 19 G 3 7 0 0 0 6 19 35 35 Ch 19 G 0 0 Ch 20 G 0 0 2 1	964 A 0 2 0 2 7 11 A 0 0 1966 A 0 0 0 0 0 0 0 0 0 2 7 11	Y 0 0 0 0 0 0 0 0 0 0 0 0 0 0 0 0 0 0 0	R 0 0 0 0 0 0 0 0 R 0 0 0 0	W-L-T 4-2-0 5-4-1 2-2-0 0-0-1 5-0-0 17-3-0 33-11-2 W-L-T 1-0-0 W-L-T 0-3-1 4-2-0 6-4-1 2-3-2	PROGRAMS COMPETITIONS U.
HAMILTI Defender, 1987 1989 1990 1991 1995 8 Years HAMM,1 Forward / 1987 1988 1989 1990 1991 1992 1993 1994	ON, LIND/ / Ht.: 5-6 / / GP/GS 3/3 8/8 1/1 12/9 23/22 72/64 MIA Ht.: 5-5 / B GP/GS 7/4 8/7 1/0 5/1 28/24 2/2 16/16 9/9	A Born: Juni 270 720 90 379 533 949 890 1837 5671 000 550 550 51 214 1933 135 1337 810	e 4, 19 G 0 0 0 0 0 0 0 1 1 1 1 10 10	969 A 0 0 0 0 0 1 1972 A 0 0 2 4 0 0 2 4 0 4 5	Y 0 0 0 0 0 0 0 0 0 2 1 3 Y 0 1 0 0 2 0 0 2	R 0 0 0 0 0 0 0 0 0 0 0 0 0 0 0 0 0 0 0	W-L-T 2-0-1 3-3-2 0-0-1 5-0-0 6-1-0 11-2-0 11-1-0 19-2-2 57-9-6 W-L-T 4-2-1 3-3-2 0-0-1 5-0-0 21-6-1 0-2-0 12-4-0 8-1-0	HEINRIC Forward / 1986 1987 1990 1991 6 Years HELLMU Defender, 1990 HENRY, Defender, 1985 1986 1987 1987	CHS, APRI Ht.: 5-4 / B GP/GS 6/5 10/10 4/33 1/1 5/5 20/19 46/43 JTH, HOLL / Ht.: 5-7 / I GP/GS 1/1 LORI / Ht.: 5-6 / I GP/GS 4/4 6/6 11/11 7/7 1/1	L orn: Feb. MIN 420 870 320 90 384 1566 3650 3650 90 Y Sorn: Mar MIN 90 Sorn: Mar MIN 360 540 960 630 90	27, 19 G 37 0 0 6 19 35 ch 19 G 0 ch 19 G 0 ch 20 G 0 2 1 0	964 A 0 2 0 2 7 11 A 0 0 0 0 0 0 0 0 0 0 0 0 0	Y 0 0 0 0 0 0 0 0 0 0 0 0 0 0 0 0 0 0 0	R 0 0 0 0 0 0 D R 0 0 0 0 0	W-L-T 4-2-0 5-4-1 2-2-0 0-0-1 5-0-0 17-3-0 33-11-2 W-L-T 1-0-0 W-L-T 0-3-1 4-2-0 6-4-1 2-3-2 0-0-1	PROGRAMS COMPETITIONS U.S.
HAMILTI Defender , 1987 1988 1990 1991 1995 8 Years HAMM,1 Forward / 1987 1988 1989 1990 1991 1992 1993 1994 1995	ON, LIND/ / Ht.: 5-6 / I GP/GS 3/3 8/8 1/1 12/9 23/22 72/64 MIA Ht.: 5-5 / B GP/GS 7/4 8/7 1/0 5/1 28/24 2/2 16/16 9/9 22/22	A Born: Juni 270 720 90 379 533 949 890 1837 5671 01837 5671 01837 550 51 214 1933 135 1337 810 1858	e 4, 15 G 0 0 0 0 0 0 0 1 1 1 1 1 1 1 1 1 1 1 1 1	969 A 0 0 0 0 0 0 1 1 0 0 1 1 972 A 0 0 0 2 4 4 0 0 0 2 4 5 19	Y 0 0 0 0 0 0 0 0 0 0 0 2 1 3 Y 0 0 2 0 0 2 0 0 2 3	R 0 0 0 0 0 0 0 0 0 0 0 0 0 0 0 0 0 0 0	W-L-T 2-0-1 3-3-2 0-0-1 5-0-0 6-1-0 11-1-0 19-2-2 57-9-6 W-L-T 4-2-1 3-3-2 0-0-1 5-0-0 21-6-1 0-2-0 12-4-0 8-1-0 18-2-2	HEINRIC Forward / 1986 1987 1988 1990 1991 6 Years HELLMU Defender, 1990 HENRY, Defender, 1985 1986 1987 1988 1989	CHS, APRI Ht.: 5-4 / B GP/GS 6/5 10/10 4/3 1/1 5/5 20/19 46/43 JTH, HOLL / Ht.: 5-6 / / GP/GS 1/1 LORI / Ht.: 5-6 / / GP/GS 4/4 6/6 11/11 7/7 1/1 4/2	L orn: Feb. MIN 420 870 320 90 384 1566 3650 Y Sorn: Mar MIN 90 Sorn: Mar MIN 360 540 90 200	27, 19 G 37 0 0 6 19 35 ch 19, G 0 ch 20, G 0 0 2 1 0 0 0 2 1 0 0 0 0 0 0 0 0 0 0 0	964 A 0 2 0 2 7 11 A 0 1966 A 0 0 0 0 0 0 0 0 0 0 2 7 11 0 0 2 7 11 0 0 0 0 0 0 0 0 0 0 0 0 0	Y 0 0 0 0 0 0 0 0 0 0 0 0 0 0 0 0 0 0 0	R 0 0 0 0 0 0 0 0 0 0 0 0 0 0 0 0 0 0 0	W-L-T 4-2-0 5-4-1 2-2-0 0-0-1 5-0-0 17-3-0 33-11-2 W-L-T 1-0-0 W-L-T 0-3-1 4-2-0 6-4-1 2-3-2 0-0-1 4-0-0	PROGRAMS COMPETITIONS U.S.I
HAMILTI Defender / 1987 1988 1990 1991 1993 1994 1995 8 Years HAMM,1 Forward / 1987 1987 1987 1989 1990 1991 1992 1993 1994 1995	ON, LIND/ / Ht.: 5-6 / / GP/GS 3/3 8/8 1/1 12/9 23/22 72/64 MIA Ht.: 5-5 / B GP/GS 7/4 8/7 1/0 5/1 28/24 2/2 23/22 16/16 9/9 22/22 23/23	A Born: Junn 270 720 90 379 533 949 890 1837 5671 0rn: Marc 890 550 51 214 1933 135 1337 810 1858 1829	e 4, 15 G 0 0 0 0 0 0 0 1 0 0 1 1 10 10	969 A 0 0 0 0 0 0 1 1972 18	Y 0 0 0 0 0 0 0 0 0 0 0 0 2 1 3 Y 0 0 2 0 0 2 0 0 2 3 2	R 0 0 0 0 0 0 0 0 0 0 0 0 0 0 0 0 0 0 0	W-L-T 2-0-1 3-3-2 0-0-1 5-0-0 11-2-0 11-1-0 19-2-2 57-9-6 W-L-T 4-2-1 3-3-2 0-0-1 5-0-0 21-6-1 0-2-0 12-4-0 8-1-0 18-2-2 21-1-1	HEINRIC Forward / 1986 1987 1988 1990 1991 6 Years HELLMU Defender, 1990 HENRY, Defender, 1985 1985 1985 1987 1988 1989 1990	CHS, APRI Ht.: 5-4 / B GP/GS 6/5 10/10 4/3 1/1 5/5 20/19 46/43 JTH, HOLL (Ht: 5-7 / I GP/GS 1/1 LORI CHL: 5-6 / I GP/GS 4/4 6/6 11/11 7/7 1/1 4/2 7/4	L orn: Feb. MIN 420 870 90 384 1566 3650 .Y Born: Mar MIN 90 Born: Mar MIN 360 540 960 630 90 200 399	27, 19 G 37 0 0 6 19 35 ch 19 G 0 ch 19 G 0 ch 20 G 0 2 1 0	964 A 0 2 0 2 7 11 A 0 0 0 0 0 0 0 0 0 0 0 0 0	Y 0 0 0 0 0 0 0 0 0 0 0 0 0 0 0 0 0 0 0	R 0 0 0 0 0 0 D R 0 0 0 0 0	W-L-T 4-2-0 5-4-1 2-2-0 0-0-1 5-0-0 17-3-0 33-11-2 W-L-T 1-0-0 W-L-T 0-3-1 4-2:0 6-4:1 2-3-2 0-0-1 4-3-0	PROGRAMS COMPETITIONS U.S. HI
HAMILTI Defender / 1987 1989 1990 1991 1995 8 Years HAMM,1 Forward / 1987 1988 1989 1990 1991 1992 1993 1994 1995 1995	ON, LIND/ / Ht.: 5-6 / / GP/GS 3/3 8/8 1/1 12/9 23/22 72/64 MIA 6P/GS 7/4 8/7 1/0 5/1 28/24 2/2 16/16 9/9 22/22 23/23 16/16	A Born: Juni 270 720 90 379 533 949 890 1837 5671 001 8390 550 550 511 1933 135 1337 810 1858 1829 1245	e 4, 15 G 0 0 0 0 0 0 1 0 0 0 1 C D 0 0 1 C 0 0 0 1 C 0 0 0 0 1 C 0 0 0 0 0 0 0 0 0 0 0 0 0	969 A 0 0 0 0 0 0 0 1 10 1	Y 0 0 0 0 0 0 0 0 0 0 0 2 1 3 Y 0 0 2 0 0 2 0 0 2 3	R 0 0 0 0 0 0 0 0 0 0 0 0 0 0 0 0 0 0 0	W-L-T 2-0-1 3-3-2 0-0-1 5-0-0 11-2-0 11-1-0 19-2-2 57-9-6 W-L-T 4-2-1 3-3-2 0-0-1 5-0-0 21-6-1 0-2-0 012-4-0 8-1-0 18-2-2 21-1-1 14-2-0	HEINRIC Forward / 1986 1987 1988 1990 1991 6 Years HELLMU Defender, 1990 HENRY, Defender, 1985 1986 1987 1988 1989	CHS, APRI Ht.: 5-4 / B GP/GS 6/5 10/10 4/3 1/1 5/5 20/19 46/43 JTH, HOLL / Ht.: 5-6 / / GP/GS 1/1 LORI / Ht.: 5-6 / / GP/GS 4/4 6/6 11/11 7/7 1/1 4/2	L orn: Feb. MIN 420 870 320 90 384 1566 3650 Y Sorn: Mar MIN 90 Sorn: Mar MIN 360 540 90 200	27, 19 G 37 0 0 19 35 ch 19, G 0 ch 20, G 0 2 1 0 0 2 1 0 0 0 0 0 0 0 0 0 0 0 0 0	964 A 0 2 0 2 7 11 A 0 1966 A 0 0 0 0 0 0 0 0 0 0 2 7 11 A 0 0 0 2 7 11 A 0 0 0 0 2 7 11 A 0 0 0 0 2 7 11 A 0 0 0 0 0 0 0 0 0 0 0 0 0	Y 0 0 0 0 0 0 0 0 0 0 0 0 0 0 0 0 0 0 0	R 0 0 0 0 0 0 0 0 0 0 0 0 0 0 0 0 0 0 0	W-L-T 4-2-0 5-4-1 2-2-0 0-0-1 5-0-0 17-3-0 33-11-2 W-L-T 1-0-0 W-L-T 0-3-1 4-2-0 6-4-1 2-3-2 0-0-1 4-0-0	PROGRAMS COMPETITIONS U.S. HIS
HAMILTI Defender , 1987 1989 1990 1991 1995 8 Years HAMM,1 Forward / 1987 1988 1989 1990 1991 1992 1993 1994 1995 1996 1997	ON, LIND/ / Ht.: 5-6 / I GP/GS 3/3 8/8 1/1 12/9 23/22 72/64 MIA Ht.: 5-5 / B GP/GS 7/4 8/7 1/0 5/1 28/24 2/2 16/16 9/9 22/22 23/23 16/16 9/9 22/22 23/23 16/16 9/9 22/22 23/23 16/16 9/9 22/22 23/23 16/16 9/9 22/22 23/23 16/16 9/9 22/22 23/23 16/16 9/9 22/22 23/23 16/16 1/0 1/0 1/0 1/0 1/0 1/0 1/0 1/0	A Born: Juni 270 720 90 379 533 949 890 1837 5671 01837 5671 01837 5671 01837 390 550 51 214 41933 135 1337 810 1858 1829 1245	e 4, 15 G 0 0 0 0 0 0 1 0 0 1 1 10 10	969 A 0 0 0 0 0 0 0 1 1072 A 0 0 1 1972 A 0 0 2 4 0 0 2 4 0 0 2 4 0 0 2 4 0 0 2 4 0 0 2 4 0 0 2 4 0 0 2 4 0 0 2 4 0 0 2 4 0 0 2 4 0 0 2 2 0 19 18 6 20	Y 0 0 0 0 0 0 0 0 0 0 2 1 3 Y 0 0 2 0 0 2 3 2 1	R 0 0 0 0 0 0 0 0 0 0 0 0 0 0 0 0 0 0 0	W-L-T 2-0-1 3-3-2 0-0-1 5-0-0 6-1-0 11-2-0 11-1-0 19-2-2 57-9-6 W-L-T 4-2-1 3-3-2 0-0-1 5-0-0 21-6-1 0-2-0 12-4-0 8-1-0 18-2-2 21-1-1 14-2-0 18-1-2	HEINRIC Forward / 1986 1987 1990 1990 1990 HELLMU Defender 1990 HENRY, Defender 1985 1986 1987 1986 1987 1988 1989 1990 1991 7 years	CHS, APRI Ht.: 5-4 / B CP/GS 6/5 10/10 4/3 20/19 20	L orn: Feb. MIN 420 870 320 90 384 1566 3650 Y Born: Man 90 Born: Man 90 Born: Man 90 Born: Man 90 200 540 960 630 90 200 399 3179	27, 19 G 37 0 0 19 35 ch 19, G 0 ch 20, G 0 2 1 0 0 2 1 0 0 0 0 0 0 0 0 0 0 0 0 0	964 A 0 2 0 2 7 11 A 0 1966 A 0 0 0 0 0 0 0 0 0 0 2 7 11 A 0 0 0 2 7 11 A 0 0 0 0 2 7 11 A 0 0 0 0 2 7 11 A 0 0 0 0 0 0 0 0 0 0 0 0 0	Y 0 0 0 0 0 0 0 0 0 0 0 0 0 0 0 0 0 0 0	R 0 0 0 0 0 0 0 0 0 0 0 0 0 0 0 0 0 0 0	W-L-T 4-2-0 5-4-1 2-2-0 0-0-1 5-0-0 17-3-0 33-11-2 W-L-T 1-0-0 W-L-T 0-3-1 4-2:0 6-4:1 2-3-2 0-0-1 4-3-0	PROGRAMS COMPETITIONS U.S. HIST
HAMILTI Defender / 1987 1989 1990 1991 1995 8 Years HAMM,1 Forward / 1987 1988 1989 1990 1991 1992 1993 1994 1995 1995	ON, LIND/ / Ht.: 5-6 / / GP/GS 3/3 8/8 1/1 12/9 23/22 72/64 MIA 6P/GS 7/4 8/7 1/0 5/1 28/24 2/2 16/16 9/9 22/22 23/23 16/16	A Born: Juni 270 720 90 379 533 949 890 1837 5671 001 8390 550 550 511 1933 135 1337 810 1858 1829 1245	e 4, 15 6 0 0 0 0 0 0 0 1 0 0 0 1 0 0 0 1 1 0 0 0 0 1 1 0 0 0 0 0 0 0 0 0 0 0 0 0	969 A 0 0 0 0 0 0 0 1 10 1	Y 0 0 0 0 0 0 0 0 0 0 0 2 1 3 Y 0 0 0 2 3 2 1 1	R 0 0 0 0 0 0 0 R 0 0 0 0 0 0 0 0 0 0 0 0 0 0 0 0 0 0 0	W-L-T 2-0-1 3-3-2 0-0-1 5-0-0 11-2-0 11-1-0 19-2-2 57-9-6 W-L-T 4-2-1 3-3-2 0-0-1 5-0-0 21-6-1 0-2-0 012-4-0 8-1-0 18-2-2 21-1-1 14-2-0	HEINRIC Forward / 1986 1987 1988 1989 1991 6 Years HELLMU Defender 1990 HENRY, Defender 1985 1986 1987 1988 1987 1988 1987 1988 1989 1990 1991 7 years HIGGINS	CHS, APRI Ht.: 5-4 / B GP/GS 6/5 10/10 4/33 1/1 5/5 20/19 46/43 JTH, HOLL / Ht.: 5-7 / I GP/GS 1/1 LORI / Ht.: 5-6 / / GP/GS 4/4 6/6 11/11 7/7 1/1 4/2 7/4 40/35 S, SHANNI	L orn: Feb. MIN 420 870 90 384 1566 3650 .Y Born: Mar MIN 90 Born: Mar MIN 360 540 960 630 900 399 3179 DN	27, 19 6 3 7 0 0 6 19 35 6 0 ch 19 6 0 ch 20 6 0 0 2 2 1 0 0 0 2 3 3	264 A 0 2 0 2 7 11 11 11 11 11 1 11 1 	Y 0 0 0 0 0 0 0 0 0 0 0 0 0 0 0 0 0 0 0	R 0 0 0 0 0 0 0 0 0 0 0 0 0 0 0 0 0 0 0	W-L-T 4-2-0 5-4-1 2-2-0 0-0-1 5-0-0 17-3-0 33-11-2 W-L-T 1-0-0 W-L-T 0-3-1 4-2:0 6-4:1 2-3-2 0-0-1 4-3-0	PROGRAMS COMPETITIONS U.S. HISTO
HAMILTI Defender / 1987 1988 1990 1991 1993 1994 1995 8 Years HAMM,1 Forward / 1987 1987 1987 1988 1989 1990 1991 1992 1993 1994 1995	ON, LIND/ / Ht::5-6 / J GP/GS 3/3 8/8 1/1 12/9 23/22 72/64 MIA MIA GP/GS 7/4 8/7 1/0 5/1 28/24 22/22 16/16 9/9 22/22 23/23 16/16 21/21 26/26	A Born: Junn Born: Junn 270 720 90 379 533 949 890 1837 5671 0rn: Marc MIN 390 550 51 214 1933 135 1337 810 1858 1829 1245 1566 2042	e 4, 15 G 0 0 0 0 0 0 1 0 0 0 0 0 0 0 0 0 0 0 0	969 A 0 0 0 0 0 1 1972 A 0 0 0 2 4 0 0 2 4 0 0 2 4 0 0 0 1 1 1 1 1 1 1 1 1	Y 0 0 0 0 0 0 0 0 0 0 0 2 1 3 Y 0 0 2 0 0 2 3 2 1 1 0	R 0 0 0 0 0 0 0 0 0 0 0 0 0 0 0 0 0 0 0	W-L-T 2-0-1 3-3-2 0-0-1 5-0-0 11-2-0 11-1-0 19-2-2 57-9-6 W-L-T 4-2-1 3-3-2 0-0-1 5-0-0 21-6-1 0-2-0 12-4-0 8-1-0 18-2-2 21-1-1 14-2-0 18-1-2 22-2-2	HEINRIC Forward / 1986 1987 1988 1989 1991 6 Years HELLMU Defender 1990 HENRY, Defender 1985 1986 1987 1988 1987 1988 1987 1988 1989 1990 1991 7 years HIGGINS	CHS, APRI Ht.: 5-4 / B GP/GS 6/5 10/10 4/3 1/1 5/5 20/19 46/43 JTH, HOLL / Ht.: 5-6 / I GP/GS 1/1 LORI CHC 4/4 6/6 11/11 7/7 1/1 4/2 7/4 40/35 S, SHANNIK / / Ht.: 5-5 /	L orn: Feb. MIN 420 870 320 90 384 1566 3650 .Y Born: Mar MIN 90 Born: Mar MIN 360 540 960 630 90 200 399 3179 DN Born: Fe	27, 19 6 3 7 0 6 19 35 ch 19, 6 0 ch 20, 6 0 0 2 1 0 0 2 1 0 0 2 1 0 0 2 1 0 0 0 0 0 0 0 0 0 0 0 0 0	264 A 0 2 2 7 11 A 0 1966 A 0 0 0 0 0 0 0 1968	Y 0 0 0 0 0 0 0 0 0 0 0 0 0 0 0 0 0 0 0	R 0 0 0 0 0 0 0 0 0 0 0 0 0 0 0 0 0 0 0	W-L-T 4-2-0 5-4-1 2-2-0 0-0-1 5-0-0 17-3-0 33-11-2 W-L-T 1-0-0 W-L-T 0-3-1 4-2-0 6-4-1 2-3-2 0-0-1 4-3-0 20-15-5	PROGRAMS COMPETITIONS U.S. HISTOF
HAMILTI Defender / 1987 1988 1990 1991 1995 8 Years HAMM,1 Forward / 1987 1987 1988 1990 1991 1992 1993 1994 1995 1996 1997 1998 1999	ON, LIND/ / Ht: 5-6 / / GP/GS 3/3 8/8 1/1 12/9 23/22 72/64 WIA Ht: 5-5 / B GP/GS 7/4 8/7 1/0 5/1 28/24 2/2 16/16 9/9 22/22 316/16 21/21 26/26 33/29	A Born: Juni Born: Juni 270 720 90 379 533 949 890 1837 5671 000 550 550 551 214 1933 1337 810 1858 1337 810 1858 1829 1245 1566 2042 2511	e 4, 15 G 0 0 0 0 0 0 0 1 0 0 0 0 1 1 1 1 1 1 1 1 1 1 	969 A 0 0 0 0 0 0 0 1 0 0 1 1972 A 0 0 1 1972 4 0 0 2 4 0 0 2 4 0 0 2 4 0 0 2 4 0 0 2 4 0 0 2 4 0 0 2 4 0 0 2 4 0 0 2 4 0 0 2 4 0 18 6 20 16 13	Y 0 0 0 0 0 0 0 0 0 0 0 0 0 0 0 0 1 1 3 3 4 7 9 0 1 0 0 2 2 0 0 0 2 3 2 1 1 1 0 2 2 0 0 0 2 3 2 1 1 1 0 2 2 0 0 0 2 3 2 1 1 1 0 2 2 0 0 0 0 2 3 2 1 1 0 0 2 0 0 0 0 0 0 0 0 0 0 0 0 0 0	R 0 0 0 0 0 0 0 0 0 0 0 0 0 0 0 0 0 0 0	W-L-T 2-0-1 3-3-2 0-0-1 5-0-0 11-1-0 19-2-2 57-9-6 W-L-T 4-2-1 3-3-2 0-0-1 5-0-0 21-6-1 0-2-0 12-4-0 8-1-0 18-2-2 21-1-1 14-2-0 18-1-2 22-2-2 20-5-8	HEINRIC Forward / 1986 1987 1988 1989 1990 1991 6 Years HELLML Defender , 1990 HENRY, Defender , 1985 1986 1987 1988 1989 1990 1991 7 Years HIGGINS Midfielder	CHS, APRI Ht.: 5-4 / B GP/GS 6/5 10/10 4/33 1/1 5/5 20/19 46/43 JTH, HOLL / Ht.: 5-7 / J GP/GS 4/4 6/6 11/11 7/7 1/1 4/2 7/4 4/2 7/4 5,5 S, SHANNIG r / Ht.: 5-5/ GP/GS	L orn: Feb. MIN 420 870 320 90 384 1566 3650 7 Y 300rn: Mar MIN 90 30rn: Mar MIN 360 540 90 200 399 3179 X Forn: Fe MIN	27, 19 6 37 0 19 35 ch 19 6 0 ch 20, 6 0 0 2 1 0 0 2 1 0 0 3 5 ch 20, 6 0 0 2 1 0 0 0 0 0 0 0 0 0 0 0 0 0	264 A 0 2 7 11 A 0 0 2 7 11 A 0 0 0 0 0 0 0 0 0 0 1968 A 0 0 0 2 7 11	Y 0 0 0 0 0 0 0 0 0 0 0 0 0 0 0 0 0 0 0	R 0 0 0 0 0 0 0 0 0 0 0 0 0 0 0 0 0 0 0	W-L-T 4-2-0 5-4-1 2-2-0 0-0-1 5-0-0 17-3-0 33-11-2 W-L-T 1-0-0 W-L-T 0-3-1 4-2-0 6-4-1 2-3-2 0-0-1 4-3-0 4-3-0 4-3-0 4-3-0 4-3-0 4-3-0 4-3-0 4-3-0 4-3-0 4-3-0 4-3-0 4-3-0 4-3-0 4-3-0	PROGRAMS COMPETITIONS U.S. HISTORN
HAMILTI Defender, 1987 1988 1990 1991 1995 8 Years HAMM,1 Forward / 1987 1988 1989 1990 1991 1992 1993 1994 1995 1994 1995 1994 1997 1998 1999 2001	ON, LIND/ / Ht.: 5-6 / / GP/GS 3/3 8/8 1/1 12/9 23/22 72/64 MIA Ht.: 5-5 / B GP/GS 7/4 8/7 1/0 5/1 28/24 2/2 16/16 21/21 26/26 33/29 3/2	A Born: Juni 270 720 90 379 533 949 890 1837 5671 001 830 550 51 214 1933 135 1337 810 1858 1829 1245 1566 2042 2511 170	e 4, 15 G 0 0 0 0 0 0 0 0 1 0 0 0 0 1 G 0 0 0 0 1 G 0 0 0 0 0 0 0 0 0 0 0 0 0	969 A 0 0 0 0 1 1 1972 A 0 0 0 2 4 0 0 2 4 0 0 2 4 0 0 1 1 1 1 1 1 1 1 1	Y 0 0 0 0 0 0 0 0 0 0 0 0 0 0 0 1 1 3 0 0 0 0	R 0 0 0 0 0 0 0 0 0 0 0 0 0 0 0 0 0 0 0	W-L-T 2-0-1 3-3-2 0-0-1 5-0-0 6-1-0 11-2-0 11-1-0 19-2-2 57-9-6 W-L-T 4-2-1 3-3-2 0-0-1 5-0-0 21-6-1 0-2-0 12-6-1 0-2-0 18-2-2 21-1-1 14-2-0 18-2-2 21-1-1 14-2-0 18-1-2 22-2-2 20-5-8 2-0-1	HEINRIC Forward / 1986 1987 1988 1989 1991 6 Years HELLMU Defender, 1990 HENRY, Defender, 1985 1986 1987 1988 1989 1990 1991 7 years HIGGINS Midfielder 1987	CHS, APRI Ht.: 5-4 / B GP/GS 6/5 10/10 4/3 1/1 5/5 20/19 46/43 JTH, HOLL / Ht.: 5-7 / J GP/GS 1/1 LORI / Ht.: 5-6 / J GP/GS 10/10 (J Ht.: 5-5 GP/GS 10/10 (J Ht.: 5-5 (J Ht.: 5-5 () (J Ht.: 5-5 ()	L orn: Feb. MIN 420 870 90 384 1566 3650 .Y Born: Man MIN 90 Born: Man MIN 360 540 960 630 900 399 3179 DN Born: Fe MIN 675	27, 15 6 3 7 0 6 19 35 6 0 5 ch 19 6 0 0 2 2 1 0 0 0 2 3 5 ch 20 , 6 0 0 3 5 ch 20 , 6 0 1 9 3 5 5 6 0 1 9 3 5 6 0 1 9 3 5 6 0 1 9 3 5 6 0 1 9 3 5 6 0 0 1 9 3 5 6 0 0 1 9 3 5 6 0 0 1 9 3 5 6 0 0 0 0 0 1 9 3 5 6 0 0 0 0 0 0 0 0 0 0 0 0 0 0 0 0 0 0	264 A 0 2 7 11 , 197 A 0 , 1968 A 0 0 0 0 0 1968 A 0 0 0 0 1968 A 0 0 0 0 0 0 0 0 0 0 0 0 0	Y 0 0 0 0 0 0 0 0 0 0 0 0 0 0 0 0 0 0 0	R 0 0 0 0 0 0 0 0 0 0 0 0 0 0 0 0 0 0 0	W-L-T 4-2-0 5-4-1 2-2-0 0-0-1 5-0-0 33-11-2 W-L-T 1-0-0 W-L-T 0-3-1 4-2-0 6-4-1 2-3-2 0-0-1 4-3-0 4-3-0 4-3-0 4-3-0 4-3-0 4-3-0 4-3-0 4-3-1	PROGRAMS COMPETITIONS U.S. HISTORY
HAMILTI Defender / 1987 1988 1990 1991 1993 1994 1995 8 Years HAMM,1 Forward / 1987 1987 1987 1988 1989 1990 1991 1992 1993 1994 1995 1995 1995 1996 1997 1998 1999 2000 2001	ON, LIND/ / Ht::5-6 / J GP/GS 3/3 8/8 1/1 12/9 23/22 72/64 MIA Ht::5-5 / B GP/GS 7/4 8/7 1/0 5/1 28/24 22/22 23/23 16/16 21/21 16/16 21/22 16/16 21/22 16/16 21/22 16/16 21/22 16/16 21/22 16/16 21/22 23/23 16/16 21/22 23/23 2	A Born: Junn Born: Junn 270 720 90 949 890 1837 5671 0rn: Marc MIN 390 550 51 214 1933 135 1337 810 1858 1829 1245 1566 2042 2511 170 497	e 4, 15 G 0 0 0 0 0 0 0 0 1 1 Ch 17, G G 0 0 0 0 1 1 1 1 1 1 1 1 1 1 1 1 1	969 A 0 0 0 0 0 1 0 0 0 1 1 1972 A 0 0 0 2 4 0 0 2 4 0 0 2 4 0 0 2 4 0 0 0 0 0 0 0 0 0 0 0 0 0	Y 0 0 0 0 0 0 2 1 3 Y 0 1 0 0 2 0 0 2 3 2 1 1 0 2 0 0 2 0 0 2 3 2 1 1 0 2 0 0 0 2 3 2 1 1 0 2 0 0 0 0 0 0 0 0 0 0 0 0 0 0 0	R 0 0 0 0 0 0 0 R 0 0 0 0 0 0 0 0 0 0 0 0 0 0 0 0 0 0 0	W-L-T 2-0-1 3-3-2 0-0-1 5-0-0 6-1-0 11-2-0 11-1-0 19-2-2 57-9-6 W-L-T 4-2-1 3-3-2 0-0-1 5-0-0 21-6-1 0-2-0 12-4-0 8-1-0 18-2-2 21-1-1 14-2-0 18-2-2 21-1-1 14-2-0 18-2-2 20-5-8 2-0-1 9-0-0	HEINRIC Forward / 1986 1987 1988 1989 1990 1991 6 Years HELLMU Defender, 1990 HENRY, Defender, 1985 1986 1987 1988 1989 1990 7 years HIGGINS Midfieldet 1987 1988	CHS, APRI Ht.: 5-4 / B GP/GS 6/5 10/10 4/3 1/1 5/5 20/19 46/43 JTH, HOLL / Ht.: 5-7 /1 GP/GS 1/1 LORI CHL: 5-6 /1 CP/GS 1/1 7/7 1/1 4/2 7/4 40/35 C, SHANNIG r / Ht.: 5-5 CP/GS 10/17 8/8	L orn: Feb. MIN 420 870 320 90 384 1566 3650 7 Y 300rn: Mar MIN 90 30rn: Mar MIN 360 540 90 200 399 3179 X Forn: Fe MIN	27, 19 6 37 0 19 35 ch 19 6 0 ch 20, 6 0 0 2 1 0 0 2 1 0 0 3 5 ch 20, 6 0 0 2 1 0 0 0 0 0 0 0 0 0 0 0 0 0	264 A 0 2 7 11 A 0 0 2 7 11 A 0 0 0 0 0 0 0 0 0 0 1968 A 0 0 0 2 7 11	Y 0 0 0 0 0 0 0 0 0 0 0 0 0 0 0 0 0 0 0	R 0 0 0 0 0 0 0 0 0 0 0 0 0 0 0 0 0 0 0	W-L-T 4-2-0 5-4-1 2-2-0 0-0-1 5-0-0 17-3-0 33-11-2 W-L-T 1-0-0 W-L-T 0-3-1 4-2-0 6-4.1 2-3-2 0-0-1 4-3-0 20-15-5 W-L-T -3-3-2	PROGRAMS COMPETITIONS U.S. HISTORY &
HAMILTI Defender / 1987 1989 1990 1991 1995 8 Years HAMM,1 Forward / 1987 1988 1989 1990 1991 1992 1993 1994 1995 1996 1997 1998 1997 1998 1997 1998	ON, LIND/ / Ht:: 5-6 / / GP/GS 3/3 8/8 1/1 12/9 23/22 72/64 WIA Ht:: 5-5 / B GP/GS 7/4 8/7 1/0 5/1 28/24 22/22 16/16 9/9 22/22 23/23 16/16 6/16 21/21 26/26 33/29 3/2 9/5 5/17/15	A Born: Juni Born: Juni 270 720 90 90 379 533 949 890 1837 5671 01837 567 01875 567 10875 567 10875 567 10875 567 10875 567 10875 567 10875 567 10875 567 10875 10975 10075 10075 10075 10075 10075 10075 10075 10075 10075 10000000000	e 4, 19 G 0 0 0 0 0 0 0 0 0 0 0 0 0	969 A 0 0 0 0 0 1 1 1972 A 0 0 0 2 4 0 0 2 4 0 0 2 4 0 1 1 8 6 20 1 1 2 5 9 22	Y 0 0 0 0 0 0 0 0 0 0 2 1 1 3 0 2 0 0 0 2 3 2 1 1 0 2 0 0 0 0 0 0 0 0 0 0 0 0 0 0 0	R 0 0 0 0 0 0 0 0 0 0 0 0 0 0 0 0 0 0 0	W-L-T 2-0-1 3-3-2 0-0-1 5-0-0 11-2-0 11-1-0 19-2-2 57-9-6 W-L-T 4-2-1 3-3-2 0-0-1 5-0-0 21-6-1 0-2-0 12-4-0 8-1-0 18-2-2 21-1-1 14-2-0 18-1-2 22-2-2 20-5-8 2-0-1 9-0-0 14-1-2	HEINRIC Forward / 1986 1987 1988 1989 1991 6 Years HELLMU Defender, 1990 HENRY, Defender, 1985 1986 1987 1988 1989 1990 1991 7 years HIGGINS Midfielder 1987	CHS, APRI Ht.: 5-4 / B GP/GS 6/5 10/10 4/3 1/1 5/5 20/19 46/43 JTH, HOLL / Ht.: 5-7 / J GP/GS 1/1 LORI / Ht.: 5-6 / J GP/GS 10/10 (J Ht.: 5-5 GP/GS 10/10 (J Ht.: 5-5 (J Ht.: 5-5 () (J Ht.: 5-5 ()	L orn: Feb. MIN 420 870 90 384 1566 3650 .Y Born: Mar MIN 90 Born: Mar MIN 360 540 960 630 90 200 0399 3179 DN 'Born: Fe MIN 675 720	27, 15 6 3 7 0 0 6 19 35 6 0 0 ch 19, 6 0 0 ch 20, 6 0 0 2 1 1 0 0 0 3 s 5 ch 19, 6 0 0 3 s 5 ch 19, 6 0 0 19 s 5 ch 19, 6 0 0 0 0 0 0 0 0 0 0 0 0 0 0 0 0 0 0	364 A 0 2 0 2 7 11 A 0 1968 A 0 0 0 0 0 0 0 0 1 1968 A 0 1 1968 A 0 0 0 1 1 1 1 1 1 1 1	Y 0 0 0 0 0 0 0 0 0 0 0 0 0 0 0 0 0 0 0	R 0 0 0 0 0 0 0 0 0 0 0 0 0 0 0 0 0 0 0	W-L-T 4-2-0 5-4-1 2-2-0 0-0-1 5-0-0 33-11-2 W-L-T 1-0-0 W-L-T 0-3-1 4-2-0 6-4-1 2-3-2 0-0-1 4-3-0 4-3-0 4-3-0 4-3-0 4-3-0 4-3-0 4-3-0 4-3-1	PROGRAMS COMPETITIONS U.S. HISTORY & II
HAMILTI Defender / 1987 1989 1990 1991 1995 8 Years HAMM,1 Forward / 1987 1988 1989 1990 1991 1992 1993 1994 1995 1996 1997 1998 1997 1998 1997 1998	ON, LIND/ / Ht.: 5-6 / / GP/GS 3/3 8/8 1/1 12/9 23/22 72/64 MIA Ht.: 5-5 / B GP/GS 7/4 8/7 16/16 21/21 26/26 33/29 9/9 22/22 23/23 16/16 21/21 26/26 33/29 3/2 9/5 17/15 17/15 17/15	A Born: Juni Born: Juni 270 720 90 90 90 379 533 949 890 1837 5671 000 550 511 10858 10857 10857 507 511 10857 511 10857 511 10857 511 10857 511 10857 511 10857 511 10857 511 10857 511 10857 512 10857 512 10857 512 10857 512 10857 512 10857 512 10857 512 10857 512 10857 512 10857 512 10857 512 10857 512 10857 512 10857 10957 10057 100	e 4, 19 G 0 0 0 0 0 0 0 0 0 0 0 0 0	969 A 0 0 0 0 0 1 1 1972 A 0 0 0 2 4 0 0 2 4 0 0 2 4 0 1 1 8 6 20 1 1 2 5 9 22	Y 0 0 0 0 0 2 1 3 Y 0 1 0 0 2 3 2 1 1 0 2 0 0 0 5	R 0 0 0 0 0 0 0 R 0 0 0 0 0 0 0 0 0 0 0 0 0 0 0 0 0 0 0	W-L-T 2-0-1 3-3-2 0-0-1 5-0-0 6-1-0 11-2-0 11-1-0 19-2-2 57-9-6 W-L-T 4-2-1 3-3-2 0-0-1 5-0-0 21-6-1 0-2-0 12-4-0 8-1-0 18-2-2 21-1-1 14-2-0 18-1-2 20-5-8 2-0-1 9-0-0 14-1-2	HEINRIC Forward / 1986 1987 1988 1989 1990 1991 6 Years HELLML Defender , 1990 HENRY, Defender , 1985 1986 1987 1988 1989 1990 1991 7 Years HIGGINS Midfielder 1987 1988	CHS, APRI Ht.: 5-4 / B GP/GS 6/5 10/10 4/33 1/1 5/5 20/19 46/43 JTH, HOLL / Ht.: 5-7 / I GP/GS 1/1 LORI / Ht.: 5-6 / I 7/1/ 4/2 7/4 40/35 S, SHANNIC / Htt.: 5-5 10/7 8/18 1/1 8/12 1/1 1/1 1/1 1/1 1/1 1/1 1/1	L orn: Feb. MIN 420 870 320 90 384 1566 3650 .Y Born: Mar MIN 90 Born: Mar MIN 360 540 90 200 399 3179 DN Born: Fe MIN 675 720 90	27, 19 6 3 7 0 6 19 35 6 0 ch 19 6 0 ch 20 6 0 0 2 1 0 0 3 5 ch 20 6 0 0 2 1 0 0 6 0 0 1 9 3 5 6 0 0 1 9 3 5 6 0 0 0 1 9 3 5 6 0 0 0 1 9 3 5 6 0 0 0 1 9 3 5 6 0 0 0 0 0 1 9 3 5 6 0 0 0 0 0 0 0 0 0 0 0 0 0	364 A 0 2 0 2 7 11 A 0 1968 A 0 0 0 0 0 1968 A 0 0 0 0 0 0 0 0 1 1971 1 1 1 1 1 1 1 	Y 0 0 0 0 0 0 0 0 0 0 0 0 0 0 0 0 0 0 0	R 0 0 0 0 0 0 0 0 0 0 0 0 0 0 0 0 0 0	W-L-T 4-2-0 5-4-1 2-2-0 0-0-1 5-0-0 17-3-0 33-11-2 W-L-T 1-0-0 W-L-T 0-3-1 4-2-0 6-4-1 2-3-2 0-0-1 4-0-0 4-3-0 20-15-5 W-L-T 6-3-1 3-3-2 0-0-1	PROGRAMS COMPETITIONS U.S. HISTORY & IN
HAMILTI Defender / 1987 1989 1990 1991 1995 8 Years HAMM,1 Forward / 1987 1988 1989 1990 1991 1992 1993 1994 1995 1996 1997 1998 1997 1998 1997 1998	ON, LIND/ / Ht.: 5-6 / / GP/GS 3/3 8/8 1/1 12/9 23/22 72/64 MIA Ht.: 5-5 / B GP/GS 7/4 8/7 16/16 21/21 26/26 33/29 9/9 22/22 23/23 16/16 21/21 26/26 33/29 3/2 9/5 17/15 17/15 17/15	A Born: Juni Born: Juni 270 720 90 90 90 379 533 949 890 1837 5671 000 550 511 10858 10857 10857 507 511 10857 511 10857 511 10857 511 10857 511 10857 511 10857 511 10857 511 10857 511 10857 512 10857 512 10857 512 10857 512 10857 512 10857 512 10857 512 10857 512 10857 512 10857 512 10857 512 10857 512 10857 512 10857 10957 10057 100	e 4, 19 G 0 0 0 0 0 0 0 0 0 0 0 0 0	969 A 0 0 0 0 0 1 1 1972 A 0 0 0 2 4 0 0 2 4 0 0 2 4 5 9 22	Y 0 0 0 0 0 2 1 3 Y 0 1 0 0 2 3 2 1 1 0 2 0 0 0 5	R 0 0 0 0 0 0 0 R 0 0 0 0 0 0 0 0 0 0 0 0 0 0 0 0 0 0 0	W-L-T 2-0-1 3-3-2 0-0-1 5-0-0 6-1-0 11-2-0 11-1-0 19-2-2 57-9-6 W-L-T 4-2-1 3-3-2 0-0-1 5-0-0 21-6-1 0-2-0 12-4-0 8-1-0 18-2-2 21-1-1 14-2-0 18-1-2 20-5-8 2-0-1 9-0-0 14-1-2	HEINRIC Forward / 1986 1987 1988 1990 1990 1990 6 Years HELLMU Defender. 1990 HENRY, Defender. 1985 1986 1987 1988 1989 1990 7 years HIGGINS Midfielder 1987 1988 1989	CHS, APRI Ht.: 5-4 / B GP/GS 6/5 10/10 4/33 1/1 5/5 20/19 46/43 1/1 5/5 20/19 46/43 1/1 GP/GS 1/1 LORI / Ht.: 5-6 / J GP/GS 4/4 6/6 11/11 7/7 1/1 4/2 7/4 40/35 S, SHANNI / Ht.: 5-5 / GP/GS 10/7 8/8 10/7 8/8 10/7 8/8 10/7 8/8 10/7 8/8 10/7 8/8 10/7 8/8 10/7 8/8 10/7 8/8 10/7 8/8 10/7 8/8 10/7 8/8 10/7 8/8 10/7 8/8 10/7 8/8 10/7 8/8 10/7 8/8 10/7 8/8 10/7 8/8 10/7 10/	L orn: Feb. MIN 420 870 320 90 384 1566 3650 200 300 540 900 200 309 3179 DN Forn: Fe MIN 675 720 90 489	27, 15 6 3 7 0 6 19 35 ch 19 6 0 0 ch 20, 6 0 0 2 1 0 0 0 3 5 ch 19, 6 0 0 2 1 0 0 0 1 9 5 5 ch 19, 6 0 0 0 1 9 5 5 ch 19, 6 0 0 0 1 9 5 5 ch 19, 6 0 0 0 0 1 9 5 5 ch 19, 6 0 0 0 0 0 0 0 0 0 0 0 0 0	364 A 0 2 2 0 2 7 7 11 11 , 1977 A 0 , 1966 A 0 0 0 0 0 0 0 0 0 0 0 0 0 0 0 0 0 2 2 7 7 7 11	Y 0 0 0 0 0 0 0 0 0 0 0 0 0 0 0 0 0 0 0	R 0 0 0 0 0 0 0 0 0 0 0 0 0 0 0 0 0 0 0 0 0 0 0 0 0 0 0 0 0 0 0 0 0	W-L-T 4-2-0 5-4-1 2-2-0 0-0-1 5-0-0 17-3-0 33-11-2 W-L-T 1-0-0 W-L-T 0-3-1 4-2-0 6-4-1 2-3-2 0-0-1 4-0-0 4-3-0 4-3-0 4-3-5 W-L-T 6-3-1 3-3-2 0-0-1 6-0-0	PROGRAMS COMPETITIONS U.S. HISTORY & INFI

7/2/20 6:14 AM

113

ALL-TIME PLAYER REGISTER

۲

-	HINKLE, J								KAI, NAT							
	Defender /								Forward / I							
	0015	GP/GS	MIN	G	A	Y	R	W-L-T	2006	GP/GS	MIN	G	A	Y	R	
	2015 2016	4/0 4/1	155 165	0	0 0	0	0 0	2-1-1 4-0-0	2006	17/4 18/4	710 570	6 2	2 3	1 1	0 0	
	2 Years	8/1	320	0	0	0	0	6-1-1	2007	28/20	1594	15	8	1	0	
- K								0-1-1	2008	4/2	219	1	0	0	0	
, , , , , , , , , , , , , , , , , , ,	HOLIDAY						/)		4 Years	67/30	3093	24	13	3	Ő	
-	Midfielder		Born: Se MIN	pt. 30 G	,	γ Υ		W I T			TINIA					
	2007	GP/GS 2/1	54	1	A 0	т 0	R 0	W-L-T 1-0-1	KAUFMA							
	2007	14/3	501	2	2	1	Ő	14-0-0	Forward / I					v		
	2009	3/0	87	1	2	Ō	ŏ	3-0-0	1993	GP/GS 2/0	MIN 59	G 1	A 0	Y 0	R 0	
	2010	13/6	707	7	2	1	Ō	12-0-1	1995	2/0	59	1	0	0	0	
	2011	19/13	1090	5	5	1	0	12-3-4	KELLER,	RETH						
	2012	31/24	2131	2	11	1	0	27-1-3	Midfielder	02						
	2013	12/10	876	3	6	0	0	10-0-2		GP/GS	MIN	G	Α	Y	R	
	2014	20/19	1550	2	3	3	0	15-1-4	1999	1/0	23	1	0	0	0	
	2015	19/17	1468	1	6	2	0	15-1-3								
	9 Years	133/93	8464	24	37	9	0	109-6-18	KELLER,							
	HORAN, L	INDSEY							Forward / I	It.: 5-4 / B GP/GS	orn: Marc MIN	h 24, G	1975 A	Y	R	
	Midfielder						_		1995	9/2	294	1	А 1	т 0	к 0	
	0010	GP/GS	MIN	G	A	Y	R	W-L-T	1997	14/5	626	3	4	1	Ő	
	2013	2/0	40	0	1	0	0	2-0-0	1998	23/7	964	14	1	Ô	Õ	
	2015 2016	4/3 24/14	294 1195	1 2	3 5	1	0	3-1-0 21-0-3	3 Years	46/14	1884	18	6	1	0	
	2010	13/6	733	1	4	1	0	9-3-1								
	2018	19/16	1298	3	8	Ō	Ő	17-0-2	KESTER,							
	2019	16/12	986	5	4	3	ŏ	15-1-0	Forward / I						_	
	6 Years	78/51	4546	12	25	6	0	67-5-6	0000	GP/GS	MIN	G	A	Y 0	R 0	
	HUCLES,								2000	3/3	180	3	1	0	0	
Ш	Midfielder			v 5. 1	978				KLINGEN	IBERG, M	EGAN					
		GP/GS	MIN	G	A	Y	R	W-L-T	Defender /				88			
5	2002	9/2	441	1	2	0	0	9-0-0		GP/GS	MIN	G	Α	Y	R	
Б	2003	15/6	701	0	0	0	0	11-1-3	2011	2/0	22	0	0	0	0	
	2004	21/8	923	4	2	0	0	17-1-3	2013	4/3	257 1325	0	0	0	0	
	2005	7/3	275	0	0	0	0	7-0-0	2014 2015	18/17 26/23	1325	1 2	0 1	0 0	0 0	
	2006 2007	7/4 11/4	393 348	0	0 0	0	0	7-0-0 8-0-3	2015	20/23	1562	0	4	1	0	
	2007	32/15	1875	8	1	0	0	29-1-2	2010	4/4	225	0	1	Ō	0	
MEDI	2009	7/6	517	0	Ō	Ő	õ	6-0-1	6 Years	74/65	5361	3	6	1	Ō	
	8 Years	109/48	5473	13	5	Ō	Ō	94-3-12								
AM	HUERTA,	SOFIA							KLUEGEL		D N		1070			
	Defender /		Born: Dec.	14. 1	992				Midfielder	/ Ht.: 5-3 / GP/GS	MIN	v. 11, G	19/9 A	Y	R	
		GP/GS	MIN	G	Α	Y	R	W-L-T	2000	3/2	211	0	1	ò	0	
1.1	2017	3/1	156	0	1	0	0	3-0-0	2001	10/6	693	0	0	Ō	0	
	2018	4/1	153	0	0	0	0	4-0-0	2002	7/2	329	1	0	0	0	
	2 Years	7/2	309	0	1	0	0	7-0-0	2003	4/1	172	0	0	0	0	
NO	HUIE, LIN								4 Years	24/11	1405	1	1	0	0	
Ē	Defender /						_		KRAMAR	Z. NANC	Y					
	0005	GP/GS	MIN	G	A	Y	R	W-L-T	Midfielder			rch 3,	, 197 1	1		
	2005	1/0	16	0	0	0	0	1-0-0		GP/GS	MIN	G	Α	Y	R	
	HUFFMA								1993	6/3	343	1	0	0	0	
	Midfielder								KRAUS,	ANNA						
Ä	2010	GP/GS	MIN	G	A	Y 0	R 0	W-L-T	Defender /		Born: July	29. 1	980			
	2010	1/0	45	0	0	0	0	0-0-1		GP/GS	MIN	G	A	Y	R	
\geq	IRIZARRY	(, PATTY							2000	1/0	23	0	0	0	0	
0	Defender /								2001	5/4	371	0	0	0	0	
		GP/GS	MIN	G	A	Y	R	W-L-T	2 Years	6/4	394	0	0	0	0	
	1987 1988	1/0 1/1	30	0	0	0	0 0	1-0-0 1-0-0	KRIEGER							
9	2 Years	2/1	90 1 20	0 0	0 0	0	0	2-0-0	Defender /		ulv 28 1	984				
8						Ŭ	Ũ	200	Berender /	GP/GS	MIN	G	Α	Y	R	
X	JOBSON,								2008	2/2	180	0	0	0	0	
	Midfielder								2010	8/4	447	0	0	0	0	
- 111	2005	GP/GS	MIN	G	A	Y	R	W-L-T	2011	16/16	1341	0	2	0	0	
	2005 2006	2/1 11/3	91 471	0 0	0 0	0 1	0 0	1-0-1 9-0-2	2012	1/1	42	0	1	0	0	
5	2000	4/1	72	0	0	0	0	3-0-2	2013 2014	10/9	776 1596	1	0 3	1 0	0 0	
ð	3 Years	17/5	634	Ő	Ő	1	Ő	13-0-4	2014 2015	20/18 22/18	1596 1580	0	3	0	0	
3									2015	17/7	792	0	0	1	0	
	JONES, L Defender /		Corn. Oot	15 1	060				2017	2/1	135	0	Ō	0	0	
Q	Deletituet /	GP/GS	MIN	15, I G	969 A	Y	R	W-L-T	2019	6/2	292	0	0	0	0	
U.S. SOCCER 2020	1992	1/1	90	0	0	0	0	0-1-0	10 Years	104/78	7181	1	8	2	0	

W-L-T 15-0-2 14-0-4 25-1-2 3-0-1 57-1-9

> W-L-T 2-0-0

> W-L-T 1-0-0

W-L-T 9-0-0 12-2-0 20-1-2 41-3-2

> W-L-T 2-0-1

W-L-T 2-0-0 4-0-0 11-3-4 20-2-4 18-0-2 4-0-0 59-5-10

> W-L-T 2-1-0 3-5-2 5-1-1 2-1-1 12-8-4

> > W-L-T 6-0-0

> > W-L-T 1-0-0 1-4-0 2-4-0

W-L-T 2-0-0 7-0-1 10-2-4 1-0-0 8-0-2 13-2-5 18-2-2 15-0-2 1-1-0 6-0-0 81-7-16

	JENNIFER							LINDSE	/ -							C
Midfielde	r / Ht.: 5-2 / GP/GS	Born: Se MIN	ept. 5, G	1974 A	Ŷ	R	W-L-T	Midfielde	r / Ht.: 5-5 / GP/GS	Born: Ma MIN	arch 1 G	9, 19 A	80 Y	R	W-L-T	9
1992	1/0	45	0	0	0	n	0-1-0	2005	1/0	28	0	0	0	n	1-0-0	
1993	2/1	55	ŏ	ŏ	õ	ŏ	1-1-0	2010	13/6	741	ŏ	7	2	õ	12-0-1	
1994	9/4	472	1	0	0	Ō	8-1-0	2011	10/3	446	0	0	0	0	9-1-0	
1995	9/1	251	0	Ō	Ō	Ō	8-1-0	2012	6/2	283	1	0	Ō	Ō	5-0-1	
2001	2/1	103	1	Ō	Ō	Ō	0-1-1	2013	1/0	6	0	Ō	Ō	Ō	1-0-0	
5 Years	23/7	926	2	0	0	0	17-5-1	5 Years	31/11	1504	1	7	2	0	28-1-2	\leq
																2
LAVELL		D		1005	-			LLOYD,		Dame Ind	. 10					
Midfielde	r / Ht.: 5-4 / GP/GS				γ γ	R	W-L-T	Midfielde	r / Ht. 5-8 / GP/GS	Born: Jul		1982 A	Y	R	W-L-T	
2017	6P/63 7/7	MIN 477	G 2	A 1	0	к 0	5-2-0	2005	2/0	72	G	а 0	0	к 0	2-0-0	S
2017 2018	13/9	687	4	1	0	0	5-2-0 12-0-1	2005	19/13	1139	1	2	1	0	2-0-0	H
2018	18/17	1188	4	4	0	0	12-0-1	2008	23/13	1383	9	3	3	0	18-1-4	3
3 Years	38/33	2352	10	6	0	Ő	32-2-4	2008	35/35	2781	9	9	2	0	33-1-1	¥
								2009	6/5	485	0	0	0	0	5-0-1	RY
	BET, AMY				_			2010	15/14	1177	3	5	3	0	13-1-1	
Defender	/ Ht.: 5-6 / E							2011	19/19	1654	6	3	3 1	0	12-3-4	
2004	GP/GS 6/4	MIN 439	G	A 1	Υ 1	R 0	W-L-T 6-0-0	2012 2013	32/27 11/9	2441 768	15 3	1 1	2	0 1	28-1-3 10-0-1	
2004	4/3	439 288	0	0	0	0	3-0-1	2013	23/23	2043	15	8	2	0	15-5-3	9
2005	13/9	200 818	0	0	0	0	10-0-3	2014	26/24	2043	18	5	2	0	20-2-4	Z
2000	4/4	315	0	0	0	0	4-0-0	2015	21/20	1644	17	11	1	0	19-0-2	
2010	17/17	1439	Ő	Ő	1	Ő	14-1-2	2017	14/8	652	2	2	1	0	10-3-1	
2011	12/11	904	Ő	Ő	1	0	7-3-4	2018	19/5	789	7	0	Ō	0	17-0-2	0
2012	28/27	2041	Ő	Ő	Ô	0	24-1-3	2019	23/9	974	16	5	2	0	19-1-3	Č
7 Years	84/75	6244	0	1	3	0	68-5-13	15 Years	288/224	20075	121	55	23	1	237-18-33	
	(, SYDNE)	,							N, JOANN	٨						Ē
	Ht.: 5-7 / B		7 19	an					r / Ht.: 5-5 /		no 16	1983	,			
i oi wai u /	GP/GS	MIN	7, 13. G	A	Y	R	W-L-T	Minuficiac	GP/GS	MIN	G IC IC,	A	Ŷ	R	W-L-T	
2011	1/0	5	õ	Ő	ò	Ö	0-1-0	2001	4/2	168	ō	0	1	0	1-3-0	
2012	27/0	517	14	1	1	Ō	23-1-3	2006	3/1	106	0	0	0	0	3-0-0	2
2013	15/9	835	10	4	2	0	12-0-3	2007	2/0	26	0	0	0	0	1-0-1	
2014	21/15	1308	9	5	1	1	15-2-4	3 Years	9/-3	300	0	0	1	0	5-3-1	
2015	11/4	468	2	2	0	0	8-0-3		=							_
2017	2/0	31	0	0	0	0	2-0-0	MACE, H					_			
6 Years	77/28	3164	35	12	4	1	60-4-13	Defender	/ Ht.: 5-7 / I	Dorn, Moi	rah 21	100	7			
o rears	11120	3104	35	12	4			Derender						р	WIT	
			55	12	-			2018	GP/GS 3/1	MIN 137	G 0	, 133 A 0	Υ 0	R 0	W-L-T 3-0-0	Ő
LEWANI	DOWSKI, (/ Ht.: 5-7 / F	GINA			-			2018	GP/GS 3/1	MIN 137	G	A	Y			OGR
LEWANI Defender /	DOWSKI, (/ Ht.: 5-7 / E GP/GS	GINA Born: Apri MIN	il 13, G	1985 A	Y	R	W-L-T	2018 MacMIL	GP/GS 3/1 .LAN, SHA	MIN 137 NNON	G O	A 0	Y			OGRA
LEWANI	DOWSKI, (/ Ht.: 5-7 / F	GINA Born: Apri	il 13,	1985	-			2018 MacMIL	GP/GS 3/1 LAN, SHA Ht.: 5-5 / B	MIN 137 NNON orn: Oct.	G 0 7, 197	A 0 74	Y 0	0	3-0-0	OGRAM
LEWANI Defender 2015	DOWSKI, (/ Ht.: 5-7 / E GP/GS	GINA Born: Apri MIN	il 13, G	1985 A	Y	R	W-L-T	2018 MacMIL	GP/GS 3/1 .LAN, SHA	MIN 137 NNON	G O	A 0	Y			OGRAMS
LEWANI Defender 2015 LILLY, K	DOWSKI, (/ Ht.: 5-7 / F GP/GS 1/0 RISTINE r / Ht.: 5-4 /	GINA Born: Apri MIN 17	il 13, G O Iy 22,	1985 A 0 1971	Y 0	R 0	W-L-T 1-0-0	2018 MacMIL Forward / 1993 1994	GP/GS 3/1 LAN, SHA Ht.: 5-5 / B GP/GS 1/1 6/4	MIN 137 NNON orn: Oct. MIN 90 371	G 0 7, 197 G 0 1	A 0 74 A 0 1	Y 0 Y 0 0	0 R 0 0	3-0-0 W-L-T 1-0-0 5-1-0	OGRAMS
LEWANI Defender 2015 LILLY, K Midfielder	DOWSKI, (/ Ht.: 5-7 / F GP/GS 1/0 RISTINE r / Ht.: 5-4 / GP/GS	GINA Born: Apri MIN 17 Born: Ju MIN	il 13, G O Iy 22, G	1985 A O 1971 A	Y 0 Y	R O R	W-L-T 1-0-0 W-L-T	2018 MacMIL Forward / 1993 1994 1995	GP/GS 3/1 LAN, SHA Ht.: 5-5 / B GP/GS 1/1 6/4 1/0	MIN 137 NNON orn: Oct. MIN 90 371 11	G 0 7, 197 G 0 1 0	A 0 74 A 0 1 0	Y 0 Y 0 0 0	0 R 0 0	3-0-0 W-L-T 1-0-0 5-1-0 1-0-0	OGRAMS C
LEWANI Defender 2015 LILLY, K Midfielder 1987	DOWSKI, (/ Ht.: 5-7 / F GP/GS 1/0 RISTINE r / Ht.: 5-4 / GP/GS 7/7	BINA Born: Apri MIN 17 Born: Ju MIN 600	il 13, G O Iy 22, G 1	1985 A 0 1971 A 1	Y 0 Y 0	R 0 R 0	W-L-T 1-0-0 W-L-T 4-2-1	2018 MacMIL Forward / 1993 1994 1995 1996	GP/GS 3/1 LAN, SHA Ht.: 5-5 / B GP/GS 1/1 6/4 1/0 21/18	MIN 137 NNON orn: Oct. MIN 90 371 11 1401	G 0 7, 197 G 0 1 0 8	A 0 74 A 0 1 0 4	Y 0 Y 0 0 0 0	0 R 0 0 0	3-0-0 W-L-T 1-0-0 5-1-0 1-0-0 19-0-2	OGRAMS CO
LEWANI Defender 2015 LILLY, K Midfielder 1987 1988	DOWSKI, (/ Ht.: 5-7 / F GP/GS 1/0 RISTINE r / Ht.: 5-4 / GP/GS 7/7 8/7	BINA Born: Apri MIN 17 Born: Ju Born: Ju MIN 600 640	il 13, G O Iy 22, G 1 O	1985 A 0 1971 A 1 2	Y 0 Y 0 0	R 0 R 0 0	W-L-T 1-0-0 W-L-T 4-2-1 3-3-2	2018 MacMIL Forward / 1993 1994 1995 1996 1997	GP/GS 3/1 LAN, SHA Ht.: 5-5 / B GP/GS 1/1 6/4 1/0 21/18 11/11	MIN 137 NNON orn: Oct. MIN 90 371 11 1401 982	G 0 7, 197 G 0 1 0 8 4	A 0 74 A 0 1 0 4 7	Y 0 0 0 0 0 1	0 R 0 0 0 0	3-0-0 W-L-T 1-0-0 5-1-0 1-0-0 19-0-2 9-2-0	OGRAMS CON
LEWANI Defender 2015 LILLY, K Midfielder 1987 1988 1990	DOWSKI, (/ Ht.: 5-7 / E GP/GS 1/0 RISTINE r / Ht.: 5-4 / GP/GS 7/7 8/7 6/6	BINA Born: Apri 17 Born: Jui MIN 600 640 444	il 13, G O Iy 22, G 1 0 1	1985 A 0 1971 A 1 2 3	Y 0 Y 0 0 0	R 0 R 0 0	W-L-T 1-0-0 W-L-T 4-2-1 3-3-2 6-0-0	2018 MacMIL Forward / 1993 1994 1995 1996 1997 1998	GP/GS 3/1 LAN, SHA Ht.: 5-5 / B GP/GS 1/1 6/4 1/0 21/18 11/11 24/14	MIN 137 NNON orn: Oct. MIN 90 371 11 1401 982 1321	G 0 7, 197 G 0 1 0 8 4 1	A 0 74 A 0 1 0 4 7 3	Y 0 0 0 0 0 1 2	0 R 0 0 0 0 0	3-0-0 W-L-T 1-0-0 5-1-0 1-0-0 19-0-2 9-2-0 21-1-2	OGRAMS COMI
LEWANI Defender, 2015 LILLY, K Midfielder 1987 1988 1990 1991	DOWSKI, (/ Ht.: 5-7 / E GP/GS 1/0 RISTINE r / Ht.: 5-4 / GP/GS 7/7 8/7 6/6 27/26	BINA Born: Apri 17 Born: Jul MIN 600 640 444 2156	il 13, G O ly 22, G 1 0 1 7	1985 A 0 1971 A 1 2 3 12	Y 0 0 0 0 0	R 0 R 0 0 0 0	W-L-T 1-0-0 W-L-T 4-2-1 3-3-2 6-0-0 20-6-1	2018 MacMIL Forward / 1993 1994 1995 1996 1997 1998 1999	GP/GS 3/1 LAN, SHA Ht: 5-5 / B GP/GS 1/1 6/4 1/0 21/18 11/11 24/14 26/10	MIN 137 NNON orn: Oct. MIN 90 371 11 1401 982 1321 1280	G 0 7, 197 G 0 1 0 8 4 1 8	A 0 74 A 0 1 0 4 7 3 12	Y 0 0 0 0 0 1 2 0	0 R 0 0 0 0 0 0	3-0-0 W-L-T 1-0-0 5-1-0 19-0-2 9-2-0 21-1-2 22-2-2	OGRAMS COMPI
LEWANI Defender, 2015 LILLY, K Midfielder 1987 1988 1990 1991 1993	DOWSKI, (/ Ht.: 5-7 / E GP/GS 1/0 RISTINE r / Ht.: 5-4 / GP/GS 7/7 8/7 6/6 27/26 16/15	BINA Born: Apri MIN 17 Born: Jul MIN 600 640 444 2156 1305	il 13, G 0 ly 22, G 1 0 1 7 9	1985 A 0 1971 A 1 2 3 12 2	Y 0 0 0 0 0 0	R 0 0 0 0 0 0	W-L-T 1-0-0 W-L-T 4-2-1 3-3-2 6-0-0 20-6-1 12-4-0	2018 MacMIL Forward / 1993 1994 1995 1996 1997 1998 1999 2000	GP/GS 3/1 LAN, SHA Ht.: 5-5 / B GP/GS 1/1 6/4 1/0 21/18 11/11 24/14 26/10 35/29	MIN 137 NNON orn: Oct. MIN 90 371 11 1401 982 1321 1280 2378	G 0 7, 197 G 0 1 0 8 4 1 8 12	A 0 74 A 0 1 0 4 7 3 12 11	Y 0 0 0 0 0 1 2 0 2	0 R 0 0 0 0 0 0 0	3-0-0 W-L-T 1-0-0 5-1-0 19-0-2 9-2-0 21-1-2 22-2-2 22-6-7	OGRAMS COMPE
LEWANI Defender 2015 LILLY, K Midfielder 1987 1988 1990 1991 1993 1994	DOWSKI, (BINA Born: Apri MIN 17 Born: Jui 600 640 444 2156 1305 1170	il 13, G O ly 22, G 1 0 1 7	1985 A 0 1971 A 1 2 3 12 2 4	Y 0 0 0 0 0 0 1	R 0 R 0 0 0 0	W-L-T 1-0-0 W-L-T 4-2-1 3-3-2 6-0-0 20-6-1 12-4-0 12-1-0	2018 MacMIL Forward / 1993 1994 1995 1996 1997 1998 1999 2000 2001	GP/GS 3/1 LAN, SHA Ht.: 5-5 / B GP/GS 1/1 6/4 1/0 21/18 11/11 24/14 26/10 35/29 3/3	MIN 137 NNON orn: Oct. MIN 90 371 11 1401 982 1321 1280 2378 145	G 0 7, 197 G 0 1 0 8 4 1 8 12 1	A 0 74 A 0 1 0 4 7 3 12 11 1	Y 0 0 0 0 0 1 2 0 2 0	0 R 0 0 0 0 0 0	3-0-0 W-L-T 1-0-0 5-1-0 19-0-2 9-2-0 21-1-2 22-2-2 22-6-7 2-0-1	OGRAMS COMPETI
LEWANI Defender 2015 LILLY, K Midfielder 1987 1988 1990 1991 1993 1994 1995	DOWSKI, (/ Ht.: 5-7 / E GP/GS 1/0 RISTINE r / Ht.: 5-4 / GP/GS 7/7 8/7 6/6 27/26 16/15	BINA Born: Apri MIN 17 Born: Jul MIN 600 640 444 2156 1305	il 13, G 0 ly 22, G 1 0 1 7 9 7	1985 A 0 1971 A 1 2 3 12 2	Y 0 0 0 0 0 0	R 0 0 0 0 0 0 0 0	W-L-T 1-0-0 W-L-T 4-2-1 3-3-2 6-0-0 20-6-1 12-4-0	2018 MacMIL Forward / 1993 1994 1995 1996 1997 1998 1999 2000	GP/GS 3/1 LAN, SHA Ht.: 5-5 / B GP/GS 1/1 6/4 1/0 21/18 11/11 24/14 26/10 35/29	MIN 137 NNON orn: Oct. MIN 90 371 11 1401 982 1321 1280 2378	G 0 7, 197 G 0 1 0 8 4 1 8 12	A 0 74 A 0 1 0 4 7 3 12 11	Y 0 0 0 0 0 1 2 0 2	0 R 0 0 0 0 0 0 0 0 0 0 0 0 0	3-0-0 W-L-T 1-0-0 5-1-0 19-0-2 9-2-0 21-1-2 22-2-2 22-6-7	OGRAMS COMPETIT
LEWANI Defender 2015 LILLY, K Midfielder 1987 1988 1990 1991 1993 1994	DOWSKI, (/ Ht.: 5-7 / GP/GS 1/0 RISTINE r / Ht.: 5-4 / GP/GS 7/7 8/7 6/6 27/26 16/15 13/13 23/22	BINA Born: Apri MIN 17 Born: Jui MIN 600 640 444 2156 1305 1170 1928	il 13, G O ly 22, G 1 0 1 7 9 7 12	1985 A 0 1971 A 1 2 3 12 2 4 3	Y 0 0 0 0 0 0 0 1 0	R 0 0 0 0 0 0 0 0	W-L-T 1-0-0 W-L-T 4-2-1 3-3-2 6-0-0 20-6-1 12-4-0 12-1-0 19-2-2	2018 MacMIL Forward / 1993 1994 1995 1996 1997 1998 1999 2000 2001 2002	GP/GS 3/1 LAN, SHA Ht.: 5-5 / B GP/GS 1/1 6/4 1/0 21/18 11/11 24/14 26/10 35/29 3/3 18/13	MIN 137 NNON orn: Oct. MIN 90 371 11 1401 982 1321 1280 2378 145 1143	G 0 7, 197 G 0 1 0 8 4 1 8 12 1 17	A 0 74 A 0 1 0 4 7 3 12 11 1 3	<pre>Y 0 Y 0 0 0 0 1 2 0 2 0 0 0</pre>	R 0 0 0 0 0 0 0 0 0 0 0 0 0 0 0	3-0-0 W-L-T 1-0-0 1-0-0 19-0-2 9-2-0 21-1-2 22-2-2 22-6-7 2-0-1 14-2-2	OGRAMS COMPETITIC
LEWANI Defender, 2015 LILLY, K Midfielder 1987 1990 1991 1993 1994 1995 1996	DOWSKI, (/ Ht.: 5-7 / I GP/GS 1/0 RISTINE r / Ht.: 5-4 / GP/GS 7/7 8/7 6/6 27/26 16/15 13/13 23/22 23/23	GINA Born: Apri MIN 17 Born: Jui MIN 600 640 444 2156 1305 1170 1928 2003	il 13, G O ly 22, G 1 0 1 7 9 7 12 8	1985 A 0 1971 A 1 2 3 12 2 4 3 6	Y 0 0 0 0 0 0 0 1 0 3	R 0 0 0 0 0 0 0 0 0	W-L-T 1-0-0 W-L-T 4-2-1 3-3-2 6-0-0 20-6-1 12-4-0 12-1-0 19-2-2 20-1-2	2018 MacMIL Forward / 1993 1994 1995 1996 1997 1998 1999 2000 2001 2002 2003	GP/GS 3/1 LAN, SHA Ht.: 5-5 / B GP/GS 1/1 6/4 1/0 21/18 11/11 24/14 26/10 35/29 3/3 18/13 14/6	MIN 137 NNON orn: Oct. MIN 90 371 11 1401 982 1321 1280 2378 1453 1143 605	G 0 7, 197 G 0 1 0 8 4 1 8 12 1 17 7	A 0 74 A 0 1 0 4 7 3 12 11 1 3 2	<pre>Y 0 0 0 0 0 1 2 0 0 0 0 0 0 0 0 0 0 0 0 0</pre>	R 0	3-0-0 W-L-T 1-0-0 1-0-0 19-0-2 9-2-0 21-1-2 22-2-2 22-6-7 2-0-1 14-2-2 10-1-3	OGRAMS COMPETITION
LEWANI Defender , 2015 LILLY, K Midfielder 1987 1998 1991 1993 1994 1995 1996 1997 1999	DOWSKI, (/ Ht.: 5-7 / B GP/GS 1/0 RISTINE r / Ht.: 5-4 / GP/GS 7/7 6/6 27/26 16/15 13/13 23/22 23/23 18/18	BINA Born: Apri MIN 17 Born: Jul MIN 600 640 444 2156 1305 1170 1928 2003 1588	il 13, G 0 ly 22, G 1 0 1 7 9 7 12 8 7	1985 A 0 1971 A 1 2 3 12 2 4 3 6 9 11 8	Y 0 0 0 0 0 0 0 0 0 0 0 0 0 0 0 0 0 0 0	R 0 0 0 0 0 0 0 0 0 0 0 0 0 0 0 0 0	W-L-T 1-0-0 W-L-T 4-2-1 3-3-2 6-0-0 20-6-1 12-4-0 12-1-0 19-2-2 20-1-2 16-2-0	2018 MacMIL Forward / 1993 1994 1995 1996 1997 1998 1999 2000 2001 2001 2002 2001 2002 2003 2004	GP/GS 3/1 LAN, SHA Ht: 5-5 / B GP/GS 1/1 6/4 1/0 21/18 11/11 24/14 26/10 35/29 3/3 18/13 14/6 15/5	MIN 137 NNON orn: Oct. MIN 90 371 111 1401 982 1321 1280 2378 145 1143 605 606	G 0 7, 197 G 0 1 0 8 4 1 8 12 1 17 7 1	A 0 74 A 0 1 0 4 7 3 12 11 1 3 2 6	<pre>Y 0 0 0 0 0 1 2 0 0 0 0 0 0 0 0 0 0 0 0 0</pre>	R 0	3-0-0 W-L-T 1-0-0 5-1-0 19-0-2 9-2-0 21-1-2 22-2-2 22-6-7 2-0-1 14-2-2 10-1-2 12-1-2	OGRAMS COMPETITION
LEWANI Defender , 2015 LILLY, K Midfielder 1988 1990 1993 1994 1995 1996 1997 1998 1999 1999	DOWSKI, (/ Ht.: 5-7 / E GP/GS 1/0 RISTINE r / Ht.: 5-4 / GP/GS 7/17 8/7 6/6 27/26 16/15 13/13 23/22 23/23 18/18 24/24 28/24 24/24 28/24	BINA Born: Apri MIN 17 Born: Jui 600 640 444 2156 1305 1170 1928 2003 1588 1920 2395 2666	il 13, G 0 ly 22, G 1 0 1 7 9 7 7 12 8 7 7 8 7 8 20 6	1985 A 0 1971 A 1 2 2 4 3 6 9 11 8 5	Y 0 0 0 0 0 0 0 0 0 1 0 3 0 1	R 0 0 0 0 0 0 0 0 0 0 0 0 0 0 0 0 0 0 0	W-L-T 1-0-0 W-L-T 4-2-1 3-3-2 6-0-0 20-6-1 12-4-0 12-1-0 19-2-2 20-1-2 16-2-0 21-1-2 24-2-2 24-2-2 21-5-8	2018 MacMIL Forward / 1993 1994 1995 1996 1997 1998 1999 2000 2001 2002 2003 2004 2005 13 Years	GP/GS 3/1 LAN, SHA Ht.: 5-5 / B GP/GS 1/1 6/4 1/0 21/18 11/11 24/14 26/10 35/29 3/3 18/13 14/6 15/5 2/0 177/114	MIN 137 NNON orn: Oct. MIN 90 3711 11 1401 982 1321 1280 2378 145 1143 605 606 73 10406	G 0 7, 197 G 0 1 0 8 4 1 8 12 1 17 7 1 0	A 0 74 A 0 1 0 4 7 3 12 11 1 1 3 2 6 0	<pre>Y 0 Y 0 0 0 0 0 1 2 0 0 0 0 0 0 0 0 0 0 0 0 0</pre>	R 0	3-0-0 W-L-T 1-0-0 19-0-2 9-2-0 21-1-2 22-2-2 22-6-7 2-0-1 14-2-2 10-1-3 12-1-2 2-0-0	OGRAMS COMPETITIONS
LEWANI Defender, 2015 LILLY, K Midfielder 1987 1988 1990 1991 1993 1994 1995 1996 1997 1998 1997 1998 1997 2000 2001	DOWSKI, (/ Ht.: 5-7 / B GP/GS 1/0 RISTINE r / Ht.: 5-4 / GP/GS 7/7 6/6 27/26 16/15 13/13 23/22 23/23 18/18 24/24 28/27 34/30 3/2	BINA Born: Apri MIN 17 Born: Jui MIN 600 640 444 2156 1305 1170 1928 2003 1588 1920 2395 2666 217	il 13, G 0 ly 22, G 1 0 1 7 9 7 7 12 8 7 8 7 8 7 8 20 6 0	1985 A 0 1971 A 1 2 2 4 3 6 9 11 8 5 0	Y 0 0 0 0 0 0 0 0 0 1 0 3 0 1 0 1 0	R 0 0 0 0 0 0 0 0 0 0 0 0 0 0 0 0 0 0 0	W-L-T 1-0-0 W-L-T 4-2-1 3-3-2 6-0-0 20-6-1 12-4-0 12-1-0 19-2-2 20-1-2 16-2-0 21-1-2 24-2-2 24-2-2 21-5-8 2-0-1	2018 MacMIL Forward / 1993 1994 1995 1996 1997 1998 1999 2000 2001 2002 2003 2004 2005 13 Years MANTH	GP/GS 3/1 LAN, SHA Ht.: 5-5 / B GP/GS 1/1 6/4 1/0 21/18 11/11 24/14 26/10 35/29 3/3 18/13 14/6 15/5 2/0 177/114 EI, HOLLY	MIN 137 NNON orn: Oct. 90 371 11 1401 982 1321 1280 2378 145 1143 606 73 10406	G 0 7, 197 G 0 1 0 8 4 1 1 7 7 1 0 60	A 0 74 A 0 1 0 4 7 3 12 11 1 1 3 2 6 0 50	Y 0 0 0 0 0 0 0 0 0 0 0 0 0 0 0 5	R 0	3-0-0 W-L-T 1-0-0 19-0-2 9-2-0 21-1-2 22-2-2 22-6-7 2-0-1 14-2-2 10-1-3 12-1-2 2-0-0	OGRAMS COMPETITIONS (
LEWANI Defender, 2015 LILLY, K Midfielder 1987 1988 1990 1991 1993 1994 1995 1996 1997 1998 1999 2000 2001 2002	DOWSKI, (/ Ht.: 5-7 / / GP/GS 1/0 RISTINE r / Ht.: 5-4 / GP/GS 7/7 7/7 6/6 16/15 13/13 23/22 23/23 18/18 24/24 28/27 34/30 3/2 16/16	BINA Born: Apri MIN 17 Born: Jui 600 640 444 2156 1305 1170 1928 2003 1588 1920 2395 2666 217 1291	il 13, G 0 1 1 7 9 7 7 12 8 7 8 20 6 0 3	1985 A 0 1971 A 1 2 3 12 2 4 3 6 9 11 8 5 0 9	Y 0 0 0 0 0 0 0 0 0 0 1 0 3 0 1 0 1	R 0 0 0 0 0 0 0 0 0 0 0 0 0 0 0 0 0 0 0	W-L-T 1-0-0 W-L-T 4-2-1 3-3-2 6-0-0 20-6-1 12-4-0 19-2-2 20-1-2 16-2-0 21-1-2 24-2-2 21-5-8 2-0-1 12-2-2	2018 MacMIL Forward / 1993 1994 1995 1996 1997 1998 1999 2000 2001 2002 2003 2004 2005 13 Years MANTH	GP/GS 3/1 LAN, SHA Ht: 5-5 / B GP/GS 1/1 6/4 1/0 21/18 11/11 24/14 26/10 35/29 3/3 18/13 14/6 15/5 2/0 177/114 EI, HOLLY / Forward	MIN 137 NNON orn: Oct. MIN 900 3711 111 1401 982 1321 1280 2378 143 605 606 605 605 605 605 605 605 605 605	6 0 7,197 6 0 1 0 8 4 1 2 1 1 7 7 1 0 60 / Born	A 0 74 A 0 1 0 4 7 3 12 11 1 3 2 6 0 50	Y 0 0 0 0 0 0 0 0 0 0 0 0 0 0 0 0 0 5	 R 0 0	3-0-0 W-L-T 1-0-0 1-0-0 19-0-2 9-2-0 21-1-2 22-2-2 22-6-7 2-0-1 14-2-2 10-1-3 12-1-2 2-0-0 140-16-21	OGRAMS COMPETITIONS U.
LEWANI Defender , 2015 LILLY, K Midfielder 1988 1990 1993 1994 1993 1994 1995 1996 1997 1998 1999 2000 2001 2002	DOWSKI, (/ Ht.: 5-7 / E GP/GS 1/0 RISTINE r / Ht.: 5-4 / GP/GS 7/7 8/7 6/6 27/26 16/15 13/13 23/22 23/23 18/18 24/24 28/27 34/30 3/2 16/16 19/18	BINA Born: Apri MIN 17 Born: Jul MIN 600 640 444 2156 1305 1170 1928 2003 1588 1920 2395 2666 217 1291 1407	il 13, G 0 1 1 7 9 7 7 12 8 7 8 20 6 0 3 3	1985 A 0 1971 A 1 2 3 12 2 4 3 6 9 11 8 5 0 9 3	Y 0 Y 0 0 0 0 0 0 0 1 0 3 0 3 0 1 0 1 1	R 0 0 0 0 0 0 0 0 0 0 0 0 0 0 0 0 0 0 0	W-L-T 1-0-0 W-L-T 4-2-1 3-3-2 6-0-0 20-6-1 12-4-0 12-1-0 12-2-2 20-1-2 16-2-0 21-1-2 24-2-2 21-5-8 2-0-1 12-2-22 15-1-3	2018 MacMIL Forward / 1993 1994 1995 1996 1997 1998 1999 2000 2001 2002 2003 2004 2003 2004 2003 13 Years MANTH Midfielde	GP/GS 3/1 LAN, SHA Ht: 5-5 / B GP/GS 1/1 6/4 1/0 2/1/18 11/11 24/14 26/10 35/29 3/3 18/13 14/6 15/5 2/0 177/114 EI, HOLLLY r/ Forward, GP/GS	MIN 137 NNON orn: Oct. 90 371 11 1401 982 1321 1280 2378 145 1143 605 606 73 10406 / Ht.: 5-8 MIN	6 0 7,197 6 0 1 0 8 4 1 2 1 1 7 7 1 0 60 60 <i>/</i> Born 6	A 0 74 A 0 1 0 4 7 3 12 11 1 3 2 50 50	Y 0 0 0 0 0 0 0 0 0 0 0 0 0 0 0 0 5 5	R 0 0 0 0 0 0 0 0 0 0 0 0 0 0 0 0 0 0 0	3-0-0 W-L-T 1-0-0 5-1-0 1-0-0 29-2-0 21-1-2 22-2-2 22-2-2 22-2-7 2-0-1 14-2-2 2-0-1 12-1-2 2-0-0 140-16-21 W-L-T	OGRAMS COMPETITIONS U.S.
LEWANI Defender, 2015 LILLY, K Midfielder 1987 1988 1990 1993 1994 1995 1996 1997 1998 1997 1998 1997 2000 2001 2002 2003 2004	DOWSKI, (/ Ht.: 5-7 / B GP/GS 1/0 RISTINE r / Ht.: 5-4 / GP/GS 7/7 6/6 27/26 16/15 13/13 23/22 23/23 18/18 24/24 28/27 34/30 3/2 16/16 19/18 28/28	BINA Born: Apri MIN 17 Born: Jul MIN 6400 444 21565 1305 1305 1305 1305 1170 1928 2003 1588 1920 2395 2666 217 1291 1407 2451	ii 13, G 0 1 1 0 1 7 9 7 7 12 8 20 6 0 3 3 8	1985 A 0 1971 A 1 2 3 12 2 4 3 6 9 11 8 5 0 9 3 8	Y 0 Y 0 0 0 0 0 0 0 1 0 3 0 3 0 1 0 1 1 2	R 0 0 0 0 0 0 0 0 0 0 0 0 0 0 0 0 0 0 0	W-L-T 1-0-0 W-L-T 4-2-1 3-3-2 6-0-0 20-6-1 12-4-0 12-1-0 19-2-2 20-1-2 16-2-0 21-1-2 24-2-2 21-5-8 2-0-1 12-2-2 15-1-3 23-1-4	2018 MacMIL Forward / 1993 1994 1995 1996 1997 1998 1999 2000 2001 2002 2003 2004 2005 13 Years MANTH Midfielde 1995	GP/GS 3/1 LAN, SHA Ht: 5-5 / B GP/GS 1/1 6/4 1/0 21/18 11/11 24/14 26/10 35/29 3/3 18/13 14/6 15/5 2/0 177/114 EI, HOLLY r / FOYMAL GP/GS 15/5	MIN 137 NNON orn: Oct. 90 371 11 1401 982 1321 1280 2378 145 1143 606 73 10406 73 10406 / Ht.: 5-8 MIN 579	6 0 7,197 6 0 1 0 8 4 1 1 8 12 1 1 7 7 1 0 60 60 <i>/</i> Born 6 0	A 0 74 A 0 1 0 4 7 3 12 11 1 3 2 6 0 50 50	Y 0 0 0 0 0 0 0 0 0 0 0 0 0 5 5 8,11 Y 0	0 R 0 0 0 0 0 0 0 0 0 0 0 0 0	3-0-0 W-L-T 1-0-0 1-0-0 19-0-2 9-2-0 21-1-2 22-2-2 22-6-7 2-0-1 14-2-2 10-1-3 12-1-2 2-0-0 140-16-21 W-L-T 13-1-1	OGRAMS COMPETITIONS U.S.I
LEWANI Defender, 2015 LILLY, K Midfielder 1987 1988 1990 1991 1993 1994 1995 1996 1997 1998 1999 2000 2001 2002 2003 2004 2005	DOWSKI, (/ Ht.: 5-7 / E GP/GS 1/0 RISTINE r / Ht.: 5-4 / GP/GS 7/7 6/6 27/26 16/15 13/13 23/22 23/23 18/18 24/24 28/27 34/30 3/2 16/16 19/18 28/28 8/8	BINA Born: Apri MIN 17 Born: Jui MIN 600 640 444 2156 1305 1170 1928 2003 1588 1920 2395 2666 217 1291 1407 2451 684	ii 13, G 0 1 1 0 1 7 7 7 12 8 7 7 12 8 7 8 20 6 0 3 3 8 20 6 0 3 3 8 4	1985 A 0 1971 A 1 2 3 12 2 4 3 6 9 11 8 5 0 9 3 8 3 3	Y 0 0 0 0 0 0 0 1 0 3 0 1 0 1 1 1 2 0	R 0 0 0 0 0 0 0 0 0 0 0 0 0 0 0 0 0 0 0	W-L-T 1-0-0 W-L-T 4-2-1 3-3-2 6-0-0 20-6-1 12-4-0 19-2-2 20-1-2 16-2-0 21-1-2 24-2-2 21-5-8 2-0-1 12-2-2 15-1-3 23-1-4 7-0-1	2018 MacMIL Forward / 1993 1994 1995 1996 1997 1998 2000 2001 2002 2003 2004 2005 13 Years MANTH Midfielde 1995 1996	GP/GS 3/1 LAN, SHA Ht: 5-5 / B GP/GS 1/1 6/4 1/0 21/18 11/11 24/14 26/10 35/29 3/3 18/13 14/6 15/5 2/0 177/114 EI, HOLLY r / Forward , GP/GS 15/5 6/2	MIN 137 NNON orn: Oct. MIN 90 371 11 1401 982 1321 1280 2378 1443 605 606 605 606 73 10406 / Ht.: 5-8 MIN 579 199	6 0 7, 197 6 0 1 0 8 4 1 2 1 1 7 7 1 0 60 / Born 6 0 0 0	A 0 74 A 0 1 0 4 7 3 12 11 1 3 2 6 0 50 50	Y 0 0 0 0 0 0 0 0 0 0 0 0 0 0 0 5 5 8, 11 Y 0 1	0 R 0 0 0 0 0 0 0 0 0 0 0 0 0	3-0-0 W-L-T 1-0-0 19-0-2 9-2-0 21-1-2 22-2-2 22-6-7 2-0-1 14-2-2 10-1-3 2-1-2 140-16-21 W-L-T 13-1-1 5-0-1	OGRAMS COMPETITIONS U.S. HI
LEWANI Defender, 2015 LILLY, K Midfielder 1987 1988 1990 1991 1994 1995 1996 1997 1998 1999 2000 2001 2002 2003 2004 2005	DOWSKI, (/ Ht.: 5-7 / / GP/GS 1/0 RISTINE r / Ht.: 5-4, GP/GS 7/7 8/7 6/6 27/26 16/15 13/13 23/22 23/23 18/18 24/24 28/27 34/30 3/2 16/16 19/18 28/28 8/8 8/8 8/8 20/19	BINA Born: Apri MIN 17 Born: Jui 600 640 444 2156 1305 1170 1928 2003 1588 1920 2395 2666 217 1291 1407 2451 684 1723	ii 13, G 0 1 1 7 9 9 7 12 8 7 8 20 6 0 3 3 8 4 13	1985 A 0 1971 A 1 2 3 12 2 4 3 6 9 11 8 5 0 9 3 8	Y 0 O 1 I 0 I 1 O 1 I 0 I 1 I 1 I 1 I 0 I 1 I 1 I 2 O 0 O 0 I 0 I 1 I 1 I 2 O 0 O 0 I 1 I 1 I 2 O 0 I 0 I 1 I 2 I 0 I 0 I 1 I 2 I 0 I 0 I 0 I 0 I 0	R 0 0 0 0 0 0 0 0 0 0 0 0 0 0 0 0 0 0 0	W-L-T 1-0-0 W-L-T 4-2-1 3-3-2 6-0-0 20-6-1 12-4-0 12-1-0 12-2-2 20-1-2 16-2-0 21-1-2 24-2-2 21-5-8 2-0-1 12-2-2 15-1-3 23-1-4 7-0-1 16-0-4	2018 MacMIL Forward / 1993 1994 1995 1997 1998 1999 2000 2001 2002 2003 2004 2005 13 Years MANTH Midfielde 1995 1996	GP/GS 3/1 LAN, SHA Ht: 5-5 / B GP/GS 1/1 6/4 1/00 21/18 11/11 24/14 26/10 35/29 3/3 18/13 14/6 15/5 2/0 17/7/114 EI, HOLLYY r / Forward. GP/GS 15/5 6/2 2/2	MIN 137 NNON orn: Oct. 90 371 1401 982 1321 1280 2378 145 1143 605 2378 145 1143 605 606 73 10406 / Ht.: 5-8 MIN 579 199 180	6 0 7,197 6 0 1 0 8 4 1 1 8 12 1 1 7 7 1 0 60 60 <i>/</i> Born 6 0	A 0 74 A 0 1 0 4 7 3 12 11 1 3 2 6 0 50 50	Y 0 0 0 0 0 0 0 0 0 0 0 0 0 5 5 8,11 Y 0	0 R 0 0 0 0 0 0 0 0 0 0 0 0 0	3-0-0 W-L-T 1-0-0 1-0-0 19-0-2 9-2-0 22-2-2 22-6-7 2-0-1 14-2-2 10-1-3 12-1-2 2-0-0 140-16-21 W-L-T 13-1-1 5-0-1 2-0-0	OGRAMS COMPETITIONS U.S. HIS
LEWANI Defender, 2015 LILLY, K Midfielder 1987 1988 1990 1991 1993 1994 1995 1996 1997 1998 1999 2000 2001 2002 2003 2004 2005	DOWSKI, (/ Ht.: 5-7 / E GP/GS 1/0 RISTINE r / Ht.: 5-4 / GP/GS 7/7 6/6 27/26 16/15 13/13 23/22 23/23 18/18 24/24 28/27 34/30 3/2 16/16 19/18 28/28 8/8	BINA Born: Apri MIN 17 Born: Jui MIN 600 640 444 2156 1305 1170 1928 2003 1588 1920 2395 2666 217 1291 1407 2451 684	ii 13, G 0 1 1 0 1 7 7 7 12 8 7 7 12 8 7 8 20 6 0 3 3 8 20 6 0 3 3 8 4	1985 A 0 1971 A 1 2 2 4 3 6 9 11 8 5 0 9 3 8 3 7	Y 0 0 0 0 0 0 0 1 0 3 0 1 0 1 1 1 2 0	R 0 0 0 0 0 0 0 0 0 0 0 0 0 0 0 0 0 0 0	W-L-T 1-0-0 W-L-T 4-2-1 3-3-2 6-0-0 02-6-1 12-4-0 12-1-0 19-2-2 20-1-2 16-2-0 21-1-2 24-2-2 21-5-8 2-0-1 12-2-2 15-1-3 23-1-4 7-0-1	2018 MacMIL Forward / 1993 1994 1995 1996 1997 1998 2000 2001 2002 2003 2004 2005 13 Years MANTH Midfielde 1995 1996	GP/GS 3/1 LAN, SHA Ht: 5-5 / B GP/GS 1/1 6/4 1/0 21/18 11/11 24/14 26/10 35/29 3/3 18/13 14/6 15/5 2/0 177/114 EI, HOLLY r / Forward , GP/GS 15/5 6/2	MIN 137 NNON orn: Oct. MIN 90 371 11 1401 982 1321 1280 2378 1443 605 606 605 606 73 10406 / Ht.: 5-8 MIN 579 199	G 0 7,197 G 0 1 0 8 4 1 8 8 4 1 1 7 7 1 0 60 60 7 <i>/</i> Born G 0 0 0 0	A 0 74 A 0 1 0 4 7 3 12 11 1 1 3 2 6 0 50 50	Y 0 0 0 0 0 0 0 0 0 0 0 0 0 0 0 5 5 8,11 9 0 1 0	0 R 0 0 0 0 0 0 0 0 0 0 0 0 0	3-0-0 W-L-T 1-0-0 19-0-2 9-2-0 21-1-2 22-2-2 22-6-7 2-0-1 14-2-2 10-1-3 2-1-2 140-16-21 W-L-T 13-1-1 5-0-1	OGRAMS COMPETITIONS U.S. HIST
LEWANI Defender, 2015 LILLY, K Midfielder 1988 1990 1993 1994 1993 1994 1995 1996 1997 1998 1999 2000 2001 2000 2001 2003 2004 2005 2006	DOWSKI, (/ Ht.: 5-7 / E GP/GS 1/0 RISTINE r / Ht.: 5-4 / GP/GS 7/7 6/6 27/26 16/15 13/13 23/22 23/23 18/18 24/24 24/24 24/24 24/24 24/24 34/30 3/2 16/16 19/18 28/28 8/8 8/8 20/19 21/20	BINA Born: Apri MIN 17 Born: Jui 600 640 444 2156 1305 1170 1928 2003 1588 1920 2395 2666 217 1291 1407 2451 684 1723 1771 743	il 13, G G U 22, G 1 0 1 7 9 7 7 12 8 7 8 20 6 0 3 3 8 4 13 12 0 0 1	1985 A 0 19711 A 1 2 2 4 3 6 9 11 8 5 0 9 3 8 3 7 8 0 2	Y 0 Y 0 0 0 0 0 0 0 0 0 1 0 3 0 3 0 1 1 1 2 0 0 1	R 0 0 0 0 0 0 0 0 0 0 0 0 0 0 0 0 0 0 0	W-L-T 1-0-0 W-L-T 4-2-1 3-3-2 6-0-0 20-6-1 12-2-0 12-2-0 20-1-2 16-2-0 21-1-2 24-2-2 21-5-8 2-0-1 12-2-2 21-5-8 2-0-1 12-2-2 21-5-8 2-0-1 12-2-2 21-5-8 2-0-1 12-2-2 15-1-3 23-1-4 7-0-1 16-0-4 18-1-2	2018 MacMIL Forward / 1993 1994 1995 1997 1998 1999 2000 2001 2002 2003 2004 2005 13 Years MANTH Midfielde 1995 1996	GP/GS 3/1 LAN, SHA Ht: 5-5 / B GP/GS 1/1 6/4 1/00 21/18 11/11 24/14 26/10 35/29 3/3 18/13 14/6 15/5 2/0 17/7/114 EI, HOLLYY r / Forward. GP/GS 15/5 6/2 2/2	MIN 137 NNON orn: Oct. 90 371 1401 982 1321 1280 2378 145 1143 605 2378 145 1143 605 606 73 10406 / Ht.: 5-8 MIN 579 199 180	G 0 7,197 G 0 1 0 8 4 1 8 8 4 1 1 7 7 1 0 60 60 7 <i>/</i> Born G 0 0 0 0	A 0 74 A 0 1 0 4 7 3 12 11 1 1 3 2 6 0 50 50	Y 0 0 0 0 0 0 0 0 0 0 0 0 0 0 0 5 5 8,11 9 0 1 0	0 R 0 0 0 0 0 0 0 0 0 0 0 0 0	3-0-0 W-L-T 1-0-0 1-0-0 19-0-2 9-2-0 22-2-2 22-6-7 2-0-1 14-2-2 10-1-3 12-1-2 2-0-0 140-16-21 W-L-T 13-1-1 5-0-1 2-0-0	IOGRAMS COMPETITIONS U.S. HISTO
LEWANI Defender , 2015 LILLY, K Midfielder 1987 1998 1990 1991 1994 1995 1996 1997 1998 1999 2000 2001 2002 2003 2004 2005 2006 2007 2008 2008	DOWSKI, (/ Ht.: 5-7 / B GP/GS 1/0 RISTINE r / Ht.: 5-4 / GP/GS 7/7 6/6 27/26 16/15 13/13 23/22 23/23 18/18 24/24 28/28 3/2 16/16 19/18 28/28 8/8 20/19 21/20 2/0 2/0	BINA Born: Apri MIN 17 Born: Jui 600 640 444 2156 1305 1170 1928 2003 1588 1920 2395 2666 217 1291 1407 2451 684 1723 1771 73	il 13, G G U 22, G 1 0 1 7 9 7 7 12 8 7 8 20 6 0 3 3 8 4 13 12 0 0 1	1985 A 0 19711 A 1 2 2 4 3 6 9 11 8 5 0 9 3 8 3 7 8 0 2	Y 0 0 0 0 0 1 0 3 0 3 0 1 1 2 0 0 1 1 2 0 0 1 0 1 0 1 0 0 0 0	R 0 0 0 0 0 0 0 0 0 0 0 0 0 0 0 0 0 0 0	W-L-T 1-0-0 W-L-T 4-2-1 3-3-2 6-0-0 20-6-1 12-4-0 12-1-0 19-2-2 20-1-2 16-2-0 21-1-2 24-2-2 21-5-8 2-0-1 12-2-2 15-1-3 23-1-4 7-0-1 16-0-4 18-1-2 2-0-0	2018 MacMIL Forward / 1993 1994 1995 1997 1998 1999 2000 2001 2002 2003 2004 2005 13 Years MANTH Midfielde 1995 1996	GP/GS 3/1 LAN, SHA Ht: 5-5 / B GP/GS 1/1 6/4 1/00 21/18 11/11 24/14 26/10 35/29 3/3 18/13 14/6 15/5 2/0 17/7/114 EI, HOLLYY r / Forward. GP/GS 15/5 6/2 2/2	MIN 137 NNON orn: Oct. 90 371 1401 982 1321 1280 2378 145 1143 605 2378 145 1143 605 606 73 10406 / Ht.: 5-8 MIN 579 199 180	G 0 7,197 G 0 1 0 8 4 1 8 8 4 1 1 7 7 1 0 60 60 7 <i>/</i> Born G 0 0 0 0	A 0 74 A 0 1 0 4 7 3 12 11 1 1 3 2 6 0 50 50	Y 0 0 0 0 0 0 0 0 0 0 0 0 0 0 0 5 5 8,11 9 0 1 0	0 R 0 0 0 0 0 0 0 0 0 0 0 0 0	3-0-0 W-L-T 1-0-0 1-0-0 19-0-2 9-2-0 22-2-2 22-6-7 2-0-1 14-2-2 10-1-3 12-1-2 2-0-0 140-16-21 W-L-T 13-1-1 5-0-1 2-0-0	IOGRAMS COMPETITIONS U.S. HISTOR
LEWANI Defender, 2015 LILLY, K Midfielder 1987 1988 1990 1991 1995 1996 1997 1998 1999 2000 2001 2002 2003 2004 2005 2006 2005 2006 2007 2008 2010 21 Years	DOWSKI, (/ Ht.: 5-7 / / GP/GS 1/0 RISTINE r / Ht.: 5-4 / GP/GS 7/7 7/7 6/6 16/15 13/13 23/22 23/23 18/18 24/24 28/27 34/30 3/2 16/16 19/18 28/28 8/8 8/8 20/19 21/20 2/0 10/3 354/332	BINA Born: Apri MIN 17 Born: Jui 600 640 444 2156 1305 1170 1928 2003 1588 1920 2395 2666 217 1291 1407 2451 684 1723 1771 743	il 13, G G U 22, G 1 0 1 7 9 7 7 12 8 7 8 20 6 0 3 3 8 4 13 12 0 0 1	1985 A 0 19711 A 1 2 2 4 3 6 9 11 8 5 0 9 3 8 3 7 8 0 2	Y 0 0 0 0 0 1 0 3 0 1 1 2 0 0 1 1 2 0 0 1 0 0 1 0 0	R 0 0 0 0 0 0 0 0 0 0 0 0 0 0 0 0 0 0 0	W-L-T 1-0-0 W-L-T 4-2-1 3-3-2 6-0-0 20-6-1 12-4-0 12-1-0 19-2-2 20-1-2 16-2-0 21-1-2 24-2-2 21-5-8 2-0-1 12-2-2 15-1-3 23-1-4 7-0-1 16-0-4 18-1-2 2-0-0 7-1-2	2018 MacMIL Forward / 1993 1994 1995 1997 1998 1999 2000 2001 2002 2003 2004 2005 13 Years MANTH Midfielde 1995 1996	GP/GS 3/1 LAN, SHA Ht: 5-5 / B GP/GS 1/1 6/4 1/00 21/18 11/11 24/14 26/10 35/29 3/3 18/13 14/6 15/5 2/0 17/7/114 EI, HOLLYY r / Forward. GP/GS 15/5 6/2 2/2	MIN 137 NNON orn: Oct. 90 371 1401 982 1321 1280 2378 145 1143 605 2378 145 1143 605 606 73 10406 / Ht.: 5-8 MIN 579 199 180	G 0 7,197 G 0 1 0 8 4 1 8 8 4 1 1 7 7 1 0 60 60 7 <i>/</i> Born G 0 0 0 0	A 0 74 A 0 1 0 4 7 3 12 11 1 1 3 2 6 0 50 50	Y 0 0 0 0 0 0 0 0 0 0 0 0 0 0 0 5 5 8,11 9 0 1 0	0 R 0 0 0 0 0 0 0 0 0 0 0 0 0	3-0-0 W-L-T 1-0-0 1-0-0 19-0-2 9-2-0 22-2-2 22-6-7 2-0-1 14-2-2 10-1-3 12-1-2 2-0-0 140-16-21 W-L-T 13-1-1 5-0-1 2-0-0	IOGRAMS COMPETITIONS U.S. HISTORY
LEWANI Defender, 2015 LILLY, K Midfielder 1987 1998 1991 1993 1994 1995 1996 1997 1998 2000 2001 2002 2003 2004 2005 2006 2007 2008 2006 2007 2008 2000 2010 2015 2006 2007 2008 2010 2015 2015	DOWSKI, (/ Ht.: 5-7 / / gP/GS 1/0 RISTINE r / Ht.: 5-4 / gP/GS 7/7 8/7 6/6 16/15 13/13 23/22 23/23 18/18 24/24 28/27 34/30 3/2 16/16 19/18 28/28 8/8 8/2019 21/20 2/20 10/3	BINA Born: Apri MIN 17 Born: Jui 600 640 444 2156 1305 1170 1928 2003 1588 1920 2395 2666 217 1291 1407 2451 684 1723 1771 733 441 28874	iii 13, G 0 iiy 22, G 1 0 1 7 7 9 7 7 12 8 7 8 20 6 0 3 3 8 4 13 12 130 130	1985 A 0 1971 A 1 2 3 12 2 4 3 6 9 11 8 5 0 9 3 8 3 7 8 0 2 106	Y 0 0 0 0 0 1 0 3 0 1 1 2 0 0 1 1 2 0 0 1 0 0 1 0 0	R 0 0 0 0 0 0 0 0 0 0 0 0 0 0 0 0 0 0 0	W-L-T 1-0-0 W-L-T 4-2-1 3-3-2 6-0-0 20-6-1 12-4-0 12-1-0 19-2-2 20-1-2 16-2-0 21-1-2 24-2-2 21-5-8 2-0-1 12-2-2 15-1-3 23-1-4 7-0-1 16-0-4 18-1-2 2-0-0 7-1-2	2018 MacMIL Forward / 1993 1994 1995 1997 1998 1999 2000 2001 2002 2003 2004 2005 13 Years MANTH Midfielde 1995 1996	GP/GS 3/1 LAN, SHA Ht: 5-5 / B GP/GS 1/1 6/4 1/00 21/18 11/11 24/14 26/10 35/29 3/3 18/13 14/6 15/5 2/0 17/7/114 EI, HOLLYY r / Forward. GP/GS 15/5 6/2 2/2	MIN 137 NNON orn: Oct. 90 371 1401 982 1321 1280 2378 145 1143 605 2378 145 1143 605 606 73 10406 / Ht.: 5-8 MIN 579 199 180	G 0 7,197 G 0 1 0 8 4 1 8 8 4 1 1 7 7 1 0 60 60 7 <i>/</i> Born G 0 0 0 0	A 0 74 A 0 1 0 4 7 3 12 11 1 1 3 2 6 0 50 50	Y 0 Y 0 0 0 0 0 0 0 0 0 0 0 5 5 8,11 Y 0 1 0	0 R 0 0 0 0 0 0 0 0 0 0 0 0 0	3-0-0 W-L-T 1-0-0 1-0-0 19-0-2 9-2-0 22-2-2 22-6-7 2-0-1 14-2-2 10-1-3 12-1-2 2-0-0 140-16-21 W-L-T 13-1-1 5-0-1 2-0-0	OGRAMS COMPETITIONS U.S. HISTORY &
LEWANI Defender, 2015 LILLY, K Midfieldeu 1987 1988 1990 1993 1994 1995 1996 1997 1998 1997 1998 1997 2000 2001 2000 2001 2005 2006 2007 2008 2007 2008 2007 2008 2010 21 Years LINDSE ⁺ Defender,	DOWSKI, (/ Ht.: 5-7 / B GP/GS 1/0 RISTINE r / Ht.: 5-4 / GP/GS 7/7 6/6 27/26 16/15 13/13 23/22 23/23 18/18 24/24 28/23 18/18 24/24 28/23 18/18 24/24 28/23 18/18 24/24 28/23 18/18 24/24 28/23 18/18 24/24 28/23 18/18 24/24 28/23 18/18 24/24 28/23 19/18 28/28 8/8 8/8 20/19 21/20 10/3 354/332 Y, KELLY / Ht.: 5-6 / B GP/GS	BINA Born: Apri MIN 17 Born: Jul MIN 600 640 444 2156 1305 1170 1928 2003 1588 1920 2395 2666 217 1291 1407 2451 684 1723 1771 73 441 28874 Born: Sep MIN	iii 13, G G 0 1 1 7 7 12 8 8 7 8 20 0 3 3 8 4 13 12 0 1 130 1 130 1 1 30	1985 A 0 1971 A 1 2 2 4 3 6 9 11 8 5 0 9 3 8 3 7 8 0 2 10 6 9 11 8 5 0 9 12 12 2 4 3 6 9 12 12 2 4 3 6 9 11 12 2 4 3 6 9 11 12 2 4 3 6 9 11 12 2 4 3 6 9 11 8 5 0 9 11 8 5 0 9 11 8 3 7 8 0 9 11 8 5 0 9 11 8 3 7 7 8 0 9 11 8 3 7 7 8 0 9 9 3 8 3 7 7 8 0 9 9 3 8 3 7 7 8 0 9 9 3 8 3 7 7 8 0 9 9 3 8 3 7 7 8 0 9 9 3 8 3 7 7 8 0 9 9 3 8 3 7 7 8 0 9 9 9 8 3 7 7 8 0 9 9 8 3 7 7 8 0 9 9 8 3 7 7 8 0 9 9 8 3 7 7 8 0 9 9 8 3 7 7 8 0 9 9 8 3 7 7 8 0 9 9 8 3 7 7 8 0 9 9 9 8 8 7 7 8 9 9 9 8 8 7 7 8 9 9 9 8 8 7 7 8 9 9 8 8 7 7 8 8 8 7 7 8 8 8 7 7 8 8 8 7 7 8 8 8 7 7 8 8 8 7 7 8 8 8 7 7 8 8 8 7 7 8 8 8 7 7 8 8 8 7 7 8 8 8 8 8 7 7 8 8 8 8 8 8 8 8 8 8 8 8 8	Y 0 0 0 0 0 0 0 0 0 0 0 0 0 0 0 1 0 0 3 0 0 3 0 0 1 0 1	R 0 0 0 0 0 0 0 0 0 0 0 0 0 0 0 0 0 0 0	W-L-T 1-0-0 W-L-T 4-2-1 3-3-2 6-0-0 20-6-1 12-2-0 12-2-0 20-1-2 16-2-0 21-1-2 24-2-2 21-5-8 2-0-1 12-2-2 21-5-8 2-0-1 12-2-2 21-5-8 2-0-1 12-2-2 21-5-8 2-0-1 12-2-2 21-5-8 2-0-1 12-2-2 21-5-8 2-0-1 12-2-2 21-5-8 2-0-1 12-2-2 21-5-8 2-0-1 12-2-2 21-5-8 2-0-1 12-2-2 21-5-8 2-0-1 12-2-2 21-5-8 2-0-1 22-1-2 21-5-8 2-0-1 22-1-2 22-2 22-1-2 21-5-8 2-0-1 22-1-2 22-1-2 21-5-8 2-0-1 22-1-2 22-1-2 21-5-8 2-0-1 22-1-2 22-1-2 22-1-2 22-2 22-1-2 22-2 22-2 22-2 22-2 22-2 22-1-2 22-2-3 23-1-4 7-0-1 18-2-2 2 20-0-2 28-0-3 23-1-4 7-0-2 28-0-3 28-0-3 28-0-4 28-0-2 28-0-3 28-0-2 28-0-3 28-0-2	2018 MacMIL Forward / 1993 1994 1995 1997 1998 1999 2000 2001 2002 2003 2004 2005 13 Years MANTH Midfielde 1995 1996	GP/GS 3/1 LAN, SHA Ht: 5-5 / B GP/GS 1/1 6/4 1/00 21/18 11/11 24/14 26/10 35/29 3/3 18/13 14/6 15/5 2/0 17/7/114 EI, HOLLYY r / Forward. GP/GS 15/5 6/2 2/2	MIN 137 NNON orn: Oct. 90 371 1401 982 1321 1280 2378 145 1143 605 2378 145 1143 605 606 73 10406 / Ht.: 5-8 MIN 579 199 180	G 0 7,197 G 0 1 0 8 4 1 8 8 4 1 1 7 7 1 0 60 60 7 <i>/</i> Born G 0 0 0 0	A 0 74 A 0 1 0 4 7 3 12 11 1 1 3 2 6 0 50 50	Y 0 Y 0 0 0 0 0 0 0 0 0 0 0 5 5 8,11 Y 0 1 0	0 R 0 0 0 0 0 0 0 0 0 0 0 0 0	3-0-0 W-L-T 1-0-0 1-0-0 19-0-2 9-2-0 22-2-2 22-6-7 2-0-1 14-2-2 10-1-3 12-1-2 2-0-0 140-16-21 W-L-T 13-1-1 5-0-1 2-0-0	OGRAMS COMPETITIONS U.S. HISTORY & II
LEWANI Defender, 2015 LILLY, K Midfielder 1987 1988 1990 1991 1993 1994 1995 1996 1997 1998 2000 2001 2002 2003 2004 2005 2006 2005 2006 2005 2006 2005 2008 2010 21 Years LINDSE' Defender, 2000	DOWSKI, (/ Ht.: 5-7 / / GP/GS 1/0 RISTINE r / Ht.: 5-4 / GP/GS 7/7 6/6 27/26 16/15 13/13 23/22 23/23 18/18 24/24 28/27 34/30 3/2 16/16 19/18 28/28 8/8 20/19 21/20 21/20 20/19 21/20 20/10 20	BINA Born: Apri MIN 17 Born: Jui MIN 600 640 444 2156 1305 1170 1928 2003 1588 1920 2395 2666 217 1291 1407 2451 684 1723 1771 73 441 28874 Born: Sep MIN 270 MIN 270 MIN 270 MIN 270 MIN 270 MIN 270 MIN 270 MIN 270 MIN 270 MIN 270 MIN 270 MIN 270 MIN 270 MIN 270 MIN 270 MIN 270 MIN 270 MIN 270 2395 2666 217 1291 1407 2454 684 1723 1771 73 441 28874 MIN 2003 2003 2003 2003 2003 2003 2003 2003 2003 2003 2005 2003 2005 2005 2005 2007 2003 2007 2003 2005 2003 2005 2003 2005 2003 2005 2005 2005 2007 200 200	ii 13, G G O Vy 22, G G 1 1 0 0 1 7 7 9 7 7 8 7 7 8 8 7 7 8 8 20 6 0 3 3 8 8 4 13 12 0 1 130 11 30 11 130 0 0 0 1 7 7 7 12 2 0 0 1 1 7 7 12 0 0 1 1 7 7 9 7 7 12 0 0 0 1 1 7 7 9 7 7 12 0 0 0 1 1 7 7 9 7 7 12 0 0 0 1 1 7 7 9 7 7 12 0 0 0 1 1 7 7 9 7 7 12 0 0 0 1 7 7 7 12 0 0 0 1 7 7 7 12 0 0 0 1 7 7 7 12 0 0 1 7 7 7 12 0 0 1 1 7 7 1 1 7 0 0 1 7 7 1 2 0 1 1 7 7 1 1 2 0 0 1 1 7 7 1 2 0 1 1 7 1 1 2 0 0 1 1 1 7 1 1 1 1 1 1 1 1 1 1 1 1 1 1	1985 A 0 1971 A 1 2 3 12 2 4 3 6 91 1 8 5 0 9 3 8 3 7 8 0 2 10 9 10 9 10 12 2 4 3 6 9 10 9 10 12 2 4 3 6 9 10 12 2 4 3 6 9 10 10 10 10 10 10 10 10 10 10	Y 0 0 0 0 0 0 0 0 0 0 0 0 0 0 1 0 3 0 0 1 0 0 0 0	R 0 0 0 0 0 0 0 0 0 0 0 0 0 0 0 0 0 0 0	W-L-T 1-0-0 W-L-T 4-2-1 3-3-2 6-0-0 20-6-1 12-4-0 12-2-2 20-1-2 16-2-0 21-1-2 24-2-2 21-5-8 2-0-1 12-2-2 15-1-3 23-1-4 7-0-1 16-0-4 18-1-2 20-0 7-1-2 280-35-39 W-L-T 2-0-1	2018 MacMIL Forward / 1993 1994 1995 1996 1997 2000 2001 2002 2003 2004 2005 13 Years MANTH Midfielde 1995 1996	GP/GS 3/1 LAN, SHA Ht: 5-5 / B GP/GS 1/1 6/4 1/00 21/18 11/11 24/14 26/10 35/29 3/3 18/13 14/6 15/5 2/0 17/7/114 EI, HOLLYY r / Forward. GP/GS 15/5 6/2 2/2	MIN 137 NNON orn: Oct. 90 371 1401 982 1321 1280 2378 145 1143 605 2378 145 1143 605 606 73 10406 / Ht.: 5-8 MIN 579 199 180	G 0 7,197 G 0 1 0 8 4 1 8 8 4 1 1 7 7 1 0 60 60 7 <i>/</i> Born G 0 0 0 0	A 0 74 A 0 1 0 4 7 3 12 11 1 1 3 2 6 0 50 50	Y 0 Y 0 0 0 0 0 0 0 0 0 0 0 5 5 8,11 Y 0 1 0	0 R 0 0 0 0 0 0 0 0 0 0 0 0 0	3-0-0 W-L-T 1-0-0 1-0-0 19-0-2 9-2-0 22-2-2 22-6-7 2-0-1 14-2-2 10-1-3 12-1-2 2-0-0 140-16-21 W-L-T 13-1-1 5-0-1 2-0-0	OGRAMS COMPETITIONS U.S. HISTORY & INI
LEWANI Defender, 2015 LILLY, K Midfieldeu 1987 1988 1990 1993 1994 1995 1996 1997 1998 1997 1998 1997 2000 2001 2000 2001 2005 2006 2007 2008 2007 2008 2007 2008 2010 21 Years LINDSE ⁺ Defender,	DOWSKI, (/ Ht.: 5-7 / B GP/GS 1/0 RISTINE r / Ht.: 5-4 / GP/GS 7/7 6/6 27/26 16/15 13/13 23/22 23/23 18/18 24/24 28/23 18/18 24/24 28/23 18/18 24/24 28/23 18/18 24/24 28/23 18/18 24/24 28/23 18/18 24/24 28/23 18/18 24/24 28/23 18/18 24/24 28/23 19/18 28/28 8/8 8/8 20/19 21/20 10/3 354/332 Y, KELLY / Ht.: 5-6 / B GP/GS	BINA Born: Apri MIN 17 Born: Jul MIN 600 640 444 2156 1305 1170 1928 2003 1588 1920 2395 2666 217 1291 1407 2451 684 1723 1771 73 441 28874 Born: Sep MIN	iii 13, G G 0 1 1 7 7 12 8 8 7 8 20 0 3 3 8 4 13 12 0 1 130 1 130 1 1 30	1985 A 0 1971 A 1 2 2 4 3 6 9 11 8 5 0 9 3 8 3 7 8 0 2 10 6 9 11 8 5 0 9 12 12 2 4 3 6 9 12 12 2 4 3 6 9 11 12 2 4 3 6 9 11 12 2 4 3 6 9 11 12 2 4 3 6 9 11 8 5 0 9 11 8 5 0 9 11 8 3 7 8 0 9 11 8 5 0 9 11 8 3 7 7 8 0 9 11 8 3 7 7 8 0 9 9 3 8 3 7 7 8 0 9 9 3 8 3 7 7 8 0 9 9 3 8 3 7 7 8 0 9 9 3 8 3 7 7 8 0 9 9 3 8 3 7 7 8 0 9 9 3 8 3 7 7 8 0 9 9 9 8 3 7 7 8 0 9 9 8 3 7 7 8 0 9 9 8 3 7 7 8 0 9 9 8 3 7 7 8 0 9 9 8 3 7 7 8 0 9 9 8 3 7 7 8 0 9 9 8 3 7 7 8 0 9 9 9 8 8 7 7 8 9 9 9 8 8 7 7 8 9 9 9 8 8 7 7 8 9 9 8 8 7 7 8 8 8 7 7 8 8 8 7 7 8 8 8 7 7 8 8 8 7 7 8 8 8 7 7 8 8 8 7 7 8 8 8 7 7 8 8 8 7 7 8 8 8 7 7 8 8 8 8 8 7 7 8 8 8 8 8 8 8 8 8 8 8 8 8	Y 0 0 0 0 0 0 0 0 0 0 0 0 0 0 0 1 0 0 3 0 0 3 0 0 1 0 1	R 0 0 0 0 0 0 0 0 0 0 0 0 0 0 0 0 0 0 0	W-L-T 1-0-0 W-L-T 4-2-1 3-3-2 6-0-0 20-6-1 12-2-0 12-2-0 20-1-2 16-2-0 21-1-2 24-2-2 21-5-8 2-0-1 12-2-2 21-5-8 2-0-1 12-2-2 21-5-8 2-0-1 12-2-2 21-5-8 2-0-1 12-2-2 21-5-8 2-0-1 12-2-2 21-5-8 2-0-1 12-2-2 21-5-8 2-0-1 12-2-2 21-5-8 2-0-1 12-2-2 21-5-8 2-0-1 12-2-2 21-5-8 2-0-1 12-2-2 21-5-8 2-0-1 22-1-2 21-5-8 2-0-1 22-1-2 22-2 22-1-2 21-5-8 2-0-1 22-1-2 22-1-2 21-5-8 2-0-1 22-1-2 22-1-2 21-5-8 2-0-1 22-1-2 22-1-2 22-1-2 22-2 22-1-2 22-2 22-2 22-2 22-2 22-2 22-1-2 22-2-3 23-1-4 7-0-1 18-2-2 2 20-0-2 28-0-3 23-1-4 7-0-2 28-0-3 28-0-3 28-0-4 28-0-2 28-0-3 28-0-2 28-0-3 28-0-2	2018 MacMIL Forward / 1993 1994 1995 1996 1997 2000 2001 2002 2003 2004 2005 13 Years MANTH Midfielde 1995 1996	GP/GS 3/1 LAN, SHA Ht: 5-5 / B GP/GS 1/1 6/4 1/00 21/18 11/11 24/14 26/10 35/29 3/3 18/13 14/6 15/5 2/0 17/7/114 EI, HOLLYY r / Forward. GP/GS 15/5 6/2 2/2	MIN 137 NNON orn: Oct. 90 371 1401 982 1321 1280 2378 145 1143 605 2378 145 1143 605 606 73 10406 / Ht.: 5-8 MIN 579 199 180	G 0 7,197 G 0 1 0 8 4 1 8 8 4 1 1 7 7 1 0 60 60 7 <i>/</i> Born G 0 0 0 0	A 0 74 A 0 1 0 4 7 3 12 11 1 1 3 2 6 0 50 50	Y 0 Y 0 0 0 0 0 0 0 0 0 0 0 5 5 8,11 Y 0 1 0	0 R 0 0 0 0 0 0 0 0 0 0 0 0 0	3-0-0 W-L-T 1-0-0 1-0-0 19-0-2 9-2-0 22-2-2 22-6-7 2-0-1 14-2-2 10-1-3 12-1-2 2-0-0 140-16-21 W-L-T 13-1-1 5-0-1 2-0-0	OGRAMS COMPETITIONS U.S. HISTORY & INFO

ALL-TIME PLAYER REGISTER

*	MARKGR Defender /					ero)			MEWIS, Midfielder	KRISTIE r / ht.: 5-7 /	Born- Fe	h 25	1991			
	Derenuer /	GP/GS	MIN	G . 20,	A	Y	R	W-L-T	Minificiaci	GP/GS	MIN	G G	Α	Y	R	W-L-T
*	1998	13/9	867	0	1	1	0	12-0-1	2013	10/6	607	1	2	0	0	8-0-2
	1999 2000	21/20 30/30	1754 2556	0 0	0 1	0 1	0 0	17-2-2 19-4-7	2014 2 Years	5/2 1 5/8	269 876	0	0 2	0	0 0	2-2-1 10-2-3
*	2000	4/4	360	Ő	Ō	1	0	1-1-2	2 10013	15/0	0/0		2	U	0	10-2-5
,	2002	16/14	988	0	1	0	0	13-1-2	MEWIS,	SAMANT	HA					
-	2003 2004	21/20 33/32	1615 2810	0	0 3	0 2	0 0	16-1-4 27-2-4	Midfielder	r / Ht.: 6-0 /						
,	2004	9/9	810	0	1	0	0	8-0-1	2014	GP/GS 3/1	MIN 96	G O	A 0	Y 0	R 0	W-L-T 0-3-0
	2006	7/5	415	0	0	0	0	6-0-1	2014	1/0	19	0	0	0	0	0-0-1
	2007 2008	15/15 29/28	1146 2304	0 1	0 1	0 0	0 0	11-1-3 26-1-2	2016	14/5	595	4	0	0	0	13-0-1
	2008	3/1	163	0	0	0	0	2-0-1-2	2017 2018	16/16 7/2	1242 275	3 1	1	0	0	12-3-1 7-0-0
	12 Years	201/187	15788	1	8	5	0	158-13-30	2019	19/11	1136	6	4	1	0	17-1-1
	MARQUA	ND, ALLY	(6 Years	60/35	3363	14	5	1	0	49-7-4
	Midfielder									TT, TIFFE	NV					
	2001	GP/GS 4/4	MIN 242	G 1	A 0	Y 1	R 0	W-L-T 0-4-0		Ht.: 5-2 / B		23. 19	972			
	MASAR, I		2.2	-	Ū	-	0	0.10		GP/GS	MIN	G	Α	Y	R	W-L-T
	Forward / H		nrn• Anril	3 19	86				1991 1992	1/0 2/2	25 140	0 1	0	0	0	0-1-0 0-2-0
		GP/GS	MIN	G	A	Y	R	W-L-T	1993	9/4	492	1	1	0	0	8-1-0
	2009	1/0	18	0	0	0	0	1-0-0	1994	8/3	302	2	1	1	0	7-1-0
	MASCAR	0, JEN (r	née Jen	Strei	iffer))			1995 1996	23/11 24/20	1198 1519	8 13	7 3	1 1	0 0	20-1-2 21-1-2
	Midfielder						_		1990	17/17	1371	8	14	1	0	15-2-0
	1999	GP/GS 1/1	MIN 90	G O	A 1	Y 0	R 0	W-L-T 1-0-0	1998	20/19	1362	14	9	0	0	18-0-2
	2000	3/3	194	2	2	0	0	2-0-1	1999 2000	27/26 35/31	2087 2643	21 15	12 9	0 1	0 0	23-2-2 21-6-8
LLI.	2 Years	4/4	284	2	3	0	0	3-0-1	2000	5/4	390	3	1	1	0	21-0-0
	MATHIAS	S. MERRI ⁻	TΤ						2002	12/11	911	9	5	1	0	8-2-2
5	Defender /								2003 2005	18/7 5/2	795 207	4 1	1 0	1 0	0 0	12-2-4 4-0-1
Б	2018	GP/GS 1/0	MIN 13	G O	A 0	Y 0	R 0	W-L-T 1-0-0		206/157		100	63	8	0	159-22-25
	McCAFFI			0	0	0	0	1-0-0								
	Forward / H			8. 19	93					HEATHER / ht.: 5-5 / i	orn. lun	0 10	270			
Y		GP/GS	MIN	G	Α	Y	R	W-L-T	Detenuel	GP/GS	MIN	6 9, 13 G	A (Y	R	W-L-T
\geq	2015 2016	4/0 2/1	101 135	1 0	1 1	0 0	0 0	3-1-0	1999	1/0	28	0	0	0	0	1-0-0
5	2016 2 Years	6/1	236	1	2	0	0	2-0-0 5-1-0	2001 2002	1/0 1/0	9 27	0	0	0 0	0 0	1-0-0 1-0-0
					_	-	-		2002	2/0	79	0	0	0	0	2-0-0
	McCART Defender /			20	1966				2004	28/18	1908	2	0	0	0	22-2-4
<u></u>	2010114017	GP/GS	MIN	G,	A	Y	R	W-L-T	2005 2006	8/8 22/20	684 1758	0	0	0 1	0 0	7-0-1 18-0-4
	1987	10/8	750	0	0	0	0	5-4-1	2008	8/8	656	0	1	1	0	6-0-2
5	1988 1990	6/5 4/2	449 276	0	0 1	0 0	0 0	2-2-2 4-0-0	2008	25/24	1866	0	1	3	0	23-1-1
5	1991	15/7	949	Ő	1	0	0	10-4-1	2009	8/7 10/10	606 824	0	1	0 1	0	7-0-1 8-1-1
	1993	2/0	84	0	0	0	0	2-0-0	2010 2011	4/1	225	0	0	0	0	2-1-1
	1994 6 Years	5/2 42/24	169 2677	0	0 2	0	0 0	4-1-0 27-11-4	2012	19/8	884	0	5	1	0	17/0/2
2	McCASK								12 Years	137/104	9554	2	8	7	0	115-5-17
5	Forward / H			1, 19	96				MONRO	E, MARY-I	RANCE	ES				
Ż	2019	GP/GS	MIN	G	A	Y 0	R	W-L-T 5-0-1	Midfielder	r / Ht.: 5-0 /						
	2018	6/1	157	0	0	0	0	5-0-1	2000	GP/GS 3/1	MIN 157	G O	A 1	Y 0	R 0	W-L-T 2-0-1
\geq	McDERM			. 10	1005				2001	6/5	414	0	0	0	0	0-5-1
2	Midfielder	GP/GS	MIN	g. 16, G	1965 A	Y	R	W-L-T	2 Years	9/6	571	0	1	0	0	2-5-2
\leq	1986	6/2	345	4	0	0	0	4-2-0	MODON							
	1988	1/0	26	0	0	0	0	0-1-0	MORGAI	Ht.: 5-7 / B	nrn: lulv	2. 198	19			
Q	2 Years	7/2	371	4	0	0	0	4-3-0		GP/GS	MIN	G	Α	Y	R	W-L-T
2	McDONA			<u>.</u>	000				2010	8/0	232	4	1	0	0 0	6-1-1
~	Forward / H	It.: 5-10 / I GP/GS	Born: Feb. MIN	28, 1 G	988 A	Y	R	W-L-T	2011 2012	19/2 31/27	654 2319	6 28	2 21	0 0	0	12-3-4 27-1-3
ä	2016	1/0	45	0	0	0	0	1-0-0	2013	12/10	811	6	4	0	0	10-0-2
J	2018	2/1	67	1	0	0	0	2-0-0	2014	7/4	418	5	4	0	0	6-0-1
9	2019 3 Years	11/1 14/2	326 438	1 2	1	0	0 0	9-1-1 1 2-1-1	2015 2016	22/19 21/16	1546 1504	7 17	0 3	1 0	0 0	17-2-3 18-0-3
2				2	'	0	0	12-1-1	2017	14/7	689	7	2	0	0	10-3-1
5	McGRAD Defender /			11 10	007				2018	19/18	1500	18	3	0	0	17-0-2
Q	Peretinet /	GP/GS	MIN	G G	997 A	Y	R	W-L-T	2019 10 Years	16/15 169/118	1231 10904	9 107	3 43	0	0 0	13-1-2 136-11-22
D	2018	1/0	32	0	0	0	0	1-0-0				,		•	Ũ	

۲

	YR DO	W-L-T 2-0-0	OSBORNE, LESLIE Midfielder / Ht.: 5-8 / Born: May 27, 1983 GP/GS MIIN G A Y R W-L-T 2004 9/5 495 0 0 1 0 7-1-1	
NEATON, NATALIE Forward / Ht.: 5-10 / Born: May 24, 1974			2005 2/0 38 0 0 0 2-0-0 2006 19/12 1096 2 1 0 0 17-0-2 2007 22/14 1402 0 1 1 0 18-1-3 2008 8/3 391 1 0 0 7-0-1	
1995 3/0 66 2 0 0 1998 3/1 126 2 0 0	Y R 0 0 0 0 0 0	W-L-T 3-0-0 3-0-0 6-0-0	2009 1/0 29 0 0 0 1-0-0 6 Years 61/34 3451 3 3 2 0 52-2-7 OVERBECK, CARLA (née Carla Werden)	
NOGUEIRA, CASEY Forward / Ht.: 5-6 / Born: Feb. 23, 1989			Defender / Ht.: 5-7 / Born: May 9, 1969 GP/GS MIN G Y R W-L-T 1988 3/2 251 0 0 0 1-1-1	
2007 1/1 45 0 0 0 2010 4/0 113 0 1 0	Y R D 0 D 0 D 0	W-L-T 0-0-1 4-0-0 4-0-1	1989 1/1 90 0 0 0 0 0-0-1 1990 3/3 225 0 0 0 3-0-0 1991 25/25 2217 0 1 1 0 18-6-1 1993 8/8 720 0 0 0 7-1-0	
OAKES, JILL Midfielder / Ht.: 5-4 / Born: July 18, 1984			1994 13/13 1170 2 2 1 0 12-1-0 1995 25/25 2252 3 1 2 0 21-2-2 1996 24/22 1984 2 0 1 0 21-1-2	
2005 1/0 12 0 0 0	Y R D 0	W-L-T 1-0-0	1997 5/5 450 0 0 0 3-2-0 1998 23/23 1876 0 0 0 20-1-2 1999 27/27 2078 0 1 2 0 23-2-2 2000 13/9 620 0 1 0 8-3-2	
OHAI, KEALIA Forward / Ht.: 5-7 / Born: Jan. 31, 1992 GP/GS MIN G A	YR	W-L-T	12 Years 170/163 13933 7 5 8 0 137-20-13 OYSTER, MEGAN	
2016 3/2 100 1 0 0 O'HARA, KELLEY	0 C	3-0-0	Defender / Ht.: 5-8 / Born: Sept. 3, 1992 GP/GS MIN G W-L-T 2017 2/0 58 0 0 0 2-0-0	
Defender / Ht.: 5-5 / Born: Aug. 4, 1988 GP/GS MIN G A	YR	W-L-T	PARLOW, CINDY	
$\begin{array}{cccccccccccccccccccccccccccccccccccc$	0 0 1 0 1 0 0 0 0 0 0 0 0 0 0 0 0 0 1 0 0 0 1 0 0 0 1 0 0 0 4 0	2-0-1 3-1-0 22-1-3 6-0-1 7-2-3 13-1-3 19-0-3 10-2-1 7-0-1 11-0-2 100-7-18	Forward / Ht.: 5-11 / Born: May 8, 1978 GP/GS MIN G V R VII 1966 20/5 7 R VII 196 0 0 17.15 8 2 0 0 17.17 196 0 10 0 10 0 10 0 10 0 10 0 10 0 10 1 0 10 1 0 10 1 <th c<="" td=""></th>	
O'REILLY, HEATHER			PEARMAN, TAMMY	
	YR	W-L-T	Defender / Ht.: 5-7 / Born: Dec. 15, 1973 GP/GS MIN G A Y R W-L-T	
2003 10/1 289 2 0 0 2004 12/0 285 1 2 0 2005 7/3 245 1 2 0		6-1-1 7-1-2 10-0-2 7-0-0	1995 1/0 26 1 0 0 1-0-0 1996 3/0 54 0 0 0 3-0-0 1997 5/1 176 0 0 0 5-0-0 3 Years 9/1 256 1 0 0 9-0-0	
2007 21/17 1388 7 1	0 1 0 1 0	11-0-3 16-1-4 33-1-2	PICKERING, EMILY Midfielder / Ht.: 5-5 / Born: Feb. 1, 1963	
2009 8/7 606 0 3 0 2010 18/17 1211 2 6 0 2011 18/18 1418 3 3 0 2012 27/17 1458 6 13 0 2013 14/13 1143 1 4 0		7-0-1 15-1-2 12-2-4 23-1-3 11-0-3 15-2-15	GP/GS MIN G A Y R W-L-T 1985 2/2 150 1 0 0 0 0-1-1 1986 6/6 540 0 0 0 0 4-2-0 1987 4/4 300 0 0 0 2-2-0 1992 1992 2/2 117 0 1 0 0-2-0 7 4 Years 14/14 1107 1 0 1 0 6-7-1	
2015 12/4 445 5 2 0 2016 4/1 165 1 1 0	0 0 2 0 2 0	8-1-3 4-0-0 185-11-45	POORE, LOUELLEN Defender / HL: 5-4 / Born: Jan. 30, 1970 GP/GS MIN G A Y R W-LT	
ORLANDOS, LAUREN Defender / Ht.: 5-10 / Born: July 16, 1981	-		1992 2/1 96 0 0 0 0 0-2-0 PRESS, CHRISTEN Forward / Ht.: 5-7 / Born: Dec. 29, 1988	
	Y R D 0	W-L-T 0-0-1	Forward / Ht.: 5-7 / Born: Dec. 29, 1988	
ORRISON, ANN Defender			2014 23/14 1322 11 5 1 0 16-3-4	
GP/GS MIN G A	Y R D O	W-L-T 0-3-1	2016 25/9 1122 12 6 0 22-0-3 2017 16/8 741 3 3 1 0 12-3-1 2018 10/4 445 2 4 0 8-0-2 2019 24/10 1181 5 12 0 0 20-1-3 7 Years 130/63 6524 51 34 2 0 103-9-18	

117

ALL-TIME PLAYER REGISTER

										KEDI (n	óo Kori I	Cono	hoz)			
	PRYCE, I	'Ht.: 5-10 /	Born: Ma	w 30.	1982					., KERI (n. 7 Ht.: 5-4 / B						
	2010111017	GP/GS	MIN	G	A	Y	R	W-L-T	2010114017	GP/GS	MIN	G	A	Y	R	W-L-T
-	2000	8/7	675	0	1	0	0	5-2-1	1991 1992	4/3 1/1	321 90	0 0	1 0	0 0	0 0	4/0/0 0/1/0
	PUGH, M			~ ~					1993	1/1	90	0	0	0	0	0/1/0
	Forward /	Ht.: 5-5 / B GP/GS	orn: April MIN	29, 1 G	998 A	Y	R	W-L-T	1994	2/2	88	0	0	0	0	2/0/0
	2016	17/12	1078	4	7	1	0	14-0-3	2000 2001	1/0 4/1	32 169	0 0	0 0	0 0	0 0	0/0/1 1/1/2
-	2017	12/9	756	2	4	0	0	9-3-0	6 Years	13/8	790	0	1	0	0	7/3/3
	2018	14/10	832	6	3	0	0	13-0-1								
	2019 4 Years	19/7 62/38	841 3507	6 18	2 16	0	0 0	15-1-3 51-4-7	REMER,	SHARON						
									1095	GP/GS	MIN	G O	A 0	Y 0	R 0	W-L-T
		MARGARI ' ht.: 5-5 / e		10	1005				1985 1986	4/3 2/2	300 105	0	0	0	0	0-3-1 1-1-0
	Delelluel /	GP/GS	MIN	G G	A	Y	R	W-L-T	2 Years	6/5	405	ŏ	ŏ	Ő	Ő	1-4-1
	2019	1/1	90	0	0	0	0	1-0-0	DIDOEW		117					
	PUTZ, C/	AROLINE							RIDGEW	ELL, KATI		•		v		
		Ht.: 5-7 / B	orn: July 1	12, 19	980				1985	GP/GS 1/1	MIN 90	G O	A 0	Y 0	R 0	W-L-T 0-1-0
		GP/GS	MIN	G	Α	Y	R	W-L-T	1987	2/1	80	Ő	Ő	0	0	1-1-0
	2000	1/0	4	1	0	0	0	1-0-0	2 Years	3/2	170	0	0	0	0	1-2-0
		LLI, SARA								T, STEPH						
	Forward /	Ht.: 5-4 / Bo GP/GS	orn: June MIN	7, 19 G	72 A	Y	R	W-L-T		Ht.: 5-3 / B		5. 197	79			
	1992	2/2	180	Ő	õ	0	0	0-2-0		GP/GS	MIN	G	Α	Y	R	W-L-T
	1993	13/6	776	7	0	0	0	10-3-0	2001	7/2	331	1	0	0	0	1-5-1
	1994 1995	12/6 8/2	688 264	1	4 1	0 0	0 0	11-1-0 8-0-0	ROBERT	S, TIFFAN	IV					
	4 Years	35/16	1908	8	5	Ő	Ő	29-6-0		/ Ht.: 5-4 /		y 5, 1	977			
		NE, CHRIS	TIF (né	e Ch	ristie	Pea	ree)		GP/GS	MIN	G	Α	Y	R	W-L-T
H		'Ht.: 5-6 / E				1 00	100	/	1994 1995	13/13 23/20	1098 1744	4 1	1 3	1 1	0 0	12-1-0 19-2-2
		GP/GS	MIN	G	Α	Y	R	W-L-T	1995	22/6	911	1	2	1	0	19-2-2
2	1997 1998	18/16 19/14	1402 1165	2 0	1	0 1	0 0	16-2-0 18-0-1	1997	2/2	121	0	1	0	0	2-0-0
0	1998	19/14	910	0	2	1	0	18-0-1	1998	10/2	366	0	0	0	0	8-1-1
5	2000	32/30	2537	2	2	0	0	22-4-6	1999 2002	12/4 10/7	555 498	0 1	0 0	0 0	0 0	11-1-0 10-0-0
	2001	4/2	243	0	0	0	0	1-1-2	2003	15/8	789	Ō	2	1	0	11-1-3
	2003 2004	17/15 28/26	1286 2260	0	1 0	0 1	0 0	13-1-3 24-1-3	2004	5/0	163	0	0	0	0	4-0-1
\geq	2006	20/17	1532	0	0	0	0	17-0-3	9 Years	112/62	6245	7	9	4	0	96-7-9
5	2007 2008	20/20 35/35	1741 3066	0	1 0	1 0	0 0	18-1-1 32-1-2	ROBINS	ON, LEIGH	ANN					
	2008	5/5	450	0	1	0	0	4-0-1		Ht.: 5-9 / E		17, 1	986			
	2010	10/9	831	0	0	1	0	8-1-1		GP/GS	MIN	G	Α	Y	R	W-L-T
	2011 2012	18/18 32/31	1590 2595	0	0 2	0 0	0 0	11-3-4 28-1-3	2013	2/1	124	0	0	0	0	2-0-0
	2012	11/10	775	0	1	1	0	8-0-3	RODRIG	JEZ, AMY						
	2014	17/14	1328	0	0	0	0	10-3-4		Ht.: 5-4 / Bo						
5	2015 17 Years	7/2 311/272	300 24011	0 4	0 12	0 6	0 0	6-0-1 253-20-38	2005	GP/GS	MIN	G	A	Y	R	W-L-T
H				т	14	5	3	200 20-00	2005 2006	2/0 3/0	61 43	0 0	0 0	0 0	0 0	2-0-0 2-0-1
		/, ALYSSA ht.: 5-8 / B		21 1	092				2008	26/11	1359	6	7	0	0	24-1-1
2	. or waru /	GP/GS	MIN	G 21, 1	A 1902	Y	R	W-L-T	2009	7/5	396	0 7	1	0 0	0	6-0-1 14-1-2
	2000	3/1	97	0	0	0	0	1-2-0	2010 2011	17/13 18/18	991 1102	4	1 3	0	0 0	14-1-2
	2001 2 Years	5/3 8/4	221 318	0	0	0 0	0 0	1-4-0 2-6-0	2012	29/5	904	9	5	0	0	26-1-2
				0	0	U	Ű	2-0-0	2014	12/4	375	2	2 3	0 0	0	9-1-2
5		.PH, SAR/ /ht.:5-5/E		27 1	082				2015 2018	15/5 2/0	589 43	2 0	3 0	0	0 0	11-1-3 2-0-0
	Delelluel /	GP/GS	MIN	G (27, 1	A	Y	R	W-L-T	11 Years	132/61	5873		22	Ō	Ō	109-8-15
	2001	2/1	86	0	0	0	0	1-1-0								
2	RAPINO	E, MEGAN								CK, SHAUN		4 10				
2		/ Ht.: 5-7 /	Born: Jul						rorward /	Ht.: 5-8 / Bo GP/GS	orn: April MIN	4, 19 G	// A	Y	R	W-L-T
8	0000	GP/GS	MIN	G	A	Y	R	W-L-T	1998	1/0	22	õ	0	0	0	1-0-0
N	2006 2009	4/0 7/6	74 473	2 2	0 1	0 1	0 0	4-0-0 6-0-1								
	2010	10/8	620	4	2	2	0	7-1-2	ROWE, C	CHRISTY /Ht.: 5-4/	Born. Int	v 5 1	072			
щ	2011	18/13	1085	3	5	1	0	12-3-3	windtielder	GP/GS	MIN	y 5, 1: G	973 A	Y	R	W-L-T
R	2012 2013	29/20 7/7	1649 619	8 4	12 3	0 0	0 0	26-1-2 4-0-3	1996	1/0	9	Õ	0	0	0	1-0-0
a	2014	21/16	1253	6	7	2	0	15-3-3								
5	2015 2016	17/14 4/1	983 131	2 0	9 0	2 0	0 0	15-0-2 2-0-2	RUTTEN	, JILL / Ht.: 5-8 /	Born- Se	nt. 2	1969			
	2018	12/8	648	3	5	0	0	10-1-1	manender	GP/GS	MIN	μι. 2, G	A	Y	R	W-L-T
	2019	15/14	1075	9	7	2	0	12-0-3	1998	1/0	21	0	0	0	0	1-0-0
	12 Years	160/123	9824	50	63	10	0	127-9-24								



۲

QALIEDRI																
	RUNN, BI	EUKV						SUNNET	FT, EMILY							
			0 10								000					
Defender /						_		Detender	/ Ht.: 5-7 / M	,		-		_		
	GP/GS	MIN	G	Α	Y	R	W-L-T		GP/GS	MIN	G	Α	Y	R	W-L-T	
2008	2/2	153	0	1	0	0	2-0-0	2015	4/1	170	0	0	0	0	3-1-0	
2010	1/0	35	0	0	0	0	1-0-0	2016	8/4	397	0	0	0	0	8-0-0	
2011	12/8	800	0	0	0	0	10-0-2	2018	14/9	874	0	1	1	0	17-0-1	-
2012	22/9	1255	õ	ŏ	õ	õ	20-0-2	2019	14/8	741	Ō	2	Ō	Ō	11-1-2	
				Ő	Ő	0		4 Years	40/22	2182	ŏ	3	1	ŏ	35-2-3	
2013	12/10	940	0				10-0-2	+ icais	10/22	2102	0	5		0	00-2-0	
2014	22/20	1757	0	1	0	0	14-3-5	SPRING	ER. ZOLA							
2015	25/25	2184	0	0	1	0	19-2-4					4070				
2016	23/23	1897	0	3	0	0	20-0-3	Detender	/ Ht.: 5-4 / E					_		
2017	16/16	1350	Ō	1	1	Ō	12-3-1		GP/GS	MIN	G	Α	Y	R	W-L-T	- i -
2018	14/12	1109	õ	1	Ō	õ	13-0-1	1992	1/1	90	0	0	0	0	0-1-0	
								1993	8/5	495	0	0	0	0	5-3-0	
2019	22/21	1785	0	0	1	0	19-1-3	2 Years	9/6	585	0	0	0	0	5-4-0	U 2
11 Years	171/146	13265	0	7	3	0	140-9-23		0,0		•	•	•	•		
								STEADN	1AN, AMY							
SCHMED	ES KELL	V (née k	Kellv	Wils	nn)				/ Ht.: 5-2 / E	arn. Sant	9 1	09/				
Forward / H					011)			Detenuer					v	п	W I T	
TOTWATU / T	GP/GS				v	R	W I T	0001	GP/GS	MIN	G	A	Y	R	W-L-T	
		MIN	G	Α	Y		W-L-T	2001	4/1	162	0	0	1	0	1-3-0	
2002	3/1	157	1	1	0	0	2-1-0	OTEMAN								
2005	1/0	10	0	0	0	0	1-0-0	STEWA								
2 Years	4/1	167	1	1	0	0	3-1-0	Defender .	/ Ht.: 5-6 / E	Born: Nov.	. 12 , 1	974				
									GP/GS	MIN	G	Α	Y	R	W-L-T	
SCHNUR	MECHA	N						1997	2/0	53	0	0	0	0	1-1-0	
Defender /								STRONO	G, JENNIFE	ER						
	GP/GS	MIN	G	Α	Y	R	W-L-T	Defender	-,							
2010	6/5	384	0	0	0	0	6-0-0	Derenuer	GP/GS	MIN	G		Y	R	W I T	
								1000				A			W-L-T	
SCHOTT.								1992	1/0	63	0	0	0	0	0-1-0	
/																
Forward / H				81					AN, ANDI							- 12
	GP/GS	MIN	G	Α	Y	R	W-L-T	Midfielde	r / Ht.: 5-7 /	Born: De	c. 20,	1995				
2001	5/4	320	1	0	0	0	1-4-0		GP/GS	MIN	G	Α	Y	R	W-L-T	
								2016	4/4	330	0	2	0	0	4-0-0	
SCHWOY								2017	3/1	76	0	0	0	0	2-0-1	
								2018	4/4	241	ŏ	ŏ	1	ŏ	3-0-1	
Forward / H								2010	4/0	145	Ő	Ő	Ō	0	3-0-1	
	GP/GS	MIN	G	Α	Y	R	W-L-T									
1997	3/1	156	0	0	0	0	3-0-0	4 Years	15/9	792	0	2	1	0	12-0-3	
1999	1/1	45	0	0	0	0	1-0-0		Y, LINDSA	V						
2 Years	4/2	201	Ō	Ō	Ō	Ō	4-0-0									
		201	•	•	•	•	100	Forward /	Ht.: 5-6 / B	orn: Sept.	22, 1	983				
2 Tedis																
									GP/GS	MIN	G	Α	Υ	R	W-L-T	
SERLEN								2003		MIN 371		A 0	Y 0	R 0	W-L-T 3-1-4	
			ie 20,	1978	1				GP/GS 8/2	371	G				3-1-4	G
SERLEN			ie 20, G	1978 A	Y	R	W-L-T	2004	GP/GS 8/2 25/13	371 1224	G 0 8	0 3	0 1	0 0	3-1-4 21-1-3	OGR
SERLEN	/ Ht.: 5-6 / GP/GS	Born: Jun	G	Α		R O		2004 2005	GP/GS 8/2 25/13 5/2	371 1224 295	G 0 8 0	0 3 0	0 1 0	0 0 0	3-1-4 21-1-3 5-0-0	OGRA
SERLENO Midfielder	/ Ht.: 5-6 / GP/GS 26/9	Born: Jun MIN 1385	G 6	А З	Y 2	0	18-3-5	2004 2005 2006	GP/GS 8/2 25/13 5/2 20/13	371 1224 295 1071	G 0 8 0 5	0 3 0 2	0 1 0 0	0 0 0	3-1-4 21-1-3 5-0-0 16-0-4	DGRAN
SERLENO Midfielder 2000 2001	/ Ht.: 5-6 / GP/GS 26/9 4/2	Born: Jun MIN 1385 206	G 6 0	A 3 0	Y 2 0	0 0	18-3-5 1-1-2	2004 2005 2006 2007	GP/GS 8/2 25/13 5/2 20/13 21/13	371 1224 295 1071 1162	G 0 8 0 5 4	0 3 0 2 4	0 1 0 0	0 0 0 0	3-1-4 21-1-3 5-0-0 16-0-4 18-0-3	DGRAM
SERLENO Midfielder	/ Ht.: 5-6 / GP/GS 26/9	Born: Jun MIN 1385	G 6	А З	Y 2	0	18-3-5	2004 2005 2006 2007 2008	GP/GS 8/2 25/13 5/2 20/13 21/13 34/30	371 1224 295 1071 1162 2153	G 0 8 0 5 4 12	0 3 0 2 4 5	0 1 0 0 0	0 0 0 0 0	3-1-4 21-1-3 5-0-0 16-0-4 18-0-3 31-1-2	OGRAMS
SERLENO Midfielder 2000 2001 2 Years	/ Ht.: 5-6 / GP/GS 26/9 4/2 30/11	Born: Jun MIN 1385 206	G 6 0	A 3 0	Y 2 0	0 0	18-3-5 1-1-2	2004 2005 2006 2007 2008 2009	GP/GS 8/2 25/13 5/2 20/13 21/13 34/30 6/3	371 1224 295 1071 1162 2153 300	G 0 8 0 5 4 12 1	0 3 0 2 4 5 0	0 1 0 0 0 0	0 0 0 0 0 0	3-1-4 21-1-3 5-0-0 16-0-4 18-0-3 31-1-2 5-0-1	OGRAMS
SERLENO Midfielder 2000 2001 2 Years SHORT, O	/ Ht.: 5-6 / GP/GS 26/9 4/2 30/11	Born: Jun MIN 1385 206 1591	G 6 0 6	A 3 0 3	Y 2 0	0 0	18-3-5 1-1-2	2004 2005 2006 2007 2008 2009 2010	GP/GS 8/2 25/13 5/2 20/13 21/13 34/30 6/3 1/0	371 1224 295 1071 1162 2153 300 45	G 0 8 0 5 4 12 1 0	0 3 0 2 4 5 0 0	0 1 0 0 0 0 0	0 0 0 0 0 0 0	3-1-4 21-1-3 5-0-0 16-0-4 18-0-3 31-1-2 5-0-1 0-0-1	DGRAMS (
SERLENO Midfielder 2000 2001 2 Years	/ Ht.: 5-6 / GP/GS 26/9 4/2 30/11	Born: Jun MIN 1385 206 1591	G 6 0 6	A 3 0 3	Y 2 0	0 0	18-3-5 1-1-2	2004 2005 2006 2007 2008 2009 2010 2011	GP/GS 8/2 25/13 5/2 20/13 21/13 34/30 6/3 1/0 5/1	371 1224 295 1071 1162 2153 300 45 207	G 0 8 0 5 4 12 1 0 2	0 3 0 2 4 5 0 0 1	0 1 0 0 0 0 0 0	0 0 0 0 0 0 0	3-1-4 21-1-3 5-0-0 16-0-4 18-0-3 31-1-2 5-0-1 0-0-1 5-0-0	DGRAMS CO
SERLENO Midfielder 2000 2001 2 Years SHORT, O	/ Ht.: 5-6 / GP/GS 26/9 4/2 30/11	Born: Jun MIN 1385 206 1591	G 6 0 6	A 3 0 3	Y 2 0	0 0	18-3-5 1-1-2	2004 2005 2006 2007 2008 2009 2010	GP/GS 8/2 25/13 5/2 20/13 21/13 34/30 6/3 1/0	371 1224 295 1071 1162 2153 300 45	G 0 8 0 5 4 12 1 0	0 3 0 2 4 5 0 0	0 1 0 0 0 0 0	0 0 0 0 0 0 0	3-1-4 21-1-3 5-0-0 16-0-4 18-0-3 31-1-2 5-0-1 0-0-1	DGRAMS CO
SERLENO Midfielder 2000 2001 2 Years SHORT, O Defender /	/ Ht.: 5-6 / GP/GS 26/9 4/2 30/11 CASEY Ht.: 5-8 / E GP/GS	' Born: Jun MIN 1385 206 1591 Born: Aug. MIN	G 0 6 23, 1 G	A 3 0 3 990 A	Y 2 0 2 Y	0 0 0	18-3-5 1-1-2 19-4-7 W-L-T	2004 2005 2006 2007 2008 2009 2010 2011 9 Years	GP/GS 8/2 25/13 5/2 20/13 21/13 34/30 6/3 1/0 5/1 125/77	371 1224 295 1071 1162 2153 300 45 207 6828	G 0 8 0 5 4 12 1 0 2	0 3 0 2 4 5 0 0 1	0 1 0 0 0 0 0 0	0 0 0 0 0 0 0	3-1-4 21-1-3 5-0-0 16-0-4 18-0-3 31-1-2 5-0-1 0-0-1 5-0-0	DGRAMS COM
SERLENO Midfielder 2000 2001 2 Years SHORT, C Defender / 2016	/ Ht.: 5-6 / GP/GS 26/9 4/2 30/11 CASEY Ht.: 5-8 / E GP/GS 4/4	'Born: Jun MIN 1385 206 1591 Born: Aug. MIN 315	G 6 6 23, 1 G	A 3 3 3 990 A 0	Y 2 0 2 Y 1	0 0 0 R 0	18-3-5 1-1-2 19-4-7 W-L-T 4-0-0	2004 2005 2006 2007 2008 2009 2010 2011 9 Years TAYLOR	GP/GS 8/2 25/13 5/2 20/13 21/13 34/30 6/3 1/0 5/1 125/77 2, BRITTAN	371 1224 295 1071 1162 2153 300 45 207 6828	G 0 8 0 5 4 12 1 0 2 32	0 3 0 2 4 5 0 0 1 1 5	0 1 0 0 0 0 0 0	0 0 0 0 0 0 0	3-1-4 21-1-3 5-0-0 16-0-4 18-0-3 31-1-2 5-0-1 0-0-1 5-0-0	DGRAMS COMI
SERLENC Midfielder 2000 2001 2 Years SHORT, C Defender / 2016 2017	/ Ht.: 5-6 / GP/GS 26/9 4/2 30/11 CASEY Ht.: 5-8 / E GP/GS 4/4 15/13	'Born: Jun MIN 1385 206 1591 Born: Aug. MIN 315 1116	G 6 6 23, 1 G 0	A 3 0 3 990 A 0 1	Y 2 0 2 Y 1 1	0 0 0 R 0 0	18-3-5 1-1-2 19-4-7 W-L-T 4-0-0 12-2-1	2004 2005 2006 2007 2008 2009 2010 2011 9 Years TAYLOR	GP/GS 8/2 25/13 5/2 20/13 21/13 34/30 6/3 1/0 5/1 125/77	371 1224 295 1071 1162 2153 300 45 207 6828	G 0 8 0 5 4 12 1 0 2 32	0 3 0 2 4 5 0 0 1 1 5	0 1 0 0 0 0 0 0	0 0 0 0 0 0 0	3-1-4 21-1-3 5-0-0 16-0-4 18-0-3 31-1-2 5-0-1 0-0-1 5-0-0	DGRAMS COMP
SERLENO Midfielder 2000 2001 2 Years SHORT, C Defender / 2016 2017 2018	/ Ht.: 5-6 / GP/GS 26/9 4/2 30/11 CASEY Ht.: 5-8 / E GP/GS 4/4 15/13 8/2	'Born: Jun 1385 206 1591 Born: Aug. MIN 315 1116 271	G 6 6 23, 1 G 0 0	A 3 0 3 990 A 0 1 1	Y 2 0 2 Y 1 1 0	0 0 0 R 0 0 0	18-3-5 1-1-2 19-4-7 W-L-T 4-0-0 12-2-1 6-0-2	2004 2005 2006 2007 2008 2009 2010 2011 9 Years TAYLOR	GP/GS 8/2 25/13 5/2 20/13 21/13 34/30 6/3 1/0 5/1 125/77 2, BRITTAN	371 1224 295 1071 1162 2153 300 45 207 6828	G 0 8 0 5 4 12 1 0 2 32	0 3 0 2 4 5 0 0 1 1 5	0 1 0 0 0 0 0 0	0 0 0 0 0 0 0	3-1-4 21-1-3 5-0-0 16-0-4 18-0-3 31-1-2 5-0-1 0-0-1 5-0-0	OGRAMS COMPE
SERLENO Midfielder 2000 2001 2 Years SHORT, C Defender / 2016 2017 2018 2019	/ Ht.: 5-6 / GP/GS 26/9 4/2 30/11 CASEY Ht.: 5-8 / I GP/GS 4/4 15/13 8/2 4/2	'Born: Jun MIN 1385 206 1591 Born: Aug. MIN 315 1116 271 247	G 6 6 23, 1 G 0 0 0 0	A 3 0 3 990 A 0 1 1 0	Y 2 2 2 Y 1 1 0 0	0 0 0 8 0 0 0 0	18-3-5 1-1-2 19-4-7 W-L-T 4-0-0 12-2-1 6-0-2 3-0-1	2004 2005 2006 2007 2008 2009 2010 2011 9 Years TAYLOR Defender	GP/GS 8/2 25/13 5/2 20/13 21/13 34/30 6/3 1/0 5/1 125/77 2, BRITTAN / Ht.: 5-7 / E GP/GS	371 1224 295 1071 1162 2153 300 45 207 6828 √Y Sorn: Sept MIN	G 0 8 0 5 4 12 1 0 2 32 t. 18, G	0 3 0 2 4 5 0 0 1 15 1987 A	0 1 0 0 0 0 0 0 1	0 0 0 0 0 0 0 0 0 0	3-1-4 21-1-3 5-0-0 16-0-4 18-0-3 31-1-2 5-0-1 0-0-1 5-0-0 104-3-18 W-L-T	DGRAMS COMPET
SERLENO Midfielder 2000 2001 2 Years SHORT, C Defender / 2016 2017 2018	/ Ht.: 5-6 / GP/GS 26/9 4/2 30/11 CASEY Ht.: 5-8 / E GP/GS 4/4 15/13 8/2	'Born: Jun 1385 206 1591 Born: Aug. MIN 315 1116 271	G 6 6 23, 1 G 0 0	A 3 0 3 990 A 0 1 1	Y 2 0 2 Y 1 1 0	0 0 0 R 0 0 0	18-3-5 1-1-2 19-4-7 W-L-T 4-0-0 12-2-1 6-0-2	2004 2005 2006 2007 2008 2009 2010 2011 9 Years TAYLOR Defender	GP/GS 8/2 25/13 5/2 20/13 21/13 34/30 6/3 1/0 5/1 125/77 4. BRITTAN / Ht.: 5-7 / E GP/GS 1/0	371 1224 295 1071 1162 2153 300 45 207 6828 ↓ ¥ Sorn: Sept MIN 12	G 0 8 0 5 4 12 1 0 2 32 32	0 3 0 2 4 5 0 0 1 15 1987 A 0	0 1 0 0 0 0 0 0 1 Y	0 0 0 0 0 0 0 0 0 0 0 0	3-1-4 21-1-3 5-0-0 16-0-4 18-0-3 31-1-2 5-0-1 0-0-1 5-0-0 104-3-18 W-L-T 1-0-0	OGRAMS COMPETI
SERLENO Midfielder 2000 2001 2 Years SHORT, C Defender / 2016 2017 2018 2019	/ Ht.: 5-6 / GP/GS 26/9 4/2 30/11 CASEY Ht.: 5-8 / I GP/GS 4/4 15/13 8/2 4/2	'Born: Jun MIN 1385 206 1591 Born: Aug. MIN 315 1116 271 247	G 6 6 23, 1 G 0 0 0 0	A 3 0 3 990 A 0 1 1 0	Y 2 2 2 Y 1 1 0 0	0 0 0 8 0 0 0 0	18-3-5 1-1-2 19-4-7 W-L-T 4-0-0 12-2-1 6-0-2 3-0-1	2004 2005 2006 2007 2008 2009 2010 2011 9 Years TAYLOR Defender 2010 2011	GP/GS 8/2 25/13 5/2 20/13 21/13 34/30 6/3 1/0 5/1 125/77 4, BRITTAN / Ht: 5-7 / E GP/GS 1/0 1/1	371 1224 295 1071 1162 2153 300 45 207 6828 ∛Y Som: Sept MIN 12 90	G 0 8 0 5 4 12 1 0 2 32 32	0 3 0 2 4 5 0 0 1 15 1987 A 0 0	0 1 0 0 0 0 0 0 0 1 Y 0	0 0 0 0 0 0 0 0 0 0 0 0	3-1-4 21-1-3 5-0-0 16-0-4 18-0-3 31-1-2 5-0-1 0-0-1 5-0-0 104-3-18 W-L-T 1-0-0 1-0-0	OGRAMS COMPETITI
SERLENO Midfielder 2000 2001 2 Years SHORT, C Defender / 2016 2017 2018 2019 4 Years	/ Ht.: 5-6 / GP/GS 26/9 4/2 30/11 CASEY Ht.: 5-8 / E GP/GS 4/4 15/13 8/2 4/2 31/21	7 Born: Jun MIN 1385 206 1591 Born: Aug. MIN 315 1116 271 247 1949	G 6 6 23, 1 G 0 0 0 0	A 3 0 3 990 A 0 1 1 0	Y 2 2 2 Y 1 1 0 0	0 0 0 8 0 0 0 0	18-3-5 1-1-2 19-4-7 W-L-T 4-0-0 12-2-1 6-0-2 3-0-1	2004 2005 2006 2007 2008 2009 2010 2011 9 Years TAYLOR Defender	GP/GS 8/2 25/13 5/2 20/13 21/13 34/30 6/3 1/0 5/1 125/77 4. BRITTAN / Ht.: 5-7 / E GP/GS 1/0	371 1224 295 1071 1162 2153 300 45 207 6828 ↓ ¥ Sorn: Sept MIN 12	G 0 8 0 5 4 12 1 0 2 32 32	0 3 0 2 4 5 0 0 1 15 1987 A 0	0 1 0 0 0 0 0 0 1 Y	0 0 0 0 0 0 0 0 0 0 0 0	3-1-4 21-1-3 5-0-0 16-0-4 18-0-3 31-1-2 5-0-1 0-0-1 5-0-0 104-3-18 W-L-T 1-0-0	OGRAMS COMPETITIC
SERLENC Midfielder 2000 2001 2 Years SHORT, C Defender / 2016 2017 2018 2019 4 Years SLATON,	/ Ht.: 5-6 / GP/GS 26/9 4/2 30/11 CASEY Ht.: 5-8 / F GP/GS 4/4 15/13 8/2 4/2 31/21 DANIELL	7 Born: Jun MIN 1385 206 1591 Born: Aug. MIN 315 1116 271 1949 .E	G 6 6 23, 1 6 0 0 0 0 0 0	A 3 0 3 990 A 0 1 1 0 2	Y 2 2 2 Y 1 1 0 0	0 0 0 8 0 0 0 0	18-3-5 1-1-2 19-4-7 W-L-T 4-0-0 12-2-1 6-0-2 3-0-1	2004 2005 2006 2007 2008 2010 2011 9 Years TAYLOR Defender, 2010 2011 2 Years	GP/GS 8/2 25/13 5/2 20/13 21/13 34/30 6/3 1/0 5/1 125/77 4, BRITTAN / Ht.: 5-7 / E GP/GS 1/0 1/1 2/1	371 1224 295 1071 1162 2153 300 45 207 6828 ∛Y Som: Sept MIN 12 90	G 0 8 0 5 4 12 1 0 2 32 32	0 3 0 2 4 5 0 0 1 15 1987 A 0 0	0 1 0 0 0 0 0 0 0 1 Y 0	0 0 0 0 0 0 0 0 0 0 0 0	3-1-4 21-1-3 5-0-0 16-0-4 18-0-3 31-1-2 5-0-1 0-0-1 5-0-0 104-3-18 W-L-T 1-0-0 1-0-0	OGRAMS COMPETITIO
SERLENO Midfielder 2000 2001 2 Years SHORT, C Defender / 2016 2017 2018 2019 4 Years	/ Ht.: 5-6 / GP/GS 26/9 4/2 30/11 CASEY Ht.: 5-8 / F GP/GS 4/4 15/13 8/2 4/2 31/21 DANIELL Ht.: 5-6 / F	' Born: Jun MIN 1385 206 1591 Born: Aug. MIN 315 1116 271 247 1949 E Born: June	G 6 6 23, 1 6 0 0 0 0 0 0	A 3 3 990 A 0 1 1 0 2 980	Y 2 0 2 2 Y 1 1 0 0 2	0 0 R 0 0 0 0 0	18-3-5 1-1-2 19-4-7 W-L-T 4-0-0 12-2-1 6-0-2 3-0-1 25-2-4	2004 2005 2006 2007 2008 2009 2010 2011 9 Years TAYLOR Defender. 2010 2011 2 Years TOMEK,	GP/GS 8/2 25/13 5/2 20/13 21/13 34/30 6/3 1/0 5/1 125/77 4, BRITTAN / Ht: 5-7 / E GP/GS 1/0 1/1 2/1 CHRIS	371 1224 295 1071 1162 2153 300 45 207 6828 ∛ Sorn: Sept MIN 12 90 102	G 0 8 0 5 4 12 1 0 2 32 32 6 0 0 0 0 0	0 3 0 2 4 5 0 0 1 15 1987 A 0 0	0 1 0 0 0 0 0 0 0 1 Y 0	0 0 0 0 0 0 0 0 0 0 0 0	3-1-4 21-1-3 5-0-0 16-0-4 18-0-3 31-1-2 5-0-1 0-0-1 5-0-0 104-3-18 W-L-T 1-0-0 1-0-0	OGRAMS COMPETITION
SERLENC Midfielder, 2000 2001 2 Years SHORT, C Defender / 2016 2017 2018 2019 4 Years SLATON, Defender /	/ Ht.: 5-6 / GP/CS 26/9 4/2 30/11 CASEY Ht.: 5-8 / E GP/CS 4/4 15/13 8/2 31/21 DANIELL Ht.: 5-6 / E GP/CS	' Born: Jun MIN 1385 206 1591 Born: Aug. MIN 315 1116 271 247 1949 E Born: June MIN	G 6 23, 1 6 0 0 0 0 0 0 0	A 3 0 3 9900 A 0 1 1 0 2 9800 A	Y 2 0 2 Y 1 1 0 0 2 Y	0 0 R 0 0 0 0 R	18-3-5 1-1-2 19-4-7 W-L-T 4-0-0 12-2-1 6-0-2 3-0-1 25-2-4 W-L-T	2004 2005 2006 2007 2008 2009 2010 2011 9 Years TAYLOR Defender. 2010 2011 2 Years TOMEK,	GP/GS 8/2 25/13 5/2 20/13 21/13 34/30 6/3 1/0 5/1 125/77 1/25/77 1/0 1/1 2/1 CHRIS r / Born: Ma	371 1224 295 1071 1162 2153 300 45 207 6828 √Y 30rn: Sept MIN 12 90 102 y 19, 19€	G 0 8 0 5 4 12 1 0 2 2 32 32 6 0 0 0 0 0	0 3 0 2 4 5 0 0 1 1 5 1987 A 0 0 0 0	0 1 0 0 0 0 0 0 0 1 Y 0 0 0	0 0 0 0 0 0 0 0 0 0 0 0 0 0	3-1-4 21-1-3 5-0-0 16-0-4 18-0-3 31-1-2 5-0-1 0-0-1 5-0-0 104-3-18 W-L-T 1-0-0 1-0-0 2-0-0	OGRAMS COMPETITIONS
SERLENC Midfielder 2000 2001 2 Years SHORT, C Defender / 2016 2017 2018 2019 4 Years SLATON, Defender / 1999	/ Ht.: 5-6 / GP/GS 26/9 4/2 30/11 CASEY Ht.: 5-8 / F GP/GS 4/4 15/13 8/2 4/2 31/21 DANIELL Ht.: 5-6 / F GP/GS 1/1	' Born: Jun MIN 1385 206 1591 300 1591 315 1116 217 247 1949 E Born: June MIN 62	G 6 0 6 23, 1 G 0 0 0 0 0 0 0 0	A 3 0 3 9900 A 0 1 1 0 2 9800 A 0	Y 2 0 2 2 Y 1 1 0 0 2 Y 0 2	0 0 0 8 0 0 0 0 0 0 0 0 0 0 0	18-3-5 1-1-2 19-4-7 W-L-T 4-0-0 12-2-1 6-0-2 3-0-1 25-2-4 W-L-T 1-0-0	2004 2005 2007 2008 2009 2010 2011 9 Years TAYLOR Defender, 2010 2011 2 Years TOMEK, Midfielder	GP/GS 8/2 25/13 5/2 20/13 21/13 34/30 6/3 1/0 5/1 125/77 k, BRITTAN / Ht.: 5-7 / E GP/GS 1/0 1/1 2/1 CHRIS r / Born: Ma GP/GS	371 1224 295 1071 1162 2153 300 45 207 6828 VY Born: Sept MIN 12 90 102 y 19, 196 MIN	G 0 8 0 5 4 12 1 0 2 32 32 32 6 0 0 0 0 0 6 4 G	0 3 0 2 4 5 0 0 1 1 5 1 5 1 15 1987 A 0 0 0 0 C	0 1 0 0 0 0 0 0 0 1 Y 0 0 D	0 0 0 0 0 0 0 0 0 0 0 0 0 0 0 0	3-1-4 21-1-3 5-0-0 16-0-4 18-0-3 31-1-2 5-0-1 0-0-1 5-0-0 104-3-18 W-L-T 1-0-0 1-0-0 2-0-0 W-L-T	OGRAMS COMPETITIONS
SERLENC Midfielder 2000 2001 2 Years SHORT, C Defender / 2016 2017 2018 2019 4 Years SLATON, Defender / 1999 2000	/ Ht.: 5-6 / GP/CS 26/9 4/2 30/11 CASEY Ht.: 5-8 / F GP/CS 4/4 15/13 8/2 4/2 31/21 DANIELL Ht.: 5-6 / F GP/CS 1/1 23/12	7 Born: Jun MIN 1385 206 1591 Born: Aug. MIN 315 1116 271 247 1949 .E Born: June MIN 62 1424	6 0 6 23, 1 6 0 0 0 0 0 0 0 0 0 0 0 0 0 0	A 3 0 3 9900 A 0 1 1 0 2 9800 A 0 3	Y 2 0 2 Y 1 1 0 0 2 Y 0 1	0 0 0 8 0 0 0 0 0 0 0 0 0	18-3-5 1-1-2 19-4-7 W-L-T 4-0-0 12-2-1 6-0-2 3-0-1 25-2-4 W-L-T 1-0-0 16-3-4	2004 2005 2007 2008 2007 2010 2011 9 Years TAYLOR Defender. 2010 2011 2 Years TOMEK, Midfielder 1986	GP/GS 8/2 25/13 5/2 20/13 21/13 34/30 6/3 1/0 5/1 125/77 4, BRITTAN 7 Ht: 5-7 / E GP/GS 1/0 1/1 2/1 CHRIS r / BOrn: Ma GP/GS 6/6	371 1224 295 1071 1162 2153 300 45 207 6828 VY Sorn: Sept MIN 12 90 102 y 19, 196 MIN 540	6 0 8 0 5 4 12 1 0 2 32 32 32 6 0 0 0 0 6 4 6 0 0	0 3 0 2 4 5 0 0 1 1 5 1 5 1 15 1987 A 0 0 0 0 0 8 7 4 5 0 0 1 1 5 8 7 A 8 7 8 7 8 7 8 7 8 7 8 7 8 8 7 8 8 7 8 9 8 8 8 9 8 9	0 1 0 0 0 0 0 0 0 1 Y 0 0 0 V 0 0 0 0 0 0 0 0 0 0 0 0 0	0 0 0 0 0 0 0 0 0 0 0 0 0 0 0 0 0 0	3-1-4 21-1-3 5-0-0 16-0-4 18-0-3 31-1-2 5-0-1 0-0-1 5-0-0 104-3-18 W-L-T 1-0-0 1-0-0 2-0-0 W-L-T 4-2-0	OGRAMS COMPETITIONS
SERLENC Midfielder 2000 2001 2 Years SHORT, C Defender / 2016 2017 2018 2019 4 Years SLATON, Defender / 1999	/ Ht.: 5-6 / GP/GS 26/9 4/2 30/11 CASEY Ht.: 5-8 / F GP/GS 4/4 15/13 8/2 4/2 31/21 DANIELL Ht.: 5-6 / F GP/GS 1/1	' Born: Jun MIN 1385 206 1591 300 1591 315 1116 217 247 1949 E Born: June MIN 62	G 6 0 6 23, 1 G 0 0 0 0 0 0 0 0	A 3 0 3 9900 A 0 1 1 0 2 9800 A 0	Y 2 0 2 2 Y 1 1 0 0 2 Y 0 2	0 0 0 8 0 0 0 0 0 0 0 0 0 0 0	18-3-5 1-1-2 19-4-7 W-L-T 4-0-0 12-2-1 6-0-2 3-0-1 25-2-4 W-L-T 1-0-0	2004 2005 2007 2008 2009 2010 2011 9 Years TAYLOR Defender, 2010 2011 2 Years TOMEK, Midfielder	GP/GS 8/2 25/13 5/2 20/13 21/13 34/30 6/3 1/0 5/1 125/77 k, BRITTAN / Ht.: 5-7 / E GP/GS 1/0 1/1 2/1 CHRIS r / Born: Ma GP/GS	371 1224 295 1071 1162 2153 300 45 207 6828 VY Born: Sept MIN 12 90 102 y 19, 196 MIN	G 0 8 0 5 4 12 1 0 2 32 32 32 6 0 0 0 0 6 4 G	0 3 0 2 4 5 0 0 1 1 5 1 5 1 15 1987 A 0 0 0 0 C	0 1 0 0 0 0 0 0 0 1 Y 0 0	0 0 0 0 0 0 0 0 0 0 0 0 0 0 0 0 0 0	3-1-4 21-1-3 5-0-0 16-0-4 18-0-3 31-1-2 5-0-1 0-0-1 5-0-0 104-3-18 W-L-T 1-0-0 2-0-0 W-L-T 4-2-0 2-3-0	OGRAMS COMPETITIONS U
SERLENC Midfielder 2000 2001 2 Years SHORT, C Defender / 2016 2017 2018 2019 4 Years SLATON, Defender / 1999 2000	/ Ht.: 5-6 / GP/CS 26/9 4/2 30/11 CASEY Ht.: 5-8 / F GP/CS 4/4 15/13 8/2 4/2 31/21 DANIELL Ht.: 5-6 / F GP/CS 1/1 23/12	7 Born: Jun MIN 1385 206 1591 Born: Aug. MIN 315 1116 271 247 1949 .E Born: June MIN 62 1424	6 0 6 23, 1 6 0 0 0 0 0 0 0 0 0 0 0 0 0 0	A 3 0 3 9900 A 0 1 1 0 2 9800 A 0 3	Y 2 0 2 Y 1 1 0 0 2 Y 0 1	0 0 0 8 0 0 0 0 0 0 0 0 0	18-3-5 1-1-2 19-4-7 W-L-T 4-0-0 12-2-1 6-0-2 3-0-1 25-2-4 W-L-T 1-0-0 16-3-4	2004 2005 2007 2008 2007 2010 2011 9 Years TAYLOR Defender. 2010 2011 2 Years TOMEK, Midfielder 1986	GP/GS 8/2 25/13 5/2 20/13 21/13 34/30 6/3 1/0 5/1 125/77 4, BRITTAN 7 Ht: 5-7 / E GP/GS 1/0 1/1 2/1 CHRIS r / BOrn: Ma GP/GS 6/6	371 1224 295 1071 1162 2153 300 45 207 6828 VY Sorn: Sept MIN 12 90 102 y 19, 196 MIN 540	6 0 8 0 5 4 12 1 0 2 32 32 32 6 0 0 0 0 6 4 6 0 0	0 3 0 2 4 5 0 0 1 1 5 1 9 87 A 0 0 0 0 0 C 8 7 4 5 0 0 1 1 5 87 C 8 7 87 6 87 87 87 87 87 87 87 87 87 87 87 87 87	0 1 0 0 0 0 0 0 0 1 Y 0 0 0 V 0 0 0 0 0 0 0 0 0 0 0 0 0	0 0 0 0 0 0 0 0 0 0 0 0 0 0 0 0 0 0	3-1-4 21-1-3 5-0-0 16-0-4 18-0-3 31-1-2 5-0-1 0-0-1 5-0-0 104-3-18 W-L-T 1-0-0 1-0-0 2-0-0 W-L-T 4-2-0	DGRAMS COMPETITIONS U.
SERLENC Midfielder 2000 2001 2 Years SHORT, C Defender / 2016 2017 2018 2019 4 Years SLATON, Defender / 1999 2000 2002 2003	/ Ht.: 5-6 / GP/GS 26/9 4/2 30/11 CASEY Ht.: 5-8 / E GP/GS 4/2 31/21 DANIELL Ht.: 5-6 / E GP/GS 1/1 23/12 11/11 8/2	7 Born: Jun MIN 1385 206 1591 Born: Aug. MIN 315 1116 271 247 1949 E Born: June MIN 62 1424 874 874 328	6 0 6 23, 1 6 0 0 0 0 0 0 0 0 0 0 0 0 0 0 0 0 0 0	A 3 0 3 9900 A 0 1 1 0 2 9800 A 0 3 0 0	Y 2 0 2 2 Y 1 1 0 0 2 Y 0 1 0 1 0	0 0 0 0 0 0 0 0 0 0 0 0	18-3-5 1-1-2 19-4-7 W-L-T 4-0-0 12-2-1 6-0-2 3-0-1 25-2-4 W-L-T 1-0-0 16-3-4 7-2-2 7-0-1	2004 2005 2007 2008 2009 2010 2011 9 Years TAYLOR Defender, 2010 2011 2 Years TOMEK, Midfielde 1986 1987 2 Years	GP/GS 8/2 25/13 5/2 20/13 21/13 34/30 6/3 1/0 5/1 125/77 1/25/77 1/0 1/1 2/1 CHRIS r/Born: Ma GP/GS 6/6 5/4 11/10	371 1224 2955 1071 1162 2153 300 45 207 6828 WY 3007 6828 WY 3007 122 90 102 90 102 919, 196 MIN 540 330	6 0 8 0 5 4 12 1 0 2 32 32 6 6 0 0 0 0 6 4 6 0 0 0	0 3 0 2 4 5 0 0 1 1 5 1987 A 0 0 0 0 1 15	0 1 0 0 0 0 0 0 0 1 Y 0 0	0 0 0 0 0 0 0 0 0 0 0 0 0 0 0 0 0 0	3-1-4 21-1-3 5-0-0 16-0-4 18-0-3 31-1-2 5-0-1 0-0-1 5-0-0 104-3-18 W-L-T 1-0-0 2-0-0 W-L-T 4-2-0 2-3-0	DGRAMS COMPETITIONS U.S.
SERLENC Midfielder, 2000 2001 2 Years SHORT, C Defender / 2016 2017 2018 2019 4 Years SLATON, Defender / 1999 2000 2002	/ Ht.: 5-6 / GP/CS 26/9 4/2 30/11 CASEY Ht.: 5-8 / E GP/CS 4/4 15/13 8/2 4/2 31/21 DANIELL Ht.: 5-6 / I GP/CS 1/1 23/12	7 Born: Jun MIN 1385 206 1591 3000 1591 3000 315 1116 271 247 1949 E Born: June MIN 62 1424 874	6 0 6 23, 1 6 0 0 0 0 0 0 0 0 0 0 0 0 0 0 0 0 0 0	A 3 0 3 9900 A 0 1 1 0 2 9800 A 0 3 0	Y 2 0 2 2 Y 1 1 1 0 0 2 Y 0 1 0 0 0	0 0 0 8 0 0 0 0 0 0 0 0 0 0 0	18-3-5 1-1-2 19-4-7 W-L-T 4-0-0 12-2-1 6-0-2 3-0-1 25-2-4 W-L-T 1-0-0 16-3-4 7-2-2	2004 2005 2007 2008 2009 2010 2011 9 Years TAYLOR Defender, 2010 2011 2 Years TOMEK, Midfielder 1986 1987	GP/GS 8/2 25/13 5/2 20/13 21/13 34/30 6/3 1/0 5/1 125/77 1/25/77 1/0 1/1 2/1 CHRIS r/Born: Ma GP/GS 6/6 5/4 11/10	371 1224 2955 1071 1162 2153 300 45 207 6828 WY 3007 6828 WY 3007 122 90 102 90 102 919, 196 MIN 540 330	6 0 8 0 5 4 12 1 0 2 32 32 6 6 0 0 0 0 6 4 6 0 0 0	0 3 0 2 4 5 0 0 1 1 5 1987 A 0 0 0 0 1 15	0 1 0 0 0 0 0 0 0 1 Y 0 0	0 0 0 0 0 0 0 0 0 0 0 0 0 0 0 0 0 0	3-1-4 21-1-3 5-0-0 16-0-4 18-0-3 31-1-2 5-0-1 0-0-1 5-0-0 104-3-18 W-L-T 1-0-0 2-0-0 W-L-T 4-2-0 2-3-0	DGRAMS COMPETITIONS U.S.I
SERLENC Midfielder, 2000 2001 2 Years SHORT, C Defender / 2016 2017 2018 2019 4 Years SLATON, Defender / 1999 2000 2002 2003 4 Years	/ Ht.: 5-6 / GP/GS 26/9 4/2 30/11 CASEY Ht.: 5-8 / E GP/GS 4/4 15/13 8/2 4/4 31/21 DANIELL Ht.: 5-6 / E GP/GS 1/1 23/12 11/11 8/2 4/3/26	7 Born: Jun MIN 1385 206 1591 Born: Aug. MIN 315 1116 271 247 1949 E Born: June MIN 62 1424 874 874 328	6 0 6 23, 1 6 0 0 0 0 0 0 0 0 0 0 0 0 0 0 0 0 0 0	A 3 0 3 9900 A 0 1 1 0 2 9800 A 0 3 0 0	Y 2 0 2 2 Y 1 1 1 0 0 2 Y 0 1 0 0 0	0 0 0 0 0 0 0 0 0 0 0 0	18-3-5 1-1-2 19-4-7 W-L-T 4-0-0 12-2-1 6-0-2 3-0-1 25-2-4 W-L-T 1-0-0 16-3-4 7-2-2 7-0-1	2004 2005 2007 2008 2009 2010 2011 9 Years TAYLOR Defender, 2010 2011 2 Years TOMEK, Midfielder 1986 1987 2 Years TOWER,	GP/GS 8/2 25/13 5/2 20/13 21/13 34/30 6/3 1/0 5/1 125/77 4. BRITTAN / Ht: 5-7/E GP/GS 1/0 1/1 2/1 CHRIS r / Born: Ma GP/GS 6/4 11/10 , RITA	371 1224 2955 1071 1162 2153 300 45 207 6828 √Y 300rn: Sepi MIN 12 90 90 102 102 102 103 104 105 107 1 116 107 1 116 2 15 3 107 1 116 2 15 3 3 3 3 3 3 3 3 3 3	6 0 8 0 5 4 12 1 0 2 32 32 6 0 0 0 0 0 0 0	0 3 0 2 4 5 0 0 1 1 5 0 0 1 1 5 7 A 0 0 0 0 0 0	0 1 0 0 0 0 0 0 0 1 Y 0 0	0 0 0 0 0 0 0 0 0 0 0 0 0 0 0 0 0 0	3-1-4 21-1-3 5-0-0 16-0-4 18-0-3 31-1-2 5-0-1 0-0-1 5-0-0 104-3-18 W-L-T 1-0-0 2-0-0 W-L-T 4-2-0 2-3-0	DGRAMS COMPETITIONS U.S.H
SERLENC Midfielder, 2000 2001 2 Years SHORT, C Defender / 2016 2017 2018 2019 4 Years SLATON, Defender / 1999 2000 2002 2003 4 Years SMITH, G	/ Ht.: 5-6 / GP/CS 26/9 4/2 30/11 CASEY Ht.: 5-8 / E GP/CS 4/4 15/13 8/2 4/2 31/21 DANIELL Ht.: 5-6 / E GP/CS 1/1 23/12 11/11 8/2 43/26 CAYLE	7 Born: Jun MIN 1385 206 1591 Born: Aug. MIN 315 1116 271 247 1949 E Born: June 62 1424 874 328 2688	6 0 6 23, 1 6 0 0 0 0 0 0 0 0 0 0 0 0 0 0 0 0 0 0	A 3 0 3 9900 A 0 1 1 1 0 2 9800 A 0 3 0 0 3	Y 2 0 2 Y 1 1 0 0 2 Y 0 1 0 0 1	0 0 0 0 0 0 0 0 0 0 0 0	18-3-5 1-1-2 19-4-7 W-L-T 4-0-0 12-2-1 6-0-2 3-0-1 25-2-4 W-L-T 1-0-0 16-3-4 7-2-2 7-0-1	2004 2005 2007 2008 2009 2010 2011 9 Years TAYLOR Defender, 2010 2011 2 Years TOMEK, Midfielder 1986 1987 2 Years TOWER,	GP/GS 8/2 25/13 5/2 20/13 21/13 34/30 6/3 1/0 5/1 125/77 1/25/77 1/0 1/1 2/1 CHRIS r/Born: Ma GP/GS 6/6 5/4 11/10	371 1224 295 1071 1162 2153 300 45 207 6828 √Y Born: Sept MIN 12 90 102 y 19, 196 MIN 540 330 870 orn: Nov.	6 0 8 0 5 4 12 1 0 2 32 32 4 6 0 0 0 0 5 4 6 0 0 0 0 0 2 2 32 5 4 6 0 0 5 4 6 6 0 5 5 4 1 2 1 2 32 6 0 0 5 4 1 2 1 1 0 2 2 32 6 0 0 5 4 1 2 1 1 0 2 2 2 2 2 2 2 2 2 2 2 2 2	0 3 0 2 4 5 0 0 1 1 5 0 0 1 1 5 7 1 987 A 0 0 0 0 0 971	0 1 0 0 0 0 0 0 0 0 0 0 0 0 0 0 0 0 0 0	0 0 0 0 0 0 0 0 0 0 0 0 0 0 0 0 0	3-1-4 21-1-3 5-0-0 16-0-4 18-0-3 31-1-2 5-0-1 0-0-1 5-0-0 104-3-18 W-L-T 1-0-0 1-0-0 2-0-0 W-L-T 4-2-0 2-3-0 6-5-0	DGRAMS COMPETITIONS U.S. HIS
SERLENC Midfielder, 2000 2001 2 Years SHORT, C Defender / 2016 2017 2018 2019 4 Years SLATON, Defender / 1999 2000 2002 2003 4 Years	/ Ht.: 5-6 / GP/GS 26/9 4/2 30/11 CASEY Ht.: 5-8 / I GP/GS 4/2 31/21 DANIELL Ht.: 5-6 / I GP/GS 1/1 23/12 11/11 8/2 43/26 GAYLE / Ht.: 5-3 /	 Y Born: Jun MIN 1385 206 1591 Born: Aug. MIN 315 1116 271 247 1949 E Born: June MIN 62 1424 874 328 2688 Y Born: Nov 	6 0 6 23, 1 6 0 0 0 0 0 0 0 0 0 0 0 0 0 0 0 0 0 0	A 3 0 3 9900 A 0 1 1 1 0 2 9800 A 0 3 0 0 3 3 1 967	Y 2 0 2 Y 1 1 0 0 2 Y 0 1 0 0 1	0 0 0 0 0 0 0 0 0 0 0 0	18-3-5 1-1-2 19-4-7 W-L-T 4-0-0 12-2-1 6-0-2 3-0-1 25-2-4 W-L-T 1-0-0 16-3-4 7-2-2 7-0-1 31-5-7	2004 2005 2006 2007 2008 2009 2010 2011 9 Years TAYLOR Defender, 2010 2011 2 Years TOMEK, Midfieldet 1986 1987 2 Years TOWER, Forward /	GP/GS 8/2 25/13 5/2 20/13 21/13 34/30 6/3 1/0 5/1 125/77 4, BRITTAN / Ht: 5-7 / B GP/GS 6/6 5/4 11/10 , RITA Ht: 5-7 / B(G) GP/GS	371 1224 295 1071 1162 2153 300 45 207 6828 VY 3007 6828 VY 3007 827 90 102 y 19, 196 MIN 540 330 870 0077 870	6 0 8 0 5 4 12 1 0 2 32 32 6 6 6 6 6 7 6 7 6 7 6 7 6 7 7 7 7 7 7 7 7 7 7 7 7 7	0 3 0 2 4 5 0 0 1 15 1987 A 0 0 0 0 0 8 7 1 A	0 1 0 0 0 0 0 0 1 Y 0 0 0 1 Y 0 0 0 1	0 0 0 0 0 0 0 0 0 0 0 0 0 0 0 0 0 0 0	3-1-4 21-1-3 5-0-0 16-0-4 18-0-3 31-1-2 5-0-1 0-0-1 5-0-0 104-3-18 W-L-T 1-0-0 1-0-0 2-0-0 W-L-T 4-2-0 2-3-0 6-5-0	OGRAMS COMPETITIONS U.S. HIS
SERLENC Midfielder, 2000 2001 2 Years SHORT, C Defender / 2016 2017 2018 2019 4 Years SLATON, Defender / 1999 2000 2002 2003 4 Years SMITH, G	/ Ht.: 5-6 / GP/CS 26/9 4/2 30/11 CASEY Ht.: 5-8 / E GP/CS 4/4 15/13 8/2 4/2 31/21 DANIELL Ht.: 5-6 / E GP/CS 1/1 23/12 11/11 8/2 43/26 CAYLE	7 Born: Jun MIN 1385 206 1591 Born: Aug. MIN 315 1116 271 247 1949 E Born: June 62 1424 874 328 2688	6 0 6 23, 1 6 0 0 0 0 0 0 0 0 0 0 0 0 0 0 0 0 0 0	A 3 0 3 9900 A 0 1 1 1 0 2 9800 A 0 3 0 0 3	Y 2 0 2 Y 1 1 0 0 2 Y 0 1 0 0 1	0 0 0 0 0 0 0 0 0 0 0 0	18-3-5 1-1-2 19-4-7 W-L-T 4-0-0 12-2-1 6-0-2 3-0-1 25-2-4 W-L-T 1-0-0 16-3-4 7-2-2 7-0-1	2004 2005 2007 2008 2009 2010 2011 9 Years TAYLOR Defender, 2010 2011 2 Years TOMEK, Midfielder 1986 1987 2 Years TOWEK, Forward / 1993	GP/GS 8/2 25/13 5/2 20/13 21/13 34/30 6/3 1/0 5/1 125/77 125/77 1/0 1/1 2/1 CHRIS r / Born: Ma GP/GS 6/4 11/10 ;RITA Ht: 5-7 / B GP/GS 4/0	371 1224 295 1071 1162 2153 300 45 207 6828 ¥Y 3007 102 ¥Y 90 102 ¥19, 196 90 102 ¥19, 196 870 870 870 870 870	6 0 8 0 5 4 12 1 2 2 32 32 5 4 6 0 0 0 0 0 2 32 5 4 6 0 0 0 2 32 5 4 6 0 0 5 4 6 0 2 32 6 0 0 5 4 6 0 2 32 6 0 0 5 4 6 0 0 5 5 4 6 6 0 0 5 5 4 6 6 0 0 5 5 6 6 0 0 5 6 6 0 0 5 6 6 0 0 0 0 0 0 0 0 0 0 0 0 0	0 3 0 2 4 5 0 0 1 1 5 0 0 1 1 5 7 1 5 0 0 1 1 5 0 0 0 0 0 0 0 0 0 0 0 0 0	0 1 0 0 0 0 0 0 0 1 Y 0 0 0 0 V 0 0 0 0 0 1 Y 0 0 0 0 0 0 0 0 0 0 0 0 0	0 0 0 0 0 0 0 0 0 0 0 0 0 0 0 0 0 0 0	3-1-4 21-1-3 5-0-0 16-0-4 18-0-3 31-1-2 5-0-1 0-0-1 5-0-0 104-3-18 W-L-T 1-0-0 104-3-18 W-L-T 4-2-0 2-3 -0 6-5-0 W-L-T 4-0-0	DGRAMS COMPETITIONS U.S. HIST
SERLENC Midfielder, 2000 2001 2 Years SHORT, C Defender / 2016 2017 2018 2019 4 Years SLATON, Defender / 1999 2000 2002 2003 4 Years SMITH, G	/ Ht.: 5-6 / GP/GS 26/9 4/2 30/11 CASEY Ht.: 5-8 / I GP/GS 4/2 31/21 DANIELL Ht.: 5-6 / I GP/GS 1/1 23/12 11/11 8/2 43/26 GAYLE / Ht.: 5-3 /	 Y Born: Jun MIN 1385 206 1591 Born: Aug. MIN 315 1116 271 247 1949 E Born: June MIN 62 1424 874 328 2688 Y Born: Nov 	6 0 6 23, 1 6 0 0 0 0 0 0 0 0 0 0 0 0 0 0 0 0 0 0	A 3 0 3 9900 A 0 1 1 1 0 2 9800 A 0 3 0 0 3 3 1 967	Y 2 0 2 2 Y 1 1 0 0 2 Y 0 1 0 0 1	0 0 0 0 0 0 0 0 0 0 0 0 0 0 0 0	18-3-5 1-1-2 19-4-7 W-L-T 4-0-0 12-2-1 6-0-2 3-0-1 25-2-4 W-L-T 1-0-0 16-3-4 7-2-2 7-0-1 31-5-7 W-L-T	2004 2005 2006 2007 2008 2009 2010 2011 9 Years TAYLOR Defender, 2010 2011 2 Years TOMEK, Midfielder 1986 2 2 Years TOWER, Forward / 1993 1994	GP/GS 8/2 25/13 5/2 20/13 21/13 34/30 6/3 1/0 5/1 125/77 8, BRITTAN / Ht.: 5-7 / B GP/GS 6/6 5/4 11/1 2/1 CHRIS 6/6 5/4 11/10 RITA Ht.: 5-7 / B GP/GS 4/0 2/1	371 1224 295 1071 1162 2153 300 45 207 6828 ¥Y Born: Sept MIN 12 90 102 ¥ 19, 196 MIN 540 330 870 870 870 870 870 870 870 870 870 87	6 0 8 0 5 4 12 1 0 2 32 32 4 6 0 0 0 0 2 1 1 6 0 0 0 0 0 0 0 0 0 1 2 32 1 1 1 1 1 1 1 1 1 1 1 1 1	0 3 0 2 4 5 0 0 1 1 5 1 987 A 0 0 0 0 0 0 0 0 0 0 0 0 0 0 0 0 0 0	0 1 0 0 0 0 0 0 0 0 1 Y 0 0 0 0 V 0 0 0 0 0 0 0 0 0 0 0 0 0	0 0 0 0 0 0 0 0 0 0 0 0 0 0 0 0 0 0 0	3-1-4 21-1-3 5-0-0 16-0-4 18-0-3 31-1-2 5-0-1 0-0-1 5-0-0 104-3-18 W-L-T 1-0-0 1-0-0 2-0-0 W-L-T 4-2-0 2-3-0 6-5-0 W-L-T 4-0-0 2-3-0	OGRAMS COMPETITIONS U.S. HISTO
SERLENC Midfielder 2000 2001 2 Years SHORT, C Defender / 2016 2017 2018 2019 4 Years SLATON, Defender / 1999 2000 2002 2003 4 Years SMITH, G Midfielder	/ Ht.: 5-6 / GP/GS 26/9 4/2 30/11 CASEY Ht.: 5-8 / GP/GS 4/4 15/13 8/2 4/4 31/21 DANIELL Ht.: 5-6 / GP/GS 1/1 23/12 11/11 8/2 43/26 GAYLE GP/GS	<pre>/ Born: Jun MIN 1385 206 1591 Born: Aug. MIN 315 1116 247 1949 E Born: June MIN 62 1424 874 328 2688 / Born: Nor MIN</pre>	6 0 6 23, 1 6 0 0 0 0 0 0 0 0 0 1 0 0 1 0 0 1 0 0 1 0	A 3 0 3 9900 A 0 1 1 0 2 9800 A 0 3 0 3 1 19677 A	Y 2 0 2 Y 1 1 0 0 2 Y 0 1 0 0 1 Y Y	0 0 0 0 0 0 0 0 0 0 0 0 0 0 0 0 0	18-3-5 1-1-2 19-4-7 W-L-T 4-0-0 12-2-1 6-0-2 3-0-1 25-2-4 W-L-T 1-0-0 16-3-4 7-2-2 7-0-1 31-5-7	2004 2005 2007 2008 2009 2010 2011 9 Years TAYLOR Defender, 2010 2011 2 Years TOMEK, Midfielder 1986 1987 2 Years TOWEK, Forward / 1993	GP/GS 8/2 25/13 5/2 20/13 21/13 34/30 6/3 1/0 5/1 125/77 125/77 4/tt: 5-77 GP/GS 6/6 5/4 11/10 RITA Ht: 5-77B GP/GS 4/0	371 1224 295 1071 1162 2153 300 45 207 6828 ¥Y 3007 102 ¥Y 90 102 ¥19, 196 90 102 ¥19, 196 870 870 870 870 870	6 0 8 0 5 4 12 1 2 2 32 32 5 4 6 0 0 0 0 0 2 32 5 4 6 0 0 0 2 32 5 4 6 0 0 5 4 6 0 2 32 6 0 0 5 4 6 0 2 32 6 0 0 5 4 6 0 0 5 5 4 6 6 0 0 5 5 4 6 6 0 0 5 5 6 6 0 0 5 6 6 0 0 5 6 6 0 0 0 0 0 0 0 0 0 0 0 0 0	0 3 0 2 4 5 0 0 1 1 5 0 0 1 1 5 7 1 5 0 0 1 1 5 0 0 0 0 0 0 0 0 0 0 0 0 0	0 1 0 0 0 0 0 0 0 1 Y 0 0 0 0 V 0 0 0 0 0 1 Y 0 0 0 0 0 0 0 0 0 0 0 0 0	0 0 0 0 0 0 0 0 0 0 0 0 0 0 0 0 0 0 0	3-1-4 21-1-3 5-0-0 16-0-4 18-0-3 31-1-2 5-0-1 0-0-1 5-0-0 104-3-18 W-L-T 1-0-0 104-3-18 W-L-T 4-2-0 2-3 -0 6-5-0 W-L-T 4-0-0	OGRAMS COMPETITIONS U.S. HISTOF
SERLENC Midfielder 2000 2001 2 Years SHORT, C Defender / 2016 2017 2018 2019 4 Years SLATON, Defender / 1999 2000 2002 2003 4 Years SMITH, G Midfielder 1992	/ Ht.: 5-6 / GP/CS 26/9 4/2 30/11 CASEY Ht.: 5-8 / E GP/CS 4/4 31/21 DANIELL Ht.: 5-6 / E GP/CS 1/1 23/12 11/11 8/2 43/26 GAYLE / Ht.: 5-3 / GP/CS 2/0	<pre>/ Born: Jun MIN 1385 206 1591 Born: Aug. MIN 315 1116 247 1949 E Born: June MIN 62 1424 874 328 2688 / Born: Nor MIN</pre>	6 0 6 23, 1 6 0 0 0 0 0 0 0 0 0 1 0 0 1 0 0 1 0 0 1 0	A 3 0 3 9900 A 0 1 1 0 2 9800 A 0 3 0 3 1 19677 A	Y 2 0 2 Y 1 1 0 0 2 Y 0 1 0 0 1 Y Y	0 0 0 0 0 0 0 0 0 0 0 0 0 0 0 0 0	18-3-5 1-1-2 19-4-7 W-L-T 4-0-0 12-2-1 6-0-2 3-0-1 25-2-4 W-L-T 1-0-0 16-3-4 7-2-2 7-0-1 31-5-7 W-L-T	2004 2005 2007 2008 2009 2010 2011 9 Years TAYLOR Defender, 2010 2011 2 Years TOMEK, Midfielder 1986 1987 2 Years TOWER, Forward / 1993 1994 2 Years	GP/GS 8/2 25/13 5/2 20/13 21/13 34/30 6/3 1//0 5/1 125/77 4, BRITTAN / Ht: 5-7 / B GP/GS 6/6 5/4 11/10 , RITA Ht: 5-7 / B GP/GS 4/0 2/1 6/1	371 1224 295 1071 1162 2153 300 45 207 6828 ¥Y Born: Sept MIN 12 90 102 ¥ 19, 196 MIN 540 330 870 870 870 870 870 870 870 870 870 87	6 0 8 0 5 4 12 1 0 2 32 32 4 6 0 0 0 0 2 1 1 6 0 0 0 0 0 0 0 0 0 1 2 32 1 1 0 0 0 5 4 1 2 32 1 1 0 0 0 5 4 1 1 2 32 1 1 0 0 0 5 4 1 1 0 0 2 32 1 1 0 0 0 0 0 2 32 1 1 0 0 0 0 0 0 0 0 0 0 0 0 0	0 3 0 2 4 5 0 0 1 1 5 1 987 A 0 0 0 0 0 0 0 0 0 0 0 0 0 0 0 0 0 0	0 1 0 0 0 0 0 0 0 0 1 Y 0 0 0 0 V 0 0 0 0 0 0 0 0 0 0 0 0 0	0 0 0 0 0 0 0 0 0 0 0 0 0 0 0 0 0 0 0	3-1-4 21-1-3 5-0-0 16-0-4 18-0-3 31-1-2 5-0-1 0-0-1 5-0-0 104-3-18 W-L-T 1-0-0 1-0-0 2-0-0 W-L-T 4-2-0 2-3-0 6-5-0 W-L-T 4-0-0 2-3-0	DGRAMS COMPETITIONS U.S. HISTOR
SERLENC Midfielder 2000 2001 2 Years SHORT, C Defender / 2016 2017 2018 2019 4 Years SLATON, Defender / 1999 2000 2002 2003 4 Years SMITH, G Midfielder 1992 SMITH, T	/ Ht.: 5-6 / GP/CS 26/9 4/2 30/11 CASEY Ht.: 5-8 / I GP/CS 4/4 15/13 8/2 4/2 31/21 DANIELL DANIELL DANIELL DANIELL GP/CS 1/1 23/12 11/11 8/2 43/26 GP/CS 2/0 GP/CS 2/0 GP/CS	7 Born: Jun MIN 1385 206 1591 Born: Aug. MIN 315 1116 271 247 1949 E Born: June MIN 62 1424 874 328 2688 7 Born: Nor MIN 79	6 0 6 23, 1 6 0 0 0 0 0 0 0 0 0 0 0 0 0 0 0 0 0 0	A 3 0 3 9900 A 0 1 1 0 2 9800 A 0 3 3 0 0 3 3 1967 A 0	Y 2 0 2 Y 1 1 0 0 2 Y 0 1 0 0 1 Y Y	0 0 0 0 0 0 0 0 0 0 0 0 0 0 0 0 0	18-3-5 1-1-2 19-4-7 W-L-T 4-0-0 12-2-1 6-0-2 3-0-1 25-2-4 W-L-T 1-0-0 16-3-4 7-2-2 7-0-1 31-5-7 W-L-T	2004 2005 2006 2007 2008 2009 2010 2011 9 Years TAYLOR Defender, 2010 2011 2 Years TOMEK, Midfielder 1986 1987 2 Years TOWER, Forward / 1993 1994 2 Years TROTTE	GP/GS 8/2 25/13 5/2 20/13 21/13 34/30 6/3 1/0 5/1 125/77 8, BRITTAN / Ht.: 5-7 / B GP/GS 1/0 1/1 2/1 CHRIS r / Born: Ma GP/GS 5/4 11/10 R, RITA Ht.: 5-7 / B GP/GS 5/4 11/10 R, RITA Ht.: 5-7 / B GP/GS 6/6 5/4 11/10 R, RITA Ht.: 5-7 / B GP/GS 6/6 5/4 11/10 CHRIS C, RITA Ht.: 5-7 / B GP/GS 6/6 5/4 11/10 CHRIS C, RITA Ht.: 5-7 / B GP/GS 6/6 5/4 11/10 CHRIS C, RITA Ht.: 5-7 / B GP/GS 6/6 5/4 C GP/GS 6/6 C G/6 C G/6 C G/7 C C RITA C CHRIS C C C C C C C C C C C C C C C C C C C	371 1224 295 1071 1162 2153 300 45 207 6828 √Y 300 102 y 19, 196 MIN 540 330 870 orn: Nov. MIN 76 95 171	6 0 8 0 5 4 12 1 0 2 32 32 6 0 0 0 0 0 5 4 4 0 0 0 0 0 0 0 0 0 0 0 0 0	0 3 0 2 4 5 0 0 1 15 1987 A 0 0 0 0 0 0 0 0 0 0 0 0 0	0 1 0 0 0 0 0 0 0 0 1 Y 0 0 0 0 V 0 0 0 0 0 0 0 0 0 0 0 0 0	0 0 0 0 0 0 0 0 0 0 0 0 0 0 0 0 0 0 0	3-1-4 21-1-3 5-0-0 16-0-4 18-0-3 31-1-2 5-0-1 0-0-1 5-0-0 104-3-18 W-L-T 1-0-0 1-0-0 2-0-0 W-L-T 4-2-0 2-3-0 6-5-0 W-L-T 4-0-0 2-3-0	DGRAMS COMPETITIONS U.S. HISTORY
SERLENC Midfielder 2000 2001 2 Years SHORT, C Defender / 2016 2017 2018 2019 4 Years SLATON, Defender / 1999 2000 2002 2003 4 Years SMITH, G Midfielder 1992	/ Ht.: 5-6 / GP/GS 26/9 4/2 30/11 CASEY Ht.: 5-8 / E GP/GS 4/4 15/13 8/2 4/4 31/21 DANIELL Ht.: 5-6 / E GP/GS 1/1 23/12 11/11 8/2 43/26 GP/CS 2/0 CAYLOR Ht.: 5-3 / E	<pre>/ Born: Jun MIN 1385 206 1591 Born: Aug. MIN 315 1116 247 1949 E Born: June MIN 62 1424 874 328 2688 / Born: Nor MIN 79 Born: Nor MIN 79</pre>	6 0 6 23, 1 6 0 0 0 0 0 0 0 0 0 0 0 0 0 0 0 0 0 0	A 3 990 A 0 1 1 0 2 980 A 0 3 3 1967 A 0 3 993	Y 2 0 2 Y 1 1 0 0 2 Y 0 1 0 0 1 Y 0	0 0 0 0 0 0 0 0 0 0 0 0 0 0 0 0 0 0 0	18-3-5 1-1-2 19-4-7 W-L-T 4-0-0 12-2-1 6-0-2 3-0-1 25-2-4 W-L-T 1-0-0 16-3-4 7-2-2 7-0-1 31-5-7 W-L-T 0-2-0	2004 2005 2006 2007 2008 2009 2010 2011 9 Years TAYLOR Defender, 2010 2011 2 Years TOMEK, Midfielder 1986 1987 2 Years TOWER, Forward / 1993 1994 2 Years TROTTE	GP/GS 8/2 25/13 5/2 20/13 21/13 34/30 6/3 1/0 5/1 125/77 4, BRITTAN / Ht: 5-7 / B GP/GS 6/6 5/4 11/10 , RITA Ht: 5-7 / B GP/GS 6/6 5/4 11/10 , RITA Ht: 5-7 / B GP/GS 6/6 5/4 11/10 , RITA Ht: 5-8 / B	371 1224 295 1071 1162 2153 300 45 207 6828 VY 3007 6828 VY 3007 6828 VY 300 102 90 102 y 19, 196 MIN 540 330 870 0071 870 95 171 071 76 95	6 0 8 0 5 4 12 12 12 12 12 32 32 32 54 6 0 0 0 0 0 0 0 0 0 0 0 0 0	0 3 2 4 5 0 0 1 1 5 7 0 0 1 1 8 7 8 0 0 0 0 8 7 1 8 0 0 0 0 8 7 1 8 7 8 7 8 0 0 0 1 5 8 7 8 7 8 7 8 7 8 9 9 9 9 9 9 9 9 9 9 9	0 1 0 0 0 0 0 0 0 0 0 1 Y 0 0 0 0 0 V 0 0 0 0 0 0 0 0 0 0 0 0 0	0 0 0 0 0 0 0 0 0 0 0 0 0 0 0 0 0 0 0	3-1-4 21-1-3 5-0-0 16-0-4 18-0-3 31-1-2 5-0-1 0-0-1 5-0-0 104-3-18 W-L-T 1-0-0 1-0-0 2-0-0 W-L-T 4-2-0 2-3-0 6-5-0 W-L-T 4-0-0 2-0-0 6-0-0	DGRAMS COMPETITIONS U.S. HISTORY &
SERLENC Midfielder, 2000 2001 2 Years SHORT, C Defender / 2016 2017 2018 2019 4 Years SLATON, Defender / 1999 2000 2002 2003 4 Years SMITH, G Midfielder, 1992 SMITH, T Defender /	/ Ht.: 5-6 / GP/CS 26/9 4/2 30/11 CASEY Ht.: 5-8 / F GP/CS 4/4 15/13 8/2 4/2 31/21 DANIELL Ht.: 5-8 / F GP/CS 11/11 8/2 43/26 SAYLE / Ht.: 5-3 / F GP/CS 2/0 GP/CS	 Y Born: Jun MIN 1385 206 1591 Born: Aug. MIN 315 1116 271 247 1949 E Born: June MIN 62 1424 874 328 C688 Y Born: Nov MIN 79 Born: Dec. MIN 	6 0 6 23, 1 6 0 0 0 0 0 0 0 0 0 0 0 0 0 0 0 0 0 0	A 3 9990 A 0 1 1 0 2 980 A 0 3 0 0 3 1 967 A 0 980 9 0 3 8 0 990 990 990 990 990 990 990 990 990	Y 2 0 2 Y 1 1 0 0 2 Y 0 1 0 0 1 Y Y	0 0 0 0 0 0 0 0 0 0 0 0 0 0 0 0 0	18-3-5 1-1-2 19-4-7 W-L-T 4-0-0 12-2-1 6-0-2 3-0-1 25-2-4 W-L-T 1-0-0 16-3-4 7-2-2 7-0-1 31-5-7 W-L-T 0-2-0 W-L-T	2004 2005 2007 2008 2009 2010 2011 9 Years TAYLOR Defender, 2010 2011 2 Years TOMEK, Midfielder 1986 1987 2 Years TOWER, Forward / 1993 1994 2 Years TROTTE Forward /	GP/GS 8/2 25/13 5/2 20/13 21/13 31/30 6/3 1/0 5/1 125/77 8/BRITTAN 7/Ht: 5-7/B GP/GS 6/6 5/4 11/10 2/1 CHRIS 6/6 5/4 11/10 8/P/GS 6/1 E7/S 6/1 E7/S 6/1 E7/S 6/1 E7/S 6/1 E7/S 8/D/S	371 1224 2955 1071 1162 2153 300 45 207 6828 √Y 3007 102 y 19, 196 MIN 540 330 870 0070 870 870 0070 870 870 0071 870 870 870 870 870 870 870 870 870 870	6 0 8 0 5 4 12 1 0 2 32 32 6 0 0 0 0 0 5 4 4 0 0 0 0 0 0 0 0 0 0 0 0 0	0 3 2 4 5 0 1 15 1987 A 0 0 0 0 0 0 0 0 0 0 0 0 0	0 1 0 0 0 0 0 0 0 0 1 Y 0 0 0 0 V 0 0 0 0 0 0 0 0 0 0 0 0 0	0 0 0 0 0 0 0 0 0 0 0 0 0 0 0 0 0 0 0	3-1-4 21-1-3 5-0-0 16-0-4 18-0-3 31-1-2 5-0-1 0-0-1 5-0-0 104-3-18 W-L-T 1-0-0 2-0-0 W-L-T 4-2-0 2-3-0 6-5-0 W-L-T 4-0-0 2-0-0 6-0-0	OGRAMS COMPETITIONS U.S. HISTORY &
SERLENC Midfielder 2000 2001 2 Years SHORT, C Defender / 2016 2017 2018 2019 4 Years SLATON, Defender / 1999 2000 2002 2003 4 Years SMITH, G Midfielder 1992 SMITH, T	/ Ht.: 5-6 / GP/GS 26/9 4/2 30/11 CASEY Ht.: 5-8 / E GP/GS 4/4 15/13 8/2 4/4 31/21 DANIELL Ht.: 5-6 / E GP/GS 1/1 23/12 11/11 8/2 43/26 GP/CS 2/0 CAYLOR Ht.: 5-3 / E	<pre>/ Born: Jun MIN 1385 206 1591 Born: Aug. MIN 315 1116 247 1949 E Born: June MIN 62 1424 874 328 2688 / Born: Nor MIN 79 Born: Nor MIN 79</pre>	6 0 6 23, 1 6 0 0 0 0 0 0 0 0 0 0 0 0 0 0 0 0 0 0	A 3 990 A 0 1 1 0 2 980 A 0 3 3 1967 A 0 3 993	Y 2 0 2 Y 1 1 0 0 2 Y 0 1 0 0 1 Y 0	0 0 0 0 0 0 0 0 0 0 0 0 0 0 0 0 0 0 0	18-3-5 1-1-2 19-4-7 W-L-T 4-0-0 12-2-1 6-0-2 3-0-1 25-2-4 W-L-T 1-0-0 16-3-4 7-2-2 7-0-1 31-5-7 W-L-T 0-2-0	2004 2005 2006 2007 2008 2009 2010 2011 9 Years TAYLOR Defender, 2010 2011 2 Years TOMEK, Midfielder 1986 1987 2 Years TOWER, Forward / 1993 1994 2 Years TROTTE	GP/GS 8/2 25/13 5/2 20/13 21/13 34/30 6/3 1/0 5/1 125/77 4, BRITTAN / Ht: 5-7 / B GP/GS 6/6 5/4 11/10 , RITA Ht: 5-7 / B GP/GS 6/6 5/4 11/10 , RITA Ht: 5-7 / B GP/GS 6/6 5/4 11/10 , RITA Ht: 5-8 / B	371 1224 295 1071 1162 2153 300 45 207 6828 VY 3007 6828 VY 3007 6828 VY 300 102 90 102 y 19, 196 MIN 540 330 870 0071 870 95 171 071 76 95	6 0 8 0 5 4 12 12 12 12 12 32 32 32 54 6 0 0 0 0 0 0 0 0 0 0 0 0 0	0 3 2 4 5 0 0 1 1 5 7 0 0 1 1 8 7 8 0 0 0 0 8 7 1 8 0 0 0 0 8 7 1 8 7 8 7 8 0 0 0 1 5 8 7 8 7 8 7 8 7 8 9 9 9 9 9 9 9 9 9 9 9	0 1 0 0 0 0 0 0 0 0 0 1 Y 0 0 0 0 0 V 0 0 0 0 0 0 0 0 0 0 0 0 0	0 0 0 0 0 0 0 0 0 0 0 0 0 0 0 0 0 0 0	3-1-4 21-1-3 5-0-0 16-0-4 18-0-3 31-1-2 5-0-1 0-0-1 5-0-0 104-3-18 W-L-T 1-0-0 1-0-0 2-0-0 W-L-T 4-2-0 2-3-0 6-5-0 W-L-T 4-0-0 2-0-0 6-0-0	DGRAMS COMPETITIONS U.S. HISTORY & II
SERLENC Midfielder, 2000 2001 2 Years SHORT, C Defender / 2016 2017 2018 2019 4 Years SLATON, Defender / 1999 2000 2002 2003 4 Years SMITH, G Midfielder, 1992 SMITH, T Defender /	/ Ht.: 5-6 / GP/CS 26/9 4/2 30/11 CASEY Ht.: 5-8 / E GP/CS 4/2 31/21 DANIELL Ht.: 5-6 / E GP/CS 1/1 23/12 11/11 8/2 43/26 GAYLE / Ht.: 5-3 / E GP/CS 2/0 AYLOR Ht.: 5-3 / E GP/CS 2/0	 Y Born: Jun MIN 1385 206 1591 Born: Aug. MIN 315 1116 271 247 1949 E Born: June MIN 62 1424 874 328 C688 Y Born: Nov MIN 79 Born: Dec. MIN 	6 0 6 23, 1 0 0 0 0 0 0 0 0 0 0 0 0 0 0 0 0 0 0 0	A 3 9990 A 0 1 1 0 2 980 A 0 3 0 0 3 1 967 A 0 980 9 0 3 8 0 990 990 990 990 990 990 990 990 990	Y 2 0 2 Y 1 1 0 0 2 Y 0 1 0 0 1 Y 0 1 Y 0 Y	0 0 R 0 0 0 0 0 0 0 0 0 0 0 0	18-3-5 1-1-2 19-4-7 W-L-T 4-0-0 12-2-1 6-0-2 3-0-1 25-2-4 W-L-T 1-0-0 16-3-4 7-2-2 7-0-1 31-5-7 W-L-T 0-2-0 W-L-T 5-1-1	2004 2005 2007 2008 2009 2010 2011 9 Years TAYLOR Defender, 2010 2011 2 Years TOMEK, Midfielder 1986 1987 2 Years TOMEK, Forward / 1993 1994 2 Years TROTTE Forward / 2006	GP/GS 8/2 25/13 5/2 20/13 21/13 31/30 6/3 1/0 5/1 125/77 8/BRITTAN 7/Ht: 5-7/B GP/GS 6/6 5/4 11/10 2/1 CHRIS 6/6 5/4 11/10 8/P/GS 6/1 E7/S 6/1 E7/S 6/1 E7/S 6/1 E7/S 6/1 E7/S 8/D/S	371 1224 2955 1071 1162 2153 300 45 207 6828 √Y 3007 102 y 19, 196 MIN 540 330 870 0070 870 870 0070 870 870 0071 870 870 870 870 870 870 870 870 870 870	6 0 8 0 5 4 12 1 0 2 32 32 4 6 0 0 0 0 6 4 6 0 0 0 0 0 0 0 0 0 0 0 0 0	0 3 2 4 5 0 1 15 1987 A 0 0 0 0 0 0 0 0 0 0 0 0 0	0 1 0 0 0 0 0 0 0 0 0 0 0 0 0 0 0 0 0 0	0 0 0 0 0 0 0 0 0 0 0 0 0 0 0 0 0 0 0	3-1-4 21-1-3 5-0-0 16-0-4 18-0-3 31-1-2 5-0-1 0-0-1 5-0-0 104-3-18 W-L-T 1-0-0 2-0-0 W-L-T 4-2-0 2-3-0 6-5-0 W-L-T 4-0-0 2-3-0 6-5-0 W-L-T 4-0-0 2-0-0 6-5-0	OGRAMS COMPETITIONS U.S. HISTORY & IN
SERLENC Midfielder 2000 2001 2 Years SHORT, C Defender / 2016 2017 2018 2019 4 Years SLATON, Defender / 1999 2000 2002 2003 4 Years SMITH, G Midfielder 1992 SMITH, T Defender / 2017	/ Ht.: 5-6 / GP/CS 26/9 4/2 30/11 CASEY Ht.: 5-8 / F GP/CS 4/4 15/13 8/2 4/2 31/21 DANIELL Ht.: 5-8 / F GP/CS 11/11 8/2 43/26 SAYLE / Ht.: 5-3 / F GP/CS 2/0 GP/CS	<pre>/ Born: Jun MIN 1385 206 1591 Born: Aug. MIN 315 1116 271 247 1949 E Born: June MIN 62 14247 328 2688 / Born: Nor MIN 79 Born: Dec. MIN 379</pre>	6 0 6 23, 1 0 0 0 0 0 0 0 0 0 0 0 0 0 0 0 0 0 0 0	A 3 9900 A 0 1 1 0 2 9800 A 0 3 0 0 3 1967 A 0 993 A 2	Y 2 0 2 Y 1 1 1 0 0 2 Y 0 1 0 0 1 Y 0 Y 0	0 0 0 0 0 0 0 0 0 0 0 0 0 0 0 0 0 0 0	18-3-5 1-1-2 19-4-7 W-L-T 4-0-0 12-2-1 6-0-2 3-0-1 25-2-4 W-L-T 1-0-0 16-3-4 7-2-2 7-0-1 31-5-7 W-L-T 0-2-0 W-L-T	2004 2005 2007 2008 2009 2010 2011 9 Years TAYLOR Defender, 2010 2011 2 Years TOMEK, Midfielder 1986 1987 2 Years TOWER, Forward / 1993 1994 2 Years TROTTE Forward /	GP/GS 8/2 25/13 5/2 20/13 21/13 34/30 6/3 1/0 5/1 125/77 8, BRITTAN / Ht.: 5-7 / B GP/GS 6/6 5/4 11/1 2/1 CHRIS 6/6 5/4 11/1 gP/GS 4/0 2/1 6/1 ER, INDIA Ht.: 5-8 / B GP/GS 1/0	371 1224 295 1071 1162 2153 300 45 207 6828 √Y Born: Sept MIN 12 90 102 y 19, 196 MIN 540 330 870 orn: Nov. MIN 76 95 171 orn: Marc MIN 1	6 0 8 12 12 12 12 12 12 12 12 12 12	0 3 2 4 5 0 0 1 15 1987 A 0 0 0 0 0 0 0 0 1 1 8 7 A 0 0 0 0 0 0 1 1 5 1 9 7 4 5 0 0 0 1 5 1 9 7 1 5 0 0 0 1 5 1 9 7 1 5 1 9 7 1 5 1 9 7 1 5 1 9 7 1 5 1 9 7 1 5 1 9 7 1 5 1 9 7 1 5 1 1	0 1 0 0 0 0 0 0 0 0 1 Y 0 0 0 0 0 Y 0 0 0 0 0 0 1 Y 0 0 0 0 0 0 0 0 0 0 0 0 0	0 0 0 0 0 0 0 0 0 0 0 0 0 0 0 0 0 0 0	3-1-4 21-1-3 5-0-0 16-0-4 18-0-3 31-1-2 5-0-1 0-0-1 5-0-0 104-3-18 W-L-T 1-0-0 2-0-0 W-L-T 4-2-0 2-3-0 6-5-0 W-L-T 4-0-0 2-0-0 6-0-0	OGRAMS COMPETITIONS U.S. HISTORY & INF

2020_WNTmg001-308(6-24).indd 119

۲

	TVMRA	K, ERIKA							WEISS I	KRISTEN						
		r / Ht.: 5-5 /					_			Ht.: 5-3 / B					_	
*	2013	GP/GS 2/1	MIN 85	G 1	A 0	Y 0	R 0	W-L-T 2-0-0	2001	GP/GS 4/1	MIN 148	G O	A 0	Y 0	R 0	W-L-T 1-3-0
	2014 2 Years	1/0 3/1	23 108	0	0 0	0	0 0	1-0-0 3-0-0	WELSH.	CHRISTIE						
*						-	-	5-0-0		Ht.: 5-10/	Born: Feb				_	
		LLEBEKE / Ht.: 5-5 /				ienie	r)		2000	GP/GS 15/5	MIN 744	G 11	А З	Y 0	R 0	W-L-T 11-2-2
	Derenuer	GP/GS	MIN	G G	A	Y	R	W-L-T	2001	5/4	298	1	1	0	0	1-4-0
	2008	23/8	1217	0	1	0	0	21-0-2	2002 2004	1/0 2/0	16 58	0 1	0 1	0 0	0 0	1-0-0 2-0-0
	2009 2010	8/5 17/17	547 1474	0 1	0 1	1 1	0 0	7-0-1 14-1-2	2004	2/0 9/9	541	7	1	0	0	8-0-1
	2011	19/18	1608	1	0	1	1	12-3-4	2006	7/4	308	0	2	0	0	5-0-2
	2012	31/26	2433	1 2	4 0	2 0	0	27-1-3	6 Years	39/22	1965	20	8	0	0	28-6-5
	2013 2014	10/6 4/3	653 197	0	0	0	0	9-0-1 4-0-0	WHALEN	N, SARA						
	2015	1/1	90	0	0	0	0	0-0-1	Midfielder	/ Ht.: 5-6 /						WIT
	8 Years	113/84	8219	5	6	5	1	94-5-14	1997	GP/GS 7/6	MIN 530	G O	A 0	Y 0	R 0	W-L-T 6-1-0
	VENTUR	RINI-HOCH	H, TISHA						1998	17/0	476	1	1	0	0	16-1-0
	Midfielde	r / Ht.: 5-6					_		1999 2000	18/8 23/7	1051 931	2 4	3 7	0 1	0 0	15-1-2 17-3-3
	1992	GP/GS 2/2	MIN 180	G O	A 2	Y 0	R 0	W-L-T 0-2-0	4 Years	65/21	2988	7	11	1	0	54-6-5
	1993	17/16	1469	5	0	Ő	0	13-4-0	WHITE, I							
	1994	9/8	637	4	2	0	0	9-0-0		r/Ht: 5-4/	Born: Apr	il 27.	1984			
	1995 1996	25/24 20/19	2044 1713	12 9	1 4	1 0	0 0	21-2-2 18-1-1		GP/GS	MIN	G	Α	Y	R	W-L-T
	1997	17/16	1066	6	4	2	0	15-2-0	2006 2008	2/1 13/3	110 459	0	0 0	0 0	0 0	2-0-0 11-0-2
	1998 1999	23/10 17/3	1222 596	5 5	3 4	0 0	0 0	20-1-2 14-1-2	2008	3/1	134	0	0	0	0	3-0-0
111	2000	4/4	270	1	4	0	0	3-1-0	3 Years	18/5	703	0	0	0	0	16-0-2
ö	9 Years	134/102	9197	47	21	3	0	113-14-7	WHITEH	ILL. CAT (née Cat	t Red	dick)		
	WAGNE	R. ALY							Defender /	/ Ht.: 5-7 / E					_	
Б		r / Ht.: 5-5 /							2000	GP/GS 1/0	MIN 18	G O	A 0	Y 0	R 0	W-L-T 1-0-0
	1998	GP/GS 1/1	MIN 38	G O	A 0	Y 0	R 0	W-L-T 1-0-0	2001	8/7	643	1	1	1	0	3-4-1
	1999	5/2	274	1	0	0	0	5-0-0	2002	16/11	1196	0 2	1	0 0	0 0	12-2-2 13-1-3
	2000	9/5	589	4	2	0	0	6-2-1	2003 2004	17/12 32/28	1240 2527	2	1 1	0	0	26-2-4
	2002 2003	17/10 21/15	1038 1320	3 4	11 8	0 1	0 0	13-2-2 15-2-4	2005	9/9	747	0	1	1	0	8-0-1
	2004	27/18	1581	6	6	3	0	22-2-3	2006 2007	16/15 24/23	1410 2116	5 0	1 4	0 0	0 0	13-0-3 19-1-4
5	2005 2006	8/6 21/18	473 1518	1 2	5 6	0 0	0 0	7-0-1 17-0-4	2008	6/2	322	Ő	0	0	0	6-0-0
	2000	8/4	288	0	2	Ő	0	7-0-1	2009	1/1 4/3	45 303	0	0 0	0 1	0 0	1-0-0
E	2008	14/5	586	0	2	0	0	13-0-1	2010 11 Years		10567	11	10	3	0	4-0-0 106-10-18
	10 Years	131/84	7705	21	42	4	0	106-8-17								
5		RT, KELLY								1S, LYNN ht.: 5-7 / B	orn: May	21, 19	93			
6	Forward /	Ht.: 5-4 / B GP/GS	orn: Aug. MIN	22, 19 G	974 A	Y	R	W-L-T		GP/GS	MIN	G	Α	Y	R	W-L-T
E	1994	1/0	22	0	Ô	0	0	1-0-0	2016 2017	4/3 11/4	225 484	1 3	0 0	0 0	0 0	4-0-0 8-2-1
		CH. ABB	/						2018	4/0	67	0	0	0	0	3-0-1
		Ht.: 5-11 /		2. 19	980				2019	2/0 21/7	90 866	2	0	0	0	2-0-0 17-2-2
S		GP/GS	MIN	G	Α	Y	R	W-L-T	4 Years		000	0	J	J	0	17-2-2
Ż	2001 2002	1/0 7/4	15 355	0 5	0 4	0 0	0 0	1-0-0 7-0-0	WILSON			0 10	70			
	2002	14/9	867	9	0	1	0	11-1-2	Derender /	Ht.: 5-2 / E / GP/GS	MIN	8, 19 G	76 A	Y	R	W-L-T
\geq	2004	33/26	2309		13	4	0	28-2-3	1995	5/1	157	0	0	0	0	4-1-0
2	2005 2006	8/8 21/20	659 1848	4 17	5 8	1 5	0 0	7-0-1 17-0-4	1996 2 Years	10/4 15/2	490 652	0 0	0 0	0 0	0 0	9-0-1 13-1-1
	2007	21/20	1717	20	4	3	0	18-1-2			002	0	0	U	0	10-1-1
0	2008 2009	22/21 4/4	1770 360	13 2	10 0	2 0	0 0	21-0-1 4-0-0		K, ANGIE	Down Ma	wah D	1.00)E		
B	2009	18/18	1516	16	4	3	0	15-1-2	windlieidel	/ Ht.: 5-5 / GP/GS	MIN	G G	9, 198 A	35 Y	R	W-L-T
2	2011	17/13	1330	8	4	4	0	11-2-4	2005	1/0	9	0	0	0	0	1-0-0
2	2012 2013	32/32 14/12	2454 989	27 11	8 6	2 0	0 0	28-1-3 11-0-3	2008 2009	5/1 4/2	162 117	1	0 0	0 1	0 0	5-0-0 3-0-1
ų	2014	20/12	1197	14	3	2	0	14-3-3	3 Years	10/3	288	2	0	1	0	9-0-1
DCCER	2015	23/10 255/209	979	7	4 73	0 27	0	18-2-3	7FDFDA	, VERONIO	20					
a	10 rears	200/209	10303	104	13	21	U	211-13-31		Ht.: 5-0 / B		11, 19	982			
Ō	WARD, I		/n - ·							GP/GS	MIN	G	Α	Y	R	W-L-T
(i)	wiatielde	r / Ht.: 5-8 / GP/GS	/ Born: Fel MIN	o. 1, 19 G	982 A	Y	R	W-L-T	1998 2000	1/0 4/1	30 111	0 1	0 0	0 0	0 0	1-0-0 3-0-1
Š	2001	3/2	125	0	0	0	0	1-2-0	2 Years	5/1	141	1	0	0	Ō	4-0-1

۲

ZERBON Midfielder			Dec. 13	3, 19	86				, ASHLYN er / Ht.: 5-9		Oct. 1	9, 19	985		
	GP/GS	MIN					W-L-T		GP/GS	MIN	GF		SHO	AVG	W-L-T
2017	1/0	45				0	1-0-0	2013	2/2	180	4	2	0	1.00	1-0-1
2018	6/2 2/0	257 38				0	5-0-1	2014	2/2	180	8	2	1	1.00	1-0-1
2019 3 Years	2/0 9/2	340				0	2-0-0 8-0-1	2015 2016	4/3 3/3	270 270	7 22	2 2		0.67 0.67	2-1-0 3-0-0
5 Tears	5/2	340	, ,		5 0	0	0-0-1	2016	3/3	2/0	22	2		0.87	2-1-0
•								2017	5/4	383	13	1		0.23	4-0-0
Goall	keep	ers						2019	5/3	315	7	Ō		0.00	3-0-0
	-							7 Years	24/20	1807	70	11	8	0.55	16-2-2
ALLMAN Goalkeepe		/ Porn.	0.4.2	F 10	065			HARVEY							
Goalkeepe	GP/GS	MIN	GF		SHO	AVG	W-L-T		er / Ht.: 5-8	2 / Born	luno	1 10	065		
1987	9/8	765	13	6	4	0.71	4-3-1	dualkeep	GP/GS	MIN	GF		SHO	AVG	W-L-T
1988	7/7	545	9	9	1	1.49	2-3-2	1989	1/1	90	0	0	1	0.00	0-0-1
1990	2/2	180	8	2	1	1.00	2-0-0	1990	3/3	270	14	Ő	3	0.00	3-0-0
1991	6/6	540	31	6	4	1.00	4-2-0	1991	7/7	630	27	5	4	0.71	7-0-0
4 Years	24/23	2030	61	23	10	1.02	12-8-3	1992	1/1	90	2	4	0	4.00	0-1-0
BARNHA	RT NICC	JI F						1993	4/3	315	5	1	2		2-1-0
Goalkeepe			1: Oct.	10. 1	981			1995	4/3	272	15	1	1		4-0-0
	GP/GS	MIN	GF		SHO	AVG	W-L-T	1996	7/7	540	23	5	2		4-0-1
2004	1/0	5	0	0	0	0.00	0-0-0	7 Years	27/25	2207	86	16	13	0.65	20-2-2
2005	2/2	180	8	0	2	0.00	2-0-0	LOYDEN	I, JILL						
2007	1/1	90	4	0	1	0.00	1-0-0		er / Ht.: 5-1						
2008 2009	13/8 3/2	885 225	22 4	1 0	5	0.10 0.00	7-0-1 2-0-0		GP/GS	MIN	GF		SHO	AVG	W-L-T
2009	11/11	990	29	5	7	0.00	8-1-2	2010	1/1	90	2	1	0	1.00	1-0-0
2010	10/9	810	19	9	3	1.00	6-2-1	2011	1/0	39	3	0		0.00	1-0-0
2012	5/1	270	11	1	1	0.33	2-0-1	2012	2/0	61	4	0	0		0-0-0 2-0-0
2013	8/5	540	20	6	3	1.00	4-0-1	2013 2014	3/2 3/1	180 180	6 11	0	1		2-0-0
9 Years	54/39	3995		22	24	0.50	32-3-6	5 Years	10/4	550	26	1	2	0.00	5-0-1
* Appeare	ed in one n	natch in	2004	l as a	a field	player,	not as GK.					•	-	00	
BEENE, L	AKEYSI	Α							IBILL, KR						
Goalkeepe			March	9. 1	978			Goalkeepe	er / Ht.: 5-9						
GP/GS	MIN	GF				W-L-T		0004	GP/GS	MIN	GF		SHO	AVG	W-L-T
2000	3/3	270	11	2	1		2-0-1	2004	14/3	633	26	5	1	0.71	4-0-2
2001	1/1	90	4	1	0	1.00	1-0-0	MASLIN	-KAMME	RDEIN	ER, K	IM			
2002	9/9	743	26	4	4	0.48	5-1-2	Goalkeepe	er / Ht.: 5-7	7 / Born:	Aug.	12, 1	964		
2003 4 Years	5/3 1 8/16	270 1 373	5 46	2 9	0 5	0.67 0.59	2-1-0 10-2-3		GP/GS	MIN	GF		SHO	AVG	W-L-T
+ Icais	10/10	1373	40	3	J	0.55	10-2-5	1988	2/1	175	1	0	1	0.00	1-0-0
BRANAM								1991	15/15	1350	64	11	8	0.73 0.65	10-4-1
Goalkeepe								2 Years	17/16	1525	65	11	9	0.65	11-4-1
	GP/GS	MIN	GF		SHO	AVG	W-L-T	MEAD, J	EN						
2000 2006	5/5 1/1	450 90	27 5	4 0	1	0.80 0.00	5-0-0 1-0-0	Goalkeepe	er / Ht.: 5-1						
2006 2 Years	6/6	540	32	4	2	0.00	6-0-0		GP/GS	MIN	GF		SHO	AVG	W-L-T
			02	•	-	0.07	000	1993	2/1	101	9	0	1	0.00	1-0-0
CAMPBE								1994	1/1	90	3	1	0	1.00	1-0-0
Goalkeepe								1997 3 Years	3/0 6/2	121 312	4 16	0	0	0.00 0.29	1-0-0 3-0-0
0017	GP/GS	MIN	GF		SHO	AVG	W-L-T	5 Tedis	0/2	312	10			0.25	3-0-0
2017 2018	2/0 1/1	61 67	2 5	0 2	0	0.00 2.69	0-0-0 1-0-0	MULLIN	IX, SIRI						
2018 2 Years	3/1	128	7	2	0	1.41	1-0-0	Goalkeepe	er / Ht.: 5-8						
									GP/GS	MIN	GF		SHO	AVG	W-L-T
DUCAR,								1999	1/0	45	5	0	0	0.00	0-0-0
Goalkeepe								2000	29/28	2407	66	16	15	0.60	17-5-5
1000	GP/GS	MIN	GF		SHO	AVG	W-L-T	2001 2002	1/1 2/2	90 135	1	0	1	0.00 0.00	1-0-0 1-0-0
1996	2/1	135 574	7 23	1	1	0.67 0.94	2-0-0	2002	8/4	471	13	3	1	0.57	1-0-0
1997 1998	12/3 6/6	450	23 21	6 2		0.94	4-1-0 5-0-0	2003	4/4		14			0.50	4-0-0
1999	4/3	270	22	0		0.00	3-0-0	6 Years	45/39	3508					24-5-9
4 Years	24/13	1429	73	9		0.57	14-1-0								
									R, ALYSS		A 17	<u> </u>	000		
FRANCH			No: 4	2 1	000			Goalkeepe	er / Ht.: 5-9 GP/GS	9 / Born: MIN			988 Sho	AVG	W-L-T
Goalkeepe	r / Ht.: 5-9 GP/GS	MIN			990 SHO	AVG	W-L-T	2014	1/1	90	6F 7	GA 0		AVG 0.00	1-0-0
2019	3/2	225	ыг 10	GA 2		0.80	1-0-1	2014	3/1	180	6	1		0.50	1-0-0
				-	-	2.00		2016	6/5	495	26	1		0.18	5-0-0
GEGG, GI								2017	13/13	1170		11		0.85	10-2-1
Goalkeepe								2018	15/15	1350	47	7		0.47	13-0-2
1990	GP/GS	MIN	GF 4			AVG	W-L-T	2019	19/19	1620				0.78	16-1-2
1330	1/1	90	4	1	U	1.00	1-0-0	6 Years	57/54	4905	175	34	30	0.62	46-3-5
HARKER								OLEKSII	JK, EMIL'	Y					
Goalkeepe		_							er / Ht.: 5-1		: Dec.	. 10,	1980		
1005	GP/GS	MIN	GF		SHO	AVG	W-L-T		GP/GS	MIN	GF	GA	SHO	AVG	W-L-T
1985	2/0	90	0	2	U	2.00	0-0-0	2001	2/2	180	5	4	1	2.00	1-1-0

121

USWNT WNT HISTORY WORLD CUP HISTORY PROGRAMS COMPETITIONS



U.S. HISTORY & INFO

ALL-TIME PLAYER REGISTER / ALL-TIME LEADERS

۲

×	PAGLIAF Goalkeepe			July 2 GF	20, 19 GA	976 SH0	AVG	W-L-T
×	1997 2001	1/0 2/2	17 180	2 2	0 3	о 0 0	0.00	0-0-0 0-1-1
1	2 Years	3/2	197	4	3	0	1.37	0-1-1
*	SCURRY Goalkeepe	er / Ht.: 5-	8 / Born:				AV/C	W I T
	1994	GP/GS 12/12	MIN 1080	GF 56	GA 5	SHO 7	AVG 0.42	W-L-T 11-1-0
	1995 1996	17/17 17/16	1524 1495	56 50	12 11	10 8	0.60 0.66	13-2-2 15-1-1
	1997	15/15	908	38	7	2	0.69	11-1-0
	1998	19/17	1620 1875	65	9	12 12	0.50	15-1-2
	1999 2000	21/21 5/3	305	67 4	13 4	0	0.62 1.18	18-2-1 0-0-3
	2002	8/5	589	31	2	3	0.31	7-0-0
	2003 2004	16/16 28/27	1329 2127	40 64	9 16	7 7	0.61 0.68	14-1-0 20-2-2
	2006	3/3	270	16	1	2	0.33	3-0-0
	2007 2008	9/8 5/1	765 270	19 8	9 5	3 0	1.06 1.67	5-1-2 3-0-1
	13 Years		14157	。 514		72	0.66	135-12-14
	SOLO, H	OPF						
	Goalkeepe	er / Ht.: 5-						
	2000	GP/GS 3/1	MIN 180	GF 14	GA 2	SHO 1	AVG 1.00	W-L-T 2-0-0
	2001	4/4	360	1	7	Ō	1.75	0-3-1
	2002 2005	5/3 7/7	247 630	8 16	5 0	1 7	1.82 0.00	2-1-0 6-0-1
	2005	18/18	1680	36	9	10	0.48	14-0-4
	2007	15/15	1305	40	8	9	0.55	13-0-2
	2008 2009	27/27 6/6	2175 495	54 8	11 1	13 4	0.46 0.18	23-1-0 5-0-1
J	2010	6/6	540	17	2	5	0.33	6-0-0
	2011 2012	12/11 31/31	1011 2579	19 105	8 20	5 11	0.71 0.70	6-1-3 28-1-3
	2013	8/7	540	26	3	1	0.50	6-0-1
	2014 2015	20/20 23/22	1710 1890	53 61	13 9	11 12	0.68 0.43	13-3-4 17-1-4
	2015	17/17	2266	44	7	12	0.43	14-0-3
\geq	15 Years	202/195	17608	502	105	102	0.54	153-11-27
	SZPARA	. JANINE						
	Goalkeepe	er / Ht.: 5-	7 / Born:					
	1986	GP/GS 4/4	MIN 360	GF 7	GA 4	SHO O	AVG 1.00	W-L-T 3-1-0
	1987	2/2	135	4	3	0	2.00	1-1-0
5	2 Years	6/6	495	11	7	0	1.27	4-2-0
	WEBBEI	R, SASKI	A					
	Goalkeepe	er / Ht.: 5- GP/GS	10 / Borr MIN	n: June GF	e 13, GA	1971 SHO	AVG	W-L-T
	1992	1/1	90	1	3	0	3.00	0-1-0
	1993 1995	12/12 6/5	979 450	38 20	4 4	8 2	0.37 0.80	9-2-0 4-0-0
	1998	2/2	180	3	1	1	0.50	2-0-0
5	1999	6/5	450	17	2	2	0.40	4-0-1
	2000 6 Years	1/1 28/26	90 2239	2 81	3 17	0 13	3.00 0.68	0-1-0 19-4-1
2		1/18.4						
6	WYANT, Goalkeepe		5 / Born-	Feh	11 1	964		
	douncopt	GP/GS	MIN		GA	SHO	AVG	W-L-T
	1985	4/4 2/2	225	3	5 2	0		0-3-1
	1986 1987	2/2	180 90	3 6	2	1 1		1-1-0 1-0-0
	1993	2/1	135	2	1	1	0.67	1-1-0
R	4 Years	9/8	630	14	8	3	1.14	3-5-1
5	Key: A =	assists:	G = goal	s; GA	IA = 1	Goals	agains	t average:
	GP/GS -							

GP/GS = games played/games started; MIN = minutes; Pts = point totals (two points per goal, one per assist);R = red card; W-L-T = won-loss-tied record with player inline-up; Y = yellow card

U.S. Women's National Team All-Time Leaders

APPEARANCES

AFF	EARANGES			
	Name	Caps	Goals	Years
1.	Lilly, Kristine	354	130	1987-2010
2.	Rampone, Christie	311	4	1997-2015
3.	Lloyd, Carli	288	121	2005-2019
4.	Hamm, Mia	276	158	1987-2004
5.	Foudy, Julie	274	45	1988-2004
6.	Wambach, Abby	255	184	2001-2015
7.	Fawcett, Joy	241	27	1987-2004
8.	O'Reilly, Heather	231	47	2002-2016
9.	Milbrett, Tiffeny	206	100	1991-2005
10.	Solo, Hope	202	0	2000-2016
11.	Markgraf, Kate	201	1	1998-2010
12.				
	Boxx, Shannon	195	27	2003-2015
13.	Chastain, Brandi	192	30	1988-2004
14.	MacMillan, Shannon	177	60	1993-2005
15.	Scurry, Briana	175	0	1994-2008
16.	Sauerbrunn, Becky	171	0	2008-2019
17.	Overbeck, Carla	170	7	1988-2000
18.	Morgan, Alex	169	107	2010-2019
19.				
	Heath, Tobin	162	32	2008-2019
20.	Rapinoe, Megan	160	50	2006-2019
21.	Parlow, Cindy	158	75	1996-2004
22.	Akers, Michelle	155	107	1985-2000
23.	Mitts, Heather	137	2	1999-2012
24.	Venturini, Tisha	134	47	1992-2000
24.	Whitehill, Cat	134	11	2000-2010
26.			24	
	Holiday, Lauren	133		2007-2015
27.	Rodriguez, Amy	132	30	2005-2018
28.	Wagner, Aly	131	21	1998-2008
29.	Press, Christen	130	51	2013-2019
30.	O'Hara, Kelley	125	2	2010-2019
	larnley Lindsay	125	32	2003-2011
30	Tarpley, Lindsay	125	32	2003-2011
32.	Fair, Lorrie	120	7	1996-2005
33.	Fair, Lorrie Gabarra, Carin	120 119	7 56	1996-2005 1987-1996
	Fair, Lorrie	120	7	1996-2005
33. 34.	Fair, Lorrie Gabarra, Carin	120 119	7 56	1996-2005 1987-1996
33. 34.	Fair, Lorrie Gabarra, Carin Krieger, Ali IES STARTED	120 119 104	7 56 1	1996-2005 1987-1996 2008-2019
33. 34. GAM	Fair, Lorrie Gabarra, Carin Krieger, Ali IES STARTED Name	120 119 104 Starts	7 56 1 Caps	1996-2005 1987-1996 2008-2019 Years
33. 34. GAM 1.	Fair, Lorrie Gabarra, Carin Krieger, Ali IES STARTED Name Lilly, Kristine	120 119 104 Starts 332	7 56 1 Caps 354	1996-2005 1987-1996 2008-2019 Years 1987-2010
33. 34. GAM 1. 2.	Fair, Lorrie Gabarra, Carin Krieger, Ali IES STARTED Name Lilly, Kristine Rampone, Christie	120 119 104 Starts 332 272	7 56 1 Caps 354 311	1996-2005 1987-1996 2008-2019 Years 1987-2010 1997-2015
33. 34. GAM 1. 2. 3.	Fair, Lorrie Gabarra, Carin Krieger, Ali IES STARTED Name Lilly, Kristine Rampone, Christie Foudy, Julie	120 119 104 Starts 332 272 262	7 56 1 Caps 354 311 274	1996-2005 1987-1996 2008-2019 Years 1987-2010 1997-2015 1988-2004
33. 34. GAM 1. 2. 3. 4.	Fair, Lorrie Gabarra, Carin Krieger, Ali IES STARTED Name Lilly, Kristine Rampone, Christie Foudy, Julie Hamm, Mia	120 119 104 Starts 332 272 262 248	7 56 1 Caps 354 311 274 276	1996-2005 1987-1996 2008-2019 Years 1987-2010 1997-2015 1988-2004 1987-2004
33. 34. GAM 1. 2. 3.	Fair, Lorrie Gabarra, Carin Krieger, Ali IES STARTED Name Lilly, Kristine Rampone, Christie Foudy, Julie Hamm, Mia Fawcett, Joy	120 119 104 Starts 332 272 262	7 56 1 Caps 354 311 274	1996-2005 1987-1996 2008-2019 Years 1987-2010 1997-2015 1988-2004
33. 34. GAM 1. 2. 3. 4.	Fair, Lorrie Gabarra, Carin Krieger, Ali IES STARTED Name Lilly, Kristine Rampone, Christie Foudy, Julie Hamm, Mia Fawcett, Joy	120 119 104 Starts 332 272 262 248	7 56 1 Caps 354 311 274 276	1996-2005 1987-1996 2008-2019 Years 1987-2010 1997-2015 1988-2004 1987-2004
33. 34. GAM 1. 2. 3. 4. 5. 6.	Fair, Lorrie Gabarra, Carin Krieger, Ali IES STARTED Name Lilly, Kristine Rampone, Christie Foudy, Julie Hamm, Mia Fawcett, Joy Lloyd, Carli	120 119 104 Starts 332 272 262 248 236	7 56 1 Caps 354 311 274 276 241	1996-2005 1987-1996 2008-2019 1987-2010 1997-2015 1988-2004 1987-2004 1987-2004 2005-2019
33. 34. GAM 1. 2. 3. 4. 5. 6. 7.	Fair, Lorrie Gabarra, Carin Krieger, Ali IES STARTED Name Lilly, Kristine Rampone, Christie Foudy, Julie Hamm, Mia Fawcett, Joy Lloyd, Carli Wambach, Abby	120 119 104 Starts 332 272 262 248 236 224 209	7 56 1 Caps 354 311 274 276 241 288 255	1996-2005 1987-1996 2008-2019 1987-2010 1997-2015 1988-2004 1987-2004 1987-2004 2005-2019 2001-2015
33. 34. GAM 1. 2. 3. 4. 5. 6. 7. 8.	Fair, Lorrie Gabarra, Carin Krieger, Ali IES STARTED Name Lilly, Kristine Rampone, Christie Foudy, Julie Hamm, Mia Fawcett, Joy Lloyd, Carli Wambach, Abby Solo, Hope	120 119 104 Starts 332 272 262 248 236 224 209 195	7 56 1 Caps 354 311 274 276 241 288 255 202	1996-2005 1987-1996 2008-2019 1987-2010 1997-2015 1988-2004 1987-2004 1987-2004 2001-2015 2000-2016
33. 34. GAM 1. 2. 3. 4. 5. 6. 7. 8. 9.	Fair, Lorrie Gabarra, Carin Krieger, Ali IES STARTED Name Lilly, Kristine Rampone, Christie Foudy, Julie Hamm, Mia Fawcett, Joy Lloyd, Carli Wambach, Abby Solo, Hope Markgraf, Kate	120 119 104 Starts 332 272 262 248 236 224 209 195 187	7 56 1 Caps 354 311 274 276 241 288 255 202 201	1996-2005 1987-1996 2008-2019 1987-2010 1997-2015 1988-2004 1987-2004 1987-2004 2005-2019 2001-2015 2000-2016 1998-2010
33. 34. GAM 1. 2. 3. 4. 5. 6. 7. 8. 9. 10.	Fair, Lorrie Gabarra, Carin Krieger, Ali IES STARTED Name Lilly, Kristine Rampone, Christie Foudy, Julie Hamm, Mia Fawcett, Joy Lloyd, Carli Wambach, Abby Solo, Hope Markgraf, Kate Boxx, Shannon	120 119 104 Starts 332 272 262 248 236 224 209 195 187 177	7 56 1 354 311 274 276 241 288 255 202 201 195	1996-2005 1987-1996 2008-2019 Years 1987-2010 1997-2015 1988-2004 1987-2004 1987-2004 2005-2019 2001-2015 2000-2016 1998-2010 2003-2015
33. 34. GAM 1. 2. 3. 4. 5. 6. 7. 8. 9. 10. 11.	Fair, Lorrie Gabarra, Carin Krieger, Ali IES STARTED Name Lilly, Kristine Rampone, Christie Foudy, Julie Hamm, Mia Fawcett, Joy Lloyd, Carli Wambach, Abby Solo, Hope Markgraf, Kate Boxx, Shannon Sauerbrunn, Becky	120 119 104 Starts 332 272 262 248 236 224 209 195 187 177 170	7 56 1 Caps 354 311 274 276 241 288 255 202 201 195 171	1996-2005 1987-1996 2008-2019 1987-2010 1997-2015 1988-2004 1987-2004 1987-2004 2005-2019 2001-2015 2000-2016 1998-2010 2003-2015 2008-2019
33. 34. GAM 1. 2. 3. 4. 5. 6. 7. 8. 9. 10. 11. 12.	Fair, Lorrie Gabarra, Carin Krieger, Ali IES STARTED Name Lilly, Kristine Rampone, Christie Foudy, Julie Hamm, Mia Fawcett, Joy Lloyd, Carli Wambach, Abby Solo, Hope Markgraf, Kate Boxx, Shannon	120 119 104 Starts 332 272 262 248 236 224 209 195 187 177	7 56 1 354 311 274 276 241 288 255 202 201 195	1996-2005 1987-1996 2008-2019 Years 1987-2010 1997-2015 1988-2004 1987-2004 1987-2004 2005-2019 2001-2015 2000-2016 1998-2010 2003-2015
33. 34. GAM 1. 2. 3. 4. 5. 6. 7. 8. 9. 10. 11.	Fair, Lorrie Gabarra, Carin Krieger, Ali IES STARTED Name Lilly, Kristine Rampone, Christie Foudy, Julie Hamm, Mia Fawcett, Joy Lloyd, Carli Wambach, Abby Solo, Hope Markgraf, Kate Boxx, Shannon Sauerbrunn, Becky	120 119 104 Starts 332 272 262 248 236 224 209 195 187 177 170	7 56 1 Caps 354 311 274 276 241 288 255 202 201 195 171	1996-2005 1987-1996 2008-2019 1987-2010 1997-2015 1988-2004 1987-2004 1987-2004 2005-2019 2001-2015 2000-2016 1998-2010 2003-2015 2008-2019
33. 34. GAM 1. 2. 3. 4. 5. 6. 7. 8. 9. 10. 11. 12.	Fair, Lorrie Gabarra, Carin Krieger, Ali IES STARTED Name Lilly, Kristine Rampone, Christie Foudy, Julie Hamm, Mia Fawcett, Joy Lloyd, Carli Wambach, Abby Solo, Hope Markgraf, Kate Boxx, Shannon Sauerbrunn, Becky Overbeck, Carla Scurry, Briana	120 119 104 Starts 332 272 262 248 236 224 209 195 187 177 170 163	7 56 1 354 311 274 241 288 255 202 201 195 171 170 175	1996-2005 1987-1996 2008-2019 1987-2010 1997-2015 1988-2004 1987-2004 1987-2004 2005-2019 2001-2015 2000-2016 1998-2010 2003-2015 2008-2019 1988-2000
33. 34. GAM 1. 2. 3. 4. 5. 6. 7. 8. 9. 10. 11. 12. 13. 14.	Fair, Lorrie Gabarra, Carin Krieger, Ali IES STARTED Name Lilly, Kristine Rampone, Christie Foudy, Julie Hamm, Mia Fawcett, Joy Lloyd, Carli Wambach, Abby Solo, Hope Markgraf, Kate Boxx, Shannon Sauerbrunn, Becky Overbeck, Carla Scurry, Briana Chastain, Brandi	120 119 104 Starts 332 272 262 248 236 224 209 195 187 177 170 163 161 160	7 56 1 354 311 274 276 241 288 255 202 201 195 171 170 175 192	1996-2005 1987-1996 2008-2019 1987-2010 1997-2015 1988-2004 1987-2004 1987-2004 1987-2004 2005-2019 2001-2015 2000-2016 1998-2010 2003-2015 2008-2019 1988-2004
33. 34. GAM 1. 2. 3. 4. 5. 6. 7. 8. 9. 10. 11. 12. 13. 14. 15.	Fair, Lorrie Gabarra, Carin Krieger, Ali IES STARTED Name Lilly, Kristine Rampone, Christie Foudy, Julie Hamm, Mia Fawcett, Joy Lloyd, Carli Wambach, Abby Solo, Hope Markgraf, Kate Boxx, Shannon Sauerbrunn, Becky Overbeck, Carla Scurry, Briana Chastain, Brandi Milbrett, Tiffeny	120 119 104 Starts 332 272 262 248 236 224 209 195 187 177 170 163 161 160 158	7 56 1 Caps 354 311 274 241 285 202 201 195 202 201 195 171 170 175 192 206	1996-2005 1987-1996 2008-2019 1987-2010 1997-2015 1988-2004 1987-2004 1987-2004 2005-2019 2001-2015 2000-2016 1998-2010 2003-2015 2008-2019 1988-2000 1994-2008
33. 34. GAM 1. 2. 3. 4. 5. 6. 7. 7. 8. 9. 10. 11. 12. 13. 14. 15. 16.	Fair, Lorrie Gabarra, Carin Krieger, Ali IES STARTED Name Lilly, Kristine Rampone, Christie Foudy, Julie Hamm, Mia Fawcett, Joy Lloyd, Carli Wambach, Abby Solo, Hope Markgraf, Kate Boxx, Shannon Sauerbrunn, Becky Overbeck, Carla Scurry, Briana Chastain, Brandi Milbrett, Tiffeny O'Reilly, Heather	120 119 104 Starts 332 272 262 248 236 224 209 195 187 177 170 163 161 160 158 151	7 56 1 Caps 354 311 274 276 241 288 255 202 201 195 171 170 175 192 206 227	1996-2005 1987-1996 2008-2019 1987-2010 1997-2015 1988-2004 1987-2004 2005-2019 2001-2015 2000-2016 1998-2010 2003-2015 2008-2019 1988-2000 1994-2008 1998-2000 1994-2008 1998-2001
33. 34. GAM 1. 2. 3. 4. 5. 6. 7. 8. 8. 9. 9. 0. 11. 12. 13. 14. 15. 16. 17.	Fair, Lorrie Gabarra, Carin Krieger, Ali IES STARTED Name Lilly, Kristine Rampone, Christie Foudy, Julie Hamm, Mia Fawcett, Joy Lloyd, Carli Wambach, Abby Solo, Hope Markgraf, Kate Boxx, Shannon Sauerbrunn, Becky Overbeck, Carla Scurry, Briana Chastain, Brandi Milbrett, Tiffeny O'Reilly, Heather Akers, Michelle	120 119 104 Starts 332 272 262 248 236 224 209 195 187 177 170 163 161 160 158 151 139	7 56 1 Caps 354 274 276 241 288 255 202 201 195 171 170 175 192 206 227 155	1996-2005 1987-1996 2008-2019 2008-2019 1997-2015 1988-2004 1987-2004 1987-2004 1987-2004 2005-2019 2001-2015 2000-2016 1998-2010 2003-2015 2008-2019 1988-2004 1998-2008 1988-2004 1981-2005
33. 34. GAM 1. 2. 3. 4. 5. 6. 7. 8. 9. 9. 10. 11. 12. 13. 14. 15. 16. 17. 18.	Fair, Lorrie Gabarra, Carin Krieger, Ali IES STARTED Name Lilly, Kristine Rampone, Christie Foudy, Julie Hamm, Mia Fawcett, Joy Lloyd, Carli Wambach, Abby Solo, Hope Markgraf, Kate Boxx, Shannon Sauerbrunn, Becky Overbeck, Carla Scurry, Briana Chastain, Brandi Milbrett, Tiffeny O'Reilly, Heather Akers, Michelle Rapince, Megan	120 119 104 Starts 332 272 262 248 236 224 209 195 187 177 170 163 161 160 158 151 139 123	7 56 1 354 311 274 276 241 282 202 201 195 171 170 175 192 206 225 160	1996-2005 1987-1996 2008-2019 2008-2019 1987-2010 1997-2015 1988-2004 1987-2004 1987-2004 2005-2019 2001-2015 2000-2016 1998-2010 1988-2000 1994-2008 1988-2000 1988-2000 2006-2019
33. 34. GAM 1. 2. 3. 4. 5. 6. 7. 7. 8. 9. 10. 11. 12. 13. 14. 15. 16. 17. 18. 19.	Fair, Lorrie Gabarra, Carin Krieger, Ali IES STARTED Name Lilly, Kristine Rampone, Christie Foudy, Julie Hamm, Mia Fawcett, Joy Lloyd, Carli Wambach, Abby Solo, Hope Markgraf, Kate Boxx, Shannon Sauerbrunn, Becky Overbeck, Carla Scurry, Briana Chastain, Brandi Milbrett, Tiffeny O'Reilly, Heather Akers, Michelle Rapinoe, Megan Morgan, Alex	120 119 104 Starts 332 272 262 248 236 224 209 195 187 177 170 163 161 163 161 160 158 151 139 123 118	7 56 1 Caps 354 311 274 276 241 288 255 202 201 195 171 170 175 192 206 227 155 160 169	1996-2005 1987-1996 2008-2019 1987-2010 1997-2015 1988-2004 1987-2004 2005-2019 2001-2015 2000-2016 1998-2010 2003-2015 2008-2019 1988-2000 1994-2008 1998-2000 1994-2008 1998-2000 2002-2016 1988-2000 2006-2019 2010-2019
33. 34. GAM 1. 2. 3. 4. 5. 6. 7. 8. 9. 9. 10. 11. 12. 13. 14. 15. 16. 17. 18.	Fair, Lorrie Gabarra, Carin Krieger, Ali IES STARTED Name Lilly, Kristine Rampone, Christie Foudy, Julie Hamm, Mia Fawcett, Joy Lloyd, Carli Wambach, Abby Solo, Hope Markgraf, Kate Boxx, Shannon Sauerbrunn, Becky Overbeck, Carla Scurry, Briana Chastain, Brandi Milbrett, Tiffeny O'Reilly, Heather Akers, Michelle Rapince, Megan	120 119 104 Starts 332 272 262 248 236 224 209 195 187 177 170 163 161 160 158 151 139 123 118 115	7 56 1 354 311 274 276 241 282 202 201 195 171 170 175 192 206 225 160	1996-2005 1987-1996 2008-2019 2008-2019 1987-2010 1997-2015 1988-2004 1987-2004 1987-2004 2005-2019 2001-2015 2000-2016 1998-2010 1988-2000 1994-2008 1988-2000 1988-2000 2006-2019
33. 34. GAM 1. 2. 3. 4. 5. 6. 7. 7. 8. 9. 10. 11. 12. 13. 14. 15. 16. 17. 18. 19.	Fair, Lorrie Gabarra, Carin Krieger, Ali IES STARTED Name Lilly, Kristine Rampone, Christie Foudy, Julie Hamm, Mia Fawcett, Joy Lloyd, Carli Wambach, Abby Solo, Hope Markgraf, Kate Boxx, Shannon Sauerbrunn, Becky Overbeck, Carla Scurry, Briana Chastain, Brandi Milbrett, Tiffeny O'Reilly, Heather Akers, Michelle Rapinoe, Megan Morgan, Alex	120 119 104 Starts 332 272 262 248 236 224 209 195 187 177 170 163 161 163 161 160 158 151 139 123 118	7 56 1 Caps 354 311 274 276 241 288 255 202 201 195 171 170 175 192 206 227 155 160 169	1996-2005 1987-1996 2008-2019 1987-2010 1997-2015 1988-2004 1987-2004 2005-2019 2001-2015 2000-2016 1998-2010 2003-2015 2008-2019 1988-2000 1994-2008 1998-2000 1994-2008 1998-2000 2002-2016 1988-2000 2006-2019 2010-2019
33. 34. GAM 1. 2. 3. 4. 5. 6. 7. 8. 9. 9. 10. 11. 12. 13. 14. 15. 16. 17. 18. 19. 20.	Fair, Lorrie Gabarra, Carin Krieger, Ali IES STARTED Name Lilly, Kristine Rampone, Christie Foudy, Julie Hamm, Mia Fawcett, Joy Lloyd, Carli Wambach, Abby Solo, Hope Markgraf, Kate Boxx, Shannon Sauerbrunn, Becky Overbeck, Carla Scurry, Briana Chastain, Brandi Milbrett, Tiffeny O'Reilly, Heather Akers, Michelle Rapinoe, Megan Morgan, Alex MacMillan, Shannon	120 119 104 Starts 332 272 262 248 236 224 209 195 187 177 170 163 161 160 158 151 139 123 118 115	7 56 1 Caps 354 311 274 276 241 288 255 202 201 195 171 170 175 192 206 227 155 160 169 177 134	1996-2005 1987-1996 2008-2019 2008-2019 1987-2010 1997-2015 1988-2004 1987-2004 1987-2004 2005-2019 2001-2015 2000-2016 1998-2010 2003-2015 2008-2019 1988-2000 1994-2008 1988-2000 2006-2019 2010-2019 1993-2005 2000-2010
33. 34. GAM 1. 2. 3. 4. 5. 6. 7. 8. 9. 10. 11. 12. 13. 14. 15. 16. 17. 18. 19. 9. 20. 20. 21.	Fair, Lorrie Gabarra, Carin Krieger, Ali IES STARTED Name Lilly, Kristine Rampone, Christie Foudy, Julie Hamm, Mia Fawcett, Joy Lloyd, Carli Wambach, Abby Solo, Hope Markgraf, Kate Boxx, Shannon Sauerbrunn, Becky Overbeck, Carla Scurry, Briana Chastain, Brandi Milbrett, Tiffeny O'Reilly, Heather Akers, Michelle Rapinoe, Megan Morgan, Alex	120 119 104 Starts 332 272 262 248 236 224 209 195 187 177 170 163 161 160 158 151 139 123 118 115	7 56 1 354 311 274 276 241 288 255 202 201 195 171 170 175 192 206 227 155 160 169 177	1996-2005 1987-1996 2008-2019 2008-2019 1997-2015 1988-2004 1987-2004 1987-2004 2005-2019 2001-2015 2000-2016 1998-2010 2003-2015 2008-2019 1988-2000 1994-2008 1988-2004 1991-2005 2002-2016 1985-2000 2006-2019 2010-2019 1993-2005

ALL-TIME LEADERS

۲

GOAL SCORERS

GUA	L SUURERS			
	Name	Goals	Caps	Years
1.	Wambach, Abby	184	255	2001-2015
2.	Hamm, Mia	158	276	1987-2004
3.	Lilly, Kristine	130	354	1987-2010
4.	Lloyd, Carli	121	288	2005-2019
5.	Akers, Michelle	107	155	1985-2000
5.	Morgan, Alex	107	169	2010-2019
7				
7.	Milbrett, Tiffeny	100	206	1991-2005
8.	Parlow, Cindy	75	158	1996-2004
9.	MacMillan, Shannon	60	177	1993-2005
10.	Gabarra, Carin	56	119	1987-1996
11.	Press, Christen	51	130	2013-2019
12.	Rapinoe, Megan	50	160	2006-2019
13.	O'Reilly, Heather	47	231	2002-2016
	Venturini, Tisha	47	135	1992-2000
15.	Foudy, Julie	45	274	1988-2004
16.		35	46	1986-1991
10.	Heinrichs, April			
	Leroux, Sydney	35	77	2011-2017
18.	Tarpley, Lindsay	32	125	2003-2011
	Heath, Tobin	32	162	2008-2019
19.	Chastain, Brandi	30	192	1988-2004
	Rodriguez, Amy	30	132	2005-2018
21.	Fawcett, Joy	27	241	1987-2004
100				
A99	ISTS			
		Assists	Caps	Years
1.	Hamm, Mia	145	276	1987-2004
2.	Lilly, Kristine	106	354	1987-2010
3.	Wambach, Abby	73	255	2001-2015
4.		64	206	1991-2005
5.	Rapinoe, Megan	63	160	2006-2019
6.	Foudy, Julie	55	274	1988-2004
0.		55	288	2005-2019
7	Lloyd, Carli			
7.	O'Reilly, Heather	53	231	2002-2016
8.	MacMillan, Shannon	50	177	1993-2005
10.	Gabarra, Carin	48	119	1987-1996
11.	Morgan, Alex	43	169	2010-2019
12.	Wagner, Aly	42	131	1998-2008
13.	Heath, Tobin	40	162	2008-2019
14.	Holiday, Lauren	37	133	2007-2015
15.	Akers, Michelle	36	155	1985-2000
16.	Parlow, Cindy	35	158	1996-2004
10.				
	Press, Christen	35	130	2013-2019
			`	
HAT	TRICKS (THREE-GO/	AL GAM	ES)	
	Name Hat	Tricks	Caps	Years
1.	Hamm, Mia	8	276	1987-2004
	Lloyd, Carli	8	265	2005-2018
3.	Parlow, Cindy	7	158	1996-2004
4.	Akers, Michelle	6	155	1985-2000
5.	Wambach, Abby	5	255	2001-2015
_	Morgan, Alex	5	169	2010-2019
7.	Press, Christen	3	106	2013-2018
8.	Jennings-Gabarra, Cari		119	1987-1996
	MacMillan, Shannon	2	177	1993-2005
	Milbrett, Tiffeny	2	206	1991-2005

Goalkeepers

APPEARANCES Names

1. 2. 3. 4. 5. 6. 7. 8.	Solo, Hope Scurry, Briana Naeher, Alyssa Barnhart, Nicole Mullinix, Siri Webber, Saskia Harvey, Mary Allman, Amy Ducar, Tracy Harris, Ashlvn	202 175 57 *54 45 28 27 24 24 24	195 161 54 39 39 26 25 23 13 20	2000-2016 1994-2008 2014-2019 2004-2013 1999-2004 1992-2000 1989-1996 1987-1991 1996-1999 2013-2019	
M/INI	, ,				
WIN	S Names	Wins	Caps	Years	
1.	Solo, Hope	153	202	2000-2016	
2.		135	175	1994-2008	
3.	Naeher, Alyssa	46	57	2014-2019	Ē
4.	Barnhart, Nicole	32	*54	2004-2012	6
5.	Mullinix, Siri	24	45	1999-2004	
6.	Harvey, Mary	20	27	1989-1996	Í
7. 8.	Webber, Saskia	19 16	28 24	1992-2000	t
8. 9.	Harris, Ashlyn Ducar, Tracy	16	24 24	2013-2019 1996-1999	i i
9. 10.		14	24	1987-1991	2
10.	, and a start of the start of t	12	24	1507 1551	
SHU	TOUTS				
	Names	SO	Caps	Years	
1.	Solo, Hope	102	202	2000-2016	9
2.	Scurry, Briana	72	175	1994-2008	
3.	Naeher, Alyssa	30	57 *54	2014-2019	5
3. 4.	Barnhart, Nicole Mullinix, Siri	24 21	^54 45	2004-2013 1999-2004	2
4. 6.	Harvey, Mary	13	27	1989-1996	
0.	Webber, Saskia	13	28	1992-2000	
8.		10	24	1987-1991	
9.		Kim 9	17	1988-1991	
10.	Harris, Ashlyn	8	24	2013-2019	5

Starts

Caps

*Appeared in one match in 2004 as a field player, not as a goalkeeper

123

Years

U.S. Soccer Attendance Records

۲

U.S. Women's National Team Year-by-Year Attendance

4			— HOME —			— AWAY —		-		
	Year	Games	Total	Average	Games	Total	Average	Games	Total	Average
1	1994	3	18,068	6,023	10	12,368	1,237	13	30,436	2,341
	1995	11	42,529	3,867	14	19,709	1,408	25	62,238	2,490
	1996	20	304,917	15,246	4	7,750	1,938	24	312,667	13,028
ĺ.	1997	10	72,940	7,294	7	25,915	3,702	17	98,855	5,815
	1998	14	216,542	15,467	10	66,148	6,615	24	282,690	11,779
	1999	22	728,231	33,101	4	1,700	425	26	729,931	28,074
	2000	16	208,825	13,052	22	192,610	8,755	38	401,435	10,564
	2001	2	25,939	12,970	8	50,423	6,303	10	76,362	7,636
	2002	12	90,423	7,535	7	17,600	2,514	19	108,023	5,685
	2003	16	294,524	18,408	7	73,750	10,536	23	368,274	16,012
	2004	16	227,470	14,217	18	78,942	4,386	34	306,412	9,012
	2005	5	20,777	4,155	4	1,750	438	9	22,527	2,503
	2006	9	50,204	5,578	13	85,220	6,555	22	135,424	6,156
	2007	11	107,759	9,796	13	204,004	15,693	24	311,763	12,990
	2008	13	92,475	7,113	23	268,332	11,667	36	360,807	10,022
	2009	2	12,474	6,237	6	40,682	6,780	8	53,156	6,645
	2010	8	46,274	5,784	10	22,303	2,230	18	68,577	3,810
	2011	6	69,652	11,609	14	208,194	17,350	20	277,846	13,892
	2012	13	211,264	16,251	19	266,488	14,026	32	477,752	14,930
	2013	9	148,307	16,479	7	49,493	7,070	16	197,800	12,363
	2014	15	159,863	10,657	9	49,226	5,470	24	209,089	8,712
	2015	13	361,388	27,799	13	297,159	22,858	26	658,547	25,328
	2016	21	335,443	15,973	4	43,380	10,845	25	378,823	15,153
	2017	13	235,887	18,145	3	41,894	13,965	16	277,781	17,361
	2018	18	253,151	14,064	2	4,770	2,385	20	257,921	12,896
ł	2019	15	376,894	25,126	9	295,205	32,800	24	672,099	28,004
ľ	Last 26 Years	313	4,712,220	15,055	260	2,420,245	9,308	573	6,465,136	12,456

- Totals do not include closed-door matches -

All-Time Largest Crowds to Watch Women's Soccer in the United States

Ε.				
	Date	Teams	Venue	Attendance
	July 10, 1999	USA 0, China 0 (5-4 pk) (wwc)	Rose Bowl (Pasadena, Calif.)	(SO) 90,185
		Brazil O, Norway O (5-4 pk) (wwc)	Rose Bowl (Pasadena, Calif.)	(SO) 90,185
	June 19, 1999	USA 3, Denmark 0 (wwc)	Giants Stadium (E. Rutherford, N.J.)	(SO) 78,972
		USA 7, Mexico 1 (wwc)	Giants Stadium (E. Rutherford, N.J.)	(SO) 78,972
	Aug. 1, 1996	USA 2, China 1 (o)	Sanford Stadium (Athens, Ga.)	76,489
		Norway 2, Brazil 0 (o)	Sanford Stadium (Athens, Ga.)	76,489
	July 4, 1999	USA 2, Brazil 0 (wwc)	Stanford Stadium (Palo Alto, Calif.)	* 73,123
	June 24, 1999	USA 7, Nigeria 1 (wwc)	Soldier Field (Chicago, III.)	(SO) 65,080
		Brazil 2, Italy 0 (wwc)	Soldier Field (Chicago, III.)	(SO) 65,080
	July 28, 1996	USA 2, Norway 1 (ot) (o)	Sanford Stadium (Athens, Ga.)	64,196
٤.		China 3, Brazil 2 (o)	Sanford Stadium (Athens, Ga.)	64,196
	July 21, 1996	USA 3, Denmark 0 (o)	Citrus Bowl (Orlando, Fla.)	55,650
	July 1, 1999	USA 3, Germany 2 (wwc)	Jack Kent Cooke Stadium (Landover, Md.)	54,642
2		Brazil 4, Nigeria 3 (wwc)	Jack Kent Cooke Stadium (Landover, Md.)	54,642
	June 27, 1999	USA 3, North Korea 0 (wwc)	Foxboro Stadium (Foxborough, Mass.)	50,484
۳.		Italy 2, Mexico 0 (wwc)	Foxboro Stadium (Foxborough, Mass.)	50,484
	Aug. 29, 2019	USA 4, Portugal 0	Lincoln Financial Field (Philadelphia, Pa.)	49,504
	July 21, 1996	China 2, Sweden 0 (o)	Orange Bowl (Miami, Fla.)	46,724
	May 30, 1998	USA 5, New Zealand 0	RFK Stadium (Washington, D.C.)	** 46,037
	July 21, 1996	Norway 2, Brazil 2 (o)	RFK Stadium (Washington, D.C.)	45,946
	July 21, 1996	Germany 3, Japan 2 (o)	Legion Field (Birmingham, Ala.)	44,211
	Aug. 16, 2015	USA 8, Costa Rica 0	Heinz Field (Pittsburgh, Pa.)	44,028
	July 25, 1996	USA 0, China 0 (o)	Orange Bowl (Miami, Fla.)	43,525
5	Aug. 3, 2019	USA 3, Ireland 0	Rose Bowl (Pasadena, Calif.)	37,040
	Oct. 7, 1999	USA 6, Finland 0	Arrowhead Stadium (Kansas City, Mo.)	36,405
ī -	May 16, 2019	USA 5, New Zealand 0	Busch Stadium (St. Louis, Mo.)	35,761
	Sept. 20, 2015	USA 8, Haiti 0	Legion Field (Birmingham, Ala.)	35,735
1	Sept. 12, 1998	USA 9, Mexico 0	Foxboro Stadium (Foxborough, Mass.)	* 35,462
ι.	Oct. 10, 1999	USA 4, Brazil 2	Papa John's Cardinal Stad. (Louisville, Ky.)	35,211
1	July 23, 1996	China 5, Denmark 1 (o)	Orange Bowl (Miami, Fla.)	34,871
	Sept. 17, 2015	USA 5, Haiti 0	Ford Field (Detroit, Mich.)	34,538
	Sept. 21, 2003	USA 3, Sweden 1 (wwc)	RFK Stadium (Washington, D.C.)	34,144
		Brazil 3, South Korea 0 (wwc)	RFK Stadium (Washington, D.C.)	34,144
	Aug. 2, 1998	USA 4, Canada 0	Citrus Bowl (Orlando, Fla)	* 34,416
	June 26, 1999	Norway 4, Japan 0 (wwc)	Soldier Field (Chicago, III.)	34,256
5	Oct. 6, 2019	USA 1, Korea Republic 1	Soldier Field (Chicago, III.)	33,027
	Dec. 16, 2015	USA 0, China 1	Mercedes-Benz Superdome (New Orleans, La.)	32,950

(wwc) Women's World Cup (o) Olympics * doubleheader with MLS ** doubleheader with U.S. Men's National Team **** doubleheader with Japanese Men's National Team **** doubleheader with 2000 Men's Olympic Soccer Tournament

*

*

OMEN'S NATIONAL



All-Time Largest Crowds in U.S. Women's National Team History at Home

۲

Date	Opponent	Score	Venue	Attendance
July 10, 1999	China (wwc)	0-0 T (pk)	Rose Bowl (Pasadena, Calif.)	(SO) 90,185
June 19, 1999	Denmark (wwc)	3-0 W	Giants Stadium (E. Rutherford, N.J.)	(SO) 78,972
Aug. 1, 1996	China (o)	2-1 W	Sanford Stadium (Athens, Ga.)	76,489
July 4, 1999	Brazil (wwc)	2-0 W	Stanford Stadium (Palo Alto, Calif.)	* 73,123
June 24, 1999	Nigeria (wwc)	7-1 W	Soldier Field (Chicago, III.)	(SO) 65,080
July 28, 1996	Norway (o)	2-1 W (ot)	Sanford Stadium (Athens, Ga.)	64,196
July 1, 1999	Germany (wwc)	3-2 W	Jack Kent Cooke Stadium (Landover, Md.)	54,642
June 27, 1999	North Korea (wwc)	3-0 W	Foxboro Stadium (Foxborough, Mass.)	50,484
Aug. 29, 2019	Portugal	4-0 W	Lincoln Financial Field (Philadelphia, Pa.)	49,504
May 30, 1998	New Zealand	5-0 W	RFK Stadium (Washington, D.C.)	** 46,037
Aug. 16, 2015	Costa Rica	8-0 W	Heinz Field (Pittsburgh, Pa.)	44,028
July 25, 1996	China (o)	0-0 T	Orange Bowl (Miami, Fla.)	43,525
Aug. 3, 2019	Ireland	3-0 W	Rose Bowl (Pasadena, Calif.)	37,040
Oct. 7, 1999	Finland	6-0 W	Arrowhead Stadium (Kansas City, Mo.)	36,405
April 4, 2015	New Zealand	4-0 W	Busch Stadium (St. Louis, Mo.)	35,817
May 16, 2019	New Zealand	6-0 W	Busch Stadium (St. Louis, Mo.)	35,761
Sept. 20, 2015	Haiti	8-0 W	Legion Field (Birmingham, Ala.)	35,735
Sept. 12, 1998	Mexico	9-0 W	Foxboro Stadium (Foxborough, Mass.)	* 35,462
Oct. 10, 1999	Brazil	4-2 W	Papa John's Cardinal Stad. (Louisville, Ky.)	35,211
Sept. 17, 2015	Haiti	5-0 W	Ford Field (Detroit, Mich.)	34,538
Aug. 2, 1998	Canada	4-0 W	Citrus Bowl (Orlando, Fla.)	* 34,416
Sept. 21, 2003	Sweden (wwc)	3-1 W	RFK Stadium (Washington, D.C.)	34,144
Oct. 6, 2019	Korea Republic	1-1 T	Soldier Field (Chicago, III.)	33,027
Dec. 16, 2015	China	0-1 L	Mercedes-Benz Superdome (New Orleans, La.)	32,950
Oct. 25, 2015	Brazil	3-1 W	Citrus Bowl (Orlando, Fla.)	32,869
Sept. 25, 2003	Nigeria (wwc)	5-0 W	Lincoln Financial Field (Philadelphia, Pa.)	31,553
Sept. 4, 1999	Ireland	5-0 W	Foxboro Stadium (Foxborough, Mass.)	* 30,564
Sept. 19, 2017	New Zealand	5-0 W	Nippert Stadium (Cincinnati, Ohio)	30,529
Oct. 3, 2019	Korea Republic	2-0 W	Charlotte, N.C.)	30,071
July 23, 1996	Sweden (o)	2-1 W	Citrus Bowl (Orlando, Fla.)	28,000
Oct. 5, 2003	Germany (wwc)	0-3 L	PGE Park (Portland, Ore.)	27,623

All-Time Largest Crowds in U.S. Women's National Team History Outside the USA

Date Opponent Store Venue Autematic Aug. 9, 2012 Japan (o) 2-1 W Guangzhou, China 65,000 Sept. 17, 2000 China (o) 1-1 T Melbourne, Australia ***** 58,061 July 7, 2019 Netherlands (wwc) 2-0 W Lyon, France 53,512 July 5, 2015 Japan (wwc) 5-2 W Vancouver, Canada 52,193 June 16, 2015 Nigeria (wwc) 1-0 W Vancouver, Canada 51,612 June 26, 2015 Germany (wwc) 2-0 W Montreal, Canada 51,176 Aug. 12, 2008 Brazil (o) 1-0 W Beijing, China 50,937 June 16, 2015 Germany (wwc) 2-2 T (pk) Frankfurt, Germany 48,817 Sept. 27, 2007 Brazil (wwc) 2-1 W Paris, France 45,559 June 16, 2019 China 0-2 L Wuhan, China 47,818 June 16, 2019 China (wwc) 3-0 W Yaris, France 45,5594 June 16, 2019 North Korea (wwc) 2-2 T Chengdu, Chi	Date	Opponent	Score	Venue	Attendance	
Nov. 30, 1991 Norway (wwc) 2-1 W Guangzhou, China 65,000 Sept. 17, 2000 China (o) 1-1 T Melbourne, Australia **** 58,061 July 7, 2019 Netherlands (wwc) 2-0 W Lyon, France 53,512 July 5, 2015 Japan (wwc) 5-2 W Vancouver, Canada 53,341 June 16, 2015 Nigeria (wwc) 1-0 W Vancouver, Canada 52,193 Aug. 21, 2008 Brazil (o) 1-0 W Beijing, China 51,612 June 26, 2015 Germany (wwc) 2-0 W Montreal. Canada 51,937 July 17, 2011 Japan (wc) 2-2 T (pk) Frankturt, Germany 48,817 Sept. 27, 2007 Brazil (wc) 0-4 L Hangzhou, China 47,818 June 28, 2019 France (wwc) 2-1 W Paris, France 45,595 June 16, 2017 North Korea (wwc) 2-2 T Chengdu, China 35,100 Sept. 11, 2007 North Korea (wwc) 2-0 W Chengdu, China 35,500 June 18, 2015 Aweden (wwc) 0-0 T						
Sept. 17, 2000 China (o) 1-1 T Melbourne, Australia ***** 58,061 July 7, 2019 Netherlands (wwc) 2-0 W Lyon, France 57,900 July 5, 2015 Japan (wwc) 5-2 W Vancouver, Canada 53,341 June 16, 2015 Nigeria (wwc) 1-0 W Vancouver, Canada 51,612 June 26, 2015 Germany (wwc) 2-0 W Montreal, Canada 51,612 June 26, 2015 Germany (wwc) 2-0 W Montreal, Canada 51,612 July 17, 2011 Japan (wc) 2-2 T (pk) Beijing, China 50,937 June 28, 2019 France (wwc) 2-1 W Paris, France 45,595 June 16, 2019 Chile (wwc) 3-0 W Paris, France 45,594 Jan. 26, 2003 China 0-2 L Wuhan, China 40,000 Sept. 11, 2007 North Korea (wwc) 2-0 W Chengdu, China 35,100 Sept. 30, 2007 Norway (wwc) 4-1 W Shanghai, China 32,716 June 12, 2015 Sweden (wwc) 0-0 T Winnipeg,						
July 7, 2019 Netherlands (wwc) 2-0 W Lyon, France 57,900 July 2, 2019 England (wwc) 2-1 W Lyon, France 53,512 July 5, 2015 Japan (wwc) 5-2 W Vancouver, Canada 53,341 June 16, 2015 Nigeria (wwc) 1-0 W Beijing, China 51,612 June 26, 2015 Germany (wwc) 2-0 W Montreal, Canada 51,176 Aug. 18, 2008 Japan (wc) 2-2 T (pk) Frankfurt, Germany 48,817 Sept. 27, 2007 Brazil (wc) 0-4 L Hangzhou, China 47,818 June 28, 2019 France (wwc) 2-1 W Paris, France 45,595 Jan. 26, 2003 China 0-2 L Wuhan, China 30,000 Sept. 11, 2007 North Korea (wwc) 2-2 T Chengdu, China 35,500 May 24, 1998 Japan 3-0 W Yokohama, Japan 34,000 Sept. 14, 2007 North Korea (wwc) 2-2 T Chengdu, China 35,500 June 8, 2015 Australia (wwc) 3-1 W Winnipeg, Canada						
July 2, 2019 England (wwc) 2-1 W Lyon, France 53,512 July 5, 2015 Japan (wwc) 5-2 W Vancouver, Canada 53,341 June 16, 2015 Nigeria (wwc) 1-0 W Vancouver, Canada 52,193 Aug. 21, 2008 Brazil (o) 1-0 W Beijing, China 51,612 June 26, 2015 Germany (wwc) 2-0 W Montreal, Canada 51,176 Aug. 18, 2008 Japan (o) 4-2 W Beijing, China 50,937 July 17, 2011 Japan (wwc) 2-2 T (pk) Frankfurt, Germany 48,817 Sept. 27, 2007 Brazil (wwc) 0-4 L Hangzhou, China 47,818 June 28, 2019 France (wwc) 2-1 W Paris, France 45,595 June 16, 2019 Chile (wwc) 3-0 W Vaknan, China 35,100 Sept. 14, 2007 Sweden (wwc) 2-0 W Chengdu, China 35,100 Sept. 30,2007 Norway (wwc) 4-1 W Shanpahi, China 34,000 June 12, 2015 Australia (wwc) 3-1 W Winnipeg, Canada </td <td></td> <td></td> <td></td> <td></td> <td></td> <td>9</td>						9
July 5, 2015 Japan (wwc) 5-2 W Vancouver, Canada 53,341 June 16, 2015 Nigeria (wwc) 1-0 W Vancouver, Canada 52,193 Aug. 21, 2008 Brazil (o) 1-0 W Beijing, China 51,176 June 26, 2015 Germany (wwc) 2-0 W Montreal, Canada 51,176 Aug. 18, 2008 Japan (o) 4-2 W Beijing, China 50,937 July 17, 2011 Japan (wwc) 2-2 T (pk) Frankfurt, Germany 48,817 Sept. 27, 2007 Brazil (wwc) 0-4 L Hangzhou, China 47,818 June 28, 2019 France (wwc) 3-0 W Paris, France 45,594 Jan. 26, 2003 China 0-2 L Wuhan, China 40,000 Sept. 11, 2007 North Korea (wwc) 2-2 T Chengdu, China 35,500 May 24, 1998 Japan 3-0 W Yakohama, Japan *** 34,885 Sept. 30, 2007 Norway (wwc) 4-1 W Shanghai, China 34,000 June 8, 2015 Australia (wwc) 3-0 W Yakohama, Japan						2
June 16, 2015 Nigeria (wwc) 1-0 W Vancouver, Canada 52,193 Aug. 21, 2008 Brazil (o) 1-0 W Beijing, China 51,612 June 26, 2015 Germany (wwc) 2-0 W Montreal, Canada 51,176 Aug. 18, 2008 Japan (o) 4-2 W Beijing, China 50,937 July 17, 2011 Japan (o) 4-2 W Beijing, China 50,937 Sept. 27, 2007 Brazil (wwc) 0-4 L Hangzhou, China 47,818 June 28, 2019 France (wwc) 3-0 W Paris, France 45,594 June 26, 2003 China 0-2 L Wuhan, China 40,000 Sept. 14, 2007 Sweden (wwc) 2-0 W Chengdu, China 35,100 Sept. 14, 2007 Sweden (wwc) 2-0 W Chengdu, China 34,885 Sept. 30, 2007 Norway (wwc) 4-1 W Shanghai, China 34,805 June 12, 2015 Sweden (wwc) 3-1 W Winnipeg, Canada 31,148 Jan. 14, 2001 China 1-1 T Hagzhou, China 30,000 <td></td> <td>0</td> <td></td> <td></td> <td></td> <td>3</td>		0				3
Aug. 21, 2008 Brazil (o) 1-0 W Beijing, China 51,612 June 26, 2015 Germany (wwc) 2-0 W Montreal, Canada 51,176 Aug. 18, 2008 Japan (o) 4-2 W Beijing, China 50,937 July 17, 2011 Japan (wwc) 2-2 T (pk) Frankfurt, Germany 48,817 Sept. 27, 2007 Brazil (wwc) 0-4 L Hangzhou, China 47,818 June 16, 2019 Chile (wwc) 3-0 W Paris, France 45,594 Jan. 26, 2003 China 0-2 L Wuhan, China 35,100 Sept. 11, 2007 North Korea (wwc) 2-2 T Chengdu, China 35,500 May 24, 1998 Japan 3-0 W Yokohama, Japan *** 34,885 Sept. 30, 2007 Norway (wwc) 4-1 W Shanghai, China 32,716 June 8, 2015 Australia (wwc) 3-1 W Winnipeg, Canada 31,148 Jan. 14, 2001 China 1-1 T Hangzhou, China 29,586 July 31, 2012 Korea DPR (o) 1-0 W Manchester, England						
June 26, 2015 Germany (wwc) 2-0 W Montreal, Canada 51,176 Aug. 18, 2008 Japan (o) 4-2 W Beijing, China 50,937 July 17, 2011 Japan (wwc) 2-2 T (pk) Frankfurt, Germany 48,817 Sept. 27, 2007 Brazil (wwc) 0-4 L Hangzhou, China 47,818 June 28, 2019 France (wwc) 2-1 W Paris, France 45,595 Jan. 26, 2003 China 0-2 L Wuhan, China 40,000 Sept. 11, 2007 North Korea (wwc) 2-0 W Chengdu, China 35,100 Sept. 14, 2007 Sweden (wwc) 2-0 W Chengdu, China 35,500 May 24, 1998 Japan 3-0 W Yokohama, Japan *** 34,885 Sept. 30, 2007 Norway (wwc) 4-1 W Shanghai, China 32,716 Jan. 14, 2001 China 11 T Hangzhou, China 31,148 Jan. 14, 2001 China 11.1 Hangzhou, China 32,716 Jan. 14, 2001 China 11.1 Winnipeg, Canada 32,716						
Aug. 18, 2008 Japan (o) 4-2 W Beijing, China 50,937 July 17, 2011 Japan (wwc) 2-2 T (pk) Frankfurt, Germany 48,817 Sept. 27, 2007 Brazil (wwc) 0-4 L Hangzhou, China 47,818 Super 28, 2019 France (wwc) 2-1 W Paris, France 45,595 June 16, 2019 Chile (wwc) 3-0 W Paris, France 45,594 Jan. 26, 2003 China 0-2 L Wuhan, China 40,000 Sept. 11, 2007 North Korea (wwc) 2-2 T Chengdu, China 35,100 Sept. 14, 2007 Sweden (wwc) 2-0 W Chengdu, China 35,500 May 24, 1998 Japan 3-0 W Yokohama, Japan *** 34,885 Sept. 30, 2007 Norway (wwc) 4-1 W Shaghai, China 32,716 June 8, 2015 Australia (wwc) 3-1 W Winnipeg, Canada 31,148 Jan. 14, 2001 China 1-1 T Hangzhou, China 29,586 July 31, 2012 Korea DPR (o) 1-0 W Magsburg, Germany 28,377 Nov. 9, 2017 Canada 1-1 T Vanc				, .,		U.
July 17, 2011 Japan (wwc) 2-2 T (pk) Frankfurt, Germany 48,817 Sept. 27, 2007 Brazil (wwc) 0-4 L Hangzhou, China 47,818 June 28, 2019 France (wwc) 2-1 W Paris, France 45,595 June 16, 2019 Chile (wwc) 3-0 W Paris, France 45,595 Jan. 26, 2003 China 0-2 L Wuhan, China 40,000 Sept. 11, 2007 North Korea (wwc) 2-0 W Chengdu, China 35,100 Sept. 14, 2007 Sweden (wwc) 2-0 W Chengdu, China 35,100 May 24, 1998 Japan 3-0 W Yokohama, Japan **** 34,885 Sept. 30, 2007 Norway (wwc) 4-1 W Shanghai, China 34,000 June 12, 2015 Sweden (wwc) 0-0 T Winnipeg, Canada 31,148 Jan. 14, 2001 China 1-1 T Hangzhou, China 30,000 Sept. 22, 2007 England (wwc) 3-0 W Tianjin, China 29,586 July 31, 2012 Korea DPR (o) 1-0 W Magsburg, Germany 28,377 Nov. 9, 2017 Canada 1-1 T						
Sept. 27, 2007 Brazil (wwc) 0-4 L Hangzhou, China 47,818 June 28, 2019 France (wwc) 2-1 W Paris, France 45,595 June 16, 2019 Chile (wwc) 3-0 W Paris, France 45,595 Jan. 26, 2003 China 0-2 L Wuhan, China 40,000 Sept. 11, 2007 North Korea (wwc) 2-0 W Chengdu, China 35,100 Sept. 14, 2007 Sweden (wwc) 2-0 W Chengdu, China 35,500 May 24, 1998 Japan 3-0 W Yokohama, Japan *** 34,885 Sept. 30, 2007 Norway (wwc) 4-1 W Shanghai, China 34,000 June 8, 2015 Australia (wwc) 0-0 T Winnipeg, Canada 32,716 June 8, 2015 Australia (wwc) 3-1 W Winnipeg, Canada 31,148 Jan. 14, 2001 China 1-1 T Hangzhou, China 30,000 Sept. 22, 2007 England (wwc) 3-0 W Tianjin, China 29,586 July 31, 2012 Korea DPR (o) 1-0 W Magsburg, Germany						5
June 28, 2019 France (wwc) 2-1 W Paris, France 45,595 June 16, 2019 Chile (wwc) 3-0 W Paris, France 45,594 Jan. 26, 2003 China 0-2 L Wuhan, China 40,000 Sept. 11, 2007 North Korea (wwc) 2-2 T Chengdu, China 35,100 Sept. 14, 2007 Sweden (wwc) 2-0 W Chengdu, China 35,500 May 24, 1998 Japan 3-0 W Yokohama, Japan *** 34,885 Sept. 30, 2007 Norway (wwc) 4-1 W Shaghai, China 32,716 June 8, 2015 Australia (wwc) 3-1 W Winnipeg, Canada 32,716 June 8, 2015 Australia (wwc) 3-1 W Winnipeg, Canada 31,148 Jan. 14, 2001 China 1-1 T Hangzhou, China 29,586 July 31, 2012 Korea DPR (o) 1-0 W Manchester, England 29,522 Oct. 29, 2009 Germany 1-0 W Augsburg, Germany 28,017 Jan. 23, 2003 Norway 3-1 W Yiwu, China 27,000 <td></td> <td></td> <td></td> <td></td> <td></td> <td>9</td>						9
June 16, 2019 Chile (wwc) 3-0 W Paris, France 45,594 Jan. 26, 2003 China 0-2 L Wuhan, China 40,000 Sept. 11, 2007 North Korea (wwc) 2-2 T Chengdu, China 35,100 Sept. 14, 2007 Sweden (wwc) 2-0 W Chengdu, China 35,500 May 24, 1998 Japan 3-0 W Yokohama, Japan **** 34,885 Sept. 30, 2007 Norway (wwc) 4-1 W Shanghai, China 34,000 June 8, 2015 Australia (wwc) 3-1 W Winnipeg, Canada 31,148 Jan. 14, 2001 China 1-1 T Hangzhou, China 30,000 Sept. 22, 2007 England (wwc) 3-0 W Tianjin, China 29,586 July 31, 2012 Korea DPR (o) 1-0 W Magsburg, Germany 28,377 Nov. 9, 2017 Canada 1-1 T Vancouver, Canada 28,017 Jan. 23, 2003 Norway 3-1 W Yiwu, China 26,640 Aug. 6, 2012 Canada (o) 2-1 W (ot) Shanghai, China 26,129 <td></td> <td></td> <td></td> <td></td> <td></td> <td></td>						
Jan. 26, 2003 China 0-2 L Wuhan, China 40,000 Sept. 11, 2007 North Korea (wwc) 2-2 T Chengdu, China 35,100 Sept. 14, 2007 Sweden (wwc) 2-0 W Chengdu, China 35,100 May 24, 1998 Japan 3-0 W Yokohama, Japan **** 34,885 Sept. 30, 2007 Norway (wwc) 4-1 W Shanghai, China 34,000 June 12, 2015 Sweden (wwc) 0-0 T Winnipeg, Canada 32,716 June 8, 2015 Australia (wwc) 3-1 W Winnipeg, Canada 31,148 Jan. 14, 2001 China 1-1 T Hangzhou, China 30,000 Sept. 22, 2007 England (wwc) 3-0 W Tianjin, China 29,586 July 31, 2012 Korea DPR (o) 1-0 W Magsburg, Germany 28,377 Nov. 9, 2017 Canada 1-1 T Vancouver, Canada 28,017 Jan. 23, 2003 Norway 3-1 W Yiwu, China 27,000 Aug. 6, 2012 Canada (o) 2-1 W (ot) Shanghai, China 26,640 Aug. 15, 2008 Canada (o) 2-1 W (ot) Sha						
Sept. 11, 2007 North Korea (wwc) 2-2 T Chengdu, China 35,100 Sept. 14, 2007 Sweden (wwc) 2-0 W Chengdu, China 35,500 May 24, 1998 Japan 3-0 W Yokohama, Japan *** 34,885 Sept. 30, 2007 Norway (wwc) 4-1 W Shanghai, China 34,000 June 12, 2015 Sweden (wwc) 0-0 T Winnipeg, Canada 32,716 June 8, 2015 Australia (wwc) 3-1 W Winnipeg, Canada 31,148 Jan. 14, 2001 China 1-1 T Hangzhou, China 30,000 Sept. 22, 2007 England (wwc) 3-0 W Tianjin, China 29,586 July 31, 2012 Korea DPR (o) 1-0 W Manchester, England 29,522 Oct. 29, 2009 Germany 1-0 W Augsburg, Germany 28,377 Nov. 9, 2017 Canada 1-1 T Vancouver, Canada 28,017 Jan. 23, 2003 Norway 3-1 W Yiwu, China 26,640 Aug. 15, 2008 Canada (o) 2-1 W (ot) Shanghai, China						
Sept. 14, 2007 Sweden (wwc) 2-0 W Chengdu, China 35,500 May 24, 1998 Japan 3-0 W Yokohama, Japan *** 34,885 Sept. 30, 2007 Norway (wwc) 4-1 W Shanghai, China 34,000 June 12, 2015 Sweden (wwc) 0-0 T Winnipeg, Canada 32,716 June 8, 2015 Australia (wwc) 3-1 W Winnipeg, Canada 31,148 Jan. 14, 2001 China 1-1 T Hangzhou, China 30,000 Sept. 22, 2007 England (wwc) 3-0 W Tianjin, China 29,586 July 31, 2012 Korea DPR (o) 1-0 W Manchester, England 29,522 Oct. 29, 2009 Germany 1-0 W Augsburg, Germany 28,377 Nov. 9, 2017 Canada 1-1 T Vancouver, Canada 28,017 Jan. 23, 2003 Norway 3-1 W Yiwu, China 27,000 Aug. 15, 2008 Canada (o) 2-1 W (ot) Shanghai, China 26,620 July 13, 2011 France (wwc) 3-1 W Monchester, England <						12
May 24, 1998 Japan 3-0 W Yokohama, Japan **** 34,885 Sept. 30, 2007 Norway (wwc) 4-1 W Shanghai, China 34,000 June 12, 2015 Sweden (wwc) 0-0 T Winnipeg, Canada 32,716 June 8, 2015 Australia (wwc) 3-1 W Winnipeg, Canada 31,148 Jan. 14, 2001 China 1-1 T Hangzhou, China 30,000 Sept. 22, 2007 England (wwc) 3-0 W Tianjin, China 29,586 July 31, 2012 Korea DPR (o) 1-0 W Magsburg, Germany 28,377 Nov. 9, 2017 Canada 1-1 T Vancouver, Canada 28,017 Jan. 23, 2003 Norway 3-1 W Yiwu, China 27,000 Aug. 6, 2012 Canada (o) 4-3 W Manchester, England 26,640 Aug. 15, 2008 Canada (o) 2-1 W (ot) Shanghai, China 26,129 July 13, 2011 France (wwc) 3-1 W Monchengladbach, Germany 25,676 July 10, 2011 Brazil (wwc) 2-2 T (pk) Dresden, Germany<						-
Sept. 30, 2007 Norway (wwc) 4-1 W Shanghai, China 34,000 June 12, 2015 Sweden (wwc) 0-0 T Winnipeg, Canada 32,716 June 8, 2015 Australia (wwc) 3-1 W Winnipeg, Canada 31,148 Jan. 14, 2001 China 1-1 T Hangzhou, China 30,000 Sept. 22, 2007 England (wwc) 3-0 W Tianjin, China 29,586 July 31, 2012 Korea DPR (o) 1-0 W Magsburg, Germany 28,377 Oct. 29, 2009 Germany 1-0 W Magsburg, Germany 28,377 Nov. 9, 2017 Canada 1-1 T Vancouver, Canada 28,017 Jan. 23, 2003 Norway 3-1 W Yiwu, China 27,000 Aug. 6, 2012 Canada (o) 4-3 W Manchester, England 26,640 Aug. 15, 2008 Canada (o) 2-1 W (ot) Shanghai, China 26,129 July 13, 2011 France (wwc) 3-1 W Monchengladbach, Germany 25,576 July 10, 2011 Brazil (wwc) 2-2 T (pk) Dresden, Germany<		Sweden (wwc)				
June 12, 2015 Sweden (wwc) 0-0 T Winnipeg, Canada 32,716 June 8, 2015 Australia (wwc) 3-1 W Winnipeg, Canada 31,148 Jan. 14, 2001 China 1-1 T Hangzhou, China 30,000 Sept. 22, 2007 England (wwc) 3-0 W Tianjin, China 29,586 July 31, 2012 Korea DPR (o) 1-0 W Manchester, England 29,522 Oct. 29, 2009 Germany 1-0 W Augsburg, Germany 28,377 Nov. 9, 2017 Canada 1-1 T Vancover, Canada 28,017 Jan. 23, 2003 Norway 3-1 W Yiwu, China 27,000 Aug. 6, 2012 Canada (o) 2-1 W (ot) Shanghai, China 26,640 Aug. 15, 2008 Canada (o) 2-1 W (ot) Shanghai, China 26,129 July 13, 2011 France (wwc) 3-1 W Monchester, England 26,670 July 10, 2011 Brazil (wwc) 2-2 T (pk) Dresden, Germany 25,598 July 10, 2011 Brazil (wwc) 3-0 W Sinsheim, Germany <td></td> <td></td> <td></td> <td></td> <td></td> <td></td>						
June 8, 2015 Australia (wwc) 3-1 W Winnipeg, Canada 31,148 Jan. 14, 2001 China 1-1 T Hangzhou, China 30,000 Sept. 22, 2007 England (wwc) 3-0 W Tianjin, China 29,586 July 31, 2012 Korea DPR (o) 1-0 W Manchester, England 29,522 Oct. 29, 2009 Germany 1-0 W Augsburg, Germany 28,377 Nov. 9, 2017 Canada 1-1 T Vancouver, Canada 28,017 Jan. 23, 2003 Norway 3-1 W Yiwu, China 27,000 Aug. 6, 2012 Canada (o) 4-3 W Manchester, England 26,640 Aug. 15, 2008 Canada (o) 2-1 W (ot) Shanghai, China 26,129 July 13, 2011 France (wwc) 3-1 W Monchengladbach, Germany 25,676 July 10, 2011 Brazil (wwc) 2-2 T (pk) Dresden, Germany 25,676 July 2, 2011 Colombia (wwc) 3-0 W Sinsheim, Germany (S0) 25,475 Jan. 29, 2012 Canada 4-0 W Vancouver, Can						5
Jan. 14, 2001 China 1-1 T Hangzhou, China 30,000 Sept. 22, 2007 England (wwc) 3-0 W Tianjin, China 29,586 July 31, 2012 Korea DPR (o) 1-0 W Manchester, England 29,526 Oct. 29, 2009 Germany 1-0 W Augsburg, Germany 28,377 Nov. 9, 2017 Canada 1-1 T Vancouver, Canada 28,017 Jan. 23, 2003 Norway 3-1 W Yiwu, China 27,000 Aug. 6, 2012 Canada (o) 4-3 W Manchester, England 26,640 Aug. 15, 2008 Canada (o) 2-1 W (ot) Shanghai, China 26,129 July 13, 2011 France (wwc) 3-1 W Monchengladbach, Germany 25,676 July 10, 2011 Brazil (wwc) 2-2 T (pk) Dresden, Germany 25,578 July 2, 2011 Colmbia (wwc) 3-0 W Sinsheim, Germany (S0) 25,475 Jan. 29, 2012 Canada 4-0 W Vancouver, Canada 25,280 July 6, 2011 Sweden (wwc) 1-2 L Wolfsburg, German	June 12, 2015	Sweden (wwc)	0-0 T	Winnipeg, Canada	32,716	
Sept. 22, 2007 England (wwc) 3-0 W Tianjin, China 29,586 July 31, 2012 Korea DPR (o) 1-0 W Manchester, England 29,522 Oct. 29, 2009 Germany 1-0 W Augsburg, Germany 28,377 Nov. 9, 2017 Canada 1-1 T Vancouver, Canada 28,017 Jan. 23, 2003 Norway 3-1 W Yiwu, China 27,000 Aug. 6, 2012 Canada (o) 4-3 W Manchester, England 26,640 Aug. 15, 2008 Canada (o) 2-1 W (ot) Shanghai, China 26,129 July 13, 2011 France (wwc) 3-1 W Monchengladbach, Germany 25,576 July 10, 2011 Brazil (wwc) 2-2 T (pk) Dresden, Germany 25,578 July 2, 2011 Colombia (wwc) 3-0 W Sinsheim, Germany 25,578 July 2, 2012 Canada 4-0 W Vancouver, Canada 25,427 June 21, 2008 Canada 1-0 W Suwon, South Korea 25,280 July 6, 2011 Sweden (wwc) 1-2 L Wolfsburg, Germany	June 8, 2015	Australia (wwc)	3-1 W	Winnipeg, Canada	31,148	C
July 31, 2012 Korea DPR (o) 1-0 W Manchester, England 29,522 Oct. 29, 2009 Germany 1-0 W Augsburg, Germany 28,377 Nov. 9, 2017 Canada 1-1 T Vancouver, Canada 28,017 Jan. 23, 2003 Norway 3-1 W Yiwu, China 27,000 Aug. 6, 2012 Canada (o) 4-3 W Manchester, England 26,640 Aug. 15, 2008 Canada (o) 2-1 W (ot) Shanghai, China 26,129 July 13, 2011 France (wwc) 3-1 W Monchester, England 26,576 July 10, 2011 Brazil (wwc) 2-2 T (pk) Dresden, Germany 25,578 July 2, 2011 Colombia (wwc) 3-0 W Sinsheim, Germany (S0) 25,475 Jan. 29, 2012 Canada 4-0 W Vancouver, Canada 25,427 June 21, 2008 Canada 1-0 W Suwon, South Korea 25,280 July 6, 2011 Sweden (wwc) 1-2 L Wolfsburg, Germany 23,468 Sept. 20, 2000 Nigeria (o) 3-1 W Melbourne, Aust	Jan. 14, 2001	China	1-1 T	Hangzhou, China	30,000	
Oct. 29, 2009 Germany 1-0 W Augsburg, Germany 28,377 Nov. 9, 2017 Canada 1-1 T Vancouver, Canada 28,017 Jan. 23, 2003 Norway 3-1 W Yiwu, China 27,000 Aug. 6, 2012 Canada (o) 4-3 W Manchester, England 26,640 Aug. 15, 2008 Canada (o) 2-1 W (ot) Shanghai, China 26,129 July 13, 2011 France (wwc) 3-1 W Monchenster, England 26,670 July 10, 2011 Brazil (wwc) 2-2 T (pk) Dresden, Germany 25,578 July 2, 2011 Colombia (wwc) 3-0 W Sinsheim, Germany (S0) 25,475 Jan. 29, 2012 Canada 4-0 W Vancouver, Canada 25,427 June 21, 2008 Canada 1-0 W Suwon, South Korea 25,280 July 6, 2011 Sweden (wwc) 1-2 L Wolfsburg, Germany 23,468 Sept. 20, 2000 Nigeria (o) 3-1 W Melbourne, Australia **** 24,623 June 26, 2015 China PR (wwc) 1-0 W Ottawa,	Sept. 22, 2007	England (wwc)	3-0 W	Tianjin, China	29,586	
Nov. 9, 2017 Canada 1-1 T Vancouver, Canada 28,017 Jan. 23, 2003 Norway 3-1 W Yiwu, China 27,000 Aug. 6, 2012 Canada (o) 4-3 W Manchester, England 26,640 Aug. 5, 2008 Canada (o) 2-1 W (ot) Shanghai, China 26,640 July 13, 2011 France (wwc) 3-1 W Monchengladbach, Germany 25,676 July 10, 2011 Brazil (wwc) 2-2 T (pk) Dresden, Germany 25,578 July 2, 2011 Colombia (wwc) 3-0 W Sinsheim, Germany (S0) 25,475 Jan. 29, 2012 Canada 4-0 W Vancouver, Canada 25,280 July 6, 2011 Sweden (wwc) 1-2 L Wolfsburg, Germany 23,468 Sept. 20, 2000 Nigeria (o) 3-1 W Melbourne, Sustralia **** 24,623 June 26, 2015 China PR (wwc) 1-0 W Ottawa, Canada 24,141	July 31, 2012	Korea DPR (o)	1-0 W	Manchester, England	29,522	
Jan. 23, 2003 Norway 3-1 W Yiwu, China 27,000 Aug. 6, 2012 Canada (o) 4-3 W Manchester, England 26,640 Aug. 15, 2008 Canada (o) 2-1 W (ot) Shanghai, China 26,129 July 13, 2011 France (wwc) 3-1 W Monchengladbach, Germany 25,676 July 10, 2011 Brazil (wwc) 2-2 T (pk) Dresden, Germany 25,598 July 2, 2011 Colombia (wwc) 3-0 W Sinsheim, Germany (So) 25,475 Jan. 29, 2012 Canada 4-0 W Vancouver, Canada 25,280 July 6, 2011 Sweden (wwc) 1-2 L Wolfsburg, Germany 23,468 Sept. 20, 2000 Nigeria (o) 3-1 W Melbourne, Australia **** 24,623 June 26, 2015 China PR (wwc) 1-0 W Ottawa, Canada 24,141	Oct. 29, 2009	Germany	1-0 W	Augsburg, Germany	28,377	9
Aug. 6, 2012 Canada (o) 4-3 W Manchester, England 26,640 Aug. 15, 2008 Canada (o) 2-1 W (ot) Shanghai, China 26,129 July 13, 2011 France (wwc) 3-1 W Monchengladbach, Germany 25,676 July 10, 2011 Brazil (wwc) 2-2 T (pk) Dresden, Germany 25,598 July 2, 2011 Colombia (wwc) 3-0 W Sinsheim, Germany (S0) 25,475 Jan. 29, 2012 Canada 4-0 W Vancouver, Canada 25,427 June 21, 2008 Canada 1-0 W Suwon, South Korea 25,280 July 6, 2011 Sweden (wwc) 1-2 L Wolfsburg, Germany 23,468 Sept. 20, 2000 Nigeria (o) 3-1 W Melbourne, Australia **** 24,623 June 26, 2015 China PR (wwc) 1-0 W Ottawa, Canada 24,141	Nov. 9, 2017	Canada	1-1 T	Vancouver, Canada	28,017	
Aug. 15, 2008 Canada (o) 2-1 W (ot) Shanghai, China 26,129 July 13, 2011 France (wwc) 3-1 W Monchengladbach, Germany 25,676 July 10, 2011 Brazil (wwc) 2-2 T (pk) Dresden, Germany 25,676 July 2, 2011 Colombia (wwc) 3-0 W Sinsheim, Germany (S0) 25,475 Jan. 29, 2012 Canada 4-0 W Vancouver, Canada 25,427 June 21, 2008 Canada 1-0 W Suwon, South Korea 25,280 July 6, 2011 Sweden (wwc) 1-2 L Wolfsburg, Germany 23,468 Sept. 20, 2000 Nigeria (o) 3-1 W Melbourne, Australia **** 24,623 June 26, 2015 China PR (wwc) 1-0 W Ottawa, Canada 24,141	Jan. 23, 2003	Norway	3-1 W	Yiwu, China	27,000	
July 13, 2011 France (wwc) 3-1 W Monchengladbach, Germany 25,676 July 10, 2011 Brazil (wwc) 2-2 T (pk) Dresden, Germany 25,598 July 2, 2011 Colombia (wwc) 3-0 W Sinsheim, Germany (S0) 25,475 Jan. 29, 2012 Canada 4-0 W Vancouver, Canada 25,280 June 21, 2008 Canada 1-0 W Suwon, South Korea 25,280 July 6, 2011 Sweden (wwc) 1-2 L Wolfsburg, Germany 23,468 Sept. 20, 2000 Nigeria (o) 3-1 W Melbourne, Australia **** 24,623 June 26, 2015 China PR (wwc) 1-0 W Ottawa, Canada 24,141	Aug. 6, 2012	Canada (o)	4-3 W	Manchester, England	26,640	C
July 10, 2011 Brazil (wwc) 2-2 T (pk) Dresden, Germany 25,598 July 2, 2011 Colombia (wwc) 3-0 W Sinsheim, Germany (SO) 25,475 Jan. 29, 2012 Canada 4-0 W Vancouver, Canada 25,528 June 21, 2008 Canada 1-0 W Suwon, South Korea 25,280 July 6, 2011 Sweden (wwc) 1-2 L Wolfsburg, Germany 23,468 Sept. 20, 2000 Nigeria (o) 3-1 W Melbourne, Australia **** 24,623 June 26, 2015 China PR (wwc) 1-0 W Ottawa, Canada 24,141	Aug. 15, 2008	Canada (o)	2-1 W (ot)	Shanghai, China	26,129	-
July 2, 2011 Colombia (wwc) 3-0 W Sinsheim, Germany (S0) 25,475 Jan. 29, 2012 Canada 4-0 W Vancouver, Canada 25,427 June 21, 2008 Canada 1-0 W Suwon, South Korea 25,280 July 6, 2011 Sweden (wwc) 1-2 L Wolfsburg, Germany 23,468 Sept. 20, 2000 Nigeria (o) 3-1 W Melbourne, Australia **** 24,623 June 26, 2015 China PR (wwc) 1-0 W Ottawa, Canada 24,141	July 13, 2011	France (wwc)	3-1 W	Monchengladbach, Germany	25,676	C
Jan. 29, 2012 Canada 4-0 W Vancouver, Canada 25,427 June 21, 2008 Canada 1-0 W Suwon, South Korea 25,280 July 6, 2011 Sweden (wwc) 1-2 L Wolfsburg, Germany 23,468 Sept. 20, 2000 Nigeria (o) 3-1 W Melbourne, Australia ****2 4,623 June 26, 2015 China PR (wwc) 1-0 W Ottawa, Canada 24,141	July 10, 2011	Brazil (wwc)	2-2 T (pk)	Dresden, Germany	25,598	
June 21, 2008 Canada 1-0 W Suwon, South Korea 25,280 July 6, 2011 Sweden (wwc) 1-2 L Wolfsburg, Germany 23,468 Sept. 20, 2000 Nigeria (o) 3-1 W Melbourne, Australia **** 24,623 June 26, 2015 China PR (wwc) 1-0 W Ottawa, Canada 24,141	July 2, 2011	Colombia (wwc)	3-0 W	Sinsheim, Germany	(SO) 25,475	-2
June 21, 2008 Canada 1-0 W Suwon, South Korea 25,280 July 6, 2011 Sweden (wwc) 1-2 L Wolfsburg, Germany 23,468 Sept. 20, 2000 Nigeria (o) 3-1 W Melbourne, Australia **** 24,623 June 26, 2015 China PR (wwc) 1-0 W Ottawa, Canada 24,141	Jan. 29, 2012	Canada	4-0 W	Vancouver, Canada	25,427	
July 6, 2011 Sweden (wwc) 1-2 L Wolfsburg, Germany 23,468 Sept. 20, 2000 Nigeria (o) 3-1 W Melbourne, Australia **** 24,623 June 26, 2015 China PR (wwc) 1-0 W Ottawa, Canada 24,141		Canada	1-0 W	Suwon, South Korea	25,280	
Sept. 20, 2000 Nigeria (o) 3-1 W Melbourne, Australia **** 24,623 June 26, 2015 China PR (wwc) 1-0 W Ottawa, Canada 24,141		Sweden (wwc)	1-2 L			
June 26, 2015 China PR (wwc) 1-0 W Ottawa, Canada 24,141 🚽			3-1 W	<u>,</u>		
						C

WNT HISTORY T

×

U.S. Women's National Team - Team Records

🔨 ALL-TIME RECORDS

Most consecutive wins (overall) 18; 7/25/1990 to 5/25/1991

Most consecutive wins (in the USA) 21; 4/10/1993 to 2/2/1996

Most consecutive wins (outside the USA) 15; 7/25/1990 to 5/25/1991

Most consecutive games unbeaten (overall) 51; 12/8/2004 to 9/22/2007

Most consecutive games unbeaten (in the USA)

104; 12/08/2004 to 12/16/2015

Most consecutive shutouts 14; 8/5/1990 to 5/18/1991

Most consecutive losses (overall) 3 (two times) 8/30/1991 to 10/4/1991 3/12/1993 to 4/7/1993

Most consecutive losses (in the USA) 3 (two times) 8/30/1991 to 10/4/1991

8/14/1992 to 4/7/1993

Most consecutive losses (outside the USA) 2 (seven times)

MATCH RECORDS

Most goals scored 14; 1/20/2012 – USA 14, Dominican Republic 0 +

Most goals scored, defeat

3 (three times) 5/28/1991 – USA 3, Holland 4 3/17/2001 – USA 3, Norway 4 3/10/2014 – USA 3, Denmark 5

Most goals allowed

5 (once) 3/10/2014 – USA 3, Denmark 5 4 (six times) 5/2/8/1991 – USA 3, Holland 4 8/16/1992 – USA 2, Norway 4 3/19/1998 – USA 1, Norway 4 3/17/2001 – USA 3, Norway 4 9/27/2007 – USA 0, Brazil 4** 5/3/2008 – USA 5, Australia 4

Most goals allowed, win

4; 5/3/2008 - USA 5, Australia 4

Most goals both teams

14; 1/20/2012 – USA 14, Dominican Republic 0 +

Highest Scoring Tie

3-3 (four times) 3/19/1995 – USA 3, Norway 3 6/6/1995 – USA 3, China 3 4/5/2013 - USA 3, Germany 3 6/2/2016 – USA 3, Japan 3

Largest margin of victory

14; 1/20/2012 -USA 14, Dominican Republic 0 +

Largest margin of victory, shutout 14; 1/20/2012 – USA 14, Dominican Republic 0 +

USA 14, Dominican Republic U -

Largest margin of defeat 4: 9/27/2007 – USA 0, Brazil 4 ** Largest margin of defeat, shutout 4: 9/27/2007 – USA 0, Brazil 4 **

Most shots 59: 10/10/2018 vs. Trinidad & Tobago (7-0) *

Most shots allowed 19; 9/27/2007 vs. Brazil (0-4)

Most shots on goal 30; 8/19/1994 vs. Jamaica (10-0)

Most shots on goal allowed 13 (two times) 9/14/1992 vs. Norway (3-1) 3/19/1998 vs. Norway (4-1)

Most fouls committed 36; 7/24/1988 vs. Italy (1-2)

Most fouls by opponent 32; 1/20/1996 vs. Brazil (1-1)

SEASON RECORDS

Most international matches played 41; 2000

Fewest international matches played 1; 1989

Most wins 33: 2008

Most losses 6 (two times), 1999, 2000

Most ties 9; 2000

Most consecutive wins 17; 2019

Most consecutive losses 3 (two times), 1991, 1993



U.S. Women's National Team - Individual Records

MATCH RECORDS

Most goals

5 (eight times) Brandi Chastain, 4/18/1991 vs. MEX * Michelle Akers, 11/24/1991 vs. Taiwan ** Tiffeny Milbrett, 11/2/2002 vs. PAN * Abby Wambach, 10/23/2004 vs. IRL Amy Rodriguez, 1/20/2012 vs. DOM + Sydney Leroux, 1/22/2012 vs. GUA + Crystal Dunn, 2/15/2016 vs. PUR + Alex Morgan, 6/11/2019 vs. THA **

Most assists

5; Tiffeny Milbrett, 6/5/1997 vs. AUS

SEASON RECORDS

Most games played 36; Heather O'Reilly, 2008

Most consecutive games 36; Heather O'Reilly, 2008

Most games started 35 (two times) Carli Lloyd, 2008 Christie Rampone, 2008

Most consecutive starts 32; Carli Lloyd, 2008

Most goals 39; Michelle Akers, 1991

Most assists: 22; Mia Hamm, 2004 21; Alex Morgan, 2012 20; Mia Hamm, 1998

20; Mia Hamm, 1995 Most combined goals and assists

49; Alex Morgan 2012 (28 goals, 21 assists)

47; Michelle Akers 1991 (39 goals, 8 assists)

44; Abby Wambach 2004 (31 goals, 13 assists)

Most minutes played 3,067; Christie Rampone, 2008

Most cards 7; Shannon Boxx, 2007

Multiple-goal games 12; Michelle Akers, 1991

Most goalkeeper wins 26; Hope Solo, 2012

Most goalkeeper losses 5; Siri Mullinix, 2000

Most shutouts 15; Siri Mullinix, 2000

CAREER RECORDS

Most games played

354; Kristine Lilly, 1987-2010

Most consecutive games played 74; Heather O'Reilly, 8/12/2007 to 1/21/2011 65; Carla Overbeck, 8/4/1993 to 8/1/1996

Most consecutive starts 62; Kristine Lilly, 1/20/1996 to 9/20/1998

Most consecutive games scoring a goal 9; Michelle Akers, 4/5/1991 to 5/25/1991

Most consecutive games

recording an assist 5 (five times) Michelle Akers, 8/13/1994 to 2/24/1994 Mia Hamm, 4/20/1996 to 5/16/1996 Shannon Higgins, 8/11/1990 to 4/5/1991 Kristine Lilly, 4/18/1991 to 5/18/1991 Shannon MacMillan, 4/24/1997 to 5/9/1997

Most games started 332; Kristine Lilly, 1987-2010

Most goals 184; Abby Wambach, 2001-2015

Most assists 145; Mia Hamm, 1987-2004

Most combined goals and assists 303; Mia Hamm (1987-2004) (158 goals, 145 assists)

Most shutouts 102; Hope Solo, 2000-2016

Most consecutive minutes played 3,576; Carla Overbeck, 8/04/1993 to 1/14/1996

Minutes played 28,874; Kristine Lilly, 1987-2010

Most yellow cards 27; Abby Wambach, 2001-2015 19; Mia Hamm, 1987-2004

Most multiple-goal games 45; Abby Wambach, 2001-2015 38; Mia Hamm, 1987-2004 Most consecutive minutes played (goalkeeper) 1,170; Briana Scurry,

4/14/1994 to 3/14/1995 1,163; Hope Solo, 4/1/2012 to 9/1/2012

Most goalkeeper wins 153; Hope Solo, 2000-2016

Most goalkeeper losses 12; Briana Scurry, 1994-2008

Longest winning streak 19 (two times) Briana Scurry, 9/08/2002 to 10/01/2003 Hope Solo, 9/14/2007 to 7/16/2008

Longest undefeated streak 55; Hope Solo, 3/07/2002 to 7/16/2008

Longest winless streak 4 (two times) Kim Wyant, 8/18/1985 to 8/24/1985 Hope Solo, 1/14/2001 to 3/15/2001

Longest losing streak 3; Hope Solo, 3/07/2001 to 3/15/2001

* FIFA Women's World Cup qualifier ** FIFA Women's World Cup

+ Olympic qualifier

++ Olympic Games

U.S. Women's National Team - Statistical Breakdown - Team



MOST GOALS SCORED IN A GAME

Fourteen-Goal Games (1) 1/20/2012 n. Dominican Rep. (14-0) +

1/20/2012 11/00/11/100

Thirteen-Goal Games (1) 1/22/2012 n. Guatemala (13-0) + 6/11/2019 n. Thailand (13-0) **

Twelve-Goal Games (2)

4/18/1991 n. Mexico (12-0) * 4/20/1991 n. Martinique (12-0) *

Eleven-Goal Games (2)

8/17/1994 n. Trin. & Tobago (11-1) * 6/23/2000 n. Trin. & Tobago (11-0)

Ten-Goal Games (5)

4/22/1991 n. Trin. & Tobago (10-0) * 4/25/1991 @ Haiti (10-0) * 8/19/1994 n. Jamaica (10-0) * 10/01/2006 vs. Taiwan (10-0) 02/15/2016 vs. Puerto Rico (10-0) +

Nine-Goal Games (11)

8/6/1993 vs. Trin. & Tobago (9-0) 8/13/1994 vs. Mexico (9-0) * 5/19/1995 vs. Canada (9-1) 7/30/1995 vs. Chinese Taipei (9-0) 6/5/1997 vs. Australia (9-1) 9/12/1998 vs. Mexico (9-0) 4/29/1999 vs. Japan (9-0) 6/2/2000 n. Canada (9-1) 11/2/2002 vs. Panama (9-0) * 10/30/2010 n. Guatemala (9-0) * 09/15/2016 vs. Thailand (9-0)

Eight-Goal Games (16)

8/5/1990 vs. USSR (8-0) 4/1/1991 n. Yugoslavia (8-0) 1/14/1996 n. Russia (8-1) 4/28/1996 vs. France (8-2) 4/24/1998 vs. Argentina (8-1) 1/7/2000 n. Czech Republic (8-1) 4/5/2000 vs. Iceland (8-0) 5/5/2000 vs. Mexico (8-0) 6/25/2000 vs. Costa Rica (8-0) 9/8/2002 vs. Scotland (8-2) 2/27/2004 n. Haiti (8-0) + 2/13/2014 vs. Russia (8-0) 9/13/2014 vs. Mexico (8-0) 8/16/2015 vs. Costa Rica (8-0) 9/20/2015 vs. Haiti (8-0) 11/10/2016 vs. Romania (8-1)

Seven-Goal Games (21)

11/24/1991 n. Taiwan (7-0) ** 6/12/1993 vs. Canada (7-0) 7/10/1993 n. Japan (7-0) 2/24/1995 vs. Denmark (7-0) 5/2/1997 vs. South Korea (7-0) 4/26/1998 vs. Argentina (7-0) 1/27/1999 vs. Portugal (7-0) 5/2/1999 vs. Japan (7-0) 6/24/1999 vs. Nigeria (7-1) ** 3/12/2000 @ Portugal (7-0) 8/13/2000 vs. Russia (7-1) 1/12/2002 vs. Mexico (7-0) 11/06/2002 vs. Costa Rica (7-0) * 2/25/2004 n. Trin. & Tobago (7-0) + 7/10/2005 v. Ukraine (7-0) 9/3/2013 v. Mexico (7-0) 2/8/2014 vs. Russia (7-0) 12/18/2014 vs. Argentina (7-0) 8/19/2015 vs. Costa Rica (7-2) 04/06/2016 vs. Colombia (7-0) 10/10/2018 vs. Trin. & Tobago (7-0) *

Six-Goal Games (32)

12/16/1987 n. Australia (6-0) 4/3/1991 n. Hungary (6-0) 7/7/1993 n. Australia (6-0) 8/21/1994 @ Canada (6-0) * 4/30/1995 vs. Finland (6-0) 1/18/1996 n. Ukraine (6-0) 3/14/1996 vs. Germany (6-0) 4/20/1996 vs. Holland (6-0) 5/12/1996 vs. Canada (6-0) 5/4/1997 vs. South Korea (6-1) 5/11/1997 vs. England (6-0) 5/8/1998 vs. Iceland (6-0) 1/30/1999 vs. Portugal (6-0) 9/26/1999 vs. Brazil (6-0) 10/7/1999 vs. Finland (6-0) 4/26/2003 vs. Canada (6-1) 5/17/2003 vs. England (6-0) 10/10/2004 vs. New Zealand (6-0) 5/27/2007 vs. Canada (6-2) 8/12/2007 vs. New Zealand (6-1) 4/4/2008 n. Jamaica (6-0) 5/10/2008 vs. Canada (6-0) 9/12/2012 vs. Australia (6-2) 9/20/2014 vs. Haiti (6-0) 3 9/26/2014 vs. Costa Rica (6-0) * 12/10/2015 vs. Trinidad & Tobago (6-0) 10/22/2017 vs. Korea Republic (6-0) 4/8/2018 vs. Mexico (6-2) 10/4/2018 vs. Mexico (6-0) 10/14/2018 vs. Jamaica (6-0) * 4/7/2019 vs. Belgium (6-0) 11/10/2019 vs. Costa Rica (6-0)

6/1/1988 n. Japan (5-2) 4/7/1991 n. USSR (5-0) 4/28/1991 n. Canada (5-0) 11/19/1991 n. Brazil (5-0) * 11/27/1991 n. Germany (5-2) ** 6/15/1993 vs. Italy (5-0) 3/16/1994 @ Portugal (5-0) 4/12/1995 n. Canada (5-0) 5/9/1997 vs. England (5-0) 5/30/1998 vs. New Zealand (5-0) 7/25/1998 vs. Denmark (5-0) 12/20/1998 vs. Ukraine (5-0) 5/13/1999 vs. Netherlands (5-0) 9/4/1999 vs. Ireland (5-0) 10/3/1999 vs. Korea Republic (5-0) 6/4/2000 n. New Zealand (5-0) 9/29/2002 vs. Russia (5-1) 6/14/2003 vs. Ireland (5-0) 9/1/2003 vs. Costa Rica (5-0) 9/7/2003 vs. Mexico (5-0) 9/25/2003 vs. Nigeria (5-0) ** 3/14/2004 n. France (5-1) 4/24/2004 vs. Brazil (5-1) 10/3/2004 vs. New Zealand (5-0) 10/20/2004 vs. Ireland (5-1) 10/23/2004 vs. Ireland (5-0) 12/8/2004 vs. Mexico (5-0) 3/11/2006 n. Denmark (5-0) 7/23/2006 vs. Ireland (5-0) 4/14/2007 vs. Mexico (5-0) 10/13/2007 vs. Mexico (5-1) 5/3/2008 vs. Australia (5-4) 10/28/2010 n Haiti (5-0) 2/29/2012 n. Denmark (5-0) 11/28/2012 vs. Ireland (5-0) 3/8/2013 n. China PR (5-0) 6/20/2013 vs. Korea Republic (5-0) 8/17/2014 vs. Guatemala (5-0) 5/17/2015 vs. Mexico (5-1) 7/5/2015 n. Japan (5-2) ** 01/23/2016 vs. Ireland (5-0) 02/10/2016 vs. Costa Rica (5-0) + 02/19/2016 vs. Trin. & Tobago (5-0) + 10/23/2016 vs. Switzerland (5-1) 11/13/2016 vs. Romania (5-0) 04/09/2017 vs. Russia (5-1) 09/19/2017 vs. New Zealand (5-0) 1/21/2018 vs. Denmark (5-1) 10/7/2018 vs. Panama (5-0) 4/4/2019 vs. Australia (5-3) 5/16/2019 vs. New Zealand (5-0)

Five-Goal Games (53)

Four-Goal Games (83)



STATISTICAL BREAKDOWN / TEAM HISTORY

MOST GOALS ALLOWED IN A GAME

Five-Goal Games Against (1) 3/10/2014 n. Denmark (3-5)

Four-Goal Games Against (6)

5/28/1991 @ Holland (3-4) 8/16/1992 vs. Norway (2-4) 3/19/1998 n. Norway (1-4) 3/17/2001 n. Norway (3-4) 9/27/2007 n. Brazil (0-4) ** 5/3/2008 vs. Australia (5-4)

Three-Goal Games Against (21)

8/23/1985 n. England (1-3) 8/14/1992 vs. Norway (1-3) 3/19/1995 n. Norway (3-3) 6/6/1995 n. China (3-3) ** 10/9/1997 @ Germany (1-3) 2/6/2000 vs. Norway (2-3) 9/28/2000 n. Norway (2-3) ++ 11/11/2000 vs. Canada (1-3) 3/11/2001 n. Canada (0-3) 3/5/2002 n. Norway (2-3) 10/5/2003 vs. Germany (0-3) ** 3/18/2004 n. Sweden (1-3) 9/25/2004 vs. Iceland (4-3) 11/6/2004 vs. Denmark (1-3) 8/6/2012 n. Canada (4-3) ++ 4/5/2013 @ Germany (3-3) 12/14/2014 @ Brazil (2-3) 03/07/2017 vs. France (0-3) 07/30/2017 vs. Brazil (4-3) 1/19/2019 @ France (1-3) 4/4/2019 vs. Australia (5-3)

LARGEST MARGIN OF VICTORY

Fourteen-Goal Victories (1)

1/20/2012 n. Dominican Rep. (14-0) +

Thirteen-Goal Victories (2)

1/22/2012 n. Guatemala (13-0) + 6/11/2019 n. Thailand (13-0) **

Twelve-Goal Victories (2)

4/18/1991 n. Mexico (12-0) * 4/20/1991 n. Martinique (12-0) *

Eleven-Goal Victories (1)

6/23/2000 vs. Trin. & Tobago (11-0)

Ten-Goal Victories (6)

4/22/1991 n. Trin. & Tobago (10-0) * 4/25/1991 @ Haiti (10-0) * 8/17/1994 n. Trin. & Tobago (11-1) * 8/19/1994 n. Jamaica (10-0) * 10/1/2006 vs. Taiwan (10-0) 02/15/2016 vs. Puerto Rico (10-0) +

Nine-Goal Victories (8)

8/6/1993 vs. Trin. & Tobago (9-0) 8/13/1994 vs. Mexico (9-0) * 7/30/1995 vs. Chinese Taipei (9-0) 9/12/1998 vs. Mexico (9-0) 4/29/1999 vs. Japan (9-0) 11/2/2002 vs. Panama (9-0) * 10/30/2010 n. Guatemala (9-0) * 09/15/2016 vs. Thailand (9-0)

Eight-Goal Victories (13)

8/5/1990 vs. USSR (8-0) 4/1/1991 n. Yugoslavia (8-0) 5/19/1995 vs. Canada (9-1) 6/5/1997 vs. Australia (9-1) 4/5/2000 vs. lceland (8-0) 5/5/2000 vs. Mexico (8-0) 6/2/2000 n. Canada (9-1) 6/25/2000 vs. Costa Rica (8-0) 2/27/2004 n. Haiti (8-0) + 2/13/2014 vs. Russia (8-0) 9/13/2014 vs. Mexico (8-0) 8/16/2015 vs. Costa Rica (8-0) 9/20/2015 vs. Haiti (8-0)

Seven-Goal Victories (22)

11/24/1991 n. Taiwan (7-0) ** 6/12/1993 vs. Canada (7-0) 7/10/1993 n. Japan (7-0) 2/24/1995 vs. Denmark (7-0) 1/14/1996 n. Russia (8-1) 5/2/1997 vs. South Korea (7-0) 4/24/1998 vs. Argentina (8-1) 4/26/1998 vs. Argentina (7-0) 1/27/1999 vs. Portugal (7-0) 5/2/1999 vs. Japan (7-0) 3/12/2000 @ Portugal (7-0) 1/7/2000 n. Czech Republic (8-1) 1/12/2002 vs. Mexico (7-0) 11/6/2002 vs. Costa Rica (7-0) * 2/25/2004 n. Trinidad & Tobago (7-0) + 7/10/2005 vs. Ukraine (7-0) 9/3/2013 v. Mexico (7-0) 2/8/2014 vs. Russia (7-0) 12/18/2014 vs. Argentina (7-0) 04/06/2016 vs. Colombia (7-0) 11/10/2016 vs. Romania (8-1) 10/10/2018 vs. Trinidad & Tobago (7-0) *

Six-Goal Victories (29)

12/16/1987 n. Australia (6-0) 4/3/1991 n. Hungary (6-0) 7/7/1993 n. Australia (6-0) 8/21/1994 @ Canada (6-0) 3 4/30/1995 vs. Finland (6-0) 1/18/1996 n. Ukraine (6-0) 3/14/1996 vs. Germany (6-0) 4/20/1996 vs. Holland (6-0) 4/28/1996 vs. France (8-2) 5/12/1996 vs. Canada (6-0) 5/11/1997 vs. England (6-0) 5/8/1998 vs. Iceland (6-0) 1/30/1999 vs. Portugal (6-0) 6/24/1999 vs. Nigeria (7-1) ** 9/26/1999 vs. Brazil (6-0) 10/7/1999 vs. Finland (6-0) 8/13/2000 vs. Russia (7-1) 9/8/2002 vs. Scotland (8-2) 5/17/2003 vs. England (6-0) 10/10/2004 vs. New Zealand (6-0) 4/4/2008 n. Jamaica (6-0) 5/10/2008 vs. Canada (6-0) 9/20/2014 vs. Haiti (6-0) 9/26/2014 vs. Costa Rica (6-0) * 10/22/2017 vs. Korea Republic (6-0) 10/4/2018 vs. Mexico (6-0) * 10/14/2018 vs. Jamaica (6-0) 4/7/2019 vs. Belgium (6-0) 10/10/2019 vs. Costa Rica (6-0)

Five-Goal Victories (42) 4/7/1991 n. USSR (5-0) 4/28/1991 n. Canada (5-0) 11/19/1991 n. Brazil (5-0) ** 6/15/1993 vs. Italy (5-0) 3/16/1994 @ Portugal (5-0) 1/20/1995 vs. Australia (5-0) 4/12/1995 n. Canada (5-0) 5/4/1997 vs. Korea Republic (6-1) 5/9/1997 vs. England (5-0) 5/30/1998 vs. New Zealand (5-0) 7/25/1998 vs. Denmark (5-0) 12/20/1998 vs. Ukraine (5-0) 5/13/1999 vs. Holland (5-0) 9/4/1999 vs. Ireland (5-0) 10/3/1999 vs. Korea Republic (5-0) 6/4/2000 n. New Zealand (5-0) 4/26/2003 vs. Canada (6-1) 6/14/2003 vs. Ireland (5-0) 9/1/2003 vs. Costa Rica (5-0) 9/7/2003 vs. Mexico (5-0) 9/25/2003 vs. Nigeria (5-0) ** 10/3/2004 vs. New Zealand (5-0) 10/23/2004 vs. Ireland (5-0) 12/8/2004 vs. Mexico (5-0) 3/11/2006 n. Denmark (5-0) 7/23/2006 vs. Ireland (5-0) 4/14/2007 vs. Mexico (5-0) 8/12/2007 vs. New Zealand (6-1) 10/28/2010 n. Haiti (5-0) * 2/29/2012 n. Denmark (5-0) 11/28/2012 vs. Ireland (5-0) 3/8/2013 n. China PR (5-0) 6/20/2013 vs. Korea Republic (5-0) 8/17/2014 vs. Guatemala (5-0) * 8/19/2015 vs. Costa Rica (7-2) 01/23/2016 vs. Ireland (5-0) 02/10/2016 vs. Costa Rica (5-0) + 02/19/2016 vs. Trin. & Tobago (5-0) + 11/13/2016 vs. Romania (5-0) 09/19/2017 vs. New Zealand (5-0) 10/7/2018 vs. Panama (5-0) * 5/16/2019 vs. New Zealand (5-0)

Four-Goal Victories (52)

LARGEST MARGIN OF DEFEAT

Four-Goal Defeats (1) 9/27/2007 n. Brazil (0-4) **

Three-Goal Defeats (3)

3/19/1998 n. Norway (1-4) 3/11/2001 n. Canada (0-3) 10/5/2003 vs. Germany (0-3) ** 03/07/2017 vs. France (0-3)

Two-Goal Defeats (16)

8/23/1985 n. England (1-3) 7/27/1988 n. England (0-2) 8/14/1992 vs. Norway (1-3) 8/16/1992 vs. Norway (2-4) 3/17/1995 n. Denmark (0-2) 10/9/1997 @ Germany (1-3) 11/11/2000 vs. Canada (1-3) 3/15/2001 n. Sweden (0-2) 1/26/2003 @ China (0-2) 3/18/2004 n. Sweden (1-3) 11/6/2004 vs. Denmark (1-3) 8/6/2008 n. Norway (0-2) 3/10/2014 n. Denmark (3-5) 2/8/2015 @ France (0-2) 1/19/2019 @ France (1-3)

STATISTICAL BREAKDOWN / TEAM HISTORY

🔆 U.S. Women's National Team - Statistical Breakdown - Individual

MOST GOALS SCORED IN A GAME

Five-Goal Games (8)

Brandi Chastain: 4/18/1991 n. Mexico (12-0) * Michelle Akers-11/24/1991 n. Taiwan (7-0) ** Tiffeny Milbrett; 11/2/2002 vs. Panama (9-0) * Abby Wambach: 10/23/2004 vs. Ireland (5-0) Amy Rodriguez; 1/20/2012 n. Dom. Rep. (14-0) + Sydney Leroux: 1/22/2012 n. Guatemala (13-0) + Crystal Dunn: 2/15/2016 vs. Puerto Rico (10-0) + Alex Morgan; 6/11/2019 vs. Thailand (13-0)** Four-Goal Games (9) Mia Hamm (2); 8/17/1994 n. Trin. & Tobago (11-1) * 4/28/1996 vs. France (8-2) Tiffeny Milbrett: 4/29/1999 vs. Japan (9-0) Shannon MacMillan; 4/26/2003 vs. Canada (6-1) Cindy Parlow-5/17/2003 vs. England (6-0) Abby Wambach;

6/20/2013 vs. Korea Republic (5-0) 10/26/2014 vs. Costa Rica (6-0) Sydney Leroux; 9/3/2013 vs. Mexico (7-0) Christen Press; 12/18/2014 n. Argentina (7-0)

Three-Goal Games (59)

Michelle Akers (6) 8/5/1990 vs. USSR (8-0) 4/1/1991 n. Yugoslavia (8-0) 4/7/1991 n. USSR (5-0) 4/28/1991 n. Canada (5-0) 3 8/10/1991 @ China (3-0) 2/24/1995 vs. Denmark (7-0) Shannon Boxx 2/25/2004 n. Trinidad & Tobago + Julie Foudy 12/20/1998 vs. Ukraine (5-0) Danielle Garrett 1/18/1996 n. Ukraine (6-0) April Heinrichs 4/20/1991 n. Martinique (12-0) * Mia Hamm (8) 7/7/1993 n. Australia (6-0) 4/12/1995 n. Canada (5-0) 5/9/1997 vs. England (5-0) 5/31/1997 vs. Canada (4-0) 3/17/1998 n. China (4-1) 6/28/1998 vs. Germany (4-2) 7/25/1998 vs. Denmark (5-0) 9/8/2002 vs. Scotland (8-2) Carin Jennings-Gabarra (2) 6/1/1988 n. Japan (5-2) 11/27/1991 n. Germany (5-2) ** Natasha Kai 5/10/2008 vs. Canada (6-0) Kristine Lilly 1/27/1999 vs. Portugal (7-0) Carli Lloyd (8) 1/24/2012 n. Mexico (4-0) + 12/18/2014 n. Argentina (7-0) 7/5/2015 n. Japan (5-2) ** 9/17/2015 vs. Haiti (5-0) 9/20/2015 vs. Haiti (8-0) 1/23/2016 vs. Ireland (5-0) 9/15/2016 vs. Thailand (9-0) 10/7/2018 vs. Panama (5-0) * Shannon MacMillan (2) 1/12/2002 vs. Mexico (7-0) 3/7/2002 n. Denmark (3-2) Tiffeny Milbrett (2) 4/24/1998 vs. Argentina (8-1) 6/2/2000 n. Canada (9-1) Alex Morgan (4) 3/7/2012 n. Sweden (4-0) 11/28/2012 vs. Ireland (5-0) 02/19/2016 vs. Trin. & Tobago (5-0) + 7/26/18 vs. Japan (4-2)

Heather O'Reilly 1/20/2012 n. Dominican Rep. (14-0) + Cindy Parlow (7) 3/12/2000 @ Portugal (7-0) 6/2/2000 n. Canada (9-1) 6/4/2000 n. New Zealand (5-0) 6/23/2000 vs. Trinidad & Tobago (11-0) 11/6/2002 vs. Costa Rica (7-0) 2/27/2004 n. Haiti (8-0) + 10/20/2004 vs. Ireland (5-1) Christen Press (3) 8/16/2015 vs. Costa Rica (8-0) 12/10/2015 vs. Trinidad & Tobago (6-0) 11/10/2016 vs. Romania (8-1) Sarah Rafanelli 7/10/1993 n. Japan (7-0) Amy Rodriguez 10/30/2010 n. Guatemala (9-0) * Nikki Serlenga 6/25/2000 vs. Costa Rica (8-0) Tisha Venturini 7/30/1995 vs. Chinese Taipei (9-0) Abby Wambach (5) 9/8/2002 vs. Scotland (8-2) 3/20/2004 n. Norway (4-1) 5/7/2006 @ Japan (3-1) 10/1/2006 vs. Taiwan (10-0) 10/28/2010 n. Haiti (5-0) Christie Welsh 4/5/2000 vs. Iceland (8-0)

KEY:

vs. indicates U.S. at home

- @ indicates U.S. at opponent
- n. indicates neutral venue
- * FIFA Women's World Cup qualifier
- ** FIFA Women's World Cup + Olympic qualifier
- ++ Olympic Games


FIRST CAP, FIRST GO/ Date Michelle Akers Emily Pickering Joan Dunlap-Seivold Marcia McDermott Shannon Higgins Natalie Neaton Tammy Pearman Cindy Parlow (2) Beth Keller Sherrill Kester (2) Nikki Serlenga Christie Welsh Caroline Putz Kelly Schmedes Shannon Boxx Natasha Kai Christen Press (2) Stephanie McCaffrey Mallory Pugh Lynn Williams Kealia Ohai	Name Aug. 21, 1985 Aug. 21, 1985 July 7, 1986 July 7, 1986 July 5, 1987 April 30, 1995 Aug. 6, 1995 Jan. 14, 1996 Feb. 24, 1999 Jan. 7, 2000 Jan. 7, 2000 Jan. 7, 2000 Jan. 7, 2000 Jan. 7, 2000 March 3, 2002 Sept. 1, 2003 March 11, 2006 Feb. 9, 2013 Oct. 25, 2015 Jan. 23, 2016 Oct. 19, 2016) Opponent n. Denmark n. Denmark vs. Canada vs. Canada vs. Canada vs. Sinland vs. Norway vs. Finland n. Czech Republic n. Czech Republic n. Czech Republic n. Czech Republic vs. Italy n. England vs. Costa Rica n. Denmark vs. Scotland vs. Brazil vs. Iteland vs. Switzerland vs. Switzerland	Score 2-2 T 2-0 W 2-0 W 3-0 W 6-0 W 2-1 W 8-1 W 8-1 W 8-1 W 8-1 W 8-1 W 8-1 W 8-1 W 8-1 W 8-1 W 5-0 W 4-1 W 5-0 W 5-0 W 4-0 W 5-0 W	Opport MOST CON OPPONEN Overall 1. Canada 2. China F 3. Norway 4. Sweder 5. Mexico 6. Brazil Japan MOST U.S. Opponent 1. Canada 2. China F 3. Mexico 4. Norway Brazil 6. Japan	MMON TS PR VICTO PR	IRIES	59 58 50 40 38 37 37 Wins 49 36 36 29 29 28
FIRST CAP, FIRST SHI	UTOUT HISTORY			Yearly	_	-	
Date Amy Allmann Mary Harvey Briana Scurry Hope Solo Emily Oleksiuk Alyssa Naeher	June 21, 1989 March 16, 1994	Opponent vs. Norway n. Poland at Portugal vs. Iceland at Portugal n. Argentina	Score 3-0 W 0-0 T 5-0 W 8-0 W 2-0 W 7-0 W	2008 2004 2012 1999	yed 41 36 34 32 29	Ties 2000 2014 2011 2007 2006 2004	9 5 4 4 4
FIRST MINUTE GOALS Min. Player 1 Mia Hamm 1 Kristine Lilly 1 Tisha Venturini-Hou 1 Tiffany Roberts 1 Mia Hamm 1 Danielle Fotopoulo 1 Kristine Lilly 1 Kristine Lilly 1 Lori Chalupny 1 Abby Wambach 1 Alex Morgan 1 Julie Johnston 1 Alex Morgan 1 Carli Lloyd	Date Opp 04/20/1991 US 06/12/1993 US 06/12/1993 US 08/19/1994 US 08/19/1994 US 05/02/1997 US 05/02/1997 US 03/13/2006 US 06/23/2007 US 09/18/2007 US 01/20/2012 US 09/20/2015 US 02/10/2016 US 09/15/2016 US	ponent Result A vs MTQ W 12-0 A vs CAN W 7-0 A vs CAN W 10-0 A vs KOR W 10-0 A vs KOR W 7-0 A vs KOR W 10-0 A vs NGA W 1-0 A vs NGA W 1-0 A vs IRL W 2-0 A vs THA W 9-0	Seconds ? 40 sec 45 sec 49 sec 29 sec 28 sec 53 sec 53 sec 53 sec 35 sec 44 sec 52 sec 12 sec 39 sec	2012 2004 2000 1999 Losses 2000 1991 2001 1993 1987	33 28 28 26 25 6 6 5 4 4 4	2003 2015 Winning Percent 2018 2008 2016 1994 2012 1998 1996 * Minim of 10 Jupdated Jan. 1, 2	4 4 3 age* .950 .944 .940 .923 .922 .920 .917 um games as of
		ional Team Y	-				_
1985 4 0 1986 6 4 1987 11 6 1988 8 3 1989 1 0 1990 6 6 1991 28 21 1992 2 0 1993 17 13 1994 13 12 1995 25 21 1996 24 21 1997 18 16 1997 18 16 2000 41 26 2000 41 3		Pct. Yea .125 200 .714 200 .591 200 .500 200 .500 200 .500 200 .768 200 .765 200 .923 200 .917 200 .889 200 .920 200 .897 200 .400 200 .842 —	03 23 04 34 05 9 06 22 07 24 08 36 09 8 10 18 11 20 12 32 13 16 14 24 15 26 16 25 17 16 18 20 19 24	W L T 17 2 4 8 0 1 18 0 4 19 1 4 33 1 2 7 0 1 15 1 2 13 3 4 28 1 3 13 3 4 22 0 3 16 3 5 20 2 4 22 0 3 12 3 1 18 0 2 20 2 4 20 1 3 12 3 1 18 0 2 20 1 3	GF 58 104 24 57 63 84 12 48 41 120 56 79 74 92 40 65 77	14 23 0 10 17 17 17 17 17 21 11 15 12 10 10 10 10	Pct. .826 .882 .944 .909 .875 .944 .938 .889 .750 .922 .906 .771 .846 .940 .781 .950 .895
		Tota	al 664 5	21 66 77	2048	419	.843

USWNT WNT HISTORY WORL HISTORY FR GRAMS Ì

NFO

* * * *

۲



۲





7/2/20 6:14 AM

*

USA IN THE FIFA WOMEN'S WORLD CUP

At the beginning of another FIFA Women's World Cup cycle, the U.S. Women's National Team is once again widely regarded to be the most successful women's soccer team in history, with four FIFA Women's World Cup titles, one second-place finish and three third-place finishes.

In its eight Women's World Cup competitions, the U.S. is 40-4-6 in 50 total games and is the only nation to finish in the top three in each Women's World Cup (as well as the first four Olympics to feature women's soccer).

The USA's 2-0 victory against the Netherlands on Sunday, July 7, 2019, at Stade de Lyon marked the USA's record fifth appearance in a FIFA Women's World Cup Final and added a fourth star to the USA's jersey. The USA earned its way into the 2019 Final by blazing through its group in record fashion beating Thailand (13-0), Chile (3-0) and semifinalists Sweden (2-0) before combining tremendous skill, savvy and will to meet increasingly tough challenges from rising power Spain (2-1) in the Round of 16, World Cup host France (2-1) in the Quarterfinal and No. 3 ranked England (2-1) in an epic Semifinal showdown. Goals from Megan Rapinoe – the tournament's Golden Ball winner and Golden Boot winner as top scorer – and Rose Lavelle, the Bronze Ball winner, propelled the USA to victory in the championship game.

The USWNT booked its spot at the 2019 FIFA Women's World Cup by rolling past Jamaica 6-0 in the semifinal of the 2018 Concacaf Women's Championship before winning its sixth Concacaf Women's Championship title when it blanked Canada 2-0 in the tournament final. The USA cruised through group play outscoring Mexico (6-0), Panama (5-0) and Trinidad & Tobago (7-0) by a combined 18-0.

In 2015, a tough group stage saw the U.S. tie former coach Pia Sundhage and Sweden before prevailing in a nail-biter against Nigeria, the WNT turned on the jets, storming to the 2015 FIFA World Cup title. Powered by captain Carli Lloyd's six knockout round goals, including three in the thrilling title rematch with Japan, the USA dashed past up-and-coming Colombia 2-0 before beating old foe China in the quarterfinal. A showdown with Germany loomed in the semifinal, but a penalty kick miss by Germany and subsequent make by Lloyd set the U.S. on the path to the final, and substitute Kelley O'Hara's late goal, courtesy of a Lloyd assist, cemented the WNT's passage.

The epic final of the 2015 World Cup featured a record-making performance from Lloyd that catapulted her to her first FIFA Women's World Player of the Year award. With a hat trick that featured a goal from inside her own half, Lloyd put the game away by the half hour mark as Lauren Holiday and Tobin Heath also notched goals in the 5-2 win vs. Japan that saw the USA become the first nation to win three World Cups.

The USA hit some bumps in the road on the way to the 2011 FIFA Women's World Cup, falling in the semifinal of the Concacaf Women's World Cup Qualifying Tournament at the end of 2010 before defeating Italy in a two-game playoff to earn the final berth to Germany. The Americans also lost two games during its World Cup preparation, but still headed into the tournament as one of the favorites. What transpired in Germany will forever be remembered as a breakthrough event for women's soccer as the U.S. team's dramatic run to the World Cup Final inspired a nation.

The USA opened the 2011 tournament with a hard-fought 2-0 win against Korea DPR in Dresden on second-half goals from Lauren Cheney and improbably, defender Rachel Buehler. That set the stage for a 3-0 demolition of Colombia that featured the entire team saluting the crowd after the opening goal by Heather O'Reilly in recognition of the large group of U.S. military and their families that helped sell-out the stadium in Sinsheim. The USA fell 2-1 to Sweden in its final group match in Wolfsburg, which sent them into a quarterfinal against Brazil back in Dresden. The drama and controversy-filled game featured the latest goal in Women's World Cup history: Abby Wambach's legendary header that sent the U.S. to a penalty kick shootout where it prevailed to reach the semifinal.

In the semifinal in Mönchengladbach, the USA ran into an extremely talented France team that dominated the match for stretches, but as the Americans often do at the highest levels, they found a way to win on a first half goal from Cheney, another Wambach header and a late clincher from Alex Morgan. The USA was by far the stronger team in the World Cup Final in Frankfurt, but let two leads slip away and fell in a penalty kick shootout to Japan.

Abby Wambach scored in the final four games – the first U.S. player to achieve such a feat in a World Cup tournament – and took over the U.S. career lead in Women's World Cup goals from Michelle Akers with her 13th in the championship game. Wambach and Morgan became the first U.S. players to score in the semifinal and final of a World Cup.

In 2007, the USA was riding a long unbeaten streak and held the world's top ranking heading into the FIFA Women's World Cup in China where they won perhaps the most difficult first-round group in the history of the tournament. In Group B, the USA drew with Korea DPR 2-2 in the opening match, and then got two goals from Abby Wambach in a must-win 2-0 victory over Sweden. With advancement to the quarterfinals still up in the air, the USA won the group with a hard-fought 1-0 victory over a vastly improved Nigeria. The American women then met up-and-coming England in the quarterfinal, and after an evenly played first 20 minutes, put together its best performance of the tournament, winning 3-0 and earning a place in the semifinals against Brazil. The semifinal marked a low point in U.S. history as the team suffered some heart-wrenching misfortune while scoring an own goal and seeing Shannon Boxx harshly sent off at the end of the first half. That combination of factors led to a 4-0 loss, the worst in U.S. history, and a spot in the third-place match. The USA rebounded wonderfully to win the bronze medal, rolling over Norway with a 4-1 score to end the tournament on a high note.

Considered the top team in the world heading into the FIFA Women's World Cup USA 2003, the defending champion U.S. was assured the title of tournament favorite after the competition was moved from China to the U.S. due to the outbreak of SARS. After rolling through group play with a 3-0 record and an 11-1 advantage in goal differential, the U.S. squeezed past rival Norway by a 1-0 margin in the quarterfinals. Then in Portland, Ore. – the only city in history to host a World Cup match in consecutive competitions – the U.S. was shocked by Germany, who scored two injury time goals in a 3-0 victory en route to winning it all and being crowned world champion. The U.S. was relegated to the third-place game. There, the Red, White and Blue made quick work of northern neighbor Canada 3-1, the same team that forced the U.S. to sudden death overtime in the Concacaf Women's Gold Cup final less than a year earlier.

The United States Women's National Team added to its prestige by becoming the first squad to host and win a Women's World Cup, when it downed China PR 5-4 in penalty kicks after battling to a 0-0 draw through regulation and overtime in the 1999 final. The match was played in front of a women's athletics record crowd of 90,185 on June 10, 1999 at the Rose Bowl in Pasadena, Calif. The winning penalty kick goal for the U.S. has become a pop culture moment in American history, with Brandi Chastain connecting on the shot and then celebrating the goal with a nation. The championship marked the USA's third major championship of the decade, including the 1991 Women's World Cup crown and the 1996 Olympic title.

The biggest disappointment for the U.S. Women in the 1990s came at the 1995 Women's World Cup in Sweden, when the team fell to arch-rival Norway in the tournament semifinals, 1-0. The defeat was the first ever for the USA in WWC play and helped Norway into the final where they downed Germany to take the crown.

In 1991, the U.S. won the inaugural FIFA Women's World Cup in China. The championship was the first for the USA in a FIFA competition and established the dominance that the U.S. women have continued to display at the international level. The United States was led by Michelle Akers, Carin Jennings and April Heinrichs, dubbed "the triple-edged sword." The trio combined to score 20 of the team's 25 goals in China, including all five (Jennings 3, Heinrichs 2) in a 5-2 semifinal victory over Germany and both goals (Akers) in a 2-0 win over Norway to win the title.

*

* *

×

ALL-TIME WOMEN'S WORLD CUP RESULTS

۲

ALL-TIME U.S. RECORD IN WOMEN'S WORLD CUP COMPETITION

Women's World Cup (1991-2019) Home: 10-1-1 Away: 1-0-0 Overall: 40-4-6 Neutral: 29-3-5

Women's World Cup Qualifying (1991-2018) Overall: 32-1-0 Home: 18-0-0 Away: 2-1-0 Neutral: 12-0-0

FRANCE 2019

FINALS

	TIMALO					
	Date	Opponent	Result	Venue	Location	Capacity
	July 7, 2019	Netherlands	2-0 W	Rapinoe, Lavelle	Lyon, France	57,900
	July 2, 2019	England	2-1 W	Press, Morgan	Lyon, France	53,512
	June 28, 2019	France	2-1 W	Rapinoe (2)	Paris, France	45,595
	June 24, 2019	Spain	2-1 W	Rapinoe (2)	Reims, France	19,633
	June 20, 2019	Sweden	2-0 W	Horan, Andersson (og)	Le Havre, France	22,418
	June 16, 2019	Chile	3-0 W	Lloyd (2), Ertz	Paris, France	45,594
	June 11, 2019	Thailand	13-0 W	Morgan (5), Lavelle (2), Horan, S. Mewis (2),	Reims, France	18,591
				Rapinoe, Pugh, Lloyd		
	QUALIFYING MAT	CHES (2018 CON	CACAF WOI	MEN'S CHAMPIONSHIP)		
	Date	Opponent	Result	U.S. Goal Scorers	Location	Attendance
a,	Oct. 17, 2018	Canada	2-0 W	Lavelle, Morgan	Frisco, Texas	6,986
5	Oct. 14, 2018	Jamaica	6-0 W	Heath (2), Rapinoe,	Frisco, Texas	7,555
				Ertz, Morgan (2)		
K	Oct. 10, 2018	Trin. & Tobago	7-0 W	Morgan (2), Lavelle (2),	Cary, N.C.	3,996
1				Dunn, Horan, Heath		
5	Oct. 7, 2018	Panama	5-0 W	Mewis, Lloyd (3), Press	Cary, N.C.	7,532
	Oct. 4, 2018	Mexico	6-0 W	Rapinoe (2), Ertz,	Cary, N.C.	5,404
				Morgan (2), Heath		

	QUALIFYING MAT	CHES (2018 CON	ICACAF WON	NEN'S CHAMPIONSHIP)		
	Date	Opponent	Result	U.S. Goal Scorers	Location	Attendance
144	Oct. 17, 2018	Canada	2-0 W	Lavelle, Morgan	Frisco, Texas	6,986
	Oct. 14, 2018	Jamaica	6-0 W	Heath (2), Rapinoe, Ertz, Morgan (2)	Frisco, Texas	7,555
3	Oct. 10, 2018	Trin. & Tobago	7-0 W	Morgan (2), Lavelle (2), Dunn, Horan, Heath	Cary, N.C.	3,996
	Oct. 7, 2018	Panama	5-0 W	Mewis, Lloyd (3), Press	Cary, N.C.	7,532
	Oct. 4, 2018	Mexico	6-0 W	Rapinoe (2), Ertz, Morgan (2), Heath	Cary, N.C.	5,404
MM	CANADA 2015					
3	FINALS					
	Date	Opponent	Result	Venue	Location	Capacity
1.1	July 5, 2015	Japan	5-2 W	Lloyd (3), Holiday, Heath	Vancouver, Canada	53,341
	June 30, 2015	Germany	2-0 W	Lloyd, O'Hara	Montreal, Canada	51,176
	June 26, 2015	China PR	1-0 W	Lloyd	Ottawa, Canada	24,241
5	June 22, 2015	Colombia	2-0 W	Morgan, Lloyd	Edmonton, Canada	19,412
	June 16, 2015	Nigeria	1-0 W	Wambach	Vancouver, Canada	52,193
	June 12, 2015	Sweden	0-0 T	-	Winnipeg, Canada	32,716
Ž	June 8, 2015	Australia	3-1 W	Rapinoe (2), Press	Winnipeg, Canada	31,148
ý				NEN'S CHAMPIONSHIP)		
	Date	Opponent	Result	U.S. Goal Scorers	Location	Attendance
	Oct. 26, 2014	Costa Rica	6-0 W	Wambach (4), Lloyd, Leroux	Chester, Pa.	11,625
\geq	Oct. 24, 2014	Mexico	3-0 W	Lloyd (2), Press	Chester, Pa.	8,773
2	Oct. 20, 2014	Haiti	6-0 W	Lloyd, Wambach (2), Klingenberg, Press, Brian	Washington, D.C.	6,421
NO	Oct. 17, 2014	Guatemala	5-0 W	Heath (2), Lloyd, Engen, Rapinoe	Bridgeview, III.	6,796
202	Oct. 15, 2014	Trin. & Tobago	1-0 W	Wambach	Kansas City, Kan.	3,621
2						
ж						
ĸ						
Z						

ALL-TIME WOMEN'S WORLD CUP RESULTS

۲

GERMANY 2011

<i>FINALS</i> Date July 17, 2011	Opponent Japan	Result 2-2 T (1-3 pk)	U.S. Goal Scorers Morgan, Wambach <i>Penalty kick converted</i>	Location Frankfurt, Germany	Attendance 48,817
July 13, 2011 July 10, 2011	France Brazil	3-1 W 2-2 T <i>(5-3 pk)</i>	by Abby Wambach Cheney, Wambach, Morgan Own Goal, Wambach Penalty kicks converted in order by: Boxx, Lloyd,	M'gladbach, Germar Dresden, Germany	y 25,676 25,598
July 6, 2011 July 2, 2011 June 28, 2011	Sweden Colombia Korea DPR	1-2 L 3-0 W 2-0 W	Wambach, Rapinoe, Krieger Wambach O'Reilly, Rapinoe, Lloyd Cheney, Buehler	Wolfsburg, Germany Sinsheim, Germany (Dresden, Germany	
QUALIFYING PLA	YOFF				
Date	Opponent	Result	U.S. Goal Scorers	Location	Attendance
Nov. 27, 2010	Italy	1-0 W	Rodriguez	Bridgeview, III.	9,508
Nov. 20, 2010	Italy	1-0 W	Morgan	Padova, Italy	5,000
OUALIEVING MAT	CHES (2010 CON		MEN'S WORLD CUP QUALIFYING TOL		
Date	Opponent	Result	U.S. Goal Scorers	Location	Attendance
Nov. 8, 2010	Costa Rica	3-0 W	Cheney, Wambach (2)	Cancun, Mexico	2,500
Nov. 5, 2010	Mexico	1-2 L	Lloyd	Cancun, Mexico	8,500
Nov. 1, 2010	Costa Rica	4-0 W	Wambach, Cheney,	Cancun, Mexico	503
			Averbuch, Morgan	ouriouri, monioo	000
Oct. 28, 2010	Haiti	5-0 W	Buehler, Wambach (3), Rodriguez	Cancun, Mexico	2,500
Oct. 30, 2010	Guatemala	9-0 W	Rodriguez (3), Wambach (2), Rapinoe (2), Morgan, Lloyd	Cancun, Mexico	1,050
CHINA 2007					
FINALS					
Date	Opponent	Result	U.S. Goal Scorers	Location	Attendance
Sept. 30, 2007		4-1 W	Wambach (2), Chalupny, O'Reilly	Shanghai, China	34,000
Sept. 27, 2007		0-4 L		Hangzhou, China	47,818
Sept. 22, 2007		3-0 W	Wambach, Boxx, Lilly	Tianjin, China	29,586
Sept. 18, 2007		1-0 W	Chalupny	Shanghai, China	6,500
Sept. 14, 2007		2-0 W	Wambach (2)	Chengdu, China	35,500
Sept. 11, 2007	Korea DPR	2-2 T	Wambach, O'Reilly	Chengdu, China	35,100
QUALIFYING MAT	CHES (2006 CON	ICACAF WON	MEN'S GOLD CUP)		
Date	Opponent	Result	U.S. Goal Scorers	Location	Attendance
Nov. 26, 2006	Canada	2-1 W (ot)	Osborne, Lilly	Carson, Calif.	6,749
Nov. 22, 2006	Mexico	2-0 W	Wambach (2)	Carson, Calif.	6,128
UNITED STAT	ES 2003				
FINALS					
Date	Opponent	Result	U.S. Goal Scorers	Location	Attendance
Oct. 11, 2003	Canada	3-1 W	Lilly, Boxx, Milbrett	Carson, Calif.	25,258
Oct. 5, 2003	Germany	0-3 L	_		60) 27,623
Oct. 1, 2003	Norway	1-0 W	Wambach	Foxborough, Mass.	25,130
Sept. 28, 2003		3-0 W	Wambach, Reddick (2)	Columbus, Ohio	22,828
Sept. 25, 2003	Nigeria	5-0 W	Hamm (2), Parlow, Wambach, Foudy	Philadelphia, Pa.	31,553
Sept. 21, 2003 Tournament rela		3-1 W n <i>May 26, 2</i>	Lilly, Parlow, Boxx 2003 because of the threat of SA	Washington, D.C. RS in China.	34,144
	CUES (2002 CO		MEN'S COLD CUP)		
Date	Opponent	Result	<i>NEN'S GOLD CUP)</i> U.S. Goal Scorers	Location	Attendance
Nov. 9, 2002	Canada		Milbrett, Hamm	Pasadena, Calif.	6,911
Nov. 6, 2002	Costa Rica	2-1 W (0L) 7-0 W	Parlow (3), Hucles,	Seattle, Wash.	
1100. 0, 2002	CUSIA MICA	7-0 44	MacMillan, Lilly, Own Goal	Jeallie, Wabii.	10,079
Nov. 2, 2002		0.0.11		Coattle Week	01 500
	Panama	9-0 W	Milbrett (5), MacMillan (2),	Seattle, Wash.	21,522
Oct 20 2002			Roberts, Wambach		
Oct. 29, 2002 Oct. 27, 2002	Panama Trin. & Tobago Mexico			Fullerton, Calif. Pasadena, Calif.	4,210 5,568



ALL-TIME WOMEN'S WORLD CUP RESULTS

۲

★ UNITED STATES 1999

138

- P						
*	<i>FINALS</i> Date	Opponent	Result	U.S. Goal Scorers	Location	Attendance
,	July 10, 1999	China PR	0-0 T	_	Pasadena, Calif.	(SO) 90,125
*	··· , ·, ···		(5-4 pk)	Penalty kicks converted in order by: Overbeck, Fawcett, Lilly, Hamm, Chastain	,	, , .
	July 4, 1999	Brazil	2-0 W	Parlow, Akers	Palo Alto, Calif.	73,123
	July 1, 1999	Germany	3-2 W	Milbrett, Chastain, Fawcett	Landover, Md.	54,642
	June 27, 1999	Korea DPR	3-0 W	Venturini (2), MacMillan	Foxborough, Mass.	50,484
	June 24, 1999	Nigeria	7-1 W	Milbrett (2), Own Goal, Hamm, Lilly, Akers, Parlow	Chicago, III.	(SO) 65,080
	June 19, 1999	Denmark	3-0 W	Hamm, Foudy, Lilly	E. Rutherford, N.J.	79,972 (SO)

SWEDEN 1995

	FINALS					
	Date	Opponent	Result	U.S. Goal Scorers	Location	Attendance
	June 17, 1995	China PR	2-0 W	Hamm, Venturini	Gavle, Sweden	4,335
	June 15, 1995	Norway	0-1 L	_	Vasteras, Sweden	2,893
	June 13, 1995	Japan	4-0 W	Lilly (2), Milbrett, Venturini	Gavle, Sweden	3,537
	June 10, 1995	Australia	4-1 W	Foudy, Overbeck, Fawcett, Keller	Helsingborg, Sweden	1,105
	June 8, 1995	Denmark	2-0 W	Lilly, Milbrett	Gavle, Sweden	2,704
	June 6, 1995	China PR	3-3 T	Venturini, Milbrett, Hamm	Gavle, Sweden	4,635
	QUALIFYING MAT	CHES				
I.	Date	Opponent	Result	U.S. Goal Scorers	Location	Attendance
	Aug. 21, 1994	Canada	6-0 W	Akers, Hamm, Gabarra, Foudy, Roberts, Own Goal	Montreal, Canada	2,160
	Aug. 19, 1994	Jamaica	10-0 W	Akers (2), Lilly (2), Overbeck (2), Roberts, Milbrett, Rafanelli, Gabarra	Montreal, Canada	1,087
	Aug. 17, 1994	Trin. & Tobago	11-1 W	Hamm (4), Gabarra (2), Venturini (2), Akers, Lilly, Cromwell	Montreal, Canada	1,900
	Aug. 13, 1994	Mexico	9-0 W	Lilly (2), Akers (2), Venturini, Lalor, Hamm, Roberts, Gabarra	Montreal, Canada	1,821

CHINA 1991

FINALS

	Date Nov. 30, 1991 Nov. 27, 1991	Opponent Norway Germany	Result 2-1 W 5-2 W	U.S. Goal Scorers Akers (2) Jennings (3), Heinrichs (2)	Location Guanzhou, China Guanzhou, China	Attendance 63,000 15,000
	Nov. 24, 1991	Chinese Taipei	7-0 W	Akers (5), Biefeld, Foudy	Foshan, China	12,000
<	Nov. 21, 1991	Japan	3-0 W	Akers (2), Gebauer	Foshan, China	14,000
P	Nov. 19, 1991	Brazil	5-0 W	Hamm, Akers, Jennings, Heinrichs (2)	Punyu, China	15,500
i	Nov. 17, 1991	Sweden	3-2 W	Jennings (2), Hamm	Punyu, China	14,000
	QUALIFYING MAT	CHES				
5	Date	Opponent	Result	U.S. Goal Scorers	Location	Attendance
	April 28, 1991		5-0 W	Akers (3), Lilly, Heinrichs	Port-au-Prince, Haiti	N/A
	April 25, 1991	Haiti	10-0 W	Heinrichs (2), Akers (2), Jennings (2), Bates (2), Lilly, Biefeld	Port-au-Prince, Haiti	N/A
	April 22, 1991	Trin. & Tobago	10-0 W	Hamm (2), Jennings (2), Gebauer (2), Akers (2), Bates, Chastain	Port-au-Prince, Haiti	N/A
	April 20, 1991	Martinique	12-0 W	Heinrichs (3), Akers (2), Hamm (2), Biefeld (2), Foudy, Gebauer, Chastain	Port-au-Prince, Haiti	N/A
כיטכ	April 18, 1991	Mexico	12-0 W	Akers (2), Heinrichs (2), Chastain (5),Foudy, Hamm, Jennings	Port-au-Prince, Haiti	N/A

Щ U.S. SOCCER 2020 WOMEN'S NATIONAL TEAM MEDIA GI



ALL-TIME WOMEN'S WORLD CUP RESULTS

U.S. Women's World Cup History

U.S. Women's National Team 2019 Women's World Cup Statistics

2019 Women's World Cup Record: 7-0-0

FIELD PLAYER STATISTICS

Name Brian, Morgan Dahlkemper, Abby Davidson, Tierna Dunn, Crystal Ertz, Julie Heath, Tobin Horan, Lindsay Krieger, Ali Lavelle, Rose Lloyd, Carli Long, Allie McDonalad, Jessica Mewis, Samantha Morgan, Alex O'Hara, Kelley Press, Christen Pugh, Mallory Rapinoe, Megan Sauerbrunn, Becky Sonnett, Emily	Pos. M D D M F M M F D F F D F F D D	GP/GS 1/1 7/7 1/1 6/6 6/6 6/6 6/4 3/1 6/6 7/1 1/0 1/0 6/5 6/6 6/6 7/2 3/1 5/5 6/6 1/0	Min. 90 622 90 540 474 494 357 138 427 194 31 45 467 490 491 255 118 428 540 8	G 0 0 0 0 1 0 2 0 3 3 0 0 2 6 0 1 1 6 0 0	A 0 0 1 0 0 0 0 0 0 0 0 0 0 0 0 0 0 0 0	Pts. 0 0 0 2 0 6 6 0 6 6 0 0 7 7 15 2 3 3 15 0 0 0	Y/R 0/0 1/0 0/0 0/0 2/0 0/0 0/0 0/0 0/0 0/0 0/0 0		
Own Goal TOTAL Opponents	_	רוג הר	630 630	1 26 3	19	71	7/0		
GOALKEEPER STATISTICS									

Name Naeher, Alyssa	GP/GS 7/7	Min. 630		_	-		GA 3	SO 4	GAA 0.43
Opponents	7/7	630	0	7	0	3	26	0	3.71

WOMEN'S WORLD CUP NOTES: The USA becomes the first country to win four FIFA Women's World Cup titles. This is the third World Cup in which the USWNT has never trailed throughout the tournament, a feat also achieved in 1991 and 2015.

The U.S. is unbeaten in its last 17 Women's World Cup matches (14W-3D), winning the last 12 in a row. They are the only team to win 12 consecutive WWC matches, besting Norway's run from 95 to 99. Seven of the USA's 12 wins have been by multiple-goal margins. After the win vs. the Netherlands, the USWNT is now 40-4-6 all-time in World Cup play, outscoring opponents 138-38 in 50 games. The 40 wins, 50 games-played and 138 goals scored are all FIFA Women's World Cup records.

The USA is 7-1-0 all-time against the Netherlands.

Megan Rapinoe is only the second player to start three Women's World Cup finals (2011, 2015, 2019), after Germany's Birgit Prinz (1995, 2003, 2007).

Megan Rapinoe won the Golden Ball as the best player in the tournament and the Golden Ball as the top scorer. Alex Morgan won the Silver Ball as the second-leading scorer and Rose Lavelle won the Bronze Ball as the third-best player.

The USWNT had nine different goal scorers at this tournament. Only the 2003 German team (10) and the 1999 American team (10) have had more at a single WWC. The USA was only the third defending champion to reach the World Cup Final in the following tournament after winning the title – Germany did so in 2003 and 2007, while Japan accomplished the feat in 2011 and 2015.

The USA was the first team to reach three consecutive World Cup Finals and was only the second nation to repeat as champions after Germany did so in 2003 and 2007. The USA has reached a record five World Cup finals, winning four. The second most accomplished team, Germany, has been to three finals, winning two.

The USA scored in the first 12 minutes of each of its first six World Cup matches. Only in the World Cup Final did it fail to find the net early.

At the World Cup, the USA set a record for most goals in tournament history with 26, breaking its own record of 25, set in 1991 in six games.

The USA also set records for most goals in a single Women's World Cup match and largest margin of victory when it beat Thailand 13-0 in its Group F opener, a game that featured 10 second-half goals, also a record

Alex Morgan tied the record for most goals in a single match when she scored five against Thailand, matching the feat of Michelle Akers against Chinese Taipei at the 1991 Women's World Cup in China.

Jill Ellis became the first coach to win two Women's World Cup titles. Italy's Vittorio Pozzo, who won the Men's World Cup in 1934 and 1938, is the only other coach to win two World Cup titles.

Rose Lavelle (24 years, 54 days) became the second-youngest American to score in a World Cup Final, trailing only Alex Morgan (22 years, 15 days) in 2011.

The USA was ahead in its World Cup games for 70.2 percent of the time. The Americans never trailed in their seven games and led for 442 of 630 total minutes

Rapinoe's goal against the Netherlands made her the oldest player, at 34 years and two days, to score in a Women's World Cup Final. She broke teammate Carli Lloyd's record set in 2015. Lloyd was 32 years, 354 days old when she scored three times against Japan.

By scoring in the final four World Cup matches in 2015, and the first two World Cup matches in 2015, carli Lloyd set a record for scoring in the most consecutive World Cup games.

USWNT WC Lineups

GROUP F June 11, 2019 vs. Thailand @ Reims. France Reims, France: 13-0 Naeher O'Hara Dahlkemper rtz (Pugh-1, 69) unn Horan-1 S. Mewis -2 Lavelle-2 (Lloyd-1, 57) Heath (Press, 57) Morgan-5 Rapinoe (c)-1

June 16, 2019 vs. Chile @ Paris, France: 3-0 Naeher Naener Krieger Dahlkemper (Sonnett, 82) Sauerbrunn Davidson Ertz -1 (McDonald, 46) Brian (Long, 50) Horan (Long, 59) Pugh Lloyd (c)-2 Press

June 20, 2019 ws. Sweden @ Le Havre, France: 2-0 (OG) Naeher O'Hara Dahlkemper Sauerbrunn Dunn Horan-1 S. Mewis Lavelle (Press, 63) Heath Morgan (c) (Lloyd, 46) Rapinoe (Pugh, 83)

ROUND OF 16 June 24, 2019 vs. Spain @ Reims, France: 2-1 Naeher O'Hara Dahlkemper Dahlkemper Danikemper Sauerbrunn Dunn Ertz S. Mewis Lavelle (Horan, 89) Heath Morgan (Lloyd, 85) Rapinoe (c)-2 (Press, 90+7)

QUARTERFINAL

QUARTERFINAL June 28, 2019 vs. France @ Paris, France: 2-1 Naeher O'Hara Dahlkemper Sauerbrunn Dunn Ertz S. Mewis (Lloyd, 82) Lavelle (Horan, 63) Heath Morgan (c) Rapinoe-2 (Press, 87)

SEMIFINAL July 2, 2019 vs. England Lyon, France: 2-1

Vacher O'Hara (Krieger, 87) Dahlkemper Sauerbrunn Dunn Horan Ertz Lavella (S. Mowis, 66 Lavelle (S. Mewis, 65) Heath (Lloyd, 80) Morgan (c)-1 Press-1

FINAL

July 7, 2019 vs. Netherlands © Lyon, France: 2-0

O'Hara (Krieger, 46) Dahlkemper Sauerbrunn Dunn Lavelle-1

Ertz S. Mewis Heath (Lloyd, 87) Morgan Rapinoe (c)-1 (Press, 79)

TNM

HISTORY

WORLD CUP HISTORY PROGRAMS COMPETITIC HISTORY



140

U.S. Women's National Team 2015 Women's World Cup Statistics

2015 Women's World Cup Record: 6-0-1

FIELD PLAYER STATISTICS

Name	Pos.	GP/GS	Min.	G	Α	Pts.	Y/R
Boxx, Shannon	М	1/0	16	0	0	0	0/0
Brian, Morgan	Μ	6/4	354	0	1	1	0/0
Chalupny, Lori	D	1/0	10	0	0	0	0/0
Heath, Tobin	Μ	6/5	434	1	0	2	0/0
Holiday, Lauren	Μ	6/6	540	1	0	2	2/0
Johnston, Julie	D	7/7	630	0	1	1	1/0
Klingenberg, Meghan	D	7/7	630	0	0	0	0/0
Krieger, Ali	D	7/7	620	0	1	1	0/0
Leroux, Sydney	F	4/3	181	0	1	1	0/0
Lloyd, Carli	Μ	7/7	630	6	2	14	0/0
Morgan, Alex	F	7/5	434	1	0	2	0/0
O'Reilly, Heather	Μ	1/0	9	0	0	0	0/0
O'Hara, Kelley	D	3/1	106	1	0	2	0/0
Press, Christen	F	4/2	180	1	0	2	0/0
Rampone, Christie	D	2/0	16	0	0	0	0/0
Rapinoe, Megan	Μ	6/6	462	2	2	6	2/0
Rodriguez, Amy	F	2/1	118	0	0	0	0/0
Sauerbrunn, Becky	D	7/7	630	0	0	0	1/0
Solo, Hope	GK	7/7	630	0	0	0	0/0
Wambach, Abby	F	7/3	299	1	1	3	0/0
TOTAL Opponents		ר/ר ר/ר	630 630	14 3	9 2	37 8	6/0 12/1

5

S

Ž

One opponent goal was a U.S. own goal.

GOALKEEPER STATISTICS

Name Solo, Hope	GP/GS 7/7	Min. 630		_	-	GF 14	GA 3	SO 5	GAA 0.43
Opponents	7/7	630	0	6	1	3	14	1	2.00

WOMEN'S WORLD CUP NOTES: The USA became the first country to win three FIFA Women's World Cup titles.

Hope Solo, Julie Johnston, Meghan Klingenberg, Carli Lloyd and Megan Rapinoe were named to the FIFA Women's World Cup All-Star Team.

Carli Llovd is the first woman in FIFA WWC to score a hat trick in a Final match and scored the fastest hat trick in Women's World Cup history.

Lloyd also became the third U.S. Woman to score a hat trick in WWC play: Carin Jennings Gabarra netted three goals against Germany in 1991 and Michelle Akers scored five against Chinese Taipei that same year.

Lloyd also became the first USWNT player to score in four straight games in a World Cup. She netted a goal against China, Colombia and Germany and three against Japan. Lloyd's goal in the third minute was the fastest goal in a WWC Final game.

With her three goals against Japan, Lloyd became the first American to score in three major-tournament finals: 2012 Olympic gold medal game (2-1 win over Japan) and 2008 gold-medal match (1-0 over Brazil).

Midfielders Lauren Holidav and Tobin Heath each scored their first goals of the tournament in the final. It was Heath's first goal in a Women's World Cup.

The USA's five goals were the most any team has scored in a WWC Final. No other team has scored more than two.

The USA's two goals in the first five minutes of the match against Japan was first time any team scored twice in that span in a WWC game.

The USWNT finished this year's tournament with a 33-4-6 all-time record in Women's World Cup play, outscoring its opponents 112-35 in 43 games. The 33 wins, 112 goals scored and the 43 games played are FIFA Women's World Cup records.

USWNT WC Lineups

GROUP D June 8, 2015 vs. Australia @ Winnipeg, Canada: 3-1 Solo Krieger Sauerbrunn Sauërbrunn Johnston Klingenberg Press-1 (Heath, 68) Holiday Lloyd Rapinoe-2 (Brain, 86) Leroux (Morgan, 79) Wambach (c) June 12, 2015 vs. Sweden @Winnipeg, Canada: 0-0 T Solo Krieger Krieger Sauerbrunn Johnston Klingenberg Brian (Rodriguez, 58) Holiday Lloyd (c) Raninge Rapinoe Press (Wambach, 68) Leroux (Morgan, 78) June 16, 2015 vs. Nigeria @ Vancouver, Canada: 1-0 W Solo

Solo Krieger Johnston Sauerbrunn Klingenberg Rapinoe (Boxx, 75) Holiday Llovd Lloyd Heath (Rampone, 80) Morgan (Leroux, 66) Wambach (c)-1

ROUND OF 16 June 22, 2015 vs. Colombia @ Edmonton, Canada: 2-0 W Solo Krieger (Chalupny, 81) Johnston Johnston Sauerbrunn Klingenberg Rapinoe (Press, 75) Holiday Lloyd-1 Heath Morgan-1 Wambach (c) (Brian, 69)

QUARTERFINAL June 26, 2015 vs. China PR @ Ottawa, Canada: 1-0 W Solo Krieger Johnston Sauerbru Sauerbrunn Klingenberg O'Hara (Press, 61) Brian Lloyd (c)-1 Heath Rodriguez (Wambach, 86) Morgan (O'Reilly, 81)

SEMIFINAL June 30, 2015 vs. Germany @ Montreal, Canada: 2-0 W

Solo Krieger Sauerbrunn Johnston Klingenberg Holiday Holioay Brian Lloyd (c)-1 Rapinoe (Wambach, 80) Morgan (Leroux, 90+3) Heath (O'Hara-1, 75)

FINAL July 5, 2015 vs. Japan @ Vancouver, Canada: 5-2 W Solo Krieger Sauerbrunn Johnston Klingenberg Holiday-1 Brian Lloyd-3 (c) Rapinoe (O'Hara, 61) Morgan (Rampone, 86) Heath-1 (Wambach, 79)

U.S. Women's National Team 2011 Women's World Cup Statistics

2011 Women's World Cup Record: 3-1-2

FIELD PLAYER STATISTICS

Name Boxx, Shannon Buehler, Rachel Cheney, Lauren Cox, Stephanie Heath, Tobin Krieger, Ali LePeilbet, Amy Lindsey, Lori Lloyd, Carli	Pos. M D D M D D M M	GP/GS 5/5 5/5 6/6 2/0 4/0 6/6 6/6 1/1 6/6	Min. 510 454 459 67 53 600 533 90 574	G 0 1 2 0 0 0 0 0 0 1	A 0 3 1 0 0 0 0	Pts. 0 2 7 1 0 0 0 0 3	Y/R 1 0/1 0 0 0 1 0 1
Lindsey, Lori	M	1/1	90	0	0	0	0
Lloyd, Carli	M	6/6	574	1	1	3	1
Morgan, Alex	F	5/0	220	2		5	0
O'Hara, Kelley	М	1/0	18	0	0	0	0
O'Reilly, Heather	M	5/5	452	1	1	3	0
Rampone, Christie	D	6/6	600	0	0	0	0
Rapinoe, Megan	M F	6/2	334 290	1	3	5	1
Rodriguez, Amy	F	5/5	290	0	0	0	0
Sauerbrunn, Becky	D	1/1	90	0	0	0	0
Solo, Hope	GK	6/6	600	0	0	0	1
Wambach, Abby	F	6/6	600	4	1	9	1
TOTAL		6/6	600	13	11	35	6/1
Opponents		6/6	600	7	0	14	1/0

U.S. goal totals include own goal scored by Brazil on July 10, 2011

GOALKEEPER STATISTICS

Name Solo, Hope	GP/GS 6/6	Min. 600		-	-	GF 13	GA 7	SO 2	GAA 1.05
Opponents	6/6	600	1	3	0	7	13	0	1.95

Rachel Buehler sent off in the 64th minute vs. Brazil on July 10.

WOMEN'S WORLD CUP NOTES: Abby Wambach, Hope Solo, Lauren Cheney and Shannon Boxx were named to the FIFA Women's World Cup All-Star Team.

Abby Wambach won the Silver Ball as the second best player in the tournament and the Bronze Boot as the third leading scorer. Hope Solo won the Golden Glove as the best goalkeeper and the Bronze Ball as the third best player.

By advancing to the championship game the USA kept intact its record of finishing in the top-three of all six Women's World Cup tournaments that have been contested.

Of the 21 players on the roster, 18 saw action. For 11 of those players, it was their first minutes in Women's World Cup play.

The USA's loss to Sweden was its first-ever in Women's World Cup group play.

The USA was the highest scoring team in the tournament with 13 total goals.

Abby Wambach scored four goals, all with her head, one each in the last four games, becoming the first U.S. player to accomplish that feat.

Her four goals upped her World Cup total to 13, moving her past the great Michelle Akers on the all-time U.S. World Cup scoring list.

Wambach and Alex Morgan became the first U.S. players to score in both a Women's World Cup semifinal and final.

USWNT WC Lineups

GROUP D June 28, 2011 vs. Korea DPR @ Dresden, Germany: 2-0 Solo Krieger Buehler-1 Rampone (c) LePeilbet O'Reilly (Rapinoe) Boxx Llovd Chéney-1 Rodriguez (Morgan) Wambach July 2, 2011 vs. Colombia

@ Sinsheim, Germany: 3-0 Solo Kriege Buehler Rampone (c) LePeilbet (Cox) O'Reilly-1 (Heath) Lindsey Lloyd-1 Cheney Rodriguez (Rapinoe-1) Wambach

July 6, 2011 vs. Sweden at Wolfsburg. Germany: 1-2 Solo Krieger Buehler Rampone (c) LePeilbet (Cox) Rapinoe (O'Hara) Boxx Lloyd Chenev Rodriguez (Morgan) Wambach-1

QUARTERFINAL

July 10, 2011 vs. Brazil (5-3 pk) (0G) @ Dresden, Germany: 2-2 Solo Krieger Buehler Rampone (c) LePeilbet O'Reilly (Heath) Boxx Lloyd Cheney (Rapinoe) Rodriguez (Morgan)

Wambach-1 SEMIFINAL July 13, 2011 vs. France @ Monchengladbach: 3-1

Solo Krieger Sauerbrunn Rampone (c) LePeilbet O'Reilly (Heath)

Boxx Lloyd (Rapinoe) Cheney-1 Rodriguez (Morgan-1) Wambach-1

FINAL July 17, 2011 vs. Japan (1-3 pk) @ Frankfurt, Germany: 2-2 Solo Krieger Buehler Rampone (c) LePeilbet O'Reilly Boxx Lloyd Rapinoe (Heath) Cheney (Morgan-1) Wambach-1

141

WNT HISTORY WORLD CUP HISTORY PROGRAMS COMPETITIC

142

U.S. Women's National Team 2007 Women's World Cup Statistics

2007 Women's World Cup Record: 4-1-1

FIELD PLAYER STATISTICS

Name	Pos.	GP/GS	Min.	G	Α	Y/R
Boxx, Shannon	Μ	5/4	351	1	0	2/1
Chalupny, Lori	Μ	6/6	540	2	1	2
Dalmy, Marian	Μ	2/1	107	0	0	0
Ellertson, Tina	D	3/0	90	0	0	0
Kai, Natasha	F	3/0	7	0	0	0
Lilly, Kristine	F	6/6	532	1	3	0
Lloyd, Carli	Μ	5/3	252	0	0	0
Lopez, Stephanie	D	6/6	495	0	0	0
Markgraf, Kate	D	5/5	433	0	0	0
O'Reilly, Heather	F	6/5	442	2	0	0
Osborne, Leslie	Μ	5/4	387	0	0	0
Rampone, Christie	D	6/6	481	0	0	1
Scurry, Briana	GK	2/2	180	0	0	0
Solo, Hope	GK	4/4	360	0	0	0
Tarpley, Lindsay	F	3/1	105	0	1	0
Wagner, Aly	F	1/1	58	0	0	0
Wambach, Abby	F	6/6	535	6	1	1
Whitehill, Cat	D	6/6	540	0	3	0
TOTAL Opponents		6/6 6/6	495 540	12 7	9 4	6/1 6/0

GOALKEEPER STATISTICS

Name Scurry, Briana Solo, Hope	GP/GS 2/2 4/4	Min. 180 360	1	1	0	GF 4 8	GA 5 2	SO 0 3	GAA 2.50 0.50
TOTAL Opponents	6/6 6/6	540 540	4 1			12 7	7 8	3 2	1.17 1.33

Shannon Boxx sent off in 45th minute vs. Brazil on Sept. 27.

WOMEN'S WORLD CUP NOTES: Team captain and forward Kristine Lilly was the lone U.S. player named to the FIFA Women's World Cup All-Star Team.

With a draw and two wins in first-round play, the USA won what was widely considered one of the most difficult opening round groups in Women's World Cup history.

By defeating Norway 4-1 in the third-place match, the USA finished in the top three in all five Women's World Cup tournaments that have been contested, the only country to do so.

Abby Wambach scored six goals in the tournament, winning the Silver Shoe as the second-best scorer in the tournament. Her six goals gave her nine WWC goals for her career, second on the all-time U.S. list behind only Michelle Akers (12).

Of the 21 players on the U.S. roster, 10 saw action in their first Women's World Cup.

Heather O'Reilly became the 11th U.S. player to score multiple goals in her first Women's World Cup. Four of those players did so in 1991, when it was every player's first WWC.

USWNT WC Lineups

GROUP B Sept. 11, 2007 vs. Korea DPR @ Chengdu, China; 2-2 T Solo Whitehill Rampone Markgraf Chalupny Boxx Lloyd Lopez O'Reilly-1 (Kai, 90) Lilly (c) Wambach-1 Sept. 14, 2007 vs. Sweden @ Chengdu, China; 2-0 W Solo Rampone Markgraf Whitehill Lopez Osborne Chalupny Lloyd (Boxx, 46) Tarpley (O'Reilly, 67) Wambach-2 Lilly (c) Sept. 18, 2007 vs. Nigeria @ Shanghai, China; 1-0 W Solo Rampone (Ellertson, 77) Markgraf Whitehill Lopez Boxx Chalupny-1 Lloyd (Osborne, 64) **O'Reilly** Wambach Lilly (c) (Tarpley, 84) QUARTERFINAL Sept. 22, 2007 vs. England @ Tianjin, China; 3-0 W Solo Rampone Markgraf Whitehill Lopez Boxx-1 (Lloyd, 82) Osborne Chalupny O'Reilly Wambach-1 (Kai, 86) Lilly (c)-1 SEMIFINAL Sept. 27, 2007 vs. Brazil @ Hangzhou, China; 0-4 L Scurry Rampone Markgraf (Dalmy, 74) Whitehill Lopez (Lloyd, 46) Boxx (ejected, 46) Osborne Chalupny O'Reilly (Ellertson, 60) Wambach Lilly (c) THIRD PLACE MATCH Sept. 30, 2007 vs. Norway @ Shanghai, China; 4-1 W Scurry Dalmy Rampone (Ellertson, 46) Whitehill Lopez Osborne Chalupny-1 Wagner (Tarpley, 59) O'Reilly-1 Wambach-2 Lilly (c) (Kai, 89)



U.S. Women's National Team 2003 Women's World Cup Statistics

2003 Women's World Cup Record: 5-1-0

FIELD PLAYER STATISTICS

Name Bivens, Kylie	Pos. D	GP/GS 5/3	Min. 271	G 0	A 0	Y/R 0
Boxx, Shannon	M D	5/5 1/1	431 45	2 0	0 0	0
Chastain, Brandi	-	_/ _		-	-	0
Fawcett, Joy	D	6/6	540	0	0	0
Foudy, Julie	Μ	6/5	474	1	1	0
Hamm, Mia	F	5/5	450	2	5	0
Lilly, Kristine	Μ	6/6	495	2	1	0
MacMillan, Shannon	F	2/0	40	0	1	0
Milbrett, Tiffeny	F	6/1	242	1	0	1/0
Parlow, Cindy	F	5/5	294	2	0	0
Pearce, Christie	D	4/4	360	0	0	0
Reddick, Cat	D	6/5	495	2	1	0
Roberts, Tiffany	Μ	2/1	109	0	0	0
Scurry, Briana	GK	6/6	540	0	0	1/0
Slaton, Danielle	D	1/0	17	0	0	0
Sobrero, Kate	D	6/6	517	0	0	0
Wagner, Aly	Μ	4/2	193	0	0	1/0
Wambach, Abby	F	6/5	427	3	0	1/0
TOTAL Opponents		6/6 6/6	540 540	15 5	9 5	2/0 8/0

GOALKEEPER STATISTICS

Name Scurry, Briana	GP/GS 6/6	Min. 540		_	-	GF 15	GA 5	SO 3	GAA 0.80
TOTAL Opponents	6/6 6/6	540 540	5 1	•	-	15 5	5 15	3 1	0.83 2.50

WOMEN'S WORLD CUP NOTES: U.S. defender Joy Fawcett and midfielder Shannon Boxx were named to the First 11 of the FIFA Women's World Cup 2003 All-Star Team. Forward Mia Hamm was named as one of the five reserves.

By beating Canada 3-1 in front of 25,253 fans at The Home Depot Center, the USA became the only country in history to finish in the top three in all four FIFA Women's World Cups.

The USWNT has four players who played in the first four Women's World Cups: Joy Fawcett, Julie Foudy, Mia Hamm and Kristine Lilly. Of those four, Foudy and Hamm scored goals in each WWC tournament (with Foudy scoring exactly one goal and Hamm scoring exactly two goals in each tournament).

USWNT WC Lineups GROUP A Sept. 21, 2003 vs. Sweden @ Washington, D.C.; 3-1 W

Scurry Sobrero Fawcett Chastain (Reddick) Pearce Boxx-1 Foudy (c) Lilly-1 Wambach (Milbrett) Parlow-1(Wagner) Hamm Sept. 25, 2003 vs. Nigeria @ Philadelphia, Pa.; 5-0 W Scurry Sobrero Fawcett Reddick Bivens Boxx (Roberts) Wagner (Wambach-1) Foudy (c)-1 Lilly Parlow-1 (Milbrett) Hamm-2 Sept. 28, 2003 vs. Korea DPR @ Columbus. Ohio: 3-0 W Scurry Sobrero (Slaton) Fawcett (c) Bivens Reddick-2 Pearce Roberts Wagner Lilly (Foudy) Wambach-1 (MacMillan) Milbrett QUARTERFINAL Oct. 1, 2003 vs. Norway @ Foxborough, Mass.; 1-0 W Scurry Pearce Reddick Fawcett Sobrero Boxx Foudy (c) (Bivens) Lilly Hamm Wambach-1 Parlow (Milbrett) SEMIFINAL Oct. 5, 2003 vs. Germany @ Portland, Ore.; 0-3 L Scurry Bivens (Milbrett) Reddick Fawcett Sobrero Boxx Foudy (c) Lilly Hamm Wambach

THIRD PLACE MATCH

Parlow (Wagner)

Oct. 11, 2003 vs. Canada @ Carson, Calif.; 3-1 W Scurry Pearce Reddick Fawcett

Sobrero (MacMillan) Boxx-1 Foudy (c) (Bivens) Lilly-1 Hamm Wambach Parlow (Milbrett-1)

WNT HISTORY

WORLD CUP HISTORY PROGRAMS

COMPETITIONS

HISTOR



ALL-TIME WOMEN'S WORLD CUP STATISTICS

USWNT WOMEN'S WORLD CUP '91, '95 & '99 Statistics

۲

FIELD PLAYER STATISTICS

~				CI	hina	a 19	991			Swed	en	199	5			US/	A 199	9	
	Name	Pos	GP/G	SMin	G	Α	Pts	Y/R	GP/GS	S Min	G	Α	Pts	Y/R	GP/G	S Min	G A	Pts	Y/R
-	Akers, Michelle	F	6/6	490	10	1	21	2/0	2/2	111	0	0	0	0	5/5	405	2 1	5	2/0
Κ.	Bates, Tracey	М	1/1	90	0	0	0	0	-	-	-	-	-	-	-	-		· _	-
	Belkin, Debbie	D	4/3	241	0	0	0	0	-	-	-	_	_	-	-	-		· _	-
	Chastain, Brandi	D	2/1	140	0	1	1	0	-	-	-	-	-	-	6/6	553	1 2	2 4	0
	Cromwell, Amanda	Μ	-	-	-	_	-	-	2/1	74	0	0	0	0	-	-		· _	-
	Fair, Lorrie	D	-	-	-	_	-	-	-	-	-	_	_	-	4/0	69	0 0	0 (0
	Fawcett, Joy (Biefeld)	D	5/5	450	1	1	3	0	6/6	540	1	1	3	0	6/6	570	1 1	. 3	0
	Fotopoulos, Danielle	F	-	-	-	_	-	-	-	-	-	_	_	-	1/0	2	0 0	0 (0
	Foudy, Julie	Μ	6/6	540	1	1	3	0	6/5	476	1	0	2	1/0	6/5	500	13	5	0
	Gabarra, Carin (Jennings)	F	6/6	490	6	4	16	0	6/5	434	0	2	2	0	-	-		· _	-
	Gebauer, Wendy	F	1/1	90	1	0	0	0	-	-	-	_	_	-	-	-		· _	-
	Hamilton, Linda	D	6/5	504	0	0	0	0	6/6	478	0	0	0	0	-	-		· _	-
	Hamm, Mia	F	6/6	500	2	0	4	1/0	6/6	512	2	5	9	1/0	6/6	479	22	2 6	0
	Heinrichs, April	Μ	5/5	350	4	0	8	0	-	-	-	-	-	-	-	-		· _	-
	Henry, Lori	D	2/1	123	0	0	0	0	-	-	-	_	_	-	-	-		· _	-
	Higgins, Shannon	Μ	5/5	450	0	2	2	0	-	-	-	-	-	-	-	-		· _	-
	Keller, Debbie	F	-	-	-	-	-	-	4/0	83	1	0	2	0	-	-		· _	-
	Lalor, Jennifer	Μ	-	-	-	-	-	-	0/0	0	0	0	0	0	-	-		· _	-
	Lilly, Kristine	Μ	6/5	435	0	0	0	0	6/6	519	3	2	8	0	6/6	570	2 1	. 5	0
	MacMillan, Shannon	F	-	-	-	_	-	-	-	-	-	_	_	-	6/1	253	13	5	0
÷.,	Manthei, Holly	Μ	-	-	-	-	-	-	2/1	58	0	0	0	0	-	-		· _	-
	Milbrett, Tiffeny	F	-	-	-	-	-	-	6/4	398	3	0	6	0	6/5	510	3 0) 6	0
	Overbeck, Carla (Werden)	D	6/6	507	0	0	1	0	6/6	540	1	0	2	0	6/6	570	0 1		0
	Parlow, Cindy	F	-	-	-	-	-	-	-	-	-	-	-	-	6/6	429	22	2 6	0
Ð	Pearce, Christie	D	-	-	-	-	-	-	-	-	-	-	-	-	1/0	17	0 0	0 (0
	Rafanelli, Sarah	F	-	-	-	-	-	-	2/0	16	0	0	0	0	-	-			-
	Roberts, Tiffany	D	-	-	-	-	-	-	5/4	359	0	1	1	0	2/1	78	0 0	0 (0
а.	Sobrero, Kate	D	-	-	-	-	-	-	-	-	-	-	-	-	5/5	435	0 0	0 (0
	Staples, Thori	D	-	-	-	-	-	-	4/2	228	0	0	0	0	-	-			-
	Venturini, Tisha	М	-	-	-	-	-	-	6/6	528	3	0	6	1/0	2/1	95	2 0) 4	0
	Whalen, Sara	D	-	-	-	-	-	-	-	-	-	-	-	-	3/1	0	0 0	0 (0
5	Totals		6/6	540	25	10	59	3/0	6/6	540	15	11	41	3/1	6/6	570	1715	49	2/0


GOALKEEPER STATISTICS

		Sweden 1995				USA 1999												
Name	Pos	GP/GS	Min	W-L-T	GF	GA	SO	GP/GS	Min W-L	-Т	GF	GA S	50	GP/G	S Min W-L	-T GF	GA 🕯	SO
Almann, Amy	GΚ	0/0	0	0-0-0	0	0	0	-	-	_	-	-	_	-	-		-	_
Ducar, Tracy	GΚ	_	_	-	_	-	_	-	_	_	-	_	_	0/0	0 0-0-	0 0	0	0
*Hamm, Mia	GΚ	-	_	-	-	_	-	1/0	6 0-0-	-0	0	0	0	-	-		-	_
Harvey, Mary	GΚ	6/6	540	6-0-0	25	5	3	0/0	0 0-0	-0	0	0	0	-	-		_	_
Maslin-Kammerdeiner, Kim	GΚ	0/0	0	0-0-0	0	0	0	-	-	_	-	-	_	-	-		-	_
Scurry, Briana	GΚ	-	_	-	-	-	-	5/5	444 3-1-	-1	11	4	2	6/6	570 6-0-	-0 18	3	4
Webber, Saskia	GK	-	-	-	-	-	-	1/1	90 1-0	-0	4	1	0	0/0	0 0-0	-0 0	0	0
Totals		6/6	540	6-0-0	25	5	3	6/6	540 4-1	-1	15	5	2	6/6	570 6-0	-0 18	3	4

Notes: Hamm played 6 minutes in goal after Scurry was ejected from the match versus Denmark on June 8, 1995; 1999 totals include 30 minutes of Golden Goal overtime vs. China PR.

ALL-TIME WOMEN'S WORLD CUP STATISTICS

۲



145

◉

۲

ALL-TIME WOMEN'S WORLD CUP APPEARANCES

۲

U.S. Women's National Team All-Time World Cup Appearances

	Player	Caps (Goals	Years	Player	Caps G	ioals	Years
	Akers, Michelle	13	12	'91, '95, '99	Lilly, Kristine	30	8	'91, '95, '99, '03, '07
	Bates, Tracey	1	0	'91	Lindsey, Lori	1	0	'11
	Belkin, Debbie	4	0	'91	Lloyd, Carli	25	10	'07, '11, '15, '19
	Bivens, Kylie	5	0	'03	Long, Allie	1	0	'19
×	Boxx, Shannon	16	3	'03, '07, '11, '15	MacMillan, Shannon	8	1	'99, '03
<i>y</i>	Brian, Morgan	7	0	'15, '19	Manthei, Holly	2	0	'95
	Chalupny, Lori	7	2	'07, '15	Markgraf, Kate (Sobrer	o) 16	0	'99, '03, '07
	Chastain, Brandi	9	1	'91, '99, '03	McDonald, Jessica	1	0	'19
	Cox, Stephanie (Lopez	2) 8	0	'07, '11	Mewis, Samantha	6	2	'19
	Cromwell, Amanda	2	0	'95	Milbrett, Tiffeny	18	7	'95, '99, '03
	Dahlkemper, Abby	7	0	'19	Morgan, Alex	18	9	'11, '15, '19
	Dalmy, Marian	2	0	'07	Naeher, Alyssa	7	0	'19
	Davidson, Tierna	1	0	'19	O'Hara, Kelley	10	1	'11, '15, '19
	Dunn, Crystal	6	0	'19	O'Reilly, Heather	12	3	'07, '11, '15
	Ellertson, Tina	3	0	'07	Osborne, Leslie	5	0	'07
	Ertz, Julie (Johnston)	13	1	'15, '19	Overbeck, Carla (Werder	n) 18	1	'91, '95, '99
	Fair, Lorrie	4	0	'99	Parlow, Cindy	11	4	'99, '03
	Fawcett, Joy (Biefeld)	23	3	'91, '95, '99, '03	Press, Christen	11	2	'15, '19
	Fotopoulos, Danielle	1	0	'99	Pugh, Mallory	3	1	'19
	Foudy, Julie	24	4	'91, '95, '99, '03	Rafanelli, Sarah	2	0	'95
	Gabarra, Carin (Jennings	5) 12	6	'91, '95	Rampone, Christie (Pearc	e) 19	0	'99, '03, '07, '11, '15
	Gebauer, Wendy	1	1	'91	Rapinoe, Megan	17	9	'11, '15, '19
	Hamilton, Linda	12	0	'91, '95	Roberts, Tiffany	9	0	'95, '99, '03
	Hamm, Mia	23	8	'91, '95, '99, '03	Rodriguez, Amy	7	0	'11, '15
ш	Harvey, Mary	6	0	'91, '95	Sauerbrunn, Becky	14	0	'11, '15, '19
	Heath, Tobin	16	1	'11, '15, '19	Scurry, Briana	19	0	'95, '99, '03, '07
	Heinrichs, April	5	4	'91	Slaton, Danielle	1	0	'03
Б	Henry, Lori	2	0	'91	Solo, Hope	17	0	'07, '11, '15
	Higgins, Shannon	5	0	'91	Sonnett, Emily	1	0	'19
	Holiday, Lauren (Cheney) 12	3	'11, '15	Staples, Thori	4	0	'95
	Horan, Lindsay	6	2	'19	Tarpley, Lindsay	3	0	'07
ш.	Kai, Natasha	3	0	'07	van Hollebeke, Rachel (Bueh	ler) 5	1	'11
\geq	Keller, Debbie	4	1	'95	Venturini, Tisha	8	5	'95, '99
	Klingenberg, Meghan	7	0	'15	Wagner, Aly	5	0	'03, '07
5	Krieger, Ali	16	0	'11, '15, '19	Wambach, Abby	25	14	'03, '07, '11, '15
	Lavelle, Rose	6	3	'19	Webber, Saskia	1	0	'95, '99
	LePeilbet, Amy	6	0	'11	Whalen, Sara	3	0	'99
	Leroux, Sydney	4	0	'15	Whitehill, Cat (Reddick	() 12	2	'03, '07

USWNT All-Time World Cup Qualifying Appearances

Diever	Caps Goals		Veere	Diavar	Conof		Years		
Player Akers, Michelle	uapse 9	17	Years '91, '94	Player Leroux, Sydney	Caps G	10215	'14	2	
Allmann, Amy	2	0	91, 94 '91	Lilly, Kristine	17	-	'91, '94, '02, '06, '10	~	
Averbuch, Yael	2	1	'10	Lindsey, Lori	3	0	91, 94, 02, 00, 10 '10		
Barnhart, Nicole	7	0	'10	Lloyd, Carli	18	10	'06, '10, '14, '18		
Bates, Tracey	3	3	'91	Mace, Hailie	10	0	'18	2	
Beene, LaKeysia	1	0	'02	MacMillan, Shannon	4	4	'02	2	
Belkin, Debbie	4	0	'91	Markgraf, Kate (Sobrero		4	'02, '06		
Benson, Jenny	2	0	'02	Maslin-Kammerdeiner, Ki		0	02, 08 '91	25	
Boxx, Shannon	7	0	'10	McCarthy, Megan	4	0	91 '91		
	5	1	'14, '18	Mewis, Samantha	4	1	'18	9	
Brian, Morgan	5 1	0	14, 18 '06	· · ·	2 5	8	'94, '02		
Chalupny, Lori	8	8	'91, '02	Milbrett, Tiffeny	5	0	,	-	
Chastain, Brandi	2	0	'06, '10	Mitts, Heather	11	9	'06, '10 '10 '14 '18		
Cox, Stephanie (Lopez)	6			Morgan, Alex	4	0	10, 14, 18' 18'		
Cromwell, Amanda		1	'91, '94	Naeher, Alyssa					
Dahklemper, Abby	5 4	0 1	'18	O'Hara, Kelley	6	0	'14, '18		
Dunn, Crystal		-	'18	O'Reilly, Heather	13	0	'02, '06, '10, '14		
Engen, Whitney	3	1	'14	Osborne, Leslie	2	1	'06		
Ertz, Julie (Johnston)	5	2	'18	Overbeck, Carla (Werder	1) 8 4	2	'91, '94		
Fair, Lorrie	4	0	'02	Parlow, Cindy	4	5	'02		
Fawcett, Joy (Biefeld)	11	3	'91, '94, '02	Press, Christen		3	'14, '18	G	
Foudy, Julie	12	3	'91, '94, '02	Pugh, Mallory	4	0	'18		
Gabarra, Carin (Jennings)		10	'91, '94	Rafanelli, Sarah	3	1	'94	Т	
Gebauer, Wendy	3	3	'91	Rampone, Christie	11	0	'14	- 32	
Hamilton, Linda	4	0	'94	Rapinoe, Megan	14	6	'10, '14, '18		
Hamm, Mia	12	12	'91, '94, '02	Raygor, Keri (Sanchez)	2	0	'91	4	
Harris, Ashlyn	2	0	'14, '18	Roberts, Tiffany	9	4	'94, '02		
Heath, Tobin	8	6	'14, '18	Rodriguez, Amy	8	5	'10, '14	Ŧ	
Heinrichs, April	4	8	'91	Sauerbrunn, Becky	8	0	'10, '14, '18		
Higgins, Shannon	4	0	'91	Scurry, Briana	8	0	'94, '02		
Holiday, Lauren (Cheney)		2	'10, '14	Short, Casey	2	0	'18		
Horan, Lindsey	5	1	'18	Solo, Hope	4	0	'06, '10, '14		
Hucles, Angela	4	1	'02, '06	Sonnett, Emily	3	0	'18	6	
Jobson, Marci (Miller)	1	0	'06	Staples, Thori	2	0	'94	G	
Kai, Natasha	2	0	'06	Tarpley, Lindsay	1	0	'06		
Klingenberg, Meghan	5	1	'14	van Hollebeke, Rachel (Buehl		1	'10		
Krieger, Ali	8	0	'10, '14	Venturini, Tisha	3	3	'94		
Lalor, Jennifer	2	1	'94	Wagner, Aly	7	1	'02, '06		
Lavelle, Rose	5	3	'18	Wambach, Abby	14	18	'02, '06, '10, '14		
LePeilbet, Amy	7	0	'10	Whitehill, Cat (Reddick)	7	0	'02, '06		



ALL-TIME WOMEN'S WORLD CUP & QUALIFYING LEADERS

Player

YELLOW CARDS

yer

*

All-Time U.S. Leaders - FIFA Women's World Cup

۲

	GAMES PLAYED	1
-		Tournaments
*	2. Carli Lloyd 25	'91, '95, '99, '03, '07 2007, 2011, 2015, 2019 2003, 2007, 2011, 2015
*	Abby Wambach 25 4. Julie Foudy 24 5. Joy Fawcett 23	1991, 1995, 1999, 2003 1991, 1995, 1999, 2003
	Mia Hamm 23	1991, 1995, 1999, 2003
	7. Christie Rampone 19 Briana Scurry 19	'99, '03, '07, '11, '15 1995, 1999, 2003, 2007
	9. Tiffeny Milbrett 18	1995, 1999, 2003
		2011, 2015, 2019 1991, 1995, 1999
	12.Hope Solo 17	2007, 2011, 2015
	GOALS	
		Tournaments 2003, 2007, 2011, 2015
	2. Michelle Akers 12	1991, 1995, 1999
		2007, 2011, 2015, 2019 2011, 2015, 2019
		2011, 2015, 2019
	6. Mia Hamm 8 Kristine Lilly 8	1991, 1995, 1999, 2003 '91, '95, '99, '03, '07
	8. Tiffeny Milbrett 7	1995, 1999, 2003
H	9. Carin Gabarra 6 10.Tisha Venturini 5	1991, 1995 1995, 1999
5		1993, 1999
D	ASSISTS Player Assists	Tournaments
X	1. Mia Hamm 12	1991, 1995, 1999, 2003
		2011, 2015, 2019 '91, '95, '99, '03, '07
\geq	4. Carin Gabarra 6	1991, 1995
\geq	5. Julie Foudy 5	1991, 1995, 1999, 2003
A		
8		
Ē		
5		
5	All-Time U.S	S. Leaders - FIFA W
Ä	GAMES PLAYED	
Σ	PlayerGames1. Carli Lloyd18	Concacaf Tournaments 2006, 2010, 2014, 2018
Q	2. Kristine Lilly 17	'91, '94, '02, '06, '10
	4. Abby Wambach 14 Megan Rapinoe 14	2002, 2006, 2010, 2014 2010, 2014, 2018
20	6. Heather O'Reilly 13	2002, 2006, 2010, 2014
Ő	Christie Rampone 13 8. Julie Foudy 12	2006, 2010, 2014 1991, 1994, 2002
	Mia Hamm 12	1991, 1994, 2002
H	10.Joy Fawcett 11 Alex Morgan 11	1991, 1994, 2002 2010, 2014, 2018
9	12.Michelle Akers 9	1991, 1994

 Michelle Akers 	4	1991, 1995, 1999
Megan Rapinoe	4	2011, 2015, 2019
3. Shannon Boxx	3	2003, 2007, 2011
Abby Wambach	3	2003, 2007, 2011
5. Lori Chalupny	2	2007
Mia Hamm	2	1991, 1995, 1999, 2003
Lauren Holiday	2	2011, 2015
Lindsay Horan	2	2019
Becky Sauerbrunn	2	2011, 2015, 2019
RED CARDS		
RED CARDS	Jad	Tournomento
Player F		Tournaments
	1	2003, 2007, 2011
Player F	1	
Player F 1. Shannon Boxx	1 1	2003, 2007, 2011

Yellow Tournaments

1001

1000

1000

Goalkeepers

GAMES PLAYED								
Player	Games	Tournaments						
1. Briana Scurry	19	1995, 1999, 2003, 2007						
Hope Solo	17	2007, 2011, 2015						
3. Alyssa Naeher	7	2019						
4. Mary Harvey	6	1991, 1995						
5. Saskia Webbe	r 1	1995, 1999						
WINS								

Player	Wins	Tournaments
1. Briana Scurry	14	1995, 1999, 2003, 2007
Hope Solo	12	2007, 2011, 2015
3. Alyssa Naeher	7	2019
4. Mary Harvey	6	1991, 1995
5. Saskia Webber	1	1995, 1999
2TI IOTI H2		


011	01010010								
Pla	iyer	Shutouts	Tournaments						
1.	Hope Solo	10	2007, 2011, 2015						
2.	Briana Scurr	y 9	1995, 1999, 2003						
3.	Alyssa Naehe	er 4	2019						
4.	Mary Harvey	3	1991, 1995						

All-Time U.S. Leaders - FIFA Women's World Cup Qualifying

i	GAMES PLAYED			GOALS					
	Player Gan	nes	Concacaf Tournaments	Pla	yer	Goals	Concacaf Tournaments		
i	1. Carli Lloyd	18	2006, 2010, 2014, 2018	1.	Abby Wambach	18	2002, 2006, 2010, 2014		
)	2. Kristine Lilly	17	'91, '94, '02, '06, '10	2.	Michelle Akers	17	1991, 1994		
1	4. Abby Wambach	14	2002, 2006, 2010, 2014	3.	Mia Hamm	12	1991, 1994, 2002		
l	Megan Rapinoe	14	2010, 2014, 2018	4.	Carin Gabarra	10	1991, 1994		
i	6. Heather O'Reilly	13	2002, 2006, 2010, 2014		Carli Lloyd	10	2006, 2010, 2014, 2018		
i	Christie Rampone	13	2006, 2010, 2014	6.	Kristine Lilly	9	'91, '94, '02, '06, '10		
Ĺ	8. Julie Foudy	12	1991, 1994, 2002		Alex Morgan	9	2010, 2014, 2018		
i.	Mia Hamm	12	1991, 1994, 2002	8.	Brandi Chastair	1 8	1991, 2002		
	10. Joy Fawcett	11	1991, 1994, 2002		April Heinrichs	8	1991		
j.	Alex Morgan	11	2010, 2014, 2018		Tiffeny Milbrett	8	1994, 2002		
)	12.Michelle Akers	9	1991, 1994						
)	Tiffany Roberts	9	1994, 2002						

ALL-TIME WOMEN'S WORLD CUP & QUALIFYING LEADERS

۲



FIFA WOMEN'S WORLD CUP IN THE USA



150

FIFA WOMEN'S WORLD CUP USA 2003 REVIEW

Originally scheduled for China from Sept. 23 to Oct. 11, the FIFA Women's World Cup 2003 was moved out of the country by FIFA on May 3 because of the threat of Severe Acute Respiratory Syndrome. In awarding the games

to the United States on May 26, FIFA chose the United States over Sweden, the only other country besides the USA to make a formal bid to host the tournament.

While women's soccer has no doubt become more and more competitive, the group stage of USA 2003 went almost exactly according to script. Seven of the eight quarter-finalists from four years ago again advanced. Only Nigeria, who were the only side not to score a goal in the finals, did not make it through, stepping aside for Canada's advancement. Of the seeded teams, only Norway failed to win their group, bowing to the strong early play of Brazil. The U.S. Women's National Team lived up to its high expectations in opening the tournament's most difficult group (downing Sweden, Nigeria and upstart Korea DPR). Sweden lost their first match but recovered to eventually fight their way into the finals.

In the knockout stage, Canada provided the tournament's biggest surprise with a well-earned 1-0 victory against China PR, sending the '99 finalist home early. The U.S., Germany and Sweden, who knocked off first-round darlings Brazil 2-1, also advanced to the final four. In the semifinals, the Swedes finally ended Canada's dreams with a dramatic come-from-behind 2-1 victory. In the other semifinal, Germany stunned the hosts, knocking the U.S. into the third-place match with two injury time goals en route to a 3-0 victory at PGE Park in Portland.

The U.S.-German match was widely hailed as one of the greatest in women's soccer history, surpassed in 2003 only by Germany's thrilling 2-1 sudden death victory over Sweden. That triumph saw Nia Kuenzer head home in the eighth minute of extra time to send The Home Depot Center into a frenzy of German joy and Swedish tears.

The U.S. closed out an ultimately disappointing tournament with an emphatic 3-1 victory over border-rival Canada in the third-place game. The match was never in doubt, with the U.S. seeing goals from Kristine Lilly, Shannon Boxx and Tiffeny Milbrett keep their perfect top three record in Women's World Cup play intact.

2003 FIFA WOMEN'S WORLD CUP AWARDS

Golden Ball:	Birgit Prinz (Germany)
Silver Ball:	Victoria Svensson (Sweden)
Bronze Ball:	Maren Meinert (Germany)
Golden Shoe:	Birgit Prinz (Germany), 7 goals
Silver Shoe:	Maren Meinert (Germany), 4 goals
Bronze Shoe:	Katia (Brazil), 4 goals
Golden Glove:	Silke Rottenberg (Germany)
Fair Play Award:	China PR
Most Entertaining Team:	Germany

2003 FIFA Women's World Cup All-Star Team: Shannon Boxx (USA), Joy Fawcett (USA), Charmaine Hooper (Canada), Maren Meinert (Germany), Sandra Minnert (Germany), Malin Mostrom (Sweden), Birgit Prinz (Germany), Silke Rottenberg (Germany), Victoria Svensson (Sweden), Liping Wang (China PR), Bettina Wiegmann (Germany); **Substitutes:** Solveig Gulbrandsen (Norway), Mia Hamm (USA), Caroline Jonsson (Sweden), Marta (Brazil), Dagny Mellgren (Norway)

FIFA WOMEN'S WORLD CUP USA 2003 TIMELINE

May 3 FIFA Executive Committee moves tournament out of China because of threat of SARS

- May 6 U.S. Soccer makes official presentation to FIFA in Zurich, Switzerland
- May 26 FIFA awards 2003 tournament to U.S. Soccer
- June 16 Six venues and 32-game tournament schedule announced
- July 1 U.S. Soccer begins a private venue series ticket sale for members of the U.S. Soccer family
- July 17 U.S. Soccer and FIFA stage the FIFA Women's World Cup Final Draw 2003 at The Home Depot Center in Carson. Calif. (site of the Oct. 12 final)
- Center in Carson, Calif. (site of the Oct. 12 final
- July 18 Final kick-off times are announced
- July 19 Public venue series ticket sales begins
- Aug. 14 Individual game tickets go on sale to the public for the first time
- Sept. 20 Tournament begins with games in Philadelphia and Columbus, Ohio
- Oct. 12 Germany wins FIFA Women's World Cup USA 2003 with 2-1 OT victory over Sweden at the Home Depot Center in Carson, Calif.

2003 WWC TV Audience

ABC (3 matches televised): 1.2 average rating ESPN & ESPN2 (15 matches televised): 0.41 avg. rating Total Audience for U.S. games: 4,116,000 HH (six games)

Specific U.S. Game Ratings:

- Sept. 21 USA-Sweden (ABC) = 0.9 rating (661,500 HHs), 2 share
- Sept. 25 USA-Nigeria (ESPN2) = 0.61 rating (448,350 HH)
- Sept. 28 USA-Korea DPR (ABC) = 1.3 rating (955,500 HH), 3 share
- Oct. 1 USA-Norway (ESPN2) = 1.17 rating (860,000 HH)
- Oct. 5 USA-Germany (ESPN2) = 1.17 rating (860,000 HH)
- Oct. 11 USA-Canada / Third place (ESPN2) = 0.45 rating (330,750 HH)

Oct. 12 Germany-Sweden / Final (ABC) = 1.4 rating, 3 share (1.03 million HH)

Key Notes: The overnight rating on USA-Korea DPR match was 1.8 against the NFL and NASCAR, leading ABC spokesperson Mark Mandel to comment: "In today's reality, those are pretty good numbers." ... An estimated 13.58 million German viewers watched the Oct. 12 broadcast of Germany's overtime victory over Sweden in the Women's World Cup final ... That number was slightly more than tuned in for Germany's Men's National Team's triumph over Iceland in their decisive European Championship qualifier on Oct. 11 ... In Sweden, nearly 4 million Swedes watched the championship game ... In the 2000 census, Germany's population was listed at just more than 82 million, while Sweden's was almost 9 million.



FIFA WOMEN'S WORLD CUP USA 1999 REVIEW

The final Women's World Cup of the century launched the beginning a new era of success for women's soccer. For the first time, the tournament was expanded to 16 teams and was staged in huge stadiums across the host country, raising expectations for attendance, media coverage and television audiences; expectations which were reached, surpassed and then crushed.

The U.S. captured its second Women's World Cup Championship while thrilling a nation and becoming the story of the year. The team played in front of packed houses across the country, beginning with a crowd of 78,000-plus at Giants Stadium cheering the team to a 3-0 tournament opening victory over Denmark. The victory set a tone for the entire tournament. After fighting their way into the final with five victories, which included a come-from-behind 3-2 victory over Germany in the quarterfinals and a nail-biting 2-0 victory over Brazil in the semifinals, the U.S. battled China PR for a grueling 120 minutes before pulling out a breathtaking 5-4 penalty kick victory in the

finals in front of a sell-out crowd of 90,125 fans at the Rose Bowl in Pasadena on July 10.

After a scoreless 90 minutes of regulation, China PR appeared to get the winner in the first 15-minutes of suddendeath overtime, but midfielder Kristine Lilly jumped high to head a shot clear of the goal. That save would lead to goalkeeper Briana Scurry and defender Brandi Chastain becoming heroes during the penalty kick tiebreaker. Scurry leaped off her line to save China PR's third shot, allowing Chastain to slam home the game-winning penalty kick goal. With the championship, the U.S. became the first nation to win the Women's World Cup on its home soil.

1999 FIFA WOMEN'S WORLD CUP AWARDS

Golden Ball:	Sun Wen (China PR)
Silver Ball:	Sissi (Brazil)
Bronze Ball:	Michelle Akers (USA)
Golden Shoe:	Sun Wen (China PR), 7 goals
Silver Shoe:	Sissi (Brazil), 7 goals
Bronze Shoe:	Ann Kristen Aarones (Norway), 4 goals

Fair Play Award: China PR

1999 WWC TV Audience

Total Audience for U.S. games: 19.3 million households (HH) ABC (2 matches televised): 12 million HH (40 million viewers for U.S.-China PR final) ESPN & ESPN2 (30 matches televised): 7.3 million HH Total Audience for 30 matches televised by ESPN & ESPN2: 16,607,301 HH The worldwide television audience for the tournament was estimated at 889.5 million people. The confirmed cumulative television viewing audience was 137.3 million, while unconfirmed audience totaled 752.2.

Specific U.S. Game Ratings:

U.S. v. Denmark (ABC) = 1.7 rating (1 million HH), 6 share

- U.S. v. Nigeria (ESPN) = 1.85 rating (1.4 million HH)
- U.S. v. Korea (ESPN2) = 1.96 rating (1.3 million HH)
- U.S. v. Germany (ESPN) = 2.19 rating (1.7 million HH)
- U.S. v. Brazil (ESPN) = 3.78 rating (2.9 million HH)
- U.S. v. China PR (ABC) = 11.4 rating (11 million HH, 40 million viewers), 31 share

Key Notes: ABC's pregame estimate of the USA-China PR final was 16 million viewers. The final total was 40 million viewers, 3 1/2 times larger than the previous high for a women's soccer audience ... The overnight rating for the final was 13.3, 93% larger than the 6.9 overnight for the 1998 men's World Cup final (Brazil-France). It was also 28% higher than the 10.4 for the 1994 men's World Cup final (Brazil-Italy) ... The women's victory over Brazil received a rating of 3.8 and was viewed in 2.9 million households (the largest number of households to watch a soccer telecast at that time on ESPN).

5

7/2/20 6:14 AM

 \odot

FIFA WOMEN'S WORLD CUP HISTORY

152

FIFA WOMEN'S WORLD CUP HISTORY

PAST SITES & RESULTS

* *	2015 2011 2007 2003 1999 1995	Site France Canada Germany China PR USA USA Sweden	Champion USA USA Japan Germany USA Norway	Head Coach Jill Ellis Jill Ellis Norio Sasaki Silvia Neid Tina Theune-Meyer Tony DiCicco Even Pellerud	0-0 (5-4 pk) 2-0	Japan USA Brazil Sweden China PR Germany	Third Place Sweden 2, England 1 England 1, Germany 0 Sweden 2, France 1 USA 4, Norway 1 USA 3, Canada 1 Brazil 0, Norway 0 (5-4 pk) USA 2, China PR 0
	1991	China PR	USA	Anson Dorrance	2-1	Norway	Germany 4, Sweden 0

ATTENDANCE & GOAL HISTORY

			Total	Average	Total	Average
Year	Site	Matches	Attendance	Attendance / Match	Goals	Goals / Match
2019	France	32	1,131,312	21,756	146	2.81
2015	Canada	32	1,353,506	26,029	146	2.81
2011	Germany	32	845,711	26,428	86	2.69
2007	China	32	1,190,971	37,218	111	3.47
2003	USA	32	679,664	21,240	107	3.34
1999	USA	32	1,214,209	37,944	123	3.84
1995	Sweden	26	112,213	4,316	99	3.81
1991	China	26	510,000	18,344	99	3.81

TOURNAMENT AWARD WINNERS

Award Golden Ball Silver Ball Bronze Ball Golden Boot Silver Boot Bronze Boot Golden Glove Fair Play Best Young Player Award Golden Ball

Silver Ball

Bronze Ball

Golden Boot

Bronze Boot

Golden Glove

Golden Ball

Silver Ball

Bronze Ball

Golden Boot

Silver Boot

Bronze Boot

Fair Play

Award

Silver Boot

2019 Megan Rapinoe (USA) Lucy Bronze (ENG) Rose Lavelle (USA) Megan Rapinoe (USA) Alex Morgan (USA) Ellen White (ENG) Sari van Veenendaal (NED) France Giulia Gwinn (GER)

2007 Marta (BRA) Birgit Prinz (GER Cristiane (BRA) Marta (BRA) Abby Wambach (USA) Ragnhild Gulgrandsen (NOR) Nadine Angerer (GER) Norway

1995

Hege Riise (NOR) Gro Espeseth (NOR) Ann K. Aarones (NOR) Ann K. Aarones (NOR) Hege Riise (NOR) Ghuihong Shi (CHN) Sun Wen (CHN)

Golden Glove Fair Play Best Young Player

2015

Carli Lloyd (USA) Amandine Henry (FRA) Aya Miyama (JPN) Celia Sasic (GER) Carli Lloyd (USA) Anja Mittag (GER) Hope Solo (USA) France Kadeisha Buchanan (CAN) Caitlin Foord (AUS)

2003

Birgit Prinz (GER) Victoria Svensson (SWE) Maren Meinert (GER) Birgit Prinz (GER) Maren Meinert (GER) Katia (BRA) Silke Rottenberg (GER) China PR

1991

Carin Jennings (USA) Michelle Akers (USA) Linda Medalen (NOR) Michelle Akers (USA) Heidi Mohr (GER) Carin Jennings (USA) Linda Medalen (NOR)

Germany

2011

Homare Sawa (JPN) Abby Wambach (USA) Hope Solo (USA) Homare Sawa (JPN) Marta (BRA) Abby Wambach (USA) Hope Solo (USA) Japan

1999

Sun Wen (CHN) Sissi (BRA) Michelle Akers (USA) Sun Wen (CHN) Sissi (BRA) Ann Kristen Aarones (NOR)

China PR

PR	DGRAM	5

7/2/20 6:14 AM

U.S. SOCCER INVESTMENT IN WOMEN'S AND GIRLS' YOUTH NATIONAL TEAMS PROGRAMS

U.S. Soccer has for many years been a world leader in its support of women's soccer, especially in the massive amount of resources and programming dedicated to its Women's and Girls' Youth National Teams. U.S. Soccer has made an unprecedented commitment to developing world-class players and coaches with long-term success the main goal.

In 2015, U.S. Soccer adjusted its Youth National Team structure with a focus on three core areas: assessment and identification, training and development, and competition. These areas serve as the foundation on which programming is built for all of U.S. Soccer's Youth National Teams.

When new youth WNT programming was added in 2015 at the Under-19 and Under-16 levels, it gave U.S. Soccer Girls' and Women's National Teams at the U-14, U-15, U-16, U-17, U-18, U-19, U-20 and U-23 age groups, which mirrors the structure on the men's side.

The structure means that U.S. Soccer now has two tracks for players: one for players born in even years and the other for odd years. If a player was born in an odd year, which are the age-cut-off years for the FIFA U-17 Women's World Cup, her track through the U.S. Women's National Team programs will be U-15 (two years), U-17 (two years) and U-19 (two years). Players born in even years, which are the age-cut-off years for the FIFA U-20 Women's World Cup, will follow the path of U-14 (one year), U-16 (two years), U-18 (two years) and U-20 (two years).

This two-track structure provides a more consistent development approach and increased opportunities for more players to participate. U.S. Soccer will continue to positively impact the development of players and coaches by implementing specific requirements based on best practices and environments for them to excel. U.S. Soccer will also provide increased education for coaching and guidance for its elite-level players.

U.S. WOMEN'S AND GIRLS' PLAYER IDENTIFICATION FRAMEWORK GROWS

Beginning in 2011, U.S. Soccer appointed a Technical Director and Development Director for the U.S. Women's National Teams, marking the first time U.S. Soccer had appointed full-time positions to oversee the Women's Youth National Team Program to oversee the Women's Youth National Team Program and overall development. Since that time, the USA's youth development set-up for women and girls has continued to grow and evolve.

In 2013, U.S. Soccer began adding full-time head coaches for its two Women's Youth National Teams that compete in Concacaf and FIFA tournaments. This marked the first time the head coaches of the U-17 and U-20 age groups were full-time positions. The addition of full-time Women's YNT head coaches continued in 2015 when U.S. Soccer brought in coaches to oversee the remaining levels of the Women's YNT program (U-18 and U-19).

In 2017, U.S. Soccer made full-time head coach hires for the U-15 and U-16 Girls' National Team. Additionally, a head coach was added for the U-14 Girls' National Team program.

These coaches, along with the hire of full-time Talent Identification Managers, combined with other recent scouting initiatives, including U.S. Soccer Talent Identification Centers, have improved the process of identifying the top young female players in the United States to attend Youth National Team camps.

In November of 2017, U.S. Soccer also hired Mirelle van Rijbroek as the Director of Talent Identification to oversee the Talent ID Managers. Previously, U.S. Soccer hired Ellie Maybury in 2016 as the sports scientist for all its Girls' and Women's Youth National Teams, marking another positive step in player development from a physical standpoint.

These full-time coaches and Talent ID staff will work together to integrate all of the Youth Women's and Girls' National Teams, helping players and systems connect from one team to the next. They will play major roles in connecting the philosophies of the WNT head coach through all the Youth National Teams as well as relating those philosophies to the massive amount of girls' youth clubs in the United States. All U.S. Soccer coaches will focus on grassroots soccer within the youth club environment to convey the goals and philosophies of player development in order to help produce quality players for the National Team level.

U.S. SOCCER YOUTH NATIONAL TEAM ID CENTERS

YNT ID Centers are no-cost identification opportunities for U.S. Soccer Talent Identification Managers to evaluate and monitor top youth soccer talents. U.S. Soccer, in conjunction with local clubs, hosts approximately 100 training sessions each year in 25 key markets throughout the country. Talent Identification Managers assess the top players from different clubs and markets in different combinations, cross-referencing talent across the nation. Each YNT ID Center is conducted with a particular focus to ensure Talent ID staff sees the widest variety of players in different contexts. Over 5,000 boys and girls aged 12-16 attended U.S. Soccer YNT Identification Centers in 2018-19.

Purpose

- U.S. Soccer YNT Identification Centers are free, single-day identification opportunities for players with the most potential to train under the direction of U.S. Soccer Talent Identification Managers
- U.S. Soccer Talent Identification Managers run YNT ID Centers nationwide to identify and compare the top youth soccer talents for potential Youth National Team recognition

Player Pool

- Gender: Boys and Girls
- Ages: 12-16-years-old
- · Each U.S. Soccer YNT ID Center will feature a specific gender and age group
- Elite players from any team, club or organization are eligible to attend at no cost to the player upon invitation

Player Selection

- Players are invited to YNT ID Centers through three main pathways:
 - Coach or Club Director recommendation
 - Scouting by U.S. Soccer at game or event
 - Talent Identification Manager selection
- Players can be recommended by their clubs via email at scouting@ussoccer.org

Facilities

- · Local youth clubs, professional clubs, leagues or state associations provide the facility
- Training Centers are held at both indoor and outdoor venues depending on the season and region

Training

- U.S. Soccer Talent ID staff run the events with the assistance of host site staff, which may include: Talent ID Managers, U.S. Soccer Scouts, Youth National Team coaches and local club coaches
- Athletic trainers are present at every YNT ID Center



MIRELLE van RIJBROEK

U.S. Soccer Dir. of Talent Identification - Girls' Birthdate: March 19, 1972

🔪 Hometown: Uden, Netherlands



156

Mirelle van Rijbroek joined U.S. Soccer in the fall of 2017 after working as the Manager of Talent Development and Elite Performance with the Royal Netherlands Football Association (KNVB).

As Director of Talent Identification with U.S. Soccer, van Rijbroek oversees talent identification

through the entire Girls' Scouting Network which includes 90 network scouts, U.S. Soccer's Girls' Talent Identification Managers and Youth National Team coaches across the country. Van Rijbroek is responsible for talent identification and creating a tailored talent development program for individual players, conducting and implementing research related to the development of young players, and overseeing the development of all aspects of young athletes' performance.

In her role with the KNVB, van Rijbroek was responsible for talent identification and the Youth National Teams, creating a tailored talent development program for individual players, conducting and implementing research related to the development of young players and overseeing the development of all aspects of young athletes' performance.

During her time with the KNVB, she also worked with Girls' Youth National Teams and eventually took the reins of the U-19 Women's National Team, guiding the Netherlands to the UEFA title in 2014 – its first at that age level. Additionally, van Rijbroek served as a KNVB Coaching Instructor and Youth Course Lecturer. She also developed instructional materials for coaching education.

As a trainer and coach, van Rijbroek has worked at the grassroots level with children (boys and girls) as young as five and six-year-olds up to young adults at the U-19 level. She was also an assistant coach for the Willem II Women's team during their inaugural seasons from 2007-09, which happened to be their most successful in the Eredivisie Vrouwen, the Netherlands' top-flight women's professional league. Simultaneously, she also served as an assistant coach to the club's U-17 Men's team.

Van Rijbroek holds her UEFA A Youth license and has also earned academic degrees in multiple disciplines including: Communication and International Business Management, Strategic Human Resources Management and Psychology. She was also involved in the UEFA Women in Football Leadership Program.

ELLIE MAYBURY

Sports Scientist: Youth WNTs Born: October 17, 1985, in Lichfield, England Hometown: Lichfield, England



Ellie Maybury joined U.S. Soccer full time in January of 2016 as the lead sport scientist for all of the Youth Women's National Teams, overseeing the sports science and physiological aspects of the USA's eight youth teams with specific emphasis on the U-17 and U-20 WNTs during their World Cup cycles.

In 2016, she was with the U.S. teams for both the FIFA Under-17 Women's World Cup in Jordan and the FIFA U-20 Women's World Cup in Papua New Guinea and in 2018 was on the staff for the FIFA U-17 Women's World Cup in Uruguay.

Within this role, Maybury is responsible for the athletic development of players, optimal preparation of players for competition, monitoring of player's training/match loads, optimal recovery post training/ competition, injury prevention strategies, nutritional strategies, and prescription of strength and conditioning training programs.

Prior to her role at U.S. Soccer, she served in a similar role at the England Football Association, where she worked for four years as a sport and exercise scientist with the youth female National Teams.

Alongside her role at The FA, Maybury also worked for Birmingham City Ladies FC with their first team in the English Women's Super League (WSL). During her time at Birmingham, she helped the team achieve success in the WSL, the FA Cup and the UEFA Women's Champions League. Maybury began her career in 2007 working with the youth female players at Birmingham Centre of Excellence, providing fitness and conditioning programs to the youth squads at the U-10, U-14, U-16 and U-23 levels.

She also traveled with the Great Britain women's team as the sports scientist to the World University Games in China in the summer of 2011.

She has a BSc (Hons) in Sport Science and Materials Technology from the University of Birmingham, and an MSc in Exercise Physiology from Loughborough University. She is currently working on developing her research portfolio in order to enhance her applied skills of working with female youth players at the elite level.

She is a certified paramedic in England and worked as a paramedic for two years in the West Midlands.

For about a year, she worked in the Netherlands at the Nike European Headquarters as a Football Apparel Materials Technician, helping develop game day club and national team uniform development.

U.S. SOCCER TALENT ID MANAGERS

U.S. Soccer Talent ID Managers work closely with clubs in their respective geographic areas, building a close connection with U.S. Soccer and the National Teams. Talent ID Managers are at the forefront of player identification programs, including U.S. Soccer Youth National Team ID Centers, which are held nationwide throughout the year.

The group has decades of experience at the youth, professional and international level and holds a major responsibility in assisting with the continued growth of youth soccer in the United States through both coaching and scouting.



Talent ID Manager

Region: Central

With a track record of developing and enhancing programs to improve player development and aiding high school-aged athletes through the college recruiting process, Cole fits superbly into the Talent ID Manager role. A decorated four-year starter at the University of Texas at Austin, she began her coaching career as an assistant at the University of Louisville in 1998. After founding and operating a club in 2004 and serving as the Director of Coaching, Cole has been a part of the Arizona ODP program since 2005 and became an ODP Director in 2013. Additionally, Cole was a Region IV ODP age group coach and a part of the Arizona U.S. Soccer Training Center.



DIANE DRAKE

Talent ID Manager Region: East

Drake has logged more than 20 years as a college coach in the Atlantic region. After a five-year tenure at Georgetown University where she left as the winningest coach in team history, Drake spent 11 years leading the women's soccer program at George Mason University. She was an integral part of the technical staff of the McLean Youth Soccer Association. As the founder of Drake Soccer Camps, she created programs that integrate topics including: nutrition, injury prevention and regeneration, leadership and cognitive soccer areas. She has served on the NSCAA board of directors, chaired the NSCAA Mid-Atlantic Rankings Committee and been on the NCAA RAC as well as the event management team for the NCAA College Cup. Drake had an extensive playing career, winning NCAA Woman of the Year as captain with the University of Dayton, as well as MVP of the former Midwestern Collegiate Conference. She was an NSCAA Regional All-American in 1993. Later she would play for the Raleigh Wings in the USISL and win a national championship in 1998. Drake has also been a part of the U.S. Soccer National Training Centers in Virginia.



MARIEKE LAURENS

Talent ID Manager Region: West

Laurens holds a UEFA A license and has more than 16 years of professional experience at the club, high school, university and international level. A native of the Netherlands, she worked closely the Dutch Women's National Teams and was an assistant coach for the KNVB U-15 Girls' National Team. Additionally, she coached U-14 through U-19 National Team players at the Centre for Elite Sports and Education in Amsterdam. She served as a KNVB Academy Coach Educator, teaching the licenses for candidates who coach players from the U-5 to the U-19 age groups. In addition, Marieke contributed to the growth and success at Dutch Total Soccer through player identification, player development and coach education. She has also been the head coach of ODP Region I teams and a member of the Super-Y League National Scouting Staff.

158

* U.S. UNDER-23 * WOMEN'S NATIONAL TEAM

Head Coach: Matt Potter

Major Competition: U-23 Nordic Tournament, U-23 La Manga Tournament Eligibility: Players born on or after Jan. 1, 1997 2019 International Record: 3-1-2 (Overall Record: 5-2-2)

STEPPING STONE TO THE FULL TEAM

The USA's oldest Women's Youth National Team moved from Under-21 to Under-23 in 2008. The change was in response to FIFA moving its oldest youth world championship for women from Under-19s to Under-20s, as well as a change in the Nordic Cup competition which became a U-23 event. The eight-team Nordic Cup, which was a staple of summer programming for this age group for years, ended its 19-year run in 2009. Without the competition, which had been organized annually by different Scandinavian countries, the U.S. U-23s have pursued other international competition, mostly in Spain and Scandinavia, and in recent years have attended a four-team Nordic Tournament.

The role of the U-23s in the overall development of USWNT players underwent some changes in 2009 with the start of Women's Professional Soccer (WPS) and again is being positively impacted by the National Women's Soccer League (NWSL). Many players who would have been kept active and in the mix for the full National Team by competing with the U-23s are now playing in the domestic league or abroad. Therefore, the U.S. coaches will call up some professionals prior to the NWSL season and when they are released by their clubs, and will have more of a focus on the pros in the early part of the year before the beginning of NWSL preseason camps. During the NWSL season, more college players will likely get call-ups for the remainder of the spring and into the summer, as that time period falls during the heart of the club season.

The U.S. team has been active at this age group since 1989 (in its previous incarnation it was run as a U-20 program until 1998 and then morphed into a U-21 program until 2007) and has been consistently effective in helping prepare players for the step up to the Women's National Team. The vast majority of current Women's National Team pool players have competed for the U-21s or U-23s. The U-21s used to feature "overage" players in training camps and for the Nordic Cup tournament, but now all players who are age-eligible for the U-23s in 2020 must have been born on or after Jan. 1, 1997. This team serves a valuable role in helping bridge the large gap between college soccer and the National Team, but now has a valuable development partner in the NWSL.

MATT POTTER

Head Coach: U.S. Under-23 Women's National Team Born: Jan. 23, 1970, in Shaftesbury, England Hometown: Mere, England



Matt Potter joined U.S. Soccer in early January of 2020 as the head coach of the U.S. Under-23 Women's National Team, the oldest of the USA's eight youth National Teams.

Potter, a long-time collegiate head coach, served as an opponent scout for the U.S. Women's National Team during the 2019 FIFA Women's World Cup in France. He also has experience scouting opponents for the U.S. coaches at Confederation tournaments in Asia and Europe on the senior and youth levels. He comes to U.S. Soccer after spending eight seasons as head coach of the University of Oklahoma where he led the Sooners to 63 wins and two NCAA playoff appearances.

Prior to his job at Oklahoma, Potter led Washington State's women's soccer program in the tremendously competitive Pac-12 Conference for 11 years, winning 88 games and making three appearances in the NCAA tournament. Prior to Potter's arrival, Washington State had advanced to just three NCAA tournaments since the program's inception in 1989. He was named head coach just a few months after being hired as an assistant. While at WSU, his teams set or tied 25 program records.

At both Division I college coaching stops, Potter's players earned numerous All-Conference and All-Academic honors. Prior to his stint in Pullman, Washington, Potter was the head coach for the women's team at Scottsdale Community College in Arizona. In his only season with the Artichokes, he led Scottsdale to the 2002 ACCAC playoffs.

From 1995-2003, he coached on the youth level with the Sereno Soccer Club in Arizona, winning numerous Arizona state titles. He also spent more than 20 years on the Regional IV (West) coaching staff for the Olympic Development Program and more recently was the head coach for the girls `88 age group.

Potter participated in U.S. Soccer's first-ever Talent Scout License course in the spring of 2019.

Potter graduated from West London College of Brunel University in 1992 with an honors degree in physical education and religious, social and moral education. In 1991, he helped lead West London to the National British College title. Potter was also involved with the England National Team, representing the country at the U-19 international level. He played for Watford F.C. as a central midfielder from age 14-19. Potter holds a USSF "A" license and a NSCAA Premier License.

Originally from Mere, England, Potter is married to Olga and has one daughter, Cassidy, and three stepdaughters, Andrea, Marissa and Valerie.

2020_WNTmg001-308(6-24).indd 159

× K

U.S. UNDER-23 WOMEN'S NATIONAL TEAM

2020 U.S. U-23 WNT PLAYER POOL - 97s, 98s, 99s

۲

Following is the current player pool for the U.S. Under-23 Women's National Team. The U-23 WNT head coach Matt Potter and his staff will, for the most part, use this pool of players for matches in 2020, but players from any age group in the U.S. Youth National Team program may be called up for a U-23 event. The pool is constantly evolving, with new players being added and called-up. Numerous players eligible for the U-23 team are listed in the full National Team pool. Players born on or after January 1, 1997, are age-eligible for this year's U-23 WNT.

	Player	Pos.	Ht.	Birthdate	Hometown	Club / College
	Ali, Amirah	F	5-8	12/07/98	Voorhees, N.J.	Rutgers
	Bailey, Dorian	Μ	5-6	01/28/97	Mission, Kan.	Washington Spirit
	Balcer, Bethany	Μ	5-9	03/07/97	Hudsonville, Mich.	OL Reign
	Berkely, Malia	D	5-7	02/13/98	Liberty Township, Ohio	Florida State
	Bingham, Julia	D	5-4	05/25/98	Ontario, Calif.	Chicago Red Stars
	Brandt, Meg	Μ	5-7	04/19/98	Ankeny, Iowa	OL Reign
	Coffey, Samantha	Μ	5-5	12/31/98	Sleepy Hollow, N.Y.	Penn State
	Cook, Alana	D	5-8	04/11/97	Far Hills, N.J.	Paris Saint-German (FRA)
	Davidson, Tierna	D	5-10	09/19/98	Menlo Park, Calif.	Chicago Red Stars
	Dederick, Ella	GK	5-10	07/27/96	Camarillo, Calif.	Washington State
	DeMelo, Savannah	Μ	5-5	03/26/98	Bellflower, Calif.	USC
	Dorwart, Rachael	Μ	5-9	11/18/99	Mechanicsburg, Pa.	UNC
	Ekic, Emina	Μ	5-4	06/06/99	Fairdale, Ky.	Louisville
	Fisher, Kristina	Μ	5-5	07/01/98	Jupiter, Fla.	Miami
a.	Foster, Channing	Μ	5-6	12/25/98	Murray, Ky.	Mississippi
5	Fox, Emily	F	5-5	07/05/98	Ashburn, Va.	UNC
5	Germino-Watnick, Paula	F	5-3	11/17/97	Chevy Chase, Md.	Georgetown
5	Haley, Madison	F	5-7	10/25/98	Dallas, Texas	Stanford
C.	Hedge, Kelcie	Μ	5-6	09/19/97	Post Falls, Idaho	OL Reign
	Hiatt, Samantha	D	5-10	01/06/98	Newcastle, Wash.	OL Reign
I.	Hintzen, Cyera	F	5-4	10/28/97	Austin, Texas	Utah Royals
	Hocking, Penelope	F	5-5	12/29/99	Anaheim, Calif.	USC
	Hopkins, Hayley	F	5-9	12/21/98	Newport Beach, Calif.	Vanderbilt
	Howell, Jaelin	М	5-8	11/21/99	Windsor, Colo.	Florida State
	Hurm, Eva	F	5-6	11/24/98	Upper Saddle River, N.J.	Notre Dame
1	Ivory, Laurel	GK	5-9	08/28/99	Surfside, Fla.	Virginia
۶.	Jacobs, Natalie	D	5-8	08/16/97	Coto de Caza, Calif.	Washington Spirit
2	James, Julie	М	5-9	12/31/96	Fairview, Texas	Sky Blue FC
5	Jean, Ellie	D	5-6	01/31/97	Coventry, Conn.	Penn State
	King, Tziarra	F	5-8	08/24/98	Sicklerville, N.J.	Utah Royals
5	Kim, Abigail	F	5-7	07/19/98	Vashon, Wash	Orlando Pride
	Kizer, Cece	М	5-8	08/07/97	Overland Park, Kan.	Houston Dash
	Kornieck, Taylor	М	6-1	11/22/98	Henderson, Nev.	Orlando Pride
	Kuhlmann, Civana	F	5-6	04/14/99	Parker, Colo.	Stanford
	Lynch, Kristina	F	5-7	10/04/99	Granger, Ind.	Florida State
	Macario, Catarina	F	5-5	10/04/99	San Diego. Calif.	Stanford
	Mace, Hailie	D	5-7	03/24/97	Ventura, Calif.	NC Courage
	Madril, Emily	F	5-6	07/01/99	Navarre, Fla.	Florida State
2	Malonson, Alyssa	D	5-3	04/09/99	Spring, Texas	Auburn
	McKeown, Tara	D	5-7	07/02/99	Newbury Park, Calif.	USC
	McClernon, Phoebe	D	5-7	12/13/97	West Chester, Pa.	Virginia
	McFarland, Kristen	F	5-10	04/27/98	Powell, Ohio	Florida State
	McGlynn, Amanda	GK	5-9	11/03/98	Jacksonville, Fla.	Sky Blue FC
5	McGrady, Tegan	D	5-6	10/11/97	San Jose, Calif.	Washington Spirit
Ó	Merrick, Addisyn	D	5-5	03/04/98	Lee's Summit, Mo.	NC Courage
	Miramontez, Sinclaire	D	5-6	04/11/98	Lenexa, Kan.	NC Courage
j	Morse, Zoe	D	5-7	04/01/98	East Lansing, Mich.	Chicago Red Stars
5	Nally, Meaghan	D	5-7	06/30/98	Herndon, Va.	Portland Thorns FC (cont.)

۲

Player	Pos.	Ht.	Birthdate	Hometown	Club / College
Otto, Taylor	D	5-9	10/23/97	Apex, N.C.	UNC
Pavlisko, Kirsten	D	5-6	10/15/99	Middleburg, Fla.	Florida State
Petersen, Courtney	Μ	5-5	10/28/97	Canton, Mich.	Orlando Pride
Pickett, Kiara	D	5-0	04/30/99	Santa Barbara, Calif.	Stanford
Pogarch, Madison	D	5-6	11/05/97	Hartland, Mich.	Portland Thorns FC
Pruitt, Leah	F	5-8	09/05/97	Rancho Cucamonga, Calif.	NC Courage
Riehl, Kaleigh	D	5-8	10/21/96	Fairfax Station, Va.	Sky Blue FC
Robbins, Clara	F	5-7	09/12/98	Stafford, Va.	Florida State
Roberts, Parker	Μ	5-7	07/30/97	Leawood, Kan.	Florida
Rodriguez, Isabel	Μ	5-4	04/13/99	Canton, Mich.	Ohio State
Ryan, Yazmeen	D	5-6	02/25/98	Norman, Okla.	TCU
Sanchez, Ashley	Μ	5-3	03/16/99	Monrovia, Calif.	Washington Spirit
Sherle, Raimee	F	5-2	09/04/98	Meridian, Idaho	Boise State
Staab, Samantha	D	5-7	03/28/97	Clemson, S.C.	Washington Spirit
Stevens, Ella	Μ	5-9	12/11/97	Grayson, Ga.	Chicago Red Stars
Vincent, Gabby	D	5-6	12/07/97	Columbia, Md.	Utah Royals
Viggiano, Marisa	Μ	5-4	02/05/97	Troy, Mich.	Orlando Pride
Vignola, Mary Alice	D	5-4	02/11/98	Terrace Park, Ohio	Tennessee
Villacorta, Viviana	Μ	5-7	02/02/99	Lawndale, Calif.	UCLA
Watt, Ally	F	5-8	03/12/97	Colorado Springs, Colo.	NC Courage
Weaver, Morgan	Μ	5-10	10/18/97	Pullman, Wash.	Portland Thorns FC
Xiao, Michelle	F	5-4	05/04/97	Omaha, Neb.	Stanford

2019 U.S. U-23 WNT RESULTS

Overall Record: 5-2-2 (GF: 10, GA: 7) U-23 International Record: 3-1-2 (GF: 6, GA: 4)

Date	Opponent	Result	Goalscorers	Location
March 24	Reign FC	1-2 L	Sanchez	Portland, Oregon
March 27	Portland Thorns FC	1-0 W	Macario	Portland, Oregon
March 30	Chicago Red Stars	2-1 W	Fox, Foster	Portland, Oregon
April 5	Sweden U-23	1-0 W	Mace	La Manga, Spain
April 7	France U-23	1-3 L	McKeown	La Manga, Spain
April 9	Italy U-23	0-0 T	_	La Manga, Spain
Aug. 28	Norway U-23	2-0 W	Mace, Charley	Loughborough, England
Aug. 30	England U-23	1-0 W	Dorsey	Loughborough, England
Sept. 2	Sweden U-23	1-1 T	DiBiasi	Loughborough, England

Goal Scorers: Hailie Mace (2), Simone Charley, Jordan DiBiasi, Imani Dorsey, Channing Foster, Emily Fox, Catarina Macario, Tara McKeown, Ashley Sanchez

161 **NT WNT HISTORY WORL** HISTORY PROGRAMS COMPETITIONS **HUSICK**

*

2019 U.S. UNDER-23 WNT STATISTICS

۲

U.S. UNDER-23 WOMEN'S NATIONAL TEAM

OCCER 2020 WOMEN'S NATIONAL TEAM MEDIA GUIDE	Name Ashley, Julia Balcer, Bethany Baldwin, Carlyn Bell, Maycee Berkely, Malia Brandt, Meg Canniff, Jordan Charley, Simone Coffey, Samantha Cook, Alana Debree, Schuyler DeBrelo, Savannah Denesik, Brooke DiBiasi, Jordan Dorsey, Imani Ekic, Emina Folds, Brianne Foster, Channing Fox, Emily Germino-Watnick, Paula Girma, Naomi Green, Summer Hanson, Haley Hedge, Kelcie Hocking, Penelope Hopkins, Haley Howell, Jaelin Ivory, Laurel James Doyle, Julie Kim, Abigail Kizer, Cece Kuhlmann, Civana Linnehan, Payton Macario, Catarina Mace, Hailie McCaskill, Savannah McClelland, Meagan McKeown, Tara McGlynn, Amanda Malonson, Alyssa Monaghan, Paige Murphy, Casey Nally, Meaghan Nighswonger, Jenna Otto, Taylor Pavlisko, Kirsten Pickett, Kiara Pinto, Brianna Pogarch, Madison Riehl, Kaleigh Ryan, Yazmeen Sanchez, Ashley Shamburger, Ella Simon, Erin Staab, Samantha Thomas, Martha Viggiano, Marisa Watt, Ally Weaver, Morgan Yates, Summer	D M M D D M F F M D D M D M F M M M D F D F	2(2) 2/2 2/2 1/0 2/1 3/2 3/2 3/2 3/2 3/2 3/2 3/2 3/2	G 000000010000020011000000000000000012001000000		all Stats y/R 0 0 0 0 0 0 0 0 0 0 0 0 0		Interna Min 156 149 11 0 225 211 159 163 104 405 405 0 31 214 196 0 130 0 130 0 130 0 130 0 130 0 138 233 122 0 0 0 138 233 122 0 0 0 37 103 151 161 40 0 318 122 0 0 0 0 138 233 122 0 0 0 0 138 233 122 0 0 0 0 138 233 122 0 0 0 0 138 233 122 0 0 0 0 138 233 122 0 0 0 0 138 233 122 0 0 0 0 138 233 122 0 0 0 0 138 233 122 0 0 0 0 138 233 122 0 0 0 0 138 233 122 0 0 0 0 0 138 233 122 0 0 0 0 138 233 122 0 0 0 0 0 138 233 122 0 0 0 0 138 233 122 0 0 0 0 0 138 233 122 0 0 0 0 0 138 233 122 0 0 0 0 0 138 233 122 0 0 0 0 0 138 233 122 0 0 0 0 138 233 122 0 0 0 0 138 233 122 0 0 0 0 138 233 122 0 0 0 0 138 233 122 0 0 0 0 138 233 122 0 0 0 0 138 233 122 0 0 0 0 0 0 138 235 1161 40 0 0 0 0 0 138 20 0 0 0 0 0 0 0 0 0 0 0 0 0 0 0 0 0 0			ats Y/R 0 0 0 0 0 0 0 0 0 0 0 0 0	Career U-23 Caps/Goals 2/0 2/0 1/0 0/0 3/0 3/0 3/1 3/0 5/0 4/0 0/0 1/0 4/0 6/3 0/0 2/0 0/0 0/0 0/0 0/0 0/0 0/0 0/0 0/0
ğ	Yates, Summer Own goal	F	3/1	0 0	0	0	3/1	135	0 0	0	0	3/0
U.S. S	TOTAL Opponents		9/9 9/9	-		2/0 2/0	 6/6 6/6	540 540	6 4		0/0 1/0	



GOALKEEPING STATISTICS

		2019 Overall Stats						2019 I	2019 International Stats								Career U-23		
	GP/GS W L T GF GA SO*							GP/GS	GP/GS Min W L T GF GA SO*							GAA	W	L	T
Ivory, Laurel	2/1	1	1	0	2	2	0	0/0	0	0	0	0	0	0	0		0	0	0
McClelland, Meagan	1/1	0	0	1	0	0	0	1/1	90	0	0	1	0	0	0	0.00	0	0	1
McGlynn, Amanda	2/2	1	0	0	2	1	1	0/0	0	0	0	0	0	0	0		0	0	0
Murphy, Casey	5/5	3	1	1	6	4	3	5/5	450	3	1	1	6	4	3	0.80	4	1	1
TOTAL Opponents	9/9 9/9	-	_	_	10 7	7 10	4 1	6/6 6/6	540 540	3 1	-	2 2	6 4	4 6		0.67 1.00			

U.S. U-23 WNT YEAR-BY-YEAR

Year 1997	Record (Intl.) 13-2-0 (6-0-0)	The Skinny Twins Ronnie and Lorrie Fair both play in Nordic Cup as USA outscores opposition 11-1 in the tourney
1998	13-2-2 (4-1-1)	Cindy Parlow scores two goals, but her goal in championship game is not enough to down Norway
1999	15-3-3 (7-2-1)	Jen Streiffer scores three times in Nordic Cup, Aly Wagner bags two
2000	15-3-3 (4-1-1)	Only loss internationally was to France full team, tied two WUSA teams, beat one; beat Mexico twice
2001	10-0-4 (5-0-1)	USA goes undefeated, tying two WUSA teams and beating one; outscores opponents 15-2 at Nordic Cup
2002	8-5-4 (4-2-0)	Team struggles early in year, but rallies to win Nordic Cup; Cat Reddick scores in final
2003	8-6-2 (5-2-1)	Trip to Brazil, matches against WUSA teams, prepare USA for another Nordic Cup victory
2004	13-2-2 (6-1-1)	Trips to China and Brazil, dominant performance at Nordic Cup as U.S. wins all four matches by 3-0 scores
2005	8-0-0 (4-0-0)	Limited matches during the year, but fully stocked with future WNT players, USA rolls at Nordic Cup
2006	10-3-2 (4-2-1)	Danesha Adams is top scorer for U-21s, she would be named U.S. Soccer Young Female Athlete of the Year
2007	11-3-2 (5-0-1)	USA spreads scoring around, but still wins Nordic Cup in resounding fashion against Germany
2008	11-1-2 (8-1-1)	Only loss comes in first game to England U-23s, which USA beats three times later in year
2009	11-0-1 (3-0-1)	USA goes unbeaten against U-23 international sides, college teams, W-League teams and women's clubs
2010	9-4-3 (2-2-3)	Draw against Korea Republic and Germany U-23, plus wins over U-23s from England and Sweden
2011	8-1-2 (3-1-2)	Wins over Sweden U-23s, Norway U-23s and U.S. U-20s; only loss is to Norway U-23s
2012	3-3-2 (3-2-1)	Two wins over Norway U-23s, loss to England U-23s and eventual world champion U.S. U-20s
2013	7-0-0 (3-0-0)	First undefeated year since 2005 included wins against Norway, Sweden and England U-23s
2014	4-0-0 (3-0-0)	Second consecutive undefeated year included wins against Japan, Sweden and Norway U-23s
2015	5-0-1 (5-0-1)	Third straight year without a loss included wins vs. Japan, Sweden and England U-23s.
2016	5-0-2 (5-0-2)	Fourth straight year without a loss included wins vs. Ireland and Slovenia WNTs
2017	5-3-2 (4-1-1)	U.S. drops first game in five years, but beats Japan, Norway, Sweden and the Portland Thorns
2018	3-1-2 (2-0-1)	USA beats Red Stars (1-0), draws Thorns (2-2) and falls to Dash (1-0), then beats Sweden and Norway
2019	5-2-2 (3-1-2)	USA falls to Reign (1-2), but beats Thorns (1-0) and Red Stars (2-1), also beats SWE, NOR and ENG

Total: 195-44-42 (93-19-22)

Note: Team began competing as U-23s in 2008

164

U.S. UNDER-20 WOMEN'S NATIONAL TEAM

Head Coach: Laura Harvey Major Competition: 2020 FIFA U-20 Women's World Cup Eligibility: Players born on or after Jan. 1, 2000 Key Events: Concacaf Women's U-20 Championship, FIFA U-20 Women's World Cup, Domestic Training Camps 2019 International Record: 5-7-1

U-20 USWNT LOOKS TOWARDS 2020 FIFA U-20 WOMEN'S WORLD CUP

In its 10th cycle, the FIFA Under-20 Women's World Cup has proven to be an invaluable development opportunity and legitimate proving ground for future stars. The USA's participation in the first nine events – of which the Americans have won three and finished in the top four three other times – gave an early glimpse of the program's up-and-coming young players, many of whom have gone on to make major impacts at the full international level. The first two tournaments were held as Under-19 events before FIFA moved it to a U-20 competition in 2006.

In 2018, the USA played in its ninth consecutive FIFA tournament at this level, going out before the knockout rounds when it tied eventual runner-up Spain, 2-2, in its final group game.

In the history of this tournament, the USA has lost just two knockout games in regulation time, bowing out in penalty kicks in three World Cups and falling in overtime to eventual champion Korea DPR in the semifinal in 2016. The USA won the tournament in 2002, 2008 and 2012, and lost in penalty kicks in the semifinal in 2006, the quarterfinal in 2010 and the quarterfinal in 2014. The USA also lost in regulation to Germany in the semifinal in 2006. The 2018 tournament marked the first time the USA had failed to get out of the group, albeit a difficult one with eventual championship game participants Japan and Spain.

Players eligible for the 2020 U-20 Women's World Cup, which will be staged in the Concacaf region in Costa Rica and Panama, must be born on or after Jan. 1, 2000.

The U-20 USWNT will have the benefit of a preparation schedule that features numerous domestic training camps and some highly competitive matches abroad. The player pool features several players who are still age-eligible from the last cycle of U-20s plus some exceptional talent coming up through the ranks from the U.S. U-17, U-18 and U-19 Women's National Teams.

THE HISTORY OF THE U-20 USWNT

Originally created in 1998 as an Under-18 program, the team moved up an age level to the U-19 level in 2001 in preparation for the first FIFA-sanctioned world championship for youth women, before becoming a U-20 program in 2005 for the first FIFA U-20 Women's World Cup that was held in 2006.

In 2020, Laura Harvey, one of the most successful coaches in the history of the NWSL, became head coach of the U-20 USWNT and will guide the team into World Cup qualifying.

In 2019, Mark Carr moved up in age groups from his job as head coach of the U-17 WNT and coached the U-20s for a year before moving on to a college coaching position. The USA played an excellent, albeit difficult schedule during the first year of the cycle and went 5-7-1, but the preparation set an important foundation for 2020 as the players faced several of the top youth programs in the world while picking up wins over China PR, Sweden, Germany, Japan and France. Sixty-seven players saw action in matches and 16 different players scored goals, as the coaches looked to narrow down the pool for the run to the 2020 World Cup.

In 2018, Jitka Klimkova took the USA through a difficult but successful preparation schedule for the World Cup that included a penalty kick loss in the title game of the Concacaf Women's U-20 Championship (after the USA had qualified by winning a semifinal shootout), as well as victories over the U-20 sides from France, England, Germany and Brazil. At the FIFA U-20 Women's World Cup in France, the USA fell to eventual champions Japan, 1-0, to start group play on the back foot, but then rallied for a 6-0 victory against Paraguay. The USA needed a victory against Spain in its final group game to advance, but ended up drawing, 2-2. The USA played 18 quality international matches during the year and posted an overall record of 12-2-4. The 2017 U.S. Soccer Young Female Player of the Year, forward Sophia Smith, put in a stellar performance. She scored 15 international goals to up her career total to 23, the fourth-best in U-20 USWNT history. Twenty-seven players saw action in international matches during the year.

In 2017, Klimkova's first year at the helm, the U-20s played 12 matches against top teams and hosted the Women's Nike International Friendlies. The preparation year for qualifying for the 2018 FIFA U-20 Women's World Cup was highly productive as the USA compiled a 6-4-2 record which included wins against Norway, France, England, Germany and Finland. Thirty-eight players saw action in international matches and Civana Kuhlmann and Smith led the team with eight goals each while Smith was named U.S. Soccer Young Female Player of the Year.

In 2016, the U-20s had a slew of competitive games in the run-up to the World Cup, defeating the U-23 teams from Sweden and Norway along the way. At the World Cup in Papua New Guinea, the U.S. topped its group by the slimmest of margins and reached the tournament semifinals with a win over regional rival Mexico. There, the USA fell in a hard-fought loss to eventual champion Korea DPR before finishing fourth overall. The team finished the year 8-5-4 overall record and a 7-5-4 mark in international matches. Mallory Pugh led the USA in scoring with six international goals.

In 2015, the U-20s had an excellent year of preparation and growth, going 14-2-2 overall and 10-1-1 in international matches. The USA defeated age group teams from Norway, Netherlands, Sweden, Mexico and Brazil, as well as two Spanish women's clubs before winning the 2015 Concacaf U-20 Women's Championship in San Pedro Sula, Honduras. The USA topped its group despite a 1-1 tie with Mexico in the opening game and then defeated the hosts in the semifinal to earn its berth to the Women's World Cup in Papua New Guinea. The USA defeated Canada, 1-0, in the title game to take the Concacaf championship.

In 2014, the U-20s had an exciting year while compiling an 11-1-1 international record (12-4-1 overall) that included a title at the Concacaf Women's U-20 Championship in the Cayman Islands. The USA met eventual champion Germany in its opening game of the 2014 FIFA U-20 Women's World Cup and fell 2-0, but followed that with wins against Brazil and China to advance out of the group. The USA would fall in the quarterfinal in penalty kicks after a hard-fought match with Korea DPR.

In 2013, Michelle French took over the U-20s in a historic appointment as U.S. Soccer's first full-time head coach for this age level. A team in transition went 4-5-2 overall and 2-3-2 in international matches as the year was spent identifying talent and forming a player pool that would take the USA into the World Cup year.

Looking back at 2012, it was one of the best years ever for the U.S. program, as the team went 16-2-1 in international matches (17-2-2 overall) and won perhaps the most competitive U-20 Women's World Cup in history. The USA rolled through Concacaf World Cup qualifying to earn a berth to Japan by winning all five games by a combined score of 18-1 and pulled off a dramatic late-game comeback to defeat Canada by a 2-1 score in the championship match on a game-winner from Chioma Ubogagu.

U.S. head coach Steve Swanson fashioned a team that had speed and skill all over the field, which when combined with tremendous heart, gave the Americans a unique squad that overcame adversity to reach the top of the podium in Tokyo, Japan. The U.S. team featured several players with bright full National Team futures, and the victory further cemented the USA's youth programs among the best in the world. U.S. captain Julie Johnston, who would be named the U.S. Soccer Young Female Player of the Year for 2012, won the Bronze Ball as the third-best player in the tournament, a rare honor for a defender.

Swanson took over the program in 2011. It served as a transition year for the U-20s as the team played only a handful of international matches, going 6-2-1 overall and 2-1-1 against other countries. Still, the year was highly productive as Swanson refined his player pool and started to develop a team that would go on to win the World Cup. He saw several veterans of the U-20 level continue to mature while numerous young players showed their ability to play and prosper at the international level. The schedule included two matches with the Japan U-20 squad, which the USA split with the visitors during a camp in Chula Vista, Calif.

In 2010, Jill Ellis led the team to a 16-3-5 overall record and 13-2-3 in international play, winning the title at the Concacaf Women's World Cup Qualifying Tournament in Guatemala. The U.S. team went undefeated against international competition until its final two friendlies before the U-20 Women's World Cup, then fell to Germany and Japan on a pre-World Cup trip to Germany. At the Women's World Cup, the USA was surprised by Ghana in the opener, a 1-1 tie, before rebounding to defeat Switzerland 5-0 and South Korea 1-0 to win the group and earn a berth in the quarterfinals. There, the USA played a hard-fought match against Nigeria with regulation time ending at 1-1. A scoreless overtime led to a shootout, where U.S. goalkeeper Bianca Henninger twice saved penalties that were ordered retaken and the USA fells in the shootout for the earliest elimination in history for a U.S. team at a Women's World Cup. With five goals in the 2010 tournament and 10 in her U-20 career, Sydney Leroux became the USA's all-time leading scorer in U-20 Women's World Cup tournaments.

In 2009, Ellis led the team to a 9-2-3 overall record and 4-1-2 in international play as she narrowed down the player pool in preparation for Concacaf qualifying in early 2010. The schedule included wins against the Norway, England and Canada U-20 teams as well as draws with the always-talented France and Germany. Kelly Cobb, Maya Hayes and 2008 U-20 Women's World Cup star Leroux led the USA in scoring with six goals apiece in all matches.

In 2008, despite taking over as head coach from Ellis fairly late in the cycle, Tony DiCicco molded a team that would win the USA's seventh women's world title. DiCicco's side experienced some growing pains during the

year, but it all came together in brilliant fashion during the Women's World Cup as the USA scored 12 goals and allowed just three, controlling every match (aside from a meaningless 2-0 loss to China in group play) on the way to a convincing 2-1 defeat of Korea DPR in the title game. The USA won three matches by 3-0 scores, including the quarterfinal against England, and then outplayed a talented German side to win the semifinal by a 1-0 score. Leroux became just the second U.S. player to win the Golden Ball at a FIFA event and also won the Golden Shoe as the tournament's top scorer with five goals. Alex Morgan also had a great tournament, scoring four times and winning the Silver Ball and the Bronze Shoe. Goalkeeper Alyssa Naeher was world class, allowing just one goal, that in the waning moments of the final match, a performance that earned her the Golden Glove as the tournament's top 'keeper. The U-20s finished 2008 with an overall record of 20-7-0 while going 14-4-0 in international games.

In 2007, Ellis took the team through some excellent preparation during the identification stage for this pool of players, eventually winning the silver medal at the Pan American Games in Rio de Janeiro, an achievement that included defeating the full Women's National Team of Canada in the semifinal, 2-1. In the gold medal game, the USA ran into a Brazilian buzzsaw in front of a packed house at the famed Maracana Stadium, but that experience served as a benefit to the players as they moved forward in their National Team careers the players as they moved forward in their national team careers. The U-20s finished 10-5-1 on the year, but four of those losses were to full Women's National Teams.

In 2006, the U.S. U-20s played a remarkable 50 matches before the 2006 FIFA U-20 Women's World Championship in Russia, eventually compiling an overall record of 39-10-7 for the year. The USA's 16-2-3 international record was stellar, although the year ended on a down note with the fourth place finish at the world championship. The USA got some big-time goal production from several forwards during the year, including Jessica Rostedt (24 goals, 7 in international play), Lauren Cheney (21/9), Kelley O'Hara (20/10) and U.S. Soccer Young Female Player of the Year Danesha Adams (18/7). The USA qualified for the world championship with an undefeated run at the Concacaf U-20 Women's Final Qualifying Tournament held in Mexico in January of 2006, downing the hosts 3-0 for a berth to Russia and beating Canada 3-2 in the championship game.

In 2005, the team had a quiet year of activity due to the transition of head coaches.

In 2004, under head coach Mark Krikorian, the USA went 17-7-2 and 11-5-2 in international matches, but lost its first ever match to a team in its age group, falling to Japan, 1-0. The USA finished second in Concacaf qualifying, falling 2-1 to Canada in the championship match, but had already secured a berth to Thailand by virtue of a clinical 6-0 win against Mexico in the semifinal. The USA put together four excellent matches to open the U-19 Women's World Cup, starting with a rousing 3-0 win against Korea Republic followed by a 4-1 domination of Russia. The USA finished group play with a hard fought 1-0 win against Spain. In the quarterfinal match against a plucky Australia, Angie Woznuk came off the bench to help set up the USA's two goals, both of which were assisted by Stephanie Lopez, sending the USA took control of the match's pace only to see the Germans score on a lightning counterattack. With the USA pressing forward, Germany scored another to secure the final 3-1 margin. The USA earned third-place honors with a 3-0 win against Brazil.

In 2003, the U-19s went 7-4-1 overall and 6-2-0 in international competition, getting wins against Mexico, Japan, Germany and Netherlands during the year.

In 2002, the U-19s went 22-2-2 overall and 17-1-0 in international matches, including six wins at the FIFA U-19 Women's World Cup in Canada. The victory in the title game of the first-ever U-19 WWC was another in a long line of "firsts" for the U.S. Women's National Team program, which includes the first Women's World Cup championship and the first Olympic gold medal. Team captain Lindsay Tarpley scored a 109th-minute "golden goal" against host Canada to win 1-0 on Sept. 1, 2002, in front of 47,784 fans at Edmonton's Commonwealth Stadium.

In 2001, the USA went 10-4-4 overall and 4-0-1 in international matches as the nucleus of the 2002 World Championship team started to form.

Under Steve Swanson in 2000, the U-18s went 10-2-3, including 3-0-2 in international competition, all against senior Women's National Teams.

The first season of U-18 competition in 1999 was a banner year, as the team went 14-0-3 overall and 8-0-2 internationally, winning a gold medal in the Pan American games to clinch an unprecedented "treble" for the U.S. Women's National Team, which also won gold at the 1999 Women's World Cup and U-21 Nordic Cup.

Shannon Cirovski, a veteran of the USA's 1991 Women's World Cup championship team, was the first coach of the U-18s but stepped down to take the head coach position at the University of Maryland. She coached the U-18s halfway through 1999 before U.S. Women's National Team assistant coach Jay Hoffman took the reins and guided the team to gold at the Pan Am Games in Winnipeg, Canada.

In its 22 years of competition as a U-18, U-19 and now U-20 team, the program has compiled a record of 180-47-33 all-time international record and has lost just 35 games to teams in its age group.

LAURA HARVEY

Head Coach: U.S. Under-20 Women's National Team Born: May 15, 1980, in Nuneaton, Warwickshire, England Hometown: Coventry, England



167

Laura Harvey joined U.S. Soccer as the head coach for the U.S. Under-20 Women's National Team in early January of 2020.

Harvey comes to U.S. Soccer after spending seven seasons as a head coach in the National Women's Soccer League, 2018-19 with Utah Royals FC and 2013-2017 with the Seattle Reign FC, where she was also the general manager. She led Reign to the NWSL Shield and championship game appearances in 2014 and 2015. In both years, she was also named the NWSL Coach of the Year.

At the time of her hiring, she was second all-time in NWSL career wins. She joined the Reign for NWSL's inaugural season in 2013 and left the league with an overall 72-52-38 record, including playoff appearances.

In 2020, Harvey is taking the U.S. Soccer Pro License Course and is its second female candidate.

Harvey will oversee all aspects of the U-20 WNT program and will also manage the integration and programming of the U-18 and U-19 National Teams to maximize the evaluation and movement of players between the age groups for training camps and matches during the World Cup cycle. She also has been reunited and will work closely with U.S. Under-17 Women's National Team head coach Tracey Kevins, who was her assistant for two seasons in the NWSL with the Seattle Reign.

Harvey is no stranger to U.S. Soccer. She has worked as a scout for the U.S. Under-17 Women's National Team and has worked as a head coach and assistant coach for the U.S. Under-23 WNT. As the head coach, she took the U-23s to the annual La Manga Tournament in Spain in 2017.

Harvey, 39, hails from Coventry, England, where during her playing days she appeared for Wolverhampton Wanderers and Birmingham City in the FA Women's Premier League. A knee injury ended her playing career and she began coaching in 2002, first for Birmingham City as an assistant for four years and then as head coach from 2006-2008.

She then moved to Arsenal and had a highly successful run from 2008-2012, ending her stint with three consecutive FA WSL titles, two Continental Cup wins and one FA Women's Cup triumph. She also reached the semifinals of the UEFA Women's Champions League on two occasions. For Arsenal, she also served as an Academy coach, the Academy Director and Reserve Team Manager.

During her time in England she also gained valuable international experience as the head coach of the England U-15 Girls' National Team and U-23 Women's National Team. She was also an assistant for the England U-23 WNT, U-19 WNT and U-17 WNT. With the U-17s, she helped guide the team through the Euros and to the 2008 FIFA U-17 Women's World Cup in Chile. She also helped England to a runner-up finish at the 2010 UEFA Women's Under-19 Championship in North Macedonia.

Harvey holds a USSF "A" Coaching License and a UEFA "A" Coaching License. She earned her BA in Sports Studies at the University of Wolverhampton in 2001 and her BTEC (Business and Technology Education Council) National Diploma in Sport from Henley College in 1998. From 2006-2009, she worked at Solihull College as a lecturer in the sports department. She also administered the BTEC National Diploma in sport and coached the boys' academy team.

2020_WNTmg001-308(6-24).indd 167



×

U.S. UNDER-20 WOMEN'S NATIONAL TEAM

2019 U.S. UNDER-20 WNT STATISTICS

-			9 Overall				2019 Inter				Career U	
<i>y</i> .	Name	Pos.	GP/GS	G	Α	Y/R	GP/GS	Min G	Α	Y/R	Caps/Go	pals
	Ahmadian, Ainsley	F	3/2	0	0	0	3/2	151 0	0	0	3/0	
	Agresti, Michela	D	4/3	0	0	0	4/3	305 0	0	0	4/0	
	Allen, Abby	D	2/1	0	1	0	2/1	135 0	1	0	2/0	
-	Anderson, Angelina	GK	1/1	0	0	0	1/1	90 0	0	0	1	
<i>y</i>	Barry, Catherine	F	2/0	0	0	0	2/0	47 0	0	0	2/0	
	Bebar, Hannah	М	4/3	1	1	0	4/3	305 1	1	0	4/1	
	Bell, Maycee	D	4/4	1	0	0	4/4	360 1	0	0	4/1	
	Bornkamp, Megan	М	1/0	0	0	0	1/0	90	0	0	1/0	
	Canniff, Jordan	F	5/1	1	0	0	5/1	214 1	0	0	5/1	
	Cook, Isabella	М	2/1	1	0	0	2/1	77 1	0	0	2/1	
	DellaPeruta, Talia	F	4/2	0	0	0	4/2	187 0	0	0	4/0	
	D'Aquila, Isabella	F	2/1	1	0	0	2/1	104 1	0	0	2/1	
	Dickey, Claudia	GK	0/0	0	0	0	0/0	0 0	0	0	0	
	Dohle, Julia	GK	6/5	0	0	Ő	6/5	405 0	Ő	Õ	6	
	Doms, Maya	M	3/2	1	1	Ő	3/2	177 1	1	Õ	3/1	
	Duong, Katelyn	M	3/3	0	0	0	3/3	239 0	Ō	0	3/0	
	Dyke, Coriana	M	4/3	1	0	0	4/3	238 1	0	0	4/1	
	Eisenhart, Jaelyn	M	2/0	0	0	0	2/0	20 0	0	0	2/0	
	Girma, Naomi	D	5/5	0	1	1	5/5	386 0	1	1	25/0	
		F	3/2	0	0	0	3/2	135 0	0	0	3/0	
	Godfrey, Lia Gray, Emily	M	3/2	0	0	0	3/3	231 0	0	0	3/0	
	Guidry, Samar	D	3/3		0	0		255 0	0	0	3/0	
	,	GK	3/3 4/3	0	0	0	3/3 4/3	315 0	0	0	3/0 4	
LLL.	Hancuff, Hensley	D	4/3 1/1	0 0	0	1	4/3 1/1	90 0	0	1	4 1/0	
	Hansen, Tori Hasenauer, Zoe	M	2/1	0	0	0	2/1	61 0	0	0	2/0	
			2/2	0	0	0	2/2	180 0	0	0	2/0	
R	Heredia-Beltran, Dilary Hiatt, Cassandra	г D	3/2	0	0	0	3/2	199 0	0	0	3/0	
9	,	D	2/2	0	0	0	2/2		0	0	2/0	
	Holmes, Shae	D	2/2	0	0	0	2/2	180 0 180 0	0	0	2/0	
	Hunter, Smith	F	2/2 5/3	0	1	0	5/3		1	0	2/0 5/0	
	Jarrett, Rebecca	М	4/3	0	0	0	4/3	271 0 315 0	0	0	4/0	
	Jones, Sophia	GK	4/3 1/1	0	0	0		45 0	0	0	4/0	
	Justus, Mia		6/4	1	0	0	1/1 6/4	411 1	0	0		
\geq	Kroeger, Samantha	г М	6/4 2/1	0	0	0	6/4 2/1	81 0	0	0	6/1 2/0	
	Lockwood, Avery	GK	2/1 2/1	0	0	0	2/1 2/1	135 0	0	0	2/0	
- Jahl	Mackiewicz, Halle	D		0	0	0	4/4		0	0	2 4/0	
	Martinez, Brianna	D	4/4 2/2	0	0	0		315 0 180 0	0	0	2/0	
	Mason, Emily	M	1/0	0	0	0	2/2 1/0	30 0	0	0	1/0	
	Mathews, Emily Maurer, Natalie	D	2/1	0	0	0	2/1	135 0	0	0	2/0	
Z	McClelland, Meagan		3/2	0	0	0	3/2	135 0 180 0	0	0	3	
	McMahon, Quincy	D	2/2	0	0	0	2/2	161 0	0	0	2/0	
E.	Menti, Sally	D	2/2	0	0	0	2/2	82 0	0	0	2/0	
	Meza, Samantha	F	7/5	1	0	0	7/5	441 1	0	0	7/1	
2	Minniss, Mykiaa	D	1/1	0	0	0	1/1	90 0	0	0	1/0	
0	Morris, Makenna	D	7/6	1	2	0	7/6	512 1	2	0	7/1	
	Nasello, Sydney	F	2/2	0	0	0	2/2	152 0	0	0	2/0	
	Nighswonger, Jenna		4/4	1	0	0	4/4	296 1	0	0	4/1	
	Nguyen, Amber	M	1/0	0	0	0	1/0	31 0	0	0	1/0	
	Ordonez, Diana	F	2/0	0	0	0	2/0	61 0	0	0	2/0	
2	Perez, Madison	D	1/1	0	0	0	1/1	45 0	0	0	1/0	
	Pinto, Brianna	M	7/6	1	0	0	7/6	569 1	0	0	32/4	
	Podojil. Anna	F	2/2	0	0	0	2/2	180 0	0	0	2/0	
N	Richardson, Hannah		2/2	0	0	0	2/2	35 0	0	0	2/0	
6	Rodman, Trinity	F	2/2	1	0	0	2/2	180 1	0	0	2/0	
Ň	Rouse, Elaine	D	1/1	0	0	0	1/1	45 0	0	0	1/0	
	Schrotenboer, Bria	D	4/3	0	0	0	4/3	326 0	0	0	4/0	
	Simmons, Sydney	M	1/0	0	0	0	1/0	16 0	0	0	1/0	
Q	Spaanstra, Alexa	F	9/8	1	1	0	9/8	647 1	1	0	13/2	
2	Staude, Natalia	D	4/2	0	0	1	4/2	189 0	0	1	4/0	
2	Trevithick, Kali	M	1/0	0	0	0	1/0	19 0	0	0	1/0	
U	Tolentino, Paige	D	2/1	0	0	0	2/1	70 0	0	0	2/0	
c	Turner, Reilyn	F	4/2	2	0	0	4/2	228 2	0	0	4/2	
	Wheeler, Astrid	M	6/4	0	0	0	6/4	363 0	0	0	6/0	(cont.)
			5, .		-	J.	57.	200 0	5	~	0,0	,00.11.7

۲

201	9 Overal	I Stat	ts		2019 In	Career U-20				
Pos.	GP/GS	G	Α	Y/R	GP/GS	Min	G	Α	Y/R	Caps/Goals
D	2/2	0	0	0	2/2	180	0	0	0	2/0
F	4/4	2	0	0	4/4	271	2	0	0	4/2
Μ	5/3	0	0	0	5/3	218	0	0	0	5/0
Μ	1/1	0	0	0	1/1	90	0	0	0	1/0
		0					0			
	13/13	18	8	3/0	13/13	1,170	18	8	3/0	
	13/13	20	5	7/0	13/13	1,170	20	5	7/0	
	Pos. D F M	Pos. GP/GS D 2/2 F 4/4 M 5/3 M 1/1	Pos. GP/GS G D 2/2 0 F 4/4 2 M 5/3 0 M 1/1 0 0 1/1 1	D 2/2 0 0 F 4/4 2 0 M 5/3 0 0 M 1/1 0 0 0 13/13 18 8	Pos. GP/GS G A Y/R D 2/2 0 0 0 F 4/4 2 0 0 M 5/3 0 0 0 M 1/1 0 0 0 Image: 13/13 18 8 3/0	Pos. GP/GS G A Y/R GP/GS D 2/2 0 0 0 2/2 F 4/4 2 0 0 4/4 M 5/3 0 0 0 5/3 M 1/1 0 0 0 1/1 0 1 1 1 1 1 1	Pos. GP/GS G A Y/R GP/GS Min D 2/2 0 0 0 2/2 180 F 4/4 2 0 0 4/4 271 M 5/3 0 0 0 5/3 218 M 1/1 0 0 0 1/1 90 0 13/13 18 8 3/0 13/13 1,170	Pos. GP/GS G A Y/R GP/GS Min G D 2/2 0 0 0 2/2 180 0 F 4/4 2 0 0 4/4 271 2 M 5/3 0 0 0 5/3 218 0 M 1/1 0 0 0 1/1 90 0 Image: 13/13 18 8 3/0 13/13 1,170 18	Pos. GP/GS G A Y/R GP/GS Min G A D 2/2 0 0 0 2/2 180 0 0 F 4/4 2 0 0 4/4 271 2 0 M 5/3 0 0 0 5/3 218 0 0 M 1/1 0 0 0 1/1 90 0 0 Image: Note the system of t	Pos. GP/GS G A Y/R GP/GS Min G A Y/R D 2/2 0 0 0 2/2 180 0 0 0 F 4/4 2 0 0 4/4 271 2 0 0 M 5/3 0 0 0 5/3 218 0 0 0 M 1/1 0 0 0 1/1 90 0 0 0 Image: The state of the stat

GOALKEEPING STATISTICS

	2019 Overall Stats						20	2019 International Stats									Career U-20			
GP/GS W L T GF GA SO*							GP	/GS	Min	W	L	Т	GF	GA	S0 *	GAA	W	L	Т	
Anderson, Angelina	1/1	0	1	0	0	2	0	1/	1	90	0	1	0	0	2	0	2.00	0	1	0
Dickey, Claudia	0/0	0	0	0	0	0	0	0/0)	0	0	0	0	0	0	0		0	0	0
Dohle, Julia	6/5	3	3	0	10	10	0	6/	5	405	3	3	0	10	10	0	2.22	3	3	0
Hancuff, Hensley	4/3	1	2	0	6	5	1	4/3	3	315	1	2	0	6	5	1	1.43	1	2	0
Justus, Mia	1/1	0	0	0	0	1	0	1/	1	45	0	0	0	0	1	0	2.00	0	0	0
Mackiewicz, Halle	2/1	1	1	0	2	1	0	2/	1	135	1	1	0	2	1	0	0.67	1	1	0
McClelland, Meagan	3/2	0	0	1	0	1	1	3/2	2	180	0	0	1	0	1	1	0.50	0	0	1
TOTAL Opponents	13/13 13/13	-	7 5	1 1		20 18	2 2			1,170 1,170						-	1.54 1.38			

*Not including two shared shutouts (Dohle/Hancuff, 3/5; Dohle/McClelland, 6/14)

2019 U.S. UNDER-20 WNT RESULTS

Overall Record: 5-7-1 (GF: 18, GA: 20) U-20 International Record: 5-7-1 (GF: 18, GA: 20)

Date	Opponent	Result	Goalscorers	Location
Dec. 7, 2018	France U-20 N	1-2 L	Kroeger	Lakewood Ranch, Fla.
Dec. 9, 2018	China PR U-20 N	1-0 W	Cook	Lakewood Ranch, Fla.
March 1	Germany U-20 LM	2-3 L	Meza, Canniff	La Manga, Spain
March 3	France U-20 LM	2-3 L	D'Aquila, Dyke	La Manga, Spain
March 5	Sweden U-20 LM	4-0 W	Bell, Yates, Morris, Doms	La Manga, Spain
June 14	Germany U-20	1-0 W	Bebar	Fairfax, Va.
June 16	Germany U-20	1-3 L	Pinto	Fairfax, Va.
Aug. 28	Japan U-20	1-2 L	Turner	Chula Vista, Calif.
Aug. 31	Japan U-20	1-0 W	Turner	Chula Vista, Calif.
Dec. 11	France U-20 NN	0-2 L	_	Lakewood Ranch, Fla.
Dec. 11	Brazil U-20 NN	2-4 L	Yates, Nighswonger	Lakewood Ranch, Fla.
Dec. 13	Brazil U-20 NN	0-0 T	-	Lakewood Ranch, Fla.
Dec. 13	France U-20 NN	2-1 W	Spaanstra, Rodman	Lakewood Ranch, Fla.

Goal Scorers: Reilyn Turner (2), Summer Yates (2), Maycee Bell, Hannah Bebar, Jordan Canniff, Isabella Cook, Isabella D'Aquila, Maya Doms, Coriana Dyke, Samantha Kroeger, Samantha Meza, Makenna Morris, Jenna Nighswonger, Brianna Pinto, Trinity Rodman, Alexa Spaanstra

N – 2018 Women's Nike International Friendlies
 LM – La Manga Tournament
 NN – 2019 Nike International Friendlies

*

2020 U-20 USWNT PLAYER POOL - 00s

۲

Following is the current player pool for the U-20 USWNT. This is the primary pool of players that will be used by U-20 Women's National Team head coach Laura Harvey and her coaching staff for training camps and matches in 2020 as the team prepares for qualifying for the 2020 FIFA U-20 Women's World Cup. Players born on or after January 1, 2000, are eligible for the 2020 V-20 WWC. The pool is constantly evolving, with new players being added and called up. Members of U-20 pool may be called up to the U-23 pool or the full National Team and members of the U-17, U-18 and U-19 National Teams may be called-up to the U-20s. Members of the U-20 pool may sometimes also attend U-19 training camps.

,,			0 1 1		
Player	Pos.	Ht.	Birthdate	Hometown	Club / College
Bell, Maycee	D	5-11	09/18/00	Wichita, Kan.	UNC
Cox, Isabel	F	5-10	12/13/00	Greensboro, N.C.	UNC
Dickey, Claudia	GK	5-10	01/06/00	Charlotte, N.C.	UNC
Dorsey, Julia	D	5-7	08/08/00	Baltimore, Md.	UNC
Dyke, Coriana	Μ	5-7	09/22/00	Littleton, Colo.	Penn State
Girma, Naomi	D	5-5	06/14/00	San Jose, Calif.	Stanford
Hancuff, Hensley	GK	6-2	08/03/00	Edmond, Okla.	Clemson
Hasenauer, Zoe	Μ	5-6	01/13/00	Simi Valley, Calif.	Oregon
Hiatt, Cassandra	D	5-11	05/11/00	Parker, Colo.	Texas Tech
Hirst, Sophie	F	5-8	02/25/00	Seattle, Wash.	Harvard
Holmes, Shae	D	5-9	03/08/00	Highlands Ranch, Colo.	Washington
Jarrett, Rebecca	F	5-6	04/13/00	Clifton, N.J.	Virginia
Lockwood, Avery	Μ	5-5	09/07/00	Grand Rapids, Mich.	Indiana
Martinez, Brianna	Μ	5-7	04/22/00	Albuquerque, N.M.	Notre Dame
Maurer, Natalie	D	5-8	11/16/00	Richmond, Va.	Duke
McClelland, Meagan	GK	5-10	08/05/00	Kearny, N.J.	Rutgers
Meyer, Katie	GK	5-9	01/20/00	Newbury Park, Calif.	Stanford
Minniss, Mykiaa	D	5-8	06/11/00	Colorado Springs, Colo.	Washington State
Nasello, Sydney	F	5-3	04/14/00	Land O' Lakes, Fla.	South Florida
Nighswonger, Jenna	Μ	5-3	11/28/00	Huntington Beach, Calif.	Florida State
Pinto, Brianna	Μ	5-5	05/24/00	Durham, N.C.	UNC
Podojil, Anna	F	5-6	09/12/00	Cincinnati, Ohio	Arkansas
Richardson, Hannah	F	5-6	05/28/00	Bartlett, III.	Kentucky
Shamburger, Ella	D	5-6	01/18/00	Atlanta, Ga.	Vanderbilt
Smith, Sophia	F	5-6	08/10/00	Fort Collins, Colo.	Portland Thorns FC
Spaanstra, Alexa	D	5-5	02/01/00	Brighton, Mich.	Virginia
Trevithick, Kali	F	5-7	09/02/00	Temecula, Calif.	UCLA
Yates, Summer	Μ	5-4	06/17/00	Pasco, Wash.	Washington
Yoshida, Sakura	Μ	5-1	10/25/00	Redmond, Wash.	Oklahoma

FIFA U-20 WOMEN'S WORLD CHAMPIONSHIP REVIEW

The U.S. Under-19/U-20 Women's National Team has participated in all nine FIFA World Cups for this age group. The USA won the inaugural title in 2002 in Canada, finished third in 2004 in Thailand, took fourth in 2006 in Russia, reclaimed the crown in 2008 in Chile, got knocked out in the quarterfinal round in penalty kicks in Germany in 2010 and then rebounded to win its third title in 2012 in Japan. In 2014, the USA fell in penalty kicks in the quarterfinal and in 2016 returned to the semifinal round but would finish in fourth place. In 2018, the USA just missed out on the quarterfinals, finishing group play behind the eventual tournament champion and runner-up. In 2006, the competition moved to the Under-20 level, bringing it in line with the men's FIFA U-20 World Cup.

USA FALLS A GOAL SHORT OF ADVANCEMENT IN FRANCE (2018)

In 2018, the USA became one of four teams to qualify for all nine FIFA Women's World Cups at this level. Drawn into a group with the eventual tournament champion Japan and runner-up Spain, the USA fought until the end, but finished third in Group C and failed to reach the knockout round for the first time. After falling to Japan 1-0 on a long-range goal in its opening match, the USA rolled past Paraguay 6-0 to put itself in position to qualify with a victory in its final group stage match. While the U.S. fell behind early to Spain, the Americans roared back late to draw even at 2-2 but were unable to create a game-winner that would have clinched a spot in the quarterfinals.

In the tightly-contested opening match against Japan, both teams struggled to find their rhythms offensively. While the U.S. out-possessed and out-passed Japan, the Asian champion broke through in the 76th minute, as Honoka Hayashi unleashed a well-hit shot from distance that struck the underside of the crossbar and bounced into the net. Sparked by the deficit, the USA searched for an equalizer and produced a number of quality chances in the last 15 minutes. While Jaelin Howell put two dangerous headers on frame during the game's final stretch, the Japanese defense kept the U.S. off the board.

Needing a convincing result to keep its quarterfinal hopes alive, the U.S. delivered an emphatic victory against Paraguay in its second group stage match. With its attack in full force, the USA created chances early and often, outshooting Paraguay 27-7. Sophia Smith started things off for the U.S. in the 15th minute with a remarkable run through the Paraguayan defense and a nifty finish, while Savannah DeMelo opened the floodgates late in the first half, netting twice in five minutes. Ashley Sanchez added a goal on the other side of halftime, while Smith, who spent the afternoon running roughshod through the South American defense, bagged a brace in the 63rd. DeMelo capped off the scoring in the 78th to complete a hat trick, the USA's fourth in U-20 World Cup history, and a number of near-misses down the stretch could have made the score-line even more lopsided in a dominant showing.

The USA went into its final match against Spain needing a win to secure a spot in the knockout round. A misplayed clearance set Spain up for an early goal and La Roja doubled its lead off of a set piece just before halffime. Down 2-0, the U.S. rallied late in the second half, working to get back in the game during the final 20 minutes. After a number of dangerous forays into the Spanish final third, the USA finally broke through in the 82nd minute off of a free kick from Smith. Pressing for an equalizer, DeMelo added her fourth goal of the tournament in the 87th to draw the USA even, but the USA could not get another goal.

Seventh FIFA U-20 Women's World Cup - France '18

Date (Opponent	Result	U.S. Goals	Location Att	endance
Aug. 6	Japan	0-1 L	-	Stade Guy Piriou; Concarneau, France	2,332
Aug. 8	Paraguay	6-0 W	Smith (2), DeMelo (3), Sanchez	Stade Guy Piriou; Concarneau, France	2,117
Aug. 13 S	Spain	2-2 D	Smith, DeMelo	Stade du Clos Gastell; Dinan-Lehon, France	1,681
Champion	: Japan		Runner-Up: Spain	USA finish: Ninth	

MOST VALUABLE PLAYER Golden Ball: Patricia Guijarro (ESP) Silver Ball: Saori Takarada (JPN) Bronze Ball: Moeka Minami (JPN) TOP SCORER Golden Boot: Patricia Guijarro (ESP) Silver Boot: Georgia Stanway (ENG) Bronze Boot: Saori Takarada (JPN) TOP GOALKEEPER Sandy MacIver (ENG)

FIFA did not select an all-tournament team

CHARACTER, COMEBACKS AND SLIM MARGINS IN PAPUA NEW GUINEA (2016)

In 2016, the USA played in its eighth consecutive FIFA tournament at this level, winning the most difficult group in the competition by the slimmest of margins. Led by 2016 Olympian Mallory Pugh, who captained the U.S. team in the exotic locale of Papua New Guinea, the USA opened the tournament with a hard-fought 0-0 tie against a very talented France side that would go on to advance to the championship game. The USA then defeated New Zealand 3-1 on goals from Pugh, 17-year-old Ashley Sanchez (who became the first player to score in a U-17 and U-20 Women's World Cup in the same cycle) and substitute Ally Watt, who bagged an insurance score later in the match.

A wild dipping shot from distance (which was officially called an own goal as it hit off the post and then the hands of U.S. goalkeeper Casey Murphy) opened the scoring for Ghana in the final group match, but the USA promptly answered back as Pugh scored two minutes later. The eventual 1-1 draw with a tough, physical Ghana team tied the USA with France on every tie-breaker except the last one – Fair Play points – and with the USA receiving no yellow cards in group play while France received one, the Americans won the group and advanced to the quarterfinal against Mexico.

In that match, Mexico took the lead in the 64th minute on a well-struck free kick, forcing the USA to mount an epic comeback. Watt, playing the role of super sub once again, tied the game in the 81st minute off a superb pass from Sanchez. After some end-to-end play produced chances for both teams near the end of regulation, it was Sanchez who set up the game-winner three minutes into stoppage time with a brilliant dribble and pass from the right wing. She beat a defender around the corner, got to the end line and played a pass back on the ground that was dummied by Pugh and rolled to the crashing Kelcie Hedge, who had entered the game in the 68th minute. Near the right edge of the six-yard box, Hedge spun her first-time shot off the foot of a defender from about eight yards out and it settled into the lower left corner for the game-winner.

The tremendous talent and overall strength of the Asian teams was on display in the semifinal round. The USA met eventual champion Korea DPR in the semifinal and played an excellent first 30 minutes, but as the match wore on, the technical savvy and power of an organized Korea DPR team put the USA on its heels. In the 51st minute, the Koreans got their goal from the penalty spot after U.S. midfielder Katie Cousins was whistled for a handball while blocking a shot and Jon So Yon converted her spot kick.

The Americans kept fighting and, as they'd done all tournament, got a goal when they needed one. As the game entered the 89th minute, forward Jessie Scarpa cut back on her defender from the left wing and sent a cross into the penalty area for Pugh. She took a hard touch and it bounced off a defender, then back off Pugh, before a Korea defender made a poor clearance. Defender Natalie Jacobs came flying through to hit an athletic left-footed, first-time volley that looped into the right side of the net to tie the game.

Due to the cooling breaks and several injuries in the stifling heat, seven minutes of stoppage time were added to the end of the match that saw some wild end-to-end play. The USA was forced to play the last four minutes of stoppage time with 10 players when Watt, its fastest player, had to go out injured after the Americans had already made their three allowed substitutes in regulation. After the USA dodged a few quality scoring chances from Korea DPR in second half stoppage time, U.S. head coach Michelle French was able to utilize the new rule allowing for a fourth sub in overtime and sent on Courtney Peterson for Watt.

Korea DPR wasted no time going ahead, however, creating a very nice goal less than a minute into the first overtime. The USA tried to push for a second equalizer and battled with tremendous heart until the end, but a clearly fatigued U.S. team could not find the net again.

The USA expended a tremendous amount of energy in the tournament but still had enough left to hold a supremely talented Japan without a goal until the 87th minute in the Third-Place match. Murphy made several excellent saves down the stretch before Golden Boot winner Mami Ueno looped in the game-winner from the left side of the penalty box in the game's waning moments.

Although the USA did not get on the podium, the tournament did showcase some bright young stars, most notably Pugh, Sanchez and Murphy. At the time, the third-place match was just the second game the USA had lost in regulation time in its history at this tournament.

continued next page

Sixth FIFA U-20 Women's World Cup - Papua New Guinea '16

Opponent	Result	U.S. Goals	Location	Attendance	ł
France	0-0 T	_	Port Moresby, PNG	2,033	
New Zealand	3-1 W	Sanchez, Pugh, Watt	Port Moresby, PNG	2,399	-
Ghana	1-1 T	Pugh	Port Moresby, PNG	3,076	_
Mexico	2-1 W	Watt, Hedge	Port Moresby, PNG	4,245	
Korea DPR	1-2 L OT	Jacobs	Port Moresby, PNG	5,037	
Japan	0-1 L	_	Port Moresby, PNG	8,093	ī
Champion: Korea DPR		Runner-Up: France	USA finish: Fourth		2
UABLE PLAYER		TOP SCORER	TOP GOAL	EEPER	
	France New Zealand Ghana Mexico Korea DPR Japan Korea DPR	France0-0 TNew Zealand3-1 WGhana1-1 TMexico2-1 WKorea DPR1-2 L OTJapan0-1 L	France 0-0 T - New Zealand 3-1 W Sanchez, Pugh, Watt Ghana 1-1 T Pugh Mexico 2-1 W Watt, Hedge Korea DPR 1-2 L OT Jacobs Japan 0-1 L - Korea DPR Runner-Up: France	France0-0 T-Port Moresby, PNGNew Zealand3-1 WSanchez, Pugh, WattPort Moresby, PNGGhana1-1 TPughPort Moresby, PNGMexico2-1 WWatt, HedgePort Moresby, PNGKorea DPR1-2 L OTJacobsPort Moresby, PNGJapan0-1 L-Port Moresby, PNGKorea DPRRunner-Up: FranceUSA finish: Fourth	France0-0 T–Port Moresby, PNG2,033New Zealand3-1 WSanchez, Pugh, WattPort Moresby, PNG2,399Ghana1-1 TPughPort Moresby, PNG3,076Mexico2-1 WWatt, HedgePort Moresby, PNG4,245Korea DPR1-2 L OTJacobsPort Moresby, PNG5,037Japan0-1 L–Port Moresby, PNG8,093Korea DPRRunner-Up: FranceUSA finish: Fourth

Golden Ball: Hina Sugita (JPN) Silver Ball: Kim So-Hyang (PRK) Bronze Ball: Delphine Cascarino (FRA)

Runner-Up: France	USA finish: Fourth
TOP SCORER	TOP GOALKEEPER
Golden Boot: Mami Ueno (JPN) Mylene Chavas (FRA)
Silver Boot: Gabi Nunes (BRA)	
Bronze Boot: Stina Blacksteniu	is (SWE)

FIFA did not select an all-tournament team

THE PAIN OF PENALTIES, AGAIN (2014)

The 2014 FIFA U-20 Women's World cup opened with a rare meeting between the 2012 finalists. This time, Germany came out on top, scoring two second half goals to down the USA in the first game of Group B. The Americans rebounded with two wins by shutout over Brazil and China PR to earn second place in the group and a spot in the quarterfinal.

Forward Lindsey Horan, the first professional to represent the USA in the U-20 Women's World Cup, showed why she was one of the world's best young players, scoring three of the four goals over the final two group matches. Her goal against Brazil in a tremendously hard-fought match came with eight minutes left to play. Rose Lavelle added a clinching score against China during a 3-0 victory in Moncton.

The USA's first three games were played on artificial turf, but on grass in Toronto at BMO Field, the USA met the North Koreans in the quarterfinal, the same country it had beaten at this stage four years ago. This time the Koreans turned the tables in a competitive match that saw Makenzy Doniak open the scoring for the USA in just the sixth minute. North Korea tied the game on a penalty kick in the 65th minute and the teams played scoreless through the rest of regulation and overtime.

Unfortunately, the USA missed its first three penalty kick attempts. While Stephanie Amack converted on the fourth try, the Americans had dug themselves too deep a hole and the Koreans prevailed 3-1 in the shootout, sending the USA home before the semifinal for just the second time.

Through this tournament, the USA had only lost one knockout match in regulation time in the seven tournaments, that coming to Germany in the 2004 semifinal.

Fifth FIFA U-20 Women's World Championship - Canada '14

Date	Opponent	Result	
Aug. 5	Germany	0-2 L	
Aug. 8	Brazil	1-0 W	
Aug. 12	China PR	3-0 W	
Aug. 16	Korea DPR	1-1 T	
Champion: Germany			

Golden Ball: Asisat Oshoala (NGA)

Bronze Ball: Claire Lavogez (FRA)

Silver Ball: Griedge Mbock Bathy (FRA)

FIFA did not select an all-tournament team

MOST VALUABLE PLAYER

Horan (1-3 PKs) Doniak **Runner-Up: Nigeria** TOP SCORER

Golden Boot: Asisat Oshoala (NGA)

Silver Boot: Pauline Bremer (GER)

Bronze Boot: Sara Daebritz (GER)

U.S. Goals

Location Edmonton, Canada Edmonton, Canada Moncton, Canada Toronto, Canada USA finish: Fifth

> TOP GOALKEEPER Meike Kaemper (GER)

T Þ

2020_WNTmg001-308(6-24).indd 173

TOP OF THE PODIUM IN TOKYO (2012)

The 2012 FIFA U-20 Women's World Cup in Japan was a triumph of American spirit as well as Japanese character. The hosts organized a fantastic tournament on short notice after it was moved from Uzbekistan and then captured the attention of the nation with some tremendously attractive soccer played with unabashed joy. The Japanese fell to the powerful Germans in the semifinal (after giving up three goals inside of 20 minutes) while the USA defeated a talented Nigeria team to make the World Cup Final and then triumphed 1-0 on a goal from speedy attacker Kealia Ohai.

What made the USA's march to the tournament title even more special was the adversity the team faced in group play. After a convincing 4-0 opening game victory against Ghana, featuring a hat trick from Maya Hayes, the USA tied China PR 1-1 and then got smashed by Germany, 3-0.

Those results gave the Americans a remarkably tough road to the championship as they would have to defeat three group winners along the way. First up was a Korea DPR side that featured 10 players from its 2012 London Olympic Team. Seven North Koreans who played against the full U.S. Women's National Team at the Olympics during the USA's 1-0 group play victory at Old Trafford in Manchester, England, played against the U.S. U-20s in the quarterfinal, and the Koreans came into the game with a tournament-high 15 goals. The USA got a wonder-strike from distance from Vanessa DiBernardo and an overtime header from Chioma Ubogagu to earn the hard-fought 2-1 win and a berth to the semifinal against Nigeria, the country that had knocked the USA out of the U-20 World Cup two years earlier in the quarterfinal stage.

The Americans played a tremendous match against Nigeria in the 2-0 victory, getting a header goal from Morgan Brian and a strike off a beautiful run from Ohai. That victory earned the USA another shot at Germany, which made the championship game without allowing a goal in its previous five games of the tournament.

The USA ruined Germany's perfect record just before halftime as Crystal Dunn's dynamic run with the ball down the right flank in the 44th minute set up Ohai for what would be the game winner.

The USA played stout defense in the second half, led by center backs Cari Roccaro and Julie Johnston - who would win the Bronze Ball as the third best player in the tournament – and got several clutch saves from goalkeeper Bryane Heaberlin to earn the historic victory.

Third FIFA U-20 Women's World Cup - Japan '12

Date	Opponent	Result	U.S. Goals	Location	Attendance
Aug. 20	Ghana	4-0 W	Own goal, Hayes (3)	Hiroshima, Japan	2,582
Aug. 23	China	1-1 T	Hayes	Hiroshima, Japan	3,559
Aug. 27	Germany	0-3 L	_	Rifu, Japan	1,712
Aug. 31	Korea DPR	2-1 W (OT)	DiBernardo, Ubogagu	Saitama, Japan	6,284
Sept. 4	Nigeria	2-0 W	Brian, Ohai	Tokyo, Japan	28,306
Sept. 8	Germany	1-0 W	Ohai	Tokyo, Japan	31,114
Champion: USA		Runner-Up: Germany	USA finish: First		
MOST VALUABLE PLAYER			TOP SCORER		ALKEEPER
Golden Ball: Dzsenifer Marozsan (GER)			Golden Boot: Kim Un Hwa	a (PRK) Laura B	enkarth (GER)
Silver Ball: Hanae Shibata (JPN)			Silver Boot: Yoko Tanaka (JPN)	

FIFA did not select an all-tournament team

Bronze Ball: Julie Johnston (USA)

THE PAIN OF PENALTIES IN GERMANY (2010)

Bronze Boot: Lena Lotzen (GER)

If the 2010 FIFA U-20 Women's World Cup proved anything - besides Germany's dominance at home - it is that the African teams are getting stronger. The USA drew 1-1 with both African sides it faced and was knocked out of the tournament at the quarterfinal stage.

The USA started the tournament with a tie against a tough Ghana side, although the Americans had plenty of chances to win the game, firing 25 total shots with only Sydney Leroux finding the back of the net with 20 minutes left. The young Americans rebounded to defeat Switzerland, 5-0, in its second match as Leroux notched a hat trick, the first for an American woman in a Women's World Cup since 1991 and just the third-ever for a U.S. player.

The USA then faced the Korea Republic with the group title on the line and edged the talented Koreans, 1-0, as Leroux once again found the net. That set up a quarterfinal match with Nigeria, a physical side which somehow racked up 26 fouls (with four yellow cards) to the USA's five. The Americans scored early through Amber Brooks, but gave up a bomb from distance just 11 minutes from the end of the game. The USA once again had plenty of chances to win the game, including a few in overtime, but Nigeria managed to fire a remarkable 31 shots with U.S. goalkeeper Bianca Henninger making 14 saves.

The match went to penalty kicks and U.S. U-20 veterans Christine Nairn and Leroux missed the USA's first and fourth kicks, respectively, while Nigeria made all four, but not without controversy. Henninger twice saved the shot of Nigeria's third kicker, only to have both wiped away and ordered retaken by the referee. Nigeria finally tallied on its third chance.

Leroux's five goals, which won her the Bronze Shoe as the third-leading scorer in the tournament, combined with the five she scored in 2008 in Chile, gave her the most for a U.S. player in U-20 Women's World Cup history. Henninger, who gave up just two goals in the tournament, won the Golden Glove as the best goalkeeper in the competition.

Second FIFA U-20 Women's World Cup - Germany '10

Date	Opponent	Result
July 14	Ghana	1-1 T
July 17	Switzerland	5-0 W
July 21	Korea Rep.	1-0 W
July 25	Nigeria	1-1 T (2-4 pk)
Champion: Germany		

U.S. Goal Scorers Leroux K. Mewis, Leroux (3), Bywaters Leroux Brooks **Runner-Up: Nigeria**

Location	Attendance
Dresden, Germany	9,430
Dresden, Germany	17,234
Bielefeld, Germany	5,420
Augsburg, Germany	7,135
USA finish: Fifth	

MOST VALUABLE PLAYER Golden Ball: Alexandra Popp (GER) Silver Ball: Ji So Yun (KOR) Bronze Ball: Kim Kulig (GER)

TOP SCORER Golden Boot: Alexandra Popp (GER) Silver Boot: Ji So Yun (KOR) Bronze Boot: Sydney Leroux (USA)

TOP GOALKEEPER Bianca Henninger (USA)

FIFA did not select an all-tournament team

GLORY REGAINED IN CHILE (2008)

The 2008 U.S. Under-20 Women's World Cup Team put together one of the most complete performances ever for a U.S. team at a world championship event, scoring 12 goals while allowing just three on the way to a glorious 2-1 title game victory over defending U-20 world champions Korea DPR. The fans in Chile adopted the U.S. team during the tournament as the players had once-in-a-lifetime experiences during the first-ever FIFA Women's World Cup in South America.

Forwards Sydney Leroux and Alex Morgan had fantastic tournaments, accounting for nine of the USA's 12 goals. The USA took home an unprecedented amount of hardware as Leroux won the Golden Ball as the best player in the tournament and the Golden Shoe as the top scorer with five goals. Morgan, who scored four times, won the Silver Ball and the Bronze Shoe while goalkeeper Alyssa Naeher, who allowed just one goal over the five brilliant matches in which she played, took home the Golden Glove. The USA also won the FIFA Fair Play Award.

The U.S. started off with two convincing 3-0 wins over France and Argentina. With the top spot in the group locked up after just two matches, DiCicco played numerous reserves in the third group game against China PR, a 2-0 loss.

The Americans rolled to a 3-0 win against England in the quarterfinal as captain Keelin Winters scored on a fantastic header to get things started. The Americans then out-battled the Germans, getting an own goal on a cross from Nikki Washington as well as a hustling slide from Leroux.

The win set up a championship game meeting with Korea DPR. Leroux scored a fantastic goal from distance in the 23rd minute and Morgan added another brilliant long-range strike just before halftime that goes down as one of the greatest ever goals for a U.S. player in a world championship final. The dangerous Koreans attacked with fervor, but the U.S. defense stayed strong, led by center backs Nikki Marshall and Lauren Fowlkes. The Asian champions did pull a goal back in the second minute of second half stoppage time, but the Americans would lift the trophy in front of an appreciative crowd in Santiago.

First FIFA U-20 Women's World Cup - Chile '08

Date	Opponent	Result	
Nov. 19	France	3-0 W	
Nov. 23	Argentina	3-0 W	
Nov. 26	China PR	0-2 L	
Nov. 30	England	3-0 W	
Dec. 4	Germany	1-0 W	
Dec. 7	Korea DPR	2-1 W	
Champion: USA			

MOST VALUABLE PLAYER Golden Ball: Sydney Leroux (USA) Silver Ball: Alex Morgan (USA) Bronze Ball: Eugenie Le Sommer (FRA) Morgan, Leroux (2) Edwards, Morgan (2) Winters, Leroux (2) Own Goal Leroux, Morgan Runner-Up: Korea DPR

U.S. Goals

TOP SCORER Golden Boot: Sydney Leroux (USA) Silver Boot: Ri Ye Gyong (PRK) Bronze Boot: Alex Morgan (USA)

Location	Attendance
Chillan, Chile	4,300
Chillan, Chile	7,590
Temuco, Chile	18,125
Chillan, Chile	11,080
Coquimbo, Chile	15,548
Santiago, Chile	12,000
USA finish: First	

TOP GOALKEEPER Golden Glove: Alyssa Naeher (USA) 7/5





UNFORTUNATE FOURTH IN RUSSIA (2006)

The USA's 2006 U-20 team disappointed in its results at the world championship in Russia, taking fourth and becoming the first U.S. women's team to finish out of the top three at a FIFA world championship. The U.S. team had played 50 matches against national teams, colleges and women's clubs in 2006 leading into the world championship and had never failed to score at least one goal, but somehow could not muster one in the semifinal or third place match, which both went to penalty kicks. The U.S. team had kicks to win both games only to miss, and then miss the next as well.

In group play, the USA struggled a bit early as U.S. head coach Tim Schulz utilized his entire roster. The U.S. U-20s opened the tournament with a 2-1 win over minnow DR Congo. The young Americans then defeated Argentina 4-1 in a match that could easily have seen more U.S. goals, but put together a quality performance in the final first round match to defeat France 1-0 on a goal from Jessica Rostedt.

In the quarterfinal round, the USA looked to be the favorite after trouncing defending champion Germany 4-1 as Danesha Adams scored twice, but then came the scoreless semifinal and third-place match against China PR and Brazil, respectively, and the painful penalty kick shootouts.

Standouts on the U.S. team included Adams, a midfielder/forward, who won the Bronze Ball as the third best player in the tournament, as well as goalkeeper Val Henderson and midfielder Amanda Poach, who along with Adams made the All-Tournament Team. Flank defender Tobin Heath and flank midfielder Kelley O'Hara (two goals) also had fine tournaments for the USA.

This U.S. team featured several players with bright futures on the full National Team, including forwards Amy Rodriguez (who scored twice in her second youth world championship), Lauren Cheney, Heath and Stephanie Lopez.

Rostedt, Adams, Long, Nogueira

O'Hara, Adams (2), Rodriguez

Third FIFA U-20 Women's World Championship - Russia '06

U.S. Goals

Rostedt

(4-5 in PKs)

(5-6 in PKs)

O'Hara, Rodriguez

Runner-Up: China PR

Result

2-1 W

4-1 W

1-0 W

4-1 W

0-0 T

0-0 T

Date	Opponent
Aug. 18	DR Congo
Aug. 21	Argentina
Aug. 24	France
Aug. 27	Germany
Aug. 31	China PR
Sept. 3	Brazil
Champion: H	(orea DPR

MOST VALUABLE PLAYER Golden Ball: Ma Xiaoxu (China PR) Silver Ball: Zhang Yanru (China PR) Bronze Ball: Danesha Adams (USA) TOP SCORER Golden Boot: Ma Xiaoxu (China PR) Silver Boot: Kim Song Hui (Korea DPR) Bronze Boot: Anna Blaesse (Germany)

Location

Moscow, Russia

Moscow, Russia

Moscow, Russia

Moscow, Russia

Moscow, Russia

USA finish: Fourth

St. Petersburg, Russia

Attendance

300

200

300

750

1,000

8.500

ALL-TOURNAMENT TEAM

Goalkeepers: Zhang Yanru (CHN), Val Henderson (USA) – Defenders: Daiane (BRA), Coralie Ducher (FRA), Babett Peter (GER), Hong Myong Gum (PRK), Ri Jin Ok (PRK), Ri Un Hyang (PRK) – Midfielders: Collette McCallum (AUS), Cynthia Uwak (NGA), Celia Okoyino Da Mbabi (GER), Kim Kyong Hwa (PRK), Kim Chun Hui (PRK), Amanda Poach (USA) – Forwards: Fabiana (BRA), Ma Xiaoxu (CHN), Armandine Henry (FRA), Rita Chikwelu (NGA), Kil Son Hui (PRK), Elana Danilova (RUS), Danesha Adams (USA)

TAKING THIRD IN THAILAND (2004)

The 2004 U.S. U-19 Women's National Team was going to be hard-pressed to live up to the standards set by the 2002 squad, which won the first-ever world youth championship for women while rolling over the competition in Canada, but amazingly, they almost did. Featuring four players from the 2002 squad, the 2004 team in Thailand put on one of the finest displays of soccer ever seen by a U.S. team in a world championship to win a difficult Group C that featured Asian champion Korea Republic, European champion Spain and Russia.

The USA opened the tournament with a 3-0 victory over Korea Republic, scored in just the second minute in a 4-1 victory over Russia and finished group play with a highly professional 1-0 win over Spain as Jessica Rostedt provided the lone goal. The USA dominated Australia 2-0 in the quarterfinals as Angie Woznuk came off the bench to help create both goals, but ran into a wall in the always tough and talented Germans in the semifinal and fell 3-1 to end its dreams of a second world youth title. The young U.S. team rebounded remarkably well in the Third-Place match, taking out Brazil 3-0 despite the South Americans featuring the virtuoso attacking duo of Marta and Cristiane from their silver-medal winning team at the 2004 Olympics.

It was a breakout tournament for Woznuk, the USA's dynamic attacking midfielder, who won the Silver Ball as the second Most Valuable Player and the Bronze Boot as the third-leading scorer in the competition despite battling a foot injury throughout. A new wave of talented American strikers also emerged as 17-year-old Amy Rodriguez scored



two goals while 18-year-old Rostedt and 19-year-old Megan Rapinoe scored three goals each.

Like she did for the 2002 U-19 squad, goalkeeper Ashlyn Harris played every minute and was once again stellar, sealing her status as one of the top young goalkeepers in the world. Harris earned All-Tournament recognition along with Woznuk and center-back Becky Sauerbrunn, who teamed with Rachel Buehler to form a bruising partnership in the middle of the U.S. back line. Left back Stephanie Lopez also showed signs of future U.S. stardom while the USA was awarded the FIFA Fair Play Award, getting just two yellow cards in the tournament.

Second FIFA U-19 Women's World Championship - Thailand '04

Date	Opponent	Result	U.S. Goal Scorers	Location	Attendance	
Nov. 11	Korea Rep.	3-0 W	Woznuk, Rodriguez, Gray	Phuket, Thailand	9,900	
Nov. 14	Russia	4-1 W	Woznuk, Rostedt (2), Rapinoe	Phuket, Thailand	8,500	
Nov. 18	Spain	1-0 W	Rostedt	Phuket, Thailand	9,500	
Nov. 21	Australia	2-0 W	Rodriguez, Rapinoe	Chiang Mai, Thailand	8,280	
Nov. 24	Germany	1-3 L	Own Goal	Bangkok, Thailand	10,500	
Nov. 27	Brazil	3-0 W	Hanks, Rapinoe, Woznuk	Bangkok, Thailand	23,000	
Champion: Germany			Runner-Up: China PR	USA finish: Third		
MOST VALUABLE PLAYER			TOP SCORER			

Golden Ball: Marta (Brazil) Silver Ball: Angie Woznuk (USA) Bronze Ball: Anja Mittag (Germany) TOP SCORER Golden Boot: Brittany Timko (Canada) Silver Boot: Anja Mittag (Germany) Bronze Boot: Angie Woznuk (USA)

ALL-TOURNAMENT TEAM

Goalkeepers: Elvira Todua (Russia), Ashlyn Harris (USA) – Defenders: Kun Wang (China PR), Akudo Sabi (Nigeria), Elena Semenchenko (Russia), Supaphon Kaeobaen (Thailand), Becky Sauerbrunn (USA) – Midfielders: Marta (Brazil), Ying Zhang (China PR), Simone Laudehr (Germany), Patricia Hanebeck (Germany), Jang Mi Lee (Korea Republic), Svetlana Tsidikova (Russia), Angie Woznuk (USA) – Forwards: Cristiane (Brazil), Brittany Timko (Canada), Veronica Boquete (Spain), Anja Mittag (Germany)

HISTORIC WIN IN CANADA (2002)

In the first FIFA tournament for U-19s, under the most adverse conditions and on the biggest of stages, the U.S. Under-19 Women's National Team achieved one of the most historic victories in U.S. Soccer history, defeating host Canada 1-0 on Sept. 1, 2002, in front of 47,784 fans at Commonwealth Stadium in Edmonton, Alberta, to win the 2002 FIFA Under-19 Women's World Championship.

This unique group of teenagers represented the first young women in U.S. history with the opportunity to play in a sanctioned FIFA world championship. They embraced that challenge, played the semifinal and championship game in front of massive crowds and a world-wide TV audience, and came out champions, showing with unbridled emotion that all young girls in the United States could look forward to the chance to be a world champion as a youth player.

On the field, the young U.S. players had to maintain their composure in the championship game, played in front of a massive Canadian crowd, awash with red-and-white flags. Substitute Megan Kakadelas created the winning goal by curving a cross on the ground into the penalty area late in overtime. The ball was kept alive by a darting Heather O'Reilly, who crashed into a defender on a hard near post run. The ball squirted across the goalmouth to U.S. captain Lindsay Tarpley who pounded a shot into the net from close range to end the game.

With the win, the U-19s added another first to the glorious history of the U.S. Women's National Team program, which claimed the first Women's World Cup and the first Olympic gold medal for women's soccer. The USA rolled through group play, defeating England 5-1, Australia 4-0 and Chinese Taipei 6-0, before blasting Denmark 6-0 in the quarterfinal match. The USA fell behind 1-0 to Germany in the semifinal, before storming back to win 4-1 on two goals from Wilson, one from Tarpley and one from defender Jill Oakes.

Tarpley was awarded with the Bronze Boot as the third leading scorer in the tournament with six goals while Kelly Wilson earned the Silver Boot as the tournament's second-leading scorer with nine goals in just five games. Wilson also picked up the Bronze Ball as the third most valuable player in the tournament.

The victory was the end of a glorious two-year run to the tournament in which the first crop of U-19s went 21-1-1 in international competition and formed a family bond that carried them past an excellent and tough Canadian team, and their massive fan support, to the first-ever world championship for youth women.

"The journey not only made us better players, but it showed us that great things can be accomplished through hard work, love and belief," said Tarpley, who two years later would score for the USA in the Olympic gold medal match. "Over the last two years, we've had some amazing times on the soccer field, but it's the friendships we'll carry forever. I know we will look back at this 20 years from now with the same feelings for each other that we have now. We'll remember the day we became world champions together."

U.S. UNDER-20 WOMEN'S NATIONAL TEAM

۲

🗼 First FIFA U-19 Women's World Championship - Canada '02

*	Date Aug. 17 Aug. 19	Opponent England Australia	Result 5-1 W 4-0 W	U.S. Goal Scorers Tarpley, Osborne, O'Reilly, Wilson (2) Wilson (2), Osborne, O'Reilly	Location Victoria, B.C. Victoria, B.C.	Attendance 2,500 2,600
*	Aug. 19 Aug. 21	Chinese Taipei		Kakadelas, Tarpley (2), Buehler, Hanks, Ebner	Victoria, B.C.	2,800
*	Aug. 25 Aug. 29 Sept. 1 Champion	Germany Canada	6-0 W 4-1 W 1-0 W	O'Reil ^I ly (2), Wilson (3), Tarpley Tarpley, Wilson (2), Oakes Tarpley Runner-up: Canada	Victoria, B.C. Edmonton, Alberta Edmonton, Alberta USA finish: First	4,800 25,000 47,784
	MOOTVA					

MOST VALUABLE PLAYER Silver Ball: Marta (Brazil) Bronze Ball: Kelly Wilson (USA)

TOP SCORER Golden Ball: Christine Sinclair (Canada) Golden Boot: Christine Sinclair (Canada) Silver Boot: Kelly Wilson (USA) Bronze Boot: Lindsay Tarpley (USA)

ALL-TOURNAMENT TEAM

Goalkeepers: Miho Fukumoto (Japan), Erin McLeod (Canada) - Defenders: Candace Chapman (Canada), Daiane (Brazil), Jill Oakes (USA), Jessica Wright (England) - Midfielders: Linda Bresonik (Germany), Ifeanyi Chiejine (Nigeria), Daniela (Brazil), Carmelina Moscato (Canada), Johanna Rasmussen (Denmark) -Forwards: Marta (Brazil), Heather O'Reilly (USA), Christine Sinclair (Canada), Lindsay Tarpley (USA), Kelly Wilson (USA)



HISTORIC '02ers: The U.S. team that won the first FIFA youth tournament for women by capturing the 2002 Under-19 Women's World Cup title in Canada poses for a team photo outside the Nike World Headquarters in Beaverton, Ore.

U.S. UNDER-19 WOMEN'S NATIONAL TEAM

Head Coach: TBD Major Competition: None Eligibility: Players born on or after Jan. 1, 2001 Key Events: Domestic training camps, International Trip 2019 International Record: 0-0-0 (Overall Record: 0-0-0)

U.S. UNDER-19 WOMEN'S NATIONAL TEAM SUPPORTS U-20s

The U.S. Under-19 Women's National Team was re-instituted in 2015. Prior to that year, the last time U.S. Soccer had programming at the U-19 level was 2004, which was the year that the final FIFA Women's World Cup was held at the U-19 level before it moved to U-20 in 2006. Since then, the U-19 age level had basically been a part of the U-20s. In 2015, as part of an overall commitment to player development, new programs at the U-19 levels were started back up and U.S. Soccer now has a total of eight Youth National Teams for both its men's and women's programs: U-14, U-15, U-16, U-17, U-18, U-19, U-20 and U-23.

These additions create two separate programming tracks for even-birth-year players and odd-birth-year players, allowing for a more consistent approach toward development and additional opportunities for players to participate in National Team events and matches.

Although the U.S. Under-19 Women's National Team will never again compete for a world title, it has a rich history. In 2002, led by future Women's National Team stars Heather O'Reilly, Lindsey Tarpley and Lori Chalupny as well as numerous players who went on to successful professional and international careers, the U-19 USWNT won the first World Cup title for youth women in a tournament played in Canada. The final U.S. U-19 Women's World Cup Team, also featuring many players who would go on to successful careers, finished third at the 2004 FIFA U-19 Women's World Cup in Thailand.

Players from the pool for the U-19s will be brought to several training camps over the course of the year in order to expose more players of this age to the National Team camp environment as well as give activity to the younger group of players in the pool competing for spots on the FIFA U-20 Women's World Cup Team. The player pool is identified on a year-round basis, through U.S. Soccer Training Centers, club soccer, ODP interregional events and younger girls' National Team camps.

Camps are often scheduled to run concurrent with other YNT camps to give the players an opportunity to watch and play against older players and learn through those experiences.

Players in this year's group of U-19s are born on or after Jan. 1, 2001. Players age-eligible for the 2020 FIFA U-20 Women's World Cup are those born on or after Jan. 1, 2000.

180

U.S. UNDER-19 WOMEN'S NATIONAL TEAM

×

2020 U.S. UNDER-19 WNT PLAYER POOL - 01s

Following is the current player pool for the U.S. Under-19 Women's National Team. U.S. Soccer re-established this age group in 2015 after not having a U-19 WNT since 2004, which was the year of final U-19 Women's World Cup before FIFA changed to a U-20 event. This group of players will, for the most part, be used by the U-19 WNT head coach and coaching staff for training camps and matches in 2020. Players born in 2001. The pool is constantly evolving, with new players being added and called-up. In addition, members of the U-19 word cup to U-19 WNT camps and members of the U-17 and U-18 National Team pools may

Player Agresti, Mic Ahmadian, A Anderson, A Barry, Cathe Bebar, Hann Bethune, Cr Canniff, Jorc D'Aquila, Isi Dohle, Julia Doms, Maya Duong, Kate Fishel, Mia

be called-up to the U-19s.

	Pos.	Ht.	Birthdate	Hometown
ichela	D	5-7	07/24/01	Swampscott, Mass.
, Ainsley	Μ	5-3	11/20/01	Naperville, III.
Angelina	GK	6-0	03/22/01	Danville, Calif.
herine	F	6-0	12/16/01	Hingham, Mass.
nnah	Μ	5-4	09/05/01	Naperville, III.
Croix	F	5-3	03/14/01	Alpharetta, Ga.
ordan	Μ	5-2	07/27/01	California, Md.
Isabella	F	5-7	09/08/01	Mission Viejo, Calif.
ia	GK	6-0	02/06/01	Scarsdale, N.Y.
ya	Μ	5-5	05/11/01	Davis, Calif.
itelyn	Μ	5-4	03/27/01	Portland, Ore.
а	Μ	5-4	04/30/01	San Diego, Calif.
unshine	F	5-4	02/25/01	Wahiawa, Hawaii
ia	F	5-4	11/08/01	Fleming Island, Fla.
ohia	Μ	5-5	07/17/01	Menlo Park, Calif.
Payton	F	5-5	03/25/01	Douglas, Mass.
z, Halle	GK	5-11	09/24/01	Broomfield, Colo.
nantha	F	5-2	11/07/01	Dallas, Texas
Diana	F	5-11	09/26/01	Prosper, Texas
oer, Bria	D	5-10	02/28/01	Holland, Mich.
atalia	D	5-7	04/30/01	Marietta, Ga.
ennedy	D	5-4	03/08/01	Rossmoor, Calif.
Astrid	Μ	5-6	08/20/01	Atlanta, Ga.

02/11/01

Monrovia, Calif.

F

5-7

Club / College Boston College Eclipse Select SC California NEFC Eclipse Select SC USC Penn State Calif. Santa Clara Penn State Stanford Minnesota UCLA UCLA Fla. United Soccer Alliance Duke Penn State Real Colorado Solar SC Virginia Michigan State Virginia Stanford Concorde Fire SC Penn State

U.S. SOCCER 2020 WOMEN'S NATIONAL TEAM MEDIA G

U.S. UNDER-18 WOMEN'S NATIONAL TEAM

U.S. UNDER-18 WOMEN'S NATIONAL TEAM

Head Coach: TBD Major Competition: None Eligibility: Players born on or after Jan. 1, 2002 Key Events: Domestic training camps; International trip 2019 International Record: 1-0-1 (Overall record: 1-0-1)

U.S. UNDER-18 WOMEN'S NATIONAL TEAM BRIDGES GAP

In 2008, the U.S. Under-18 Women's National Team was reinstituted (after having existed from 1998-2001) to give international competition to players who have just finished a cycle with the U.S. U-17s but are a year away from the next U-20 cycle.

This year's group of players, primarily born in 2002, will likely have several domestic training camps and an international trip. Several of the U-18s may be called into U-19 or U-20 events as that group of players enters more intense preparations for the 2020 FIFA Under-20 Women's World Cup.

The U-18s are an important part of the U.S. Women's National Team program that now fields teams at the U-14, U-15, U-16, U-17, U-18, U-19, U-20, U-23 and full Women's National Team levels. The structure mirrors the men's side (which sends its U-23 team to the Olympics) and with the inception of the FIFA U-17 Women's World Cup in 2008, teams now compete every two years for FIFA U-17 and U-20 Women's World Cup titles.

The U-18 WNT provides a transition for a number of those players that could possibly make up the core of the team that would attempt to qualify for the following U-20 Women's World Cup or even contribute to the current cycle of U-20s. The U-18s also provide a proving ground for players in the U-20 pool who may be just below the core group training for the U-20 Women's World Cup, giving them an environment to show that they are worthy of being pulled back into the top tier of U-20s.

In 2019, the U-18s played just two international matches, both against England in England, winning one and tying one. In 2018, the U-18s played five international matches, once again all abroad, three during the La Manga Tournament in Spain and two in Switzerland. The USA went 1-1-3 in those games against top European sides.

In 2017, the U-18s played all six of its international matches abroad, traveling to England and to Australia. The USA defeated England while tying and beating Norway during its trip to England. In Canberra, the USA fell to the Canada U-20 WNT but beat Australia twice to finish with a 4-1-1 record.

In 2016, the U-18s had an excellent slate of international matches, playing games in Spain, England and Northern Ireland over the course of the year. The USA went 4-2-2 with wins against England U-19, Norway U-19, France U-19 and Northern Ireland U-19. The USA picked up draws against Denmark U-19 and England U-18. The only losses both came to England, to the U-18s and U-19s.

In 2015, the team had several domestic events and an international trip to play the Mexico U-20s while compiling a record of 3-1-2. In 2014, the team mostly had domestic events while compiling a 1-3-3 overall record, but did get in two valuable international trips, one to La Manga, Spain, for a tournament against older national teams and a trip to Mexico City for two games against the Mexico U-20s that produced a win and a draw.

In 2013, the team played a series of domestic matches, going 4-1-1 against colleges and women's clubs. In 2012, the squad had three training camps and compiled a record of 2-1-1, which included two matches against top Chinese women's club Shanghai FC.

In 2011, the squad went 3-1-1, including a victory over the German U-18s and a loss to the Japanese U-20s. In 2010, the squad went 4-2-2 and in 2009, head coach Dave Chesler led the team to a 4-0-3 record, which included a 5-1 victory against the Canada U-20 WNT.

Dean Duerst, who coached the U.S. U-17s in 2007, led the 2008 U-18s to a highly successful year, defeating three college teams and winning six games against European U-19 sides in Europe.

The U.S. U-18s had a nice run of success during the late 1990s, winning the 1999 Pan American Games in Canada and going 14-0-3 during the year. Shannon Cirovski, a veteran of the USA's 1991 FIFA Women's World Cup championship team, was the first coach of the U-18s in 1998 before then U.S. Women's National Team



۲

 \blacktriangleright assistant coach Jay Hoffman grabbed the reins and guided the team to Pan Am gold.

Chesler coached the U-18s in 2009 and 2010 and former Youth Women's National Teams Director April Heinrichs coached the team from 2011-2016, before Jaime Frias took over as the full-time head coach for 2017 and 2018. The squad did not have much programing in 2019 and in 2020 the team will be led by long-time college head coach Chris Petrucelli.

2020 U.S. UNDER-18 WNT PLAYER POOL - 02s

Following is the current player pool for the U.S. Under-18 Women's National Team. The U.S. U-18 head coach and coaching staff will, for the most part, use this pool of players for training camps and matches in 2020. Players in the U-18 player pool may be called into training camps with the U-19 or U-20 Women's National Team and are age-eligible for the next U-20 Women's World Cup, but this group of players will form the core of the team attempting to qualify for the 2022 FIFA U-20 Women's World Cup. The pool is constantly evolving, with new players being added and called-up. Players in this year's U-18 WNT player pool were born in 2002.

	Player	Pos.	Ht.	Birthdate	Hometown	Club
	Allen, Abby	D	5-9	02/26/02	Austin, Texas	Lonestar SC
	Boade, Margaret	М	5-8	07/03/02	Highlands Ranch, Colo.	Real Colorado
	Borchers, Abigail	F	5-5	03/06/02	Fresno, Calif.	San Jose Earthquakes
	Cooper, Michelle	F	5-3	12/04/02	Clarkston, Mich.	IMG Academy
	Crowder, Aislynn	М	5-6	04/18/02	Mililani, Hawaii	Hawaii Rush
	DellaPeruta, Talia	М	5-5	04/19/02	Cumming, Ga.	Köln (GER)
	Ellis, Jazlynn	F	5-9	03/06/02	Parker, Colo.	Real Colorado
	England, Cailey	М	5-5	03/12/02	Dripping Springs, Texas	Lonestar SC
Ľ	Fox, Taylor	GK	5-8	03/07/02	Titusville, Fla.	West Florida Flames
ī.	Freeman, Leah	GK	5-10	02/06/02	Berkeley, Calif.	Mustang SC
	Gonzalez, Alexa	М	5-3	11/20/02	Riverside, Calif.	Legends FC
5	Gowers, Kayleen	М	5-4	10/29/02	Los Altos, Calif.	San Jose Earthquakes
2	Graham, Margaret	Μ	5-8	07/10/02	Atlanta, Ga.	Tophat
	Griswold, Mollie	F	5-7	07/09/02	Gilbert, Ariz.	Arizona Arsenal SC
ī.	Guidry, Samar	D	5-5	01/18/02	McKinney, Texas	FC Dallas
i.	Harrison, Nya	D	5-4	11/09/02	San Diego, Calif.	San Diego Surf
	Heredia-Beltran, Dilary	F	5-6	09/09/02	Overland Park, Kan.	Sporting Blue Valley
	Hunter, Smith	D	5-8	01/04/02	Seattle, Wash.	Reign Academy
	Jones, Sydney	D	5-4	10/24/02	Hamilton, Ohio	Cincinnati Development Academy
i.	Justus, Mia	GK	5-9	09/03/02	North Brunswick, N.J.	IMG Academy
	Kroeger, Samantha	F	5-3	04/28/02	West Milford, N.J.	World Class FC
1	Lacey, Paige	F	5-6	11/10/02	Central Point, Ore.	Portland Thorns
	LaParl, Tabitha	D	5-7	11/03/02	Lakewood, Calif.	SoCal Blues SC
1	Loza, Isabel	D	5-2	04/29/02	La Mirada, Calif.	LAFC Slammers
	Mason, Emily	D	5-9	10/23/02	Flemington, N.J.	PDA
	Matthews, Emily	D	5-7	03/22/02	Macomb, Mich.	Nationals
	Means, Asha	F	5-7	11/14/02	Huntersville, N.C.	Charlotte SA
	McMahon, Quincy	F	5-7	09/26/02	Highlands Ranch, Colo.	Real Colorado
i.	Menti, Sally	М	5-7	03/10/02	Seattle, Wash.	Crossfire SC
	Migli, Olivia	F	5-4	01/23/02	Haymarket, Va.	FC Virginia
2	Misal, Emma	D	5-7	05/25/02	Mechanicsburg, Pa.	Penn Fusion SA
	Morris, Makenna	D	5-5	04/26/02	Germantown, Md.	Bethesda SC
	Nguyen, Amber	F	5-2	02/26/02	Snellville, Ga.	Tophat
	Perez, Madison	D	5-5	06/06/02	West Covina, Calif.	Legends FC
í.	Reeves, Karly	D	5-5	08/23/02	San Diego, Calif.	San Diego Surf
	Rodman, Trinity	F	5-7	05/20/02	Laguna Niguel, Calif.	SoCal Blues SC
	Rosenbaum, Michaela	М	5-2	09/24/02	Santa Rosa, Calif.	Star Academy
Į.	Simpson, Madeline	М	5-7	08/14/02	Atlanta, Ga.	Tophat
2	Skinner, Alia	GK	5-9	04/02/02	Fleming Island, Fla.	United Soccer Alliance
1	Theoret, Alexis	М	5-5	04/04/02	Oak Hill, Va.	FC Virginia
í	Tolentino, Paige	D	5-5	03/03/02	Pinehurst, N.C.	NC Courage
	Torbert, Dasia	D	5-8	01/17/02	Buford, Ga.	Tophat
ľ	Turner, Reilyn	F	5-9	10/18/02	Aliso Viejo, Calif.	SoCal Blues SC
í	Waesch, Hannah	M F	5-5 5-3	07/22/02	The Colony, Texas	Solar SC
í	Watkins, Grace		5-3 5-5	04/26/02	Manhattan Beach, Calif.	
	Yuasa, Aki	Μ	0-0	10/18/02	Charlotte, Vt.	GPS Vermont Synergy FC



U.S. UNDER-18 WOMEN'S NATIONAL TEAM

۲

2019 U.S. UNDER-18 WNT RESULTS

Overall Record: 1-0-1 (GF: 4, GA: 2) U-18 International Record: 1-0-1 (GF: 4, GA: 2)

Date	Opponent	Result	Goal Scorers	Location
Feb. 23	England U-17	2-2 T	Sentnor, Mathews	Bisham, England
Feb. 26	England U-17	2-0 W	Kroeger, Sentnor	Bisham, England

Goal Scorers: Allyson Sentnor (2), Samantha Kroeger, Emily Mathews

2019 U.S. UNDER-18 WNT STATISTICS

		2019 0	verall	Sta	ts	20	19 Intern	atio	nal s	Stats	Career U-18
Name	Pos.	GP/GS	G	Α	Y/R	GP/GS	Min	G	Α	Y/R	Caps/Goals
Allen, Abby	D	2/2	0	0	0	2/2	149	0	0	0	2/0
Bruster, Baleigh	D	1/1	0	0	0	1/1	41	0	0	0	1/0
Byars, Trinity	F	2/1	0	1	0	2/1	95	0	1	0	2/0
Cooper, Michelle	F	2/2	0	0	0	2/2	98	0	0	0	2/0
Crowder, Aislynn	Μ	2/1	0	0	0	2/1	71	0	0	0	2/0
Heredia-Beltran, Dilary	F	2/0	0	0	0	2/0	57	0	0	0	2/0
Hunter, Smith	D	2/2	0	0	0	2/2	180	0	0	0	2/0
Justus, Mia	GK	1/1	0	0	0	1/1	90	0	0	0	1
Kroeger, Samantha	Μ	2/1	1	1	0	2/1	90	1	1	0	2/1
Mathews, Emily	Μ	2/2	1	0	0	2/2	142	1	0	0	2/1
Menti, Sally	D	2/1	0	0	0	2/1	76	0	0	0	2/0
Missimo, Alexis	Μ	2/1	0	1	0	2/1	109	0	1	0	2/0
Nguyen, Amber	Μ	2/1	0	0	0	2/1	90	0	0	0	2/0
Oke, Ayooluwa	D	2/1	0	0	0	2/1	135	0	0	0	2/0
Perez, Madison	D	2/1	0	0	0	2/1	139	0	0	0	2/0
Purcell, Neeku	GK	1/1	0	0	0	1/1	90	0	0	0	1
Rodman, Trinity	F	2/1	0	0	0	2/1	90	0	0	0	2/0
Sentnor, Allyson	F	2/1	2	0	0	2/1	110	2	0	0	2/2
Theoret, Alexis	Μ	2/0	0	0	0	2/0	38	0	0	0	2/0
Turner, Reilyn	F	2/1	0	0	0	2/1	90	0	0	0	2/0
Own goal			0					0			
TOTAL Opponents		2/2 2/2	4 2	3 0	0/0 0/0	2/2 2/2	180 180	4 2	3 0	0/0 0/0	

GOALKEEPING STATISTICS

		2019 Overall Stats				2019 li	2019 International Stats						Career U-18						
	GP/GS	W	L	Т	GF	GA	S0*	GP/GS	Min	W	L	Т	GF	GA	SO	GAA	W	L	Т
Justus, Mia	1/1	0	0	1	2	2	0	1/1	90	0	0	1	2	2	0	2.00	0	0	1
Purcell, Neeku	1/1	1	0	0	2	0	1	1/1	90	1	0	0	2	0	1	0.00	1	0	0
TOTAL Opponents	2/2 2/2	•	-	•		2 4	•	2/2 2/2	180 180	-	-	-	-	_		1.00 2.00			

U.S. UNDER-17 WOMEN'S NATIONAL TEAM

184

V.S. UNDER-17

Head Coach: Tracey Kevins

Major Competition: 2020 FIFA U-17 Women's World Cup Eligibility: Players born on or after Jan. 1, 2003 Key Events: Concacaf World Cup qualifying; FIFA U-17 Women's World Cup, Domestic and international tournaments 2019 International Record: 9-1-1 (Overall Record: 9-1-1)

U.S. UNDER-17 WOMEN'S NATIONAL TEAM LOOKS TOWARD 2020 FIFA U-17 WOMEN'S WORLD CUP

The U.S. Under-17 Women's National Team will play its 18th full season of competition this year as it heads into 2020 with the goal of qualifying for the 2020 FIFA U-17 Women's World Cup in India. Players eligible for the next U-17 Women's World Cup must be born on or after Jan. 1, 2003.

U.S. Soccer first added the U-17 Women's National Team to its programming at the end of 2002. The U-17 program was initiated as U.S. Soccer felt it was vitally important to get more talented young players training with National Team coaches and with the best players in their age group. The philosophy for the U-17s is to accelerate the development of the USA's best young players and better prepare them for the game's highest levels through training with top players and international matches.

Starting in 2008, the age group got its own world championship, an exciting prospect for the young Americans who will get the chance to compete for their country in a Concacaf qualifying competition and then, potentially, the FIFA U-17 Women's World Cup.

HISTORY OF THE U.S. UNDER-17 WNT

In 2019, the U-17s had an excellent first year of the cycle, compiling a 9-1-1 record in international play, losing only to Spain in a back-and-forth 4-3 result and tying Germany. Along the way, the USA beat Mexico, Russia, Portugal, the Czech Republic, Belgium, China and Sweden. The U.S. players certainly got a taste for international travel, playing tournaments in Spain and the Czech Republic (both of which it won) and a friendly competition in Sweden. Thirteen different players scored for the USA in 2019, led by Allyson Sentnor, who was born in 2004 and had six international goals.. The U-17s scored multiple goals in 10 of its 11 games and three or more goals in nine of eleven.

In 2018, the U-17s had a stellar preparation period for the Women's World Cup, playing 18 international matches in four different countries before heading to Uruguay. The USA lost just one of those games while picking up victories against Venezuela, Argentina, Uruguay, Japan, Costa Rica, Bermuda, Canada, Haiti, Mexico and Colombia. The USA won all five games at an unusual Concacaf Women's U-17 Championship, beating Costa Rica in its first game in Nicaragua before the tournament was postponed due to civil unrest. The tournament resumed about six weeks later in Florida, and the USA took care of business, winning the group before defeating Haiti in the semifinal to qualify for Uruguay, and then defeated Mexico, 3-2, in the championship game to take the regional title. At the World Cup, the USA defeated Cameroon in the opening game, but then fell to youth powers Korea DPR and Germany and did not advance out of the group. Still, the USA went 15-3-3 during the year and 40 players got experience in international matches. Hawaiian forward Sunshine Fontes had a record-breaking year, pounding in 22 goals, most-ever for a female U.S. YNT player in a calendar year, and broke the U.S. record for most career international goals at the U-17 level with 24.

In 2017, the U-17s got off to an excellent start in the first year of the cycle, getting the chance to play 13 high-level international matches as part of its preparations for Concacaf qualifying. The USA went 9-1-3, defeating Mexico, England, Italy, Japan and Haiti, with its only loss coming to China PR in a wild 5-4 game in Weifang, China. The USA got to travel abroad three times, giving the young U.S. players valuable experience playing in difficult environments. Jordan Canniff (6 goals) and Maya Doms (5 goals) led the team in scoring. The USA allowed five goals in its one loss to China but allowed just six over the other 12 games.

In 2016, the U-17s compiled a record of 13-2-2 and won the Concacaf U-17 Women's Championship with a perfect 5-0-0 record, defeating Canada 5-0 in the semifinal to qualify for the U-17 Women's World Cup and then downed Mexico in the championship game, 2-1. The USA also won the U.S. Soccer NTC Invitational at the beginning of the year, defeating the England, Korea Republic and Japan U-17 teams. At the World Cup in Jordan, the USA started strong with a 6-1 win against Paraguay as Civanna Kuhlmann scored three goals, but then lost its final two group games 2-1 to Ghana and 3-2 to Japan, and did not advance to the quarterfinals. The losses were the first in the entire cycle for a team that came into the tournament unbeaten in international matches.

In 2015, the U-17s had an extensive schedule of domestic training camps and won the second annual NTC

U.S. UNDER-17 WOMEN'S NATIONAL TEAM Invitational in Carson, Calif., defeating the U-17 teams from Mexico, Canada and Japan. The year was used for growth and evaluation to prepare for the Concacaf U-17 Women's Championship at the beginning of 2016 that qualified three teams for the U-17 Women's World Cup in Jordan. The USA finished the year with a 9-0-1 In 2014, the U-17s were split as the 97s finished their cycle with three tremendous results at the NTC U-17 Women's Invitational where the USA defeated China, New Zealand and eventual U-17 Women's World Cup champion Japan to win the competition, while the 99s comprised the last three events of the year and logged two dominating victories over host Korea Republic during a trip to South Korea. The USA finished the year B.J. Snow was named the first full-time head coach for the U-17 program in January of 2013. The U-17s put together a quality series of results over the year, including two draws with Germany and two dominating wins against England, but a penalty kick loss in the semifinal of the Concacaf Women's U-17 Championship knocked the Americans out of the Women's World Cup despite outscoring its opponents at the tournament by a 26-1 margin. Amazingly, it was the second time in the program's history that a team had dominated at Concacaf qualifying and failed to reach the U-17 Women's World Cup due to a penalty kick loss. Still, the USA compiled a record of 9-1-5 and many talented young players who would have bright futures with older National the USA the first team ever to exit a FIFA women's tournament after the group stage while earning five points.

Teams emerged from this cycle. The U-17s had a successful year in 2012, going 19-1-4 overall and 13-0-4 in international matches, but learned how cruel the game can be, especially in a Women's World Cup, when the squad became the first U.S. women's team to fail to advance out of group play in a World Cup tournament. Despite not losing a match, the USA's 6-0 win against Gambia and draws with eventual finalists France (0-0) and Korea DPR (1-1) made

Still, 2012 saw the USA register wins against U-17 teams from Germany and China, U-19 teams from France and the Netherlands and a win against the full Slovenian Women's National Team. The USA also drew 0-0 with China's U-20s. The USA rolled through Concacaf qualifying while earning five shutouts, outscoring its opponents 26-0, including a hard-fought 1-0 victory against Canada to win the regional title in Guatemala. Summer Green led the USA in scoring with 16 goals, including 12 at qualifying, the most ever for an American player during a Concacaf qualifying event.

In 2011, Albertin Montoya took over the program and started building and also refining the player pool as he developed a team that played an attractive ball-possession attacking style. The young U.S. team went 1-1-2 in international matches, facing Germany and Japan twice each.

The U.S. U-17s had an odd year in 2010 as head coach Kazbek Tambi put together an incredibly talented group that outscored its opponents 38-0 at Concacaf Qualifying in Costa Rica, but fell in the all-important semifinal in penalty kicks to Canada to end its World Cup dreams.

The U-17s had a tremendous build-up schedule in place that included games against the Germany, Brazil and Japan U-17s, but one missed penalty kick rendered the preparation moot. The team nevertheless went 16-2-3 during 2010, including a 13-2-3 record in international play with its only losses coming to Japan three months after the disappointment at qualifying.

In 2009, the U-17s put together an overall record of 7-2-2, including 4-2-1 in international games, and ended the year with an impressive four-game sweep of the U-17 and/or U-20 sides from Chile, Argentina and Uruguay in Buenos Aires. The U.S. played three close matches with a German team one year older to start the year but tied once and lost twice at the event in Florida.

After coaching the U.S. U-16s in 2007, Tambi moved with the age group to U-17s in 2008 to prepare for qualifying for the historic 2008 FIFA U-17 Women's World Cup, the first of its kind for this age group. In 2008, the U-17s compiled a record of 19-3-2 and 11-2-1 in international matches while winning the Concacaf qualifying tournament in Trinidad & Tobago and came within minutes of winning the inaugural FIFA U-17 Women's World Cup, eventually falling 2-1 in overtime to Korea DPR.

In 2007, as this age group began its run to the 2008 FIFA U-17 Women's World Cup, the team went 9-1-0, defeating two college teams as well youth sides from Germany (U-17), Denmark (U-19), England (U-19), Argentina (U-20) and Uruguay (U-17). The only setback was a loss to the Argentina U-17s.

In 2006, the U-17s defeated and tied the Germany U-17s twice early in the year and then lost to two women's clubs before reeling off six straight wins including a 4-1 triumph against the Argentina U-20s. The only setback in international matches was a 2-1 loss to the full Argentina Women's National Team. In 2005, the U-17s defeated Germany's U-17s twice, and defeated Japan's U-18s, but struggled on a trip to Mexico where they lost to Mexico and Canada's U-20s and Mexico's U-18s.

In 2004, the U-17s defeated Canada's U-17s with a resounding 5-2 win and downed Germany's U-17s, 2-1. In 2003, the U.S. went undefeated in international matches, defeating Canada once and Germany twice. The U-17s also went undefeated against much older competition at the U.S. Soccer Festival in Houston, Texas. In fact, the only loss of the year came in a 4-3 shootout to the U.S. U-16 Girls in the first match of the year.

The U-17s played their first three matches in late November of 2002, two against older regional teams, and then won its first international 3-0 against Scotland in Boca Raton, Fla., on Nov. 30, 2002.

record.

with a 7-0-0 record.

186

×

Player

2020 U.S. UNDER-17 WNT PLAYER POOL - 03s

Following is the current player pool for the U.S. Under-17 Women's National Team. U.S. U-17 WNT head coach Tracey Kevins and coaching staff will, for the most part, use this pool of players for training camps and matches in 2020 in preparation for qualifying for the 2020 FIFA U-17 Women's World Cup. To be age-eligible for the FIFA U-17 Women's World Cup, players must have been born on or after Jan. 1, 2003. The pool is constantly evolving, with new players being added and called-up. Players from the U-16 Girls' National Team pool (04s) or U.S. Under-15 Girls' National Team (05s) may also be called to the U-17s.

CER 2020 WOMEN'S NATIONAL TEAM MEDIA

Albert, Korbin
Alvarez, Azul
Awujo, Simisola
Blackburn, Macy
Bond-Flasza, Noelle
Boone, Courtney
Brown, Allyson
Bruster, Baleigh
Byars, Trinity
Calzada, Carolyn
Colbert, Kayla
Colton, Emily
Coomans, Drew
Cooper, Nadia
Craig, Haley
Denigan, Summer
Fgizii, Emma
Egizii, Emma Fisher, Sophia
Fung, Tatiana
Gleason, Riley
Gunnarson, Jordyn
Horton, Amelia
Jackson, Simone
Karich, Annie
Kitahata, Andrea
Lageyre, Carina
Lema, Karlie
Lynch, Devin
Manrique, Arianna
Master, Josephine
McConnell, Aiden
Missimo, Alexis
Molina, Olivia
Mooney, Madeline
Oke, Ayooluwa
O'Malley, Shea
O'Malley, Shea Pagador, Kellie
Purcell, Neeku
Reale, Lilly
Sember, Bella
Shimkin, Jillian
Stadeker, Alyssa
St. George, Layne
Suliafu, Kolo
Walters, Farrah
White, Amelia

M 5-7 10/13/03 Grayslake, I GK 5-9 03/24/03 Austin, Texa M 5-9 09/23/03 Atlanta, Ga.	is
D 5-7 04/07/03 Forth Worth M 5-8 08/14/03 Laguna Nig D 5-7 04/04/03 West Covina D 5-6 10/09/03 Wheaton, II	uel, Calif. a, Calif.
D 5-6 10/09/03 Wheaton, II D 5-8 01/04/03 Smyrna, Ga F 5-5 01/29/03 Richardson, D 5-9 03/06/03 Buford, Ga.	Texas
D 5-2 01/11/03 R. Cucamor M 5-4 06/23/03 Carlsbad, C. F 5-3 10/06/03 Long Beach	nga, Calif. alif
GK 5-7 01/19/03 Resse, Texa GK 5-10 02/07/03 Dexter, Micl M 5-3 12/09/03 Union, Ky.	h.
M 5-1 03/06/03 Downey, Cal M 5-6 02/01/03 Scottsdale, M 5-3 02/10/03 Fullerton, C	Ariz. alif.
M 5-7 08/20/03 Mission Vie GK 6-0 05/13/03 McKinney, F 5-3 07/08/03 Olathe, Kan F 5-5 01/28/03 Redondo Be	Texas
M 5-9 10/26/03 Hillsboroug D 5-7 01/01/03 Hillsboroug M 5-8 11/01/03 Weston, Fla	alif. h, Calif.
F 5-10 06/29/03 Morgan Hill M 5-8 12/04/03 Naperville, F 5-6 01/21/03 Buford, Ga.	, Calif. III.
F 5-6 09/15/03 Newport Be D 5-7 02/01/03 Dexter, Micl M 5-7 01/30/03 Southlake,	h. Texas
GK 5-7 06/07/03 Burlingame D 5-7 03/11/20 Seattle, Wa: D 5-4 04/05/03 Lawrencevil D 5-6 07/23/03 Cary, N.C.	sh.
D 5-6 07/25/05 Carly, N.C. D 5-7 04/09/03 Roseville, C GK 5-9 10/07/03 Seattle, Wa: D 5-8 08/12/03 Hingham, M	sh.
M 5-7 09/10/03 Centerport, M 5-2 02/21/03 Rockville (c D 5-5 03/19/03 Smyrna, Ga	N.Y. entre, N.Y.
D 5-6 06/15/03 Seattle, Wa: D 5-5 12/08/03 Victorville, (F 5-5 11/12/03 Scottsdale, F 5-3 06/17/03 Fort Wayne,	sh. Calif. Ariz.

Club Eclipse Select SC Lonestar SC Tophat Solar FC OC Surf Legends FC Sockers FC Tophat Solar SC Tophat Legends FC City SC Carlsbad Beach FC Challenge SC Michigan Jaguars Cincinnati DA Beach FC San Jose Earthquakes Legends FC SoCal Blues SC FC Dallas Sporting Blue Valley Beach FC Beach FC San Jose Earthquakes Weston FC MVLA SC Sockers FC Tophat SoCal Blues SC Michigan Hawks Solar SC San Jose Earthquakes Reign Academy Tophat NC Courage Placer United SC Reign Academy South Shore Select Met Oval Boys Sky Blue NYSC Tophat Reign Academy SoCal Blues SC SC del Sol Fort Wayne United

U.S. UNDER-17 WOMEN'S NATIONAL TEAM

TRACEY KEVINS

Head Coach: U.S. Under-17 Women's National Team Born: September 23, 1974, in London, England Hometown: London, England



187

Tracey Kevins joined U.S. Soccer full-time in June of 2017 as the head coach for the U.S. Under-15 Girls' National Team and transitioned to the head coach of the U-17 WNT in 2019 with the task of qualifying the team for the 2020 FIFA U-17 Women's World Cup.

Kevins came to U.S. Soccer from the Seattle Reign in the NWSL where she served as an assistant coach for a season and a half before joining U.S. Soccer. With the Reign, in addition to her coaching and scouting duties for the NWSL squad, she was also the Technical Director for the Seattle Reign Academy where she was responsible for overseeing five head coaches and their teams.

Kevins will work closely with the U.S. Under-16 and Under-15 Girls' National Team head coaches to maximize the development, evaluation and movement of players between the age groups for training camps and matches during the World Cup cycle.

Since 2013, Kevins has been coaching at the U.S. Soccer Training Centers, first in the Los Angeles area and then in the northwest, helping to identify and assess players for potential call-ups to the USA's Youth National Teams.

From October of 2013 through December of 2014, Kevins was coach for the L.A. Blues in the USL W-League, guiding the club to a 15-0-0 record and a national championship. Eight players on the team were taken in the 2015 NWSL Draft. Before that, she coached the LA Strikers in the W-League. She was also a coach and mentor for LA Premier Soccer Club from 2013-2016.

From 2004-2013, Kevins worked for the England Football Association as an assistant coach for various age group National Teams, working with the U-15, U-17, U-19 and U-20 squads. On occasion, she served as head coach for the U-17 and U-19 England Women's National Teams during tournaments and training camps.

She was an assistant coach for the England team that finished second at the 2007 U-19 Women's Euros and with the team that finished in the top four in 2008. She was also an assistant coach at the 2008 FIFA U-20 Women's World Cup in Chile.

During her coaching career in England, she also served as the head coach for the first team at Barnet FC Ladies from 2004-2013 and helped the club win the FA Women's Premier League Cup in 2011. She was also the Barnet FC Academy Head Coach for 16 to 19-year-olds from 2008-2013.

From 2008-2013, she was also the technical director for the Middlesex FA Girls' Centre of Excellence, where she worked with talented young players from ages 7-17 at one of the 30 licensed Centres of Excellence in England. From 2003-2008, she worked in a similar role at the Leyton Orient FC Girls' Centre of Excellent as the U-16 head coach.

On the boys' side, she worked as an assistant coach with the Wealdstone FC U-19s from 2004-2005 and 2008-2009.

As a player, she captained Barnet FC from 1989-2003 before retiring and immediately started managing the reserve team.

Kevins attended St. Mary's University in Twickenham where she earned a B.A. with honors in Sports Science and Physical Education.

She holds a USSF "A" Licence and an UEFA "A" license.

188

×

U.S. UNDER-17 WOMEN'S NATIONAL TEAM

2019 U.S. UNDER-17 WNT STATISTICS

۲

	Name Albert, Korbin Awujo, Simisola Blackburn, Macy Boone, Courtney Bruster, Baleigh Byars, Trinity Calzada, Carolyn Colton, Emily Cooper, Nadia Costa, Giovana Craig, Haley Denigan, Summer Egizii, Emma Evans, Elise Fisher, Sophia Fung, Tatiana Gleason, Riley Gunnarson, Jordyn Horton, Amelia Jackson, Simone Karich, Annie Kitahata, Andrea Lageyre, Carina Lema, Karlie Lynch, Devin Manrique, Arianna Master, Josephine McConnell, Aiden McDonald, Makhiya Miranda, Phoenix-Dawn Missimo, Alexis Mooney, Madeline Oke, Ayooluwapo O'Malley, Shea Purcell, Neeku Reale, Lilly Sember, Bella Sentnor, Allyson Shimkin, Jillian St. George, Layne	M D D GK D M F M D	2019 Inte GP/GS 2/1 3/1 5/2 7/4 5/4 7/5 3/2 4/3 4/3 4/4 2/2 3/1 7/3 3/2 2/1 4/2 7/6 6/5 5/4 3/1 4/2 7/3 3/2 2/1 4/2 7/3 3/2 2/1 4/2 7/3 3/2 3/1 4/2 7/3 3/2 3/1 4/2 7/3 3/2 3/1 4/2 7/5 3/2 3/1 4/2 7/5 3/2 3/1 7/3 3/2 2/1 3/2 3/1 7/3 3/2 2/1 3/2 3/2 3/1 7/3 3/2 2/1 3/2 3/1 7/3 3/2 2/1 3/2 3/1 7/3 3/2 2/1 4/2 7/5 5/4 7/3 3/2 2/1 4/2 7/3 3/2 2/1 4/2 7/5 5/4 7/3 3/2 2/1 4/2 7/3 3/2 2/1 4/2 7/3 3/2 2/1 4/2 7/3 3/2 2/1 4/2 7/3 3/1 7/3 3/2 7/3 3/1 7/3 3/2 7/3 3/1 7/3 3/2 7/3 3/1 7/3 3/2 7/3 3/1 7/3 3/2 7/3 3/1 7/3 3/2 7/3 3/1 7/3 3/2 7/3 3/1 7/3 3/2 7/3 3/1 7/3 3/2 7/2 3/1 7/3 3/2 7/2 3/1 7/2 3/1 7/2 3/1 7/2 3/2 7/4 3/1 7/2 3/2 3/2 7/4 3/2 7/2 3/1 7/2 3/2 3/2 7/4 3/2 3/2 7/4 3/2 7/4 3/2 7/4 3/2 7/6 7/6 7/6 7/6 7/6 3/2 7/4 7/6 7/6 7/6 7/6 7/6 7/6 7/6 7/6 7/6 7/6	Min. 69 140 241 395 380 448 180 191 300 227 120 98 242 140 98 242 140 156 3738 315 120 165 362 267 100 165 362 267 100 165 362 267 120 165 362 267 120 142 156 3728 315 120 165 362 267 100 142 120 142 142 142 142 142 142 142 142	G 0 0 0 0 0 0 0 0 0 0 0 0 0 0 0 0 0 0 0	A 0 0 1 0 0 3 0 1 0 1 0 0 1 0 0 1 0 0 1 0 0 1 0 0 1 0 0 1 0 0 1 0 0 1 0 0 1 0 0 3 0 0 1 0 0 1 0 0 1 0 0 1 0 0 1 0 0 1 0 0 1 0 0 1 0 0 1 0 0 1 0 0 1 0 0 1 0 0 0 1 0 0 1 0 0 0 1 0 0 0 1 0 0 0 1 0 0 0 0 0 1 0 0 0 0 0 1 0	Y/R 0 0 1 1 0 0 0 0 0 0 0 0 0 0 0 0 0 0 0	Career U-17 Caps/Goals 2/0 3/0 5/0 7/0 5/0 11/3 3/0 4/0 4 4 4/0 2 3/1 7/0 3/0 3/1 7/0 3/0 2/ 4/2 7/4 6/0 5/0 3/0 4/5 7/0 3/0 3/0 3/1 7/1 3/0 3/0 3/0 7/1 3/0 3/0 3/1 7/1 3/0 3/0 3/1 7/1 3/0 3/0 5/0 3/0 5/0 3/0 3/1 7/1 3/0 3/0 3/0 5/0 3/0 3/1 7/0 3/0 3/0 3/1 7/1 3/0 3/0 3/1 7/1 3/0 3/0 3/1 3/0 3/1 3/0 3/0 3/1 3/0 3/0 3/1 3/0 3/0 3/1 3/0 3/0 3/1 3/0 3/0 3/0 3/0 3/1 3/0 3/0 3/0 3/0 3/0 3/0 3/0 3/0 3/0 3/0
A I I U NAL	Sentnor, Allyson Shimkin, Jillian	F M	7/4 7/5	410 410	6 2	4 1	0 0	7/6 7/2
	TOTAL Opponents		11/11 11/11	930 930	37 9	25 3	2/0 3/0	

GOALKEEPING STATISTICS

		Career U-17						
	GP/GS	Min.	W-L-T	GF	GA	S0*	GAA	W-L-T
Cooper, Nadia	4/3	300	3-0-0	14	3	0	0.90	3-0-0
Craig, Haley	2/2	120	2-0-0	5	1	0	0.75	2-0-0
Gunnarson, Jordyn	2/1	120	1-0-0	5	0	1	0.00	1-0-0
Purcell, Neeku	5/5	390	3-1-1	13	5	2	1.15	3-1-1
TOTAL Opponents	11/11 11/11	930 930	9-1-1 1-9-1	37 9	9 37	3 0	0.87 3.58	

*Not including two shared shutouts (Purcell/Cooper - 5/13; Craig/Gunnarson - 5/21)

2019 U.S. UNDER-17 WNT RESULTS

U-17 International Record: 9-1-1 (GF: 37, GA: 9)

Date	Opponent	Result	Goal Scorers	Locatio
May 13	Mexico U-17^	4-0 W	Sentnor, Shimkin, Byars, White	Mirand
May 15	Russia U-17^	5-0 W	White, Missimo, Jackson, Horton, Sentnor	Mirand
May 17	Portugal U-17^	6-1 W	Manrique, Sentnor, Horton,	Mirand
			Missimo, White, Jackson	
May 21	Czech Rep. U-17^^	3-0 W	McDonald, Lema	Prague
May 23	Ireland U-17^^	4-0 W	Sember, Lema, Fisher, Denigan	Prague
May 25	Belgium U-17^^	3-1 W	Lema (3)	Prague
June 10	China PR U-17	3-1 W	White, Byars, Own Goal	Chula
June 12	China PR U-17	3-0 W	Sentnor (2), Shimkin	Chula
Sept. 11	Sweden U-17#	2-1 W	White, Byars	Falken
Sept. 14	Spain U-17#	3-4 L	Missimo, Jackson, Sentnor	Falken
Sept. 17	Germany U-17#	1-1 T	Jackson	Varber

Goal Scorers: Allyson Sentnor (6), Karlie Lema (5), Amelia White (5), Simone Jackson (4), Trinity Byars (3), Alexis Missimo (3), Amelia Horton (2), Makhiya McDonald (2), Jillian Shimkin (2), Summer Denigan, Sophia Fisher, Arianna Manrique, Bella Sember, Own Goal

^ UEFA Development Tournament - Portugal ^^ UEFA Development Tournament - Czech Republic # Friendly Tournament - Sweden

ion

idela, Portugal idela, Portugal idela, Portugal

e, Czech Republic e, Czech Republic e, Czech Republic Vista, Calif. Vista, Calif. nberg, Sweden nberg, Sweden rg, Sweden

FIFA U-17 WOMEN'S WORLD CUP REVIEW

The U.S. Under-17 Women's National Team has participated in four of the six U-17 Women's World Cups that have been staged since FIFA began holding the competition for this age group in 2008. The USA finished the first tournament in 2008 as runner-up to Korea DPR after a 2-1 overtime loss in the final. Four years later in 2012, having missed out on the 2010 edition of the tournament, the U-17s returned to the competition, only to be eliminated in group play despite finishing level on points with eventual champion France and runner-up Korea DPR. The U-17s did not qualify for the 2014 competition but returned for the 2016 event in Jordan. At the first Women's World Cup to be held in the Middle East, the USA won its first group game but lost its next two matches and did not qualify for the knockout rounds. In 2018 in Uruguay, the USA started fast, but dropped its next two group games and did not advance.

HARD-FOUGHT EFFORT NOT ENOUGH IN URUGUAY (2018)

Entering its fourth FIFA U-17 Women's World Cup, the U-17 USWNT faced a tough group featuring a strong African side in Cameroon, reigning champion Korea DPR and perennial women's soccer powerhouse Germany.

The USA got off on the right foot, putting together a 3-0 victory over a physical Cameroon side. The U.S. back line stood tall while the offense struggled in the early-going, but the USA rode a wild first half into the break with a 2-0 lead. In the 22nd minute, the U.S. played on with a Cameroon player on the ground and as the African players paused, Mia Fishel raced towards goal, shot at the goalkeeper and then pounded her own rebound into the net to put the USA on the board. Tensions rose as the half wore on, culminating with a straight red card shown to the Cameroon 'keeper and a penalty kick awarded to the USA. Sunshine Fontes hammered it home to double the advantage and the Hawaiian forward clinched the match late with a longrange chip in the 81st minute.

Against Korea DPR, the USA were undone by set plays, allowing all three goals on corner kicks in a 3-0 loss. While the U.S. defense, led by goalkeeper Angelina Anderson, held strong during the run of play, the North Koreans capitalized on their set-piece opportunities, finding the net on three of five corners, including the first two of the game.

All four teams in Group C entered the final day of group play tied at three points and the USA needed a win against Germany to guarantee advancement to the quarterfinals. After falling behind early on a direct free kick in the fourth minute, the U.S. responded energetically, taking the initiative on the attack and creating a number of quality chances. Despite outshooting Germany and controlling the tempo of the game, the U.S. failed to finish any of its opportunities and German goalkeeper Wiebke Willebrandt put on a remarkable

190

U.S. UNDER-17 WOMEN'S NATIONAL TEAM

performance. In the first half, a U.S. goal was waved offside and another was disallowed because of a handball just before the break. Down 2-0, the USA fought valiantly in the second half, but was unable to find the back of net as Germany was ruthless on the counterattack, going on to win 4-0 as the U.S. failed to advance out of group play for a second straight U-17 WWC.

Sixth FIFA U-17 Women's World Cup - Uruguay '18

K					I Scorers Fontes (2)	ppici;	Attendance 593	
	Nov. 17	Korea DPR	0-3 L	_		Colonia del Sacramento, Ur Estadio Profesor Alberto Su Colonia del Sacramento, Ur	ppici;	573
	Nov. 21 Champion:	Germany Spain	0-4 L	– Runner-l	Jp: Mexico	uguay o, Uruguay	518	
MOST VALUABLE PLAYER Golden Ball: Claudia Pina (ESP) Silver Ball: Nicole Perez (MEX) Bronze Ball: Mukarama Abdulai (GHA)					Silver Boot: Cla	Mukarama Abdulai (GHA) audia Pina (ESP) rene Lopez (ESP)	BEST GOA Catalina C	

FIFA did not select an all-tournament team

GREAT START. TOUGH FINISH IN JORDAN (2016)

The 2016 FIFA Under-17 Women's World Cup marked the first FIFA women's event in the Middle East and Jordan did not disappoint as hosts, putting on a fantastic tournament over four venues in and around the capital of Amman. The USA started the tournament with a 6-1 trouncing of Paraguay as forward Civanna Kuhlmann became the first U.S. player to score three times in a U-17 Women's World Cup match. She was the fourth U.S. player to score a hat trick in a youth Women's World Cup as three players had accomplished the feat at the U-20 level. Frankie Tagliaferri, Ashley Sanchez and defender Kiara Pickett also scored against Paraguay.

The USA got off to another fast start in its next Group D game against Ghana, scoring an early goal as Tagliaferri, off an assist from Kuhlmann, tallied again, this time in just the 5th minute, but then a physical Ghana side became the aggressor. Ghana scored an equalizer in the 63rd minute, and an 84th minute penalty kick called for a hand ball in the box turned out to be the USA's undoing. The young Americans fell 2-1 to set up a likely must-win game against powerhouse Japan in the group finale.

Against Japan, the USA started strongly as Sanchez put the USA up 1-0 in the 33rd minute when she burst past the back line to finish a breakaway. The Americans took the 1-0 lead into halftime and were in position to qualify for the quarterfinals even after Japan tied the game in the 53rd minute. That all changed around the 68th minute, when Ghana scored against Paraguay in the other group match taking place at the same time, meaning the USA needed a goal to win the game and earn the three required points to advance.

Instead, it was Japan that scored twice and the USA was eliminated after finishing third in Group D. Sanchez pulled a goal back in stoppage time for the final 3-2 score line, converting a penalty kick after she was taken down in the box, but the Americans would have needed two more scores at that point. The USA did have two goals called back for offside in the second half, significant calls that would have made a big difference had at least one gone the other way, but instead Japan advanced and made it to the championship game where it lost to Korea DPR in penalty kicks after a 0-0 draw in regulation.

Fifth FIFA U-17 Women's World Cup - Jordan '16

	Date Oct. 1	OpponentResultParaguay6-1 W		U.S. Goal Scorers Tagliaferri, Kuhlmann (3), Pickett, Sanchez	Location Al Zarqa, Jordan	Attendance 2,078			
	Oct. 4	Ghana	1-2 L	Tagliaferri	Amman, Jordan	2,000			
5	Oct. 8	Japan	2-3 L	Sanchez (2)	Amman, Jordan	2,580			
Ú	Champion: Korea DPR			Runner-Up: Japan	USA finish: Tenth				
2									
	MOST VALUABLE PLAYER			TOP SCORER					
5	Golden Ba	II: Fuka Nagan	io (JPN)	Golden Shoe: Lorena Navarro (ESP)					
5	Silver Ball	: Sung Hyang	Sim (PRK)	Silver Shoe: Ri Hae Yon (PRK)					

Silver Ball: Sung Hyang Sim (PRK) Bronze Ball: Devna Castellanos (VEN)

BEST GOALKEEPER Noelia Ramps (ESP)

Bronze Shoe: Devna Castellanos (VEN)

FIVE POINTS NOT ENOUGH IN AZERBAIJAN (2012)

The 2012 FIFA U-17 Women's World Cup in Azerbaijan turned into a painful learning experience for the young Americans who became the first team ever in a FIFA women's competition to earn five points in group play and yet fail to advance to the quarterfinals. The USA learned the importance of a goal or two in advancing during a World Cup, losing out to eventual champion France on goal difference to finish third in the group. It was the first time a U.S. women's team had not advanced out of group play during a FIFA event.

The USA was drawn into what turned out to be by far the most difficult group, which produced the eventual finalists and champion France. The Americans drew with the French 0-0 and tied eventual runners-up Korea DPR 1-1, but as it turned out, a 6-0 victory over Gambia in the middle game of Group B proved to be the USA's undoing. The North Koreans beat Gambia 11-0 and France beat the Africans, debutantes in a FIFA Women's World Cup, by a 10-2 score, getting six goals in the last 20 minutes to move ahead of the Americans on goal difference.

Still, there were many positives to be taken from the USA's Women's World Cup experience. The U.S. team allowed just one goal in the tournament and battled extremely talented French and Korean teams to the final whistle. Against North Korea, the USA took the lead on a goal from Darian Jenkins in just the second minute, only to concede a few minutes later to eventual Golden Ball winner Ri Un Sim in the fourth. The USA had several chances to steal the match at the end, but it was not to be and the Koreans deservedly won the group.

The USA did get a glimpse of some future talent, especially in goal where Jane Campbell showed signs that she could be one of the most talented young 'keepers to emerge in a while. In the beginning of 2013, she would get her first call-up to the full Women's National Team. Summer Green, the USA's leading scorer during the year, scored her first two World Cup goals.

Kudos should also go to Azerbaijan, the first predominantly Muslim country to stage a Women's World Cup at any level, as it put on a world class event. The tournament featured many activities around the matches and some of the best crowds of the three FIFA U-17 Women's World Cup tournaments held so far. France would eventually triumph in a penalty kick shootout that went eight players deep as France goalkeeper Romane Bruneau saved RI Un Yong's attempt to end the game and Les Bleus lifted the trophy.

Third FIFA U-17 Women's World Championship - Azerbaijan '12

Date	Opponent	Result	U.S. Goal Scorers	Location	Attendance
Sept. 22	France	0-0 T	_	Lankaran, Azerbaijan	8,100
Sept. 25	Gambia	6-0 W	Green (2), Munerlyn, Stanton Payne, Own goal	Baku, Azerbaijan	4,200
Sept. 29 Champion:	Korea DPR France	1-1 T	Jenkins Runner-Up: Korea DPR	Baku, Azerbaijan USA finish: Ninth	2,500

MOST VALUABLE PLAYER Golden Ball: Griedge Mbock Bathy (FRA) Silver Ball: Ri Hyant Sim (PRK) Bronze Ball: Yui Hasegawa (JPN)

BEST GOALKEEPER Romane Bruneau (FRA) TOP SCORER Golden Shoe: Ri Un Sim (PRK) Silver Shoe: Chinwendu Ihezuo (NGA) Bronze Shoe: Halimatu Ayinde (NGA)

OH SO CLOSE IN NEW ZEALAND (2008)

The 2008 FIFA U-17 Women's World Cup in New Zealand was held with 16 nations playing in four venues and four stadiums – Auckland, Hamilton, Wellington and Christchurch – and the tournament organizers put on a fantastic first world championship event for this age group.

The high level of play displayed over the 18 days from such young players was a sight to behold, giving cause for excitement about the U-17 and U-20 Women's World Cups to come. The organization from the Kiwis, as well as the support from the people of New Zealand, made the tournament memorable and added to the excitement for these players getting their first taste of soccer at the world stage.

The U.S. team actually started slow, losing its first match to a talented Japan team by a 3-2 score. The young Americans also needed to come from a goal down against a spunky Paraguay side in its second group match to win 3-1, setting up a clash with France for a spot in the quarterfinals. The USA gutted out a 1-1 tie against the French, but that was good enough to earn a quarterfinal meeting with Korea Republic.

The USA's World Cup run then picked up steam as the U-17s put together their best match to date,



trouncing the Koreans, 4-2. A powerful German squad awaited in the semifinal, but the USA put forth a tremendous performance, coming back from a goal down to win, 2-1, as forwards Vicki DiMartino and Courtney Verloo each scored. Verloo (four goals) and DiMartino (five goals) combined for nine of the USA's 13 goals with Kristie Mewis adding two more.

The first ever FIFA U-17 Women's World Cup Final opened with a startling goal for the USA in just the second minute off a throw-in, but then Korea DPR methodically took control of the match and ended up doubling the USA in shots. Still, the USA clung to a 1-O lead until the North Koreans tied the game with just 13 minutes left in regulation time. The match remained knotted at 1-1 and looked headed for penalty kicks, but Korea DPR scored the game-winner just three minutes from the end of overtime.

Despite the loss, which ended the USA's record of winning every "first" FIFA women's world championship (the 1991 FIFA Women's World Cup, the 1996 Olympics and the 2002 FIFA U-19 Women's World Cup), the young Americans distinguished themselves very well and the team produced numerous future professional players.

The USA's emotional run to the title game was backed by some excellent individual performances. Kristie Mewis won the Bronze Ball as the third best player in the tournament and would be named the U.S. Soccer Young Female Playere of the Year a few months later. DiMartino won the Silver Shoe as the second leading scorer in the tournament and Taylor Vancil won the Golden Glove as the top 'keeper.

Other top players for the USA included defensive midfielder Amber Brooks, defenders Cloee Colohan, Rachel Quon and Crystal Dunn and midfielders Olivia Klei and Samantha Mewis. The Mewis sisters became the first siblings to represent the USA in a FIFA Women's World Cup.

1st FIFA Under-17 Women's World Cup - New Zealand '08

Date	Opponent	Result	U.S. Goal Scorers	Location	Attendance
Oct. 30	Japan	2-3 L	DiMartino, K. Mewis	Hamilton, New Zealand	4,816
Nov. 2	Paraguay	3-1 W	Own Goal, DiMartino, Verloo	Hamilton, New Zealand	4,115
Nov. 5	France	1-1 T	DiMartino	Auckland, New Zealand	3,920
Nov. 9	Korea Republic	4-2 W	Verloo (2), K. Mewis, DiMartino	Hamilton, New Zealand	7,247
Nov. 13	Germany	2-1 W	DiMartino, Verloo	Christchurch, New Zealar	id 8,014
Nov. 16	Korea DPR	1-2 L	Own Goal	Auckland, New Zealand	16,162
Champion:	Korea DPR		Runner-Up: USA	USA finish: Second	

MOST VALUABLE PLAYER Golden Ball: Mana Iwabuchi (JPN) Silver Ball: Dzsenifer Marozsan (GER) Bronze Ball: Kristie Mewis (USA)

BEST GOALKEEPER Taylor Vancil (USA)

ICER 2020 WOMEN'S NATIONAL

TOP SCORER Golden Shoe: Dzsenifer Marozsan (GER) Silver Shoe: Vicki DiMartino (USA) Bronze Shoe: Jon Myong Hwa (PRK)



U.S. UNDER-16 GIRLS' NATIONAL TEAM

U.S. UNDER-16 GIRLS' NATIONAL TEAM

Head Coach: TBD Major Competition: None Eligibility: Players born on or after Jan. 1, 2004 Key Events: International Trips, Domestic training camps 2019 International Record: 0-0-0 (Overall Record: 0-0-0)

U.S. UNDER-16 GIRLS' NATIONAL TEAM SUPPORTS U-17 WORLD CUP EFFORTS

The U.S. Under-16 Girl's National Team was re-instituted in 2015. Prior to that year, U.S. Soccer had not had programming at the U-16 level since 2007. When FIFA instituted a world championship at the U-17 level for 2008 the U-16 age group was absorbed into the U-17s. In 2015, as part of an overall commitment to player development, new programs at the U-16 and U-19 level were started back up and U.S. Soccer now has a total of eight Youth National Teams for both its men's and women's programs: U-14, U-15, U-16, U-17, U-18, U-19, U-20 and U-23.

These additions create two separate programming tracks for even-birth-year players and odd-birth-year players, allowing for a more consistent approach toward development and additional opportunities for players to participate in National Team events and matches.

U.S. Soccer will continue to provide quality training environments and training sessions for young players and aggressively expand these efforts through its Training Center program and other initiatives.

As the U-17s have had Women's World Cups since 2008, the U-16s (and U-15s) become even more important as this age group has a tangible goal to play in a Women's World Cup.

The pool for the U-16s will be brought to several training camps over the course of the year to expose more players of this age to the National Team camp environment and experience. U-16 players may also be brought into U-17 training camps and events during the year. The player pool is identified on a year-round basis, through U.S. Soccer Training Centers, club soccer, ODP interregional events and the younger girls' National Team camps.

U-16 GNT camps are often scheduled to run concurrent with other YNT camps to give players an opportunity to watch and train against older players and learn through those experiences.

Players in this year's group of U-16s were born on or after Jan. 1, 2004.

197

2020_WNTmg001-308(6-24).indd 193

194

*

2020 U.S. UNDER-16 GNT PLAYER POOL - 04s

۲

Following is the current player pool for the U.S. Under-16 Women's National Team, which was re-instituted in 2015. Prior to that, U.S. Soccer had not conducted U-16 GNT programming since 2007. The U.S. U-16 GNT head coach and coaching staff will, for the most part, use this pool of players for training camps and matches in 2020. All the players in this pool are age-eligible for the 2020 FIFA U-17 Women's World Cup. To be age-eligible for that tournament, players must have been born on or after Jan. 1, 2003. This year's U-16 GNT player pool consists of players born in 2004. The pool is constantly evolving, with new players being added and called-up. Players from the U-15 Girl's National Team pool (05s) may be called to a U-16 GNT camp.

B В В С С С D D D E E F Fr G Ha He He Н ls Jι K K Σ Le Le Μ Μ Z Μ Μ Pi R R R S **EN'S** S S S Z SI Tł CER 2020 W U W Ye

	_				
Player	Pos.		Birthdate	Hometown	Club
Abrenica, Mikayla	М	4-9	11/14/04	Temecula, Calif.	Legends FC
Becerra, Sydney	Μ	5-6	01/02/04	Lewisville, Texas	Solar SC
Bloom, Taylor	D	5-5	01/28/04	Santa Ana, Calif.	Beach FC
Brown, Jordan	GK	5-10	02/23/04	Las Vegas, Nev.	Heat FC
Cagle, Maggie	М	5-5	05/04/04	Phoenix, Ariz.	Phoenix Rising
Cheesman, Sydney	D	5-6	03/17/04	Lafayette, Colo.	Colorado Rush
Cook, Sofia	Μ	5-2	08/07/04	Huntington Beach, Calif.	LA Galaxy
Davis, Danielle	Μ	5-8	09/07/04	Port Washington, N.Y.	FC Fury NY
Dellarose, Tessa	D	5-4	04/02/04	Grindstone, Pa.	Pittsburgh Riverhounds
Dudley, Jordynn	F	5-8	11/21/04	Milton, Ga.	Georgia Rush
Eggleston, Ella	F	5-5	11/28/04	Austin, Texas	Lonestar SC Academy
Evans, Elise	D	5-7	12/16/04	Redwood City, Calif.	San Jose Earthquakes
Flammia, Jill	Μ	5-1	03/19/04	Manakin-Sabot, Va.	Richmond United
Frias, America	F	5-6	01/19/04	San Jose, Calif.	San Jose Earthquakes
Gress, Mackenzie	GK	5-7	06/03/04	Lyndhurst, N.J.	New York City FC
Hayward, Juliauna	Μ	5-2	04/29/04	Thornton, Colo.	STA Development Academy
Heddings, Claire	GK	5-9	03/28/04	New York, N.Y.	New York City FC
Herr, Kayleigh	D	5-5	05/28/04	Cary, N.C.	NC Courage
Hayward, Juliauna	Μ	5-2	04/29/04	Thornton, Colo.	Real Colorado
Isgrig, Tyler	F	5-7	03/24/04	Arlington, Texas	Solar SC
Jung, Joelle	Μ	5-1	01/05/04	San Jose, Calif.	MVLA SC
Kelly, Kathryn	D	5-8	08/24/04	Belmont, Calif.	San Jose Earthquakes
Kostmayer, Lumi	Μ	5-7	05/05/04	Southbury, Conn.	Sky Blue - NYSC
Leb, Georgia	Μ	5-3	02/19/04	Colleyville, Texas	Solar SC
Lemos, Ally	F	5-5	03/04/04	Glendora, Calif.	Legends FC
Marcisz, Peyton	Μ	5-2	10/23/04	San Mateo, Calif.	San Jose Earthquakes
McCormack, Yuna	Μ	5-5	11/03/04	Mill Valley, Calif	San Jose Earthquakes
Minestrella, Mia	F	5-6	12/06/04	Redondo Beach, Calif.	Beach FC
Montoya, Allison	D	5-2	02/03/04	Los Altos, Calif.	MVLA SC
Piper, Elle	D	5-4	03/21/04	San Jose, Calif.	San Jose Earthquakes
Rader, Katherine	F	5-5	06/30/04	Stuart, Fla.	Weston FC
Ramirez, Jayme	F	5-2	03/23/04	Dallas, Texas	FC Dallas
Reason, Nona	GK	5-9	07/01/04	San Clemente, Calif.	San Diego Surf
Saunicheva, Julia	F	5-7	01/03/04	Santa Clara, Calif.	San Jose Earthquakes
Sentnor, Allyson	F	5-2	02/18/04	Hanson, Mass.	South Shore Select
Shaw, Jaedyn	F	5-5	11/20/04	Frisco, Texas	Solar SC
Sheperd, Cate	F	5-7	07/30/04	Baldwin, Md.	Baltimore Armour
Shores, Evelyn	D	5-6	12/29/04	Atlanta, Ga.	Tophat
Thompson, Alyssa	F	5-3	11/07/04	Studio City, Calif.	Real So Cal
Uribe, Ava	F	5-5	02/26/04	Seattle, Wash.	Reign Academy
Wy, Teagan	GK	5-9	07/30/04	R. Santa Margarita, Calif.	OC Surf
Yee, Leila	D	5-5	06/18/04	Aliso Viejo, Calif.	OC Surf
, 2010	2		20,20,01	Hojo, outin	

U.S. UNDER-15 GIRLS' NATIONAL TEAM

U.S. UNDER-15 GIRLS' NATIONAL TEAM

Head Coach: TBD Major Competition: Concacaf Girls' U-15 Championship Eligibility: Players born on or after Jan. 1, 2005 Key events: Domestic Camps 2019 International Record: 1-0-1 (Overall Record: 1-0-1)

U.S. UNDER-15 GIRLS' NATIONAL TEAM SETS BASE FOR THE FUTURE

In its 17th year of activity, the U.S. Under-15 Girls' National Team was instituted in 2004 to help bridge the gap between the annual summer Under-14 Girls' National Identification Camp (which is no longer held, having been replaced for several years by U-14 GNT training camps and a new U-14 Talent Identification Program) and the U.S. Under-17 Women's National Team. With the implementation of the FIFA U-17 Women's World Cup, the importance of the U-15s and the U-16s has grown as this age group has a tangible goal when they enter their first major programming experience with the U.S. Women's National Teams.

U.S. Soccer's scouts monitor a large pool of players for the U-15s with many evaluated at the Youth National Team ID Centers across the country. A pool of around 35-40 players will be brought to several training camps and international friendlies over the course of the year to give more players of this age the experience of being in a National Team camp and match environment. Last year, the team played a series of friendlies vs. Netherlands and this year will face Netherlands and Germany. The player pool is identified and monitored on a year-round basis through the YNT ID Centers with players coming from club soccer, ODP national/interregional events and U.S. U-14 Girls' National Team camps.

Players in this year's group of U-15s are born on or after Jan. 1, 2005, which is the age cutoff for players to be eligible for the 2022 FIFA U-17 Women's World Cup.

In 2016, the USA participated for the first time in the Concacaf Girls' U-15 Championship (the second time the tournament has been held). The USA won all seven games by shutout, compiling a 49-0 goal difference, and defeating Costa Rica 5-0 in the semifinal and Canada 2-0 in the championship game to take the regional title.

In 2018, the USA participated in its second Concacaf Girls' U-15 Championship, taking a younger team of players born in 2004 and 2005 to play against teams of players mostly born in 2003. The USA won four games and lost one, that to guest team Portugal by a 3-0 score in group play, but avenged that setback in the semifinal, flipping the score to win 3-0. In the championship game, the USA battled Mexico to a 0-0 tie through the 70 minutes of regulation before scoring three goals in extra time via Jaedyn Shaw (two goals) and Alyssa Thompson.

The USA will participate in its third Concacaf Girls' U-15 Championship in August of 2020.



×

U.S. UNDER-15 GIRLS' NATIONAL TEAM

2020 U.S. UNDER-15 GNT PLAYER POOL - 05s

۲

Following is the current player pool for the U.S. Under-15 Girls' National Team. The U-15 GNT head coach and coaching staff will, for the most part, use this pool of players for training camps and matches in 2020. The pool is constantly evolving, with new players being added and called-up. Players from the U-15 Girls' National Team pool may also be called up to the U.S. U-16s or U-17s. The pool is constantly evolving, with new players being added and called-up. The age group for this year's U.S. U-15 Girls' National Team pool is players born in 2005.

	Player	Pos.	Ht.	Birthdate	Hometown	Club	
	Amaral, Valentina	GK	5-6	04/05/05	Oviedo, Fla.	Florida Kraze Krus	h
	Aikey, Jasmine	Μ	5-9	07/07/05	Palo Alto, Calif.	MVLA	
	Balinski, Kailee	GK	5-6	01/08/05	Las Vegas, Nev.	Heat FC	
	Baumann, Hailey	D	5-8	02/17/05	South Lyon, Mich.	Michigan Hawks	
	Bell, Kennedy	F	5-6	05/11/05	Cornelius, N.C.	Charlotte SA	
	Byars, Treasure	F	5-1	10/13/05	Richardson, Texas	Solar SC	
	Camacho, Lily	D	5-2	02/09/05	Scotch Plains, N.J.	PDA	
	Campbell, Jamie	GK	5-9	02/18/05	Newbury Park, Calif.	Real So Cal	
	Carter, Ella	Μ	5-4	07/25/05	Leesburg, Va.	The St. James FC	/irginia
	Castenfelt, Anna	Μ	5-4	10/13/05	Phoenix, Ariz.	Phoenix Rising FC	
	Ceballos, Gabrielle	Μ	5-6	07/01/05	San Antonio, Texas	Classics Elite SC	
	Cheatham, Taylor	F	5-8	08/14/05	Plano, Texas	FC Dallas	
	Danner, Lillian	F	5-4	01/12/05	Cincinnati, Ohio	Cincinnati DA	
	Dixon, Halle	Μ	5-2	01/21/05	New Orleans, La.	Houston Dash	
	Ennis, Emily	Μ	5-6	05/07/05	Burlingame, Calif.	San Jose Earthqua	kes
	Erceg, Mila	F	5-9	08/16/05	East Meadow, N.Y.	IMG Academy	
Ľ	Fabri, Brooke	F	5-4	08/29/05	Phoenix, Ariz.	Phoenix Youth FC	
	Franco, Amaris	GK	5-8	10/05/05	Pasadena, Calif.	So Cal Blues SC	
	Grilione, Erica	F	5-3	05/29/05	Roseville, Calif.	Placer United	
5	Gundry, Abigail	GK	5-5	03/10/05	Wake Forest, N.C.	NC Courage	
i.	Harvey, Shae	Μ	5-9	03/01/05	Hermosa Beach, Calif.	LAFC Slammers	
	Holmes, Kyla	GK	5-8	02/07/05	Newton, N.J.	STA DA	
	ljams, Tanner	GK	5-7	09/02/05	El Segundo, Calif.	Beach FC	
	Jackson, Grace	Μ	5-6	08/31/05	Hudson, Ohio	Internationals SC	
	Jackson, Riley	Μ	5-6	12/02/05	Roswell, Ga.	Concorde Fire	
2	Jung, Joelle	Μ	5-3	01/02/05	San Jose, Calif.	MVLA	
1	King, Savannah	D	5-3	02/07/05	West Hills, Calif.	Real So Cal	
	Kiorpes, Nicollette	F	5-5	09/09/05	Worcester, Mass.	NEFC	
	Krakower, Madison	Μ	5-5	03/07/05	Wayne, N.J.	Cedar Stars-Monme	outh
	Lam, Audrey	Μ	5-4	04/10/05	Piedmont, Calif.	Lamorinda SC	
	Leyva, Andrea	Μ	5-6	10/28/05	Las Vegas, Nev.	Heat FC	
	Mallory, Kate	Μ	5-3	02/27/05	Avondale Estates, Ga.	Concorde Fire	
	Marrone, Olivia	Μ	5-0	02/28/05	Marlton, N.J.	PDA	
	Martinho, Lauren	Μ.	5-3	10/09/05	Cary, N.C.	NC Courage	
	McKenna, Macee	Μ	5-4	01/18/05	Thornton, Colo.	Colorado Rush	
	Motuzick, Julia	F	5-3	02/04/05	Glastonbury, Conn.	Oakwood SA	
2	Moultrie, Olivia	Μ	5-6	09/17/05	Wilsonville, Ore.	Portland Thorns FC	;
i.	Patton, Cameron	F	5-1	12/02/05	Austin, Texas	Lonestar SC Acade	my
	Pennie, Ashley	Μ	5-0	12/01/05	Miami, Fla.	Weston FC	
	Quallich, Thai	Μ	5-5	03/28/05	Fleming Island, Fla.	United Soccer Allia	ance
2	Rebimbas, Melina	F	5-7	05/04/05	Warren, N.J.	PDA	
i	Roller, Cameron	D	5-11	06/21/05	Frisco, Texas	FC Dallas	
	Roy, Morgan	Μ	5-9	02/12/05	Commerce Township, Mich.	Nationals	
Ĺ	Santa Cruz, Megan	Μ	5-3	04/15/05	Burbank, Calif.	LA Surf	
	Smith, Samantha	F	5-2	09/22/05	Boise, Idaho	Boise Thorns	
5	Staude, Kiera	D	5-7	03/30/05	Atlanta, Ga.	Tophat	
i.	Stormberg, Madison	F	5-2	04/28/05	Nashville, Tenn.	FC Dallas	
	Sythe, Sierra	D	5-7	02/18/05	Long Beach, Calif.	Beach FC	
í	Taitano, Maggie	Μ	5-4	03/04/05	Carlsbad, Calif.	San Diego Surf	
í	Thompson, Gisele	D	5-2	12/02/05	Studio City, Calif.	Real So Cal	
Í	Todd, Adelyn	GK	5-8	05/24/05	Littleton, Colo.	Real Colorado	
	Tran, Viet-Thy	Μ	5-1	11/18/05	Santa Clara, Calif.	San Jose Earthqua	kes
	Unkraut, Abigail	D	5-6	04/01/05	Burlington, Ky.	Cincinnati DA	
	Valverde, Francesca	Μ	5-2	02/08/05	Grafton, Mass.	FC Stars	(continued)

U.S. UNDER-15 GIRLS' NATIONAL TEAM

۲

Player	Pos.	Ht.	Birthdate	Hometown	Club
Van Den Einde, Anya	Μ	5-4	10/26/05	San Diego, Calif.	San Diego Surf
Van Zanten, Amelia	D	5-6	01/25/05	Buffalo Grove, III.	Eclipse Select
Vargas Arceo, Valerie	F	5-4	05/25/05	Pico Rivera, Calif.	LA Galaxy
Velkova, Elizabet	Μ	5-3	03/14/05	Lynnwood, Wash.	Reign Academy
Verplancke, Ava	Μ	5-6	03/15/05	Irvine, Calif.	So Cal Blues SC
Villanueva, Cassandra	F	5-2	09/01/05	Eastvale, Calif.	So Cal Blues SC
Wang, Emma	D	5-5	10/28/05	San Carlos, Calif.	San Jose Earthquakes
Watts, Sydney	F	5-9	02/16/05	Lenexa, Kan.	Sporting Blue Valley
Whitehouse, Addie	F	5-6	01/25/05	Littleton, Colo.	Colorado Rush
Weiss, Samantha	D	5-4	02/24/05	Mercer Island, Wash.	Reign Academy
Wong, Kayla	Μ	5-1	03/21/05	Manalapan, N.J.	PDA

2019 U.S. UNDER-15 GNT STATISTICS

		2019) Ove	rall	Sta	ts		20)19 Int	ern	atio	nal S	Stats		Car	eer U	-15	
Name	Pos.	GP/G	s	G	Α	Y/R		GP/GS	N	lin	G	Α	Y/R		Ca	ps/Go	oals	
Becerra, Sydney	Μ	2/1		0	0	0		2/1	4	17	0	0	0		2/0	5		
Davis, Danielle	Μ	2/0		0	0	0		2/0	8	30	0	0	0		2/0)		
Eggleston, Ella	F	1/0		0	0	0		1/0	1	15	0	0	0		1/0)		
Evans, Elise	D	2/2		1	0	0		2/2	16	50	1	0	0		7/2	2		
Hayward, Juliauna	Μ	2/1		0	0	0		2/1	ç	94	0	0	0		7/3	1		
Herr, Kayleigh	D	2/1		0	0	0		2/1	12	20	0	0	0		2/0)		
Marcisz, Peyton	Μ	1/0		0	0	0		1/0	1	10	0	0	0		1/0)		
Minestrella, Mia	F	2/1		0	0	0		2/1	7	71	0	0	0		2/0)		
Moultrie, Olivia	Μ	2/2		0	0	0		2/2	9	96	0	0	0		7/3	3		
Piper, Elle	D	1/0		0	0	0		1/0	1	15	0	0	0		1/0)		
Rader, Katherine	F	2/2		1	1	0		2/2	9	96	1	1	0		7/3	3		
Reason, Nona	GK	2/1		0	0	0		2/1	8	30	0	0	0		4			
Saunicheva, Julia	F	2/0		0	1	0		2/0	4	18	0	1	0		2/0)		
Shaw, Jaedyn	F	2/2		0	0	0		2/2	16	50	0	0	0		7/5	5		
Shores, Evelyn	D	2/2		0	1	0		2/2	16	50	0	1	0		7/0)		
Taitano, Maggie	D	2/1		0	0	0		2/1	8	30	0	0	0		7/0)		
Thompson, Alyssa	F	2/2		1	0	0		2/2	14	15	1	0	0		7/3	3		
Thompson, Gisele	D	2/2		0	0	0		2/2	10)5	0	0	0		7/0)		
Uribe, Alivia	F	2/1		0	0	0		2/1	9	98	0	0	0		2/0)		
Wy, Teagan	GK	2/1		0	0	0		2/1	8	30	0	0	0		5			
Own Goal				0							0					_		
TOTAL		2/2		3	3	0/0		2/2	10	60	3	3	0/0					
Opponents		2/2		2	0	0/0		2/2	10	60	2	0	0/0					
GOALKEEPING STATISTICS																		
		2	019	Ove	erall	Stat	s	2019 In	ternati	ona	l Sta	ats				Caree	er U	-15
	GP/0	as w	L 1	τı	GF G	A S	0*	GP/GS	Min	W	L I	GF	GA	S0*	GAA	W	L	Т
Reason, Nona	2/1	0	0	1	0	1	0	2/1	80	0	0 1	. 0	1	0	1.13	2	0	1
Wy, Teagan	2/1	1	0 (0	3	1	0	2/1	80	1	0 0) 3	1	0	1.13	3	1	0

*Not including one shared shutout (Reason/Wy, 6/16)

0

0 1 1

1 1 3 2 0

2 3 0

2/2

2/2

2019 U.S. UNDER-15 GNT RESULTS

2/2

2/2

160 1 0 1

160 0 1 1

3 2

2

3

0 1.13

0 1.69

Overall Record: 1-0-1 (GF: 3, GA: 2) U-15 International Record: 1-0-1 (GF: 3, GA: 2)

Date	Opponent	Result	Goal Scorers	Venue
June 14	Netherlands U-15	2-2 T	Evans, Rader	Schalkhaar, Netherlands
June 16	Netherlands U-15	1-0 W	Thompson	Schalkhaar, Netherlands

Goal Scorers: Goal Scorers: Elise Evans, Katherine Rader, Alyssa Thompson

197

TOTAL

Opponents

U.S. UNDER-14 GIRLS' NATIONAL TEAM

U.S. UNDER-14 GIRLS' NATIONAL TEAM

Over the years, the play of the United States Youth National Teams has confirmed its status as the top nation for women's and girls' youth soccer in Concacaf, as well as one of the best in the world. The work done with the U.S. Under-14 Girls' National Team program, which has been in existence since 1999, is a major reason for the increasing quantity and quality of young players vying for spots on the numerous U.S. Women's National Teams.

In 2015, the structure of the USA's Youth National Teams was adjusted with new programming added at the Under-16 and Under-19 levels. U.S. Soccer now has Girls' and Women's Youth National Teams at the U-14, U-15, U-16, U-17, U-18, U-19, U-20 and U-23 levels.

The structure means that U.S. Soccer now has two tracks for players, one for players born in even years and the other for those born in odd years. Players born in odd years, which are the age-cut-off years for the FIFA U-17 Women's World Cup, follow the path of U-15 (2 years), U-17 (2 years) and U-19 (2 years). Players born in even years, which are the age-cut-off years for the FIFA U-20 Women's World Cup, follow the path of U-16 (2 years), U-18 (2 years), U-18 (2 years), U-18 (2 years).

In winter 2018, a new YNT U-14 Talent Identification Program was launched for top male players across the country. A similar program will be implemented for female players during 2020. The program will feature three Regional Mini-Camps, one each in the West, Central and East areas of the United States and a U-14 National Training Camp in Summer of 2020.

Players are identified and monitored for the U.S. Youth National Teams through scores of YNT TID Centers that are staged across the country throughout the year and through youth soccer development programs such as ECNL, ODP, id2, National League and more.

Since the Talent Identification department was established in 2017, it has been headed by Mirelle van Rijbroek, who oversees the running of the YNT ID Centers and the Regional Mini-Camps with the goal of identifying and monitoring players for the Youth National Teams. The three regional Talent Identification Managers are Katie Cole in the Central region, Diane Drake in the East and Marieke Laurens in the West.

Players for Youth National Teams are identified and monitored by U.S. Soccer's National Team coaching staff and Girls' TID Managers as well as YNT Network Scouts spread throughout the country, which includes about 90 scouts nation-wide. U.S. Soccer is also constantly reaching out and connecting with clubs and coaches for recommendations on players both verbally and online.

In 1999, U.S. Soccer started what was then called the U.S. Under-14 National Development Program, knowing that in order to continue to compete with the elite countries on the international level, the U.S. would have to build a base of players from the youth level up. The U-14 program has evolved in its structure but still serves the purpose of introducing the USA's top young players to a level of soccer they would not otherwise experience at this point in their careers. Additionally, players are involved in international games that are invaluable in their development.

The U-14 girls' program has helped to produce numerous players who have made an impact on the older levels of the Women's National Team. Women's World Cup champion Heather O'Reilly and Lindsay Tarpley, both 2002 U-19 Women's World Cup Champions and Olympic gold medalists, attended U-14 National Team camps at the beginning of their careers. Other well-known names in the WNT program that began their careers as U-14s include Lori Chalupny, Leslie Osborne and Tobin Heath, as well as 2012 U-20 Women's World Cup champions Julie Johnston, Crystal Dunn, Cari Roccaro, Abby Smith, Maya Hayes, Sarah Killion, Bryane Heaberlin, Morgan Brian, Mollie Pathman, Samantha Mewis and Vanessa DiBernardo. In addition, 2016 Olympian, 2019 Women's World Cup champion and two-time U-20 Women's World Cup Team member Mallory Pugh also started her WNT career at the U-14 level.

COMPETITIONS

200



FIFA COMPETITIONS

FIFA WORLD CHAMPIONSHIPS

The Federation Internationale de Football Association (FIFA) conducts eight major outdoor soccer world championships played at the international level. Those tournaments are the FIFA World Cup, the FIFA Women's World Cup, the Men's Olympic Football Tournament, the Women's Olympic Football Tournament, the FIFA Under-20 World Cup, the FIFA Under-17 World Cup, the FIFA Under-17 World Cup, the FIFA Under-17 World Cup. Additionally, FIFA also conducts the Futsal World Cup every four years, and the Beach Soccer World Cup bennially. A quick synopsis of these tournaments is listed below. More detail can be found on USA performances at each of these tournaments throughout the U.S. Men's National Team Media Guide.

FIFA WORLD CUP

The FIFA World Cup has been played 20 times since the first competition in 1930 in Uruguay. The tournament has grown in stature over the years and has become not only the biggest sporting event in the world, but also simply the biggest event in the world every four years. Outside of the USA's third-place finish in the inaugural tournament, the team's quarterfinal run in 2002 is the side's best World Cup finish.

	Year 1930 1934 1938 1950 1954 1966 1970 1976 1970 1978 1982 1986 1990 1994 2002 2006 2010 2014 2018 2022	Location Uruguay Italy France Brazil Switzerland Sweden Chile England Mexico West Germany Argentina Spain Mexico Italy United States France Korea/Japan Germany South Africa Brazil Russia Qatar	Champion Uruguay Italy Italy Uruguay West Germany Brazil England Brazil West Germany Argentina Italy Argentina West Germany Brazil France Brazil Italy Spain Germany France	Runner-up Argentina Czechoslovakia Hungary Brazil Hungary Sweden Czechoslovakia West Germany Italy Holland Holland West Germany West Germany Argentina Italy Brazil Germany France Netherlands Argentina Croatia	Third place United States Germany Brazil Sweden Austria France Chile Portugal West Germany Poland Brazil Poland France Italy Sweden Croatia Turkey Germany Germany Netherlands Belgium	Fourth place Yugoslavia Austria Sweden Spain Uruguay West Germany Yugoslavia Soviet Union Uruguay Brazil Italy France Belgium England Bulgaria Holland Korea Republic Portugal Uruguay Brazil England -	Teams 13 16 15 13 16 16 16 16 16 16 16 24 24 24 24 24 24 24 32 32 32 32 32 32 32 32 32 32 32
D	2022 2026	Qatar Canada, Mexico, USA	-	-	-	-	32 48
	2020	Canada, MEXICO, OSA	-	_	-	_	40

FIFA WOMEN'S WORLD CUP

The FIFA Women's World Cup has been contested on seven occasions with the USA earning three championships (China '91, USA '99 and Canada '15), Germany two (USA '03 and China '07) and Norway (Sweden '95) and Japan (Germany '11) one each. The 2011 Women's World Cup featured 16 teams for the fourth time, after seeing 12 compete in both 1991 and 1995. Most recently, Canada hosted the biggest event in women's soccer in 2015, where the USA defeated Japan in dominant fashion in the final to lift its third trophy – the only country to win a Women's World Cup three times. Additionally, Canada 2015 was the first time the Women's World Cup featured 24 nations.

ι.	Year	Location	Champion	Runner-up	Third place	Fourth place	Teams
	1991	China	United States	Norway	Sweden	Germany	12
2	1995	Sweden	Norway	Germany	USA	China	12
	1999	United States	United States	China	Brazil	Norway	16
5	2003	United States	Germany	Sweden	United States	Canada	16
5	2007	China	Germany	Brazil	United States	Norway	16
5	2011	Germany	Japan	United States	Sweden	France	16
5	2015	Canada	United States	Japan	England	Germany	24
	2019	France	United States	Netherlands	Sweden	England	24

OLYMPIC FOOTBALL TOURNAMENTS

After competing as an exhibition sport at the 1900 and 1904 Olympic Games, soccer became the first team sport included in the Olympics with the first official tournament dating back to the 1908 London Games when the United Kingdom defeated Denmark to claim the gold medal. Since that time soccer has been part of every Olympiad except the 1932 event in the United States.

On the women's side, the sport wasn't introduced to the Olympics until the 1996 competition in the United States. The U.S. claimed the inaugural gold medal in women's Olympic football by defeating China 2-1 on Aug. 1, 1996, in front of a capacity crowd of 76,481 fans in Athens, Georgia.

The growth of professional football after World War II meant that some of the best players were not eligible to compete in the Olympics. Nevertheless, the Olympic Tournament retained its vitality as a forum for the amateur game. In 1952, Hungary's great generation with players such as Grosics, Czibor, Puskas and Kocsis won the tournament in Helsinki. After that, and until Los Angeles in 1984, all the Olympic titles went to Eastern Europe, a span of eight straight tournaments.

When the Olympics entered the modern era, FIFA was obliged to reconsider its position for the Barcelona 1992 tournament, where, for the first time, the tournament was restricted to Under-23 national teams. In 1996, FIFA altered the U-23 designation slightly, allowing teams to add three overage players into the mix, a rule that was still in effect for the 2012 Olympiad.

Through the 1928 Olympics in Holland, Olympic caps were counted as full international appearances, but that designation changed with the advent of the World Cup in 1930. Although the Olympic Games football tournament actually falls under the realm of the International Olympic Committee, FIFA presides over the event on behalf of the IOC.

MEN'S OLYMPIC SOCCER TOURNAMENT

Year 1908 1912 1920	Location London, Great Britain Stockholm, Sweden Antwerp, Belgium	Gold Medal United Kingdom United Kingdom Belgium	Silver Medal Denmark Denmark Spain	Bronze Medal Netherlands Netherlands Netherlands	Teams 5 11 14
1924	Paris, France	Uruguay	Switzerland	Sweden	22
1928	Amsterdam, Holland	Uruguay	Argentina	Italy	17
1932	Los Angeles, USA		- no tournament		
1936	Berlin, Germany	Italy	Austria	Norway	16
1948	London, Great Britain	Sweden	Yugoslavia	Denmark	18
1952	Helsinki, Finland	Hungary	Yugoslavia	Sweden	25
1956	Melbourne, Australia	Soviet Union	Yugoslavia	Bulgaria	11
1960	Rome, Italy	Yugoslavia	Denmark	Netherlands	16
1964	Tokyo, Japan	Hungary	Czechoslovakia	East Germany	14
1968	Mexico City, Mexico	Hungary	Bulgaria	Japan	16
1972	Munich, W. Germany	Poland	Hungary	E. Germany & Soviet Union	13
1976	Montreal, Canada	East Germany	Poland	Soviet Union	16
1980	Moscow, Soviet Union	Czechoslovakia	East Germany	Soviet Union	16
1984	Los Angeles, USA	France	Brazil	Yugoslavia	16
1988	Seoul, South Korea	Soviet Union	Brazil	West Germany	16
1992	Barcelona, Spain	Spain	Poland	Ghana	16
1996	Atlanta, USA	Nigeria	Argentina	Brazil	16
2000	Sydney, Australia	Cameroon	Spain	Chile	16
2004	Athens, Greece	Argentina	Paraguay	Italy	16
2008	Beijing, China	Argentina	Nigeria	Brazil	16
2012	London, England	Mexico	Brazil	Korea Republic	16
2016	Rio de Janeiro, Brazil	Brazil	Germany	Nigeria	16
2020	Tokyo, Japan	-	-	-	16

WOMEN'S OLYMPIC SOCCER TOURNAMENT

Year	Location
1996	Atlanta, USA
2000	Sydney, Australia
2004	Athens, Greece
2008	Beijing, China
2012	London, England
2016	Rio de Janeiro, Brazil
2020	Tokyo, Japan

Gold Medal United States Norway United States United States Germany Silver Medal China United States Brazil Brazil Japan Sweden

Bronze Medal Norway Germany Germany Germany Canada Canada

PROGRAMS COMPETITIONS



Teams

8

8

10

12

12

FIFA COMPETITIONS

202

×

FIFA UNDER-20 WORLD CUP

Contested every two years, the FIFA Under-20 World Cup is restricted to players under 20 years of age. The tournament was renamed from the FIFA World Youth Championship in 2006. The U.S. has qualified for the tournament on 16 occasions, finishing fourth in 1989 (Saudi Arabia). At the most recent tournament in 2019 in Poland, the U.S. opened group play 2-1 loss to eventual champions Ukraine before reeling off victories against Nigeria (2-0) and Qatar (1-0) to advance to the knockout stage. In the Round of 16, the U-20 MNT won a thrilling game against favorites France 3-2 to move on to the quarterfinals where it faced eventual third place finisher Ecuador and dropped an incredibly competitive match, 2-1. The U-20 MNT's performance marked the third consecutive time the team reached the quarterfinals after also doing so in 2017 and 2015, making the USA the only nation to reach the quarterfinals of the last three U-20 World Cups.

Year 1977 1979 1981 1983 1985 1987 1991 1993 1995 1995 1995 1995 2001 2003 2005 2007 2009 2011 2013	Location Tunisia Japan Australia Mexico Soviet Union Chile Saudi Arabia Portugal Australia Qatar Malaysia Nigeria Argentina UAE Holland Canada Egypt Colombia Turkey	Champion Soviet Union Argentina West Germany Brazil Brazil Portugal Portugal Portugal Brazil Argentina Argentina Brazil Argentina Brazil Argentina Brazil France	Runner-up Mexico Soviet Union Qatar Argentina Spain West Germany Nigeria Brazil Ghana Brazil Uruguay Japan Ghana Spain Nigeria Czech Republic Brazil Portugal Uruguay	Third place Brazil Uruguay Romania Poland Nigeria East Germany Brazil Soviet Union England Portugal Ireland Mali Egypt Colombia Brazil Chile Hungary Mexico Ghana	Fourth place Uruguay Poland England Korea Republic Soviet Union Chile United States Australia Australia Spain Ghana Uruguay Paraguay Argentina Morocco Austria Costa Rica France Iraq	Teams 16 16 16 16 16 16 16 16 16 16 16 24 24 24 24 24 24 24 24 24 24 24 24 24
2011	Colombia	Brazil	Portugal	Mexico	France	24
2017 2019	South Korea Poland	England Ukraine	Venezuela South Korea	Italy Ecuador	Uruguay Italy	24 24

FIFA UNDER-20 WOMEN'S WORLD CUP

Renamed the FIFA Under-20 Women's World Cup in 2008, the tournament was staged as a U-20 event for the first time in 2006 after two initial tournaments were played as Under-19 events. The inaugural FIFA U-19 Women's World Championship was held in Canada from Aug. 17-Sept. 1, 2002, with 12 teams. That first tournament was an incredible success, with the USA capturing the first championship via a Lindsay Tarpley golden goal in a 1-0 victory in front of 47,784 fans in Edmonton, Canada. The U.S. fell to Germany in the semifinals in Thailand in 2004, and in 2006 finished out of the top three for the first time in program history. In 2008, however, Golden Ball winner Sydney Leroux and Silver Ball winner Alex Morgan returned the U.S. to the top of the podium. After getting knocked out once again in penalty kicks in 2010, this time in the quarterfinal, a 1-0 victory against Germany in the 2012 U-20 Women's World Cup Final in Tokyo capped a remarkable run by the young Americans with defender and captain Julie Ertz (neé Johnston) earning the Bronze Ball. In 2014, the USA once again field on penalty kicks, losing to Korea DPR in a quarterfinal shootout after drawing 1-1, and in 2016 it finished in fourth place after losing to eventual World Cup champion Korea DPR in the semifinal, 2-1. The 2018 edition of the tournament saw the U.S. ousted from a tough group that included champions Japan and runner-up Spain.

	Year 2002 2004 2006 2008 2010 2012 2014	Location Canada Thailand Russia Chile Germany Japan Canada	Champion United States Germany Korea DPR United States Germany United States Germany	Runner-up Canada China China Korea DPR Nigeria Germany Nigeria	Third place Germany United States Brazil Germany Korea Republic Japan France	Fourth place Brazil Brazil USA France Colombia Nigeria Korea DPR	Teams 12 12 16 16 16 16 16 16
	2008	Chile	United States	Korea DPR	Germany	France	16
V	2010	Germany	Germany	Nigeria	Korea Republic	Colombia	16
Z	2012	Japan	United States	Germany	Japan	Nigeria	16
L	2014	Canada	Germany	Nigeria	France	Korea DPR	16
	2016	Papua New Guinea	Korea DPR	France	Japan	United States	16
2	2018	France	Japan	Spain	England	France	16
R	2020	Costa Rica/Panama	-	-	-	-	16

FIFA COMPETITIONS

FIFA UNDER-17 WORLD CUP

The Under-17 World Championship is contested every two years for players less than 17 years of age. The U.S. was the only team in the world to qualify for every U-17 World Championship, from the tournament's inception in 1985 through 2013. The first three tournaments were actually played as U-16 World Championship tournaments, but FIFA changed the event to its present U-17 status in 1989. The Concacaf region hosted the tournament for a second time in 2001, when Trinidad & Tobago served as the first-ever Caribbean host for a FIFA World Championship. Mexico became the first Concacaf team to win an outdoor men's world championship in 2005 with an impressive triumph in Peru before winning the tournament a second time in 2013 as the host country. The U.S. achieved its best result in 1999, finishing fourth. In 2019, the U-17 MNT did not escape its group which contained semifinalists the Netherlands, Senegal and Japan.

Year 1985 1987 1989 1991 1993 1995 1997 1999 2001 2003 2005 2007 2009 2011 2013 2015 2015 2017 2019	Location China Canada Scotland Italy Japan Ecuador Egypt New Zealand Trin. & Tobago Finland Peru Korea Republic Nigeria Mexico UAE Chile India Brazil	Champion Nigeria Soviet Union Saudi Arabia Ghana Brazil Brazil Brazil France Brazil Mexico Nigeria Switzerland Uruguay Nigeria Nigeria England Brazil	Runner-up West Germany Nigeria Scotland Spain Ghana Brazil Ghana Australia Nigeria Spain Brazil Spain Nigeria Mexico Mexico Mali Spain Mexico	Third place Brazil Ivory Coast Portugal Argentina Poland Argentina Spain Ghana Burkina Faso Argentina Holland Germany Spain Brazil Sweden Belgium Brazil France	Fourth place Guinea Italy Bahrain Qatar Chile Oman Germany United States Argentina Colombia Turkey Ghana Colombia Germany Argentina Mexico Mali Netherlands	Teams 16 16 16 16 16 16 16 16 16 16 16 16 24 24 24 24 24 24 24 24 24
2019	Brazil	Brazil	Mexico	France	Netherlands	24

FIFA UNDER-17 WOMEN'S WORLD CUP

The FIFA Under-17 Women's World Cup was played for the first time in 2008 in New Zealand. The U.S. made an impressive run to the final where it was defeated by Korea DPR in overtime. In 2012 in Azerbaijan, the USA was drawn into a group with eventual finalists France and Korea DPR, and despite not losing a game and earning five points in the group, the young Americans failed to advance to the knockout stage, becoming the first women's team in a FIFA event to earn five points in its group but not advance. The USA did not qualify for the 2010 or 2014 U-17 Women's World Cups, losing in penalty kicks in the semifinal of the qualifying tournaments. The USA failed to advance past the group stage in both 2016 and 2018.

Year	Location	Champion	Runner-up	Third place	Fourth place	Teams
2008	New Zealand	Korea DPR	United States	Germany	England	16
2010	Trinidad & Tobago	Korea Republic	Japan	Spain	Korea DPR	16
2012	Azerbaijan	France	Korea DPR	Ghana	Germany	16
2014	Costa Rica	Japan	Spain	Italy	Venezuela	16
2016	Jordan	Korea DPR	Japan	Spain	Venezuela	16
2018	Uruguay	Spain	Mexico	New Zealand	Canada	16
2020	India	_	-	-	-	16

FIFA FUTSAL WORLD CUP

The FIFA Futsal World Cup has been contested seven times with Brazil winning the first three tournaments, and Spain winning two championships in 2000 and 2004 before Brazil returned to glory as hosts in 2008 and defeated Spain for a fifth title in 2012. The Futsal World Cup is the only indoor tournament hosted by FIFA. The 1992 second-place finish was the best-ever showing in a FIFA event by a U.S. men's team, and came on the heels of a third-place finish in 1989.

Year 1989 1992 1996 2000 2004 2008 2012	Location Netherlands Hong Kong Spain Guatemala Chinese Taipei Brazil Thailand	Champion Brazil Brazil Brazil Spain Brazil Brazil Brazil	Runner-up Netherlands United States Spain Brazil Italy Spain Spain	Third place United States Spain Russia Portugal Brazil Italy Italy	Fourth place Belgium Iran Ukraine Russia Argentina Russia Colombia	Teams 16 16 16 16 16 20 24
				, , , , , , , , , , , , , , , , , , ,		
2016 2020	Colombia Lithuania	Argentina	Russia	Iran	Portugal	24 24
2020	Litituailla	—	—	—	—	24

FIFA COMPETITIONS

204

×

FIFA BEACH SOCCER WORLD CUP

۲

Beach soccer became a part of the FIFA family in 2005 when the first FIFA Beach Soccer World Cup was staged on Copacabana Beach in Rio de Janeiro. To everyone's surprise, France defeated Portugal in the final, while Brazil fell in the semis; however, Brazil rebounded to win four straight tournaments from 2006-09. 2011 marked the first time the competition was played biennially and ushered in a new era of dominance as Russia upended Brazil in the final before defeating Spain in 2013 to claim a second straight championship. Portugal won at home in 2015, while Brazil returned to glory in 2017 and earned its fifth title. Portugal captured its second title in 2019, which the USA qualified for but did not escape its group that featured semifinalists Japan and host nation Paraguay.

Year 2005 2006 2007 2008 2009 2011 2013 2015 2017	Location Brazil Brazil France Dubai Italy Tahiti Portugal Bahamas	Champion France Brazil Brazil Brazil Russia Russia Portugal Brazil	Runner-up Portugal Uruguay Mexico Italy Switzerland Brazil Spain Tahiti Tahiti	Third place Brazil France Uruguay Portugal Portugal Portugal Brazil Russia Iran	Fourth place Japan Portugal France Spain Uruguay El Salvador Tahiti Italy Italy	Teams 12 16 16 16 16 16 16 16 16 16 16 16 16
2017 2019	Paraguay	Portugal	Italy	Russia	Japan	16

FIFA CONFEDERATIONS CUP

The Confederations Cup was contested under FIFA's auspices for the first time in 1997 and replaced the Intercontinental Championship, which was staged in 1992 and 1995 with all three tournaments held in Saudi Arabia. In 1999, the Confederations Cup was held in Mexico and it returned to Asia in 2001, where it was staged as a precursor to the 2002 FIFA World Cup in Korea and Japan. In 2005, the competition became quadrennial, staged one year before the World Cup in the tournament's host country. Brazil won the tournament from 2005-13, defeating the U.S. in the final of the 2009 edition after the USA had built a 2-0 half-time lead. In 2017, defending World Cup champion Germany defeated South American champions Chile, 1-0 to claim its first Confederations Cup title.

2021 Qatar – – – 8		Year 1992 1995 1997 1999 2001 2003 2005 2009 2013 2017 2021	Location Saudi Arabia Saudi Arabia Saudi Arabia Mexico Korea / Japan France Germany South Africa Brazil Russia Qatar	Champion Argentina Denmark Brazil Mexico France France Brazil Brazil Brazil Germany	Runner-up Saudi Arabia Argentina Australia Brazil Japan Cameroon Argentina United States Spain Chile	Third place United States Mexico Czech Republic United States Australia Turkey Germany Spain Italy Portugal	Fourth place Ivory Coast Nigeria Uruguay Saudi Arabia Brazil Colombia Mexico South Africa Uruguay Mexico	Teams 4 6 8 8 8 8 8 8 8 8 8 8 8 8 8 8 8 8 8 8
--------------------	--	--	---	---	--	---	--	--



OLYMPIC HISTORY HISTORY OF SOCCER PARTICIPATION

The first official men's Olympic soccer tournament dates back to the 1908 London Games, when Great Britain defeated Denmark to claim the first soccer gold medal. Since that time soccer has been part of every Olympic Games Program, with the exception of the 1932 Los Angeles Games. The 1940 and 1944 Olympic Games were canceled completely due to the political tensions surrounding World War II.

The United States has competed in the men's Olympic finals 13 times, including five straight tournaments from 1984 to 2000. In addition, the U.S. qualified for – but did not compete in – the 1980 Moscow Games following a boycott by the U.S. Olympic Committee. The U.S. missed out on qualifying for the 2004 Athens Olympics, but returned in 2008 after finishing second at the Concacaf qualifying event, which was held in the U.S.

In 2012, the U.S. Women's National Team earned its third straight gold medal and fourth overall when it topped 2011 FIFA Women's World Cup champion Japan on Aug. 9 in front of more than 80,000 spectators at Wembley Stadium in London. The U.S. Men were eliminated in Concacaf qualifying in March, dropping to third place in their group following a late El Salvador goal in the closing seconds of a 3-3 draw on March 26.

Up until and including the 1988 Seoul Games, the Olympic soccer tournament was an unrestricted event, and thus the U.S. Olympic Soccer Team was essentially the U.S. National Team. However the tournament structure has changed since that time, and the restrictions on age and experience of players involved in Olympic competition has been under review by FIFA, which makes all tournament recommendations to the International Olympic Committee (IOC).

The 1992 Barcelona Games proved to be the turning point in the Olympic soccer tournament, when the tournament was competed as an under-23 event for the first time. Host Spain captured the title at Barcelona's famed Nou Camp Stadium in front of 95,000 jubilant fans. Spain's progress in the tournament aided struggling attendances in 1992, which were far lower than expected. There is little doubt that the poor attendance in Spain played a role in the changes made for the 1996 Atlanta Games.

Not only did Atlanta '96 signify the first time women's soccer was included in the Olympic Program, but the men's tournament was adapted from its under-23 format in 1992 to include three "overage" players. "Overage" players are those who were either over 23 years of age or who previously played in an Olympic Games soccer tournament. Claudio Reyna (who was age eligible in 1996, but had competed for the U.S. in 1992), Kasey Keller and Alexi Lalas were the USA's overage players in 1996.

In 2000, veteran defenders Jeff Agoos and Frankie Hejduk, as well as goalkeeper Brad Friedel, were selected as the USA's overage players, helping the team on an unprecedented tournament run, which saw the U.S. advance to the medal round before falling in the semifinals to a strong Spanish team.

For the 2008 Olympics in China, Brian McBride agreed to come out of international retirement and captained a team that included Under-23 stars Sacha Kljestan and Freddy Adu, who had paced the U.S. through qualifying. After a 1-0 victory against Japan in the first game, the U.S. was minutes away from upsetting reigning European champions Netherlands, but had to settle for a 2-2 tie after giving up a late free kick goal. In the third group game, eventual runner-up Nigeria took advantage of a third-minute red card by Michael Orozco and held on for a 2-1 win to send the U.S. home despite earning four points.

The U.S. Women's National Team claimed the inaugural gold medal in women's competition at the Atlanta Games with a 2-1 victory over China before 76,481 fans on Aug. 1, 1996, in Athens, Ga. The attendance mark, which at the time was the largest crowd to ever watch a women's athletic event, set the stage for the incredibly successful Women's World Cup staged in the U.S. in 1999. The gold medal victory culminated an impressive five-game undefeated run through the tournament in which the U.S. Women played in front of packed crowds.

As they did in 1996, the U.S. Women had a strong run to the medal stand in 2000, winning the "Group of Death" that included China, Nigeria and Norway. In the Gold Medal match, a spirited Norway team refused to yield and eventually took home the gold with a thrilling 3-2 overtime triumph.

205

The 2004 Athens Games were a fitting end for a number of U.S. veterans, including Mia Hamm, Julie Foudy and Joy Fawcett, who went out of the sport as they came into it: as champions. The never-say-die team won both its semifinal and final matches in overtime, courtesy of a Heather O'Reilly strike against Germany and an Abby Wambach goal against Brazil to claim the gold.

Four years later, the U.S. came into the Olympics without Wambach, the team's top scorer who broke her leg in a preparation match. With Pia Sundhage leading the team into her first World Championship as head coach, a new class of players including Hope Solo, Carli Lloyd and surprise leading scorer Angela Hucles led the team to gold with a 1-0 victory over Brazil.

In 2012, the U.S. Women went undefeated at 6-0-0 for the first time at an Olympic tournament. The USA's run included a thrilling come-from-behind victory in the semifinal against Canada, with Alex Morgan scoring the game-winner in the 123rd minute for the latest goal ever scored in a FIFA competition. In the gold medal match, Lloyd scored both U.S. goals against Japan and the USA became the first country – in either men's or women's soccer – to earn a fourth gold.

In 2016, the U.S. women defeated New Zealand 2-0 to open their Olympic tournament in Belo Horizonte, and went on to defeat France 1-0 before drawing Colombia 2-2 in Manaus to win the group. In the quarterfinal round, the USA fell to Sweden in penalty kicks following a 1-1 draw through regulation and extra time despite outshooting Sweden 27 to 6 and dominating much of the match. It was the first time in USWNT's history that the team did not medal at an Olympic tournament.

ALL-TIME OLYMPIC RESULTS WOMEN'S OLYMPIC SOCCER TOURNAMENT

	U.S	U.S. Women's National Team - Olympic finals record: 25-2-5								
			Brazil 2016 - Finals							
Date	Opponent	Result	U.S. Goals	Location	Attendand					
Aug. 12	Sweden	1-1 T (3-4 pk		Brasilia	13,89					
Aug. 9	Colombia	2-2 T	Dunn, Pugh	Manaus	30,55					
Aug. 6	France	1-0 W	Lloyd	Belo Horizonte	11,78					
Aug. 3	New Zealand	2-0 W	Morgan, Lloyd	Belo Horizonte	10,05					
Brazil 2016 - Qualifying										
Date	Opponent	Result	U.S. Goals	Location	Attendan					
Feb. 21	Canada	2-0 W	Horan, Heath	Houston	10,11					
Feb. 19	Trinidad & Tobago	5-0 W	Heath, Morgan (3), Lloyd	Houston	5,56					
Feb. 15	Puerto Rico	10-0 W	Dunn (5), Lloyd, O'Hara, Press,	Frisco, Texas	7,65					
			Rivera (og), S. Mewis							
Feb. 13 Mexico		1-0 W	Lloyd	Frisco, Texas	15,03					
Feb. 10 Costa Rica 5-0 W		Morgan (2), Lloyd, Dunn, Press	Frisco, Texas	8,14						
			London 2012 - Finals							
Date	Opponent	Result	U.S. Goals	Location	Attendan					
Aug. 9	Japan	2-1 W	Lloyd (2)	London, England	80,20					
Aug. 6	Canada	4-3 W (ot)	Rapinoe (2), Wambach, Morgan	Manchester, England	26,64					
Aug. 3	New Zealand	2-0 W	Wambach, Leroux	Newcastle, England	10,44					
July 31	Korea DPR	1-0 W	Wambach	Manchester, England	29,52					
July 28	Colombia	3-0 W	Rapinoe, Wambach, Lloyd	Glasgow, Scotland	11,31					
July 25	France	4-2 W	Wambach, Morgan (2), Lloyd	Glasgow, Scotland	18,09					
			London 2012 - Qualifying							
Date	Opponent	Result	U.S. Goals	Location	Attendan					
Jan. 29	Canada	4-0 W	Morgan (2), Wambach (2)	Vancouver, Canada	25,42					
Jan. 27	Costa Rica	3-0 W	Heath, Lloyd, Morgan	Vancouver, Canada	22,95					
Jan. 24	Mexico	4-0 W	Lloyd (3), O'Reilly	Vancouver, Canada	7,59					
Jan. 22	Guatemala	13-0 W	Leroux (5),	Vancouver, Canada	6,2					
			Wambach (2), Cheney, Rapinoe	,	,					
			Lloyd, Rodriguez, Lindsey, Morgan							
	Deminina Dem	14-0 W	Rodriguez (5),	Vancouver, Canada	6,3					
Jan. 20	Dominican Rep.									
Jan. 20	Dominican Rep.	140 11	O'Reilly (3), Wambach (2)	,	.,.					





۲

Date Aug. 21 Aug. 18 Aug. 15 Aug. 12	Opponent Brazil Japan Canada New Zealand	Result 1-0 W (ot) 4-2 W 2-1 W (ot) 4-0 W	Beijing 2008 - Finals U.S. Goals Lloyd Hucles (2), Chalupny, O'Reilly Hucles, Kai O'Reilly, Rodriguez,	Location A Beijing, China Beijing, China Shanghai, China Shenyang, China	Attendance 51,612 50,937 26,129 12,453
Aug. 9 Aug. 6	Japan Norway	1-0 W 0-2 L	Tarpley, Hucles Lloyd -	Qinhuangdao, China Qinhuangdao, China	16,912 17,673
Date April 12 April 9 April 6 April 4	Opponent Canada Costa Rica Mexico Jamaica	Result 1-1 T (6-5 pk) 3-0 W 3-1 W 6-0 W	Beijing 2008 - Qualifying U.S. Goals Lloyd Kai (2), O'Reilly Kai (2), Wambach Lloyd, Cheney, Wambach (2), O'Reilly, Heath	Location A Ciudad Juarez, Mexic Ciudad Juarez, Mexic Ciudad Juarez, Mexic	o 19,850 o 22,280
Date Aug. 26 Aug. 23 Aug. 20 Aug. 17 Aug. 14 Aug. 11	Opponent Brazil Germany Japan Australia Brazil Greece	Result 2-1 W (ot) 2-1 W (ot) 2-1 W 1-1 T 2-0 W 3-0 W	Greece 2004 - Finals U.S. Goals Tarpley, Wambach Lilly, O'Reilly Lilly, Wambach Lilly Hamm, Wambach Boxx, Wambach, Hamm	Location A Athens, Greece Heraklio, Greece Thessaloniki, Greece Thessaloniki, Greece Heraklio, Greece	Attendance 10,416 5,165 1,418 3,320 17,123 16,000
Date March 5 March 3 Feb. 29 Feb. 27 Feb. 25	Opponent Mexico Costa Rica Mexico Haiti Trin. & Tobago	Result 3-2 W 4-0 W 2-0 W 8-0 W 7-0 W	Greece 2004 - Qualifying U.S. Goals Tarpley, Wambach, Foudy Wagner, Wambach, Lilly, Boxx Own Goal, Wambach Wagner, Parlow (3), MacMillan, Tarpley, Wambach, own goal Boxx (3), Lilly, Hamm (2), Wambach	Heredia, Costa Rica San Jose, Costa Rica San Jose, Costa Rica Heredia, Costa Rica	3,000 2,000
Date Sept. 28 Sept. 24 Sept. 20 Sept. 17 Sept. 14	Brazil Nigeria China PR	Result 2-3 L (ot) 1-0 W 3-1 W 1-1 T 2-0 W	Sydney 2000 - Finals U.S. Goals Milbrett (2) Hamm Chastain, Lilly, MacMillan Foudy Milbrett, Hamm	Location Sydney Canberra Melbourne Melbourne Melbourne	Attendance 22,848 11,000 24,623 58,061 16,043

(The U.S. qualified by finishing in the top seven at the 1999 Women's World Cup.)

			Atlanta 1996 - Finals		
Date	Opponent	Result	U.S. Goals	Location	Attendance
Aug. 1	China PR	2-1 W	MacMillan, Milbrett	Athens, Georgia	76,489
July 28	Norway	2-1 W (ot)	Akers, MacMillen	Athens, Georgia	64,196
July 25	China PR	0-0 T	_	Miami, Florida	55,650
July 23	Sweden	2-1 W	Venturini, MacMillan	Orlando, Florida	28,000
July 21	Denmark	3-0 W	Venturini,Hamm, Milbrett	Orlando, Florida	25,303
					(

(The U.S. automatically qualified as host country for the 1996 Olympics.)

208

* K

All-Time Women's U.S. Olympic Soccer Appearances

۲

1996-present - Full U.S. Women's National Team (each appearance counts as a full international cap)

<i>r</i> .	
K	Player Akers, Michelle
	Boxx, Shannon
K	Brian, Morgan
,	Buehler, Rachel
	Chalupny, Lori
	Chastain, Brand
	Cox, Stephanie
	Dunn, Crystal
	Engen, Whitney
	Fair, Lorrie
	Fawcett, Joy
	Foudy, Julie
	Gabarra, Carin
	Hamm, Mia
	Heath, Tobin
	Holiday, Lauren
	Horan, Lindsey
	Hucles, Angela
	Johnston, Julie
	Kai, Natasha
	Klingenberg, Me
	Krieger, Ali
	Leroux, Sydney
	LePeilbet, Amy
	Lilly, Kristine

Player	Caps G	ioals	Olympic Games	Player	Caps	Goals	Olympic Games
Akers, Michelle	5	1	1996	MacMillan, Shanno		4	1996, 2000
Boxx, Shannon	14	1	2004, 2008, 2012	Markgraf, Kate	16	0	2000, 2004, 2008
Brian, Morgan	4	0	2016	Milbrett, Tiffeny	10	5	1996, 2000
Buehler, Rachel	8	0	2008, 2012	Mitts, Heather	9	0	2004, 2008, 2012
Chalupny, Lori	5	1	2008	Morgan, Alex	10	6	2012, 2016
Chastain, Brandi	13	1	1996, 2000, 2004	Mullinix, Siri	5	0	2000
Cox, Stephanie	5	0	2008	O'Hara, Kelley	10	0	2012, 2016
Dunn, Crystal	4	1	2016	O'Reilly, Heather	14	3	2004, 2008, 2012
Engen, Whitney	2	0	2016	Overbeck, Carla	5	0	1996, 2000
Fair, Lorrie	5	0	2000	Parlow, Cindy	9	0	1996, 2000, 2004
Fawcett, Joy	16	0	1996, 2000, 2004	Pugh, Mallory	3	1	2016
Foudy, Julie	16	1	1996, 2000, 2004	Press, Christen	4	0	2016
Gabarra, Carin	4	0	1996	Rampone, Christie	22	0	2000, '04, '08, '12
Hamm, Mia	15	5	1996, 2000, 2004	Rapinoe, Megan	8	3	2012, 2016
Heath, Tobin	12	0	2008, 2012, 2016	Roberts, Tiffany	5	0	1996
Holiday, Lauren	8	0	2008, 2012	Rodriguez, Amy	10	1	2008, 2012
Horan, Lindsey	4	0	2016	Sauerbrunn, Becky	6	0	2012, 2016
Hucles, Angela	8	4	2004, 2008	Scurry, Briana	11	0	1996, 2000, 2004
Johnston, Julie	2	0	2016	Solo, Hope	16	0	2008, 2012, 2016
Kai, Natasha	6	1	2008	Serlenga, Nikki	2	0	2000
Klingenberg, Megl	nan 3	0	2016	Tarpley, Lindsay	12	2	2004, 2008
Krieger, Ali	2	0	2016	Venturini, Tisha	5	2	1996
Leroux, Sydney	4	1	2012	Wagner, Aly	5	0	2004, 2008
LePeilbet, Amy	5	0	2012	Wambach, Abby	11	9	2004, 2012
Lilly, Kristine	16	4	1996, 2000, 2004	Whitehill, Cat	5	0	2004
Lloyd, Carli	16	8	2008, 2012, 2016	Wilson, Staci	1	0	1996
Long, Allie	4	0	2016				

All-Time Women's U.S. Olympic Qualifying Appearances

	Player (Caps	Goals	Olympic G	ames	Player	Caps	Goals	Olympic Games
	Barnhart, Nicole	2	0		2008	Markgraf, Kate	8	0	2004, 2008
	Boxx, Shannon	11	4	2004, 2008, 2	2012	McCaffrey, Stephar	nie 1	0	2016
	Brian, Morgan	5	0	2	2016	Mewis, Samantha	2	1	2016
٩.	Buehler, Rachel	6	1	2008, 2	2012	Mitts, Heather	7	0	2004, 2012
	Chalupny, Lori	4	0	2	2008	Morgan, Alex	9	9	2012, 2016
i.	Cox, Stephanie	2	0	2	2008	Mullinix, Siri	2	0	2004
2	Dunn, Crystal	5	6	2	2016	Naeher, Alyssa	1	0	2016
	Fawcett, Joy	4	0	2	2004	O'Hara, Kelley	6	1	2012, 2016
	Foudy, Julie	4	1	2	2004	O'Reilly, Heather	7	6	2008, 2012
	Hamm, Mia	5	2	2	2004	Osborne, Leslie	5	0	2004, 2008
	Heath, Tobin	9	5	2008, 2012, 2	2016	Parlow, Cindy	2	3	2004
ς.	Hinkle, Jaelene	3	0		2016	Press, Christen	5	2	2016
	Holiday, Lauren	6	3	2008, 2	2012	Pugh, Mallory	5	0	2016
5	Horan, Lindsey	4	1		2016	Rapinoe, Megan	4	1	2012
i.	Hucles, Angela	4	0	2	2004	Rodriguez, Amy	8	6	2008, 2012
	Johnston, Julie	4	0	2	2016	Rampone, Christie	11	0	2004, 2008, 2012
	Kai, Natasha	3	4		2008	Sauerbrunn, Becky		0	2012, 2016
	Klingenberg, Megha	n 5	0		2016	Scurry, Briana	3	0	2004
	Krieger, Ali	4	0	2012, 2		Solo, Hope	11	0	2008, 2012, 2016
	LePeilbet, Amy	6	0	2004, 2	2012	Sonnett, Emily	2	0	2016
2	Leroux, Sydney	3	5		2012	Tarpley, Lindsay	9	2	2004, 2008
2	Lilly, Kristine	4	2	2	2004	Wagner, Aly	3	2	2004
ł.	Lindsey, Lori	3	1		2012	Wambach, Abby	14	14	2004, 2008, 2012
	Lloyd, Carli	14	12	2008, 2012, 2		White, Kacey	2	0	2008
	MacMillan, Shannor	n 5	1	2	2004	Whitehill, Cat (Reddi	ck) 7	0	2004, 2008

۲

All-Time Olympic Results and Lineups

Aug. 12, 2016	Aug. 9, 2016	Aug. 6, 2016	Aug. 3, 2016	Aug. 9, 2012	Aug. 6, 2012
vs. Sweden	vs. Colombia	vs. France	vs. New Zealand	vs. Japan	vs. Canada
@Brasilia, Brazil: 1-1 (3-4PKs)	@ Manaus, Brazil: 2-2	@ Bele Horizonte, Brazil: 1-0	@ Belo Horizonte, Brazil: 2-0	@ London, England: 2-1 W	@ Manchester, England: 4-3 W
Solo	Solo	Solo	Solo	Solo	Solo
O'Hara (Rapinoe, Press)	Krieger	O'Hara	O'Hara	LePeilbet	LePeilbet (Leroux)
Sauerbrunn	Sauerbrunn	Engen	Johnston	Rampone (c)	Rampone (c)
Johnston	Engen	Sauerbrunn	Sauerbrunn	Buehler (Sauerbrunn)	Buehler (Sauerbrunn)
Klingenberg	O'Hara	Klingenberg (Press)	Klingenberg	O'Hara	O'Hara
Long (Dunn)	Brian (Long)	Long	Long	Rapinoe (Cheney)	Rapinoe-2
Brian	Horan,	Brian	Brian (Horan)	Boix	Lloyd
Lloyd (c)	Lloyd (c) (Morgan)	Lloyd (c)-1 (Horan)	Lloyd (c)-1	Lloyd-2	Cheney (O'Reilly)
Heath	Rapinoe (Pugh-1)	Dunn (Krieger)	Pugh (Dunn)	Heath	Heath
Morgan-1	Press	Morgan	Morgan-1 (Press)	Morgan	Morgan-1
Pugh (Horan)	Dunn-1	Heath	Heath	Wambach	Wambach-1
Aug. 3, 2012 vs. New Zealand @ Newcastle, England: 1-0 W Solo LePeilbet Rampone (c) Buehler O'Hara Rapinoe (O'Reilly) Lloyd Cheney (Rodriguez) Heath Morgan (Leroux-1) Wambach-1	July 31, 2012 vs. Korea DPR @ Manchester, England: 1-0 W Solo LePeilbet Rampone (c) Buehler (Sauerbrunn) O'Hara O'Reilly Lloyd Cheney (Rodriguez) Rapinoe (Heath) Morgan Wambach-1	July 28, 2012 vs. Colombia @ Glasgow, Scotland: 3-0 W Solo Mitts Rampone (c) Buehler O'Hara O'Reilly (Heath) Lloyd-1 Cheney Rapinoe-1 (Rodriguez) Morgan Wambach-1 (Leroux)	July 25, 2012 vs. France @ Glasgow, Scotland: 4-2 W Solo LePeilbet Rampone (c) Buehler O'Hara Rapinoe (Leroux) Boxx (Lloyd-1) Cheney Heath Morgan-2 (Rodriguez) Wambach-1	Aug. 21, 2008 vs. Brazil @ Beijing, China: 1-0 W (ot) Solo Mitts Markgraf Rampone (c) Chalupny O'Reilly (Kai) Boox Lloyd-1 Tarpley (Cheney) Rodriguez (Cox) Hucles	Aug. 18, 2008 vs. Japan @ Beijing, China: 4-2 W Solo Mitts (Cox) Markgraf Rampone (c) Chalupny-1 O'Reilly-1 Boxx Lloyd Boxx Lloyd Tarpley (Kai) Rodriguez (Cheney) Hucles-2
Aug. 15, 2008 vs. Canada @ Shanghai, China: 2-1 (ot) Solo Mitts Markgraf Rampone (c) Chalupny O'Reilly (Kai-1) Boxx Lloyd Tarpley (Heath) Hucles-1 Rodriguez (Cheney)	Aug. 12, 2008 vs. New Zealand © Shenyang, China: 4-0 W Solo Mitts (Cox) Buehler Rampone (c) Chalupny O'Reilly-1 (Wagner) Boxx Lloyd Tarpley-1 Hucles-1 Rodriguez-1 (Kai)	Aug. 9, 2008 vs. Japan @ Qinhuangdao, China: 1-0 W Solo Mitts Rampone (c) Markgraf Cox (Buehler) O'Reilly Boxx Lloyd-1 Tarpley (Heath) Hucles Rodriguez (Kai)	Aug. 6, 2008 vs. Norway @ Qinhuangdao, China: 0-2 L Solo Mitts Rampone (c) Markgraf Chalupny (Cox, Heath) O'Reilly Boxx Lloyd Tarpley (Rodriguez) Hlucles Kai	Aug. 26, 2004 vs. Brazil @ Athens: 2-1 W (ot) Scurry Rampone Markgraf Fawcett Chastain (Reddick) Box Tarplay-1 (0'Reilly-1) Foudy (c) Lilly Wambach-1 Hamm	Aug. 23, 2004 vs. Germany @Thessaloniki: 2-1 W (ot) Scurry Rampone Markgraf Fawcett Chastain (Reddick) Boxx Chastain (Reddick) Boxx Tarpley (O'Reilly-1) Foudy (c) (Wagner) Lilly-1 Wambach Hamm
Aug. 20, 2004	Aug. 17, 2004	Aug. 14, 2004	Aug. 11, 2004	Sept. 28, 2000	Sept. 24, 2000
ys. Japan	vs. Australia	vs. Brazil	vs. Greece	vs. Norway	vs. Brazil
@ Thessaloniki: 2-1 W	@ Thessaloniki: 1-1 W	@ Thessaloniki: 2-0 W	@ Heraklio: 3-0 W	@ Sydney: 2-3 L (ot)	@ Canberra: I-0 W
Scurry	Scurry	Scurry	Scurry	Mullinix	Mullinix
Rampone	Mitts	Rampone	Rampone	Pearce	Pearce
Markgraf	Reddick	Reddick (Mitts)	Reddick	Chastain	Fawcett
Fawcett	Fawcett	Fawcett	Fawcett	Fawcett	Sobrero
Chastain	Markgrafe	Markgraf	Markgraf	Sobrero	Chastain
Boxx	Boxx (Tarpley)	Boxx	Foudy (c) (Hucles)	L. Fair	Lifly
Tarpley	Wagner (Hucles)	Wagner (Tarpley)	Box-1	MacMillan (Parlow)	Foudy (c)
Foudy (c)	Foudy (c)	Foudy (c)	Wagner (Tarpley)	Foudy (c)	L. Fair
Lilly-1	Lilly-1	Lilly (O'Reilly)	Lilly	Lilly	MacMillan (Parlow)
Wambach-1	Parlow	Hamm-1	Hamm-1	Hamm	Milbrett
Hamm	Hamm (O'Reilly)	Wambach-1	Wambach-1 (Parlow)	Milbrett-2	Hamm-1
Sept. 20, 2000	Sept. 17, 2000	Sept. 14, 2000	Aug. 1, 1996	July 28, 1996	July 25, 1996
ys. Nigeria	ys. China PR	vs. Norway	vs. China PR	vs. Norway	vs. China PR
@ Melbourne: 3-1 W	@ Melbourne: 1-1 T	@ Melbourne: 2-0 W	Athens, Ga.: 2-1 W	Athens, Ga.: 2-1 W (ot)	Miami, Fla.: 0-0 T
Mullinix	Mullinix	Mullinix	Scurry	Scurry	Scurry
Pearce	Pearce	Pearce	Chastain	Chastain	Chastain
Fawcett	Fawcett	Fawcett	Overbeck (c)	Overbeck (c)	Overbeck (c)
Sobrero	Sobrero	Sobrero	Fawcett	Fawcett	Fawcett
Chastain-1	Chastain (Parlow)	Chastain	Lilly	Lilly	Lilly
Lilly-1 (Serlenga)	Lilly	Lilly	Foudy	Akers-1	Foudy The Source of Content
Foudy (c)	Foudy (c)-1	Foudy (c)	Venturini	Venturini	Venturini (Parlow)
L. Fair	L. Fair	L. Fair	Akers	Roberts	Roberts
MacMillan-1	MacMillan (Serlenga)	MacMillan	Hamm (Gabarra)	Foudy	MacMillan
Milbrett	Milbrett	Milbrett-1	MacMillan-1	Hamm	Akers
Hamm (Parlow)	Hamm	Hamm-1 (Parlow)	Milbrett-1 (Roberts)	Milbrett (MacMillan-1)	Milbrett (Gabarra)
July 23, 1996 vs. Sweden Oriando, Fla.: 2-1 W Scurry Chastain Overbeck (c) Fawcett Lilly Foudy Venturini-1 MacMillan-1 (Wilson) Hamm (Gabarra) Akers Milbrett (Roberts)	July 21, 1996 vs. Denmark Orlando, Fla.: 3-0 W Scurry Chastain Overbeck (c) Fawcett Lilly Foudy Venturini-1 MacMillan Hamm-1 (Gabarra) Akers (Parlow) Milbrett-1 (Roberts)				

WALL HISTORY MORE CUP HISTORY PROGRAMS COMPETITIONS

209

PAN-AM GAMES

*

PAN-AM GAMES HISTORY OF SOCCER PARTICIPATION

The Pan American Games are held every four years during the summer preceding the Olympic Games. In terms of the number of sports and athletes, the Pan American Games are second in size only to the Olympics. The men's soccer tournament has been part of every Pan American games since its inception and in 1999 women's soccer made its debut.

After scheduling conflicts kept the United States from competing in the 2003 games in Santo Domingo in the Dominican Republic, U.S. Soccer was able to return to the competition at the 2007 event in Rio de Janeiro, Brazil. However, conflicts again kept the U.S. out of the2011 event hosted in Mexico and will preclude participation in the 2015 event in Canada.

In 2007, the U.S. Men's team was represented by head coach Bob Jenkins' Under-18 Men's National Team, and after opening the tournament with a strong 2-1 win over Venezuela, the U.S. dropped its next two games and was eliminated. In its second match, the U.S. led Bolivia 2-0 at the half, only to lose 4-2. Against Mexico in its final group game, the teams were tied 0-0 with 15 minutes remaining when the U.S. was reduced to 10 men, and eventually lost 2-0.

That same year, the U.S. Under-20 Women's National Team had a very strong run into the tournament finals, behind a blistering six-goal tournament from Lauren Cheney (U.S. Soccer's Young Female Athlete of the Year in 2007). After winning their group with a 2-1-0 record, head coach Jill Ellis' U-20s defeated the Senior Canada Women's National Team 2-1 in the semifinal, then lost to the full Brazil Women's National Team 5-0 in the final.

In 1999, the U.S. Under-23 National Team competed in the men's tournament, while the U.S. Under-18 Women's National Team represented the U.S. in the women's competition held in Winnipeg, Canada. The U.S. Men captured the second Pan-Am Games Bronze Medal in their history with a 2-1 victory over the Canada in the third-place match. Carlos Bocanegra and a young Landon Donovan led the USA with goals in that match.

The Women's U-18 squad captured gold medal in the first-ever Pan American Women's Final with a hard-fought 1-0 win over an older Mexico squad. The U.S. Women dominated their opponents throughout the tournament, going undefeated in six games (5-0-1) while outscoring their opposition 22-2.

The first Pan American Games were held in 1951, but its history goes back two decades earlier. In 1932, the South American delegation of the International Olympic Committee (IOC) proposed the formation of an organization to promote amateur sports in the Americas. The idea led to the first Pan American Sports Congress in Buenos Aires, Argentina, in 1940. The 16 countries represented at the meeting formed the Pan American Sports Committee, and agreed to hold the first Pan American Games in 1942 in Buenos Aires, but World War II forced their postponement.

The idea stayed alive, and the first Pan American Games finally opened in Buenos Aires on Feb. 25, 1951. The organization governing the Games was renamed the Pan American Sports Organization (PASO) and is made up of nations of North, Central and South America and the Caribbean.

The soccer tournament at the Pan American Games has never enjoyed a very high profile, perhaps because in the past competing nations have not sent their strongest team. The one exception was the 1975 Games in Mexico City, when 110,000 spectators turned out at Azteca Stadium to watch the final between Mexico and Brazil.

Like many of the competing nations, the United States has used the competition as a preparation for the Olympic Games. In 1991, the U.S. won its first Pan American gold medal in soccer in Havana, Cuba, defeating Mexico 2-1 in overtime. Former U.S. Men's National Team midfielder Joe-Max Moore scored a sensational free kick to win that game for the Americans.

U.S. PAN AMERICAN GAMES RESULTS - WOMEN'S SOCCER TOURNAMENT

2007 PAN-AMERICAN GAMES - RIO DE JANEIRO, BRAZIL

9	Date	Opponent	Result	Location
	July 12	Paraguay	7-1 W	Rio de Janeiro, Brazil
ų	July 14	Panama	3-1 W	Rio de Janeiro, Brazil
K	July 18	Argentina	3-0 W	Rio de Janeiro, Brazil
K	July 20	Mexico	2-3 L	Rio de Janeiro, Brazil
K	July 23	Canada	2-1 W	Rio de Janeiro, Brazil
	July 26	Brazil (g)	0-5 L	Rio de Janeiro, Brazil
D				

1999 PAN-AMERICAN GAMES - WINNIPEG, CANADA

Date	Opponent	Result	Location
July 23	Costa Rica	6-0 W	Winnipeg, Canada
July 25	Mexico	1-1 T	Winnipeg, Canada
July 29	Trin. & Tobago	9-1 W	Winnipeg, Canada
July 31	Canada	3-0 W	Winnipeg, Canada
Aug. 2	Costa Rica	2-0 W	Winnipeg, Canada
Aug. 5	Mexico (g)	1-0 W	Winnipeg, Canada

The idea stayed alive, organization governing of nations of North, C The soccer tournamer past competing nation City, when 110,000 s Like many of the comp Games. In 1991, the 2-1 in overtime. Form win that game for the U.S. PAN AMERICAN Date Opponent July 12 Paraguay July 14 Panama July 18 Argentina July 20 Mexico July 26 Brazil (g) (g) Gold Medal Game



CONCACAF CHAMPIONSHIPS



Concacaf

CONCACAF WOMEN'S CHAMPIONSHIP HISTORY

Hosts, Champions & Qualifiers

Concacaf has hosted 14 competitions that have served as regional championships for women's national teams. The USA has participated in 13 of those tournaments, missing only the 1998 Concacaf Women's Championship when the Americans were automatic qualifiers for the 1999 FIFA Women's World Cup, which it hosted. The USA has won 12 Concacaf championships.

Eight of those tournaments were qualifying events for the FIFA Women's World Cup, four were Olympic Qualifying tournaments and two did not have any qualifying ramifications (the Women's Gold Cup in 2000 and the Concacaf Women's Championship in 1993). The 1996 and 2000 Olympic Women's Soccer Tournaments did not have Concacaf Qualifying events as the teams qualified for the Olympics based on their Women's World Cup finish the previous years.

Three of the tournaments were called Concacaf Women's Gold Cups. Those took place in 2000 (hosted by USA) when it was an eight-team competition that was not a qualifying tournament and featured guest team Brazil; in 2002 in a tournament co-hosted by Canada and the USA that served as the qualifying for the 2003 FIFA Women's World Cup; and a six-team event in 2006 hosted by the USA that served as qualifying for the 2007 FIFA Women's World Cup.

For all-time results and goal scorers for Concacaf Women's World Cup qualifying, please see page 136.

For all-time results and goal scorers for Concacaf Olympic qualifying, please see page 206.



CONCACAF CHAMPIONSHIPS
2018 (CONCACAF WOMEN'S CHAMPIONSHIP) Host: United States Champion: United States World Cup Qualifiers: USA, Canada, Jamaica 2016 (CONCACAF WOMEN'S OLYMPIC QUALIFYING CHAMPIONSHIP)
Host: United States Champion: United States World Cup Qualifiers: USA, Canada
2014 (CONCACAF WOMEN'S CHAMPIONSHIP) Host: United States Champion: United States World Cup Qualifiers****: USA, Costa Rica, Mexico, Canada
2012 (CONCACAF WOMEN'S OLYMPIC QUALIFYING TOURNAMENT) Host: Canada Champion: United States
Olympic Qualifiers: Canada, United States 2010 (CONCACAF WOMEN'S WORLD CUP QUALIFYING) Host: Mexico Champion: Canada
Women's World Cup Qualifiers***: Canada, Mexico, United States 2008 (CONCACAF WOMEN'S OLYMPIC QUALIFYING TOURNAMENT) Host: Mexico Champion: United States
Olympic Qualifiers: Canada, United States 2006 (CONCACAF WOMEN'S GOLD CUP) Host: United States Champion: United States World Cup Qualifiers**: Canada, United States
2004 (CONCACAF FINAL ROUND WOMEN'S OLYMPIC QUALIFYING) Host: Costa Rica Champion: United States Olympic Qualifiers: Mexico, United States
2002 (CONCACAF WOMEN'S GOLD CUP) Host: United States, Canada Champion: United States Women's World Cup Qualifiers: Canada, United States
2000 (CONCACAF WOMEN'S GOLD CUP)^ Host: United States Champion: United States
1998 (CONCACAF WOMEN'S CHAMPIONSHIP) Host: Canada Champion: Canada Women's World Cup Qualifiers*: Canada, Mexico, "United States
1994 (CONCACAF WOMEN'S CHAMPIONSHIP) Host: Canada Champion: United States Women's World Cup Qualifiers: Canada, United States
1993 (CONCACAF WOMEN'S CHAMPIONSHIP)^ Host: United States Champion: United States
1991 (CONCACAF WOMEN'S CHAMPIONSHIP) Host: Haiti Champion: United States

۲

Women's World Cup Qualifier: United States

^ Non-World Cup Qualifying competition

" United States participated in 1999 FIFA Women's World Cup as host, did not play in Concacaf tournament

* Mexico qualified for the 1999 FIFA Women's World Cup after defeating Argentina in a playoff, 6-3 on aggregate

** Mexico advanced to a playoff against Japan for a berth in the 2007 FIFA Women's World Cup, losing 3-2 on aggregate

*** United States qualified for the 2011 FIFA Women's World Cup after defeating Italy in a playoff, 2-0 on aggregate

**** Canada qualifies as host. T&T earns two-game playoff win vs. Ecuador for final WWC berth

212

* * * *

TIONAL TEAM M

U.S. HISTORY & INFO



7/2/20 6:14 AM

U.S. SOCCER FEDERATION



CINDY PARLOW CONE

U.S. Soccer President

Cindy Parlow Cone was elevated from Vice President to President of the U.S. Soccer Federation on March 12, 2020. Cone became the first female President of U.S. Soccer, the second sitting National Soccer Hall of Fame inductee and the first to hold the position who played for a senior U.S. National Team.

She was elected Vice President of U.S. Soccer in February of 2019 at the U.S. Soccer Annual General Meeting and served in the position for a year, completing the term that was vacated by Carlos Cordeiro when he was elected as president in 2018. She then was re-elected to a full, four-year term at the 2020 AGM in February.

Cone is a title-winning coach at the grassroots, collegiate and professional levels and holds a USSF "A" coaching license. During the past 20 years, she has served on U.S. Soccer's Referee Committee, Medical Advisory Committee, Appeals Committee, the Athletes' Council, and more recently with U.S. Soccer's Youth Task Force.

She has many years coaching at the youth level and is currently the Girls' Director for NCFC Youth in the Durham-Chapel Hill area.

The Memphis, Tennessee native was a star for the U.S. WNT during a career that spanned 1996-2004, earning 158 caps while scoring 75 goals, which still stands as 8th all-time on the USA's all-time goals list. Her seven career hat tricks are still second all-time behind Mia Hamm and Carli Lloyd. She also had 35 career assists. In 1998, she won U.S. Soccer's inaugural Young Female Player of the Year Award.

At 5-foot-11, she was a towering presence on the USA's forward line. During her career she was a two-time Olympic gold medal winner (1996 & 2004) and a member of the historic 1999 Women's World Cup winning side, scoring two goals in that tournament including a diving header against Nigeria in group play and the crucial opening score in the 2-0 semifinal victory against Brazil.

She played her last match for the U.S. WNT on Dec. 8, 2004, in a 5-0 win against Mexico at The Home Depot Center in Carson, Calif., in what was also the final match for Mia Hamm, Julie Foudy, Brandi Chastain and Joy Fawcett (who was on the bench but did not play).

She is the youngest player ever to win both an Olympic gold medal and a Women's World Cup title. In total, she played in nine Olympic matches and 11 World Cup matches. In 2000, she led the USA with 19 goals, which was her career high in a calendar year. She had four hat tricks that year, one shy of a U.S. record for a single year.

She also played for the USA's youth National Teams and played three seasons in the WUSA, the USA's first women's pro league, advancing to two championship games with the Atlanta Beat.

Inducted into the National Soccer Hall of Fame in 2018, Cone was a four-time All-American at the University of North Carolina, score 68 goals and 53 assists in 103 games, and was on teams that won three NCAA titles. She won both the Hermann Trophy and the M.A.C. Player of the Year awards as the consensus college soccer player of the year as a junior and a senior, which at the time, paired her with Mia Hamm as the only twotime winners of both awards. Cone was also pioneer of sorts for college soccer, entering UNC early after three years of high school. She majored in Education at UNC.

She also served as an assistant coach at UNC, winning four NCAA titles, including 2012 when she took coaching lead due to an illness to head coach Anson Dorrance's wife.

She was also the first head coach to win a National Women's Soccer League championship, guiding Portland Thorns FC to the title in 2013 during the league's inaugural season.

Parlow is on the board for the non-profit Goals for Girls, an organization that uses "soccer to teach leadership skills in young women and teach them how to be agents of change, in their own lives and in their communities."

In the summer of 2007, she married John Cone in Chapel Hill. She has a street -- Cindy Parlow Drive -- named after her in her hometown of Memphis, Tenn.

U.S. SOCCER FEDERATION

WILL WILSON

CEO / Secretary General U.S. Soccer Federation



Will Wilson was named CEO / Secretary General of the U.S. Soccer Federation on March 23, 2020. Wilson, 52, comes to U.S. Soccer with 29 years of vast and diverse experience in the international and domestic sports industry.

Wilson brings a strong vision and a proven track record of developing and implementing sound strategies in all aspects of the sports business. He joins U.S. Soccer from global sports agency Wasserman, where he served as Executive Vice President and Co-Head of Football for the last eight years. Wilson also held executive positions with Soccer United Marketing, the National Football League, Champ Car World Series and the Arena Football Lesgue.

Wilson's vision helped launch Wasserman's NFL representation practice with the signing of 2012 No.1 NFL Draft pick Andrew Luck, whose 2016 contract extension was then the largest in league history. During his tenure, the division grew to represent more than 100 NFL players with senior agents located across the country, one of the most comprehensive in the sport. As an NFLPA Certified Contract Advisor, Wilson has a deep understanding of labor issues as well as working within the constructs of a Collective Bargaining Agreement.

Prior to Wasserman, Wilson served as Executive Vice President of International Business & Special Events for Major League Soccer (MLS) and Soccer United Marketing (SUM) from 2008-12. Fluent in Spanish, he oversaw the League's international game business and the promotion of numerous major soccer matches and events while negotiating business relationships with some of the world's premier soccer properties.

During his time with MLS and SUM, Wilson managed all international business relationships, including FC Barcelona, Manchester United, the Concacaf Gold Cup and the game partnership with the Mexican Football Federation. Wilson's group also oversaw MLS's marquee events, including their annual MLS All-Star Game and MLS Cup.

Wilson lived in Mexico City for five years when he served as Managing Director of NFL Mexico. He guided all aspects of the League business in Latin America, including sponsorship, media rights, licensing and special events. He played a substantial role in securing for Mexico the first-ever regular season NFL game outside of the United States, which drew a record crowd of 103,000 fans at Azteca Stadium. He also led the negotiation team that restructured the NFL in-market terrestrial agreements to include joint live Super Bowl broadcasts for the first time.

Prior to his time in Mexico, Wilson served as General Manager of the NFL Europe League Scottish Claymores based in Glasgow, Scotland, where he developed and managed all business initiatives including ticket sales, sponsorship, marketing/promotion, public relations and event and fan development programs. Wilson also worked in Germany with the Frankfurt Galaxy in the World League of American Football as the Assistant Director of Public Relations.

Born in London, England, Wilson graduated with a degree in English Literature from Kenyon College in Gambier, Ohio, where he was a four-year letter winner in football. He also holds an MBA from the Tecnológico de Monterrey Graduate School of Business (EGADE) in Monterrey, Mexico. He has lived 28 years of his life abroad.

Wilson has volunteered as a youth coach in soccer, football, baseball and basketball and has experience in youth soccer having served as an Executive Board Member for North Carolina FC Youth and for the Triangle Futbol Club Alliance.

He is married and has three soccer-playing children.

216

* * ~

U.S. SOCCER BOARD OF DIRECTORS

The Board of Directors of U.S. Soccer is the governing board of the Federation in accordance with the Amateur Sports Act of 1978. Consisting of elected members representing all facets of soccer in the United States, the Board administers the affairs of the Federation between meetings of the National Council.

BOARD OF DIRECTORS

President Executive Vice President Immediate Past President (non-voting) Athlete Representatives

Pro Council Representatives Adult Council Representatives Youth Council Representatives At Large Representative Independent Directors CEO/Secretary General (non-voting) Cindy Parlow Cone

Carlos Cordeiro Chris Ahrens, Carlos Bocanegra, Lori Lindsey (Lindsay Tarpley Snow - Alternate) Don Garber, Steve Malik Richard Moeller, John Motta Dr. Pete Zopfi, Tim Turney Mike Cullina Lisa Carnoy, Patti Hart, Juan Uro Will Wilson

U.S. SOCCER PRESIDENTS

1913-1915	Gustav Randolph Manning
1915-1917	John A Fernley
1917-1919	Peter J. Peel
1919-1923	George Healey
1923-1924	Peter J. Peel
1924-1926	Morris W. Johnson
1926-1928	Andrew M. Brown
1928-1932	Armstrong Patterson
1932-1934	Elmer A. Schroeder
1934-1936	Joseph J. Barriskill
1936-1938	Joseph Triner
1938-1941	Harold S. Callowhill
1941-1945	Thomas E. Sager
1945-1948	Harry H. Fairfield
1948-1950	Walter J. Geisler
1950-1952	Fred W. Netto
1952-1954	James P. McGuire
1954-1957	Edward Sullivan
1957-1959	Walter Rechsteiner
1959-1961	Jack Flamhaft
1961-1963	J. Eugene Ringsdorf
1963-1965	George E. Fishwick
1965-1967	Frank E. Woods
1967-1969	Robert Guelker
1969-1971	Erwin A. Single
1971-1975	James P. McGuire
1975-1984	Gene Edwards
1984-1990	Werner Fricker
1990-1998	Alan I. Rothenberg
1998-2006	Dr. S. Robert Contiguglia
2006-2018	Sunil Gulati
2018-2020	Carlos Cordeiro
2020-present	Cindy Parlow Cone

DMEN'S NATIONAL .



U.S. SOCCER REFEREE PROGRAM

The U.S. Soccer Federation Referee Program's membership ranks among the largest of all FIFA nations with nearly 138,000 registered officials, instructors, assignors, and assessors. Officials registered with U.S. Soccer work sanctioned games at all levels of competition including youth, adult, professional, and international matches.

Referee Education Resources

U.S. Soccer is committed to producing referee education resources aimed at supporting officials regularly working amateur games at the youth and adult levels. These officials represent the foundation of the U.S. Soccer Referee Program and their training and development is paramount to the success of the program. This is accomplished through the development of targeted training materials supporting specific levels of competition.

Referee Identification and Training

These initiatives focus on identifying and training high potential officials with the ability to referee at the professional and international levels. These efforts see U.S. Soccer assign a network of highly qualified assessors, instructors, and referee coaches to various elite-level regional and national events. Quantitative and qualitative data from these events are used to classify the program's up-and-coming and high performing officials.

The Professional Referee Organization (PRO)

The Professional Referee Organization is the organization responsible for managing the referee and assistant referee program in professional soccer leagues in the United States and Canada, working alongside the U.S. Soccer Federation, Major League Soccer, Canadian Soccer Association, United Soccer League and National Women's Soccer League.

The organization's goals are to increase the quality of officiating in U.S. and Canadian professional leagues, develop more professional-quality officials at a younger age, and produce officials who will represent the United States and Canada in FIFA competitions.

2020 FIFA International Panel

A list of international referees and assistant referees that are eligible to officiate FIFA sanctioned matches in the coming year is announced annually by FIFA. The current American contingent totals nine referees, 16 assistant referees and one futsal referee.

217

2020_WNTmg001-308(6-24).indd 217

۲

218



Male Referees

Ismail Elfath Jair Marrufo Ted Unkel Armando Villarreal Rubiel Vazquez Nima Saghafi

Male Referee Assistants

Frank Anderson lan Anderson Kyle Atkins Cameron Blanchard Logan Brown Apolinar Mariscal Eduardo Mariscal Corey Parker Corey Rockwell Luis Uranga

Women's Referees

Karen Abt Ekaterina Koroleva Danielle Chesky

Women's Referee Assistants

Jennifer Garner Felisha Mariscal Brooke Mayo Alicia Messer Kathryn Nesbitt Deleana Quan

Male Futsal Referees

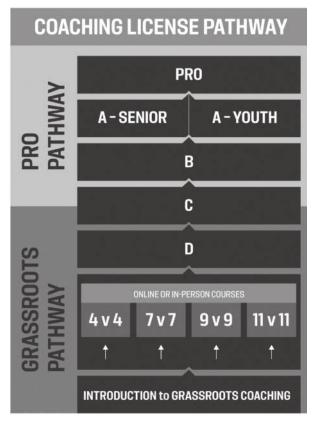
Josh Wilkens



U.S. SOCCER'S COACHING DEPARTMENT AND NATIONAL COACHING SCHOOLS

The U.S. Soccer Coaching Department was established in the early 1970s by famed West German teacher and coach Dettmar Cramer. Each level of the U.S. Soccer Coaching License Pathway is designed to meet the needs of coaches ranging from the coach who is inexperienced in soccer to the former professional player who desires to coach in amateur, professional or international competitions.

U.S. Soccer has licensed thousands of coaches in the decades since the department was first founded. U.S. Soccer is committed to providing soccer coaches with up-to-date theoretical and practical knowledge so coaches can develop their full potential. The diagram below shows the current U.S. Soccer Coaching License Pathway.



The U.S. Soccer National Coaching Schools provide courses in which coaches can earn nationally certified credentials which afford them opportunities and recognition inherent in the attainment of various levels of coaching expertise. This proven curriculum improves a coach's knowledge of the game and provides valuable information on current coaching trends and international developments in the game.

The course curriculum based on a set of tasks a coach must carry out. These tasks are defined as coaching matches, coaching training sessions, leading the team, leading the player, managing a performance environment and leadership. Coaches will be educated and assessed based on the progression of these tasks relative to each course within the license pathway.

A (Senior and Youth), B and C level courses span three to six months in time and take place over a series of face-to-face meetings. Candidates have an opportunity to practically apply what they have learned in their home environment with their own

team between meetings. U.S. Soccer staff travel to assess candidates in their home environment for the Pro, A-Senior and A-Youth courses.

U.S. Soccer also offers a D license that is available through member associations. While the memberassociations are responsible for the execution of these courses, the curriculum is developed and overseen by U.S. Soccer's Coaching Department. For more information on the course, downloadable materials are available at ussoccer.com.

The following is an overview of U.S. Soccer's coaching education programs and the curriculum for each course offered:

220

+

Introduction to Grassroots Coaching

The Introduction to Grassroots Coaching is a cost-free, online module intended for all parents and coaches of youth players. The focus of this grassroots introduction is to share U.S. Soccer's best practices in creating a fun, supportive, activity-centered and age-appropriate environment for grassroots players.

Grassroots Licenses

The eight new Grassroots courses, which replaced the F and E License Courses, offer an a-la-carte approach meant to empower coaches with education that is relevant to their specific coaching needs. The Grassroots Licenses will help coaches ensure fun, enjoyable, and developmentally appropriate environments for their players. A unique combination of three of the eight Grassroots Licenses, including two in-person courses (one of which must be the 11v11) and one online course now formally represent the prerequisite to progress to the U.S. Soccer D License.

D License

The National D license is a 40 to 45-hour course, held over two weekends, designed for the grassroots coach who meets the prerequisites outlined above. The focus of this course is to facilitate the improvement of the candidates in the six tasks of a coach across all four game models (4v4, 7v7, 9v9, 11v11). The course consists of a mix of classroom lectures and field sessions that focus on using the Play-Practice-Play Training Methodology.

C License

The C license is designed to introduce concepts that are targeted toward coaching players of 13 years of age or older, with a primary emphasis on the core competencies of coaching in games up to 11v11. The C course consists of two separate meetings.

B License

The B license focuses on advanced coaching competencies and the principle of long term player development and developing a team. The B course consists of three separate meetings.

A-Youth License

The A-Youth license is designed to focus on the development of elite youth players as a part of the pathway to becoming a professional player. Targeted at coaches who work with players from 12-19 years of age in an elite youth performance environment, the course consists of four meetings separated by three development periods. Candidates are educated and assessed over a 5-6-month period based on the six tasks of a coach (coaching games, coaching training sessions, leading the team, leading the players, managing a performance environment, leadership).

A-Senior License

The A-Senior license is designed to focus on creating a winning team in a high-performance environment, based on the development of attacking, defending, and transitioning of the coach's own team related to upcoming opponents. Targeted at coaches who work with senior players in a high-performance environment, the course consists of four meetings separated by three development periods. Candidates are educated and assessed over a 5-6-month period based on the six tasks of a coach (coaching games, coaching training sessions, leading the team, leading the players, managing a performance environment, leadership).

Academy Director License

The Academy Director license is designed to meet the high demands and standards of leading an academy in a youth development environment. The goal of the course is to educate candidates to become (more) competent and successful in executing the tasks of an Academy Director. The 10-month course consists of six domestic meetings and one international case study.

Pro License

The Pro license is designed to enable candidates to acquire or further develop the competencies (knowledge, skills, attitude and personal traits) necessary to work as a professional coach in a professional environment. The 12-month course consists of three meetings and two individual visits centered around the management of a professional team.

U.S. Soccer National Development Center

Home to U.S. Soccer Coaching Education and Sporting Kansas City's first team, the National Development Center celebrated its grand opening on May 16, 2018. The \$75 million, 50.49-acre facility, which serves as the home to the U.S. Soccer Coaching Education department, is also home to Children's Mercy Sports Medicine Center. Sporting the latest soccer-specific technology and sports medicine innovations, the NDC represents the future of the sport in the United States and aligns with U.S. Soccer's primary objective of improving the sport at all levels.

Located along the north side of the NDC, the U.S. Soccer Coaching Education Center provides a world-class environment designed to maximize the development of coaches. With full-time administrative and technical staff, two locker rooms, four classrooms with operable walls, six breakout rooms, all-day cafeteria access, two full-size, synthetic turf fields with LED sports lighting, and a two-story coaching pavilion, the NDC will host more than its fair share of U.S. Soccer coaching courses over the coming years.

The NDC is located at 1913 Pinnacle Way in Kansas City, KS. Sitting approximately 1.5 miles northeast of Children's Mercy Park, Sporting Kansas City's home venue, the NDC is about a 20-minute ride from the Kansas City International Airport and equidistant from downtown Kansas City (Missouri).

U.S. Soccer National Training Center

U.S. Soccer's National Training Center at Dignity Health Sports Park in Carson, Calif., stands as one of the great achievements in the organization's 100-plus-year history. What started as a vision in 1999 became a reality with its construction in 2003 and is now widely hailed as an exemplar of sports infrastructure in the United States.

The complex is a first-class facility that shows the integration of all U.S. National Team programs, from talent identification camps straight through to the full Men's and Women's National Teams playing in the main stadium.

The National Training Center officially opened on June 6, 2003, as the U.S. Under-17 Men's National Team arrived to begin training. The first game at what is now known as Dignity Health Sports Park was played in the stadium one day later on June 7, 2003, as the Los Angeles Galaxy topped the Colorado Rapids 2-0 in Major League Soccer action.

Located on the campus of California State University, Dominguez Hills, the National Training Center includes four grass soccer fields, two FieldTurf soccer fields and a general training area. The complex also includes three additional practice fields, as well as all the necessary team support facilities, including locker rooms, a training room, a weight room and office space for staff. U.S. Soccer has approximately 10 full-time staff working out of the National Training Center.

In a very short time, the National Training Center established itself as the center of the soccer world in the United States and was the main reason the United States was able to serve as an emergency host for the 2003 FIFA Women's World Cup. The facility hosted early round games, as well as the third-place match and the final on short notice after the tournament was moved from China to the United States.

The stadium has also hosted numerous international and professional tournaments, including the Concacaf Gold Cup, Champions League, SuperLiga and InterLiga, while also attracting some of the largest clubs in the world for friendlies.



Facility Facts

- Soccer Stadium Opening: June 7, 2003
- 27,000 Seat Soccer Stadium
- 8,000 Seat Tennis Stadium
- 2,000 Seat Track & Field Stadium
- 9 Soccer Training Fields (including two artificial surfaces)
- 30 Tennis Courts

222

The U.S. Soccer Development Fund

U.S. Soccer established the U.S. Soccer Development Fund in 2016. The Development Fund is the Federation's first-ever program empowering fans to directly impact the game of soccer at a national level through their individual philanthropic gifts.

U.S. Soccer is a 501(c)(3) nonprofit and receives no federal government funding. Its mission is simple: to make soccer, in all its forms, a preeminent sport in the United States.

Donations to U.S. Soccer are tax deductible and support the Development Fund, including developing:

- More and better coaches by establishing a national network of coach educators and highquality programs at the National Coaching Education Center
- National Teams that consistently succeed on the international stage through better scouting, more training opportunities, and a new High Performance Department maximizing technology and innovated sports science

Fans can donate to support U.S. Soccer through four opportunities and fundraising programs:

- Make a direct donation to U.S. Soccer by check, wire or online donation at ussoccer.com/ donate. Read more about general donations at developmentfund.ussoccer.com/how-to-give.
- Join an elite "Circle" of the U.S. Soccer Development Fund. These annual memberships include corresponding benefits and are organized into four distinct Circles (levels): Supporters Circle (\$500 a year), Captains Circle (\$1,000 a year), Coaches Circle (\$5,000 a year) and Presidents Circle (\$10,000). Read more about Circle benefits at developmentfund.ussoccer. com/circles-and-benefits.
- Participate in a Patrons Program. The U.S. Soccer Patrons Program is a high-access multiday, VIP travel program that allows guests to experience a Men's or Women's National Team match as part of the official Delegation. Participation is made possible through a donation to U.S. Soccer. The donation varies per trip, which are available around various matches throughout the year and during major tournaments, including the FIFA World Cup and Women's World Cup. Read more about the Patrons Program at developmentfund.ussoccer.com/patrons-program.
- Participate in a Fantasy Camp. The U.S. Soccer Fantasy Camp is a soccer training camp that
 allows players to experience a National Team camp environment. Fantasy Camps are organized
 similarly to National Team camps, with a small number of "roster spots" available for players of
 designated ages and genders. Participation is made possible through a donation to U.S. Soccer
 which varies per camp. Read more about Fantasy Camps at developmentfund.ussoccer.com/
 fantasy-camp.

More information about the U.S. Soccer Development Fund and fundraising programs is available at developmentfund.ussoccer.com.





U.S. SOCCER FOUNDATION



The U.S. Soccer Foundation The Major Charitable Arm of Soccer

The U.S. Soccer Foundation is a prominent leader in sports-based youth development, using soccer as a vehicle for social change among youth. The Foundation provides nationally recognized programs that are proven to deliver positive health and social outcomes. Its innovative, accessible and affordable initiatives offer safe environments in which both boys and girls thrive. Since the Foundation's inception, it has impacted more than 13 million individuals through more than \$100 million in direct funding to over 600 organizations nationwide. The Foundation recently announced its goals to serve one million children annually in quality soccer programs and build 1,000 safe playing spaces by 2026.

Dedicated to growing the sport of soccer and using it as a vehicle for positive change, the Foundation runs three national programs:

SOCCER FOR SUCCESS

Soccer for Success is the U.S. Soccer Foundation's afterschool program, offered free to participants, that uses soccer as a tool to address children's health issues, teach critical life skills, and promote healthy lifestyles in underserved communities. The Foundation partners with community-based organizations across the country to operate Soccer for Success sites – providing tens of thousands of children with quality afterschool programming led by trained coach-mentors three times per week for the entire school year. Currently, the Soccer for Success program serves more than 40,000 children no ver 180 communities across the country. To date, more than 100,000 youth have participated in Soccer for Success.

SAFE PLACES TO PLAY

In addition to programming, the U.S. Soccer Foundation works to provide children with safe and accessible places to play by transforming underutilized spaces into soccer fields. In communities where space is at a premium, the Foundation developed the 'mini-pitch' to provide customized solutions to meet communities' needs. The Foundation's Safe Places to Play program also provides grants to organizations to help them build or enhance field space(s) in their communities.

PASSBACK

Since 2002, the U.S. Soccer Foundation's Passback program has collected and redistributed more than one million pieces of soccer equipment to children in underserved communities. Thanks to dedicated individuals, soccer clubs, and organizations that collect and donate soccer equipment, the Passback program is able to bring the game of soccer to children who love the sport but can't afford the gear to play.

In addition to its programs, the Foundation is dedicated to assisting those who serve youth through soccer in underserved communities. Each year the Foundation organizes the Urban Soccer Symposium, an event which brings together non-profit organizations that directly support soccer programs and projects to share funding resources, best practices and other technical expertise. The Foundation has laid the groundwork for networking and partnership opportunities among urban soccer programs nationwide. The U.S. Soccer Foundation Board of Directors:

PRESIDENT & CEO

Ed Foster-Simeon

OFFICERS

Alan Rothenberg (Founder/Lifetime Director) Charles Marshall (Chairman Emeritus) Cully Stimson (Chairman) Kevin Payne (Vice Chairman) Dr. Dana Weintraub (Secretary) David Nathanson (Treasurer)

DIRECTORS

Paul Britton Dr. Jane Delgado Enrico Gaglioti Richard Groff Sunil Gulati Heather Higginbottom **Brian Klein** Peter B. Luther David Messersmith Jim Messina IoAnn Neale Danielle Slaton Juergen Sommer David Sutphen James Walsh Brian Weinstein Leighton Welch

U.S. Soccer Foundation 1140 Connecticut Ave. NW Suite 1200 Washington, D.C. 20036 Phone: 202-872-9277 Fax: 202-872-6655 info@ussoccerfoundation.org www.ussoccerfoundation.org



NATIONAL SOCCER HALL OF FAME

NATIONAL SOCCER HALL OF FAME

The National Soccer Hall of Fame (NSHOF) is a public-private partnership among FC Dallas, the City of Frisco, Frisco Independent School District and U.S. Soccer Federation. The NSHOF, part of a \$55 million renovation at Toyota Stadium in Frisco, Texas, contains two components: The NSHOF Experience and the HOF Club.

The NSHOF Experience is a 19,350-square foot segment of the NSHOF that honors the past, while fully incorporating modern technology of the present and future including virtual reality, gesture technology and interactive digital video boards throughout to celebrate the players, veterans and builders of American soccer that have elevated the sport to where it is today. It features interactive exhibits, iconic soccer memorabilia and serves as the home for Hall of Fame induction ceremonies annually.


The NSHOF's new home in Frisco comes after not having a home for seven years, with the previous home located in Oneonta, NY from 1979-2010. The NSHOF was officially recognized by U.S. Soccer in 1983.

What is now the National Soccer Hall of Fame first sprang to life in 1950 when a group of former professional and amateur players from the Philadelphia "Old-timers" Association took it upon themselves to recognize the achievements of soccer in America. Sixty years after the "Old-timers" first got together, nearly 300 members have been elected to the Hall of Fame for their outstanding contributions to American soccer, both on and off the field.

The Hall of Fame also possesses an archive of more than 80,000 items, which make up one of the largest collections of soccer artifacts and records in the world. The collection includes such rare pieces as the world's oldest soccer ball (made in the USA) and both the 1991 and 1999 FIFA Women's World Cup Trophy. The collection also includes the North American Soccer League archive, the 1994 FIFA World Cup USA archive, a rare soccer photography collection from New York depression-era photographer John Albok, materials from the U.S. National Teams in World Cup competition and artifacts from the American Soccer League of the 1920's and 1950's.

Members are elected in three categories – Player, Builder and Veteran (player) – and elections and inductions are carried out annually. Each year's class is voted on and announced during the first few months of that year, with the induction coming later in the year.

Voters in the Player category include select members of the media, Hall of Famers, past and present U.S. Men's and Women's National Team coaches, professional league coaches of four or more years tenure, and a select group of soccer administrators. The Hall of Fame members vote in the Veteran category, and in the Builder category, select national soccer administrators join the Hall of Famers in voting.



226

ドレ

NATIONAL SOCCER HALL OF FAME MEMBERS - PLAYERS -

Annis, Robert *1976 Armstrong, Desmond......2012 Auld, Andrew *.....1986 Bachmeier, Adolph2002 Bahr, Walter *1976 Balboa, Marcelo2005 Barr, George *1983 Beardsworth, Fred *.....1965 Beckenbauer, Franz1998 Bernabei, Raymond*.....1978 Bogicevic, Vladislav 'Bogie' .2002 Bookie, Michael * 1986 Borghi, Frank *.....1976 Boulos, John *.....1980 Brittan, Harold *.....1951 Brown, David *1951 Brown, George.....1995 Caligiuri. Paul2004 Caraffi, Ralph *1959 Carenza, Joseph S. * 1982 Chacurian, Efrain 'Chico'....1992 Chastain, Brandi......2016 Chesney, Stanley *.....1966 Child, Paul......2003 Chinaglia, Giorgio2000 Cirovski, Shannon Higgins ... 2002 Clavijo, Fernando *2005 Colombo, Charles * 1976 Coombes, Geoff *1976 Craddock Jr., Robert *1997 Danilo, Paul *1997 Davis, Rick.....2001 Dick, Walter *.....1989 DiOrio, Nick *1974 Donelli, Aldo 'Buff' *1954 Dooley, Thomas2010 Douglas, James E. *.....1954 Duggan, Thomas *1955 Dunn, James * 1974 Ely, Alexander1997 Fawcett, Joy.....2009 Ferguson, John * 1950 Fleming, Tom 'Whitey' * 2005 Florie, Thomas *.....1986 Foudy, Julie2007 Fricker, Werner *1992 Friedel, Brad2018

Agoos, Jeff......2009 Akers, Michelle......2004 Alberto Torres, Carlos.......2003

Gabarra, Carin Jennings2000Gaetjens, Joseph *1976Gallagher, James *1986Gardassanich, Gino *1976Gentle, James *1986Getzinger, Rudy1991Glover, Edward 'Teddy' *1965Gonsalves, Adelino 'Billy' *1950Govier, Sheldon *1950Granitza, Karl-Heinz2003Gryzik, Joseph1973
Hamm, Mia 2007 Harker, Albert * 1979 Harkes, John 2005 Heinrichs, April 1998 Hynes, John * 1977
Jaap, John *1953 Jones, Cobi2011
Keller, Kasey2015 Keough, Harry *
Lalas, Alexi
Maca, Joseph * 1976 MacMillan, Shannon 2016 Mausser, Arnie 2003 McBride, Brian 2014 McBride, Pat 1994 McGhee, Bart * 1986 McGuire, John * 1951 McIlvenny, Edward * 1976 McLaughlin, Ben * 1977 McAb, Alex * 2005 Meola, Tony 2012 Mieth, Werner * 1974 Milbrett, Tiffeny 2018 Millar, Robert * 1950 Moore, Joe-Max 2013 Moore, Johny 1994 Moore, Joe-Max 2013 Morrison, Robert * 1951 Murphy, Ed 1951 Murphy, Ed 1958 Murray, Bruce 2011 Myernick, Glenn "Mooch"* 2015
Nanoski, John "Jukey" *1993 Nelson, Johnny *2005 Nilsen, Werner *2005 Ntsoelengoe, Patrick "Ace" *2003

O'Brien, Shamus *	
Pariani, Gino * 1976 Parlow-Cone, Cindy. 2018 Patenaude, Bert * 1971 Pele 1993 Perez, Hugo 2008 Pope, Eddie 2011	
Radosavljevic, Preki 2010 Ramos, Tab 2005 Ratican, Harry * 1950 Renzulli, Peter * 1951 Reyna, Claudio 2012 Roe, Jimmy * 1997 Rota Jr., Kyle 2010 Roth, Werner 1989 Roy, Willy 1989 Ryan, Francis J. 'Hun' * 1958	
Salcedo, Fabri * 2005 Schaller, Willy * 1995 Scurry, Briana 2017 Slone, Philip * 1986 Smith, Bobby 2007 Souza, Ed * 1976 Souza, John 'Clarkie' * 1976 Spalding, Charles H. * 1950 Stark, Archie * 1950 Stewart, Earnie 2011 Swords, Thomas * 1951	
Tintle, George *	
Vaughn, Frank *1986 Vermes, Peter2013	
Wallace, Frank *	
Zerhusen, Al1978	
* deceased	d

۲

NATIONAL SOCCER HALL OF FAME MEMBERS - BUILDERS -

Abronzino, Umberto *1971	Gansler, Bob2011	Palmer, William *1952
Aimi, Milton *1991	Garber, Don2016	Pearson, Edward *1990
Alonso, Julius A. *	Garcia, Prudencio 'Pete' *1964	Peel, Peter J. *1951
Andersen, William *1956	Giesler, Walter *1962	Peters, Wally *1967
Anschutz, Philip2006	Gould, David L. *1953	Phillipson, Don *1987
Ardizzone, John *1971	Greer, Donald *1985	Piscopo, Giorgio *1978
Arena, Bruce2010	Guelker, Robert *1980	Pomeroy, Edgar *1955
Armstrong, James *1952	Guennel, Dr. G.K. *1980	
	Gulati, Sunil2019	Ramsden, Arnold *1957
Barriskill, Joseph J. *		Reese, Vernon R. *
Berling, Clay	Healy, George *	Ringsdorf, J. Eugene*
Best, John O. *	Heilpern, Herbert *1988	Robbie, Elizabeth *2003
Booth, Joseph *	Hemmings, William *1961	Robbie, Joe *2003
Boxer, Matthew *	Hermann, Robert	Ross, Steve *
Bradley, Bob	Howard, Ted	Rothenberg, Alan I
Bradley, Gordon *	Hudson, Maurice *	Rottenberg, Jack J. *1971
Briggs, Lawrence E. *	Hunt, Lamar *1982	Carer Thomas * 1069
Brock, John *	Iglehart, Alfredda *1951	Sager, Thomas *1968 Saunders, Harry *1981
Brown, Andrew M. *1950		Schellscheidt, Manfred 1981
Cahill, Thomas W. *1950	Jeffrey, William *1951	Schillinger, Emil *1990
Chyzowych, Walter *	Johnson, Jack *	Schmid, Sigi *2015
Coll, John *		Schroeder, Elmer *
Collins, George M. *1951	Kabanica, Mike *1987	Schwarz, Erno *1951
Collins, Peter *	Kehoe, Robert	Shields, Fred *1968
Commander, Colin *1967	Kelly, Frank *1994	Single, Erwin *1981
Contiguglia, Dr. Robert S2018	Kempton, George *	Smith, Alfred *1951
Cordery, Ted *	Klein, Paul *	Smith, Patrick*
Craddock Sr., Robert * 1959	Kleinaitis, Alfred1995	Spath, Reinhold1997
Craggs, Edmund *	Koszma, Oscar *	Steelink, Nicolaas *
Craggs, George *	Kracher, Frank *	Steinbrecher, Hank
Cummings, Wilfred R. * 1953	Kraft, Raymond G. *	Stern, Lee
	Kraus, Harry *	Steur, August *
Delach, Joseph *1973		Stewart, Douglas *1950
DeLuca, Enzo *1979	Lamm, Kurt *1979	Stone, Robert T. *
DiCicco, Tony *2012	Larson, Bertil *1988	,
Donaghy, Edward J. *	Lewis, H. Edgar *	Toye, Clive
Donnelly, George *	Lombardo, Joseph *1984	Triner, Joseph * 1952
Dorrance, Anson2008	Long, Dennis1993	
Dresmich, John W. *1968	_	Walder, James A. *1971
Duff, Duncan *1972	MacEwan, John J. *	Washauer, Adolph *1977
	Machnik, Dr. Joe2017	Webb, Thomas *1987
Edwards, Gene *1985	Magnozzi, Enzo *1977	Weston, Victor *1956
Epperlein, Rudy *1951	Maher, Jack *1970	Woods, John W. *1952
Ertegun, Ahmet *2003	Manning, Dr. Randolf *1950	Woosnam, Phil *1997
Ertegun, Nesuhi *2003	Marre, John * 1953	
	McClay, Allan *1971	Yeagley, Jerry1989
Fairfield, Harry *1951	McGrath, Frank *1978	Young, John *1958
Feibusch, Ernst *	McGuire, James P. *	7
Fernley, John A. *	McSkimming, Dent *	Zampini, Daniel *1963
Ferro, Charles *	Merovich, Peter *	* -!
Fishwick, George E. *	Miller, Al	* deceased
Flamhaft, Jack *	Miller, Milton *1971	
Fleming, Harry G. *	Mills, James *1954 Moore, James F. *1971	
Foulds, Powys A.L. *	Morrissette, William *	
Fowler, Daniel W. *	Morrissette, Windin	
Fowler, Margaret *	Netto, Fred *1958	
	Newman, Ron1992	
	Niotis, Dimitrios *1963	

WNT HISTORY WORLD CUP HISTORY PROGRAMS COMPETITIONS **U.S. HISTORY & INFO**

SOCCER PARTICIPATION

228

* * * *

SOCCER PARTICIPATION

۲

TOTAL SOCCER PARTICIPANTS

WORLD: 270 million * CONCACAF: 43 million * USA: 24 million *

• In 2019, there were over 4 million registered players in the United States, broken down as follows:

The USA's 4 million registered players are the second most in the world, behind only Germany (6.3 million*), and ahead of third-ranked Brazil (2.1 million*).

Soccer continues to see impressive participation growth at the high school and collegiate levels. In the 2014-15 academic year, Soccer was fourth most popular high school sport for girls (behind only track and field, volleyball and basketball) with 375,681 participants, but showed the steepest continued incline in new participants^ over the last 15 years. Participation levels increase for soccer at the collegiate level relative to all other sports with only track and field involving more athletes; however new track and field team numbers are stagnant, while colleges and universities continue adding women's soccer programs with 599 having been started throughout the country since 1988-89.+

With approximately 145,000 registered referees, the U.S. is second in the world behind only Japan.

According to the 2010 FIFA Big Count, there are nearly 800,000 soccer officials in the U.S. (coaches, referees, administrators).

* Source: fifa.com (The Big Count, 2010) ^ Source: 2015-16 National Federation of State High School Associations Handbook + NCAA Participation Rates Going Up -Nov 2, 2011 (NCAA.com)



SOCCER ON TELEVISION

SOCCER ON TELEVISION

As the game has grown in the United States, so has the amount of soccer on television. With the amount of coverage increasing each year, soccer fans in the U.S. are able to watch games – in a single weekend no less – from top leagues in countries such as Argentina, Brazil, England, France, Germany, Italy, Mexico, and Spain.

Remarkable growth in the demand for domestic soccer viewership led to the signing of a landmark TV rights deal between U.S. Soccer, MLS and major television broadcasters ESPN, FOX Sports and Univision in 2014. An eight-year agreement through 2022 will see all three networks televise both U.S. Men's and Women's National Team matches. ESPN and FS1 will split the English-language Men's National Team broadcast package of approximately 10 games per year and will likewise share the schedule of Women's National Team games. Univision Deportes, the exclusive Spanish language home of U.S. Soccer, will broadcast all USMNT games, plus a minimum of four USWNT matches each year throughout the term of the agreement.

The U.S. viewer has benefited from the overall increase in the number of televised games, be they domestic or international matches, and viewership will continue to grow in the years to come.

Details of the U.S. Soccer and MLS television broadcast deal through 2022:

ESPN Networks & FOX Sports

- ESPN and FOX Sports 1 will share all U.S. Soccer matches.
- ESPN and FOX Sports will share MLS Cup Playoff matches outside of two Univision games.
- MLS Cup will alternate each year between ESPN and FOX Sports.
- The AT&T MLS All-Star Game will alternate each year between ESPN and FOX Sports.

ESPN Networks

- ESPN will broadcast a minimum of 34 MLS regular season games, on an exclusive basis, on Sundays at 5 p.m. ET primarily on ESPN2.
- ESPN3 will carry the matches in MLS' out-of-market package.
- ESPN Radio and ESPN Deportes Radio networks have the rights to broadcast MLS matches.
- ESPN obtains digital rights across all platforms and devices for the games it televises.

FOX Sports

- FOX Sports will broadcast a minimum of 34 MLS regular season games, on an exclusive basis, on Sundays at 7 p.m. ET primarily on FOX Sports 1.
- FOX Sports obtains digital rights across all platforms and devices for the games it televises, including its FOX Sports GO mobile app and FOXSportsGO.com for desktops.
- FOX Sports obtains digital highlight rights for MLS's out-of-market package via FOX Sports digital platforms
- FOX Sports Radio network has the opportunity to broadcast MLS matches.
- Opportunity to broadcast the MLS SuperDraft and other marquee MLS events.

Univision

- All U.S. Soccer Men's National Team matches, including a minimum of four U.S. Women's National Team matches each year over the duration of the deal.
- Minimum of 34 MLS regular season games, on an exclusive basis, on Friday evenings either at 7 p.m. ET or 11 p.m. ET primarily on UniMás.
- Two MLS Cup Playoff matches per season, on an exclusive basis, during the knockout round.
- The AT&T MLS All-Star Game and MLS Cup, exclusively in Spanish on Univision.
- Exclusive MLS matches on the Univision networks will include second audio program (SAP), providing viewers the option of watching games in English. English audio also will be available for matches televised on Univision's digital platforms.
- Univision Deportes Network (UDN), Univision's 24 hour sports network, will feature five to seven consecutive Friday doubleheaders in May and June that will be surrounded by two hours of MLS ancillary programming.
- UDN will televise a weekly MLS wrap-up program and a condensed MLS match of the week each Sunday.
- Univision obtains digital rights across all platforms and mobile devices for the games it televises.

SOCCER ON TELEVISION

230

*

2018/2019/2022/2023 FIFA WORLD CUP TELEVISION RIGHTS

In October of 2011, the amazing growth of the sport was demonstrated when a bidding war over the U.S. broadcast rights for the 2018 and 2022 FIFA World Cups and 2019 and 2023 FIFA Women's World Cups played out in Zurch, Switzerland. In the end, a record sum of more than \$1 billion was paid by Fox and Telemundo, an increase of more than 147 percent over the combined \$425 million that ESPN and Univisión paid for the rights to the 2010 and 2014 tournaments.

Fox paid a reported \$450 to \$500 million to beat out ESPN and NBC for the English rights, while Telemundo is said to have paid \$600 million to outbid Univision for the Spanish rights. Additionally, FIFA granted FOX the U.S. broadcast rights for the 2026 World Cup, which was awarded to the United Bid from Canada, Mexico and the United States at the 2018 FIFA Congress.

U.S. TELEVISION RIGHTS FEES FOR FIFA WORLD CUP

Year	Fee	English Network	Fee	Spanish Network	Total Fee
2002/2006	\$40M	ABC/ESPN	\$125M	Univision	\$165M
2010/2014	\$100M	ABC/ESPN	\$325M	Univision	\$425M
2018/2022	\$450M	FOX	\$600M	Telemundo	\$1.05B

MOST WATCHED SOCCER GAMES IN U.S. HISTORY

Ra	ank C	Date	Match	Networks	Viewers
1	J	July 13, 2014	Germany-Argentina	ABC/Univision	29.2m
2	J	July 5, 2015	USA-Japan	FOX	26.7m
3	J	June 22, 2014	USA-Portugal	ESPN/Univision	24.7m
4	J	July 11, 2010	Spain-Netherlands	ABC/Univision	24.7m
5	J	July 1, 2014	USA-Belgium	ESPN/Univision	21.6m

2019 WOMEN'S WORLD CUP U.S. GAME VIEWERSHIP

U.S. VS. THAILAND (JUNE 11)

FOX: 2 million households / 2.6 million viewers Telemundo: 290K households / 446K viewers Combined: 2.3 million households / 3 million viewers

U.S. VS. CHILE (JUNE 16)

FOX: 3.6 million households / 5.3million viewers Telemundo: 468K households / 744K viewers Combined: 4 million households / 6million viewers

U.S. VS. SWEDEN (JUNE 20)

FOX: 2.8 million households / 3.7 million viewers Telemundo: 302K households / 405K viewers Combined: 3.1 million households / 4.1 million viewers

U.S. VS. SPAIN (JUNE 24)

FS1: 2.4 million households / 3.2 million viewers NBCSN: 79K households / 103K viewers Telemundo: 500K households / 656K viewers Combined: 3 million households / 3.9 million viewers

U.S. VS. FRANCE (JUNE 28)

FOX: 4.5 million households / 6.1 million viewers Universo: 115K households / 156K viewers Combined: 4.6 million households / 6.3 million viewers

U.S. VS. ENGLAND (JULY 2)

FOX: 5.1 million households / 7.1 million viewers NBCSN: 78K households / 115K viewers Telemundo: 639K households / 919K viewers Combined: 5.8 million households / 8.1 million viewers

U.S. VS. NETHERLANDS (JULY 7)

FOX: 9.1 million households / 14 million viewers Telemundo: 846K households / 1.3 million viewers Combined: 10 million households / 15.3 million viewers



FIFA®

FIFA - SOCCER'S WORLD GOVERNING BOARD

Founded in 1904 to provide unity among national soccer associations, the Federation Internationale de Football Association (FIFA) boasts 211 members, rivaling that of the United Nations, and is arguably the most prestigious sports organization in the world.

FIFA was established on May 21, 1904, by seven national associations — Belgium, Denmark, France, Netherlands, Spain, Sweden and Switzerland — to "promote the game of Association Football (as opposed to rugby or American football), to foster friendly relations among National Associations, Confederations, their officials and players, by promoting the organization of football matches at all levels, and to control every type of association football by taking steps as shall be deemed necessary or advisable."

FIFA's birth was a result of the growing number of international games shortly after the dawn of the 20th century. Soccer leaders in Europe felt that such expanded competition required a governing body, and under the leadership of Robert Guerin, a French journalist, the seven founding members gathered in Paris to shape the future of the sport. Guerin, FIFA's first president, presided over the organization from 1904 to 1906. Seven other men have also served as FIFA president, including Jules Rimet for 33 years from 1921 to 1954.

Currently, Italy's Gianni Infantino serves as FIFA president, having been elected in 2016's Extraordinary Congress held in the wake of corruption allegations against numerous FIFA Officials that resulted in former president Joseph "Sepp" Blatter stepping aside and then being banned from FIFA by its Ethics Committee. FIFA's general secretary since 2009, Infantino served a three-year term as FIFA president and was re-elected for a second term at the 2019 FIFA Presidential Election during the 69th FIFA Congress in Paris on June 5.

Under FIFA's governance soccer has become the world's most popular sport. According to the Federation's 2006 "Big Count," the game is played by more than 150 million registered athletes — including 10 million women — and viewed by billions of fans in stadiums and on television worldwide.

As soccer's ultimate administrative authority, FIFA governs all facets of the game: regulating the rules of play, overseeing the transfers of players internationally, organizing international competitions such as the FIFA World Cup, establishing standards for refereeing, coaching and sports medicine, and encouraging soccer's development around the world.

Among the official world championships staged by FIFA are the World Cup, the Women's World Cup, the Under-20 World Cup, the Under-20 World Cup, the Under-17 World Cup, the Under-17 World Cup, the Beach Soccer World Cup and the Futsal World Cup. Additionally, FIFA oversees the men's and women's Olympic Football Tournament staged under the auspices of the International Olympic Committee every four years. FIFA has also staged the FIFA Confederations Cup, a competition between each of its confederations' champions, and the FIFA Club World Cup, which was held at the beginning of 2000 for the first time in Brazil.

President: Gianni Infantino General Secretary: Fatma Samoura

Headquarters: FIFA House • Forrenweidstrasse • Zürich, Switzerland **Correspondence Address:** FIFA-Strasse 20 • P.O. Box 8044 Zürich, Switzerland **Phone:** 41-43-222-7777 • **Fax:** 41-43-222-7878 • **Web Site:** www.fifa.com

CONCACAF

232

* * *



Concacaf

HOST OF THE WORLD'S GAME

The Confederation of North, Central America and Caribbean Association Football (Concacaf) was founded in 1961 and serves as the organizing body for 41 national associations, including the United States, and spans from Canada in the north to Suriname in the south. Concacaf organizes international competition in a number of events, including the Champions League, qualifying tournaments for all FIFA competitions and the Gold Cup.

Concacaf kicked off the summer of 2018 with the announcement that the United Bid of the United States, Canada and Mexico was awarded the right to host the 2026 FIFA World Cup. In October, three teams: the USA, Canada, and Jamaica, qualified for the 2019 FIFA World Cup in France. Jamaica became the first women's team from the Caribbean to qualify for a FIFA World Cup.

In 2017, the United States won the biannual confederation championship in thrilling fashion with a 2-1 win against Jamaica in the 2017 Gold Cup final.

The previous year in 2016, Concacaf hosted the Copa America Centenario in honor of the 100th anniversary of the world's oldest international football tournament. In stunning fashion, Chile retained the Copa America crown it had also won a year earlier in a rematch against Argentina in the Centenario Final that drew 82,026 fans, making it the most well-attended final of the Millennium. Staged outside South America for the first time, the tournament featured six teams from Concacaf and all 10 teams from CONMEBOL as the two American Confederations partnered for the historic competition, setting a new standard for worldwide inter-confederation cooperation.

2015 began Concacaf's current run of hosting the world's largest football tournaments when it held the FIFA Women's World Cup in Canada - its first World Cup at the full international level since the United States hosted the Women's World Cup in 2003. In recent history, Concacaf has hosted the 2014 U-20 Women's World Cup in Canada, the 2011 U-17 World Cup in Mexico and the 2010 U-17 Women's World Cup in Trinidad & Tobago.

The 2012 London Olympic Games proved to be a landmark tournament for the confederation as the U.S. Women's National Team and Mexico U-23 Men's National Team captured gold, making it the first time in the competition's history that teams from the same confederation stood atop the podium.

The 2002 World Cup was a banner tournament for Concacaf that saw the U.S. advance to the quarterfinals, while Mexico won their group to earn a second round berth in Korea and Japan.

In 2005, Concacaf saw one of its men's teams win the first-ever outdoor world championship in the confederation's history as Mexico swept through the FIFA U-17 World Cup in Peru.

CONCACAF

In 2000, Guatemala hosted the FIFA Futsal World Cup and in doing so became the first Central American country to host a FIFA world championship. And in 2001, Trinidad & Tobago hosted the spectacular Under-17 World Cup, becoming the first Caribbean country to host a world championship. A year later, the first-ever FIFA Women's Under-19 World Cup was staged in Canada in 2002 and won by the United States. After Trinidad & Tobago hosted the U-17 Women in 2010, Mexico welcomed the 2011 U-17 World Cup for men and triumphed as tournament champions.

As the Confederation's premier event, the Gold Cup is traditionally played every two years by the national teams within Concacaf. It rotated to an odd-year, summer schedule in 2003. Mexico, eight-time winner of the Gold Cup, defeated the U.S. in the 1993, 1998, 2009, 2011 and 2019 finals, downed Brazil in '96 and 2003 and defeated Jamaica in 2015. The U.S. has won six Gold Cups, the inaugural 1991 event, and again in 2002, 2005, 2007, 2013 and 2017. The 2000 Gold Cup was perhaps the most surprising, with Canada taking home their first major international title as the U.S. and Mexico failed to qualify for the semifinals. In 2015, the Confederation's entrant to the FIFA Confederations Cup shifted to a system whereby one nation must win the two Gold Cups held before the Confederations Cup or, if it does not win both editions, enter a one-game playoff against the nation that also won either of the Gold Cup tournaments in advance of a Confederations Cup.

The Women's Gold Cup lasted for three events, with the U.S. winning all three events in 2000, 2002, 2006. In 2002, it took a golden goal from Mia Hamm for the U.S. to dispatch Canada in the final, 2-1, and in 2000 the U.S. downed guest-team Brazil 1-0 to claim the championship. In the most recent edition of the tournament, the U.S. again prevailed in extra time, this time courtesy of a Kristine Lilly penalty kick in the 120th minute. The Women's Gold Cup is now known as the Concacaf Women's Championship.

Concacaf competed in the FIFA Club World Cup for the first time in 2000, when Mexico's Necaxa impressed with a third place finish in the 2000 tournament in Brazil. Most recently, the confederation's best finish came from Mexico's Monterrey, which claimed third in 2012. The Conacacaf club tournament, which is contested amongst 38 nations' domestic league champions, was won by D.C. United in 1998 and 2001. In 2008, Concacaf unveiled its own Champions League to replace the Champions Cup and decide the region's annual club title.

In 1994, Concacaf joined Europe and South America as the only confederations to host three or more World Cup finals. Mexico welcomed the world twice, in 1970 and 1986, while the United States staged the event for the first time in 1994.

Headquarters:

Concacaf • 13 Miami Central Building, 161 NW 6th Street • Miami Beach, FL 33136 • USA Phone: 305-704-3232 • Fax: 305-397-8813 • Web Site: www.concacaf.com

255

SOCCER IN THE USA

234

SOCCER IN THE USA Professional



Major League Soccer (MLS) 420 Fifth Avenue 7th Floor New York, N.Y. 10018 Phone: 212-450-1200 Fax: 212-450-1300 www.mlssoccer.com **Commissioner: Don Garber**

Launched on April 6, 1996, Major League Soccer is the U.S. Soccer sanctioned Division I outdoor professional soccer league in the United States. The LA Galaxy are the league's most successful team and its first to claim five MLS Cup titles (2002, 2005, 2011, 2012, 2014), surpassing D.C. United, winners of three of the first four MLS Cup titles (1996, 1997 & 1999) as well as the 2004 crown. Two more clubs have claimed multiple titles; the San Jose Earthquakes (2001, 2003) and Houston Dynamo (2006, 2007). They are joined on the list of MLS Cup champions by the Chicago Fire (1998), Colorado Rapids (2010), Columbus Crew (2008), Real Salt Lake (2009), Sporting Kansas City (2013), Portland Timbers (2015), Toronto FC (2017) Atlanta United FC (2018) and reigning champions Seattle Sounders FC (2016, 2019).

In 2020, the league will continue to be divided into two conferences: Eastern Conference - Atlanta United FC, Chicago Fire FC, Columbus Crew SC, D.C. United, FC Cincinnati, Inter Miami CF, Montreal Impact, New England Revolution, New York City FC, New York Red Bulls, Orlando City, Philadelphia Union, Toronto FC; Western Conference Colorado Rapids, FC Dallas, Houston Dynamo, LA Galaxy, Los Angeles FC. Minnesota United. Nashville SC, Portland Timbers, Real Salt Lake, San Jose

Earthquakes. Seattle Sounders FC, Sporting Kansas City and Vancouver Whitecaps FC.

The league has expansion plans to bring the total count of teams to 30 by 2022, with six teams joining the league over the next three years. Nashville and Miami begin play in 2020, Charlotte and Austin, Texas in 2021 and then Sacramento and St. Louis will join in 2022.

MLS has a unique ownership and operating structure, based on a "single entity" concept. Unlike other professional sports leagues, which are a confederation of independent franchise owners. MLS' "single entity" structure allows investors to own an interest in the league, as well as individual teams. MLS believes that the structure will better position the league for long term success.



National Women's Soccer League (NWSL) 1556 S. Michigan Ave, Floor 2 Chicago, IL, 60605 Phone: 312-549-8900 Fax: 312-549-8900 www.NWSLsoccer.com **Commissioner: Lisa Baird**

The National Women's Soccer League (NWSL) is a nine-team Division-I women's professional soccer league featuring national team players from around the world. The clubs are the Chicago Red Stars, Houston Dash, North Carolina Courage, Orlando Pride, Portland Thorns FC, OL Reign, Sky Blue FC, Utah Royals FC and Washington Spirit. Based in Chicago, the NWSL is supported by the Canadian Soccer Association and the United States Soccer Federation.

Highlighted by 23 current FIFA Women's World Cup Champions and 58 FIFA Women's World Cup team members, the NWSL will

kick off its historic eighth season in 2020 as fans will get to enjoy some of the biggest names in women's soccer - such as U.S. internationals Carli Llovd, Becky Sauerbrunn, Julie Ertz, Crystal Dunn, Lindsay Horan, Tobin Heath, Megan Rapinoe and Alex Morgan as well as Canada internationals Christine Sinclair, Allysha Chapman and Shelina Zadorksy. In addition, the league will also feature other notable stars such as Australia international Samantha Kerr. Wales international Jess Fishlock and Brazil internationals Debinha and Marta.

The league will be looking to build on a 2019 season that saw record attendances and record-breaking moments that marked a stellar year for the league. The North Carolina Courage continued its dominance and went on to lift the trophy in 2019 for a second consecutive season with the added bonus of doing it in their own stadium after cruising to a 4-0 victory against the Chicago Red Stars.

Based in Chicago, the NWSL is supported by the Canadian Soccer Association and the United States Soccer Federation. In March of 2020, the league announced a landmark, multi-year media rights agreements, in which CBS Sports and Twitch have acquired the rights to exclusively present all NWSL matches for the next three years, beginning with the upcoming 2020 season.



United Soccer Leagues (USL) 1715 N. Westshore Blvd., Suite 825 Tampa, Fla. 33607 Phone: 813-963-3909 Fax: 813-963-3807 www.uslsoccer.com President: Jake Edwards

USL has become the largest organization of elite-level soccer leagues in North America

SOCCER IN THE USA

by building on the vision, commitment, and passion of players, fans and investors. Now in its third decade of operation, USL continues to be a driving force in the growth of soccer in the United States and Canada.

Overseeing the USL Championship (USSF Division II), USL League One (USSF Division III), and USL League Two (Pre-Professional), the organization is built on a proven and recognized model in international football and counts more than 125 clubs in its membership.

USL provides a clearly defined path for the progression of soccer players beginning at the youth level (Super Y League), continuing through the amateur level (USL League Two) and up to the professional level (USL League One and USL Championship). A platform for countless players to reach for their dreams each year, USL is devoted to developing the sport at the grassroots level in every community across the region.

Based in Tampa, Fla., the USL has grown during the past decade into a model organization with strong corporate partnerships and stable organizational leadership. It features a dedicated staff of more than 60 professionals across 17 departments ranging from operations, digital, communications and club services, each of which provides unparalleled support to member clubs and outside partners. Sanctioned by the U.S. Soccer Federation, the USL is #UnitedForSoccer, moving the game forward in North America.

Amateur



United States Adult Soccer Association (USASA) 7000 S. Harlem Ave Bridgeview, III. 60455 Phone: 708-496-6870 Fax: 708-496-6897 www.usadultsoccer.com Executive Director: Duncan Riddle The U.S. Adult Soccer Association, based at Toyota Park, Bridgeview, IL, is responsible for developing adult soccer leagues and competitions for players over the age of 19. Within the USASA, local clubs are affiliated with leagues which, in turn, are affiliated with their state associations. A competitive and recreational oriented organization, the USASA provides soccer opportunities for both men and women on a national basis.

The USASA stages the annual National Championships Series, which features competitions for all levels of adult players from U23 to over 70 years of age. The Championships Series also features the historic men's and women's National Amateur and Open Cups.

The USASA, in association with the U.S. Soccer Federation, helps stage the annual Lamar Hunt U.S. Open Cup, which is the oldest annual team tournament in the United States, dating back to 1914 when the Brooklyn Field Club won the first national title by defeating the Brooklyn Celtics in Pawtucket, R.I.

Youth



US Club Soccer 192 E. Bay St., Ste. 301 Charleston, S.C. 29401 Phone: (843) 614-4140 www.usclubsoccer.org CEO/ Executive Director: Kevin Payne

A National Association member of the U.S. Soccer Federation, US Club Soccer is a non-profit organization committed to the development and support of soccer clubs in the United States.

US Club Soccer has been a good standing affiliate of the U.S. Soccer Federation since 2001. A nine-member Board of Directors, all of whom must be experienced coaches in member soccer clubs, makes policy decisions for the organization. Through US Club Soccer, all of a club's programs – rec, youth competitive and adult – are able to be united under one organizational umbrella, creating a "members for life" culture within each club.

US Club Soccer's local and national programs have been developed with strong input from clubs around the country and with a minimum of rules and restrictions. This allows US Club Soccer to effectively foster the growth and development of clubs throughout the United States, creating the best possible development environment for players of all ages in every club.

Among these programs are the National Premier Leagues (NPL), which include 19 leagues throughout the country to provide high-level competition, and to elevate and change the competitive youth landscape based upon US Club Soccer's fundamental principles. These leagues extend developmental principals espoused by the U.S. Soccer Development Academy into younger age groups and additional clubs, providing a platform for long-term player development.

While the NPL provides meaningful league-based competition culminating yearly with the NPL Finals, US Club Soccer also offers national championship aspirations to clubs through the National Cup, a cup-based competition consisting of state cups, Regional events and the National Cup Finals.

US Club Soccer and the Elite Clubs National League have created a national competition and development platform for 13-U through 18/19-U boys. The Elite National Premier League (ENPL) provides local and national regular-season competition, national showcase events and postseason playoff competition for top teams across the country.

The ENPL includes both member Elite Clubs National League conferences (ECNL Boys Conferences) and member National Premier Leagues (NPLs), providing multiple entry

236


* * *

paths into the competition. ENPL competition includes 13-U, 14-U, 15-U, 16-U, 17-U and 19-U boys age groups, and includes participating teams from two independent qualification paths: (i) qualifying teams from designated National Premier Leagues across the country; and (ii) qualifying teams from ECNL Boys club-based conferences across the country.

The popular id² Program is an Olympic Development Program approved by the United States Olympic Committee and U.S. Soccer Federation. Annually, the id² Program consists of four id² Training Camps in various locations around the country and National Selection programming for boys (id² National Selection International Tour) and girls (Nike National Training Camp, powered by id² and ECNL). Targeted age cycles are coordinated in conjunction with U.S. Soccer.

The id² Program consistently identifies and develops players ready for youth national team training camps and beyond. Players such as Christian Pulisic, Tyler Adams, Deandre Yedlin, Tim Weah, and Josh Sargent have all participated in the id² Program.

US Club Soccer is also committed to the development of coaches and administrators. Currently, it co-hosts Director of Coaching Diploma courses with the National Soccer Coaches Association of America (NSCAA) and believes the key to player development is coaching development – better coaches develop better players and better coaches are developed by better clubs.



US Youth Soccer 9220 World Cup Way Frisco, Texas 75034 Phone: 800-4-S0CCER Fax: 972.334.9960 www.usyouthsoccer.org Chief Executive Officer: Skip Gilbert

From its humble beginnings in 1974 with just more than

SOCCER IN THE USA

100,000 registered players to its current registration of more than 3,000,000 players between the ages of five and nineteen, US Youth Soccer has always been recognized as a leader in youth sports organizations. US Youth Soccer is the largest member of the United States Soccer Federation and is comprised of over 600,000 volunteers and administrators, and over 300,000 dedicated coaches, most of whom also are volunteers.

US Youth Soccer membership is divided into four regions: East, Midwest, South and West. 55 member State Associations make up US Youth Soccer with one in each state, and two in California, New York, Ohio, Pennsylvania and Texas. Boys and girls then register to play with one of the 10,000+ clubs or leagues within the jurisdiction of the various Member State Associations.

US Youth Soccer offers both recreational and competitive programs. The recreational programs offer great opportunities for players primarily interested in fun, fitness and friendship. Small-sided games are encouraged for players under the age of 10. For more advanced players, US Youth Soccer offers highly competitive or select leagues including the National Championship Series, Olympic Development Program, Regional Leagues and the National League.

In addition, US Youth Soccer offers TOP Soccer (The Outreach Program for Soccer) for young athletes who are mentally or physically challenged and Soccer Across America for young people living in underserved or economically disadvantaged areas.

Every year the organization also stages the National Youth Championship with different national titles up for grabs in boys and girls soccer for youth players from Under-13 through Under-19. The Under-19 Boys' James P. McGuire Cup is the most prestigious of the competition's trophies, dating back to 1935. First competed in 1980, the J. Ross Stewart Cup for Under-19 Girls is the oldest women's youth trophy. In the summer of 2005, US Youth Soccer moved its national headquarters to Frisco, Texas, where it shares office space with FC Dallas of MLS.



American Youth Soccer Organization (AYSO) 19750 S. Vermont Avenue, Suite 200 Torrance, Calif. 90502 Phone: 800-872-2976 Fax: 310-525-1155 www.ayso.org National President: Michael Karon

Founded in 1964, the AYSO is a national association affiliated with U.S. Soccer and operates soccer programs with more than 500,000 children participating throughout the U.S. AYSO operates programs so young people can learn to develop a positive self-image, selfconfidence and other character traits through their interest and participation in the sport.

More than 50 years later, AYSO now has thriving programs for kids and adults in nearly 900 communities all over the country – and internationally in the Virgin Islands and Trinidad and Tobago – over eight million AYSO alumni, and a name that's recognized nationwide.

AYSO's success has been based on the philosophies of "Everyone Plays®" and "Balanced Teams," ideas originated 50 years ago by founder Hans F.W. Stierle. AYSO requires every player to play at least half of every game and that individual teams are balanced every year to assure fair play. Other AYSO tenets include open registration, positive coaching and good sportsmanship.

Each year AYSO forms new teams as evenly balanced as possible, providing a stronger learning experience for players as they play teams comprised of similar ability. It also allows for each player to experience playing with a wide variety of teammates of different skill levels.

SOCCER IN THE USA

AYSO is a volunteer-driven organization of more than 225,000 parents and friends who serve as coaches, referees and team administrators. A full-time staff administers AYSO from the organization's National Office in Torrance, California.



Soccer Association for Youth, USA (SAY) Enterprise Business Park 2812 East Kemper Road Cincinnati, Ohio 45241 Phone: 800-233-7291 or 513-769-3800 Fax: 513-769-0500 www.saysoccer.org Executive Director: Doug Wood

The Soccer Association for Youth (SAY) is a national affiliate member of U.S. Soccer and was founded in 1967. SAY is a "Grass Roots" organization with minimal employees' nationwide and is therefore able to offer lowered participation costs. With more than 100,000 players, 36,000 coaches and 3,000 volunteer administrators, SAY Soccer has mastered the art of serving players, parents, coaches and communities.

SAY provides a wide array of services and support to our members including but not limited to Liability and Accident insurance (at no additional cost), coaching and referee support, legal and administrative assistance, US Soccer Affiliation, publications for all members, Online Store, and an opportunity for children to experience the game of soccer in a fun and safe environment.

SAY Soccer provides programming for recreational, competitive and adult players. There are never any additional team fees or sanctioning fees. They aim to provide programs structure and support when they need it, and the freedom and flexibility when they want it. SAY Soccer is "The" Leader in Youth Soccer Support.

Other Organizations

American Association

American Amputee Soccer Association 1033 Creekside Drive Wilmington, DE 19804 Phone: 302-383-2665 Fax: 302-683-0113 Email: rgh@ampsoccer.org Web: ampsoccer.org President: Rick Hofmann



Armed Forces Sports Council Summit Center Alexandria, Va. 22302-4418 Phone: 888-875-7529 Fax: 703-681-1616 Email: Kenneth.J.Polk@us.army.mil Web: armedforcessports.defense.gov



United Soccer Coaches 30 W. Pershing Road, Suite 350 Kansas City, M0 64108 Phone: 816-471-1941 Fax: 816-474-7408 membership@unitedsoccercoaches.org Web: www.unitedsoccercoaches.org President: Kevin Sims



United States Power Soccer Association (USPSA) P.O. Box 1181 Carmel, Ind. 46033 Phone: 866-928-9009 info@powersoccerusa.org Web: www.powersoccerusa.org President: Jim Labas



United States Specialty Sports Association – Soccer (USSSA) 5800 Stadium Parkway Melbourne, FL 32940 Phone: 800-741-3014 Web: www.usssa.com/soccer CEO: Don DeDonatis



U.S. Futsal P.O. Box 40077 Berkeley, Calif. 94704-4077 Phone: 510-836-8733 Fax: 650-242-1036 Email: info@futsal.com Web: www.futsal.com President & CEO: Alexander J.C. Para



USA Deaf Soccer Web: www.usdeafsoccer.com Social: @USADeafSoccer President: Suzanne Anderson



2.7

2020_WNTmg001-308(6-24).indd 237

۲

238

* *

CHICAGO: HOME TO U.S. SOCCER HOUSE

★ In the tradition of many world soccer federations and the FIFA House in Zurich, the U.S. Soccer Federation took up residence in two refurbished mansions in Chicago's Prairie Avenue Historical District more than two decades ago. Since dubbed the U.S. Soccer House, the corner of 18th Street and Prairie Avenue now serves as the American home of the world's most popular sport.

Formerly located in Colorado Springs, Colo., U.S. Soccer moved their operational base into the Kimball house at 1801 South Prairie Avenue and the Coleman-Ames house at 1811 South Prairie Avenue in December of 1991.

Dating back to 1873, Soccer House was built by William Wallace Kimball, founder of Kimball pianos and organs; Joseph Coleman, president of a hardware manufacturing firm; and Coleman's wife, Leonora, who served on the board of the Women's Christian Association in 1886.

There was a time when Prairie Avenue, from 16th to 22nd streets, was the "Fifth Avenue" of the Midwest. The area is a testament to the hard work and dedication of the men and women who helped shape the industrialization of the Midwest and in 1979 it was designated an historical district.

Nearly 20 millionaires once resided within Soccer House's six-block area. Families who were influential in the industrialization of the Midwest and called South Prairie Avenue home included: George Pullman (railroad cars), John J. Glessner (farming implements), Marshall Field (retailer), Samuel Allerton (banker) and Philip Armour (meat packing).



Kimball House circa 1895

 \bigcirc







Kimball House

Coleman-Ames House

Prairie Avenue Historical District

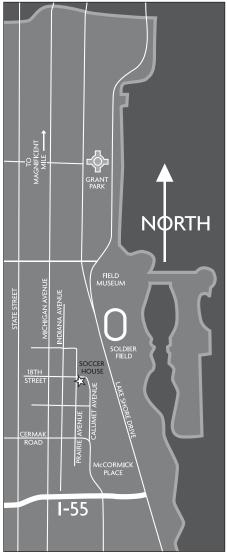
Construction of Prairie Avenue began after the Great Chicago Fire of 1871 when Pullman became the first millionaire to move to the area, building the grandest of Prairie Avenue mansions in 1873. Friends of Pullman followed his lead and also built extravagant homes on Prairie Avenue. The Marshall Field House was the first in the neighborhood to be electrically lit.

The Kimball House, built of Bedford limestone and topped with a slate roof, has an exterior consisting of numerous large and small turrets, gables, balconies and ornamental iron-railed galleries. The interior of Kimball House is as extravagant as its exterior, with wood abundant throughout. The ceilings are beamed in oak and mahogany, and fireplaces made of onyx warm the parlor.

Neighboring the Kimball House to the south is the Coleman-Ames House built in 1886. Numerous families have resided in this mansion. Coleman, the original owner, lived in the home until 1888, when he sold the mansion to Massachusetts coal merchant Miner T. Ames. Ames resided in the house for just two years before he died in 1890. The Coleman-Ames house is home to U.S. Soccer's coaching, refereeing, accounting and technology departments.

It wasn't until the late 1940s that a connecting link between the Kimball and Coleman coach houses was erected, designed to give the courtyard a unified appearance.

With its historic appearance, Soccer House has been Chicago's home to Hollywood, serving as a location shoot for a number of motion pictures, including extended use for the filming of Richard Gere's "Primal Fear."



240

*

U.S. SOCCER TIMELINE

Early 1800s: As was the case in England, many American schools and colleges played forms of football, but under rules that varied from place to place.

1862: The Oneida Football Club, made up of Boston prep school students, was organized by Gerritt Smith Miller. The game the Oneidas played was more like rugby than like soccer, but they were the first American team playing any type of football to be organized on a continuing basis, rather than just for the day.

1866: The first game in America using the association football rules standardized three years before in London was played on Oct. 11 in Waukesha, Wis. A team of Carroll College students beat a team of local residents.

1869: A week after they played what has been called the first American football game, teams from Princeton and Rutgers met on Nov. 13 in Princeton, N.J., in a game using association football rules, the first intercollegiate soccer game in America.

1876: Most of the football-playing colleges abandoned soccer in favor of rugby. However, within a few years soccer had begun to take hold in immigrant communities in various American locations such as Fall River, Mass.; Kearny, N.J., and St. Louis.

1883: The first soccer league in America, the Western Football Association, was organized in St. Louis.

1884: The American Football Association, only the second national soccer association outside of the British Isles, but one that was really more regional than national, was organized in Newark, N.J.

1885: The first American Football Association Cup was won by ONT of Kearny, N.J., and a team representing the United States played one from Canada in Kearny on Nov. 28 in the first "international" game in America.

1894: The first attempt to start a pro soccer league in the United States, the American League of Professional Football Clubs, lasted for only three weeks in October. However, a longer-lasting league, the National Association Foot Ball League, began the following spring.

1898: A depression resulting from the financial panic of 1893 caused the suspension of both the American Football Association and the nation's leading league, the National Association Foot Ball League of New Jersey.

1904: A Canadian team won the soccer competition at the Olympic Games in St. Louis.

1905: A 17-game North American tour by the Pilgrims, an English amateur team, helped to revive soccer in the United States. St. Leo's won the first of its 10 consecutive St. Louis Major League titles.

1906: West Hudson of Harrison, N.J., won the first championship of the revived AFA Cup. A year later, it added the first championship of the revived National Association Foot Ball League.

1913: The United States Football Association was founded at an April 5 meeting in New York. FIFA, which had been founded in 1904, granted it provisional

membership later in the year and full membership in 1914.

1914: The first National Challenge Cup tournament, the championship of the new USFA, was won by the Brooklyn Field Club (the tournament's name was later changed to the U.S. Open Cup).



FIRST TEAM: The very first U.S. Men's National Team squad prepares to take the field in their first match, a 3-2 victory over Sweden in Stockholm on Aug. 20, 1916.

1916: The first national team organized by the USFA, named the All-American Football Club, played six games in a tour of Sweden and Norway. The captain, Thomas Swords of Fall River, scored the first goal ever for the U.S. national team, against Sweden.

1919: Bethlehem Steel, after sweeping the National Challenge Cup, the AFA Cup and the National Association Foot Ball League, became the first American club to make a European tour when it played 14 games in Sweden and Denmark.

1920: The National Challenge Cup was won for the first time by a team from west of the Alleghenies, Ben Millers of St. Louis.

1921: The original American Soccer League, largely a merger of the National Association Foot Ball League in the Middle Atlantic states and the Southern New England Soccer League, began play. In its first season, it included three teams from Massachusetts, two from New York, two from New Jersey and one from Pennsylvania.

1924: The Fall River Marksmen became the first team to win the American Soccer League and National Challenge Cup titles in the same year.

1925: Archie Stark of Bethlehem Steel scored 67 goals in the 44-game ASL season, setting an American first-division record that still stands.

1926: A game between Austrian first-division team Hakoah and a New York all-star team drew a crowd of 46,000 to the Polo Grounds in New York. Bethlehem Steel won the last of its five National Challenge Cup titles.

1928: The Soccer War, a year-long battle between the ASL and the USFA, began with ASL demands to take over the leading role in administering the sport.





1930: The 1930 U.S. World Cup Team advanced into the semifinals and finished third.

1930: The United States was one of 13 nations to compete in the first World Cup in Uruguay, upsetting Belgium and Paraguay before being eliminated by Argentina in the semifinals. Bert Patenaude of Fall River scored the first World Cup hat trick. Later in the year, the Fall River Marksmen, again winners of the ASL and National Challenge Cup titles, made a six-game tour of Czechoslovakia, Hungary and Austria.

1932: Disputes over the definition of an amateur and the costs of long travel distance from Europe caused the elimination of soccer from the program at the Los Angeles Olympic Games.

1933: Two years after the demise of the original American Soccer League, a new ASL, with a scaled-back budget, began play.

1934: Buff Donelli, later a famous American football coach, scored four goals in a World Cup qualifying victory against Mexico. The U.S. Men too part in their second consecutive World Cup, going winless in Italy.



'34 IN ITALY: The U.S. lost their only match of the 1934 World Cup, losing 7-1 to host Italy.

1938: The USFA, citing the gathering threat of war in Europe, declined to send a team to the World Cup in France.

1941: The Kearny Scots won their fifth consecutive American Soccer League championship. The National Soccer Coaches Association was formed by 10 coaches at a meeting in New York.

1944: Billy Gonsalves, playing for Brooklyn Hispano, won the last of his remarkable eight U.S. Open Cup championships.

1945: The U.S. Football Association changed its name to U.S. Soccer Football Association.

1947: Ponta Delgada of Fall River became the first team to win the U.S. Open Cup and the National Amateur Cup in the same year.

1948: The first game in the United States between two leading European teams, Liverpool of England and Djurgardens of Sweden, was played in Brooklyn.

1950: Joe Gaetjens' goal in the 37th minute enabled the United States to score its famous 1-0 victory against England in Belo Horizonte, Brazil. Despite the victory, the United States failed to advance past the first round of the World Cup.



GAME OF THEIR LIVES: The 1950 U.S. World Cup Team shocked the world with their 1-0 upset win over England.

1952: The United States played Scotland in front of a crowd of 107,765 at Hampden Park in Glasgow.

1953: The USSFA assumed administration of the National Soccer Hall of Fame in an agreement with the Philadelphia Old-Timers Association, which had started the Hall three years before.

1959: The first NCAA soccer championship was won by St. Louis University. The United States finished third in the soccer tournament at the Pan-American Games in Chicago.

1960: The International Soccer League, featuring European and South American clubs in their off-seasons, began play in New York. In the first championship game, Bangu of Brazil beat Kilmarnock of Scotland.



THE GOAL: Joe Gaetjens' redirection of a shot from Walter Bahr rolls into the goal, giving the U.S. their historic 1-0 victory over England in Brazil on June 29, 1950.





1961: Concacaf, the Confederation of North and Central America and the Caribbean of Association Football, was formed at a meeting in Mexico City.

1965: The first college women's varsity soccer team was organized at Castleton State College in Vermont.

1966: Pelé played his first game in the United States, for his longtime Brazilian club Santos against Benfica of Portugal in New York.

1968: The Atlanta Chiefs defeated the San Diego Toros in the first North American Soccer League championship series.

1974: The U.S. Soccer Football Association changed its name to U.S. Soccer Federation.

1975: Pelé, who had retired the year before from Santos, signed for \$2.8 million with the New York Cosmos.

1977: Pelé won his only North American Soccer League championship as the Cosmos defeated the Seattle Sounders in the final. A month after the season, Pele played his final game, changing uniforms at halftime in a match between the Cosmos and Santos, in East Rutherford, N.J. By signing Franz Beckenbauer of West Germany and Carlos Alberto of Brazil, the Cosmos became the first team in world soccer history to field the captains of the last two World Cup-winning teams.

1978: American soccer rode the crest of the attendance surge that followed Pelé's American venture, with the North American Soccer League expanding from 18 teams to 24 and the Major Indoor Soccer League beginning play with six teams.

1982: A European selection played a World selection in the FIFA all-star game in East Rutherford, N.J., but the NASL surge was beginning to fade. The Cosmos won the last of their five NASL championships. North Carolina won the first NCAA women's soccer championship.

1984: A crowd of 101,799, still the largest ever to attend a soccer game in the United States, saw the



ALL BUSINESS: Paul Caligiuri is all business after scoring the "Shot Heard Around the World" for the U.S., sending the team into their first World Cup in 40 years.

Olympic final between Brazil and France in Pasadena, Calif.

1985: The North American Soccer League folded, a year after the second American Soccer League had done the same. Three months later, the New York Cosmos folded, after attempting to play a series of exhibition games. The United States men were surprisingly eliminated by Costa Rica in World Cup qualifying, but the United States women's national team played its first game.

1988: FIFA, which five years earlier had rejected a United States bid for the 1986 World Cup, named the United States as host of the 1994 World Cup.

1989: The United States qualified for the World Cup for the first time in 40 years. Paul Caligiuri's famous goal in the deciding game was a 35-yard dipping shot that found the net in a 1-0 upset victory against Trinidad & Tobago Nov. 19 in front of 35,000 red-clad Trinidadians. The U.S. Futsal National Team finished third at the first FIFA World Championship for Futsal.



FIRST OF SIX: The 1990 World Cup marked the first of six consecutive world cup appearances for the U.S.

1990: The U.S. competed in the World Cup for the first time in 40 years. The WSL and the ASL merged to form the American Professional Soccer League (APSL).

1991: The U.S. Women captured the first-ever FIFA Women's World Championship in China with a 2-1 win against Norway Nov. 30. The women qualified for the world championship by defeating its five Concacaf opponents by a combined score of 49-0. The U.S. National Team won its first-ever regional championship July 7 when it captured the Concacaf Gold Cup by defeating Honduras 4-3 in penalty kicks. The U.S. U-23 team won the gold medal at the Pan Am Games in Cuba.

1992: The U.S. Men won the inaugural U.S. Cup '92 in June, defeating Ireland 3-1 and Portugal 1-0, and tying three-time World Cup champion Italy 1-1. The U.S. Futsal Team won the silver medal at the 2nd FIFA World Championship in Hong Kong. The M(I)SL folded after 15 years in existence.

1993: In February, U.S. Soccer held the first-ever Strategic Summit where more than 250 soccer leaders and personalities met in Chicago for four days to plan the development of soccer into the 21st century. U.S. Cup '93 was used as a dress rehearsal for World Cup organizers, officials and volunteers, as well as the U.S. Men. The USA's 2-0 defeat of England made headlines around the world. Attendance and media interest were high, with 286,761 people attending the tournament's







NUMBER ONE: Anson Dorrance led the U.S. Women to the inaugural Women's World Cup crown in 1991 in china.

six games, and ABC broadcasting the June 13 U.S.-Germany match.

The U.S. Under-20 Men defeated Europe's No. 1 seed, Turkey, 6-0 in the first game of the World Youth Championship in Australia. FIFA officials called the trouncing one of the most extraordinary results in the history of the tournament.

The APSL was declared a Division II professional league. The United States Interregional Soccer League (USISL) was given Division III status. Plans for Major League Soccer — a Division I league to follow the legacy of World Cup '94 — were presented by U.S. Soccer President Alan Rothenberg.



STARS AND STRIPES I: The 1994 MNT advanced out of World Cup group play for the first time in 64 years.

1994: U.S. Soccer served as host national association for the 1994 FIFA World Cup, staging the greatest event in FIFA history. More than 3.5 million fans flocked to stadiums — still a World Cup record — and soccer fever in the U.S. was at an alltime high. The U.S. team advanced beyond the first round for the first time in 64 years, falling to eventual champion Brazil 1-0 in a July 4 round of 16 showdown at Stanford Stadium in Palo Alto, Calif. On June 4, 91,123 fans jammed the Rose Bowl to watch the U.S. defeat Mexico, 1-0, in its final

tune-up prior to the World Cup. Game proceeds netted \$1 million in U.S. Soccer contributions to UNICEF/ Children's Defense Fund.

The U.S. Women won the Chiquita Cup, a four-team international tournament in which the U.S. hosted Germany, China and Norway. The U.S. went on to successfully defend its Concacaf championship, qualifying for the 1995 FIFA Women's World Championship by outscoring the opposition 36-1 en route to winning all four qualification matches. Head coach Anson Dorrance announced his resignation and U.S. Soccer named assistant coach Tony DiCicco to succeed him.

1995: U.S. Soccer announced in February its intention to host the 1999 Women's World Cup and began the formal bid process with FIFA. The U.S. Men won the U.S. Cup '95 in June, defeating Nigeria and Mexico and tying Colombia. Later that month, the women placed third in the FIFA Women's World Cup in Sweden, falling to eventual champion Norway in the semifinals 1-0, then defeating China.

In July, the men made international headlines by advancing to the semifinals of Copa America. The U.S. scored its first-ever victory against Argentina, 3-0, and advanced via penalty kicks (against Mexico) into the semifinals before falling 1-0 to defending world champion Brazil. Steve Sampson, who had served as interim coach since April, was named full-time head coach in August.

1996: The U.S. Women won the first women's soccer gold medal at the 1996 Atlanta Olympics, defeating China 2-1 in the championship game. The U.S. posted a 21-1-2 overall record and won the Brazil Cup and U.S. Women's Cup '96. The U.S. Men's Olympic Team narrowly missed advancing to the quarterfinals with a 1-1-1 record.

Major League Soccer was launched, providing the United States with its first Division I outdoor pro league since the North American Soccer League ceased operations in 1985. MLS averaged more than 17,000 fans per game. The A-League and USISL merged to form a larger and stronger Division II outdoor league.

FIFA awarded the 1999 Women's World Cup to the United States and U.S. Soccer pledged it would be the biggest and most successful women's sporting event ever.

1997: The U.S. Men qualified for a third straight World Cup, completing a16-game qualifying run with just two losses and advancing with a game to spare. The U.S. Women continued their impressive play by winning their fourth straight Nike U.S Cup.

The FIFA Women's World Cup Organizing Committee had awarded the '99 games to seven U.S. locations: Boston; Chicago; Los Angeles; New York/New Jersey; Portland, Ore.; San Francisco Bay Area; and Washington, D.C.

1998: A disappointing World Cup finished with the U.S. in last place after two difficult match-ups against Germany and Yugoslavia, and a heartbreaking loss to Iran. Brian McBride scores the team's only World Cup goal. The tournament concludes with the resignation of head coach Steve Sampson, who is eventually replaced on Oct. 27, by Bruce Arena.



244

The women's team continued their impressive play, losing just twice in 1998 while playing in front of record crowds all across the country. Dr. Bob Contiguglia took over as U.S. Soccer's new president, replacing Alan I. Rothenberg, who had reached the eight-year term limit.

1999: In front of more than 90,000 fans at the Rose Bowl in Pasadena, Calif., the U.S. women won the 1999 FIFA World Cup by playing China to a 0-0 tie through regulation and overtime and then defeating them 5-4 in penalty kicks. Soccer hysteria spread through America as the women appeared on every top news program, at the White House and on the cover of *Time, Newsweek, People* and *Sports Illustrated*. U.S. Women's National Team head coach Tony DiCicco resigned in November as the winningest coach in U.S. Soccer history with a record of 103-8-8.

In Bruce Arena's first full year at the helm of the U.S. Men, the team records triumphs against Germany (twice), Argentina, Chile and earns third place at the 1999 FIFA Confederations Cup in Mexico. The U-23 Men's beat Canada for the bronze medal at the 1999 Pan American Games in Winnipeg, Canada, while the U-18 Women captured the gold. The U-20 Men advanced to the second round of the 1999 FIFA World Youth Championship in April, with their only two loses coming to eventual finalists Spain and Japan. Taylor Twellman scored four goals and earned the Bronze Boot to become the first American male in the modern era to earn a FIFA scoring award. In November, the U-17 Men extended a record unbeaten streak to 24 games, advancing to the semifinals of the World Championship before losing in penalty kicks to Australia. Landon Donovan and DaMarcus Beasley earned the Gold and Silver Balls as the tournaments top two MVPs.



COMING UP ROSES: The U.S. Women's National Team won the 1999 FIFA Women's World Cup, the most successful women's sporting event ever, in a penalty shootout against China.

2000: Bruce Arena's squad continued to advance toward their ultimate goal of qualifying for the 2002 World Cup. The team secured 10 out of a possible 12 points — all shutouts — to win its semifinal qualifying group.

The U.S. Women maintained the momentum from their historic Women's World Cup title with 41 matches in 2000, posting a 26-6-9 record. The U.S. won six tournament titles in 2000, but had to settle for a silver medal at the 2000 Summer Olympics, losing in overtime

to archrival Norway in the gold medal match.

The U.S. Men and Women put on an impressive display for the world at the Sydney Games as the only nation to have both its teams advance to the semifinals. The men were the surprise team of the tournament, winning their group and advancing to the semis before grabbing fourth place, the highest Olympic finish for the U.S.

2001: The U.S. Men qualified for a fourth straight World Cup, boosted by four wins and a draw to open the final round of Concacaf qualifying. For the first time, the U.S. Men clinched a spot in the World Cup at a home qualifier, topping Jamaica 2-1 behind two goals from Joe-Max Moore in front of 40,483 fans at the last soccer match played at Foxboro Stadium.

The U.S. Women played only 10 international matches as the Women's United Soccer Association begins play, with the Bay Area CyberRays winning the inaugural Founders Cup. Mia Hamm was named the first FIFA Women's World Player of the Year.

The Under-17 Men advanced to a ninth consecutive FIFA U-17 World Cup, but were drawn into the Group of Death in Trinidad & Tobago with Japan, Nigeria and France, and were eliminated in the first round. The U.S. Under-20 Men qualified for their third straight FIFA World Youth Championship, where the team finished second in their group in Argentina and were eliminated in the second round by Egypt.

The National Professional Soccer League, in existence since 1984-95, merges with the WISL and is renamed as the Major Indoor Soccer League.



SAVED: Brad Friedel saved a penalty kick by Korea Republic as the U.S. preserved a 1-1 draw in their second group game in 2002.

2002: The U.S. Men advanced to the quarterfinals at the 2002 World Cup in Korea/Japan, the team's best World Cup showing since 1930. The U.S. shocked the world with a stunning 3-2 opening game upset of Portugal before eventually finishing in second place in Group D. The U.S. then posted their first victory in the World Cup knockout stage, blanking Concacaf rival Mexico 2-0 in the Round of 16. The World Cup run ended in the quarterfinals with a 1-0 loss to Germany. Claudio Reyna was named to the All-Tournament Team, while Landon Donovan earned honorable mention. The men began 2002 by winning the Concacaf Gold Cup in January with a convincing 2-0 victory against Costa Rica for the first Gold Cup tile for the U.S. since 1991.

FIFA Women's World Cup after capturing the 2002 Concacaf Gold Cup with a 2- 1 overtime victory against Canada at the Rose Bowl in Pasadena, Calif. The U.S. Under-19 Women topped the host Canadians 1-0 in overtime to win the inaugural FIFA U-19 Women's World Championship. Kelly Wilson won the Bronze Ball as the tournament's third MVP and the Silver Boot, while captain Lindsay Tarpley earned the Bronze Boot.

The U.S. Under-20 National Team qualified for their fourth consecutive FIFA World Youth Championship. The U.S. National Futsal Team played their first home matches in history, defeating Canada and tying Mexico in March in Baltimore, Md., and Washington, D.C., respectively.



HOME DEPOT DRAW: USWNT legends Michelle Akers and Carin Gabarra took part in the FIFA Women's World Cup USA 2003 Final Draw at The Home Depot Center in Carson, Calif.

2003: Due to the outbreak of Severe Acute Respiratory Syndrome, FIFA relocated the Women's World Cup out of China. After a successful bid to host the tournament, U.S. Soccer faced the unprecedented task of hosting the tournament with just four months of preparation. The U.S. Women won Group A and then beat Norway in the quarterfinals 1-0. But Germany stunned the U.S. with a 3-0 victory in the semifinals, which led the U.S. to top Canada in the third-place match. Shannon Boxx, Joy Fawcett and Mia Hamm all earned all-star honors from FIFA.

The U.S. Men, preparing for World Cup qualifying in 2004, finished in third place at the Concacaf Gold Cup with a 3-2 come-from-behind win against Costa Rica. The Men's Under-17 and Under-20 squads finished their respective World Championships with fifth place finishes after bowing out with quarterfinal losses to Brazil and Argentina, respectively.

2004: The U.S. Women won every tournament entered, culminating with the 2004 Olympics. Other tournament titles included the Algarve Cup, the Four Nations Tournament and the Concacaf Regional Olympic qualifying tournament, as the team set a record with 28 victories on the year.

Under head coach Bruce Arena, the U.S. Men qualified for the final round of World Cup Qualifying for the Concacaf region. The men finished the year with an 8-1-6 record, losing only to the Netherlands away and going a record 13-games undefeated. The U-23 Men failed to qualify for the Olympics for the first time since 1976, losing 4-0 to Mexico in Guadalajara after winning their group only match up against the second-place Mexicans in the singleelimination qualifier. The Under-19 Women finished third at the FIFA U-19 Women's World Championship. The Futsal Team won the 2004 Concacaf Championship and qualified for the 2004 FIFA Futsal World Championship, where the team had a strong showing with a seventh-place finish.

2005: Manager Bruce Arena led the U.S. Men to a first place finish in Concacaf World Cup qualifying for the first time in 71 years, earning a berth at the 2006 FIFA World Cup Finals in Germany with a 2-0 win against Mexico in Columbus, Ohio. The men also brought home the 2005 Concacaf Gold Cup, beating Panama 3-1 in penalty kicks after a scoreless draw. The team finished the year with a record 13 wins and .750 winning percentage.

The U.S. Women began a new era, starting off the year with a new coach and a third consecutive Algarve Cup title, their fourth overall. They ended the year undefeated and without allowing a single goal.

The Under-20 Men swept through Concacaf Qualifying, earning a berth to the FIFA Youth World Championship, where they finished 11th, bowing out to Italy in the Round of 16. The Under-17 Men also had a strong 2005, qualifying for the 2005 FIFA U-17 World Championship and finishing fifth overall after a loss to Holland in the second round.



GOLDEN GIRL: Abby Wambach was truly golden in 2004, scoring an unfathomable 31 goals, including the overtime winner to clinch the 2004 gold medal at the Athens Olympics.

2006: A disappointing World Cup in Germany for the United States, as the team failed to advance out of the first round despite a gallant, nine-man 1-1 draw with eventual World Cup champions Italy. After eight years in charge, Bruce Arena is replaced at the helm of the USMNT by Bob Bradley, on an interim basis.

Later in the summer, the U.S. Under-20 Women's National Team finished fourth in Russia. The disappointing finish marks the first time a U.S. Women's National Team has finished outside the top three in a FIFA or Concacaf World Championship event.

The U.S. Women, however, continued their incredible run under Greg Ryan, winning three of the four tournaments they enter. The year concludes with another Women's Gold Cup crown and a berth in the 2007 FIFA Women's World Cup in China.



2007: Bob Bradley became the first Men's coach to win his first three games in charge and was hired fulltime to guide the USA through 2010. In the summer of 2007, the MNT won its second consecutive Gold Cup, and fourth total title, by defeating Mexico 2-1 in front of a packed house at Soldier Field in Chicago. With the victory, the MNT gained entry into the 2009 Confederations Cup. The Men also travelled to Venezuela to compete in Copa America for the third time.

After qualifying for their respective World Cups to continue impressive streaks, the U-17 Men and U- 20 Men took on the world during the summer in back-toback tournaments. The U-20 team performed admirably in Canada, and reached the guarterfinals after defeats of Poland, Brazil and Uruguay. The U-17 team, meanwhile, did well to qualify from a tough group in South Korea, before being eliminated by Germany in the Round of 16. The U.S. Women maintained a two-plus year undefeated run, looking to take the streak into the FIFA Women's World Cup. Drawn into the toughest group in Women's World Cup history, the U.S. advanced in first place after three difficult games against Korea DPR, Sweden and Nigeria. The U.S. rolled into the semifinals, but was upended by a quality Brazil side. Eventually, the WNT took third place for the second consecutive World Cup with a convincing win against Norway. Former Swedish National Team player and captain Pia Sundhage was appointed to the position of WNT coach after Greg Ryan's departure from the team.


Wilmer Cabrera was named head coach of the U-17 MNT, replacing John Hackworth. For the first time, U.S. Soccer hired four full-time referees to enhance high-level performance, training and development opportunities for the sport's elite officials in the United States. The U.S. Soccer Development Academy launched in the fall.

2008: Led by Pia Sundhage, the U.S. Women had



GOLDEN AGAIN: The U.S. got revenge for the 2007 loss and defeated Brazil in the 2008 Olympic Final.

one of its best years ever, losing only one game, which ironically came in the opening match of the 2008 Beijing Olympics, a tournament the U.S. would eventually win to take home their third gold medal. Overall, the U.S. won all six tournaments it entered to finish with a 33-1-2 record, giving them the most wins and best winning percentage ever in a calendar year (.944).



FINALLY: Landon Donovan celebrates his goal against Brazil in the first half of the 2009 Confederations Cup Final.

The U.S. Men was successful in its own right, starting off on the right foot in 2010 FIFA World Cup qualifying with a 9-0 aggregate against Barbados in the second round. The U.S. opened the semifinal round with 1-0 victories in Guatemala and Cuba. Coming back to the U.S., home victories against T&T and Cuba clinched advancement with two games to play.

The U-23 Men joined the U.S. Women by qualifying for the 2008 Olympics in March, but just missed out on the second round once arriving in Beijing. Despite a 1-0 victory against Japan and a 2-2 draw with the Netherlands, the U.S. fell 2-1 against eventual silver medalist Nigeria. On the youth side, the U-17 and U-20 Women's National Teams both made the championship match of their respective FIFA World Cups. In New Zealand, the U-17s went on an impressive run to the final before finally succumbing to Korea DPR in the final, but in Chile their older counterparts were able to exact revenge with a 2-1 victory to bring the World Cup trophy back to the United States for the first time since 2002.

Building off the initial kickoff in 2007, U.S. Soccer's Development Academy wrapped up its first year with a collection of dynamic matches during Finals Week at The Home Depot Center. In the U-15/16 championship, Carmel United topped PDA 1-0, and the Baltimore Bays topped LAFC 4-2 to take the U-17/18 title.

2009: The U.S. Men opened 2009 focused on final round qualifying for the 2010 FIFA World Cup with a



2-0 win against archrival Mexico in Columbus, Ohio, Bob Bradley's squad proceeded to go undefeated at home and clinch a spot in South Africa with a come-from-behind win in Honduras. They finished atop the Concacaf table with a tie against Costa Rica in Washington, D.C., on the last day of qualifying.

During the summer, the U.S. Men traveled to South Africa to compete in the 2009 FIFA Confederations Cup. The USMNT was drawn into a group with Italy, Brazil and Egypt, and advanced into the semifinals by virtue of a 3-0 dismantling of Egypt in the final game. They kept the nation captivated by beating Spain, the No.1-ranked team in the world in the semifinals before falling 3-2 to Brazil in the final. Tim Howard was awarded the Golden Glove and Clint Dempsey given the Bronze Ball .

Pia Sunhage's women's team had a more relaxed year after their gold medal winning exploits in 2008, and wrapped up the year with a 7-0-1 that included falling in penalties to Sweden in the Algarve Cup final.

Both the U-17 and U-20 Men's National Team competed in their respective FIFA World Cups this year, with the U-17 team advancing out of the group stage in Nigeria before falling to Italy in the Round of 16. A tough group containing Germany, Cameroon and Korea Republic saw the U-20s out of the tournament following the first round in Egypt.



TIES THAT BIND: Michael Bradley celebrates scoring the game-tying goal against Slovenia in the 2010 FIFA World Cup.

The U.S. Soccer Development Academy completed its second year of competition in 2009, once again concluding the season with Finals Week at The Home Depot Center. In the U-15/16 age group, playoff No.1seed Derby County Wolves continued their strong season straight through Finals Week with a title. Indiana United Academy defeated D.C. United to take home the U-17/18 championship.

2010: The year's most memorable moment came in the U.S. Men's third group game at the 2010 World Cup in South Africa as Landon Donovan scored a last-minute goal for the U.S. to clinch advancement and clinch a group for the first time in 80 years. Following a 1-1 tie with England, a 2-2 tie with Slovenia and a 1-0 win against Algeria, the U.S. was eliminated in the Round of 16 losing to Ghana 2-1. Clint Dempsey became the second U.S. player to score in multiple World Cups, and Landon Donovan had three total goals to be come the third to score in multiple World Cups and the all-time World Cup goal leader for the U.S.

After a surprising loss to Mexico in the semifinals of

Women's Concacaf qualifying, the U.S. topped Italy 2-0 in a two-game qualifying playoff to earn a spot in the 2011 FIFA Women's World Cup. The U.S. won its seventh Algarve Cup with the first of two victories against 2011 hosts Germany.

The U.S. Under-20 Women lost in penalty kicks to Nigeria in the quarterfinals of the 2010 FIFA U-20 World Cup, while the U-17 Women became the first U.S. Women's team to fail to qualify for a FIFA World Cup event after not advancing out of the CONACACAF qualifying tournament.

No Division II league met U.S. Soccer's sanctioning standards, so the Federation administered a league called USSF D-2 for one year.

2011: The U.S. Women were on center stage during the 2011 Women's World Cup in Germany. Their dramatic run in the Women's World Cup was highlighted by an electric, come-from-behind victory in the quarterfinals against Brazil, in which Abby Wambach scored the latest goal (six minutes into stoppage time) ever in a World Cup match. The U.S., however, would lose out in penalties to a spirited Japanese side in the final after playing to a 2-2 draw through 120 minutes.

During the summer of 2011 at the Concacaf Gold Cup, the U.S. advanced to its third consecutive final, scoring two early goals before falling 4-2 to Mexico.

The continental tournament would prove to be Bob Bradley's last involvement as head coach of the U.S., with former Germany international and FIFA World Cup winner Jurgen Klinsmann taking the helm of the U.S. Men in August. He earned his first win in Miami against Honduras thanks to a Clint Dempsey strike and later led the team to a 3-2 victory against Slovenia in its last game of the year.

The U-17 and U-20 Men's National Teams both entered another cycle of their respective FIFA World Cups. The U-17 Men reached the knockout round for the seventh time but lost to Germany in the Round of 16. After winning their qualifying group with two shutout victories, the U-20s graduated to the quarterfinals but fell to Guatemala and did not reach the World Cup for the first time since 1995.

2012: The USWNT capped off the 2012 London Olympics with a 2-1 victory against Japan in front of more than 80,000 spectators at Wembley Stadium as the U.S. Women earned their fourth Olympic gold – a first for any country on the men's and women's sides. Carli Lloyd scored both goals for the USA, capping off

a tournament that featured a dramatic game-winning goal from 2012 U.S. Soccer Female Athlete of the Year Alex Morgan in the 123rd minute of the team's semifinal victory against Canada.

The USMNT advanced to the final round of 2014 FIFA World Cup Qualifying, defeating Guatemala 3-1 in the final Group A match of the Semifinal Round as Clint Dempsey scored his 29th and 30th career goals to tie Brian McBride for third all-time in U.S. history. The U.S. Men also had some memorable international friendly victories in 2012, including the first win on Mexico's home soil – a 1-0 victory at Estadio Azteca on Aug. 15.



The U.S. U-20 WNT defeated defending champion Germany 1-0 in the 2012 FIFA U-20 Women's World Cup in Tokyo. Kealia Ohai scored the game's lone goal and the Americans earned their third World Cup crown in the tournament's history. The U.S. U-17 WNT competed in the 2012 FIFA U-17 Women's World Cup, and in an extremely rare occurrence did not advance past the group stage despite an unbeaten 1-0-2 record.

2013: U.S. Soccer celebrated its 100th birthday in 2013, marking the occasion with a doubleheader event on June 2 as the USMNT beat Germany 4-3 in an electrifying match in the nation's capital, Washington, D.C. The USWNT also enjoyed victorious celebration as it defeated Canada 2-0 in Toronto in the first match since the dramatic semifinal victory in the 2012 London Olympics.

The MNT accomplished its primary task of qualifying for the 2014 FIFA World Cup, marking the seventhconsecutive time the team has reached the finals. The USA finished in first place for the third straight Concacaf cycle, highlighted by yet another "dos a cero" victory against regional rival Mexico. The team captured its fifth Gold Cup title, winning all six matches en route to the championship. A multitude of team and individual records were broken, a Snow Clasico played out in Denver and a dramatic comeback against Panama punctuated the end of the qualifying campaign.

The U.S. Women's unbeaten 2013 campaign was highlighted by Abby Wambach capturing the international scoring record on June 20 with four goals against Korea Republic at Red Bull Arena. She surpassed Mia Hamm's record of 158 and continues to extend the record, ending the year on 163. The team will look to extend its 39-game unbeaten run in all competitions as it heads into 2014, with head coach Tom Sermanni yet to taste defeat with the USA.

2014: A banner year for U.S. Soccer. Growth is the word that best defined the year as record numbers of fans flocked to stadiums, parks and any available TV to see the USMNT compete at the 2014 FIFA World Cup. Impressive new television and sponsor agreements were signed, allowing U.S. Soccer to invest heavily in its coaching and youth development programs. All the while, the USWNT continued to cement its role as the No. 1 women's program in the world and turning heads in the process.

Early in the year, the USWNT transitioned to the guidance of former interim head coach and long-time assistant Jill Ellis, who led the team to an impressive qualification to the 2015 FIFA Women's World Cup in Canada as well as a 17-1-4 record to finish the year. Along the way, team captain Christie Rampone became only the second soccer player in history man or woman - to reach 300 caps for their country. The team also brought in talented youngsters such as midfielder Morgan Brian and defenders Julie Johnston and Crystal Dunn who are pushed for playing time.

The USMNT's year was highlighted by a successful run to the Round of 16 at the 2014 FIFA World Cup in Brazil. Head coach Jurgen Klinsmann guided the team out of the 'Group of Death' on the back of a cathartic win against Ghana and a dramatic draw against the world's No. 1 player Cristiano Ronaldo and Portugal. Despite goalkeeper Tim Howard's heroics – and tournament record 15 saves against Belgium, the USA exited in the first knockout round. The team and soccer culture in the United States was then stunned by the retirement of the greatest player it had ever produced when Landon Donovan decided to hang up his cleats after playing one final match for his country in an October friendly against Ecuador.

2015: A year of continued evolution for the U.S. Soccer National Teams and Federation as a whole, saw the USWNT claim the most coveted prize in the sport by winning the 2015 FIFA Women's World Cup in record breaking fashion vs. Japan. It was a dominant year for the WNT, which also won a final Algarve Cup title early in the year before launching the #SheBelieves campaign aimed at inspiring fans throughout the world to achieve their dreams and then drawing record TV audiences for its World Cup games that subsequently let to record crowds during its Victory Tour.

The USMNT's high-water mark came in June when the team won back-to-back friendlies on European soil vs. the Netherlands and reigning World Cup champions Germany. The team also saw an injection of youth in its ranks as promising young players climbed the MNT program ladder from a talented U-20 team that made an inspired run to the FIFA U-20 World Cup Quarterfinals up to the U-23 MNT and in the case of defender Matt Miazga the full National Team. Despite undesired results in the semifinals of the Concacaf Gold Cup and Concacaf Cup, the MNT closed out the year with quality results in its first two games of Semifinal Round Qualifying for the 2018 FIFA World Cup in Russia.



TRIPLE CROWN: The USWNT became the first team in women's soccer history to claim a third FIFA World Cup title, doing so in record fashion in 2015.

2016: Another big year for U.S. Soccer saw its Men's and Women's teams of all age groups find success throughout the year. On the Women's side, the year began with a storming run to the Concacaf Olympic Qualifying tournament title by the senior team, which then won the inaugural SheBelieves Cup with victories against European powers England, France and Germany. From there another pair of quality results against rival Japan had the team looking good heading into the 2016 Olympic Games in Rio; however, a bitter Round of 16 exit at the hands of

former coach Pia Sundhage and Sweden on penalty kicks after a 1-1 draw left a sour taste. The team finished the year strong, winning its remaining six games while introducing a wealth of young talent.

Additionally, the U-20 WNT made a strong run at the U-20 World Cup, reaching the third-place match.

The Men's National Team had a roller coaster of a year. A must-win World Cup Qualifying match at home to Guatemala saw the USA come good to set the team up for an impressive summer run at the Copa America Centenario, which was hosted in the United States. Despite an opening match loss to Colombia, the U.S. recovered to steam into a semifinal showdown against world power Argentina, where the team was defeated by a sublime performance from five-time FIFA World Player of the Year Lionel Messi. The MNT righted the ship by cruising into the Final Round of 2018 World Cup Qualifying with a pair of high-flying wins. But the year would take a sharp turn once more as defeats to Mexico at home and Costa Rica away sealed the fate of Jurgen Klinsmann as head coach and saw former manager Bruce Arena reinstalled to lead the team in 2017.

2017: The U.S. Women's National Team experienced one of its busiest, most competitive schedules to begin a World Cup and Olympic cycle. The team played seven teams in the top 10 of the FIFA Women's World Rankings on the way to compiling a 12-3-1 record that included an eight-game unbeaten streak to finish the year. The USA hosted two major tournaments in the SheBelieves Cup and the Tournament of Nations, as head coach Jill Ellis used the year for experimentation and player evaluation as more than 50 players were seen in training camps and games while six players earned first caps.

After starting the Final Round of 2018 FIFA World Cup Qualifying with two defeats to end the previous year, the U.S. Men's National Team set a different course with the return of Bruce Arena as head coach.

The turnaround began in March when the U.S. picked up eight points via two home wins and two away draws, one against Mexico at the revered Estadio Azteca. With qualifying stabilized, attention shifted to the Concacaf Gold Cup, where the U.S. earned its sixth confederation title when Jordan Morris' 88th minute game winner defeated Jamaica in the championship match on July 26.

With a regional crown in hand, the MNT returned to qualifying in September, but faltered with a home defeat to Costa Rica and away draw with Honduras that saw the USA still alive with two qualifying matches left. An impressive 4-0 win against Panama pushed the U.S. to the brink of qualifying for the 2018 World Cup, but needing just a draw on the last matchday at Trinidad & Tobago, the side fell 2-1 to the Soca Warriors in Couva, Trinidad. A result that combined with Honduras' and Panama's wins that night knocked the U.S. out of World Cup contention.

Arena resigned on Oct. 13, opening the search for a new head coach, and a month later the beginnings

of a new-look MNT took its initial step when a young team led by acting head coach Dave Sarachan played defending European champions Portugal to a 1-1 draw.

On the youth side, the U.S. was one of only two nations to see its U-17 and U-20 Men's National Teams reach the Quarterfinals of their respective World Cups. The U-17 squad secured its spot at its World Cup with a second-place finish at the Concacaf U-17 Championship. The U-20 MNT qualified for the competition by winning the Concacaf U-20 Championship for the first time in federation history, defeating Honduras on penalties.

Additionally, the Paralympic National Team earned its best finish at a major world competition since the 1996 Paralympic Games with a fifth-place result at the 2017 IFCPF CP Football World Championships in San Luis, Argentina.

2018: The U.S. Women's National Team went unbeaten through 20 matches in 11 states and two countries in a year that will go down as one of the most successful in program history. The squad lifted three trophies by winning the SheBelieves Cup, the Tournament of Nations, and the Concacaf Championship. Jill Ellis' side punched its ticket to the 2019 FIFA Women's World Cup in dominant fashion, winning all five qualifiers by a combined score of 26-0. In its penultimate match of the year, the USA captured its 500th all-time victory with a 1-0 win versus Portugal in Lisbon.

The U.S. Men's National Team took on a transitional year in 2018 by facing one of the most challenging schedules in team history. The USA squared off against the likes of Brazil, England, Italy, and Colombia in a gauntlet designed to test a new generation of the red, white, and blue. One of the team's best moments came in June, when it drew eventual World Cup champion France, 1-1, in Lyon. The USA then hired its first-ever General Manager in Earnie Stewart and new head coach Gregg Berhalter to lead the charge toward the 2022 World Cup.

On the youth side, the U-15 Girls National Team, U-17 Women's National Team, and U-20 Men's National Team all won Concacaf Championships. The para 7-a-side team qualified for the 2019 IFCPF World Cup with a third-place finish at Copa America.

And in a momentous moment for soccer in the U.S., the United Bid of Canada, Mexico and the United States, was awarded hosting rights for the 2026 FIFA World Cup. The 2026 competition will be the first to host an expanded field of 48 teams. The three federations will now begin working to build excitement, energy and awareness about the biggest World Cup in history!

2019: The U.S. Women's National Team experienced an historic 2019 that saw the team win its fourth World Cup title. The U.S. set Women's World Cup records for goals (26), goal differential (plus-23) and never trailed to become the first team to go 7-0-0 in the Women's World Cup. Midfielder Megan Rapinoe was awarded the Golden Ball as the tournament's

250

best player and the Golden Boot as its top scorer with six goals and three assists. At the conclusion of the 2019 Victory Tour, head coach Jill Ellis retired with a remarkable 106-7-19 overall record. On October 28th, U.S. Soccer announced Vlatko Andonovski as the ninth head coach in USWNT history. The Andonovski era started on a high note as the U.S. closed out 2019 with wins over Sweden and Costa Rica.

In head coach Gregg Berhalter's first year in charge, the U.S. Men's National Team started his tenure with friendly wins over Panama, Costa Rica and Ecuador while earning a 1-1 draw with defending Copa América champions Chile. En route to its 11th Gold Cup Final, the USMNT outscored opponents 15-1 in three group stage and two knockout round matches before falling to Mexico, 1-0. After another loss to Mexico in a friendly a couple of months later, the U.S. rebounded with a 1-1 draw vs. world No. 5 Uruguay. The inaugural edition of the Concacaf Nations League served as the next set of games on the schedule for the USA. Drawn into Nations League A. Group A, the USMNT closed out the year with home and away matches against Canada and Cuba. With two wins against Cuba and one over Canada, the U.S. advanced to the Final Round of Nations League and finished the year at No. 22 in FIFA's world rankings, up three spots from 2018, its highest year-end finish since 2013 (14th).

On the youth side, the U.S. became the only nation to reach the quarterfinals of the last three U-20 World Cups. Before falling to Ecuador in the quarterfinals. the U-20 USMNT advanced to the knockout stage with wins over Nigeria and Qatar before upsetting tournament favorite France with a 3-2 comeback victory in the Round of 16. The U-17 USMNT qualified for a record 17th FIFA U-17 World Cup after reaching the 2019 Concacaf U-17 Championship Final. With wins over Belgium, Czech Republic and the Republic of Ireland, the U.S. Under-17 Women's National Team won the UEFA Women's Development Tournament in Czech Republic. Additionally, the U.S. Para 7-a-Side National Team won the program's first Parapan American Games medal with a dominating 7-0 win against Venezuela to claim the bronze at the 2019 tournament and the Beach Soccer Women's National Team was launched.



WORLD CONQUERORS: The USWNT defeated four consecutive European powers to lift the 2019 FIFA Women's World Cup trophy on July 7 in Lyon, France.

U.S. SOCCER PLAYER OF THE YEAR

۲

ALL-TIME U.S. SOCCER PLAYERS OF THE YEAR AWARD WINNERS



Christian Pulisic

Julie Ertz

Sergiño Dest

Brianna Pinto

Nick Mayhugh

2019 U.S. Soccer Players of the Year

For their excellence at the highest levels of the sport, U.S. Soccer voters named U.S. Men's National Team attacker Christian Pulisic as the 2019 Male Player of the Year, midfielder Julie Ertz as the 2019 Female Player of the Year, defender Sergiño Dest as the 2019 Young Male Player of the Year, midfielder Brianna Pinto as the 2019 Young Female Player of the Year and U.S. Para 7-a-Side National Team midfielder/forward Nick Mayhugh as the 2019 Player of the Year with a Disability.

The U.S. Soccer Player of the Year awards have a longer history than any major individual award in American soccer - having first begun more than 30 years ago. Alongside the Best of FIFA awards, the U.S. Player of the Year awards are the only awards to honor both the top male and the top female in the sport.

Votes are collected from respective National Team coaches, National Team players who have earned a cap in the applicable calendar year, American soccer league (MLS, USL and NWSL) head coaches, select media members, former players and administrators. Players cannot win the Young Male or Young Female award more than once.

U.S. SOCCER PLAYER OF THE YEAR

252

×

┥

ALL-TIME U.S. SOCCER PLAYERS OF THE YEAR AWARD WINNERS

۲

K		MALE PLAYER
K	Year	Player
	1984	Rick Davis
X	1985	Perry Van der Beck
	1986	Paul Caligiuri
	1987	Brent Goulet
	1988	Peter Vermes
	1989	Mike Windischmann
	1990	Tab Ramos
	1991	Hugo Perez
	1992	Marcelo Balboa
	1993	Thomas Dooley
	1994	Marcelo Balboa
	1995	Alexi Lalas
	1996	Eric Wynalda
	1997	Kasey Keller
	1998	Cobi Jones
	1999	Kasey Keller
	2000	Chris Armas
d.	2001	Earnie Stewart
	2002	Brad Friedel
	2003	Landon Donovan
Б	2004	Landon Donovan
	2005	Kasey Keller
	2006	Oguchi Onyewu
Ľ.	2007	Clint Dempsey
	2008	Tim Howard
	2009	Landon Donovan
	2010	Landon Donovan
	2011	Clint Dempsey
	2012	Clint Dempsey
	2013	Jozy Altidore
	2014	
5	2015	Michael Bradley
	2016	Jozy Altidore
4	2017	Christian Pulisic Zack Steffen
	2018	
P	2019	CHRISTIAN FUNSIC

	FEMALE PLAYER
Year	Player
1984	-
1985	Sharon Remer
1986	April Heinrichs
1987	Carin Jennings
1988	Joy Biefeld
1989	April Heinrichs
1990	Michelle Akers
1991	
1992	
1993	Kristine Lilly
1994	Mia Hamm
1995	Mia Hamm
1996	
1997	
	Mia Hamm
	Michelle Akers
2000	Tiffeny Milbrett
2001	Tiffeny Milbrett
2002	Shannon MacMillan
2003	Abby Wambach
2004	,
	Kristine Lilly
2006	
2007	Abby Wambach
2008	Carli Lloyd
2009	Hope Solo
2010	Abby Wambach
2011	Abby Wambach
2012	U
	Abby Wambach
	Lauren Holiday
2015	Carli Lloyd
2016	Tobin Heath
2017	Julie Ertz Alex Morgan
	Julie Ertz
2019	Julie Eftz

	MALE PLAYER
Year	Young Male Player
1998	Josh Wolff
1999	Ben Olsen
2000	Landon Donovan
2001	DaMarcus Beasley
2002	Bobby Convey
2003	Freddy Adu
2004	Eddie Johnson
2005	Benny Feilhaber
2006	Jozy Altidore
2007	Michael Bradley
2008	Sacha Kljestan
2009	Luis Gil
2010	Gale Agbossoumonde
2011	Brek Shea
2012	Rubio Rubin
2013	Wil Trapp
2014	DeAndre Yedlin
2015	Matt Miazga
2016	Christian Pulisic
2017	Josh Sargent
2018	Alex Mendez
2019	Sergiño Dest

YOUNG

PLAYER WITH A DISABILITY

Player Year


2012 Felicia Schroeder 2013 Rene Renteria 2014 Gavin Sibayan 2015 Kevin Hensley 2016 Adam Ballou 2017 Sean Boyle 2018 Gracie Fitzgerald 2019 Nick Mayhugh

YOUNG **FEMALE PLAYER**

Year	Player
1998	Cindy Parlow
1999	Lorrie Fair
2000	Aly Wagner
2001	Aleisha Cramer
2002	Lindsay Tarpley
2003	Cat Reddick
2004	Heather O'Reilly
2005	Lori Chalupny
2006	Danesha Adams
2007	Lauren Cheney
2008	Kristie Mewis
2009	Tobin Heath
2010	Bianca Henninger
2011	Sydney Leroux
2012	Julie Johnston
2013	Lindsey Horan
2014	Morgan Brian
2015	Mallory Pugh
2016	Ashley Sanchez
2017	Sophia Smith
2018	Tierna Davidson
2019	Brianna Pinto

U.S. SOCCER PLAYER OF THE YEAR

2019 U.S. SOCCER PLAYERS OF THE YEAR



U.S. SOCCER MALE PLAYER OF THE YEAR CHRISTIAN PULISIC

Splitting time between midfield and the wing, Pulisic hit another impressive milestone early in the year, becoming the youngest USMNT player to record 10 goals with his finish in the 1-1 draw with Chile on March 26 in Houston. That strike would be the first of five goals to go along with three assists on the year. Pulisic helped power the USMNT through the 2019 Concacaf Gold Cup, adding three goals and three assists en route to the team's runner-up finish and a place for him on the tournament Best XI. Pulisic also led all USMNT players with four selections as Man of the Match. Having secured a high-profile transfer to English Premier League side Chelsea in January, Pulisic was immediately loaned back to Borussia Dortmund where he appeared in 13 more matches across all competitions and closed out his tenure with three goals and two assists down the home stretch. Pulisic embarked on the next stage of his career in August, and though it took a little time to get settled the Hershey. Pa., product has been on fire for the Blues of late, contributing five goals and four assists in 19 competitive matches, including a three-game scoring streak in the league. With a hat trick in the 4-2 win at Burnley on Oct. 26, Pulisic became the second American to register three goals in a Premier League match and the youngest in Chelsea history.



U.S. SOCCER FEMALE PLAYER OF THE YEAR JULIE ERTZ

In a year in which she proved to be one of the most impactful players in all of women's soccer, USWNT and Chicago Red Stars midfielder Julie Ertz was voted the 2019 U.S. Soccer Female Player of the Year. This is the second U.S. Soccer Female Player of the Year award for Ertz who also earned the honor in 2017. Ertz becomes the tenth WNT player to win the award multiple times, but the only one of those 10 who also won the U.S. Soccer Young Female Player of the Year, which she earned in 2012 after leading the USA to the 2012 FIFA Under-20 Women's World Cup title. The 27-year-old who hails from Mesa, Arizona, carried the dominant play she showed in 2017 and 2018 all the way through 2019 as she proved herself to be one of the world's best. Her lively ball-winning in the air and on the ground, her ability to help set the USA's tempo in the attack and the danger she consistently provides inside the penalty area on set pieces all combined to make her one of the USA's most exciting players and a fan favorite. In 2019, Ertz started 22 games for the USA, the most on the team, and her 1,755 minutes played were thirdmost on the team. She finished the year with 95 career caps. The appreciation for Ertz' all-around impact and the rigidity she provided to the USA's defensive spine, is underscored by the fact that she tallied just one goal in 2019, coming on a spectacular header against Chile during group play at the 2019 Women's World Cup where she helped the USA to its second consecutive title while playing 474 minutes over six games, all starts. Ertz was widely hailed for her performance in France and was named to the FIFA FIFPRO World XI at the end of the year. Ertz also had a banner club season, helping the Chicago Red Stars to second place in the league standings, a victory in the playoff semifinal and their first berth to the NWSL title game. She played every minute of her 14 regular season starts for the Red Stars and every minute of both playoff games when she was once again one of the best players on the field. She was named to the NWSL Best XI as a midfielder. but also played considerable minutes in the center of the defense. She tied with five other U.S. teammates for most regular season minutes played in the NWSL by any 2019 World Cup Team member.

U.S. SOCCER PLAYER OF THE YEAR



254

U.S. SOCCER YOUNG MALE PLAYER OF THE YEAR **SERGIÑO DEST**

Dest enjoyed a breakout year for club and country in 2019, starring for the USA during its quarterfinal run at the 2019 FIFA U-20 World Cup in Poland, installing himself as a regular for European powerhouse Ajax and earning his first three senior Men's National Team caps. The crafty and creative outside back started four of five games for the USA in Poland, including the team's thrilling 3-2 Round of 16 victory against France, when Dest sparked the gamewinning goal with a shot from distance. Returning to Ajax, the defender started to see regular first-team minutes during the preseason and qualifying for the UEFA Champions League. After making his Ajax debut in July, Dest appeared in 13 of 16 Eerdivisie games and eight of 10 Champions League matches for the Dutch giants. His play in the Netherlands earned him his first USMNT call-up in September, when he picked up his first cap vs. Mexico. Also eligible to play for the Netherlands, Dest tied his international future to the U.S. in November, helping the MNT earn a berth in the Concacaf Nations League Semifinals during a crucial 4-1 win over Canada, assisting on the game's opening goal.

U.S. SOCCER YOUNG FEMALE PLAYER OF THE YEAR **BRIANNA PINTO**

Pinto, a key player on the U.S. Under-20 Women's National Team, entered her second U-20 cycle this year, while also leading the University of North Carolina to the NCAA Women's College Cup Final. A veteran of the 2016 U-17 Women's World Cup and 2018 U-20 Women's World Cup, the skillful and physical midfielder appeared in seven matches for the U-20s this year, scoring against Germany and captaining the squad twice. She earned her second call-up to the senior WNT and first since 2017 when she was named to the roster for this December's Identification Camp in Florida. At UNC, Pinto helped the Tar Heels to a 22-1-1 record while earning All-American and All-ACC honors. She started all 27 games she played for Carolina on the year, scoring 11 goals and adding six assists to finish second on the team in scoring. In 2020, Pinto played a huge role in helping the U-20 USWNT claim its sixth Concacaf Women's U-20 Championships and earned the Bronze Boot as the tournament's third highest scorer (nine goals and two assists). Additionally, Pinto recorded her 38th U-20 cap, moving her into a three-way tie for third with Samantha Mewis and 2018 U-20 WWC teammate Savannah DeMelo.



U.S. SOCCER PLAYER OF THE YEAR WITH A DISABILITY NICK MAYHUGH

Mayhugh served as a key figure for the U.S. Para 7-a-Side National Team during a year that saw the squad reach new heights at two major international competitions. Leading the charge on offense for the No. 4 PNT, its highestever world ranking, the midfielder netted 19 goals in 11 games at the IFPCF World Cup and the 2019 Para Pan American Games. At the World Cup in Spain, Mayhugh scored a thrilling last-minute winner to down perennial powerhouse Iran, seeing the USA become the first nation to beat Iran outside the top two ranked teams in the world and win its group on the world stage for the first time in program history. In Lima at the Para Pan American Games, Mayhugh helped the USA win its first-ever podium finish at the tournament, securing its place in the medal round with a come-from-behind victory over Brazil. ۲

U.S. SOCCER ALL-TIME AWARDS

U.S. Soccer Team Awards - Top U.S. Team Finishes (major international competitions)

0.0	Souccei Teanii Awarus	rop 0.0. ream rimoneo (major international competit	101137
Year	Team	Event	Finish
2020	Under-20 WNT	Concacaf Women's U-20 Championship	1st place
2019	Women's National Team	FIFA Women's World Cup (France)	1st place
2019	Men's National Team	Concacaf Gold Cup (USA)	2nd place
2019	Under-17 MNT	Concacaf U-17 Championship	2nd place
2018	Women's National Team	Concacaf Women's Championship (USA)	1st place
2018	Under-17 WNT	Concacaf Women's U-17 Championship	1st place
2017	Men's National Team	Concacaf Gold Cup (USA)	1st place
2016	Under-20 WNT	FIFA U-20 Women's World Cup (Papua New Guinea)	4th place
2016	Men's National Team	Copa America Centenario (USA)	4th place
2015	Men's National Team	Concacaf Gold Cup (USA)	4th place
2015	Women's National Team	FIFA Women's World Cup (Canada)	1st place
2014	Women's National Team	Concacaf Women's Championship (USA)	1st place
2013	Men's National Team	Concacaf Gold Cup (USA)	1st place
2012	Women's National Team	Olympic Soccer Tournament (London)	1st place
2012	Under-20 WNT	FIFA U-20 Women's World Cup (Japan)	1st place
2011	Women's National Team	FIFA Women's World Cup (Germany)	2nd place
2009	Men's National Team	Concacaf Gold Cup (USA)	2nd place
2009	Men's National Team	FIFA Confederations Cup (South Africa)	2nd place
2008	Under-17 WNT	FIFA U-17 Women's World Cup (New Zealand)	2nd place
2008	Under-20 WNT	FIFA U-20 Women's World Cup (Chile)	1st place
2008	Women's National Team	Olympic Soccer Tournament (China)	1st place
2008	Under-20 WNT	Pan American Games (Brazil)	2nd place
2007	Women's National Team	FIFA Women's World Cup (China)	3rd place
2007	Men's National Team		
2007	Women's National Team	Concacaf Gold Cup (USA) Concacaf Women's Gold Cup (USA)	1st place 1st place
2006	Under-20 WNT	FIFA U-20 Women's World Cup (CUSA)	4th place
2005	Men's National Team	Concacaf Gold Cup (USA)	1st place
2003	Under-19 WNT	FIFA U-19 Women's World Cup (Thailand)	3rd place
2004	Women's National Team	Olympic Soccer Tournament (Greece)	
2004	Women's National Team	FIFA Women's World Cup (USA)	1st place
2003	Men's National Team	Concacaf Gold Cup (USA/Mexico)	3rd place 3rd place
2003	Under-19 WNT	FIFA U-19 Women's World Cup (Canada)	1st place
2002	Women's National Team	Concacaf Women's Gold Cup (USA)	1st place
2002	Men's National Team	Concacaf Gold Cup (USA)	1st place
2002	Under-23 MNT	Olympic Soccer Tournament (Australia)	4th place
2000	Women's National Team	Concacaf Women's Gold Cup (USA)	1st place
2000	Women's National Team	Olympic Soccer Tournament (Australia)	2nd place
1999	Under-17 MNT	FIFA U-17 World Cup (New Zealand)	4th place
1999	Under-18 WNT	Pan American Games (Canada)	1st place
1999	Under-23 MNT	Pan American Games (Canada)	3rd place
1999	Women's National Team	FIFA Women's World Cup (USA)	1st place
1999	Men's National Team	FIFA Confederations Cup (OSA)	3rd place
1998	Women's National Team	Goodwill Games (USA)	1st place
1998	Men's National Team	Concacaf Gold Cup (USA)	2nd place
1997	World University Games' Te		3rd place
1996	Women's National Team	Olympic Soccer Tournament (USA)	1st place
1996	Men's National Team	Concacaf Gold Cup (USA)	3rd place
1995	Women's National Team	FIFA Women's World Cup (Sweden)	3rd place
1995	Men's National Team	Copa America (Uruguay)	4th place
1993	Men's National Team	Concacaf Gold Cup (USA & Mexico)	2nd place
1993	Futsal National Team	FIFA Futsal World Cup (Hong Kong)	2nd place 2nd place
1992	Under-23 MNT	Pan American Games (Cuba)	1st place
1991	Women's National Team	FIFA Women's World Cup (China)	1st place
1991	Men's National Team		
1991	Futsal National Team	Concacaf Gold Cup FIFA Futsal World Cup (Holland)	1st place 3rd place
1989	Under-20 MNT	FIFA Futsal world Cup (Holland) FIFA World Youth Championship (Saudi Arabia)	4th place
1989	Men's Pan Am Games' Tear		3rd place
1939	Men's National Team	FIFA World Cup (Uruguay)	3rd place
1000	mon 5 Hational Team	(oragady)	

Year	Player		Tean
2015	Carli Lloyd	U.S. Women's National	Team
2012	Abby Wambach	U.S. Women's National	Tean
2002	Mia Hamm	U.S. Women's National	Tean
2001	Mia Hamm	U.S. Women's National	Team
The E	Best FIFA Wor	men's Player	_

2019 Megan Rapinoe U.S. Women's National Team 2016 Carli Lloyd

U.S. SOCCER ALL-TIME AWARDS

Sports Illustrated Athlete of the Year

Year Player Team 2019 Megan Rapinoe U.S. Women's National Team

France Football d'Or

Year Player

Team

2019 Megan Rapinoe U.S. Women's National Team

All-World Championship Team

Year	Player	Event / Team
2015	Carli Lloyd	WWC / All-Star
2015	Megan Rapinoe	WWC / All-Star
2015	Meghan Klingenbe	erg WWC / All-Star
2015	Julie Johnston	WWC / All-Star
2015	Hope Solo	WWC / All-Star
2011	Abby Wambach	WWC / First Team
2011	Lauren Cheney	WWC / First Team
2011	Shannon Boxx	WWC / First Team
2011	Hope Solo	WWC / First Team
2007	Kristine Lilly	WWC / Honorable Mention
2006	Amanda Poach	U-20 / First Team
2006	Val Henderson	U-20 / First Team
2006	Danesha Adams	U-20 / First Team
2004	Angie Woznuk	U-19 / First Team
2004	Becky Sauerbrunn	U-19 / First Team
2004	Ashlyn Harris	U-19 / First Team
2003	Steve Cronin	U-20 / First Team
2003	Bobby Convey	U-20 / First Team
2003	Mia Hamm	WWC / Honorable Mention
2003	Joy Fawcett	WWC / First Team
2003	Shannon Boxx	WWC / First Team
2003	Danny Szetela	U-17 / First Team
	Freddy Adu	U-17 / First Team
2002	Kelly Wilson	U-19 / First Team
2002	Lindsay Tarpley	U-19 / First Team
2002	Heather O'Reilly	U-19 / First Team
2002	Jill Oakes	U-19 / First Team
2002	Landon Donovan	World Cup / Hon. Mention
2002	Claudio Reyna	World Cup / First Team
1999	Briana Scurry	WWC / First Team
1999	Carla Overbeck	WWC / First Team
1999	Mia Hamm	WWC / First Team
1999	Michelle Akers	WWC / First Team
1999	Brandi Chastain	WWC / First Team
1996	Victor Nogueira	Futsal / Honorable Mention
1994	Alexi Lalas Wor	Id Cup / Honorable Mention
1992	Victor Nogueira	Futsal / First Team
1992	Chico Borja	Futsal / First Team
	-	

Golden Ball

(Tour	nament MVP)	
Year	Player	Event
2020	Mia Fishel Co	ncacaf Women's U-20 Champ.
2019	Megan Rapinoe	Women's World Cup
2018	Julie Ertz	Concacaf Women's Champ.
2017	Michael Bradley	Concacaf Gold Cup
2017	Eric Palmer-Brown	Concacaf U-20 Champ.
2015	Carli Lloyd	Women's World Cup
2008	Sydney Leroux	U-20 World Cup
1999	Landon Donovan	U-17 World Championship
1991	Carin Jennings	Women's World Cup

2011 Kevin Payne The Werner 2010 Bob Contiguglia Fricker Award is 2009 Alan Rothernberg designed to honor 2008 Bob Gansler those working 2007 Francisco Marcos tirelessly to further 2006 Sal Rapiglia the interest of 2005 Gerhard Mengel soccer without 2003 Sunil Gulati regard to personal 2002 Werner Fricker, Sr. recognition. **U.S. Soccer Individual Awards** FIFA World Coach of the Year Year Player Team 2015 Jill Ellis U.S. Women's National Team The Best FIFA Women's Coach Year Plaver Team 2019 Jill Ellis U.S. Women's National Team FIFA World Player of the Year m m m m m Player Team Year U.S. Women's National Team





Year

2019

2015

2011

1999

1997

Year

2015

2016

2017

2019

Year

2020

2019

2018

2017

2016

2015

2013

2012

K USOC Team of the Year Award

U.S. Women's National Team U.S. Women's National Team

U.S. Women's National Team

U.S. Women's National Team

U.S. Women's National Team

Hope Solo, Meghan Klingenberg, Julie Johnston, Carli Lloyd

Kelley O'Hara, Rose Lavelle, Julie Ertz, Alex Morgan, Megan Rapinoe Werner Fricker Builder Award

FIFA FIFPRO Women's Best XI

Hope Solo, Ali Krieger, Carli Lloyd, Alex Morgan

Esfandiar Baharmast

April Heinrichs

Anson Dorrance

Hank Steinbrecher

Tony DiCicco

Mary Harvey

Bruce Arena

Richard Groff

Alex Morgan

Recipient

Team

Team

U.S. SOCCER ALL-TIME AWARDS

۲

Silver (Tourn 2011 2008 2004 1999 1991 1991 1989	r Ball nament second MVP) Player Event Abby Wambach Women's World Cup Alex Morgan U-20 World Cup Angie Woznuk U-19 Women's World Championship Kyle Campbell U-17 World Championship Michelle Akers Women's World Cup Kasey Keller World Youth Championship
Bronz	ze Ball
(Touri Year 2019 2012 2011 2009 2008 2006 2002 1999	Mament third MVP) Event Player Event Rose Lavelle Women's World Cup Julie Johnston U-20 Women's World Cup Hope Solo Women's World Cup Clint Dempsey FIFA Confederations Cup Kristie Mewis U-17 Women's World Cup Danesha Adams U-20 Women's World Champ. Kelly Wilson U-19 Women's World Champ. Michelle Akers Women's World Cup
	en Boot
(Touri Year 2019 2018 2015 2013	nament leading scorer) Player Event Megan Rapinoe Women's World Cup Alex Morgan Concacaf Women's Champ. Clint Dempsey Concacaf Gold Cup Landon Donovan/Chris Wondolowski Concacaf Gold Cup
2008 2003 1991	Sydney Leroux Eddie Johnson Michelle Akers U-20 Women's World Cup World Youth Championship Women's World Cup
	r Boot nament second leading scorer) Player Event Mia Fishel Concacaf Women's U-20 Champ. Alex Morgan Women's World Cup Giovanni Reyna Josh Sargent FIFA U-20 World Cup Brooks Lennon Concacaf U-20 Champ. Carli Lloyd Women's World Cup Abby Wambach Women's World Cup
2002 1991	Kelly Wilson U-19 Women's World Champ. Carin Jennings Women's World Cup

Bronze Boot

D. 0	2.0.120 2000		
(Tournament third leading scorer)			
Year	Player Event		
2020	Brianna Pinto Concacaf Women's U-20 Champ.		
2019	Giovanni Reyna Concacaf U-17 Champ.		
2017 .	Josh Sargent Concacaf U-17 Champ.		
2011	Abby Wambach Women's World Cup		
2010	Sydney Leroux U-20 Women's World Cup		
2008	Vicki DiMartino U-17 Women's World Cup		
2008	Alex Morgan U-20 Women's World Cup		
2004	Angie Woznuk U-19 Women's World Champ.		
2002	Lindsay Tarpley U-19 Women's World Champ.		
1999	Taylor Twellman World Youth Championship		

Golden Glove

Year	Player	Event	5
2017	Jonathan Klinsman	n Concacaf U-20 Champ.	
2017	Justin Garces	Concacaf U-17 Champ.	
2015	Brad Guzan	Concacaf Gold Cup	
2015	Hope Solo	Women's World Cup	
2011	Hope Solo	Women's World Cup	5
2010	Bianca Henninger	 U-20 World Cup 	
2009	Tim Howard	FIFA Confederations Cup	
2008	Taylor Vancil	U-17 Women's World Cup	-
2008	Alyssa Naeher	U-20 Women's World Cup	
1999	Briana Scurry	Women's World Cup	S
1992	Victor Nogueira	Futsal World Championship	
1991	Kyle Campbell	U-17 World Championship	
1989	Kasey Keller	World Youth Championship	70

FIFA Fair Play

Fair Play Award Winners – Team		
Year	Team Event	
2020	U-20 WNT Concacaf Women's U-20 Champ.	
2019	Men's National Team Concacaf Gold Cup	
2019	U-17 MNT Concacaf U-17 Championship	
2018	U.S. Women's Team Concacaf Women's Champ.	
2017	U.S. Men's Team Concacaf Gold Cup	
2008	Under-20 WNT U-20 Women's World Cup	
2004	Under-19 WNT U-19 Women's World Champ.	
1998	U.S. Men's Team Year-End Award	
1996	U.S. Women's Team Olympic Soccer Tourn.	
1989	Under-20 MNT World Youth Championship	

Fair Play Award Winners - Individual

Year	Player	
1998	Michelle Akers	FIFA Orde
1997	Julie Foudy	FIFA Fair P

HISTORY PR Award er of Merit Play Award **MPETITIONS U.S. HISTORY & INFO**

258

BEST OF U.S. SOCCER AWARDS

2019 BEST OF U.S. SOCCER AWARDS

K Best Goal:

Rose Lavelle versus the Netherlands

Jozy Altidore versus Panama

Best Skills: Rose Lavelle versus England

Best Moment: WNT wins World Cup

Best Save: Alyssa Naeher versus England

2018 BEST OF U.S. SOCCER AWARDS

- Best Moment: USWNT Qualifies for 2019 World Cup
- Best Goal: Alex Morgan volley versus Scotland
- Best Save: Ashlyn Harris versus China
- Best Skills: Tobin Heath versus Japan
- Best Assist: Crystal Dunn to Tobin Heath versus Mexico

2017 BEST OF U.S. SOCCER AWARDS

- Best Photo: "Lion King Cassius"
- Best GIF: "Harry Dab"
- Best Skills: Christian Pulisic vs. Panama
- Best Save: Ashlyn Harris vs. Korea Republic
- Best Celebration: Julie Ertz carries Kelley O'Hara
- Best Development Academy, Paralympic National Team or Beach National Team Goal: Alejandro Pereira (Development Academy)
- · Best Youth National Team Goal: Eryk Williamson vs. El Salvador
- · Best Men's National Team Goal: Michael Bradley at Mexico
- Best Women's National Team Goal: Julie Ertz vs. Korea Republic
- Overall Best U.S. Soccer Goal: Julie Ertz vs. Korea Republic

2016 BEST OF U.S. SOCCER AWARDS

- Individual Performance of the Year: Crystal Dunn's five goals vs. Puerto Rico Feb. 15
- Off-the-field Moment of the Year: Carli Lloyd and Jill Ellis Win World Player and Coach of the Year Awards Jan. 11
- Team Performance of the Year, Presented by Thorne: WNT defeats Germany 2-1 to win inaugural SheBelieves Cup
 March 9
- Tournament Performance of the Year: WNT sweeps inaugural SheBelieves Cup March
- Goal of the Year: Alex Morgan scores leveler in de facto SheBelieves Cup final vs. Germany March 9

2015 BEST OF U.S. SOCCER AWARDS

- Best Team Performance: WNT vs. Germany 2015 FIFA Women's World Cup Semifinals
- Best Goal: Carli Lloyd's half-field strike 2015 FIFA Women's World Cup Final
- Best Save: Meghan Klingenberg's headed goal-line clearance vs. Sweden 2015 FIFA Women's World Cup Group Stage
- Best Individual Performance: Carli Lloyd vs. Japan 2015 FIFA Women's World Cup Final
- Best Goal Celebration: Meghan Klingenberg's "Terrible Towel" tribute WNT Victory Tour
- Best Off-Field Moment: WNT on stage with Taylor Swift
- Best U.S. Soccer Video: WNT Celebrates 2015 FIFA Women's World Cup Victory in Los Angeles Rally

2014 BEST OF U.S. SOCCER AWARDS

Ten of the best and most meaningful moments throughout 2014 were selected for special mention during U.S. Soccer's Best Of Week that ran from Dec. 15-19. The 10 best moments in U.S. Soccer over the course of 2014 included:

- The USMNT's thrilling 2-1 win against Ghana that secured a vital three points to begin the team's escape from the 'Group of Death' at the 2014 FIFA World Cup.
- Meghan Klingenberg's long-distance golazo against Haiti during Women's World Cup Qualifying was an audacious
 and timely way for the defender to score her first goal for the USWNT.
- Jermaine Jone's thunderous game-tying strike nearly 30 yards from goal against Portugal that sent the USA on its way to collecting the vital point it ultimately needed to advance to the knockout round at the 2014 FIFA World Cup.
- The USWNT booked its place at the 2015 FIFA Women's World Cup by rolling through the Concacaf qualifying tournament with a 6-0-0 record, 21 goals scored, 0 conceded and a clean sweep of the competition's individual awards.
- Fabian Johnson's picturesque strike against Turkey in the USA's second Send-Off Series game was one of the USMNT's most well-crafted goals the team produced in a year of memorable tallies.
- A rarity among professional athletes across all sports, USWNT captain Christie Rampone was honored for her enduring professionalism and longevity at the highest level of soccer when she made her 300th appearance for her country against Mexico during Women's World Cup Qualifying, becoming just the second soccer player in history – man or woman – to achieve the feat.



- The torch was passed on to the next generation of the USMNT as three pillars of the team's unparalleled success
 over the last decade all announced their retirement: DaMarcus Beasley, Carlos Bocanegra and Landon Donovan.
- With his team approaching its final group game at the 2014 FIFA World Cup, USMNT head coach Jurgen Klinsmann wrote a letter asking that fans be released from work in order to cheer on the USA against Germany. His words went viral on the internet, spawning numerous positive responses from bosses, celebrities and politicians as well as more than a few copy cats.
- USMNT goalkeeper Tim Howard turned in a larger-than-life performance in the USA's Round of 16, overtime defeat to Belgium at the 2014 FIFA World Cup, making a tournament-record 16 saves and cementing his legacy among soccer fans as first goalkeeper to become the "Secretary of Defense."
- U.S. Soccer enjoyed a record year of fan support and interaction, from the thousands that followed the USMNT to Brazil for the 2014 FIFA World Cup to the ever-present USWNT fans that cheered on the team as it qualified for the 2015 FIFA Women's World Cup. An assuredly giant leap was made by U.S. Soccer with the help of its fans and partners in 2014, one that has raised the bar higher than ever before in the United States.

BEST OF U.S. SOCCER #100YEARS EDITION WINNER

In 2013, U.S. Soccer provided fans with the opportunity to determine the top moment of the Federation's history. Set up as a bracket-style competition that pits the top moments across U.S. Soccer's 100-year history head-to-head, fans voted daily to determine their favorite moment of all-time.

Abby Wambach's dramatic and stunning goal against Brazil in the 2011 FIFA Women's World Cup quarterfinal defeated all challengers to win the Best of U.S. Soccer: #100Years Edition. More than 10,000 fans voted on the final matchup to crown Wambach the winner, while more than 210,000 votes were cast overall.



Wambach's stoppage-time score that pulled the USA even

at 2-2 at the very end of overtime in a match that the USA eventually won in penalty kicks, triumphed in all six of its matchups during the 64-moment bracket-style competition. In the final round, Wambach's 122nd-minute header off a cross from Megan Rapinoe – which at the time was the latest goal ever scored in a FIFA competition – edged Landon Donovan's historic strike in the waning seconds of the USA's last match of group play against Algeria at the 2010 FIFA World Cup in South Africa.

2012 BEST OF U.S. SOCCER AWARDS

- Best Goal: Alex Morgan vs. Canada (Aug. 6)
- Best Goal Celebration: Snow Angels
- Best Performance, Player: Megan Rapinoe vs. Canada (Aug. 6)
- Best Performance, Team: WNT vs. Canada (Aug. 6)
- Best Save: Hope Solo vs. Canada (June 30)

2011 BEST OF U.S. SOCCER AWARDS

- Best Assist: Megan Rapinoe to Abby Wambach (July 10 vs. Brazil)
- · Best Fan Tribute: Teach Me How to Wambach
- Best Goal: Abby Wambach vs. Brazil (July 10)
- Best Off the Field Moment: Hope Solo on Dancing
 With the Stars
- Best Performance, Academy: Juan Agudelo with the MNT
- Best Performance, Player: Hope Solo vs. Brazil (July 10)
- Best Performance, Team: WNT vs. Brazil, July 10
- Best Soccer Bar: O'Brien's Pub; San Diego, Calif.
- Best Twitter: Megan Rapinoe (@mPinoe)
- Best Studio 90 Feature: Wild Turkey

2010 BEST OF U.S. SOCCER AWARDS

- · Best South Africa Moment: Dog Pile for the Ages
- Best Goal: Landon Donovan vs. Algeria (June 23)
- Best Performance (Team): MNT vs. Algeria (June 23)
- · Best Photo: The Pile
- Best Performance (Player): Tim Howard vs. England (June 12)
- Best Fan Costume: South Africa Starting 11
- Best Academy Story:
- First Two Academy Alumni Play for the MNT • Best Soccer Specialty Store: Soccer Fanatic,
- San Diego, Calif. • Best Assist: Jozy Altidore vs. Slovenia (June 18)
- Best Soccer Bar: Small Bar, Chicago
- Best Soccer Blog: Soccer by Ives
- Best Studio 90 Feature: The Everton Experience

2009 BEST OF U.S. SOCCER AWARDS

- Best Performance (Team): MNT vs. Spain (June 24)
 Best Performance (Player): Tim Howard vs. Spain
- (June 24)
- Best Goal: Landon Donovan vs. Brazil (June 28)
- Best Assist: Landon Donovan vs. Mexico (Aug. 12)
 Best Soccer Bar: Fado's Irish Pub, Seattle
- Best Fan Photo: Stars and Stripes Forever
- Best Fan Photo: Stars and Stripes Forever
- Best Academy Story: Bill Hamid Goes Pro
 Best Soccer Specialty Store: Soccer Fanatic, San Diego, Calif.
- Best Soccer Blog: Soccer By Ives
- Best Photo: Spain Slips
- Best ussoccer.com Video: Behind the Scenes USA-Costa Rica
- Best Clutch Moment: MNT defense vs. Spain (June 24)



2008 BEST OF U.S. SOCCER AWARDS

- Best Goal (Women): Carli Lloyd vs. Brazil (Aug. 21)
- Best Goal (Men): Sacha Kljestan vs. Netherlands (Aug. 10)
- Best Photo: Jump for Joy
- Best Soccer Specialty Store: Angelo's Soccer Corner (Pa.)
- Best Soccer Bar: The Globe Pub (Chicago)
- Best Soccer Blog: Soccer By Ives
- Best Fan Photo: Jeff York
- Best Assist: Lindsey Tarpley vs. Ireland (Sept. 20)
- Best all_access Video: Tobin Heath Walkabout
- Best Performance (Team): WNT vs. Brazil (Aug. 21)
- Best Performance (Player): Tim Howard vs. Argentina (June 8)
- Best Goal: Academy: Andrew Bulls, BAL vs. LAFC

2007 BEST OF U.S. SOCCER AWARDS

- Best Bar: The Globe (Chicago, III.)
- Best Soccer Specialty Store: Soccer 4 All (Houston, Texas)
- Best Goal (Men): Benny Feilhaber vs. Mexico (June 24)
- Best Goal (Women): Abby Wambach vs. Sweden (Sept. 14)
- Best Assist: Freddy Adu vs. Brazil (July 6)
- Best Performance (Player): Abby Wambach vs. Sweden (Sept. 14)
- · Best Performance (Team): MNT vs. Mexico (June 24)
- Best all_access video: Abby Wambach Back 4 Quiz
- Best Blog: Soccer Insider
- Best Fan Atmosphere: MNT vs. Mexico (June 24)
- Best Photo: 2-0! Donovan scores against Mexico

2006 BEST OF U.S. SOCCER AWARDS

- Best Soccer Bar: Ginger's Ale House (Chicago, III.)
- Best Soccer Specialty Store: Angelo's Soccer Corner (Pa.)
- Best Goal: Clint Dempsey vs. Ghana (June 22)
- Best Kristine Lilly Goal: vs. Canada (Nov. 4)
- Best Performance (Player): Kasey Keller vs. Italy (June 22)
- Best Performance (Team): MNT vs. Italy (June 17)
- · Best all access Video: Hospital Visit to Kaiserslautern
- Best Action Photo: McBride Crunch
- Best U.S. Fan Photo from the World Cup: Flag Over Kaiserslautern
- Best U.S. Atmosphere: MNT vs. Italy at Kaiserslautern, Germany
- · Best Look/Style: Don't Tread on Me Jerseys

2005 BEST OF U.S. SOCCER AWARDS

- Best Soccer Bar: Ginger's Ale House (Chicago, III.)
- Best Soccer Specialty Store: Chicago Soccer (Chicago, III.)
- Best U.S. Atmosphere: MNT vs. Mexico at Columbus, Ohio
- Best Goal: Tiffeny Milbrett vs. Ukraine (July 10)
- Best Assist: Landon Donovan vs. Guatemala (March 30)
- Best Performance (Player): Oguchi Onyewu vs. Mexico (Sept. 3)
- Best Performance (Team): MNT vs. Mexico (Sept. 3)
- Best Goal Celebration: DaMarcus Beasley vs. Mexico (Sept. 3)
- Best all_access Video: Highlights of USA vs. Mexico (Sept. 3)
- Best Podcast: Bruce Arena Speaks Candidly
- · Best Picture: Kasey Keller's Superman Save

2004 BEST OF U.S. SOCCER AWARDS


- Best Soccer Bar: Ginger's Ale House (Chicago, III.)
- Best Soccer Specialty Store: Soccer USA (Austin, Texas)
 Best U.S. Soccer Story: Hamm, Foudy and Fawcett
- Finish Legendary Careers • Best Fashion Statement: U.S. Women's National Team's gold medals and Olympic wreaths
- Best U.S. Crowd: Sept. 25 at Frontier Field in Rochester (14,780 SO)
- Best Soccer Fans: The Sam's Army contingent in Foxborough, Mass., for the U.S. Men's first home qualifier
- · Best U.S. Goal: Abby Wambach vs. Iceland
- Best U.S. Assist: Mia Hamm vs. Germany (Aug. 23)
- Best Late-Game Heroics: Abby Wambach's gamewinner goal vs. Brazil (Aug. 26)
- Best Game Performance (Player): Mia Hamm vs. Germany (Aug. 23)
- · Best Game Performance (Team): WNT vs. Brazil (Aug. 26)

2003 BEST OF U.S. SOCCER AWARDS

- Best Soccer Bar: Ginger's Ale House (Chicago, III.)
- Best Soccer Specialty Store: Gotshalk's Soccer (Boston, Mass.)
- Best Soccer Stadium: The Home Depot Center (Carson,Calif.)
- Best Crowd: May 8 at Reliant Stadium in Houston (69,582; S0)
- Best Soccer Fans: Chicago, III.
- Best Game Promotion: 1950 Retro Jerseys (USMNT)
- Best U.S. Soccer Story: Tim Howard Signs with Manchester United; Red Devils Tour America
- Best Goal: Kristine Lilly vs. Sweden (Sept. 21)
- Best Goal: Kristille Lilly vs. Sweden (Sept. 21)
 Best YNT Goal: Freddy Adu vs. Poland (June 4)
- Best Performance (Player): Abby Wambach vs. Norway (Oct. 1)
- Best Performance (Team): WNT vs. Sweden (Sept. 21)

2002 BEST OF U.S. SOCCER AWARDS

- Best Soccer Bar: Summers Restaurant (Arlington, Va.)
- Best Soccer Specialty Store: Soccer Unlimited (Indianapolis, Ind.)
- Best Soccer Stadium: Columbus Crew Stadium (Columbus, Ohio)
- Best Crowd: May 12 at RFK Stadium (30,413)
- Best Soccer Fans: Fans who traveled to Korea for the World Cup
- Best Game Promotion: Buck-a-Brat Night (Columbus Crew)
- Best Place to Watch the World Cup from the U.S.: Your couch
- Best Goal: Brian McBride vs. Portugal (June 5)
- Best Performance (Player): Brad Friedel vs. South Korea (June 10)
- Best Performance (Team): MNT vs. Portugal (June 5)



262

×

۲

U.S. SOCCER COMMUNICATIONS DEPARTMENT

Office: 312-528-1270

MICHAEL KAMMARMAN Office: 312-528-1246 CHIEF COMMUNICATIONS OFFICER

E-mail: nbuethe@ussoccer.org

MAN PRESS OFFICER, MEN'S NATIONAL TEAM E-mail: mkammarman@ussoccer.org

PRESS OFFICER, WOMEN'S NATIONAL TEAM E-mail: aheifetz@ussoccer.org

PRESS OFFICER, YOUTH NATIONAL TEAMS E-mail: ckennedy@ussoccer.org

JEFF CRANDALL Office: 312-528-1283

AARON HEIFETZ

CHRIS KENNEDY

Office: 312-528-1292

Office: 424-233-3743

MC BARRETT Office: 312-528-1237 WOMEN'S NATIONAL TEAM CONTENT MANAGER

MEDIA & BROADCAST OPERATIONS MANAGER

MEN'S NATIONAL TEAM CONTENT MANAGER

E-mail: mbarrett@ussoccer.org

E-mail: igutierrez@ussoccer.org

E-mail: jcrandall@ussoccer.org

ILYANNA GUTIERREZ Office: 312-528-1293

LOGAN BUCKLEY Office: 312-528-1224 SENIOR CONTENT COORDINATOR E-mail: lbuckley@ussoccer.org

U.S. SOCCER VIDEO DEPARTMENT

ANDREW SEVCIK Office: 312-528-1267

VIDEO PRODUCTION MANAGER E-mail: asevcik@ussoccer.org

NICK BURTON Office: 312-528-1271 NATIONAL TEAMS VIDEO PRODUCER

E-mail: nburton@ussoccer.org

JEN BUGLIO Office: 312-528-1277

WOMEN'S NATIONAL TEAM VIDEOGRAPHER

E-mail: jbuglio@ussoccer.org

AREAS OF CONTACT

Spokesperson President Interviews Credential Requests Photo Requests Video Footage Men's National Team & Interviews Men's Youth National Teams & Interviews Women's National Team & Interviews Women's Youth National Teams & Interviews Hall of Fame Lamar Hunt U.S. Open Cup. ussoccer.com	Buethe Gutierrez Buckley Sevcik Kammarman Kennedy Heifetz Heifetz Buethe Buckley
ussoccer.com Spanish Language	

USSF SOCIAL MEDIA HANDLES

Twitter	. @ussoccer, @USN	INT, @USWNT,	@ussoccer_comms
Instagram		@ussoccer,@	USMNT, @USWNT
Facebook			@officialussoccer

U.S. SOCCER 2020 WOMEN'S NATIONAL TEAM MEDIA GUID

MEDIA SERVICES

2020 MEDIA GUIDELINES

Thank you for your coverage of U.S. Soccer and the U.S. National Teams. Please familiarize yourself with the information and policies in this document so that your coverage of the U.S. National Teams is conducted in the most efficient manner possible. These guidelines and policies are enforced by the U.S. Soccer Communications Department. If you have questions about the policies listed here, please do not hesitate to contact U.S. Soccer Communications at media@ussoccer.org or 312-808-1300.

www.ussoccer.com/media-services/media-guidelines - Applicable to Rights Holders and Non-Rights Holders

GENERAL GUIDELINES

Professional Conduct

Media are expected to follow the guidelines set forth in this document, as well as the instructions of U.S. Soccer staff, stadium employees and security, at the risk of limitation of access or revocation of credentials.

Media credentials are issued with the purpose of providing access to interviews and written, audio and visual accounts of the game as appropriate. Media members should not use access for autographs, personal photographs or commercial requests.

Media credentialed for access to shoot photographs and video are expected to use professional equipment to file photographic or video accounts. Use of equipment such as 'point and shoot' style cameras or mobile telephones that are not considered professional equipment will result in access being restricted or rescinded.

Media Services

Press Releases: To be added to the U.S. Soccer media distribution list, please send an email request to communications@ussoccer.org.

Media Guides: To request a current media guide for the U.S. Men's or Women's National Team, please send an email request to communications@ussoccer.org. A digital version of the Men's and Women's National Team's media guides can be found on the Media Guide page in the right-hand navigation column.

Interview Requests: Media requesting interviews with U.S. National Team players, coaches or administrators should make arrangements with the U.S. Soccer Communications Department or the onsite press officer with the respective team. When requesting and conducting interviews, media should identify the organization that they are representing, and provide advance notice if audio or video will be recorded for later distribution. All audio and video interviews are subject to U.S. Soccer's Video Guidelines, which are included in this document.

ussoccer.com: Is the official web site of the U.S. Soccer Federation. All press releases – content that includes a dateline are posted on ussoccer.com, and can be republished by media in their entirety. U.S. Soccer press releases are available in Spanish. Media interested in receiving press releases in Spanish can send an email request to communications@ussoccer.org.

Video: Media are welcome to embed videos that appear on ussoccer.com. Visit youtube.com/ ussoccerdotcom and http://www.ussoccer.com/stories for the latest U.S. Soccer-produced videos.

Audio, Video Roll & Interviews: U.S. Soccer periodically sends out video and audio media rolls from National Team events for outlets to use free of charge, provided they properly credit video as; Courtesy of U.S. Soccer/Veritone. If you'd like to sign up for the email list that distributes these media rolls, please email communications@ussoccer.org with Media Roll in the subject line.

Twitter: U.S. Soccer provides updates at www.twitter.com/ussoccer that include breaking news and new content posted to ussoccer.com. Media are welcome to re-tweet @ussoccer, @USMNT, @USWNT, @ussoccer_comms, @USYNT, @ussoccer_coach, @ussoccer_ref, and @ussoccer_pnt content, including play-by-play accounts.

Photography Requests

Head Shots: U.S. Soccer maintains head and shoulder portraits of select U.S. National Team players and coaches that can be requested by emailing communications@ussoccer.org or calling 312-808-1300.

าร



Action Photography: For action photos, please contact Annette Shelby at International Sports Images at 650-906-7753 or at annette@isiphotos.com. International Sports Images serves as the photography manager for U.S. Soccer. Media outlets can also search and preview the photography archive at isiphotos.com.

U.S. SOCCER EVENTS

Credentials

Policies: In addition to the policies listed below, please note that only working media will be credentialed and no one under the age of 18 will be issued a credential.

Applications: Media can request credentials for matches online at https://www.ussoccer.com/about/us-soccermedia-services/credentials. The online application process can be found by clicking on the Media Services link in the footer on the front page of ussoccer.com. Media can also contact U.S. Soccer Communications with questions on the application process directly by phone at 312-808-1300 or e-mail communications@ ussoccer.org.

Deadlines: The deadline to apply for credentials to U.S. Soccer events is generally two (2) weeks prior to the game. There is no guarantee that late applications will be accepted.

Pickup: U.S. Soccer will distribute credential pickup times prior to each game. Credential pickup times generally coincide with media availabilities. For pickup on the day of the game, Media Will Call at the stadium will open approximately two (2) hours before kickoff for WNT matches and three (3) hours for MNT matches. Each media member must show identification in order to receive their credential. An individual cannot pick up more than one credential.

Parking Shipping: If you would like single-game parking passes (subject to availability) to be shipped, please provide a UPS or FedEx account number at least two (2) weeks prior to the game. Replacement parking passes cannot be provided if lost in transit.

All Matches Credential Holders: All media provided an All Matches credential must still inform the U.S. Soccer Communications Department of their plans to attend specific matches to ensure a space in the press box. Please do so at least two (2) weeks in advance of a match.

Media Facilities

Media facilities, including the press box and photographers' work area, will open approximately two (2) - three (3) hours before each game.

Press Box: All seats will be assigned. Auxiliary seating arrangements will be made if the capacity of the press box is exceeded.

Photographer Work Room: Where available, a photographer work room will be available at field level.

Internet: Wireless Internet access will be provided to media filing on deadline.

Game Notes & Media Guides: Game notes will be placed at each seat and also on a table near the press box entrance. Media guides will be made available upon request and digital versions are available online at ussoccer.com/about/us-soccer-media-services.

Lineups: Official lineups are made available approximately one (1) hour prior to kickoff. Lineups, which include jersey numbers for each team, will be distributed to the media as quickly as possible.

Media Access / Interviews

There is no pre-game access to U.S. Soccer players and coaches on game days. No "flash" interviews are permitted on the field. All post-game access is available in the press conference and mixed zone.

Press Conference: There will be a formal press conference with the head coach shortly after the final whistle. In the event something changes a member of the U.S. Soccer communications staff will inform the media.

Mixed Zone: Locker rooms are not open to the media at U.S. Soccer events. All post-game interviews will be conducted in a press conference or mixed zone. Players from both teams will typically be available in the mixed zone. The media mixed zone will generally be near the locker rooms.

MEDIA SERVICES

Print & Online Media

Live Blogging / Commentary: Live blogging of U.S. Soccer events from either the venue or via the television broadcast is subject to our Live Blogging Guidelines. The guidelines are included in Appendix II of this document.

Video: Please notify U.S. Soccer in advance if your coverage includes video recording. Any video footage, including interviews, gathered by print and online media is subject to the U.S. Soccer Video Guidelines. The Video Guidelines are included in Appendix I of this document.

Audio: Please notify U.S. Soccer in advance if your coverage includes audio recording. Any audio, including interviews, gathered by radio, print and online media is subject to the U.S. Soccer Audio Use Guidelines. The guidelines are included in Appendix III of this document.

Radio - Non Rights Holders

Non-rights-holding radio journalists are welcome to conduct pregame and postgame reports from the press box, but NO play-by-play reports are permitted. Radio non-rights-holders will have access to post-match press conference and mixed zones unless otherwise notified. Radio outlets interested in purchasing rights should contact U.S. Soccer at 312-808-1300.

Audio: Any audio, including interviews, gathered by radio, print and online media is subject to the U.S. Soccer Audio Use Guidelines. The guidelines are included in Appendix III of this document.

Field Access

Print, online and radio writers and reporters are not permitted on the field at any time. Media members granted field access must have a working purpose. Representatives from the broadcast media who are not filing reports, but would like to attend as an observer, should inform U.S. Soccer of such when making the application.

Still Photographers

Locations: Still photographers are permitted to shoot U.S. Soccer events from behind the field sign boards in either end line. At events where space allows, photographers may also shoot on the sideline opposite the benches between the end line and the 18-yard line. Shooting from the 18-yard line will be allowed on a match-by-match basis depending on space. The attacking direction of the teams is determined by a coin toss. Following the coin toss, photographers must pick one end of the field to shoot for the entire half. The ONLY time photographers may change ends is at halftime. At NO time are photographers allowed on the field of play.

Photo Marshals: U.S. Soccer will use photo marshals to assist on-field media. Photo marshals can assist with providing lineups/rosters, distributing bibs and assist with questions on location and other topics. Photographers are required to follow all instructions of the photo marshals.

Bibs: All still photographers are required to wear a colored bib as provided by U.S. Soccer. The bib is lightweight and designed to be worn outside of outerwear and be visible at all times. Please return the bibs to a photo marshal following the game, or leave them in the press box / photographers' work room.

Pre-Game Photos: Each team's starters will pose for a pre-game photo near the bench area following the national anthems. Photographers should gather in the near-side corners once the teams leave the field after warm-ups. U.S. Soccer will escort the photographers to midfield.

Field Watering: The grounds crew may water the field prior to warm-ups and also prior to kickoff. Please be responsible for your equipment during this time. U.S. Soccer is not responsible for damage to any equipment.

Non-Rights Holder Video (ENG)

Video Footage: All non-rights holders and ENG crews must follow the U.S. Soccer Video Guidelines for all footage gathered at events. The Video Guidelines are included in Appendix I of this document.

TV Reporters: ENG reporters may stay on the field until two (2) hours prior to kickoff to shoot 'scene sets,' and are not allowed on the field again until after the conclusion of the broadcast window. Reporters/anchors will not be issued a bib. U.S. Soccer will not generally credential non-rights holder producers, editors, or technicians.

Location: ENG cameras are permitted to shoot U.S. Soccer events from behind the field sign boards of either end line. The attacking direction of the teams is determined by a coin toss. Following the coin toss, ENG cameras must pick one end of the field to shoot for the entire half. The ONLY time ENG crews may change ends is at halftime. At NO time are any media members allowed on the field of play.





Photo Marshals: U.S. Soccer will use photo marshals to assist on-field media. Photo marshals can assist with providing lineups/rosters, distributing bibs and assist with questions on location and other topics. ENG crews are required to follow all instructions of the photo marshals.

Bibs: All ENG camera operators are required to wear a colored bib as provided by U.S. Soccer. The bib is lightweight and designed to be worn outside of outerwear and be visible at all times. Please return the bibs to a photo marshal following the game, or leave them in the press box / photographers' work room.

Field Watering: The grounds crew may water the field prior to warm-ups and also prior to kickoff. Please be responsible for your equipment during this time. U.S. Soccer is not responsible for damage to any equipment.

Live Newscasts: Please contact U.S. Soccer in advance of the event if you would like to broadcast live pre or post-game as part of a newscast from the stadium.

Social Media

U.S. Soccer will not generally credential media looking to cover a U.S. Soccer event only for social media purposes. This means someone looking to provide coverage of a match for social media sites not limited or restricted to; Facebook, Twitter, Instagram, etc., will be considered for a press credential on a case basis but in most cases will not be accommodated for a press credential.

Social Media Reporting: U.S. Soccer permits credentialed reporters to report on behalf of their media organizations through social media channels or personal accounts. U.S. Soccer permits pictures to be taken from the press box for social media reporting purposes but prohibits the collection of any type of video from the press box. Doing so may result in revocation of press credentials.

APPENDIX I: NON-RIGHTS HOLDER VIDEO GUIDELINES

Video Footage: All rights to match footage including all applicable copyrights belong to U.S. Soccer and its rights holders who broadcast each specific match. U.S. Soccer has three rights holders that will broadcast their Men's National Team and Women's National Team matches in 2020: ESPN, FOX Sports and Univision. If an organization is interested in recording video footage at a U.S. Soccer match for non-news gathering purposes they should contact U.S. Soccer Communications at communications@ussoccer.org.

Television Broadcasters

Game Action: Television broadcasters can use footage of U.S. Soccer events obtained either via 1) their own recording or 2) action dubbed from a U.S. Soccer rights holder broadcast with credit only in connection with its regularly scheduled news programming within a week of the game. This footage should not exceed two (2) minutes. Highlights aired as part of a continuous news program should not be longer than one (1) minute per 30-minute segment.

Filming – Game Action: For televised events, non-rights holders / ENG cameras may record the first 15 minutes of each half (from 00:00 to 15:00 and 45:00 to 60:00 on the game clock). For non-televised events, non-rights holders / ENG cameras may record the entire game but are still subject to the aforementioned limits. This includes events that are web streamed live online.

Filming – Interviews and Scene Sets: There is no limit to the gathering of footage pre-game, at halftime and post-game. All footage gathered is subject to the usage guidelines indicated in this document.

Filming – In Seating Area: Video cameras looking to shoot in the concourse or seating area must contact U.S. Soccer in advance of the event for approval.

Previews or Advances: In advance of a U.S. Soccer event, television broadcasters can use two (2) minutes of archival game action to preview an upcoming event. In the local/regional markets, broadcasters should mention the time and location of the game along with their report. Outside of the local markets, broadcasters should mention the time and broadcast information.

Television Broadcasters' Web Sites: Video produced for air as part of regular programming that is simulcast or archived online must be accompanied by a link to ussoccer.com. Content produced exclusively for the Internet is subject to the guidelines for Online Video.

MEDIA SERVICES

U.S. Soccer Video Dept. Audio and Video Roll: U.S. Soccer periodically sends out video and audio media rolls from National Team events for outlets to use free of charge, provided they properly credit video as; Courtesy of U.S. Soccer/Veritone. If you'd like to sign up for the email list that distributes these media rolls, please email communications@ussoccer.org with "Media Roll" in the subject line.

Online Video

Game Action: Online organizations (including print publications that post video online) are not permitted to film or use game action video at any time. Game action includes any footage of the field, teams, etc., following the beginning of the television broadcast window. Only video of off-field activities (i.e. interviews, training sessions) may be recorded.

Non-Game Video: Any video posted online that is recorded as part of media access is limited to the use of eight (8) minutes per day/activity date. Online video may not incorporate integrated advertising and must be accompanied by links to ussoccer.com.

Professional Presentation: Online video is expected to be recorded, edited and presented in a professional manner. Video must be presented/hosted on an organization's website, and not solely on a site provided by a third-party (i.e. YouTube, Vimeo, Facebook, etc.).

Online Video Sites: Organizations who regularly post video to online video sites (i.e. YouTube, Vimeo, etc.) may not include advertising with video gathered as a result of media access. Allowing users to embed these videos is not permitted, and the description of any video must include a link to ussoccer.com.

APPENDIX III: NON-RIGHTS HOLDER AUDIO GUIDELINES

Radio Broadcasters

Play-by-Play Accounts: Play-by-play accounts are forbidden by non-rights holders at any time.

Non-Game Audio: Any online audio recorded as part of media access is limited to the use of eight (8) minutes per day/activity date. Audio posted on radio broadcaster websites must comply with Online Guidelines below.

Online

Non-Game Audio: Any audio recorded as part of media access is limited to the use of eight (8) minutes per day/activity date. Online audio may not incorporate integrated advertising and must be accompanied by links to ussoccer.com.

APPENDIX III: LIVE WRITTEN UPDATES


All Media

Online or text reports (i.e., live blogs, Twitter, etc.) concerning U.S. Soccer games while they are in progress ("Live Written Updates") are subject to the following:

- · Live updates may not use any audio, video or graphic simulations of U.S. Soccer games.
- Live updates must provide television and radio broadcast information for that U.S. Soccer Game. For example: "Tonight's U.S. Soccer game is being broadcast live on (name of television/radio station)."
- All live updates must be free of charge to readers.

NOTE: This policy does not prohibit the posting of the facts of a game (i.e., goals scored, cards given, game score and time remaining).

S HISTORY





U.S. WNT

269

7/2/20 6:14 AM



۲

 \bigcirc

ALLIE BATISTA'S BIO CONTINUED FROM PAGE 16

second-round draft pick in the 2020 NWSL College Draft ... Seattle received the rights to Foord from Sky Blue FC in a trade for defender Rebekah Stott and forward Katie Johnson ... Played 1,709 minutes in 19 matches for the Reign, helping the club to an NWSL semifinal playoff berth ... She scored three goals with one assist ... Played all 90 minutes in the playoff semifinal ... Finished fifth in the NWSL in passes with 1,059 ... 2017: Played 1,599 minutes in 21 games for the Portland Thorns, starting 17, while helping the club to a second-place finish in the league and to the NWSL title ... Scored two goals with one assist ... Came on at the very end of the NWSL Championship Game to become one three players to appear in both championship game victories (along with 2013) for the Thorns ... Also helped close out the semifinal victory against Orlando ... 2016: Helped lead the Thorns to a regular season title and a playoff berth, tying for the league lead with 12 wins ... Played 1,350 minutes - every minute of her 15 games - and was named to the NWSL Best XI for the second consecutive year ... Scored six goals, tied for second best on the Thorns, and had two assists ... 2015: Named to NWSL Best XI ... Selected as Thorns FC MVP and was the winner of the Golden Boot ... One of three players in the league ranked in the top 10 in goals (10) and assists (4) ... Started and played in all 20 matches ... Registered her team-leading 10th goal of the season on Sept. 4. at Western NY ... Started her 60th career match for Thorns FC on Aug. 22 ... Scored her third career brace, and her second of the season, against Chicago on Aug. 9, appearing in her 60th career match for Portland ... Tallied a goal and an assist, becoming the first Thorns FC player to reach double-digit goals (19) and assists (10) for her career on Aug. 5 Surpassed 5,000 career minutes played and scored a goal on July 29 ... Recorded the game-tying assist on Michelle Betos' improbable game-tying goal in a 1-1 draw on June 19 against FC Kansas City off a corner kick ... Started her 50th career match for Thorns FC against Houston on June 6 ... Appeared in her 50th career NWSL match against Houston on May 23 ... Registered at least one point (3g, 1a) in four straight matches (April 11-May 9) ... Tallied the game-winning goal, her third goal in two matches, against Western NY in a 1-0 win on April 18 ... Recorded her second career brace in Portland's 2015 season opening, 4-1 win against Boston (4/11) ... 2014: Appeared in 22 matches (20 starts) during the regular season ... Named to the NWSL Second XI ... Finished the season tied for fourth in the NWSL in goals (9) and had three assists ... Started 27 consecutive regular-season games for Thorns FC dating back to the 2013 campaign ... Scored a goal in three consecutive games to begin the season (April 12-26) ... Tallied her first career brace in a 7-1 win against FC Kansas City on July 13 ... Was perfect from the penalty spot (4-for-4) ... Tallied the game-winning assist on Alex Morgan's goal in a 1-0 win against Seattle Reign FC on Aug. 17 to secure Portland a spot in the 2014 NWSL Playoffs ... Scored the game-winning goal in the team's season-opening, 1-0 road win at Houston on April 12 ... 2013: Finished the season ranked fourth on the team in scoring with three goals and three assists ... Tallied the game-winning goal in the 103rd minute of extra time in a 3-2 win over FC Kansas City in the NWSL semifinals on Aug. 24 ... One of three players to start all 22 regular-season matches ... Finished the regular-season ranked first on the team in minutes played (1,956) ... Recorded assists against Seattle Reign FC (Aug. 17), FC Kansas City (Aug. 4) and Washington (May 19) ... Scored a picturesque bending shot to the far upper corner, in a 3-1 win over Sky Blue FC on July 31 ... Scored her second goal of the season on June 6 against FC Kansas City, deflecting an Alex Morgan shot around the goalkeeper ... Scored her first career NWSL goal in the 35th minute of a 2-0 road win at Chicago on May 12 ... Signed with the Portland Thorns on Jan. 31, 2013 ... 2012: Signed with the New York Fury (WPSL Elite) in April 2012 and helped guide the club to a late-season run to the playoff semifinals ... Joined Paris Saint-Germain of France's Division 1 Féminine on a six-month contract from Oct. 2011-March 2012 ... Scored a brace during PSG's second-leg UEFA Women's Champions League match against FFC Frankfurt ... Registered eight goals in 16 appearances across all competitions for PSG, including four goals in 12 league matches (9 starts) ... Sustained a foot injury near the end of her contract with PSG ... 2011: Signed with Sky Blue FC (WPS) and finished the season ranked second on the team in minutes played (1,575) after appearing in all 18 matches ... 2010: Scored two goals in 22 appearances (all starts) during her second season with the Washington Freedom (WPS) ... 2009: Selected as the seventh overall pick in the 2009 WPS Draft by the Washington Freedom ... Played in 19 games (11 starts), scoring two goals during her rookie season ... Youth Club: Played club for the Albertson Express ... Won MVP award at the Orange Classic while playing for the Express and helped her team win WAGS, Orange Classic, Disney and Raleigh Shootout ... Her club team won the State Cup four years in a row.

College / High School – An NCAA champion in 2008 at the University of North Carolina, Long was a strong addition to the Tar Heels' midfield following her transfer from Penn State after the 2006 season ... Appeared in 38 games (36 starts) during two seasons in Chapel Hill, recording eight goals and five assists ... Began her collegiate career at Penn State University in 2005 ... In two years with the Nittany Lions, she played in 46 games and was a two-time All-Big 10 Conference selection ... As a senior in 2008, she started all 28 games and played 1,788 minutes in helping UNC to the NCAA title ... Scored six goals with eight assists ... As a Junior in 2007, she appeared in all 24 games, starting in 22 ... Score five goals on the season ... Scored her first two goals as a Tar Heel against Yale for her only multiple goal game of the season ... Scored goals against VCU and Clemson ... Took a huge penalty kick versus Notre Dame in the third round of the NCAA tournament to put the Heels on the board ... As a sophomore in 2006 at Penn State, she was a First-Team All-Big Ten selection and was named to the NSCAA First-Team All-Mid-Atlantic Region team ... Named to the Academic All-Big Ten Team ... Started all 21 games she played in after missing the first five games while playing for the U.S. in the U-20 Women's World Cup in Russia ... Scored six goals and added four assists ... Scored her first



U.S WOMEN'S NATIONAL TEAM

goal of the season September 24 against Michigan ... Recorded a goal and an assist in the game at Iowa on September 29 and against Northwestern on October 22 ... Scored the game-winning goal against Minnesota on October 13 and against Illinois in the Big Ten Tournament on November 5 ... As a freshman in 2005, she was a NSCAA Third-Team All-Mid-Atlantic Region selection ... Named to the Second-Team All-Big Ten squad ... Named to the All-Tournament Team at the 2005 Big Ten Tournament ... Was a member of the Big Ten All-Freshman Team ... After starting the first game, she entered the starting lineup permanently in the fifth game of the season, remaining there for the balance of the Lions' 23-0-2 campaign ... Was one of just two freshmen regularly in the starting lineup for the Lions' College Cup team ... Appeared in all 25 games, starting 22 ... Tallied four goals, scoring against James Madison on September 18 which was a game-winner, and two goals in the Lions' 8-0 win versus Iowa on October 9 ... Also scored against West Virginia in the NCAA Tournament on November 13 ... Had six assists for the season ... High School: A graduate of Northport High School in New York in 2005 ... Played varsity soccer for four years and was First-Team All-State as a sophomore, junior and senior ... The Newsday's Player of the Year as a high school junior and senior ... Was selected for the All-Long Island Team her junior and senior years ... Was an All-County selection all four years at Northport ... Was the Suffolk County Player of the Year as a junior year and a senior ... Her high school teams went undefeated during the regular season all four years ... In her senior year Northport advanced to the Long Island semifinals ... She once scored three goals in the last 10 minutes of a game to lead her team to victory.

Personal – Full name is Alexandra Linsley Batista (Née Long) ... Nicknames are Allie, Al, Harry, La Blanquita, Pookie or Wookie ... Married Jose Batista on October 29, 2016 and changed to her married name on the back of her jersey in 2020 ... They met playing soccer and they play in futsal leagues together all over NYC ... Still plays futsal with men as part of her off-season training ... Her favorite club is Barcelona ... Parents are Barbara and Jamie Long and has a brother Patrick ... Adopted two sister puppies from The Puppy Bowl and named them Cassie and Shae ... Loves the beach, swimming, working out and being around her closest people ... Created a clothing brand with teammates Alex Morgan and Kelley O'Hara ... Enjoys watching shows on the road and capturing the best social media content in camp ... Loves analyzing soccer games, watching Barcelona and Manchester City, and anything that has to do with Pep Guardiola ... Says her goal is to be the best player in the world that she can be, and to inspire, empower and encourage girls to dream big and let nothing get in their way.

MORGAN BRIAN'S BIO CONTINUED FROM PAGE 17

with the U.S. Under-23 WNT in 2013 and ended her U-23 career with three caps ... A key member of the U.S. team that won the 2012 FIFA Under-20 Women's World Cup in Japan ... Started all six games in the tournament and played all but 18 minutes ... She scored the first goal in the 2-0 victory vs. Nigeria in the semifinal ... Finished her U-20 career with 21 caps and four goals ... A member of the team that won the 2012 Concacaf Under-20 Women's Championship to earn a berth to Japan ... Played in four games in qualifying and totaled 337 minutes ... Had one goal and one assist during gualifying, scoring in the 4-0 semifinal victory over Mexico that earned the USA its berth to the Women's World Cup ... Scored a goal against Switzerland in La Manga, Spain in February of 2012 ... The youngest player named to the 2008 FIFA U-17 Women's World Cup roster, she played in one match against Paraguay, going all 90 minutes as a defender... She was also the youngest player on the Concacaf Qualifying team, seeing action in three matches and scoring against El Salvador ... Captained the U.S. U-17 team during the 2009-10 cycle and had seven goals at the Concacaf qualifying tournament as the USA out-scored its opponents 38-0 but failed to qualify for the U-17 Women's World Cup after falling in a penalty kick shootout during the semifinal ... Finished her U-17 international career with 22 caps and 15 goals ... Called up from the U.S. U-15s to the U-17s in 2008 ... Participated in the U.S. Soccer Under-14 I.D. Camp in 2007 and played some matches with the U-14s that year as well ... First appearance: June 15, 2013, vs. Korea Republic ... First goal: Sept. 3, 2013 vs. Mexico.

Professional / Club - 2019: Helped the Red Stars to a second place finish in the league, a semifinal playoff victory and into the club's first appearance in the NWSL title game ... Played 952 minutes for Chicago over 13 matches, starting 11, and scored her first NWSL goal while also notching one assist ... Played every minute of both playoff matches ... 2018: On January 1, it was announced that she had agreed to a two-and-a-halfyear contract with European power Olympique Lyonnaise in France, which was her first experience playing professionally abroad ... While still working to regain full fitness, she played in five matches for Lyon, scoring two goals, before mutually agreeing to terminate her contact and returned to the NWSL in the summer to play with the Chicago Red Stars, which owned her rights ... She ended up playing 511 minutes in nine matches with the Red Stars, helping the club earn a playoff berth ... She played all 90 minutes in the semifinal loss to the North Carolina Courage ... 2017: Dealt with injuries during the season, but played 662 minutes in 10 games for the Houston Dash ... Traded to the Chicago Red Stars on Aug. 30 in exchange for Kristie Mewis and undisclosed future considerations ... Played 85 minutes over two games for the Red Stars ... 2016: Played 1,001 minutes in 13 matches for the Dash, all of which she started ... 2015: Taken #1 overall by the Houston Dash in the 2015 NWSL Draft ... Started 10 games for the Dash during her rookie year while playing 810 minutes and picking up three assists ... Youth Club: Played for the Ponte Vedra Storm from U-12 to U-19 ... Won state championships at the U-18 and U-17 levels with the Storm and was the national runner-up as U-17s ... Storm won the U-19 national title in the summer of 2012.



U.S WOMEN'S NATIONAL TEAM

College / High School - Finished her senior season at the University of Virginia in the fall of 2014 and won the MAC Hermann Trophy as the best collegiate player in the country for the second consecutive year ... She became the fourth women's player to win the award in consecutive years, joining Mia Hamm, Cindy Parlow and Christine Sinclair (there are now five, including Catarina Macario) ... She earned a bevy of plaudits at the college level as four-time First-Team All-ACC, three-time All-America and two-time MAC Hermann Trophy winner as the nation's top female college soccer player, becoming the fifth player in history to win it twice ... Missed eight college games as a senior due to her WNT commitments (UVA won them all), but still managed to score 10 goals with 14 assists to help lead the Cavaliers to the NCAA tournament Final ... In the first round of the tournament she tied an NCAA single-game record with five assists ... She became the first Virginia player to record 40 goals and 40 assists in a career ... Finished career ranked second in career points (125), second in career assists (43) and fifth in career goals (41) ... Started 78 of the 81 games she played for the Cavaliers ... Was a First-Team NSCAA All-American and First-Team Soccer America MVP ... Named First-Team All-ACC and First-Team NSCAA All-Southeast Region ... Was on the NCAA All-Tournament Team ... She had the gamewinning goal at UCLA in NCAA Quarterfinal match ... Had a spectacular junior season in 2013, winning the MAC Hermann Trophy as the top player in college soccer ... Was also named the Soccer America Player of the Year ... Was a First-Team NSCAA All-American, a First-Team Soccer America MVP, First-Team NSCAA All-Southeast Region and First-Team All-ACC ... Started 25 games, missed the victory at UNC due to international duty for the senior Women's National Team ... Tied atop the ACC in scoring with 46 points on 16 goals and a league-high 14 assists, which tied a UVA single-season record, as she led the Cavaliers to an unbeaten regular season ... Scored in all four NCAA Tournament wins to lead UVA to the College Cup ... Named to the All-NCAA Tournament Team and ACC All- Tournament Team ... As a sophomore in 2012, she was NSCAA First-Team All-Southeast Region and First-Team All- ACC ... She was voted the MVP of the ACC Tournament ... Named to the Soccer America MVP Second-Team ... Appeared in 15 total games, starting 13, after missing the start of the season due to international duty at the U-20 Women's World Cup ... Had four goals and seven assists, with all four goals coming in post-season play ... Had two goals and one assist in ACC Tournament semifinal win over Florida State ... Named the Soccer America National Freshman of the Year for Virginia in 2011 ... An NSCAA First-Team All-American ... A Second-Team Soccer America MVP ... Hermann Trophy Semifinalist ... Named the ACC Freshman of the Year and First-Team All-ACC ... The second-leading scorer on the Cavs with 11 goals and eight assists ... Started in 22 games and appeared in 23 of the 24 total matches ... Attended Frederica Academy ... Was the 2011 Gatorade Female Athlete of the Year and the 2011 Gatorade National Girls' Soccer Player of the Year ... She was also the 2010 Parade National Girls Soccer Player of the Year ... 2010 NSCAA Youth Player of the Year... 2010 NSCAA High School and Youth All-American ... 2010 ESPN Rise All-American ... A two-time Parade All-American ... Two-Time Gatorade Georgia State Player of the Year ... Played varsity as an eighth grader and was All-Region and All-State, helping her team to second place in the state tournament ... As a freshman, she was team MVP, All-Region and All-State and helped the Knights to the state title ... She scored 83 goals with 50 assists in her first two years of high school soccer and had 71 goals and 30 assists her senior season for the Knights ... Did not play many high school games as a junior due to National Team commitments ... Finished her HS career with 186 goals and 95 assists.

Personal – Full name is Morgan Paige Brian ... Nickname is Moe ... Graduated from UVA with a degree in kinesiology in May of 2017 ... Married former professional soccer player Fabrice Gautrat on Nov. 18, 2017 ... Was a member of the Fellowship of Christian Athletes ... Played varsity basketball as an eighth-grader, freshman, sophomore and senior, earning team MVP every year as well as the Coach's Award and All-Region and All-State recognition ... Enjoys playing Ping-Pong, basketball, going to the beach and watching movies ... Also loves to spend time with friends and family, and sleep ... Enjoys attending church ... Her sister Jennifer played soccer for Division II Armstrong Atlantic State University in Savannah, Ga., and then earned her master's at Hawaii Pacific and lives in Hawaii now ... Favorite foods are pineapple gratin and peanut butter pie ... Favorite candy is Warheads, the extreme sour hard candies, or anything sour in general, but is not a fan of spicy foods.

ABBY DAHLKEMPER'S BIO CONTINUED FROM PAGE 18

to the NWSL Shield and to the NWSL Championship in a season in which she played every minute (1,260) of 14 games and every minute (210) of both playoff games ... She was named to the NWSL Best XI for the third consecutive year ... **2018**. Had another excellent campaign in helping the North Carolina Courage to the NWSL Shield and the NWSL Championship in a season that the Courage lost just one game and allowed only 17 goals ... Played 1,710 minutes, which was every minute of all 19 matches in which she appeared, and was named to the NWSL Best XI for the second consecutive year ... Played all 90 minutes of both the semifinal and the championship game as the Courage out-scored the Chicago Red Stars and Portland Thorns by a combined 5-0 ... **2017**. Had a stellar season in helping the North Carolina Courage to the NWSL Shield and a berth in the championship game ... Played all 2,160 minutes over 24 regular season matches (one of four field players to do so) and was named the NWSL Defender of the Year ... Also played the full 90 in both playoff matches ... Had two assists ... Dahlkemper, who was 24-years-old when she won the award, is the youngest player to be voted NWSL Defender of the Year ... Also named to the NWSL Best XI or star just a 0.92 goals against average – the fourth-best mark in NWSL history ... It was the second straight year in which she played every minute of every game and heads into the 2018 season with a 5,580 consecutive minutes streak over 62 games ... The Courage had 12 shutouts on the season and allowed just 22 goals, second best in the

NWSL ... **2016:** A key player and leader in helping the Western New York Flash win the NWSL championship, she played every minute of all 20 games (1,800) while scoring two goals with one assist from the center back position ... Was named the team's Defender of the Year ... Also played every minute of both playoff games and scored WNY's first goal in the penalty kick shootout in the championship game ... **2015:** Selected by the Western New York Flash in the first round of the 2015 NWSL College Draft (No. 3 overall) and signed her first pro contract on March 17 ... Started all 20 games for the Flash, racking up 1,784 of 1,800 minutes as a rookie ... Was the team's Rookie of the Year and Defensive Player of the Year ... Played every minute of the W-League season with Adelaide United during NWSL offseason loan and was Lady Reds' Player of the Year and Players' Player ... Won W-League title with Pali Blues in 2013 and again with the LA Blues in 2014 ... Youth Club – Was a 2010 *Parade* All-American ... A Three-time NSCAA Youth All-American (2008-2010) ... Played club soccer for the MVLA Avalanche ... Captained the team to a CYSA Cal-North State Championship in 2008.

College / High School - Had a stellar career at UCLA, starting 92 of her 93 career games as a full-time starter over four seasons ... Ended her college career with five goals and 10 assists ... As a senior in 2014, she was a First-Team NSCAA All-American for the second-straight year and joined Lauren Cheney as the only Bruins to earn NSCAA All-America honors all four years at UCLA ... Was the Pac-12 Defensive Player of the Year ... Named to the NSCAA All-Pacific Region and All-Pac-12 First Teams for the fourth consecutive year ... An honorable mention Pac-12 All-Academic selection ... A Senior CLASS Award nominee ... Started in all 24 games and played all but 45 minutes, 2,155 in all ... Leader of UCLA defense that recorded a school recordtying 19 shutouts and a team goals against average of 0.245 ... UCLA's defense allowed just six goals all season, tied for the fewest in school history ... Contributed a goal and three assists offensively, scoring the game-winner in the NCAA first round win over San Diego ... As a junior in 2013, she became UCLA's first-ever Honda Award winner for soccer while helping lead UCLA to its first NCAA Championship ... She was the first defender in 10 years to be named a finalist for the MAC Hermann Trophy ... A First-Team NSCAA All-American and All-Pacific Region selection ... Selected to Soccer America's MVP team ... First-Team All-Pac-12 for the third-straight year ... Was the NSCAA Scholar All-America Player of the Year ... Named First-Team NSCAA Scholar All-American and All-West Region ... A Second-Team Academic All-District and honorable mention Pac-12 All-Academic selection ... Starter in all 24 of 25 games played and ranked second on the team in minutes played, playing in 2,194 of a possible 2,311 minutes ... Leader of UCLA defense that finished first in the nation with a team goals against average of 0.30 and totaled 18 shutouts ... UCLA's defense allowed just eight goals all season, second-fewest in school history ... Contributed a goal and two assists offensively, scoring in the regular season win over San Diego State and assisting on goals in the Duke and Oregon games ... As a sophomore in 2012, she earned Second-Team NSCAA All-America and First-Team All-Pacific Region honors ... A First-Team All-Pac-12 and honorable mention Pac-12 All-Academic selection ... Starter in all 23 games and ranked second on the team in minutes played, playing in 2,016 of a possible 2,120 minutes ... Recorded three goals, including game-winners against UMass and Fresno State, and added three assists ... Leader of a UCLA defense that surrendered just 13 goals all season (first in the Pac-12) ... Also helped the Bruins rank first in the conference in goals against average (0.55) and shutouts (14) ... As a freshman in 2011, she was a Third-Team NSCAA All-American and First-Team All-Pacific Region ... A First-Team All-Pac-12 selection ... Member of the Pac-12 All-Freshman Team ... One of five UCLA players to start all 21 matches ... Leader of a UCLA defense that surrendered just 12 goals all season (2nd in the Pac-12) ... Also helped the Bruins rank second in the conference in goals against average (0.55) and shutouts (13) ... Finished the season with two assists ... Assisted on the game-winning goal in a 1-0 home victory over Oregon State ... Other assist came in the second round of the NCAA Tournament against San Diego (1-1 draw) ... Played high school soccer at Sacred Heart Prep ... Was the 2010 Girls' High School Soccer Player of the Year for the state of California ... Two-time West Bay Athletic League (WBAL) Most Valuable Player (2009 & 2010) ... San Mateo Times Player of the Year (2009) ... Two-time Palo Alto Daily News First-Team selection (2009 & 2010).

Personal – Full name is Abigail Lynn Dahlkemper ... Goes by Abby the majority of the time ... Majored in sociology at UCLA and graduated in fall of 2014 ... Has lived in four different states but considers California (and especially the Bay Area) her home ... Is the middle child of an older and younger brother, Andrew and Joe ... Was born on May 13th, luckily it was a Thursday not a Friday ... Loves the beach ... Is a coffee lover ... Is an aspiring photographer who loves to take pictures of anything at the beach or outside in nature ... Enjoys hikes and being outside ... If she wasn't playing soccer, she would want to be a professional surfer and be able to travel to tropical places ... Favorite movies are Dumb and Dumber, Billy Madison, and Happy Gilmore, in that order, and can quote nearly every line from all three of those movies ... Loves animals, especially dogs ... Is an avid flosses (and flosses after every meal) ... Has a sparkling water obsession ... Would eat sushi everyday if she could ... Loves all types of music and some of her favorite artists are John Mayer, Drake, The Holdup and Rebelution ... Has organized soccer fund raisers to help provide shoes for children in Africa.

TIERNA DAVIDSON'S BIO CONTINUED FROM PAGE 19

totaling 1,084 minutes, while helping the club finish second in the NWSL and then played all 90 minutes during the semifinal playoff win ... Suffered an injury during training prior to the NWSL championship match and was not able to play ... She scored her first professional goal during the season, tallying against the Orlando Pride ... **Youth Club:** Played club soccer for the De Anza Force 98G Blue which won the ECNL National Championship in 2013 ... Finished third at ECNL Nationals in 2014 and 2015 ... Won four ECNL Northwest

Conference Championships (2013-16) and helped the club to five NorCal State Cup Championships (2012-16).

College / High School - In 2018 as a junior, she suffered a broken ankle on a harsh tackle on Sept. 9 in the team's sixth game and missed the rest of the season ... She would not play another college game, turning pro at the beginning of 2019 ... Played in just three games and scored one goal, a header against UC Davis ... As a sophomore in 2017, she had a stellar season in leading Stanford to the NCAA Championship and was named the College Cup Most Outstanding Defensive Player ... Played in all 25 games for the Cardinal and scored three regular season goals with six assists while playing the first three games in center midfield before moving to central defense ... She played nearly every minute of the season, as Stanford allowed just nine goals and set a program record with 19 shutouts ... Named to the 2017 College Cup All-Tournament Team and was the Pac-12 Defensive Player of the Year ... Also named to the All-Pac-12 First Team, First-Team All-Pacific Region and First-Team All-American ... Was a 2017 Pac-12 All-Academic honorable mention ... Assisted Stanford's only goal in a 1-0 win over Florida State in the NCAA Third Round as she won the ball near her own penalty area and embarked on an 80-yard run past several Seminoles before setting up Jordan DiBiasi's game-winner ... Scored against Utah Valley in the first round of the NCAA playoffs and also had goals against Washington State and San Francisco ... As a freshman in 2016, she was All-Pac-12 Second-Team and named to the Pac-12 All-Freshman Team ... Was one of five players to start all 21 matches, she scored two goals with two assists ... Scored the first goal of her collegiate career against Minnesota and scored her second goal of the year against Washington ... Made her collegiate debut at Navy on Aug. 19, starting in the midfield ... High School -A 2016 graduate of Sacred Heart Preparatory in Atherton, California ... She captained her high school team in 2014-15 and 2015-16 and helped Sacred Heart to two Central Coast Section championships (2013-14 and 2014-15) ... Was CCS runner-up in 2015-16 ... She was a two-time Sacred Heart Preparatory Most Valuable Player (2013-14 and 2014-15) and a two-time West Bay Athletic League Most Valuable Midfielder (2013-14, 2014-15) ... The San Mateo Daily Journal Girls' Soccer Player of the Year in 2014-15 and two-time First-Team All-WBAL (2013-14, 2014-15) ... Earned Sacred Heart Preparatory Senior Athlete of Distinction honor in 2015-16.

Personal – Full name is Tierna Lillis Davidson ... Nicknames are T, T-Dog and Squish ... Majoring in Management Science & Engineering at Stanford ... Grandmother, Veronica Wilmot, captained the Republic of Ireland field hockey team from 1955-57 ... As a youngster, before her soccer career gained momentum, she aspired to be an astronaut ... Enjoys hiking, kayaking, the outdoors and reading.

CRYSTAL DUNN'S BIO CONTINUED FROM PAGE 20

SheBelieves Cup in a 1-0 victory that helped the USA win the tournament title ... Also scored the game-winner in a 1-0 victory against South Africa on July 9 ... Made her first Olympic Team roster, playing in all four games while starting two and scored her first Olympic goal, tallying in the 2-2 draw with Colombia in group play ... Also had an assist in the Olympics on Mallory Pugh's goal vs. Colombia ... Scored against Costa Rica, Puerto Rico, England, Colombia, South Africa, Thailand, Switzerland and Romania during 2016 ... 2015: Played against England on Feb. 13 as a late game substitute, but would not play again until the post-WWC Victory Tour, where she started six of the seven matches she played while scoring four goals with three assists ... The 5-foot-2 Dunn scored her first career international goal on Sept. 17 against Haiti on a header ... Was among the final 25 players being considered for the 23-player WWC roster, and when she did not make the squad, re-dedicated herself and had a spectacular club season with the Washington Spirit, spurring her return to the squad for the Victory Tour ... Helped the USA win its 10th Algarve Cup in Portugal ... 2014: Saw quite a bit of action in training camps in her first year as a professional ... Played in four matches with one start ... Was named to the U.S. roster for Concacaf World Cup Qualifying tournament, but had to be replaced (by Julie Johnston) due to a mild MCL strain ... 2013: Broke into the senior National Team in impressive fashion in 2013 while still a senior in college, playing 532 minutes and earning her first eight caps ... She started six of those games at outside back ... Youth National Teams - A key member of the U.S. team that won the 2012 FIFA Under-20 Women's World Cup title in Japan ... She played every minute of all six matches and registered two huge assists from right back, setting up Chioma Ubogagu's game-winning overtime goal in the 2-1 quarterfinal victory against Korea DPR and Kealia Ohai's game-winner in the historic 1-0 victory against Germany in the championship game ... During the U-20 Women's World Cup, she helped shut down several of the top young attackers in the world with inspired play at outside back ... Played four out of the five games at the Concacaf U-20 Women's Championship tournament - playing every minute of those four matches - and picked up three assists in the tournament as the USA won the regional title ... Finished her U-20 career as one of the most capped players at that level with 39 games played ... She played two cycles with the U-20s after also representing the USA at the 2010 FIFA U-20 Women's World Cup in Germany ... A member of the team that won the 2012 Concacaf Under-20 Women's Championship and earned a berth to the 2012 FIFA U-20 Women's World Cup in Japan ... Played every minute of all four games she started at qualifying, totaling 360 ... Had three assists in the tournament ... A member of the U.S. team that won the 2010 CONACAF U-20 Women's Championships in Guatemala to earn a berth to the 2010 FIFA U-20 Women's World Cup ... She played every minute of all five games, one of just two players to do so ... Played every minute of all four games at the 2010 FIFA U-20 Women's World Cup in Germany at center back ... First U-20 WNT camp was in January of 2009 ... Played in 16 total matches for the U-20s in 2010 heading into the U-20 Women's World Cup, including 14 international matches ... Played outside back for the U.S. U-17s in 2008, but has moved to center back for the U-20s ... One of the USA's best players at the 2008 FIFA U-17 Women's World in New Zealand, she recovered from an illness early in the tournament to play every minute of four games ... Finished her U-17 career with 13 caps and one goal, but it was a huge stoppage time score that put the USA in the U-17 Women's World Cup with a 1-0 victory over Mexico in the semifinal of the 2008 Concacaf U-17 Women's Championships in Trinidad & Tobago ... Brought into the U-17 program in 2008 and played almost every match for the team that year ... One of the three players born in 1993 to make the Women's World Cup roster ... One of two players to start all five games and play every minute of the Concacaf U-17 Women's Qualifying tournament ... Attended the U.S. Soccer Under-14 I.D. Camp in 2006 ... **First appearance:** Feb. 13, 2013 vs. Soctland ... **First goal:** Sept. 20, 2015 vs. Haiti.

Professional / Club: 2019: Played 999 minutes in 13 games for the North Carolina Courage, starting 11, and had an excellent season while playing mostly attacking midfielder ... She scored seven goals with four assists while helping the Courage to the NWSL Shield and to its second consecutive NWSL title ... She then scored in both the Semifinal and Championship game victories ... Named to the NWSL Second XI as a midfielder ... Was named NWSL Player of the Month for April before departing for the World Cup ... 2018: On January 16, the North Carolina Courage announced that it had acquired the rights to Dunn from the Washington Spirit in exchange for Taylor Smith and Ashley Hatch, and that Dunn would be returning from Europe to play in the NWSL ... With the trade, the NC Courage also acquired an international roster spot ... Dunn was a key player in North Carolina's run to the NWSL Shield and the league championship, scoring eight goals with five assists while playing mostly in the midfield to finish eighth in the league in overall scoring during what was an historic year for the club ... Her 77 total shots were good for fifth in the NWSL ... She played in 22 total games for the Courage spanning 1.800 minutes and was named to the NWSL Best XI in her return to the league after not playing in 2017 while in England with Chelsea ... 2017: Signed with Chelsea FC in England at the beginning of 2017 ... Played in 23 matches for Chelsea during 2017: three in the FA Cup (1 goal, 2 assists), 11 in league play (3 goals, 3 assists), five in the Continental Tyres Cup (2 goals, 1 assist) and four in the UFA Champions League (1 assist) ... Helped Chelsea to second place in the FA Women's Super League at the turn of the year, into the FA Cup 4th Round, the Continental Tires Cup semifinals and the Champions League quarterfinals ... 2016: Helped the Spirit to a second-place finish in the league and into the playoffs while playing 13 games with 12 starts ... Scored two goals with five assists during the regular season and was named to the NWSL Second XI ... Her five assists were tied for fourth best in the league ... Scored twice in the NWSL Championship Game as the Spirit and the Western New York Flash tied 1-1 through regulation ... Dunn scored a potential game-winner one minute into overtime, but the Flash equalized at the end of overtime and eventual won in penalty kicks ... 2015: After being one of the last players released from the final roster for the Women's World Cup she took advantage of the increased time with her club and had a spectacular season for the Washington Spirit, winning the Golden Boot after leading the league in goals with 15 in 20 games as well as winning the MVP award ... She has had three assists and was named to the NWSL Best XI ... She led the spirt to a fourth-place finish in the league and a berth to the playoff semifinal ... At 23, she became the youngest MVP in the short history of the league ... Averaged 0.75 goals per team game, a new NWSL record, breaking the old mark of 0.66 set by Seattle Reign FC midfielder Kim Little in 2014 ... Led the league in game-winning goals with six ... Scored a hat trick on August 1 against the Houston Dash, one of three scored in the league during the season ... She also led the league in shots (84) and shots on goal (48) to go along with three assists in 1,711 minutes – 89 minutes shy of playing every minute of the regular season ... Dunn was named the NWSL Player of the Week a record six times ... Dunn was also named NWSL Player of the Month for August after scoring six goals and adding an assist in six games during the month ... 2014: Was the first overall pick in the 2014 NWSL Draft by the Washington Spirit ... Had an excellent first pro season, playing in 21 games spanning 1,488 minutes while starting 18 matches in helping the Spirit to the NWSL playoff semifinal ... Registered three assists on the season ... Youth club: Played with the Albertson Fury from U-15 until she left for college ... Played U-13 through U-15 with the RVC Tornadoes ... Played U-10 though U-13 with the RVC Power where she won a state title.

College / High School - As a senior in 2013, she led the Tar Heels in scoring with year with 34 points from 14 goals and six assists ... She missed several games due to National Team commitments and late-season injury problems that kept her out of several ACC and NCAA Tournament matches ... After winning the MAC Hermann Trophy as college soccer's top player as a junior, she finished second to Morgan Brian as a senior ... Finished her college career with 31 goals and 25 assists in 80 games ... Started every game she played during her first three seasons and then started 18 of 21 as a senior ... Named a First-Team NSCAA All-American, making her a four-time All-American, three First-Team selections and one Third-Team ... She was also named the ACC Offensive Player of the Year, becoming the only player to win ACC Offensive and Defensive (2012 & 2010) Player of the Year awards ... The first player to win ACC Player of the Year honors three times since Mia Hamm in 1994 ... As a junior in 2012, she had a memorable year, scoring five goals with five assists while playing all over the field while leading North Carolina to an improbable NCAA title and winning the MAC Hermann Trophy as college soccer's best player ... Dunn missed the non-conference portion of the Tar Heels' schedule while playing in the U-20 Women's World Cup, but once she joined the lineup, her experience and versatility made an immediate impact ... Dunn started at center back for the first 11 games back in the lineup before being moved to the center midfield for UNC's six-game NCAA Tournament run ... She played a key role in helping Carolina capture its 22nd national championship in school history, assisting on goals in both Final



Four games ... The three-year starter earned NSCAA First Team All-America honors and was named the ACC Defensive Player of the Year ... Also won the prestigious Honda Award for soccer, recognizing superior athletic skills, leadership, academic excellence and eagerness to participate in community service ... As a sophomore, she played in 19 of UNC's 20 games while scoring three goals with six assists ... She was named the Soccer America Freshman of the Year ... A 2010 NSCAA Third-Team All-America and was First-Team All-ACC ... As a freshman, she was the All-ACC Defensive Player of the Year, the first ever freshman to win the honor ... Part of the ACC All- Freshman Team and was named First-Team NSCAA All-American ... Started all 23 games she played in as a freshman - totaling 1,929 minutes - and was the third-leading scorer with 26 points on nine goals and eight assists ... Scored six goals in the final five games of the campaign and played the entire match 18 times ... Attended South Side High School where she scored 20 goals her senior year and was a four-year starter on the pitch at forward and midfield ... A Parade All-American and New York Player of the Year ... First-team All-State and All-Long Island in 2006, '07 and '09 ... She was an All-New York First Team selection and All-Long Island as a freshman, sophomore and senior ... 2009 NSCAA, ESPNRise and Parade high school All-America ... Only played three games during her junior year due to National Team commitments ... The New York Gatorade High School Player of the Year in 2009 ... Team captain in 2008 and 2009 ... Led team to New York state championships in 2006, 2007 and 2009 ... She missed the 2008 campaign due to National Team commitments ... The teams she played on in in '07 and '09 went undefeated and were ranked No. 1 in the nation by the NSCAA ... Lost only two games in three seasons in high school ... Scored 46 goals and had 35 assists in three high school seasons... In the 2009 state championship game, she scored four goals and had a hat trick in the first 20 minutes of the match ... As a senior, she was named Newsday Long Island Player of the Year, Nassau County Class A Player of the Year, New York Sportswriters Class A Player of the Year, BigAppleSoccer.com youth Player of the Year and the winner of the Mike Clark Award for the best all-around athlete in Nassau County.

Personal – Full name is Crystal Alyssia Dunn ... Majored in sociology ... Married Pierre Soubrier on Dec. 29, 2018 ... Still trying to learn French ... Loves all sports ... Likes to dance, sing, go to movies and hang with friends ... Is widely known as one of the best dancers on the U.S. team ... Likes to entertain people with her musical talents ... Brother Henry played in the minor leagues for the Cleveland Indians ... Favorite athletes are LeBron James and Serena Williams ... Loves to eat sushi ... Enjoys listening to Nicki Minaj and Beyoncé ... Favorite movie is "Love & Basketball."

JULIE ERTZ' BIO CONTINUED FROM PAGE 21

WNT ... She played so well and was so dominant that she was named the 2017 U.S. Soccer Female Player of the Year ... Ertz is the third player to be named both the U.S. Soccer Female Player of the Year and Young Female Player of the Year ... Lauren Holiday (2014 & 2007) and Tobin Heath (2016 & 2009) are the other two, making the five years between the awards for Ertz the shortest time for any player ... She ended up playing 719 minutes in 12 games, making eight starts ... Played under her married name for the first time in June friendlies at Sweden and Norway ... 2016: Played in 19 matches, starting 15, and scored three goals from center back along with one assist ... Two of her goals came against Colombia on April 6 outside her adopted hometown of Philadelphia in what was her first multiple-goal game for the USA ... Also scored against Japan in a 2-0 victory on June 5 ... Played in four matches at the Olympic qualifying tournament, helping the USA to the title and a berth to the Olympics ... Made her first Olympic Team, but had a minor groin injury and played 210 minutes over two matches ... 2015: A member of the 2015 FIFA Women's World Cup champions, she played every minute of all seven games and was named to the FIFA WWC All-Star Team ... Scored five goals in 2015, the first five of her career, by far the most for a defender ... Her first three goals all came in consecutive games, from set pieces, and assisted by Lauren Holiday ... Her final two of the year also came off set plays (both corner kicks) ... Played and started in 21 games this year, setting career-high in games, starts, minutes, goals and assists (she had one) in a calendar year ... Her first career assist was a huge one, coming against China in the quarterfinal of the World Cup as she connected with Carli Lloyd for the game-winning goal in the 1-0 victory ... Scored a goal against Nigeria in the final game of group play called that was nullified due to a questionable offside call ... First showed her ability to be a starter at the Algarve Cup in Portugal (she started three matches) where she scored her first WNT goal early during the USA's 2-0 victory against France in the championship game, helping the U.S. capture its 10th title ... She then started 18 of the next 20 games during the year ... Her five goals tied her for most ever in a calendar year for a U.S. defender ... 2014: Was initially left off the Women's World Cup qualifying roster, but was added after an injury to Crystal Dunn ... Made three substitute appearances for the WNT in the latter half of the year, featuring in friendlies against Mexico and Switzerland as well as getting some time against China PR in the International Tournament de Brasilia ... 2013: Earned her first senior cap in a 4-1 win against Scotland on Feb. 9 ... Played her first full 90 minutes at the international level against the Netherlands on April 9 in the center midfield and had a goal called back that was likely legal ... Youth National Teams: The 2012 U.S. Soccer Young Female Athlete of the Year ... A member of the full WNT and U-23 WNT player pools ... The captain of the U.S. team that won the 2012 FIFA Under-20 Women's World Cup in Japan ... She won the Bronze Ball as the third-best player in the tournament, a rare honor for a defender ... Marshaled a U.S. defense that defeated three extremely talented group winners in the knockout rounds of the tournament, downing Korea DPR, Nigeria and Germany in the quarterfinal, semifinal and final, respectively, while allowing just one goal ... Started all six games of the U-20

Women's World Cup and played all but 32 minutes of the tournament ... A member of the team that won the 2012 Concacaf Under-20 Women's Championship and earned a berth to the 2012 FIFA U-20 Women's World Cup in Japan ... Played in three games in the qualifying tournament and scored three goals, including one in the 4-0 semifinal victory over Mexico that sent the USA to Japan ... Scored a goal against Switzerland at the La Manga tournament in Spain in 2012 ... Finished her U-20 career with 19 caps and four goals ... Attended U.S. Under-18 Training Camps in 2010 and 2011 ... Attended the U.S. Under-14 National Identification Camp in 2006 ... First appearance: Feb. 9, 2013 vs. Scotland ... First goal: March 11, 2015 vs. France

Professional / Club - 2019: Had one of the best club seasons of any of the World Cup players, playing every minute (1,260) of all 14 games she played for the Chicago Red Stars while seeing time at center back and defensive midfielder ... Helped the Red Stars to a second-place finish in the league, a semifinal playoff victory and into the club's first-ever NWSL Championship Game ... She never came off the field in the games she played for Chicago this season, playing all 180 minutes during the playoffs ... Was named to the NWSL Best XI as a midfielder ... 2018: Missed a few games due to injury, but still played 1,126 minutes across 14 matches in helping the Red Stars to a third-place finish and a berth to the playoff semifinal ... She was named to the NWSL Second XI, her fifth consecutive appearance on an all-NWSL squad ... 2017: Played 1,958 minutes over 22 matches for the Chicago Red Stars, almost exclusively at defensive midfielder ... Scored four goals with three assists while helping Chicago to a fourth place finish in league and a playoff berth ... Was named to the NWSL Second XI, her fourth consecutive appearance on an all-NWSL squad ... Was named Team MVP ... 2016: Played every minute of all 12 games she played in for the Red Stars, missing a few due to injury, and helped Chicago third-place regular season finish and a playoff berth ... Named to the NWSL Second XI ... 2015: Played in 14 matches, starting 13, over 1,215 minutes and was named to the NWSL Best XI ... Had two assists ... Was a finalist for the league Defender of the Year ... 2014: Signed her first professional contract with the Chicago Red Stars after being selected with the No. 3 overall pick in the NWSL Draft... Started all 21 games she played for the club, tying for third in games played ... Was second in starts (21) and minutes played (1,890) only to WNT teammate Lori Chalupny ... Named the 2014 NWSL Rookie of the Year and to the NWSL Second XI... Scored two goals, the first one of the season for Chicago and the last one ... Also had two assists ... Youth - Played U-9 through U-12 for Arsenal GSC ... Played U-13 through U-19 for Sereno Soccer Club ... Won the state title nine times with Sereno Soccer Club ... Was a captain at Sereno.

College / High School: Attended Santa Clara University ... As a senior in 2013 she was a First-Team All-American, First-Team All-West Region and the West Coast Conference Player of the Year ... Also was First-Team All-WCC ... Played in all 22 games and led the team with eight assists and four game-winning goals ... Was third on the team with 12 goals and 32 points ... Scored two goals vs. Long Beach State ... Scored game-winner in double overtime at Fresno State ... Had a goal and two assists vs. Iowa State ... Scored a goal vs. Kansas ... Scored the only goal vs. San Diego ... Scored two goals at Saint Mary's ... Has a goal and two assists vs. San Francisco ... Scored two goals vs. Pepperdine ... As a junior in 2012, and despite missing the team's first seven games while leading the USA to the U-20 Women's World Cup title, Johnston was a 2012 First-Team All-WCC selection while leading the team in goals with eight and points with 21 ... She added five assists and had three game-winning goals ... She finished second in the conference in goals per game (0.53) and points per game (1.40) ... She was named NSCAA First-Team All-American and a MAC Hermann Trophy semifinalist for the second year in a row ... As a sophomore in 2011, she was a MAC Hermann Trophy semifinalist, an NSCAA First-Team All-American and All-WCC First-Team ... Started all 21 games and led the Broncos with nine goals and four assists ... Scored four game winning goals (at Cal Poly, vs. WSU, vs. Cal and vs. Nevada) ... As a freshman in 2010, she was named the WCC Freshman of the Year, Second-Team All-West Region, First-Team Soccer America All-Freshman, Second-Team All-WCC and WCC All-Freshman ... Played in 20 games, starting 16 and totaling 1,519 minutes played ... Led the team with five assists ... Opted not to play soccer at Dobson High School, but rather volunteered as a student athletic trainer.

Personal - Full name is Julie Beth Ertz (nee Johnston) ... Nicknames are "JJJ" or "Jules" ... Majored in Communications ... Credits her family - mom Kristi, dad David and sister Melanie - for providing tremendous support as she pursues her goals, on and off the field ... Her sister played soccer at Grand Canyon University ... Her father played football at Louisiana State University ... Published a book in 2019 titled "Chase Your Dreams" to inspire kids to lead a life of faith and virtue as she shares her own stories and the lessons she has learned in childhood and her playing career ... On March 26, 2017, she married Zach Ertz, who plays tight end in the NFL for the Philadelphia Eagles ... Zach is a 2017 Super Bowl Champion, catching the winning touchdown pass, and was named to the Pro Bowl after the 2017, 2018, 2019 and 2020 seasons ... He set the record for most regular season catches by a tight end in NFL history in 2018 ... In 2018, she started the Ertz Family Foundation with Zach with a mission of empowering others by sharing faith, learning through sports and advancing education to build supportive communities, with the goals of transforming lives through faith, hope and love ... Enjoys cooking and baking, traveling, hanging out with friends and family and doing Pilates ... Favorite foods are avocados and sweet potatoes... Favorite dessert is anything chocolate ... Favorite movies are "Bridesmaids" and "Warrior" ... Favorite TV shows are "Modern Family" and "The Voice" ... Enjoys listening to a wide range of music while training and loves country, rap, hip-hop and alternative ... Her hobbies include hiking, rock climbing, fishing, cycling, gardening, photography, cooking/baking, fashion, yoga, Pilates and reading.

ADRIANNA FRANCH'S BIO CONTINUED FROM PAGE 22

Team selection, Franch registered 38 career shutouts, a program record, while recording a 0.69 goals-against average and 325 saves across four seasons ... Franch became the starting goalkeeper for Oklahoma State University as a freshman in 2009, playing in 24 games and allowing just 14 goals for a 0.61 GAA ... She went 15–6–2 with 11 shutouts and was named First-Team All-Big 12 ... Franch played a key role in the Cowgirls winning the Big 12 tournament for their second time ever ... Franch is considered one of the most decorated players in Big 12 Conference and Oklahoma State University soccer history ... When she left Oklahoma State, Franch's 38 shutouts ranked sixth all-time in NCAA history and her 8,064 minutes in goal rank ninth on the NCAA list ... In 2010, Franch became the first Oklahoma State soccer player to play for a United States national team when she was called up to the U-20 WNT ... **High School** – Was the starting goalkeeper for three seasons at Salina South High School ... Missed her senior season with an ACL injury ... Earned All-State, All-State, All-State, Region and All-League honors, as well as league MVP.

Personal – Full name is Adrianna Nichole France ... Everyone calls her AD ... Majored in studio art ... Also starred on the basketball court in high school, where she was First-Team All-County and All-League and an honorable mention All-State performer ... Though she didn't play competitive basketball after high school, she still managed to experience her own version of a "Love & Basketball" story, meeting her wife Emily Boscacci at a game of pick-up ... She's afraid of heights, but with the encouragement and support of her now wife, she made it to the summit of Mount Teide in Tenerife, Spain during their first vacation together ... Loves animated movies ... Has a hard time choosing a favorite, but loves everything from "The Sword in the Stone" and "Pinocchio" to "Incredibles" and "Inside out" ... Two people she would like to meet one day are: Dwayne "The Rock" Johnson and Tyler "Madera" Perry ... She says she has not made room lately for her passion for art, but when she does paint or sculpt, she can do it for hours while listening to Disney songs on the radio and waiting to her "Colors of the Wind" ... She doesn't like coffee but says a nice cup of steamed milk with vanilla works well for those social coffee moments ... Has two young nieces and her favorite things to have from their Halloween buckets are Skittles, Starbursts and SweeTarts.

ASHLYN HARRIS' BIO CONTINUED FROM PAGE 23

and the 2004 FIFA U-19 Women's World Cup in Thailand ... The youngest starter on the team that won the inaugural U-19 Women's World Cup in 2002, she made several key saves during the 1-0 overtime win in the title game ... Was the captain of the 2004 U-19 Women's World Cup Team that finished third ... Finished her U-19 international career with 39 caps, one of the highest totals in U.S. history ... Was also the starting goalkeeper for the USA in both Concacaf qualifying tournaments for those youth World Cups ... Played for the U.S. U-23/U-21s in 2009, 2006 and 2003, when she helped the U-21s win the Nordic Cup title in Denmark as the starting goalkeeper ... During 2000 at the age of 15, she played with the U.S. U-16, U-17 and U-19 teams ... Attended the U.S. U-14 I.D. camp in 1999 ... First Appearance: March 11, 2013 vs. Sweden ... First Shutout: Oct. 20, 2014 vs. Haiti.

Professional / Club - 2019: Played every minute (1,170) of all 13 games she played for the Orlando Pride, making 58 saves with one shutout ... 2018: Played every minute (1.890) in 21 matches for the Orlando Pride, making 70 saves with four shutouts ... 2017: Despite missing a big part of the season due to a major leg injury, she still played 1,106 minutes in 13 matches and played a key role in the Orlando Pride's late-season run to earn a third-place finish and its first playoff berth ... Finished second in the voting for the Concacaf Female Goalkeeper of the Year ... 2016: Put in an excellent performance in her first season with the Pride, playing every minute in 15 matches while making 62 saves and finishing with a 1.33 GAA ... Named the NWSL Goalkeeper of the Year and to the NWSL Best XI ... Had four shutouts which was good for fifth in the league ... 2015: Played in nine matches for the Washington Spirit due to WNT commitments, but played all 810 minutes in helping the squad to 4th place in the league a berth to the playoff semifinal ... Had 47 saves, a 1.33 GAA and compiled a 3-2-4 record with one shutout ... Finished the season third all-time in NWSL saves with 198 ... On Nov. 2, she was taken 2nd in the NWSL Expansion Draft by the Orlando Pride in her home state of Florida ... 2014: Played every minute of all 19 games she started ... Had a 10-5-4 record and one of only three goalkeepers in the NWSL to reach 10 or more wins ... Recorded four shutouts in helping lead the Spirit to an NWSL playoff berth ... 2013: Played every minute of all 18 starts she made for the Washington Spirit, putting in an admirable effort while making 85 saves as the Spirit endured a difficult season ... Following the NWSL season, she signed on loan with Damallsvenskan club Tyresö ... She started seven league matches for Tyresö and four UEFA Champions League matches, helping the club into the quarterfinal round after two-leg victories over Paris Saint-Germain (she put in a particularly excellent performance in the second leg of the Round of 32 series) and Fortuna of Denmark (Round of 16) ... 2012: Allocated to the Washington Spirit for the inaugural season of the NWSL ... In June, she signed with FCR 2001 Duisburg in the Women's Bundesliga ... Played eight matches with Duisburg in 2012 before the winter break, seven Bundesliga games (630 minutes) and one German Cup game (120 including extra time), before the Spirit reached a mutual agreement with Duisburg for her release to start the NWSL season in Washington ... 2011: Signed with the Western New York Flash for the 2011 WPS season and put in a stellar performance, earning WPS Goalkeeper of the Year honors while helping the club to the regular season title and championship in its first year of existence ... Made several key saves in the championship game victory over Philadelphia, including stopping the Independence's fifth and final penalty kick during the shootout to clinch the title for the Flash ... She played every minute of all 18 regular season games while compiling a 13-2-3 record and a 1.00 GAA, which was tops in the league ... She tied for the league lead in shutouts with five ... **2010**: Taken in the second round of the 2010 WPS Draft, 19th overall, by the St. Louis Athletica, but did not play in a match as she backed up Hope Solo ... She signed with the Washington Freedom as a free agent in June after St. Louis folded and played a key role in the team's playoff run, starting the final nine matches in relief of injured goalkeeper Erin McLeod ... She went 4-3-2 with four shutouts, making 36 saves and allowing 10 goals ... Made six saves in an excellent performance in the Freedom's playoff match against Philadelphia Independence ... Youth Club: Played club soccer with boys until the age of 14 ... First teams were the Palm Bay Rangers and South Brevard United ... Played for the Seminole leag if for three seasons ... Won the state championship in 2003 with the U-17 Indialantic Force.

College / High School – After arriving in Chapel Hill in the spring of 2005, she suffered two ACL tears (in 2005 with UNC and in 2006 while playing with the U.S. U-23s) and a serious thumb injury before she ever played in a college game ... After getting healthy, she ended up playing in 79 games in her college career and winning three NCAA titles ... Named to the ACC All-Academic Team as a junior and sophomore and the ACC Academic Honor Roll her first three years ... As a senior in 2009, her first as a full-time starter, she started 25 of the 27 games she played, posting a record of 23-3-1 ... Made 45 saves and had a GAA of 0.42 ... As a redshirt junior in 2008, she appeared in 27 games, starting 13 while playing half of each game ... Had a 0.66 goals against average ... As a redshirt sophomore in 2007, her first season healthy, she appeared in 19 games and allowed just nine goals while splitting matches ... Was in goal for the ACC Tournament semifinal against Virginia in the second half and overtime and saved the fourth Virginia penalty kick during the shootout as Carolina advanced to the finals ... As a redshirt freshman in 2006, she returned from rehabilitation for her second ACL tear to enter the Carolina lineup in time to play in all six NCAA tournament matches ... She made seven saves and allowed three goals in 247 minutes of action ... She entered the playoff game against Texas A&M with the Tar Heels trailing 2-1 with 33 minutes to play and held the Aggies scoreless the rest of the way as Carolina rallied for a 3-2 victory ... Made a key save in the second half of the NCAA semifinals on a breakaway against UCLA when the game was still scoreless ... Redshirted what would have been her freshman year in 2005 after tearing her ACL ... High School - Graduated from Satellite High School in Satellite Beach, Fla. in May 2004 ... A four-year (2001–2004) starter at Satellite High School ... The 2002 Satellite girls' women's soccer team finished 29-1-1, scoring 178 goals and allowing 10 goals in 31 games and finished No. 1 in the state ... Named a four-time NSCAA All-American and was the NSCAA Player of the Year in 2004 ... A four-time Parade Magazine All-American, including being named the Parade Magazine Player of the Year in 2004 ... Named team MVP and to All-County Team and All-Region Team in 2003 and 2004 ... Was the Gatorade National Girls' Soccer Player of the Year in 2004 ... Led high school team to state championships her sophomore and junior years in 2002 and 2003.

Personal: Full name is Ashlyn Michelle Harris ... Majored in Communications ... Married long-time WNT and club teammate Ali Krieger on Dec. 28, 2019 in Miami ... Loves to express herself through fashion and design clothes ... Has extensive tattoo work and says: "My body is a canvas; it tells my story; it's personal and real." ... Is a small-town girl who enjoys the simple life ... If she isn't getting tattoos or in her creative realm you will catch her in the waters of Satellite Beach surfing with friends. This is where she finds her center ... "It's my haven, just me and the deep blue sea. It's calm and quiet. It's where I find peace in all life's chaos." ... Absolutely loves Shark Week on Discovery Channel ... Considers herself half-human, half-shark ... "My favorite animal is probably a toss-up between lion and shark. In some weird spiritual way, I feel connected to these beautiful creatures. I am addicted to learning and understanding the great white shark among others." ... Very artistic, loves to draw and paint and has recently been immersing herself in photography ... Proud auntie of Cassius and Jenson ... Loves being around people, telling stories and making people laugh ... Favorite thing to eat is mac n' cheese ... Loves movies and date nights ... Considers herself a giving person and a dreamer and likes to live life to the fullest and then never look back ... Would one day love to be in a movie ... Has an older brother Chris ... Loves home-cooked meals at her grandma's house ... A big supporter of the non-profit TWLOHA and a believer that "people need other people." ... She says: "I'm passionate about telling my story and helping others find their voice. What you see is what you get with me. My aim is always to be authentic and genuine to those around me." ... She says: "Your story is unique, your story is important, your story is worth living. See you tomorrow."

TOBIN HEATH'S BIO CONTINUED FROM PAGE 24

Championship to help the USA qualify for the 2019 FIFA Women's World Cup in France ... Named to the Concacaf Women's Championship Best XI ... She had several spectacular assists during the year, most notably against Brazil in the Tournament of Nations when her highlight-reel dribbling run and cross set up Julie Ertz to give the USA a 2-1 lead ... **2017**: Dealt with an ankle injury for almost the entire year and played in just four matches, starting two ... **2016**: Logged consistently excellent performances throughout the year and was named the U.S. Soccer Female Player of the Year, the first time she has won the award ... Became the second female player (along with Lauren Holiday) to win both the U.S. Soccer Young Female (2009) and Female

280

U.S WOMEN'S NATIONAL TEAM

Player of the Year awards ... Started 20 of the 22 games she played and her 1,747 minutes were second on the team ... Had career highs in a calendar year for both goals (6) and assists (8) and minutes ... Her eight assists tied for second best on the team ... Started three games and had two assists in her third Olympic tournament ... Scored in both the semifinal and final at the Concacaf Women's Olympic Qualifying Championship in helping the USA win the regional title and advance to the Olympics ... Her spectacular finish in the 2-0 victory against Canada in the championship game of Olympic qualifying clinched the title ... She scored against Trinidad & Tobago, Canada, Colombia, Thailand, Switzerland and Romania in 2016 ... 2015: A member of the 2015 FIFA Women's World Cup champions, she played in six of the seven matches, starting five, and scored in the World Cup Final, knocking in the fifth and clinching goal in the 5-2 victory against Japan ... Played 1,180 minutes in 21 games while starting 13 games and had three assists on the year ... Made her first World Cup start on June 16th in a group stage game against Nigeria after playing off the bench in four matches in 2011 ... Earned her 100th cap on Aug. 19 against Costa Rica becoming the 33rd U.S. female player to achieve that feat ... Helped the USA's win its 10th Algarve Cup in March in Portugal ... 2014: Had one of her most productive years for the WNT to date, playing in 16 games with 10 starts over 795 minutes while scoring three goals with four assists ... Was integral in the WNT's run to the 2014 Concacaf Championship, scoring two goals (both against Guatemala in the opening match) and adding two assists to help the team claim a berth at the 2015 FIFA Women's World Cup ... 2013: Had a quality first half of the year, playing 609 minutes in nine games (while starting seven), but did not play for the USA in the second half of the year due to an ankle injury ... Scored once (against the Netherlands in The Hague) and had four assists ... 2012: Had her best year to date for the USWNT, playing in 26 matches and starting 16, both career highs ... Scored four goals with seven assists, also career highs for a year ... Played in all six games at the 2012 Olympics, starting four, while winning her second gold medal ... Had three assists in the Olympics, one against France on Alex Morgan's second goal, one against Colombia on Abby Wambach's goal and one to Sydney Leroux against New Zealand ... Played in two matches at the Concacaf Olympic qualifying tournament, both starts, and scored two goals ... Also scored against Sweden and Germany during the year ... 2011: Had a excellent "rebound" year after not seeing any National Team action 2010, playing in 15 games with two starts ... Scored one goal with two assists, with her lone score coming in the final game of the year, a 1-1 draw with Sweden ... Played in four matches off the bench at the FIFA Women's World Cup, including the guarterfinal, semifinal and final in what was her first World Cup at the senior level ... 2010: Did not play for the USA as she recovered from illness and a major ankle injury suffered early in the WPS season that eventually required surgery ... 2009: Was named the 2009 U.S. Soccer Young Female Athlete of the Year ... Played in two matches for the USA, both against Canada in July ... 2008: Made her first WNT roster and debuted at the Four Nations Tournament in China ... Nutmegged a Finland player on her first touches in her first cap ... As the youngest player (20) on the 2008 Olympic gold medal team, she saw action in three games off the bench ... Earned her first 17 caps for the USA in 2008 and scored two goals, including her first, which came against China at the Algarve Cup ... 2007: Trained with the Women's National Team in January for the first time ... Youth National Teams - Played for the U.S. U-23 Women's National Team in 2009 ... Started for the silver medal-winning U.S. Under-20 Women's National Team at the Pan-American Games in Rio de Janeiro in the summer of 2007 ... Was one of the standout players for the USA at the 2006 FIFA U-20 Women's World Cup in Russia, where she played in three matches ... One of five players to make the World Cup roster without participating in Concacaf Qualifying ... The third youngest player on the World Cup roster ... Played in 24 matches for the U-20s in 2006, scoring five goals including two in international matches ... Scored her first international goal at the U-20 level against Canada in April in Brazil ... Trained with the U.S. Under-20 Women's National Team for the first time in March of 2006 ... Made a late run to make the World Cup roster after an excellent performance at the Ricardo Teixeira Cup in Brazil in April ... Finished her U-20 international career with 14 caps and two goals ... Also saw time in U.S. Under-21 Women's National Team in 2006 during a trip to Holland in April ... Played with the U.S. U-17 Women's National Team in 2004 and 2005 and the U.S. U-16 Girls' National Team in 2003 and 2004 ... Participated in the U-14 Girls' National Team Identification Camp ... First appearance: Jan. 18, 2008, vs. Finland ... First goal: March 5, 2008, vs. China.

Professional / Club - 2019: Had a solid season for Portland Thorns FC, playing 1,093 minutes in 13 games, starting 12, while scoring three goals with three assists ... Helped the Thorns to a third-place finish in the league and a semifinal playoff berth ... She was named to the NWSL Best XI ... Finished the season tied as the all-time leader in NWSL assists with 24 ... 2018: Heath was excellent for the Portland Thorns after recovering from injury, playing 1,267 minutes over 17 games and scored seven goals with seven assists ... She finished tied for sixth in overall scoring in the NWSL ... Even though she missed a few games at the start of the campaign, she was still named to the NWSL Best XI while helping the Thorns to the NWSL title game ... In the playoff semifinal, win against rival Seattle, she played the full 90 minutes and scored the equalizer in the 43rd minute of the eventual 2-1 victory ... She also played the full 90 in the title game ... 2017: Missed almost the entire regular season with an ankle injury, but returned to play 75 minutes over the final two regular season games ... She then started the playoff semifinal and played 81 minutes while picking up an assist in the 4-1 victory vs. the Orlando Pride ... She played all 90 minutes in the championship game victory to help the Thorns to the title, but re-injured her ankle in the match ... 2016: Helped lead the Thorns to a regular season title and a playoff berth, tying for the league lead with 12 wins ... Led the NWSL with a record-setting 10 assists and was named to the NWSL Best XI ... Scored one goal during the season while starting 13 of the 14 games she played and totaled 1,159 minutes ... 2015: Played in just 12 matches for the Portland Thorns due to WNT commitments, but started them all, playing 1,062 minutes while scoring one goal with one



assist ... 2014: Started all five games in which she saw action, playing 401 minutes, but spent the majority of the NWSL season with the U.S. National Team or rehabbing injuries ... 2013: Returned from France after the end of her European club season with Paris Saint-Germain to help the Portland Thorns to the inaugural NWSL championship ... Was hampered by an ankle injury at the end of the season, but ended up playing in seven regular season matches and picking up three assists ... Scored in both the NWSL playoff semifinal and championship game, getting the winning goal in the 2-0 title match victory against the Western New York Flash on a world-class direct free kick at the end of the first half ... Played in eight matches for PSG in the second half of the season, scoring four times ... 2012: Allocated to the Portland Thorns FC for the inaugural NWSL season ... Played briefly with the New York Fury in the WPSL ... Signed with Paris Saint-German in the French First Division for the second half of the 2012-2013 season ... 2011: Played 571 minutes in 12 matches for Sky Blue FC, starting three, and had one assist ... 2010: The No. 1 pick in the 2010 WPS Draft by the expansion Atlanta Beat ... Played in just three matches for the Beat before suffering a season-ending ankle injury ... Traded to her home state Sky Blue FC on Dec. 10 along with Eniola Aluko and Angie Kerr in exchange for Sky Blue FC's pair of first-round picks in the 2011 WPS Draft and future considerations ... Youth Club - Helped the PDA Wildcats win one club national championship, in 2003 as U-14s, and into two other club national championship tournaments ... Helped the PDA Wildcats to the U-17 club National Championship game in 2005.

College / High School - As a senior at North Carolina, she scored five goals with 10 assists for the Tar Heels, who compiled a record of 23-3-1 and pulled out 1-0 victories in both the NCAA semifinal and championship game ... Was named to the NCAA All-Tournament Team ... Finished her UNC career with 19 goals and 32 assists ... Was a major factor in leading UNC to its second straight NCAA title (and three in four years) and fourth straight Atlantic Coast Conference title ... Heath was named First-Team All-ACC and was a First-Team NSCAA All-American, her third selection for each ... Was also the first runner-up for the MAC Hermann Trophy, given to college soccer's top player ... Also named a First-Team Soccer America MVP ... As a junior for the Tar Heels, she scored eight goals with eight assists while starting 25 of the 26 matches in which she played, helping UNC to a 25-1-2 record and the NCAA title ... She missed UNC's first match of the year while at the Olympics ... Named Second-Team All-American and First-Team All-ACC ... As a sophomore, she started 21 of the 23 games she played, scoring two goals with five assists ... A First-Team NSCAA All-American and First-Team All-ACC pick, she was also named a Soccer America MVP ... A consensus freshman All-America on UNC's 2006 national championship team, she was named an NSCAA Second Team All-American and Second-Team All-ACC ... Started 22 of the 23 games she played for the Tar Heels at the left midfield spot, scoring four goals with nine assists ... Missed the first five games of the season playing with the U.S. U-20 Women's National Team at the World Cup in Russia ... Made her Tar Heel debut against Washington on Sept. 8 and then started the final 22 games of the season ... An Academic All-ACC Team selection ... Named to All-Tournament Team at 2006 NCAA College Cup ... High School - Committed to attend UNC heading into her junior year of high school ... A Parade All-American as a freshman, sophomore and junior at Ridge High School ... The New Jersey Gatorade Player of the Year as a junior ... Did not play high school soccer her senior year, opting instead to train with boys ... Led Ridge High School to one state championship ... Was an NSCAA All-American as a sophomore and junior ... Named the Gatorade New Jersey Player of the Year ... Named to the Newark Star-Ledger's First-Team All-State and the paper's New Jersey Player of the Year in 2004 and 2005.

Personal – Full name is Tobin Powell Heath ... Nickname is "Tobs" ... Enjoys playing any sport, hanging out with the family and spending time outdoors ... Also a talented tennis player ... Loves the beach and the water ... Is still learning how to surf ... Loves a good hamburger, as well as waffles and mango ... Skateboarded around campus and to class at UNC ... Enjoys all the traveling that an international player gets to do but also gets homesick ... Has some of the most viewed ussoccer.com videos: "Ball Trick Battle" with Casey Nogueira when both were U-20s in 2006, "Tobin Heath: WALKABOUT" in 2008, which won ussoccer.com's Best Video of the Year, and "Trick Shot Battle" and "Creative Soccer Tennis" with Yael Averbuch in 2011 and 2013 respectively, as well as "Queen of the Nutmeg" in 2015 ... The videos have almost 2 million combined YouTube views ... In 2019, Heath along with fellow teammates Megan Rapinoe, Christen Press and Meghan Klingenberg started an impact-first, global lifestyle company called re—inc with the mission to boldly reimagine the status quo while championing equity, creativity, progress and art.

LINDSEY HORAN'S BIO CONTINUED FROM PAGE 25

totals coming into 2016 in all categories ... Played in four matches during the Olympic qualifying tournament, her first, and scored a huge goal, nodding home a header to open the scoring in the 2-0 championship game win against Canada ... Also scored against Japan on June 2 ... Made her first Olympic Team and played 133 minutes over all four games while starting one ... **2015**: Returned to the USWNT roster for the first time since making her debut in 2013 ... Called in for the October matches on the Victory Tour and earned her third career cap and first of the year when she started against Brazil on Oct. 25, providing an assist on Crystal Dunn's goal in the first half ... Scored her first international goal with the senior team on Dec. 10 against Trinidad &Tobago in San Antonio and also provided two assists during the game ... It was marked the first time she played all 90 minutes in a WNT game ... **2013**: Made her USWNT debut at the Algarve Cup coming off the bench against China PR on March 8 ... Also played in the final game of the year against Brazil in Orlando ... **Youth National**

Teams: Finished her U-20 WNT career as one of the all-time leading scorers at that level with 24 goals in 26 caps ... A key player on the 2014 Under-20 Women's World Cup team ... Started all four games for the USA, playing every minute and was the team's leading scorer on the with three goals and one assist ... A member of the U.S. team that won the 2014 Concacaf Women's U-20 Championship in the Cayman Islands to earn a berth to the World Cup, but played in just two matches before being recalled to France by her club PSG .. Still scored three goals in with one assist in 180 minutes of action ... Scored a pair of braces against the China PR U-20s in 2014 and also scored against the France U-20s ... Helped the U.S. U-20s to the title of the 2012 Concacaf Under-20 Women's Championship in Panama, thereby earning a berth to the 2012 FIFA U-20 Women's World Cup in Japan, but missed the tournament due to a knee injury ... Played in all five games during the qualifying tournament, starting in four, totaling 330 minutes ... Scored four goals, three of which were against Guatemala, and assisted one in the qualifying tournament ... Competed in La Manga, Spain with the U-20s, scoring a hat trick against Switzerland and the winning goal against Germany in Spain ... Scored two goals against China with the U-20s ... Scored one goal against New Zealand with the U-20s ... Member of the U.S. U-18 National Team in 2011 ... Finished her U.S. U-17 National Team career with 15 goals in 17 international appearances ... Leading scorer of the U-17 qualifying tournament with nine goals and six assists ... Member of the U.S. U-15 National Team 2009 ... Attended the U.S. U-14 National Identification Camp in 2008 ... First appearance: March 8, 2013 vs. China PR ... First Goal: Dec. 10, 2015 vs. Trinidad & Tobago.

Professional / Club: 2019: At age 25, she played her remarkable seventh professional season, starting all 13 matches she played for Portland Thorns FC spanning 1,147 minutes ... She scored one goal with two assists and was named to the NWSL Best XI ... Helped the Thorns to a third-place finish in the league and to a Semifinal playoff berth ... 2018: Had one of the best years of her six-year professional career, helping lead the Portland Thorns to the NWSL Championship Game and was named NWSL Most Valuable Plaver and to the NWSL Best XI ... She scored 13 goals, which was third best in the league and also had two assists ... Horan played every minute of all 22 regular games in which she appeared and was the fulcrum of a Thorns attack that scored 40 goals, second only to the champion North Carolina Courage ... She also scored the game-winner in the 2-1 semifinal victory over rival Seattle Reign, and had the assist on the first goal, to send her team to the championship game, which it hosted ... Played all 180 minutes in the playoffs ... She was the Thorns Golden Boot winner as the leading scorer and was named Team MVP ... She lead the league in multiple statistical categories, including touches (1,852), touches per 90 minutes (85), duels won (297), aerial duels won (141) and successful passes in the opponent's half (493) ... She was also second in both fouls conceded (41) and fouls won (46) and tied for the league lead in yellow cards (5) ... 2017: Was a key play for the Portland Thorns in leading the club to a second-place finish in the league and to the NWSL title ... Started all 24 regular season games, playing 2,125 minutes (all but 35 minutes of the season) while scoring four goals with two assists ... Also played every minute of both playoff games and famously scored the game-winner in the 1-0 championship game victory against the NC Courage ... Was named NWSL Championship MVP, joining Diego Valeri (Portland Timbers, 2015), Tobin Heath (Portland Thorns FC, 2013) and Bill Walton (Portland Trail Blazers, 1977) as players for Portland major professional teams who were named MVP of a championship game ... Was named to the NWSL Second XI ... 2016: Had an excellent first NWSL season, playing in 15 games for the Portland Thorns, all starts, and scored five goals ... Helped the Thorns to a first place finish during the regular season and a berth in the playoffs ... Scored in the playoff semifinal in a wild 4-3 overtime loss to the eventual champion Western New York Flash ... Ended her contract with Paris Saint-Germain at the end of 2015 - she played her final game in France on Dec. 5, 2015 (where she scored a goal) -- in order to return to play professionally in the U.S. where she was allocated to the Portland Thorns FC in the NWSL for the 2016 season ... Played at PSG in France for three and half years ... Appeared in 58 Division 1 Féminine matches, while scoring 46 goals ... Saw action in 10 Champions League matches and scored three goals ... Was part of seven French Cup contests and scored four goals ... Scored 20 goals in all competitions in the 2013-2014 season and scored 17 in 20 games during the 2012-2013 season ... Made her UEFA Champions League debut against Tyreso of Sweden in October of that year ... Helped PSG to a runner-up finish in the French Cup in 2014 ... Helped PSG qualify for the 2014-2015 UEFA Champions League after finishing second in the French Feminine Division I ... Was the youngest player on PSG during her first two seasons ... Youth Club - Played U-5 through U-10 for the TMSA Great White Sharks ... Played from U-11 through U-12 with Edge ... Played U-13 through U-18 for Colorado Rush ... Also trained with the U-15/16 Colorado Rush Developmental Academy boys and U-17 Nike Boys ... Won State Cup from 2006-2010 ... Most Valuable Player of State Cup in 2009 and 2010 ... Regional Champion in 2010 and took third place in Nationals ... Trained with two-time European champion Olympique Lyonnaise of France for a week in the Fall of 2011.

College / High School – Committed to play for University of North Carolina for the fall of 2012, but instead opted to bypass college and signed professionally for PSG in France, becoming the first American female to skip college soccer and go straight to the pros ... Opted not to play high school soccer to train with the U-15/16 Colorado Rush Development Academy Boys and U-17 Nike Boys teams.

Personal – Full name is Lindsey Michelle Horan ... Nickname is Linds ... Enjoys traveling, seeing new places, hiking and anything outdoors ... Loves to BBQ with the family ... Father Mark runs 100-mile ultra-marathons and is her inspiration ... Speaks some French, but says not enough for spending three-plus years in France ... While living in France, she traveled to Spain, Portugal, Sweden and Italy ... USMNT player Michael Bradley is one of favorite players, along with Lionel Messi.

ALI KRIEGER'S BIO CONTINUED FROM PAGE 26

Republic, which ruled her out for the year ... **2011:** Had a breakout year while seeing the most extensive action of her National Team career to date, starting all 16 games in which she played ... Her 1,341 minutes played were sixth-best on the team ... Made her first Women's World Cup team and started all six games in her return to Germany, where she lived and played for the previous four years ... One of four U.S. players to play every minute of the Women's World Cup ... Sealed her place in U.S. history by converting the fifth and final penalty kick in the dramatic shootout victory over Brazil in the quarterfinal ... Had two assists during the year ... **2010:** Played in eight matches for the USA, starting four ... Played all 180 minutes in two matches at the Concacaf Women's World Cup Qualifying tournament ... **2009:** Did not play in a game for the USA ... **2008:** Made her first roster and debuted in January at the Four Nations Tournament in China, starting and playing every minute of games against Canada and Finland ... Her first start in a 4-0 win against Canada was also Pia Sundhage's first match as head coach of the USA ... Her first call-up came in January ... **Youth National Teams** – Played for the U.S. U-21/U-23 Women's National Team in 2006 and 2007 ... **First Appearance:** Jan. 16, 2008 vs. Canada ... **First gal:** March 8, 2013 vs. China PR.

Professional / Club - 2019: Played every minute (1,080) of her 12 starts for the Orlando Pride and had one assist ... 2018: Played 1,675 minutes for the Orlando Pride in 19 matches, all starts, and had two assists ... 2017: Started all 24 games and played every minute (2,160) for the Orlando Pride, helping the team to third-place finish in the league a berth to the playoff Semifinal ... Had two assists and was named to the NWSL Best XI ... 2016: Traded to the Orlando Pride on Nov. 2, 2016, as the Washington Spirit exchanged spots with the Pride in the NWSL's distribution ranking order, which determines the allocation of elite players to teams (Washington traded for the No. 2 spot) ... Played 1,267 minutes in 15 games for the Washington Spirit, starting 14, and scored one goal ... Helped lead the Spirit through an excellent season, winning 12 games and finishing second in the league while earning a playoff berth ... She scored the opening goal in 2-1 playoff semifinal win against the Chicago Red Stars, but the Spirit fell in the title game to the Western New York Flash in a penalty kick shootout ... 2015: Played 655 minutes in just eight matches, all starts, due to WNT commitments, but helped the Washington Spirit to a fourth place finish in the league and berth in the playoff semifinal ... Named to the NWSL Second XI as the Spirit let in just 21 goals, tied for second best in the league, for a 1.05 team GAA ... 2014: Started all 22 games in which she played for the Washington Spirit, compiling 1,935 minutes (second on the team) while playing several different positons, including center-back ... Helped the team earn its first NWSL playoff berth with a fourth-place regular season finish ... Scored one goal, on May 3 against Seattle ... Named to the NWSL Best XI First-Team ... 2013: Played 1,422 minutes in 18 matches, starting 16, and scored one goal ... Named to the NWSL Second XI ... 2012: Was allocated to the Washington Spirit for the inaugural season of the NWSL ... Returned to Frankfurt and played six matches over three months before coming back to the USA to play in the NWSL ... 2010-11: Helped Frankfurt win the German Cup in 2011, a 2-1 victory against Turbine Potsdam in front of more than 20,000 fans in her last game for Frankfurt before returning to the USA for a brief period after four years abroad ... Played in 11 games for Frankfurt, starting all of them, and scored one goal ... 2009: She regained match fitness to play in 10 matches, starting nine, on loan with the Washington Freedom during the 2009 WPS season ... 2008-09: Wasn't able to play for most of the 2008-2009 season at Frankfurt due to a foot injury that kept her out for about nine months ... 2008: Allocated to the Washington Freedom before the start-up of Women's Professional Soccer in 2008, but due to her contract with Frankfurt, she was initially unavailable to the Freedom ... 2007-08: She won "the treble" in 2008, winning a UEFA Women's Championship, the Bundesliga title and the German Cup with Frankfurt ... Scored her first goal in Germany on Feb. 24, 2008, vs. FCR Duisburg ... Youth: Coached by her dad Ken Krieger on the Prince William Sparklers, for whom she played from age seven to 19 ... Eight players stayed with the team for that entire run, and almost every player went on to play NCAA Division I.

College / High School – Played at Penn State from 2003-06, where she was a two-time All-American and a First-Team NSCAA All-American ... A Hermann Trophy semifinalist in 2006 Was a team captain as a junior and senior ... Started every game she played for the Nittany Lions, totaling 87 career matches ... Scored 11 goals with 19 assists during her college career ... Had a career-high seven goals as a junior and a career-high nine assists as a freshman ... Broke her leg two days before the opening of the NCAA playoffs during her junior season in November of 2005 ... She was the Big Ten Co-Defensive Player of the Year in 2006 The Big Ten Freshman of the Year in 2003 ... Helped the Nittany Lions to four consecutive Big Ten titles ... **High School:** Attended Forest Park Senior High School in Woodbridge, Va. ... The Virginia Gatorade Girls' Soccer Player of the Year in 2003 ... First-Team All-Met as a junior and senior and was the All-Met Player of the Year in 2003 ... Fream Co-Defension for the Bruins.

Personal – Full name is Alexandra Blaire Krieger ... Majored in advertising and public relations at Penn State ... Married long-time WNT and club teammate Ashlyn Harris on Dec. 28, 2019 in Miami ... Is in the second year of a four-year term on the U.S. Soccer Athletes' Council ... Grew up in Montclair, Va., where she lived with her supportive, loving family ... Athleticism runs in her genes as father, Ken, is a soccer coach in Northern Virginia and played professionally, and her mom, Debbie, is a physical education teacher ... In 2018, she got her "C" coaching license from U.S. Soccer ... Her brother, Kyle, who is an avid U.S. Women's National Team fan himself, is a popular YouTube and social media personality who resides in Los Angeles where he



^r attends film school ... Says Kyle is her hero and inspires her every day to want to be better person and live a healthy lifestyle ... Said Krieger: "I think the laughter we share together adds years to my life. He's the most insightful, loyal and ambitious person I know and is a perfect role model for me" ... After college, she played professionally for 1.FFC Frankfurt for five and a half years and became fluent in German ... When she is done with her soccer career, she hopes to pursue a career in sports broadcasting and continue to positively impact (women's soccer around the world as well as continue to take up the fight to stop bullying of LGBTQ youth ... Started her own company, AKFC, that runs soccer camps and clinics for youth and adults ... Says she really enjoys working and coaching with people from around the world who want to achieve success through the sport she loves ... She is most definitely a morning person, and loves a good talk over brunch and a cup of Joe ... You can catch her on her days off at a yoga studio, nail salon, hiking, or maybe just watching movies and her favorite TV shows on the couch at home ... Given her busy schedule, she most cherishes her opportunities to spend time with her family and best friends ... Ritualistic about her pre-game routine, she always has her nails done and you better believe she "always, always wears mascara" whether she's on the field or on her way to get the mail ... Says Krieger: "It's my war paint!" ... Loves her two dogs, Storm and Logan, who bring so much happiness to her life, especially during the morning walks that start her day off right.

ROSE LAVELLE'S BIO CONTINUED FROM PAGE 27

earned its berth to the 2014 FIFA U-20 Women's World Cup ... Trained a bit with the U.S. U-18s in 2013 ... Attended her first U-20 WNT camp in February of 2013 at the start of the cycle ... First appearance: March 4, 2017 vs. England ... First goal: April 9, 2017 vs. Russia.

Professional / Club – The first pick in the 2017 NWSL Draft by the Boston Beakers, after the Breakers ceased operations, she was taken as the first pick in the Dispersal Draft on Jan. 30, 2018 by the Washington Spirit ... The Spirit traded up to acquire the top spot in the Dispersal Draft, giving Sky Blue FC the No. 2 pick in dispersal draft, a conditional first round pick in 2019 and a second-round pick in 2019 ... She holds the rare distinction of being taken first in two professional drafts in two consecutive years ... 2019: Played in just six games for the Washington Spirit due to injuries, starting five, and scored one goal with one assist over 450 minutes, but still played well enough to be named to the NWSL Best XI ... 2018: Struggled with injuries during the year, but returned to play 424 minutes spanning 11 games for the Spirit ... 2017: Had an excellent start to her rookie NWSL season for the Boston Breakers and was named Player of the Month for April, but ended up playing 764 minutes in just 10 games due to injuries ... She made eight starts and scored two goals with one assist ... Scored her first NWSL goal against the Seattle Reign on April 30 ... Youth Club – Played for Cincinnati United Premier for five seasons since U-14s ... Played in W-League during the summer of 2014 with the Dayton Dutch Lions.

College / High School - Was a three-time NSCAA All-American at Wisconsin, First-Team in 2015 and Second-Team in 2014 and 2016 ... NSCAA All-Great Lakes First Team in 2014, 2015, 2016 and Third-Team in 201 ... She was the Big Ten Midfielder of the Year in 2015 and 2016 and the Big Ten Freshman of the Year in 2013 ... Was First-Team All-Big Ten all four years (2013-2016) ... As a senior in 2016, she was the Big Ten Midfielder of the Year, and became the first player in the history of the award to earn the honor in two consecutive years ... Started all 22 matches and led the team in goals (6), shots (74) and shots on goal (31) and tied for first on the team in points (16) ... Was the team leader in goals for second-straight season ... Notched game-winning goal against Marquette in the First Round of the NCAA tournament ... As a junior in 2015, she was the Big Ten Midfielder of the Year ... Started 19 matches and tallied a team-leading 17 points with seven goals and three assists ... As a sophomore in 2014, she played all 24 matches and started in 23 ... Led the Badgers with 10 assists and ranked fourth in points (16) ... Played her freshman season at Wisconsin in 2013 ... Started in all 19 matches ... Named Big Ten Freshman of the Year ... Ranked second on team in goals with six and led team in shots with 73 ... Scored her first career goal at UConn on Aug. 23 ... High School - A four-year varsity performer at Mount Notre Dame High School ... Named Cincinnati Player of the Year by The Cincinnati Enquirer during senior season after scoring 15 goals ... Earned the Greater Cincinnati/ Northern Kentucky Sports Woman of the Year award in 2013 ... Finished her career as school's all-time leading goal scorer (57), while earning NSCAA All-Region and First-Team All-State honors ... Named to the NSCA All-Region team during both her senior and junior campaigns.

Personal – Full name is Rosemary Kathleen Lavelle ... Goes by Rose ... Majored in sociology ... Has a bulldog named Wilma who is her best friend ... Is always dancing and singing ... Is known to play a prank or two on her teammates ... Loves to watch college basketball and is a big fan of Xavier in her hometown ... Her baseball team is the Cincinnati Reds and she is a proud FC Cincinnati fan ... Is proud of her Irish heritage, hence her fair complexion ... Loves eating apple slices (as does Wilma) ... Absolutely loves Chipotle and could eat it every day.

U.S WOMEN'S NATIONAL TEAM

CARLI LLOYD'S BIO CONTINUED FROM PAGE 28

second-highest among active players in the world ... 2019: During the year, she moved past Mia Hamm into third all-time in career caps for the USA ... A member of the 2019 FIFA Women's World Cup champions, her second title team, she was one of three field players to play in all seven games and made one start ... In that start, against Chile in the second Group F match, she scored two tremendous goals, making her the oldest player to score more than once in a World Cup match ... She also became the oldest U.S. player to ever score in a World Cup at 36 years, 11 months ... Combined with her goal against Thailand in the USA's opening game win, Lloyd set a World Cup record by scoring in six consecutive World Cup matches, the final four of 2015 (when she scored six times) and the first two of 2019 (when she scored three times) ... Her goals in France gave her 10 World Cup scores for her career, tying her for 8th all-time in World Cup history and third all-time in U.S. history behind Michelle Akers (12) and Abby Wambach (14) ... Lloyd also became one of six women (and five Americans) to play in three World Cup Finals ... She played in 23 total games in 2019, tied for most on the team, while starting eight ... She played 974 minutes and still led the USA in scoring with 16 goals (seven more than any other player), which was her third-most ever in a calendar year ... Lloyd scored 12 goals as a starter and four off the bench ... Her five assists tied for third-most on the team during the year and with 55 career assists she moved into a tie with Julie Foudy for sixth all-time ... She scored five goals in the final four matches before the World Cup, scored three in France, and then bagged eight more during the Victory Tour and the final two matches of the year ... In 2019, she scored against Belgium (2), South Africa, New Zealand (2), Thailand, Chile (2), Ireland, Portugal (2), Korea Republic (2), Sweden (2) and Costa Rica ... 2018: Played in 19 of the USA's 20 matches, starting five ... Played in four of the five matches at the Concacaf Women's Championship, starting one, while helping the USA earn a berth to the 2019 FIFA Women's World Cup in France ... Played 789 minutes over the year and scored seven goals, finding the net against Mexico in both April friendly matches ... Her goal against Mexico during the 6-2 win on April 8 in Houston, Texas was the historic 100th of her career ... She also scored twice against Chile in a 4-0 victory in San Jose, Calif. and had a hat trick against Panama in Women's World Cup qualifying, the eighth of her career ... With the hat trick, Lloyd tied Mia Hamm for most three-goals games all-time in WNT history (Hamm also had two four-goal games) and at 36 years, 83 days, became the oldest player to score a hat trick for the USWNT, breaking Abby Wambach's record of 34 years, 186 days ... 2017: Played 652 minutes in 14 games, starting eight, and scored two goals with two assists ... The only two games she missed were due to an ankle injury suffered during NWSL play ... Scored against Russia on April 9 and scored the USA's final goal of the year to clinch a 3-1 victory against Canada on Nov. 12 ... Earned the 50th assist of her career on Julie Ertz' goal against Brazil on July 30, joining just seven other U.S. players to earn 50 or more assists in their careers ... Lloyd is in eighth-place all-time in assists heading into 2018 ... Finished second in the voting for the FIFA Best Women's Player after winning the two previous years ... Named to the Concacaf Best XI, her third consecutive selection ... 2016: Named the FIFA Best Women's Player for 2016, winning the award for second consecutive year ... Had another stellar year, scoring 17 goals, tied for the team lead, despite missing the final two games of the year due to her wedding ... The goals total was one short of her career best 18 goals that she scored in her spectacular 2015, but her 17 goals in 2016 came five fewer games ... Led the team with 11 assists, a career high in a calendar year... Played 1,644 minutes, third best on the team, while starting 20 of the 21 games she played ... Was one of three finalists for the 2016 FIFA Best Female Player after winning the award in 2015 ... Scored four goals with two assists at the Concacaf Women's Olympic Qualifying Championship, helping the USA to a regional title and a berth to the Olympics ... At her third Olympics, she scored twice with one assist, scoring the USA's opening goal of the tournament against New Zealand and against France in a 1-0 victory ... Became the only American to score multiple goals in three separate Olympic Games (2008, 2012, 2016) and her eight Olympic goals put her in second place behind Abby Wambach's U.S. record of 10 ... Lloyd scored the first WNT goal of 2016 against the Republic of Ireland in San Diego in January and had three multi-goal games on the year ... Against Thailand on Sept. 15, Lloyd was part of seven of the nine goals the USA scored, recording her seventh international hat trick while adding four assists to become the first player in U.S. history to record three goals and four assists in a single match ... Against Switzerland on Oct. 23, Lloyd tallied a goal that will go down as one of the best she's ever scored, blasting a shot from 27 yards out into the upper right corner ... During 2016, she scored against Ireland, Mexico, Puerto Rico, Trinidad & Tobago, Colombia, Costa Rica, New Zealand, France, Thailand, Netherlands and Switzerland ... 2015: Had one of the most spectacular years in USWNT history, captaining the USA in the World Cup Final as the Americans defeated Japan 5-2 behind her hat trick achieved in the first 16 minutes ... Played every minute of all seven matches in Canada ... She was named the 2015 FIFA Women's World Player of the Year, the third American so honored ... Was also named U.S. Soccer Female Player of the Year (for the second time), the Concacaf Female Player of the Year and to the Concacaf Best XI ... Her legendary strike from midfield that capped her hat trick was voted Goal of the Tournament, was up for FIFA Goal of the Year and was named the Concacaf Goal of the Year ... Won the Golden Ball as the top player in the 2015 Women's World Cup and rocked the soccer world when she scored the fastest goal in World Cup Final history, giving the USA at 1-0 lead just two minutes and 34 seconds into the match ... She also became the first female player to score a hat trick in a World Cup Final, as the USA was up 4-0 in just a 16-minute span ... Lloyd also won the Silver Boot as the second leading scorer at the Women's World Cup, where her knock-out round performance was the stuff of legend as she scored in all four elimination games - against Colombia on a PK in the Round of 16, against China PR in the guarterfinal on a header and against Germany on a clutch PK in the semifinal -- and ended the tournament with six goals total ... She also

286

U.S WOMEN'S NATIONAL TEAM

assisted on the clinching goal in the 2-0 semifinal victory against Germany, setting up Kelley O'Hara ... Became the first WNT player to score in four straight games in a World Cup when she scored the first goal of her hat trick in the championship game ... Became the third USWNT player to score a hat trick in WWC play, joining Michelle Akers and Carin Jennings ... Was named to the FIFA Women's World Cup All-Star Team ... Started playing more as a withdrawn forward in the Round of 16 match against Colombia and scored 16 goals in the final 13 games of the year, six in the World Cup and 10 on the Victory Tour to lead the team ... Was far and away the leader in goals for the USA in 2015 with 18, a career high for her in a calendar year to date and breaking her own record of 15 scored in 2012 ... She also had five assists was second on the team in minutes played with 2,073 having started 24 matches and played in all 26, just one of two players to play in every game ... She opened her scoring account in March in the opening game of the Algarve Cup in Portugal when brought the USA from behind with two goals to win 2-1 against Norway to kick-start the run to the USA 10th Algarve Cup title ... Captain the team in 12 matches in 2015 ... Earned her 200th cap against China PR in the quarterfinal on June 26, 2015, becoming the ninth player to do so ... Scored in her 200th cap, becoming the third WNT player to do so ... Had three hat tricks in 2015, upping her career total to six ... Moved into sixth place on the USA's all-time goal scoring list, passing Cindy Parlow ... 2014: Had arguably her most productive all-around year to date with the National Team, starting all 23 games in which she appeared, tying her career high with 15 goals scored while adding eight assists and led the team in both goals and assists ... Tied for the team lead in games played and led the USA in starts ... Led the USA in minutes played and the only player to play more than 2,000 minutes (2,043) ... Captained the team on two occasions against France (6/19) and Guatemala (10/17) ... Became the ninth player in WNT history to hit the 50-goal milestone when she scored a brace against China PR (4/10) ... The only player to play every minute of all five games at the 2014 Concacaf Women's Championship, she scored five goals with four assists to help the USA book its ticket to the 2015 Women's World Cup and was named MVP of the tournament ... Had three two-goal games, vs. Russia, China PR and Mexico ... Scored a hat trick at the end of the year vs. Argentina at the International Tournament of Brasilia ... In a span of seven consecutive games at the end of the year, she scored 10 goals while scoring at least one in each game ... 2013: Played 768 minutes in 11 games while starting nine and scored three goals with one assist ... Scored against the Korea Republic, Australia and New Zealand ... With her 45th and 46th career goals, she tied and then passed Julie Foudy to become the top scorer in USWNT history for a player that has played exclusively in the midfield ... 2012: Played in all 32 matches for the USA, one of just three players to do so, while starting 27 ... She was once again a hero in an Olympic gold medal game, scoring both goals in the USA's 2-1 victory against Japan in front of more than 80,000 fans at Wembley Stadium ... Became the only player - male or female - in the history of the Olympics to score game-winning goals in two consecutive Olympic gold medal games ... Her 2,441 minutes played were the second-most in a year during her career ... Her 15 goals were a career high for a calendar year and made her the third-leading scorer on the U.S. team ... Did not start the first match of the Olympics against France, but came on early for an injured Shannon Boxx and scored the winning goal ... She then started the remaining five games while scoring four total goals, good for second on the team in the Olympics behind Abby Wambach's five goals ... She never left the field again after coming into the France match in the 16th minute ... Scored a slew of goals against top teams and registered her first career hat trick in a 3-0 victory against Mexico during Olympic qualifying to seal first place in the group for the USA ... Started all five games of the Olympic Qualifying tournament in Vancouver, Canada, scoring six goals (tied for tops on the team) with one assist ... Also scored in the 3-0 semifinal victory against Costa Rica that sent the USA to the Olympics ... On the short list for the 2012 FIFA Women's World Player of the Year and finished sixth in the voting ... 2011: Tied for the team lead in games played with 19, starting them all, and led the USA in minutes played with 1,654 ... Played all but 16 minutes of the Women's World Cup in Germany, scoring one goal with one assist ... The first World Cup goal of her career came against Colombia in group play on a shot from distance ... Tied for second on the team in scoring with six goals and three assists on the year ... Scored three goals at the Algarve Cup, against Norway, Finland and then Iceland in the championship game ... Also scored against Sweden and China at the Four Nations Tournament ... 2010: Suffered a broken ankle early in the WPS season but still played in 15 matches for the USA, starting 14 ... She scored three goals with five assists and earned her 100th career cap in the final game of the year against Italy during the second leg of the FIFA Women's World Cup playoff series ... Scored against Germany in the Algarve Cup final ... Started all five games at the Concacaf Women's World Cup Qualifying Tournament, scoring two goals with five assists ... Played every minute of both legs of the playoff series against Italy ... 2009: Played in six games for the USA, starting five ... 2008: Named the U.S. Soccer Female Athlete of the Year ... Was a fixture in the midfield for the USA, starting all 35 games in which she played, tying for the team lead in matches started during the year ... Set a U.S. record for most starts in a year at 35 ... Finished third on the team in minutes played with 2,781 ... Had her best scoring year for the WNT to date, finding the net nine times with nine assists ... Scored two huge goals during the 2008 Olympics, bagging the winner in the crucial 1-0 victory against Japan in group play and then scored one of the most important goals in U.S. history in the Olympic gold medal game as she netted the game-winner in the overtime victory against Brazil ... Scored against Canada in the championship game of Olympic qualifying on a dramatic free kick in overtime ... Scored the winning goal in a 3-2 stoppage time victory against Australia on April 27, in Cary, N.C. ... Scored in both of the USA's matches in Scandinavia, against Norway and Sweden ... 2007: Established herself in a starting role in midfield ... After scoring once in her first 24 matches, she scored four goals - one in each game - at the 2007 Algarve Cup, earning tournament top scorer and MVP honors ... Scored her sixth career goal on a diving header in the USA's 1-0 victory against Norway on July 14 and then registered her first two-goal game in a 6-1 win against New Zealand on Aug. 12, including one blast from 38 yards ...



Started 13 of the 23 matches she played ... Played in her first Women's World Cup tournament, starting three (all in the first round) of the five games she played ... Had nine goals and three assists to finish third on the team in scoring ... **2006**: Earned her third career cap at the 2006 Four Nations Tournament ... Earned the first two starts of her career at the 2006 Algarve Cup, gaining a place in the starting 11 against Denmark and in the championship game against Germany ... Played in 19 games, starting 13, and scored one goal, that against Chinese Taipei ... **2005**: Earned her first two caps in 2005, playing against Ukraine and Mexico, a game in which she broke her wrist ... **2004**: Trained with the U.S. team during the 2004 Olympic Residency Training Camp ... **Youth National Teams** – A member of four U-21 Nordic Cup championships teams, winning titles in 2002 in Finland, in Denmark in 2003, in Iceland in 2004 and in Sweden in 2005 ... Scored three times in the 2005 Nordic Cup, including two against Denmark and one in the championship against Denmark in the first round of the 2003 Nordic Cup ... Assisted on the lone goal in the USA's 1-0 win against Denmark in the first round of the 2003 Nordic Cup ... **First Appearance:** July 10, 2005, vs. Ukraine ... **First Goal:** Oct. 1, 2006, vs. Chinese Taipei.

Professional / Club - 2019: She had one of the more impactful post-World Cup runs in the NWSL, scoring eight total league goals for Sky Blue FC, with one assist, while playing all 1,260 minutes over 14 matches ... She was named to the NWSL Second XI and tied for second in the league with two braces during the season ... 2018: On January 19, 2018, she was acquired by her home state club, Sky Blue in a three-way trade with the Chicago Red Stars and Houston Dash ... Houston traded Lloyd and forward Janine Beckie, and the #6 and #24 overall picks in the 2018 NWSL College Draft to Chicago Red Stars for forward Christen Press, an international roster spot and the #7 overall pick in the 2018 NWSL College Draft ... The Chicago Red Stars then traded Lloyd, Beckie and forward Jen Hoy, the #6 and #13 overall picks in the 2018 NWSL College Draft to Sky Blue FC for Sam Kerr and Nikki Stanton and the #15 overall pick in the 2018 NWSL College Draft ... With those picks, Sky Blue FC selected defender Amandine Pierre-Louis and goalkeeper Casey Murphy ... Played 1,563 minutes for Sky Blue FC over 18 matches and scored four goals with one assist ... 2017: Before re-joining the Houston Dash during summer, Lloyd completed a successful Spring season with Manchester City where she helped the club to a second-place finish in the league and to the Women's FA Cup title while playing almost every minute in 13 matches: four Cup games, four in the Champions League and five in the WSL ... She did not score in league play, but tallied in some huge games, scoring two goals in the Champions League, including the crucial game-winner in the first leg of the quarterfinal against Fortuna from Denmark, and in the second leg of the semifinal against Olympique Lyon from France, a 1-0 win that was not enough to overturn Lyon's 2-1 win in the first leg ... Lloyd also scored in the FA Cup Final at Wembley Stadium (where she scored twice in the 2012 Olympic Final) in front of a record crowd of 35,271 as she helped Manchester City lift the trophy with a 4-1 victory against Birmingham City ... After returning to the USA, she played 647 minutes in eight games for the Houston Dash but an ankle injury on August 14 against Kansas City sidelined her for the rest of the NWSL season ... Before the injury, she scored two goals for the Dash ... 2016: Due to injuries and WNT commitments, Lloyd played just 553 minutes in seven games for the Dash, but made the most of that time, scoring five goals with three assists ... 2015: Was named to the NWSL Second XI after scoring four goals in 12 matches over 1,080 minutes for the Dash ... Finished third in the league in shots with 56 despite playing just 12 games ... Finished the season as the all-time leader in shots in NWSL history with 170 and fifth in shots on goal with 70 and sixth in goals with 20 ... 2014: Traded to the Houston Dash on Oct. 16 in exchange for midfielder Becky Edwards, defender Whitney Engen, and a third round pick in the 2016 NWSL College Draft ... Started all 19 games in which she played for the WNY Flash during the 2014 season ... Scored eight goals and had five assists ... Named to the NWSL Best XI Second Team ... Was third in the league in shots with 61 and sixth in shots on goal with 33 ... Led the league in fouls committed with 51 ... 2013: Allocated to the Western New York Flash for the 2013 NWSL season and played 1,296 minutes in 15 matches, starting 14 ... Missed a few games at the start of the season due to injury, but returned to have an excellent year, scoring eight regular season goals, tied for third in the league with four other players ... Scored both goals in the 2-0 playoff semifinal win against Sky Blue FC that sent Western NY to the first NWSL championship game ... Finished fifth in the league in shots (53) ... 2011: Signed with the Atlanta Beat for the 2011 WPS season, playing 800 minutes in 10 games while starting eight ... Scored two goals for the Beat ... 2010: Signed with her home state and WPS champion Sky Blue FC during the offseason ... Played in just five games for Sky Blue in 2010 after suffering a broken ankle early in the season ... Was out almost the entire season but returned to play the last two matches and logged just 200 minutes of action in the second season of WPS ... 2009: Allocated to the Chicago Red Stars for the inaugural WPS season in 2009 ... Played in 16 games for the Red Stars, starting 14, and scored two goals with one assist ... Missed several games during the middle of the season after suffering a deep gash across her knee during National Team training ... Youth Club: Played for the Medford Strikers club team, winning the 1997 and 1998 State Cups ... Helped lead PDA Galaxy to the 2001 U-23 national title and earned MVP honors ... Also trained with the WUSA's Philadelphia Charge during the summer of 2003.

College / High School – As a senior, she started 18 of the 20 games she played at Rutgers and was named the 2004 Big East Midfielder of the Year ... Became the first Scarlet Knight to earn First-Team All-Big East honors four times during her career (2001-04) ... Ended her senior season with 10 goals and one assist to finish her career as Rutgers' all-time leader in points (117) and goals (50) ... A three-time NSCAA All-American who was also a semifinalist for the Hermann Trophy ... Also ranks first in career shots at Rutgers ... As a junior, she started 20 matches and collected 13 goals and two assists for 28 points ... Was an NSCAA Third-Team



All-American ... Was named a Big East Academic All-Star ... As a sophomore, she played in all 20 matches and had 12 goals and seven assists for 31 points to lead the Knights ... Was a finalist for the Hermann Trophy ... As a freshman, she started every match for the Knights ... Was named an NSCAA Third-Team All-American ... Named to the All-Freshman Team by *Soccer America* ... Named the Big East Rookie of the Year, the first RU player to earn the honor ... Led the team with 15 goals and 37 points ... **High School** – Scored 26 goals and had eight assists as a senior at Delran High School ... Was named the 1999 and 2000 Girls' High School Player of the Year by the *Philadelphia Inquirer* ... Was a two-time selection to the *Star-Ledger* All-State First Team and was named to the 1999 and 2000 *Parade* All-America Teams ... Helped lead her team to an 18-3 record in 2000 and a state runner-up finish in Group II ... Was named the *Courier Post* Player of the Year and the South Jersey Soccer Coaches Association (SJSCA) Midfielder of the Year in 2000.

Personal - Full name is Carli Anne Lloyd ... Married her high school sweetheart Brian Hollins in November of 2016 ... Earned a bachelor's degree in Exercise Science and Sport Studies at Rutgers University ... At the beginning of 2020, she was voted FOX Soccer's Women's Player of the Decade by fans ... In 2018, she was inducted into the Rutgers Hall of Fame ... In 2017, she was inducted into the Sports Hall of Fame of New Jersey ... At the start of 2016, she was honored by the Philadelphia Sports Writers Association as its athlete of the year ... Published a best-selling memoir in the fall of 2016 titled "When Nobody Was Watching" ... Was named the Women's Sports Foundation Athlete of the Year for 2015 ... Was also the March of Dimes Foundation Woman of the Year ... In 2013, she was named to the Rutgers University Hall of Distinguished Alumni ... Was a 2012 Glamour Woman of the Year... Lists biggest influence on her soccer career as personal coach/ mentor James Galanis ... Had a flavor named after her at a local ice cream shop: "Carli's Cake Batter Cookie Dough Kick"... Won the 2008 Native Son Award from the Philadelphia Sports Writers Association, only the second woman to earn the award since it was first awarded in 1991 (other winners include Mike Piazza. Eddie George and Rich Gannon) ... A big fan of Barcelona, Liverpool and Manchester City, but enjoys watching futbol games at every opportunity ... Played basketball in high school, lettering for three years, but decided to not play her senior year due to soccer ... Loves traveling to new places ... Enjoys golfing and getting great tips/lessons from her husband ... Loves supporting all the Philadelphia sports teams ... Bridesmaids, The Hangover, Goonies and Christmas Vacation are her all-time favorite movies which she can re-watch over and over ... Has a website at www.carlilloyd.com, her twitter is @carlilloyd, her Instagram is carlilloyd and she has a Facebook fan page.

JESSICA McDONALD'S BIO CONTINUED FROM PAGE 29

... Youth Club – Played with the Sereno Golden Eagles U-12s to U-18s, winning the state title every year ... Sereno won two Regional titles, as U-15s and U-18s in 2003 and 2007 respectively... Made it to the National Championship game as U-15s.

College / High School – As a senior in 2009 at North Carolina, she started 24 out of the 26 games and scored nine goals (second best on the team) with six assists in helping lead UNC to the NCAA title ... In 2008 as a junior, after transferring from junior college, she joined the Tar Heels after the first seven games of the season and played a key role in UNC's run to the national championship, playing in 21 games with 17 starts ... Scored five goals and had a team-leading 10 assists ... All of her starts came in the season's final 18 games, including the last 13 games in a row ... Scored a goal in her Tar Heel debut against Georgia ... Named to the All-ACC Tournament Team after she scored the game-winning goal and assisted on the second goal in the 3-0 triumph over Virginia Tech in the tournament championship match ... Attended Phoenix College for two years where she played soccer, basketball and ran track as a freshman ... A first-team junior college All-America in soccer and National Junior College Player of the Year ... Named First-Team All-Conference and All-Region ... Set the single-season record holder at Phoenix College for goals and assists and in 2013 was the youngest person ever inducted into the college's Hall of Fame ... Also an outstanding basketball player, she earned First-Team All-Region and All-Conference honors... In the junior college ranks, she was the No. 1 rebounder in the country and among the Top 30 in scoring in the country ... Was named a First-Team All-America and All-Region selection for Phoenix College in the 400 meters in track and field ... High School - Graduated from Cactus High School in Glendale, Ariz. in 2006 ... Played basketball all four years and ran track her junior and senior years ... A member of state championship teams in 2004 and 2006 on the hardwood ... Was a First-Team All-State and All-Region selection in basketball ... A state champion and record holder in the 400 meters during her track and field career ... Record holder at Cactus High School for the 100 meters, 200 meters, 400 meters, and 4x400 meter relay team.

Personal – Full name is Jessica Marie McDonald ... Nickname is J-Mac or Jess ... Majored in history at UNC ... Nov. 26, 2019 was declared "Jessica McDonald Day" for the city of Phoenix ... Loves to read all genres ... Has a seven-year-old son named Jeremiah, whose favorite things are playing super heroes, playing with LEGOs and X-Box ... Loves dark chocolate ... On most days, she'll drink coffee before and after training ... Favorite color is yellow as she is morning person and loves the sun ... Loves to swim in the ocean ... Must have lip balm on her at all times ... Very conscientious about wearing sun screen during training ... Prefers her socks to be "midshin" during games ... Has to wear a headband during training and games or else her dreadlocks will be out of control ... Can't take hot showers, she prefers them "warrm" ... And likes to listen to music in the shower ... Prefers sandals to shoes any day of the week ... Even though she's from Arizona, or maybe because of that, she



prefers cold weather over hot ... Always carries a dental floss as she (seriously) hates food in her teeth ... She loves most genres of music, but often shocks people with her love for 90s rock ... The Fresh Prince of Bel-Air is her all-time favorite show and she owns every episode ... After her playing career, she would love to become the female version of The Rock in action movies ... Her brother Brandon played in Major League Soccer for the Los Angeles Galaxy, San Jose Earthquakes, D.C. United and Real Salt Lake, and has since played for clubs in Sweden, Thailand, Guam, Malaysia and Vietnam.

SAMANTHA MEWIS' BIO CONTINUED FROM PAGE 30

Team when she entered the match against Sweden as a sub along with her sister Kristie ... That appearance against Sweden also marked her first senior team cap ... Youth National Teams - Finished her U-23 WNT career with five caps and one goal ... Played in two international matches for the U-23s in 2015, against Japan and Norway, and three in 2013, against Norway, Sweden and England ... Finished her U-20 WNT career with 38 career caps and seven goals... Played in five games off the bench and provided three assists in 144 minutes at the 2012 FIFA U-20 World Cup in Japan where she helped the USA win the tournament title alongside current WNT teammates Morgan Brian, Crystal Dunn and Julie Johnston ... A member of the team that won the 2012 Concacaf Under-20 Women's Championship and earned a berth to the 2012 FIFA U-20 Women's World Cup ... Played in five games, totaling one goal and one assist in 305 minutes ... Scored two goals against Switzerland in La Manga, Spain in February ... Scored two goals in two games against China in April ... A member of the U.S. team that won the 2010 CONACAF U-20 Women's Championships in Guatemala to earn a berth to the 2010 FIFA U-20 Women's World Cup ... Played in two games, starting one ... Played in 13 total games for the USA heading into the 2010 Women's World Cup, including eight internationals and scored one goal, that coming against New Zealand ... One of the three players born in 1992 to make the 2008 FIFA U-17 Women's World Cup roster in New Zealand ... Ended her U-17 career with eight goals in 13 U-17 caps ... Played in five games in New Zealand, starting four ... Played in four matches at the Concacaf U-17 Women's Qualifying, scoring three goals with one assist, including two goals in the opening game win over Costa Rica ... Played for the U.S. U-16 Girls' National Team in 2007 ... Played for the U.S. U-15 Girls' National Team in 2007 and attended the U.S. Soccer Under-14 Girls' I.D. Camp in 2006 ... First appearance: March 7, 2014, vs. Sweden ... First goal: Feb. 15, 2016, vs. Puerto Rico

Professional / Club - 2019: Helped the North Carolina Courage to the NWSL Shield and its second consecutive NWSL title by playing 995 minutes in 12 games, 11 of them starts ... She scored two goals with one assist during the regular season and had a goal and an assist in the playoffs, scoring the final goal of the 4-0 victory over Chicago in the championship match off an assist from long-time college, WNT and club teammate Abby Dahlkemper ... 2018: Had another top-notch season with the North Carolina Courage, playing in 17 matches as she worked herself back into the lineup after recovering from her knee injury ... She played 1,091 minutes and scored three goals with two assists while helping the Courage to the NWSL Shield and the NWSL title ... Highlight of her season was perhaps her game-clinching goal in the 2-0 NWSL semifinal win against Chicago when she scored on a blast from distance that was one of the best goals of the year ... She played all 180 minutes over the semifinal and championship games ... 2017: Had an MVP-caliber season (she was in fact a finalist for the award), helping lead the North Carolina Courage to a first-place finish in the regular season, to a semifinal victory against the Chicago Red Stars and into the championship game, coming just short of winning her second straight NWSL title ... She started all 24 games and played 2,097 minutes, all but 53 minutes of the regular season, while scoring six goals with three assists ... Has three game-winning goals ... She was named to the NWSL Best XI ... 2016: Played a key role in helping the Western New York Flash win the NWSL championship by playing every minute of all 14 games in which she played ... Scored five goals, third best on the Flash, and added two assists ... Scored in both playoff games, tallying the first goals for the Flash in both the 4-3 semifinal victory against the Portland Thorns and in the 2-2 draw with the Washington Spirit in the title game that the Flash eventually won in penalty kicks ... 2015: Was selected fourth overall by the Western New York Flash in the 2015 NWSL college draft ... Started all 20 regular-season games for the Flash, playing 1685 minutes while scoring four goals with four assists to tie for third in scoring on the team ... Was a finalist for the 2015 NWSL Rookie of the Year award ... Youth Club - Played from U-7 through U-19 with the Scorpions SC ... Won State Cup in 2006, 2008, 2009 and 2012 ... Earned regional titles in 2006, 2008 and 2012.

College / High School – Named as a reserve to the Pac-12 All-Century Team in 2015 ... Finished her senior season at UCLA in the fall of 2014... Had a sensational senior year in 2014 and was named the Honda Award winner, a MAC Herman Trophy finalist, the espnW National Player of the Year and the Pac-12 Player of the Year ... Was a team captain for the Bruins ... Led the Pac-12 with 16 goals, 13 assists and seven game-winning goals ... Her 13 assists ranked as the third-most assists ever by a Bruin in a single season ... Recorded a goal or assist in 18 of 24 games ... Ended her career ranked in the Top 10 all-time at UCLA with 31 goals (ninth), 32 assists (second) and 94 points (sixth) ... First-Team NSCAA All-American and All-Pacific Region ... As a junior in 2013, she scored six goals, four of which were game-winners and recorded nine assists ... Was third on the team in scoring as she helped lead the Bruins to its first NCAA Championship ... Recorded one goal and five assists in UCLA's six NCAA Tournament games ... Was a team captain ... Named Second-Team All-Pac-12 for the third straight year ... As a sophomore, played and started 16 games, but missed the first six games while helping lead the U.S. to the championship at the FIFA U-20 Women's World Cup ... Scored three goals with three assists... A Second-Team All-Pac-12 selection ... As a freshman, she played 21 games, tallying six



goals and seven assists ... **High School** – As captain at Whitman Hanson Regional High School, she was the NSCAA National Player of the Year as a senior ... Was an Atlantic Coast League All-Star and a member of the Patriot Ledger All-Scholastic Team as a junior ... Was an Eastern Mass. GSCA Div. First-Team selection as a junior ... NSCAA All-State and All-New England and an NSCAA All-American as a junior ... Scored 32 goals with 11 assists as a junior ... Massachusetts Gatorade Player of the Year, ESPN Rise First-Team All American and Parade All-American as a junior and senior ... Also named to the Boston Globe All-Scholastic Team ... Won the South sectional championship as a junior and won the league title all four years ... Scored 15 goals as a freshman ... Played only a handful of high school games as a sophomore due to National Team commitments.

Personal - Full name is Samantha June Mewis ... Nickname is Sam ... Majored in English ... Married Pat Johnson on Dec. 21, 2018 at Boston City Hall ... For just over a year from the end of 2016 through 2017, she ran an entertaining lifestyle blog/website with fellow professional soccer players Stephanie McCaffery and her sister Kristie Mewis www.sportingchic.com, offering unique insight into their lives as professional soccer players, fashion features that are both realistic and relevant, stories on up-and-coming athletes around the country, and all of our favorite ways to stay happy, fit, and CHIC ... Enjoys reading and writing ... Enjoys yoga and meditation ... An Honor Roll student in high school ... Mom attended Northeastern on a full basketball scholarship and has run a marathon ... Huge fan of Tom Brady and the New England Patriots ... Dad played soccer at Fitchburg State College and has also run a few marathons ... Played varsity basketball as a freshman and ran track as a junior ... Older sister Kristie also played for the U.S. Women's National Team and has 15 caps and one goal ... Kristie played at Boston College and plays in the NWSL for the Houston Dash after playing several seasons for her hometown Boston Breakers and for the Washington Spirit ... She was an honorable mention Pac-12 All-Academic from her sophomore through senior years and First-team NSCAA Scholar All-American as a senior ... With Kristie, they became the first sisters ever to represent the USA at a Women's World Cup, playing together on the U-17s in New Zealand in 2008 ... Also played with Kristie at the 2010 FIFA U-20 Women's World Cup in Germany ... Highlighted with Kristie in Sports Illustrated's "Where Will They Be?" feature in August of 2010.

ALEX MORGAN'S BIO CONTINUED FROM PAGE 31

1,231 minutes of action ... She scored her historic 100th career goal during the year as well, that coming on April 4 vs. Australia ... Morgan's 100th goal came in her 159th cap, just three more appearances than Mia Hamm needed to reach 100 goals ... At the World Cup, Morgan became the first player in Women's World Cup history to score a goal on her birthday as she turned 30 on the same day as the July 2 Semifinal game vs. England ... Her goals came against Japan in the SheBelieves Cup, and against Australia, Belgium, Thailand (5) and England ... She finished the year third in all-time multiple goal games for the USA with 27 - 22 twogoal games, four hat tricks and the five-goal performance in the World Cup ... 2018: In a career of many excellent years, this one was one of Morgan's best ... She ended 2017 on a roll and kept it going throughout the entirety of 2018, scoring 18 goals in 19 games, far and away the most on the U.S. team, while also picking up three assists, and was named the U.S. Soccer Female Player of the Year, the second time she has won the award ... She was also named the Concacaf Female Player of the Year, the fourth time she has won it and the third time in a row ... She was also named to the year-end Concacaf Women's Best XI ... The 18 goals were her second-most ever in a calendar year ... Morgan averaged almost a goal a game while scoring against nine different countries ... She tallied in the first game of the year against Denmark, and also scored against Mexico, China PR, Japan, Brazil, T&T, Jamaica, Canada and Scotland ... She had six multiple-goal games, including a hat trick against Japan in the Tournament of Nations, and moved into third place all-time in U.S. history in multiple-goal games, tied with Michelle Akers (26), and behind only Abby Wambach (45) and Mia Hamm (38) ... She won the Golden Boot as the top scorer in the Concacaf Women's Championship, pounding in seven goals over the four matches in which she played to help the USA gualify for the 2019 FIFA Women's World Cup ... Her two goals in the semifinal win against Jamaica helped send the USA to France and she bagged a clinching goal in the Concacaf championship game against Canada ... 2017: A hamstring injury suffered in the Champions League Final kept her out of the USA's June friendlies in Europe, but she returned for the Tournament of Nations and scored in the finale vs. Japan, starting a streak of seven goals in her final seven WNT games of the year ... Her seven goals led the team and she also had two assists ... Played 698 minutes over 14 games while starting seven ... She scored against Japan, New Zealand (three times), the Korea Republic and in both year-ending games, her seventh and eighth career goals against Canada... Named the Concacaf Female Player of the Year for the third time (2013, 2016) ... Named to the Concacaf Best XI for the third consecutive year ... Led all American players in total goals scored during the year, piling up 28 over NWSL player, matches in France and U.S. internationals ... 2016: After battling injuries in 2014-15, Morgan had a strong 2016, kicking off the year in her home state of California, where she earned her 100th cap, the 34th U.S. woman to do so, and scored her first goal of the year in a win against Ireland in San Diego ... Named the 2016 Concacaf Female Player of the Year, the second time she has won the award ... Was consistently dangerous all year while scoring in double figures for the first time since 2012, finding the net 17 times which tied for the team lead ... Also has three assists ... Scored what was probably the best goal of the year on March 9, against Germany in the SheBelieves Cup, as she ran onto a long ball over the defense, lifted it over a defender with her left foot before plowing a full volley into the net with her right ... Also scored the gamewinner in the first minute of second half stoppage time against France in the SheBelieves Cup, giving her two of the four goals the USA scored while winning the tournament ... Played in all five games at the Concacaf

Women's Olympic Qualifying Championship, scoring five goals with one assist to help the USA to the regional title and a berth to the Olympics ... Scored twice in the opening game of qualifying against Costa Rica and then bagged a hat trick in the crucial semifinal match against T&T ... The hat trick was the third of her career and she also had four two-goal games during the year ... Started three of the four games in her second Olympics and scored two goals, getting the clincher against New Zealand in the opening game and the crucial equalizer later in the quarterfinal match against Sweden ... Now has six career Olympic goals which puts her in third place all-time behind Abby Wambach (10) and Carli Lloyd (8) ... Scored against Ireland, Costa Rica, T&T, France, Germany, Japan, New Zealand, Sweden, Thailand and Romania during the year ... 2015: In her second World Cup at the senior level, she was a key member of the 2015 FIFA Women's World Cup champions ... She was coming off injury heading into the tournament and came off the bench in the first two games, but then got the start in the final Group game against Nigeria and started all four knock-out round games, scoring against Colombia and earning penalty kicks against Colombia and most importantly against Germany in the semifinal which was converted by Carli Lloyd and proved to be the winning goal in the match that send the USA to the World Cup Final ... Played in 1,546 minutes while playing in 22 of the USA 26 games. this year, starting 19 ... Scored seven goals, including the USA's first scored of the year on a fantastic header in a 1-0 win vs. England ... Also scored the game-winner in 3-0 victory against Switzerland and started all four games in helping the USA win its 10th Algarve Cup in Portugal ... Her goal against England was the 50th of her international career, becoming the 10th WNT player to reach that milestone ... Named to the Concacaf Best XI ... 2014: Spent the first part of the year finishing her recovery from an ankle injury but returned to play in seven matches, starting four, while scoring five goals with four assists before she suffered a different ankle injury in the second match of the 2014 Concacaf Women's Championship that kept her out for the rest of the year... Didn't play for the USA until two June matches against France, but scored twice in a 2-2 tie and scored three goals in two games vs. Mexico before Concacaf qualifying ... 2013: Missed a few games due to an ankle injury, but still played 811 minutes in 12 games, while starting 10 ... Scored six goals with four assists, including the equalizer against Sweden during a 1-1 tie in the final group match of the Algarve Cup that sent the USA to the championship game, where she scored both goals in a 2-0 victory vs. Germany ... Also scored in a 3-3 tie with Germany in Offenbach in April and scored twice, both on dynamic breakaways, against Canada during a 3-0 victory in Toronto in early June ... Was a finalist for the FIFA Women's World Player of the Year ... Entering 2014, she had scored 44 goals in her first 70 caps ... Was the Concacaf Women's Player of the Year, the first time the award has been given out ... 2012: Had one of the best scoring years in U.S. history, pounding in 28 goals with 21 assists to lead the team in both categories ... Was named the U.S. Soccer Female Athlete of the Year for the first time ... Her goal total was the third-best in U.S. history behind only Michelle Akers (39 in 1991) and Abby Wambach (31 in 2004) ... Her assist total was tied for second-best in U.S. history behind only Mia Hamm (22 in 2004) and tied with Carin Gabarra (21 in 1991) ... Finished third in the voting for the FIFA Women's World Player of the Year and attended the Gala Awards ceremony in Zurich, Switzerland ... Became a starter for the first time in the fifth game of the year, a 4-0 victory against Canada in the championship of the Concacaf Olympic Qualifying Tournament in Vancouver, Canada ... She torched Canada with two goals and two assists and would go on to start every game but one the rest of the year ... Ended the year with 31 matches played and 27 starts ... Started all six games at the 2012 Olympics, her first, playing all but 27 minutes of the tournament ... Scored three goals in the Olympics, two against France in the opening match, including the crucial equalizer to make it 2-2, and one of the most dramatic goals in women's soccer history in the 123rd minute of the semifinal against Canada ... The game-winner against Canada at Old Trafford in Manchester, England, was the latest goal ever scored in FIFA history ... Her looping header off a cross from Heather O'Reilly came just moments before the final whistle ... Also had four assists at the Olympics, which included setting up Abby Wambach goals against North Korea and in the quarterfinal against New Zealand, and the first goal in the Olympic Final to Carli Lloyd ... Played in four games at Concacaf Olympic Qualifying, starting just the final, and had four goals and six assists ... Her two goals against Canada in Olympic qualifying started a three-game streak in which she scored two goals in each game, which included a last-gasp winner against New Zealand during a 2-1 victory in front of a sold-out crowd at FC Dallas Stadium ... In the thirdplace match of the Algarve Cup against Sweden in Portugal, she registered her first career hat trick ... Had nine multiple-goal games on the year, including her second career hat trick, which came against Ireland in Portland, Ore., as she scored three times in a 21-minute span at the end of the first half ... Scored in 18 of her 31 matches ... Was named the FOX Soccer Player of the Year for men or women ... 2011: Had a breakout performance at the Women's World Cup, her first at the senior level, when she came off the bench for five of the six games and became, along with Abby Wambach, one of two U.S. players to score in the World Cup semifinal and championship game ... Scored the third and game-clinching goal in the 3-1 victory over France in the semifinal and then tallied against Japan in the final to open the scoring ... Also had an assist to Wambach in the championship game, becoming the first U.S. player to get a goal and an assist in the World Cup final ... Played in 19 total matches, starting just two, but scored six goals with two assists ... Scored three goals at the Algarve Cup in Portugal and was given the Top Scorer Award ... Named one of 10 players on the short list for FIFA Women's World Player of the Year ... 2010: Earned her first career cap on March 31 against Mexico in Salt Lake City, coming on at halftime in a match played on a snow-covered field ... Played in eight matches, all off the bench, and scored one of the most important goals in recent U.S. history when she came into the first leg of the FIFA Women's World Cup Playoff against Italy in Padova on Nov. 20 and scored the winning goal in stoppage time to give the USA a 1-0 victory ... Scored her first career goal on Oct. 2 against China in Chester, Pa., tallying the tying goal in the 1-1 draw with seven minutes left ... Was the youngest player on the U.S. team at the Concacaf Women's World Cup Qualifying Tournament where she played in four games



and scored two goals against Guatemala and Costa Rica ... **2009:** Earned her first call-up to the senior side in December ... **Youth National Teams** – Finished her U-20 career with 10 career caps and five goals ... Four of those goals came at the 2008 FIFA Women's World Cup where she won the Silver Ball as the second-best player in the tournament and Bronze Shoe as the third-leading scorer ... Scored against France, twice against Argentina and then in the championship game against Korea DPR in the 42nd minute after a slaloming run ... Played in four games at the Concacaf U-20 Women's World Cup Qualifying Tournament, scoring one goal against Cuba while picking up three assists ... **First Appearance:** March 31, 2010 vs. Mexico ... **First Goal:** Oct. 2, 2010 vs. China.

Professional / Club - 2019: Missed the end of the season due to an injury and played 365 minutes for the Orlando Pride in six total matches, starting five ... 2018: She played 1,500 minutes for the Orlando Pride over 19 games and had five goals and two assists ... 2017: Morgan spent the first part of 2017 in France playing with European power Olympique Lyon and helped the club to an historic treble, winning the League, French Cup and Champions League titles ... She became just the third American to win a UEFA Champions League ... She played in 15 matches during her stint in France, seven in the league (5 goals), three in the Cup (7 goals) and five in Champions League ... She started the Champions League Final against rival Paris Saint-Germain but was forced to leave in the 23rd minute when she aggravated a hamstring injury ... She returned to the USA during the summer to play for the Orlando Pride and ended the season on a scoring streak, helping the club to its first playoff appearance ... She scored her nine goals in her last 12 games (while playing 13 total) and finished tied for fifth in the league in goals ... She also had four assists and was named to the NWSL Second XI ... 2016: Played every minute of all 15 matches she appeared in for the Pride, scoring four goals with one assist ... Finished sixth in the NWSL in shots with 44 and had 20 shots on goal ... She was named NWSL Player of the Month in August after she was directly involved in nine of the 13 goals scored by Orlando and scored in all five matches ... 2015: Played in just four games for the Portland Thorns due to WNT commitments and injuries, but played 285 minutes in four games with three starts and scored one goal with two assists ... Still finished the season second on the all-time NWSL shots list with 153 and first in shots on goal with 87 ... On Oct. 26, she was traded to the Orlando Pride along with Canadian Kaylyn Kyle in exchange for the rights to Orlando's first Expansion Draft selection (which eventually became Meghan Klingenberg), the first-round selection (No. 1 overall) in the 2016 NWSL College Draft and one international roster spot for the 2016 and 2017 seasons ... 2014: Missed a few games due to injury, but still played in 14 matches, starting 13, and scored six goals with four assists, which included three game-winning goals ... Despite missing games, she was still sixth in the league in shots (56) and third in shots on goal (36) ... Helped the Thorns to the playoffs for the second consecutive year ... 2013: Allocated to Portland Thorns FC for the 2013 NWSL season and played 1,525 minutes in 18 games, all starts, while scoring eight goals with five assists ... Her eight goals tied for third in the league in scoring with four other players ... She led the NWSL in shots (82) and shots on goal (44) ... Helped Portland to a third place finish in the regular season, and while she didn't play in the semifinal due to an injury, she came on as a substitute in the championship game and assisted on the game-clinching goal in the 2-0 victory vs. the Western New York Flash ... Named to the NWSL Second XI ... Won the Harry Glickman Award for Female Professional Athlete of the Year at the 2013 Oregon Sports Awards ... 2012: Played several matches with the Seattle Sounders in the W-League ... 2011: Taken first overall in the 2011 WPS Draft by the Western New York Flash and helped the club to the WPS title in its first year ... Played 689 minutes in 13 games for the Flash, starting six, and had four goals (tied for second-most of any WNT player) with three assists ... Played 106 minutes of the championship game during the penalty kick win against Philadelphia ... Youth Club - Captained the 2006 Cal South '89 State Team to the U-17 national title ... Played club for Cypress Elite from ages 14-18 ... Played a few matches at the U-20 level for the San Diego Surf.

College / High School - In 2015, she was named to the Pac-12 All-Century Team as a reserve ... Concluded her college career at California in the fall of 2010 tied as the third all-time scorer in school history with 45 goals and in sole possession of third place in points (107) ... Had she not missed numerous games as a senior while playing for the National Team, likely would have finished atop both lists ... Played in 67 games in her college career, starting 61, and fired 272 shots ... She was a four-time All-Pac-10 selection ... As a senior, she played in only 12 games due to National Team commitments but still led the Bears in goals (14) and points (30) and was first in the nation for the majority of the season in goal scoring ... She capped off her career by being named on NSCAA First-Team All-American ... She was a finalist for the Hermann Trophy as a senior despite only playing in 12 matches ... One of four finalists for the Honda Award, given to the best overall candidate in each sport ... She led her Bears to the NCAA Tournament in each of her four years, advancing to the second round twice ... As a junior in 2009, she led Cal in goals (14), assists (8), points (36), shots (97) and shots on goal (55) and tallied three game-winning goals ... As a sophomore in 2008 she led Cal in points (23), goals (9), shots (76) and shots on goal (39) ... As a freshman in 2007, she started 15 of the 17 games she played in but missed four games at the beginning of the season due to a sprained ankle ... Led Cal in points (18) and goals (8) ... Tallied game-winning goals against San Diego State, Saint Mary's and No. 1 Santa Clara ... Posted a hat trick against Saint Mary's and had two goals at Arizona State ... In the spring, she scored a hat trick in Cal's 3-2 win against North Carolina ... High School - Attended Diamond Bar High School where she was an NSCAA All-American and a three-time all-league pick.

Personal – Full name is Alexandra Morgan Carrasco ... Nicknames are "AI" or "Ali" ... Graduated from Cal in

December of 2010, a full semester early, with a degree in political economy ... Married professional soccer player Servando Carrasco, who also played at Cal, on Dec. 31, 2014 ... Announced her pregnancy with a daughter on Oct. 23, 2019 ... Is in the second year of a four-year term on the U.S. Soccer Athletes' Council ... She was on the cover of Time Magazine, Adweek, the Sports Illustrated Swimsuit issue and SI for Kids heading into the 2019 Women's World Cup ... Has written a series of children's books in "The Kicks" series, with the eighth book being published in the March of 2018, and Amazon launched a scripted show based on the books ... Co-starred in a feature film titled "Alex and Me" that was released in the Summer of 2018 ... At the end of 2017, she traveled with Servando to Tanzania to do humanitarian work with young players on behalf of U.S. Soccer's Sports Envoy Program in association with the U.S. State Department ... Named to the 2015 Forbes Magazine 30 Under 30 in Sports ... Has two older sisters, Jeni and Jeri, and lists her mom Pam and dad Mike as the most influential people in her life ... Works with UNICEF as a Global Athlete Ambassador ... The pink headband she wears when she plays is in part to support her mother-and-law, Gloria Carrasco, who was diagnosed with breast cancer in 2006 but eventually beat cancer and remains in remission ... Was on "The Bachelor" as a soccer coach with Kelley O'Hara during the 2015 season ... Appeared in the 2012 & 2014 Sports Illustrated Swimsuit Issues and was on the cover of the 2019 issue ... Walked in the Just Dance 4 runway show during New York Fashion Week in the fall of 2012 and would love to have the experience again ... Enjoys doing Vinyasa Yoga especially at her favorite yoga studio The Green Yogi ... Enjoys paddle-boarding and has found a new hobby in golf ... Became a PGA Jr. League Ambassador along with Steph Curry of the Golden State Warriors ... Supports Barcelona but enjoys watching all good soccer ... Enjoys playing and watching tennis, especially the majors ... She played volleyball in high school, lettering twice, and was a right outside hitter but had to stop playing due to soccer commitments ... Studied in Madrid in the summer of 2009 and speaks a bit of Spanish ... Had a license to drive a motorcycle, but never did ... Obsessed with the number 13 ... She started wearing the No. 13 because everyone told her it was unlucky and she wanted to prove it was her lucky number, in addition to honoring former WNT star Kristine Lilly, who was one of her role models growing up ... Favorite TV shows are "Game of Thrones" and "Narcos" ... Joined the Common Goal Campaign, along with many top footballers, who pledged to donate 1% of their salaries to soccer-related charities ... Has a LARGE four-year-old dog named Blue Shaquille O'Neal who was adopted from a shelter in Orlando, Fla. and adopted her second dog -- named Kona - in September of 2019.

ALYSSA NAEHER'S BIO CONTINUED FROM PAGE 32

game against Switzerland and a pair of games in September against Mexico ... Trained during the entire 2014 Women's World Cup qualifying tournament, but was not on the official roster ... 2013: Was called into camp with the senior team ahead of a November friendly against Brazil ... 2011: Traveled with the U.S. to Portugal for the Algarve Cup ... 2010: Trained at camp in January and September ... 2009: Earned her first call-up to train with the senior team in December 2009 ... Youth National Teams – Played for the U.S. U-23s ... Won the 2008 U-20 FIFA Women's World Cup with the U.S. U-20 Women's National Team, earning the Golden Glove as the tournament's best goalkeeper after posting five wins in the tournament over France, Argentina, England, Germany and Korea DPR in the Final ... While in high school was called up to play for the U.S. U-16 and U-17 National Teams ... Attended the U.S. U-14 I.D. camp in 2002 ... First Appearance: Dec. 18, 2014 vs. Argentina ... First Shutout: Dec. 18, 2014 vs. Argentina

Professional / Club – 2019: Naeher also had an excellent year for the Chicago Red Stars, playing every minute (1,260) of 14 matches to help the club finish in second place in the league, win the semifinal and earn a berth in its first title game ... She had a 1.07 GAA for the Red Stars and was named to the NWSL Second XI

... 2018: Played every minute (1,980) of her 22 games for the Chicago Red Stars, helping the club to a thirdplace finish in the league and a semifinal playoff berth for the fourth consecutive season ... Made 64 total saves and had a 1.27 GAA ... 2017: Helped the Red Stars earn its third consecutive playoff berth, playing 1,980 minutes in 22 matches, and all 90 in the playoff semifinal ... Earned six shutouts while facing the second-most shots in the league and made big saves all season ... Had a 1.14 GAA, third best in the league ... Won the team's Iron Woman of Character Award ... 2016: Played every minute of her 13 games for the Chicago Red Stars, helping the club to a third-place finish in the league and a playoff berth ... Named to the NWSL Second XI as she made 43 saves and led the league with six shutouts ... Had a GAA of 1.00 ... 2015: Played in 12 matches for the Boston Breakers (1,080 minutes) due to WNT commitments and made 65 saves, good for second in the league ... Finished the season tied for the NWSL all-time lead in saves with 205 ... On Nov. 22, she was traded to the Chicago Red Stars in exchange for defender Whitney Engen ... Boston also acquired a second-round pick (No. 17 overall) in the 2016 NWSL College Draft from the Red Stars, as well as the Red Stars' natural second-round pick in the 2017 draft while Chicago also received the Breakers' third-round pick (No. 22 overall) in the 2016 draft ... 2014: She was the 2014 NWSL Goalkeeper of the Year ... Played in and started all 24 games, one of only two Breakers to do so ... Logged a team-high 2,115 minutes, which also ranked her second in the league ... Set a NWSL record and team record with 106 saves ... Registered three shutouts and stopped six of the nine penalty shots she faced ... The six penalty kick saves were the most in NWSL history and a career high ... 2013: Started eight of the nine games she appeared in for the Breakers after joining the club as a free agent in May ... Finished with a 4-2-2 record with team-high two shutouts ... Joined after finishing her German Bundesliga season with FFC Turbine Potsdam ... It marked her second stint with the Breakers ... She was selected in the first round (11th overall) of the 2010 WPS Draft ... 2012: With FFC Turbine Potsdam for the 2012/13 Frauen Bundesliga season, she posted a 16-4-1 record with 10

ĿĿ

shutouts, helping the team earn a berth into the 2013-14 Champions League ... Potsdam finished second in the Bundesliga, four points back of champions VFL Wolfsburg ... In debut season with Potsdam (2011/12), Naeher went 13-2-2 with 11 shutouts in the league and Potsdam won the Bundesliga ... Made her debut on Sept. 28, 2011, coming on in the 64th minute of the team's 6-0 victory over Thor/KA of Iceland in the UEFA Women's Champions League ... Over two years at Potsdam, she had a 6-3-1 Champions League record with four shutouts ... 2011: Set a franchise record and led Women's Professional Soccer (WPS) with 99 saves for the Boston Breakers ... Finished with a 5-9-4 record with five shutouts ... 2010: In her rookie season of 2010, she started and played in all 18 games ... Logged 1,620 minutes ... 2010: In her rookie season of 2010, she started all 16 games she played in during the regular season, logging 1,379 minutes ... Faced 90 shots and made 69 saves ... Allowed 18 goals for a 1.17 goals against average ... Posted a record of 9-4-2 with three shutouts ... Played in one playoff game and made three saves in a loss to the Philadelphia Independence in the WPS Super Semifinal ... Youth Club – Played youth club soccer with Yankee United from U-12 through U-15, then switched to South Central for U-16 to U-19 where she won a state title ... Was a *Parade* All-American and two-time NSCAA Youth All-American.

College / High School – A three-time NSCAA All-American at Penn State ... Started and played 74 games for the Nittany Lions ... Finished with a career record of 50-19-5 and 24 shutouts ... Had a career 0.89 goals against average ... She was the Big Ten Tournament Defensive MVP in 2008 and the Big Ten Defensive Player of the Year in 2007 ... Was First-Team All-Big Ten selection in 2007 and 2008 ... Named to Big Ten All-Freshman Team in 2006 ... **High School** – Three-time All-State and three-time FAA All-Conference selection at Christian Heritage School, where she also was an honor roll student ... Scored more than 2,000 points in her career as a standout basketball player where she was the starting point guard.

Personal – Full name is Alyssa Michele Naeher ... Majored in Kinesiology ... Twin sister Amanda was a standout forward at Messiah College in Grantham, Pa., and one of the all-time leading scorers in NCAA Division III history, scoring well over 100 goals in her career ... Amanda also scored more than 2,000 points in high school basketball ... Younger sister Abigail attended Samford University and she and her husband Matt had their first child (Judah) on the night of the 2015 Women's World Cup Final ... Enjoys doing the crossword puzzle every morning with her coffee ... At the beginning of 2020, she completed the New York Times Sunday crossword without looking anything up, the first time she had done that ... Loves to talk walks and explore while on the road with the WNT ... Is a huge fan of the New England Patriots and all Boston teams ... Her all-time favorite TV show is "Friends" ... Ice cream is her guilty pleasure, especially mint chocolate chip.

KELLEY O'HARA'S BIO CONTINUED FROM PAGE 33

as she tallied in the semifinal against Germany, volleying home a cross from Carli Lloyd in the 84th minute to clinch the 2-0 victory ... Played 697 minutes in 17 matches in 2015, starting eight games, and also had two assists ... Helped the USA win its 10th Algarve Cup title in Portugal in March ... 2014: Played in 12 games, starting four over 529 minutes and surpassed 50 caps, becoming the 47th player in U.S. history to reach that mark ... Played in two matches, starting one, at the Concacaf Women's Championship to help the USA earn its Women's World Cup berth ... 2013: An ankle injury and subsequent surgery limited her to 561 minutes in just seven matches, but she started six ... 2012: Had a breakout year while playing left back for the first time at any level, playing in 26 games and starting 25, more than tripling her cap total from the previous two years ... Showed excellent attacking abilities down the flank and had five assists on the year, including one to Megan Rapinoe in the Olympic semifinal victory against Canada ... One of three players to play every minute of all six matches at the Olympics ... Played in three matches at the Concacaf Olympic Qualifying tournament in Canada, picking up three assists ... Those were her first three starts of her career at outside back ... 2011: Played in four matches, starting one, that coming against Canada in January at the Four Nations Tournament in China ... Was an alternate on the Women's World Cup Team but made the final squad due to an injury to Lindsay Tarpley and ended up playing in one game, coming on as a substitute in the USA's final group match against Sweden ... 2010: Earned her first three senior team caps, debuting against Mexico on March 28 in San Diego ... 2009: Called in to train with full U.S. Women's National Team in December after a stellar senior season at Stanford ... 2007: Earned first call-up to training camp with the full WNT in March ... Youth National Teams – Was a U.S. Soccer Young Female Athlete of the Year finalist in 2008 and 2009 ... Played for the U.S. U-23 Women's National Team in 2009 and for the U-21s in 2007 ... Ended her U-20 international career as one of the USA's all-time leading scorers at that level with 24 goals (tied for second with Lindsey Horan) in 35 U-20 caps ... Played in 12 international matches for the U-20s in 2008, scoring 10 goals, but was not selected for the World Cup team ... Played in five matches at the Concacaf U-20 Women's World Cup Qualifying Tournament, starting four, while tying for the team lead in scoring with six goals (which included a hat trick against Cuba) ... Played in 29 matches for the U-20s in 2006 leading into the Women's World Cup in Russia, scoring 18 goals, including two against the full U.S. Women's National Team and a hat trick against the Finland U-20s ... Played in four matches at the 2006 FIFA U-20 Women's World Cup, scoring two goals, including a huge score in the quarterfinal victory against Germany ... Also scored in a first-round win against DR Congo ... First call-up to the U-20 National Team in January of 2006 ... A member of the U.S. team that won the 2006 Concacaf U-20 Women's Qualifying Tournament in Mexico ... Played in four matches in Mexico, starting two, and scored one goal with two assists ... Played with U.S. U-17 Women's National Team in 2005, leading the team in scoring with 10 goals ... Played with the U.S. U-16s in 2004 and also was called into a

U-17 camp that year ... Scored in both matches for the U-17s against the Germany U-17s in late February of 2005 ... Also scored against Japan in 2005 and had five goals on a tour of Brazil in December of 2005 ... (First Appearance: March 28, 2010 vs. Mexico ... First Goal: June 30, 2015 vs. Germany.

Professional / Club - 2019: Due to injuries, she played just 242 minutes in just four matches for Utah Royals FC, starting two and had one assist but was still named to the NWSL Second XI ... 2018: On Dec. 29, 2017, she was traded to the newest NWSL club - Utah Royals FC ... Traded with midfielder Taylor Lytle and the No. 25 overall pick in the 2018 NWSL College Draft for forward Shea Groom, defender Christina Gibbons and the No. 4 overall selection in the 2018 NWSL College Draft ... O'Hara exited New Jersey as the No. 2 all-time goal-scorer in club history with 15 goals over five seasons, while also holding a team record 18 assists ... For the Royals, she suffered a major hamstring injury early in the season and ended up playing 513 minutes in eight matches ... She scored one goal, her first for Utah ... 2017: Playing at times in an attacking role for her club, she played 1,561 minutes in 18 games for Sky Blue FC, starting 17, and had four goals (two off penalty kicks) and three assists ... She was named the club's Defender of the Year ... 2016: Battled some injuries, but still played 1,033 minutes over 12 games for Sky Blue FC, starting 11 and scored one goal with two assists ... 2015: Played 989 minutes in 11 games for Sky Blue FC due to WNT commitments, but started them all in an attacking role, scoring three goals with five assists ... 2014: Started all 22 games in which she played for Sky Blue FC, totaling 1,917 minutes which was third on the team ... Playing on the flank or at forward, she scored seven goals with five assists and was the leading scorer on the team ... Fired 61 shots with 27 on goal ... 2013: Allocated to Sky Blue FC for the 2013 NWSL season and played 924 minutes in 12 games, starting 10, before an ankle injury ended her season ... Had three assists while helping Sky Blue get off to a fast start ... 2012: Signed with her home state Atlanta Beat for the 2012 Women's Professional Soccer season before the league folded ... 2011: Signed with the Boston Breakers for the 2011 WPS season after FC Gold Pride ceased operations ... Played 1,049 minutes for the Breakers, second-most WPS minutes for any WNT player, while playing in 13 matches and starting 11 ... Scored four goals, tied for second-most by a WNT player in WPS, and had one assist ... 2010: The first-round pick and third overall player taken by FC Gold Pride in the 2010 WPS Draft ... In 2010, she was one of the top rookies in the league, playing in 18 games while starting 16 and scored six goals with four assists ... Suffered a quad injury toward the end of the season that kept her from starting the WPS championship game, but came off the bench and played 24 minutes as Gold Pride won the championship, adding that trophy to the regular season title ... Was named as a WPS All- Star Game reserve ... Youth Club - Started with the Peachtree City Lazers in U-10 until U-12s, when she switched to the Lightning Soccer Club ... Moved back to the Lazers for U-17s where she finished her youth career ... Won Georgia state titles at U-13, U-14, U-15 and U-17 levels ... Won Regionals at U-14s and advanced to nationals, where they placed third.

College / High School - Named to the Starting XI for the Pac-12 All-Century Team in 2015 ... Finished her college career with 57 goals and 32 assists for 146 points, all Stanford records ... As a senior in 2009, she had one of the best seasons in Division I history, scoring 26 goals and tallying 13 assists, leading Stanford to an undefeated and untied regular season and into the NCAA title game ... In 2009, became the first Stanford player to win the Hermann Trophy ... She was the first Stanford player to be a finalist for the award since Julie Foudy in 1991 ... She led Stanford to its best season to date at 25-1-0 and to the only undefeated regular season in Pac-10 history ... With nine game-winning goals, O'Hara led a Stanford team that trailed or was tied in the second half 14 times during the season, but lost only the last of those matches ... O'Hara broke school records in both points and goals and led the nation in scoring ... She was named Pac-10 Player of the Year, First-Team All-Pac 10 and an NSCAA First-Team All-American ... She was also named the Soccer America Player of the Year and to the NCAA College Cup All-Tournament Team ... Was also an ESPN Academic All-American ... As a junior in 2008, she started 23 of the 24 matches she played, scoring 13 goals with 12 assists ... An NSCAA Second-Team All-American and First-Team All-West Region choice ... A Second-Team All-Pac-10 selection ... Stanford's only regular-season loss, to UCLA, came in a match O'Hara missed because of a concussion suffered in practice ... Scored dramatic tying goal against eventual national champion North Carolina in the 87th minute of a 1-1 draw ... Scored the winning goal on a spectacular half-volley at California and had the go-ahead scores in NCAA Tournament victories against Kansas (Nov. 16) and Rutgers (Nov. 21) ... As a sophomore in 2007, she started 18 of the 20 matches she played, scoring nine goals with five assists ... Named Second-Team NSCAA All-American ... A Hermann Trophy semifinalist ... Also named First-Team All-Pac-10 ... Was the team's leader in goals, points, game- winning goals (4) and shots (65) ... As a freshman in 2006, she started 14 of the 17 games she played, scoring nine goals with two assists, leading the team in points and goals ... Was an All-Pac-10 First-Team selection ... Named to the All-Pac-10 freshman team ... High School - Played four years on varsity for Starrs Mill High School, and was the team captain as a junior and senior ... Finished second in the Georgia state championships as a sophomore ... All-League, All-County and All-State all four years ... A Parade All-American as a junior and a senior ... Led the Panthers to the 5A state title in 2006, with 20 goals and 16 assists that season ... A two-year captain ... The 2006 Atlanta Journal-Constitution Player of the Year ... She was an NSCAA All-American and the 2006 Gatorade Georgia State Player of the Year.

Personal – Full name is Kelley Maureen O'Hara ... Majored in science, technology and society with a focus in environmental engineering ... Loves anything associated with Stanford ... Was in the Kappa Kappa Gamma sorority at Stanford ... Loves to surf ... Says she can listen to one song on repeat for days ... Her mom makes

the best cheesecake she's ever tasted ... Likes being a middle child with older sister Erin and younger brother Jerry ... Has a love of good food and enjoys cooking and baking, and would like to attend culinary school after she finishes playing ... Aspires to one day be on the Food Network ... Loves coffee, in particular "cortados" ... That said, she endeavors to eat healthy, regularly indulging in green smoothies and is known to prepare magnificent salads ... Dad was a fighter pilot in the Navy and brother is currently in the Navy ... Cherishes time spent at family dinners.

CHRISTEN PRESS' BIO CONTINUED FROM PAGE 34

were fourth best on the team she also had six assists, which was also her highest total in a calendar year ... Finished the year strong with seven goals in the final six games ... Played in all five games, starting one, to help the USA win the Concacaf Women's Olympic Qualifying Championship, scoring two goals with one assist ... Made her first Olympic Team and played in all four games, starting one ... Notched her third career hat trick in the second to last game of the season, scoring three times against Romania on Nov. 10 in San Jose, Calif., not far from Stanford University where she won the Hermann Trophy ... Scored against Costa Rica, Puerto Rico, Colombia, Thailand, Switzerland and Romania ... 2015: A member of the 2015 Women's World Cup champions in her first world championship tournament ... Played 180 minutes in four matches in the WWC, starting two ... Scored a huge goal in her first Women's World Cup match and start, tallying the winning goal in the 3-1 opening game victory against Australia in Winnipeg ... Played 1,159 minutes in 20 matches overall, starting 13, and scored in double-figures for the second year in a row, finding the net 10 times with three assists, good for second best on the team ... Scored her second career hat trick on Aug. 16 vs. Costa Rica in her 50th cap, becoming the 50th player to play 50 games for the USWNT ... Scored her third-career hat trick on Dec. 10 against Trinidad & Tobago in the seventh game of the Victory Tour ... Scored a world class goal after a lengthy dribbling run against in the 2015 Algarve Cup Final to help the USA win its 10th Algarve Cup ... In seven appearances on the Victory Tour, she scored eight goals with two assists ... 2014: Set a new career-high with the WNT in appearances with 23, which was tied for best on the team ... Nearly tripled her minutes on the field compared to her first year, making 14 starts and playing 1,322 minutes ... Scored a career-high 11 goals (third-best on the team), including her first four-goal game, which came against Argentina during the International Tournament de Brasilia ... Played in all five games at the 2014 Concacaf Women's Championship with two scores and one assist to help the USA earns its Women's World Cup berth ... 2013: Earned her first 12 caps while starting five games and scoring eight goals, third most on the team ... Played 554 minutes and averaged a goal for 69 minutes she was on the field ... Also had two assists ... No American player scored more goals for club and country in 2013 as she found the net a total of 45 times, including 23 in the Damallsvenskan ... Scored twice in her debut on Feb. 8 against Scotland in Jacksonville, Fla., as she made her first start ... Was the 17th U.S. player to score her in debut ... Also scored in her second and fourth games to become just the fifth USWNT player to score at least four goals in her first four matches ... Also had a two-goal game against the Netherlands on April 9 in The Hague ... 2012: Trained with the full U.S. team for the first time in April of 2012 in Bradenton, Fla. ... Also traveled and trained with the U.S. team for two matches in Sweden in June ... Named as an alternate to the 2012 Olympic Team without previously earning a cap and traveled with the squad to the U.K. ... Youth National Teams - Attended training camp with the U-23s in October of 2011 ... In July of 2010, she scored three times in three matches for the U.S. Under-23 Women's National Team, including in a 1-0 defeat of Sweden, as the U.S. won the Four Nations Tournament in England ... Traveled to Germany with the U.S. U-23s for a three-match tour in May of 2010 and started both matches which ended as 2-2 draws against Germany and South Korea ... Also played for the U.S. U-23s in 2009 and scored against an Irish select side during a U-23 two-match tour of Ireland and Northern Ireland ... Finished her U-23 career with five caps and three goals ... Was a member of U.S. U-20 player pool in 2008 ... First Appearance: Feb. 9, 2013, vs. Scotland ... First Goal: Feb. 9, 2013, vs. Scotland (two goals).

Professional / Club - 2019: Had one of the top club seasons for World Cup Team players, starting all 14 matches she played for the Utah Royals, spanning 1,255 minutes while scoring eight goals with two assists ... She was named to the NWSL Best IX ... The goals moved her into fifth place on the NWSL all-time goals list with 45 ... Was sixth in the NWSL in shots (55) and shots on goal (26) despite playing in just 14 games ... Was named NWSL Player of the Month for August ... 2018: On January 19, Press was acquired by the Houston Dash in a three-way trade ... Houston traded midfielder Carli Lloyd and forward Janine Beckie, and the #6 and #24 overall picks in the 2018 NWSL College Draft to Chicago Red Stars for Press, an international roster spot and the #7 overall pick in the 2018 NWSL College Draft (The Chicago Red Stars then traded Lloyd, Beckie and forward Jen Hoy, the #6 and #13 overall picks in the 2018 NWSL College Draft to Sky Blue FC for Sam Kerr and Nikki Stanton and the #15 overall pick in the 2018 NWSL College Draft) ... Press opted not to play for Houston and returned to Sweden's Damallsvenskan to play for her old club, Koppersberg/Goteborg ... She played eight matches during her second stint in Sweden, scoring four goals, before returning to the NWSL in late June via a three-team trade ... The trade began with the Chicago Red Stars sending forward Sofia Huerta and defender Taylor Comeau to the Houston Dash for the rights to Press and a conditional first-round pick in the 2020 NWSL College Draft ... Chicago then traded Press' rights and defender Samantha Johnson to Utah for defender Brooke Elby and five draft picks: two first-round 2019 draft picks (including the No.1 overall pick, which Utah received when it joined the league), conditional first and second round draft picks in 2020 and a conditional first-round 2021 pick ... Press played 975 minutes in 11 games for the Royals, scoring two goals with two assists ... She took 41 shots in those games, which was 19th in the NWSL despite playing less than

half the league games ... 2017: Had a banner season for the Chicago Red Stars, scoring 11 goals which was fourth-best in the NWSL ... Was a finalist for MVP while captaining the squad and scoring five game-winning goals ... Started 22 of the 23 games she played spanning 1,997 minutes ... Four of her goals were penalty kicks ... Also had four assists ... Was second in the league in shots on goal with 49 and third in overall shots with 84 ... Named to the NWSL Best XI for the third consecutive year (was on the Second XI in 2014) ... 2016: Had a highly productive season for the Chicago Red Stars, scoring eight goals in 14 games (while playing every minute of those matches) to lead the team and was named to the NWSL Best XI ... Helped lead Chicago to a third-place finish in the league and into the playoff semifinal where she scored her team's lone goal in a 2-1 loss to the Washington Spirit ... Was a team captain for the Red Stars ... 2015: Averaged almost a goal a game in limited action due to the WNT commitments, scoring 10 goals in just 11 appearances, which earned her a spot on the NWSL Best XI ... Also had two assists while playing 931 minutes and finished 8th in the league in shots with 50 despite playing just 11 games ... Helped spur Chicago to a second-place finish in the league and a spot in the playoff semifinal ... Was a finalist for the NWSL MVP award ... 2014: In 2014, she played the first half of the Damallsvenskan season in Sweden's premier women's soccer league ... It was her third and final campaign in Sweden and she helped Tyresö FF to the Champions League Final, where it fell 4-3 to Wolfsburg of Germany ... She set up one of the goals in the Champions League Final ... In her final game in Sweden, Tyresö FF beat eventual league champion FC Rosengård 2-1 and she scored both goals ... In the semifinal series of the Champions League against Birmingham of England, she helped Tyresö FF to a 3-0 aggregate victory (0-0 in England, 3-0 at home), scoring two of the goals and assisting on the other to Marta ... In the quarterfinal series against Neulengbach of Austria, Tyresö FF won 8-0 on aggregate (8-0 at home, 0-0 away) as she scored three goals and had three assists ... Joined the Chicago Red Stars of the NWSL for the second half of 2014 season after completing her time in Sweden that ended with a Champions League Final appearance and the victory against FC Rosengård ... Helped the Red Stars to the brink of the playoffs and the team finished with a 9-8-7 record ... Despite only playing and starting in 12 matches for the Red Stars, Press led the team with six goals, while playing every minute of every match she appeared in ... She was named to the NWSL Best XI Second Team ... 2013: Signed with Stockholm-based Tyresö FF for her second season in Damallsvenskan, and became the first American to lead the league in scoring, winning the Golden Boot by finding the net 23 times in 20 games, all starts ... Also scored nine goals in the Swedish Cup, once in the Swedish Super Cup and four goals in the UEFA Champions League to help Tyresö to two-leg victories over Paris Saint-Germain (Round of 32) and Danish club Fortuna (Round of 16) ... She scored both goals in 2-1 victories in each of the first legs of the two series'... 2012: Played her first season in Damallsvenskan with Göteborg FC and finished second in the league in scoring with 17 goals ... Helped Göteborg win the Swedish Cup in overtime, 2-1, against 2012 league champions and her future club, Tyresö while scoring one goal and assisting on the other ... Played in 34 games (21 Damallsvenskan, six Champions League, one Supercup, and six Swedish Cup), starting 33 ... Scored 25 goals in all competitions (17 Damallsvenskan, three in the Champions League and five in the Swedish Cup) ... 2011: Selected with the No. 4 pick in the Women's Professional Soccer Draft by the Washington Freedom which transitioned to the magicJack based in Boca Raton, Fla. ... Played in 17 matches for magicJack spanning 1,173 minutes and scored eight goals, which included a hat trick against the Boston Breakers, and was named the league's Rookie of the Year ... 2009: Helped the Pali Blues to the W-League championship in the summer of 2009 ... Youth Club - Played club for the Slammers FC of Newport Beach, Calif. ... Won the Golden Boot for most goals scored in the USYSA National Championship tournament ... Her team won U-14 and U-16 national titles and were finalists as U-18s and U-19s.

College / High School - Named to the Starting XI on the Pac-12 All-Century Team in 2015 ... Had a brilliant college career at Stanford from 2007-10, breaking school records for career points (183), goals (71), assists (41) and shots (500) ... Set single-season school records for shots (180) and game-winning goals (10), and tied the mark for goals (26) ... In 2010, she became the second consecutive Stanford player to win the MAC Hermann Trophy, college soccer's most prestigious award ... She received Pac-10 First or Second-Team honors all four years ... Stanford had a 67-0-1 record when Press had a goal or assist during her collegiate career ... Is the Cardinal's all-time scorer in NCAA Tournament play with 13 goals ... As a senior in 2010 she not only won the MAC Hermann Trophy as the nation's best player, but also won national player of the year awards from Soccer America and Top Drawer Soccer ... Was named the Pac-10 Conference Player of the Year and earned NSCAA First-Team All-America honors for the first time ... Was also a Soccer America MVPs First-Team selection for the second time ... Named to the NCAA College Cup All-Tournament team for the third consecutive season ... Named NSCAA All-Pacific Region First-Team ... An All-Pac-10 First-Team selection for the second time ... Was the national leader in goals (26) and points (60) while helping the Cardinal reach the College Cup final while compiling a 23-1-2 record ... Her 26 goals tied the school's single-season scoring record, set in 2009 by Kelley O'Hara ... Led Stanford to its second consecutive perfect conference season, sending the team to its third consecutive College Cup ... Scored her first collegiate hat trick in a 6-1 victory over Utah in Santa Clara on Sept. 17 ... Had either a goal or assist over a stretch of 18 consecutive matches ... Scored or assisted in 20 of Stanford's 26 matches ... Had seven multi-goal matches in 2010 ... Scored on a curving left-footed shot in the 32nd minute to give Stanford its final lead against North Carolina (Aug. 27) in a 2-2 draw ... Broke the Stanford career scoring record on an unassisted 20-yarder in the 59th minute against USC (Oct. 8), breaking Sarah Rafanelli's mark of 59 that had stood since 1993 ... Scored twice in a 2-0 victory over visiting Oregon State - the first on a full volley - to decide the Pac-10 title (Nov. 5) ... Scored twice in a 3-0 NCAA third-round victory in the rain against visiting UCLA (Nov. 19) ... Had a school-record 10 game-winning goals ... As a junior in 2009 she scored a golden goal on a screaming 24-yarder in the 94th

minute against UCLA in the NCAA College Cup semifinal in chilly and windy conditions in College Station, Texas, to give Stanford a 2-1 victory ... Had the second-highest scoring season in Stanford history to date, with 21 goals and 16 assists for 58 points ... Tied for the national lead in assists ... Top Drawer Soccer's National Co-Player of the Year with O'Hara ... Combined with O'Hara on 19 goals ... Press and O'Hara scored 47 of Stanford's 80 goals and combined for 123 points, the most for a tandem in the country since 2005 ... Had seven game-winning goals ... Received her first All-America honor by being named to the NSCAA Second-Team ... Named to Soccer America's MVPs First-Team ... Named to the NCAA College Cup All-Tournament team for the second consecutive season ... Scored the fastest goal in Stanford history, only 23 seconds into Stanford's 2-0 victory over BYU (Nov. 14) in the second round of the NCAA Tournament ... Named NSCAA All-Pacific Region First-Team and All-Pac-10 First-Team ... As a sophomore in 2008, she had 16 goals and 11 assists (43 points), the second-highest single-season point total in school history at the time ... Named Second-Team All-West Region and Second-Team All-Pac-10 ... Only Stanford player named to the College Cup All-Tournament team ... Had a goal or an assist in 19 matches ... As a freshman in 2007 she was the Pac-10 Freshman of the Year, Second-Team All-Pac-10 and was named to the Pac-10 All-Freshman team ... Started in 18 of 21 appearances ... Led the team in assists (6) and was second in goals (8), points (22) and shots (60) ... High School – A 2007 graduate of Chadwick School in Palos Verdes Peninsula, Calif. ... A 2006 NSCAA High School All-American and a Parade All-American ... Was a two-year team captain and four-year starter ... Led Dolphins to two Southern Section Division IV titles ... Scored 128 high school goals, including a school-record 38 as a junior ... A two-time Southern Section Division IV Offensive Player of the Year ... A four-time Prep League Offensive MVP ... Also won letters in track and tennis.

Personal – Full name is Christen Annemarie Press ... Double-majored in Communication and Psychology and minored in Spanish ... As a senior at Stanford, she was named to the ESPN Academic All-America First-Team ... Selected as the Pac-10's Scholar-Athlete of the Year for women's soccer and named to the Pac-10 All-Academic First-Team ... As a junior, she was a Pac-10 All-Academic Second-Team Selection ... As a sophomore she was Second Team All-Academic Pac-10 ... Father played football for Dartmouth ... Wrote a well-read and well-received blog for SoccerAmerica.com and for her own website at footballschristenpress. blogspot.com ... Has done freelance writing for several magazines ... The middle of three daughters and says "we are like Alvin and the Chipmunks" ... Loves the ocean and sunshine ... When at home, most days she can be found hiking or playing with her two dogs ... Lived in Madrid for three months during the winter quarter of her junior year – where she took classes only in Spanish – and taught English to Spanish-speaking kindergarten-aged children ... At one time, she was almost fluent in Spanish ... Enjoys the sweeter things in life, especially chocolate ... She is a daily meditator and active yogi ... Says she "loves to learn" ... In 2019, Press along with fellow teammates Megan Rapinoe, Tobin Heath and Meghan Klingenberg started an impact-first, global lifestyle company called re—inc with the mission to boldly reimagine the status quo while championing equity, creativity, progress and art ... She is the CEO of re—inc.

MALLORY PUGH'S BIO CONTINUED FROM PAGE 35

Jill Ellis for the USA's January training camp, eventually making the roster for the Concacaf Women's Olympic Qualifying Championship where she played in all five games, starting three, and picked up three assists, two on goals by Tobin Heath in the semifinal and championship game ... She earned her second cap with the WNT on Feb. 10, coming on for Crystal Dunn in the 68th minute against Costa Rica in her first Olympic qualifying match and thus became the youngest female player in WNT history to play in an Olympic Qualifying match at 17 years, 9 months and 12 days old ... At her first Olympics Games, and as the youngest player on the roster, she played in three games while starting two, and scored off the bench against Colombia on Aug. 9, becoming the youngest American ever to play and score in the Olympic Games ... She turned 18 on April 29, 2016, and is fifth all-time for most U.S. caps before the age of 18 (11), third for most goals before the age of 18 (2), fourth in most starts before the age of 18 (7) and first for most assists before the age of 18 (5) ... Also scored against Colombia and Costa Rica in friendly matches ... Youth National Teams - The captain of the U.S. team at the 2016 FIFA U-20 Women's World Cup in Papua New Guinea, she played almost every minute of the six games and scored two goals ... Led the USA to first place in the group, a berth in the semifinal and an eventual fourth-place finish ... She was the Golden Ball winner (Best Player) and Golden Boot winner (Most Goals Scored) at the 2015 Concacaf U-20 Women's Championship in Honduras after leading the U.S. with seven goals and helping it win the regional title and qualify for the U-20 World Cup ... Is age-eligible for 2018 FIFA U-20 Women's World Cup ... Had 19 goals in 29 U-20 international caps ... A key player on the U.S. Under-17 Women's National Team in 2013 and 2014 and was the leading scorer at the 2013 Concacaf U-17 Women's Championship with five goals and three assists, but the USA fell in a penalty kick shoot-out in the semifinal and did not qualify for the 2014 FIFA U-17 Women's World Cup ... At the qualifying tournament, she scored twice against Trinidad &Tobago and Jamaica and once against Canada ... Finished her U-17 career with 15 international goals in 12 caps ... Scored the game-winning goal in a 2-1 victory against Japan in her final U-17 international match in February of 2014 as the USA defeated the team that would go on to win the 2014 FIFA U-17 Women's World Cup ... Following the end of the U-17 cycle in early 2014, she got a call-up to the U-20s in February and immediately established herself as an impact player and was the youngest player on the USA's 2014 FIFA U-20 Women's World Cup Team ... In her first camp with the U-20s, she scored two goals and added an assist in two games vs. China PR ... At the U-20 World Cup in Canada, she started all four games, playing 298 minutes, despite a bad ankle injury suffered against Brazil ... Part of the U.S. U-15 GNT

program in 2012, but missed part of the year due to a broken femur ... Attended two U.S. Soccer U-14 I.D. camps in 2011 and one in 2012 ... First appearance: Jan. 23, 2016 vs. Republic of Ireland ... First goal: Jan. 23, 2016 vs. Republic of Ireland.

Professional / Club - 2020: On January 16, she was traded to Sky Blue FC for four Draft picks, with the Washington Spirit receiving the fourth overall pick in 2020 Draft as well as the 13th and 17th picks in the second round of the 2020 draft, and a first-round pick in the 2021 Draft ... 2019: Started all nine games she played for the Washington Spirit, playing 765 minutes while scoring two goals with two assists ... 2018: Missed part of the season with a knee injury suffered in NWSL play against the Houston Dash, but still played 1,082 minutes for the Washington Spirit over 15 matches while scoring two goals with one assist ... 2017: On May 13, the Washington Spirit acquired Pugh by using its number one spot in the NWSL Distribution Ranking Order ... She missed the first five games of the season before she turned professional, but made her NWSL debut on May 20 against Kansas City, coming off the bench to play 36 minutes ... Missed a few games due to injury, but still ended up playing 1,203 minutes over 16 matches, starting 13, and led the team in scoring with six goals, along with one assist ... Scored her first professional goal on June 2 against the Houston Dash, making her at the time the youngest scorer in NWSL history at 19 years, 1 month and 4 days ... Had her first career brace on July 8 against the Orlando Pride ... She scored her first NWSL game-winner on Sept. 10 in a dramatic second-half comeback win against Sky Blue FC and finished the season with another two-goal performance at home on Sept. 30 vs. Seattle ... Youth Club: Since U-14s she played with Real Colorado ... She played U-11 through U-13 with Real Colorado National ... She played U-7 through U-10 with the Red Devils and started playing soccer at the U-5 and U-6 level with the Dynamos ... Helped Real Colorado to U-16 State and Regional titles and was runner-up at Nationals ... Was named MVP of the Regional tournament ... Helped her club earn a berth to the 2014 ECNL Finals ... In 2013, her team was ECNL Finalists ... In 2011, Real was the Colorado state champion and won its ECNL Division ... In 2010, she helped Real to the Colorado state title.

College / High School – The consensus top recruit in the nation for her class, she attended UCLA in the Winter Quarter of 2016 before deciding to turn professional and never played in a college match ... Delayed enrollment to play in the 2016 FIFA U-20 Women's World Cup ... **High School** – Attended Mountain Vista High School she graduated in June 2016 ... Was named the 2014-15 National Girls High School Soccer Player of the Year ... She was the 2015 NSCAA Youth Girls National Player of the Year ... She was the 2015 NSCAA Youth Girls National Player of the Year ... She was the Colorado Sports Hall of Fame 2015 High School Female Athlete of the Year ... The 2014 NSCAA Youth Girls National Player of the Year ... As a junior she scored 24 goals and 12 assists in 18 games for Mountain Vista, helping the team to the semifinals of the 5A state championship... As sophomore, she missed more than half her high school games due to National Team commitments, but helped the Golden Eagles to the Colorado 5A semifinals ... Named to the All-Colorado Team as a freshman and helped her team to the 5A title ... Was the MVHS Offensive MVP ... A 2013 NSCAA Youth All-American ... Was a *Sports Illustrated* Kid of the Year Top-5 finalist.

Personal – Full name is Mallory Diane Pugh ... Nickname is Mal... Has taken a liking to crossword puzzles, says she finds it peaceful ... Has been a TOPS Soccer Volunteer ... Has also volunteered at a local Children's Hospital and at the Tennyson Center which assists at-risk children ... Doing her best to improve her diet and trying to cut back on ice cream ... She is from Colorado, but likes to play beach volleyball and hang out at the beach if she happens to be near one ... Hates driving in the snow ... Loves clothes and fashion ... Her sister Bri played soccer for the University of Oregon and played a bit with the U.S. Under-23 WNT ... Loves to spoil her niece Marley ... Dad Horace ran track in high school and college, where he was an All-American at Western State in Colorado ... Mom Karen ran cross country in high school and now runs, bikes, swims and does yoga ... Has become a big fan of sushi, but will also devour ice cream and macaroons ... Favorite animal is an elephant, and says they are "magnificent creatures" ... Favorite show is The Office ... List her soccer crush as Neymar ... Loves both the mountains and the beach ... Loves rap and R&B but listens to all types of music.

MEGAN RAPINOE'S BIO CONTINUED FROM PAGE 36

was named The FIFA Best Women's Player of the Year, becoming the fourth American to earn FIFA's highest honor ... She also became the first American to win France Football's prestigious Ballon d'Or and was named the *Sports Illustrated* Sportsperson of the Year, gracing the cover in December ... She was also named the Women's Sports Foundation Sportswoman of the Year and was one of the *Glamour Magazine* Women of the Year ... She played in five games at the World Cup, sitting out the Group F match vs. Chile and missed the semifinal with a minor injury, but ended up playing 428 minutes in France ... Dealt with some injuries at the end of the year, and only played in two matches after the World Cup (but had three assists over those games) ... Still started 14 of the 15 total matches she played spanning 1,075 minutes ... Scored nine total goals and had seven assists, good for second on the team in 2019 in both categories The nine goals were the most she has ever scored in a calendar year ... Aside from her World Cup goals, she also scored vs. Japan and England at the SheBelieves Cup and Australia in April, after which she debuted her arms-spread celebration which would become iconic during the summer ... **2018**. Rapinoe's creative and dynamic flank play was one of the keys to the USA's success in 2018, as was her leadership in a year in which she captained the team on several occasions She was consistently dangerous with her goal-scoring and in setting up her teammates as she led the USA in assists with 12, tied for her career-high in a calendar year ... Seven of Rapinoe's assists



were on Alex Morgan goals ... She started all 17 matches she played, logging 1,214 minutes (good for sixth on the team) and had seven goals ... Her combined goals and assists (19) were highest on the U.S. team for any player besides Morgan (21) ... She scored some important goals for the USA in 2018, tallying the gamewinner in the 1-0 win against Germany in the SheBelieves Cup and also sent in the cross that England bundled into its own net for a 1-0 win the same tournament ... She scored against Mexico in two different games, in a 2-1 win vs. China PR and against Japan in the Tournament of Nations ... She also scored against Jamaica in the Concacaf Women's Championship semifinal ... She played in four matches during World Cup qualifying. scoring three goals with three assists to help the USA qualify for the 2019 FIFA Women's World Cup in France ... Named to the Concacaf Women's Championship Best XI ... Rapinoe was one of 10 finalists for the 2018 FIFA Women's World Player of the Year and finished fourth in the voting, just one percentage point out of third ... She won the 2018 ESPY for Best NWSL player in the first year the ESPYs honored a Best NWSL Player ... Rapinoe was also a nominee for the first France Football Women's Ballon d'Or ... 2017: Played 648 minutes in 12 matches, starting eight ... Had three goals and five assists, all coming over the final nine games of the year, and starting with the Tournament of Nations ... In the epic 4-3 win vs. Brazil in the second game of the Tournament of Nations, she scored the goal that equalized the match at 3-3, had two assists and played a part in the game-winning goal sequence ... Also scored a world class goal against Japan to open the scoring in the Tournament of Nations finale and had a goal vs. Korea Republic ... One of her assists was off a corner kick to Julie Ertz on the first goal of the year-ending 3-1 win vs. Canada ... 2016: Played in four games, starting one, after making an impressive and expedient comeback from ACL surgery ... Recovered in time to get named to the Olympic Team, her second, and played in two games in Brazil, starting one ... Made her first start since her injury against Colombia on Aug. 9 in Manaus, Brazil ... 2015: A member 2015 FIFA Women's World Cup champions, she played 462 minutes while starting six games (missing the quarterfinal vs. China PR due to yellow card suspension) ... Got the USA off to a rousing start, scoring twice in the 3-1 opening game win against Australia, including the clinching goal after a long run dribbling run ... Also had two crucial assists in the tournament, the first off a corner kick on Abby Wambach's game-winning goal against Nigeria to win Group A, and the second on the opening goal of the Women's World Cup Final ... Named to the FIFA Women's World Cup All-Star Team and was on the shortlist for the FIFA Women's World Player of the Year ... Played 983 minutes in 17 games, starting 14, and scored two goals with nine assists on the year, which were the second most in a calendar year in her WNT career ... Earned her 100th cap on April 4 against New Zealand in the USA's 4-0 win in St. Louis, becoming the 31st woman in WNT history to achieve the century mark ... Provided the assist on Lori Chalupny's goal during the win against New Zealand, the 30th assist of her career and became the 13th U.S. player to record 30 goals and 30 assists ... Made her first start of the year at the Algarve Cup and played in two more games during the tournament to help the USA to its 10th tournament title after missing the opening matches against France on Feb. 8 and England on Feb. 13 with a knee injury suffered during January camp ... 2014: Played in 21 games for the USA, starting 16 and logging in 1,253 minutes ... Scored six goals and had seven assists ... Scored against Switzerland, Mexico, China and Denmark in the Algarve Cup; against Guatemala in the Concacaf Women's Championship, and against Brazil in the Brasilia International Tournament to close out the year ... Helped the U.S. win the 2014 Concacaf Women's Championship and book its ticket to the 2015 FIFA World Cup ... Was one of four players to play and start all five matches of the tournament ... 2013: Played 614 minutes in just seven games, mostly due to club commitments in France, but still scored four goals with three assists ... Scored against Scotland, China, Germany and New Zealand ... Assisted, off a corner kick, on Abby Wambach's 159th career goal that broke Mia Hamm's world all-time international scoring record on June 20 against Korea Republic at Red Bull Arena ... In 2013 she became the 34th player in USWNT history to play 75 or more matches ... 2012: Had her best year to date for the USWNT, playing 1,649 minutes in 29 games while starting 20, the highest yearly totals of her career ... Scored eight goals with 12 assists, also career highs ... Her 12 assists were third highest on the team ... Started all six games of the 2012 Olympics, her first Olympic tournament, while scoring three goals with four assists ... Her four assists at the Olympics were tied for tops on the team ... One of her assists came on Carli Lloyd's game-winning goal in the 2-1 Olympic gold medal game victory against Japan ... Scored the game-winning goal against Colombia in group play and also scored two spectacular goals against Canada in the Olympic semifinal, twice drawing the USA even in a match it would win 4-3 in the final minute of extra time of overtime ... Her first goal against Canada came directly off a corner kick and the second was a brilliant strike from outside the penalty area ... Played in four games at Concacaf Olympic Qualifying, starting one and had one goal and one assist ... Was on the short list for the FIFA Women's World Player of the Year and finished 10th in the final voting ... 2011: Played in 18 games, starting 13, and scored three goals with five assists over her 1,085 minutes ... Was a starter for most of the year, but became a reserve just before the Women's World Cup, where she played her role extremely well coming off the bench, getting one goal with three assists ... Played in all six games in the World Cup, starting the group match against Sweden and the World Cup Final ... Her three assists came in the final three games of the World Cup, crossing the ball that was famously headed home by Abby in the quarterfinal against Brazil, setting up Alex Morgan's game-clinching goal in the semifinal victory against France and Morgan's score in the World Cup Final against Japan ... Also scored against England and Japan during the year ... 2010: Recovered from illness to work her way back into the U.S. lineup, starting eight of the 10 games she played ... Scored four goals with two assists, one of which came in the second leg of the Women's World Cup playoff series against Italy that set up Amy Rodriguez's gamewinning goal ... Started both games in the playoff series ... Scored against Sweden and China, and twice against Guatemala at the Concacaf Women's World Cup Qualifying tournament, in which she played three games ... 2009: Made a big impact in her return to the WNT for the first time in two years, playing in seven games and starting six while scoring two goals with one assist ... Scored against Norway in the Algarve Cup in a 1-0 victory and also added a goal against Canada in Toronto ... **2007-08**: Did not play for the USA as she recovered from two ACL injuries ... **2006**: Trained with team at 2006 Residency Training Camp in Carson, Calif. ... Came into training with the USA early in 2006 and played in four matches, scoring her first two career goals against Chinese Taipei on Oct. 1, but returned to her college team and suffered an ACL injury just four days later ... **Youth National Teams** – Was one of the standout players on the U.S. team that finished third at the 2004 FIFA U-19 Women's World Championship in Thailand ... She had an excellent tournament, scoring three goals, tied for the team lead, including one in the third-place match victory against Brazil ... Ended her U-19 international career with 21 caps and nine goals ... First camp with the U-19 WNT was in January of 2003 in Chula Vista, Calif. ... Played in three matches at the 2004 Concacaf U-19 Qualifying tournament, scoring three goals ... Scored her first goal with the U-19s on European tour to Netherlands and Germany in July of 2003 ... Played with the U-19s on European tour to Netherlands and Germany in July of 2003 ... Played with the U-16s to France and Houston ... **First Appearance:** July 23, 2006, vs. Ireland ... **First Goal:** Oct. 1, 2006, vs. Chinese Taipei (two goals).

Professional / Club - 2019: Due to injuries, she played in just five games for Reign FC, starting four, as the club finished fourth and earned a playoff berth ... Played all 120 minutes in the semifinal ... Was named to the NWSL Second XI ... 2018: Rapinoe was a finalist for NWSL MVP in a year that saw her play 1,315 minutes over 16 games for the Seattle Reign as they finished third in the league and earned a semifinal playoff berth ... She scored seven goals (tied for 10th in the league) and had six assists (tied for fourth) and was named to the NWSL Best XI ... She was the Offensive MVP for the Reign, the leading scorer and the MVP ... 2017: Had a banner bounce-back season with the Seattle Reign, and was leading the league in scoring before a knee injury sidelined her for a few games ... Finished third in the league in goals with 12 along with one assist ... Despite the knee surgery, she still started 17 of 18 games, playing 1,522 minutes ... Was an MVP finalist and named to the NWSL Second XI ... Scored four game-winners ... Three of those goals came in an epic 5-4 win against Sky Blue FC in which the New Jersey club erased a 4-0 deficit before Rapinoe bagged the game-winner in the 87th minute ... Was fourth in the league in both shots on goal (29) and total shots (56) ... She was named the club's Offensive Player of the Year ... 2016: Played in five games for the Seattle Reign, starting two, all after the Olympics, and scored one goal with one assist ... Played 204 minutes in her return to club after her knee injury ... 2015: Started 10 matches for the Seattle Reign due to WNT commitments, but had an excellent year in helping her club win the regular season league title by scoring five goals with five assists over 824 minutes ... Was named to the NWSL Second XI ... Scored a goal and had an assist in the 3-0 playoff semifinal win against the Washington Spirit ... Scored a hat trick on April 12 against the WNY Flash, one of three scored in the league during the season ... 2014: Despite only playing nine games for the Reign, she scored four goals and recorded one assist as Seattle went on to win the NWSL regular season title with a 16-2-6 overall record ... Scored the sole goal for the Reign in the 86th minute of the 2-1 loss to FC Kansas City in the NSWL Championship Game ... 2013: Signed with two-time European Champions League winners Lyon for the second half of the French league season and played in six games while scoring twice ... Played in five UEFA Champions League matches for Lyon, scoring two goals, against Rosengård and Juvisy ... Helped Lyon reach the 2013 UEFA Women's Champions League Final where she started and played 46 minutes as her team fell 2-1 to German club Wolfsburg ... Allocated to the Seattle Reign for the inaugural NWSL season but did not ioin the team until late June after the end of her French season with Lyon ... Ended up playing 1,023 minutes in 12 games, starting 11 and scored five goals with one assist ... Her impact on the Reign was such that despite playing only half the season, she was named to the NWSL Second XI ... Finished second in the NWSL in shots with 65 and shots on goal (27) despite playing at least six games less than the other leaders ... 2011: Signed with the Philadelphia Independence for the 2011 WPS season after the Chicago Red Stars ceased operations but was traded to magicJack in exchange for cash considerations on June 22 during the Women's World Cup ... Ended up playing 10 WPS matches, starting six, with two goals and two assists over 641 minutes ... Played all 90 minutes of magicJack's two playoff matches, scoring in the quarterfinal victory against Boston ... 2010: Struggled with illness and fitness, but played in 20 games, starting 19 and scoring one goal on the last touch of the last game of the season ... 2009: Taken second overall in the first round of the 2009 WPS College Draft by the Chicago Red Stars ... Started 17 of the 18 games she played for the Red Stars, scoring two goals with three assists ... Was named as a WPS First-Team All-Star ... Youth Club - She played with the Mavericks from U-12 to U-14, then played with Elk Grove United until she went to college ... Won State and Regional Champions with Elk Grove United in 2003 ... National runner-up in 2003.

College / High School – Played just three full seasons at Portland as her junior year was cut short after two matches due to an ACL injury ... Had one more season of college eligibility remaining, but opted to enter the WPS draft ... As a senior in 2008, she started all 22 games for the Pilots and was named a *Soccer America* First-Team All-American and an NSCAA Second Team All-American ... Voted the WCC Player of the Year and was All-WCC First Team ... She led the team and the WCC in assists (13) ... Also became the eighth player in school history to get 30 goals and 25 assists in a career ... Her 88 career points (30 goals, 28 assists) are 10th-best in school history despite playing just 60 total games due to injuries ... As a junior in 2007, she appeared in just two matches off the bench early in the year before suffering season-ending knee injury for the second consecutive season ... Was granted a medical hardship waiver by the NCAA, but never used it ... As a sophomore in 2006, she was among the nation's leading scorers with 10 goals and two assists in 11 matches

5(1)

before suffering a season-ending knee injury against Washington State on Oct. 5 ... She joined Tiffeny Milbrett and Shannon MacMillan as the only Pilots to score 25 goals and 15 assists in just two years ... In 2005 as a freshman, she helped the Pilots to an undefeated season and the NCAA championship. ... She was an NSCAA First-Team All-American and was on the *Soccer America* First Team Freshman All-American list ... She made the College Cup All-Tournament Team and was the WCC Freshman of the Year ... An All-WCC First Team and All-WCC Freshman Team selection ... She played and started all 25 games as an attacking midfielder, scoring 15 goals and adding 13 assists for 43 points ... Also recorded seven game-winning goals ... Did not play college soccer in what would have been her freshman season in order to play in the 2004 FIFA U-19 Women's World Cup in Thailand ... **High School** – Did not play high school soccer, opting for club instead ... *Parade* and NSCAA All-American as a junior and senior ... A McDonald's All-American in 2004.

Personal - Full name is Megan Anna Rapinoe ... Nickname is Pinoe ... She is an advocate for equality and human rights organizations including LGBTQ, Human Rights Campaign and LA Gay and Lesbian Center and is part of their mission of equality for all people ... Named by the BBC as one of the 100 Most Inspiring Women of 2019 ... Enjoys playing guitar, the beach, coffee, music, shopping and trying new restaurants ... Majored in sociology with a minor in political science ... Has a twin sister, Rachael, who also played soccer at Portland ... Is the youngest of six children ... Prefers living in a city ... Lists The Shawshank Redemption as one of her favorite movies ... Competed in track as a freshman and sophomore, and basketball as freshman, sophomore and senior in high school ... Was on the honor roll every semester of high school ... Enjoys traveling ... Her favorite cities are Sydney, London, San Francisco, Phuket, Thailand, Chicago, Boston, Seattle, and Portland ... Her hometown of Redding, California, recognizes Sept. 10 as Megan Rapinoe Day ... She cannot travel without a scarf, her computer, iPhone and toothbrush ... Some of her favorite musical artists are Florence and the Machine. Black Keys, Drake, Frank Ocean, Leon Bridges, Sam Cooke and Bonnie Raitt ... She is the co-founder/co-owner of The Rapinoe Brand, a business she owns with her twin sister Rachael ... She is an Ambassador of www.streetfootballworld.org and a member of Common Goal, an organization that works with players who donate 1% of their salaries for "soccer for good" projects around the world ... The company's mission is to "Inspire and celebrate the physical and emotional exploration of what it means to Be Your Best You" ... In 2019, Rapinoe along with fellow teammates Christen Press, Tobin Heath and Meghan Klingenberg started an impact-first, global lifestyle company called re-inc with the mission to boldly reimagine the status quo while championing equity, creativity, progress and art.

BECKY SAUERBRUNN'S BIO CONTINUED FROM PAGE 37

Championship and earned a spot on her second Olympic Team ... At the Olympics, she played every minute of all four matches ... 2015: A member of the 2015 FIFA Women's World Cup champions, she had a spectacular tournament in her second World Cup marshalling the defense while playing every minute of all seven games ... She was the only player to start 25 matches for the U.S. this year and led the team in minutes played with 2,184, both career highs ... Helped the USA win its 10th Algarve Cup title in Portugal ... Named to the Concacaf Best XI ... Posted to become the 35th female player to earn 100 caps for the USA early in 2016 ... 2014: Played in 22 games, logging career-highs to date in minutes played (1,757) and games started (20) ... Member of the team that won the 2014 Concacaf Women's Championship as she played every minute of three matches to help the USA book its ticket to the 2015 FIFA Women's World Cup ... Became the 46th female U.S. player to play 50 more games when she started the first game of the year against Canada in Frisco, Texas, and had the assist on the game-winning goal ... 2013: Was a consistent starter at center-back, getting the nod in 10 of the 12 games she played ... Played 940 minutes, third most on the team ... 2012: Saw the most action of her National Team career to date, playing 1,255 minutes over 22 games while making nine starts ... Played both center back and at outside back during the year ... Made her first Olympic Team and played in three matches off the bench ... Only played 38 total minutes, but was a key sub coming on during crunch time in both the semifinal and the final to help seal those victories and the Olympic gold medal ... Started and played every minute of three matches at the Concacaf Olympic Qualifying tournament in Vancouver, Canada ... 2011: Had her best year yet for the National Team, playing in 12 games while starting eight and made her first Women's World Cup roster at the senior level ... Played in just one match in Germany but had a stellar game while playing all 90 minutes during the semifinal victory against France, stepping up in a big way to replace the suspended Rachel Buehler ... 2010: Played in five matches, starting three, and made the roster for the Concacaf Women's World Cup Qualifying tournament, playing in one match ... Was called into a training camp prior to the qualifying roster being named due to an injury to another player and ended up making the roster and solidifying her place in the national team pool ... Youth National Teams - Played for the U.S. U-21s/U-23s in 2007 and 2008, winning Nordic Cup titles in both years ... Co-captain of Nordic Cup champion U-23s in 2008 ... Was a starter and co-captain for the USA at the 2004 FIFA U-19 Women's World Cup in Thailand, playing every minute of all six games ... Completed her U-19 career with 25 caps ... Member of U.S. U-16s and U-17s from 2000-02 ... Attended the U.S. U-14 I.D. camp in 1999 ... First Appearance: Jan. 16, 2008, vs. Canada ... First Goal: None.

Professional / Club – 2019: Played every minute of all 14 games she played for Utah Royals FC ... She scored one goal, off a spectacular header ... Was named to the NWSL Best XI for the remarkable seventh consecutive year and was named the NWSL Defender of the Year for the fourth time and first since 2015 ... 2018: Her rights were assigned to the newest club in the NWSL – Utah Royals FC -- when FC Kansas City ceased



operations and she officially signed with the club on Dec. 21, 2017 ... She played 1,720 minutes, all but 80 minutes of her 20 games (those 80 minutes marked the first time she had ever come out of a professional club match), and was voted team MVP and Co-Defender of the Year ... She was also named to the NWSL Best XI, her remarkable sixth consecutive selection and only player in league history to accomplish the feat

... 2017: Once again did not come out of a match, playing 1,980 minutes in 22 games for FC Kansas City ... Through this year, she has still yet to come out of a professional club match in which she started ... Also had her top scoring year as a professional, getting a goal (her third in the NWSL) and two assists ... Was named to the NWSL Best XI for the fifth consecutive year, the only player ever to earn that distinction ... Also named to the Concacaf Best XI ... She was named the club's Defensive Player of the Year ... 2016: Played every minute (1,260) of all 14 matches she played for FC Kansas City ... Named to the NWSL Best XI for the fourth consecutive season, the only player to earn that distinction ... Scored her second NWSL goal, bagging a gamewinner in a 1-0 victory against Houston on a header ... 2015: Captained FCKC to its second consecutive NWSL title, defeating the Seattle Reign, 1-0 ... Named the NWSL Defender of the Year and became the first player in history to be honored with a league award in three consecutive seasons after also claiming Defender of the Year honors in 2013 and 2014 ... Won the award despite playing in just 11 matches due to WWC commitments, but played every minute of those games (990 minutes), including five of the Blues' league-high nine shutouts ... Also named to the NWSL Best XI ... She was also part of FCKC's record-tying four-match shutout streak from August 8-27 that equaled the mark set earlier in the season by the Blues as well as by Sky Blue FC in 2013 ... The streak included back-to-back matches in which Sauerbrunn and her teammates did not allow a shot on goal ... FCKC had the league's top defense, allowing just 20 goals and four in 10 matches at home ... 2014: Named the NWSL Defender of the Year to become the first repeat winner of an NWSL season-end award after also claiming the honor in 2013 ... Helped FC Kansas City win its first NWSL title after the team defeated Seattle 2-1 in the NWSL Championship Game ... Named to the NWSL Best XI First-Team ... Played every minute of 22 starts for FCKC during the regular season ... Tied for third-most starts in the team ... Scored her first NWSL goal, tallying against the Washington Spirit ... 2013: Had an excellent season with FC Kansas City, playing every minute of all 19 games she started in helping her club to a second place finish and a playoff berth ... Was named the 2013 NWSL Defender of the Year and to the NWSL Best XI ... At this point in her career, she had yet to come out of a professional game in which she had started, playing every minute, spanning three WPS seasons and one NWSL season (and missed just 10 minutes in her college career) ... 2012: Allocated to FC Kansas City for the inaugural NWSL season ... The only player to play every minute of the first two WPS regular seasons, a streak that was only broken when she left to play for the USA at the 2011 FIFA Women's World Cup in Germany ... She played every minute of every match she played in her WPS career ... Signed with Sky Blue FC as a free agent for the 2012 season before the league folded ... 2011: Signed with magicJack and played in 13 regular season games, tied for most WPS matches played by a USWNT player, while playing all 1,170 minutes (most by a WNT player) ... Also played all 180 minutes over magicJack's two playoff games ... 2010: She started all 24 matches for the Washington Freedom and picked one up assist ... Played all 120 minutes in playoff match against Philadelphia ... 2009: Selected by the Washington Freedom as the third overall pick in the 2008 WPS General Draft ahead of the inaugural season ... She started all 20 games and scored one goal, a spectacular header for the Freedom's first WPS goal ... Immediately after the 2009 WPS season, she played three months in Norway for Røa IL, a club right outside of Oslo ... Her team finished first in the league and won the Norwegian Cup ... She also played two rounds of UEFA Champions League, defeating Everton of England and FK Zvezda of Russia in two-leg series' to get to the final eight ... 2008: Played for the Freedom in W-League during 2008 ... Played for the Richmond Kickers in the W-League in 2006-07 and the Boston Renegades in 2005 ... Youth Club - Played youth club for J.B. Marine and helped lead her teams to four state cup titles and a 2000 regional championship.

College / High School - Played at Virginia from 2003 to 2007 ... Played every game and all but 10 minutes during her college career ... She became the Cavaliers' only three-time NSCAA All-American and was named First-Team NSCAA All-American and the ACC Defensive Player of the Year as a senior in 2007 ... Part of defensive unit that led the nation in goals against average (0.40) and set a school record with 15 shutouts in 2007 ... NSCAA Scholar Athlete of the Year in 2007 ... As a junior in 2006, she was an NSCAA Second-Team All-American and First-Team All-ACC ... Started all 22 games and played every minute of the season ... Named to the ACC All-Academic Team in 2006 ... As a sophomore in 2005, she was Second-Team All-ACC, started every game and played every minute of the season ... Had one goal and two assists ... Her 2,289 minutes played set a Virginia record for a season ... Red-shirted what would have been her sophomore season in 2004 to play in the FIFA U-19 Women's World Cup ... As a freshman in 2003, she was an NSCAA First-Team All-American, Second-Team All-ACC and the ACC Freshman of the Year ... Started all 21 games and played every minute of the season ... High School - Attended Ladue High School where she was a two-time NSCAA Youth All-American and a two-time Parade All-American ... She was the 2003 Gatorade Missouri Player of the Year ... First-Team St. Louis Post-Dispatch All-Metro as a senior ... She had 21 goals and 19 assists during her senior year ... Was also conference player of the year in volleyball and basketball ... St. Louis Post-Dispatch Scholar-Athlete Award winner.

Personal – Full name is Rebecca Elizabeth Sauerbrunn ... Majored in English literature and composition at Virginia ... Was midway through getting her master's in education from UVA when WPS started, so she put her studies on hold ... Loves reading fiction, especially science fiction and fantasy, and her favorite series is *His Dark Materials* by Philip Pullman ... Other beloved series are *The Kingkiller Chronicle* trilogy by Patricia

5(1)5'

Rothfuss, Shades of Magic by V.E. Schwab and The Timothy Wilde novels by Lyndsay Faye ... Favorite books are Ready Player One by Ernest Cline and Angelmaker by Nick Harkaway ... Favorite all-time TV show is Friday Night Lights ... Enjoys Game of Thrones, The Wire, True Detective, Fargo, Stranger Things, Westworld, Peaky Blinders and pretty much anything created by HBO or Netflix ... Listens to podcasts and enjoys Men in Blazers, The Black Tapes, Crimetown and Lore ... Favorite movie is The Shawshank Redemption ... Loves going to movies and enjoys writing ... Favorite soccer team is Arsenal but also really likes watching Real Madrid ... Really loves how Leonardo Bonucci plays for Juventus and Italy ... Favorite color is grey ... The youngest of three children, she has two older brothers ... Surprisingly good at video games, especially racing and adventure ones, like Zelda ... Has found herself playing every version of Tomb Raider and loves playing with a strong female character ... Has a dry, dark sense of humor that still often catches her teammates off guard ... Favorite number is 11, and for years she either wore 11 or 22, but at the 2011 FIFA Women's World Cup and 2012 Olympics she wore the number four and has kept that number ever since as it's traditionally a center-back number ... It's also the number worn by former U.S. Captain Carla Overbeck, who is a player she really admires ... Is in the second year of a four-year term on the U.S. Soccer Athletes' Council.

CASEY SHORT'S BIO CONTINUED FROM PAGE 38

by the Chicago Red Stars ... Had an excellent season for the Chicago Red Stars, starting all 20 games while playing 1,781 minutes was named to the NWSL Second XI ... Scored two goals ... Helped lead Chicago to a third-place finish in the league and into the playoff semifinal while allowing the lowest number of goals (20) in the league (tied with Kansas City) ... 2015: Played in Norway with Avaldsnes IL and Earned Best-XI honors for the league ... 2014: Also missed the 2014 NWSL season due to complications with her knee injury, which necessitated another surgery and lengthy rehab ... 2013: Drafted by the Boston Breakers with the 5th overall pick in the NWSL College Draft, but did not appear due to injury after she tore the ACL in her right knee in La Manga, Spain, while playing with the U.S. U-23 WNT ... Played with the Chicago Red Eleven of the W-League during the summer of 2009 ... Youth Club – Played with Team Chicago Pizazz from U-9 from U-16 and then she played for the Chicago Eclipse for a year and finished her youth career with the Chicago Magic ... A four-time Illinois State Cup champion.

College / High School - Attended Florida State where she was a four-year starter when not injured, she appeared in 81 games and scored seven goals ... As a red-shirt senior in 2012, she made the move to defender playing as the Seminoles' outside left back in 23 games after seeing playing time as a forward and midfielder in her first three seasons ... Named to the All-ACC Second Team ... Named to the NSCAA Southeast All-Region First-Team ... Finished third on the team in minutes played with 2056 - the most minutes played over her four-year playing career at FSU ... She played every minute in 21 of the 23 games she started ... Was a key component of the Seminole defense that set school records for shutouts (17), GAA (0.62) and fewest goals allowed in ACC play (4), while tying the program record for the fewest goals allowed in a season with 15 ... Helped FSU string together nine straight shutouts – a school record and tied for the 13th longest streak in NCAA history – and a consecutive minute shutout streak that last 934:09 (school record) ... The Seminoles blanked their first eight ACC opponents en route to claiming the conference regular season title for the second time in school history ... Had four assists with two game-winners, including a pass to Tiffany McCarty in the second round of the NCAA Tournament for golden goal in double overtime to defeat Texas Tech ... As a senior in 2011, she red-shirted after suffering a season-ending injury during the pre-season ... As a junior in 2010, she was named to the All-ACC Second Team ... She started every game during the regular season, totaling 1,839 minutes ... Had five goals and three assists ... Tallied two multi-goal games on the year scoring twice at N.C. State and against Middle Tennessee State in the first round of the NCAA Tournament ... Assisted on Kassey Kallman's goal in the 89th minute to push FSU into overtime against rival Florida in Tallahassee ... As a sophomore in 2009, she made her first appearance of the season against UAB, started the second half and played 15 minutes after missing the first six games of the season due to injury, her first start of the season came in the ACC opener at home against Maryland ... Finished the season appearing in 13 matches, with seven starts ... Tallied assists in her first three ACC games in wins over Maryland, Boston College and Miami ... Assist against Miami made her the all-time leader at FSU for assists in ACC play with her eighth - a feat performed in just 13 career ACC games ... As a freshman in 2008, she was named to the All-ACC Freshman Team ... Appeared in 23 games making 18 starts while playing over 1,500 minutes in her first collegiate season ... One of three freshmen to play in every game ... Finished her freshman campaign two goals and six assists ... Got her collegiate career off to a fine start scoring two goals in 45 minutes of action on opening day against UCF, coming just the third Seminole freshman to score a goal on opening day ... Finished the season starting 18 consecutive games averaging 73 minutes of action during that stretch ... High School - Attended Naperville Central High School where she was a 2008 Parade All-American and a two-time NSCAA Youth All-American.

Personal – Full name is Casey Marie Short ... Nickname is Shorty... Majored in Criminology, minored on sociology and has a Master's in Sport Management from FSU ... Named to the All-ACC Academic Team ... She was a two-time state champion in the 800m and a state champion in the 400m dash ... Earned 4.0 High Honor Roll accolades at Naperville Central and was named an Illinois State Scholar ... Loves to travel ... Says she's not a morning person and has to have a coffee every day ... While in Norway, she learned more Portuguese than Norwegian due to the number of Brazilians on the team ... Loves Coldstone ice cream.

EMILY SONNETT'S BIO CONTINUED FROM PAGE 39

The top overall pick in the NWSL draft by the Portland Thorn FC ... Had a strong rookie season, started and playing 90 minutes in all of her 15 appearances for Portland while helping the team to a first-place finish, a regular season title and a berth to the playoff semifinal ... Scored her first professional goal in the semifinal round of the NWSL playoffs against the Western New York Flash, a dramatic equalizer in the 77th minute that eventually sent the match to overtime ... Became the third rookie in team history to start in a Thorns FC home opener, logging 90 minutes in her NWSL and Thorns FC debut against Orlando on April 17 ... Youth Club – Played for NASA (North Atlanta Soccer Association) for most of youth career and helped the club win a U-19 national title in 2012 ... A 2011 NSCAA Youth All-American and 2011 ESPN Rise First-Team All-American ... Named the 2012 Georgia Player of the Year.

College / High School - Finished her senior season at the University of Virginia in the fall of 2015 ... Throughout her career on the Cavalier back line, Virginia posted shutout wins 64 percent of the time ... Played a total of 97 games while at Virginia, starting 89 of them, while scoring 11 goals with nine assists ... As a senior, she was ESPNW National Player of the Year and a MAC Hermann Trophy Finalist ... She was named First-Team NSCAA All-American, First-Team NSCAA All-Southeast Region and was the ACC Defensive Player of the Year ... She was also First-Team All-ACC ... Started all 21 matches in which she played, scoring three goals, and played every minute in 10 matches ... As a junior in 2014, she was named the College Cup Most Outstanding Defensive Player and a Third-Team NSCAA All-American ... She was Second-Team All-ACC and First-Team NSCAA All-Southeast Region ... Named to the ACC All-Tournament Team ... Started all 26 games for the Cavaliers scored her 1st career NCAA Tournament goal at UCLA and score five total goals ... Also scored vs. Alabama, Wake Forest and Boston College ... Had the game-winning goal vs. Texas A&M in College Cup ... As a sophomore in 2013, she was First-Team NSCAA All-Southeast Region and First-Team All-ACC ... She started all 26 games, setting a UVA single-season record with 2,341 minutes played ... Had two goals and five assists and scored vs. Virginia Tech in ACC semifinal ... As a freshman in 2012, she was named NSCAA Third-Team All-Southeast Region and to the ACC All-Freshman Team ... Was also on the ACC All-Tournament Team ... Appeared in all 24 games, starting 16 and scored her first career goal vs. Boston College, which was the game-winner ... High School - Played high school soccer at Fellowship Christian ... The all-time leading scorer at Fellowship Christian, scoring 113 goals with 41 assists ... Named All-State all four years ... During her senior season, she led her team to the state championship game.

Personal – Full name is Emily Ann Sonnett ... Nicknames are Sonny or Sonn ... Graduated from UVA with a degree in Sociology in 2015 ... Twin sister Emma played soccer at Georgia ... Loves to express herself through Snap Chat art ... Enjoys reading ... A bit of a foodie, she loves trying new restaurants ... Enjoys cooking, her specialties are stuffed peppers and dipped S'mores for dessert ... Morning indulgence is coffee and donuts ... Loves the outdoors, and is looking forward to exploring the nature around Portland ... Enjoys making a mean guilt-free, gluten-free oat flower banana bread ... If she's not on Instagram, Twitter or Snap Chat, she'll be on Yelp finding the best places to eat ... Her favorite movie is Shrek.

ANDI SULLIVAN'S BIO CONTINUED FROM PAGE 40

17 of the 22 games she played as she worked herself back into form early in the season when making her full recovery from ACL surgery ... She started one of the first six games before starting every game for which she was available ... Scored three goals with six assists ... Named All-Pacific Region First-Team and All-Pac-12 First-Team ... Scored in Stanford's 3-2 win over UCLA in the NCAA College Cup Championship Game ... Scored Stanford's second goal in a 4-0 NCAA quarterfinal win over Penn State ... As a junior in 2016, she tore her left ACL during the NCAA playoffs but had a tremendous year leading up to the injury ... She was an NSCAA First-Team All-American and was named to the NSCAA All-Pacific Region First-Team ... Was the Pac-12 Player of the Year and All-Pac 12 First-Team ... Started all 18 games for which she was available (missing three games for U.S. Women's National Team duties) and registered at least one point in 11 of those 18 matches ... Led the team in scoring with 11 goals and seven assists ... Recorded two or more points in five of the final six games of the season ... Scored the game-winning goal in Stanford's 4-1 victory at No. 21 California to clinch the Pac-12 title (Nov. 4) ... Scored twice in a 2-1 win at Arizona State (Oct. 30) ... Registered two goals and an assist in a 4-0 win at Arizona (Oct. 27) ... Converted her third penalty kick of the season for Stanford's second goal in a 3-2 victory at Oregon State (Oct. 14) ... Scored Stanford's first goal in a 3-2 double-overtime victory at No. 10 UCLA (Oct. 9) ... Scored her fourth goal of the year in a 2-1 victory against Washington State (Sept. 29) ... Scored twice in a 4-1 victory against No. 10 Minnesota (Sept. 9) ... Registered the game-winning goal (penalty kick) and an assist in a 2-1 victory against Wisconsin (Sept. 1) ... As a Sophomore in 2015, she scored five goals with two assists ... She was an NSCAA First-Team All-American and named to the NSCAA All-Pacific Region First-Team ... Named to the All-Pac12 First-Team ... Started all 23 games and played all but 37 minutes and 30 seconds during the season ... Netted the game-winning goal in the 75th minute against Oregon (Oct. 11) ... Scored Stanford's second goal at No. 17 Arizona (Oct. 4) ... Scored the game-winning goal at Arizona State (Oct. 2) ... Converted a penalty kick against Boston College (Aug. 28) ... Scored the tying goal at Hawaii (Aug. 21) ... As a Freshman in 2014, she was named Freshman of the Year by Soccer America and was named the Pac-12 Freshman of the Year ... Named All-Pac 12 First-Team

s(1)-



... Played in 24 matches, making 23 starts, scoring 1 goal and had four assists ... Scored the game-winner against Dayton for her first collegiate goal ... Played every minute of the NCAA tournament ... Graduated from South County Secondary School in Lorton, Va. ... Was an NSCAA All-American in 2011, 2012 and 2013 ... NSCAA Youth Girls' National Player of the Year in 2013 ... Played for the Washington Spirit Reserves in the summers of 2013 and 2014.

Personal – Full name is Andi Maureen Sullivan … Nicknames are Sunshine, Sun, Sunny and Sully … Her teammates and coaches pretty much always call her Sunny (which originated from a pair of bright yellow cleats she once wore at a youth National Team camp) … Married professional soccer player Drew Skundrich, who also attended Stanford, on Dec. 14, 2019 … Was a three-time Pac-12 All-Academic honorable mention (2015-17) … Her first name is after her grandfather and middle name is after her aunt … Her dad was an All-American swimmer at the Coast Guard Academy and is now a pilot … Her mom plays and coaches soccer … Both of her parents attended the Coast Guard Academy, and they were stationed in Honolulu, Hawaii when she was born … Her sister Kayley played soccer at George Washington … Her oldest sister Shannon works in education … Her brother Keegan graduated from JMU … Always takes the chance to go to Five Guys if possible.

LYNN WILLIAMS' BIO CONTINUED FROM PAGE 41

College / High School - Had a stellar career Pepperdine University in Malibu, Calif., playing 6,229 minutes in 78 games ... Scored 39 goals (second all-time), 24 assists (tied for first all-time) and 102 points (second all-time) ... Scored 15 game-winning goals (first all-time) and had 398 shots (first all-time) ... Became the program's first ever First-Team All-American in 2014 ... A three-time NSCAA All-West Region selection and three-time All-WCC First-Team selection ... A 2011 Soccer America Freshman All-American and the WCC's Freshman of the Year ... As a senior in 2014, she closed out a remarkable career with her finest season as a senior, leading the Waves with 14 goals and 10 assists in 22 starts to help propel the team to the third Sweet 16 appearance in program history ... Named a First-Team NSCAA All-American ... Was a finalist for the MAC Hermann Award ... Was named All-WCC First -Team for the third straight year ... Was third in the conference in goals with 14 (tied for second most in Pepperdine history) and was second in total points with 38 (second in Pepperdine history) ... Her 10 assists matched a Pepperdine single-season record ... Her five game-winning goals also matched a Pepperdine record and were the second most in the WCC ... Led the conference with 130 shots, setting a Pepperdine record in the process ... Was named WCC Player of the Week three times ... Matched a Pepperdine single-season record with three multi-assist games and also posted three multigoal games (tied for third most in school history) ... Scored multiple goals against Kentucky (9/14), Pacific (10/12) and Illinois State (11/21) and had multiple assists against Florida Atlantic (8/29), LMU (11/2) and BYU (11/8) ... Scored game-winners against North Carolina (8/31), Xavier (9/11), Kentucky (9/14), Cal State Fullerton (9/25) and Santa Clara (10/3) ... As a junior in 2013, she was on the verge of a historic season before missing the last four games of the season due to an elbow injury ... Was still named to the NSCAA All-West Region First-Team and the All-WCC First-Team ... Started the first 15 games of the season and posted 11 goals and three assists for 25 points ... In the WCC, finished first in goals per game (0.73), tied for second in game-winning goals and third in points per game (1.67) ... Took 91 shots (her average of 6.1 per game led the WCC) and set a Pepperdine single-game record with 14 against Fresno State (9/22) ... Named the National Player of the Week by the NSCAA as well as the WCC Player of the Week after scoring the game's only goal in a win vs. Wright State (8/29) and then getting two goals and an assist in a victory at #19 Texas A&M (9/1) ... Also had two-goal games at Toledo (9/8) and vs. San Diego State (9/15) ... Notched a goal and assist vs. Fresno State (9/22) ... It took her 11 games to score 10 goals, tying the Pepperdine record for the fewest matches to hit double-digits ... Named Pepperdine Athletics' Female Wave of the Year for spirit and service to the athletics program ... As a sophomore in 2012, she continued to emerge as one of the top scorers in the WCC ... Earned NSCAA All-West Region and All-WCC First-Team honors ... Was also an All-WCC First-Team selection ... Rated sixth among league leaders in goals (eight) and was ninth in points (19) ... Led the Waves in shots and was third on the team in goals and points ... Led the league in shots (97) and shots per game (4.6) for the second straight season ... Finished the season with team-high 39 shots on goal (.402) ... Had first collegiate hat trick against Saint Mary's (10/23) ... Posted three game-winners: vs. UC Irvine (9/14), vs. #18 Santa Clara (10/14) and at Gonzaga (10/28) ... Registered team-high five goals in WCC play, good for a share of the league lead in conference contests ... Started the season with an assist in three straight matches ... As a freshman in 2011, she started all 20 games she appeared in as a forward ... Earned multiple honors, including Soccer America Freshman All-American First-Team, NSCAA All-West Region Second-Team, WCC Freshman of the Year, All-WCC Second-Team and WCC All-Freshman team ... Finished third on the team with six goals and led the Waves with eight assists ... Finished second on the team with 20 points ... Led the WCC in shots (80) and shots per game (4.0) ... Finished fourth in the WCC in assists (8) and assists per game (0.4) ... Also had four consecutive games with an assist and two consecutive games with multiple assists ... Attended Bullard High School where she earned All-League and All-Area honors all four years ... Set the school record in scoring with 117 career goals (for boys or girls) and finished her high school career with 47 assists ... As a senior in 2011, she was named the Fresno Bee Player of the Year after recording 50 goals and helping Bullard to County/Metro Athletic Conference and Central Section Division I titles.

Personal – Full name is Lynn Raenie Williams ... Majored in psychology and minored in sports medicine ... Competed in track in high school and her 4x100 relay team took fifth place at the state meet and won a Valley

۲

championship ... Earned four academic-athlete awards ... Both parents, David and Christine, ran track at Fresno State and her father also played football ... Has one sister, Jessica, who has run track at Cal Poly ... An uncle, Curtis Williams, played football at Washington but was tragically paralyzed during a game in 2000 and passed away a year-and-a-half later ... Two other uncles, Paul and James Williams, played football at Fresno State and in the NFL ... Lists her sports hero as Wilma Rudolph ... Favorites include Love and Basketball (movie), country, R&B and hip hop (musical genres), candy/sweets (food) and track (sport other than soccer) ... Has two nephews that she adores ... New favorite country is Australia ... Is an animal lover, especially dogs, giraffes and horses ... Grew up on a farm and would love to one day have a farm of her own ... Is an admitted chocoholic.





308

U.S. Soccer Communications 312-808-1300 phone communications@ussoccer.org

communications@ussoccer.org www.ussoccer.com Neil Buethe: 312-528-1270

Email: nbuethe@ussoccer.org Chief Communications Officer/Spokesman

Michael Kammarman: 312-528-1246 Email: mkammarman@ussoccer.org USMNT Press Officer Aaron Heifetz: 424-233-3743

- Aaron Heitetz: 424-233-3743 Email: aheifetz@ussoccer.org USWNT Press Officer Chris Kennedy: 312-528-1292
- Email: ckennedy@ussoccer.org U.S. YNT Press Officer Ilyanna Gutierrez: 312-528-1293 Email: igutierrez@ussoccer.org Media Credentials Andy Sevcik: 312-528-1267

Andy Sevcik: 312-528-1267 Email: asevcik@ussoccer.org Video requests

Federation Internationale de Football Association [FIFA]

Arbadquarters 41-43-222-7777 phone 41-43-222-7878 fax Media Department 41-43-222-7872 phone 41-43-222-7373 fax Marketing & TV Division 41-41-727-0000 phone 41-41-727-0011 fax www.ffa.com/associations

CONFEDERATIONS

Asian Football Confederation [AFC] 60-3-8994-3388 phone 20-2-3824-7279 Comm. Dept. 60-3-8994-2689 fax Main Email: info@cafonline.com www.the-AFC.com

African Football Confederation [CAF]

20-2-3824-7272 phone 20-2-3824-7279 Comm. Dept. 20-2-3824-7274 fax www.cafonline.com

Confederation of North, Central American and Caribbean Association Football [Concacaf]

Sof-704-3232 phone 305-704-3232 phone 305-704-3232 communications Dept. 305-397-8813 fax Main Email: general.secretariat@concacaf.org www.concacaf.com

Oceania Football Confederation [OFC]

64-9-531-4096 phone 64-9-531-5958 Comm. Dept. 64-9-529-5143 fax Main Email: admin@oceaniafootball.com www.oceaniafootball.com

South American Football

Confederation [CONMEBOL] 59-5-21645-781 phone 59-5-21645-791 fax Main Email: secretaria@conmebol.com www.conmebol.com

Union of European Football

Associations [UEFA] 41-848-00-2727 phone 41-848-04-2727 Comm. Dept. 418-48-01-2727 fax www.uefa.com

SELECTED CONCACAF NUMBERS

Canada 613-237-7678 phone 613-237-1516 fax info@canadasoccer.com www.canadasoccer.com

Costa Rica

506-2508-2900 phone 506-2589-1457 fax ejecutivo@fedefutbol.com www.fedefutbol.com

IMPORTANT PHONE NUMBERS

Honduras

504-22-311-436 phone 504-22-398-826 fax fenafuth@fenafuth.org.hn www.fenafuth.org.hn

Jamaica

876-929-8036 phone 876-929-0483 fax jamff@hotmail.com www.jamaicafootballfederation.com

Mexico

52-722-580-8000 phone 52-722-236-0290 fax presidenciafmf@fmf.mx www.femexfut.org.mx

Panama 507-233-3896 phone 507-233-0582 fax info@fepafut.com www.fepafut.com

Trinidad & Tobago

868-235-5057 phone 868-625-8150 fax generalmail@ttfafootball.org www.ttfootball.org

PROFESSIONAL LEAGUES

Major League Soccer (MLS) 212-450-1200 phone 212-450-1300 fax 212-450-1305 FR Fax Dan Courtemanche: 212-450-1225 Marisabel Muñoz: 212-450-1262 Lauren Hayes: 212-450-1262 Lauren Hayes: 212-450-1262 Carly Peters: 646-682-5316 Molly Dreska: 646-682-5316 Molly Dreska: 646-682-5301 Christa Mann: 212-450-1377 Charlie Corr: 646-682-5279 Paola Garcia: 212-450-1355 Paul-Michael Ochoa: 646-682-5206 Enrique Ferreyros: 646-682-5205 Gabriel Gabor: 917-364-2755 Rick Lawes: 646-342-3193 www.mlssoccer.com/league/media-contacts

National Women's Soccer League (NWSL)

312-549-8900 phone communications@nwslsoccer.com Kirsten Brierley: 312-549-8831 Email: kbrierley@nwslsoccer.com www.nwslsoccer.com

United Soccer Leagues (USL) [Championship, League One, League Two,

Super Y League] 813-963-3909 phone 813-963-3807 fax Ryan Madden: Nicholas Murray: 813-269-1350 Matt Reed: www.uslsoccer.com

U.S. SOCCER MEMBERS

United States Adult Soccer Association (USASA) 708-496-6870 phone 708-496-6879 fax Anthony Isabelli 708-496-6875 www.usasa.comm

US Club Soccer

843-614-4140 phone Tyler Heffernan: 843-614-4140 x20 Elizabeth Heard: 843-614-4140 x18 info@usclubsoccer.org www.usclubsoccer.org

U.S. Youth Soccer 800-4-SOCCER phone 972-334-9300 phone 972-334-9960 Whitney Francis Steve Prince Ryan Loy www.usyouthsoccer.org

American Youth

Soccer Organization [AYSO] 800-872-2976 phone 310-525-1155 fax *Yvonne Lara: 424-221-7971* www.ayso.org

Soccer Association

for Youth [SAY Soccer] 800-233-7291 phone 513-769-0500 fax Samantha Parker: 800-233-7291 x1116 Emmett Kresslein: 800-233-7291 x1124 info@saysoccer.org www.saysoccer.org

OTHER NUMBERS

Amateur Athletic Union 407-934-7200 phone 407-934-7242 fax www.aausports.org

International Sports Images (ISI) John Todd 650-814-2142 phone www.isiphotos.com info@isiphotos.com

Maccabi USA/Sports for Israel 215-561-6900 phone 215-561-5470 fax Dakota Marine: (215) 561-6900 Ext. 415 www.maccabiusa.com

National Association of Intercollegiate Athletics [NAIA] 816-595-8000 phone 816-595-8200 fax www.naia.org

National Collegiate Athletic Association [NCAA] 317-917-6222 phone 317-917-6888 fax www.ncaa.org

United Soccer Coaches 816-471-1941 phone 816-474-7408 fax www.unitedsoccercoaches.org

National Soccer Hall of Fame 469-365-0043 phone info@nationalsoccerhof.com www.nationalsoccerhof.com

Soccer in the Streets [SITS] 888-436-5833 phone www.soccerstreets.org

Special Olympics 202-628-3630 phone 202-824-0200 fax www.specialolympics.org

Sports & Fitness Industry Association [SFIA] 301-495-6321 phone 301-495-6322 fax info@sfia.org www.sfia.org

U.S. Olympic Committee [USOC] 719-866-4529 phone communications@usoc.org www.teamusa.org

U.S. Soccer Foundation 202-872-9277 phone 202-872-6655 fax info@ussoccerfoundation.org www.ussoccerfoundation.org



*

*)





USSOCCER.COM

OFFICIAL SPONSORS OF U.S. SOCCER

