

U.S.SOCCER DEVELOPMENT ACADEMY

2013-14 REFEREE MANUAL

U.S. SOCCER FEDERATION 1801 South Prairie Avenue Chicago, IL 60616



TA	DI		\cap		\sim	\cap	NIT	NI٦	LG
ıΑ	DL	.E	U	г,	•	U	IV I	v	J

J.S. SOCCER DEVELOPMENT ACADEMY3
Developing the Next Generation Meaningful Competition and Quality Training Pathway to the Professional Level A Successful Program
REFEREE INFORMATION4
U.S. Soccer Referee Assignment Program Administrative Best Practices for Referees Referee Assessments Referee Resources Additional Information
MATCH DAY INFORMATION6
Important Contact Information Arrival at Game Site Match Duration Match Timeline Deviations from the Timeline Nike Game Balls Substitutions Technical / Bench Areas Uniforms
RECORDING AND REPORTING MATCH INFORMATION10
Pre-Game Academy Pass Check-In In-Game Recording Information Post-Game Reporting Match Information
REFEREE FEES
GOPay
REQUEST FOR TAXPAYER IDENTIFICATION NUMBER AND CERTIFICATION 18
SAMPLE MATCH REPORT19
MATCH DAY CHECKLIST20



U.S. SOCCER DEVELOPMENT ACADEMY

Developing the Next Generation

U.S. Soccer created the Development Academy in 2007 after a comprehensive review of elite player development in the United States and around the world. The goal of the Development Academy is to provide soccer referees, players and coaches the best possible opportunity to achieve their utmost potential as elite soccer performers.

The 2013-14 season will now include a division at the U-13/14 age level. The U-13/14 Academy Program will feature many of the current Academy clubs and select clubs from outside of the current Academy structure. The program will be based on the same philosophy as the older Academy age groups, featuring more training sessions and fewer, but more meaningful games. The competitive schedule will place a greater emphasis on local games due to the younger ages of the players and will also include a futsal component during the winter.

Meaningful Competition and Quality Training

The Academy program features teams from the nation's top clubs competing for a national championship—creating the most competitive youth environment in the United States. Matches are played according to *FIFA's Laws of the Game* and are officiated by a pool of the nation's top up-and-coming referees in order to prepare both players and referees alike for the next level of competition.

The Development Academy Showcases, Playoffs and Finals Week are the nation's leading events in referee identification and training. These events offer countless opportunities for referees to learn, practice, and develop. Referees who have been selected to attend will have access to formal assessments, classroom sessions and discussion with National Assessors, Referee Inspectors, and Professional Referees.

Pathway to the Professional Level

The Academy program is the first step on the pathway to the professional level. Referees who excel in the Academy program may be honored as Referee of the Week, invited to Academy events or selected for future assignment in increasingly challenging leagues and environments.

A Successful Program

As the program enters its seventh season, it continues to have a significant impact on the player and referee development landscapes. The number of Academy alumni representing Youth and Men's National teams and playing for Major League Soccer and foreign professional clubs is consistently increasing. Officials have also seen profound success in taking the lessons learned through Development Academy matches and events with them as advance through to professional level assignments.



REFEREE INFORMATION

U.S. Soccer Referee Assignment Program

https://ussoccer.gameofficials.net

- Your user account in Game Officials allows you to view and accept assignments, find match information, review records, and enter match reports.
- Payment for officiating Development Academy matches must be managed through the GOPay service at <u>ussoccer.gameofficials.net</u> (see page 16)

Administrative Best Practices for Academy Referees

- Maintain all your contact information
- Keep your personal availability up-to-date
- Accept or decline assignments within seven (7) days of the assignment's posting.
- Continually review information found on your Home Page and in the News/Info section
- Complete online match reports within 24 hours of kickoff (see page 10)

Referee Assessments

 All Academy matches can qualify for maintenance and upgrade assessments for national level referees. Please contact your State Director of Assessment or State Association to schedule an assessor for these games or to see if Academy matches can be used for maintenance and upgrade assessments for state level officials.

Referee Resources

http://www.ussoccer.com/Referees/Overview.aspx

An overview of the national referee program

http://www.ussoccer.com/referees/resource-center/online-training/online-training.aspx U.S. Soccer's online training resources. Content is organized into specific courses on an area of targeted training for referees in relation to the level of competition they will be officiating. Development Academy officials should be experts in content for Grades 9 and 8 and practicing skill sets taught in the Grade 7 course.

http://www.ussoccer.com/Referees/Laws-of-the-Game.aspx

A helpful reference for learning the Laws of the Game.

http://www.ussoccer.com/Referees/Resource-Center.aspx

Find the most current information regarding referee development at U.S. Soccer's Referee Resource Center

http://www.ussoccer.com/referees/resource-center/contact-info/contacts.aspx
A directory of contact information for the National Referee Department and State
Associations

2013-14 DEVELOPMENT ACADEMY REFEREE MANUAL



Additional Information

www.ussoccer.com

U.S. Soccer is the national governing body of the sport. Website includes news, video, events, coverage of all US National teams and information on USSF members and affiliate groups.

www.ussoccer.com/Teams/Development-Academy/Academy.aspx

Development Academy information can be found on the ussoccer.com website. Here you can find information on the league's structure, participating clubs, programs, initiatives and upcoming Academy events.

http://academy.demosphere.com

View the Development Academy's schedules, standings, club directory and team pages.

http://academy.demosphere.com/schedule: find the entire 2013-14 regular season schedule, event schedules and past seasons and results

http://academy.demosphere.com/standings: find the up-to-date standings in each of the league's 7 divisions for the two age groups

<u>http://academy.demosphere.com/Clubs</u>: find each clubs' directory of important contact information, field locations and driving directions to venues

http://academy.demosphere.com/profiles: find each clubs' schedule, team website, and official player roster which includes game statistics and misconduct records

www.ussoccer.info

U.S. Soccer Federation Referee Registration System is where referees, assessors and assignors can review their current registration status.

https://officialsports.com

OSI is the exclusive Official Referee Supplier of U.S. Soccer. As a technical partner with the U.S. Soccer referee department, OSI designs, develops and markets official referee apparel.

http://www.ussoccerstore.com/

The place to purchase all official U.S. Soccer jerseys, outerwear, t-shirts, equipment and other apparel.

Follow U.S. Soccer on Twitter (http://twitter.com/#!/ussoccer) and Facebook (http://www.facebook.com/#!/officialussoccer)



MATCH DAY INFORMATION

The Development Academy uses statistics and records to ensure that the player development guidelines put forth by U.S. Soccer are being met by the Academy clubs. The referee crew plays a critical role in implementing league policy and reporting match data. We ask that the referee crew serve as a representative of the league when officiating an Academy match by complying with and enforcing the protocol and procedures that are set forth in this manual.

Important Contact Information

<u>Dave Greene</u> Development Academy League Coordinator

U.S. Soccer Federation 312-528-1296 (office) 312-607-3583 (cell) 312-808-1301 (fax)

dgreene@ussoccer.org

Nicole Ward

Development Academy Assignment Coordinator

U.S. Soccer Federation 312-528-1217(office) 312-808-9572 (fax) nward@ussoccer.org

• Contact Academy League Coordinator:

- To clarify an Academy rule
- To verify the eligibility of a player/coach/administrator without an Academy pass
- When a team has not arrived one (1) hour prior to kickoff
- When inclement weather or unsafe field conditions cause the suspension or termination of a game
- When the hosting facility is closed or the location changes

Contact Academy Assignment Coordinator:

- When an official has not arrived one (1) hour prior to kickoff
- In case of a serious injury to a referee
 - First call 911/Emergency Medical Services if appropriate
- For all other issues



Arrival at Game Site

Officials should arrive at least 60 minutes prior to the scheduled kickoff.

Match Duration

	U-13/14	U-15/16	U-17/18			
Half Length	40 Minutes	40 Minutes	45 Minutes			
Half Time Period	10 Minutes	10 Minutes	15 Minutes			
Added Time	Added by Referee as Needed					
Overtime Periods		None				

Match Timeline

	U-13/14	U-15/16	U-17/18				
Teams/Referees arrive	- 60:00						
Referees check Coach/Player/Administrator passes	- 35:00						
Teams/Referees take field	- 1:00						
Kickoff	0:00						
First half ends (added time allowed)	+ 40:00 + 40:00 + 45						
Second half begins	+ 50:00	+ 50:00	+ 60:00				
Second half ends (added time allowed)	+ 90:00	+ 90:00	+105:00				
Referee completes match report. Clubs sign to verify	Match's End						

Deviations from the Timeline

- Only the Development Academy is allowed to approve deviations from the above timeline. For questions on match day, call the League Coordinator.
 - Kickoff may not occur before/after the scheduled time without the referee receiving permission from the Development Academy.
- Any decision made by the referees which suspends or terminates a game MUST be communicated to the League Coordinator immediately.
 - In the case of a game that does not last the full duration, the result will stand only the match has reached 2/3 of its full duration.
 - Only referees are authorized to make decisions regarding the safety of match personnel in the cases of hazardous field conditions or dangerous weather conditions.
 - On rare occasions, a host facility may close due to poor field conditions or weather. The referee should communicate this to the League Coordinator



Nike Game Balls

- All Academy games are played with the approved Academy Nike game ball
- Host club provides at least three (3) Nike balls for each game
- Host club will place at least one (1) ball behind each goal for use in the game
- Balls should be inflated to 13 psi for games
- If a team does not use an Academy Nike game ball, please play the game but report the incident in the incident report section of the online match report or email the Assignment Coordinator



IMAGE: Development Academy Nike Game Ball

Substitutions

- Each team is allowed no more than five (5) substitutions
- No re-entry is allowed after a player has been substituted out
- Substitutions are allowed at any stoppage of play
- Teams are responsible for supplying substitution cards
 - Substitutions should not be permitted without these cards unless approved by the League Coordinator
- Referees are responsible for recording the times a player is subbed out and a player is subbed in on the substitution pass




IMAGE: Development Academy Player Substitution Pass



Technical / Bench Areas

- Only coaches, players and team administrators with approved 2013-14 Academy passes may be permitted in the technical/bench area.
- Player(s) dismissed from the match, may continue to sit in the technical/bench area unless removed by the referee for inappropriate behavior.
- All coaches or administrators removed from the match are not permitted in the technical/bench area.
- No more than five (5) team personnel are permitted to be in the technical area at all times.
 - Maximum of three (3) coaches, one (1) athletic trainer and one (1) team administrator

Uniforms

- Note: Academy clubs are expected to execute uniform regulations as set by the Academy and as governed by the Laws of the Game, Law 4, as part of standard practice in the league. If disputes occur, the clubs should contact the League Coordinator. It is the referee's responsibility to ensure strict compliance with the Laws of the Game, not to resolve uniform disputes between the clubs.
 - For a review of Law 4, The Players' Equipment, go here: http://www.brainshark.com/ussoccer/vu?pi=zFvzRA9BEz31xyz0
- All uniforms must be numbered with an Academy patch on right sleeve
- The home team wears a light (white) uniform and the away team wears a dark (non-white) uniform
- For a given two-day game period (generally Saturday / Sunday)
 - o On the first day of games: home team wears light / away team wears dark
 - On the second day of games: home team wears dark / away team wears light



IMAGE: Sample Development Academy Uniform Schedule (when applicable)



RECORDING AND REPORTING MATCH INFORMATION

The accurate recording of match events and statistics is crucial to successful administration of the Development Academy.

- Referees are to report match information to the Development Academy online within 24 hours after kickoff.
- It is the referee's responsibility to ensure that accurate records of match information are kept during the match.
- Repeated failure to properly record and report match information will affect a referee's participation in the league.

Pre-Game

Academy Pass

 Any person in or around the technical area must present an official Academy pass (see below).



IMAGE: Development Academy Pass Front (left) and Back (right)

Check-In

- Any person must be both listed on the match report and have a pass to be in/around the technical/bench area during the match.
- Coaches will supply the match reports and the passes for review.
 - Return the passes immediately
 - Keep the match report for your records
- Each club marks 11 starters (S), 7 or fewer reserves (R) and all non-rostered players (NR) on the match report.
- Suspended players are marked with a line through their names (e.g., John Smith)
- The jersey number listed on the roster must match the actual player's jersey number. If numbers don't match, correct the jersey number on the match report.
- Each player on a team must have a unique jersey number, including the goalkeeper.



In-Game

Recording Information

- Scoring
 - All goal scorers are marked clearly by jersey number and time
 - Record the final score
- Substitutes
 - All substituted players are marked clearly by jersey number and time
 - o Time in should be recorded for players entering the match
 - o Time out should be recorded for players exiting the match
- Misconducts
 - Players guilty of misconduct are marked clearly by misconduct code (listed on match report), jersey number and time
- Coach dismissals
 - Description and time should be recorded and submitted via the Game Incident Report

Post-Game

- Transfer match information to the match report
- Write legibly as you will need this copy to complete the online report.
- Have coaches or team administrators verify and sign the completed match report
- Return all Academy passes (including players who have been sent off)

Reporting Match Information

U.S. Soccer has created an online reporting system that you can use to report match information.

- Login to ussoccer.gameofficials.net
- Go to ■After Games under the Main Menu
- Find the match for which you would like to complete the report

Incident Reporting

To enter a report for a player send-off, coach dismissal, serious injury, field conditions, or any other noteworthy event

- Click on Incident Reports
- Enter the type incident and the requested incident information
- Click SAVE (Add Report) to add your report



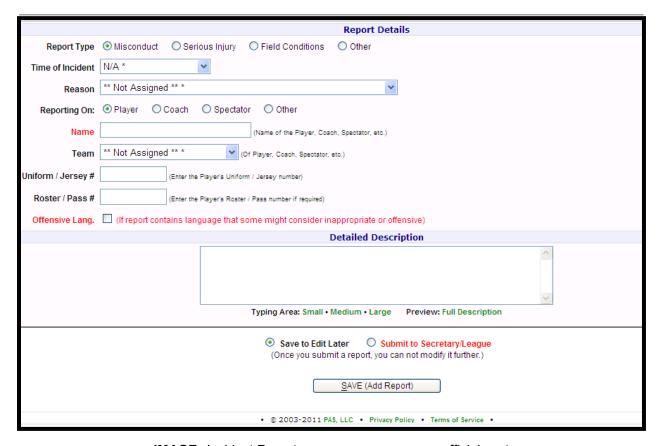


IMAGE: Incident Report on www.ussoccer.gameofficials.net

Match Reporting

- Go to After Games under the Main Menu
- Find the match for which you would like to complete the report
- Click on Online Match Report (Required)
- You will now be directed to the Development Academy website
- Enter the referee crewmembers' names
- Confirm the final score
- Click Save and Continue





IMAGE: Match Report - Step #1, Game and Crew Confirmation on www.academy.demosphere.com

Enter the Home Team Roster information

- If the match is one of the two older age group games, add younger players to the roster by clicking Click here to add U-(15/16)/(13/14) players who are playing up, if necessary.
- Check the appropriate younger player and save. The player will now populate on the match roster
- Click on the status of each player (start, reserve, non-rostered)
- This must total 11 starters and 7 or fewer reserves
- Enter the minutes when players entered or left the game in substitutions (in, out)
- The number of players substituting IN must equal the number of players substituting OUT
- Enter codes for misconducts in the appropriate box next to the players' name
- Enter the minutes and names of the goal scorers
- Click Save and Continue

Enter the Away Team Roster information

- Repeat the process above for the Away Team Roster
- Review the details and make sure they are correct



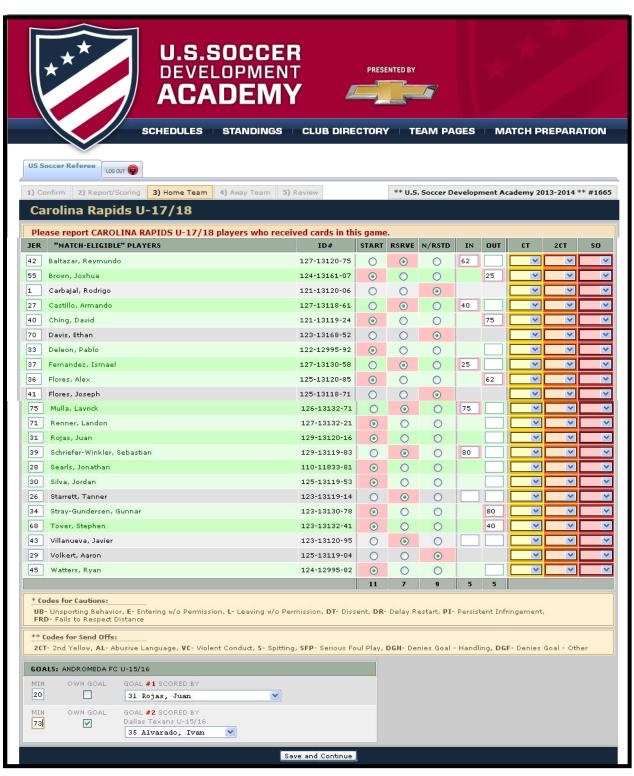


IMAGE: Match Report - Steps #2 and #3, Home and Away Team Rosters

2013-14 DEVELOPMENT ACADEMY REFEREE MANUAL



Review and Confirm Match Data

- You can make corrections by clicking the Edit Match Events bar at the top of each team's roster
- When everything is correct, click
 Done Submit Report
- Once you click Done Submit Report the Club Listing page will appear and you will have successfully completed the online match report.

Mistakes or Corrections

- If you realize you made a mistake after you saved the page, you can use the browser back button or re-enter the report to make corrections and then save the page. If for some reason the page freezes, try to refresh the page.
- If you have exited the report and need to make corrections, you can re-enter the report within 10 days of the match through the link in the **After Games** section of ussoccer.gameofficials.net.
- Once you have completed the Match Report online, there is no need for you to fax or e-mail the paper report to U.S. Soccer. However, do not destroy the original Match Report.
- Please keep the signed, paper report in your records for at least 30 days in case you are contacted to answer any questions concerning the match.





IMAGE: Match Report - Step #4, Confirm Game Data and Submit Report



REFEREE FEES*

Referee \$ 75.00 Assistant Referee \$ 50.00

Fourth Official \$ 25.00 (Event Matches only)

GOPay

U.S. Soccer will be processing 2013-14 Development Academy referee game fees using GOPay, a Game Officials product, available for you to review and manage using your current access to the website. The GOPay system will allow faster, more efficient game fee payments with enhanced reporting and tracking features.

With GOPay, you will have the following payment options:

- Receive game fee payments directly to your bank account via Electronic Funds Transfer (EFT) at no charge
- Receive paper checks. (A \$3 processing fee will be deducted by Game Officials from each paper check administered)
- Ability to choose when to be paid, either weekly or at your discretion

All Development Academy officials must set up a payment method/GOPay account on the <u>ussoccer.gameofficials.net</u> to receive payment. All game fees will be processed using GOPay. Please click the following link for a step-by-step tutorial on setting up a GOPay account http://www.screencast.com/users/GameOfficials.net/folders/GOPay.

• Please watch the THIRD video, entitled "GOPay – Ref Setup".

Request for Taxpayer Identification Number and Certification

You must submit a Tax Payer Identification Form to the U.S. Soccer Federation to receive payment for services. A printed version of the form is included with this manual (see page 18). Complete the form and submit it either by email, mail, or fax.

Nicole Ward Development Academy Assignment Coordinator

Mail
U.S. Soccer Federation, 1801 S. Prairie Avenue, Chicago, IL 60616

Fax 312-808-9572

E-mail

nward@ussoccer.org

All Development Academy procedure and payment questions should be directed to Nicole Ward or the U.S. Soccer Referee Department.

*The above procedure for receiving referee fees applies to U.S. Soccer Federation officials only





REQUEST FOR TAXPAYER IDENTIFICATION NUMBER AND CERTIFICATION

Departr	Request for Taxpayer ov. Documber 2011) portment of the Treasury untel Revenue Service Name (as shown on your hoome tax return)											
6.	Name (as shown or	n your Income tax return)										
6	Business name/dis	regarded entity name, if different from above										
8	Charle appropriate	box for federal tax classification:							1			
. o	Individual/sole		Partnership Tru	st/ostato								
Print or type Specific Instructions on page	☐ Limited liability company. Enter the tax classification (C=C corporation, S=S corporation, P=partnership) ►										empt payee	
1 1	Other (see in:	do effects b										
offic		street, and apt. or suite no.)	F	lequester	's nam	e and	addre	ss (opt	ional)		
e Spe	City, state, and ZIP	oode .										
8	List account number	arisi hare instinuali	1									
Par	til Taxpa	yer Identification Number (TIN)										
		propriate box. The TIN provided must match the na iding. For individuals, this is your social security nun			iocial	securi	y nun	nber		-	1	T.
reside	nt allen, sole prop	rietor, or disregarded entity, see the Part I instruction	ons on page 3. For other	§ []					-			
	n page 3.	yer identification number (EIN). If you do not have a	number, see How to get a	3	2000	ب			1	-	1	8
		n more than one name, see the chart on page 4 for	guidelines on whose	E	mploy	er ide	ntifica	tion n	umb	or	_	
numb	er to enter.					-						
Par	Certifi	cation		-6	- 12.7		- 48	400	- 8	- 36	28	V
	penalties of perju											
1. The	e number shown o	on this form is my correct taxpayer identification nur	nber (or I am waiting for a	number	to be	Issue	d to r	me), a	ind			
no	rvice (IRS) that I a longer subject to	ackup withholding because: (a) I am exempt from b m subject to backup withholding as a result of a fall backup withholding, and r other U.S. person (defined below).										
Certif becau interes genera	ication instructionse you have falled st paid, acquisition	ins. You must cross out Item 2 above if you have be if to report all interest and dividends on your tax retu- n or abandonment of secured property, cancellation er than interest and dividends, you are not required	m. For real estate transact of debt, contributions to	tions, ite an indivi	em 2 dual r	toes r	ot ap	ply. F	or m	nortga nt (IR/	ge A), ar	d
Sign	Signature of	la de la companya de	25100	860								
Here	U.S. person		Date	•		N 30 00	C# 25 S 11	the state of		Dec. and		
200	neral Instruction references are t	ctions to the Internal Revenue Code unless otherwise	Note. If a requester git your TIN, you must us to this Form W-9.									
noted.	Personal property and		Definition of a U.S. p				ex pu	rpose	s, yo	ou are		
	pose of For		considered a U.S. pen				roc	Irlant	ollon	533 533		
obtain	your correct taxp	d to file an information return with the IRS must bayer identification number (TIN) to report, for o you, real estate transactions, mortgage interest	 An individual who is a U.S. citizen or U.S. resident allen, A partnership, corporation, company, or association created or organized in the United States or under the laws of the United States, 									8,
	ald, acquisition or ot, or contributions	 An estate (other than 	An estate (other than a foreign estate), or									
Use	Form W-9 only If	you are a U.S. person (including a resident	 A domestic trust (as defined in Regulations section 301.7701-7). Special rules for partnerships. Partnerships that conduct a trade or 									or
allen), to provide your correct TIN to the person requesting it (the requester) and, when applicable, to: 1. Certify that the TIN you are giving is correct (or you are waiting for a			business in the United States are generally required to pay a withholding tax on any foreign partners' share of income from such business. Further, in certain cases where a Form W-9 has not been received, a									
numb	er to be Issued),		partnership is required	to pres	ume t	hat a	partn	er Is a	fore	dgn p	ersor	1,
		not subject to backup withholding, or		and pay the withholding tax. Therefore, if you are a U.S. person that is partner in a partnership conducting a trade or business in the United								
payee alloca is not	. If applicable, you ble share of any p	om backup withholding if you are a U.S. exempt u are also certifying that as a U.S. person, your artnership income from a U.S. trade or business nholding tax on foreign partners' share of come	States, provide Form \ status and avoid withir	N-9 to tr	ne par	tnersi	nip to	estab	delic	your	J.S.	
		TANKS OF THE PARTY	. 10231X					Form	, W	9 (Fix	w. 12	2011



SAMPLE MATCH REPORT



Match #1810 10/10/2013 05:44 PM

								200	NO. 12 (2) NO.											
Match info								ree Inform	nation	_							_			
_	day October 13, 2013						_	Ref												
-	00 AM						_	AR											_	
_	age Sports Center						_	AR	_											
_	U.S. Soccer Development Academy 2013-2014 - U-17/18							Go to http://ussoccer.gameofficials.net and log in to enter this match repor												
Home Team FINAL						INAL	Away Team FINAL											NAL		
Min	Minnesota Thunder Academy U-17/18							St.	ouis Scott	Galla	gher	Misso	uri U-17	/18				\perp		
						(0)		Tim Regan												
Sign	ature to verify score and match stat	listics						Sign	ature to ve	tilly so	ore a	and ma	tch stat	stics						
Goa	S							Goa	ls				90	(C) (0. 506		2 3.3			
#		1 1	П			Ŷ		#		\neg										
Min			\neg			5 8		Min									9 0			
Misc	onducts		_					Misc	onducts	21 22	_	100					0	$\overline{}$	000-0	
#		\Box					\Box													
Min					8 3	3 8	П	Min	8 8						П	8	8			
Cox	ie	8		19	10			Cod	ie											
Misc	onduct Codes						_													
DT PI	utionable Offenses: - Unsporting Behavior - Dissent - Persistent Infringement demy Staff must show pass to be	DR - Del FRD - Fa E - Enter	lay R	Resp out P	ect D	istan	ce	SFI VC S -	nding-Off C P • Serious • Violent C Spitting	Foul	Play	W DOS	2	OGH - D OGF - D AL - Abo CT - Se	eny G usive L econd	oal b angu Cauti	y Fou	ı	zh.	
Aca	Ralph Akale	Assista	_	_				Academy Staff must show pass to be in technical area Tim Regan Head Coach											_	
Н	-	Assista	_	_		Tim Kelly							Assistant Coach							
Н	Jon Lowery						-		Tim Leonard Assistant Coach											
Н	Mark Yueill Assistant Coach Rob Zahl Technical Director					-		Kevin Kali	_					nical D		_		_		
Rost # - Je	ter Key rsey Number YR - Birth Year S Name	- Starter	R	- Res	erve NR	In	Out	NR -	Non-Rostere	ad	In/O	ut - Min	ute Subs	titute En		aves N		In	Out	
24	Alcantara, Javier	96	Т					17	17 Arnold, Preston 96					Т	Г					
25	Bergstrom, Nathan	96	-		-	\vdash	П	7	Barlow, T	omm				95		-	-	\vdash	\vdash	
26	Carlson, Tanner	96	т				П	14	Boyce, D	evin				96	1	\vdash	-	\vdash	T	
10	Forsgren, Samuel	95	$\overline{}$	9		- 1			Bruce, A	dam				97				\vdash		
20	Galicia, Jose	96	T		\vdash	Т	П	19	Ciaramita	iro, A	ex			97		\top	T	\vdash	\top	
27	Gaspar, Lance	96	Т				\Box	0	Davis, Na	thani	el			95		Т	т		Т	
3	Hauswirth, Lucas	95		3			П	2	2 Fletcher, Brian							Т				
	Hill, Andrew	97	97					15	Gerteisen, Kurt							Т	П	Т	П	
1	Kederer, Treston	95		-					Gordon,	n, Keegan					//	Т	Т			
33	Kerkinni, Nickeles	96		-				16	Kavanau	gh, Za	char	у		95						
28	Kozar, Jamison	96	П				П	4	Kluba, De	ennis				96		П	П			
29	Martinez, Jonicsell	96						3	Lombard	o, Do	minic			96						
00	McClain, Sidney	96						10 McHugh, Keega						95		Г	Т			
9	Omar, Abdul	95						13						П						
31	Omar, Rahim	96						5 Mullen, Connor 96												
22	Rennie, Brendan	96						12 Panchot, Aus						96						
32	Riley, Kenneth	96							Panchot,	Loga	n .			98	3					
34	Sphatt, Jacob	96						6	Scoles, S	am				96	1					
1	Werling, Duncan	98						7	Segbers,	Mark	!			96						
									Stinson,	Justin				97	9					
		10.0						8	Strunk, S	hane				96						
			1	1	1	1	1 1		Michael C	There are				loe.		1	1	1	100	



MATCH DAY CHECKLIST

Confirm assignment online
Coordinate with the rest of your referee crew
Follow match timeline
□ Arrive 60 minutes prior to match time
□ Coach and player check-in begins 35 minutes prior to kickoff
Receive match report from teams with completed rosters
Use the match report and Academy passes to check in personnel and properly
manage the technical/bench areas before kickoff
Start match on time (no exceptions without Academy approval from League
Coordinator)Keep accurate records during the match
□ Record final score
□ Goal scorers are marked clearly by player number and time
□ Substitutes are marked clearly by player number and time
 Misconducts are marked clearly by player number and time
□ Coach dismissals with time
Transfer above information to the match report and obtain verification and
signature from the teams
Complete and submit the online match report within 24 hours of kickoff
□ Contact the Assignment Coordinator if you cannot complete the online
match report in the 24-hour window
□ Keep the signed, paper report in your records for at least 30 days in case
you are contacted to answer any questions concerning the match
Ensure your Request for Taxpayer Identification Number and Certification form is
on file at the U.S. Soccer Federation (if not, submit a new one)
Ensure your personal payment method has been
Receive payment from U.S. Soccer Federation within one to two weeks after
submitting Match Report and Request for Taxpayer Identification Number and
Certification form and having set up a payment method in the GOPay System