



917

903

1,097

982

879

876

830

R

Jim Calhoun

Roy Williams

Career Wins at One

School

Mike Krzyzewski, Duke

Jim Boeheim, Syracuse

Adolph Rupp, Kentucky

Dean Smith, North Carolina

Jim Phelan, Mount St. Mary's

Bob Knight

	-1	Lehigh (11/28/75)	56-29
	100	Clemson (2/24/1982)	30Т 73-72
ı	200	Alabama (12/13/1986)	76-67
	300	Richmond (3/16/1990)	81-46
	400	lowa (12/22/1993)	79-76
1	500	North Carolina (2/28/1998)	77-75
ľ	600	North Carolina (3/11/2001)	82-80
,	700	Toledo (12/12/2004)	82-54
	800	N.C. State (3/1/2008)	87-86
	900	Michigan (3/20/2011)	73-71
	1,000	St. John's (1/25/2015)	77-68
	1100	Syracuse (3/23/2018)	69-65

	1411	restatte mitte at	Duke
S	1	Stetson (11/29/1980)	67-49
	100	St. Joseph's (1/13/1986)	87-66
	200	West Virginia (3/18/1989)	70-63
	300	Northeastern (12/7/1992)	103-72
	400	Murray State (3/14/1997)	71-68
	500	Villanova (11/17/2000)	98-85
	600	Clemson (1/3/2004)	73-54
	700	Georgia Tech (2/18/2007)	71-62
	800	Kansas State (11/23/2010)	82-68
	900	Florida State (1/25/2014)	78-56
	1,000	Utah Valley (11/11/2017)	99-69

- ✓ 68 NBA Draft selections, including 42 in the first round (most by a coach in draft history) 28 NBA Lottery picks (most in draft history)
- 15 seasons with 30 or more wins (an NCAA record for a coach)
- Part of 11 gold medal winning teams as well as two silver medalist and two bronze medalist programs with USA Basketball
 - ✓ 88-1 as the head coach of the U.S. Men's National Team, ending his tenure on a National Team record 76-game winning streak
 - ✓ First coach men's or women's to lead an Olympic basketball team to three gold medals

Coach K's Coaching Honors

Head Coach, USA Basketball Senior National Team - 2005-16 (88-1 record) USA Basketball National Coach of the Year - 2006, 2007, 2008, 2010, 2012, 2014, 2016 U.S. Head Coach, Olympics - 2008, 2012, 2016 U.S. Assistant Coach, Olympics - 1992 U.S. Head Coach, FIBA World Championship/World Cup - 2010, 2014 U.S. Head Coach, World Championships and Goodwill Games - 1990 National Coach of the Year - 1986, 1989, 1991, 1992, 1997, 1999, 2000, 2001 NABC District Coach of the Year - 1977, 1984, 1992, 1994, 2011 ACC Coach of the Year - 1984, 1986, 1997, 1999, 2000 Claire Bee Coach of the Year - 2004 President, NABC - 1998-99 Naismith Memorial Basketball Hall of Fame inductee - 2001 Named "America's Best Coach" by Time/CNN - 2001 Army Sports Hall of Fame inductee - 2009 Chicagoland Sports Hall of Fame inductee - 2010 Duke Athletics Hall of Fame inductee - 2011 Sports Illustrated Sportsman of the Year - 2011

Wayman Tisdale Humanitarian Award - 2012

Lapchick Character Award - 2015

Most NCAA Final Four Appearances

Mike Krzyzewski, Duke	A STATE OF THE STA	12
John Wooden, UCLA		12
Dean Smith, North Carolina		11
Roy Williams, Kansas and North Carolina		9
Tom Izzo, Michigan State		8
and the second second	The state of the s	

Most NCAA Tournament Wins

Miles Warmanahi Buka	07
Mike Krzyzewski, Duke	91
Roy Williams, Kansas and North Carolina	79
Dean Smith, North Carolina	65
Jim Boeheim, Syracuse	57
Tom Izzo, Michigan Stare	52

2021-22 DUKE MEN'S BASKETBALL

Durham, N.C.

Blue Devils

Duke Blue & White

Coach K Court

Atlantic Coast (ACC)

1,170-361 (46 years)

1,097-302 (41 years)

Gerry Brown

(919) 613-7500

13-11

None

NR

6

3

1905-06

2,214-904 (.710)

5 (last 2015)

21 (last 2019)

43 (last 2019)

4 (last 1981)

9-9 (10th)

Laura Ann Howard

6,542

9,314

2021-22 PREVIEW	_
Quick Facts Media Information	1 2-3
2021-22 Roster	2-3 4
Radio/TV Chart	1
nado, i v onare	
PLAYERS	
Joey Baker	8-9
Theo John	10-11
Bates Jones	12-13
Wendell Moore Jr.	14-15
Jeremy Roach	16-17
Michael Savarino	18-19
Mark Williams	20-21
Keenan Worthington	22-23
Paolo Banchero	24
Jaylen Blakes	24
AJ Griffin	25
Trevor Keels	25
Stanley Borden	26
Spencer Hubbard	26
COACHES AND STAFF	
Mike Krzyzewski	28-39
Jon Scheyer	40
Chris Carrawell	41
Nolan Smith	42
Basketball Staff	43
Managers	43
Legacy Fund	44-45
Support Staff	46-50
Nina King	51
Senior Administration	52

54

55

56

57

64

58-61

62-63

TRADITION	
The Duke Tradition	66
Individual Honors	67-71
Hall of Fame Inductees	71
NCAA Tournament History	72-81
ACC Tournament History	82-85
In-Season Tournament Results	86-87
Foreign Exhibition Tours	87
Poll History	88-94
Sports Illustrated Covers	95
ESPN College GameDay	95
Retired Jerseys	96-102
All-Time Jersey Numbers	103
Lettermen	104-105
Duke in the NBA	106-108
International Basketball	109-110
RECORDS	
Career Records	112-115
Season Records	116-118
Attendance Records	119
Game Records	120-121
Freshman Records	122-125
Team Records	126-129
Cameron Indoor Records	130-133
100-Point Games	134-135
Overtime Games	136
Opponent Records	137
Yearly Statistics	138-146
Annual Statistics Leaders	147-150
Coaching Records	151
All-Time Player Statistics	152-157
1,000-Point Scorers	158-160
RESULTS	
Year-by-Year Record	162-163
All-Time Results	164-180
Series Records	181-190
Duke vs. Conferences	191
Duke Dominance	192

DUKE QUICK FACTS Location Founded 1838 as Trinity College Enrollment Nickname Colors Conference Cameron Indoor Stadium Arena Court Arena Capacity Vincent Price (Santa Clara '79) President VP/Director of Athletics Nina King (Notre Dame '00) BASKETBALL STAFF Mike Krzyzewski (Army '69) Head Coach Overall Record **Duke Record** Associate Head Coach Jon Scheyer (Duke '10) Chris Carrawell (Duke '00) Associate Head Coach Assistant Coach Nolan Smith (Duke '11) Director of Operations RJ Hunter (Arkansas '12) Director of Player Development Amile Jefferson (Duke '16) Sports Performance Coach Will Stephens (NC Central '87) Head Athletic Trainer Jose Fonseca (Penn State '97) Director of High Performance Nick Potter (Mercyhurst '01) Creative Director David Bradley (Duke '04) Dir. of Scouting & Analytics Zach Marcus (Duke '18) Chief of Staff Mikaela Ryan (Hofstra '16) Video Assistant Trevor Marcus (Duke '20) Executive Asst. to Mike Krzyzewski Administrative Assistant Basketball Office Phone TEAM INFORMATION 2020-21 Overall Record 2020-21 ACC Record Postseason Final Regular Season Ranking (AP) Lettermen Returning Joey Baker, Wendell Moore Jr., Jeremy Roach, Michael Savarino, Mark Williams, Keenan Worthington Lettermen Lost Jaemyn Brakefield, Mike Buckmire, Henry Coleman III. Jordan Goldwire, Matthew Hurt, Jalen Johnson DJ Steward, Patrick Tapé Starters Returning Wendell Moore Jr., Jeremy Roach, Mark Williams Starters Lost Matthew Hurt, DJ Steward Newcomers Paolo Banchero, Jaylen Blakes, Stanley Borden*, AJ Griffin, Spencer Hubbard*, Theo John, Bates Jones, Trevor Keels

PROGRAM HISTORY

NCAA Championships

NCAA Tournament Appearances

ACC Championships

NIT Appearances

First Year All-Time Record

DUKE BASKETBALL MEDIA GUIDE CREDITS

The 2021-22 Duke Men's Basketball Media Guide is a publication of the Blue Devils' Communications Department.

2020-21 IN REVIEW

Results

Final Statistics

Miscellaneous Stats

ACC Individual Stats

Highs/Lows

Box Scores

ACC Team Stats

Mike DeGeorge, Executive Director of Communications

ASSOCIATE EDITORS

Kyle Williams, Jean Brooks

CONTRIBUTORS

Jon Jackson, David Bradley, Owen Henry, Barry Jacobs, Rachel Curtis, John Roth and Curtis Snyder.

PHOTOGRAPHY

Duke Athletics, Duke Photography (Reagan Lunn, Nat LeDonne, Jacob Kupferman), Getty Images/NBA

Telepathic Graphics: Raleigh, N.C.

COVER DESIGN

Will Britton

_	1	_

Media Information

MEDIA CREDENTIALS

- Media representatives should direct all requests to Mike DeGeorge, Executive Director of Communications.
- Due to limited number of seats available on press row, priority is given to daily newspapers, major magazines and electronic media in the geographic areas of the competing teams. Internet sites, other than the official sites of the two participating teams, requesting credentials should contact the Duke Communications Department regarding its policy.
- Duke reserves the right to refuse any credential request deemed not to be in the best interest of the University.

HEALTH & SAFETY PROTOCOLS

- All guests and staff, including credentialed media, are required to wear a mask and present proof of a COVID-19 vaccination, which shows two dates for the Moderna or Pfizer vaccines and one date for the Johnson & Johnson vaccine.
- This requirement is in effect for all Duke Basketball events on campus, including games and media availabilities.
- Guests and staff who are exempt from or ineligible to receive the vaccine can still attend by showing a negative COVID-19 (antigen or PCR) test result within 72 hours of the game you plan to attend. A test result must be in the form of written medical documentation (paper or electronic copy) and the documentation must include: test result, type of test, entity issuing the result, and the specimen collection date.
- For those unable to complete a test prior to game day, a testing site operated by SafeSite (testing partner of the ACC for its championship events) will be available in Blue Devil Tower on game day. The rapid antigen test is \$45, and all positive antigen tests will be confirmed with a PCR test for no additional charge to guest.
- Guests and staff may upload their vaccination card or negative test for each event at DukeCheckIn.com.
- Guests and staff preferring not to submit online can verify in person at one of six (6) verification tent locations prior to entering Cameron Indoor Stadium. Staffing will also be available at these sites to assist with registering on DukeCheckIn.com for future games.
- A confirmation from DukeCheckIn.com or a wristband from a verification tent must be displayed prior to entering the security screening area at all Cameron Indoor Stadium
- All guests and staff ages 5 and older are required to wear a mask upon entry and at all times while inside Cameron Indoor Stadium, except when actively eating or drinking.

PHOTO CREDENTIALS

- Due to limited space on the baseline and the inability to create a double row for photographers, a limited number of freelance photographers may be credentialed to shoot during the season.
- There are permanent strobe lights in Cameron Indoor Stadium, thus installation by any other media agency is very limited.

RADIO CREDENTIALS

- Passes for non-broadcasting radio stations will be allotted on a first-come, first-served basis and will be limited to stations with full-time sports directors.
- If a radio network is requesting a stringer to cover the game, the request needs to be made by the network, not the individual.
- Radio spotters and statisticians are available for a fee, but the Duke Communications Department must be notified at least 10 days in advance.
- Radio stringers who are requesting live, cell phone interviews following a game need to contact **Mike DeGeorge**. These requests will be handled if a player has already completed any postgame media responsibilities. If a radio stringer attempts to access a player or a coach directly, he or she may be asked to leave the postgame media area.

PARKING

- Media parking at Cameron Indoor Stadium is available on a limited basis. Requests for parking should be made well in advance of game day.
- The media parking area is in the Science Drive Garage at the corner of Cameron Boulevard and Science Drive, which is a short walk to Cameron Indoor Stadium.

MEDIA WILL CALL/MEDIA ENTRANCE

- Media entrances are located on the north side (Krzyzewskiville/ Morton Plaza) and south side (Tribull Plaza) of Cameron Indoor Stadium. All media should enter the building at the media entrances.
- Media Will Call is located at the Duke Athletic Ticket Office on the north side of the Scott Family Athletics Performance Center and opens three hours prior to the scheduled tip-off time.

PRESS CONFERENCE & MEDIA WORK ROOM

- For this season, the Media Work Room will be located in Scharf Hall. The room is located in the Michael Krzyzewski Academic Center, adjacent to Cameron Indoor Stadium.
- This will serve as both the pregame and postgame work room, the space for postgame press conferences and the photo work room.
- · Only credentialed staff is permitted access to the room.
- Scharf Hall is equipped with the high-speed wireless internet and power.
- Postgame availability for the visiting team will be dictated by that team's communications staff.

POSTGAME PRESS CONFERENCES

- Duke has traditionally operated under an "open locker room" policy for postgame media access. However, that will be restricted again this season.
- For home games, selected student-athletes will be made available to the media in Scharf Hall.
- There will be no virtual component to the student-athletes availability postgame at home.
- The Duke locker room will be closed to media this season, in accordance with the University's COVID-19 guidelines.
- Head Coach **Mike Krzyzewski** will also address the media following each home game in Scharf Hall.
- On the road and at neutral sites, availability will vary and will be communicated by the Duke Communications staff to the media in advance.

INTERVIEW PROCEDURES

- Student-Athletes All interviews with Duke Basketball studentathletes must be arranged through the Communications Office. Please contact **Mike DeGeorge** for player requests, preferably via email at mvd8@duke.edu.
- Interview requests must be made at least one day in advance.
- There will be no interviews on the day of a game. There are no exceptions to this rule for any purpose, including national television broadcasts.
- Coaches All interviews with Head Coach Mike Krzyzewski can be arranged through Jon Jackson (jon.jackson@duke.edu). However, it is strongly recommended that media utilize the Atlantic Coast Conference's weekly teleconference.
- Requests for interviews with assistant coaches or basketball staff also should be arranged through **Mike DeGeorge**.

PRACTICE COVERAGE

• Duke practices are closed to all outside parties, and no media members will be permitted to attend.

LIVE VIDEO STREAMING APPLICATIONS

- The use of live video streaming applications is not permitted at Duke Basketball media functions, including press conferences, student-athlete media availability and open locker room sessions.
- During live game action, use of such applications are in violation of the ACC multimedia guidelines and is thus strictly prohibited.
- Please contact Mike DeGeorge with questions regarding this policy.

MEDIA RELEASES/GAME NOTES

- General Duke Basketball releases, as well as game notes, will be sent electronically to media and posted to the official website for Duke Athletics, www.GoDuke.com.
- To join the distribution list, send an email to Mike DeGeorge at mvd8@duke.edu.
- Game notes will be available at least one day prior to each game.
- Printed copies of game notes will be available at home games this season.

RADIO INFORMATION

- The radio broadcast booths are located on the east side of the stadium in the crow's nest.
- Access to the positions is through Section 6 off the upper concourse.
- Hard-wired internet and one phone line are accessible to the visiting radio network as designated by that school's sports information office.
- Verification of your network or the need for additional lines must be ordered directly from Director of Game Operations Alli Slater (alli.slater@duke.edu).
- Space is guaranteed for only one broadcast crew from a visiting school. Student stations will generally not be permitted to broadcast due to space limitations. Requests for additional broadcast crews need to be made through the visiting SID office.

NBA SCOUTS

- NBA scouts may request tickets to Duke home basketball games. Requests for tickets should be made in advance via email on team letterhead and directed to Elinor Hurt in the Duke Athletic Ticket Office. Her email is elinor.hurt@duke.edu.
- Scouts will be charged for the tickets. Since seating is very limited in Cameron Indoor Stadium, these requests are handled on a first-come, first-served basis.
- Tickets will be left at media will call, which is located at the Duke Athletic Ticket Office on the north side of the Scott Family Athletics Performance Center and opens three hours prior to the scheduled tip-off time.

DUKE BASKETBALL COMMUNICATIONS



Mike DeGeorge
Executive Director of Communications (primary basketball contact)
mvd8@duke.edu
Cell: (919) 384-6601
Office: (919) 668-1712



Kyle Williams
Assistant Director of Communications
(secondary contact)
kyle.williams@duke.edu
Cell: (203) 858-8650
Office: (919) 668-4393

Media Information

GODUKE.COM

- Duke fans and media can access unparalleled coverage of Duke men's basketball team, as well as Duke's other varsity sports, online at GoDuke.com, the official website of Duke
- Powered by SIDEARM, Duke fans also get access to the latest video features, media notes, player biographies and breaking news related to the men's basketball team.
- GoDuke.com content is also available through mobile apps built for the iPhone, iPad and android devices, and OTT apps available on Apple TV and Roku.
- The website also features an auction site where fans can bid on Duke basketball tickets and memorabilia.
- One of the first ".com" websites for college athletics in the country, GoDuke.com continues to seek out and implement the newest available technology in the web and mobile spaces.

#DUKEMBBSTATS; @DUKEMBBSTATS

- · The most extensive collegiate statistical database in the country, the Duke Basketball Database includes biographical information on every Duke player and the result of every game in Duke history, dating back to 1905-06.
- #DukeMBBStats runs on the state of the art HANA platform from SAP, with development and hosting by LSI Consulting. The database includes every box score since the late 1930s, season and career stats for every player and year, team results, player and team comparisons, unique statsinsights, and more.
- · The Duke Basketball Database can be found at www.GoDuke.com/dukembbstats, and fans can follow @DukeMBBStats on Twitter.

GODUKE THE MAGAZINE

- GoDuke The Magazine provides Blue Devil fans with features. columns and in-depth coverage of Duke Athletics.
- It is published monthly, 12 times per year, by Blue Devil Sports Properties from LEARFIELD and is distributed electronically, online and in print.

ACC COACHES VIRTUAL PRESS CONFERENCE

- The ACC head basketball coaches will be featured again this season with virtual weekly press conferences on Mondays in January through the end of the regular season.
- Each coach will have 10 minutes for an opening statement and media questions. There will be an instant replay of each press conference on the conference's website, the ACC.com, each Monday afternoon.
- · Coaches who have a Monday night game will not take part in that day's teleconference. The ACC office will distribute each week's order of coaches prior to each conference.
- · Because this service is for the media only, the access can only be provided by the Duke Communications staff or the ACC office. Please contact Mike DeGeorge (mvd8@duke.edu) at Duke, or Andy Fledderjohann (afledder@theacc.org) at the ACC for access

DUKE ALL-ACCESS WITH COACH MIKE KRZYZEWSKI

- · The popular weekly television show, "Duke All-Access with Coach Mike Krzyzewski," is back for another season.
- The 30-minute show features Mike Krzyzewski and his expert analysis of the ACC and national basketball issues. Presented in magazine format, the show also includes informative player features and behind-the-scenes access to the Duke program.
- A production of Blue Devil Sports Properties from LEARFIELD. the show airs locally on ABC-11 WTVD on Sundays at noon ET; Saturday at 9:30 a.m. ET, across the Southeast on Bally Sports South; and on MASN Tuesdays at 11 p.m. ET. It can also be viewed via the Duke Athletics YouTube Channel and archived on GoDuke.com.

BASKETBALL AND BEYOND WITH COACH K

- · Mike Krzyzewski hosts his own SiriusXM Satellite Radio program. Now in its 17th season, "Basketball and Beyond with Coach K" offers a mix of topical issues, interviews with special quests and Krzyzewski's personal perspective on principles for life on and off the court.
- Coach K and his co-host, sportscaster Dave Sims (voice of the Seattle Mariners), can be heard on the hour-long program each week during basketball season.
- The show debuts Thursdays at 6 p.m. ET on ESPNU Radio on SiriusXM (channel 84) or on the SiriusXM app.
- Episodes are also available to subscribers through SiriusXM On Demand.

DUKE BASKETBALL RADIO SHOW

- The Duke Basketball Radio Show returns for its 12th year this season.
- The show begins in December and airs live locally on 620 The Ticket and on The Buzz 99.3 & 93.5 FM, along with stations throughout the state. Fans can also tune in via GoDuke.com and on The Varsity Network app,
- · Check GoDuke.com for day and time changes dictated by Duke's game schedule.
- The show is a production of the Blue Devil Sports Network from LEARFIELD.
- · Archived episodes are also available at GoDuke.com.

Blue Devil Sports Network from LEARFIELD

- · A state-wide radio audience follows all the action of Duke men's basketball on the Blue Devil Sports Network from LEARFIELD. The network provides in-depth pregame coverage, live play-by-play of all the action and postgame interviews straight from the locker room via satellite each
- Each game broadcast begins with the Tip-Off Show and concludes with the Locker Room Report, featuring Coach K and a Duke player. For all home games this season coverage will begin 90 minutes prior to tip-off, while on the road we'll get underway one hour prior to the game.
- · David Shumate, in his fifth season as the voice of the Blue Devils, calls all the action for Duke fans each game. John Roth handles analysis, while John Rose serves as on-site network engineer.

NETWORK DIRECTORY

	Blue Devil Sports Properties
	3100 Tower Blvd., Suite 404
	Durham, N.C. 27707
Phone	(919) 286-1498
Website	Learfield.com
Twitter	@DukeRadio
General Manager	Patrick Streko
Associate General Manager	Brian French
Senior National Associate	Johnny Moore
Manager of Business Developm	ent Chaz Dawson
Manager of Business Developm	ent Matt Palmer
Partner Services Coordinator	Kat Sokirka
Partner Services Coordinator	Tommy Kollias
Play-By-Play (FB & MBKB)	David Shumate
Pregame Host & Analyst (FB & N	MBKB) John Roth
Engineer (FB & MBKB)	John Rose

NETWORK AFFILIATES

Aberdeen	WEEB-AM	990
Aberdeen	WEEB-FM	97.3
Asheboro	WSJS-AM	600
Burlington	WBAG-AM	1150
Burlington	WBAG-FM	105.9
Charlotte	WBCN-FM	94.7
Cherryville	WCSL-AM	1590
Concord	WBCN-AM	1660
Durham	WDNC-AM	620
Durham	The Buzz	96.5
Elizabeth City	WTIB-FM	103.7
Fayetteville	WCCG-FM	104.5
Gastonia	WBCN-FM	94.7
Greensboro	WSJS-AM	600
Greensboro	WSJS-FM	93.7
Greenville	WTIB-FM	103.7
High Point	WSJS-AM	600
High Point	WSJS-FM	93.7
Kannapolis	WBCN-FM	94.7
Kernersville	WSJS-AM	600
Kernersville	WSJS-FM	93.7
Kinston	WTIB-FM	103.7
Lexington	WSJS-AM	600
Lexington	WSJS-FM	101.5
Lincolnton	WLON-AM	1050
Lumberton	WCCG-FM	104.5
Monroe	WBCN-FM	94.7
Mount Airy	WSJS-AM	600
New Bern	WTIB-FM	103.7
Raleigh	The Buzz	99.3
Raleigh	WDNC-AM	620
Rocky Mount	WTIB-FM	103.7
Roxboro	WKRX-FM	96.7



David Shumate Dir. of Broadcasting (play-by-play)



Analyst



John Rose **Engineer**



Pat Streko General Manager

WSJS-AM	600			
WOHS-FM	101.5			
WOHS-AM	1390			
WEEB-AM	990			
WEEB-FM	97.3			
WSPG-AM	1400			
WSPG-FM	98.3			
WSJS-AM	600			
WSJS-FM	93.7			
WAAV-AM	980			
WTIB-FM	103.7			
WSJS-AM	600			
WSJS-FM	101.5			
Home games also can be heard on Sirius/XM Radio				
	WOHS-FM WOHS-AM WEEB-AM WEEB-FM WSPG-AM WSPG-FM WSJS-AM WSJS-FM WAAV-AM WTIB-FM WSJS-AM WSJS-FM			

2021-22 Roster

NUMERICA	١L
----------	----

No.	Name	Height	Weight	Position	Year	Exp.	Hometown	High School / Previous College
0	Wendell Moore Jr.	6-5	213	F	Jr.	2L	Charlotte, N.C.	Cox Mill
1	Trevor Keels	6-4	221	G	Fr.	HS	Clinton, Md.	St. Paul VI (Va.)
2	Jaylen Blakes	6-1	208	G	Fr.	HS	Somerset, N.J.	Blair Academy
3	Jeremy Roach	6-1	172	G	So.	1L	Lessburg, Va.	St. Paul VI
5	Paolo Banchero	6-10	250	F	Fr.	HS	Seattle, Wash.	O'Dea
12	Theo John	6-9	242	F	Gr.	4L	Minneapolis, Minn.	Champlin Park / Marquette
13	Joey Baker	6-6	206	F	Sr.	3L	Fayetteville, N.C.	Trinity Christian School
15	Mark Williams	7-0	242	С	So.	1L	Virginia Beach, Va.	IMG Academy (Fla.)
21	AJ Griffin	6-6	222	F	Fr.	HS	White Plains, N.Y.	Archbishop Stepinac
30	Michael Savarino	6-0	182	G	Jr.	1L	Durham, N.C.	Durham Academy
34	Bates Jones	6-8	222	F	Gr.	4L	Charlotte, N.C.	Charlotte Latin / Davidson
45	Keenan Worthington	6-9	224	F	Jr.	1L	Chapel Hill, N.C.	Blair Academy (N.J.)
52	Stanley Borden	7-0	240	C	Fr.	HS	Istanbul, Turkey	Istanbul Int'l Community School
55	Spencer Hubbard	5-8	160	G	So.	HS	Los Angeles, Calif.	Harvard Westlake

ALPHABETICAL

No.	Name	Height	Weight	Position	Year	Exp.	Hometown	High School / Previous College
13	Joey Baker	6-6	206	F	Sr.	3L	Fayetteville, N.C.	Trinity Christian School
5	Paolo Banchero	6-10	250	F	Fr.	HS	Seattle, Wash.	O'Dea
2	Jaylen Blakes	6-1	208	G	Fr.	HS	Somerset, N.J.	Blair Academy
52	Stanley Borden	7-0	240	С	Fr.	HS	Istanbul, Turkey	Istanbul Int'l Community School
21	AJ Griffin	6-6	222	F	Fr.	HS	White Plains, N.Y.	Archbishop Stepinac
55	Spencer Hubbard	5-8	160	G	So.	HS	Los Angeles, Calif.	Harvard Westlake
12	Theo John	6-9	242	F	Gr.	4L	Minneapolis, Minn.	Champlin Park / Marquette
34	Bates Jones	6-8	222	F	Gr.	4L	Charlotte, N.C.	Charlotte Latin / Davidson
1	Trevor Keels	6-4	221	G	Fr.	HS	Clinton, Md.	St. Paul VI (Va.)
0	Wendell Moore Jr.	6-5	213	F	Jr.	2L	Charlotte, N.C.	Cox Mill
3	Jeremy Roach	6-1	172	G	So.	1L	Lessburg, Va.	St. Paul VI
30	Michael Savarino	6-0	182	G	Jr.	1L	Durham, N.C.	Durham Academy
15	Mark Williams	7-0	242	С	So.	1L	Virginia Beach, Va.	IMG Academy (Fla.)
45	Keenan Worthington	6-9	224	F	Jr.	1L	Chapel Hill, N.C.	Blair Academy (N.J.)

COACHING STAFF		Season at Duke	Alma Mater
Mike Krzyzewski	Head Coach	42nd	Army '69
Jon Scheyer	Associate Head Coach	9th	Duke '10
Chris Carrawell	Associate Head Coach	4th	Duke '00
Nolan Smith	Assistant Coach	7th	Duke '11

PRONUNCIATION GUIDE	
PAOLO BANCHERO	"PAUL-oh ban-CARE-oh"
WENDELL Moore Jr.	"WHEN-dell"
JAYLEN Blakes	"JAY-lin"
Mike KRZYZEWSKI	"sha-SHEF-skee"



2021-22 DUKE UNIVERSITY BLUE DEVILS

Front Row (L-R) – Michael Savarino, Trevor Keels, Wendell Moore Jr., Joey Baker, Jeremy Roach, Jaylen Blakes, Spencer Hubbard.

Back Row (L-R) – Associate Head Coach Jon Scheyer, Associate Head Coach Chris Carrawell, Director of Player Development Amile Jefferson, Bates Jones, Theo John, Keenan Worthington, Mark Williams, Paolo Banchero, AJ Griffin, Assistant Coach Nolan Smith, Director of Operations RJ Hunter, Head Coach Mike Krzyzewski.

Radio / TV Chart



O • WENDELL MOORE JR.
F | 6-5 | 213 | Jr. | Captain
Charlotte, N.C.
Cox Mill HS



1 • TREVOR KEELS G | 6-4 | 221 | Fr. Clinton, Md. St. Paul VI HS (Va.)



2 • JAYLEN BLAKES G | 6-1 | 208 | Fr. Somerset, N.J. Blair Academy



3 • JEREMY ROACHG | 6-1 | 172 | So.
Leesburg, Va.
St. Paul VI HS



5 • PAOLO BANCHERO
F | 6-10 | 250 | Fr.
Seattle, Wash.
O'Dea HS
"PAUL-00 Ban-CARE-00"



12 • THEO JOHN
F | 6-9 | 242 | Gr.
Minneapolis, Minn.
Champlin Park HS / Marquette Univ.



13 • JOEY BAKER
F | 6-6 | 206 | Sr. | Captain
Fayetteville, N.C.
Trinity Christian School



15 • MARK WILLIAMS C | 7-0 | 242 | So. Virginia Beach, Va. IMG Academy (Fla.)




21 • AJ GRIFFIN F | 6-6 | 222 | Fr. White Plains, N.Y. Archbishop Stepinac HS



30 • MICHAEL SAVARINO G | 6-0 | 182 | Jr. Durham, N.C. Durham Academy



34 • BATES JONES
F | 6-8 | 222 | Jr.
Charlotte, N.C.
Charlotte Latin HS / Davidson Univ.



45 • KEENAN WORTHINGTON F | 6-9 | 224 | Jr. Chapel Hill, N.C. Blair Academy (N.J.)



52 • STANLEY BORDEN
C | 7-0 | 240 | Fr.
Istanbul, Turkey
Istanbul Int'l Community School



55 • SPENCER HUBBARD G | 5-8 | 160 | So. Los Angeles, Calif. Harvard Westlake HS



MIKE KRZYZEWSKI Head Coach Army West Point '69 42nd Season at Duke 47th Season Overall



JON SCHEYER Associate Head Coach Duke '10 9th Season at Duke



CHRIS CARRAWELL Associate Head Coach Duke '00 4th Season at Duke



NOLAN SMITH Assistant Coach Duke '11 7th Season at Duke



Come for the dishes, the dimes and the dunks. Come for the backdoor cuts, crossovers and constant coverage of all things ACC Basketball, all season long. Come for more than the game. Come for it all.































PLAYER BIOS

Joey Baker	8-9
Theo John	10-11
Bates Jones	12-13
Wendell Moore Jr.	14-15
Jeremy Roach	16-17
Michael Savarino	18-19
Mark Williams	20-21
Keenan Worthington	22-23
Paolo Banchero	24
Jaylen Blakes	24
AJ Griffin	25
Trevor Keels	25
Spencer Hubbard	26
Stanley Borden	26



13 Joey Baker

F | 6-6 | 206 | SR-3L FAYETTEVILLE, N.C. TRINITY CHRISTIAN SCHOOL

2021-22

Named a team captain, along with Wendell Moore Jr.

2020-21

- Appeared in 23 of the Blue Devils' 24 games with one start
- Averaged 2.9 points and 1.2 rebounds for the season
- Shot 22-of-71 (.310) from the field, including 16-of-51 (.314) from three-point range
- In ACC play, averaged 2.9 points, while shooting .320 from the field and .351 from behind the arc
- Pulled down a career-high four rebounds in the season-opening win over Coppin State (11/28)
- Went 2-of-5 from three-point range for six points against Clemson (1/30)
- Hit 3-of-7 three-pointers in an 11-point effort versus North Carolina (2/6)
- Poured in a season-high 12 points on 4-of-7 three-point shooting in the win at Wake Forest (2/17)
- Shot 2-of-5 from beyond the arc and finished with eight points and two assists in the ACC Tournament win over Boston College (3/9)
- Logged a season-high 22 minutes in the BC victory

2019-20

- Played in 28 games with three starts, averaging 5.0 points and shooting .394 (28-of-71) from three-point range
- Made 11 of his 12 free throw attempts for the season
- Shot 6-of-7 from the field and 4-of-5 from three-point range for a career-high 16 points against Winthrop (11/29)
- Went for 11 points on 5-of-6 shooting in 17 minutes of action at No. 11 Michigan State (12/3)
- Netted a career-high 22 points and five three-pointers in 18 minutes against Wofford (12/19)
- Made his first career start versus Brown (12/28)
- Made 3-of-5 three-pointers against Wake Forest (1/11), finishing with 11 points
- Went 3-of-5 from three-point range for nine points against Miami (1/21)
- Tied career highs in assists (three) and rebounds (three) in the win at North Carolina (2/8)
- Scored eight points on 3-of-4 shooting against Notre Dame (2/15)

2018-19

- Was activated late in the season following an injury to Zion Williamson
- Played in four games, totaling 18 minutes and scoring three points
- Made his Duke debut on the road against Syracuse (2/23)
- Scored his first career points by hitting a three pointer against North Dakota State in the NCAA Tournament First Round (3/22)



DUKE CANADA TOUR -- SUMMER 2018

- Saw action in all three games, providing a spark for the Blue Devils off the bench
- Averaged 7.0 points and 2.0 rebounds per game, while collecting a pair of steals
- Shot an efficient .500 (7-14) from the field, including a .455 (5-11) mark from deep

HIGH SCHOOL

- A four-star recruit ranked as the No. 41 overall prospect and No. 3 player in the state of North Carolina in the class of 2018 by ESPN
- Reclassified from the Class of 2019 to 2018
- Rated as the No. 33 overall prospect and regarded as the seventh-ranked small forward in the class by 24/7 Sports composite list
- Rated as the No. 48 overall prospect in the 2018 class by Rivals.com

PERSONAL

- Full name is Joseph William Baker
- Born on September 13, 2000, in Fayetteville, N.C.
- Son of Jennifer and Michael Baker
- Has a sister, Annie
- Was on pace to graduate as Trinity Christian's salutatorian before his decision to reclassify
- Majoring in Political Science at Duke

						C	AREER STA	TISTICS									
SEASON	GP-GS	MP	FG-FGA	PCT.	3PT-A	PCT.	FT-FTA	PCT.	REB.	AVG.	PF-DQ	AS	TO	BS	ST	TP	AVG.
2018-19	4-0	18	1-4	.250	1-2	.500	0-0	.000	4	1.0	5-0	0	2	1	0	3	0.8
2019-20	28-3	338	50-122	.410	28-71	.394	11-12	.917	24	0.9	47-0	21	15	6	14	139	5.0
2020-21	23-1	265	22-71	.310	16-51	.314	6-8	.750	27	1.2	24-1	9	18	6	8	66	2.9
Total	54-4	621	73-197	.371	45-124	.363	17-20	.850	55	1.0	76-1	30	35	13	22	208	3.9
					CARE	ER ACC	REGULAR S	EASON	STATIS	TICS							
SEASON	GP-GS	MP	FG-FGA	PCT.	3PT-A	PCT.	FT-FTA	PCT.	REB.	AVG.	PF-DQ	AS	TO	BS	ST	TP	AVG.
2018-19	3-0	11	0-2	.000	0-1	.000	0-0	.000	2	0.7	4-0	0	1	0	0	0	0.0
2019-20	17-2	191	22-70	.314	12-39	.308	3-4	.750	14	0.8	29-0	16	9	4	10	59	3.5
2020-21	17-0	185	16-50	.320	13-37	.351	4-5	.800	17	1.0	14-0	6	10	5	3	49	2.9
Total	37-2	387	38-122	.311	25-77	.325	7-9	.778	33	0.9	47-0	22	11	9	13	108	2.9
					045	EED NO		MENT	TATICT	100							
							AA TOURNA										
SEASON	GP-GS	MP	FG-FGA	PCT.	3PT-A	PCT.	FT-FTA	PCT.	REB.	AVG.	PF-DQ	AS	TO	BS	ST	TP	AVG.
2018-19	1-0	7	1-2	.500	1-1	1.000	0-0	.000	2	2.0	1-0	0	1_	1	0	3	3.0
2019-20			not played (
Total	1-0	7	1-2	.500	1-1	1.000	0-0	.000	2	2.0	1-0	0	1	1	0	3	3.0
					CAI	REER AC	C TOURNAI	MENT ST	TATISTI	CS							
SEASON	GP-GS	MP	FG-FGA	PCT.	3PT-A	PCT.	FT-FTA	PCT.	REB.	AVG.	PF-DQ	AS	TO	BS	ST	TP	AVG.
2018-19	0-0	0	0-0	.000	0-0	.000	0-0	.000	0	0.0	0-0	0	0	0	0	0	0.0
2019-20	Touri	nament	not played (COVID-19	pandemic)												
2020-21	2-0	27	3-8	.375	2-5	.400	0-0	.000	3	1.5	1-0	2	2	0	1	8	4.0

.000

.400 .400

CAREER H	IIGHS		
oints	22	vs. Wofford	12/19/19
Rebounds	4	vs. Coppin State	11/28/20
ssists	3	3x, last at North Carolina	2/8/20
iteals	4	vs. Michigan State	12/1/20
G Made	6	2x, last vs. Wofford	12/19/19
FG Made	5	vs. Wofford	12/19/19
T Made	5	vs. Wofford	12/19/19
//inutes	24	vs. Boston College	12/31/19
PRODUCT	ION	20-21	CAREER
ouble-figu	ıre poin	ts 2	6
:0-pt game	!S	0	1
+ 3pt FG		2	6
+ assists		0	0
)unks		0	0
hree-point	t plays	0	0 0 2 0
our-point		0	0

Opponent FG 3FG FT O-D-R PF Pts A TO B vs. [2] Kentucky dnp	S	MIN
Army West Point dnp		
Eastern Michigan dnp		
vs. San Diego State dnp		
vs. [8] Auburn dnp		
vs. [3] Gonzaga dnp		
Indiana dnp		
Stetson dnp		
Hartford dnp		
Yale dnp		
Princeton dnp		
vs. [12] Texas Tech dnp		
Clemson dnp		
at Wake Forest dnp		
at [13] Florida State dnp		
Syracuse dnp		
[4] Virginia dnp		
at Pittsburgh dnp		
Georgia Tech dnp		
at Notre Dame dnp		
St. John's dnp		
Boston College dnp		
at [3] Virginia dnp		
at [16] Louisville dnp		
NC State dnp		
[8] North Carolina dnp		
at Syracuse 0-1 0-1 0-0 0-2-2 3 0 0 1 0	0	5
at [20] Virginia Tech 0-1 0-0 0-0 0-0-0 0 0 0 0	0	1
Miami 0-0 0-0 0-0 0-0 1 0 0 0	0	5
Wake Forest dnp		
at [3] North Carolina dnp		
*vs. Syracuse dnp		
*vs. [3] North Carolina dnp		
*vs. [12] Florida State dnp		
+vs. North Dakota State 1-2 1-1 0-0 2-0-2 1 3 0 1 1	0	7
+vs. UCF dnp		
+vs. [16] Virginia Tech dnp		
+vs. [5] Michigan State dnp		


⁺vs. [5] Michigan State
^ - Game started
[] - AP ranking
* - ACC Tournament
+ - NCAA Tournament

2019-20													
Opponent	FG	3FG	FT	O-D-R	PF	Pts	Α	TO	В	S	MIN		
vs. [3] Kansas	dnp												
Colorado State	1-2	0-1	2-2	1-0-1	3	4	0	0	0	2	14		
Central Arkansas	2-6	1-3	1-1	0-3-3	0	6	0	1	0	0	16		
Georgia State	3-6	2-5	0-0	0-0-0	0	8	0	0	0	0	15		
vs. Cal	2-4	2-3	0-0	0-1-1	3	6	1	2	0	1	14		
vs. Georgetown	2-3	1-2	0-0	0-0-0	1	5	0	0	0	0	10		
Stephen F. Austin	0-1	0-1	0-0	0-0-0	1	0	0	0	0	0	3		
Winthrop	6-7	4-5	0-0	0-1-1	3	16	1	2	0	1	23		
at [11] Michigan State	5-6	1-1	0-0	0-1-1	3	11	1	0	0	0	17		
at Virginia Tech	0-4	0-2	2-2	0-1-1	4	2	2	1	0	1	20		
Wofford	6-11	5-7	5-5	0-1-1	3	22	1	0	0	0	18		
^Brown	1-6	0-4	0-0	0-2-2	1	2	1	1	2	0	17		
Boston College	3-8	1-5	0-0	0-1-1	2	7	3	1	0	1	24		
at Miami	2-5	0-2	0-0	0-2-2	3	4	3	2	1	0	15		
^at Georgia Tech	0-0	0-0	0-0	0-0-0	1	0	0	1	0	0	4		
Wake Forest	4-8	3-5	0-0	0-1-1	3	11	1	0	0	1	17		
at Clemson dnp	(injury)												
[11] Louisville	1-7	1-4	0-0	0-0-0	3	3	0	1	2	1	10		
Miami	3-8	3-5	0-0	1-1-2	2	9	0	0	0	0	12		
Pittsburgh	1-6	0-3	0-0	0-0-0	1	2	1	0	0	0	9		
at Syracuse	dnp												
at Boston College	3-3	1-1	1-2	0-1-1	1	8	0	0	0	1	13		
at North Carolina	1-5	1-3	0-0	0-3-3	2	3	3	0	0	1	18		
[8] Florida State	0-2	0-1	0-0	0-1-1	2	0	2	1	1	1	7		
Notre Dame	3-4	2-3	0-0	0-0-0	1	8	0	0	0	1	14		
at NC State	0-2	0-1	0-0	0-0-0	1	0	0	0	0	1	8		
Virginia Tech	0-2	0-1	0-0	0-0-0	0	0	1	0	0	0	5 2 9		
at Wake Forest	0-0	0-0	0-0	0-1-1	1	0	0	0	0	0	2		
at Virginia	1-5	0-2	0-0	0-1-1	1	2	0	1	0	0	9		
^NC State	0-1	0-1	0-0	0-0-0	1	0	0	1	0	1	4		
North Carolina	dnp												

^{^ -} Game started
[] - AP ranking

				2020-2	1						
Opponent	FG	3FG	FT	0-D-R	PF	Pts	Α	TO	В	S	MIN
^Coppin State	1-4	0-3	0-0	1-3-4	2	2	1	2	0	0	15
[8] Michigan State	0-3	0-3	0-0	1-0-1	5	0	0	1	0	4	12
Bellarmine	1-3	1-2	0-0	0-0-0	2	3	0	1	0	0	11
[6] Illinois	1-3	0-1	2-3	2-0-2	0	4	0	2	1	0	16
at Notre Dame	1-2	0-0	0-0	0-1-1	0	2	0	1	0	1	15
Pittsburgh	ppd.										
at [18] Florida State	ppd.										
Boston College	1-2	1-1	0-0	1-0-1	2	3	0	1	0	0	12
Wake Forest	1-1	0-0	0-0	0-1-1	0	2	0	0	1	0	7
at [20] Virginia Tech	0-0	0-0	0-0	0-2-2	1	0	1	0	3	0	13
at Pittsburgh	0-2	0-1	0-0	0-2-2	1	0	0	3	0	1	9
at Louisville	1-5	1-4	0-0	0-2-2	1	3	1	0	0	1	17
Georgia Tech	0-2	0-1	0-0	0-0-0	0	0	0	1	0	0	2
Clemson	2-6	2-6	0-0	0-1-1	1	6	0	0	0	0	14
at Miami	0-0	0-0	0-0	0-0-0	0	0	0	0	0	0	2
North Carolina	4-8	3-7	0-0	0-1-1	0	11	1	2	1	0	18
Notre Dame	1-5	1-3	0-0	0-0-0	3	3	0	0	0	0	16
at NC State	dnp										
at Wake Forest	4-7	4-7	0-0	0-0-0	1	12	0	0	0	0	17
[7] Virginia	0-0	0-0	0-0	0-0-0	1	0	0	1	0	0	4
Syracuse	0-1	0-1	0-0	0-1-1	0	0	0	0	0	0	3
Louisville	0-0	0-0	0-0	0-2-2	0	0	0	0	0	0	9
at Georgia Tech	1-5	1-4	3-3	0-1-1	1	6	1	0	0	0	11
at North Carolina	0-4	0-3	1-2	0-2-2	2	1	2	1	0	0	14
*vs. Boston College	3-8	2-5	0-0	1-0-1	1	8	2	1	0	1	22
*vs. Louisville	0-0	0-0	0-0	0-2-2	0	0	0	1	0	0	5

^{^ -} Game started
[] - AP ranking
* - ACC Tournament





12 Theo John

F | 6-9 | 242 | GR-4L MINNEAPOLIS, MINN. CHAMPLIN PARK HIGH SCHOOL/MARQUETTE UNIVERSITY

2021-22 [AT DUKE]

 Joined Duke prior to the 2021-22 season following his graduation from Marquette University

2020-21 [AT MARQUETTE]

- Finished Marquette career with 123 games played, averaging 5.5 points and 4.3 rebounds per game on .576 shooting
- His 191 blocked shots rank second in program history
- Started 25-of-26 games as a senior
- Averaged a career-high 8.2 points, 5.2 rebounds and 1.3 assists
- Shot 78-of-135 (.578) from the field, 3-of-4 (.750) from three-point range and 54-of-73 (.740) at the free throw line
- Opened season with 13-point, 12-rebound double-double against UAPB
- Scored 14 points and brought in four boards at Xavier
- Recorded nine points, six rebounds and three blocked shots at St. John's (1/16)
- Tied career high with 16 points, eight rebounds and two blocks versus St. John's (1/31)
- Went 5-of-5 from the floor for 10 points against Creighton
- Finished 7-of-8 from the free throw line in a 15-point outing at Butler
- Shot 5-of-7 for 11 points and five boards at North Carolina

2019-20 [AT MARQUETTE]

- Played in all 30 games with 29 starts
- Finished third in the Big East with 1.8 blocked shots per game
- Averaged 5.1 points on .549 shooting to go with 5.2 rebounds per contest
- Posted seven points, eight rebounds and a career-best eight blocks in season opener against Loyola Maryland
- Had 12 points and six boards against Central Arkansas
- Recorded 12-point, 10-rebound double-double on 6-of-6 shooting versus Creighton
- Went 4-of-6 for eight points and 10 boards against Seton Hall
- Named to Big East All-Academic Team

2018-19 [AT MARQUETTE]

- Started 32-of-34 games
- Led the Big East and ranked 34th in the nation with 2.1 blocked shots per game
- Named the team's Most Improved Player
- Posted double-double of 11 points and 10 rebounds to go with three blocks in season opener versus UMBC
- Scored 10 points and brought in six boards against Louisville
- Recorded six points, nine rebounds and seven blocks versus Buffalo
- Finished with 10 points and 11 boards against Seton Hall
- Scored career-high-tying 16 points and chipped in 10 rebounds versus DePaul
- Shot 6-of-7 for 15 points and 11 boards versus Butler

2017-18 [AT MARQUETTE]

- Played in 33 games as a freshman, averaging 3.9 points and 2.3 boards per contest
- Ranked second on the team with 26 blocked shots
- Collected four points and six rebounds in collegiate debut against Mount St. Mary's
- Recorded seven points and five boards in 14 minutes versus Northern Illinois
- Went 4-of-5 from the field for nine points and six rebounds in 18 minutes against American
- Netted 11 points in win over DePaul
- Finished with season-high 14 points, six rebounds and five blocks against Providence
- Recorded 10 points on 4-of-5 shooting to go with two blocks in second round of NIT versus Oregon

HIGH SCHOO

- Boasted a 108-12 record and four conference championships at Champlin Park High School
- Finished career with over 1,000 points
- Named second-team all-metro and finished second in the state in blocked shots (146) as a senior
- Led team to 31-1 record and appearance in the state championship game
- Named to all-conference team with averages of 14.0 points, 8.6 rebounds and 3.3 blocks per game as a junior
- Competed for Howard Pulley on AAU circuit

PERSONAL

- Born August 25, 1998 in Brooklyn Park, Minn.
- Son of Walter and Kate John
- Has two younger sisters, Mary and Izzy, and one younger brother, Alex
- Earned his degree in Communication Studies from Marquette University and is enrolled in Duke's Continuing Studies Program



CAREER STATISTICS AT MARQUETTE

SEASON	GP-GS	MP	FG-FGA	PCT.	3PT-A	PCT.	FT-FTA	PCT.	REB.	AVG.	PF-DQ	AS	T0	BS	ST	TP	AVG.
2017-18	33-0	391	55-96	.579	0-0	.000	18-36	.500	73	2.3	83-4	8	37	26	11	128	3.9
2018-19	34-32	670	71-118	.602	0-0	.000	45-89	.506	165	4.9	124-4	16	39	70	10	187	5.5
2019-20	30-29	630	56-102	.549	0-0	.000	42-75	.560	156	5.2	81-4	22	27	55	13	154	5.1
2020-21	26-25	691	78-135	.578	3-4	.750	54-73	.740	136	5.2	76-2	33	50	40	16	213	8.2
Total	123-86	2382	260-451	.576	3-4	.750	159-273	.582	533	4.3	364-14	79	153	191	50	682	5.5

CADEEDI	Heric		
CAREER H	попо		
Points	16	2x, last vs. St. John's	1/31/21
Rebounds	12	vs. Green Bay	12/8/20
Assists	4	vs. Xavier	3/6/21
Steals	2	10x, last vs. Xavier	3/6/21
FG Made	6	5x, last vs. Seton Hall	12/17/20
3FG Made	1	3x, last vs. Seton Hall	12/17/20
FT Made	9	vs. Arkansas-Pine Bluff	11/25/20
Minutes	39	at Butler	1/24/20

2017-18 [AT MARQUETTE]

Opponent	FG	3FG	FT	O-D-R	PF	Pts	Α	TO	В	S	MIN
Mount St. Mary's	2-4	0-0	0-2	3-3-6	5	4	1	3	0	0	13
Purdue	1-2	0-0	1-2	0-0-0	5	3	0	1	0	0	10
vs. VCU	3-3	0-0	0-1	1-3-4	5	6	0	3	1	2	17
vs. Wichita State	0-0	0-0	1-2	0-1-1	3	1	0	2	0	0	9
vs. LSU	0-0	0-0	1-2	0-0-0	1	1	0	1	1	0	7
Eastern Illinois	0-1	0-0	0-0	0-0-0	1	0	0	0	0	0	10
Chicago State	0-3	0-0	0-0	1-2-3	5	0	0	1	0	0	14
Georgia	0-1	0-0	0-0	0-1-1	4	0	0	0	0	0	6
Vermont	3-3	0-0	0-2	0-2-2	2	6	0	2	0	1	10
at Wisconsin	1-2	0-0	0-0	1-0-1	1	2	1	0	2	0	10
Northern Illinois	3-6	0-0	1-2	3-2-5	4	7	0	2	3	0	14
American	4-5	0-0	1-2	2-4-6	1	9	0	0	0	1	18
Xavier	2-2	0-0	0-2	0-1-1	2	4	0	2	1	0	9
Georgetown	0-2	0-0	1-2	0-0-0	4	1	1	1	1	0	7
at Providence	3-7	0-0	0-0	1-0-1	2	6	0	1	0	0	15
at Villanova	0-1	0-0	0-0	0-1-1	2	0	0	0	0	0	9
Seton Hall	3-7	0-0	0-0	1-1-2	1	6	0	1	1	1	17
at Butler	4-5	0-0	0-0	0-2-2	2	8	0	0	0	0	16
DePaul	4-6	0-0	3-4	2-1-3	2	11	0	1	1	0	17
at Xavier	0-1	0-0	0-0	0-2-2	4	0	0	2	2	1	16
Villanova	0-2	0-0	0-0	1-1-2	0	0	0	0	0	0	3
Butler	0-1	0-0	0-0	0-1-1	2	0	2	0	1	0	9
Providence	6-6	0-0	2-3	1-5-6	2	14	0	1	5	1	24
at Creighton	0-1	0-0	0-0	2-0-2	1	0	0	1	0	1	8
St. John's	3-4	0-0	1-1	1-2-3	2	7	1	0	0	1	11
at DePaul	2-3	0-0	0-2	2-2-4	2	4	0	3	2	2	12
at Georgetown	1-1	0-0	0-0	0-1-1	4	2	0	0	0	0	7
Creighton	1-3	0-0	0-0	1-1-2	2	2	0	1	1	0	8
*vs. DePaul	0-0	0-0	0-0	0-0-0	2	0	0	1	0	0	4
*vs. Villanova	2-3	0-0	2-3	0-1-1	2	6	0	2	1	0	12
+Harvard	1-2	0-0	2-2	0-3-3	3	4	0	0	0	0	10
+Oregon	4-5	0-0	2-2	0-1-1	3	10	1	0	2	0	16
+Penn State	2-4	0-0	0-0	3-6-9	2	4	1	5	1	0	23

2018-19 [AT MARQUETTE]

ZUIS-19 [AI MARQUETTE]											
Opponent	FG	3FG	FT	0-D-R	PF	Pts	Α	TO	В	S	MIN
UMBC	4-5	0-0	3-6	5-5-10	4	11	0	2	3	0	24
^Bethune-Cookman	4-4	0-0	0-0	1-3-4	3	8	0	3	1	0	11
^at Indiana	3-4	0-0	0-2	0-2-2	3	6	0	2	0	0	18
^Presbyterian	2-3	0-0	1-3	3-2-5	4	5	1	4	3	0	22
^vs. Kansas	3-6	0-0	1-1	1-0-1	4	7	0	1	5	0	14
^vs. Louisville	5-13	0-0	0-0	3-3-6	5	10	0	1	2	2	25
^Charleston So.	2-4	0-0	0-1	1-2-3	4	4	1	3	1	0	19
^Kansas St.	0-0	0-0	2-4	1-0-1	4	2	0	1	0	0	12
^UTEP	3-7	0-0	0-2	0-0-0	3	6	0	0	1	0	14
^Wisconsin	3-5	0-0	0-1	3-2-5	4	6	0	0	2	1	19
^North Dakota	2-2	0-0	0-0	0-1-1	3	4	0	3	2	0	9
^Buffalo	2-3	0-0	2-3	3-6-9	3	6	3	1	7	0	28
^Southern U.	3-3	0-0	2-2	1-3-4	1	8	0	1	0	0	13
^at St. John's	0-3	0-0	3-4	1-3-4	4	3	0	3	0	0	15
^Xavier	0-2	0-0	0-0	1-2-3	5	0	0	0	0	1	14
^at Creighton	2-2	0-0	1-3	1-5-6	3	5	1	0	4	0	24
^Seton Hall	3-6	0-0	4-6	6-5-11	3	10	1	1	3	1	30
^at Georgetown	5-6	0-0	4-8	3-3-6	4	14	0	1	1	1	30
^Providence	1-3	0-0	0-0	1-5-6	4	2	0	1	5	1	27
^DePaul	6-8	0-0	4-7	4-6-10	4	16	0	2	6	0	32
^at Xavier	0-0	0-0	0-0	0-2-2	5	0	0	1	1	0	12
^at Butler	0-1	0-0	0-1	2-3-5	2	0	1	2	4	1	26
^St. John's (NY)	1-2	0-0	6-10	3-4-7	4	8	0	0	0	1	25
^Villanova	1-2	0-0	0-2	1-6-7	5	2	2	0	2	0	16
^at DePaul	1-1	0-0	0-0	2-4-6	4	2	3	0	6	0	16
^Butler	6-7	0-0	3-4	3-8-11	1	15	1	0	3	0	32
^at Providence	0-0	0-0	0-3	0-3-3	4	0	0	2	1	0	17
^at Villanova	1-1	0-0	0-1	0-1-1	4	2	0	0	1	0	13
^Creighton	1-2	0-0	2-2	0-3-3	4	4	0	2	1	1	21
^at Seton Hall	2-3	0-0	2-3	3-3-6	4	6	0	0	1	0	24
Georgetown	2-3	0-0	0-2	3-2-5	4	4	2	0	0	0	18
*^vs. St. John's	2-4	0-0	5-7	1-3-4	3	9	0	0	2	0	20
*^vs. Seton Hall	1-1	0-0	0-1	1-1-2	4	2	0	0	0	0	13
+^vs. Murray St.	0-2	0-0	0-0	4-2-6	4	0	0	2	2	0	17
A - Camo started											

2019-20 [AT MARQUETTE]

Opponent	FG	3FG	FT	O-D-R	PF	Pts	Α	TO	В	S	MIN
^Loyola Maryland	3-4	0-0	1-2	2-6-8	2	7	0	1	8	0	21
^Purdue	2-5	0-0	2-4	1-8-9	2	6	1	0	1	2	4
^at Wisconsin	1-2	0-0	0-0	1-0-1	4	2	1	1	1	0	18
^Robert Morris	2-4	0-0	4-5	2-2-4	3	8	0	0	2	0	23
^vs. Davidson	0-0	0-0	3-4	0-2-2	5	3	0	2	1	0	10
^vs. Southern California	3-6	0-0	0-2	1-2-3	4	6	1	2	2	1	18
^vs. Maryland	0-3	0-0	0-0	0-0-0	2	0	1	0	0	0	10
^Jacksonville	3-6	0-0	5-10	3-4-7	3	11	1	1	2	2	17
^at Kansas St.	1-4	0-0	1-2	3-5-8	5	3	1	0	3	0	22
^Grambling	3-3	0-0	2-4	0-4-4	3	8	1	1	0	1	23
^North Dakota St.	2-4	0-0	1-3	1-5-6	1	5	2	1	3	1	23
^Central Ark.	3-5	0-0	6-9	3-3-6	3	12	1	2	2	0	15
^at Creighton	0-1	0-0	0-0	1-0-1	0	0	0	2	0	0	8
^Villanova	2-4	0-0	2-3	2-8-10	1	6	1	0	4	1	33
^Providence	0-1	0-0	0-0	2-2-4	5	0	0	1	1	1	14
^at Seton Hall	0-3	0-0	0-0	1-2-3	5	0	1	0	0	0	14
^Xavier	4-6	0-0	2-2	3-4-7	3	10	2	0	0	0	22
^at Georgetown	3-5	0-0	0-0	2-3-5	4	6	0	0	0	0	18
^St. John's (NY)	0-0	0-0	1-2	2-3-5	4	1	1	2	6	1	25
^at Butler	1-3	0-0	3-4	2-4-6	1	5	0	1	7	1	39
^at Xavier	1-3	0-0	1-2	3-1-4	2	3	0	2	1	1	34
^DePaul	1-2	0-0	3-4	1-3-4	2	5	0	1	1	1	21
^Butler	2-3	0-0	0-0	3-4-7	0	4	1	1	1	0	21
^at Villanova	2-3	0-0	0-0	4-1-5	4	4	1	2	2	0	21
^Creighton	6-6	0-0	0-3	2-8-10	2	12	1	1	2	0	31
^at Providence	2-2	0-0	2-2	2-4-6	1	6	0	1	1	0	27
^Georgetown	2-2	0-0	2-2	0-2-2	3	6	0	0	2	0	19
Seton Hall	4-6	0-0	0-2	3-7-10	2	8	2	0	1	0	23
^at DePaul	3-6	0-0	1-2	4-3-7	4	7	2	0	0	0	19
^at St. John's (NY)	0-0	0-0	0-2	0-2-2	1	0	0	2	1	0	7

^{^ -} Game started

2020-21 [AT MARQUETTE]

Opponent	FG	3FG	FT	O-D-R	PF	Pts	Α	TO	В	S	MIN
^ArkPine Bluff	2-4	0-0	9-10	4-8-12	2	13	1	2	5	1	23
^Eastern III.	3-3	1-1	2-3	2-7-9	3	9	1	0	2	1	29
^Oklahoma St.	2-2	1-1	2-2	3-5-8	4	7	3	6	2	0	32
^Wisconsin	2-4	0-0	0-4	0-2-2	4	4	0	1	0	0	24
^Green Bay	4-6	0-0	0-0	3-9-12	2	8	2	2	3	1	33
^at UCLA	0-2	0-0	0-0	2-4-6	4	0	2	1	1	0	26
^at Creighton	3-3	0-0	1-2	0-6-6	4	7	1	2	1	0	20
^Seton Hall	6-9	1-1	0-0	0-1-1	2	13	2	2	4	1	28
^at Xavier	5-9	0-1	4-4	2-2-4	5	14	0	3	0	0	27
^Villanova	3-5	0-0	4-6	1-1-2	2	10	1	4	0	1	24
^at Georgetown	1-3	0-0	0-0	0-2-2	3	2	1	1	1	2	18
^UConn	4-8	0-0	1-3	2-2-4	3	9	0	2	0	0	30
^Providence	2-4	0-0	0-0	2-4-6	3	4	3	1	2	2	26
^at St. John's (NY)	2-5	0-0	5-5	3-3-6	3	9	2	3	3	0	31
^DePaul	2-7	0-0	0-0	2-6-8	3	4	1	1	2	0	28
^at Providence	4-7	0-0	1-2	0-7-7	3	9	2	2	1	0	27
^St. John's (NY)	5-11	0-0	6-8	4-4-8	0	16	2	1	2	1	37
^Butler	2-2	0-0	1-3	0-5-5	5	5	1	2	2	0	28
^Creighton	5-5	0-0	0-0	1-1-2	4	10	3	3	3	2	27
^at Villanova	4-6	0-0	0-0	2-2-4	4	8	1	1	2	2	31
^at Seton Hall	3-8	0-0	8-9	4-3-7	2	14	0	4	1	0	33
^at Butler	4-6	0-0	7-8	2-4-6	2	15	0	1	0	0	26
^at North Carolina	5-7	0-0	1-2	3-2-5	4	11	0	0	1	0	29
^at UConn	3-5	0-0	0-0	0-1-1	1	6	0	2	0	0	25
at DePaul	0-1	0-0	0-0	0-0-0	0	0	0	0	0	0	2
^Xavier	2-3	0-0	2-2	0-3-3	4	6	4	3	2	2	27
*^vs. Georgetown	1-3	0-0	0-0	0-0-0	0	2	0	0	0	1	16

^{^-} Game started * - Big East Tournament



^{^ -} Game started * - Big East Tournament + - NIT

^{^ -} Game started * - Big East Tournament + - NCAA Tournament



34 Bates Jones

F | 6-8 | 222 | GR-4L CHARLOTTE, N.C. CHARLOTTE LATIN/DAVIDSON COLLEGE

2021-22 [AT DUKE]

Joined Duke prior to the 2021-22 season following his graduation from Davidson College

2020-21 [AT DAVIDSON]

- Finished Davidson career with 96 games played, including five starts, averaging 1.7 points and 1.9 rebounds per game
- Played in 22 games with two starts as a senior
- Went 2-of-2 from the floor, 1-of-1 from three-point range and 2-of-2 from the free throw line for seven points versus Texas
- Secured 12 rebounds at Rhode Island
- Scored a career-high 15 points on 6-of-11 shooting to go with eight boards against Southern Virginia

2019-20 [AT DAVIDSON]

- Averaged 2.7 points and 2.4 rebounds in 30 games
- Scored seven points and brought in four rebounds at Rhode Island
- Recorded four points, five rebounds and two assists against Saint Joseph's
- Went 2-of-3 from the field and 4-of-4 from the free throw line for a season-high nine points at Fordham
- Netted eight points on 3-of-4 shooting versus Fordham

2018-19 [AT DAVIDSON]

- Appeared in 25 games
- Scored 12 points on 5-of-8 shooting with seven rebounds and three assists against Central Penn
- Went 4-of-4 at the charity stripe versus VCU

2017-18 [AT DAVIDSON]

- Played in 19 games as a freshman
- Scored first collegiate points at George Mason
- Grabbed a season-best three rebounds at Fordham
- Had two points, two rebounds and an assist versus Saint Joseph's

HIGH SCHOOL

- Three-year letterwinner at Charlotte Latin
- Averaged 15.7 points and 9.5 rebounds as a senior
- Named CISAA All-Conference his junior season
- Was an all-state quarterback in football and led Charlotte Latin to the NCISAA State Championship in 2016
- Member of the Headmaster's List

- Born March 14, 1999 in Charlotte, N.C.
- Son of Steve and Becca Jones
- Earned his degree in History from Davidson College and is enrolled in the MMS Program at Duke's Fuqua School of Business
- Has two sisters, Becca and Ruthie, and one brother, Daniel
- Brother, Daniel, lettered three seasons at Duke (2016-18) as a quarterback, while serving as
 a two-year team captain and currently is a member of the New York Giants football team
- Sister, Ruthie, is currently a goalkeeper on the Duke women's soccer team
- Sister, Becca, was a four-year letterwinner with the Davidson field hockey program



CARFFR	STATISTICS	ΑT	DAVIDSON
CAILLIN	JIMIIJIIGJ	Λı	DATIDOUN

SEASON	GP-GS	MP	FG-FGA	PCT.	3PT-A	PCT.	FT-FTA	PCT.	REB.	AVG.	PF-DQ	AS	T0	BS	ST	TP	AVG.
2017-18	19-0	46	2-9	.222	0-3	.000	0-0	.000	17	0.9	6-0	8	2	0	0	4	0.2
2018-19	25-0	177	7-19	.368	1-4	.250	7-10	.700	37	1.5	29-2	13	10	1	0	22	0.9
2019-20	30-3	460	27-78	.346	15-48	.313	12-18	.667	72	2.4	60-1	30	21	6	11	81	2.7
2020-21	22-2	278	20-52	.385	12-32	.375	6-6	1.000	58	2.6	34-0	18	5	0	7	58	2.6
Total	96-5	961	56-158	.354	28-87	.322	25-34	.735	184	1.9	129-3	69	38	7	18	165	1.7

CAREER H	HIGH	S	
Points	15	vs. Southern Virginia	2/19/21
Rebounds	12	at Rhode Island	12/8/20
Assists	3	3x, last vs. VCU	3/6/20
Steals	2	4x, last vs. St. Bonaventure	2/24/21
FG Made	6	vs. Southern Virginia	2/19/21
3FG Made	3	2x, last vs. George Mason	3/5/21
FT Made	4	2x, last at Fordham	1/19/20
Minutes	28	at George Washington	1/29/20

2017-18 [AT DAVIDSON]

Opponent	FG	3FG	FT	O-D-R	PF	Pts	Α	TO	В	s	MIN
Charleston Southern	0-0	0-0	0-0	1-0-1	0	0	1	0	0	0	9
UNCW	0-0	0-0	0-0	0-1-1	0	0	0	0	0	0	2
at Charlotte	0-0	0-0	0-0	0-1-1	0	0	0	0	0	0	2
at Virginia	0-0	0-0	0-0	0-1-1	1	0	0	0	0	0	1
vs. Akron	0-0	0-0	0-0	0-0-0	0	0	0	0	0	0	1
Saint Louis	0-0	0-0	0-0	0-0-0	0	0	0	0	0	0	0
at George Mason	1-2	0-1	0-0	1-0-1	0	2	1	1	0	0	3
George Washington	0-1	0-1	0-0	0-0-0	1	0	0	0	0	0	3
at Fordham	0-3	0-0	0-0	2-1-3	0	0	2	0	0	0	4
La Salle	0-1	0-1	0-0	0-0-0	0	0	0	0	0	0	3
at George Washington	0-0	0-0	0-0	0-2-2	3	0	1	0	0	0	3
Saint Joseph's	1-1	0-0	0-0	0-2-2	0	2	1	0	0	0	5
at Rhode Island	0-0	0-0	0-0	0-1-1	0	0	0	0	0	0	1
Fordham	0-0	0-0	0-0	0-1-1	0	0	1	0	0	0	4
at Duquesne	0-0	0-0	0-0	0-1-1	0	0	0	0	0	0	1
at St. Bonaventure	0-0	0-0	0-0	1-0-1	0	0	1	1	0	0	0
*vs. Saint Louis	0-1	0-0	0-0	0-0-0	1	0	0	0	0	0	3
*vs. St. Bonaventure	0-0	0-0	0-0	0-0-0	0	0	0	0	0	0	1
+vs. Kentucky	0-0	0-0	0-0	1-0-1	0	0	0	0	0	0	0

- * A-10 Tournament + NCAA Tournament

2018-19	ГΛТ	DVVI	DCUNI
2010 13	ואו		וווטכע

ZOIO 17 [AI DAVIDSON]											
Opponent	FG	3FG	FT	O-D-R	PF	Pts	Α	TO	В	S	MIN
Cleveland State	0-1	0-0	0-0	0-0-0	0	0	0	1	0	0	3
Dartmouth	0-1	0-1	0-0	0-0-0	0	0	0	0	0	0	3
vs. Purdue	0-0	0-0	0-0	1-2-3	2	0	0	0	0	0	8
Charlotte	0-0	0-0	0-0	0-2-2	1	0	0	0	0	0	4
at UNCW	0-0	0-0	0-0	0-2-2	1	0	0	0	0	0	13
Winthrop	0-1	0-0	0-0	0-4-4	2	0	1	0	0	0	9
vs. Temple	0-0	0-0	0-0	0-0-0	0	0	0	0	0	0	4
at Wake Forest	0-0	0-0	0-0	0-0-0	0	0	1	0	0	0	2
Central Penn	5-8	0-0	2-2	3-4-7	1	12	3	0	0	0	23
at North Carolina	1-3	2-Jan	0-0	0-1-1	1	3	2	0	1	0	8
Duquesne	0-0	0-0	0-0	0-0-0	0	0	0	0	0	0	2
at George Mason	0-1	0-1	0-0	0-3-3	1	0	1	2	0	0	14
VCU	0-0	0-0	4-4	1-0-1	0	4	0	0	0	0	5
at Saint Joseph's	0-0	0-0	0-0	0-0-0	1	0	0	0	0	0	1
Richmond	0-1	0-0	1-2	2-2-4	2	1	0	0	0	0	8
George Washington	0-1	0-0	0-2	0-3-3	2	0	1	1	0	0	15
at Saint Louis	1-1	0-0	0-0	0-0-0	5	2	1	4	0	0	11
at St. Bonaventure	0-0	0-0	0-0	0-0-0	0	0	0	0	0	0	2
Rhode Island	0-0	0-0	0-0	0-0-0	0	0	0	0	0	0	2
Dayton	0-0	0-0	0-0	0-0-0	5	0	1	0	0	0	6
at La Salle	0-0	0-0	0-0	2-0-2	0	0	1	1	0	0	8
Fordham	0-0	0-0	0-0	1-2-3	2	0	1	1	0	0	12
St. Bonaventure	0-0	0-0	0-0	0-0-0	1	0	0	0	0	0	5
*vs. Saint Louis	0-1	0-0	0-0	1-0-1	0	0	0	0	0	0	2
+Lipscomb	0-0	0-0	0-0	0-1-1	2	0	0	0	0	0	7

- ^ Game started * A-10 Tournament + NIT



2019-20 [AT DAVIDSON]

Opponent	FG	3FG	FT	O-D-R	PF	Pts	Α	TO	В	S	MIN
vs Auburn	0-2	0-1	1-2	4-3-7	4	1	2	3	0	0	28
at Charlotte	0-1	0-0	0-0	0-1-1	2	0	0	1	0	0	8
UNCW	0-1	0-1	0-0	0-1-1	0	0	0	0	0	0	9
Nevada	2-2	1-1	0-0	0-0-0	2	5	0	0	0	0	9
Wake Forest	0-3	0-3	0-0	0-1-1	2	0	0	0	0	0	12
vs. Marquette	1-2	0-1	0-0	0-0-0	4	2	0	0	0	0	12
vs. Fairfield	1-5	1-1	0-0	1-3-4	2	3	0	0	1	0	18
vs. Temple	0-2	0-2	0-0	1-0-1	0	0	0	3	0	0	12
at Northeastern	2-3	1-1	1-2	1-1-2	0	6	0	0	0	0	11
Coppin State	1-5	1-2	0-0	1-1-2	3	3	3	0	0	0	15
at Loyola Chicago	0-1	0-1	0-0	0-0-0	1	0	0	0	0	2	10
at Vanderbilt	0-1	0-0	0-0	2-1-3	2	0	3	0	0	0	12
at Duquesne	1-3	1-3	0-0	2-1-3	3	3	1	1	0	2	17
^at Rhode Island	2-4	1-3	1-2	1-3-4	3	7	1	1	1	1	24
^Saint Joseph's	1-2	1-1	1-4	2-3-5	1	4	2	0	0	1	14
Richmond	2-3	0-1	0-0	1-2-3	2	4	1	1	0	0	15
at Fordham	2-3	1-2	4-4	1-2-3	0	9	1	0	0	0	20
^Saint Louis	2-7	1-4	0-0	0-3-3	1	5	1	0	0	1	21
George Mason	3-4	1-2	0-0	4-0-4	3	7	2	1	0	1	27
at George Washington	2-6	1-3	0-0	1-4-5	3	5	1	1	0	1	28
Massachusetts	1-1	1-1	0-0	0-3-3	2	3	2	1	0	0	18
at VCU	0-1	0-0	0-0	1-2-3	0	0	1	1	0	1	15
Fordham	3-4	2-3	0-1	1-1-2	2	8	0	0	1	0	15
at St. Bonaventure	1-2	1-1	0-0	0-0-0	4	3	0	0	1	0	11
at Saint Joseph's	0-0	0-0	0-0	0-0-0	2	0	2	2	0	1	12
Rhode Island	0-2	0-2	3-4	3-0-3	3	3	2	3	1	0	19
La Salle	0-1	0-1	0-0	0-4-4	5	0	0	2	1	0	16
at Dayton	0-3	0-2	0-0	0-1-1	1	0	1	0	0	0	12
at Richmond	0-4	0-3	0-0	0-2-2	1	0	1	0	0	0	11
VCU	0-0	0-0	0-0	1-1-2	2	0	3	0	0	0	9

^{^ -} Game started

2020-21 [AT DAVIDSON]

Opponent	FG	3FG	FT	0-D-R	PF	Pts	Α	TO	В	S	MIN
High Point	0-0	0-0	0-0	0-1-1	3	0	0	1	0	0	7
vs. Texas	2-2	1-1	2-2	1-0-1	3	7	0	1	0	0	17
vs. Providence	1-1	1-1	0-0	0-0-0	0	3	1	0	0	0	6
vs. UNLV	0-0	0-0	2-2	1-3-4	3	2	0	0	0	1	9
Ga. Southern	0-1	0-0	0-0	0-2-2	4	0	2	1	0	0	10
Charlotte	0-0	0-0	0-0	1-2-3	3	0	1	0	0	0	10
at Rhode Island	0-5	0-3	0-0	2-10-12	1	0	0	0	0	0	25
Vanderbilt	0-3	0-3	0-0	1-2-3	0	0	1	0	0	0	11
Richmond	0-0	0-0	0-0	0-2-2	1	0	0	1	0	2	6
at Duquesne	0-3	0-1	0-0	0-2-2	0	0	0	0	0	0	8
Dayton	0-2	0-1	0-0	2-1-3	3	0	2	0	0	0	13
Saint Joseph's	0-2	0-1	0-0	1-0-1	0	0	1	1	0	0	10
at La Salle	1-2	1-2	0-0	2-2-4	1	3	0	0	0	0	14
Fordham	0-0	0-0	2-2	0-2-2	0	2	2	0	0	0	11
at Massachusetts	2-3	0-1	0-0	0-2-2	0	4	0	0	0	0	12
^Southern Va.	6-11	3-5	0-0	3-5-8	1	15	1	0	0	1	26
at St. Bonaventure	0-2	0-1	0-0	0-0-0	1	0	0	0	0	0	13
St. Bonaventure	1-2	1-2	0-0	0-0-0	1	3	2	0	0	2	15
^VCU	1-3	1-2	0-0	0-2-2	1	3	2	0	0	0	15
*vs. George Mason	4-5	3-4	0-0	0-1-1	3	11	2	0	0	1	13
*at VCU	2-4	1-3	0-0	1-3-4	1	5	1	0	0	0	14
+vs. NC State	0-1	0-1	0-0	0-1-1	4	0	0	0	0	0	12

- +vs. NC State
 ^ Game started
 * A-10 Tournament
 + NIT



O Wendell Moore Jr.

F | 6-5 | 213 | JR-2L CHARLOTTE, N.C. COX MILL HIGH SCHOOL

2021-22

- Named a team captain, along with Joey Baker
- Selected second-team Preseason All-ACC

2020-21

- All-ACC Academic Team for the second straight season
- Played in all 24 games for the Blue Devils and made 18 starts, including a start in each
 of the final 15 games
- Averaged 9.7 points per game on 86-of-206 (.417) field goal shooting
- Shook off a slow start to average 11.2 points over the final 19 games, after averaging just 3.8 points over the first five contests
- Shot .454 (79-of-174) from the field over the season's final 19 games
- Recorded 4.8 rebounds per game and ranked third on the team with 65 assists
- Upped his scoring and rebound averages to 10.9 and 5.2, respectively, in ACC play
- Scored 13 points on 6-of-11 shooting while grabbing four rebounds in the season-opening win over Coppin State (11/28)
- Led the Blue Devils to a win over Boston College (1/6), scoring a game-high 25 points on 8-of-13 shooting to go with four rebounds
- Contributed 15 points off the bench at Pitt (1/19) going 5-of-10 from the field and 3-of-6 from three-point range
- Scored 11 points with three three-pointers and four rebounds in the win over Clemson (1/30)
- Went 7-of-9 from the field for 18 points with six boards and three assists at Miami (2/1)
- Scored 15 points on 6-of-9 shooting versus North Carolina (2/6), while adding five rebounds and four assists
- Notched his first double-double of the season in the home game against Notre Dame (2/9), going for 24 points on 9-of-16 shooting with 10 boards
- Shot 5-of-9 from the floor for 11 points and four rebounds at Wake Forest (2/17)
- Dished out a career-high seven assists, brought in five rebounds and scored four points in the win over No. 7 Virginia (2/20)
- Went for 13 points, nine rebounds and four assists against Louisville (2/27)
- Finished 9-of-19 from the floor for 20 points with eight boards, three dimes and four steals at Georgia Tech (3/2)
- Scored nine points, grabbed seven boards and dished out five assists in the ACC Tournament win over Louisville (3/10)
- Named to the preseason watch list for the Julius Erving Award, presented to the nation's best small forward
- Selected second-team Preseason All-ACC
- Named to Naismith Trophy watch list

2019-20

- All-ACC Academic Team
- Played in 25 games with 11 starts, averaging 7.4 points, 4.2 rebounds and 1.9 assists
- Upped his scoring and rebounding averages in ACC play to 8.0 points and 4.6 rebounds
- Finished with 10 points (5-of-6 shooting) in 15 minutes against Colorado State (11/8)
- Made his first two career starts against Cal and Georgetown as Duke won the 2K Empire Classic at Madison Square Garden
- Totaled 27 points, 13 rebounds and eight assists in the wins over Cal and Georgetown, including 17 points, six boards and three assists in the title game win over the Hoyas
- Netted 12 points and logged five boards in his ACC debut at Virginia Tech (12/6)
- Tied then-career high in rebounds (seven) and steals (four) to go along with 10 points in the win against Brown (12/28)
- Contributed 11 points on 4-of-6 shooting at Miami (1/4)
- Missed six games midseason with a hand injury
- Made one of the plays of the year nationally with a game-winning tip-in at the buzzer in overtime as Duke beat North Carolina, 98-96 (2/8)
- Finished the UNC win with his first career double-double, scoring 17 points with a career-high 10 rebounds on 5-of-8 shooting and 7-of-10 at the free throw line
- Erupted for a career high 25 points at Wake Forest (2/25), going 5-of-8 from the field and 15-of-16 from the foul line -- the 15 made free throws setting a Duke freshman single-game record
- The Wake performance allowed him to establish a Duke freshman single-game record for fewest field goal attempts (eight) in a 20-point game
- Became the first Blue Devil to make 15 or more free throws since Grayson Allen (3/17/16)



USA BASKETBALL

- Two-time USA Basketball gold medalist for the 2017 FIBA Americas U16 Championship and 2018 FIBA U17 World Cup
- In five starts for the gold medal winning USA U16 Team, averaged 6.0 points and 3.0 rebounds and racked up a team-leading 15 steals for the tournament
- Started all seven games for the American U17 squad in 2018 and posted averages of 8.4 points, 3.0 rebounds, 20 steals and 18 assists
- Scored 13 points with five rebounds in the Nike Hoops Summit win over Team World on April 12, 2019 at the Moda Center in Portland, Ore.

HIGH SCHOOL

- Five-star wing
- Ranked No. 18 in the ESPN 100 and the No. 3 small forward
- Top-ranked player in North Carolina
- Averaged 17.3 points, 6.5 rebounds, 3.7 assists and shot .531 from the field in the Nike EYBL circuit for Team CP3
- Averaged 25 points, 2.9 assists and 2.3 steals to help Cox Mill win its second straight 3A state title this past season
- Has won back-to-back North Carolina state finals MVP honors
- Was a 2,000-point scorer for Cox Mill HS
- Becomes Duke's first Charlotte-area player since former Charlotte Christian star Seth Curry played for the Blue Devils during the 2012-13 season
- Chose Duke over in-state ACC rivals North Carolina, Wake Forest and NC State

- Full name is Wendell Horace Moore Jr.
- Born September 18, 2001 in Richmond, Va.
- Son of Wendell and Marie Moore
- His father played basketball at Christopher Newport University
- Majoring in Visual and Media Studies at Duke

				2019-20	0						
Opponent	FG	3FG	FT	0-D-R	PF	Pts	Α	TO	В	S	MIN
vs. [3] Kansas	1-6	0-0	0-0	2-0-2	3	2	0	4	0	0	12
Colorado State	5-6	0-0	0-2	0-1-1	2	10	0	3	0	1	15
Central Arkansas	4-12	0-1	2-2	2-1-3	3	10	3	1	0	4	25
Georgia State	1-5	0-1	0-0	3-1-4	1	2	0	2	0	2	11
^vs. Cal	3-7	1-3	3-6	5-2-7	1	10	5	1	0	0	25
^vs. Georgetown	7-10	1-1	2-2	2-4-6	4	17	3	7	1	1	36
^Stephen F. Austin	2-5	0-0	5-7	1-2-3	2	9	3	3	0	0	34
^Winthrop	0-2	0-0	0-0	0-1-1	2	0	1	2	0	0	19
^at [11] Michigan St	ate 0-1	0-0	0-0	0-1-1	3	0	1	0	0	1	10
at Virginia Tech	4-6	0-0	4-4	1-4-5	2	12	2	0	0	1	27
Wofford	2-8	0-0	0-0	3-4-7	2	4	3	2	0	- 1	24
Brown	5-11	0-0	0-0	3-4-7	2	10	3	3	0	4	27
Boston College	4-6	1-1	2-2	1-3-4	1	11	2	2	0	0	25
at Miami	3-7	0-0	0-0	3-1-4	1	6	2	3	0	0	21
at Georgia Tech	dnp (injury)										
Wake Forest	dnp (injury)										
at Clemson	dnp (injury)										
[11] Louisville	dnp (injury)										
Miami	dnp (injury)										
Pittsburgh	dnp (injury)										
at Syracuse	1-3	1-1	2-2	0-1-1	5	5	3	5	0	1	24
at Boston College	3-7	0-1	1-2	2-1-3	2	7	1	2	1	0	30
^at North Carolina	5-8	0-1	7-10	6-4-10	2	17	2	2	1	1	30
^[8] Florida State	2-6	0-1	0-0	1-2-3	2	4	2	4	1	0	25
^Notre Dame	0-5	0-2	2-2	0-5-5	1	2	1	2	1	0	17
at NC State	2-5	0-1	0-0	0-7-7	3	4	1	2	0	0	29
^Virginia Tech	0-5	0-2	3-4	0-4-4	0	3	3	1	1	1	26
^at Wake Forest	5-8	0-1	15-16	1-4-5	4	25	3	5	0	3	40
^at Virginia	1-5	0-1	0-0	1-1-2	3	2	0	1	0	1	20
NC State	3-6	0-1	4-4	0-6-6	1	10	1	2	0	0	26
North Carolina	1-4	0-0	2-2	3-2-5	1	4	2	2	0	0	23
^ - Game started											

				2020-2	1						
Opponent	FG	3FG	FT	0-D-R	PF	Pts	Α	TO	В	S	MIN
^Coppin State	6-11	1-2	0-0	2-2-4	4	13	2	3	0	0	26
^[8] Michigan State	0-9	0-6	4-4	1-2-3	2	4	2	3	0	1	30
^Bellarmine	1-7	0-1	0-1	1-1-2	1	2	1	1	0	2	20
[6] Illinois	0-3	0-0	0-0	0-1-1	1	0	0	1	0	0	7
at Notre Dame	0-2	0-0	0-0	0-4-4	1	0	1	2	1	0	9
Pittsburgh	ppd.										
at [18] Florida State	ppd.										
Boston College	8-13	2-3	7-8	1-3-4	1	25	1	0	0	4	30
Wake Forest	1-7	0-2	2-2	2-6-8	4	4	2	4	0	1	28
at [20] Virginia Tech	2-6	0-2	0-1	3-2-5	2	4	0	0	0	0	15
at Pittsburgh	5-10	3-6	2-3	0-4-4	2	15	3	0	0	1	31
^at Louisville	4-10	1-5	0-0	1-3-4	3	9	3	2	0	0	34
^Georgia Tech	1-5	0-0	2-2	1-4-5	3	4	3	4	0	0	29
^Clemson	4-13	3-9	0-0	1-3-4	3	11	1	1	0	2	25
^at Miami	7-9	1-1	3-3	3-3-6	3	18	3	2	0	1	35
^North Carolina	6-9	1-3	2-3	1-4-5	2	15	4	2	0	1	29
^Notre Dame	9-16	2-5	4-4	3-7-10	1	24	3	0	1	0	35
^at NC State	2-7	0-3	1-2	0-2-2	3	5	6	2	0	3	30
^at Wake Forest	5-9	1-3	0-0	1-3-4	2	11	2	4	1	0	24
^[7] Virginia	2-7	0-1	0-0	0-5-5	3	4	7	1	0	0	29
^Syracuse	3-9	1-4	0-0	1-3-4	1	7	4	1	1	0	29
^Louisville	3-6	1-4	6-7	2-7-9	4	13	4	2	0	1	39
^at Georgia Tech	9-19	2-4	0-0	2-6-8	3	20	3	1	0	4	40
^at North Carolina	3-7	0-3	2-2	2-2-4	3	8	2	3	1	4	30
*^vs. Boston College	2-6	2-4	2-2	0-3-3	3	8	3	5	0	4	21
*^vs. Louisville	3-6	1-2	2-2	1-6-7	2	9	5	4	0	0	36
^ - Game started											

^{^ -} Game started
[] - AP ranking
* - ACC Tournament

^{^ -} Game started
[] - AP ranking

THE PERSON NAMED IN COLUMN 1997	DUKE	

						C	AREER STA	TISTICS									
SEASON	GP-GS	MP	FG-FGA	PCT.	3PT-A	PCT.	FT-FTA	PCT.	REB.	AVG.	PF-DQ	AS	TO	BS	ST	TP	AVG.
2019-20	25-11	601	64-154	.416	4-19	.211	54-67	.806	106	4.2	53-1	47	61	6	22	186	7.4
2020-21	24-18	664	86-206	.417	22-73	.301	39-46	.848	114	4.8	57-0	65	48	5	29	233	9.7
Total	49-29	1265	150-360	.417	26-92	.283	93-113	.823	220	4.5	110-1	112	109	11	51	419	8.6
					CARE	ER ACC	REGULAR S	SEASON	STATIS	TICS							
SEASON	GP-GS	MP	FG-FGA	PCT.	3PT-A	PCT.	FT-FTA	PCT.	REB.	AVG.	PF-DQ	AS	TO	BS	ST	TP	AVG.
2019-20	14-6	363	34-81	.420	2-13	.154	42-48	.875	64	4.6	28-1	25	33	5	8	112	8.0
2020-21	18-13	523	74-164	.451	18-58	.310	31-37	.838	94	5.2	44-0	52	31	5	22	197	10.9
Total	32-19	886	108-245	.441	20-71	.282	73-85	.859	158	4.9	72-1	777	64	10	30	309	9.7
					*****		AA TOURNA										
SEASON	GP-GS	MP	FG-FGA	PCT.	3PT-A	PCT.	FT-FTA	PCT.	REB.	AVG.	PF-DQ	AS	T0	BS	ST	TP	AVG.
2019-20			not played (
Total	0-0	0	0-0	.000	0-0	.00	0-0	.000	0	0.0	0-0	0	0	0	0	0	0.0
					CAF	REER AC	C TOURNA	MENT S	TATISTI	CS							
		MP	FG-FGA	PCT.	3PT-A	PCT.	FT-FTA	PCT.	REB.	AVG.	PF-DQ	AS	T0	BS	ST	TP	AVG.
SEASON	GP-GS	IVIT															
2019-20			not played (:00VID-19	oandemic)												
			not played (1 5-12	.417	oandemic) 3-6	.500	4-4	1.000	10	5.0	5-0	8	9	0	4	17	8.5

Points	25	2x, last vs. Boston College	1/6/2
Rebounds	10	2x, last vs. Notre Dame	2/9/2
Assists	7	vs. Virginia	2/20/2
Steals	4	6x, last vs. Boston College	3/9/2
FG Made	9	2x, last at Georgia Tech	3/2/2
3FG Made	3	2x, last vs. Clemson	1/30/2
FT Made	15	at Wake Forest	2/25/20
Minutes	40	24 last at Coorgia Took	2/2/2
Millurez	40	2x, last at Georgia Tech	3/2/2
PRODUCTI		· •	-,,
	ON	20-21	CAREER
PRODUCTI	ON e poi	20-21	CAREER 20
PRODUCTI Double-figur	ON re poi	20-21	CAREER 20 2
PRODUCTI Double-figur Double-doub 20-pt games	ON re poi	20-21 nts 10	CAREER 20 2
PRODUCTI Double-figur Double-doub	ON re poir oles	20-21 nts 10 1	CAREER 20 2 4
PRODUCTI Double-figur Double-doub 20-pt games Dunks	ON re poir oles	20-21 nts 10 1 3 3	20 20 20 20 20 0



3 Jeremy Roach

G | 6-1 | 172 | SO-1L LEESBURG, VA. ST. PAUL VI HIGH SCHOOL

2020-21

- Played in all 24 games and made 18 starts in his rookie season
- Averaged 8.7 points per game on 78-of-172 (.453) shooting and 26-of-84 (.310) threepoint shooting
- Ranked second on the team with 66 assists (2.8 per game)
- Started 15 of 18 games in ACC play while averaging 9.1 points and 2.5 assists
- Scored six points, dished out four assists and hauled in five rebounds in his Duke debut against Coppin State (11/28)
- Netted 13 points, recorded a game-high seven assists and brought down four rebounds in 31 minutes in the ACC/Big Ten Challenge versus No. 6 Illinois (12/8)
- Became the seventh Duke freshman all-time to have a game with seven or more assists and no turnovers
- Went 5-of-6 from the floor and 2-of-3 from three-point range for 14 points in the victory at Notre Dame (12/16)
- Scored 12 points on 5-of-8 shooting while recording six assists and two steals in the win over Boston College (1/6)
- Netted 12 points to go with four assists and two rebounds in the win over Wake Forest (1/9)
- Shot 6-of-14 from the field and 8-of-8 at the free throw line for a career-high 22 points at Virginia Tech (1/12)
- Recorded 11 points, five rebounds and three assists at Pitt (1/19)
- Went for 12 points on 4-of-7 shooting with three assists versus Clemson (1/30)
- Scored 16 points on 7-of-14 shooting and added five assists against North Carolina (2/6)
- Followed up with another 16-point effort versus Notre Dame (2/9), while recording two
 assists and two steals
- Shot 5-of-10 from the floor and 2-of-5 from beyond the arc for 12 points with three assists in the win over No. 7 Virginia (2/20)
- In the Virginia victory, two of his buckets in the game's final 12:07 tied the score -- a
 driving layup to make it 49-49 and a jumper in the paint to make it 60-60
- Finished 5-of-7 from the field, including 4-of-5 from long range, for 14 points and career-high tying totals in rebounds (five) and assists (seven) in the victory over Syracuse (2/22)
- Netted 10 points with three assists and two rebounds at North Carolina (3/6)
- Went 3-of-4 from the field and 2-of-3 from deep and finished with eight points, five assists and four rebounds against BC in the ACC Tournament opening round (3/9)
- Hit back-to-back three-pointers at the end of the first half and finished with nine points in the ACC Tournament win over Louisville (3/10)

HIGH SCHOOL

- A five-star point guard
- Ranked No. 18 overall and the No. 4 point guard in ESPN 100's rankings for the class of 2020
- Averaged 19.1 points, 6.3 rebounds, 2.8 assists and 1.9 steals per game as a senior and quided St. Paul VI HS to the VISAA D-I State Championship
- Named to the Virginia All-State Boys Basketball Team presented by Suddenlink, picking up First Team honors
- Named the Virginia Gatorade Player of the Year as a senior
- 2020 McDonald's All-American
- Was selected to participate in the 2020 Jordan Brand Classic prior to the event's cancellation
- Named to the 2020 USA Nike Hoop Summit Team prior to the event's cancellation
- Named MaxPreps All-America honorable mention
- Missed his junior season of high school due to an ACL injury
- Played for Team Takeover in the Nike EYBL and averaged 6.6 points and 3.1 assists in the summer of 2018
- The first five-star player in the class of 2020 to announce his commitment, selecting Duke on May 8, 2019
- Chose the Blue Devils over Kentucky, North Carolina and Villanova, among others

USA BASKETBALL

- Won a pair of gold medals with USA Basketball at the 2017 FIBA Americas U-16 and the 2018 FIBA U-17 World Cup
- Was the starting point guard for the U-17 team and averaged 6.4 points and 2.7 assists

- Full name is Jeremy Hunter Roach
- Born on November 1, 2001 in Washington, D.C.
- Son of Carole Roach and Joe Roach
- Has an older sister, Chloe, and older brother, Jordan
- His brother Jordan played basketball at Christopher-Newport University and his sister Chloe played at Eastern Mennonite University



2020-21													
Opponent	FG	3FG	FT	O-D-R	PF	Pts	Α	TO	В	S	MIN		
Coppin State	2-5	1-3	1-4	2-3-5	3	6	4	3	0	2	29		
^[8] Michigan State	2-4	1-1	1-2	0-2-2	5	6	2	3	0	1	26		
Bellarmine	1-4	0-3	2-2	0-0-0	1	4	2	2	0	- 1	15		
[6] Illinois	5-11	0-1	3-4	2-2-4	0	13	7	0	0	0	31		
^at Notre Dame	5-6	2-3	2-2	1-1-2	1	14	0	2	0	0	35		
Pittsburgh	ppd.												
at [18] Florida State	ppd.												
^Boston College	5-8	0-1	2-4	1-1-2	3	12	6	4	0	2	32		
^Wake Forest	5-11	2-7	0-0	1-1-2	1	12	4	2	0	0	36		
^at [20] Virginia Tech	6-14	2-7	8-8	1-1-2	4	22	1	3	0	0	34		
^at Pittsburgh	5-15	0-6	1-4	2-2-4	5	11	3	4	0	2	38		
^at Louisville	0-3	0-2	0-0	1-3-4	4	0	2	2	0	0	26		
^Georgia Tech	0-3	0-3	0-0	0-1-1	3	0	0	2	0	- 1	16		
Clemson	4-7	2-5	2-2	1-2-3	2	12	3	1	0	0	24		
at Miami	1-3	0-1	0-0	0-0-0	0	2	0	1	0	1	14		
^North Carolina	7-14	2-6	0-0	0-0-0	1	16	5	2	0	3	28		
^Notre Dame	7-12	2-4	0-0	0-2-2	4	16	2	1	0	2	37		
^at NC State	1-3	0-2	0-0	0-3-3	4	2	2	2	0	0	35		
^at Wake Forest	1-6	0-2	0-0	1-3-4	1	2	1	0	0	0	28		
^[7] Virginia	5-10	2-5	0-0	0-0-0	4	12	3	3	0	0	32		
^Syracuse	5-7	4-5	0-0	0-5-5	3	14	7	3	0	1	34		
Louisville	1-5	0-4	1-2	0-0-0	4	3	1	3	0	1	21		
^at Georgia Tech	1-3	1-3	0-0	0-1-1	3	3	2	3	0	0	26		
^at North Carolina	3-7	1-2	3-4	1-1-2	3	10	3	0	0	1	20		
*^vs. Boston College	3-4	2-3	0-0	0-4-4	2	8	5	1	0	0	22		
*^vs. Louisville	3-6	2-4	1-2	0-0-0	4	9	1	0	1	0	21		



						C/	AREER STA	TISTICS									
SEASON	GP-GS	MP	FG-FGA	PCT.	3PT-A	PCT.	FT-FTA	PCT.	REB.	AVG.	PF-DQ	AS	T0	BS	ST	TP	AVG.
2020-21	24-18	657	78-172	.453	26-84	.310	27-40	.675	52	2.2	65-2	66	47	1	18	209	8.7
Total	24-18	657	78-172	.453	26-84	.310	27-40	.675	52	2.2	65-2	66	47	1	18	209	8.7
					CARE	ER ACC	REGULAR S	EASON	STATIS	TICS							
SEASON	GP-GS	MP	FG-FGA	PCT.	3PT-A	PCT.	FT-FTA	PCT.	REB.	AVG.	PF-DQ	AS	T0	BS	ST	TP	AVG.
2020-21	18-15	511	62-137	.453	20-68	.494	19-26	.731	37	2.1	50-1	45	38	0	14	163	9.1
Total	18-15	511	62-137	.453	20-68	.494	19-26	.731	37	2.1	50-1	45	38	0	14	163	9.1
SEASON 2019-20	GP-GS Tourr	MP nament	FG-FGA not played (PCT. COVID-19 _I	3PT-A	EER NC/ PCT.	AA TOURNA FT-FTA	MENT S PCT.	TATIST Reb.	ICS AVG.	PF-DQ	AS	TO	BS	ST	TP	AVG.
Total	0-0	0	0-0	.000	0-0	.00	0-0	.000	0	0.0	0-0	0	0	0	0	0	0.0
					CAF	REER AC	C TOURNA	MENT S	TATISTI	CS							
SEASON	GP-GS	MP	FG-FGA	PCT.	3PT-A	PCT.	FT-FTA	PCT.	REB.	AVG.	PF-DQ	AS	T0	BS	ST	TP	AVG.
JEAJON						F74	1.0	E00		2.0	6-0	6	- 1	- 1	0	17	0.5
2020-21	2-2	43	6-10	.600	4-7	.571	1-2	.500	4	2.0	0-0	0			U	17	8.5

CAREER HI	GHS		
Points	22	at Virginia Tech	1/12/21
Rebounds	5	2x, last vs. Syracuse	2/22/21
Assists	7	2x, last vs. Syracuse	2/22/21
Steals	3	vs. North Carolina	2/6/21
FG Made	7	2x, last vs. Notre Dame	2/9/21
3FG Made	4	vs. Syracuse	2/22/21
FT Made	8	at Virginia Tech	1/12/21
Minutes	38	at Pittsburgh	1/19/21
PRODUCTION	NC	20-21	CAREER
Double-figur	e poi	nts 12	12
Double-doub	les	0	0
20-point gan	nes	1	1
Dunks		0	0
5+ rebounds		2	0 2
2+ blocks		0	0
3+ assists		10	10
Three-point	plays	1	1

^{^ -} Game started
[] - AP ranking
* - ACC Tournament



30 Michael Savarino

G | 6-0 | 182 | JR-1L DURHAM, N.C. DURHAM ACADEMY

2020-21

- Made his career debut at North Carolina (3/6) and logged one minute of action
- Scored his first career point on a free throw while bringing down a rebound and recording an assist in the ACC Tournament win over Boston College (3/9)

2019-20

Did not see action

HIGH SCHOOL

- Averaged 7.3 points, 3.6 rebounds and 2.9 assists per game as a senior at Durham Academy
- His team went 28-4 in 2018-19
- Played 87 varsity games over his final three seasons, averaging 7.0 points and 3.0 rebounds for his career
- His career averages included 91 percent from the free-throw line and 35 percent from three-point range
- Two-time team captain

- Full name is Michael Giovanni Savarino
- Born March 26, 2001 in Durham, N.C.
- Son of Peter and Debbie Savarino
- Has two sisters, Emmie and Carly, and a brother, Joey
- His grandfather is Duke Head Coach Mike Krzyzewski and his mother, Debbie, is a Duke Assistant Director of Athletics
- Majoring in Sociology at Duke



2019-20												
Opponent	FG	3FG	FT	O-D-R	PF	Pts	Α	TO	В	S	MIN	
vs. [3] Kansas	dnp											
Colorado State	dnp											
Central Arkansas	dnp											
Georgia State	dnp											
vs. Cal	dnp											
vs. Georgetown	dnp											
Stephen F. Austin	dnp											
Winthrop	dnp											
at [11] Michigan State	dnp											
at Virginia Tech	dnp											
Wofford	dnp											
Brown	dnp											
Boston College	dnp											
at Miami	dnp											
at Georgia Tech	dnp											
Wake Forest	dnp											
at Clemson	dnp											
[11] Louisville	dnp											
Miami	dnp											
Pittsburgh	dnp											
at Syracuse	dnp											
at Boston College	dnp											
at North Carolina	dnp											
[8] Florida State	dnp											
Notre Dame	dnp											
at NC State	dnp											
Virginia Tech	dnp											
at Wake Forest	dnp											
at Virginia	dnp											
NC State	dnp											
North Carolina	dnp											
^ - Game started												

^{^ -} Game started [] - AP ranking

				2020-21
Opponent	FG	3FG	FT	O-D-R
Coppin State	dnp			
[8] Michigan State	dnp			

Coppin State	dnp										
[8] Michigan State	dnp										
Bellarmine	dnp										
[6] Illinois	dnp										
at Notre Dame	dnp										
Pittsburgh	ppd.										
at [18] Florida State	ppd.										
Boston College	dnp										
Wake Forest	dnp										
at [20] Virginia Tech	dnp										
at Pittsburgh	dnp										
at Louisville	dnp										
Georgia Tech	dnp										
Clemson	dnp										
at Miami	dnp										
North Carolina	dnp										
Notre Dame	dnp										
at NC State	dnp										
at Wake Forest	dnp										
[7] Virginia	dnp										
Syracuse	dnp										
Louisville	dnp										
at Georgia Tech	dnp										
at North Carolina	0-1	0-1	0-0	0-0-0	0	0	0	0	0	0	1
*vs. Boston College	0-0	0-0	1-2	1-0-1	1	1	1	0	0	0	3

^{*}vs. Louisville

^ - Game started

[] - AP ranking		
* - ACC Tournament		

dnp

CAREER STATISTICS															
GP-GS	MP	FG-FGA	PCT.	3PT-A	PCT.	FT-FTA	PCT.	REB.	AVG.	PF-DQ	AS	TO	BS	ST	TI
0-0	0	0-0	.000	0-0	.000	0-0	.000	0	0.0	0-0	0	0	0	0	(
2-0	4	0-1	.000	0-1	.000	1-2	.500	1	0.5	1-0	1	0	0	0	
2-0	4	0-1	.000	0-1	.000	1-2	.500	1	0.5	1-0	1	0	0	0	
	0-0 2-0	0-0 0 2-0 4	0-0 0 0-0 2-0 4 0-1	0-0 0 0-0 .000 2-0 4 0-1 .000	0-0 0 0-0 .000 0-0 2-0 4 0-1 .000 0-1	GP-GS MP FG-FGA PCT. 3PT-A PCT. 0-0 0 0-0 .000 0-0 .000 2-0 4 0-1 .000 0-1 .000	GP-GS MP FG-FGA PCT. 3PT-A PCT. FT-FTA 0-0 0 0-0 .000 0-0 .000 0-0 2-0 4 0-1 .000 0-1 .000 1-2	GP-GS MP FG-FGA PCT. 3PT-A PCT. FT-FTA PCT. 0-0 0 0-0 .000 0-0 .000 0-0 .000 2-0 4 0-1 .000 0-1 .000 1-2 .500	GP-GS MP FG-FGA PCT. 3PT-A PCT. FT-FTA PCT. REB. 0-0 0 0-0 .000 0-0 .000 0 .000 0 2-0 4 0-1 .000 0-1 .000 1-2 .500 1	GP-GS MP FG-FGA PCT. 3PT-A PCT. FT-FTA PCT. REB. AVG. 0-0 0 0-0 .000 0-0 .000 0-0 .000 0 0 0.0 2-0 4 0-1 .000 0-1 .000 1-2 .500 1 0.5	GP-GS MP FG-FGA PCT. 3PT-A PCT. FT-FTA PCT. REB. AVG. PF-DQ 0-0 0 0-0 .000 0-0 .000 0-0 .000 0 0.0 0-0 2-0 4 0-1 .000 0-1 .000 1-2 .500 1 0.5 1-0	GP-GS MP FG-FGA PCT. 3PT-A PCT. FT-FTA PCT. REB. AVG. PF-DQ AS 0-0 0 0-0 .000 0-0 .000 0-0 .000 0 0 0.0 0-0 0 2-0 4 0-1 .000 0-1 .000 1-2 .500 1 0.5 1-0 1	GP-GS MP FG-FGA PCT. 3PT-A PCT. FT-FTA PCT. REB. AVG. PF-DQ AS TO 0-0 0 0-0 .000 0-0 .000 0-0 .000 0 0.00 0-0 0 0 2-0 4 0-1 .000 0-1 .000 1-2 .500 1 0.5 1-0 1 0	GP-GS MP FG-FGA PCT. 3PT-A PCT. FT-FTA PCT. RB. AVG. PF-DQ AS TO BS 0-0 0 0-0 .000 0-0 .000 0-0 0.00 0-0 0-0 0 <td>GP-GS MP FG-FGA PCT. 3PT-A PCT. FT-FTA PCT. REB. AVG. PF-DQ AS TO BS ST 0-0 0 0-0 .000 0-0 .000 0-0 0.00 0-0 0</td>	GP-GS MP FG-FGA PCT. 3PT-A PCT. FT-FTA PCT. REB. AVG. PF-DQ AS TO BS ST 0-0 0 0-0 .000 0-0 .000 0-0 0.00 0-0 0

					CARE	ER ACC	REGULAR S	EASON	STATIS	TICS							
SEASON	GP-GS	MP	FG-FGA	PCT.	3PT-A	PCT.	FT-FTA	PCT.	REB.	AVG.	PF-DQ	AS	T0	BS	ST	TP	AVG.
2019-20	0-0	0	0-0	.000	0-0	.000	0-0	.000	0	0.0	0-0	0	0	0	0	0	0.0
2020-21	1-0	1	0-1	.000	0-1	.000	0-0	.000	0	0.0	0-0	0	0	0	0	0	0.0
Total	1-0	1	0-1	.000	0-1	.000	0-0	.000	0	0.0	0-0	0	0	0	0	0	0.0

					CAR	EER NCA	AA TOURNA	AMENT S	STATIST	ICS							
SEASON	GP-GS	MP	FG-FGA	PCT.	3PT-A	PCT.	FT-FTA	PCT.	REB.	AVG.	PF-DQ	AS	T0	BS	ST	TP	AVG.
2019-20	Tourr	ament	not played (COVID-19	pandemic)												
Total	0-0	0	0-0	.000	0-0	.00	0-0	.000	0	0.0	0-0	0	0	0	0	0	0.0

					CAF	REER AC	C TOURNAI	MENT S	TATISTI	CS							
SEASON	GP-GS	MP	FG-FGA	PCT.	3PT-A	PCT.	FT-FTA	PCT.	REB.	AVG.	PF-DQ	AS	T0	BS	ST	TP	AVG.
2019-20	Tourr	ament	not played (COVID-19	oandemic)												
2020-21	1-0	3	0-0	.000	0-0	.000	1-2	.500	1	1.0	1-0	1	0	0	0	1	1.0
Total	1-0	3	0-0	.000	0-0	.000	1-2	.500	1	1.0	1-0	1	0	0	0	1	1.0



AVG.

0.0 0.5 **0.5**

CAREER HIGHS		
Points 1	vs. Boston College	3/9/21
Rebounds 1	vs. Boston College	3/9/21
Assists 1	vs. Boston College	3/9/21
Steals		
FG Made		
3FG Made		
FT Made 1	vs. Boston College	3/9/21
Minutes 3	vs. Boston College	3/9/21
PRODUCTION	20-21	CAREER
Double-figure poi	nts 0	0
Double-doubles	0	0
20-pt games	0	0
Dunks	0	0
5+ rebounds	0	0
2+ blocks	0	0
Three-point plays	0	0
5+ rebounds 2+ blocks	0	0



15 Mark Williams

C | 7-0 | 242 | SO-1L VIRGINIA BEACH, VA. IMG ACADEMY [FLA.]

2021-22

Selected second-team Preseason All-ACC

2020-21

- All-ACC Academic Team
- Named to the ACC All-Tournament Second Team after averaging 18.0 points and 10.0 rebounds in Duke's victories over Boston College and Louisville
- Played in 23 games and made 15 starts, including a start in each of the final 11 games
- Averaged 7.1 points, 4.5 rebounds and 1.4 blocked shots, while shooting .664 (71-of-107) from the field for the season
- Emerged as a front court threat over the final 14 games by leading the team in rebounds (6.1), field goal percentage (.684) and blocked shots (28) while ranking fifth in scoring (10.8) in that stretch
- Made his first career start against Bellarmine (12/4), scoring five points, grabbing seven rebounds, blocking four shots and dishing out three assists in 15 minutes
- Went 3-of-6 from the floor for six points and grabbed six rebounds in the win over Georgia Tech (1/26)
- Posted his first career double-digit scoring game against Clemson (1/30), going for 11 points on 4-of-6 from the field while bringing in five rebounds
- Grabbed eight boards and blocked three shots against North Carolina (2/6)
- Went for eight points on 4-of-7 from the field and had four rebounds versus Notre Dame (2/9)
- Finished 5-of-9 from the floor for 13 points while grabbing five rebounds, blocking five shots and dishing out two assists at NC State (2/13)
- Recorded nine points, seven rebounds and two blocks at Wake Forest (2/17)
- Notched his first career double-double when he erupted for 18 points in the win over Syracuse (2/22), going 9-of-11 from the field, including six dunks, with 11 rebounds and two blocked shots
- Had his first career 20-point game at Georgia Tech (3/2), finishing a perfect 9-of-9 from the floor
- His 9-of-9 performance marked the third-best shooting output in a game by a Duke freshman
- Also grabbed seven rebounds and blocked three shots against the Yellow Jackets

- Went 7-of-10 from the field and 4-of-5 from the free throw line for 18 points at North Carolina (3/6)
- Opened the ACC Tournament with 13 points on 6-of-7 against Boston College (3/9)
- Scored a career-high 23 points and grabbed 19 rebounds in the win over Louisville (3/10)
- The 19 rebounds were the most by a freshman in an ACC Tournament game, surpassing 18 by Virginia's Ralph Sampson vs. Clemson in the 1980 quarterfinals, and the third-most by a Duke freshman in any game
- Named to the preseason watch list for the Kareem Abdul-Jabbar Award, presented to the nation's best center

HIGH SCHOOL

- A four-star center
- Ranked as the No. 30 overall player and No. 5 center in ESPN 100's rankings for the class of 2020
- Played three years at Norfolk Academy before transferring to IMG Academy for his senior season
- 2020 McDonald's All-American
- Was selected to participate in the 2020 Jordan Brand Classic prior to the event's cancellation
- On the 2019 Nike EYBL circuit, played for Team Boo Williams and averaged 14.8 points, 8.9 rebounds and 2.1 blocks per game, while shooting 64 percent from the field
- Improved his numbers to 23.0 points, 12.5 rebounds and 2.5 blocks per game while shooting
 76 percent at the Nike Peach Jam
- Committed to Duke on November 2, 2019
- Chose the Blue Devils over UCLA and Michigan, among others

- Full name is Mark Oluwafemi Williams
- Born on December 16, 2001 in Norfolk, Va.
- Son of Margaret Williams and Dr. Alex Williams
- Has two sisters, Elizabeth Williams and Victoria Oloyede
- His older sister, Elizabeth, played for Duke from 2011-15 and now plays for the WNBA's Atlanta Dream




				2020-2	1						
Opponent	FG	3FG	FT	O-D-R	PF	Pts	Α	TO	В	S	MIN
Coppin State	1-1	0-0	0-0	0-0-0	0	2	1	0	0	0	4
[8] Michigan State	0-1	0-0	0-0	1-2-3	0	0	0	0	0	0	4
^Bellarmine	2-3	0-0	1-1	4-3-7	2	5	3	1	4	0	15
^[6] Illinois	1-2	0-0	0-0	0-1-1	2	2	0	1	0	0	7
at Notre Dame	2-2	0-0	0-0	0-2-2	0	4	0	0	0	0	8
Pittsburgh	ppd.										
at [18] Florida State	ppd.										
^Boston College	0-2	0-0	0-2	2-1-3	1	0	0	0	0	0	6
^Wake Forest	0-0	0-0	0-0	1-1-2	2	0	0	3	0	0	2
at [20] Virginia Tech	0-1	0-0	0-0	0-0-0	0	0	0	0	0	0	2
at Pittsburgh	0-0	0-0	0-0	0-0-0	1	0	0	0	0	0	2
at Louisville	dnp										
Georgia Tech	3-6	0-0	0-0	3-3-6	0	6	0	0	0	1	13
Clemson	4-6	0-0	3-5	2-3-5	0	11	0	0	2	0	14
at Miami	1-1	0-0	0-0	0-3-3	2	2	2	1	4	1	16
^North Carolina	1-2	0-0	0-0	4-4-8	1	2	0	1	3	0	14
^Notre Dame	4-7	0-0	0-1	1-3-4	2	8	1	0	2	0	18
^at NC State	5-9	0-0	3-4	3-2-5	2	13	2	5	5	1	28
^at Wake Forest	3-5	0-0	3-4	2-5-7	3	9	1	1	2	0	19
^[7] Virginia	0-0	0-0	0-0	0-0-0	0	0	1	0	0	1	7
^Syracuse	9-11	0-0	0-0	5-6-11	2	18	0	1	2	0	25
^Louisville	4-8	0-0	0-1	3-3-6	1	8	3	1	3	1	26
^at Georgia Tech	9-9	0-0	2-7	4-3-7	5	20	1	1	3	3	35
^at North Carolina	7-10	0-0	4-5	2-1-3	4	18	0	2	0	2	25
*^vs. Boston College	6-7	0-0	1-2	0-1-1	1	13	1	1	1	2	24
*^vs. Louisville	9-14	0-0	5-9	7-12-19	3	23	1	1	1	1	33
A - Camo started											



						CA	AREER STAT	TISTICS									
SEASON	GP-GS	MP	FG-FGA	PCT.	3PT-A	PCT.	FT-FTA	PCT.	REB.	AVG.	PF-DQ	AS	T0	BS	ST	TP	AVG.
2020-21	23-15	350	71-107	.664	0-0	.000	22-41	.537	103	4.5	34-1	17	20	32	13	164	7.1
Total	23-15	350	71-107	.664	0-0	.000	22-41	.537	103	4.5	34-1	17	20	32	13	164	7.1
					CARE	ER ACC	REGULAR S	EASON	STATIS	TICS							
SEASON	GP-GS	MP	FG-FGA	PCT.	3PT-A	PCT.	FT-FTA	PCT.	REB.	AVG.	PF-DQ	AS	T0	BS	ST	TP	AVG.
2020-21	17-11	263	52-79	.658	0-0	.000	15-29	.517	72	4.2	26-1	11	16	26	10	119	7.0
Total	17-11	263	52-79	.658	0-0	.000	15-29	.517	72	4.2	26-1	11	16	26	10	119	7.0
					CAI	REER AC	C TOURNAI	MENT S	TATISTI	CS							
SEASON	GP-GS	MP	FG-FGA	PCT.	3PT-A	PCT.	FT-FTA	PCT.	REB.	AVG.	PF-DQ	AS	T0	BS	ST	TP	AVG.
2020-21	2-2	57	15-21	.714	0-0	.000	6-11	.545	20	10.0	4-0	2	2	2	3	36	18.0
Total	2-2	57	15-21	.714	0-0	.000	6-11	.545	20	10.0	4-0	2	2	2	3	36	18.0

HS		
~~		
23	vs. Louisville	3/10/21
19	vs. Louisville	3/10/21
3	2x, last vs. Louisville	2/27/21
5	at NC State	2/13/21
3	at Georgia Tech	3/2/21
9	3x, last vs. Louisville	3/10/21
5	vs. Louisville	3/10/21
35	at Georgia Tech	3/2/21
l	20-21	CAREER
poi	nts 7	7
S	2	2 2
S	2	2
	33	33
	10	10
	10	10
	2	2
ays	5	5
	3 5 3 9 5 35 5 35 1 1 s	3 2x, last vs. Louisville 5 at NC State 3 at Georgia Tech 9 3x, last vs. Louisville 5 vs. Louisville 35 at Georgia Tech 4 20-21 points 7 s 2 s 2 s 2 33 10 10

^{^ -} Game started
[] - AP ranking
* - ACC Tournament



45Keenan Worthington

F | 6-9 | 224 | JR-1L CHAPEL HILL, N.C. BLAIR ACADEMY [N.J.]

2020-21

- Made his career debut at North Carolina (3/6)
- Scored his first career points, going 1-of-2 from the field and 1-of-2 from the free throw line, while pulling down two rebounds in the ACC Tournament win over Boston College (3/9)

2019-20

• Did not see action

HIGH SCHOOL

- Averaged 14 points and eight rebounds per game as a senior at Blair Academy in New Jersey
- First-team All-State and first-team All-Conference selection as a senior
- Helped lead Blair Academy to a New Jersey Prep A state championship in 2019
- Three-time conference champion as a player at Blair

- Full name is Keenan Toliver Worthington
- Born December 11, 2000 in New York, N.Y.
- Son of Robert and Gail Worthington
- Has a brother, Brady, and sister, Helene
- Majoring in Public Policy at Duke



				2019-2	0						
Opponent	FG	3FG	FT	O-D-R	PF	Pts	Α	TO	В	S	MIN
vs. [3] Kansas	dnp										
Colorado State	dnp										
Central Arkansas	dnp										
Georgia State	dnp										
vs. Cal	dnp										
vs. Georgetown	dnp										
Stephen F. Austin	dnp										
Winthrop	dnp										
at [11] Michigan State	dnp										
at Virginia Tech	dnp										
Wofford	dnp										
Brown	dnp										
Boston College	dnp										
at Miami	dnp										
at Georgia Tech	dnp										
Wake Forest	dnp										
at Clemson	dnp										
[11] Louisville	dnp										
Miami	dnp										
Pittsburgh	dnp										
at Syracuse	dnp										
at Boston College	dnp										
at North Carolina	dnp										
[8] Florida State	dnp										
Notre Dame	dnp										
at NC State	dnp										
Virginia Tech	dnp										
at Wake Forest	dnp										
at Virginia	dnp										
NC State	dnp										
North Carolina	dnp										
^ - Game started											

at Virginia
NC State
North Carolina
^ - Game started
[] - AP ranking

				2020-2	1						
Opponent	FG	3FG	FT	O-D-R	PF	Pts	Α	TO	В	S	MIN
Coppin State	dnp										
[8] Michigan State	dnp										
Bellarmine	dnp										
[6] Illinois	dnp										
at Notre Dame	dnp										
Pittsburgh	ppd.										
at [18] Florida State	ppd.										
Boston College	dnp										
Wake Forest	dnp										
at [20] Virginia Tech	dnp										
at Pittsburgh	dnp										
at Louisville	dnp										
Georgia Tech	dnp										
Clemson	dnp										
at Miami	dnp										
North Carolina	dnp										
Notre Dame	dnp										
at NC State	dnp										
at Wake Forest	dnp										
[7] Virginia	dnp										
Syracuse	dnp										
Louisville	dnp										
at Georgia Tech	dnp										
at North Carolina	0-0	0-0	0-0	0-0-0	0	0	0	0	0	0	1
*vs. Boston College	1-2	0-0	1-2	2-0-2	0	3	0	0	0	0	4
*vs. Louisville	dnp										

*vs. Louisville

^ - Game started

[] - AP ranking

* - ACC Tournament



						C	AREER STA	TISTICS									
SEASON	GP-GS	MP	FG-FGA	PCT.	3PT-A	PCT.	FT-FTA	PCT.	REB.	AVG.	PF-DQ	AS	T0	BS	ST	TP	AVG.
2019-20	0-0	0	0-0	.000	0-0	.000	0-0	.000	0	0.0	0-0	0	0	0	0	0	0.0
2020-21	2-0	4	1-2	.500	0-0	.000	1-2	.500	2	1.0	0-0	0	0	0	0	3	1.5
Total	2-0	4	1-2	.500	0-0	.000	1-2	.500	2	1.0	0-0	0	0	0	0	3	1.5
					CARE	ER ACC	REGULAR S	SEASON	STATIS	TICS							
SEASON	GP-GS	MP	FG-FGA	PCT.	3PT-A	PCT.	FT-FTA	PCT.	REB.	AVG.	PF-DQ	AS	TO	BS	ST	TP	AVG.
2019-20	0-0	0	0-0	.000	0-0	.000	0-0	.000	0	0.0	0-0	0	0	0	0	0	0.0
2020-21	1-0	1	0-0	.000	0-0	.000	0-0	.000	0	0.0	0-0	0	0	0	0	0	0.0
Total	1-0	1	0-0	.000	0-0	.000	0-0	.000	0	0.0	0-0	0	0	0	0	0	0.0
					CAR	EER NC	AA TOURNA	MENT S	TATIST	ICS							
SEASON	GP-GS	MP	FG-FGA	PCT.	3PT-A	PCT.	FT-FTA	PCT.	REB.	AVG.	PF-DQ	AS	T0	BS	ST	TP	AVG.
2019-20	Tourr	nament	not played (COVID-19	oandemic)												
Total	0-0	0	0-0	.000	0-0	.00	0-0	.000	0	0.0	0-0	0	0	0	0	0	0.0
					CAF	REER AC	C TOURNAI	MENT S	TATISTI	CS							
SEASON	GP-GS	MP	FG-FGA	PCT.	3PT-A	PCT.	FT-FTA	PCT.	REB.	AVG.	PF-DQ	AS	TO	BS	ST	TP	AVG.
2019-20	Tourr	nament	not played (COVID-19	oandemic)												
2020-21	1-0	4	1-2	.500	0-0	.000	1-2	.500	2	2.0	0-0	0	0	0	0	3	3.0
Total	1-0	4	1-2	500	0-0	000	1-2	500	2	2.0	0-0	0	0	0	0	3	3.0

CAREER H	IGHS					
Points	3	vs. Bos	ston	College		3/9/21
Rebounds	2	vs. Bos	ston	College		3/9/21
Assists						
Steals						
FG Made	1	vs. Bos	ston	College		3/9/21
3FG Made						
FT Made	1	vs. Bos	ston	College		3/9/21
Minutes	4	vs. Bos	ton	College		3/9/21
PRODUCTI	ON			20-21	C	AREER
Double-figu	re po	ints		0		0
Double-doul	bles			0		0
20-pt games	S			0		0
Dunks				0		0
5+ rebounds	5			0		0
2+ blocks				0		0
Three-point	plays	3		0		0



5 Paolo Banchero

F | 6-10 | 250 | FR-HS SEATTLE, WASH. O'DEA HIGH SCHOOL

2021-22

 Selected ACC Preseason Player of the Year, ACC Preseason Freshman of the Year and first-team Preseason All-ACC


HIGH SCHOOL

- A five-star power forward out of O'Dea High School in Seattle, Wash.
- Ranked as the No. 3 overall player in ESPN 100's rankings for the class of 2021
- Ranked No. 1 in the state of Washington and No. 1 at his position in the ESPN 100
- Named the Washington Boys Basketball Gatorade Player of the Year as a junior
- Became the sixth Duke commit in the past decade to earn MaxPreps Junior Player of the Year honors (Austin Rivers - 2010; Jabari Parker - 2012; Jayson Tatum - 2015; Zion Williamson - 2017; Vernon Carey Jr. - 2018)
- Averaged 22.6 points, 11.0 rebounds, 3.7 assists and 1.6 blocks per game his junior season at O'Dea
- Took part in the USA Basketball Men's Junior National Team minicamp in July of 2019
- Also played guarterback for the O'Dea football team
- Becomes first Duke player from the state of Washington since Quin Snyder (Mercer Island) in 1986-89
- Committed to Duke on August 4, 2020
- Chose the Blue Devils over Kentucky, North Carolina and Gonzaga, among others

PERSONAL

- Full name is Paolo Napoleon James Banchero
- Born on November 12, 2002 in Seattle, Wash.
- Son of Rhonda Smith-Banchero and Mario Banchero
- Has a younger sister, Mia, and younger brother, Lio





2 Jaylen Blakes

G | 6-1 | 208 | FR-HS SOMERSET, N.J. BLAIR ACADEMY

HIGH SCHOOL

- A four-star combo guard
- Ranked as the No. 89 overall player in the ESPN 100
- The No. 2 rated player in the state of New Jersey by ESPN
- Averaged 18.2 points, 4.0 rebounds and 3.5 assists per game as a junior at Blair Academy
- Helped lead Blair to the Mid-Atlantic Prep League title and NJISAA Prep "A" State Championship in 2018-19 alongside Duke rising junior Keenan Worthington
- Came off the bench and scored a team-high 27 points in the state championship game
- Took part in the USA Basketball Men's Junior National Team minicamp in July of 2019
- Also competes for the NY Lightning on the AAU circuit
- Chose Duke over Texas, Georgetown and Stanford, among others
- Former Blue Devil and NBA All-Star Luol Deng played for Blair Academy in 2003

- Full name is Jaylen Tomi Blakes
- Born on April 7, 2003 in Somerset, N.J.
- Son of Nikkia Blakes and Monroe Blakes
- Has a younger sister, Mikayla





21AJ Griffin

F | 6-6 | 222 | FR-HS WHITE PLAINS, N.Y. ARCHBISHOP STEPINAC

HIGH SCHOOL

- A five-star small forward out of Archbishop Stepinac in White Plains, N.Y.
- Ranked as the No. 9 overall player in ESPN 100's rankings for the class of 2021
- Also ranked No. 1 in the state of New York and the No. 1 small forward in the ESPN 100
- Won a gold medal with Team USA at the 2019 FIBA Americas U16 Championship, averaging 13.5 points and a team-high 3.3 steals per game in six contests
- Averaged 17.3 points, 8.8 rebounds, 2.4 assists and 1.6 steals per game in 12 appearances his junior season at Archbishop Stepinac
- Committed to Duke on November 4, 2019
- Chose the Blue Devils over Kentucky, Kansas and Villanova, among others

DEBSONAL

- His father, Adrian Griffin, played 10 seasons in the NBA and is currently an assistant coach with the Toronto Raptors
- Full name is Adrian Darnell Griffin Jr.
- Born on August 25, 2003 in Dallas, Texas
- Son of Audrey Griffin and Adrian Sr.



1 Trevor Keels

G | 6-4 | 221 | FR-HS CLINTON, MD. ST. PAUL VI HIGH SCHOOL [Va.]

HIGH SCHOOL

- A five-star combo guard out of St. Paul VI High School in Fairfax, Va.
- Rated as the No. 20 overall player in ESPN 100's rankings for the class of 2021
- The top-ranked player in the state of Virginia and the No. 4-ranked shooting guard in the ESPN 100
- Named a 2021 McDonald's All-American
- Named to the 2021 USA Nike Hoop Summit Team
- Averaged 28.7 points, 9.1 rebounds, 7.2 assists and 3.8 steals per contest while recording six triple-doubles his senior season
- Played alongside Duke sophomore guard Jeremy Roach for three seasons at Paul VI and won the Virginia Independent Schools Athletic Association (VISAA) Division-I State Championship in 2019-20
- Named the 2020-21 MaxPreps Virginia High School Basketball Player of the Year
- Earned USA Today All-USA Virginia Second Team honors as a sophomore in 2019
- Took part in the USA Basketball Men's Junior National Team minicamp in July of 2019
- Competed for Team Takeover on the AAU circuit
- Chose Duke over Kentucky, Virginia and Villanova

- Full name is Trevor Jamaal Keels
- Born on August 26, 2003 in Clinton, Md.
- Son of Roland Keels and Keyosha Keels
- Has two brothers, Trent Walker and Trevon Heard, and one sister, Raelyn Keels







52 Stanley Borden

C | 7-0 | 240 | FR-HS ISTANBUL, TURKEY ISTANBUL INT'L COMMUNITY SCHOOL

HIGH SCHOOL

- Played for the Portuguese U20 National Team during the FIBA European Group A Challenger in the summer of 2021, averaging 7.6 points, 6.2 rebounds, 1.2 assists and 1.0 steals
- Member of the Besiktas J.K. U18 team for two seasons
- As a freshman, led his high school varsity team to its first CEESA (Central-Eastern European Schools Association) Division A Championship
- Also played tennis in high school

PERSONAL

- Born October 7, 2002 in New York, N.Y.
- Joined the Duke men's basketball team as a walk-on in September 2021
- Son of Rozita and Scott Borden
- Has a sister Loreen
- His grandfather, Stanley Borden, played basketball at Mississippi State



55 Spencer Hubbard

G | 5-8 | 160 | SO-HS LOS ANGELES, CALIF. HARVARD-WESTLAKE SCHOOL

AT DUKE

 Was a member of Duke's practice squad his freshman year before earning a walk-on spot as a sophomore

HIGH SCHOOL

- Played four years of varsity basketball, and a was a three-year starter, at Harvard-Westlake
- Earned Open Division All-CIF honors as a senior
- Was a three-time All-Mission League selection -- honorable mention as a sophomore and second-team as both a junior and senior
- Averaged 13.0 points and 4.0 assists as a senior, with career averages of 11.6 points and 3.0 assists
- Helped lead Harvard Westlake to Mission League titles as both a junior and senior, after winning the CIF Division I title his freshman year

- Born April 30, 2001 in Los Angeles, Calif.
- Son of Beth and Michael Hubbard
- Has a brother, Ryan
- His mother, Beth, attended Duke University
- His uncle, Joe Hubbard, has spent time on the football staffs at USC, UNLV and the Los Angeles Rams





STAFF

Mike Krzyzewski	28-39
Jon Scheyer	40
Chris Carrawell	41
Nolan Smith	42
Basketball Staff	43
Managers	43
Legacy Fund	44-45
Support Staff	46-50
Nina King	51
Senior Administration	52





THE MICHAEL W. KRZYZEWSKI LEADERSHIP HEAD COACHING POSITION

Mike Krzyzewski

HEAD COACH 42ND SEASON AT DUKE ARMY, 1969

It does not take long for a conversation about the highest levels of success in the basketball world to turn to the name Krzyzewski. In 41 seasons at Duke, Mike Krzyzewski – a Naismith Hall of Fame coach, five-time national champion and 12-time Final Four participant – has built a dynasty that few programs in the history of the game can match.

No coach in Division I men's basketball history has won more games than Coach K's 1,170.

Announcing his retirement in June ahead of his 42nd season at Duke, and 47th overall as a head coach at both Duke and Army West Point, Krzyzewski owns an 1,170-361 record as a head coach, including a 1,097-302 mark at Duke.

The numbers that illustrate Coach K's career are simply staggering:

- Five national championships (1991, 1992, 2001, 2010, 2015)
- Six gold medals as head coach of the U.S. Men's National Team
- Nine National Players of the Year (11 honors)
- Six National Defensive Players of the Year (nine honors)
- 10 consecutive top-10 AP poll finishes (1997-06)
- 12 National Coach of the Year honors (eight seasons)
- 12 Final Four appearances (tied for most in NCAA history)
- 12 ACC regular season championships
- 15 ACC Tournament championships (most in league history)
- 28 NBA Lottery picks (most in Draft history)
- 35 NCAA Tournament bids (most by one coach)
- 37 All-America selections (51 honors)
- 67 ACC Tournament wins (most in league history)
- 68 NBA Draft selections, including 42 first-round picks
- 97 NCAA Tournament wins (most in NCAA history)
- 126 weeks ranked No. 1 in the AP poll (most by a coach in poll history)
- 517 ACC wins (most in league history)
- 556 weeks ranked in the top 10 of the AP poll (most by a coach in poll history)
- 649 weeks ranked in the AP poll (most by a coach in poll history)
- 1,097 victories at Duke (most in NCAA history at one school)
- 1,170 career wins (most in NCAA history)

WEI	EKS RANKED NO. 1 COACHES, ALL-TIME	
1.	^ Mike Krzyzewski	126
2.	John Wooden	121
3.	Adolph Rupp	61
4.	Dean Smith	60
5.	Roy Williams	59
as c	f final 2021 Associated Press poll; ^ - active coach	
	AMERICANS LOCACIES ACTIVE	
	-AMERICANS COACHES, ACTIVE	
1.	Mike Krzyzewski	51
2.	Jim Boeheim	23
	Bill Self	23
4.	John Calipari	19
5.	Mark Few	14
1st,	2nd or 3rd team selections included; AP, NABC, Sporting News, USBWA, Basket.	ball Times
	TOWAL DI IVEDO OF THE VEAD HONORS LOOKING ACTIVE	
	IONAL PLAYERS OF THE YEAR HONORS COACHES, ACTIVE	
1.	Mike Krzyzewski	11
2.	John Calipari	3 2
	Rick Barnes	
	Fran McCaffery	2
AP,	Basketball Times, NABC, Naismith, Rupp, USBWA, Wooden	

JNCOMMON WINNING

From his first career win as head coach at Army on Nov. 28, 1975, to his 1,170th over Louisville in the 2021 ACC Tournament, Krzyzewski has set the standard for winning in Division I men's basketball.

Coach K became the Division I men's career wins leader on Nov. 15, 2011, at Madison Square Garden, moving past his former coach Bob Knight with his 903rd victory. His historic 1,000th career victory came against St. John's at The World's Most Famous Arena on Jan. 25, 2015, as he became the first Division I men's basketball coach to achieve a four-figure win total.

Krzyzewski's 1,097 victories at Duke are an NCAA record by a coach at one school. With 1,097 of the Blue Devils' 2,214 all-time victories, Coach K has presided over nearly half (49 percent) of the men's basketball wins in Duke history.

Duke made history under Krzyzewski's watch by winning an NCAA four-year-record 133 games from 1998-01; the Blue Devils' total, which came against just 15 losses in the timeframe, surpassed the previous record of 132 held by Kentucky.

Krzyzewski has averaged 27 wins per season during his tenure in Durham and established NCAA career records with 36 20-win seasons and 15 30-win campaigns.

Krzyzewski has won a league-record 517 ACC games (regular season and tournament), passing former North Carolina head coach Dean Smith (422) on Feb. 4, 2015. He has also won an ACC-record 192 conference road games.





HANGING BANNERS

The crown jewels of Krzyzewski's tenure at Duke are the five NCAA championship banners that hang in Cameron Indoor Stadium. Coach K's five national championships are the second most in NCAA history, trailing only the 10 won by former UCLA coach John Wooden. He is one of just two coaches since 1975 to lead a team to back-to-back national titles (1991 and 1992).

Krzyzewski and former Connecticut coach Jim Calhoun are the only coaches in NCAA history to win national championships in three different decades.

Each of Krzyzewski's five national title teams at Duke has blazed its own trail to the top of the ladder:

- The 1991 team knocked off top-ranked and undefeated UNLV, which was riding a 45-game win streak, in the national semifinals before outlasting Kansas to capture the crown
- The 1992 team held the No. 1 ranking for each of that season's 18 AP polls and capped off a 34-2 season with a 20-point win over Michigan in the national championship game
- After a home-finale loss to Maryland for one of the best senior classes in Duke history in 2001, the Blue Devils roared to 10 consecutive victories to end the season; Duke got revenge on Maryland - erasing a 22-point deficit -- in the national semis before a memorable win over Arizona to claim the crown
- The 2010 team was largely ignored as a title contender prior to the season but rode the second-best scoring defense in program history - 61.0 points per game - and the nation's highest-scoring trio in Jon Scheyer, Kyle Singler and Nolan Smith to the program's fourth
- The 2015 team started three freshmen and leaned on the senior leadership of Quinn Cook, winning 18 of its last 19 games with just eight recruited scholarship players to put a fifth banner in the Cameron rafters

 ${\sf Coach\,K's\,banner-hunting\,mentality\,has\,also\,translated\,to\,unprecedented\,success\,on\,the\,ACC\,level}.$

Duke's historic four-games-in-four-days run to the 2017 ACC Tournament championship was its record 14th under Krzyzewski's guidance. He also finished that title run in Brooklyn with a league-record 61 ACC Tournament victories. He has since extended those records with his 15th ACC Tournament championship in 2019 and 67 career ACC Tournament wins through 2021.

From 1999-03, Duke won a league-record five consecutive ACC Tournament championships. The Blue Devils captured 10 ACC Tournament crowns in a 13-year period from 1999-11.

Coach K first led Duke to the ACC regular season title in 1986 and has since increased that total to 12 league titles. From 1997-01, the Blue Devils either won the league outright or shared the crown in five consecutive seasons. In the decade-long stretch from 1997-06, Duke captured seven regular-season conference championships.

KNOCKING ON THE DOOR

Championships are won in March and, as Coach K constantly reminds his players, there are no free passes into the NCAA Tournament. Berths are earned on merit and Coach K has led the Blue Devils into the NCAA Tournament 35 times - more than any other coach in NCAA history.

Coach K took Duke to the NCAA Tournament in 24 consecutive years from 1996 to 2019 -- the longest streak in NCAA history, surpassing Dean Smith's 23 consecutive appearances from 1975 to 1997. Krzyzewski has done much more than just get his teams into the NCAA Tournament. He and his Duke teams have thrived on the biggest stage in college basketball.

Krzyzewski holds NCAA Tournament records for games coached (127) and wins (97) while ranking second all-time and leading active coaches with a .764 NCAA Tournament winning percentage (min. 20 games). He has reached the Sweet 16 on 25 occasions, six more than any other coach in NCAA history, and has advanced to the Elite Eight 16 times.

Coach K has been a fixture at the Final Four during his Duke tenure, reaching the final weekend 12 times to tie Wooden for the most in NCAA history. His nine national championship game appearances, 21 Final Four games and 14 Final Four wins are all the second-most in the history of the tournament.

Krzyzewski piloted the Blue Devils to five consecutive Final Fours from 1988-92, capturing Duke's first two national championships during that stretch. From 1998-02, Duke earned a No. 1 seed in the NCAA Tournament an unprecedented five years in a row. Duke's eight No. 1 seeds under Coach K are the most by a coach in NCAA Tournament history.

Krzyzewski piloted the Blue Devils to five consecutive Final Fours from 1988-92, capturing Duke's first two national championships during that stretch. From 1998-02, Duke earned a No. 1 seed in the NCAA Tournament an unprecedented five years in a row. Duke's eight No. 1 seeds under Coach K are the most by a coach in NCAA Tournament history.

Year	School	Record	Conf.	Notes
1976	Army	11-14	-	-
1977	Army	20-8	-	-
978	Army	19-9	_	NIT
979	Army	14-11	_	-
980	Army	9-17	_	-
981	Duke	17-13	6-8 (t5)	NIT
982	Duke	10-17	4-10 (t6)	-
983	Duke	11-17	3-11 (7)	_
984	Duke	24-10	7-7 (t3)	NCAA Tournament
985	Duke	23-8	8-6 (t4)	NCAA Tournament
986	Duke	37-3	12-2 (1)	NCAA Final Four (Finalist)
987	Duke	24-9	9-5 (3)	NCAA Tournament
988	Duke	28-7	9-5 (3)	NCAA Final Four (Semifinalist)
989	Duke	28-8	9-5 (t2)	NCAA Final Four (Semifinalist)
990	Duke	29-9	9-5 (2)	NCAA Final Four (Finalist)
991	Duke	32-7	11-3 (1)	NCAA Champion
992	Duke	34-2	14-2 (1)	NCAA Champion
993	Duke	24-8	10-6 (t3)	NCAA Tournament
994	Duke	28-6	12-4 (1)	NCAA Final Four (Finalist)
995	Duke	9-3	0-1	out after back surgery
996	Duke	18-13	8-8 (t4)	NCAA Tournament
997	Duke	24-9	12-4 (1)	NCAA Tournament
998	Duke	32-4	15-1 (1)	NCAA Tournament
999	Duke	37-2	16-0 (1)	NCAA Final Four (Finalist)
2000	Duke	29-5	15-1 (1)	NCAA Thidirodi (Thidilat)
2001	Duke	35-4	13-3 (t1)	NCAA Champion
2002	Duke	31-4	13-3 (2)	NCAA Tournament
2003	Duke	26-7	11-5 (t2)	NCAA Tournament
2004	Duke	31-6	13-3 (1)	NCAA Final Four (Semifinalist)
2005	Duke	27-6	11-5 (3)	NCAA Tindi Todi (Seminidist)
2006	Duke	32-4	14-2 (1)	NCAA Tournament
2007	Duke	22-11	8-8 (t6)	NCAA Tournament
2008	Duke	28-6	13-3 (2)	NCAA Tournament
2009	Duke	30-7	11-5 (t2)	NCAA Tournament
2010	Duke	35-5	13-3 (t1)	NCAA Champion
2011	Duke	32-5	13-3 (2)	NCAA Tournament
2012	Duke	27-7	13-3 (2)	NCAA Tournament
2013	Duke	30-6	14-4 (2)	NCAA Tournament
2014	Duke	26-9	13-5 (3)	NCAA Tournament
2015	Duke	35-4	15-3 (2)	NCAA Champion
2016	Duke	25-11	11-7 (t5)	NCAA Tournament
2017	Duke	28-9	11-7 (t5)	NCAA Tournament
2018	Duke	29-8	13-5 (2)	NCAA Tournament
2019	Duke	32-6	14-4 (3)	NCAA Tournament
2020	Duke	25-6	15-5 (4)	Postseason ccd., COVID-19 panden
2021	Duke	13-11	9-9 (10)	-
Career Re	cord (46 years)			1,170-361 (.76
	ord (41 years)			1,097-302 (.78
	C Record (regula	```		450-189 (.70

NCAA COACHING WINS CHARTS

^ - active coach // Note: Records adjusted for vacated games

	EER WINS (MIN. 10 HEAD COACHING SEASONS, ALL DIVISIONS)	1.170
1.	^ Mike Krzyzewski, Army, Duke	1,170
2.	Herb McGee, Jefferson	1,096 982
<u>3.</u> 4.	^ Jim Boeheim, Syracuse Glenn Robinson, Franklin & Marshall	967
5.	Don Meyer, Hamline, Lipscomb, Northern State	923
	Soli mo you Tuammor Espacemby No. Client Grade	,20
	EER WINS (MIN. 10 HEAD COACHING SEASONS IN DIVISION-I)	
_1.	^ Mike Krzyzewski, Army, Duke	1,170
2.	^ Jim Boeheim, Syracuse	982
3.	^ Jim Calhoun, Northeastern, Connecticut & St. Joseph's (Conn.)	918
4.	Roy Williams, Kansas, North Carolina	903
5.	Bob Knight, Army, Indiana, Texas Tech	902
6.	^ Bob Huggins, Walsh, Akron, Cincinnati, Kansas State & West Virginia	900
_7	Dean Smith, North Carolina	879
8.	Adolph Rupp, Kentucky	876
<u>9.</u> 10.	Jim Phelan, Mt. St. Mary's Rollie Massimino, Stony Brook, Villanova, UNLV, Cleveland State & Keiser	830 816
	EER WINS AT ONE SCHOOL (DIVISION-I)	010
1.	^ Mike Krzyzewski, Duke	1,097
2.	^ Jim Boeheim, Syracuse	982
3.	Dean Smith, North Carolina	879
4.	Adolph Rupp, Kentucky	876
5.	Jim Phelan, Mount St. Mary's	830
6.	Ed Diddle, Western Kentucky	759
7.	Ray Meyer, DePaul	724
8.	Don Haskins, UTEP	719
9.	Rick Byrd, Belmont	713
10.	Denny Crum, Louisville	675
	EER ACC WINS (REGULAR SEASON & TOURNAMENT)	
1.	^ Mike Krzyzewski, Duke	517
2.	Dean Smith, North Carolina	422
3.	Roy Williams, North Carolina	240
4.	Gary Williams, Maryland	210
5.	^ Leonard Hamilton, Florida State	179
6.	^ Tony Bennett, Virginia	162
7	Frank McGuire, North Carolina & South Carolina	160
8.	Bobby Cremins, Georgia Tech	149
<u>9.</u> 10.	Lefty Driesell, Maryland Vic Bubas, Duke	139 128
		120
MOS 1.	T GAMES COACHED (MINIMUM 10 DIVISION-I SEASONS) ^ Mike Krzyzewski, Army & Duke	1,53
2.	^ Jim Boeheim, Syracuse	1,39
3.	Jim Phelan, Mount St. Mary's	1.354
4.	^ Cliff Ellis, South Alabama, Clemson, Auburn & Coastal Carolina	1,323
5.	^ Jim Calhoun, Northeastern, Connecticut & St. Joseph's (Conn.)	1,314
6.	^ Bob Huggins, Walsh, Akron, Cincinnati, Kansas State & West Virginia	1,282
7.	Jerry Slocum, Nyack, Geneva, Gannon & Youngstown State	1,279
8.	Rollie Massimino, Stony Brook, Villanova, UNLV, Cleveland St. & Keiser	1,278
9.	Bob Knight, Army, Indiana & Texas Tech	1,273
10.	Rick Byrd, Maryville (Tenn.), Lincoln Memorial & Belmont	1,208
	T 20+ WIN SEASONS	
_1.	^ Mike Krzyzewski, Army & Duke	36
2.	^ Jim Boeheim, Syracuse	34
3.	Dean Smith, North Carolina	30
4.	Bob Knight, Army, Indiana & Texas Tech	29
_	^ Roy Williams, Kansas & North Carolina	29
	T CONSECUTIVE 20+ WIN SEASONS BY ACTIVE COACHES	_
1.	Mike Krzyzewski, Duke (1997-2020)	24
2.	Bill Self, Tulsa (1999-2000), Illinois (2001-03), Kansas (2004-current)	23
3.	Mark Few, Gonzaga (2000-current)	22
<u>4.</u> 5.	Randy Bennett, St. Mary's (2008-20) John Calipari, Memphis (2009), Kentucky (2010-20)	13 12
	•	12
MOS 1.	T 30+ WIN SEASONS A Mike Krzyzewski, Duke	15
2.	^ Roy Williams, Kansas & North Carolina	12
3.	^ Bill Self, Oral Roberts, Tulsa, Illinois & Kansas	10
	^ John Calipari, Massachusetts, Memphis & Kentucky	10
5.	Jim Calhoun, Connecticut	8
6.	^ Mark Few, Gonzaga	7

INSPIRING GREATNESS

Coach K's leadership and accomplishments have inspired generations of Duke players to strive for heights rarely seen in college basketball.

Nine Duke players have combined to earn 11 National Player of the Year honors during Krzyzewski's tenure, an NCAA record for total NPOY honors by one coach.

From the time Johnny Dawkins claimed the Naismith Trophy in 1986, the list of Duke's National Players of the Year has grown to include Danny Ferry (1989), Christian Laettner (1992), Elton Brand (1999), Shane Battier (2001), Jason Williams (2001, 2002), J.J. Redick (2005, 2006), Marvin Bagley III (2018) and Zion Williamson (2019).

Battier and Williams shared the major awards in 2001 to become the first duo from the same team to both lay claim to National Player of the Year recognition. Williams became the seventh player in NCAA history to repeat National Player of the Year in 2002 and Redick became the eighth to do so when he garnered the honors in 2005 and 2006.

Coach K has also mentored a group of six players to an NCAA-record nine National Defensive Player of the Year awards during his tenure in Durham. The Blue Devils' nine honors are more than double the next-closest team in college basketball.

Krzyzewski protégés won the first two National Defensive Player of the Year awards, as Tommy Amaker earned the inaugural honor in 1987 and Billy King followed up in 1988. Grant Hill (1993) and Steve Wojciechowski (1998) added to the list before Battier joined Tim Duncan as the only players to win three consecutive National Defensive Player of the Year awards, garnering the trophy in 1999, 2000 and 2001.

Shelden Williams parlayed his dominant rebounding and shot-blocking prowess into NDPOY accolades in both 2005 and 2006, becoming one of just six players in the history of the award to win it multiple times.

Coach K also has a history-making track record with the youngest members of his program, tutoring a total of six players to National Freshman of the Year honors, including one in five of the last eight seasons.

Luol Deng was Duke's first National Freshman of the Year in 2004, followed by Jabari Parker and Jahlil Okafor in 2014 and 2015, respectively. With recent winners including Bagley (2018), Williamson (2019) and Vernon Carey Jr. (2020).



Five have earned the Wayman Tisdale Award presented by the USBWA, and three have garnered the NABC National Freshman of the Year honor. Duke's five honors are the most in the history of the Tisdale Award, which originated in 1989, while the Blue Devils own of three of the four NABC honors since the award's inception in 2017.

Producing All-Americans has become the norm at Duke under Coach K, who has mentored a group of 37 players who have combined to earn 51 All-America honors. He has coached an All-American in 32 of his 41 seasons at Duke, including in 13 of the last 14 seasons.

In his time in Durham, Krzyzewski has coached 23 players who have been named consensus All-Americans a combined 30 times. A storied list of players who have earned consensus first-team All-America honors under Coach K includes Dawkins, Ferry, Laettner, Bobby Hurley, Hill, Chris Carrawell, Battier, Jason Williams, Redick, Nolan Smith and most recently Zion Williamson and RJ Barrett. Williamson and Barrett became the first freshman teammates in NCAA history to earn consensus first-team All-America honors.

Duke has accounted for the last three occurrences nationally of teammates earning consensus first-team All-America honors in the same season -- 2001 (Battier and Jason Williams), 2006 (Redick and Shelden Williams), 2019 (Barrett and Williamson).

Krzyzewski has coached 12 Duke players to a total of 14 ACC Player of the Year awards, led by two-time winners Ferry and Redick. Okafor made history in 2015 when he became the first freshman to collect ACC Player of the Year honors. Bagley became the second in 2018, followed by Williamson in 2019. Williamson also became the ACC's first freshman to be named the ACC Player of the Year and ACC Tournament MVP in the same season.

In 2020, Duke became the ACC's first program to seize the league's three top awards with Tre Jones as both the ACC Player of the Year and Defensive Player of the Year, and Carey as the Freshman of the Year

Coach K has led nine Duke players to ACC Freshman of the Year honors – including six of the last eight in Parker (2014), Okafor (2015), Brandon Ingram (2016), Bagley (2018), Williamson (2019) and Carey (2020). A total of four ACC Defensive Players of the Year have come under Coach K's watch with Shelden Williams winning in 2005 and 2006, DeMarcus Nelson in 2008 and Tre Jones in 2020.

Krzyzewski has proven to be the standard bearer in the coaching profession for attracting the most top-end talent, as he has enticed 84 McDonald's All-Americans to play for him at Duke the most all-time by a coach. Duke has signed at least one McDonald's All-American in each of the last 38 years, the longest streak in the nation by 26 years.

Five Duke signees have claimed at least a share of MVP honors at the McDonald's All-American Game: Bobby Hurley (1989), Redick (2002), Josh McRoberts (2005), Okafor (2014) and Frank Jackson (2016).

Ricky Price (1994), Gerald Henderson (2006), Grayson Allen (2014), Jackson (2016) and Zion Williamson (2018) have each won the McDAAG dunk contest; Chris Collins (1992), Trajan Langdon (1994), Nate James (1996), Battier (1997), Chris Duhon (2000), Redick (2002), Ryan Kelly (2009), Rasheed Sulaimon (2012), Luke Kennard (2015) and Cam Reddish (2018) have won the three-point contest; Nolan Smith (2007), Tyus Jones (2014) and Jayson Tatum (2016) have each won the skills contest

The Morgan Wootten Award is presented to the nation's top high school senior, and the Blue Devils' nine – all coming under Coach K – lead the nation.

RANKING AMONG THE BEST

Duke has been a fixture in the Associated Press poll during Coach K's career. Of the 1,399 games Krzyzewski has coached at Duke, 1,238 - 88.5 percent - have been as a ranked team. The Blue Devils are 1,007-231 (.813) as a ranked team under Coach K.

Duke has spent 126 weeks at No. 1 in the AP poll, 556 weeks in the top 10 and 649 weeks in the top 25 under Coach K, all of which lead active coaches. Three of the 10-longest rankings streaks in AP poll history have come at Duke under Krzyzewski's direction, including a 200-week streak from 1996-07 that stands as the third-longest in history.

Coach K has taken top-ranked Duke teams into games on 254 occasions and compiled a 219-35 (.862) record as the AP's No. 1 team, ranking first in poll history in both number of games and number of wins as coach of a top-ranked squad.

He has guided Duke to the top of the poll at least one time in a poll-record 20 different seasons. From 1999-02, Coach K's Duke teams finished No.1 in the season's final AP poll an unprecedented four consecutive times. Since he first led the Blue Devils to the top of the poll in 1986, Coach K's Duke teams have finished the season ranked No.1 eight times - more than double the next-best team in that timeframe.

Duke also achieved at least one No. 1 ranking in seven straight seasons from 1998-04, the second-longest streak in poll history.

NCAA TOURNAMENT/FINAL FOUR CHARTS

	^ - active coach // Note: Records adjusted for vacated	d games		
MOS	T NCAA CHAMPIONSHIPS			
1.	John Wooden, UCLA			
2.	^ Mike Krzyzewski, Duke Adolph Rupp, Kentucky			
3. 4.	Bob Knight, Indiana			
4.	Roy Williams, North Carolina			
6.	Eight coaches (active: Jay Wright, Villanova)			
0.	Light coaches (active. Jay wright, vinanova)			
MOS [*] 1.	T NCAA FINAL FOUR APPEARANCES A Mike Krzyzewski, Duke			
1.	John Wooden, UCLA			
3.	Dean Smith, North Carolina			
4.	Roy Williams, Kansas & North Carolina			
5.	^ Tom Izzo, Michigan State			
6.	Denny Crum, Louisville			
	Adolph Rupp, Kentucky			
8.	^ Jim Boeheim, Syracuse			
	Bob Knight, Indiana			
	Guy Lewis, Houston			
	Lute Olson, Iowa & Arizona			
	^ Rick Pitino, Providence, Kentucky & Louisville			
HIGH	IEST NCAA TOURNAMENT WINNING PCT. (MIN. 20 WINS)			
1.	John Wooden, UCLA	47	10	3.
2.	^ Mike Krzyzewski, Duke	97	30	.7
3.	Billy Donovan, Florida	35	12	
_	Roy Williams, Kansas & North Carolina	79	27	
5.	^ John Calipari, Massachusetts, Memphis & Kentucky Jim Calhoun, Northeastern & Connecticut	47 49	17 19	.ī
6. 7.	Dean Smith, North Carolina	65	27	 .ī
8.	^ Tom Izzo, Michigan State	52	22	 .ī
9.	^ Bill Self, Tulsa, Illinois & Kansas	49	21	.7
10.	Jerry Tarkanian, Fresno State, Long Beach State & UNLV	32	14	.6
	^ Rick Pitino, Boston U., Providence, Kentucky & Louisville	39	17	.6
1 . 2.	^ Mike Krzyzewski, Duke Roy Williams, Kansas & North Carolina			
3.	Dean Smith, North Carolina			
4.	^ Jim Boeheim, Syracuse			
<u>5.</u> 6.	^ Tom Izzo, Michigan State Jim Calhoun. Northeastern & Connecticut			
0.	^ Bill Self. Tulsa. Illinois & Kansas			
8.	John Wooden, UCLA			
9.	Lute Olson, Iowa & Arizona			
	Bob Knight, Indiana & Texas Tech			
MUS.	T NCAA TOURNAMENT APPEARANCES			
1.	^ Mike Krzyzewski, Duke			
_	^ Jim Boeheim, Syracuse			
3.	Roy Williams, Kansas & North Carolina			
<u>4.</u> 5.	Bob Knight, Indiana & Texas Tech Lute Olson, Iowa & Arizona			
Э.	Dean Smith, North Carolina			
7.	Eddie Sutton, Creighton, Arkansas, Kentucky & Oklahoma Stat	Δ		_
١.	^ Rick Barnes, Providence, Clemson, Texas & Tennessee			
	^ Bob Huggins, Akron, Cincinnati & West Virginia			
10.	Denny Crum, Louisville			
	^ Tom Izzo, Michigan State			
CON	SECUTIVE NCAA TOURNAMENT APPEARANCES			
1.	^ Mike Krzyzewski, Duke (1996-19)			
2.	Dean Smith, North Carolina (1975-1997)			
	^ Tom Izzo, Michigan State (1998-current)			
4.	^ Bill Self, Tulsa, Illinois & Kansas (1999-current)			
5.	^ Mark Few, Gonzaga (2000-current)			
6.	Roy Williams, Kansas & North Carolina (1990-2009)			
7.	^ Rick Barnes, Clemson & Texas (1996-2012)			
8.	Bob Knight, Indiana (1986-2000)			
9.	^ Bob Huggins, Cincinnati (1992-2005) Lute Olson, Arizona (1985-1998)			
	^ Tubby Smith, Tulsa, Georgia & Kentucky (1994-2007)			
	John Thompson, Georgetown (1979-1992)			

John Thompson, Georgetown (1979-1992)

14

STRENGTH AT HOME

Cameron Indoor Stadium has always been a formidable mountain for visiting teams to climb, but that has taken on new meaning during Krzyzewski's time in Durham. The Blue Devils have an active streak of 472 consecutive sellouts at Cameron that dates back to Nov. 26, 1990, and stands as the longest in either college basketball or the NBA.

Coach K has accrued a 557-73 (.884) record and orchestrated 11 undefeated seasons at Cameron. His 500th victory at Duke's fabled home arena came in a victory over Pittsburgh on Feb. 4, 2017.

Krzyzewski's Duke teams have been particularly inhospitable to visiting non-conference teams since he arrived on campus. The Blue Devils have won 282 of their last 288 non-conference home games and are 297-11 (.964) versus non-conference teams at Cameron under Coach K, including a streak of 150 consecutive non-conference home wins that ended in 2019-20.

Each of the five-longest home winning streaks in Duke history have come during the Krzyzewski Era, including an ACC-record 46-game run from Jan. 13, 1997, to Feb. 9, 2000.

Given his accomplishments in Duke's home venue, it was only fitting that the university officially named Cameron Indoor Stadium's playing surface Coach K Court on Nov. 17, 2000.

NEXT-LEVEL PREPARATION

Under Coach K, the NBA Draft has become an annual rite of passage for Duke players into the highest level of professional basketball.

Krzyzewski has tutored 68 NBA Draft picks during his time at Duke, including a total of 42 firstround selections that leads all active coaches. Duke has had at least one player taken in 34 of the 41 NBA Drafts during the Krzyzewski Era.

Since the inception of the NBA Draft Lottery in 1985, Coach K and Duke have produced 28 lottery picks – a draft-record total for both a school and a coach. The feat is even more impressive when considering that the rest of the field had a four-year head start on Duke before Danny Ferry became the school's first lottery pick in 1989.

Coach K has placed 14 freshmen in the NBA Lottery, including at least one in six of the last eight drafts: Corey Maggette (1999), Deng (2004), Kyrie Irving (2011), Austin Rivers (2012), Parker (2014), Okafor (2015), Justise Winslow (2015), Brandon Ingram (2016), Jayson Tatum (2017), Bagley III (2018) and Wendell Carter, Jr. (2018), Williamson, Barrett and Cam Reddish (2019).

The NBA Draft experienced a first in 1999 courtesy of Coach K's Blue Devils as Brand (1st), Langdon (11th), Maggette (13th) and William Avery (14th) made Duke the first program to have four players selected in the first round of a single draft. Twice have two Coach K protégés joined rare company as Jason Williams (2nd) and Mike Dunleavy (3rd) in 2002 and Williamson (1st) and Barrett (3rd) in 2019 became just the second and third set of teammates all-time to be taken among the top three picks of an NBA Draft. With three of the top 10 picks in 2019, Duke became just the second college in Draft history to accomplish the feat.

Through the 2020-21 season, Coach K's former Duke players have accumulated more than \$2.5 billion in NBA contracts. Lottery selections who played for Krzyzewski at Duke have combined to earn nearly \$2 billion in contracts, an average of nearly \$70 million per individual.

FOCUS ON THE CLASSROOM

The term "student-athlete" is not one that is taken for granted in Coach K's Duke program. Krzyzewski's charges have combined to earn All-ACC Academic Team honors 81 times during his tenure, including at least one in each of the last 27 seasons.

The 2015 NCAA Championship featured a program-high five All-ACC Academic honorees. Quin Snyder, Amile Jefferson and Grayson Allen are the only players in Duke history to earn All-ACC Academic honors four times. Jefferson, a three-time captain, departed the university in 2017 with both a bachelor's and master's degrees.

Krzyzewski has had six players collect a total of nine CoSIDA Academic All-America honors, headlined by two-time first-team honorees Battier (2000, 2001) and Mason Plumlee (2012, 2013). Allen became the sixth in 2016 when he garnered second-team accolades, joining Greg Paulus, Mike Dunleavy and Quin Snyder.

In 2015, Battier became the first of Coach K's players to be inducted into the CoSIDA Academic All-America Hall of Fame.

Krzyzewski has been an executive-in-residence at Duke University's Fuqua School of Business since 2001 and helped found the Coach K Center on Leadership & Ethics (COLE).

RECOGNITION

Fittingly, Coach K has earned nearly every award imaginable. The crown jewel of that haul, however, came in 2001 when he was inducted into the Naismith Basketball Hall of Fame.

Since his enshrinement in Springfield, Mass., Krzyzewski has also been inducted into the Army Sports Hall of Fame (2009), the Chicagoland Sports Hall of Fame (2010) and the Duke Athletics Hall of Fame (2011).

Coach K has been named National Coach of the Year by major organizations a dozen times in eight different seasons, most recently in 2001. In 2004, he was named the Claire Bee Coach of the Year, an award that honors the active Division I men's basketball coach who has made the most significant positive contribution to the sport during the preceding year.



	MIKE KRZYZEWSKI & USA BAS	SKETBALL EXPERIENCE	
Mike Krz	yzewski has been a driving force in the USA's international basketball development progra	am. Here's a list of his international coaching and	administrative experience:
Year	Team	Record	Medal
1979	USA Pan American Games Team Assistant Coach	9-0	Gold Medal
1983	USA Olympic Festival South Team Head Coach	3-1	Gold Medal
1984	USA Olympic Team Trials Assistant Coach		Not Applicable
1984	USA Olympic Team Special Assistant	8-0	Gold Medal
1987	USA World University Games Team Head Coach	7-1	Silver Medal
1990	USA Goodwill Games Team Head Coach	3-2	Silver Medal
1990	USA World Championship Team Head Coach	6-2	Bronze Medal
1992	USA Olympic Qualifying Team Assistant Coach	6-0	Gold Medal
1992	USA Olympic Team Assistant Coach - Barcelona Olympics	8-0	Gold Medal
2006	USA Senior National Team Head Coach - USA National Team Tour	5-0	
2006	USA Senior National Team Head Coach - FIBA World Championship	8-1	Bronze Medal
2007	USA Senior National Team Head Coach - FIBA Americas Championship	10-0	Gold Medal
2008	USA Senior National Team Head Coach - USA National Team Tour	5-0	
2008	USA Senior National Team Head Coach - Beijing Olympics	8-0	Gold Medal
2010	USA Senior National Team Head Coach - USA National Team Tour	4-0	
2010	USA Senior National Team Head Coach - FIBA World Championship	9-0	Gold Medal
2012	USA Senior National Team Head Coach - USA National Team Tour	5-0	
2012	USA Senior National Team Head Coach - London Olympics	8-0	Gold Medal
2014	USA Senior National Team Head Coach - USA National Team Tour	4-0	
2014	USA Senior National Team Head Coach - FIBA World Cup	9-0	Gold Medal
2016	USA Senior National Team Head Coach - Rio Olympics	8-0	Gold Medal
Totals	15 International Medal Competitions	133-7 (.950)	11 Gold / 2 Silver / 2 Bronze

2021-22 DUKE MEN'S BASKETBALL

He has been voted ACC Coach of the Year five times, most recently in 2000. His five ACC COY awards are the second-most in league history.

Coach K has also been the recipient of the Wayman Tisdale Humanitarian Award (2012) and the Lapchick Character Award (2015).

Numerous publications have singled out Coach K for his extraordinary leadership and accomplishments, beginning in 1992 when The Sporting News made him the first college coach to earn its Sportsman of the Year honor. In a 2001 joint venture, TIME and CNN dubbed Krzyzewski "America's Best Coach;" the outlets' criteria for the honor did not limit candidates to any sport or level of competition.

Coach K was named Sportsman of the Year by Sports Illustrated in 2011. He shared the cover with Pat Summitt, the late, legendary Tennessee women's basketball coach. In 2008, Nike honored Duke's longtime coach with the Michael Krzyzewski Fitness Center - a state-of-the-art, 47,000-square foot facility on Nike's campus in Portland.

In 2020, Make-A-Wish America presented the Chris Greicius Award to Coach K and Duke, recognizing the exceptional wish-granting support exemplified by his program in helping create life-changing wish experiences for children fighting critical illness. The Blue Devils, who have been grating Make-A-Wish wishes for over a decade, became the first collegiate program nationally the earn the honor.

Long known for his patriotism, Krzyzewski has received several awards in recognition of his service to the United States.

In 2005, he became the youngest recipient of the Distinguished Graduate Award at the United States Military Academy. He was also the recipient of the Marshall Medal in 2014, the highest award presented by the Association of the United States Army. The Marshall Medal is awarded annually to an individual who has exhibited selfless service to the United States of America.

Coach K has been named USA Basketball Coach of the Year seven times (2006, 2007, 2008, 2010, 2012, 2014, 2016). He also received the United States Sports Academy's Amos Alonzo Stagg Coaching Award in 1992, 2009 and 2012.

REPRESENTING THE USA

While establishing Duke as one of college basketball's dynastic programs, Krzyzewski simultaneously spent more than decade as one of the architects of the revitalization of USA Basketball. Following his appointment as head coach of the United States National Team on Oct. 26, 2005, Coach K presided over one of the golden eras of USA Basketball.

During his tenure at the helm of the program, the U.S. National Team amassed an extraordinary 88-1 record and claimed gold medals at the 2007 FIBA Americas Championship, 2008 Beijing Olympics, 2010 FIBA World Championship, 2012 London Olympics, 2014 FIBA World Cup and 2016 Rio Olympics, as well as a bronze medal at the 2006 FIBA World Championship. Coach K was 24-0 in the Olympics as head coach of the USMNT and his time at the helm ended with the team in the midst of a National Team-record 76-game winning streak that began in 2006.

When combined with his five NCAA championships, Krzyzewski's three Olympic gold medals and two World Cup golds give him a total of 10 major championships during his head coaching career. That total is tied for second-most all-time, just one behind the 11 (all NBA) championships won by Phil Jackson.

Coach K finished his tenure as U.S. National Team head coach with a flourish in Rio de Janeiro in 2016, defeating Serbia for the Olympic gold medal. With the win, he became the first coach – man or woman – to lead a country to three Olympic basketball gold medals – and did so consecutively.

The history made in Rio almost never was, as Coach K announced that he would not return as USMNT coach following the USA's record-setting performance to win the gold medal at the London Olympics in 2012. Jerry Colangelo's persistence paid off in May 2013 when Coach K announced that he would return for a third term.

Krzyzewski's first Olympics as head coach - the 2008 Beijing Games - was nearly as important for its perception-altering effect on the U.S. National Team as it was for the gold medal the squad brought home. The squad won over fans with its unselfishness on the court, patriotic support of Team USA as a whole and first-class demeanor throughout the tournament - all signature Coach K values.

The historic accomplishments of the Krzyzewski Era of USA Basketball also applied to the FIBA World Championship (later renamed the FIBA World Cup).

Coach K led the U.S. to the top of the podium at the 2010 World Championship to claim the Americans' first gold at the event since 1994. There was no drop-off when the 2014 event rolled around as Krzyzewski presided over a second consecutive world title for the U.S. With the repeat victory, the U.S. became only the third country to win back-to-back FIBA world titles since the event was initiated in 1950.

While Coach K's tenure at the helm of the U.S. National Team is one of the bright spots in USA Basketball history, his affiliation with the sport's governing body in the U.S. stretches back nearly four decades.

After getting his start in 1983 at the National Sports Festival - winning a gold medal - and the Pan Am Games, Krzyzewski was a special assistant to mentor Bob Knight on the 1984 Olympic Team that captured gold in Los Angeles.

Coach K was also an assistant on the "Dream Team," potentially the greatest team ever assembled and the gold medal-winning squad at the 1992 Barcelona Olympics. In all, Krzyzewski was a member of five gold medal-winning Olympic coaching staffs during his international career and helped the United States to a 40-0 record in those tournaments.

Duke players have also had a prominent impact in the Olympics as 11 of Krzyzewski's former players have competed in the Games for six different countries, including the most recent 2020 Olympics in Tokyo where Jayson Tatum won gold with Team USA.

Six of Coach K's former players - Brand, Duhon, Irving, Laettner, Parker and Shelden Williams - have been named USA Basketball Male Athlete of the Year.

GIVING BACK

Krzyzewski has been diligently committed to public service, both locally and nationally, throughout his coaching career. He is currently serving on boards for, while also assuming vital roles with, the Duke Children's Hospital, the Jimmy V Foundation for Cancer Research, the NABC Foundation, the CEO Roundtable on Cancer and the Emily Krzyzewski Center.

On Jan. 18, 2014, former President and co-founder of C-Change George H.W. Bush traveled to Durham to recognize Krzyzewski for his personal commitment and leadership in working to eliminate cancer as a public health threat. Coach K followed President Bush as honorary cochair of C-Change from 2006-15, when the organization reconstituted.

Coach K is on the board of the Jimmy V Foundation for Cancer Research and has been active in the foundation since its inception in 1993. He and his wife, Mickie, have hosted the V Foundation Napa Valley Wine Celebration a record 14 times, an event that has raised tens of millions of dollars for cancer research.

An honorary chairman of the Duke Children's Hospital, Coach K participates in the Children's Hospital Radiothon and has been active in past events such as the Duke Children's Miracle Network Telethon and the Duke Children's Classic.

Coach K's philanthropic activities also include the establishment and funding of the Emily Krzyzewski Center, a community center in Durham named in honor of his late mother. The Center's mission is to inspire economically disadvantaged students to dream big, act with character and purpose, strive for academic excellence and reach their highest potential as future citizen leaders.

In May 2018, Coach K and his wife Mickie announced their single-largest philanthropic gift, a \$3 million donation to the Emily K Center to kick start a \$15 million fundraising campaign for the Durham-based Center. The three-year campaign concluded on December 31, 2020, exceeding its goal by \$3.85 million.

In 2002, several former Duke stars, including Grant Hill, Laettner, Battier, Dunleavy and Ferry, returned to campus for the Duke All-Star Charity Hoopla, which helped raise significant funds for the Duke/Durham Neighborhood Partnership and the Emily K Center. Today, the K Academy – Duke's fantasy basketball camp – annually raises more than \$250,000 in support of the Center.



Coach K was recognized as the first winner of the NABC Literacy Champion Award in 2000, earning a \$10,000 donation from GTE (now Verizon) to support Duke Athletics' literacy program, Read with the Blue Devils.

The Duke University culture, its students and its staff are also an important part of Krzyzewski's life. The university recognized his vital role on campus in 1997 when it awarded him the Medal of Honor - Duke's highest honor - at the University Founders' Day Convocation.

In September 2001, he and Mickie created the Krzyzewski Family Scholarship Endowment for Duke students from the Carolinas. The \$100,000 scholarship, the result of the Krzyzewskis' gift and additional funds from the Duke Endowment of Charlotte, provides assistance to undergraduates from North and South Carolina.

During the fall of 2002, Coach K received an Honorary Alumnus Award from the Duke Medical Center for his contributions to the Duke Children's Health Center.

Coach K added another thread to his Duke legacy in 2016 when he was selected to give the commencement address to the university's graduating class.

Krzyzewski has co-authored a total of five books and has added the title of "best-selling author" to his already lengthy list of accomplishments.

His first venture as an author came with Duke Sports Hall of Famer Bill Brill and was entitled, "A Season is a Lifetime." The book chronicled the Blue Devils' 1992 national championship season.

Coach K has authored two books with Texas writer Don Phillips. The first, "Leading with the Heart," emphasized Krzyzewski's successful strategies for basketball, business and life. It was released in 2000 and reached the New York Times best-seller list.

He and Phillips teamed up again for "Five-Point Play," released in the fall of 2001. The book relived Duke's journey to the 2001 national title.

Coach K and his daughter, Jamie K. Spatola, have also authored two books together. The first, "Beyond Basketball: Coach K's Keywords for Success," was released in October 2006. Following the 2008 Olympics, the father and daughter collaborated on "The Gold Standard: Building a World-Class Team," which featured Coach K's guide to team building, illustrated with experiences from his three years coaching the team that would ultimately win Olympic gold.

Since 2005, Krzyzewski has hosted an hour-long radio show, "Basketball and Beyond with Coach K," on SiriusXM. The show, which runs weekly throughout the college basketball season, features Coach K interviewing successful people from various walks of life, including sports, pop culture, politics and more.

THE COACHING TREE

Sustained success under Coach K has resulted in coaching opportunities for several of his former players, as well as his former assistant coaches from both Duke and Army. More than 20 of Coach K's former players or assistants are currently either coaching or working in front office roles across professional and college basketball.

Ten of Coach K's former players or staff are currently Division I head coaches: Tommy Amaker (Harvard), Kenny Blakeney (Howard), Mike Brey (Notre Dame), Jeff Capel (Pittsburgh), Chris Collins (Northwestern), Johnny Dawkins (Central Florida), Bobby Hurley (Arizona State), Nate James (Austin Peay), Greg Paulus (Niagara) and Mike Schrage (Elon).

Quin Snyder is currently the head coach of the NBA's Utah Jazz, headlining a long list of former players, staff and managers that are connected to the NBA. That list also includes Grant Hill as part-owner of the Atlanta Hawks, Elton Brand as general manager of the Philadelphia 76ers and Trajan Langdon as general manager of the New Orleans Pelicans.

Krzyzewski has shown a firm commitment to taking care of his own, having at least three former Duke captains on his staff every season since 1996-97. The Blue Devils have won three NCAA titles, 12 ACC Tournament championships and eight ACC regular season crowns during that time.

The current staff of Scheyer (associate head coach), Chris Carrawell (associate head coach) and Nolan Smith (assistant coach) all held the captain role during their playing careers at Duke.

PRIOR TO DUKE

Coach K's disciplined, mentally tough teams can be seen as an extension of his own upbringing. Krzyzewski went to West Point and enrolled in the U.S. Military Academy to receive a quality education, play basketball and become an officer in the Army.

From 1969-74, Krzyzewski served his country, directing service teams for three years and serving a two-year stint as head coach at the U.S. Military Academy Prep School in Belvoir, Va. In 1974, he resigned from the Army having attained the rank of Captain.

When Coach K was just 26, Knight, his former coach at Army, offered him a graduate assistantship at Indiana University. That 1975 squad posted an 18-0 mark in the Big Ten and a 31-1 overall record.

Prior to his arrival at Duke in 1980, Krzyzewski spent five years building the program at his alma mater in West Point. He led the Cadets to one NIT berth, one ECAC playoff appearance and an overall record of 73-59.



KRZYZEWSKI'S COACHING/FRONT OFFICE TREE \$ Derek Rhodes '15 **NBA HEAD COACH** DIR/BUSINESS STRATEGY Miami \$ Ryan Kelly '16 Brooklyn MEDICAL STAFF \$ Brady Graber '17 GM, MEMPHIS HUSTLE Memphis \$ Shane Turner '18 Memphis OPERATIONS ASSISTANT \$ Michael Scheinert '20 ANALYTICS COOR Detroit

NBA ASSISTANT COACHES

Nate James '01

Quin Snyder '89		Utah
NBA FRONT OFFICE		
David Henderson '86	SCOUT	Cleveland
Danny Ferry '89	ADVISOR	New Orleans
Grant Hill '94	OWNER	Atlanta
Cherokee Parks '95	INTERN	NBA
Elton Brand '99	GENERAL MANAGER	Philadelphia
Trajan Langdon '99	GENERAL MANAGER	New Orleans
Shane Battier '01	CONSULTANT	Miami
Mike Dunleavy, Jr. '02	ASSISTANT GM	Golden State
\$ Nick Arison '03	CEO	Miami
\$ Charlie Rohlf '05 A	SSOC VP/STATS TECHNOLOGY	NBA
\$ Amanda Green '06	VP/TEAM COUNSEL & STRATEGIC ALIGN	Oklahoma City
% Ken Catanella '06	ASSISTANT GM	Sacramento
%\$ Kevin Cullen '07	SENIOR DIR/OPS & TECH	Washington
\$ Brett Greenberg '08	ASSISTANT GM	Washington
Martynas Pocius '09	ASST DIR/PRO PERSONNEL	Denver
\$ Ian McKiernan '15	STRATEGY & ANALYTICS	Washington

Chip Engelland '83		San Antonio
Antonio Lang '94		Cleveland
Shelden Williams '06	G-LEAGUE	Atlanta
Dave McClure '09		Memphis
COLLEGE HEAD COACHES		
Johnny Dawkins '86		UCF
Tommy Amaker '87		Harvard
Bobby Hurley '93		Arizona State
Kenny Blakeney '95		Howard
Chris Collins '96		Northwestern
Jeff Canel '97		Pittshurah

	
Greg Paulus '09	Niagara
# Mike Brey	Notre Dame
* Mike Schrage	Elon
COLLEGE ASSISTANT COACHES/STAFF	
Chris Carrawell '00	Duke
Jon Scheyer '10	Duke
Nolan Smith '11	Duke
Tyler Thornton '14	Howard
%\$ Mike Sotsky '15	Harvard
Amile Jefferson '16	Duke
OTHER LEAGUES	
Todd Anderson '85 ASST COACH - PRO LEAGUE	Qatar
# - former assistant coach * - former director of basketball operatio % - former staff assistant \$ - former student manager	ns

Duke graduation year (or last year on roster) listed

As of October 2021

Austin Peay



COACH K QUICK FACTS

COACHING CAREER

DODU	
BORN	M. C. CHER. M. C.
	Michael William Krzyzewski
	February 13, 1947
	Chicago, III.
HIGH SCHOOL	
	Weber High School
	Chicago, III.
COLLEGE CAREE	· ·
	Three-year letterman
	Army, 1967-69
COLLEGE DEGRE	E
	B.S., U.S.M.A.
	June, 1969
COLLEGE HONOR	?S
	Team Captain, 1968-69
	Second-Team All-NIT, 1969
	North-South Game, 1969

Army Officer, 1969-74 Resigned as Captain, 1974

MILITARY SERVICE

one miles
Head Coach Service Teams, 1969-72
Head Coach, U.S.M.A. Prep School (Fort Belvoir, Va.), 1972-74
Graduate Assistant Coach, Indiana University, 1974-75
Head Coach, United States Military Academy, 1975-80
Head Coach, Duke University, 1980-present
United States National Team Head Coach, 2006-16
DACHING HONORS
Head Coach, United States National Team - 2006-16 (88-1 record)
USA Basketball National Coach of the Year - 2006, 2007, 2008,2010, 2012, 2014, 2016
U.S. Head Coach, Olympics - 2008, 2012, 2016
U.S. Assistant Coach, Olympics - 1992
U.S. Head Coach, FIBA World Championship/World Cup - 2010, 2014
U.S. Head Coach, World Championships and Goodwill Games - 1990
National Coach of the Year - 1986, 1989, 1991, 1992, 1997, 1999, 2000, 2001
NABC District Coach of the Year - 1977, 1984, 1992, 1994, 2011
ACC Coach of the Year - 1984, 1986, 1997, 1999, 2000
Claire Bee Coach of the Year - 2004
President. NABC - 1998-99
Naismith Memorial Basketball Hall of Fame inductee - 2001
Named "America's Best Coach" by Time/CNN - 2001
Army Sports Hall of Fame inductee - 2009
Chicagoland Sports Hall of Fame inductee - 2010
Duke Athletics Hall of Fame inductee - 2011
Sports Illustrated Sportsman of the Year - 2011
Wayman Tisdale Humanitarian Award - 2012
Lapchick Character Award - 2015

NCAA TITLES (5)

1991, 1992, 2001, 2010, 2015

ACC REGULAR SEASON TITLES (12)

1986, 1991, 1992, 1994, 1997, 1998, 1999, 2000, 2001, 2004, 2006, 2010

ACC TOURNAMENT TITLES (15)

1986, 1988, 1992, 1999, 2000, 2001, 2002, 2003, 2005, 2006, 2009, 2010, 2011, 2017, 2019

FAMILY	
Wife	Carol (Mickie) Marsh
Daughters	Debbie Savarino
	Lindy Frasher
	Jamie Spatola
Grandchildren	Joey Savarino (11/16/99)
	Michael Savarino (3/26/01)
	and the second s

Michael Savarino (3/26/01) Carlyn Savarino (11/21/03) Emelia Savarino (11/21/03) Quin Frasher (7/26/06) Remington Frasher (5/22/09) John David Spatola (11/10/09) Mackenzie Carol Spatola (1/04/12) Caden Brodie Frasher (7/15/13) Madeline Joy Spatola (4/24/17)

MIKE KRZYZEWSKI VS. ALL COMPETITION

					- ·								2 (1		D (
T		Army	M		Duke	M	Overall	T		Army	N.	l	Duke	M	Overall	T		rmy	NI		Duke	NI.	Overall
Team	H 1-0	Α	N	H	Α	N	1-0	Team	Н	Α	N	H	A	N 1-0	1.0	Team	Н	Α	N	H 4-0	A	N 0-1	7.2
	1-0	-	_	_	-	1-0	2-0	Hampton Hartford	-	-	-	1-0	-	-	1-0 1-0	Pittsburgh Pitt-Johnstown	1-0	_	-	4-0	3-2	-	7-3 1-0
Alabama	-	-	_	1-0	_	2-0	3-0	Harvard	-			5-0	4-0	_	9-0	Portland	-	_	-	2-0	-	1-0	3-0
UAB	-	-	-	1-0	-	2-0	3-0	Hawaii	-	-	-	-	-	1-0	1-0	Portland State	-	-	-	1-0	-	1-0	2-0
Alabama State	-	-	-	-	-	1-0	1-0	Holy Cross	0-2	0-2	-	1-0	-	1-0	2-4	Presbyterian	-	-	-	3-0	-	-	3-0
Albany	-	-	-	1-0	-	1-0	2-0	Illinois	-	-	0-1	0-2	-	5-1	5-4	Princeton	-	-	1-0	5-0	0-1	1-0	7-1
App. State	-	-	-	7-1	-	-	7-1	Illinois-Chicago	-	-	-	1-0	-	-	1-0	Providence	-	-	-	-	-	1-0	1-0
Arizona	-	-	-	1-0	0-2	2-3	3-5	Indiana	-	-	-	3-0	2-0	2-3	7-3	Purdue	-	-	-	-	1-1	2-1	3-2
Arizona State	-	-	-	-	-	1-0	1-0	lona	1-1	1-2	-	1.0	1.0	1-0	3-3	Radford	-	-	-	1-0	-	1-0	2-0
Arkansas Ark-Pine Bluff			-	-		1-2 1-0	1-2 1-0	Iowa Iowa State				1-0	1-0	4-1 1-0	6-1 1-0	Rhode Island Richmond		-	-	1-0		3-0 1-0	4-0 1-0
Army	_	-	_	6-0	1-0	-	7-0	Kansas	_			1-0	1-0	6-5	8-5	Robert Morris	_	_	_	_	-	1-0	1-0
Auburn	-	-	_	1-0	-	1-0	2-0	Kansas State	_		1-0	-	-	1-0	2-0		3-0 2	2-0	-	-	-	-	5-0
Ball State	-	-	-	-	-	1-0	1-0	Kent State	-	-	-	1-0	-	-	1-0		3-0	-	-	-	-	-	3-0
Baylor	-	-	-	-	-	1-0	1-0	Kentucky	-	-	-	-	-	6-2	6-2	Rutgers	-	-	0-1	1-0	1-0	1-0	3-1
Bellarmine	-	-	-	1-0	-	-	1-0	Kings College	0-1	-	-	-	-	-	0-1	St. Francis [N.Y.]	1-0	0-1	-	-	-	-	1-1
Belmont	-	-	-	1-0	-	1-0	2-0	Lafayette	1-1	0-3	-	-	-	-	1-4	St. Francis [Pa.]		-	-	1-0	-	-	1-0
Binghamton	-	-	-	-	-	1-0	1-0	La Salle	-	-	-	1-0	1-0	-	2-0		0-2 (0-1	7-1	6-3	4-0	17-10
Boston College	-	-	-	12-0	9-2	3-1	24-3	Lamar	- 2 N	1.0	-	- 2.0	-	2-0	2-0	St. Joseph's	-	-	-	3-0	1-0 1-0	-	4-0
Boston Univ.	-		-	3-0 1-0	1-0	2-0	6-0 1-0	Lehigh Liberty	3-0	1-0		2-0	-	0-1 1-0	6-1 1-0	Saint Louis St. Peter's	- 1-2 <i>2</i>	- 2-0	-	3-0	1-U -	- 1	4-0 3-2
Bradley BYU		-	_	-	-	1-0	1-0	Long Beach St.		-		2-0	-	-	2-0	Samford		2-0 1-0	-	_	-	-	1-0
BYU-Hawaii	-	-	_	_	1-0	-	1-0	Long Island	_	0-1	-	-		-	0-1	San Diego State		-	-	1-0	-	2-0	3-0
Brown	-	-	-	4-0	-	-	4-0	LaMonroe	-	-	-	-	-	1-0	1-0	San Francisco	-	-	-	1-0	-	-	1-0
Bryant	1-0	-	-	1-0	-	-	2-0	LSU	-	-	0-1	1-0	1-0	1-1	3-2	San Jose State	-	-	-	1-0	-	-	1-0
Bucknell	-	-	-	2-0	-	-	2-0	Louisville	-	-	-	2-2	2-5	3-2	7-9	Santa Clara	-	-	0-1	1-0	-	-	1-1
Buffalo	1-0	1-1	-	1-0	-	-	3-1	Loyola [Md.]	-	-	-	2-0	-	-	2-0		0-1	1-0	-	-	-	-	1-1
Butler	-	-	-	1-0	-	2-0	3-0		2-0	-	-	-	-	-	2-0		1-1	1-2	1-1	1-0	-	3-1	7-5
California	-	-	-	-	0-1	2-1	2-2	Maine	-	-	-	1-0	-	-	1-0	Siena	-	-	-	1-0	-	-	1-0
UCLA	-	-	-	3-0	1-1	4-0	8-1		1-3	1-0	1-0	-	-	-	3-3	South Alabama	-	-	0-1	-	-	- 11	0-1
Campbell Canisius			-	1-0 2-0	- 1-0	1-0	2-0 3-0	Manhattanville Marist	1-0			1-0	-	-	1-0 1-0	South Carolina S. Carolina State	-	-	-	6-0	-	1-1 1-0	1-1 7-0
Cen. Arkansas	_	_	_	1-0	-	_	1-0	Marguette	_	_	_	1-0	_	3-1	4-1	South Dakota	-	_	_	1-0	-	-	1-0
UCF		-	_	-	_	1-0	1-0	Maryland	-	0-1			22-10	8-5	55-24	USF	-	_	-	1-0	1-0	-	2-0
Cen. Michigan	-	-	-	-	-	1-0	1-0	Massachusetts	-	-	-	1-0	-	-	1-0	Southern	-	-	-	1-0	-	1-0	2-0
Chaminade	-	-	-	-	-	1-0	1-0	Memphis	-	-	0-1	-	-	1-0	1-1	Southern Cal.	-	-	-	-	1-0	2-0	3-0
Charlotte	-	-	-	3-0	-	-	3-0	Mercer	-	-	-	1-0	-	0-1	1-1	Southern III.	-	-	-	-	-	2-0	2-0
Cincinnati	-	-	-	-	-	1-1	1-1	MerchMarine		2-0	-	-	-	-	5-0	SMU	-	-	-	-	-	1-1	1-1
Clemson	-	-	-	32-2	21-11	5-1	58-14		2-0	-	-	-	-	-	2-0	Stanford	-	-	-	-	-	1-2	1-2
Coas. Carolina	-	-	-	1-0	-	-	1-0	Miami [Fla.]	-	-	-	11-2	9-5	2-0	22-7	Steph. F. Austin	-	-	-	0-1	-	-	0-1
,	3-0	1-1	-	1-0	- 0.1	-	5-1	Miami [Ohio]	-	-	-	1-0	-	-	1-0	Stetson	-	-	-	6-0	4-1	2.1	10-1
Colorado Colorado State	-	-	-	1-0 2-0	0-1 -	1-0	1-1 3-0	Michigan Michigan State	-			8-1 3-0	4-4 2-1	4-0 8-2	16-5 1332	Syracuse Temple	-	-	-	4-2 5-0	3-2 3-2	3-1 5-0	10-5 13-2
Columbia	-	-	_	2-0	-	-	2-0	Mid. Tenn. State		-	0-1	3-0	Z-I	0-2	0-1	Tennessee	-	0-1	-	5-0	J-Z	1-1	1-2
Connecticut		-	_	-	_	4-4	4-4	Minnesota	-		-	_	-	2-0	2-0	Tennessee St.	-	-	-	1-0	-	-	1-0
Coppin State	-	-	-	1-0	-	-	1-0	Miss. State	-		-	-	-	1-0	1-0	UT-Martin	-	-	-	1-0	-	-	1-0
Cornell	-	-	-	4-0	-	-	4-0	Miss. Valley St.	-	-	-	-	-	1-0	1-0	Texas	-	-	0-1	-	-	5-0	5-1
Creighton	-	-	-	-	-	1-0	1-0	Missouri	-	-	-	-	-	2-0	2-0	Texas A&M	-	-	-	-	-	1-0	1-0
Davidson	-	-	1-0	16-1	6-0	3-0	26-1	Missouri State	-	-	-	-	-	1-0	1-0	Texas Southern	-	-	-	-	-	1-0	1-0
Dayton	-	-	-	1-0	-	-	1-0	Monmouth	-	-	-	1-0	-	1-0	2-0	Texas Tech	-	-	-	-	-	1-0	1-0
Delaware	-	-	-	2-0	-	-	2-0	Montana	-	-	-	1-0	-	-	1-0	The Citadel	-	-	-	3-0	1-0	-	4-0
Delaware State	-	- 0.1	-	1.0	- 1-0	1-0	1-0	Murray State	- 2 N	- 1-1	-	-	-	1-0	1-0	Toledo	-	-	-	2-0	-	1-0	2-0
DePaul Detroit	-	0-1	_	1-0 2-0	1-0	2-0	4-1 2-0	Navy UNLV	3-0	171	-	_	-	2-0 2-1	6-1 2-1	Troy Tulsa	-	_	-	1-0	-	2-0	1-0 3-0
Drake		-	_	-	_	1-0	1-0	New Hampshire	-		1-0	1-0	-	-	2-0		1-0	1-0	-	-	-	-	2-0
Drexel	-	-	-	-	-	1-0	1-0	New Mexico St.		-	-	1-0	-	-	1-0	Utah	-	-	-	-	-	1-1	1-1
Duquesne	-	-	-	1-0	-	-	1-0	New Orleans	-	-	-	-	-	1-0	1-0	Utah State	-	-	-	1-0	-	-	1-0
East Carolina	-	-	-	12-0	-	-	12-0	Niagara	1-1	2-0	-	-	-	-	3-1	Utah Valley	-	-	-	1-0	-	-	1-0
Eastern Ky.	-	-	0-1	1-0	-	-	1-1	North Carolina	-	-	-		17-22	10-5	49-46	Valparaiso	-	-	-	2-0	-	1-0	3-0
Eastern Mich.	-	-	-	2-0	-	0-1	2-1	N. Carolina A&T	-	-	-	6-0	-	2-0	8-0	Vanderbilt	-	-	-	3-1	2-1	-	5-2
Elon	-	-	-	5-0	-	2-0	7-0	UNC-Asheville	-	-	-	2-0	-	-	2-0	Vermont	-	-	-	1-0	1.0	- 0.1	1-0
Evansville	- 0.1	- 0.2	-	1-0	-	-	1-0	NC Central	-	-	-	1-0	- 2 0	1.0	1-0	Villanova	-	-	0.1	2-0	1-0	0-1	3-1
Fairfield Florida	0-1	0-2	-	4-0 1-0		- 4-1	4-3 5-1	UNC-Greensbor NC State	0-		-	7-0 28-6	2-0 19-15	1-0 10-4	10-0 57-25	Virginia VCU		-	0-1	29-5	20-12	9-3 2-1	58-21 2-1
Florida A&M		-	_	-	_	1-0	1-0	UNC-Wilmingtor	۱ -			1-0	-	1-0	2-0	Virginia Tech	-	0-1	-	10-1	7-6	3-0	20-8
Florida Atlantic	-	-	-	1-0	-	-	1-0	North Dakota S			-	-	-	1-0	1-0	,		0-1	-	0-1	-	-	1-2
Fla. Gulf Coast	-	-	-	1-0	-	-	1-0	Northeastern		1-1	-	3-0	1-0	-	6-2	Wake Forest	-	-	-		22-16	5-1	57-25
Florida State	-	-	1-0	20-2	16-6	2-1	39-9	Northwestern	-	-	-	3-0	3-0	-	6-0	Washington	-	-	0-1	2-0	1-0	1-1	4-2
Fordham	2-1	2-0	-	-	-	-	4-1	Notre Dame	-	-	-	8-2	6-3	6-2	20-7	West Virginia	-	-	-	-	-	2-1	2-1
Fresno State	-	-	-	-	-	1-0	1-0	Ohio .	-	-	-	1-0	-	-	1-0	W. Carolina	-	-	-	3-0	-	-	3-0
Furman	-	-	-	2-0	-	-	2-0	Ohio State	-	-	-	1-0	0-1	1-0	2-1	W. Michigan	-	-	-	1-0	-	-	1-0
Gardner-Webb	-	-	-	2-0	-	-	2-0	Ohio Northern	1-0	-	-	- 2.0	1.0	1.0	1-0	Willam & Mary	-	-	-	8-0	3-0	1.0	11-0
George Mason George Wash.	-	-	-	3-0 1-0	-	1-0	3-0 2-0	Oklahoma Oklahoma State	-	-		2-0	1-0	1-0 1-0	4-0 1-0	Winthrop Wisconsin	-	-	0-1	1-0 1-0	- 1-1	1-0 1-0	2-0 3-2
Georgetown	_	-	_	3-0	1-3	3-0	7-3	Old Dominion	-	_	_	-	-	2-0	2-0	Wofford	_	_	-	2-0	-	-	2-0
Georgia State	-	-	-	2-0	-	-	2-0	Oregon	-	-	-	-	-	1-1	1-1	Xavier	-	-	-	1-0	-	3-0	4-0
Ga. Southern	-	-	-	3-0	-	-	3-0	Pacific	-	-	-	-	-	2-0	2-0		1-0	0-1	1-0	2-0	-	1-0	5-1
Georgia Tech	-	-	-	30-4	22-12	8-3	60-19	Penn	-	-	-	4-0	-	-	4-0								
Gonzaga	-	-	-	-	-	3-1	3-1		1-0	1-1	-	-	-	1-0	3-1								
Grand Canyon	-	-	-	1-0	-	-	1-0	Pepperdine	-	-	-	-	-	1-0	1-0								
																			L				

- March 18, 1980 Mike Krzyzewski is introduced as Duke's head basketball coach
- **Nov. 29, 1980** Krzyzewski wins his first game as Duke's coach, 67-49 over Stetson.
- Jan. 21, 1981 A 56-47 win at N.C. State gives Krzyzewski his first victory against ACC competition. Gene Banks plays 40 minutes for Duke, scoring a game-high 23 points on 9-of-14 shooting.
- **Feb.15, 1984** Duke wins its first game as a ranked team under Coach K, 80-69 over Stetson, and gets its first 20-win season since 1980. David Henderson scores 18 points, making all six field-goal attempts and all six foul shots.
- March 10, 1984 A 77-75 victory over North Carolina, aided by four David Henderson free throws, gives Krzyzewski his first win over a top-ranked team and his first trip to the ACC Tournament title game.
- **Feb. 27, 1985** Duke beats Clemson, 90-73, in Durham, to give Krzyzewski his first winning season in the ACC (8-6). Johnny Dawkins scores 19 points.
- March 15, 1985 A 75-62 victory over Pepperdine gives Krzyzewski his first victory in the NCAA Tournament. David Henderson scores 22 points and Johnny Dawkins nets 21.
- Feb. 26, 1986 Playing as the No. 1 team for the first time under Krzyzewski, Duke beats Clemson, 77-69, to set a school record for most victories in a season (28). Johnny Dawkins scores 27 points on 11-of-16 shooting.
- March 2, 1986 An 82-74 victory over North Carolina gives Duke its first ACC regular season title since 1966 and its first perfect home record (15-0) since 1978.
- March 7, 1986 Duke beats Wake Forest, 68-60, in the first round of the ACC Tournament to give Krzyzewski his first 30-win season.
- **March 9, 1986** A 68-67 win over Georgia Tech gives Krzyzewski his first ACC Tournament championship.
- March 23, 1986 Duke beats Navy, 71-50, to send Krzyzewski to his first Final Four. Johnny Dawkins scores 28 points, and Duke overcomes a 23-point, 10-rebound effort by David Robinson.
- March 29, 1986 A 71-67 win over Kansas puts Krzyzewski in his first national championship game and makes Duke the first team in NCAA history to win 37 games in a season. The Blue Devils limit Kansas All-American Danny Manning to four points on 2-of-9 shooting.
- March 31, 1986 Louisville beats Duke, 72-69, to deny the Blue Devils the national championship. Duke finishes 37-3, setting school records for wins and winning percentage (.925).
- March 13, 1988 A 65-61 win over North Carolina gives Krzyzewski his second ACC Tournament title.
- March 26, 1988 Duke upsets No. 1 Temple, 63-53, to send Krzyzewski to his second Final Four. Kevin Strickland and Danny Ferry combine for 41 points. The Blue Devils limit the Owls to 28.6 percent shooting.
- April 2, 1988 Kansas hands Duke a 66-59 defeat in the national semifinals before a partisan Jayhawk crowd in Kansas City. The Blue Devils finish the year with a 28-7 record.
- **Nov. 19, 1988** Duke opens a season as the nation's top-ranked team for the first time under Krzyzewski, beating Kentucky, 80-55.
- **March 26, 1989** An 85-77 victory over Georgetown sends Duke to the Final Four for the second straight season.
- April 1, 1989 Seton Hall beats Duke in the national semis, 95-78, overcoming an 18-point first half deficit and 34 points by National Player of the Year Danny Ferry. Duke sets a school record for highest field-goal percentage for a season (.537).
- Feb. 12, 1990 A 102-67 rout of Stetson makes Krzyzewski the first Duke coach with seven consecutive 20-win seasons.

- March 16, 1990 Duke beats Richmond in the first round of the NCAA Tournament, 81-46, making Krzyzewski the Blue Devils' winningest coach with 227 victories. Coach K also gets his 300th career victory.
- March 24, 1990 Duke becomes the seventh school to earn three straight Final Four trips, beating Connecticut, 79-78, on a 15-foot shot at the buzzer by Christian Laettner.
- March 31, 1990 A 97-83 victory over Arkansas sends Krzyzewski into his second NCAA title game.
- **Feb. 27, 1991** Duke beats Clemson, 79-62, to finish 16-0 at home and set a record for most home victories in a season.
- March 3, 1991 An 83-77 upset of North Carolina in Chapel Hill gives Krzyzewski his second regular season ACC championship. Bobby Hurley makes 4-of-6 three-point shots to finish with 18 points and tie Christian Laettner for high scoring honors.
- March 24, 1991 Duke's 78-61 victory over St. John's enables Coach K to join John Wooden as the only men to coach in four consecutive Final Fours.
- March 30, 1991 Duke upsets unbeaten UNLV, considered at the time the greatest team in college basketball history, 79-77, to advance to the NCAA championship for the fifth time and avenge its 1990 loss to the Rebels.
- April 1, 1991 Krzyzewski's 336th career victory gives him his first national title. Duke beats Kansas, 72-65. Christian Laettner is named the most outstanding player, scoring a game-high 18 points and going 12-for-12 from the foul line.
- Feb. 1, 1992 Duke sets a school record for most consecutive wins to open a season (17), beating Notre Dame, 100-71.
- March 15, 1992 A 94-74 victory over North Carolina gives Duke its third ACC Tournament title under Krzyzewski and avenges a 22-point loss to the Tar Heels in the 1991 title game.
- March 28, 1992 In perhaps the best college basketball game in history, Christian Laettner hits a buzzer-beating jumper on a pass from Grant Hill, and Duke gets a 104-103 overtime win over Kentucky to earn its fifth straight Final Four appearance.
- April 6, 1992 Duke beats Michigan, 71-51, in front of a record crowd of 50,379 to join UCLA as the only teams to repeat as national champions. The Blue Devils (34-2) become the first team since Indiana in 1976 to stay No. 1 from the preseason ranking through the postseason tournament.
- Summer, 1992 Krzyzewski is an assistant coach to Chuck Daly on the U.S. Olympic team featuring Michael Jordan, Larry Bird and Magic Johnson. Christian Laettner is the lone collegiate player on the "Dream Team," which wins the gold medal in Barcelona. Spain.
- **Dec. 7, 1992** Duke's 103-72 home victory over Northeastern gives Krzyzewski his 300th win as Duke's coach, three games into his 13th season.
- March 18, 1993 Duke's 105-70 first round victory over Southern Illinois is the Blue Devils' 13th straight win in the NCAA Tournament the second-longest streak in history.
- March 20, 1993 California ends Duke's run of five straight trips to the Final Four with an 82-77 win in the second round of the NCAA Tournament.
- Dec. 22, 1993 Krzyzewski gets his 400th career coaching victory, 79-76 over lowa.
- Jan. 10, 1994 Duke beats Brown, 89-71, in Durham, to earn its 100th victory over a four-year span, then a school record.
- March 2, 1994 Duke beats Maryland in College Park, 73-69, to give Krzyzewski his fourth regular season ACC championship.
- March 26, 1994 Duke upsets Purdue, 69-60, to advance to the Final Four for the sixth time in seven years. Coach K moves into third place on the list of most Final Four appearances, trailing John Wooden (12) and Dean Smith (11).

- April 2, 1994 Playing where it had lost in the second round of the ACC Tournament five games earlier, Duke overcomes a 13-point deficit against Florida to advance to the NCAA title game with a 70-65 victory in Charlotte. Cherokee Parks' 11 points and 11 rebounds lead Duke to its fifth championship game under Coach K (fourth in five years).
- April 4, 1994 With President Clinton in attendance, Arkansas denies Duke its third championship in four years with a 76-72 victory. Grant Hill has 12 points and 14 rebounds in his last game for the Blue Devils, who go 28-6 for the season.
- Nov. 29, 1995 Duke beats UNC Greensboro, 71-57, to extend its school record for consecutive non-conference home wins to 95 games.
- **Feb. 27, 1997** Duke beats Maryland, 81-69, in Durham, to give Krzyzewski his fifth regular season conference championship.
- March 14, 1997 Krzyzewski gets his 400th win at Duke, improving his record to 400-148 with a 71-68 triumph over Murray State in the first round of the NCAA Tournament.
- **Sept. 1997** Duke recognizes Krzyzewski's leadership by awarding him its highest honor the University Medal of Honor for his many contributions to the school.
- **Nov. 26, 1997** Duke upsets Arizona in the Maui Invitational, 95-87, to give Krzyzewski his fifth victory against top-ranked teams the most by any active coach.
- **Feb. 28, 1998** After watching Duke rally from a 17-point second half deficit, Krzyzewski gets his 500th coaching victory and his second straight ACC regular season championship with a 77-75 home win over North Carolina. Coach K becomes the 76th coach to win 500 games as the Devils finish unbeaten at home and become the first team to win 15 conference games in a season.
- June 26, 1998 Duke christens the Michael W. Krzyzewski Human Performance Lab. Working with the latest in high-tech instrumentation, a multidisciplinary team of orthopaedic surgeons and biomechanical engineers strive to better understand how muscles, bones, tendons and ligaments respond to the pressures of competition.
- Feb. 20, 1999 Duke ties a school record with its 36th straight home victory, a 92-65 rout of Clemson. The Blue Devils go unbeaten at home for the second straight year and fifth time under Krzyzewski.
- **Feb. 27, 1999** Duke beats North Carolina by 20 points in Chapel Hill, 81-61, to become the first team to finish 16-0 in the ACC. The Blue Devils set a school record with their 24th straight victory and go unbeaten in the ACC for the first time since 1963.
- March 7, 1999 A 96-73 victory over North Carolina gives Krzyzewski his fourth ACC Tournament title. Duke wins its tournament games by an average margin of 25 points. The win caps a 19-0 ACC campaign for Duke.
- March 19, 1999 Duke beats Southwest Missouri State in the NCAA Tournament, 78-61, to post its 30th straight victory and school-record 67th win over two years. The Blue Devils win 35 games in a season for the second time under Krzyzewski.
- March 21, 1999 An 85-64 victory over Temple earns Duke its eighth Final Four trip under Krzyzewski.
- March 27, 1999 Duke beats Michigan State, 68-62, to advance to the national championship game for the sixth time under Krzyzewski, who improves his record in the NCAA Tournament to 48-13 to pass John Wooden for second place on the all-time list. The Devils improve to 37-1, tying their own NCAA record for most victories in a season.
- March 29, 1999 Connecticut stuns Duke, 77-74, in the national championship game. Though the Blue Devils fall shy of the title, they achieve school records for highest winning percentage over a two-year period (.920) and for a single season (.949).

- June 30, 1999 Duke becomes the first school in the history of the NBA Draft to have four players from the same team Elton Brand, Trajan Langdon, Corey Maggette and William Avery selected in the first round. Brand, who became the first player to be taken number one under Coach K, Langdon and Maggette were lottery picks.
- Nov. 1999 The Duke Basketball Legacy Fund is founded. The Legacy Fund currently has 62 partners making gifts of \$1 million or more to the program. The endowed fund will provide full support for one Duke player each year.
- Jan. 22, 2000 Duke gets a 75-61 win at Wake Forest, setting records with its 28th straight ACC regular season victory and 49th ACC regular season victory in a span of four years. The Blue Devils set a school record with their 15th straight ACC road win.
- **Feb. 9, 2000** Maryland upsets Duke in Durham, 98-87, to end the Blue Devils' 31-game ACC regular-season winning streak, their 46-game home winning streak and their 26-game home winning streak against ACC teams.
- March 4, 2000 Duke beats North Carolina in Durham, 90-76, to give Krzyzewski his eighth ACC regular season title marking only the second time the Blue Devils have won four straight regular season conference championships.
- March 11, 2000 Duke beats Wake Forest in the ACC Tournament semifinals, 82-73, to set a school record with its 119th victory over a four-year span. The Devils advance to the league championship game for the third year in a row and ninth time under Krzyzewski.
- March 12, 2000 Duke wins its second straight ACC title and fifth under Krzyzewski, beating Maryland, 81-68.
- March 24, 2000 Florida upsets Duke in the NCAA Tournament, 87-78. Though the Devils finish one victory shy of a 30-win season, they post the highest winning percentage over a four-year period in school history (.859; 122-20).
- Nov. 17, 2000 A 98-85 victory over Villanova in Durham gives Krzyzewski his 500th win as Duke's coach. He becomes just the third coach to win 500 games at one school in 21 seasons or fewer. Following the win, Duke unveils Coach K Court. The words Coach K Court appear in two squares at both ends of the fabled Cameron court.
- March 4, 2001 Duke beats North Carolina in Chapel Hill, 95-81, to become the first team to win at least a share of the ACC regular season title five years in a row.
- March 11, 2001 A 79-53 victory over UNC gives Krzyzewski coaching victory No. 600 and his sixth ACC championship.
- March 24, 2001 With a 79-69 victory over Southern Cal, Duke gives Krzyzewski his ninth trip to the Final Four and sets a school record for wins over a three-year period (99).
- March 31, 2001 Duke overcomes a record-setting 22-point first half deficit in a 95-84 victory over Maryland that sends Krzyzewski into his seventh national championship game. He becomes the first Duke coach to amass 100 wins in a span of just three seasons.
- April 2, 2001 Duke beats Arizona, 82-72, to make Krzyzewski the fourth coach to win three NCAA crowns. The Blue Devils become the second team since the NCAA Tournament expanded to 64 teams to win every tournament game by at least 10 points. Duke sets NCAA records for wins in a four-year period (133) and all-time NCAA Tournament winning percentage (76.8).
- May 30, 2001 In his first year of eligibility, Krzyzewski is voted into the Naismith Memorial Basketball Hall of Fame. He joins Temple's John Chaney and Texas Tech's Bob Knight as the only active college coaches to be enshrined.
- Sept. 5, 2001 Krzyzewski and his wife, Mickie, create the Krzyzewski Family Scholarship Endowment for Duke students from the Carolinas. The \$100,000 scholarship provides assistance to undergraduates from North and South Carolina.
- **Sept. 9, 2001** Krzyzewski is named "America's Best Coach" in any sport at any level by CNN and *TIME* magazine.

- Oct. 5, 2001 Krzyzewski is inducted into the Basketball Hall of Fame. His college coach, Bob Knight, is his presenter, and the pair share a tear-filled reunion in the Springfield Civic Center.
- Nov. 14, 2001 The 54-year-old Krzyzewski signs a lifetime contract with Duke
- Nov. 19, 2001 Duke opens the 2001-02 season ranked No. 1 in the country, the fourth time under Krzyzewski that it has started a season as No. 1.
- Jan. 31, 2002 Duke beats North Carolina by 29 points, 87-58, UNC's worst loss in the Dean Smith Center. The Blue Devils become the first team to win four straight games in Chapel Hill, getting their highest margin of victory over the Tar Heels under Krzyzewski.
- Feb. 24, 2002 Duke rolls over St. John's on Coach K Court, 97-55, to give Krzyzewski his fifth straight 25-win season and 12th overall.
- March 4, 2002 Duke routs North Carolina on Coach K Court, 93-68, to finish unbeaten at home (13-0) for the sixth time under Krzyzewski.
- March 10, 2002 Duke becomes the first school to win the ACC Tournament four years in a row, beating N.C. State 91-61 for its seventh ACC championship under Krzyzewski.
- March 14, 2002 A No. 1 seed for an NCAA-record fifth straight year, Duke gets its seventh straight double-digit win in the NCAA Tournament, 84-37 over Winthrop. The Blue Devils give Krzyzewski his seventh 30-win season.
- June 26, 2002 Duke's Jason Williams (second) and Mike Dunleavy (third) become the second pair of teammates to be taken among the top three picks in an NBA Draft. The Blue Devil duo joined UCLA's Lew Alcindor and Lucious Allen, who went number one and three, in 1969. In addition, Carlos Boozer is chosen in the second round of the draft.
- **Jan. 8, 2003** Duke ascends to the No. 1 ranking in the AP poll for the sixth consecutive season. That night, Duke topples Georgetown, 93-86, at Cameron Indoor Stadium.
- March 16, 2003 Duke earns its league-record fifth consecutive ACC Tournament championship with an 84-77 victory over N.C. State in Greensboro, N.C. Duke's Daniel Ewing was named MVP of the tournament.
- Jan. 3, 2004 The Blue Devils defeat Clemson, 73-54, on the road as Coach K earns his 600th victory at Duke. He reaches this milestone in 776 games, making him the fourth-fastest coach to reach 600 victories at one school. Only Kentucky's Adolph Rupp (704), UCLA's John Wooden (744), North Carolina's Dean Smith (773), Krzyzewski and Western Kentucky's Ed Diddle (790) reached 600 victories at one school in fewer than 800 games.
- Jan. 21, 2004 Following its win over No. 4 Wake Forest on Jan. 17, Duke travels to Maryland as the nation's No. 1 team for the seventh consecutive season, the second-longest such streak in NCAA history. After its 68-60 win, the Blue Devils hang on to the No. I ranking for four weeks during the 2003-04 season.
- Feb. 26, 2004 Duke extends its winning streak in Cameron Indoor Stadium to 41 games with a 97-63 victory over Valparaiso. The Blue Devils' 41-game home winning streak is the second-longest in ACC and school history behind Duke's 46-game streak from 1997-2000. It would be ended in its next contest vs. No. 19 Georgia Tech a week later.
- March 28, 2004 Duke outlasts Xavier, 66-63, to win the NCAA Atlanta Regional and advance to its 14th Final Four overall and 10th in the previous 19 seasons under Coach K.
- **July 1, 2004** Director of Athletics Joe Alleva holds a press conference to announce that the LA Lakers have approached Krzyzewski about their vacant head coaching position.
- July 5, 2004 Krzyzewski announces that he has turned down the Lakers' offer to become head coach. "Duke has always taken up my whole heart," Coach K stated in a packed press conference that was aired live nationally.

- **Dec. 12, 2004** With an 82-54 victory over Toledo in Cameron Indoor Stadium, Krzyzewski picks up his 700th career win. He becomes the second fastest coach to reach the milestone behind Bob Knight.
- Jan. 5, 2005 Duke defeats Princeton, 59-46, behind 21 points from J.J. Redick as the Blue Devils celebrate the 65th anniversary of Cameron Indoor Stadium. The game was played almost exactly 65 years to the day of the first game at Cameron, when Duke beat Princeton by a 36-27 count on January 6, 1940.
- March 13, 2005 Krzyzewski and the Blue Devils celebrate the 2005 ACC Tournament championship with a 69-64 win over Georgia Tech.
- March 20, 2005 Thanks to a 63-55 second round triumph over Mississippi State in Charlotte, Krzyzewski surpasses Dean Smith on the all-time NCAA Tournament victory chart with his 66th win.
- **oct. 26, 2005** Krzyzewski is named the head coach of the USA Basketball Men's Senior National Team program for 2006-08.
- March 11, 2006 With a 78-66 win over Wake Forest in the ACC Tournament semifinals at the Greensboro Coliseum, Krzyzewski posts his 750th career win.
- March 12, 2006 In his 1,000th game as a head coach, Krzyzewski guides Duke to a 78-76 win over Boston College in the ACC title game, claiming his 10th conference tournament crown.
- Feb. 18, 2007 Krzyzewski records his 700th victory as the Duke head coach with a 71-62 win over Georgia Tech in Cameron Indoor Stadium. He became just the eighth coach to post 700 victories at one school and was the second fastest to do so behind Adolph Rupp of Kentucky.
- Sept. 2, 2007 Coached by Krzyzewski, Team USA wins the FIBA Americas Championship gold medal with a 118-81 victory over Argentina. The USA goes 10-0 and wins by an average of 39.5 points per game. The gold medal win automatically qualifies the USA for a trip to the 2008 Olympic games in Beijing, China.
- March 1, 2008 Krzyzewski becomes the sixth Division I head coach to reach 800 career wins with an 87-86 win at N.C. State. He is the third fastest coach to reach 800 career victories.
- Aug. 24, 2008 With Krzyzewski at the helm, Team USA reclaims the gold medal at the 2008 Beijing Summer Olympics with a 118-107 victory over Spain. Krzyzewski guides the U.S. squad to a perfect 8-0 record in the Olympics as the team averaged 106 points per game while winning by an average margin of 27.9 points per contest.
- March 15, 2009 Duke captures its 11th ACC Championship under Krzyzewski and 17th overall with a 79-69 victory over Florida State in the ACC Tournament finals at the Georgia Dome in Atlanta, Ga. The 17 titles ties Duke for the most in ACC history with North Carolina.
- July 21, 2009 Krzyzewski is named the head coach of the USA Basketball Men's Senior National Team program for 2009-2012. He will become the first U.S. coach of multiple Olympic teams since Henry Iba, who won gold in 1964 and '68 and coached the team that lost the controversial 1972 gold-medal game to the Soviet Union.
- Sept. 11, 2009 Krzyzewski is inducted into the Army Sports Hall of Fame at a plaque unveiling ceremony held in the Kenna Hall of Army Sports inside the Kimsey Center.
- **Feb. 13, 2010** Duke earns a 77-56 victory over Maryland in Krzyzewski's 1,000th game at Duke, which came in the 71st year of Cameron Indoor Stadium.
- March 6, 2010 With an 82-50 victory over North Carolina, the second largest win for Duke in the nation's biggest rivalry, the Blue Devils claim the 19th ACC regular season championship in school history and set a school record for home victories by finishing the season 17-0 in Cameron Indoor Stadium.

- March 14, 2010 The Blue Devils repeat as ACC Tournament Champions by defeating Georgia Tech, 65-61, at the Greensboro Coliseum. With the title Duke passed North Carolina for most ACC Championships with 18, including nine in the last 12 seasons.
- March 28, 2010 Duke defeats Baylor 78-71 in Houston to advance to the 11th NCAA Final Four under Krzyzewski. Nolan Smith pours in a career-high 29 points in front of 47,000 fans at Reliant Stadium.
- April 5, 2010 Krzyzewski wins his fourth NCAA Championship at Duke with a 61-59 win over Butler at Lucas Oil Stadium in Indianapolis. Kyle Singler is named the Final Four Most Outstanding Player after recording 19 points and nine rebounds in the championship game. The four championships tie Krzyzewski with Adolph Rupp for second most all-time.
- Sept. 12, 2010 Team USA defeats host Turkey, 81-64, to win the gold medal at the 2010 FIBA World Championship. The U.S. team finishes the tournament 9-0 with a +24.9 margin of victory. Kevin Durant is named tournament MVP after averaging 22.8 points per game.
- Sept. 15, 2010 Krzyzewski is inducted into the Chicagoland Sports Hall of Fame. Chicago City Council and Mayor Richard M. Daley also make Sept. 15 "Mike Krzyzewski Day" in Chicago.
- **Nov. 24, 2010** Duke defeated No. 4 Kansas State, 82-68, for the O'Reilly Auto Parts CBE Classic championship and Krzyzewski's 800th win at Duke. He became the fifth coach to win at least 800 games at one school.
- **Dec. 29, 2010** Krzyzewski passes Dean Smith of North Carolina into second on the NCAA all-time victories list, recording his 880th career win in a 108-62 contest at UNC Greensboro.
- March 20, 2011 The Blue Devils held on for a 73-71 victory over Michigan in the second round of the NCAA Tournament to hand Krzyzewski his 900th career win. He joined Bob Knight as the only two coaches with 900 or more career wins.
- Sept. 9, 2011 Krzyzewski is inducted into the Duke Athletics Hall of Fame. Coach K is joined in the Hall of Fame class by BenBennett (football), Jenny Chuasiriporn (golf), Bobby Hurley (basketball) and Vanessa Webb (tennis).
- Nov. 15, 2011 Duke defeats Michigan State, 74-69, at Madison Square Garden to give Krzyzewski an NCAA-record 903rd career coaching victory. Longtime mentor and previous record-holder Bob Knight calls the game for ESPN. Andre Dawkins makes six three-point field goals in a 26-point effort, while Seth Curry adds 20 points, seven rebounds, four assists and four steals in the win.
- **Dec. 2012** Krzyzewski is named Sports Illustrated Sportsman of the Year. He shares the Dec. 12, 2011 SI cover with women's basketball coaching icon Pat Summitt.
- **Feb. 16, 2012** Duke overcomes a 61-41 deficit with 11:33 to play in a 78-73 win over NC State. It was then the largest second-half margin Duke has overcome in a victory under Coach K.
- April 16, 2012 Krzyzewski is honored with the USBWA Wayman Tisdale Humanitarian Award. The Humanitarian Award honors an individual involved in college basketball who has made a significantly positive impact on society.
- Aug. 2, 2012 Team USA sets an Olympic scoring record in a 156-73 win over Nigeria in pool play. Krzyzewski's group also sets Olympic records for three-pointers (29, including 10 from Carmelo Anthony) and three-point percentage (.630) in the win.
- Aug. 13, 2012 Krzyzewski directs Team USA to a 107-100 win over Spain to claim the London Olympics gold medal. He closes out his tenure in charge of the USA Men's Senior National Team with a 50-game win streak, while becoming the first U.S. coach of multiple Olympic teams since the legendary Henry Iba, who won gold in 1964 and 1968 and coached the team that lost the controversial 1972 gold-medal game to the Soviet Union.

- **Dec. 19, 2012** Krzyzewski is named co-recipient of the 2012 USA Basketball National Coach of the Year Award after leading the USA Men's National Team to the gold medal at the 2012 Olympics in London. The award is the fifth for Krzyzewski, who also received the honor in 2006, 2007, 2008 and 2010.
- March 5, 2013 Duke tops Virginia Tech, 85-57, at Cameron Indoor Stadium to give Coach K his 880th career victory at Duke. Krzyzewski moves past former North Carolina head coach Dean Smith into second place all-time in wins at one school.
- March 29, 2013 The Blue Devils defeat Michigan State, 71-61, for their 30th win of the season. Coach K guides Duke to 30 or more wins in a season for an NCAA-record 13th time in his career.
- May 23, 2013 USA Basketball Chairman Jerry Colangelo announces that Hall of Fame basketball coach Mike Krzyzewski will return as head coach of the USA Basketball Men's National Team for the 2013-16 quadrennium.
- June 12, 2013 Krzyzewski receives the 2013 Dick Enberg Award, presented by the College Sports Information Directors of America (CoSIDA) at the fourth annual Capital One Academic All-America Hall of Fame Gala in Orlando, Fla.
- Jan. 18, 2014 The 41st President of the United States and co-founder/chairman of CEO Roundtable on Cancer, George H.W. Bush, traveled to Durham, N.C., to recognize Krzyzewski for his personal commitment and leadership in working toward eliminating cancer as a public health threat. Former president Bush witnessed Duke's 95-60 rout of NC State before recognizing Coach K for his efforts and greeting the Duke team in the locker room following the victory.
- Jan. 25, 2014 Duke tops Florida State, 78-56, at Cameron Indoor Stadium to give Krzyzewski his 900th career victory at Duke, joining Syracuse's Jim Boeheim as the only other Division I head coach to collect 900 victories at one school.
- Sept. 14, 2014 Krzyzewski leads the U.S. Men's Senior National Team to a 129-92 win over Serbia in the gold medal game of the 2014 FIBA World Cup in Spain. Former Duke standout Kyrie Irving is named tournament MVP, while Team USA extends its win streak to 63 consecutive games under Coach K.
- **Dec. 18, 2014** Krzyzewski is named USA Basketball Co-Coach of the Year. It was an unprecedented sixth such honor for Coach K (2006, 2007, 2008, 2010, 2012, 2014).
- Jan. 25, 2015 Krzyzewski becomes the first Division I men's basketball coach to win 1,000 games as Duke defeats St. John's, 77-68, at Madison Square Garden. The Blue Devils went on an 18-2 run down the stretch to put Coach K in four figures on his first try.
- Feb. 4, 2015 Duke outlasts Georgia Tech, 72-66, at Cameron Indoor Stadium to give Krzyzewski his ACC-record 423rd league victory. With the win, Krzyzewski surpassed former North Carolina coach Dean Smith as the winningest in ACC play.
- April 6, 2015 Krzyzewski captures his fifth NCAA Championship at Duke with a 68-63 win over Wisconsin in Indianapolis also the site of the Blue Devils' 1991 and 2010 national crowns. Tyus Jones was named Final Four Most Outstanding Player after scoring a game-high 23 points in the championship game, shooting 7-of-13 from the floor and converting all seven of his free throw attempts. Krzyzewski's fifth national title moved him past Adolph Rupp for second-most all-time.
- Feb. 20, 2016 Krzyzewski coaches his 1,355th career game to became the NCAA's all-time leader in games coached. He surpasses the record of 1,354 held by Jim Phelan, who coached for 49 years at Mt. St. Mary's.
- Aug. 21, 2016 Krzyzewski closes his tenure as U.S. National Team head coach in style, as the U.S. defeats Serbia, 96-66, to claim the gold medal at the Rio Olympics. Krzyzewski finishes his tenure with an 88-1 record, winning a U.S.-record 76 straight games to finish his National Team career. He becomes the first coach in either men's or women's basketball to lead a country to three consecutive Olympic gold medals.

- March 11, 2017 Duke defeats Notre Dame, 75-69, to become the first team to win four games in four days to claim the ACC Tournament title. It was Duke's record 20th ACC championship, and its record 14th under Krzyzewski. He finished the tournament with a record 61 ACC Tournament victories.
- **November 11, 2017** Duke defeats Utah Valley, 99-69, as Coach K becomes the first Divison-I men's coach to win 1,000 games at one school.
- **December 6, 2017** Nike names a new building on its campus in Portland after Coach K the 47,000-square foot Michael Krzyzewski Fitness Center.
- May 30, 2018 Coach K and wife, Mickie, announce their personal commitment of \$3 million toward a \$15 million fundraising campaign for the Emily K Center -- Coach K's largest, single philanthropic contribution ever.
- February 12, 2019 -- Down 23 points with 9:55 remaining in the game, No. 2 Duke pulls off the second-biggest comeback in school history -- and the biggest under Coach K -- stunning No. 16 Louisville, 71-69, on its home court. Cam Reddish, who scored 16 of his 22 in the second half, hit a tying 3-pointer with 1:28 left and the go-ahead free throws with 14 seconds remaining.
- March 16, 2019 Duke beats Florida State, 73-63, in the ACC Championship game to give Krzyzewski his 15th conference tournament title and the program's 21st, extending ACC records for both. Zion Williamson was named the Tournament MVP, becoming the first freshman in conference history to be named ACC Player of the Year and Tournament MVP in the same season.
- February 8, 2020 In one of the most remarkable games in the great history of the Duke-North Carolina rivalry freshman Wendell Moore Jr., tips in the game-winner at the buzzer in overtime for a 98-96 victory that stuns the Dean Smith Center crowd. Moore's tip of Tre Jones' missed jumper finally ends a game that saw Duke rally from 13 down in the final 4+ minutes of regulation. Jones forced overtime, as the sophomore hit a contested jumper at the regulation horn after corralling his own intentionally-missed free throw.
- October 29, 2020 Make-A-Wish America presents the Chris Greicius Award to Coach K and the Duke men's basketball program, recognizing the exceptional wish-granting support exemplified by the Blue Devils in helping create life-changing wish experiences for children fighting critical illness. Duke become the first collegiate program nationally the earn the
- **December 31, 2020** The Emily K Center announced the completion of its three-year Game Changer comprehensive fundraising campaign. Goaled at \$15 million, the campaign surpassed that by more than \$3 million, raising \$18.85 million by the campaign's completion.
- June 2, 2021 Coach K announces that the 2021-22 season will be his final year of coaching, ahead of his 47th season overall as a head coach and 42nd at Duke. "My family and I view today as a celebration. Our time at both West Point and Duke has been beyond amazing and we are thankful and honored to have led two college programs at world-class institutions for more than four decades." In addition, Duke also announces Jon Scheyer as the next head coach, succeeding Krzyzewski for the 2022-23 season.

Associate Head Coach, 2018-present



Jon Scheyer
ASSOCIATE HEAD COACH
NINTH SEASON AT DUKE
DUKE, 2010

Former Duke All-American Jon Scheyer has served on Mike Krzyzewski's staff since the 2013-14 season in roles that have evolved from Special Assistant to Assistant Coach to his most recent promotion as Associate Head Coach following the 2017-18 campaign.

On June 2, 2021, it was announced that Scheyer would succeed Krzyzewski as the Duke men's basketball head coach beginning in the 2022-23 season.

Scheyer, who helped lead the Blue Devils to two ACC championships and the 2010 NCAA title as a player from 2007-10, has helped Duke compile a 187-55 (.773) record, a national championship (2015) and two ACC Tournament crowns during his time as an assistant or associate head coach.

One of the most respected assistants in the nation, the Northbrook, Ill., native has led the recruitment, and been integral in the development, of several young Duke stars including Tyus and Tre Jones, Luke Kennard, Jayson Tatum, Frank Jackson, RJ Barrett, Cam Reddish and Grayson Allen to name just a few.

Tatum, who has emerged as one of the faces of the NBA and who became Duke's most recent gold medalist with Team USA at the Toyko Olympics, was the third overall pick in the 2017 NBA Draft. He is a two-time NBA All-Star, a 2018 NBA All-Rookie pick and a 2020 All-NBA honoree.

In leading Duke to the 2015 national title, Tyus Jones was named the Final Four's Most Outstanding Player and was an NBA first-round pick in 2015, while his brother, Tre, earned both ACC Player of the Year and Defensive Player of the Year honors as a sophomore and was drafted with the 41st pick in 2020.

Kennard was the 12th overall pick in the 2017 NBA Draft after his breakout sophomore campaign at Duke that was capped by a consensus All-American selection, while the dynamic Jackson was drafted 31st overall in 2017.

Allen, who finished his career in 2018 as the 12th-leading scorer in Duke history with 1,996 points, was also a first-round NBA pick. Allen and Scheyer are two of just five Blue Devils in history with 1,900 or more points, 400 or more rebounds and 400 or more assists. The other Duke greats on that list are Grant Hill, Danny Ferry and Johnny Dawkins.

Scheyer was one of the most versatile and dependable players in Duke history, concluding his playing career as the only Blue Devil to record at least 2,000 points, 500 rebounds, 400 assists, 250 three-point field goals and 200 steals. He averaged 14.4 points per game while leading the team to a 115-29 (.799) record.

A two-time team captain, Scheyer scored 2,077-career points and still ranks 10th on Duke's all-time scoring list. He ranks third in Duke history in free throws made (608), fourth in free throw percentage (.861) and three-point field goals made (297) and sixth in free throw attempts (706).

As evidence of his reliability and consistency, Scheyer holds the ACC's single-season record for minutes played with 1,470 in 2010 and stands fourth in the ACC in career minutes (4,759), behind only Duke greats Kyle Singler, Chris Duhon and Bobby Hurley.

He played in all 144 Duke games in his career, with 144 consecutive games standing tied for the second-longest streak in Duke history. He ranks sixth at Duke in career games played (144), and sixth in career double-figure scoring games (114) behind only legends Dawkins, Singler, JJ Redick, Mark Alarie and Christian Laettner.

As a senior in 2010, Scheyer averaged 18.2 points, 4.9 assists and 1.6 steals per game from the point guard position to spark Duke to a 35-5 record and its fourth national championship. He was a consensus second-team All-American and a first-team All-ACC pick in his final season after starting all 40 contests and scoring in double figures in all but two games on the year.

JO	N SCHEYER QUICK FACTS
Birthdate	August 24, 1987
High School	Glenbrook North, Northbrook, III.
College Career	Four-year letterman, Duke, 2007-2010
College Degree	B.A., History, Duke, 2010
College Honors	Co-captain, 2009, 2010 Consensus Second Team All-America, 2010 All-NCAA Final Four Team, 2010 First Team All-ACC, 2010 NCAA Tournament All-South Region, 2010 ACC Tournament MVP, 2009 All-Preseason NIT, 2009 First Team ACC All-Tournament, 2009, 2010
Coaching Career	Special Assistant, Duke, 2013-14 Assistant Coach, Duke, 2014-18



Scheyer was named MVP of the ACC Tournament as a junior in 2009, averaging 21.7 points and 4.0 rebounds as Duke took home the title. In the 79-69 victory over Florida State in the championship game, Scheyer poured in a game-high 29 points to mark a personal postseason career high in scoring

He was a McDonald's and Parade All-American as a senior at Glenbrook North High School in 2006. Already recognized as an elite scorer, his legend grew when he scored 21 points in 75 seconds at the Proviso West Holiday Tournament as a senior. He closed his career as the fourth-leading scorer in Illinois high school basketball history with 3,034 points. He is the only player in Illinois history to rank in the state's career top 10 in points, assists and steals.

A two-time Gatorade Illinois Player of the Year, Scheyer was named to the 100 Legends of Illinois Basketball in 2007.

Following his graduation from Duke in 2010, Scheyer played professionally with the Rio Grande Valley Vipers in the NBA D League and overseas with Maccabi Tel Aviv and Gran Canaria.

Scheyer married the former Marcelle Provencial in May 2017. The couple have two young children, a girl named Noa, born in January 2018 and a boy named Jett, born in August 2019.

				J0	N SCHE	YER'	S DUKE	CAR	EER										
CAREER HIGH	IS							C	AREER STAT	ISTICS									
Points	36 vs. Gardner-Webb, 12/15/09	SEASON	GP-GS	MP	FG-FGA	PCT.	3PT-A	PCT.	FT-FTA	PCT.	REB.	AVG.	PF-DQ	AS	T0	BS	ST	TP	AVG.
Rebounds	12 vs. Pittsburgh, 12/20/07	2006-07	33-32	1112	113-284	.398	61-167	.365	115-136	.846	110	3.3	57-1	61	52	5	39	402	12.2
Assists	11 vs. Penn, 12/31/09	2007-08	34-1	963	115-259	.444	47-121	.388	120-135	.889	134	3.9	56-0	83	37	9	46	397	11.7
Steals	5, four times, last vs. Virginia, 2/28/10	2008-09	37-35	1214	146-368	.397	79-205	.385	179-214	.836	134	3.6	62-0	102	57	6	58	550	14.9
3-Pt FG	7 vs. Gardner-Webb, 12/15/09	2009-10	40-40	1470	212-531	.399	110-287	.383	194-221	.878	144	3.6	54-0	194	65	10	65	728	18.2
Free Throws	13, two times, last vs. FSU, 3/15/09	Total	144-108	4759	586-1,442	.406	297-780	.381	608-706	.861	522	3.6	229-1	440	211	30	208	2,077	14.4

THE PAGLIUCA FAMILY ASSISTANT COACHING POSITION

Chris Carrawell

ASSOCIATE HEAD COACH FOURTH SEASON AT DUKE DUKE, 2000

Former Duke All-American Chris Carrawell has served on Mike Krzyzewski's staff since March 2018, when he returned to his alma mater as Assistant Coach. On June 15, 2021, his promotion to Associate Head Coach was announced.

Carrawell rejoined the Blue Devils after a four-year stint as Assistant Coach at Marquette University under his Duke teammate Steve Wojciechowski. The 2000 ACC Player of the Year and a first-team All-America selection, Carrawell played for the Blue Devils from 1996 to 2000. He was a senior captain.

In his first three seasons on the staff, Duke has gone 70-23, reaching the Elite Eight and claiming the program's 21st ACC Tournament title in 2019. Among the nation's highest scoring teams in 2018-19, the Blue Devils were led by consensus first-team All-Americans Zion Williamson and RJ Barrett, who among their many accomplishments, became the first freshman teammates in NCAA history to each average 20+ points for a season.

The following season in 2019-20, Carrawell aided in the development of Tre Jones, who was named both ACC Player of the Year and ACC Defensive Player of the Year.

As a player at Duke, Carrawell was a two-time All-ACC selection. He is tied for 32nd on the all-time scoring list at Duke with 1,455 career points and also ranks 15th in school history with 0.8 blocks per game and tied for eighth with 116 overall wins. Duke dominated the ACC during Carrawell's career, as his 66 conference victories are the second-most by a Blue Devil.

With Carrawell on the squad, Duke won a pair of ACC Tournament titles and reached the 1999 Final Four by tying a school record for wins (37-2).

CHRIS CARRAWELL QUICK FACTS

-	
Birthdate	November 25, 1977
High School	Cardinal Ritter College Prep, St. Louis, Mo.
College Career	Four-year letterman, Duke, 1996-2000
College Degree	B.A., Sociology, Duke, 2000
College Honors	Captain, 2000 ACC Player of the Year, 2000 Consensus First Team All-America, 2000 Two-time All-ACC, 1999, 2000 Swett-Baylin Team MVP, 2000
Coaching Career	Assistant Coach, Springfield Armor (NBA G-League), 2011-14 Assistant Coach, Marquette, 2014-18 Assistant Coach, Duke, 2018-21 Associate Head Coach, Duke, 2021-present

The native of St. Louis, Mo., Carrawell arrived at Marquette after serving three years as an assistant coach with the Springfield Armor, an affiliate of the Brooklyn Nets, of the NBA Development League. He worked under Bob MacKinnon the first two seasons before Doug Overton took over the squad in 2013-14.

Prior to working with the Armor, Carrawell served in a variety of roles at his alma mater. He was the Assistant Video Coordinator/Assistant Strength & Conditioning Coach in 2010-11 and Graduate Assistant/Head Team Manager from 2008-10, after being hired in 2007-08 as the Duke Athletics Outreach Coordinator. He also briefly worked with the Duke women's basketball team before his departure to pro coaching.

A second round draft pick by the NBA's San Antonio Spurs, Carrawell played overseas after graduating from Duke. He last played in Holland in 2007 where his team finished second after losing in the championship finals.

Carrawell is married to his wife Keisha and is the father of two boys, Caleb and Christian.



			(CHRIS	S CARR	AWEL	L'S DU	KE CA	AREER										
CAREER HIGHS								C	AREER STAT	ISTICS									
Points	30 vs. NC State, 1/19/00	SEASON	GP-GS	MP	FG-FGA	PCT.	3PT-A	PCT.	FT-FTA	PCT.	REB.	AVG.	PF-DQ	AS	T0	BS	ST	TP	AVG.
Rebounds	10, 3x, last vs. Florida State, 1/16/00	1996-97	31-12	503	72-125	.576	0-2	.000	27-47	.574	97	3.1	39-0	34	29	21	22	171	5.5
Assists	8, 2x, last vs. William & Mary, 1/2/00	1997-98	32-10	710	121-251	.482	14-38	.368	66-103	.641	117	3.7	38-0	35	49	23	19	322	10.1
Steals	4, vs. North Carolina, 3/4/00	1998-99	39-39	1116	144-317	.454	19-55	.345	79-137	.577	188	4.9	71-1	130	84	34	30	386	9.9
Free Throws	12, 2x, last vs. NC State, 2/22/00	1999-00	34-34	1212	205-422	.486	29-77	.377	137-176	.778	206	6.1	58-0	110	69	36	34	576	16.9
		Totals	136-95	3541	542-1115	.486	62-172	.360	309-463	.667	608	4.5	206-1	309	231	114	105	1455	10.8



THE STEVE & JUDY PAGLIUCA ASSISTANT COACHING POSITION

Nolan Smith

ASSISTANT COACH SEVENTH SEASON AT DUKE DUKE, 2011

Former Duke All-American Nolan Smith joined the Blue Devils' men's basketball staff in February 2016. He spent two seasons as the team's special assistant before his promotion to director of basketball operations & player development in March 2018. Smith was promoted again in April 2021 to assistant coach.

"The game of basketball has been a blessing in my life, and so has Coach K and Duke University," said Smith following his promotion to assistant coach. "Duke Basketball has meant the world to my family and me and I'm honored and humbled to be named an assistant coach. So many coaches, including Coach K, have meant so much to me and made such a positive impact on my life. I can't wait to help teach and develop the young Brotherhood stars and hopefully have a similar impact on them. I look forward to working with and learning from the great staff that we have at Duke with Jon (Scheyer) and Chris (Carrawell) and I can't wait to get started."

A consensus first-team All-American and ACC Player of the Year in 2011, Smith helped lead Duke to three consecutive ACC championships (2009-11) and the 2010 NCAA title during his tenure as a student-athlete.

He was a two-time All-ACC selection (2010-11) and was named ACC Tournament MVP as a senior in 2011. Smith led the ACC in scoring in his final season and his 764 points that year still rank as the ninth-best total in program history.

In helping propel Duke to its fourth national championship in 2010, Smith was named Most Outstanding Player at the NCAA South Regional in Houston and earned a place on the All-Final Four Team after the Blue Devils cut down the nets in Indianapolis.

The Upper Marlboro, Md., native currently ranks 17th on Duke's career scoring chart, having amassed 1,911 points from 2008-11. He played in 121 victories in a Duke uniform to rank fifth in program history and sixth in ACC history, and his 143 games played are tied for the eighth-most in Duke annals. He served as a team captain as a senior in 2011.

During his tenure as a student-athlete, Duke went 65-2 (.970) at Cameron Indoor Stadium to set program records for both home wins and winning percentage in a four-year period.

Smith won an international gold medal with the U.S. at the 2006 FIBA Americas U18 Championship, averaging 9.0 points and 3.5 assists per game.

Following his graduation, Smith was selected by the Portland Trail Blazers with the 21st overall pick in the 2011 NBA Draft.

In the summer of 2016, Smith was named the North Carolina state ambassador for Teen Cancer America. TCA is an organization designed to help bridge the gap between pediatric and adult oncology care. Smith serves as an ambassador alongside celebrities such as The Band Perry, Eddie Vedder and Joan Jett for the organization that was founded by rock icons Roger Daltrey and Pete Townshend of The Who.

In addition to his work with TCA, Smith continues to use his platform in basketball for the benefit of others. Active for quite some time in the Durham community in raising awareness of social justice issues, Smith was named a George H.W. Bush Points of Light Inspiration honoree in the summer of 2020. He was also recognized as the Tar Heel of Month in October 2020 by the Raleigh News & Observer, awarded to a citizen that has made significant contributions to North Carolina and the region.

In July 2018, Smith was one of 11 from Division I basketball named to the Teamworks Basketball Leadership Committee. The committee, comprised of the most forward-thinking Teamworks' partners from around the country, will converge to help shape the future of athlete engagement and drive the development of best practices throughout the athletics industry.

Smith and his wife Cheyna have a young daughter, Camryn, and a young son, Derek.

NOLAN SMITH QUICK FACTS

Birthdate	July 25, 1988
High School	Oak Hill Academy, Mouth of Wilson, Va.
College Career	Four-year letterman, Duke, 2007-2011
College Degree	B.A., African & African American Studies, Duke, 2011
College Honors	Co-captain, 2011 Consensus First Team All-America, 2011 ACC Player of the Year, 2011 ACC Tournament MVP, 2011 First Team ACC All-Tournament, 2010, 2011 All-NCAA Final Four Team, 2010 South Regional Most Outstanding Player, 2010 Two-time All-ACC, 2010, 2011 ACC All-Defensive Team, 2010 Swett-Baylin Team MVP, 2010, 2011
Coaching Career	Special Assistant, Duke, 2016-18

Special Assistant, Duke, 2016-18 Director of Basketball Operations & Player Dev., Duke, 2018-21 Assistant Coach, Duke, 2021-present



				NO	LAN SM	IITH'S	DUKE	CAR	EER										
CAREER HIGHS	3							C	AREER STAT	TISTICS									
Points	34 vs. North Carolina, 2/9/11	SEASON	GP-GS	MP	FG-FGA	PCT.	3PT-A	PCT.	FT-FTA	PCT.	REB.	AVG.	PF-DQ	AS	TO	BS	ST	TP	AVG.
Rebounds	9 vs. Marquette, 11/22/10	2007-08	34-1	500	70-150	.467	22-57	.386	40-52	.769	52	1.5	58-0	45	49	5	18	202	5.9
Assists	10, 2x, last vs. North Carolina, 3/13/11	2008-09	34-21	734	98-230	.426	27-78	.346	62-73	.849	74	2.2	70-1	58	55	2	32	285	8.4
Steals	6 vs. Florida State, 1/12/11	2009-10	38-38	1349	239-542	.441	60-153	.392	122-159	.767	106	2.8	66-0	114	69	9	45	660	17.4
3-Pt FG	5 vs. Miami, 2/17/10	2010-11	37-37	1259	260-568	.458	57-163	.350	187-230	.813	166	4.5	72-10	189	118	3	45	764	20.6
Free Throws	13 vs. Butler, 12/4/10	Totals	143-97	3842	667-1490	.448	166-451	.368	411-514	.800	398	2.8	266-11	406	291	19	140	1911	13.4



Amile Jefferson
DIRECTOR OF PLAYER DEVELOPMENT
FIRST SEASON AT DUKE
DUKE, 2016

Former Duke men's basketball captain Amile Jefferson returned to the program as the team's Director of Player Development in July 2021.

Jefferson rejoined the Blue Devils after a four-year professional playing career that included time with the NBA G-League's Iowa Wolves (2017-18), Orlando Magic (2018-20), Boston Celtics (2020) and the Turkish Basketball Super League's Galatasaray (2020-21).

As a five-year letter winner, a national champion and three-time team captain at Duke from 2012-17, Jefferson played in a program-record 150 games with 103 starts, averaging 7.2 points and 6.3 rebounds per contest. He played in 67 home victories (most in program history) and 124 total victories (third most in program history), while his .971 home winning percentage (67-2) ranks as the second best among any Duke player.

Off the court, Jefferson remains the only player in Duke history to be named to the All-ACC Academic Team four times. He served as a team captain for three seasons - becoming the only Blue Devil in the Coach K era to do so - and was a finalist for the Senior CLASS Award in 2016-17. He earned his undergraduate degree in history from Duke in 2016 and received a master's degree from Duke's Divinity School in 2017.



R.J. Hunter
DIRECTOR OF OPERATIONS
FIFTH SEASON AT DUKE
ARKANSAS, 2012

Roderick (R.J.) Hunter was promoted to Director of Operations for the men's basketball program in August 2021. He has been at Duke since the 2017-18 season, first as Video Coordinator with women's basketball before moving to the men's staff in October 2019 as Assistant Director of Operations and Video Analyst.

Prior to Duke, Hunter served in a similar position for the women's basketball team at University of the Pacific. He began his collegiate basketball career with the University of San Francisco women's basketball team, as the Assistant Video Coordinator.

Hunter earned his Bachelor's Degree in Recreation & Sport Management, with a minor in Communication, from the University of Arkansas in 2012. He would go on to earn his Master's Degree in Sport Management from the University of San Francisco in 2015. He was born and raised in Little Rock, Ark.



2021-22 DUKE MEN'S BASKETBALL MANAGERS

Back Row (left to right): Andrew Weatherman, Davis Beischer, Holden Buchanan, Casen Pierce, Head Coach Mike Krzyzewski, Eric Szczepanik, Miles Cooperman, Luke Klores, Preseton Sharkey.

Front Row (left to right): Dillon Geller, Julia Bateman, Kai Simojo, Chris Simmons, Grayson Scherer, Leo Nicastro.

Duke Basketball Legacy Fund

Duke Basketball and world-class success are synonymous. Building the financial infrastructure of the program through the Duke Basketball Legacy Fund and its other development initiatives are imperative to continue that success. Coach K's mission to build an everlasting basketball program speaks for his desire to see the program sustained well past his coaching days.

The Legacy Fund began in January 2000 with the aim to establish a comprehensive endowment fund for player scholarships, coaches' salaries and operational budget, build a capital fund to enhance historic Cameron Indoor Stadium, address year-round training needs and meet the overall demands of the program. Each of the active partners to the fund have contributed a minimum of \$1 million and have contributed a total of over \$150 million to date. In September of 2012, Steve and Judy Pagliuca gave a \$2.5 million gift to endow two assistant coaching positions and to name the program's annual Coaches' Award. The gift officially closed the named endowment opportunities that were presented when the Legacy Fund was created in 2000.

Contributions of Legacy Fund members have also led to several facility upgrades, including renovations to Cameron Indoor Stadium, the Schwartz/Butters Athletic Center and the building of Michael W. Krzyzewski Center - Dedicated to Academic & Athletic Excellence.

The Legacy Fund has also funded a foreign basketball trip to London in 2003, upgraded recruiting travel with strategic use of private planes and fully funded and outfitted the Duke Basketball Museum & Duke Athletics Hall of Fame in the Schwartz/Butters Athletics Center in 2010, and will fully fund the new Legacy Buildings for both the men's and the women's basketball programs. With an expected ground breaking in late spring of 2022, the buildings will provide state of the art training and recovery facilities as well as dining, nutrition, players' clubhouses and staff offices.

Several other programs have grown from the initial and unique Legacy Fund development plan. In 2002, Duke became just the second school to initiate a Venture Capital Co-Investment Fund within an athletic department, and that group now numbers 17 strong, with each investor giving a \$50,000 gift. Duke basketball's connection with the Fuqua School of Business has translated into the annual Coach K / Fuqua Conference on Leadership and seven years ago established the unique Fuqua / Coach K Center on Leadership & Ethics.

Another anchor to the year-round Duke Basketball efforts has been the summer basketball fantasy camp, K Academy. Each year, campers from around the world join Duke's former players for a five-day, one-of-a-kind Duke basketball experience. This past summer, 115 campers and more than 40 former Duke players came to Cameron for the experience.

As National Coach of the Decade for the 1990s and Duke's visionary leader, Coach K endeavors to secure the future of the program. With the creation of the Duke Basketball Legacy Fund, the program's heralded past and its future success will be forever linked.

DUKE BASKETBALL LEGACY FUND QUICK FACTS

There have been a total of 87 partners during the history of the Legacy Fund, with a current historical high of 69 active today and 36 Lifetime Partners, having committed to \$2 million or more. The group has contributed more than \$150 million to Duke basketball related projects including:

- The \$15.0 million Schwartz/Butters Athletic Center
- The \$18.5 million The Michael W. Krzyzewski Center
- · Fully outfitting Student-Athlete Academic Center
- · Fully outfitting Scharf Hall
- · Fully outfitting the Gunnar Peterson Strength and Conditioning Room
- · Fully outfitting video theatre and classroom
- · Endowment of 13 men's basketball scholarships
- · Endowment of head coach position
- · Endowment of associate head coach and two assistant coach positions
- Endowment of academic advisor, basketball intern and two-and-a-half basketball student manager positions
- Massive Cameron Indoor Stadium renovations and upgrades include HVAC system, Fox Family Lobby, locker room, training room, concourse floor and memorabilia work, Legacy Room, basketball memorabilia displays, sound system, custom video scoreboard as well as deep cleaning and painting the upstairs seating
- Fully funding and outfitting the Duke Basketball Museum and Duke Athletics Hall of Fame in the Schwartz-Butters Athletics Center
- · Upgrading recruiting travel with strategic use of private planes
- · Upgrading video/computer technology and equipment
- Funding foreign basketball trips to London in 2003, China/Dubai in 2011, Canada in 2018 and Duke Elevate to New York in 2013
- · Upgrading financial compensation and support to top coaching staff in college basketball
- Initially funding the creation of The K Academy in 2002 the top college sports fantasy camp in the country now in its 19th year.
- Initially funding the creation of The Coach K/Fuqua Conference on Leadership in 2001 the first collaborative athletics/business school venture in the country



Duke Basketball Legacy Fund

DUKE BASKETBALL ENDOWED SCHOLARSHIPS

GRANT & TAMIA	A HILL SCHOLARSHIP
2001	Nate James
2002	Mike Dunleavy
2003	Dahntay Jones
2004	Chris Duhon
2005	J.J. Redick
2006	Shelden Williams
2007	Josh McRoberts
2008	Gerald Henderson
2009	Greg Paulus
2010	Jon Scheyer
2011	Kyle Singler
2012	Miles Plumlee
2013	Seth Curry
2014	Rodney Hood
2015	Amile Jefferson
2016	Marshall Plumlee
2017	Matt Jones
2018	Wendell Carter, Jr.
2019	Alex O'Connell
2020	Tre Jones
2021	<u>Jalen Johnson</u>
2022	Paolo Banchero

DAVID T. BORMAN	MEMORIAL SCHOLARSHIP
2003	Andy Borman
2004	Andy Borman
2005	Shavlik Randolph
2006	Sean Dockery
2007	Jamal Boykin
2008	Martynas Pocius
2009	Brian Zoubek
2010	Ryan Kelly
2011	Casey Peters
2012	Marshall Plumlee
2013	Todd Zafirovski
2014	Matt Jones
2015	Sean Obi
2016	Justin Robinson
2017	Jack White
2018	Alex O'Connell
2019	Joey Baker
2020	Mike Buckmire
2021	DJ Steward
2022	Michael Savarino

KEVIN & GAYLA COMPTOR	N SCHOLARSHIP
2004	J.J. Redick
2005	Shelden Williams
2006	DeMarcus Nelson
2007	Greg Paulus
2008	Nolan Smith
2009	David McClure
2010	Andre Dawkins
2011	Josh Hairston
2012	Seth Curry
2013	Marshall Plumlee
2014	Semi Ojeleye
2015	Rasheed Sulaimon
2016	Luke Kennard
2017	Javin DeLaurier
2018	Antonio Vrankovic
2019	Jordan Goldwire
2020	Alex O'Connell
2021	Mark Williams
2022	Jaylen Blakes

LULL	Jayleli blakes
GUNNAR PETE	RSON SCHOLARSHIP
2004	Sean Dockery
2005	Lee Melchionni
2006	Greg Paulus
2007	Lance Thomas
2008	Brian Zoubek
2009	Gerald Henderson
2010	Nolan Smith
2011	Miles Plumlee
2012	Michael Gbinije
2013	Ryan Kelly
2014	Josh Hairston
2015	Semi Ojeleye

2016	Chase Jeter
2017	Jayson Tatum
2018	Gary Trent, Jr.
2019	Zion Williamson
2020	Vernon Carey
2021	Jeremy Roach
2022	Trevor Keels

04DT DILL ((DZ))	ZEWCKI COLIOL A DOLLID
	ZEWSKI SCHOLARSHIP
2004	Nick Horvath
2005	Daniel Ewing
2006	J.J. Redick
2007	DeMarcus Nelson
2008	DeMarcus Nelson
2009	Jon Scheyer
2010	Kyle Singler
2011	Nolan Smith
2012	Ryan Kelly
2013	Mason Plumlee
2014	Tyler Thornton
2015	Quinn Cook
2016	Amile Jefferson
2017	Grayson Allen
2018	Grayson Allen
2019	Javin DeLaurier
2020	Jack White
2021	Joey Baker
2022	Wendell Moore Jr.

MICHAEL & CA	ANDACE OLANDER SCHOLARSHIP
2006	Lee Melchionni
2007	David McClure
2008	Greg Paulus
2009	Nolan Smith
2010	Miles Plumlee
2011	Seth Curry
2012	Mason Plumlee
2013	Rodney Hood
2014	Alex Murphy
2015	Marshall Plumlee
2016	Luke Kennard
2017	Chase Jeter
2018	Jordan Tucker
2019	Jack White
2020	Javin DeLaurier
2021	Jordan Goldwire
2022	Joey Baker

THE CLASS OF 1	986 SCHOLARSHIP
2007	Jon Scheyer
2008	Kyle Singler
2009	Elliot Williams
2010	Lance Thomas
2011	Kyrie Irving
2012	Andre Dawkins
2013	Rasheed Sulaimon
2014	Jabari Parker
2015	Tyus Jones
2016	Grayson Allen
2017	Amile Jefferson
2018	Justin Robinson
2019	Cam Reddish
2020	Wendell Moore Jr.
2021	Matthew Hurt
2022	Mark Williams
THE CTEVE C M	ELINDA DUNCKED

THE STEVE & MELINDA SCHOLARSHIP	DUNCKER
2008	Jon Scheyer
2009	Lance Thomas
2010	Brian Zoubek
2011	Mason Plumlee
2012	Tyler Thornton
2013	Alex Murphy
2014	Quinn Cook
2015	Grayson Allen
2016	Sean Obi
2017	Frank Jackson
2018	Trevon Duval
2019	Tre Jones

2020	Cassius Stanley
2021	Wendell Moore Jr.
2022	AJ Griffin

THE GOODMAN	I FAMILY SCHOLARSHIP
2010	Olek Czyz
2011	Tyler Thornton
2012	Quinn Cook
2013	Amile Jefferson
2014	Rasheed Sulaimon
2015	Justise Winslow
2016	Derryck Thornton
2017	Harry Giles
2018	Jordan Goldwire
2019	Marques Bolden
2020	Joey Baker
2021	Jaemyn Brakefield
2022	Bates Jones

THE GOODMAN	FAMILY SCHOLARSHIP II
2013	Josh Hairston
2014	Andre Dawkins
2015	Matt Jones
2016	Antonio Vrankovic
2017	Sean Obi
2018	Jack White
2019	Justin Robinson
2020	Matthew Hurt
2021	Patrick Tapé
2022	Jeremy Roach

THE JEREMY K. MARI	0 '92 SCHOLARSHIP
2010	Jordan Davidson
2011	Andre Dawkins
2012	Alex Murphy
2013	Quinn Cook
2014	Amile Jefferson
2015	Justise Winslow
2016	Brandon Ingram
2017	Marques Bolden
2018	Marvin Bagley III
2019	Antonio Vrankovic
2020	Justin Robinson
2021	Henry Coleman III
2022	Theo John

THE CLASS OF	F 2010 SCHOLARSHIP
2011	Andre Dawkins
2012	Austin Rivers
2013	Tyler Thornton
2014	Marshall Plumlee
2015	Jahlil Okafor
2016	Matt Jones
2017	Luke Kennard
2018	Javin DeLaurier
2019	RJ Barrett
2020	Jordan Goldwire
2021	Mike Buckmire
2022	AJ Griffin

THE JIM STRATHMEYER	RSCHOLARSHIP					
2012	Josh Hairston					
2013	Andre Dawkins					
2014	Todd Zafirovski					
2015	Sean Obi					
2016	Nick Pagliuca					
2017	Antonio Vrankovic					
2018	Marques Bolden					
2019	Jack White					
2020	Joey Baker					
2021	Jordan Goldwire					
2022	Keenan Worthington					
THE COLIDINES SHIVES SCHOLADSHID						

THE COUNTRE! CHITEGOCOTOESTICOTH					
2014	Matt Jones				
2015	Sean Obi				
2016	Justin Robinson				
2017	Jack White				
2018	Alex O'Connell				
2019	Justin Robinson				

2020	Javin DeLaurier
2021	Joey Baker
2022	Jaylen Blakes

GOPAL VARADHAN MEMORIAL MANAGER						
SCHOLARS	HIP					
2004	Max Perkins					
2005	six senior managers					
2006	Brian DeStefano					
2007	Kevin Cullen, Chris Lauten					
	Scott Naturman					
2008	Chris Lauten					
2009	Griffin Tormey, Joey McMahon					
2010	Eric Skeffington					
2011	Sarah Helfer					
2012	John McGinty, Kyle Mumma					
2013	Kate Wheelock, Kyle Mumma					
2014	Scott Lamson					
2015	Mike Sotsky					
2016	Ale Sant'Albano					
2017	Jon Payne and Drew Goldstein					
2018	Zach Marcus, Zack Spiera					
2019	Michael McAloon					
2020	Michael Scheinert					
2021	Jeremy Spiera					
2022	Grayson Sherr					

VARADHA SCHOLAR	N UNDERGRADUATE MANAGER SHIP
2011	Pat Thompson
2012	Kate Wheelock
2013	John McGinty
2014	Jamie Stark
2015	Derek Rhodes
2016	Drew Goldstein, Jon Payne
2017	Alex Blutman
2018	Michael Karamardian
2019	David Karamardian
2020	Ronald Dombroski, Jack Tauber
2021	Elijah Williams
2022	Kai Shimojo

BASSETT FAMILY SCHOLARSHIP ENDOWMENT FUND						
2021	Jeremy Shuster					
2022	Chris Simmons					
VARADHAN FAMILY BA 2011 2012	SKETBALL FELLOW Chris Carrawell Pat Thompson					

2011	Chris Carrawell
2012	Pat Thompson
2013	Casey Stevenson
2014	Casey Stevenson
2015	Raashid Yassin
2016	Mike Sotsky
2017	Nolan Smith
2018	Nolan Smith
2019	Zach Marcus
2020	William Avery
2021	William Avery
2022	Amile Jefferson

CHRISTIAN LAETTNER & BRIAN DAVIS						
SCHOLARSHIP						
2006	Josh McRoberts					
2007	Gerald Henderson					
2008	David McClure					
2009	Kyle Singler					
2010	Mason Plumlee					
2011	Ryan Kelly					

BILL JESSUP SCHO)LARSHIP
2003	Chris Duhon
2004	Daniel Ewing
2005	Patrick Johnson
2006	Jamal Boykin
2007	Martynas Pocius
2008	Lance Thomas



Jon Jackson DEPUTY ATHLETICS DIRECTOR/ MEN'S BASKETBALL & EXTERNAL AFFAIRS

Jon Jackson serves as Deputy Director of Athletics/Men's Basketball and External Affairs. He moved into his current role in October 2018 after serving as the Senior Associate Athletics Director for External Affairs and leading a staff of more than 40 employees in the digital/social media, marketing and promotions, media relations, ticket operations, and video production departments since 2013.

Jackson serves as the senior administrator of Duke's highly successful men's basketball program that includes the coordination and supervision of overall program logistics. He continues as the program's communications strategist and manages media and branding activities specifically relating to Duke Head Basketball Coach Mike Krzyzewski. He remains in an oversight role of Duke's External Affairs team, as well as acting as the school's liaison to the Atlantic Coast Conference regarding multimedia and broadcasting matters that included the linear launch of the ACC Network in August of 2019.

Previously, in addition to serving as the athletics department's primary liaison to several campus communication groups, Jackson was the administrator for the Blue Devils' wrestling program, which secured its best NCAA finish in 2018 and at that time, recorded its five highest NCAA Championships placements from 2014-18 as a non-scholarship program. In 2012, he coordinated a search that resulted in hiring wrestling coach Glen Lanham, who was the first African-American head coach in Duke Athletics history.

Now more than two decades into his Duke career, Jackson arrived in Durham in January 2000 after being named the school's Sports Information Director. Previously, he served as an Assistant Athletics Director for Communication at Southern Methodist University in Dallas. Jackson went to SMU after working for one year as a Staff Assistant at the University of Florida in 1990-91 and three years as a student assistant at the Penn State University SID office. He also interned with the United States Olympic Committee during the summer of 1990. A native of Lebanon, Pa., Jackson graduated from Penn State University with distinction in 1990 with a B.A. degree in mass communications

Jackson and his wife Cheryl reside in Durham. He has two children - daughter Kailey and son Evan.



Todd Mesibov DEPUTY DIRECTOR OF ATHLETICS/ADMINISTRATION AND LEGAL AFFAIRS/CHIEF OF STAFF

Todd Mesibov joined the Duke staff in November of 2006 and serves as the department's Senior Associate Director of Athletics/Compliance. He was promoted to Deputy Director of Athletics/Administration and Legal Affairs/Chief of Staff in July 2021.

In his role at Duke, Mesibov will continue to manage compliance, serve as the athletics department liaison to student conduct

and as sport supervisor for softball, assumes oversight of legal affairs, recreation and physical education, the ACE program, and coordination of strategic planning initiatives and special projects. He is the secondary administrator for the men's basketball program.

Mesibov majored in economics and graduated from Carleton (Minn.) College, where he was a three-year letterman on the golf team. In 2002, he graduated from Michigan Law School, where he was Executive Editor of Michigan Law Review and was elected to the Order of the Coif. In addition, Mesibov clerked for the Honorable Terence T. Evans on the U.S. Court of Appeals for the Seventh Circuit and for the Supreme Court of Palau.

A member of the state bars of North Carolina, Minnesota, and Wisconsin, Mesibov joined Duke Athletics after working in the Business Law group of Foley & Lardner, LLP in Milwaukee, Wis.

A native of Chapel Hill, N.C., Mesibov is married to the former Katie Eyes of West Hartford, Conn., and the couple has two children, Nell and Milo.



Gerry Brown
EXECUTIVE ASSISTANT TO MIKE KRZYZEWSKI

Now in her 37th year working at the university, Gerry Brown joined the Duke staff in October 1984 and moved to the Basketball Office in the fall of 1988. The 2021-22 season marks her 28th as Mike Krzyzewski's Executive Assistant.

Brown works closely with numerous senior university and athletic administrators and the Duke Basketball staff in coordinating Krzyzewski's calendar and speaking engagements on and off campus. She also assists Coach K with his travel and recruiting responsibilities, while managing all autograph

requests -- both personal and charitable -- for the head coach.

Brown began as a Blue Devil in 1984, working in the Administrative Office in Card Gym before moving to the Ticket Office. Her first position in men's basketball was as the Recruiting Secretary in 1988 before the move to her current position.

Brown and her husband Philip reside in Durham.



Angela Cox ADMINISTRATIVE ASSISTANT/LEGACY FUND

The 2021-22 season marks Angela Cox's 39th year working at Duke University. She was named Administrative Assistant for the Duke Basketball Legacy Fund in September of 2014.

In this role, she assists the deputy director of athletics and helps coordinate the day-to-day operations of the Legacy Fund.

Previously, Cox served as an electromyography technician for the $\dot{\text{Division}}$ of Neurology at the Duke University Medical

Center, where her responsibilities included performing nerve conduction studies on patients while maintaining supplies for EMG machines, assisting the director with budget preparation and coordinating the annual chemodenervation workshop.

In addition to her time as an electromyography technician, Cox also held the position of medical secretary for the Division of Neurology for 25 years. During that time, she scheduled consultations and studies for patients, gathered relevant information and compiled records for new patients, served as the liaison with administrative personnel and acted as time manager for office personnel.

Cox, a Durham native, and her husband Cliff currently reside in Bahama, N.C.



Laura Ann Howard

Laura Ann Howard is in her 34th season in the Duke Basketball office as a Staff Assistant. She works closely with the Duke assistant coaches, assisting them with their schedules, travel and recruiting responsibilities.

Howard coordinates administrative duties involving the Duke basketball staff and players. She is also in charge of coordinating all player autograph requests.

She spent her first two years at Duke in the Center for Living, before moving to Basketball.

Howard and her husband, Steve, have two daughters, Rachel Ann and Emma, and a son, Jake.



Debbie K. SavarinoASSISTANT DIRECTOR OF ATHLETICS/SPECIAL EVENTS & DIRECTOR OF THE LEGACY FUND

Debbie K. Savarino joined the Duke staff in 2002 as the primary fund raiser for Duke's sports performance research facility, The K Lab. In 2004, she was named Assistant Director of the Legacy Fund and External Relations Director for Men's Basketball, and was subsequently named Assistant Director of Athletics for Special Events and Director of the Legacy Fund in 2015.

Savarino is responsible for all special events involving the team within the Duke and Durham communities to include Countdown to Craziness, the annual team poster production, the end of season banquet and K Academy while maintaining relationships with the Duke Children's Hospital, The Emily K Center and The Jimmy V Foundation.

As Director of the Legacy Fund, Savarino is part of a fundraising team that has a current historical high of 67 active partners. This team has fully endowed the basketball program to include all player scholarships and coaching positions. Monies raised have also built and maintained the facilities used by the program.

Savarino also works hand in hand with Duke Corporate Education and Fuqua School of Business as a designer and facilitator for corporate events based on team work and leadership skills. These programs have been implemented by some of the world's top corporations.

A 1993 Duke graduate with a degree in sociology, Savarino is active in the Durham community, serving on the board at the Emily K Center and volunteering with the Duke Children's Hospital. She and her husband, Peter have four children, Joey, Michael, Carly and Emmie. Her son Michael is a junior on the Duke Basketball team this season.



Rachel Curtis
ASSISTANT DIRECTOR OF ATHLETICS/FACILITIES
BRANDING & DIRECTOR OF THE LEGACY FUND

Rachel Fish Curtis joined Duke Athletics in 2001 and serves as Assistant Athletic Director for Athletics Facilities Branding and Director of the Legacy Fund.

Curtis is responsible for strategic design and environmental branding for all Athletics facilities, working closely with coaches and sports administrators to build the individual sport identities while implementing the overall Duke brand. In her current role, Curtis leverages her design and branding

expertise in supervising athletic facility planning, design, and execution for all 27 of Duke's intercollegiate sports programs.

As Director of the Legacy Fund, Curtis works closely with the 67 active partners who support the men's basketball program. The Legacy Fund has fully endowed men's basketball scholarships as well as coaching salaries. In addition, the fund provides capital funding for facilities and additional program needs.

Curtis's responsibilities also include supervision of initiatives and special projects related to Men's Basketball, including the annual K Academy. She received her Bachelor's Degree (English) from Duke University in 1996.

A native of North Carolina, Curtis lives in Durham with her husband, David Curtis, and their three children - Ben, Sophie, and Tilly.



Ginny Ramirez-DelToro PH.D. THE STEVE & MELINDA DUNCKER ACADEMIC COORDINATOR

Ginny Ramirez-DelToro joined the Duke Athletics staff in August of 2019 and serves as an Academic Coordinator for men's basketball.

Raised in Durham, N.C., Ramirez-DelToro was originally born in Puerto Rico before moving to North Carolina at an early age. She graduated from Duke in 2001 with a degree in Psychology. She went on to obtain a master's degree in Reading at Winthrop University in 2010 before earning her Ph.D. in Language, Literacy

and Culture from the University of Pittsburgh in 2017.

Ramirez-DelToro recently served as a mentor and tutor for Duke men's basketball from 2018-19, and previously worked within the men's basketball office as a secretary in 2001-04.



Zach Marcus

DIRECTOR OF SCOUTING & ANALYTICS

Zach Marcus serves as the program's Director of Scouting and Analytics. Following a four-year stint as a Duke Basketball manager, Marcus joined staff in the summer of 2018 as a Staff Assistant and was elevated to Video Coordinator prior to the 2019-20 season before his current promotion prior to the 2021-22 season.

In this role, Marcus is responsible for all game, practice and opponent film and analytics, while working closely with the

coaching staff on video edits for players and team throughout the season.

As a four-year manager, he received the Gopal Varadhan Senior Manager Award in 2018. Marcus spent the summers of 2016 and 2017 as a video intern with the Miami Heat.

A five-time member of Duke's Dean's List, Marcus earned his bachelor's degree in Public Policy in 2018. The native of Boca Raton, Fla., was a four-year basketball player at West Boca Raton High School. His brother, Trevor, is also on the men's basketball staff.



Mikaela Ryan

CHIEF OF STAFF

Mikaela Ryan is the Chief of Staff for the Duke men's basketball program. She joined the Blue Devils in February 2016 as a Game Operations Manager before the move to her current position in August 2021.

Ryan was honored by her peers as the 2018-2019 Duke Athletics Excellence Award winner for demonstrating the true values of Duke Athletics in the office, on campus and in the community.

Prior to Duke, Ryan worked as a Sports Facilities Assistant at Hofstra University for three and a half years. She also worked in the athletic marketing/promotions and development departments for various special events. In the summer of 2015, Ryan served as the Coordinator for Volunteers for the 2015 NYC Triathlon where she oversaw 1,600 volunteers for race week.

Ryan, a native of Bellmore, N.Y., received her Bachelor's degree in Business Management from Hofstra University in 2016.



Trevor Marcus

VIDEO ASSISTANT

Trevor Marcus joined the men's basketball program in August 2021 as the team's Video Assistant.

A former four-year men's basketball manager, Marcus spent his senior season as Head Student Manager. In that role, he was responsible for coordinating the managers' schedules and managed daily practice operations.

Marcus earned his bachelor's degree in Public Policy in 2021.

The native of Boca Raton, Fla., was a four-year basketball player at West Boca Raton High School. His brother, Zach, is also on the men's basketball staff.



Will Stephens

EXECUTIVE DIRECTOR OF SPORTS PERFORMANCE

Joining Duke Athletics in 1998, Will Stephens has been with the Blue Devils for more than two decades. Promoted to Executive Director of Sports Performance in July 2021, Stephens has spent his entire career at Duke as the Head Sports Performance Coach for the men's basketball program, and 17 years in the same role with women's basketball until 2016.

Stephens is a member of the National Strength and Conditioning Association and has held its certification of Strength and Conditioning Specialist since 1996.

Stephens' hub is the Michael J. Krzyzewski Center, where he oversees player development in the state-of-the-art weight room and practice courts. During his time with Duke's basketball program, he has coached 46 NBA players, 21 WNBA players, 33 NBA first-round draft picks (including 23 lottery picks) and 11 WNBA first-round draft picks.

Thanks in part to Stephens' emphasis on the physical development of his athletes, former Blue Devils have posted 41 top-10 finishes in the 6-NBA-Combine-Test since 2000. He has been a part of 17 ACC regular-season championships, 20 ACC tournament titles, nine Final Fours, and three National Championships.

Prior to Duke, Stephens worked in law enforcement for 13 years. He was also an accomplished powerlifter, winning three State Drug-Free Powerlifting Championships from 1991 to 1993. Stephens set the state record for deadlift (661 pounds) in 1993 and won a gold medal at the 1994 World Championships for Law Enforcement. He was nationally ranked in the top 100 for the 242 lb. weight class by Powerlifting USA Magazine from 1993-95.

A native of Whiteville, N.C., he graduated from North Carolina Central University in 1987 with a BS degree in Criminal Justice. Stephens is married to wife Nancy and has one son, William "PJ" Stephens.



Nick Potter DPT, ATC, LAT, OCS, SCS, CSCS, EMR DIRECTOR OF HIGH PERFORMANCE & SPORT SCIENCE

Nick Potter joined the Duke Athletics staff in 2005 and serves as the Director of High Performance and Sports Science for Men's Basketball.

As Director of High Performance and Sports Science, Potter coordinates player health, performance, recovery, and wellness with key team personnel to ensure optimal athlete individualization and holistic development. He has established a comprehensive system of data collection, analysis, and reporting to monitor and maximize athlete development,

wellness and readiness for high performance.

Potter also carries out the team's Biomechanical Enhancement Program in conjunction with the strength & conditioning program and establishes rehabilitation return to play protocols integrating the medical, performance and coaching staffs.

Potter serves on the Integrative Performance Excellence Group, a unit comprised of directors in the areas of Sports Performance, Athletic Medicine, Sports Nutrition and Behavioral Health, as well as individuals representing psychological services, team physicians and primary care physicians.

He has lectured over 40 times nationally and internationally at various sports medicine conferences/courses, as well as authored several journal articles and book chapters. In addition to his role with Duke Basketball, Potter also provides medical coverage for the USA Olympic Shooting team, previously covering the 2008 Summer Olympics in Beijing and 2016 Summer Olympics in Rio de Janeiro.

Potter earned his Doctorate in Physical Therapy from Duke University School of Medicine in 2004. After graduation from Duke, he completed a combined orthopedic residency/manual therapy fellowship at Sports Medicine of Atlanta, which was then followed by a Sports Physical Therapy Fellowship at Duke Sports Medicine. Potter earned his Bachelor's degree in Sports Medicine with Emphasis in Athletic Training and Pre-Physical Therapy at Mercyhurst College in 2001.



Jose Fonseca MS, ATC, LAT ASSISTANT DIRECTOR OF ATHLETIC MEDICINE/ HEAD MEN'S BASKETBALL ATHLETIC TRAINER

Jose Fonseca joined the Duke staff in 2004 and has served as the Head Men's Basketball Athletic Trainer since that time. He was elevated to Assistant Director of Athletic Medicine in July of 2018 along with his current role.

MEDIA GUIDE

Fonseca came to Duke after spending two seasons in a similar role at University of Nebraska, where he also assisted with the Cornhuskers' nationally-ranked football program. Prior

to Nebraska, he was the athletic trainer for the men's basketball and baseball teams at East Tennessee State University from 1999-2002.

Fonseca received both his undergraduate and graduate degrees from The Pennsylvania State University – earning his bachelor of science in exercise and sports science with an emphasis in athletic training in 1997 and his master's in kinesiology in 1999.

Since becoming NATABOC certified in 1997, Fonseca has presented on multiple occasions at conferences and national symposiums. He also was part of a research team that was published in the Journal of Orthopaedic & Sports Physical Therapy studying the effects of lateral ankle sprains. Fonseca also served on the Cramer Advisory Board from 2016-2018, which consisted of athletic trainers from around the country that aid Cramer in their product development. He chaired the board from 2017-2018.

Fonseca is married to the former Janna Cinnamon of Omaha, Neb. The couple has one son, Pedro "Pete," and one daughter, Alexis "Lexi."



Cedric Prowell EQUIPMENT OPERATIONS MANAGER

EQUIT MENT OF ENATIONS MANAGEN

Cedric Prowell joined the Duke Athletics staff in February 2010 and is in his fourth full season as equipment operations manager for the Duke men's basketball program.

Prior to moving to the equipment office, Prowell worked in the Duke strength and conditioning department.

A native of Tuscaloosa, Ala., Prowell is a 2009 graduate of the University of Alabama. He previously worked in the strength

and conditioning field at both his alma mater and Ohio State University.

He and his wife Jasmine have two children -- son, Jackson, and daughter, Emerson.



DR. NED AMENDOLA
CHIEF MEDICAL OFFICER



JEFF BYTOMSKI HEAD MEDICAL TEAM PHYSICIAN



David Bradley

CREATIVE DIRECTOR

David Bradley, who has served on the Duke men's basketball support staff for 18 years, enters his fourth as the program's Creative Director. In this role, Bradley leads the unit that oversees the @DukeMBB social media strategy, messaging and branding. He also assists the coaching staff in recruiting.

Bradley has been involved with Duke's branding and recruiting efforts for almost two decades, helping Duke Basketball become the most-followed program in college athletics. Bradley is tasked

with keeping the Blue Devils at the forefront of social media strategy, recruiting, branding, NIL and former player relations.

Duke Basketball has been a trend-setter in creative media during Bradley's time with the program. Highlights include:

- •With over 4.5M followers, Duke is the most followed program in college sports on social media (Twitter, Facebook, Instagram, YouTube, TikTok). The program has a larger social media following than over half the major U.S. pro franchises (NBA, NFL, MLB, NHL).
- Evolution of the successful Duke Blue Planet brand -- from print magazine to social media accounts to award-winning long-form content series that has generated over 8M video views.
- •In 2018-19, Duke Basketball became the first college program to generate one billion impressions through social media.
- •First college program to reach two million followers on Twitter.
- •First college program to reach one million followers on Instagram.
- •First college program to reach 100,000 followers on YouTube.
- -First sports team to release a video with 50+ former players filmed/included ("The Brotherhood" video was a finalist for "Best Use of Instagram" in all of sports at the Hashtag Sports Awards in 2019).
- •First college basketball program to launch a vlog-style long-form series on social media ("Duke Blue Planet" won best series in college sports at the SVG Awards in 2019 and 2020).
- Duke also won an SVG Award in 2020 for outstanding short-form fan engagement in college athletics.
- •"The Brotherhood" a creative extension of the Duke Basketball social media brand to promote the program's incredible lineage of outstanding players.

The West Simsbury, Conn., native earned a degree in sociology from Duke in 2004, graduating cum laude while working in the Duke Basketball office for three years. He served as the program's Director of Basketball Operations for four years before being elevated to the position of Creative Director in March 2018. Bradley has been on staff at Duke for the program's last two national championships and published a book ("Worthy Champions") after the 2010 title.

Bradley and his wife, Gina, Associate Director of Athletics for Business Operations at Duke, reside in Durham with their daughter, Quinn, son, Owen, and dog, Piper.



Mike DeGeorge

EXECUTIVE DIRECTOR OF COMMUNICATIONS

Mike DeGeorge joined the Duke Athletics staff in November of 2017 and serves as the Executive Director of Communications. He is the primary communications contact for the men's basketball and men's golf programs, and was promoted to oversight of the department's communications staff in 2019.

In his role with men's basketball, DeGeorge manages media activities and publicity for the school's high-profile program. He works with the student-athletes and staff on best practices

for speaking with the media, coordinates interview requests, manages game credentials, and works closely with the program's @DukeMBB creative team. In his time at Duke, he has promoted two National Players of the Year, three consensus first-team All-America selections and three ACC Players of the Year.

DeGeorge came to Durham following a nearly two-year stint as the Assistant Athletics Director for Communications and Broadcasting at Kennesaw State. While with the Owls, DeGeorge led, managed and oversaw the athletics communications, media and broadcasting units.

Prior to his tenure in Kennesaw, he worked in the sports information departments at Georgia Tech and the University of Richmond. DeGeorge served as the primary contact for football and baseball at Georgia Tech and with the Richmond football team, which won the 2008 Division I National Championship.

A native of Buffalo, N.Y., DeGeorge earned a bachelor's degree at the University of Dayton.



Nolan Elingburg SENIOR EDITOR/PRODUCER OF BLUE DEVIL NETWORK

Nolan Elingburg joined the Blue Devils staff in 2012 and currently serves a Senior Producer/Editor of Blue Devil Network working primarily with Duke's men's basketball program.

In his current role, he works with the @DukeMBB creative team to ensure that program recruiting, branding and social media needs are met, as well as maintaining responsibilities with GoDuke.com and Coach K's weekly TV show.

Prior to his appointment directly with men's basketball, Elingburg also produced video highlights and content for Duke's football and men's lacrosse programs.

A native of Greensboro, N.C., Elingburg graduated from Elon University in 2011 with a degree in broadcast journalism. While at Elon, Elingburg played baseball on the club team for four years and interned with the Greensboro Grasshoppers and TVGuide.com. He returned to Elon to earn his master's degree in interactive media in 2012 while also working as a videographer and web developer for the school's Athletic Department.

He and his wife Danielle had their first child, Jude, in October 2019.



Stephen Ochoa CREATIVE CONTENT PRODUCER

Stephen Ochoa joined the Duke Athletics department in July of 2019 and serves as Creative Content Producer for the men's basketball program.

Ochoa curates video content for the powerful @DukeMBB social media platforms, and is part of the program's creative team. He joined the Blue Devils after serving in a similar role at Princeton University for one year.

Ochoa is involved in all phases of the creative content process. He also edits the program's popular Duke Blue Planet series -- which has earned two SVG awards as the best college sports series. Additionally, Ochoa assists with recruiting strategy around visits and video content.

Before Princeton, Ochoa worked in various content creation roles at the University of Delaware while pursuing his undergraduate degree in political science.



Reagan Lunn
DIRECTOR OF ATHLETICS PHOTOGRAPHY

Reagan Lunn joined Duke Athletics in September of 2016 and serves as the department's Director of Athletics Photography.

Lunn oversees photography for Duke Athletics and works closely with the men's basketball program for game photography, creative photo shoots and for content specific to the program's social media platforms.

A 2007 graduate of the University of North Texas and 2013 graduate of the Duke Divinity School, Lunn and his wife, Ashley, have two sons, Parker and Jacob.



Elinor Hurt

ASSISTANT DIRECTOR OF ATHLETICS/TICKET OPERATIONS

Elinor Hurt joined the Duke Athletics staff in June of 2009 and serves as the Assistant Director of Athletics/Ticket Operations.

A native of Rockwell, N.C., Hurt spent her first six years at Duke working in the development office including a stint as Director of the Iron Dukes Annual Fund. In July of 2016, she transitioned into the ticket office and, two years later, was elevated to a position on the department's senior leadership team.

Hurt graduated from Duke University in May of 2009 with degrees in psychology and political



Meagan Arce

DIRECTOR OF SPORTS MARKETING

Meagan Arce began her second stint with the Duke Athletics staff in July of 2018, and was promoted to Director of Marketing in October 2019.

In her current role, Arce is responsible for the marketing and promotions of the Duke men's basketball program, including all game day promotions, atmosphere enhancement programs, and the coordination of the department's men's basketball advertising efforts. She served previously in a similar capacity

for the women's basketball program. Her first position with the Blue Devils was as Marketing Assistant during the 2014-15 academic year.

Arce returned to Duke after working three years at Iowa State University, most recently as an Assistant Director of Marketing.

A native of Coalinga, Calif., Arce graduated from Oregon State University in 2014 with a degree in marketing. As an undergraduate, she worked in the athletic marketing department.



Alli Slater DIRECTOR OF GAME OPERATIONS AND CHAMPIONSHIPS

Alli Slater joined Duke Athletics in August 2021 and serves as the Director of Game Operations and Championships.

In this role, Slater is the primary game operations manager for volleyball, women's basketball and men's basketball.

Slater came to Duke from the Los Angeles Clippers where she served as Basketball Facility Manager. Previously, she worked at the University of Virginia as Director of Facilities

and Operations overseeing athletic facility and game operations for multiple sports including football, wrestling, men's lacrosse and track & field. Prior to UVA, she also spent time at Virginia Commonwealth University, University of Maryland and James Madison University.

A native of Indiana, Pa., Slater graduated from Towson University in December 2008 with a major in sports management and a minor in business administration. She earned an MBA from University of Baltimore in 2011 with a concentration in sports management.



Kyle Williams
ASSISTANT DIRECTOR OF COMMUNICATIONS

Kyle Williams joined Duke Athletics in December of 2019 and is Assistant Director of Communications. In this role, he is the primary media contact for women's soccer and rowing, while serving as the secondary contact for men's basketball. Williams will also serve as a feature writer and columnist for GoDuke com

He was Communications Staff Assistant before a promotion to his current role in August 2021.

A 2018 graduate of the University of Tennessee with a degree in journalism & electronic media, Williams spent two seasons as a Communications Intern with the Miami Dolphins (2018) and Tampa Bay Buccaneers (2019).

While a student at Tennessee, Williams worked in the Volunteers Sports Information office where he handled men's tennis and was the secondary softball contact.



Francis Dizon MS, RD, CSSD, LD ASSISTANT DIRECTOR OF SPORTS NUTRITION

Francis Dizon serves as Assistant Director of Sports Nutrition. He joined the Duke Athletics staff in July of 2018 as a Sports Nutrition Fellow and was promoted to his current position

Dizon came to Duke after working the previous year as a Performance Nutrition Intern with the men's basketball program at UCLA.

A native of Los Angeles, Calif., Dizon graduated from Cal State Long Beach in 2015 with a degree in nutrition and dietetics. He earned a master's degree in nutritional science from Cal State Long Beach in 2017.



Grace Hanlon ASSISTANT DIRECTOR OF THE LEGACY FUND

Grace Hanlon serves as the Assistant Director of the Legacy Fund. She orginially joined Duke Athletics in 2016 and worked in both Resource Acquisition, Premium Services & Hospitality. Game Operations and Special Events before moving to her current role in July 2021.

Hanlon's primary responsibilities include supporting the Legacy Fund fundraising team and active partners. Additionally, she assists with environmental branding projects for all

Athletic facilities, working to build the individual 27 sport identities while implementing the overall Duke brand. Hanlon is also responsible for the planning and execution of the annual K Academy, along with various other projects and events.

A native of Chapel Hill, N.C., Hanlon graduated from Elon University in May 2016 with a degree in Sport and Event Management. While working at Duke, Hanlon completed her Master's degree in Sport Industry Management from Georgetown University in August 2018.



Nina King

VICE PRESIDENT, DIRECTOR OF ATHLETICS & ADJUNCT PROFESSOR OF BUSINESS ADMINISTRATION NOTRE DAME '00

After 13 years on the department's executive leadership team, Nina King was named Duke's Vice President, Director of Athletics and Adjunct Professor of Business Administration on May 19, 2021. King succeeded Kevin M. White, who retired after 13 years in the post.

In 2021-22, King will serve as the Chair of the NCAA Division I Women's Basketball Committee for the second consecutive year. The 10-person group's charge, among many duties, is the selection, seeding, and bracketing for the annual NCAA Women's Basketball Championship. King also serves on several ACC and Duke University committees and previously was a member of the NCAA Committee on Institutional Performance.

In addition, King teaches a sports business course in Duke's Fuqua School of Business as part of Duke's MBA program. She also championed the creation and launch of the Rubenstein-Bing ACE program, a collaboration between Stanford and Duke for global civic engagement for student-athletes from both athletic departments.

In her former role within the Duke Athletics leadership group, King facilitated daily operation and oversight of the department, had oversight responsibilities for the Human Resource operation, Recreation and Physical Education program, and all legal matters, including the development and execution of department contracts while serving as the liaison to the University Legal Counsel Office. She led the senior staff/sport administrator group that is responsible for administration of Duke's 27 varsity sports. In addition, she assisted with oversight and planning for special projects within the department, coordinated strategic planning initiatives and is the primary contact between Duke Athletics and the university administration, including the Board of Trustees, President's office, and senior administration. She also handled the primary administrative duties for Duke's women's basketball and football programs.

In February of 2018, King was named to Sports Business Journal's Forty Under 40 Class of 2018. The annual list honors 40 executives for excellence and innovation in their respective careers, all before the age of 40. Later that year, she was tapped to the Leaders Under 40 Class of 2018, honoring sports business executives from around the world. In 2019, Sports Business Journal named King among the leading power players in college sports, while Adidas selected her to the "Next Up" class in 2016, which recognized senior-level administrators ready to take the next step as athletic directors.

Born October 3, 1978 in Tampa, Fla., King received her bachelor's degree in accountancy from the University of Notre Dame in 2000 where she served as a student manager and eventually the head manager for the women's swimming and diving program, and her juris doctor degree from Tulane Law School in 2005. She served internships in the Notre Dame Athletics Department, NCAA and Nike, Inc.

Prior to joining Duke University, King served as the Director of Rules Education in the Notre Dame Athletics Department from 2005-08.

King is a member of Women Leaders in College Sports, Sports Lawyers Association, University of Notre Dame National Monogram Club and the Florida Bar Association. Additionally, King serves on the Arizona State University College of Law Sports Law and Business Program Advisory Board as well as the Durham Academy Board of Trustees.

King and her husband, Rick, reside in Durham and are the parents of Connor Stephan and Austin Casey.

DUKE'S DIRECTORS OF ATHLETICS

1926-30
1931-42, 1946
1942-72
1972-76
1976-98
1998-2008
2008-21
2021-present



WHAT THEY'RE SAYING ABOUT NINA KING

"I am thrilled that Nina will be our Vice President and Director of Athletics. In her time at Duke, Nina has demonstrated extraordinary leadership, earning the esteem of our coaches, student-athletes, athletics staff and colleagues in athletics departments across the country. Nina is recognized as a committed advocate for inclusive excellence in collegiate athletics, and she has represented Duke on committees of the NCAA, ACC and many other national organizations. I can imagine no better person to carry on Kevin White's exceptional record at Duke."

-- Duke University President Vincent Price

"This is truly a magical moment within the life of Duke Athletics. Nina King is indeed the absolute perfect choice to lead this storied program. Nina, unequivocally, possesses all the intellectual and relationship skills, coupled with inordinate subject knowledge, which, in my humble view, represents a very serious leadership "upgrade!" To be sure, I could not possibly be more excited for both Duke University and the amazing King family.

--Former Duke Vice President and Director of Athletics Kevin White

"This hire is an important step for the continuity of the outstanding culture that exists within Duke Athletics. Serving as one of Kevin White's most trusted advisors for his entire time at Duke, Nina King has served our University well in whatever roles have been assigned to her. She has represented the Duke Department of Athletics with distinction both internally and externally, including many roles on the national stage. That national presence is important in our school's leadership position in an ever-changing college sports environment. Personally, I have enjoyed working with Nina and look forward to working with her even more in the future."

--Duke Head Men's Basketball Coach Mike Krzyzewski

Senior Administration



NINA KING
Vice President &
Director of Athletics



DR. CHRIS KENNEDY

Senior Deputy

Director of Athletics



TROY AUSTIN

Deputy Director of Athletics/
Competitive Excellence, People
and Culture



TOM COFFMAN

Deputy Director of Athletics/
Philanthropy



JON JACKSON

Deputy Director of Athletics/
Men's Basketball & External
Affairs



TODD MESIBOV

Deputy Director of Athletics/
Administration and Legal
Affairs & Chief of Staff



MITCH MOSER

Deputy Director of Athletics/
Resource Development & CFO



BRAD BERNDT
Senior Associate Director of Athletics/Student Services



ART CHASE
Senior Associate Director of Athletics/External Affairs



HEATHER RYAN
Senior Associate Director
of Athletics/Student-Athlete
Experience & SWA



BOB WEISEMAN
Senior Associate Director
of Athletics/Facilities, Game
Operations, Championships



LESLIE BARNES
Associate Director of Athletics/
Student-Athlete Development



GINA ROSSER BRADLEY
Associate Director of Athletics/
Business Operations



MIKE SOBB
Associate Director of Athletics/
Resource Acquisition



JACK WINTERS
Associate Director of Athletics/
Iron Dukes Annual Fund



RACHEL CURTIS

Assistant Athletic Director/
Facilities Branding/Director of
the Legacy Fund



MEEGHAN FORD
Assistant Director of Athletics/
Compliance



ELINOR HURT
Assistant Athletic Director/
Ticket Operations



DEBBIE K. SAVARINO
Assistant Director of Athletics/
Special Events & Director of the
Legacy Fund



BECCA WILUZ

Assistant Director of Athletics/
Game Operations Championships and Events



FELICIA TITTLE

Executive Director/Recreation & Physical Education



HAP ZARZOUR

Executive Director/Athletic

Medicine & Chair of Integrative
Performance Excellence Group



JAMES COLEMAN
Chairman, Duke Athletic Council



MARTHA PUTALLAZ
Faculty Athletic Representative

2020-21 IN REVIEW

Results	54
Final Statistics	55
Highs/Lows	56
Box Scores	57-62
ACC Team Stats	62-63
ACC Individual Stats	63



2020-21 Results

Overall Record: 13-11 (Home: 8-5; Road: 3-6; Neutral: 2-0) | ACC Record: 9-9 (Home: 6-3; Road: 3-6)

M 10	-	-	Louisville - 4		W, 70-56	Williams (23)	Williams (19)	Moore (5)	Goldwire & Steward (2)	Three players (1)	2820
М 9	-	-	Boston College - 4		W, 86-51	Steward (17)	Hurt (7)	Roach (5)	Moore (4)	Coleman (2)	2820
M 6	-	-	North Carolina *		L, 73-91	Williams (18)	Hurt (6)	Goldwire (5)	Moore (4)	Three players (1)	3263
M 2	-	-	Georgia Tech *	OT.	L, 77-81	Moore & Williams (20)	Moore (8)	Goldwire (8)	Moore (4)	Williams (3)	1200
F 27	-	-	LOUISVILLE	OT	L, 83-85	Hurt (37)	Moore (9)	Goldwire (6)	Steward (2)	Williams (3)	0
F 22	-	-	SYRACUSE *		W, 85-71	Steward (21)	Williams (11)	Roach & Steward (7)	Goldwire & Hurt (2)	Hurt (3)	0
F 20	-	7	VIRGINIA *		W, 66-65	Hurt (22)	Brakefield & Moore (5)	Moore (7)	Goldwire (4)	Brakefield (4)	0
F 17	-	-	Wake Forest *		W, 84-60	Hurt (22)	Steward & Williams (7)	Brakefield & Goldwire (4)	Goldwire & Steward (2)	Williams (2)	102
F 13	-	-	NC State *		W, 69-53	Hurt (24)	Brakefield (6)	Moore (6)	Goldwire & Moore (3)	Williams (5)	25
F 9	-	-	NOTRE DAME *		L, 89-93	Moore (24)	Moore (10)	Goldwire (4)	Goldwire & Roach (2)	Williams (2)	0
F 6	-	-	NORTH CAROLINA *		L, 87-91	Roach (16)	Williams (8)	Johnson & Roach (5)	Goldwire (4)	Williams (3)	0
F 1	-	-	Miami *		L, 75-77	Hurt (21)	Johnson (7)	Moore (3)	Goldwire (2)	Williams (4)	0
J 30	-	rv	CLEMSON *		W, 79-53	Hurt (13)	Johnson (8)	Goldwire & Johnson (5)	Three players (2)	Williams (2)	0
J 26	-	-	GEORGIA TECH *		W, 75-68	Steward (19)	Hurt (8)	Goldwire (7)	Johnson (3)	Johnson (2)	0
J 23		rv	Louisville *		L, 65-70	Hurt (24)	Hurt (8)	Moore (3)	Goldwire (2)	Steward (1)	3219
J 19	rv		Pittsburgh *		L, 73-79	Johnson (24)	Johnson (16)	Johnson (7)	Three players (2)	Johnson (4)	500
J 12		20	Virginia Tech *		L, 67-74	Roach (22)	Hurt (11)	Goldwire (6)	Goldwire (4)	Baker (3)	250
J 9		-	WAKE FOREST *		W, 79-68	Hurt (26)	Moore (8)	Goldwire (5)	Three players (3)	Steward (2)	0
J 6		-	BOSTON COLLEGE *		W, 83-82	Moore (25)	Hurt (11)	Goldwire & Roach (6)	Moore (4)	Steward (2)	0
D 16	21		Notre Dame *		W, 75-65	Hurt (18)	Hurt (7)	Hurt (4)	Three players (2)	Hurt & Moore (1)	89
D 8		6	ILLINOIS - 3		L, 68-83	Hurt (19)	Hurt & Johnson (7)	Roach (7)	Goldwire (4)	Johnson (2)	0
D 1 D 4	6 6	8 -	MICHIGAN STATE - 1 BELLARMINE - 2		L, 69-75 W. 76-54	Hurt (21) Hurt (24)	Hurt (13) Williams (7)	Three players (2) Goldwire & Steward (2)	Baker (4) Goldwire (3)	Johnson (2) Williams (4)	0
N 28	9	- 0	COPPIN STATE		W, 81-71	Steward (24)	Johnson (19)	Johnson (6)	Goldwire & Roach (2)	Johnson (4)	0
Date		I OPP			Result	High Points	High Rebounds	High Assists	High Steals	High Blocks	Attendance
		Rank									
	A F	Dank									

Duke/opponent AP ranking at time of game Home games in caps

* - denotes ACC opponent

Games canceled: Dec. 6 vs. Elon; Dec. 12 vs. Charleston Southern; Dec. 19 vs. Gardner-Webb; Dec. 29 vs. Pittsburgh; January 2 at Florida State

Has more TOs than opponent

2020-21 Record When...

Plays at home	8-5
Plays on the road	3-6
Plays at neutral site	2-0
Record vs. the ACC (regular season)	9-9
Record against non-conference	2-2
Wins the game before	7-5
Loses the game before	5-6
Leads at half	12-3
Trails at half	1-8
Tied at half	
Plays an overtime game	0-2
Shoots 50% or better	8-2
Shoots less than 50%	5-9
Opponent shoots 50% or less	11-6
Shoots better than opponent	12-2
Shoots worse than opponent	1-9
Has more FTs made than opponent	5-3
Has equal FTs made	1-0
Has less FTs made than opponent	7-8
Outrebounds opponent	11-2
Is outrebounded	2-9
Has equal rebounds	

rias more ros than opponent	7 3
Has equal or less TOs than opponent	9-8
Scores more/equal bench points	10-5
Scores less bench points	3-6
Plays a ranked opponent	1-3
Makes 5+ 3-Pt. shots	13-10
No Duke player fouls out	12-4
1+ Duke player fouls out	0-7
Has 20+ assists	5-1
Wears white uniforms	8-5
Wears blue uniforms	4-1
Wears black uniforms	0-4
Wears gray uniforms	1-0
Wears navy blue uniforms	0-1
Plays in November	1-0
Plays in December	2-2
Plays in January	4-3
Plays in February	4-4
Plays in March	2-2
Plays in April	
Plays during the day (before 6 p.m.)	5-2
Plays at night (after 6 p.m.)	8-9

4-3

Plays on Sunday	
Plays on Monday	1-1
Plays on Tuesday	2-6
Plays on Wednesday	4-0
Plays on Thursday	
Plays on Friday	1-0
Plays on Saturday	5-4
Margin is 5 pts. or less	2-5
Margin is between 6-10	3-4
Margin is between 11-20	4-2
Margin is more than 20	4-0
Has a 20-pt. scorer	9-8
Has a 30-pt. scorer	0-1
Scores 59 points or less	
Scores 60-69 points	2-4
Scores 70-79 points	6-5
Scores 80-89 points	5-2
Scores 90-99 points	
Scores 100+ points	
Plays on ESPN	5-8
Plays on ESPN2	1-0
Plays on ESPNU	
Plays on ACC Network	6-3
Plays on CBS	
Plays on Regional Sports Networks	1-0

^{1 -} State Farm Champions Classic

^{2 -} Mako Medical Duke Classic Honoring Dr. Onye E. Akwari

^{3 -} ACC/Big Ten Challenge presented by Continental Tires

^{4 -} ACC Tournament (Greensboro, N.C.)

2020-21 Overall Statistics (13-11)

							TOTAL			3-PT					REB	OUNDS										
##	Player	GP	GS	Min	MPG	FG	FGA	Pct	FG	FGA	Pct	FT	FA	Pct	OR	DR	TR	RPG	PF	DQ	Ast	TO	BIk	Stl	Pts	PPG
21	Matthew Hurt	24	24	785	32.7	164	295	.556	56	126	.444	55	76	.724	36	113	149	6.2	76	4	34	28	16	18	439	18.3
2	DJ Steward	24	22	736	30.7	113	265	.426	43	126	.341	43	53	.811	28	65	93	3.9	29	0	57	48	14	26	312	13.0
1	Jalen Johnson	13	8	279	21.5	57	109	.523	8	18	.444	24	38	.632	20	59	79	6.1	29	1	29	33	16	15	146	11.2
0	Wendell Moore Jr.	24	18	661	27.5	86	206	.417	22	73	.301	39	46	.848	29	85	114	4.8	57	0	65	48	5	29	233	9.7
3	Jeremy Roach	24	18	660	27.5	78	171	.456	26	83	.313	27	40	.675	14	38	52	2.2	65	2	66	47	1	18	209	8.7
15	Mark Williams	23	15	349	15.2	71	107	.664	0	0	.000	22	41	.537	44	59	103	4.5	34	1	17	20	32	13	164	7.1
14	Jordan Goldwire	24	11	689	28.7	53	140	.379	19	57	.333	14	19	.737	19	51	70	2.9	52	1	96	34	2	54	139	5.8
5	Jaemyn Brakefield	22	2	273	12.4	31	76	.408	11	35	.314	5	12	.417	15	41	56	2.5	27	0	10	10	9	8	78	3.5
13	Joey Baker	23	1	264	11.5	22	71	.310	16	51	.314	6	8	.750	6	21	27	1.2	24	1	9	18	6	8	66	2.9
45	Keenan Worthington	2	0	5	2.5	1	2	.500	0	0	.000	1	2	.500	2	0	2	1.0	0	0	0	0	0	0	3	1.5
34	Henry Coleman III	19	0	95	5.0	10	20	.500	0	1	.000	1	5	.200	13	13	26	1.4	5	0	3	5	6	3	21	1.1
12	Patrick Tapé	10	1	45	4.5	5	13	.385	0	0	.000	1	4	.250	6	5	11	1.1	11	0	3	4	2	5	11	1.1
30	Michael Savarino	2	0	4	2.0	0	1	.000	0	1	.000	1	2	.500	1	0	1	0.5	1	0	1	0	0	0	1	0.5
51	Mike Buckmire	4	0	5	1.3	1	3	.333	0	0	.000	0	0	.000	1	0	1	0.3	0	0	0	1	0	0	2	0.5
	TEAM														38	29	67					11				
	Total	24		4850		692	1479	.468	201	571	.352	239	346	.691	272	579	851	35.5	410	10	390	307	109	197	1824	76.0
	Opponents	24		4850		623	1368	.455	157	441	.356	308	436	.706	237	572	809	33.7	362	6	304	332	93	152	1711	71.3

2020-21 ACC Statistics (9-9)

							TOTAL			3-PT					REB	OUNDS										
##	Player	GP	GS	Min	MPG	FG	FGA	Pct	FG	FGA	Pct	FT	FA	Pct	OR	DR	TR	RPG	PF	DQ	Ast	TO	Blk	StI	Pts	PPG
21	Matthew Hurt	18	18	595	33.1	127	225	.564	43	97	.443	38	54	.704	27	77	104	5.8	56	4	28	25	13	14	335	18.6
2	DJ Steward	18	18	555	30.8	85	197	.431	32	94	.340	37	46	.804	22	46	68	3.8	21	0	40	35	11	20	239	13.3
1	Jalen Johnson	9	4	184	20.4	38	74	.514	5	9	.556	19	28	.679	14	32	46	5.1	19	1	22	20	8	11	100	11.1
0	Wendell Moore Jr.	18	13	521	28.9	74	164	.451	18	58	.310	31	37	.838	24	70	94	5.2	44	0	52	31	5	22	197	10.9
3	Jeremy Roach	18	15	516	28.7	62	137	.453	20	68	.294	19	26	.731	10	27	37	2.1	50	1	45	38	0	14	163	9.1
15	Mark Williams	17	11	262	15.4	52	79	.658	0	0	.000	15	29	.517	32	40	72	4.2	26	1	11	16	26	10	119	7
14	Jordan Goldwire	18	8	526	29.2	40	104	.385	12	38	.316	11	15	.733	15	40	55	3.1	39	0	76	24	1	40	103	5.7
5	Jaemyn Brakefield	16	2	212	13.3	21	56	.375	5	24	.208	2	6	.333	7	30	37	2.3	22	0	9	8	7	8	49	3.1
13	Joey Baker	17	0	183	10.8	16	50	.320	13	37	.351	4	5	.800	1	16	17	1.0	14	0	6	10	5	3	49	2.9
34	Henry Coleman III	14	0	62	4.4	6	12	.500	0	0	.000	1	3	.333	11	8	19	1.4	5	0	2	4	4	0	13	0.9
12	Patrick Tapé	7	1	30	4.3	2	10	.200	0	0	.000	1	3	.333	5	4	9	1.3	7	0	3	2	0	3	5	0.7
51	Mike Buckmire	3	0	2	0.7	1	2	.500	0	0	.000	0	0	.000	1	0	1	0.3	0	0	0	0	0	0	2	0.7
30	Michael Savarino	1	0	1	1.0	0	1	.000	0	1	.000	0	0	.000	0	0	0	0.0	0	0	0	0	0	0	0	0
45	Keenan Worthington	1	0	1	1.0	0	0	.000	0	0	.000	0	0	.000	0	0	0	0.0	0	0	0	0	0	0	0	0
	TEAM														31	24	55						0	0		
	Total	18		3650		524	1111	.472	148	426	.347	178	252	.706	200	414	614	34.1	303	7	294	221	80	145	1374	76.3
	Opponents	18		3650		484	1024	.473	124	326	.380	229	318	.720	175	424	599	33.3	266	5	249	243	82	111	1321	73.4

2020-21 Miscellaneous Statistics

SCORE BY P	ERIODS				
	1st	2nd	0T	0T2	Total
Duke	886	917	21	-	1,824
ACC only	673	680	21	-	1,374
Opponents	816	863	32	-	1,711
ACC only	627	662	32	-	1,321
GAMES AS LEA	ADING S	CORER			
Matthew Hurt					12
Wendell Moore	: Jr.				3
DJ Steward					3 3 3 2
Mark Williams					3
Jeremy Roach					2
Jalen Johnson	1				1
GAMES AS LEA	DINC D	EDOLINDE	D		
Matthew Hurt	א טאועא	EDUUNDE	.п		9
Jalen Johnson	1				
Wendell Moore					5 5 5 2
Mark Williams					5
Jaemyn Brake	field				2
DJ Steward					1
GAMES LEADII		SISTS			
Jordan Goldwi					10
Wendell Moore					6
Jeremy Roach					6
Jalen Johnson	1				4
DJ Steward					3
Jaemyn Brake	field				1
Matthew Hurt					1

DOUBLE-FIGURE SCORING GAMES	
Matthew Hurt	22
DJ Steward	17
Jeremy Roach	12
Wendell Moore Jr.	10
Mark Williams	7
Jalen Johnson	6
Jordan Goldwire	5
Jaemyn Brakefield	4
Joey Baker	2
30+ POINT GAMES	
Matthew Hurt	1
20+ POINT GAMES	
Matthew Hurt	11
Wendell Moore Jr.	3 3 2 1
DJ Steward	3
Mark Williams	2
Jalen Johnson	1
Jeremy Roach	1
10+ ASSIST GAMES	
10+ REBOUND GAMES	_
Matthew Hurt	2 2 1
Jalen Johnson	2
Mark Williams	2
Wendell Moore Jr.	1
DOUBLE-DOUBLES	
Matthew Hurt	3
Jalen Johnson	2
Mark Williams	3 2 2
Wendell Moore Jr.	1

Duke 5 Mark Williams 3	73 18 18 13 18 18 18 18 18 18 18 18 18 18 18 18 18
Mark Williams 3	8 6 4
	8 6 4
Jalan Johnson	6
Jaich Jailliann	4
Matthew Hurt	
50 01011414	3
Wendell Moore Jr.	_
Henry Coleman III	2
Jaemyn Brakefield	1
Patrick Tapé	1
CHARGES DRAWN	
Opponent 2	24
	25
Jeremy Roach	7
Wendell Moore Jr.	4
Jaemyn Brakefield	4
Jalen Johnson	3
Joey Baker	2
Henry Coleman III	2
Matthew Hurt	2
Jordan Goldwire	1
DUKE'S FIRST SUBSTITUTION	
Jaemyn Brakefield	11
	10
Jeremy Roach	5
	5
	4
	4
Jalen Johnson	4
Wendell Moore Jr.	3
DJ Steward	2
Patrick Tapé	1

Duke		
Duke DJ Steward THREE-POINT PLAYS Opponent 26 Duke 30 DJ Steward 7 Matthew Hurt 55 Jalen Johnson 55 Mark Williams 85 Wendell Moore Jr. 33 Jaemyn Brakefield 26 Henry Coleman III Jordan Goldwire 36 Jeremy Roach TECHNICAL FOULS Opponent 26 Duke 7 Duke 7 Jaemyn Brakefield 9 JUMP BALLS CONTROLLED Opponent 7 Duke 15 Mark Williams 16 Mark Williams 16 Mark Williams 16 Mark Williams 16 Jalen Johnson 42	FOUR-POINT PLAYS	0
DJ Steward THREE-POINT PLAYS Opponent 26 Duke 33 DJ Steward 77 Matthew Hurt 59 Jalen Johnson 59 Mark Williams 69 Mark Williams 79 Mark Williams 79		1
THREE-POINT PLAYS		1
Duke	DJ Stewaru	l
Duke	THREE-POINT PLAYS	
DJ Steward Matthew Hurt Jalen Johnson Mark Williams Wendell Moore Jr. Jaemyn Brakefield Henry Coleman III Jordan Goldwire Jeremy Roach TECHNICAL FOULS Opponent Duke FORCED FIVE-SECOND CALLS Opponent Duke Jaemyn Brakefield JUMP BALLS CONTROLLED Opponent Duke Mark Williams Jalen Johnson	Opponent	26
Matthew Hurt Jalen Johnson Mark Williams Wendell Moore Jr. Jaemyn Brakefield Henry Coleman III Jordan Goldwire Jeremy Roach TECHNICAL FOULS Opponent Duke FORCED FIVE-SECOND CALLS Opponent Duke Jaemyn Brakefield JUMP BALLS CONTROLLED Opponent Duke Mark Williams Jalen Johnson	Duke	30
Jalen Johnson Mark Williams Wendell Moore Jr. Jaemyn Brakefield Henry Coleman III Jordan Goldwire Jeremy Roach TECHNICAL FOULS Opponent Duke FORCED FIVE-SECOND CALLS Opponent Duke Jaemyn Brakefield JUMP BALLS CONTROLLED Opponent Duke Mark Williams Jalen Johnson	DJ Steward	7
Mark Williams Wendell Moore Jr. Jaemyn Brakefield Henry Coleman III Jordan Goldwire Jeremy Roach TECHNICAL FOULS Opponent Duke FORCED FIVE-SECOND CALLS Opponent Duke Jaemyn Brakefield JUMP BALLS CONTROLLED Opponent Duke Mark Williams Jalen Johnson	Matthew Hurt	5
Wendell Moore Jr. Jaemyn Brakefield Henry Coleman III Jordan Goldwire Jeremy Roach TECHNICAL FOULS Opponent Duke FORCED FIVE-SECOND CALLS Opponent Duke Jaemyn Brakefield JUMP BALLS CONTROLLED Opponent Duke Mark Williams Jalen Johnson	Jalen Johnson	5
Jaemyn Brakefield Henry Coleman III Jordan Goldwire Jeremy Roach TECHNICAL FOULS Opponent Duke FORCED FIVE-SECOND CALLS Opponent Duke Jaemyn Brakefield JUMP BALLS CONTROLLED Opponent Duke Mark Williams Jalen Johnson	Mark Williams	5
Henry Coleman III Jordan Goldwire Jeremy Roach TECHNICAL FOULS Opponent Duke FORCED FIVE-SECOND CALLS Opponent Duke Jaemyn Brakefield JUMP BALLS CONTROLLED Opponent Duke 19 Mark Williams Jalen Johnson	Wendell Moore Jr.	3
Jordan Goldwire	Jaemyn Brakefield	2
Jeremy Roach		1
TECHNICAL FOULS	Jordan Goldwire	1
Opponent 2 Duke 2 FORCED FIVE-SECOND CALLS Opponent 0 Duke 3 Jaemyn Brakefield 3 JUMP BALLS CONTROLLED Opponent 7 Duke 15 Mark Williams 14 Jalen Johnson 2	Jeremy Roach	1
Opponent 2 Duke 2 FORCED FIVE-SECOND CALLS Opponent 0 Duke 3 Jaemyn Brakefield 3 JUMP BALLS CONTROLLED Opponent 7 Duke 15 Mark Williams 14 Jalen Johnson 2	TECHNICAL FOULC	
Duke FORCED FIVE-SECOND CALLS		4
FORCED FIVE-SECOND CALLS		
Opponent C Duke 3 Jaemyn Brakefield 3 JUMP BALLS CONTROLLED 5 Opponent 7 Duke 15 Mark Williams 14 Jalen Johnson 2	рике	1
Opponent C Duke 3 Jaemyn Brakefield 3 JUMP BALLS CONTROLLED 5 Opponent 7 Duke 15 Mark Williams 14 Jalen Johnson 2	FORCED FIVE-SECOND CALLS	
Duke Jaemyn Brakefield JUMP BALLS CONTROLLED Opponent Duke Mark Williams Jalen Johnson	Opponent	0
JUMP BALLS CONTROLLED		1
Opponent 7 Duke 19 Mark Williams 14 Jalen Johnson 2	Jaemyn Brakefield	1
Opponent 7 Duke 19 Mark Williams 14 Jalen Johnson 2		
Duke 15 Mark Williams 14 Jalen Johnson 2		
Mark Williams 14 Jalen Johnson 4		7
Jalen Johnson 4		19
	marit minamo	14
Datrick Tapó		4
ганик таре	Patrick Tapé	1

2020-21 Team Highs/Lows

		DUKE	OPPONENT
Points 1st Half	High	52 vs. Syracuse (2/22/21)	46 by Virginia Tech (1/12/21)
	Low	26, twice, last at North Carolina (3/6/21)	21 by NC State (2/13/21)
Points 2nd Half	High	48, twice, last vs. North Carolina (2/6/21)	50 by North Carolina (2/6/21)
	Low	27 vs. Virginia (2/20/21)	24 by Boston College (3/9/21)
Total Points	High	89 vs. Notre Dame (2/9/21)	93 by Notre Dame (2/9/21)
	Low	65 at Louisville (1/23/21)	51 by Boston College (3/9/21)
FG Made	High	36, twice, last vs. Notre Dame (2/9/21)	34 by North Carolina (2/6/21)
	Low	20 vs. Michigan State (12/1/20)	18 by Boston College (3/9/21)
FG Attempted	High	70 at Pittsburgh (1/19/21)	70 by Coppin State (11/28/20)
	Low	50 at NC State (2/13/21)	46 by Boston College (3/9/21)
FG Percentage 1st Half	High	.625 [20-32] vs. Syracuse (2/22/21)	.692 [18-26] by Boston College (1/6/21)
	Low	.300 [9-30] vs. Michigan State (12/1/20)	.243 [9-37] by Coppin State (11/28/20)
FG Percentage 2nd Half	High	.600 [21-35] vs. North Carolina (2/6/21)	.652 [15-23] by Illinois (12/8/20)
	Low	.344 [11-32] vs. Michigan State (12/1/20)	.242 [8-33] by Louisville (3/10/21)
FG Percentage	High	.541 [33-61] at Wake Forest (2/17/21)	.580 [29-50] by Illinois (12/8/20)
	Low	.323 [20-62] vs. Michigan State (12/1/20)	.306 [19-62] by Louisville (3/10/21)
3-Pt. FG Made	High	15 vs. Boston College (3/9/21)	11 by Notre Dame (2/9/21)
	Low	4 vs. Louisville (2/27/21)	1 by Boston College (3/9/21)
3-Pt. FG Att.	High	32 vs. Boston College (3/9/21)	35 by Coppin State (11/28/20)
	Low	15, twice, last vs. Louisville (3/10/21)	9, twice, last by NC State (2/13/21)
3-Pt. FG Pct.	High	.533 [8-15] at Notre Dame (12/16/20)	.667 [10-15] by North Carolina (2/6/21)
	Low	.185 [5-27] at North Carolina (3/6/21)	.067 [1-15] by Boston College (3/9/21)
FT Made	High	24 vs. Michigan State (12/1/20)	24 by Pittsburgh (1/19/21)
	Low	4, three times, last vs. Syracuse (2/22/21)	4 by Georgia Tech (1/26/21)
FT Attempted	High	30 vs. Michigan State (12/1/20)	37 by Pittsburgh (1/19/21)
	Low	5 at Notre Dame (12/16/20)	5 by Georgia Tech (1/26/21)
FT Percentage	High	1.000 [5-5] at Notre Dame (12/16/20)	.909 [10-11] by Notre Dame (12/16/20)
	Low	.400 [4-10] vs. Coppin State (11/28/20)	.417 [5-12] by Bellarmine (12/4/20)
Off. Rebounds	High	19 vs. Boston College (1/6/21)	18 by Syracuse (2/22/21)
	Low	4 vs. Virginia (2/20/21)	3 by Notre Dame (12/16/20)
Def. Rebounds	High	36 vs. Coppin State (11/28/20)	34, twice, last by Pittsburgh (1/19/21)
	Low	17 vs. Boston College (1/6/21)	17 by Wake Forest (1/9/21)
Total Rebounds	High	50 vs. Coppin State (11/28/20)	46 by Michigan State (12/1/20)
	Low	22 vs. Virginia (2/20/21)	23 by Notre Dame (12/16/20)
Assists	High	27 vs. Syracuse (2/22/21)	21, twice, last by North Carolina (3/6/21)
	Low	7 at Louisville (1/23/21)	6 by Boston College (3/9/21)
Blocked Shots	High	9 vs. Syracuse (2/22/21)	11 by North Carolina (3/6/21)
	Low	1 at Louisville (1/23/21)	0, twice, last by Boston College (3/9/21)
Steals	High	14 vs. Boston College (1/6/21)	12 by Coppin State (11/28/20)
	Low	4 at Louisville (1/23/21)	1 by Wake Forest (2/17/21)
Turnovers	High	22 vs. Coppin State (11/28/20)	20, four times, last by Boston College (3/9/21)
	Low	6 at Wake Forest (2/17/21)	7 by Notre Dame (2/9/21)
Personal Fouls	High	24 at Pittsburgh (1/19/21)	22 by Michigan State (12/1/20)
	Low	10 vs. Georgia Tech (1/26/21)	10 by Syracuse (2/22/21)

2020-21 Individual Player Highs

	DUKE	OPPONENT
Total Points	37 by Matthew Hurt vs. Louisville (2/27/21)	31 by Justin Champagnie, Pittsburgh (1/19/21)
First Half Points	16, three times, last by Wendell Moore Jr. at Georgia Tech (3/2/21)	21 by Cormac Ryan, Notre Dame (2/9/21)
Second Half Points	18 by Jalen Johnson at Pittsburgh (1/19/21)	19 by Carlik Jones, Louisville (1/23/21)
FG Made	15 by Matthew Hurt vs. Louisville (2/27/21)	13 by Moses Wright, Georgia Tech (3/2/21)
FG Attempted	21 by Matthew Hurt vs. Louisville (2/27/21)	21 by Aaron Henry, Michigan State (12/1/20)
3-Pt. FG Made	6, twice, last by Matthew Hurt at NC State (2/13/21)	5 by Buddy Boeheim, Syracuse (2/22/21)
3-Pt. FG Attempted	11 by DJ Steward vs. Syracuse (2/22/21)	9, twice, last by Buddy Boeheim, Syracuse (2/22/21)
FT Made	8, twice, last by Jeremy Roach at Virginia Tech (1/12/21)	13 by Au'Diese Toney, Pittsburgh (1/19/21)
FT Attempted	10 by Jalen Johnson at Pittsburgh (1/19/21)	17 by Au'Diese Toney, Pittsburgh (1/19/21)
Rebounds	19, twice, last by Mark Williams vs. Louisville (3/10/21)	14, three times, last by Moses Wright, Georgia Tech (3/2/21)
Offensive Rebounds	7 by Mark Williams vs. Louisville (3/10/21)	8 by Moses Wright, Georgia Tech (3/2/21)
Defensive Rebounds	15 by Jalen Johnson vs. Coppin State (11/28/20)	12, three times, last by Moses Wright, Ga Tech (1/26/21)
Assists	8 by Jordan Goldwire at Georgia Tech (3/2/21)	11 by Xavier Johnson, Pittsburgh (1/19/21)
Turnovers	7 by Jalen Johnson vs. Coppin State (11/28/20)	8 by Dylan Penn, Bellarmine (12/4/20)
Blocked Shots	5 by Mark Williams at NC State (2/13/21)	5 by Justin Champagnie, Pittsburgh (1/19/21)
Steals	4, nine times, last by Wendell Moore Jr. vs. Boston College (3/9/21)	5 by Anthony Tarke, Coppin State (11/28/20)
Minutes	43, Matthew Hurt vs. Louisville (2/27/21)	45, Jose Alvarado, Georgia Tech (3/2/21)

MEDIA GUIDE

2020-21 Game Comparison

OPPONENT	1ST HALF	2ND HALF	FINAL	MARGIN	TOTAL FG	FG PCT.	3PT FG	3FG PCT.	FT	FT PCT.	REBOUNDS	ASST	TURNS	BLKS	STLS	FLS
Coppin State	45/28	36/43	81-71	+10	34-64/23-70	.531/.329	9-27/10-35	.333/.286	4-10/15-21	.400/.714	50/31 +	19 20/7	22/8	7/2	6/12	19/12
Michigan State	33/37	36/38	69-75	(6)	20-62/27-63	.323/.429	5-23/5-20	.217/.250	24-30/16-25	.800/.640	40/46 (6) 9/9	12/15	2/3	9/6	22/22
Bellarmine	35/25	41/29	76-54	+22	29-56/23-53	.518/.434	13-26/3-9	.500/.333	5-8/5-12	.625/.417	38/27 +	11 20/13	18/20	8/0	12/4	17/12
Illinois	29/43	39/40	68-83	(15)	27-67/29-50	.403/.580	5-22/7-11	.227/.636	9-16/18-24	.563/.750	33/37 (4) 14/13	12/18	5/5	8/7	19/20
Notre Dame	41/34	34/31	75-65	+10	31-60/23-49	.517/469	8-15/9-21	.533/.429	5-5/10-11	1.000/.909	33/23 +	10 11/12	8/12	2/4	8/4	13/11
Boston College	35/43	48-39	83-82	+1	30-67/32-57	.448/.561	8-22/9-16	.364/.563	15-25/9-13	.600/.692	36/35 +	+1 16/15	13/20	4/7	14/5	17/18
Wake Forest	37/33	42/35	79-68	+11	31-61/22-48	.508/.458	9-27/6-20	.333/.300	8-10/18-21	.800/.857	35/25 +	10 17/8	14/15	4/2	10/7	16/16
Virginia Tech	34/46	33/28	67-74	(7)	24-60/28-56	.400/.500	8-29/6-14	.276/.429	11-15/12-19	.733/.632	33/34 (1) 11/16	12/10	5/5	6/3	20/16
Pittsburgh	34/43	39/36	73-79	(6)	27-70/24-52	.386/.462	8-28/7-20	.286/.350	11-19/24-37	.579/.649	43/42	+1 18/21	11/13	5/7	8/6	24/15
Louisville	33/36	32/34	65-70	(5)	25-54/23-50	.463/.460	8-25/6-16	.320/.375	7-9/18-24	.778/.750	26/34 (8) 7/12	15/13	1/2	4/6	23/15
Georgia Tech	33/25	42/43	75-68	+7	26-58/28-64	.448/.438	5-16/8-24	.313/.333	18-22/4-5	.818/.800	42/28 +	15 16/15	14/11	3/5	8/8	10/17
Clemson	41/22	38/31	79-53	+26	28-61/20-57	.459/.351	10-30/5-21	.333/.238	13-17/8-11	.765/.727	40/34 +	-6 20/13	9/13	2/2	7/5	13/16
Miami	35/33	40/44	75-77	(2)	29-63/31-59	.460/.525	5-18/7-13	.278/.538	12-13/8-13	.923/.615	32/33 (1) 8/14	13/14	6/5	6/9	13/11
North Carolina	39/41	48/50	87-91	(4)	36-67/34-64	.537/.531	11-25/10-15	.440/.667	4-7/13-22	.571/.591		7) 23/20	15/16	7/3	10/10	18/13
Notre Dame	50/45	39/48	89-93	(4)	36-69/32-58	.522/.552	10-22/11-25	.455/.440	7-8/18-20	.875/.900	35/27 +	-8 16/16	12/7	4/4	7/5	19/14
NC State	39/21	30/32	69-53	+16	24-50/23-51	.480/.451	9-18/2-9	.500/.222	12-17/5-9	.706/.556	29/31 (2) 17/8	14/19	6/5	11/9	14/13
Wake Forest	45/26	39/34	84-60	+24	33-61/20-51	.541/.392	11-25/7-25	.440/.280	7-13/13-18	.538/.722	,	-9 17/8	6/9	4/5	5/1	15/15
Virginia	39/36	27/29	66-65	+1	26-51/26-52	.510/.500	9-23/5-11	.391/.455	5-9/8-10	.556/.800	22/32 (1	0) 16/11	10/13	7/4	7/6	14/12
Syracuse	52/34	33/37	85-71	+14	34-64/28-69	.531/.406	13-29/8-24	.448/.333	4-7/7-12	.571/.583	,	-2 27/10	14/11	9/5	5/10	12/10
Louisville	26/36	39/29	73-80 (OT)	(7)	26-58/30-66	.448/.455	4-21/4-12	.190/.333	17-23/16-24	.739/.667		8) 17/12	12/12	5/1	7/6	20/21
Georgia Tech	34/31	30/33	77-81 (OT)	(4)	30-68/29-64	.441/.453	7-26/6-22	.269/.273	10-17/17-23	.588/.739	36/39 (3) 19/17	14/15	3/5	9/9	20/18
North Carolina	26/42	47/49	71-93	(18)	28-69/31-56	.406/.554	5-27/8-18	.185/.444	12-16/21-26	.750/.808	31/38 (7) 16/21	15/20	3/11	13/2	22/15
Boston College		45/24	86-51	+35	32-61/18-46	.525/.391	15-32/1-15	.469/.067	7-10/14-21	.700/.667	,	-3 22/6	12/20	4/0	11/8	16/13
Louisville	30/29	40/27	70-56	+14	26-58/19-62	.448/.306	6-15/7-25	.400/.280	12-20/11-15	.600/.733	43/39 +	-4 11/7	10/8	3/1	6/4	14/17

2020-21 Game Chart

OPPONENT	JERSEY	WON	LARGEST	LARGEST	NO. OF	NO. OF LEAD	DUKE	OPP.	GAME	
	COLOR	TIP	DUKE LEAD	DUKE DEFICIT	TIES	CHANGES	LED FOR	LED FOR	TIED FOR	DUKE'S FIRST SUB(S)
Coppin State	White	Duke	17	6	4	1	29:35	5:57	4:28	Roach, Steward, Williams
Michigan State	White	Duke	10	16	2	1	16:08	22:06	1:46	Williams
Bellarmine	White	Duke	24	-	1	0	38:38	0:00	1:14	Steward
Illinois	White	Illinois	-	19	1	0	0:00	39:12	0:48	Baker, Brakefield, Moore, Roach
Notre Dame	Blue	Duke	17	-	1	0	39:27	0:00	0:33	Baker, Brakefield, Moore, Williams
Boston College	White	Duke	4	16	10	10	7:53	27:34	4:33	Brakefield
Wake Forest	Gray	Duke	13	2	8	12	33:26	3:48	2:46	Brakefield
Virginia Tech	Black	VT	-	18	0	0	0:00	39:32	0:28	Johnson
Pittsburgh	Blue	Pitt	2	15	3	4	0:34	37:33	1:53	Moore
Louisville	Black	Louisville	3	6	8	18	6:45	28:33	4:42	Baker, Coleman, Goldwire
Georgia Tech	White	GT	11	4	11	14	26:20	7:23	6:17	Goldwire
Clemson	White	Duke	35	-	1	0	38:30	0:00	1:30	Roach, Williams
Miami	Black	Duke	6	6	5	20	11:20	23:36	5:06	Roach, Williams
North Carolina	White	Duke	3	12	5	2	1:38	35:11	3:11	Brakefield, Goldwire, Johnson
Notre Dame	White	Duke	15	5	6	13	29:44	7:28	2:48	Baker, Coleman, Goldwire, Johnson
NC State	Blue	NC State	23	2	1	1	38:45	0:27	0:48	Brakefield, Coleman, Goldwire, Johnson
Wake Forest	Blue	Duke	29	-	2	0	37:09	0:00	2:51	Brakefield, Goldwire
Virginia	White	Duke	6	5	9	6	12:50	16:59	10:04	Brakefield
Syracuse	White	Duke	24	-	1	0	39:06	0:00	0:54	Brakefield, Goldwire
Louisville	White	Duke	4	12	8	10	6:08	34:31	4:21	Brakefield, Roach
Georgia Tech	Black	Duke	6	8	6	11	19:35	18:31	6:54	Brakefield
North Carolina	Navy Blue	Duke	-	24	0	0	0:00	39:19	0:41	Goldwire, Tapé
Boston College	White	Duke	37	-	1	0	39:18	0:00	0:42	Goldwire
Louisville	Blue	Duke	17	2	2	4	37:52	0:41	1:27	Coleman, Goldwire

2020-21 Miscellaneous Statistics

OPPONENT	POINTS IN	N THE PAINT	POINTS OFF	TURNOVERS	2ND CHANC	E POINTS	FAST BREA	AK POINTS	BENCH	POINTS
	Duke	Орр	Duke	Орр	Duke	Орр	Duke	Орр	Duke	Орр
Coppin State	44	24	10	28	19	10	15	18	33	0
Michigan State	28	30	19	11	7	9	20	19	21	27
Bellarmine	30	38	16	18	8	6	18	6	29	10
Illinois	32	38	21	13	10	7	8	24	22	23
Notre Dame	34	20	14	12	4	5	7	0	16	9
Boston College	28	46	25	21	12	20	28	9	28	8
Wake Forest	34	24	15	18	15	11	12	5	6	22
Virginia Tech	26	36	9	16	9	10	7	15	6	21
Pittsburgh	30	28	18	17	10	13	17	15	39	7
Louisville	24	22	11	14	10	10	2	0	10	6
Georgia Tech	36	32	12	8	8	4	15	13	17	11
Clemson	30	30	25	6	9	6	15	2	31	24
Miami	36	40	18	14	12	15	4	14	4	10
North Carolina	36	36	20	30	15	15	15	27	36	14
Notre Dame	40	34	5	17	12	6	14	7	18	14
NC State	26	40	22	11	5	11	13	8	13	6
Wake Forest	34	26	13	2	12	7	5	7	24	13
Virginia	24	34	15	12	6	11	14	2	19	7
Syracuse	30	36	16	16	16	24	14	13	10	19
Louisville	30	44	10	12	6	10	13	16	6	11
Georgia Tech	44	40	21	16	11	10	14	8	14	6
North Carolina	46	28	23	16	8	8	4	17	7	13
Boston College	28	26	23	12	16	6	9	6	32	18
Louisville	34	16	14	6	13	8	16	16	0	13
Totals	784	768	395	346	253	239	299	267	441	312
Averages	32.7	32.0	16.5	14.4	10.5	9.9	12.5	11.1	18.4	13.0

54

• 76

2020-21 Box Scores

Nov. 28, 2020 ATTENDANCE: 0

COPPIN STATE [9] DUKE

71 · 81

CAMERON INDOOR STADIUM/DURHAM, N.C.

COPPIN STAT	ſΕ	FG	3FG	FT	Rebs	PF	ΤP	Α	TO	В	S	Min
Thomas	f	4 - 11	3 - 4	0 - 2	1 - 2 - 3	2	11	- 1	2	0	3	31
Sarvan	f	3 - 12	1 - 9	3 - 4	3-5-8	1	10	0	0	0	- 1	34
A. Tarke	g	9-20	2-6	2 - 4	4-5-9	3	22	3	3	2	5	37
N. Tarke	g	2 - 3	2 - 3	0 - 0	2-1-3	4	6	- 1	0	0	2	27
Clayton	g	5 - 17	2 - 7	10-10	1 - 3 - 4	- 1	22	2	3	0	1	38
Jones		0 - 0	0 - 0	0 - 0	0-0-0	0	0	0	0	0	0	1
Knox		0 - 5	0 - 4	0 - 0	0-0-0	0	0	0	0	0	0	6
Cardaci		0 - 1	0 - 1	0 - 0	0 - 2 - 2	- 1	0	0	0	0	0	20
Gross		0 - 1	0 - 1	0 - 1	0 - 1 - 1	0	0	0	0	0	0	6
TEAM					1 - 0 -1							
Totals		23-70	10-35	15-21	12-19-31	12	71	7	8	2	12	200
Pct.		32.9	28.6	71.4	DR: 4,1							

FG (1st Half: 9-37 24.3%; 2nd Half: 14-33 42.4%) 3FG (1st Half: 3-19 15.8%; 2nd Half: 7-16 43.8%) FT (1st Half: 7-9 77.8%; 2nd Half: 8-12 66.7%)

Pct.		53.1	33.3	40.0	DR: 2.1							
Totals		34-64	9-27	4-10	14-36-50	19	81	20	22	7	6	200
TEAM									1			
Coleman III		0 - 0	0 - 0	0 - 0	0-0-0	0	0	0	0	0	0	1
Williams		1-1	0 - 0	0 - 0	0-0-0	0	2	1	0	0	0	4
Brakefield		0 - 1	0 - 1	1 - 2	1 - 0 - 1	0	1	0	- 1	1	0	4
Roach		2 - 5	1 - 3	1 - 4	2-3-5	3	6	4	3	0	2	29
Steward		10-18	4-9	0 - 0	2-7-9	- 1	24	2	- 1	1	- 1	33
Goldwire	g	1 - 5	0 - 3	0 - 0	0 - 1 - 1	3	2	4	3	1	2	24
Hurt	f	5 - 11	2 - 5	0 - 2	2-5-7	4	12	- 1	- 1	0	- 1	29
Baker	f	1 - 4	0 - 3	0 - 0	1 - 3 - 4	2	2	- 1	2	0	0	15
Johnson	f	8 - 8	1-1	2 - 2	4 - 15-19	2	19	5	7	4	0	35
Moore Jr.	f	6 - 11	1 - 2	0 - 0	2-2-4	4	13	2	3	0	0	26
DUKE		FG	3FG	FT	Rebs	PF	ΤP	Α	TO	В	S	Min

FG (1st Half: 19-34 55 9%: 2nd Half: 15-30 50 0%) **3FG** (1st Half: 5-13 38.5%; 2nd Half: 4-14 28.6%) FT (1st Half: 2-3 66.7%; 2nd Half: 2-7 28.6%)

OFFICIALS: Roger Ayers, Mark Schnur, Leslie Jones TECHNICAL FOULS: None

SCORE BY PERIODS 1ST 2ND TOTAL Coppin State 28 43 71 Duke 45 36 81



[8] MICHIGAN STATE · 75 [6] DUKE 69

ATTENDANCE: 0

CAMERON INDOOR STADIUM/DURHAM, N.C.

	5 - 5 0 - 4 27-63	0 - 0 0 - 3 5 - 20	0 - 0 16-25	2-1-3 12-34-46	1 22	12 0 75	0 0 9	2	0	0	17 200
					1				_		
	5-5	0 - 0	2-2	1-1-7	- 1	12	U	U	U	U	12
		0 0	2 2	1 1 2	- 1	10	0	_	^	_	12
	0 - 1	0 - 1	0 - 0	0-3-3	1	0	0	0	0	2	10
	2 - 5	0 - 1	6-8	4 - 6 -10	1	10	2	1	0	0	29
	1 - 3	1 - 3	2 - 4	0-5-5	1	5	0	0	0	0	15
g	7 - 16	1 - 4	5 - 7	0-3-3	4	20	2	3	0	0	25
g	1 - 2	1 - 2	0 - 0	1 - 2 - 3	- 1	3	0	2	0	0	29
f	4-6	2 - 3	1 - 2	3 - 7 -10	5	11	0	2	0	- 1	23
f	0 - 0	0 - 0	0 - 0	1 - 1 - 2	3	0	0	1	0	0	5
f	7 - 21	0 - 3	0 - 2	0-5-5	4	14	5	4	3	3	35
TATE	FG	3FG	FT	Rebs	PF	ΤP	Α	TO	В	S	Min
	f f f	f 7-21 f 0-0 f 4-6 g 1-2 g 7-16 1-3 2-5 0-1	f 7-21 0-3 f 0-0 0-0 f 4-6 2-3 g 1-2 1-2 g 7-16 1-4 1-3 1-3 2-5 0-1 0-1 0-1	$\begin{array}{cccccccccccccccccccccccccccccccccccc$	$\begin{array}{cccccccccccccccccccccccccccccccccccc$	$ \begin{array}{cccccccccccccccccccccccccccccccccccc$	$\begin{array}{cccccccccccccccccccccccccccccccccccc$	$\begin{array}{c ccccccccccccccccccccccccccccccccccc$	$\begin{array}{cccccccccccccccccccccccccccccccccccc$	$\begin{array}{cccccccccccccccccccccccccccccccccccc$	$\begin{array}{c ccccccccccccccccccccccccccccccccccc$

FG (1st Half: 15-36 417%: 2nd Half: 12-27 44 4%) 3FG (1st Half: 3-12 25.0%; 2nd Half: 2-8 25.0%) 3FG (1st Half: 4-7 57.1%; 2nd Half: 12-18 66.7%)

DUKE		FG	3FG	FI	Rebs	Ρŀ	IΡ	Α	10	В	S	Mın
Moore Jr.	f	0 - 9	0 - 6	4 - 4	1 - 2 - 3	2	4	2	3	0	1	30
Johnson	f	4 - 11	0 - 2	3 - 6	0-4-4	2	11	1	- 1	2	1	22
Hurt	f	6 - 14	1 - 3	8 - 8	2 - 11 -13	2	21	0	1	0	0	36
Steward	g	0 - 7	0 - 3	6-6	0 - 1 - 1	- 1	6	2	- 1	0	0	29
Roach	g	2 - 4	1-1	1 - 2	0-2-2	5	6	2	3	0	1	26
Brakefield		4-6	1 - 3	2 - 4	3-1-4	1	11	1	0	0	0	15
Baker		0 - 3	0 - 3	0 - 0	1 - 0 - 1	5	0	0	- 1	0	4	12
Goldwire		4 - 7	2 - 2	0 - 0	1 - 4 - 5	4	10	- 1	2	0	2	26
Williams		0 - 1	0 - 0	0 - 0	1 - 2 - 3	0	0	0	0	0	0	4
TEAM					2-2-4							
Totals		20-62	5-23	24-30	11-29-40	22	69	9	12	2	9	200
Pct		32.3	21 7	80.0	DB- 3							

FG (1st Half: 9-30 30.0%; 2nd Half: 11-32 34.4%) 3FG (1st Half: 1-9 111%: 2nd Half: 4-14 28 6%) FT (1st Half: 14-17 82.4%; 2nd Half: 10-13 76.9%)

OFFICIALS: Brian Dorsey, Pat Driscoll, James Breeding **TECHNICAL FOULS: None**

SCORE BY PERIODS 1ST 2ND TOTAL Michigan State 38 36 33



BELLARMINE [6] DUKE

ATTENDANCE: 0

CAMERON INDOOR STADIUM/DURHAM, N.C.

BELLARMIN	ΙE	FG	3FG	FT	Rebs	PF	ΤP	Α	TO	В	S	Min
Claycomb	f	5 - 7	1 - 1	2 - 3	1 - 1 - 2	3	13	2	2	0	0	25
Thelen	f	7 - 9	0 - 0	0 - 2	1-1-2	1	14	1	1	0	0	25
Betz	g	1 - 3	1 - 2	0 - 0	0-4-4	2	3	- 1	- 1	0	2	30
Penn	g	3 - 10	0 - 2	0 - 0	3-0-3	- 1	6	4	8	0	0	37
Bradshaw	g	3 - 15	0 - 2	2 - 3	1-6-7	2	8	2	2	0	1	34
Pfriem		2 - 3	0 - 0	1 - 4	0-4-4	2	5	- 1	4	0	0	18
DeVault		1 - 4	1 - 1	0 - 0	0-2-2	- 1	3	0	0	0	- 1	13
Wieland		1 - 2	0 - 1	0 - 0	0 - 1 - 1	0	2	2	0	0	0	18
TEAM					2 - 0 -2				2			
Totals		23-53	3-9	5-12	8 19-27	12	54	13	20	0	4	200
Pct.		43.4	33.3	41.7	DR: 1.1							

FG (1st Half: 11-28 39.3%; 2nd Half: 12-25 48.0%) 3FG (1st Half: 1-3 33 3%: 2nd Half: 2-6 33 3%) FG (1st Half: 2-6 33.3%; 2nd Half: 3-6 50.0%)

DUKE		FG	3FG	FI	Rebs	Ρŀ	IΡ	Α	10	В	S	Min
Moore Jr.	f	1 - 7	0 - 1	0 - 1	1 - 1 - 2	1	2	1	1	0	2	20
Johnson	f	4-6	1 - 3	0 - 0	0-3-3	3	9	0	4	0	1	15
Hurt	f	9 - 12	6 - 8	0 - 0	0-6-6	3	24	2	- 1	-1	1	32
Wlilliams	С	2 - 3	0 - 0	1-1	4-3-7	2	5	3	1	4	0	15
Goldwire	g	2 - 4	1 - 2	2 - 2	1 - 4 - 5	0	7	6	2	0	3	32
Steward		2 - 7	0 - 3	0 - 1	0-4-4	- 1	4	6	4	-1	2	31
Roach		1 - 4	0 - 3	2 - 2	0-0-0	1	4	2	2	0	1	15
Brakefield		4-6	4 - 4	0 - 0	3-3-6	2	12	0	0	0	0	16
Tape		1-1	0 - 0	0 - 1	0 - 1 - 1	2	2	0	- 1	2	0	5
Baker		1 - 3	1 - 2	0 - 0	0-0-0	2	3	0	1	0	0	11
Coleman III		2 - 3	0 - 0	0 - 0	0-2-2	0	4	0	- 1	0	2	8
TEAM					1 - 1 - 2							
Totals		29-56	13-26	5-8	10-28-38	17	76	20	18	8	12	200
Pct.		51.8	50.0	62.5	DR: 0							

FG (1st Half: 12-25 48 0%: 2nd Half: 17-31 54 8%) **3FG** (1st Half: 6-13 46.2%2nd Half: 7-13 53.8% FT (1st Half: 5-7 71.4%2nd Half: 0-1 0.0%)

OFFICIALS: Raymie Styons, Clarence Armstrong, Jerry Heater TECHNICAL FOULS: None

1**ST** 25 2ND TOTAL 29 54 SCORE BY PERIODS Bellarmine Duke 35 41 76



[6] ILLINOIS [10] DUKE

ATTENDANCE: 0

5

· 83

68

[21] DUKE **NOTRE DAME**

ATTENDANCE: 89

7

• 75

65

BOSTON COLLEGE

83

82

CAMERON INDOOR STADIUM/DURHAM, N.C.

ILLINOIS		FG	3FG	FT	Rebs	PF	ΤP	Α	TO	В	S	Min
Cockburn	С	4-9	0 - 0	5 - 10	0-8-8	3	13	0	2	2	0	27
Frazier	g	3 - 5	2 - 3	2 - 2	0-3-3	2	10	3	5	0	-1	35
Dosunmu	g	6 - 11	0 - 2	6-6	0 - 12-12	4	18	5	3	1	1	36
Williams	g	4 - 4	2 - 2	0 - 0	0-3-3	4	10	1	0	0	2	20
Miller	g	3 - 5	3 - 3	0 - 0	0-2-2	- 1	9	1	- 1	0	2	29
Grandison		0 - 0	0 - 0	0 - 0	0-0-0	2	0	0	0	0	0	1
Curbelo		5-9	0 - 1	2 - 2	1-1-2	2	12	2	5	1	-1	21
Bezhanishvi	li	4-6	0 - 0	3 - 4	2-3-5	- 1	11	1	- 1	1	0	22
Hawkins		0 - 1	0 - 0	0 - 0	0-0-0	1	0	0	1	0	0	9
TEAM					1-1-2							
Totals		29-50	7 - 11	18-24	4 33-37	20	83	13	18	5	7	200
Prt		58.0	63.6	75.0	DR· 2							

FG (1st Half: 14-27 51 9%2nd Half: 15-23 65 2%) **3FG** 1st Half: 6-8 75.0%2nd Half: 1-3 33.3%) FT (1st Half: 9-11 81.8%2nd Half: 9-13 69.2%)

DUKE		FG	3FG	FT	Rebs	PF	TP	Α	TO	В	S	Min
Johnson	f	3 - 10	1 - 3	0 - 2	2-5-7	3	7	1	1	2	2	23
Hurt	f	8 - 15	0-6	3 - 5	3-4-7	4	19	0	0	1	1	30
Williams	С	1 - 2	0 - 0	0 - 0	0 - 1 - 1	2	2	0	1	0	0	7
Steward	g	5 - 9	3 - 5	0 - 0	0-2-2	3	13	2	5	0	1	28
Goldwire	g	2 - 9	0 - 3	1 - 2	1-1-2	5	5	4	2	0	4	36
Moore Jr.		0 - 3	0 - 0	0 - 0	0 - 1 - 1	- 1	0	0	1	0	0	7
Roach		5 - 11	0 - 1	3 - 4	2-2-4	0	13	7	0	0	0	31
Brakefield		2 - 5	1 - 3	0 - 0	0-5-5	- 1	5	0	0	1	0	18
Tape		0 - 0	0 - 0	0 - 0	0-0-0	0	0	0	0	0	0	2
Baker		1 - 3	0 - 1	2 - 3	2-0-2	0	4	0	2	1	0	16
Coleman III		0 - 0	0 - 0	0 - 0	0-0-0	0	0	0	0	0	0	2
TEAM					2 - 0 -2							
Totals		27-67	5-22	9-16	12-21-33	19	68	14	12	5	8	200
Pct.		40.3	22.7	56.3	DR: 2							

FG (1st Half: 12-32 37.5%2nd Half: 15-35 42.9%) 3FG (1st Half: 0-7 0.0%2nd Half: 5-15 33.3%) FT (1st Half: 5-6 83.3%2nd Half: 4-10 40.0%)

OFFICIALS: Ron Groover, Michael Stephens, Ted Valentine TECHNICAL FOULS: None

1ST 2ND TOTAL 40 39 Illinois 43 83



PURCELL PAVILION / NOTRE DAME, IND.

DUKE		FG	3FG	FT	Rebs	PF	ΤP	Α	TO	В	S	Min
Tape	f	1 - 4	0 - 0	0 - 0	1 - 2 - 3	2	2	2	0	0	1	9
Hurt	f	8 - 17	0 - 2	2 - 2	2 - 5 - 7	2	18	4	1	1	2	38
Steward	g	6 - 11	3 - 4	1 - 1	1 - 4 - 5	2	16	1	1	0	2	29
Roach	g	5-6	2 - 3	2 - 2	1 - 1 - 2	- 1	14	0	2	0	0	35
Goldwire	g	4 - 8	1 - 4	0 - 0	0 - 1 - 1	3	9	2	1	0	2	33
Moore Jr.		0 - 2	0 - 0	0 - 0	0-4-4	1	0	1	2	1	0	9
Brakefield		4 - 8	2 - 2	0 - 0	2 - 3 - 5	2	10	- 1	0	0	0	24
Baker		1 - 2	0 - 0	0 - 0	0 - 1 - 1	0	2	0	1	0	1	15
Williams		2 - 2	0 - 0	0 - 0	0-2-2	0	4	0	0	0	0	8
TEAM					2 - 1 - 3							
Totals		31-60	8 - 15	5 - 5	9-24-33	13	75	11	8	2	8	200
Pct.		51.7	53.3	100.0	DR: 0							

FG (1st Half: 18-33 54 5%: 2nd Half: 13-27 48 1%) **3FG** (1st Half: 5-10 50.0%; 2nd Half: 3-5 60.0%) FT (1st Half: 0-0 0.0%; 2nd Half: 5-5 100%)

NOTRE DAM	Ε	FG	3FG	FT	Rebs	PF	ΤP	Α	TO	В	S	Min
Durham	f	2 - 5	0 - 0	3 - 3	0 - 1 - 1	0	7	1	1	2	1	19
Laszewski	f	3 - 6	1 - 2	0 - 1	1 - 7 - 8	2	7	0	2	1	0	28
Hubb	g	4-9	2 - 6	2 - 2	0 - 1 - 1	1	12	3	3	0	1	36
Ryan	g	1 - 7	1 - 5	2 - 2	1 - 4 - 5	2	5	3	2	0	-1	34
Goodwin	g	10-12	4-6	1 - 1	0 - 1 - 1	3	25	2	3	1	1	37
Wertz		3 - 7	1 - 1	2 - 2	1 - 2 - 3	2	9	- 1	1	0	0	21
Sanders Jr.		0 - 2	0 - 0	0 - 0	0 - 1 - 1	-1	0	0	0	0	0	5
Djogo		0 - 1	0 - 1	0 - 0	0-2-2	0	0	1	0	0	0	19
Zona		0 - 0	0 - 0	0 - 0	0 - 1 - 1	0	0	- 1	0	0	0	1
Totals		23-49	9 - 21	10-11	3-20-23	11	65	12	12	4	4	200
Pct		46.9	42 9	90.9	DR· 2							

FG (1st Half: 12-24 50.0%: 2nd Half: 11-25 44.0%) 3FG (1st Half: 5-12 41.7%; 2nd Half: 4-9 44.4%) FT (1st Half: 5-5 100%: 2nd Half: 5-6 83.3%)

OFFICIALS: Michael Stephens, John Gaffney, Roger Ayers TECHNICAL FOULS: None

SCORE BY PERIODS 1ST 2ND TOTAL Duke Notre Dame 34 31 65

Jan. 6, 2021

[21] DUKE ATTENDANCE: 0

CAMERON INDOOR STADIUM/DURHAM, N.C.

BOSTON CO	LL	FG	3FG	FT	Rebs	PF	ΤP	Α	TO	В	S	Min
Felder	f	10-13	4-6	0 - 2	3 - 1 - 4	4	24	0	2	3	0	27
Mitchell	f	5 - 9	0 - 2	2 - 3	2-3-5	- 1	12	1	3	3	- 1	35
Heath	g	3 - 10	0 - 2	4 - 4	1 - 4 - 5	0	10	4	6	0	- 1	38
Langford	g	5 - 7	1-1	1 - 2	3-5-8	3	12	3	3	0	2	34
Kelly	g	6 - 9	2 - 3	2 - 2	0 - 3 - 3	5	16	1	- 1	0	- 1	23
Tabbs		2 - 8	2 - 2	0 - 0	0 - 1 - 1	3	6	4	4	0	0	25
Karnik		1 - 2	0 - 0	0 - 0	2-6-8	2	2	2	- 1	1	0	18
TEAM					1 - 0 -1							
Totals		32-58	9-16	9-13	12-23-35	18	82	15	20	7	5	200
Pct.		55.2	56.3	69.2	DR: 1							

FG (1st Half: 18-26 69.2%; 2nd Half: 14-32 43.8%) 3FG (1st Half: 5-7 71.4%; 2nd Half: 4-9 44.4%) FT (1st Half: 2-2 100%; 2nd Half: 7-11 63.6%)

	1 - 2 0 - 0 30-67 44.8	1 - 1 0 - 0 8 - 22	0 - 0 0 - 0 15-25 60.0	1- 0-1 1- 0-1 2- 0-2 19-17-36 DR: 5	0	3 0 83	0 0	1 0	0	0 0	12 1 200
				1 - 0 - 1		_	_	0	_		12
_						_	_	0	_		12
	1 - 2	1 - 1	0 - 0	1 - 0 - 1	2	3	0	- 1	0	0	12
	0 - 2	0 - 2	0 - 0	0 - 1 - 1	1	0	0	1	1	2	18
	8 - 13	2 - 3	7 - 8	1 - 3 - 4	1	25	1	0	0	3	30
g	4 - 10	1 - 3	3 - 4	1-2-3	3	12	6	- 1	0	3	37
g	5 - 8	0 - 1	2 - 4	1-1-2	3	12	6	4	0	3	32
g	5 - 15	1 - 6	3 - 4	4-4-8	2	14	2	4	2	3	32
С	0 - 2	0 - 0	0 - 2	2-1-3	1	0	0	0	0	0	6
f	7 - 15	3 - 6	0 - 3	6 - 5 - 11	4	17	- 1	2	1	0	32
	FG	3FG	FT	Rebs	PF	ΤP	Α	TO	В	S	Min
	g g	f 7-15 c 0-2 g 5-15 g 5-8 g 4-10 8-13	f 7-15 3-6 c 0-2 0-0 g 5-15 1-6 g 5-8 0-1 g 4-10 1-3 8-13 2-3	f 7-15 3-6 0-3 c 0-2 0-0 0-2 g 5-15 1-6 3-4 g 5-8 0-1 2-4 g 4-10 1-3 3-4 8-13 2-3 7-8	f 7:15 3:6 0:3 6:5-11 c 0:2 0:0 0:2 2:1:3 g 5:15 1:6 3:4 4:4:8 g 5:8 0:1 2:4 1:1:2 g 4:10 1:3 3:4 1:2:3 8:13 2:3 7:8 1:3:4	f 7-15 3-6 0-3 6-5-11 4 c 0-2 0-0 0-2 2-1-3 1 g 5-15 1-6 3-4 4-4-8 2 g 5-8 0-1 2-4 1-1-2 3 g 4-10 1-3 3-4 1-2-3 3 8-13 2-3 7-8 1-3-4 1	$ \begin{array}{cccccccccccccccccccccccccccccccccccc$				

FG (1st Half: 13-34 38.2%; 2nd Half: 17-33 51.5%) 3FG (1st Half: 4-12 33.3%2nd Half: 4-10 40.0% FT (1st Half: 5-10 50.0%2nd Half: 10-15 66.7%)

OFFICIALS: Jeff Clark, Pat Adams, Tommy Morrissey

TECHNICAL FOULS: None

SCORE BY PERIODS 1ST 2ND TOTAL Boston College 43 39 35 48 83 Duke

Mucius 0guama Williamson

Whitt

Johnson Adams

Wilkins

Totals

Pct.

DUKE

Williams

Steward Roach

Goldwire

Moore Jr. Brakefield Raker Coleman III TFAM

Totals

Wake Forest

Duke

Pct.

Hurt

WAKE FOREST [21] DUKE ATTENDANCE: 0

CAMERON INDOOR STADIUM/DURHAM, N.C.

0-2-0-0-5-

3 6-20 18-21 30.0 85.7

0-0

31-61 9-27 8-10 50.8 33.3 80.0

OFFICIALS: Jamie Luckie, Clarence Armstrong, Mark Schnur

FG (1st Half: 15-28 53.6%: 2nd Half: 16-33 48.5%)

3FG (1st Half: 4-11 36.4%; 2nd Half: 5-16 31.3%) FT (1st Half: 3-3 100%; 2nd Half: 5-7 71.4%)

SCORE BY PERIODS 1ST 2ND TOTAL

37 42 79

TECHNICAL FOULS: Wake-Mucius

22-48

FG (1st Half: 10-21 47.6%; 2nd Half: 12-27 44.4%)

3FG (1st Half: 4-10 40 0%: 2nd Half: 2-10 20 0%)

FT (1st Half: 9-10 90.0%2nd Half: 9-11 81.8%)

10-15

6-10

g

68

• 79

A TO B S Min 2 3 0 3 31 0 3 0 0 4 2 1 2 0 39 4 2 0 0 36

0

8 17-25 16 68 8 15 2 7 200

PF TP

15-20-35 16 79 17 14 4 10 200

4-2-6

[20] DUKE [19] VIRGINIA TECH • 74

Rohe PF TP A TO R S Min

ATTENDANCE: 250

CASSELL COLISEUM/BLACKSBURG, VA.

Pct.		40.0	27.6	73.3	DR: 3.2	20	01	Ш	12	2	О	200
Totals		24-60	8-29	11-15	9-24-33	20	67	11	12	5	6	200
TEAM		0 0	0 0	0 0	3-1-4	-	-	-	1	-	-	- 0
Buckmire		0-0	0-0	0-0	0-0-0	0	0	0	0	0	0	0+
Williams		0 - 1	0 - 0	0 - 0	0-0-0	0	0	0	0	0	0	2
Baker		0 - 0	0 - 0	0 - 0	0 - 2 - 2	- 1	0	- 1	0	3	0	13
Johnson		1 - 1	0 - 0	0 - 0	0-0-0	- 1	2	- 1	0	0	0	4
Moore Jr.		2 - 6	0 - 2	0 - 1	3 - 2 - 5	2	4	0	0	0	0	15
Goldwire	g	0 - 5	0 - 2	1 - 2	1 - 2 - 3	4	1	6	3	0	4	32
Roach	g	6 - 14	2 - 7	8 - 8	1 - 1 - 2	4	22	1	3	0	0	34
Steward	g	5 - 13	2 - 8	2 - 2	1 - 2 - 3	2	14	2	2	0	1	35
Hurt	f	8 - 16	4 - 8	0 - 2	0 - 11 - 11	3	20	0	2	2	1	38
Brakefield	f	2 - 4	0 - 2	0 - 0	0 - 3 - 3	3	4	0	- 1	0	0	27
DUKE		FG	3FG	FT	Rebs	PF	ΤP	Α	TO	В	S	Min

FG (1st Half: 12-26 46.2%; 2nd Half: 12-34 35.3%) 3FG (1st Half: 4-11 36 4%: 2nd Half: 4-18 22 2%) FT (1st Half: 6-9 66.7%; 2nd Half: 5-6 83.3%)

SEC ET

VIRGINIA TECH FG

VIRGINIA	СП	ΓU	эги	ГΙ	uenz	ГГ	IF	Α	10	D	J	IVIIII
Aluma	f	7 - 15	0 - 2	3 - 4	1 - 6 - 7	1	17	1	0	1	-1	35
Mutts	f	4 - 5	1-1	0 - 3	0-5-5	3	9	3	2	0	0	30
Bede	g	1 - 2	0 - 1	0 - 0	0 - 1 - 1	3	2	- 1	- 1	2	0	19
Alleyne	g	2 - 7	1 - 2	2 - 2	0 - 2 - 2	2	7	2	0	1	0	26
Radford	g	7 - 12	0 - 0	4 - 7	4 - 8 -12	3	18	5	3	1	0	33
Cattoor		2 - 4	1 - 2	0 - 0	0 - 1 - 1	- 1	5	3	- 1	0	- 1	24
N'Guessan		1 - 1	0 - 0	0 - 0	0 - 3 - 3	- 1	2	0	- 1	0	0	11
Maddox		0 - 1	0 - 1	0 - 0	0-0-0	0	0	0	0	0	0	2
Cone		4 - 9	3 - 5	3 - 3	0 - 1 - 1	2	14	- 1	2	0	- 1	20
TEAM					1 - 1 - 2							
Totals		28-56	6-14	12-19	6-28-34	16	74	16	10	5	3	200
Pct.		50.0	42.9	63.2	DR: 3							

FG (1st Half: 19-30 63.3%: 2nd Half: 9-26 34.6%) **3FG** (1st Half: 4-7 57.1%; 2nd Half: 2-7 28.6%) FT (1st Half: 4-5 80.0%; 2nd Half: 8-14 57.1%)

OFFICIALS: Jeffrey Anderson, Tim Clougherty, Tony Henderson TECHNICAL FOULS: Duke-Roach; Virginia Tech-Radford

SCORE BY PERIODS 1ST 2ND TOTAL Virginia Tech 46 28 74

q

DUKE **PITTSBURGH**

73 • 79

Rehs PF TP A TO B S Min

ATTENDANCE: 500 מם מסודים בשותם למידים באידים למודים מודים בא

PEIER	OE	NEV	EMIS	PLEI	ILEK/F	111	19	ВU	Ru	п,	, F	Α.
DUKE		FG	3FG	FT	Rebs	PF	ΤP	Α	TO	В	S	Min
Brakefield	f	0 - 1	0 - 1	0 - 0	0 - 1 - 1	2	0	0	0	0	0	3
Hurt	f	5 - 13	2 - 5	1 - 2	2-4-6	3	13	3	0	0	0	30
Steward	g	2 - 8	2 - 7	0 - 0	0-4-4	0	6	2	2	-1	2	35
Roach	g	5 - 16	0 - 7	1 - 4	3-2-5	5	11	3	4	0	2	38
Goldwire	g	2 - 3	0 - 0	0 - 0	0-0-0	3	4	0	0	0	0	9
Moore Jr.		5 - 10	3 - 6	2 - 3	0-44	2	15	2	0	0	1	31
Johnson		8 - 14	1-1	7 - 10	5 - 10-15	5	24	7	0	4	2	33
Tape		0 - 3	0 - 0	0 - 0	3-1-4	2	0	- 1	2	0	0	10
Baker		0 - 2	0 - 1	0 - 0	1-2-3	1	0	0	3	0	1	9
Williams		0 - 0	0 - 0	0 - 0	0-0-0	1	0	0	0	0	0	2
TEAM					1 - 0 - 1							
Totals		27-70	8-28	11-19	15-28-43	24	73	18	11	5	8	200
Pct		38.6	28.6	579	DB- 3							

FG (1st Half: 13-35 37.1%; 2nd Half: 14-35 40.0%) 3FG (1st Half: 5-18 27 8%: 2nd Half: 3-10 30 0%) FT (1st Half: 3-6 50.0%; 2nd Half: 8-13 61.5%)

3FG FT

FG

PITTSRIIRGH

Pct.		46.2	35.0	64.9	DR: 5							
Totals		24-52	7-20	24-37	8-34-42	15	79	21	13	7	6	200
TEAM					1 - 2 - 3				1			
Sibande		1 - 2	1 - 2	0 - 0	0-0-0	0	3	1	0	0	0	7
Brown		1 - 3	0 - 0	2 - 2	0-0-0	- 1	4	0	0	2	0	10
Odukale		0 - 1	0 - 0	0 - 4	0-3-3	1	0	3	0	0	0	12
Toney	g	4 - 13	1 - 5	13- 17	3 - 8 - 11	2	22	1	4	0	2	39
Johnson	g	2-9	1 - 3	4 - 5	0-3-3	3	9	11	4	0	1	35
Horton	g	2 - 5	0 - 3	0 - 0	0 - 1 - 1	2	4	4	2	0	- 1	33
Couliba	f	2 - 4	0 - 0	2 - 3	2-5-7	5	6	0	0	0	0	25
Champagnie	f	12-15	4 - 7	3 - 6	2 - 12-14	- 1	31	1	2	5	2	39
IIIIIDOROII		10	010		NCDS			/1	10	D		171111

FG (1st Half: 13-30 43.3%; 2nd Half: 11-22 50.0%) **3FG** (1st Half: 5-13 38.5%; 2nd Half: 2-7 28.6%) FT (1st Half: 12-17 70.6%; 2nd Half: 12-20 60.0%)

OFFICIALS: Brian Dorsey, Pat Driscoll, Brent Hampton TECHNICAL FOULS: None

SCORE BY PERIODS 2ND TOTAL Duke 34 39 36 Pittsburgh 43

DUKE LOUISVILLE

Jan. 23, 2021 ATTENDANCE: 3,219

65

• 70

68

• 75

CLEMSON DUKE

53 • 79

KFC YUM! CENTER/LOUISVILLE, KY.

Pct.		46.3	32.0	77.8	DR: 0							
Totals		25-54	8-25	7-9	6-20-26	23	65	7	15	1	4	200
TEAM					0-1-1							
Coleman III		0 - 0	0 - 0	0 - 0	0-0-0	1	0	0	0	0	0	5
Goldwire		2 - 5	1 - 3	0 - 0	1 - 0 - 1	2	5	- 1	0	0	2	27
Baker		1 - 5	1 - 4	0 - 0	0-2-2	1	3	1	0	0	1	17
Tape		0 - 0	0 - 0	0 - 0	0-0-0	0	0	0	0	0	0	1
Brakefield		1 - 2	0 - 0	0 - 0	0-0-0	0	2	0	0	0	0	5
Roach	g	0 - 3	0 - 2	0 - 0	1 - 3 - 4	4	0	2	2	0	0	26
Steward	g	4 - 8	1 - 4	4 - 4	0-2-2	3	13	0	2	1	-1	29
Hurt	f	9 - 13	4 - 5	2 - 3	2-6-8	5	24	0	3	0	0	35
Johnson	f	4 - 8	0 - 2	1 - 2	1 - 3 - 4	4	9	0	6	0	0	21
Moore Jr.	f	4 - 10	1 - 5	0 - 0	1 - 3 - 4	3	9	3	2	0	0	34
DUKE		FG	3FG	FT	Rebs	PF	ΤP	Α	TΟ	В	S	Min

FG (1st Half: 13-28 46.4%; 2nd Half: 12-26 46.2%) **3FG** (1st Half: 5-13 38.5%; 2nd Half: 3-12 25.0%) **FT** (1st Half: 2-4 50.0%; 2nd Half: 5-5 100%)

LOUISVILLE		FG	3FG	FT	Rebs	PF	ΤP	Α	TO	В	S	Min
Slazinski	f	1 - 3	1 - 3	1 - 2	0-0-0	3	4	0	0	0	1	19
Davis	f	4 - 7	1 - 3	2 - 3	0-2-2	3	11	2	5	0	-1	31
Withers	f	5-6	0 - 0	3 - 5	3 - 4 - 7	3	13	0	3	0	0	27
Jones	g	6 - 15	1 - 2	11 - 12	0-3-3	- 1	24	5	3	0	2	40
Johnson	g	4 - 13	3 - 8	1 - 2	3-5-8	3	12	5	2	1	2	40
Williamson		3 - 5	0 - 0	0 - 0	1-6-7	1	6	0	0	0	0	21
Traynor		0 - 1	0 - 0	0 - 0	0-4-4	0	0	0	0	1	0	13
Minlend		0 - 0	0 - 0	0 - 0	2-0-2	- 1	0	0	0	0	0	9
TEAM					0 - 1 - 1							
Totals		23-50	6-16	18-24	9-25-34	15	70	12	13	2	6	200
Pct.		46.0	37.5	75.0	DR: 4							

FG (1st Half: 13-27 48.1%; 2nd Half: 10-23 43.5%) 3FG (1st Half: 5-13 38.5%: 2nd Half: 1-3 33.3%) FT (1st Half: 5-7 71.4%; 2nd Half: 13-17 76.5%)

OFFICIALS: Ron Groover, Ted Valentine, John Gaffney TECHNICAL FOULS: None

SCORE BY PERIODS 1ST 2ND TOTAL 32 34 Louisville 36 70

Jan. 26, 2021 ATTENDANCE: 0

DUKE

CAMERON INDOOR STADIUM/DURHAM, N.C.

GEORGIA TECH

Pct.		43.8	33.3	80.0	DR: 0							
Totals		28-64	8-24	4-5	5-23-28	17	68	15	11	5	8	200
TEAM					1 - 0 -1							
Moore		3 - 7	2-6	1 - 2	0-2-2	- 1	9	0	1	2	0	28
Sturdivant		1 - 3	0 - 0	0 - 0	0 - 1 - 1	2	2	2	0	0	0	10
Alvarado	g	10-15	3 - 5	3 - 3	1-3-4	2	26	5	3	0	3	40
Parham	g	2 - 4	2 - 4	0 - 0	0 - 1 - 1	4	6	0	0	0	0	25
Devoe	g	2-9	0 - 3	0 - 0	0-3-3	2	4	1	2	0	-1	23
Wright	f	6 - 17	0 - 2	0 - 0	2 - 12-14	4	12	6	1	3	- 1	40
Usher	f	4-9	1 - 4	0 - 0	1-1-2	2	9	- 1	4	0	3	34
GEORGIA TE	.CH	FG	3FG	ŀΙ	Kebs	Ρŀ	IΡ	Α	10	В	5	MIN

FG (1st Half: 10-31 32.3%; 2nd Half: 18-33 54.5%) 3FG (1st Half: 3-13 23.1%: 2nd Half: 5-11 45.5%) FT (1st Half: 2-3 66.7%; 2nd Half: 2-2 100%)

DUKE		FG	3FG	FT	Rebs	PF	ΤP	Α	TO	В	S	Min
Moore Jr.	f	1 - 5	0 - 0	2 - 2	1-4-5	3	4	3	4	0	0	29
Johnson	f	7 - 11	0 - 1	4-6	0-6-6	2	18	2	3	2	3	24
Hurt	f	6 - 11	1 - 4	4-6	2-6-8	0	17	1	2	0	0	38
Steward	g	5 - 12	3-6	6-6	1-4-5	-1	19	3	0	1	-1	38
Roach	g	0 - 3	0 - 3	0 - 0	0 - 1 - 1	3	0	0	2	0	- 1	16
Brakefield		0 - 1	0 - 0	0 - 0	1-1-2	0	0	0	0	0	0	2
Baker		0 - 2	0 - 1	0 - 0	0-0-0	0	0	0	1	0	0	2
Goldwire		4 - 7	1-1	2 - 2	1-3-4	- 1	- 11	7	1	0	2	35
Williams		3 - 6	0 - 0	0 - 0	3-3-6	0	6	0	0	0	1	13
Coleman III		0 - 0	0 - 0	0 - 0	0 - 1 - 1	0	0	0	0	0	0	3
TEAM					2-3-5				1			
Totals		26-58	5-16	18-22	11-32-43	10	75	16	14	3	8	200
Pct		44 8	31.3	81.8	DR· 2							

FG (1st Half: 13-33 39.4%; 2nd Half: 13-25 52.0%) 3FG (1st Half: 3-9 33.3%; 2nd Half: 2-7 28.6%) FT (1st Half: 4-4 100%; 2nd Half: 14-18 77.8%)

OFFICIALS: Doug Shows, Keith Kimble, Kip Kissinger

SCORE BY PERIODS 1ST 2ND TOTAL Georgia Tech 25 33 43 68 42 75

Jan. 30, 2021 ATTENDANCE: 0

CAMERON INDOOR STADIUM/DURHAM, N.C.

CLEMSON		FG	3FG	FT	Rebs	PF	ΤP	Α	TO	В	S	Min
Tyson	f	0 - 0	0 - 0	0 - 0	0-2-2	- 1	0	0	1	0	0	8
Simms	f	7 - 13	1 - 2	4-5	3-3-6	4	19	4	2	0	2	27
Trapp	g	1 - 2	0 - 0	0 - 0	0-4-4	- 1	2	3	0	-1	0	25
Dawes	g	2 - 6	2 - 5	0 - 0	0-0-0	0	6	0	2	0	-1	27
Newman III	g	1 - 7	0 - 1	0 - 0	0-2-2	0	2	0	- 1	0	0	12
Baehre		0 - 2	0 - 1	0 - 0	0 - 1 - 1	3	0	0	2	1	0	14
Hunter		4 - 8	1 - 1	0 - 0	1-1-2	0	9	2	1	0	1	18
Honor		1 - 9	1 - 7	0 - 0	0 - 1 - 1	2	3	2	1	0	1	23
Prosper		3 - 7	0 - 2	0 - 2	5-4-9	2	6	- 1	- 1	0	0	22
Hemenway		1 - 1	0 - 0	2 - 2	0-2-2	0	4	0	- 1	0	0	16
Hall		0 - 2	0 - 2	2 - 2	1 - 1 - 2	3	2	- 1	1	0	0	8
TEAM					1 - 2 - 3							
Totals		20-57	5-21	8 - 11	11-23-34	16	53	13	13	2	5	200
Pct.		35.1	23.8	72.7	DR: 1.1							

FG (1st Half: 8-27 29 6%: 2nd Half: 12-30 40 0%) 3FG (1st Half: 3-12 25.0%; 2nd Half: 2-9 22.2%) FT (1st Half: 3-4 75.0%: 2nd Half: 5-7 71.4%)

DUKE		FG	3FG	FT	Rebs	PF	ΤP	Α	TO	В	S	Mir
Moore Jr.	f	4 - 13	3 - 9	0 - 0	1 - 3 - 4	3	11	1	1	0	2	25
Johnson	f	3 - 7	0 - 0	3 - 4	3-5-8	0	9	5	1	0	2	28
Hurt	f	4 - 7	1 - 4	4 - 4	1-3-4	3	13	3	2	0	0	29
Steward	g	4 - 7	2 - 4	1 - 2	0-2-2	3	- 11	3	4	0	1	22
Goldwire	g	2 - 6	0 - 3	0 - 0	1-5-6	0	4	5	0	0	2	34
Roach		4 - 7	2 - 5	2 - 2	1 - 2 - 3	2	12	3	- 1	0	0	24
Brakefield		0 - 0	0 - 0	0 - 0	1 - 0 - 1	0	0	0	0	0	0	4
Tape		0 - 0	0 - 0	0 - 0	0 - 1 - 1	-1	0	0	0	0	0	3
Baker		2 - 6	2 - 5	0 - 0	0 - 1 - 1	- 1	6	0	0	0	0	14
Williams		4-6	0 - 0	3 - 5	2-3-5	0	- 11	0	0	2	0	14
Coleman III		0 - 1	0 - 0	0 - 0	1 - 0 - 1	0	0	0	0	0	0	2
Buckmire		1-1	0 - 0	0 - 0	1 - 0 - 1	0	2	0	0	0	0	
TEAM					0-3-3							
Totals		28-61	10-30	13-17	12-28-40	13	79	20	9	2	7	200
Pct.		45.9	33.3	76.5	DR: 1							

FG (1st Half: 14-31 45.2%; 2nd Half: 14-30 46.7%) 3FG (1st Half: 5-15 33.3%; 2nd Half: 5-15 33.3%) FT (1st Half: 8-11 72.7%; 2nd Half: 5-6 83.3%)

OFFICIALS: Brian Dorsey, Tim Clougherty, A.J. Desai TECHNICAL FOULS: None

SCORE BY PERIODS 1ST 2ND TOTAL 22 41 31 38 Duke

DUKE MIAMI 75

• 77

DUKE

• 91 87

DUKE

ATTENDANCE: 0

DUKE		FG	3FG	FT	Rebs	PF	TP	Α	TO	В	S	Min
Moore Jr.	f	7 - 9	1-1	3 - 3	3-3-6	3	18	3	2	0	1	35
Johnson	f	6 - 12	0 - 1	1-1	2-5-7	2	13	2	4	0	1	26
Hurt	f	7 - 15	1-6	6-7	0-3-3	3	21	0	- 1	1	0	38
Steward	g	5 - 13	2 - 5	2 - 2	3-3-6	1	14	0	- 1	1	0	34
Goldwire	g	2 - 10	1 - 4	0 - 0	2-2-4	2	5	- 1	3	0	2	35
Roach		1 - 3	0 - 1	0 - 0	0-0-0	0	2	0	- 1	0	1	14
Baker		0 - 0	0 - 0	0 - 0	0-0-0	0	0	0	0	0	0	2
Williams		1 - 1	0 - 0	0 - 0	0-3-3	2	2	2	- 1	4	1	16
TEAM					2-1-3							
Totals		29-63	5-18	12-13	12-20-32	13	75	8	13	6	6	200
Pct.		46.0	27.8	92.3	DR: 1							

WATSCO CENTER / CORAL GABLES, FLA.

FG (1st Half: 14-29 48.3%; 2nd Half: 15-34 44.1%) 3FG (1st Half: 1-8 12.5%; 2nd Half: 4-10 40.0%) FT (1st Half: 6-7 85.7%; 2nd Half: 6-6 100%)

MIAMI		FG	3FG	FT	Rebs	PF	ΤP	Α	T0	В	S	Min
Walker	f	6-9	1 - 2	3 - 4	0-3-3	3	16	2	3	1	2	29
Wong	g	6 - 10	1 - 1	3 - 4	1 - 2 - 3	0	16	3	3	2	- 1	39
Olaniyi	g	8 - 10	3 - 5	2 - 5	1-6-7	3	21	0	2	0	3	32
Beverly	g	4 - 10	0 - 1	0 - 0	0 - 4 - 4	0	8	2	- 1	0	2	24
McGusty	g	2 - 12	2 - 3	0 - 0	1-2-3	2	6	2	3	0	-1	38
Brooks		2 - 4	0 - 1	0 - 0	3 - 1 - 4	2	4	3	- 1	2	0	25
Gak		3 - 4	0 - 0	0 - 0	2-2-4	1	6	2	- 1	0	0	13
TEAM					3 - 2 - 5							
Totals		31-59	7 - 13	8-13	11-22-33	11	77	14	14	5	9	200
Pct.		52.5	53.8	61.5	DR: 2							

FG (1st Half: 14-31 45.2%: 2nd Half: 17-28 60.7%) 3FG (1st Half: 2-7 28.6%; 2nd Half: 5-6 83.3%) FT (1st Half: 3-3 100%: 2nd Half: 5-10 50.0%)

OFFICIALS: Jeffrey Anderson, Mike Stephens, Brent Hampton TECHNICAL FOULS: None

SCORE BY PERIODS 1ST 2ND TOTAL 35 75 77 Miami (FI) 33 44

NORTH CAROLINA

ATTENDANCE: 0 CAMERON INDOOR STADIUM/DURHAM, N.C.

	FG	3FG	FT	Rebs	PF	TP	Α	ТО	В	S	Min
f	6 - 12	0 - 0	4 - 7	2-4-6	2	16	1	1	1	2	25
f	5 - 9	0 - 0	2 - 4	1-5-6	- 1	12	4	2	1	2	35
g	4 - 4	1-1	3 - 4	1 - 2 - 3	4	12	4	1	0	1	24
g	9 - 16	4 - 5	3 - 3	0-2-2	- 1	25	7	5	0	- 1	30
g	4 - 4	4 - 4	0 - 0	0 - 2 - 2	- 1	12	1	1	0	1	24
	0 - 2	0 - 0	0 - 0	2-0-2	2	0	1	1	0	2	15
	1 - 4	1 - 2	0 - 0	0 - 1 - 1	- 1	3	0	2	-1	0	13
	0 - 5	0 - 3	0 - 0	0 - 2 - 2	0	0	2	0	0	0	14
	5 - 5	0 - 0	1 - 4	4-5-9	- 1	11	0	3	0	1	17
	0 - 3	0 - 0	0 - 0	1-1-2	0	0	0	0	0	0	3
				3 - 0 -3							
	34-64	10-15	13-22	14- 24-38	13	91	20	16	3	10	200
	53.1	66.7	59.1	DR: 4							
	g	f 6-12 f 5-9 g 4-4 g 9-16 g 4-4 0-2 1-4 0-5 5-5 0-3	$\begin{array}{cccccccccccccccccccccccccccccccccccc$	f 6-12 0-0 4-7 f 5-9 0-0 2-4 g 4-4 1-1 3-4 g 9-16 4-5 3-3 g 4-4 4-4 0-0 0-2 0-0 0-0 1-4 1-2 0-0 0-5 0-3 0-0 5-5 0-0 1-4 0-3 0-0	$ \begin{array}{cccccccccccccccccccccccccccccccccccc$	$ \begin{array}{c ccccccccccccccccccccccccccccccccccc$	$ \begin{array}{cccccccccccccccccccccccccccccccccccc$				

FG (1st Half: 16-31 51.6%; 2nd Half: 18-33 54.5%) 3FG (1st Half: 6-9 667%: 2nd Half: 4-6 667%) FT (1st Half: 3-6 50.0%; 2nd Half: 10-16 62.5%)

Pct.		53.7	44.0	57.1	DR: 0							
Totals		36-67	11-25	4-7	10-21-31	18	87	23	15	7	10	200
TEAM					2-1-3							
Coleman III		2 - 2	0 - 0	0 - 2	1 - 1 - 2	1	4	2	0	1	0	13
Goldwire		2 - 3	1-1	2 - 2	0-2-2	2	7	4	2	0	4	25
Baker		4 - 8	3 - 7	0 - 0	0 - 1 - 1	0	11	- 1	2	1	0	18
Brakefield		0 - 1	0 - 1	0 - 0	0-0-0	- 1	0	0	1	0	0	4
Johnson		6 - 12	2 - 2	0 - 0	2-3-5	3	14	5	2	1	1	25
Roach	g	7 - 14	2-6	0 - 0	0-0-0	- 1	16	5	2	0	3	28
Steward	g	5 - 10	1 - 1	0 - 0	0-2-2	2	11	2	3	1	1	23
Williams	С	1 - 2	0 - 0	0 - 0	4-4-8	- 1	2	0	1	3	0	14
Hurt	f	3 - 6	1 - 4	0 - 0	0 - 3 - 3	5	7	0	0	0	0	21
Moore Jr.	f	6-9	1 - 3	2 - 3	1 - 4 - 5	2	15	4	2	0	1	29
DUKE		FG	3FG	H	Rebs	Ρŀ	IΡ	Α	10	В	S	Mın

FG (1st Half: 15-32 46 9%: 2nd Half: 21-35 60 0%) **3FG** (1st Half: 5-12 41.7%; 2nd Half: 6-13 46.2%) FT (1st Half: 4-5 80.0%; 2nd Half: 0-2 0.0%)

OFFICIALS: Roger Ayers, Ted Valentine, Mike Roberts TECHNICAL FOULS: None

SCORE BY PERIODS North Carolina 41 50 39 48 87

NOTRE DAME ATTENDANCE: 0

• 93 89

CAMERON INDOOR STADIUM/DURHAM, N.C.

NOTRE DAM	E	FG	3FG	FT	Rebs	PF	ΤP	Α	TO	В	S	Min
Durham	f	6-6	0 - 0	1 - 2	2-3-5	2	13	0	0	3	0	26
Laszewski	f	3 - 4	1 - 1	4 - 4	2-0-2	3	11	1	0	0	0	29
Hubb	g	5 - 12	3 - 6	2 - 2	0-3-3	2	15	8	4	0	0	36
Ryan	g	10-16	4 - 7	4 - 5	0-2-2	- 1	28	- 1	2	1	3	37
Goodwin	g	3 - 10	2 - 7	4 - 4	1-6-7	2	12	0	- 1	0	- 1	36
Wertz		3 - 7	1 - 3	0 - 0	0-5-5	2	7	6	0	0	0	23
Djogo		2 - 3	0 - 1	3 - 3	1-1-2	2	7	0	0	0	-1	13
TEAM					0 - 1 - 1							
Totals		32-58	11-25	18-20	6 - 21-27	14	93	16	7	4	5	200
Pct.		55.2	44.0	90.0	DR: 0							

FG (1st Half: 16-30 53.3%; 2nd Half: 16-28 57.1%) 3FG (1st Half: 4-11 36.4%; 2nd Half: 7-14 50.0%) FT (1st Half: 9-9 100%; 2nd Half: 9-11 81.8%)

DOVE		ru	316	ΓI	Kebs	Pr	IΡ	Α	10	D	3	IVIIII
Moore Jr.	f	9 - 16	2 - 5	4 - 4	3 - 7 -10	1	24	3	0	1	0	35
Hurt	f	5 - 10	1 - 4	2 - 2	1-3-4	4	13	3	2	0	1	32
Williams	С	4 - 7	0 - 0	0 - 1	1 - 3 - 4	2	8	- 1	0	2	0	18
Steward	g	4 - 8	2 - 4	0 - 0	1 - 2 - 3	- 1	10	3	4	0	1	22
Roach	g	7 - 12	2 - 4	0 - 0	0-2-2	4	16	2	- 1	0	2	37
Johnson		3 - 6	2 - 2	0 - 0	0-0-0	2	8	0	3	1	-1	15
Baker		1 - 5	1 - 3	0 - 0	0-0-0	3	3	0	0	0	0	16
Goldwire		2 - 4	0 - 0	0 - 0	1 - 4 - 5	2	4	4	- 1	0	2	21
Coleman III		1-1	0 - 0	1-1	2-0-2	0	3	0	- 1	0	0	4
TEAM					4-1-5							
Totals		36-69	10-22	7 - 8	13-22-35	19	89	16	12	4	7	200
Pct.		52.2	45.5	87.5	DR: 0							

FG (1st Half: 18-32 56.3%; 2nd Half: 18-37 48.6%) 3FG (1st Half: 7-11 63.6%; 2nd Half: 3-11 27.3%) FT (1st Half: 7-7 100%; 2nd Half: 0-1 0.0%)

OFFICIALS: Lee Cassell, Kipp Kissinger, Earl Walton TECHNICAL FOULS: None

SCORE BY PERIODS 1ST 2ND TOTAL Notre Dame 45 48 39 93 50 89 Duke

> FG 3FG

9-15 5-15 0-1

FG (1st Half: 15-25 60.0%: 2nd Half: 11-27 40.7%)

3FG (1st Half: 3-5 60.0%; 2nd Half: 2-6 33.3%) FT (1st Half: 3-5 60.0%; 2nd Half: 5-5 100%)

0-0

5-10

5-8

51.0 39.1

FG (1st Half: 14-25 56 0%: 2nd Half: 12-26 46 2%)

3FG (1st Half: 7-12 58.3%; 2nd Half: 2-11 18.2%)

0-1 0-0 0-0

3-8 0-0 1-3 0-0 0-0 0-0

0-1 5-8 0-0 1-5 2-5 1-3

0-0

0-1 0-0

DUKE

Moore Jr

Williams

Steward

Brakefield

Goldwire

TEAM

Totals

NC STATE

Coleman III

Roach

DUKE NC STATE

Feb. 13, 2021 ATTENDANCE: 25

0-0 3-4 2-3 0-0 0-2 0-0 3-5

0-0 0-0 0-0

3FG

48.0 50.0 70.6

FG (1st Half: 13-25 52.0%; 2nd Half: 11-25 44.0%) 3FG (1st Half: 5-8 62.5%; 2nd Half: 4-10 40.0%)

FT (1st Half: 8-11 72.7%; 2nd Half: 4-6 66.7%)

FG

PNC ARENA/RALEIGH. N.C.

Rebs PF TP

0 - 2 - 2 1 - 2 - 3 3 - 2 - 5 1 - 1 - 2 0 - 3 - 3

24-50 9-18 12-17 10-19-29 14 69 17 14 6 11 200

DR: 2

Rehs

· 69

A TO B S Min

 Rebs
 PF
 TP
 A
 TO
 B
 S

 0 - 2 - 2
 3
 5
 6
 2
 0
 3

 1 - 2 - 3
 2
 24
 0
 0
 1
 2

 3 - 2 - 5
 2
 13
 2
 5
 5
 1

 1 - 1 - 2
 0
 12
 3
 1
 0
 1
 0

 0 - 3 - 3
 4
 2
 2
 2
 0
 0
 0
 0
 0
 0
 0
 0
 0
 0
 0
 0
 0
 0
 0
 0
 0
 0
 0
 0
 0
 0
 0
 0
 0
 0
 0
 0
 0
 0
 0
 0
 0
 0
 0
 0
 0
 0
 0
 0
 0
 0
 0
 0
 0
 0
 0
 0
 0
 0
 0
 0
 0
 0
 0
 0
 0
 0
 <t

53

DUKE **WAKE FOREST**

Feb. 17, 2021 ATTENDANCE: 102

Feb. 20, 2021 ATTENDANCE: 0

VIRGINIA

Beekman

Murphy III

Clark

McKoy

Morsel

TEAM

Pct.

DUKE

Moore Jr.

Williams

Steward

Roach

Baker

TFAM

Totals

Goldwire

Coleman III

· 84

ЯΠ

[7] VIRGINIA DUKE

CAMERON INDOOR STADIUM/DURHAM. N.C.

2-2 2-2 3-3 0-0 0-0

Rebs PF TP

26-52 5-11 8-10 9-23-32 12 65 11 13 4 6 200 50.0 45.5 80.0 DR: 1

Rebs PF TP

0-0-0

0-5-5

0-3-3 2-0-2 2-1-3

DR: 2

26-51 9-23 5-9 4-18-22 14 66 16 10 7 7 200 51.0 39.1 55.6 NB-2

0-0 0-5-5 1-1 0-4-4 0-0 0-0-0 4-7 0-0-0

4-7 0-0 0-1 0-0

65 • 66

A TO B

2

A TO 7 1

1 0

38

20

36

26 2

DUKE		FG	3FG	FT	Rebs	PF	ΤP	Α	TO	В	S	Min
Moore Jr.	f	5 - 9	1 - 3	0 - 0	1 - 3 - 4	2	11	2	4	1	0	24
Hurt	f	8-9	3 - 4	3 - 6	0-4-4	2	22	2	0	0	1	31
Williams	С	3 - 5	0 - 0	3 - 4	2-5-7	3	9	- 1	- 1	2	0	19
Steward	g	7 - 12	1 - 4	1-1	4-3-7	1	16	3	0	0	2	30
Roach	g	1 - 6	0 - 2	0 - 0	1-3-4	1	2	- 1	0	0	0	28
Brakefield		3 - 5	1 - 2	0 - 1	0-5-5	3	7	4	0	1	0	16
Таре		0 - 0	0 - 0	0 - 1	0-0-0	1	0	0	0	0	0	2
Baker		4 - 7	4 - 7	0 - 0	0-0-0	1	12	0	0	0	0	17
Goldwire		2-6	1 - 3	0 - 0	2-1-3	1	5	4	- 1	0	2	27
Coleman III		0 - 2	0 - 0	0 - 0	0 - 1 - 1	0	0	0	0	0	0	6
TEAM					1-1-2							
Totals		33-61	11-25	7-13	11-26-37	15	84	17	6	4	5	200
Pct.		54.1	44.0	53.8	DR: 3							

FG (1st Half: 17-30 56.7%; 2nd Half: 16-31 51.6%) 3FG (1st Half: 6-12 50.0%: 2nd Half: 5-13 38.5%) FT (1st Half: 5-9 55.6%; 2nd Half: 2-4 50.0%)

WAKE FORE	ST	FG	3FG	FT	Rebs	PF	ΤP	Α	TO	В	S	Min
Mucius	f	3 - 6	1 - 3	1 - 2	1-5-6	3	8	1	2	1	0	26
Oguama	f	5 - 7	0 - 0	4 - 4	2-1-3	2	14	0	0	1	0	17
Williamson	g	5 - 10	2 - 3	0 - 0	0 - 1 - 1	0	12	- 1	2	0	- 1	34
DuBose	g	3 - 9	1 - 5	3 - 6	1 - 7 - 8	4	10	- 1	- 1	0	0	24
Whitt	g	1 - 6	1 - 4	0 - 0	1 - 0 - 1	4	3	2	1	0	0	29
Neath		0 - 2	0 - 2	2 - 2	0-2-2	0	2	2	0	-1	0	18
Johnson		0 - 3	0 - 2	0 - 0	0-0-0	0	0	0	0	1	0	10
Antonio		1 - 3	1 - 3	2 - 2	1 - 2 - 3	2	5	0	1	0	0	15
Massoud		2 - 5	1 - 3	0 - 0	1-1-2	0	5	- 1	2	0	0	16
Okpomo		0 - 0	0 - 0	1 - 2	0 - 1 - 1	0	1	0	0	1	0	11
TEAM					1 - 0 -1							
Totals		20-51	7-25	13-18	8-20-28	15	60	8	9	5	-1	200
Pct		39.2	28 N	72 2	DR- 2							

FG (1st Half: 9-25 36.0%; 2nd Half: 11-26 42.3%) 3FG (1st Half: 4-11 36.4%: 2nd Half: 3-14 21.4%) FT (1st Half: 4-5 80.0%; 2nd Half: 9-13 69.2%)

OFFICIALS: Brian O'Connell, Tony Henderson, Matt Potter TECHNICAL FOULS: Wake Forest-TEAM 2.

SCORE BY PERIODS 1ST 2ND TOTAL 45 39 Wake Forest 34 60 26

LJVM COLISEUM/WINSTON-SALEM. N.C.

WAKE FORES	T	FG	3FG	FT	Rebs	PF	ΤP	Α	TO	В	S	Min	
Mucius	f	3 - 6	1 - 3	1 - 2	1-5-6	3	8	- 1	2	1	0	26	
0guama	f	5 - 7	0 - 0	4 - 4	2-1-3	2	14	0	0	1	0	17	
Williamson	g	5 - 10	2 - 3	0 - 0	0 - 1 - 1	0	12	1	2	0	-1	34	
DuBose	g	3 - 9	1 - 5	3 - 6	1 - 7 - 8	4	10	1	1	0	0	24	
Whitt	g	1 - 6	1 - 4	0 - 0	1 - 0 - 1	4	3	2	1	0	0	29	
Neath		0 - 2	0 - 2	2 - 2	0-2-2	0	2	2	0	1	0	18	
Johnson		0 - 3	0 - 2	0 - 0	0-0-0	0	0	0	0	1	0	10	
Antonio		1 - 3	1 - 3	2 - 2	1 - 2 - 3	2	5	0	1	0	0	15	
Massoud		2 - 5	1 - 3	0 - 0	1 - 1 - 2	0	5	1	2	0	0	16	
Okpomo		0 - 0	0 - 0	1 - 2	0 - 1 - 1	0	1	0	0	1	0	11	
TEAM					1 - 0 -1								
Totals		20-51	7-25	13-18	8-20-28	15	60	8	9	5	1	200	
Pct		39.2	28.0	72 2	DR· 2								

FT (1st Half: 4-4 100%: 2nd Half: 1-5 20 0%)

OFFICIALS: Ted Valentine, James Breeding, A.J. Desai TECHNICAL FOULS: None

SCORE BY PERIODS 1ST 2ND TOTAL Virginia 36 65 39 27 66

PF TP A TO B S Min
5 3 11 0 2 0 2 35
5 4 11 1 2 0 1 33
7 1 8 0 2 4 2 36
2 2 13 1 2 1 3 24
1 0 4 4 2 0 0 25
3 1 0 0 1 0 0 13
2 2 4 1 4 0 1 22
1 0 2 1 3 0 0 12
0 0 0 0 0 0 0 0 0 0
0 0 0 3FG F1 0-0 1-2 1-3 0-0 0-0 0-2 1-2 2-2 0-2 0-0 0-0 0-0 0-1 2-2 0-1 0-1 5-11 0-0 5-11 1-3 2-3-5 Funderburk Hellems 2-5-7 0-2-2 0-1-1 1-2-3 Moore Seabron 0-2-2 Hayes 0-0 0-0 0-0-0

FT

Beverly Gihsor TEAM 2-9 5-9 12-19-31 13 53 8 19 5 9 200 23-51 Totals 45.1 22.2 Pct. DR: 1

FG (1st Half: 9-22 40.9%; 2nd Half: 14-29 48.3%) 3FG (1st Half: 0-2 0.0%: 2nd Half: 2-7.28.6%) FT (1st Half: 3-5 60.0%; 2nd Half: 2-4 50.0%)

OFFICIALS: Ron Groover, John Gaffney, Tommy Morrissey TECHNICAL FOULS: None

SCORE BY PERIODS 1ST 2ND TOTAL 30 32 Duke NC State 39 21 53



SYRACUSE DUKE ATTENDANCE: 0

71 · 85

CAMERON	INDOOR	STADIUM	DURHAM.	N.C.
0111-1111014	11120011	O IIIDI O III,		14.0

SYRACUSE		FG	3FG	FT	Rebs	PF	ΤP	Α	TO	В	S	Min
Guerrier	f	3 - 11	1 - 2	0 - 2	6-2-8	- 1	7	- 1	2	1	-1	25
Dolezaj	f	5 - 8	0 - 0	3 - 4	2-1-3	2	13	- 1	0	1	0	33
Griffin	g	5 - 12	1 - 5	0 - 0	2-6-8	3	11	- 1	3	2	3	32
Girard III	g	0 - 4	0 - 2	0 - 0	0 - 1 - 1	1	0	0	- 1	0	- 1	18
Boeheim	g	8 - 15	5 - 9	0 - 0	1 - 3 - 4	2	21	4	4	0	2	35
Bol Ajak		0 - 1	0 - 0	0 - 0	0-0-0	0	0	0	0	0	-1	7
Richmond		6 - 11	1 - 1	2 - 4	2-3-5	0	15	3	- 1	0	- 1	29
Newton		0 - 1	0 - 1	0 - 0	0-0-0	- 1	0	0	0	0	0	4
Braswell		1 - 6	0 - 4	2 - 2	2 - 2 - 4	0	4	0	0	1	-1	17
TEAM					3 - 1 - 4							
Totals		28-69	8-24	7 - 12	18-19-37	10	71	10	11	5	10	200
Pct.		40.6	33.3	58.3	DR: 3							

FG (1st Half: 14-35 40.0%: 2nd Half: 14-34 41.2%) 3FG (1st Half: 3-9 33.3%; 2nd Half: 5-15 33.3%) FT (1st Half: 3-6 50.0%; 2nd Half: 4-6 66.7%)

DUKE		FG	3FG	FT	Rebs	PΕ	ΤP	Α	TO	В	S	Min
Moore Jr.	f	3 - 9	1 - 4	0 - 0	1 - 3 - 4	1	7	4	- 1	1	0	29
Hurt	f	5 - 11	2 - 5	3 - 5	2-3-5	1	15	5	2	3	2	35
Williams	С	9 - 11	0 - 0	0 - 0	5 - 6 - 11	2	18	0	- 1	2	0	25
Steward	g	8 - 17	4 - 11	1 - 1	1 - 1 - 2	0	21	7	3	2	0	33
Roach	g	5 - 7	4 - 5	0 - 0	0-5-5	3	14	7	3	0	1	34
Brakefield		1 - 2	0 - 0	0 - 0	1 - 0 - 1	- 1	2	0	- 1	0	0	7
Baker		0 - 1	0 - 1	0 - 0	0 - 1 - 1	0	0	0	0	0	0	3
Goldwire		2 - 3	2 - 3	0 - 1	0 - 2 - 2	2	6	4	- 1	0	2	27
Coleman III		1 - 3	0 - 0	0 - 0	2-3-5	2	2	0	- 1	1	0	7
TEAM					2-1-3				- 1			
Totals		34-64	13-29	4-7	14-25-39	12	85	27	14	9	5	200
Pct.		53.1	44.8	57.1	DR: 0							

FG (1st Half: 20-32 62.5%; 2nd Half: 14-32 43.8%) **3FG** (1st Half: 10-18 55.6%; 2nd Half: 3-11 27.3%) **FT** (1st Half: 2-2 100%; 2nd Half: 2-5 40.0%)

OFFICIALS: Doug Shows, Keith Kimble, Kipp Kissinger TECHNICAL FOULS: None

SCORE BY PERIODS 1ST 2ND TOTAL Syracuse Duke 52 33



LOUISVILLE DUKE

ATTENDANCE: 0

· 80 OT 73

CAMERON INDOOR STADIUM/DURHAM, N.C.

LOUISVILLE		FG	3FG	FT	Rebs	PF	ΤP	Α	TO	В	S	Min
Williams	f	2 - 8	1 - 2	0 - 2	3-2-5	1	5	0	2	0	1	19
Williamson	f	5 - 7	0 - 0	4 - 4	2 - 10-12	4	14	3	- 1	0	-1	42
Withers	f	6 - 10	1 - 3	3 - 5	4-5-9	5	16	0	2	1	1	36
Jones	g	9 - 18	1-1	6-8	0-6-6	3	25	4	0	0	2	44
Johnson	g	4 - 11	0 - 3	1 - 2	2-0-2	5	9	3	5	0	-1	31
Slazinski		1-1	1-1	2 - 2	1-1-2	0	5	2	0	0	0	16
Traynor		2 - 4	0 - 0	0 - 0	1-1-2	- 1	4	0	0	0	0	9
Davis		1 - 7	0 - 2	0 - 1	1 - 0 - 1	2	2	0	2	0	0	28
TEAM					1-1-2							
Totals		30-66	4-12	16-24	15-26-41	21	80	12	12	1	6	225
Pct.		45.5	33.3	66.7	DR: 3.1							

FG (1st Half: 16-34 47.1%; 2nd Half: 10-27 37.0%) 3FG (1st Half: 3-9 33.3%: 2nd Half: 0-2 0.0%) FT (1st Half: 1-4 25.0%; 2nd Half: 9-13 69.2%)

250

DUKE		ru	310	r i	Kens	Pr	IP	Α	10	D	3	MIII
Moore Jr.	f	3 - 6	1 - 4	6 - 7	2-7-9	4	13	4	2	0	1	39
Hurt	f	15- 21	2-6	5-6	1-6-7	5	37	0	0	1	-1	43
Williams	С	4 - 8	0 - 0	0 - 1	3-3-6	- 1	8	3	1	3	1	26
Steward	g	2 - 13	1 - 5	3 - 4	0-3-3	- 1	8	3	2	1	2	37
Goldwire	g	0 - 3	0 - 1	1 - 2	0-2-2	3	- 1	6	4	0	1	35
Roach		1 - 5	0 - 4	1 - 2	0-0-0	4	3	- 1	3	0	1	21
Brakefield		1 - 2	0 - 1	1 - 1	0 - 1 - 1	2	3	0	0	0	0	13
Baker		0 - 0	0 - 0	0 - 0	0-2-2	0	0	0	0	0	0	9
Coleman III		0 - 0	0 - 0	0 - 0	0-0-0	0	0	0	0	0	0	2
TEAM					1 - 2 - 3							
Totals		26-58	4 - 21	17-23	7 - 26 - 33	20	73	17	12	5	7	225
Pct.		44.8	19.0	73.9	DR: 4							

Doho

DE TD

A TO R C Min

FG (1st Half: 12-25 48.0%: 2nd Half: 11-25 44.0%) 3FG (1st Half: 1-7 14.3%; 2nd Half: 3-12 25.0%) FT (1st Half: 1-2 50.0%: 2nd Half: 14-18 77.8%)

OFFICIALS: Roger Ayers, Jamie Luckie, Clarence Armstrong TECHNICAL FOULS: None

SCORE BY PERIODS	1ST	2ND	OT	TOTAL
Louisville	36	29	15	80
Duke	26	39	8	73

DUKE **GEORGIA TECH** ATTENDANCE: 1,200

OT · 81

McCAMISH PAVILION/ATLANTA, GA.

0-1 1-5 2-6 0-1 30-68	Baker Goldwire Coleman III TEAM Totals	1 - 5 2 - 6 0 - 1	1 - 4 1 - 3 0 - 0	3 - 3 0 - 0 0 - 0	0-1-1 1-5-6 1-0-1 0-2-2 11-25-36	1 2	6 5 0	1 8 0	0 2 0 1 14	0 0 0	0 0 0	11 32 1 225
1-5	Goldwire Coleman III	1-5	1 - 4	3 - 3	0-1-1 1-5-6 1-0-1	1	5	1 8	0	0	0	
1-5	Goldwire	1-5	1 - 4	3 - 3	0-1-1	1	5	1 8	0	0	0	
1 - 5		1 - 5	1 - 4	3 - 3	0-1-1	1		1	0	0	_	
	Baker					1	6	1		_	0	11
0 - 1			0 0					U	U	U		
	Tape	0 - 1	0 - 0	1 - 2	1 - 0 - 1	0	- 1	0	0	0	1	- 1
1 - 8	Brakefield	1 - 8	0 - 4	0 - 1	0-2-2	0	2	1	1	0	0	19
1 - 3	Roach	1 - 3	1 - 3	0 - 0	0 - 1 - 1	3	3	2	3	0	0	26
2 - 8	Steward	2 - 8	1 - 6	3 - 3	1 - 2 - 3	0	8	1	3	0	0	31
7-9	Williams	9-9	0 - 0	2 - 7	4-3-7	5	20	1	1	3	3	35
0 - 0	HUIL	5 - 8	1 - 2	1 - 1	1 - 3 - 4	5	12	2	2	0	1	29
	Hurt			0 - 0	2-6-8	3	20	3	- 1	0	4	40
	Moore Jr.	9 - 19	2 - 4	0 - 0								

FG (1st Half: 15-32 46.9%; 2nd Half: 11-23 47.8%) 3FG (1st Half: 3-11 27 3%: 2nd Half: 2-8 25 0%) FT (1st Half: 1-2 50.0%; 2nd Half: 6-8 75.0%)

GEORGIA TE	CH	FG	3FG	FT	Rebs	PF	ΤP	Α	TO	В	S	Min
Usher	f	6 - 11	2 - 4	0 - 1	0-4-4	2	14	2	4	0	1	24
Wright	f	13-20	1 - 1	2 - 4	8 - 6 -14	4	29	5	4	3	0	43
Moore	f	2 - 4	0 - 1	3 - 4	0-6-6	2	7	- 1	1	0	1	39
Devoe	g	3 - 13	1 - 7	8 - 10	0 - 7 - 7	3	15	4	1	1	2	44
Alvarado	g	3 - 10	0 - 4	4 - 4	1 - 3 - 4	2	10	3	1	0	3	45
Sturdivant		2 - 3	2 - 3	0 - 0	0-0-0	- 1	6	- 1	1	0	0	5
Parham		0 - 3	0 - 2	0 - 0	2-0-2	4	0	1	1	0	2	23
Howard		0 - 0	0 - 0	0 - 0	0-0-0	0	0	0	0	1	0	2
TEAM					1 - 1 - 2				2			
Totals		29-64	6-22	17-23	12-27-39	18	81	17	15	5	9	225
Pct.		45.3	27.3	73.9	DR: 4,3							

FG (1st Half: 12-26 46.2%; 2nd Half: 13-32 40.6%) 3FG (1st Half: 4-12 33.3%: 2nd Half: 2-9 22.2%) FT (1st Half: 3-5 60.0%; 2nd Half: 5-6 83.3%)

OFFICIALS: Ted Valentine, Bill Covington Jr., Jeff Anderson **TECHNICAL FOULS:** None

SCORE BY PERIODS TOTAL Duke 34 30 Georgia Tech 31 33

DUKE **NORTH CAROLINA**

, cuct	ATTENUANCE: 3,263
SMITE	CENTER/CHAPEL HILL, N.C.

DUKE		FG	3FG	FT	Rebs	PF	ΤP	Α	TO	В	S	Min
Moore Jr.	f	3 - 7	0 - 3	2 - 2	2 - 2 - 4	3	8	2	3	1	4	30
Hurt	f	6 - 16	2 - 10	0 - 0	2-4-6	4	14	- 1	2	1	0	31
Williams	С	7 - 10	0 - 0	4 - 5	2-1-3	4	18	0	2	0	2	25
Steward	g	6 - 11	2 - 4	2 - 3	0-3-3	- 1	16	2	2	0	1	32
Roach	g	3 - 7	1 - 2	3 - 4	1 - 1 - 2	3	10	3	0	0	- 1	20
Brakefield		1 - 3	0 - 2	0 - 0	0 - 1 - 1	3	2	- 1	- 1	0	2	10
Tape		1 - 2	0 - 0	0 - 0	0-0-0	- 1	2	0	0	0	- 1	4
Baker		0 - 4	0 - 3	1 - 2	0-2-2	2	- 1	2	- 1	0	0	14
Goldwire		1 - 7	0 - 2	0 - 0	0 - 2 - 2	- 1	2	- 5	- 1	0	2	24
Savarino		0 - 1	0 - 1	0 - 0	0-0-0	0	0	0	0	0	0	1
Coleman III		0 - 0	0 - 0	0 - 0	1 - 2 - 3	0	0	0	- 1	-1	0	8
Worthington		0 - 0	0 - 0	0 - 0	0-0-0	0	0	0	0	0	0	1
Buckmire		0 - 1	0 - 0	0 - 0	0-0-0	0	0	0	0	0	0	- 1
TEAM					4 - 1 - 5				2			
Totals		28-69	5-27	12-16	12-19-31	22	73	16	15	3	13	200
Pct.		40.6	18.5	75.0	DR: 2							

FG (1st Half: 11-29 37.9%; 2nd Half: 17-40 42.5%) 3FG (1st Half: 3-12 25.0%; 2nd Half: 2-15 13.3%) FT (1st Half: 1-1 100%; 2nd Half: 11-15 73.3%)

N CAROLINA		FG	3FG	FT	Rebs	PF	TP	Α	TO	В	S	Min
									10	D		
Brooks	1	6-9	2 - 3	0 - 0	1 - 4 - 5	3	14	3			0	25
Miller	f	0 - 0	0 - 0	0 - 0	0 - 1 - 1	0	0	0	0	1	0	3
Black	g	0 - 2	0 - 1	2 - 2	0 - 4 - 4	- 1	2	2	2	1	-1	26
Platek	g	0 - 1	0 - 1	0 - 0	0-0-0	0	0	2	- 1	0	0	7
Smith	g	1 - 1	0 - 0	0 - 0	0 - 1 - 1	- 1	2	0	- 1	0	0	3
Harris		0 - 0	0 - 0	1 - 2	1 - 2 - 3	0	- 1	3	4	0	0	- 11
Love		6 - 12	2 - 6	4 - 4	0 - 3 - 3	4	18	7	4	0	0	30
Davis		1 - 3	0 - 0	3 - 4	0-2-2	2	5	0	2	0	0	18
Bacot		6 - 10	0 - 0	6 - 7	3-3-6	2	18	0	3	1	0	26
Sharpe		2 - 6	0 - 0	3 - 5	1 - 4 - 5	- 1	7	- 1	- 1	2	1	16
Kessler		2 - 2	0 - 0	0 - 0	1 - 3 - 4	- 1	4	- 1	0	3	0	8
Manley		1 - 1	0 - 0	0 - 0	0-0-0	0	2	0	0	1	0	- 1
Walton		6 - 9	4 - 7	2 - 2	0 - 2 - 2	0	18	2	- 1	1	0	26
McAdoo		0 - 0	0 - 0	0 - 0	0-0-0	0	0	0	0	0	0	- 1
TEAM					1 - 1 - 2							
Totals		31-56	8 - 18	21-26	8-30-38	15	91	21	20	11	2	200
Pct.		55.4	44.4	80.8	DR: 3,1							

FG (1st Half: 16-29 55.2%; 2nd Half: 15-27 55.6%) 3FG (1st Half: 5-8 62.5%; 2nd Half: 3-10 30.0%) FT (1st Half: 5-5 100%; 2nd Half: 16-21 76.2%)

OFFICIALS: Ron Groover, Bert Smith, Brian Dorsey TECHNICAL FOULS: None

SCORE BY PERIODS 1ST Duke North Carolina

2ND TOTAL 26 42 47 49 73 91

Mar. 9, 2021

73

• 91

BOSTON COLLEGE DUKE

ATTENDANCE: 2.820

GREENSBORO COLISEUM/GREENSBORO, N.C.

BOSTON COLL	FG	3FG	FT	Rebs	PF	ΤP	Α	TO	В	S	Min
Felder f	2 - 8	0 - 5	0 - 1	2-3-5	2	4	0	4	0	- 1	23
Karnik c	4 - 7	0 - 1	0 - 0	3 - 2 - 5	3	8	0	2	0	0	21
Ashton-Lang. g	2 - 5	0 - 2	5-6	1 - 2 - 3	3	9	4	3	0	2	
Heath g	2 - 9	0 - 0	0 - 0	2-3-5	0	4	- 1	1	0	- 1	35
Langford g	3 - 5	0 - 0	2 - 2	2 - 2 - 4	0	8	- 1	3	0	- 1	32
Scott	2 - 5	1 - 3	0 - 0	1 - 1 - 2	0	5	0	2	0	2	22
Atiyeh	0 - 0	0 - 0	0 - 0	0-0-0	0	0	0	0	0	0	2
Williams	2 - 4	0 - 2	0 - 2	1 - 0 - 1	0	4	0	0	0	0	16
Pemberton	0 - 0	0 - 0	0 - 0	0-0-0	- 1	0	0	- 1	0	0	1
Kenny	0 - 0	0 - 0	0 - 0	0 - 1 - 1	0	0	0	0	0	-1	3
Noel	0 - 0	0 - 0	0 - 2	0-0-0	0	0	0	0	0	0	2
Holtze	0 - 0	0 - 0	2 - 2	0-0-0	- 1	2	0	0	0	0	3
Vander Baan	1 - 2	0 - 1	3 - 4	0 - 1 - 1	2	5	0	3	0	0	8
Jackowitz	0 - 1	0 - 1	2 - 2	0-0-0	- 1	2	0	0	0	0	3
TEAM				0 - 3 - 3				- 1			
Totals	18-46	1 - 15	14-21	12-18-30	13	51	6	20	0	8	200
Pct.	39.1	6.7	66.7	DR: 3							

FG (1st Half: 10-24 41.7%; 2nd Half: 8-22 36.4%) 3FG (1st Half: 1-9 11.1%; 2nd Half: 0-6 0.0%) FT (1st Half: 6-8 75.0%; 2nd Half: 8-13 61.5%)

DUKE Moore Jr.	f	FG 2 - 6	3FG 2 - 4	FT 2 - 2	Rebs 0 - 3 - 3	PF 3	TP 8	A 3	TO 5	B 0	S 4	Min 21
Hurt	Ť	2-6	2 - 5	2 - 2	2-5-7	4	8	3	Ö	Ö	Ó	27
Williams	С	6-7	0 - 0	1 - 2	0-1-1	- 1	13	- 1	1	1	2	24
Steward	g	7 - 14	3 - 8	0 - 0	2-1-3	2	17	4	- 1	1	0	24
Roach	g	3 - 4	2 - 3	0 - 0	0 - 4 - 4	2	8	5	- 1	0	0	22
Brakefield		0 - 1	0 - 0	0 - 0	0-2-2	0	0	0	- 1	0	0	5
Tape		2 - 2	0 - 0	0 - 0	1 - 0 - 1	2	4	0	- 1	0	2	8
Baker		3 - 8	2 - 5	0 - 0	1 - 0 - 1	- 1	8	2	- 1	0	-1	22
Goldwire		4 - 6	4 - 6	0 - 0	0 - 1 - 1	0	12	2	0	0	-1	22
Savarino		0 - 0	0 - 0	1 - 2	1 - 0 - 1	- 1	- 1	- 1	0	0	0	3
Coleman III		2 - 4	0 - 1	0 - 0	2 - 3 - 5	0	4	- 1	0	2	1	15
Worthington		1 - 2	0 - 0	1 - 2	2-0-2	0	3	0	0	0	0	4
Buckmire		0 - 1	0 - 0	0 - 0	0-0-0	0	0	0	- 1	0	0	3
TEAM					2 - 0 -2							
Totals		32-61	15-32	7 - 10	13 20-33	16	86	22	12	4	11	200
Pct.		52.5	46.9	70.0	DR: 1							

FG (1st Half: 16-30 53.3%; 2nd Half: 16-31 51.6%) 3FG (1st Half: 8-17 47.1%; 2nd Half: 7-15 46.7%) FT (1st Half: 1-2 50.0%; 2nd Half: 6-8 75.0%)

OFFICIALS: Brian Dorsey, Clarence Armstrong, Jeff Pon **TECHNICAL FOULS:** None

SCORE BY PERIODS Boston College Duke

1ST 2ND TOTAL 27 41 24 45 51 86

Mar. 10, 2021 ATTENDANCE: 2,820

51

86

DUKE LOUISVILLE

70 56

GREENSBORO COLISEUM/GREENSBORO, N.C.

DUKE		FG	3FG	FT	Rebs	PF	ΤP	Α	TO	В	S	Min
Moore Jr.	f	3 - 6	1 - 2	2 - 2	1 - 6 - 7	2	9	5	4	0	0	36
Hurt	f	7 - 12	2 - 2	4 - 5	0-5-5	3	20	0	0	1	1	36
Williams	С	9 - 14	0 - 0	5 - 9	7 - 12-19	3	23	- 1	1	1	- 1	33
Steward	g	4 - 13	1 - 4	0 - 0	2 - 4 - 6	0	9	1	1	0	2	36
Roach	g	3 - 6	2 - 4	1 - 2	0-0-0	4	9	1	0	1	0	21
Brakefield		0 - 1	0 - 0	0 - 0	1 - 0 - 1	- 1	0	0	0	0	0	3
Baker		0 - 0	0 - 0	0 - 0	0-2-2	0	0	0	1	0	0	5
Goldwire		0 - 5	0 - 3	0 - 0	1 - 0 - 1	1	0	3	1	0	2	23
Coleman III		0 - 1	0 - 0	0 - 2	0-0-0	0	0	0	0	0	0	7
TEAM					0-2-2				2			
Totals		26-58	6-15	12-20	12-31-43	14	70	11	10	3	6	200
Pct.		44.8	40.0	60.0	DR: 3							

FG (1st Half: 13-34 38.2%; 2nd Half: 13-24 54.2%) 3FG (1st Half: 3-10 30.0%; 2nd Half: 3-5 60.0%) FT (1st Half: 1-4 25.0%: 2nd Half: 11-16 68.8%)

LOUISVILLE		FG	3FG	FT	Rebs	PF	ΤP	Α	TO	В	S	Min
Williamson	f	2 - 11	0 - 4	0 - 0	3-5-8	3	4	2	1	0	0	27
Slazinski	f	2 - 7	1 - 4	1 - 2	2 - 2 - 4	- 1	6	0	0	0	1	23
Withers	f	2 - 6	0 - 0	2 - 2	2 - 1 - 3	4	6	0	0	0	- 1	25
Jones	g	5 - 14	1 - 4	2 - 4	0-5-5	2	13	3	1	1	0	39
Johnson	g	5 - 12	2 - 4	2 - 3	2 - 9 - 11	1	14	1	3	0	1	39
Traynor		1 - 1	1 - 1	2 - 2	0-0-0	2	5	0	1	0	- 1	17
Davis		0 - 5	0 - 2	0 - 0	1 - 0 - 1	3	0	0	2	0	0	11
Nickelberry		1 - 5	1 - 5	2 - 2	0 - 2 - 2	1	5	0	0	0	0	17
Minlend		1 - 1	1-1	0 - 0	0-0-0	0	3	0	0	0	0	1
Wiznitzer		0 - 0	0 - 0	0 - 0	0-0-0	0	0	1	0	0	0	1
TEAM					4-1-5							
Totals		19-62	7-25	11-15	14-25-39	17	56	7	8	1	4	200
Pct.		30.6	28.0	73.3	DR: 2							

FG (1st Half: 11-29 37.9%; 2nd Half: 8-33 24.2%) **3FG** (1st Half: 2-8 25.0%; 2nd Half: 5-17 29.4%) FT (1st Half: 5-6 83.3%; 2nd Half: 6-9 66.7%)

OFFICIALS: Roger Avers, Tommy Morrisey, Jamie Luckie TECHNICAL FOULS: None

SCORE BY PERIODS 1ST 2ND TOTAL Duke 30 40 70 Louisville 29 27 56

2020-21 ACC Team Statistics

SCORING OFFENSE	G	W-/	Pts	PP
1. Florida State [46]	25	18-7	1929	77.1
2. Duke	24	13-11	1824	76.0
3. North Carolina	29	18-11	2181	75.2
4. Georgia Tech	26	17-9	1948	74.9
5. Syracuse	28	18-10	2095	74.8
6. NC State	25	14-11	1820	72.8
7. Notre Dame	26	11-15	1890	72.6
8. Virginia Tech	22	15-7	1585	72.0
9. Boston College	20	4-16	1427	71.3
10. Pitt	22	10-12	1566	71.1
11. Virginia	25	18-7	1705	68.2
12. Louisville	20	13-7	1359	67.9
13. Miami	27	10-17	1794	66.4
14. Wake Forest	22	6-16	1458	66.2
15. Clemson	24	16-8	1558	64.9
SCORING DEFENSE		G	Pts	PP
1. Virginia [6]		25	1513	60.5
2. Clemson [12]		24	1486	61.9
3. Virginia Tech		22	1451	65.9
4. Louisville		20	1330	66.5
5. Florida State		25	1730	69.2
6. NC State		25	1742	69.6
7. North Carolina		29	2028	69.9
8. Georgia Tech		26	1821	70.0
9. Pitt		22	1543	70.1
IO. Syracuse		28	1964	70.1
II. Miami		27	1916	70.9
I2. Duke		24	1711	71.2
3. Wake Forest		22	1583	71.9
14. Notre Dame		26	1933	74.3
5. Boston College		20	1590	79.5
SCORING MARGIN	G	Off	Def	Ма
I. Florida State [47]	25	77.16	69.20	+7.9
2. Virginia [50]	25	68.20	60.52	+7.6
3. Virginia Tech	22	72.05	65.95	+6.0
4. North Carolina	29	75.21	69.93	+5.2
5. Georgia Tech	26	74.92	70.04	+4.8
6. Duke	24	76.00		+4.7
			71.29	
7. Syracuse	28	74.82	70.14	+4.6
B. NC State	25	72.80	69.68	+3.1
9. Clemson	24	64.92	61.92	+3.0
IO. Louisville	20	67.95	66.50	+1.4
11. Pitt	22	71.18	70.14	+1.0
I2. Notre Dame	26	72.69	74.35	-1.6
I3. Miami	27	66.44	70.96	-4.5
I4. Wake Forest	22	66.27	71.95	-5.6
15. Boston College	20	71.35	79.50	-8.1
FIELD GOAL PERCENTAGE	G	FG	FGA	Po
I. Georgia Tech [27]	26	722	1513	.47
2. Virginia [32]	25	629	1326	.47
3. Florida State [33]	25	693	1461	.47
4. NC State [42]	25	671	1425	.47
5. Duke [49]	24	692	1479	.46
6. Notre Dame	26	679	1479	.45
7. Virginia Tech	22	558	1240	.45
B. Syracuse	28	743	1682	.44
9. North Carolina	29	801	1826	.43
10. Pitt	22	554	1283	.43
	20			
11. Louisville		494	1146	.43
I2. Clemson	24	562	1323	.42
I3. Miami	27	647	1524	.42
14. Boston College	20	500	1186	.42
15. Wake Forest	22	501	1222	.41
FREE THROW PERCENTAGE	G	FT	FTA	P
I. Virginia [3]	25	235	288	.81
2. Syracuse [16]	28	372	476	.78
3. Notre Dame [25]	26	296	383	.77
4. Clemson [28]	24	236	307	.76
5. Florida State	25	351	474	.70
6. Wake Forest	22	261	359	.72
7. Georgia Tech	26	312	430	.72
8. Louisville	20	264	368	.7
9. NC State	25	311	443	.70
IO. Boston College	20	247	352	.70
11. Miami	27	350	500	.70
	22		414	
I2. Virginia Tech		289 239		.69
12 D. L.		720	346	.69
	24			
13. Duke 14. North Carolina 15. Pitt	24 29 22	417	624 473	.66

3-POINT FG PERCENTAGE	G	3FG	FGA	Pct
1. Florida State [23]	25	192	510	.376
2. Virginia [28]	25	212	566	.375
3. Notre Dame [46]	26	236	642	.368
4. NC State	25	167	464	.360
5. Virginia Tech	22	180	508	.354
6. Duke	24	201	571	.352
7. Syracuse	28	237	679	.349
8. Georgia Tech	26	192	551	.348
9. Wake Forest	22	195	562	.347
10. Clemson	24	198	574	.345
11. Pitt	22	144	426	.338
12. Boston College	20	180	546	.330
13. North Carolina	29	162	509	.318
14. Louisville	20	107	347	.308
15. Miami	27	150	508	.295
3-PT. FG PER GAME		G	3FG	3PG
1. Notre Dame [34]		26	236	9.08
2. Boston College [39]		20	180	9.00
3. Wake Forest [44]		22	195	8.86
4. Virginia		25	212	8.48
5. Syracuse		28	237	8.46
6. Duke		24	201	8.38
7. Clemson		24	198	8.25
8. Virginia Tech		22	180	8.18
9. Florida State		25	192	7.68
10. Georgia Tech		26	192	7.38
11. NC State		25	167	6.68
12. Pitt		22	144	6.55
13. North Carolina		29	162	5.59
14. Miami		27	150	5.56
14. Midili				

FG PCT. DEFENSE	G	FG	FGA	Pc
1. Florida State [17]	25	582	1465	.397
2. Syracuse [47]	28	707	1724	.410
3. Virginia	25	550	1322	.416
4. Clemson	24	529	1265	.418
5. Louisville	20	482	1141	.42
6. North Carolina	29	735	1734	.424
7. Virginia Tech	22	513	1210	.42
8. Pitt	22	543	1249	.43
9. Notre Dame	26	737	1665	.44
10. Miami	27	722	1610	.44
11. NC State	25	640	1415	.45
12. Duke	24	623	1368	.45
13. Georgia Tech	26	668	1455	.45
14. Wake Forest	22	569	1213	.46
15. Boston College	20	593	1208	.49
3-PT. FG PERCENTAGE DEFENSE	^			
3-F1. FO FERCENTAGE DEFENSE	G	3FG	FGA	Po
1. Louisville [27]	20	141	463	
1. Louisville [27] 2. Syracuse	20 28	141 242	463 762	.30
1. Louisville [27]	20	141	463	.30
1. Louisville [27] 2. Syracuse	20 28	141 242	463 762	.30 .31
1. Louisville [27] 2. Syracuse 3. Pitt	20 28 22	141 242 163	463 762 505	.30 .31 .32
1. Louisville [27] 2. Syracuse 3. Pitt 4. Florida State	20 28 22 25	141 242 163 188	463 762 505 579	.30 .31 .32 .32
1. Louisville [27] 2. Syracuse 3. Pitt 4. Florida State 5. Virginia Tech	20 28 22 25 22	141 242 163 188 156	463 762 505 579 471	.30 .31 .32 .32 .33 .33
1. Louisville [27] 2. Syracuse 3. Pitt 4. Florida State 5. Virginia Tech 6. Clemson 7. Virginia 8. NC State	20 28 22 25 22 24	141 242 163 188 156 173	463 762 505 579 471 518	.30 .31 .32 .32 .33 .33
1. Louisville [27] 2. Syracuse 3. Pitt 4. Florida State 5. Virginia Tech 6. Clemson 7. Virginia	20 28 22 25 22 24 25	141 242 163 188 156 173 168	463 762 505 579 471 518 496	.30 .31 .32 .32 .33 .33 .33
1. Louisville [27] 2. Syracuse 3. Pitt 4. Florida State 5. Virginia Tech 6. Clemson 7. Virginia 8. NC State	20 28 22 25 22 24 25 25	141 242 163 188 156 173 168 170	463 762 505 579 471 518 496 497	.30 .31 .32 .32 .33 .33 .34 .35
1. Louisville [27] 2. Syracuse 3. Pitt 4. Florida State 5. Virginia Tech 6. Clemson 7. Virginia 8. NC State 9. North Carolina	20 28 22 25 22 24 25 25 25 29	141 242 163 188 156 173 168 170 233	463 762 505 579 471 518 496 497 665	.30 .31 .32 .32 .33 .33 .33 .34 .35
1. Louisville [27] 2. Syracuse 3. Pitt 4. Florida State 5. Virginia Tech 6. Clemson 7. Virginia 8. NC State 9. North Carolina 10. Boston College	20 28 22 25 22 24 25 25 25 29 20	141 242 163 188 156 173 168 170 233 154	463 762 505 579 471 518 496 497 665 435	.30 .31 .32 .32 .33 .33 .34 .35 .35
1. Louisville [27] 2. Syracuse 3. Pitt 4. Florida State 5. Virginia Tech 6. Clemson 7. Virginia 8. NC State 9. North Carolina 10. Boston College 11. Duke	20 28 22 25 22 24 25 25 25 25 29 20 24	141 242 163 188 156 173 168 170 233 154	463 762 505 579 471 518 496 497 665 435	.30 .31 .32 .32 .33 .33 .34 .35 .35
1. Louisville [27] 2. Syracuse 3. Pitt 4. Florida State 5. Virginia Tech 6. Clemson 7. Virginia 8. NC State 9. North Carolina 10. Boston College 11. Duke	20 28 22 25 22 24 25 25 25 29 20 24	141 242 163 188 156 173 168 170 233 154 157 219	463 762 505 579 471 518 496 497 665 435 441 598	.30 .31 .32 .32 .33 .33 .34 .35 .35 .36 .36



2020-21 ACC Team Statistics

REBOUNDS PER GAME				G	Rebs	Avg
1. North Carolina [3]				29	1243	42.86
2. Pitt [46]				22	843	38.32
3. Louisville [50]				20	764	38.20
4. Florida State				25	918	36.72
5. Duke				24	851	35.46
6. Syracuse				28	990	35.36
7. Miami				27	944	34.96
8. Virginia Tech				22	760	34.55
9. Notre Dame				26	868	33.38
10. Boston College				20	666	33.30
11. Wake Forest				22	718	32.64
12. Clemson				24	783	32.63
13. NC State				25	812	32.48
14. Virginia				25	791	31.64
15. Georgia Tech				26	787	30.27
OFFENSIVE REBOUNDS	S DFD C	AME		G	No.	Avg/G
1. North Carolina [1]	3 FLK G	AMIL		29	457	15.76
2. Pitt [22]				22	279	12.68
3. Duke				24	272	11.33
4. Louisville				20	225	11.25
5. Florida State				25	277	11.08
6. Syracuse				28	288	10.29
7. NC State				25	245	9.80
8. Miami				27	256	9.48
9. Boston College				20	188	9.40
10. Virginia Tech				22	204	9.27
11. Wake Forest				22	198	9.00
12. Clemson				24	208	8.67
13. Georgia Tech				26	205	7.88
14. Notre Dame				26	187	7.19
15. Virginia				25	163	6.52
1. North Carolina	S PER G	AME		<i>G</i> 29	No. 786 539	Avg/G 27.10
2. Louisville				20		26.95
3. Notre Dame 4. Florida State				26 25	681 641	26.19 25.64
5. Pitt				22	564	25.64
6. Miami				27	688	25.48
7. Virginia Tech				22	556	25.27
8. Virginia				25	628	25.12
9. Syracuse				28	702	25.07
10. Duke				24	579	24.13
11. Clemson				24	575	23.96
12. Boston College				20	478	23.90
13. Wake Forest				22	520	23.64
14. NC State				25	567	22.68
15. Georgia Tech				26	582	22.38
REBOUND MARGIN	G	0wn	Avg	Орр	Avg	Mar
1. North Carolina [1]	29	1243	42.86	942	32.48	+10.38
2. Pitt [35]	22	843	38.32	729	33.14	+5.18
3. Louisville [46]	20	764	38.20	669	33.45	+4.75
4. Florida State	25	918	36.72	826	33.04	+3.68
5. Virginia Tech	22	760	34.55	708	32.18	+2.36
6. Virginia	25	791	31.64	737	29.48	+2.16
7. Duke	24	851	35.46	809	33.71	+1.75
8. Miami	27	944	34.96	936	34.67	+0.30
9. Clemson	24	783	32.63	787	32.79	-0.17
10. NC State	25	812	32.48	841	33.64	-1.16
11. Wake Forest	22	718	32.64	749	34.05	-1.41
12. Syracuse	28	990	35.36	1060	37.86	-2.50
13. Notre Dame	26	868	33.38	953	36.65	-3.27
14. Boston College	20	666	33.30	742	37.10	-3.80
15. Georgia Tech	26	787	30.27	890	34.23	-3.96

TURNOVER MARGIN G Own Avg Opp Avg Mar 1. Georgia Tech [9] 26 290 11.15 409 15.73 4.58 2.5 321 11.32 391 13.96 2.64 3.01 12.24 371 14.84 2.00 4.0 12.25 321 12.84 371 14.84 2.00 4.0 12.25 321 12.84 371 14.84 2.00 4.0 12.25 321 12.84 371 14.84 2.00 4.0 12.25 321 12.84 371 14.84 2.00 4.0 12.25 321 12.84 371 14.84 2.00 4.0 12.25 337 14.04 14.2 14.25 371 14.84 2.00 4.0 12.25 337 14.04 14.2 14.25 371 14.84 2.00 4.0 12.25 337 14.04 14.2 14.25 337 3.25 3.2							
2. Syracuse [40]	TURNOVER MARGIN	G	Own	Avg	Орр	Avg	Mar
3. NC State							
Clemson 24 303 12.63 337 14.04 1.42 S. Duke 24 307 12.79 332 13.83 1.04 S. Duke 22 255 11.59 266 12.09 +0.50 C. Virginia 25 229 9.16 233 9.32 +0.16 S. Miami 27 340 12.59 331 12.26 -0.33 S. Boston College 20 275 13.75 267 13.35 -0.40 S. Disson College 20 275 13.75 267 13.35 -0.40 I. Florida State 25 360 14.40 344 13.76 -0.64 I. Pitt 22 278 12.64 263 11.95 -0.68 I. North Carolinia 29 424 14.62 396 13.66 -0.97 I. Wake Forest 22 300 13.64 269 12.23 -1.41 I. North Dame 26 275 10.58 225 8.65 -1.92 ASSIST/TURNOVER RATIO 6 Ast Avg TO Avg Ratio I. Virginia 8 25 345 13.80 229 9.16 1.51 2. Georgia Tech 17] 26 387 14.88 275 10.58 1.41 4. Syracuse 28 419 14.96 317 11.32 1.32 5. Duke 140 24 390 16.25 307 12.79 1.27 6. Virginia Tech 22 313 14.23 255 11.59 1.27 7. Pitt 22 321 14.59 278 12.64 1.15 8. Clemson 24 319 13.29 303 12.63 1.05 9. North Carolina 29 443 15.28 424 1.02 10. NC State 25 363 14.52 360 14.40 1.01 12. Louisville 20 221 11.05 229 11.45 0.70 13. Miami 27 305 13.30 340 12.59 0.90 14. Wake Forest 22 252 11.45 300 31.64 0.84 15. Boston College 20 230 11.50 275 13.75 0.84 ASSISTS PER GAME 6 81k 8PC 1. Duke [20] 24 390 16.25 363 14.22 3. North Carolina [49] 29 443 15.28 414 15.04 3. North Carolina [49] 29 443 15.28 414 15.04 4. Syracuse 28 419 14.96 317 13.03 5. Notre Dame 26 367 41.88 6. Pitt 22 321 14.59 275 37.5 0.84 ASSISTS PER GAME 6 81k 8PC 1. Florida State 11 25 328 33.17 2. Georgia Tech 22 33 34.23 3. North Carolina [29] 29 37 4.72 4. Duke [34] 24 109 4.54		_					
5. Duke 24 307 12.79 332 13.83 +1.04 6. Virginia Tech 22 255 11.59 266 12.09 +0.50 7. Virginia 25 29 9.16 233 9.32 +0.16 8. Miami 27 340 12.59 331 12.26 -0.33 9. Boston College 20 275 13.75 267 13.35 -0.40 9. Louisville 20 229 11.45 221 110.5 -0.40 1. Florida State 25 360 14.40 344 13.76 -0.68 13. North Carolina 29 424 14.62 366 -0.97 14. Wake Forest 22 303 13.64 269 12.23 -1.41 15. Notre Dame 26 275 10.58 225 8.65 -1.92 ASSIST/TURNOVER RATIO 6 Ast Avg TO Avg Ratio 1. Virginia [8] 25 <td< td=""><td></td><td></td><td></td><td></td><td></td><td></td><td></td></td<>							
6. Virginia Tech 22 255 11.59 266 12.09 +0.50 7. Virginia 25 229 9.16 233 9.32 +0.16 8. Miami 27 340 12.59 331 12.26 -0.33 9. Boston College 20 275 13.75 267 13.35 -0.40 9. Louisville 20 229 11.45 221 11.05 -0.40 11. Florida State 25 360 14.40 344 13.76 -0.64 12. Pitt 22 278 12.64 263 11.95 -0.68 13. North Carolina 29 424 14.62 396 13.66 -0.97 14. Wake Forest 22 300 13.64 269 12.23 1.41 15. Notre Dame 26 275 10.58 229 91.6 1.5 2. Georgia Tech [17] 26 412 15.85 290 11.15 1.42 3. Notre Dame [19]							
Note Part							
8. Miami 27 340 12.59 331 12.26 -0.33 9. Boston College 20 275 13.75 267 13.35 -0.40 9. Louisville 20 229 11.45 221 11.05 -0.40 1. Florida State 25 360 14.40 344 13.76 -0.68 13. North Carolina 29 424 14.62 396 13.66 -0.97 14. Wake Forest 22 300 13.64 269 12.23 -1.41 15. Notre Dame 26 275 10.58 225 8.65 -1.92 ASSIST/TURNOVER RATIO 6 Ast Avg TO Avg Ratio 1. Viriginia [8] 25 345 13.80 225 8.65 -1.92 ASSIST/TURNOVER RATIO 6 Ast Avg TO Avg Ratio 4. Virginia [8] 25 345 13.80 225 8.65 -1.92 ASSIST/TURNOVER							
Part							
The Florida State 25 360 14.40 344 13.76 -0.64 12. Pitt 22 278 12.64 263 11.95 -0.68 13. North Carolina 29 424 14.62 396 13.66 -0.97 14. Wake Forest 22 300 13.64 269 12.23 -1.41 15. Notre Dame 26 275 10.58 225 8.65 -1.92	9. Boston College						
12. Pitt		20	229	11.45	221	11.05	-0.40
13. North Carolina 29		25	360	14.40		13.76	-0.64
Note							
Section Sect							
ASSIST/TURNOVER RATIO C							
1. Virginia [8] 25 345 13.80 229 9.16 1.51 2. Georgia Tech [17] 26 412 15.85 290 11.15 1.42 3. Notre Dame [19] 26 387 14.88 275 10.58 1.42 3. Notre Dame [19] 24 390 16.25 307 12.79 1.27 6. Virginia Tech 22 313 14.23 255 11.59 1.23 7. Pitt 22 321 14.59 278 12.64 1.15 8. Clemson 24 319 13.29 303 12.63 1.05 9. North Carolina 29 443 15.28 424 14.62 1.04 10. NC State 25 328 13.12 321 12.84 1.02 11. Florida State 25 363 14.52 360 14.40 1.01 12. Louisville 20 221 11.05 229 11.45 0.97 13. Miami 27 305 11.30 340 12.59 0.90 14. Wake Forest 22 252 11.45 300 13.64 0.84 15. Boston College 20 230 11.50 275 13.75 0.84 ASSISTS PER GAME 6 Ast PG 1. Duke [20] 24 390 16.25 2. Georgia Tech [34] 26 412 15.85 3. North Carolina [49] 29 443 15.28 4. Syracuse 28 419 14.96 5. Notre Dame 26 387 14.88 6. Pitt 22 321 14.59 9. Virginia Tech 22 321 14.59 10. Clemson 24 319 13.29 11. NC State 25 363 14.52 13. Wake Forest 22 252 11.45 14. Miami 27 305 11.30 15. Louisville 20 221 11.05 16. Pitt 22 321 14.59 17. Florida State 25 363 14.52 18. Virginia Tech 22 321 14.59 19. Virginia 25 345 13.80 10. Clemson 24 319 13.29 11. NC State 25 328 1312 22. Boston College 20 230 11.50 3. Wake Forest 22 255 11.45 4. Miami 27 305 11.30 5. Louisville 20 221 11.05 6. NC State 25 36 36 3 4.52 6. NC State 25 36 36 3 4.52 7. Notre Dame 26 102 3.92 10. NC State 25 36 36 3 3.77 10. Boston College 20 77 3.85 10. Boston College 20 48 24 69 2.88 10. Herrich 22 83 3.77 12. Georgia Tech 24 69 2.88 14. Wak	is. Notre pame	26	215	10.58	225	8.65	-1.92
Nirginia [8] 25 345 13.80 229 9.16 1.51	ASSIST/TURNOVER RATIO) G	Ast	Avg	T0	Avg	Ratio
3. Notre Dame [19] 26 387 14.88 275 10.58 1.41 4. Syracuse [28] 28 419 14.96 317 11.32 13.2 5. Duke [40] 24 390 16.25 307 12.79 1.27 6. Virginia Tech 22 313 14.23 255 11.59 1.23 7. Pitt 22 321 14.59 278 12.64 1.15 8. Clemson 24 319 33.29 303 12.63 1.05 9. North Carolina 29 443 15.28 424 14.62 1.04 10. NC State 25 363 14.52 360 14.40 1.01 12. Louisville 20 221 11.05 229 11.45 0.97 13. Miami 27 305 11.30 340 12.59 0.90 14. Wake Forest 22 252 11.45 300 13.64 0.84 15. Boston College 20 230 11.50 275 13.75 0.84 ASSISTS PER GAME 6 Ast PG 1. Duke [20] 24 390 16.25 2. Georgia Tech [34] 26 412 15.84 3. North Carolina [49] 29 443 15.28 4. Syracuse 28 419 14.96 5. Notre Dame 26 387 14.88 6. Pitt 22 313 14.23 9. Virginia Tech 22 320 11.50 13. Wake Forest 25 365 11.30 14. Miami 277 305 11.30 15. Louisville 20 221 11.05 16. NC State 25 365 365 365 17. Florida State 25 326 31.50 18. Wake Forest 22 252 11.45 19. Morte Dame 26 81k 8PG 19. Louisville 20 221 11.05 BLOCKS PER GAME 6 81k 8PG 19. Louisville 20 221 11.05 10. Norte Dame 26 387 4.72 4. Duke [34] 24 109 4.54 5. Virginia [39] 25 111 4.44 6. NC State 25 366 3.86 10. Boston College 20 77 3.85 10. Boston College 20 77	1. Virginia [8]	25	345		229		
4. Syracuse [28] 28 419 14.96 317 11.32 1.32 5. Duke [40] 24 390 16.25 307 12.79 1.27 6. Viriginia Tech 22 313 14.23 255 11.59 1.27 7. Pitt 22 321 14.59 278 12.64 1.15 8. Clemson 24 319 13.29 303 12.63 1.05 9. North Carolina 29 443 15.28 424 14.62 1.04 10. NC State 25 328 13.12 321 12.84 1.02 11. Florida State 25 363 14.52 360 14.40 1.01 12. Louisville 20 221 11.05 229 11.45 0.97 13. Miami 27 305 11.30 340 12.59 0.90 14. Wake Forest 22 252 11.45 0.97 13.75 0.84 ASSISTS PER GAME 6 <td>2. Georgia Tech [17]</td> <td>26</td> <td>412</td> <td>15.85</td> <td>290</td> <td>11.15</td> <td>1.42</td>	2. Georgia Tech [17]	26	412	15.85	290	11.15	1.42
S. Duke [40] 24 390 16.25 307 12.79 1.27 6. Viriginia Tech 22 313 14.23 255 11.59 1.23 7. Pitt 22 321 14.59 278 12.64 1.15 8. Clemson 24 319 13.29 303 12.63 1.05 9. North Carolina 29 443 15.28 424 14.62 1.04 10. NC State 25 328 13.12 321 12.84 1.02 11. Florida State 25 363 14.52 360 14.40 1.01 12. Louisville 20 221 11.05 229 11.45 0.97 13. Miami 27 305 11.30 340 12.59 0.90 14. Wake Forest 22 252 11.45 300 13.64 0.84 15. Boston College 2 25 14.5 390 16.25 2. Georgia Tech [34] 26 412 </td <td>3. Notre Dame [19]</td> <td>26</td> <td>387</td> <td>14.88</td> <td>275</td> <td>10.58</td> <td>1.41</td>	3. Notre Dame [19]	26	387	14.88	275	10.58	1.41
6. Virginia Tech 22 313 14.23 255 11.59 1.23 7. Pitt 22 321 14.59 278 12.64 11.58 8. Clemson 24 319 13.29 303 12.63 1.05 9. North Carolina 29 443 15.28 424 14.62 1.04 10. NC State 25 328 13.12 321 12.84 1.02 11. Florida State 25 363 14.52 360 14.40 1.01 12. Louisville 20 221 11.05 229 11.45 0.97 14. Wake Forest 22 225 11.45 300 13.64 0.84 15. Boston College 20 230 11.50 275 13.75 0.84 ASSISTS PER GAME 6 Ast PG 1. Duke [20] 24 390 16.25 2. Georgia Tech [34] 26 412 15.85 3. North Carolina [49] 29 <td></td> <td></td> <td></td> <td></td> <td></td> <td></td> <td></td>							
7. Pitt 22 321 14.59 278 12.64 1.15 8. Clemson 24 319 13.29 303 12.63 1.05 9. North Carolina 29 443 15.28 424 14.62 1.04 10. NC State 25 328 13.12 321 12.84 1.02 11. Florida State 25 363 14.52 360 14.40 1.01 12. Louisville 20 221 11.05 229 11.45 0.97 13. Miami 27 305 11.30 340 12.59 0.90 14. Wake Forest 22 252 11.45 300 13.64 0.84 15. Boston College 20 230 11.50 275 13.75 0.84 ASSISTS PER GAME 6 Ast PG Ast PG 1. Duke [20] 24 390 16.25 3.63 14.52 3.64 14.94 14.94 2.94 14.35							
8. Clemson 24 319 13.29 303 12.63 1.05 9. North Carolina 29 443 15.28 424 14.62 1.04 10. NC State 25 328 13.12 321 12.84 1.02 11. Florida State 25 363 14.52 360 14.40 1.01 12. Louisville 20 221 11.05 229 11.45 0.97 13. Miami 27 305 11.30 340 12.59 0.90 14. Wake Forest 22 252 11.45 300 13.64 0.84 15. Boston College 20 230 11.50 275 13.75 0.84 ASSISTS PER GAME G Ast PG 1. Duke [20] 24 390 16.25 2. Georgia Tech [34] 26 412 15.85 3. North Carolina [49] 29 443 15.28 4. Syracuse 28 419 14.96							
9. North Carolina 29 443 15.28 424 14.62 1.04 10. NC State 25 328 13.12 321 12.84 1.02 11. Florida State 25 363 14.52 360 14.40 1.01 12. Louisville 20 221 11.05 229 11.45 0.97 13. Miami 27 305 11.30 340 12.59 0.90 14. Wake Forest 22 252 11.45 300 13.64 0.84 15. Boston College 20 230 11.50 275 13.75 0.84 ASSISTS PER GAME 6 Ast PC PC 1.04 1.04 1.04 1.04 1.04 1.02 1.04							
10. NC State							
Tende Tend							
12. Louisville							
13. Miami 27 305 11.30 340 12.59 0.90 14. Wake Forest 22 252 11.45 300 13.64 0.84 15. Boston College 20 230 11.50 275 13.75 0.84 275 2							
14. Wake Forest 22 252 11.45 300 13.64 0.84 15. Boston College 20 230 11.50 275 13.75 0.84 ASSISTS PER GAME G Ast PG 1. Duke [20] 24 390 16.25 2. Georgia Tech [34] 26 412 15.85 3. North Carolina [49] 29 443 15.28 4. Syracuse 28 419 49.6 5. Notre Dame 26 387 14.88 6. Pitt 22 321 14.59 7. Florida State 25 363 14.52 8. Virginia Tech 22 313 14.23 9. Virginia 25 345 13.80 10. Clemson 24 319 13.29 11. NC State 25 328 1312 12. Boston College 20 230 11.50 13. Wake Forest 22 252 11.45 14. Miami 27 305 11.30 15. Louisville 20 221 11.05 BLOCKS PER GAME G BIk BPG 1. Florida State [11] 25 127 5.08 2. Syracuse [12] 28 141 5.04 3. North Carolina [22] 29 137 4.72 4. Duke [34] 24 109 4.54 5. Virginia [39] 25 111 4.44 6. NC State 25 326 326 4. Duke [34] 24 109 4.54 5. Virginia Tech 26 3.92 8. Virginia Tech 22 83 3.77 10. Boston College 20 77 3.85 11. Pitt 22 83 3.77 12. Georgia Tech 26 90 3.46 14. Wake Forest 22 48 2.18 14. Wake Forest 22 48 2.18 15. Proceed 22 48 2.18 16. Wake Forest 22 48 2.18 17. Wake Forest 22 48 2.18 18. Wake Forest 22 24 2.18 18. Wake Forest 22 24 2.18 19. Wa							
Section College 20 230 11.50 275 13.75 0.84							
1. Duke [20] 24 390 16.25 2. Georgia Tech [34] 26 412 15.85 3. North Carolina [49] 29 443 15.28 4. Syracuse 28 419 14.96 5. Notre Dame 26 387 14.88 6. Pitt 22 321 14.59 7. Florida State 25 363 14.52 8. Virginia Tech 22 313 13.29 10. Clemson 24 319 13.29 11. NC State 25 328 131.2 12. Boston College 20 230 11.50 13. Wake Forest 22 252 11.45 14. Miami 27 305 11.30 15. Louisville 20 221 11.05 8 LOCKS PER GAME 6 Blk BPC 1. Florida State [11] 25 127 5.08 2. Syracuse [12] 28 141 5.04 3. North Carolina [22] 29 13							
1. Duke [20] 24 390 16.25 2. Georgia Tech [34] 26 412 15.85 3. North Carolina [49] 29 443 15.28 4. Syracuse 28 419 14.96 5. Notre Dame 26 387 14.88 6. Pitt 22 321 14.59 7. Florida State 25 363 14.52 8. Virginia Tech 22 313 13.29 10. Clemson 24 319 13.29 11. NC State 25 328 131.2 12. Boston College 20 230 11.50 13. Wake Forest 22 252 11.45 14. Miami 27 305 11.30 15. Louisville 20 221 11.05 8 LOCKS PER GAME 6 Blk BPC 1. Florida State [11] 25 127 5.08 2. Syracuse [12] 28 141 5.04 3. North Carolina [22] 29 13							
2. Georgia Tech [34] 26 412 15.85 3. North Carolina [49] 29 443 15.28 4. Syracuse 28 419 14.96 5. Notre Dame 26 387 14.88 6. Pitt 22 321 14.59 7. Florida State 25 363 14.52 8. Virginia Tech 22 313 14.23 9. Virginia 25 345 13.80 10. Clemson 24 319 13.29 11. NC State 25 328 13.12 12. Boston College 20 230 11.50 13. Wake Forest 22 252 11.45 14. Miami 27 305 11.30 15. Louisville 20 221 11.05 BLOCKS PER GAME 6 Bl/k BPC 1. Florida State [11] 25 127 5.04 2. Syracuse [12] 28 141 5.04 2. Syracuse [12] 28 <	ACCIETE DED CAME				^	4-4	nc
4. Syracuse 28 419 14.96 5. Notre Dame 26 387 14.88 6. Pitt 22 321 14.59 6. Pitt 22 331 14.52 8. Virginia Tech 22 313 14.23 9. Virginia 25 345 13.80 10. Clemson 24 319 13.29 11. NC State 25 328 13.12 12. Boston College 20 230 11.50 13. Wake Forest 22 252 11.45 14. Miami 27 305 11.30 15. Louisville 20 221 11.05 BLOCKS PER GAME 6 Blk BPC 1. Florida State [11] 25 127 5.08 2. Syracuse [12] 28 141 5.04 3. North Carolina [22] 29 137 4.72 4. Duke [34] 24 109 4.54 5. Virginia [39] 25 111							
5. Notre Dame 26 387 14.88 6. Pitit 22 321 14.59 7. Florida State 25 363 14.52 8. Virginia Tech 22 313 13.20 9. Virginia 25 345 13.80 10. Clemson 24 319 13.29 11. NC State 25 328 13.12 12. Boston College 20 230 11.50 13. Wake Forest 22 252 11.45 14. Miami 27 305 11.30 15. Louisville 20 221 11.05 BLOCKS PER GAME 6 Blk BPC 1. Florida State [11] 25 127 5.08 2. Syracuse [12] 28 141 5.04 3. North Carolina [22] 29 137 4.72 4. Duke [34] 24 109 4.54 5. Virginia [39] 25 111 4.44 6. NC State 25 106 <td< td=""><td>1. Duke [20]</td><td></td><td></td><td>2</td><td>4</td><td>390</td><td>16.25</td></td<>	1. Duke [20]			2	4	390	16.25
6. Pitt 22 321 14.59 7. Florida State 25 363 14.52 8. Virginia Tech 22 314 13.80 9. Virginia 25 345 13.80 10. Clemson 24 319 13.29 11. NC State 25 328 13.12 12. Boston College 20 230 11.50 13. Wake Forest 22 252 11.45 14. Miami 27 305 11.30 15. Louisville 20 221 11.05 BLOCKS PER GAME 6 Blk BPG 1. Florida State [11] 25 127 5.08 2. Syracuse [12] 28 141 5.04 3. North Carolina [22] 29 137 4.72 4. Duke [34] 24 109 4.54 5. Virginia [39] 25 111 4.44 6. NC State 25 106 4.24 7. Notre Dame 26 102	1. Duke [20] 2. Georgia Tech [34]			2 /2	4 6	390 412	16.25 15.85
7. Florida State 25 363 14.52 8. Viriginia Tech 22 313 14.23 9. Viriginia 25 345 13.80 10. Clemson 24 319 13.29 11. NC State 25 328 13.12 12. Boston College 20 230 11.50 13. Wake Forest 22 252 11.45 14. Miami 27 305 11.30 15. Louisville 20 221 11.05 BLOCKS PER GAME G Blk BPC 1. Florida State [II] 25 127 5.08 2. Syracuse [12] 28 141 5.04 3. North Carolina [22] 29 137 4.72 4. Duke [34] 24 109 4.54 5. Virginia [39] 25 111 4.44 6. NC State 25 106 4.24 7. Notre Dame 26 102 3.92 8. Virginia Tech 22 85	1. Duke [20] 2. Georgia Tech [34] 3. North Carolina [49]			2 2 2	4 6 9	390 412 443	16.25 15.85 15.28
8. Virginia Tech 22 313 14,23 9. Virginia 25 345 13,80 10. Clemson 24 319 13,29 10. Clemson 24 319 13,29 11. NC State 25 328 13,12 12. Boston College 20 230 11,50 13. Wake Forest 22 252 11,45 14. Miami 27 305 11,30 15. Louisville 20 221 11,05 BLOCKS PER GAME 6 Blk BPC 1. Florida State [11] 25 127 5,08 2. Syracuse [12] 28 141 5,04 2. Syracuse [12] 28 141 5,04 3. North Carolina [22] 29 137 4,72 4. Duke [34] 24 109 4,54 5. Virginia [39] 25 111 4,44 6. NC State 25 106 4,24 7. Notre Dame 26 102 <t< td=""><td>1. Duke [20] 2. Georgia Tech [34] 3. North Carolina [49] 4. Syracuse 5. Notre Dame</td><td></td><td></td><td>2 2 2 2 2</td><td>6 9 8 6</td><td>412 443 419 387</td><td>15.25 15.28 14.96 14.88</td></t<>	1. Duke [20] 2. Georgia Tech [34] 3. North Carolina [49] 4. Syracuse 5. Notre Dame			2 2 2 2 2	6 9 8 6	412 443 419 387	15.25 15.28 14.96 14.88
9. Virginia 25 345 13.80 10. Clemson 24 319 13.29 11. NC State 25 328 13.12 12. Boston College 20 230 11.50 13. Wake Forest 22 252 11.45 14. Miami 27 305 11.30 15. Louisville 20 221 11.05 BLOCKS PER GAME 6 Blk BPC 1. Florida State [11] 25 127 5.08 2. Syracuse [12] 28 141 5.04 3. North Carolina [22] 29 137 4.72 4. Duke [34] 24 109 4.54 5. Virginia [39] 25 111 4.44 6. NC State 25 106 4.24 7. Notre Dame 26 102 3.92 8. Virginia Tech 22 85 3.86 9. Miami 27 104 3.85 10. Boston College 20 77 3.8	1. Duke [20] 2. Georgia Tech [34] 3. North Carolina [49] 4. Syracuse 5. Notre Dame 6. Pitt			2 2 2 2 2 2 2	4 6 9 8 6 2	412 443 419 387 321	15.85 15.28 14.96 14.88 14.59
10. Clemson 24 319 13.29 11. NC State 25 328 1312 12. Boston College 20 230 11.50 13. Wake Forest 22 252 11.45 14. Miami 27 305 11.30 15. Louisville 20 221 11.05 BLOCKS PER GAME 6 Blk BPG 1. Florida State [11] 25 127 5.08 2. Syracuse [12] 28 141 5.04 3. North Carolina [22] 29 137 4.72 4. Duke [34] 24 109 4.54 5. Virginia [39] 25 111 4.44 6. NC State 25 106 4.24 7. Notre Dame 26 102 3.92 8. Virginia Tech 22 85 3.86 9. Miami 27 104 3.85 10. Boston College 20 77 3.85 11. Pitt 22 83 <	1. Duke [20] 2. Georgia Tech [34] 3. North Carolina [49] 4. Syracuse 5. Notre Dame 6. Pitt 7. Florida State			2 2 2 2 2 2 2 2	4 6 9 8 6 2 5	390 412 443 419 387 321 363	15.85 15.28 14.96 14.88 14.59 14.52
11. NC State 25 328 13.12 12. Boston College 20 230 11.50 13. Wake Forest 22 252 11.45 14. Miami 27 305 11.30 15. Louisville 20 221 11.05 BLOCKS PER GAME 6 BIK BPG 1. Florida State [11] 25 127 5.08 2. Syracuse [12] 28 141 5.04 3. North Carolina [22] 29 137 4.72 4. Duke [34] 24 109 4.54 5. Nirginia [39] 25 111 4.44 6. NC State 25 106 4.24 7. Notre Dame 26 102 3.92 8. Virginia Tech 22 85 3.86 9. Miami 27 104 3.85 10. Boston College 20 77 3.85 11. Pitt 22 83 3.77 12. Georgia Tech 26 90	1. Duke [20] 2. Georgia Tech [34] 3. North Carolina [49] 4. Syracuse 5. Notre Dame 6. Pitt 7. Florida State 8. Virginia Tech			2 2 2 2 2 2 2 2 2 2 2	4 6 9 8 6 2 5	390 412 443 419 387 321 363 313	16.25 15.85 15.28 14.96 14.88 14.59 14.52 14.23
12. Boston College 20 230 11.50 13. Wake Forest 22 252 11.45 14. Miami 27 305 11.30 15. Louisville 20 221 11.05 BLOCKS PER GAME G Blk BPG 1. Florida State [11] 25 127 5.08 2. Syracuse [12] 28 141 5.04 3. North Carolina [22] 29 137 4.72 4. Duke [34] 24 109 4.54 5. Virginia [39] 25 111 4.44 6. NC State 25 106 4.24 7. Notre Dame 26 102 3.92 8. Virginia Tech 22 85 3.86 9. Miami 27 104 3.85 10. Boston College 20 77 3.85 11. Pitt 22 83 3.76 12. Georgia Tech 26 90 3.46 12. Georgia Tech 26 90 2.4	1. Duke [20] 2. Georgia Tech [34] 3. North Carolina [49] 4. Syracuse 5. Notre Dame 6. Pitt 7. Florida State 8. Virginia Tech 9. Virginia			2 2 2 2 2 2 2 2 2 2 2 2	4 6 9 8 6 2 2 5 2	390 412 443 419 387 321 363 313 345	16.25 15.85 15.28 14.96 14.88 14.59 14.52 14.23 13.80
13. Wake Forest 22 252 11.45 14. Miami 27 305 11.30 15. Louisville 20 221 11.05 BLOCKS PER GAME 6 Blk BPC 1. Florida State [11] 25 127 5.08 2. Syracuse [12] 28 141 5.04 3. North Carolina [22] 29 137 4.72 4. Duke [34] 24 109 4.54 5. Virginia [39] 25 111 4.44 6. NC State 25 106 4.24 7. Notre Dame 26 102 3.92 8. Virginia Tech 22 85 3.86 9. Miami 27 104 3.85 10. Boston College 20 77 3.85 11. Pitt 22 83 3.76 12. Georgia Tech 26 90 3.46 3. Clemson 24 69 2.88 14. Wake Forest 22 48 2.18	1. Duke [20] 2. Georgia Tech [34] 3. North Carolina [49] 4. Syracuse 5. Notre Dame 6. Pitt 7. Florida State 8. Virginia Tech 9. Virginia 10. Clemson			2- 2 2 2 2 2 2 2 2 2 2 2 2 2 2 2 2 2 2	4 6 9 8 6 2 2 5 2 2 5	390 412 443 419 387 321 363 313 345 319	16.25 15.85 15.28 14.96 14.88 14.59 14.52 14.23 13.80 13.29
14. Miami 27 305 11.30 15. Louisville 20 221 11.05 BLOCKS PER GAME 6 Blk BPG 1. Florida State [11] 25 127 5.08 2. Syracuse [12] 28 141 5.04 3. North Carolina [22] 29 137 4.72 4. Duke [34] 24 109 4.54 5. Virginia [39] 25 111 4.44 6. NC State 25 106 4.24 7. Notre Dame 26 102 3.92 9. Wiginia Tech 22 85 3.86 9. Miami 27 104 3.85 10. Boston College 20 77 3.85 11. Pitt 22 83 3.77 12. Georgia Tech 26 90 3.46 13. Clemson 24 69 2.88 14. Wake Forest 22 48 2.18	1. Duke [20] 2. Georgia Tech [34] 3. North Carolina [49] 4. Syracuse 5. Notre Dame 6. Pitt 7. Florida State 8. Virginia Tech 9. Virginia 10. Clemson 11. NC State			2. 2 2 2 2 2 2 2 2 2 2 2 2 2 2 2 2 2 2	4 6 9 8 6 6 2 5 5 2 4 5	390 412 443 419 387 321 363 313 345 319 328	16.25 15.85 15.28 14.96 14.88 14.59 14.52 14.23 13.80 13.29 13.12
BLOCKS PER GAME G BIK BPG 1. Florida State [11] 25 127 5.08 2. Syracuse [12] 28 141 5.04 3. North Carolina [22] 29 137 4.72 4. Duke [34] 24 109 4.54 5. Nirginia [39] 25 111 4.44 6. NC State 25 106 4.24 7. Notre Dame 26 102 3.92 8. Virginia Tech 22 85 3.86 9. Miami 27 104 3.85 10. Boston College 20 77 3.85 11. Pitt 22 83 3.77 12. Georgia Tech 26 90 3.46 13. Clemson 24 69 2.88 14. Wake Forest 22 48 2.18	1. Duke [20] 2. Georgia Tech [34] 3. North Carolina [49] 4. Syracuse 5. Notre Dame 6. Pitt 7. Florida State 8. Virginia Tech 9. Virginia 10. Clemson 11. NC State 12. Boston College			2. 2 2 2 2 2 2 2 2 2 2 2 2 2 2 2 2 2 2	4 6 9 8 6 2 2 5 2 5 4 4 5	390 412 443 419 387 321 363 313 345 319 328 230	16.25 15.85 15.28 14.96 14.88 14.59 14.52 14.23 13.80 13.29 13.12 11.50
I. Florida State [11] 25 127 5.08 2. Syracuse [12] 28 141 5.04 3. North Carolina [22] 29 137 4.72 4. Duke [34] 24 109 4.54 5. Virginia [39] 25 111 4.44 6. NC State 25 106 4.24 7. Notre Dame 26 102 3.92 8. Virginia Tech 22 85 3.86 9. Miami 27 104 3.85 10. Boston College 20 77 3.85 11. Pitt 22 83 3.76 12. Georgia Tech 26 90 3.46 13. Clemson 24 69 2.88 14. Wake Forest 22 48 2.18	1. Duke [20] 2. Georgia Tech [34] 3. North Carolina [49] 4. Syracuse 5. Notre Dame 6. Pitt 7. Florida State 8. Virginia Tech 9. Virginia 10. Clemson 11. NC State 12. Boston College 13. Wake Forest			2- 2 2 2 2 2 2 2 2 2 2 2 2 2 2 2 2 2 2	4 6 9 8 6 2 5 5 2 5 4 5 0	390 412 443 419 387 321 363 313 345 319 328 230 252	16.25 15.85 15.28 14.96 14.88 14.59 14.52 14.23 13.80 13.29 13.12 11.50 11.45
I. Florida State [11] 25 127 5.08 2. Syracuse [12] 28 141 5.04 3. North Carolina [22] 29 137 4.72 4. Duke [34] 24 109 4.54 5. Virginia [39] 25 111 4.44 6. NC State 25 106 4.24 7. Notre Dame 26 102 3.92 8. Virginia Tech 22 85 3.86 9. Miami 27 104 3.85 10. Boston College 20 77 3.85 11. Pitt 22 83 3.76 12. Georgia Tech 26 90 3.46 13. Clemson 24 69 2.88 14. Wake Forest 22 48 2.18	1. Duke [20] 2. Georgia Tech [34] 3. North Carolina [49] 4. Syracuse 5. Notre Dame 6. Pitt 7. Florida State 8. Virginia Tech 9. Virginia 10. Clemson 11. NC State 12. Boston College 13. Wake Forest 14. Miami			20 22 22 22 22 22 22 22 22 22 22 22 22 2	4 6 9 8 8 6 2 5 5 2 2 5 4 5 0 2 7	390 412 443 419 387 321 363 313 345 319 328 230 252 305	16.25 15.85 15.28 14.96 14.88 14.59 14.52 14.23 13.80 13.29 13.12 11.50 11.45 11.30
2. Syracuse [12] 28 141 5.04 3. North Carolina [22] 29 137 4.72 4. Duke [34] 24 109 4.54 5. Virginia [39] 25 111 4.44 6. NC State 25 106 4.24 7. Notre Dame 26 102 3.92 8. Virginia Tech 22 85 3.86 9. Miami 27 104 3.85 10. Boston College 20 77 3.85 11. Pitt 22 83 3.77 12. Georgia Tech 26 90 3.46 13. Clemson 24 69 2.88 14. Wake Forest 22 48 2.18	1. Duke [20] 2. Georgia Tech [34] 3. North Carolina [49] 4. Syracuse 5. Notre Dame 6. Pitt 7. Florida State 8. Virginia Tech 9. Virginia 10. Clemson 11. NC State 12. Boston College 13. Wake Forest 14. Miami 15. Louisville			20 22 22 22 22 22 22 22 22 22 22 22 22 2	4 6 9 8 8 6 6 2 2 5 5 4 5 0 0 2 7 7	390 412 443 419 387 321 363 313 345 319 328 230 252 305 221	16.25 15.85 15.28 14.96 14.88 14.59 14.52 14.23 13.80 13.29 13.12 11.50 11.45 11.30
3. North Carolina [22] 29 137 4.72 4. Duke [34] 24 109 4.54 5. Virginia [39] 25 111 4.44 6. NC State 25 106 4.24 7. Notre Dame 26 102 392 8. Virginia Tech 22 85 3.86 9. Miami 27 104 3.85 10. Boston College 20 77 3.85 11. Pitt 22 83 3.77 12. Georgia Tech 26 90 3.46 13. Clemson 24 69 2.88 14. Wake Forest 22 48 2.18	1. Duke [20] 2. Georgia Tech [34] 3. North Carolina [49] 4. Syracuse 5. Notre Dame 6. Pitt 7. Florida State 8. Virginia Tech 9. Virginia 10. Clemson 11. NC State 12. Boston College 13. Wake Forest 14. Miami 15. Louisville			2. 2 2 2 2 2 2 2 2 2 2 2 2 2 2 2 2 2 2	4 6 9 8 8 6 2 5 5 2 5 4 5 0 2 7 0	390 412 443 419 387 321 363 313 345 319 328 230 252 305 221	16.25 15.85 15.28 14.96 14.88 14.59 14.52 14.23 13.80 13.29 13.12 11.50 11.45 11.30 11.05
4. Duke [34] 24 109 4.54 5. Virginia [39] 25 111 4.44 6. NC State 25 106 4.24 7. Notre Dame 26 102 392 8. Virginia Tech 22 85 3.86 9. Miami 27 104 3.85 10. Boston College 20 77 3.85 11. Pitt 22 83 3.77 12. Georgia Tech 26 90 3.46 13. Clemson 24 69 2.88 14. Wake Forest 22 48 2.18	1. Duke [20] 2. Georgia Tech [34] 3. North Carolina [49] 4. Syracuse 5. Notre Dame 6. Pitt 7. Florida State 8. Virginia Tech 9. Virginia 10. Clemson 11. NC State 12. Boston College 13. Wake Forest 14. Miami 15. Louisville BLOCKS PER GAME 1. Florida State [11]			2. 2 2 2 2 2 2 2 2 2 2 2 2 2 2 2 2 2 2	4 6 9 8 8 6 2 2 5 5 2 5 4 5 0 2 7 0	412 443 419 387 321 363 313 345 319 328 230 252 305 221 Blk 127	16.25 15.85 15.28 14.96 14.88 14.59 14.52 14.23 13.80 13.29 13.12 11.50 11.45 11.30 11.05
5. Virginia [39] 25 111 4.44 6. NC State 25 106 4.24 7. Notre Dame 26 102 3.92 8. Virginia Tech 22 85 3.86 9. Miami 27 104 3.85 10. Boston College 20 77 3.85 11. Pitt 22 83 3.76 12. Georgia Tech 26 90 3.46 13. Clemson 24 69 2.88 14. Wake Forest 22 48 2.18	1. Duke [20] 2. Georgia Tech [34] 3. North Carolina [49] 4. Syracuse 5. Notre Dame 6. Pitt 7. Florida State 8. Virginia Tech 9. Virginia 10. Clemson 11. NC State 12. Boston College 13. Wake Forest 14. Miami 15. Louisville BLOCKS PER GAME 1. Florida State [11] 2. Syracuse [12]			20 22 22 22 22 22 22 22 22 22 22 22 22 2	4 6 9 8 8 6 2 2 5 5 2 2 5 5 4 5 5 0 0 2 2 7 0	390 412 443 419 387 321 363 313 345 319 328 230 252 305 221 BIk 127 141	16.25 15.85 15.28 14.96 14.88 14.59 14.52 14.23 13.80 13.29 13.12 11.50 11.45 11.30 11.05
6. NC State 25 106 4.24 7. Notre Dame 26 102 3.92 8. Virginia Tech 22 85 3.86 9. Miami 27 104 3.85 10. Boston College 20 77 3.85 11. Pitt 22 83 3.77 12. Georgia Tech 26 90 3.46 13. Clemson 24 69 2.88 14. Wake Forest 22 48 2.18	1. Duke [20] 2. Georgia Tech [34] 3. North Carolina [49] 4. Syracuse 5. Notre Dame 6. Pitt 7. Florida State 8. Virginia Tech 9. Virginia 10. Clemson 11. NC State 12. Boston College 13. Wake Forest 14. Miami 15. Louisville BLOCKS PER GAME 1. Florida State [11] 2. Syracuse [12] 3. North Carolina [22]			20 22 22 22 22 22 22 22 22 22 22 22 22 2	44 66 99 88 86 66 22 55 22 25 55 44 45 50 00 00 00 00 00 00 00 00 00 00 00 00	390 412 443 419 387 321 363 313 345 319 328 230 252 305 221 BIK 127 141 137	16.25 15.85 15.28 14.96 14.88 14.59 14.52 14.23 13.80 13.29 13.12 11.50 11.45 11.30 11.05 8PG 5.08 4.72
7. Notre Dame 26 102 3.92 8. Virginia Tech 22 85 3.86 9. Miami 27 104 3.85 10. Boston College 20 77 3.85 11. Pitt 22 83 3.77 12. Georgia Tech 26 90 3.46 13. Clemson 24 69 2.88 14. Wake Forest 22 48 2.18	1. Duke [20] 2. Georgia Tech [34] 3. North Carolina [49] 4. Syracuse 5. Notre Dame 6. Pitt 7. Florida State 8. Virginia Tech 9. Virginia 10. Clemson 11. NC State 12. Boston College 13. Wake Forest 14. Miami 15. Louisville BLOCKS PER GAME 1. Florida State [11] 2. Syracuse [12] 3. North Carolina [22] 4. Duke [34]			24 22 22 22 22 22 22 22 22 22 22 22 22 2	44 66 99 88 86 66 22 55 55 50 22 77 70 00 65 55 88 99	390 412 443 419 387 321 363 313 345 319 328 230 252 305 221 BIk 127 141 137 109	16.25 15.85 15.28 14.96 14.88 14.59 14.52 14.23 13.80 13.29 13.12 11.50 11.45 11.30 11.05
9. Miami 27 104 3.85 10. Boston College 20 77 3.85 11. Pitt 22 83 3.77 12. Georgia Tech 26 90 3.46 13. Clemson 24 69 2.88 14. Wake Forest 22 48 2.18	1. Duke [20] 2. Georgia Tech [34] 3. North Carolina [49] 4. Syracuse 5. Notre Dame 6. Pitt 7. Florida State 8. Virginia Tech 9. Virginia 10. Clemson 11. NC State 12. Boston College 13. Wake Forest 14. Miami 15. Louisville BLOCKS PER GAME 1. Florida State [11] 2. Syracuse [12] 3. North Carolina [22] 4. Duke [34] 5. Virginia [39]			2. 2 2 2 2 2 2 2 2 2 2 2 2 2 2 2 2 2 2	44 66 99 88 86 62 22 55 54 44 44 55 00 00 00 00 00 00 00 00 00 00 00 00	390 412 443 419 387 363 313 345 319 328 230 252 201 252 201 111 109	16.25 15.85 15.28 14.96 14.88 14.59 14.52 14.23 13.80 13.29 11.50 11.45 11.30 11.05 8PG 5.08 4.72 4.74 4.74
10. Boston College 20 77 3.85 11. Pitt 22 83 3.77 12. Georgia Tech 26 90 3.46 13. Clemson 24 69 2.88 14. Wake Forest 22 48 2.18	1. Duke [20] 2. Georgia Tech [34] 3. North Carolina [49] 4. Syracuse 5. Notre Dame 6. Pitt 7. Florida State 8. Virginia Tech 9. Virginia 10. Clemson 11. NC State 12. Boston College 13. Wake Forest 14. Miami 15. Louisville BLOCKS PER GAME 1. Florida State [11] 2. Syracuse [12] 3. North Carolina [22] 4. Duke [34] 5. Virginia [39] 6. NC State			2. 2 2 2 2 2 2 2 2 2 2 2 2 2 2 2 2 2 2	44 66 99 88 86 62 22 55 55 60 90 90 90 90 90 90 90 90 90 90 90 90 90	390 412 443 419 387 321 363 313 345 230 252 305 221 81k 127 141 137 109 111 106	16.25 15.85 15.28 14.96 14.88 14.59 14.52 14.23 13.80 13.29 11.50 11.45 11.30 11.05 5.08 5.08 4.72 4.54 4.44 4.24
11. Pitt 22 83 3.77 12. Georgia Tech 26 90 3.46 13. Clemson 24 69 2.88 14. Wake Forest 22 48 2.18	1. Duke [20] 2. Georgia Tech [34] 3. North Carolina [49] 4. Syracuse 5. Notre Dame 6. Pitt 7. Florida State 8. Virginia Tech 9. Virginia 10. Clemson 11. NC State 12. Boston College 13. Wake Forest 14. Miami 15. Louisville BLOCKS PER GAME 1. Florida State [11] 2. Syracuse [12] 3. North Carolina [22] 4. Duke [34] 5. Virginia [39] 6. NC State 7. Notre Dame 8. Virginia Tech			2. 2 2 2 2 2 2 2 2 2 2 2 2 2 2 2 2 2 2	44 66 99 88 86 62 22 55 55 55 67 77 00 67 67 67 67 67 67 67 67 67 67 67 67 67	390 412 443 419 387 321 363 313 345 319 328 230 252 221 Blk 127 141 137 109 111 106 102 85	16.25 15.85 15.28 14.96 14.89 14.59 14.52 14.23 13.80 13.29 13.12 11.50 11.50 11.45 11.30 11.05
12. Georgia Tech 26 90 3.46 13. Clemson 24 69 2.88 14. Wake Forest 22 48 2.18	1. Duke [20] 2. Georgia Tech [34] 3. North Carolina [49] 4. Syracuse 5. Notre Dame 6. Pitt 7. Florida State 8. Virginia Tech 9. Virginia 10. Clemson 11. NC State 12. Boston College 13. Wake Forest 14. Miami 15. Louisville BLOCKS PER GAME 1. Florida State [11] 2. Syracuse [12] 3. North Carolina [22] 4. Duke [34] 5. Virginia [39] 6. NC State 7. Notre Dame 8. Virginia Tech 9. Miami			2. 2 2 2 2 2 2 2 2 2 2 2 2 2 2 2 2 2 2	44 66 99 88 86 66 22 25 55 55 44 45 55 50 0 22 77 70 0	390 412 443 419 387 321 363 313 345 329 328 230 252 305 221 Blk 127 141 137 109 111 106 102 85 104	16.25 15.85 15.28 14.96 14.52 14.52 14.23 13.80 11.50 11.45 11.30 11.05 8PG 5.08 4.72 4.72 4.74 4.24 3.92 3.86 3.86 3.86
13. Clemson 24 69 2.88 14. Wake Forest 22 48 2.18	1. Duke [20] 2. Georgia Tech [34] 3. North Carolina [49] 4. Syracuse 5. Notre Dame 6. Pitt 7. Florida State 8. Virginia Tech 9. Virginia 10. Clemson 11. NC State 12. Boston College 13. Wake Forest 14. Miami 15. Louisville BLOCKS PER GAME 1. Florida State [11] 2. Syracuse [12] 3. North Carolina [22] 4. Duke [34] 5. Virginia [39] 6. NC State 7. Notre Dame 8. Virginia Tech 9. Miami 10. Boston College			2. 2. 2. 2. 2. 2. 2. 2. 2. 2. 2. 2. 2. 2	44	390 412 443 449 387 321 363 313 345 319 328 230 2252 305 221 BIK 127 141 137 109 111 106 102 85	16.25 15.85 15.28 14.96 14.52 14.23 13.80 13.12 11.50 11.45 11.30 11.05 8PG 5.08 4.72 4.72 4.72 4.74 4.24 3.92 3.86 3.85 3.85
14. Wake Forest 22 48 2.18	1. Duke [20] 2. Georgia Tech [34] 3. North Carolina [49] 4. Syracuse 5. Notre Dame 6. Pitt 7. Florida State 8. Virginia Tech 9. Virginia 10. Clemson 11. NC State 12. Boston College 13. Wake Forest 14. Miami 15. Louisville BLOCKS PER GAME 1. Florida State [11] 2. Syracuse [12] 3. North Carolina [22] 4. Duke [34] 5. Virginia [39] 6. NC State 7. Notre Dame 8. Virginia Tech 9. Miami 10. Boston College 11. Pitt			2. 2 2 2 2 2 2 2 2 2 2 2 2 2 2 2 2 2 2	44 66 9 88 86 66 22 55 25 55 27 77 00 65 55 88 89 99 99 44 44 55 55 55 66 66 22 27 77 70 70 70 70 70 70 70 70 70 70 70 70	390 412 443 449 387 321 363 313 345 319 328 230 252 221 BIK 127 141 137 109 106 102 85 104 77 83	16.25 15.85 15.28 14.96 14.59 14.52 14.23 13.20 13.29 11.50 11.45 5.04 4.72 4.72 4.54 4.44 4.24 3.85 3.85 3.85 3.85 3.85 3.85 3.87
	1. Duke [20] 2. Georgia Tech [34] 3. North Carolina [49] 4. Syracuse 5. Notre Dame 6. Pitt 7. Florida State 8. Virginia Tech 9. Virginia 10. Clemson 11. NC State 12. Boston College 13. Wake Forest 14. Miami 15. Louisville BLOCKS PER GAME 1. Florida State [11] 2. Syracuse [12] 3. North Carolina [22] 4. Duke [34] 5. Virginia [39] 6. NC State 7. Notre Dame 8. Virginia Tech 9. Miami 10. Boston College 11. Pitt 12. Georgia Tech			2. 2. 2. 2. 2. 2. 2. 2. 2. 2. 2. 2. 2. 2	44 66 9 88 86 66 22 55 55 55 77 00 65 55 55 77 77 70 9 9 9 9	390 412 443 419 387 321 363 313 345 319 328 230 252 221 BIK 137 109 111 106 102 85 104 77 88 3 90	16.25 15.85 15.28 14.96 14.52 14.52 14.23 13.29 13.12 11.50 11.05 8PG 5.08 4.72 4.74 4.74 4.24 3.85 3.85 3.85 3.85 3.87 3.46
10. E00137111C 20 31 1.03	1. Duke [20] 2. Georgia Tech [34] 3. North Carolina [49] 4. Syracuse 5. Notre Dame 6. Pitt 7. Florida State 8. Virginia Tech 9. Virginia 10. Clemson 11. NC State 12. Boston College 13. Wake Forest 14. Miami 15. Louisville BLOCKS PER GAME 1. Florida State [11] 2. Syracuse [12] 3. North Carolina [22] 4. Duke [34] 5. Virginia [39] 6. NC State 7. Notre Dame 8. Virginia Tech 9. Miami 10. Boston College 11. Pitt 12. Georgia Tech 13. Clemson			2. 2. 2. 2. 2. 2. 2. 2. 2. 2. 2. 2. 2. 2	44 66 99 88 86 66 22 55 22 55 50 00 27 77 77 70 00 66 66 22 77 77	390 412 443 419 387 321 363 313 345 319 328 230 252 251 881k 127 141 137 109 111 106 102 85 104 77 83	16.25 15.85 15.28 14.96 14.52 14.52 14.52 14.23 13.80 11.50 11.45 11.30 11.05 5.08 4.72 4.74 4.24 4.24 4.24 4.24 4.24 4.24
	1. Duke [20] 2. Georgia Tech [34] 3. North Carolina [49] 4. Syracuse 5. Notre Dame 6. Pitt 7. Florida State 8. Virginia Tech 9. Virginia 10. Clemson 11. NC State 12. Boston College 13. Wake Forest 14. Miami 15. Louisville BLOCKS PER GAME 1. Florida State [11] 2. Syracuse [12] 3. North Carolina [22] 4. Duke [34] 5. Virginia [39] 6. NC State 7. Notre Dame 8. Virginia Tech 9. Miami 10. Boston College 11. Pitt 12. Georgia Tech 13. Clemson 14. Wake Forest			2. 2. 2. 2. 2. 2. 2. 2. 2. 2. 2. 2. 2. 2	44 66 99 88 86 66 22 25 55 44 55 50 00 22 27 70 00 66 66 22 25 55 55 55 66 66 22 22 55 55 55 55 55 55 55 55 55 55 55	390 412 443 449 387 321 363 345 319 328 230 2252 305 221 441 137 109 111 106 102 85 104 77 83 90 48	16.25 15.85 15.28 14.96 14.96 14.59 14.52 14.23 13.80 13.29 13.12 11.50 5.04 4.72 4.54 4.44 4.24 3.92 3.85 3.85 3.87 3.85 3.87 3.85 3.85 3.77 3.48 2.88 2.18

STEALS PER GAME		G	StI	SPG
1. Georgia Tech [8]		26	236	9.08
2. Duke [26]		24	197	8.21
3. Syracuse [34]		28	227	8.11
4. NC State [36]		25	202	8.08
5. Florida State		25	182	7.28
6. Boston College		20	143	7.15
7. North Carolina		29	204	7.03
8. Miami		27	179	6.63
9. Wake Forest		22	136	6.18
10. Clemson		24	146	6.08
11. Pitt		22	133	6.05
12. Virginia		25	123	4.92
13. Virginia Tech		22	106	4.82
14. Louisville		20	96	4.80
15. Notre Dame		26	111	4.27
DEFENSIVE REBOUND PCT.	G	D-Reb	Opp OR	D-Reb%
1. Virginia	25	628	183	.774
2. Virginia Tech	22	556	179	.756
3. Wake Forest	22	520	181	.742
4. Louisville	20	539	191	.738
5. Pitt	22	564	200	.738
6. Miami	27	688	245	.737
7. North Carolina	29	786	282	.736
8. Clemson	24	575	212	.731
9. Boston College	20	478	192	.713
10. Duke	24	579	237	.710
11. Notre Dame	26	681	289	.702
12. Georgia Tech	26	582	254	.696
13. Florida State	25	641	297	.683
14. NC State	25	567	263	.683
15. Syracuse	28	702	362	.660
OFFENSIVE REBOUND PCT.	G	0-Reb	Onn DR	0-Reb%
1. North Carolina	29	457	660	.409
2. Pitt	22	279	529	.345
3. Florida State	25	277	529	.344
4. Duke	24	272	572	.322
5. Louisville	20	225	478	.320
6. NC State	25	245	578	.298
7. Syracuse	28	288	698	.292
8. Virginia Tech	22	204	529	.278
9. Miami	27	256	691	.270
10. Clemson	24	208	575	.266
11. Wake Forest	22	198	568	.258
12. Boston College	20	188	550	.255
13. Georgia Tech	26	205	636	.244
14. Virginia	25	163	554	.227
15. Notre Dame	26	187	664	.220
is. Hour E Dallie	LU	101	004	.440

 ${\it Brackets: denotes \ top \ 50 \ in \ NCAA \ Division \ I \ statistics \ rankings}$

SCORING

2020-21 ACC Individual Statistic Leaders

G FG 3FG FT Pts. PPG

SCORING	G	ru	316	П	PIS.	PPU
1. Hurt, Matthew - Duke	24	164	56	55	439	18.29
2. Champagnie, Justin - Pitt	20	134	23	69	360	18.00
3. Boeheim, Buddy - Syr	25	161	77	45	444	17.76
4. Wright, Moses - GT	25	175	12	73	435	17.40
5. Wong, Isaiah - Miami	27	155	50	102	462	17.11
6. Jones, Carlik - Lou	19	113	18	75	319	
	25	147	63	43		16.00
7. Hauser, Sam - UVa						
8. Alvarado, Jose - GT	26	141	46	67	395	
9. Aluma, Keve - VT	22	118	20	78	334	
10. Devoe, Michael - GT	26	136	58	61	391	15.04
11. Hubb, Prentiss - ND	26	134	65	46	379	14.58
12. Heath, Jay - BC	19	103	42	28	276	14.53
13. Johnson, Xavier - Pitt	18	80	25	70		14.17
14. Guerrier, Quincy - Syr	28	146	23	68	383	
	24	124		52		
15. Simms, Aamir - Clem			22		322	
16. Griffin, Alan - Syr	28	132	56	52		13.29
17. Laszewski, Nate - ND	26	119	36	71		13.27
18. Steward, DJ - Duke	24	113	43	43	312	13.00
19. Huff, Jay - UVa	25	127	29	41	324	12.96
20. Hellems, Jericole - NCSU	25	119	31	54	323	12.92
			-	-		
FIELD GOAL PERCENTAGE			G	FG	Att	Pct
1. Huff, Jay - UVa [16]			25	127	217	
2. Hurt, Matthew - Duke [38]			24	164		
3. Simms, Aamir - Clem [47]			24	124	233	
4. Wright, Moses - GT [49]			25	175	329	
5. Alvarado, Jose - GT			26	141	280	.504
6. Hauser, Sam - UVa			25	147	292	.503
7. Guerrier, Quincy - Syr			28	146		.493
8. Aluma, Keve - VT			22	118		
9. Champagnie, Justin - Pitt			20	134		.477
10. Devoe, Michael - GT			26	136	298	.456
FREE THROW PERCENTAGE			G	FT	Att	Pct
1. Dolezaj, Marek - Syr			28	87	102	.853
2. Alvarado, Jose - GT			26	67	80	
3. Jones, Carlik - Lou			19	75	92	
4. Wong, Isaiah - Miami			27	102	127	
5. Funderburk, DJ - NCSU			21	80	101	
6. Johnson, Xavier - Pitt			18	70	89	
7. Williamson, Daivien - Wake			22	55	70	
8. Radford, Tyrece - VT			18	49	64	.766
9. Gray, RaiQuan - FSU			25	71	93	.763
10. Aluma, Keve - VT			22	78	108	
To: Mama, Nove Ti					100	
3-PT FG PERCENTAGE (MIN. 2.5 3F	c/c)		G	3FG	Att	Pct
	0/0)					
1. Hauser, Sam - UVa [15]			25	63	151	
2. Boeheim, Buddy - Syr			25	77	201	
3. Hubb, Prentiss - ND			26	65	190	.342
REBOUNDS PER GAME		G	0ff	Def	Tot	RPG
1. Champagnie, Justin - Pitt [8]		20	67	154	221	11.05
2. Guerrier, Quincy - Syr		28	77	158		
		18			145	
3. Williamson, Samuell - Lou			37	108		
4. Wright, Moses - GT		25	79	122	201	
5. Aluma, Keve - VT		22	56			7.9
6. Bacot, Armando - UNC		29	92	135	227	7.83
7. Withers, Jae'Lyn - Lou		20	51	102	153	7.65
8. Sharpe, Day'Ron - UNC		29	98	122	220	7.59
9. Laszewski, Nate - ND		26	33	157	190	7.3
10. Mitchell, Steffon - BC		16	32	84	116	7.25
OFFENSIVE REBOUNDS				G	Reb	ORPG
1. Sharpe, Day'Ron - UNC [20]				29	98	3.38
2. Champagnie, Justin - Pitt [21]				20	67	3.35
3. Bacot, Armando - UNC [35]				29	92	3.17
4. Wright, Moses - GT [36]				25	79	3.16
5. Guerrier, Quincy - Syr				28	77	2.75
6. Withers, Jae'Lyn - Lou				20	51	2.55

5. Guerrier, Quincy - Syr 6. Withers, Jae'Lyn - Lou 7. Aluma, Keve - VT

8. Simms, Aamir - Clem 9. Brooks, Nysier - Miami

10. Oguama, Ody - Wake

51 56 2.55 2.55

2.46 59 64

20 22

24 27

20 47

DEFENSIVE REBOUNDS	G	Reb	DRPG
1. Champagnie, Justin - Pitt [10]	20	154	7.70
2. Laszewski, Nate - ND	26	157	6.04
3. Williamson, Samuell - Lou	18	108	6.00
4. Hauser, Sam - UVa	25	149	5.96
5. Guerrier, Quincy - Syr	28	158	5.64
6. Aluma, Keve - VT	22	118	5.36
7. Huff, Jay - UVa	25	134	5.36
8. Mitchell, Steffon - BC	16	84	5.25
9. Withers, Jae'Lyn - Lou	20	102	5.10
10. Gray, RaiQuan - FSU	25	123	4.92
ASSISTS PER GAME	G	Ast	APG
1. Hubb, Prentiss - ND [14]	26	152	5.85
2. Johnson, Xavier - Pitt [17]	18	103	5.72
3. Clark, Kihei - UVa	25	113	4.52
4. Jones, Carlik - Lou	19	85	4.47
5. Barnes, Scottie - FSU	24	98	4.08
6. Alvarado, Jose - GT	26	106	4.08
7. Goldwire, Jordan - Duke	24	96	4.00
8. Love, Caleb - UNC	29	104	3.59
9. Girard III, Joseph - Syr	28	98	3.50
10. Devoe, Michael - GT	26	87	3.35
STEALS PER GAME	G	StI	BPG
1. Alvarado, Jose - GT [2]	26	74	2.85
2. Goldwire, Jordan - Duke [14]	24	54	2.25
3. Ashton-Langford, Makai - BC	15	26	1.73
4. Richmond, Kadary - Syr	28	46	1.64
5. Usher, Jordan - GT	26	42	1.62
6. Wright, Moses - GT	25	37	1.48
7. Barnes, Scottie - FSU	24	35	1.46
8. Polite, Anthony - FSU	21	30	1.43
9. Moore, Shakeel - NCSU	25	35	1.40
10. Girard III, Joseph - Syr	28	39	1.39
		050	
3-PT FG MADE PER GAME	G	3FG	3PG
1. Boeheim, Buddy - Syr [22]	25		3.08
2. Hauser, Sam - UVa	25	63	2.52
3. Hubb, Prentiss - ND	26	65	2.50
4. Hurt, Matthew - Duke	24	56	2.33
5. Devoe, Michael - GT	26	58	2.23
6. Heath, Jay - BC	19	42	2.21
7. Murphy III, Trey - UVa	25	52	2.08
8. Walton, Kerwin - UNC	29	58	2.00
8. Griffin, Alan - Syr	28	56	2.00
8. Kelly, Rich - BC	16	32	2.00
DI OCKED CHOTC DED CAME	0	DII.	000
BLOCKED SHOTS PER GAME 1. Bates, Manny - NCSU [11]	<i>G</i> 24	BIk 64	BPG
			2.67
2. Huff, Jay - UVa [12]	25	66	2.64
3. Felder, CJ - BC [26]	19 26	41 49	2.16
4. Durham, Juwan - ND [40]			1.88
5. Griffin, Alan - Syr	28 25	46 41	1.64
6. Wright, Moses - GT 7. Williams, Mark - Duke	23	32	1.64 1.39
8. Koprivica, Balsa - FSU	24	33	1.38
9. Aluma, Keve - VT	22	29	1.32
10. Champagnie, Justin - Pitt	20	25	1.25
			No.
			The same of

ASSIST/TURNOVER RATIO	G	Α	T0	Ratio
1. Goldwire, Jordan - Duke [21]	24	96	34	2.82
2. Beekman, Reece - UVa [30]	25	75	29	2.59
3. Bede, Wabissa - VT [48]	22	69	30	2.30
4. Jones, Carlik - Lou	19	85	39	2.18
5. Clark, Kihei - UVa	25	113	53	2.13
6. Alvarado, Jose - GT	26	106	53	2.00
7. Richmond, Kadary - Syr	28	86	44	1.95
8. Ashton-Langford, Makai - BC	15	48	25	1.92
9. Dolezaj, Marek - Syr	28	92	48	1.92
10. Hubb, Prentiss - ND	26	152	83	1.83
MINUTES PER GAME		G	Min	MPG
MINUTES PER GAME 1. Jones, Carlik - Lou [10]		G 19	Min 713	MPG 37.55
		19		
1. Jones, Carlik - Lou [10]	- 7	19 26	713	37.55
1. Jones, Carlik - Lou [10] 2. Alvarado, Jose - GT [18]	- 7	19 26 26	713 965	37.55 37.10
1. Jones, Carlik - Lou [10] 2. Alvarado, Jose - GT [18] 3. Hubb, Prentiss - ND [21]	i	19 26 26 25	713 965 963	37.55 37.10 37.02
1. Jones, Carlik - Lou [10] 2. Alvarado, Jose - GT [18] 3. Hubb, Prentiss - ND [21] 4. Boeheim, Buddy - Syr [32]		19 26 26 25 27	713 965 963 906	37.55 37.10 37.02 36.23
1. Jones, Carlik - Lou [10] 2. Alvarado, Jose - GT [18] 3. Hubb, Prentiss - ND [21] 4. Boeheim, Buddy - Syr [32] 5. Wong, Isaiah - Miami	1	19 26 26 25 27	713 965 963 906 958	37.55 37.10 37.02 36.23 35.47
1. Jones, Carlik - Lou [10] 2. Alvarado, Jose - GT [18] 3. Hubb, Prentiss - ND [21] 4. Boeheim, Buddy - Syr [32] 5. Wong, Isaiah - Miami 6. Wright, Moses - GT	1	19 26 26 25 27 25 19	713 965 963 906 958 883	37.55 37.10 37.02 36.23 35.47 35.34
1. Jones, Carlik - Lou [10] 2. Alvarado, Jose - GT [18] 3. Hubb, Prentiss - ND [21] 4. Boeheim, Buddy - Syr [32] 5. Wong, Isaiah - Miami 6. Wright, Moses - GT 7. Johnson, David - Lou		19 26 26 225 27 27 225 19	713 965 963 906 958 883 667	37.55 37.10 37.02 36.23 35.47 35.34 35.11
1. Jones, Carlik - Lou [10] 2. Alvarado, Jose - GT [18] 3. Hubb, Prentiss - ND [21] 4. Boeheim, Buddy - Syr [32] 5. Wong, Isaiah - Miami 6. Wright, Moses - GT 7. Johnson, David - Lou 8. Dolezaj, Marek - Syr		19 26 26 25 27 25 19 28	713 965 963 906 958 883 667 980	37.55 37.10 37.02 36.23 35.47 35.34 35.11 35.01

To be ranked, a player must have played in 75% of their team's games Brackets: denotes top 50 in NCAA Division I statistics rankings



DUKE TRADITION

The Duke Tradition	66
Individual Honors	67-71
Hall of Fame Inductees	71
NCAA Tournament History	72-81
ACC Tournament History	82-85
In-Season Tournament Results	s 86-87
Foreign Exhibition Tours	87
Poll History	88-94
Sports Illustrated Covers	95
ESPN College GameDay	95
Retired Jerseys	96-102
All-Time Jersey Numbers	103
Lettermen	104-105
Duke in the NBA	106-108
International Basketball	109-110



The Duke Basketball Tradition

Duke University's love affair with the sport of basketball dates back to the very first collegiate game played in the state of North Carolina on March 2, 1906, when Duke was still Trinity College. Although Trinity lost that initial game to Wake Forest by a 24-10 score, it wasn't long before the sport caught on and won respect throughout campus.

The father of the sport was Wilbur Wade "Cap" Card. A 1900 Trinity graduate, Card went to Harvard for postgraduate work and then returned to his alma mater and introduced the sport in the spring of 1906.

It was greeted with enthusiasm by the school paper, *The Chronicle*. In a front page story on Jan. 30, 1906, *The Chronicle* reported the anticipated arrival of a new sport.

"It is well-nigh a certainty that Trinity is to have another game added to her list of athletic sports in the near future. The game in question is basketball, one of the most fascinating and most intensely interesting indoor sports known today.

"Anyone witnessing it will never forget it. The play is extremely fast and vigorous, yet open enough for an onlooker to follow the movement of the ball and the players."

The assessment still holds true more than 100 years later.

H.E. Spence, a reserve player in the first game, gave it the following critique. "It was easy to explain the small scores. First of all, the game was very much slower. The ball was tossed up at the center at the beginning of each quarter as well as the beginning of the game and the half. It was also thrown up after each point scored.

"Then, too, it was very difficult to throw goals when your guard was tattooing your ribs with his elbow, bumping you with his hip, stepping on your toe, or grabbing you by the belt."

Card's second season produced a winning record, and his fourth team went 8-1.

For the next decade-and-a-half, basketball at Trinity/Duke witnessed a constant changing of the guard, with no fewer than 10 different coaches handling the team from 1913 until 1928.

While basketball in North Carolina may have started at Trinity College in 1906, the real birth of the game came 20 years later on the day Eddie Cameron accepted a position at Duke.

Cameron not only became the then-winningest basketball coach in school history, and an extremely successful football replacement as well, he became Duke Athletics.

Cameron and his troops entered the Southern Conference and advanced all the way to the tournament final in the school's first year in the league. That success has continued throughout the years with the likes of Gerry Gerard, Harold Bradley, Vic Bubas, Bill Foster, and finally Mike Krzyzewski guiding one of the most prestigious programs in all of college athletics.

Individually, 11 Blue Devils have earned National Player of the Year honors a total of 14 times, six have been chosen National Defensive Player of the Year nine times, 50 have been named AII-Americans and 18 times has a Duke player been named ACC Player of the Year.

In college basketball's modern era (since 1949), no team in the nation has boasted more consensus first-team All-Americans than Duke's 24. Duke also leads the nation in most National Player of the Year selections from the Associated Press (seven), Naismith (eight), NABC (six), and Wooden (six).

Duke's Jason Williams was the seventh player in history to repeat as National Player of the Year (2001-02), with J.J. Redick doing so in 2005 and 2006. In 2001, Shane Battier and Williams became the first teammates to share National Player of the Year honors by the major outlets.

Battier joined UNLV's Stacey Augmon and Wake Forest's Tim Duncan as the only three-time winners of the NABC National Defensive Player of the Year award (1999-01).

Marvin Bagley Ill's magnificent freshman season in 2018 was capped by him becoming just the third player to lead the ACC in scoring, rebounding and shooting percentage in a single-season. He was just the second player in ACC history to earn Player of the Year and Rookie of the Year in the same season.

Duke headlined college basketball from start to finish in 2019 behind a pair of star-studded freshmen that led the Blue Devils to 32 wins and an ACC Tournament title. Zion Williamson was the consensus National Player of the Year and joined classmate RJ Barrett as consensus first-team All-Americans -- the first time in NCAA history a pair of freshman teammates were each named consensus first-team All-Americans in the same season.

Although the 2019-20 season was cut short by the COVID-19 pandemic that canceled both the ACC and NCAA Tournaments, Duke became the first team in ACC history to sweep the league's three major player awards with Tre Jones being named both the ACC Player of the Year and Defensive Player of the Year and Vernon Carey Jr., being selected the ACC Freshman of the Year.

Thanks in part to its history of elite players and coaches, Duke has never experienced more than three losing seasons in succession and currently owns a streak of 92 consecutive years of 10 wins or more. The Blue Devils have won 20 or more games 55 times and 30 or more contests 15 times in school history. Now entering its 116th season of play, Duke has collected the fourthmost wins in college basketball history with 2,201 victories to its credit.



NCAA ALL-TIME WINNINGEST SCHOOLS BY VICTORIES

No.	School	Seasons	Won	Lost	Tied	Pct.
1.	Kentucky	119	2,327	728	1	.762
2.	Kansas	123	2,323	871	0	.727
3.	North Carolina	111	2,293	829	0	.734
4.	Duke	116	2,214	904	0	.710
5.	Temple	127	1,945	1,107	0	.637
6.	Syracuse	120	1,940	932	0	.675
7.	UCLA	102	1,928	874	0	.688
8.	Notre Dame	116	1,911	1,055	1	.644
9.	St. John's (N.Y.)	114	1,887	1,055	0	.641
10.	Indiana	121	1,868	1,077	0	.634
11.	Arizona	117	1,851	966	1	.657
12.	Cincinnati	120	1,848	1,036	0	.641
13.	Utah	113	1,847	1,032	0	.642
14.	Purdue	123	1,837	1,061	0	.634
15.	Western Kentucky	107	1,836	944	0	.660
16.	Illinois	116	1,835	1,029	0	.641
17.	Texas	116	1,828	1,105	0	.623
18.	BYU	119	1,826	1,108	0	.622
19.	Washington	126	1,812	1,222	0	.597
20.	Penn	120	1,806	1,123	2	.616

NCAA ALL-TIME WINNINGEST SCHOOLS BY PERCENTAGE (MIN. 25 SEASONS IN DIVISION I)

No.	School	Seasons	Won	Lost	Tied	Pct.
1.	Kentucky	119	2,327	728	1	.762
2.	North Carolina	111	2,293	829	0	.734
3.	Kansas	123	2,323	871	0	.727
4.	Duke	116	2,214	904	0	.710
5.	UCLA	102	1,928	874	0	.688
6.	UNLV	63	1,291	587	0	.687
7.	Syracuse	120	1,940	932	0	.675
8.	Western Kentucky	107	1,836	944	0	.660
9.	Villanova	102	1,817	948	0	.657
	Arizona	117	1,851	966	1	.657
11.	Louisville	110	1,759	940	0	.652
12.	VCU	53	1,001	537	0	.651
13.	Murray State	96	1,676	916	0	.647
14.	Notre Dame	116	1,911	1,055	1	.644
15.	Norfolk State	68	1,256	700	0	.642
	Utah	113	1,847	1,032	0	.642
16.	St. John's (N.Y.)	114	1,887	1,055	0	.641
	Connecticut	121	1,716	960	0	.641
	Cincinnati	120	1,848	1,036	0	.641
	Illinois	116	1,835	1,029	0	.641
20.	Temple	127	1,945	1,107	0	.637

	Honors
NATIONAL PLAYER OF	THE YEAR
<i>List by Player</i> Dick Groat	⁶ 195
Dick Groat	13 1957 13 1957
Art Heyman	1, 3, 6, 12, 13, 14 1963
Johnny Dawkins	⁷ 1986
	3, 7, 13, 14 198 9
Danny Ferry	1, 2, 3, 7, 8, 9, 10, 12, 14, 15 1997
Christian Laettner	1, 3, 7, 8, 9, 12, 14, 15 1990
Elton Brand	1, 2, 4, 5, 7, 9, 11, 12, 14, 15 200
Shane Battier	
Jason Williams	8 200
Jason Williams	1, 2, 5, 7, 8, 9, 12, 14, 15 2002
J.J. Redick	9 2005
J.J. Redick	1, 2, 7, 8, 9, 12, 14, 15 2006
Marvin Bagley III	2 2018
Zion Williamson	1, 2, 7, 8, 12, 14, 15 2019
Associated Press ¹ , Basketball 1	ving Player of the Year honor
Associated Fress , basketball in Chevrolet⁴, ESPN⁵, Helms⁴, Na Howard™, Sports Illustrated™, Th Wooden¹⁵	ismith ⁷ , NABC ⁸ , Rupp ⁹ , Scripp
	nizes the following: Associate
Press, Basketball Times, Naisn	
CBS/Chevrolet, Helms, Rupp, S	r presented: Basketball Week.
свзуспечтотец, пення, кирр, з	спррътомани, от
NATIONAL DEFENSIVE	PLAYER OF THE YEA
Tommy Amaker	198
Billy King	1988
Grant Hill	1993
Steve Wojciechowski	1998
Shane Battier	1999
Shane Battier	2000
Shane Battier	200
Shelden Williams	2005
Shelden Williams	200
As selected by the NABC	2000
Mike Krzyzewski Mike Krzyzewski Mike Krzyzewski	^{1,2,7} 1980 ⁴ 1989 ⁵ 199
Mike Krzyzewski	^{4,6} 1992
Mike Krzyzewski	11997
Mike Krzyzewski	4,51999
Mike Krzyzewski	
	² 2000
Mike Krzyzewski Mike Krzyzewski Mike Krzyzewski	² 2000 ⁸ 200
Mike Krzyzewski Mike Krzyzewski	² 2000 ⁸ 200 ³ 200
Mike Krzyzewski Mike Krzyzewski Coach of the Year honors sele Chevrolet ² , Claire Bee ³ , Naismi	² 2000 ⁸ 200 ³ 2004 ected by Basketball Times ¹ , CB
Mike Krzyzewski Mike Krzyzewski Coach of the Year honors sele Chevrolet ² , Claire Bee ³ , Naismi	² 2000 ⁸ 200 ³ 2004 ected by Basketball Times ¹ , CB
Mike Krzyzewski Mike Krzyzewski Coach of the Year honors sele Chevrolet ² , Claire Bee ³ , Naismi	² 2000 ⁸ 200 ³ 200- cected by Basketball Times ¹ , CB tith ⁴ , NABC ⁵ , The Sporting News
Mike Krzyzewski Mike Krzyzewski Coach of the Year honors sele Chevrolet ² , Claire Bee ³ , Naismi UPI ⁷ , Victor Awards ⁸ NATIONAL FRESHMAN	² 2000 ⁸ 200 ³ 200- seted by Basketball Times', CB tht ⁴ , NABC ⁵ , The Sporting News
Mike Krzyzewski Mike Krzyzewski Coach of the Year honors sele Chevrolet ² , Claire Bee ³ , Naismi UPI ⁷ , Victor Awards ⁸	² 2000 ⁸ 200 ⁸ 2004 ⁹ 2004 ⁹ 2004 ¹ 2004 ¹ 2004 ¹ 2004 ¹ 2004 ¹ 2004 ¹ 2004
Mike Krzyzewski Mike Krzyzewski Coach of the Year honors sele Chevrolet ² , Claire Bee ² , Naismi UPI ⁷ , Victor Awards ⁸ NATIONAL FRESHMAN Luol Deng Jabari Parker	² 2000 ⁸ 200 ³ 2000 **ceted by Basketball Times', CB **th', MABC*, The Sporting New. I OF THE YEAR ¹ 200- ¹ 201-
Mike Krzyzewski Mike Krzyzewski Coach of the Year honors sele Chevrolet ⁸ , Claire Bee ⁹ , Naismi UPI ⁹ , Victor Awards ⁸ NATIONAL FRESHMAN Luol Deng Jabari Parker Jahlil Okafor Marvin Bagley III	² 2000 ⁸ 200 ³ 200 ³ 200- **Ceted by Basketball Times', CB **Ith4, NABC5, The Sporting New: 1 OF THE YEAR ¹ 200- ¹ 201- ² 201- ² 201- ² 201- ² 201-
Mike Krzyzewski Mike Krzyzewski Coach of the Year honors sele Chevrolet ⁸ , Claire Bee ⁹ , Naismi UPI ⁹ , Victor Awards ⁸ NATIONAL FRESHMAN Luol Deng Jabari Parker Jahlil Okafor Marvin Bagley III	2 2000 8 200 3 200 3 200 3 200 4 200 4 200 1 201 2 3 2018
Mike Krzyzewski Mike Krzyzewski Coach of the Year honors sele Chevrolet [®] , Claire Bee [®] , Naismi UPI [®] , Victor Awards [®] NATIONAL FRESHMAN Luol Deng Jabari Parker Jahlil Okafor Marvin Bagley III Zion Williamson Vernon Carey Jr.	2 2000 8 200 8 200 8 200 2000 2000 2000
Mike Krzyzewski Mike Krzyzewski Coach of the Year honors sele Chevrolet [®] , Claire Bee [®] , Naismi UPI [®] , Victor Awards [®] NATIONAL FRESHMAN Luol Deng Jabari Parker Jahlil Okafor Marvin Bagley III Zion Williamson Vernon Carey Jr.	2 2000 8 200 8 200 8 200 2000 2000 2000
Mike Krzyzewski Mike Krzyzewski Coach of the Year honors sele Chevrolet', Claire Bee', Naismi UPI', Victor Awards' NATIONAL FRESHMAN Luol Deng Jabari Parker Jahlil Okafor Marvin Bagley III Zion Williamson Vernon Carey Jr. As selected by the USBWA', NA	2 2000 8 200 8 200 8 200 2004 2004 2004 2006 2007 2007 2007 2007 2007 2007 2007
Mike Krzyzewski Mike Krzyzewski Coach of the Year honors sele Chevrolet ² , Claire Bee ² , Naismi UPI ² , Victor Awards ² NATIONAL FRESHMAN Luol Deng Jabari Parker Jahlil Okafor Marvin Bagley III Zion Williamson Vernon Carey Jr. As selected by the USBWA ² , NA JERRY WEST AWARD	2 200(8 200 8 200 3 200 2 200 2 200 3 200 2 200 2 200 1 200 1 201 2 201 2 201 2 202(BC², Basketball Times²
Mike Krzyzewski Mike Krzyzewski Coach of the Year honors sele Chevrolet ⁸ , Claire Bee ⁸ , Naismi UPI ⁹ , Victor Awards ⁸ NATIONAL FRESHMAN Luol Deng Jabari Parker Jahlil Okafor Marvin Bagley III Zion Williamson Vernon Carey Jr. As selected by the USBWA ⁸ , NA JERRY WEST AWARD RJ Barrett	2 2000 8 200 8 200 3 200 ccted by Basketball Times; Cell 1 OF THE YEAR 1 200 1 201 1 201 2 2020 1 23 2011 2 3 2010 2 2020 1 BC ² , Basketball Times ³
Mike Krzyzewski Mike Krzyzewski Coach of the Year honors sele Chevrolet ⁶ , Claire Bee ⁸ , Naismi UPP, Victor Awards ⁸ NATIONAL FRESHMAN Luol Deng Jabari Parker Jahlil Okafor Marvin Bagley III Zion Williamson Vernon Carey Jr. As selected by the USBWA!, NA JERRY WEST AWARD RJ Barrett Top shooting guard as selecte	2 200(8 200 8 200 8 200 9 200 9 200 9 200 9 200 9 201 1 0F THE YEAR 1 200 1 201 1 201 2 3 201 1 22 202(1 BC², Basketball Times³ 201 4 by the Hall of Fame
Mike Krzyzewski Mike Krzyzewski Coach of the Year honors sele Chevrolet', Claire Bee', Naismi UPI', Victor Awards' NATIONAL FRESHMAN Luol Deng Jabari Parker Jahlil Okafor Marvin Bagley III Zion Williamson Vernon Carey Jr. As selected by the USBWA', NA JERRY WEST AWARD RJ Barrett Top shooting guard as selecte KARL MALONE AWARE	2 200(8 200 8 200 8 200 8 200 9 200 9 200 9 200 9 200 9 201 9 201 9 201 9 201 9 201 9 202 9 202 9 202 9 202 9 202 9 202 9 202 9 202 9 202 9 202 9 202 9 202 9 202 9 202 9 202 9 202 9 202 9 203
Mike Krzyzewski Mike Krzyzewski Coach of the Year honors sele Chevrolet's, Claire Bee's, Naismi UPI', Victor Awards's NATIONAL FRESHMAN Luol Deng Jabhii Okafor Marvin Bagley III Zion Williamson Vernon Carey Jr. As selected by the USBWA', NA JERRY WEST AWARD RJ Barrett Top shooting guard as selecte KARL MALONE AWARE Zion Williamson	2 2000 8 200 8 200 3 2004 ceted by Basketball Times; CB 1 OF THE YEAR 1 2004 1 2014 1 2016 2 3 2018 1 23 2018 1 2020 1 2016 1 20
Mike Krzyzewski Mike Krzyzewski Coach of the Year honors sele Chevrolet's, Claire Bee's, Naismi UPI', Victor Awards's NATIONAL FRESHMAN Luol Deng Jabhii Okafor Marvin Bagley III Zion Williamson Vernon Carey Jr. As selected by the USBWA', NA JERRY WEST AWARD RJ Barrett Top shooting guard as selecte KARL MALONE AWARE Zion Williamson	2 2000 8 200 8 200 3 2004 ceted by Basketball Times; CB 1 OF THE YEAR 1 2004 1 2014 1 2016 2 3 2018 1 23 2018 1 2020 1 2016 1 20
Mike Krzyzewski Mike Krzyzewski Coach of the Year honors sele Chevrolet ⁶ , Claire Bee ⁸ , Naismi UPI ⁷ , Victor Awards ⁸ NATIONAL FRESHMAN Luol Deng Jabari Parker Jahlil Okafor Marvin Bagley III Zion Williamson Vernon Carey Jr. As selected by the USBWA!, NA JERRY WEST AWARD RJ Barrett Top shooting guard as selected KARL MALONE AWARD Top power forward as selected	2 2000 8 200 8 200 8 200 2 2004 2 2006 2 2006 2 2006 2 2007 2 2007 2 2010 2 3 2010 2 2
Mike Krzyzewski Mike Krzyzewski Coach of the Year honors sele Chevrolet ⁶ , Claire Bee ⁸ , Naismi UPP, Victor Awards ⁸ NATIONAL FRESHMAN Luol Deng Jabari Parker Jahlil Okafor Marvin Bagley III Zion Williamson Vernon Carey Jr. As selected by the USBWA!, NA JERRY WEST AWARD RJ Barrett Top shooting guard as selecte KARL MALONE AWARE Zion Williamson Top power forward as selected	2 2000 8 200 8 200 8 200 2 2004 seted by Basketball Times', CB 1 OF THE YEAR 1 2000 1 2010 2 3 2010 2 3 2010 2 3 2010 2 4 2010 2 5 2010 3 2010 3 2010 4 2010 4 2010 4 2010 4 2010 6 2010
Mike Krzyzewski Mike Krzyzewski Coach of the Year honors sele Chevrolet', Claire Bee', Naismi UPP', Victor Awards' NATIONAL FRESHMAN Luol Deng Jabhii Okafor Marvin Bagley III Zion Williamson Vernon Carey Jr. As selected by the USBWA', NA JERRY WEST AWARD RJ Barrett Top shooting guard as selecte KARL MALONE AWARE Zion Williamson Top power forward as selected PETE NEWELL BIG MA Mason Plumlee	2 2000 8 200 8 200 8 200 8 200 9 2004 Steed by Basketball Times', CB 1 OF THE YEAR 1 200- 1 2011 2 3 2013 2 3 2013 2 2020 BC², Basketball Times³ 2 2016 d by the Hall of Fame N AWARD 2 2000 8 2015 2 2016 2
Mike Krzyzewski Mike Krzyzewski Mike Krzyzewski Coach of the Year honors sele Chevrolet ² , Calire Bee ² , Naismi UPI ² , Victor Awards ³ NATIONAL FRESHMAN Luol Deng Jabari Parker Jahlil Okafor Marvin Bagley III Zion Williamson Vernon Carey Jr. As selected by the USBWA ¹ , NA JERRY WEST AWARD RJ Barrett Top shooting guard as selecte KARL MALONE AWARE Zion Williamson Top power forward as selectee PETE NEWELL BIG MA Mason Plumlee Jahlil Okafor	2 2000 3 2000 3 2000 3 2000 3 2000 3 2000 3 2000 3 2000 4
Mike Krzyzewski Mike Krzyzewski Coach of the Year honors sele Chevrolet', Claire Bee', Naismi UPI', Victor Awards' NATIONAL FRESHMAN Luol Deng Jabari Parker Jahlil Okafor Marvin Bagley III Zion Williamson Vernon Carey Jr. As selected by the USBWA!, NA JERRY WEST AWARD RJ Barrett Top shooting guard as selecte KARL MALONE AWARE Zion Williamson Top power forward as selected PETE NEWELL BIG MA MASON Plumlee Jahlil Okafor Marvin Bagley III	2 2000 8 200 8 200 8 200 2 200 2 200 2 200 2 200 2 200 1 201 1 201 1 201 2 3 201 2 202 8 202 8 202 8 202 8 202 8 203 2 201 2 202 8 203 2 201 2 202 8 203 8 204 8 205 8 2
Mike Krzyzewski Mike Krzyzewski Coach of the Year honors sele Chevrolet', Claire Bee', Naismi UPI', Victor Awards' NATIONAL FRESHMAN Luol Deng Jabari Parker Jahlil Okafor Marvin Bagley III Zion Williamson Vernon Carey Jr. As selected by the USBWA!, NA JERRY WEST AWARD RJ Barrett Top shooting guard as selecte KARL MALONE AWARE Zion Williamson Top power forward as selected PETE NEWELL BIG MA MASON Plumlee Jahlil Okafor Marvin Bagley III	2 2000 8 200 8 200 8 200 2 200 2 200 2 200 2 200 2 200 1 201 1 201 1 201 2 3 201 2 202 8 202 8 202 8 202 8 202 8 203 2 201 2 202 8 203 2 201 2 202 8 203 8 204 8 205 8 2
Mike Krzyzewski Mike Krzyzewski Mike Krzyzewski Coach of the Year honors sele Chevrolet', Claire Bee', Naismi UPP', Victor Awards* NATIONAL FRESHMAN Luol Deng Jabari Parker Jahlil Okafor Marvin Bagley III Zion Williamson Vernon Carey Jr. As selected by the USBWA', NA JERRY WEST AWARD RJ Barrett Top shooting guard as selecte KARL MALONE AWARE Zion Williamson Top power forward as selectee PETE NEWELL BIG MA Mason Plumlee Jahlil Okafor Marvin Bagley III As selected by the NABC	2 2000 8 200 8 200 8 200 2 200 2 200 2 200 2 200 2 200 1 201 1 201 1 201 2 3 201 2 202 8 202 8 202 8 202 8 202 8 203 2 201 2 202 8 203 2 201 2 202 8 203 8 204 8 205 8 2
Mike Krzyzewski Mike Krzyzewski Coach of the Year honors sele Chevrolet's, Claire Bee's, Naismi UPI', Victor Awards's NATIONAL FRESHMAN Luol Deng Jabari Parker Jahlil Okafor Marvin Bagley III Zion Williamson Vernon Carey Jr. As selected by the USBWA', NA JERRY WEST AWARD RJ Barrett Top shooting guard as selecte KARL MALONE AWARE Zion Williamson Top power forward as selected PETE NEWELL BIG MA Mason Plumlee Jahlil Okafor Marvin Bagley III As selected by the NABC CHIP HILTON AWARD	2 2000 8 200 8 200 8 200 2 200 2 200 2 200 2 200 1 201 1 201 1 201 1 202 2 202 2 202 2 202 3 201 2 202 3 201
Mike Krzyzewski Mike Krzyzewski Coach of the Year honors sele Chevrolet ⁶ , Claire Bee ⁸ , Naismi UPP, Victor Awards ⁸ NATIONAL FRESHMAN Luol Deng Jabari Parker Jahlil Okafor Marvin Bagley III Zion Williamson Vernon Carey Jr. As selected by the USBWA!, NA JERRY WEST AWARD RJ Barrett Top shooting guard as selecte KARL MALONE AWARD Top power forward as selected PETE NEWELL BIG MA Mason Plumlee Jahlil Okafor Marvin Bagley III As selected by the NABC CHIP HILTON AWARD Shane Battier Senior with high personal cha	2 2000 8 200 8 200 8 200 8 200 9 2004 2 2006 1 2006 1 OF THE YEAR 1 2006 1 2016 2 3 2016 2 3 2016 2 2020 1 BC², Basketball Times¹ 2 019 1 by the Hall of Fame 1 2019 1 by the Hall of Fame 1 2019 2 20
Mike Krzyzewski Mike Krzyzewski Coach of the Year honors sele Chevrolet', Claire Bee', Naismi UPI', Victor Awards' NATIONAL FRESHMAN Luol Deng Jabari Parker Jahlil Okafor Marvin Bagley III Zion Williamson Vernon Carey Jr. As selected by the USBWA', NA JERRY WEST AWARD RJ Barrett Top shooting guard as selecte KARL MALONE AWARE Zion Williamson Top power forward as selected PETE NEWELL BIG MA MASON Plumlee Jahlil Okafor Marvin Bagley III As selected by the NABC CHIP HILTON AWARD Shane Battier Senior with high personal cha NABC; award discontinued in 2	2 2000 8 200 8 200 8 200 8 200 8 200 9 2004 2 2006 1 2007 1 2016 1 2016 1 2016 2 3 2018 2 2020 8 2018 2 2020 8 2018 8 2 2020 8 2
Mike Krzyzewski Mike Krzyzewski Coach of the Year honors sele Chevrolet', Claire Bee', Naismi UPI', Victor Awards' NATIONAL FRESHMAN Luol Deng Jabari Parker Jahlil Okafor Marvin Bagley III Zion Williamson Vernon Carey Jr. As selected by the USBWA', NA JERRY WEST AWARD RJ Barrett Top shooting guard as selected KARL MALONE AWARD Zion Williamson Top power forward as selected Mason Plumlee Jahlil Okafor Marvin Bagley III As selected by the NABC CHIP HILTON AWARD Shane Battier Senior with high personal cha NABC; award discontinued in 2 SENIOR CLASS AWARE	2 2000 8 200 8 200 8 200 8 200 8 200 9 32004 9 2019
Mike Krzyzewski Mike Krzyzewski Mike Krzyzewski Coach of the Year honors sele Chevrolet ⁶ , Claire Bee ⁸ , Naismi UPP, Victor Awards ⁸ NATIONAL FRESHMAN Luol Deng Jabari Parker Jahlil Okafor Marvin Bagley III Zion Williamson Vernon Carey Jr. As selected by the USBWA!, NA JERRY WEST AWARD RJ Barrett Top shooting guard as selecte KARL MALONE AWARD Zion Williamson Top power forward as selecte PETE NEWELL BIG MA Mason Plumlee Jahlil Okafor Marvin Bagley III As selected by the NABC CHIP HILTON AWARD Shane Battier Senior with high personal cha NABC; award discontinued in 2 SENIOR CLASS AWARE Shane Battier	2 2000 8 200 8 200 8 200 8 200 9 2004 2004 2005 2006 1 OF THE YEAR 1 2006 1 2016 2 3 2016 2 3 2016 2 2020 2 2020 2 207 2 2019 2 2020 2 2019 2 2019 2 2020 2 2019 2 2019 2 2020 2 2019 2
Mike Krzyzewski Mike Krzyzewski Mike Krzyzewski Coach of the Year honors sele Chevrolet ⁶ , Claire Bee ⁸ , Naismi UPP, Victor Awards ⁸ NATIONAL FRESHMAN Luol Deng Jabari Parker Jahlil Okafor Marvin Bagley III Zion Williamson Vernon Carey Jr. As selected by the USBWA!, NA JERRY WEST AWARD RJ Barrett Top shooting guard as selecte KARL MALONE AWARD Zion Williamson Top power forward as selecte PETE NEWELL BIG MA Mason Plumlee Jahlil Okafor Marvin Bagley III As selected by the NABC CHIP HILTON AWARD Shane Battier Senior with high personal cha NABC; award discontinued in 2 SENIOR CLASS AWARE Shane Battier	2 200(
Mike Krzyzewski Mike Krzyzewski Mike Krzyzewski Coach of the Year honors sele Chevrolet', Claire Bee', Naismi UPI', Victor Awards' NATIONAL FRESHMAN Luol Deng Jabari Parker Jahili Okafor Marvin Bagley III Zion Williamson Vernon Carey Jr. As selected by the USBWA!, NA JERRY WEST AWARD RJ Barrett Top shooting guard as selected KARL MALONE AWARE Zion Williamson Top power forward as selected PETE NEWELL BIG MA Mason Plumlee Jahili Okafor Marvin Bagley III As selected by the NABC CHIP HILTON AWARD Shane Battier Senior with high personal cha NABC; award discontinued in 2 SENIOR CLASS AWARE Shane Battier J.J. Redick	2 2000 8 200 8 200 8 200 8 200 8 200 9 2004 2 2006 1 2007 1 2016 1 2016 1 2016 2 3 2018 2 2020 8 2018 2 2020 8 2018 8 2 2020 8 2
Mike Krzyzewski Mike Krzyzewski Mike Krzyzewski Coach of the Year honors sele Chevrolet ⁶ , Claire Bee ⁸ , Naismi UPP, Victor Awards ⁸ NATIONAL FRESHMAN Luol Deng Jabari Parker Jahlil Okafor Marvin Bagley III Zion Williamson Vernon Carey Jr. As selected by the USBWA!, NA JERRY WEST AWARD RJ Barrett Top shooting guard as selecte KARL MALONE AWARD Zion Williamson Top power forward as selecte PETE NEWELL BIG MA Mason Plumlee Jahlil Okafor Marvin Bagley III As selected by the NABC CHIP HILTON AWARD Shane Battier Senior with high personal cha NABC; award discontinued in 2 SENIOR CLASS AWARE Shane Battier	2 2000 8 200 8 200 8 200 8 200 9 2004 2004 2005 2006 1 OF THE YEAR 1 2006 1 2016 2 3 2016 2 3 2016 2 2020 2 2020 2 207 2 2019 2 2020 2 2019 2 2019 2 2020 2 2019 2 2019 2 2020 2 2019 2

JAMES E. SULLIVAN AWARD I.J. Redick	2005
lation's best amateur athlete; presented l	
SPY AWARD	4000
Christian Laettner Bobby Hurley	1993 1994
Grant Hill	1995
lton Brand est player in men's college basketball; di	2000
LL-AMERICA	
ill Werber im Thompson	1930 1934
ill Mock	1940
d Koffenberger	1946
d Koffenberger (2nd)	1947
ick Groat (2nd) ick Groat (1st)	1951 1952
rt Heyman	1961
rt Heyman (2nd)	1962
rt Heyman (1st)	1963
eff Mullins eff Mullins (2nd)	1963 1964
ack Marin (2nd)	1966
ob Verga (2nd)	1966
ob Verga (1st)	1967
like Lewis	1968 1971
andy Denton ike Gminski	1971
im Spanarkel	1978
im Spanarkel (2nd)	1979
ene Banks	1979
like Gminski (1st) like Gminski (2nd)	1979 1980
ene Banks	1981
ohnny Dawkins (1st)	1985
ohnny Dawkins (1st)	1986
ark Alarie	1986
ommy Amaker anny Ferry (2nd)	1987 1988
anny Ferry (1st)	1989
hristian Laettner	1990
hristian Laettner (2nd)	1991
hristian Laettner (1st) rant Hill	1992 1992
obby Hurley	1992
rant Hill (2nd)	1993
obby Hurley (1st)	1993
rant Hill (1st)	1994
rajan Langdon oshown McLeod	1998 1998
Iton Brand (1st)	1999
rajan Langdon (2nd)	1999
hane Battier (2nd)	2000
hris Carrawell (1st)	2000
hane Battier (1st) ason Williams (1st)	2001 2001
arlos Boozer	2002
like Dunleavy (2nd)	2002
ason Williams (1st)	2002
hris Duhon J. Redick	2004 2004
helden Williams	2004
J. Redick (1st)	2005
helden Williams	2005
J. Redick (1st)	2006
helden Williams (1st) eMarcus Nelson	2006 2008
erald Henderson	2008
on Scheyer (2nd)	2010
yle Singler	2011
olan Smith (1st)	2011
ustin Rivers eth Curry	2012 2013
ason Plumlee (2nd)	2012
abari Parker (1st)	2014
ahlil Okafor (1st)	2015
uinn Cook	2015
rayson Allen uke Kennard (2nd)	2016 2017
larvin Bagley III (1st)	2017
J Barrett (1st)	2019
ion Williamson (1st)	2019
ernon Carey Jr. (2nd)	2020
re Jones ote: Consensus All-America selections are li	2020

E061-66 1	UN
FRESHMEN NAMED ALL-AMERICA	
Bill Mock	1940
Austin Rivers	2012
Jabari Parker (1st)	2014
Jahlil Okafor (1st)	2015
Marvin Bagley III (1st)	2018
Zion Williamson (1st) RJ Barrett (1st)	2019
Vernon Carey Jr. (2nd)	2019
Note: Consensus All-America selections are listed in pare	
honorable mention selections are not listed.	
NCAA POSTGRADUATE SCHOLARSHIP	4075
Bob Fleischer	1975
ACADEMIC ALL-AMERICA	
Jay Buckley	1963
Jay Buckley	1964
Dick DeVenzio	1971
Gary Melchionni (2nd)	1972
Bob Fleischer (2nd)	1974
Bob Fleischer	1975
Mike Gminski (1st)	1978
Jim Spanarkel (1st)	1978
Mike Gminski (1st)	1979
Jim Spanarkel (1st) Mike Gminski	1979 1980
Quin Snyder (2nd)	1989
Shane Battier (1st)	2000
Shane Battier (1st)	2001
Mike Dunleavy (2nd)	2002
Greg Paulus (3rd)	2008
Greg Paulus (3rd)	2009
Mason Plumlee (1st)	2012
Mason Plumlee (1st)	2013
Grayson Allen (2nd)	2016
As selected by CoSIDA	
ACC DI AVED OF THE VEAD	
ACC PLAYER OF THE YEAR	10/2
Art Heyman	1963 1964
Jeff Mullins Steve Vacendak	1966
Mike Gminski	1979
Danny Ferry	1988
Danny Ferry	1989
Christian Laettner	1992
Grant Hill	1994
Elton Brand	1999
Chris Carrawell	2000
Shane Battier	2001
J.J. Redick	2005
J.J. Redick	2006
Nolan Smith Jahlil Okafor	2011
Marvin Bagley III	2018
Zion Williamson	2019
Tre Jones	2020
ACC DEFENSIVE PLAYER OF THE YEAR	
Shelden Williams	2005
Shelden Williams	2006
DeMarcus Nelson	2008
Tre Jones	2020
ACC MOST IMPROVED DI AVED	
ACC MOST IMPROVED PLAYER Grayson Allen (co)	2014
orayson Allen (CO)	2016
ACC COACH OF THE YEAR	
Harold Bradley	1959
Vic Bubas	1963
Vic Bubas	1964
Vic Bubas	1966
Bill Foster	1978
Mike Krzyzewski	1984
Mike Krzyzewski	1986
Mike Krzyzewski	1997
Mike Krzyzewski	1999
Mike Krzyzewski	2000
ACC FRESHMAN OF THE YEAR	
Jim Spanarkel	1976
Mike Gminski	1977
Gene Banks	1978
Chris Duhon	2001
Kyle Singler	2008
Austin Rivers	2012
Jabari Parker	2014
Jahlil Okafor	2015

Brandon Ingram	2016
Marvin Bagley III	2018
Zion Williamson Vernon Carey Jr.	2019 2020
ACC 50TH ANNIVERSARY TEAM	
Shane Battier	2003
Elton Brand	2003
Johnny Dawkins	2003
Danny Ferry	2003
Mike Gminski	2003
Art Heyman	2003
Grant Hill	2003
Christian Laettner	2003
Jeff Mullins	2003
Jason Williams Selected in 2003; Duke had 11 of the 50 play	2003 vers selected.
ALL-ACC* Rudy D'Emilio (1st)	1954
Joe Belmont (2nd)	1954
Ronnie Mayer (2nd)	1954
Ronnie Mayer (1st)	1959
Joe Belmont (2nd)	1955
Joe Belmont (1st)	1956
Ronnie Mayer (2nd)	1956
Jim Newcome (2nd)	195
Jim Newcome (1st)	1958
Bucky Allen (2nd)	1958
Paul Schmidt (2nd)	1958
Carroll Youngkin (1st)	1959
Howard Hurt (2nd)	1959
Howard Hurt (2nd)	1960
Art Heyman (1st)	196
Howard Hurt (2nd)	196
Art Heyman (1st)	1967
Jeff Mullins (1st)	196
Art Heyman (1st)	196
Jeff Mullins (1st)	1963
Jeff Mullins (1st)	1964
Jay Buckley (2nd)	1964
Buzzy Harrison (2nd)	1964
Hack Tison (2nd)	1964
Jack Marin (1st)	196
Bob Verga (1st)	196
Steve Vacendak (2nd)	196
Jack Marin (1st)	196
Bob Verga (1st)	196
Steve Vacendak (2nd)	1960
Bob Verga (1st)	196
Mike Lewis (2nd)	196
Mike Lewis (1st)	1968
Randy Denton (2nd)	1969
Randy Denton (2nd)	1970
Randy Denton (1st)	197
Gary Melchionni (2nd)	1977
Alan Shaw (2nd)	1977
Gary Melchionni (1st)	1973
Chris Redding (2nd)	1973
Bob Fleisher (2nd)	197
Tate Armstrong (1st)	1970
Jim Spanarkel (2nd)	197
Mike Gminski (1st)	1978
Jim Spanarkel (1st)	1978
Gene Banks (2nd)	197
Mike Gminski (1st)	197
Jim Spanarkel (1st)	1979
Gene Banks (2nd)	1979
Mike Gminski (1st)	1980
Gene Banks (2nd)	198
Gene Banks (1st)	198
Vince Taylor (1st)	198
Johnny Dawkins (2nd)	1983
Mark Alarie (1st)	1984
Johnny Dawkins (2nd)	1984
Johnny Dawkins (1st)	198
Mark Alarie (2nd)	198
Mark Alarie (1st)	198
Johnny Dawkins (1st)	1986
Tommy Amaker (2nd)	198
Danny Ferry (2nd)	198
	1988
Danny Ferry (1st)	
Danny Ferry (1st)	1989
Danny Ferry (1st)	1989 1990 1990

SOST-SS DOKE WE	N'S
Christian Laettner (1st)	1991
Thomas Hill (3rd)	1991
Bobby Hurley (3rd)	1991
Christian Laettner (1st)	1992
Grant Hill (2nd) Bobby Hurley (2nd)	1992 1992
Thomas Hill (3rd)	1992
Grant Hill (1st)	1993
Bobby Hurley (1st)	1993
Thomas Hill (3rd)	1993
Grant Hill (1st)	1994
Cherokee Parks (2nd) Antonio Lang (3rd)	1994 1994
Cherokee Parks (2nd)	1995
Chris Collins (2nd)	1996
Jeff Capel (3rd)	1996
Ricky Price (3rd)	1996
Frajan Langdon (1st)	1997
Steve Wojciechowski (2nd) Frajan Langdon (1st)	1997 1998
Roshown McLeod (1st)	1998
Steve Wojciechowski (3rd)	1998
Elton Brand (1st)	1999
Trajan Langdon (1st)	1999
William Avery (2nd)	1999
Shane Battier (3rd)	1999
Chris Carrawell (3rd) Shane Battier (1st)	1999 2000
Chris Carrawell (1st)	2000
Jason Williams (3rd)	2000
Shane Battier (1st)	2001
Jason Williams (1st)	2001
Nate James (3rd)	2001
Jason Williams (1st)	2002
Carlos Boozer (1st)	2002
Mike Dunleavy (1st) Dahntay Jones (1st)	2002
Chris Duhon (3rd)	2003
J.J. Redick (3rd)	2003
Chris Duhon (1st)	2004
J.J. Redick (2nd)	2004
Shelden Williams (2nd)	2004
uol Deng (3rd) J.J. Redick (1st)	2004
Shelden Williams (1st)	2005
Daniel Ewing (3rd)	2005
I.J. Redick (1st)	2006
Shelden Williams (1st)	2006
osh McRoberts (2nd)	2007
DeMarcus Nelson (1st)	2008
Greg Paulus (3rd) Cyle Singler (3rd)	2008 2008
Gerald Henderson (1st)	2009
(yle Singler (2nd)	2009
Jon Scheyer (1st)	2010
Kyle Singler (1st)	2010
Nolan Smith (2nd)	2010
(yle Singler (1st)	2011 2011
Nolan Smith (1st) Austin Rivers (1st)	2012
Seth Curry (3rd)	2012
Mason Plumlee (3rd)	2012
Mason Plumlee (1st coaches/1st media)	2013
Seth Curry (1st coaches/2nd media)	2013
Quinn Cook (3rd media)	2013
Rodney Hood (2nd coaches/2nd media) Jabari Parker (1st coaches/1st media)	2014
Quinn Cook (2nd coaches/2nd media)	2014
Tyus Jones (3rd coaches/3rd media)	2015
Jahlil Okafor (1st coaches/1st media)	2015
Grayson Allen (1st coaches/1st media)	2016
Brandon Ingram (2nd coaches/2nd media)	2016
Luke Kennard (1st)	2017
Jayson Tatum (3rd) Marvin Bagley III (1st)	2017
Wendell Carter Jr. (2nd)	2018
Grayson Allen (3rd)	2018
RJ Barrett (1st)	2019
Zion Williamson (1st)	2019
Tre Jones (hm)	2019
Cam Reddish (hm)	2019
Vernon Carey Jr. (1st)	2020
Tre Jones (1st)	2020
Matthew Hurt (1st)	
Matthew Hurt (1st) * All-ACC teams were selected by media only from 1! From 2013-16, All-ACC teams were named by both th	954-2012

Matthew Hurt (1st)	2021
* All-ACC teams were selected by media only from	1954-2012
From 2013-16, All-ACC teams were named by both	the
coaches and media. Beginning in 2017, All-ACC tea	
unified under a voting panel that includes both c	oaches
and media.	

ALL-SOUTHERN CONFERENCE	
Bill Werber	1929
Harry Councilor	1930
Bill Werber	1930
Jim Thompson	1933
Herb Thompson	1934
Jim Thompson	1934
Ed Swindell	1939
Bill Mock	1940
Chuck Holley	1941
Ray Spuhler	1941
Cy Valesek	1941
Bill McCahan	1942
Ray Spuhler	1942
Bob Gantt	1943
John Seward	1943
Gordon Carver	1944
Bill Wright	1944
Dan Buckley	1945
Gordon Carver	1945
Ed Koffenberger	1946
John Seward	1946
Dick Whiting	1946
Ed Koffenberger	1947
Corren Youmans	1948
Corren Youmans	1949
Corren Youmans	1950
Dick Groat	1951
Dick Groat	1952

TWO-TIME FIRST TEAM ALL-CONFERENCE SOCON 1929, 30 Bill Werber SOCON 1933, 34 Jim Thompson SOCON 1941, 42 Ray Spuhler SOCON 1943, 46 John Seward SOCON 1944, 45 Gordon Carver SOCON 1946, 47 Ed Koffenberger SOCON 1951, 52 Dick Groat ^{ACC} 1965, 66 Jack Marin ^{ACC} 1978, 79 Jim Spanarkel ^{ACC} 1984, 86 Mark Alarie Johnny Dawkins ^{ACC} 1985, 86 ^{ACC} 1988, 89 Danny Ferry Christian Laettner ^{ACC} 1991, 92 ^{ACC} 1993, 94 Grant Hill Shane Battier ^{ACC} 2000, 01 Jason Williams ACC 2001, 02 ACC 2005, 06 J.J. Redick ACC 2005, 06 Shelden Williams ACC 2010, 11 Kyle Singler

THREE-TIME FIRST TEAM ALL-CONFERENCE SOCON 1948, 49, 50 Corren Youmans ^{ACC} 1961, 62, 63 Art Heyman ACC 1962, 63, 64 Jeff Mullins ^{ACC} 1965, 66, 67 Bob Verga ^{ACC} 1978, 79, 80 Mike Gminski ACC 1997, 98, 99 Trajan Langdon

Doug Kistler	1960
Art Heyman	1963
Jeff Mullins	1964
Steve Vacendak	1966
Jim Spanarkel	1978
Johnny Dawkins	1986
Danny Ferry	1988
Christian Laettner	1992
Elton Brand	1999
Jason Williams	2000
Shane Battier	2001
Carlos Boozer	2002
Daniel Ewing	2003
J.J. Redick	2005
J.J. Redick	2006
Jon Scheyer	2009
Kyle Singler	2010
Nolan Smith	2011
Luke Kennard	2017
Zion Williamson	2019

ACC ALL-TOURNAMENT	
Rudy D'Emilio (2nd)	1954
Bernie Janicki (2nd)	1954
Ronnie Mayer (1st)	1955
Joe Belmont (2nd)	1955
Ronnie Mayer (2nd)	1956

B 1 111 (0 B	4050
Bucky Allen (2nd)	1958
Bobby Joe Harris (2nd)	1958
Bob Vernon (2nd)	1958
Howard Hurt (2nd)	1959
Carroll Youngkin (2nd)	1959
Howard Hurt (1st)	1960
Doug Kistler (1st)	1960
John Frye (2nd)	1960
	1070
Carroll Youngkin (2nd)	1960
John Frye (1st)	1961
Art Heyman (1st)	1961
Carroll Youngkin (2nd)	1961
Art Heyman (1st)	1962
Jeff Mullins (1st)	1962
Art Heyman (1st)	1963
Jeff Mullins (1st)	1963
Jay Buckley (2nd)	1963
Buzzy Harrison (2nd)	1963
Jay Buckley (1st)	1964
Jeff Mullins (1st)	1964
Danny Ferguson (2nd)	1964
Hack Tison (2nd)	1964
Steve Vacendak (1st)	1965
Bob Verga (1st)	1965
Jack Marin (2nd)	1965
Mike Lewis (1st)	1966
Steve Vacendak (1st)	1966
Bob Verga (1st)	1966
Jack Marin (2nd)	1966
Bob Riedy (2nd)	1966
Bob Verga (1st)	1967
Mike Lewis (2nd)	1967
Mike Lewis (2nd)	1968
Dick DeVenzio (1st)	1969
Steve Vandenberg (1st)	1969
Dave Golden (2nd)	1969
Gary Melchionni (2nd)	1972
Tate Armstrong (1st)	1976
Mike Gminski (2nd)	1977
Jim Spanarkel (2nd)	1977
Gene Banks (1st)	1978
Mike Gminski (1st)	1978
Jim Spanarkel (1st)	1978
Kenny Dennard (2nd)	1978
Mike Gminski (1st)	1979
Jim Spanarkel (1st)	1979
Gene Banks (1st)	1980
Mike Gminski (1st)	1980
Vince Taylor (2nd)	1980
Mark Alarie (1st)	1984
Johnny Dawkins (1st)	1984
Johnny Dawkins (1st)	1985
Jay Bilas (2nd)	1985
,	
Mark Alarie (1st)	1986
Johnny Dawkins (1st)	1986
David Henderson (1st)	1986
	1000
Robert Brickey (1st)	1988
Danny Ferry (1st)	1988
Quin Snyder (2nd)	1988
Danny Ferry (1st)	1989
Phil Henderson (1st)	1989
Christian Laettner (2nd)	1989
Phil Henderson (1st)	1990
Christian Laettner (2nd)	1990
Christian Laettner (1st)	1991
Grant Hill (2nd)	1991
Greg Koubek (2nd)	1991
Brian Davis (1st)	1992
Bobby Hurley (1st)	1992
Christian Laettner (1st)	1992
Grant Hill (2nd)	1992
Grant Hill (2nd)	1994
Cherokee Parks (2nd)	1994
Trajan Langdon (1st)	1998
Roshown McLeod (1st)	1998
Chris Carrawell (2nd)	1998
William Avery (1st)	1999
Elton Brand (1st)	1999
Shane Battier (2nd)	1999
Corey Maggette (2nd)	1999
Shane Battier (1st)	2000
Chris Carrawell (1st)	2000
Jason Williams (1st)	2000
Carlos Boozer (2nd)	2000
Mike Dunleavy (2nd)	
Mike Dunleavy (2nd)	2000
Mike Dunleavy (2nd) Nate James (2nd)	

Shane Battier (1st)	2001
Mike Dunleavy (1st)	2001
Jason Williams (1st)	2001
Nate James (2nd)	2001
Carlos Boozer (1st)	2002
Mike Dunleavy (1st)	2002
Jason Williams (1st)	2002
Chris Duhon (2nd)	2002
Daniel Ewing (1st)	2003
Dahntay Jones (2nd)	2003
J.J. Redick (2nd)	2003
Chris Duhon (1st)	2004
Daniel Ewing (1st)	2004
Shelden Williams (1st)	2004
Luol Deng (2nd)	2004
Daniel Ewing (1st)	2005
J.J. Redick (1st)	2005
Shelden Williams (1st)	2005
J.J. Redick (1st)	2006
Shelden Williams (1st)	2006
Josh McRoberts (2nd)	2006
Greg Paulus (2nd)	2006
Gerald Henderson (1st)	2009
Jon Scheyer (1st)	2009
Kyle Singler (1st)	2009
Jon Scheyer (1st)	2010
Nolan Smith (1st)	2010
Kyle Singler (1st)	2010
Kyle Singler (1st)	2011
Nolan Smith (1st)	2011
Seth Curry (2nd)	2011
Miles Plumlee (2nd)	2011
Austin Rivers (2nd)	2012
Rodney Hood (2nd)	2014
Amile Jefferson (2nd)	2014
Jabari Parker (1st)	2014
Jahlil Okafor (2nd)	2015
Grayson Allen (2nd)	2016
Grayson Allen (2nd)	2017
Frank Jackson (2nd)	2017
Amile Jefferson (2nd)	2017
Luke Kennard (1st)	2017
Jayson Tatum (1st)	2017
Marvin Bagley III (1st)	2018
RJ Barrett (1st)	2019
Tre Jones (2nd)	2019
Zion Williamson (1st)	2019
Mark Williams (2nd)	2021
ALL-ACC ACADEMIC	
ALL-ACC ACADEMIC	1963

Jay Buckley 1963 Buzzy Harrison 1963 Jay Buckley 1964 Buzzy Harrison 1964 Denny Fuerguson 1965 Jack Marin 1966 Dick DeVenzio 1969 Rick Katherman 1969 Dick DeVenzio 1970 Rick Katherman 1970 Dick DeVenzio 1971 Gary Melchionni 1972 Bob Fleischer 1974 Bob Fleischer 1975 Terry Chili 1976 1977 Steve Gray Mike Gminski 1978 Jim Spanarkel 1978 Mike Gminski 1979 Jim Spanarkel 1979 Bob Bender 1980 Mike Gminski 1980 Chip Engelland 1983 Mark Alarie 1986 Quin Snyder 1987 Quin Snyder 1988 Danny Ferry 1989 Quin Snyder 1989 Bill McCaffrey 1991 Thomas Hill 1993 Antonio Lang 1993 Chris Collins 1995 1995 Steve Wojciechowski 1995 Matt Christensen 1996 Taymon Domzalski 1996

1996

Todd Singleton

2021-22 DUKE MEN'S BASKETBALL

Jeff Capel	1007
Trajan Langdon	1997 1997
Carmen Wallace	1997
Steve Wojciechowski	1997
Shane Battier	1998
Mike Chappell	1998
Taymon Domzalski	1998
Trajan Langdon	1998
Taymon Domzalski	1999
Trajan Langdon	1999
Shane Battier	2000
Mike Dunleavy	2000
Shane Battier	2001
Matt Christensen	2001
Mike Dunleavy	2001
Mike Dunleavy	2002
Dahntay Jones	2002
Jason Williams	2002
Nick Horvath	2003
Chris Duhon	2004
Nick Horvath	2004
Lee Melchionni	2005
J.J. Redick	2005
Greg Paulus	2006
Martynas Pocius	2006
Martynas Pocius	2007
Greg Paulus	2008
Brian Zoubek	2008
Greg Paulus	2009
Brian Zoubek	2009
Ryan Kelly	2010
Brian Zoubek	2010
Ryan Kelly Mason Plumlee	2011 2011
Kyle Singler	2011
Michael Gbinije	2012
Mason Plumlee	2012
Amile Jefferson	2013
Ryan Kelly	2013
Mason Plumlee	2013
Rasheed Sulaimon	2013
Rodney Hood	2014
Amile Jefferson	2014
Jabari Parker	2014
Grayson Allen	2015
Amile Jefferson	2015
Tyus Jones	2015
Marshall Plumlee	2015
Justise Winslow	2015
Grayson Allen	2016
Chase Jeter	2016
Amile Jefferson	2016
Grayson Allen	2017
Chase Jeter	2017
Grayson Allen	2018
Marvin Bagley III	2018
Jack White	2019
Wendell Moore Jr.	2020
Jack White	2020
Jaemyn Brakefield	2021
Wendell Moore Jr. DJ Steward	2021 2021
Mark Williams	2021
mark Williams	LULI
ACC ALL-DEFENSIVE TEAM	
Steve Wojciechowski (c)	1997
Shane Battier (c)	1998
Steve Wojciechowski (c)	
Chris Carrawell (c)	1999
Shane Battier (m, c)	
Chris Carrawell (m, c)	2000
Shane Battier (m, c)	
Nate James (c)	2001
Shane Battier (m, c)	2001
Mike Dunleavy (m)	2002
Chris Duhon (m, c)	2002
Dahntay Jones (c)	2002
Dahntay Jones (m, c)	2003
Chris Duhon (m, c)	2004
Shelden Williams (m, c)	
Shelden Williams (m, c)	2005
Shelden Williams (m, c)	2006
Josh McRoberts (m)	2007
DeMarcus Nelson (c)	
DeMarcus Nelson (m, c)	2008
Gerald Henderson (m, c)	
Lance Thomas (m, c)	2010
Nolan Smith (m, c)	2011
Mason Plumlee (c)	2013

Matt Jones	2017
Tre Jones	2019
Zion Williamson Tre Jones	2019
Jordan Goldwire	2021
m - media; c - coaches	
ALL-ACC FRESHMAN TEAM	
Chris Collins	1993
Taymon Domzalski	1996
Chris Carrawell Shane Battier	1997 1998
Corey Maggette	1999
Jason Wiliams	2000
Carlos Boozer Chris Duhon	2000
J.J. Redick	2003
Luol Deng	2004
DeMarcus Nelson Greg Paulus	2005
Josh McRoberts	2006 2006
Jon Scheyer	2007
Kyle Singler	2008
Austin Rivers Rasheed Sulaimon (m,c)	2012
Jabari Parker (m,c)	2014
Tyus Jones (m,c)	2015
Jahlil Okafor (m,c) Justise Winslow (m,c)	2015 2015
Brandon Ingram (m,c)	2016
Jayson Tatum	2017
Marvin Bagley III Wendell Carter Jr.	2018
RJ Barrett	2018 2019
Tre Jones	2019
Zion Williamson	2019
Vernon Carey Jr. Cassius Stanley	2020 2020
DJ Steward	2021
m - media; c - coaches	
DISTRICT PLAYER OF THE YEAR	
Mike Gminski	11979
Mike Gminski Christian Laettner	11991
Mike Gminski	
Mike Gminski Christian Laettner Christian Laettner Chris Carrawell Shane Battier	¹ 1991 ¹ 1992 ¹ 2000 ¹ 2001
Mike Gminski Christian Laettner Christian Laettner Chris Carrawell Shane Battier Jason Williams	¹ 1991 ¹ 1992 ¹ 2000 ¹ 2001 ¹ 2002
Mike Gminski Christian Laettner Christian Laettner Chris Carrawell Shane Battier	¹ 1991 ¹ 1992 ¹ 2000 ¹ 2001
Mike Gminski Christian Laettner Christian Laettner Chris Carrawell Shane Battier Jason Williams Chris Duhon J.J. Redick Nolan Smith	1991 1992 2000 2001 2002 2004 2006 2011
Mike Gminski Christian Laettner Christian Laettner Chris Carrawell Shane Battier Jason Williams Chris Duhon J.J. Redick Nolan Smith Mason Plumlee	1991 1992 12000 12000 12001 12002 12004 12006 12011 12013
Mike Gminski Christian Laettner Christian Laettner Chris Carrawell Shane Battier Jason Williams Chris Duhon J.J. Redick Nolan Smith	1991 1992 2000 2001 2002 2004 2006 2011
Mike Gminski Christian Laettner Christian Laettner Chris Carrawell Shane Battier Jason Williams Chris Duhon J.J. Redick Nolan Smith Mason Plumlee Jabari Parker Jahlil Okafor Marvin Bagley III	1991 1992 2000 2001 2001 2004 2004 2006 2011 2013 2014 2015 2018
Mike Gminski Christian Laettner Christian Laettner Christan Laettner Chris Carrawell Shane Battier Jason Williams Chris Duhon J.J. Redick Nolan Smith Mason Plumlee Jabari Parker Jahliil Okafor Marvin Bagley III Zion Williamson	'1991 '1992 '2000 '2001 '2002 '2004 '2006 '2011 '2013 '2014 '2015 '2018 '2019
Mike Gminski Christian Laettner Christian Laettner Chris Carrawell Shane Battier Jason Williams Chris Duhon J.J. Redick Nolan Smith Mason Plumlee Jabari Parker Jahlil Okafor Marvin Bagley III	'1991 '1992 '2000 '2001 '2002 '2004 '2006 '2011 '2013 '2014 '2015 '2018 '2019
Mike Gminski Christian Laettner Christian Laettner Chris Carrawell Shane Battier Jason Williams Chris Duhon J.J. Redick Nolan Smith Mason Plumlee Jabari Parker Jahlil Okafor Marvin Bagley III Zion Williamson Vernon Carey Jr.	'1991 '1992 '2000 '2001 '2002 '2004 '2006 '2011 '2013 '2014 '2015 '2018 '2019
Mike Gminski Christian Laettner Christian Laettner Christoan Laettner Chris Carrawell Shane Battier Jason Williams Chris Duhon J.J. Redick Nolan Smith Mason Plumlee Jabari Parker Jahlil Okafor Marvin Bagley III Zion Williamson Vernon Carey Jr. Matthew Hurt	'1991 '1992 '2000 '2001 '2002 '2004 '2006 '2011 '2013 '2014 '2015 '2018 '2019
Mike Gminski Christian Laettner Christian Laettner Christ Carrawell Shane Battier Jason Williams Chris Duhon J.J. Redick Nolan Smith Mason Plumlee Jabari Parker Jahlil Okafor Marvin Bagley III Zion Williamson Vernon Carey Jr. Matthew Hurt USBWA' ALL-DISTRICT TEAM Dick Groat	'1991 '1992 '2000 '2001 '2002 '2004 '2006 '2011 '2013 '2014 '2015 '2018 '2019 '2020 '2020
Mike Gminski Christian Laettner Christian Laettner Christoan Laettner Chris Carrawell Shane Battier Jason Williams Chris Duhon J.J. Redick Nolan Smith Mason Plumlee Jabari Parker Jahlii Okafor Marvin Bagley III Zion Williamson Vernon Carey Jr. Matthew Hurt USBWA' ALL-DISTRICT TEAM Dick Groat Dick Groat	1991 1992 2000 2000 2002 2004 2004 2006 2011 2013 2014 2015 2019 2020 2020
Mike Gminski Christian Laettner Christian Laettner Christian Laettner Christ Carrawell Shane Battier Jason Williams Chris Duhon JJJ. Redick Nolan Smith Mason Plumlee Jabari Parker Jahlii Okafor Marvin Bagley III Zion Williamson Vernon Carey Jr. Matthew Hurt USBWA' ALL-DISTRICT TEAM Dick Groat Rudy D'Emilio	1991 1992 2000 2001 2004 2006 2014 2013 2014 2015 2018 2019 2020 2020 2020
Mike Gminski Christian Laettner Christian Laettner Christoan Laettner Chris Carrawell Shane Battier Jason Williams Chris Duhon J.J. Redick Nolan Smith Mason Plumlee Jabari Parker Jahlii Okafor Marvin Bagley III Zion Williamson Vernon Carey Jr. Matthew Hurt USBWA' ALL-DISTRICT TEAM Dick Groat Dick Groat	1991 1992 2000 2000 2002 2004 2004 2006 2011 2013 2014 2015 2019 2020 2020
Mike Gminski Christian Laettner Christian Laettner Christ Carrawell Shane Battier Jason Williams Chris Duhon J.J. Redick Nolan Smith Mason Plumlee Jabari Parker Jahlil Okafor Marvin Bagley III Zion Williamson Vernon Carey Jr. Matthew Hurt USBWA' ALL-DISTRICT TEAM Dick Groat Rudy D'Emilio Ronnie Mayer Art Heyman Art Heyman	1991 1992 2000 2000 2001 2002 2004 2006 2011 2013 2014 2015 2019 2020 2020 2020 2021
Mike Gminski Christian Laettner Christian Laettner Christian Laettner Christ Carrawell Shane Battier Jason Williams Chris Duhon JJ. Redick Nolan Smith Mason Plumlee Jabari Parker Jahlii Okafor Marvin Bagley III Zion Williamson Vernon Carey Jr. Matthew Hurt USBWA' ALL-DISTRICT TEAM Dick Groat Rudy D'Emilio Ronnie Mayer Art Heyman Jeff Mullins	1991 1992 2000 2001 2002 2004 2004 2006 2011 2013 2014 2015 2018 2019 2020 2020 21951 21952 21954 21956 21962 21962
Mike Gminski Christian Laettner Christian Laettner Christ Carrawell Shane Battier Jason Williams Chris Duhon J.J. Redick Nolan Smith Mason Plumlee Jabari Parker Jahlil Okafor Marvin Bagley III Zion Williamson Vernon Carey Jr. Matthew Hurt USBWA' ALL-DISTRICT TEAM Dick Groat Rudy D'Emilio Ronnie Mayer Art Heyman Art Heyman	1991 1992 2000 2000 2001 2002 2004 2006 2011 2013 2014 2015 2019 2020 2020 2020 2021
Mike Gminski Christian Laettner Christian Laettner Christ Carrawell Shane Battier Jason Williams Chris Duhon J.J. Redick Nolan Smith Mason Plumlee Jabari Parker Jahlil Okafor Marvin Bagley III Zion Williamson Vernon Carey Jr. Matthew Hurt USBWA' ALL-DISTRICT TEAM Dick Groat Dick Groat Rudy D'Emilio Ronnie Mayer Art Heyman Jeff Mullins Art Heyman Jeff Mullins Jeff Mullins	1991 1992 2000 2000 2001 2004 2004 2014 2015 2018 2019 2020 2020 2021 21951 21952 21954 21954 21962 21962 21963 21963 21963
Mike Gminski Christian Laettner Christian Laettner Christian Laettner Chris Carrawell Shane Battier Jason Williams Chris Duhon J.J. Redick Nolan Smith Mason Plumlee Jabari Parker Jahlil Okafor Marvin Bagley III Zion Williamson Vernon Carey Jr. Matthew Hurt USBWA' ALL-DISTRICT TEAM Dick Groat Rudy D'Emilio Ronnie Mayer Art Heyman Art Heyman Jeff Mullins	1991 1992 1992 12000 12001 12004 12006 12011 12013 12014 12015 12019 12020 12020 12021 12021 12021 12020 12020 12020 12020 12021 1203 1204 1204 1204 12019 12020 12020 12020 12021 1203 1204 1204 1204 1204 1204 1204 1204 1204
Mike Gminski Christian Laettner Christian Laettner Christian Laettner Christ Carrawell Shane Battier Jason Williams Chris Duhon J.J. Redick Nolan Smith Mason Plumlee Jabari Parker Jahlii Okafor Marvin Bagley III Zion Williamson Vernon Carey Jr. Matthew Hurt USBWA' ALL-DISTRICT TEAM Dick Groat Dick Groat Rudy D'Emilio Ronnie Mayer Art Heyman Jeff Mullins Art Heyman Jeff Mullins Jeff Mullins Jack Marin	1991 1992 2000 2000 2001 2004 2004 2014 2015 2018 2019 2020 2020 2021 21951 21952 21954 21954 21962 21962 21963 21963 21963
Mike Gminski Christian Laettner Christian Laettner Christian Laettner Chris Carrawell Shane Battier Jason Williams Chris Duhon J.J. Redick Nolan Smith Mason Plumlee Jabari Parker Jahlil Okafor Marvin Bagley III Zion Williamson Vernon Carey Jr. Matthew Hurt USBWA' ALL-DISTRICT TEAM Dick Groat Rudy D'Emilio Ronnie Mayer Art Heyman Art Heyman Jeff Mullins	1991 1992 1992 12000 12001 12004 12006 12011 12013 12014 12015 12019 12020 12020 12020 12021 1205 1209 1209 12020 12021 1209 120
Mike Gminski Christian Laettner Christian Laettner Christ Carrawell Shane Battier Jason Williams Chris Duhon J.J. Redick Nolan Smith Mason Plumlee Jabari Parker Jahili Okafor Marvin Bagley III Zion Williamson Vernon Carey Jr. Matthew Hurt USBWA' ALL-DISTRICT TEAM Dick Groat Rudy D'Emilio Ronnie Mayer Art Heyman Art Heyman Jeff Mullins Jeff Mullins Jeff Mullins Jeff Mullins Jack Marin Bob Verga Jack Marin Bob Verga Jack Marin Bob Verga	1991 1992 1992 12000 12001 12004 12006 12011 12013 12014 12015 12018 12019 12020 120
Mike Gminski Christian Laettner Christian Laettner Christian Laettner Christon Laettner Christon Laettner Christon Laettner Jason Williams Chris Duhon JJ. Redick Nolan Smith Mason Plumlee Jabari Parker Jahlil Okafor Marvin Bagley III Zion Williamson Vernon Carey Jr. Matthew Hurt USBWA' ALL-DISTRICT TEAM Dick Groat Rudy D'Emilio Ronnie Mayer Art Heyman Jeff Mullins Art Heyman Jeff Mullins Jaff Mullins Hack Tison Jack Marin Bob Verga Mike Lewis	1991 1992 1992 12000 12001 12004 12006 12011 12013 12014 12015 12019 12020 12020 12020 12021 1203 1204 12019 12020 12020 12021 1203 1204 1204 12019 12020 12020 12020 12021 1203 1203 1203
Mike Gminski Christian Laettner Christian Laettner Christ Carrawell Shane Battier Jason Williams Chris Duhon J.J. Redick Nolan Smith Mason Plumlee Jabari Parker Jahili Okafor Marvin Bagley III Zion Williamson Vernon Carey Jr. Matthew Hurt USBWA' ALL-DISTRICT TEAM Dick Groat Rudy D'Emilio Ronnie Mayer Art Heyman Art Heyman Jeff Mullins Jeff Mullins Jeff Mullins Jeff Mullins Jack Marin Bob Verga Jack Marin Bob Verga Jack Marin Bob Verga	1991 1992 1992 12000 12001 12004 12006 12011 12013 12014 12015 12018 12019 12020 120
Mike Gminski Christian Laettner Christian Laettner Christian Laettner Christ Carrawell Shane Battier Jason Williams Chris Duhon J.J. Redick Nolan Smith Mason Plumlee Jabari Parker Jahlil Okafor Marvin Bagley III Zion Williamson Vernon Carey Jr. Matthew Hurt USBWA' ALL-DISTRICT TEAM Dick Groat Dick Groat Dick Groat Rudy D'Emilio Ronnie Mayer Art Heyman Art Heyman Jeff Mullins Jeff Mullins Jack Marin Bob Verga Jack Marin Bob Verga Jike Lewis Mike Lewis	1991 1992 1992 12000 12001 12004 12006 12011 12013 12014 12015 12019 12020 12020 12020 12021 1205 1209 12020 12020 12021 1204 12019 12020 12020 12020 12021 1203 1204 1204 1204 1204 1204 1205 1209 12020 12020 12021 12
Mike Gminski Christian Laettner Christian Laettner Christian Laettner Christon Laettner Christon Laettner Christon Laettner Jason Williams Chris Duhon JJ. Redick Nolan Smith Mason Plumlee Jabari Parker Jahlii Okafor Marvin Bagley III Zion Williamson Vernon Carey Jr. Matthew Hurt USBWA' ALL-DISTRICT TEAM Dick Groat Dick Groat Rudy D'Emilio Ronnie Mayer Art Heyman Jeff Mullins Art Heyman Jeff Mullins Art Heyman Jeff Mullins Jack Marin Bob Verga Mike Lewis Bob Verga Mike Lewis Mike Lewis Randy Denton	1991 1992 1992 1900 12000 12001 12004 12006 12011 12013 12014 12015 12018 12019 12020 12020 12020 12020 12021 1205 1206 12195 12195 12195 12196 1
Mike Gminski Christian Laettner Christian Laettner Christian Laettner Christ Carrawell Shane Battier Jason Williams Chris Duhon J.J. Redick Nolan Smith Mason Plumlee Jabari Parker Jahlil Okafor Marvin Bagley III Zion Williamson Vernon Carey Jr. Matthew Hurt USBWA' ALL-DISTRICT TEAM Dick Groat Dick Groat Dick Groat Rudy D'Emilio Ronnie Mayer Art Heyman Art Heyman Jeff Mullins Jeff Mullins Jack Marin Bob Verga Jack Marin Bob Verga Jike Lewis Mike Lewis	1991 1992 1992 12000 12001 12004 12006 12011 12013 12014 12015 12019 12020 12020 12020 12021 1205 1209 12020 12020 12021 1204 12019 12020 12020 12020 12021 1203 1204 1204 1204 1204 1204 1205 1209 12020 12020 12021 12

Tate Armstrong

Mike Gminski

Jim Spanarkel

Mike Gminski

Jim Spanarkel

Gene Banks

	0001 00 001	١,
Mike Gminski	121980	j
Gene Banks	121980	
Gene Banks	121981	
Vince Taylor Johnny Dawkins	121982 21983	
Johnny Dawkins	121984	
Mark Alarie	121984	
Johnny Dawkins	12 1985	
Mark Alarie	121985	
Johnny Dawkins Mark Alarie	^{1,2} 1986 ² 1986	
Danny Ferry	1987	
Tommy Amaker	121987	
Danny Ferry	121988	
Kevin Strickland	1988	
Danny Ferry	121989 121990	
Christian Laettner Phil Henderson	121990	
Christian Laettner	121991	
Christian Laettner	121992	,
Bobby Hurley	121992	
Grant Hill	121992	
Bobby Hurley Grant Hill	¹² 1993 ¹² 1993	
Grant Hill	121994	
Cherokee Parks	121995	
Trajan Langdon	²1997	
Trajan Langdon	121998	
Roshown McLeod Elton Brand	¹² 1998 ² 1999	
Trajan Langdon	²1999	
Will Avery	²1 99 9	
Chris Carrawell	12 2000	
Shane Battier	12 2000	
Jason Williams	12000	
Jason Williams Shane Battier	1,2 2001 1,2 2001	
Jason Williams	122002	
Mike Dunleavy	12 2002	
Carlos Boozer	12 2002	
Dante Jones	² 2003	
Loul Deng Chris Duhon	¹2004 ½2004	
J.J. Redick	122004	
Shelden Williams	12 2004	
J.J. Redick	12 2005	
Shelden Williams	12 2005	
J.J. Redick Shelden Williams	12 2006 12 2006	
Josh McRoberts	²2007	
DeMarcus Nelson	12 2008	
Kyle Singler	122008	
Gerald Henderson	12 2009	
Kyle Singler	12 2009 12 2010	
Jon Scheyer Kyle Singler	12 2010	
Nolan Smith	1,2 2010	
Kyle Singler	1,2 2011	ĺ
Nolan Smith	1,2 2011	
Seth Curry	12012	
Mason Plumlee Austin Rivers	12 2012 12 2012	
Seth Curry	12 2013	
Mason Plumlee	12 2013	3
Rodney Hood	1,2 2014	
Jabari Parker Quinn Cook	122014 122015	
Quinn Cook Tyus Jones	^{1,2} 2015 12015	
Jahlil Okafor	12 2015	
Justise Winslow	2015	
Grayson Allen	12016	
Brandon Ingram	⁷ 2016	
Luke Kennard Luke Kennard	²2016 ¹²2017	
Jayson Tatum	¹ 2017	
Grayson Allen	⁷ 2018	
Marvin Bagley III	12 2018	
Wendell Carter Jr.	122018	
RJ Barrett Zion Williamson	1.2 2019 1.2 2019	
Vernon Carey Jr.	12 2020	
Tre Jones	12 2020	
Matthew Hurt	1,2 2021	
USBWA ^{1:} NABC ²		
DISTRICT COACH	OF THE YEAR	
Bill Foster	21978	3
Mike Krzyzewski	² 1984	
Mike Krzyzewski	² 1986	,

Mike Krzyzewski	² 1992
Mike Krzyzewski	² 1994
Mike Krzyzewski	² 1999
Mike Krzyzewski	² 2000
Mike Krzyzewski	12008
Mike Krzyzewski	² 2011
Mike Krzyzewski	12013
USBWA ¹ , NABC ²	

USBWA', NABC	
ALL-NCAA FINAL FOUR TEAM	
* Art Heyman	1963
Jeff Mullins	1964
Jack Marin	1966
Mike Gminski	1978
Jim Spanarkel	1978
Mark Alarie	1986
Tommy Amaker	1986
Johnny Dawkins	1986
Danny Ferry	1989
Phil Henderson	1990
Bobby Hurley	1991
* Christian Laettner	1991
Billy McCaffrey	1991
Grant Hill	1992
* Bobby Hurley	1992
Christian Laettner	1992
Grant Hill	1994
Antonio Lang	1994
Elton Brand	1999
Trajan Langdon	1999
* Shane Battier	2001
Mike Dunleavy	2001
Jason Williams	2001
* Kyle Singler	2010
Nolan Smith	2010
Jon Scheyer	2010
Grayson Allen	2015
* Tyus Jones	2015
Justise Winslow	2015

* - Named Most Outstanding Player ALL-NCAA EAST REGIONAL

Art Heyman	1963
Jeff Mullins	1963
* Jeff Mullins	1964
Steve Vacendak	1964
Jack Marin	1966
Steve Vacendak	1966
* Bob Verga	1966
Gene Banks	1978
Mike Gminski	1978
* Jim Spanarkel	1978
Mark Alarie	1986
* Johnny Dawkins	1986
* Danny Ferry	1988
Billy King	1988
Kevin Strickland	1988
* Danny Ferry	1989
Phil Henderson	1989
Christian Laettner	1989
Alaa Abdelnaby	1990
Phil Henderson	1990
* Christian Laettner	1990
Bobby Hurley	1992
* Christian Laettner	1992
William Avery	1999
Elton Brand	1999
* Trajan Langdon	1999
Shane Battier	2000
Shane Battier	2001
* Jason Williams	2001
RJ Barrett	2019
Zion Williamson	2019
* - Named Most Outstanding Player	

ALL-NCAA SOUTH REGIONAL Mike Gminski 1980 Jeff Capel 1994 1994 * Grant Hill 1994 Cherokee Parks Trajan Langdon 1998 Roshown McLeod 1998 * Luol Deng 2004 Shelden Williams 2004 * Nolan Smith 2010 Jon Scheyer 2010 Matt Jones 2015 * Tyus Jones 2015

2015

²1977

121978

121978

121979

1.21979

²1979

Justise Winslow * - Named Most Outstanding Player

ALL-NCAA MIDWEST REGIONAL	
Tommy Amaker	1987
Thomas Hill	199
* Bobby Hurley	199
Christian Laettner	199
Seth Curry	2013
Mason Plumlee	2013
Marvin Bagley III	2018
Trevon Duval	2018
Gary Trent Jr.	2018
* - Named Most Outstanding Player	2010
, ,	
ALL-NCAA WEST REGIONAL Brandon Ingram	2016
ALL-NIT Randy Denton	197
2K EMPIRE CLASSIC ALL-TOURNAMEN	
Chris Carrawell	1999
* Kyle Singler	2008
Gerald Henderson	2008
* Grayson Allen	2015
Derryck Thornton	2015
* Vernon Carey Jr.	2019
Tre Jones	2019
Cassius Stanley	2019
* - Named Most Valuable Player	
BATTLE 4 ATLANTIS ALL-TOURNAMEN	
* Quinn Cook	2012
Mason Plumlee * - Named Most Valuable Player	2012
,	
BIG FOUR ALL-TOURNAMENT	1970
Randy Denton	
Richie O'Connor	197
Gary Melchionni	1972
Chris Redding	1972
Bob Fleischer	1973
Bob Fleischer	1974
Jim Spanarkel	197
* Mike Gminski	1978
Jim Spanarkel	1978
* Mike Gminski	1979
Gene Banks	1979
* - Named Most Valuable Player	
CAROLINA CLASSIC ALL-TOURNAMEN ' Bob Fleischer	T 1974
CBE CLASSIC ALL-TOURNAMENT	
DeMarcus Nelson	2006
* Kyrie Irving	2010
Mason Plumlee * - Named Most Valuable Player	2010
COACHES VS. CANCER CLASSIC	
ALL-TOURNAMENT	201
* Quinn Cook Jahlil Okafor	201 ² 201 ²
Juliii UNUIUI	2014
Justise Winslow	201
Justise Winslow * - Named Most Valuable Player	
	MENT
* - Named Most Valuable Player	
* - Named Most Valuable Player ECAC HOLIDAY FESTIVAL ALL-TOURNA Jim Spanarkel FIESTA BOWL CLASSIC ALL-TOURNAM	1978 ENT
*- Named Most Valuable Player ECAC HOLIDAY FESTIVAL ALL-TOURNA Jim Spanarkel FIESTA BOWL CLASSIC ALL-TOURNAM Kevin Strickland	1978
* - Named Most Valuable Player ECAC HOLIDAY FESTIVAL ALL-TOURNA Jim Spanarkel FIESTA BOWL CLASSIC ALL-TOURNAM	1978 ENT
* - Named Most Valuable Player ECAC HOLIDAY FESTIVAL ALL-TOURNA Jim Spanarkel FIESTA BOWL CLASSIC ALL-TOURNAM Kevin Strickland GREAT ALASKA SHOOTOUT	1978 ENT
* - Named Most Valuable Player ECAC HOLIDAY FESTIVAL ALL-TOURNA Jim Spanarkel FIESTA BOWL CLASSIC ALL-TOURNAM Kevin Strickland GREAT ALASKA SHOOTOUT ALL-TOURNAMENT Chris Collins	1978 ENT 1985
* - Named Most Valuable Player ECAC HOLIDAY FESTIVAL ALL-TOURNA Jim Spanarkel FIESTA BOWL CLASSIC ALL-TOURNAM Kevin Strickland GREAT ALASKA SHOOTOUT ALL-TOURNAMENT Chris Collins Jeff Capel	1978 ENT 1981 1995 1995
* - Named Most Valuable Player ECAC HOLIDAY FESTIVAL ALL-TOURNA Jim Spanarkel FIESTA BOWL CLASSIC ALL-TOURNAM Kevin Strickland GREAT ALASKA SHOOTOUT ALL-TOURNAMENT Chris Collins Jeff Capel Ricky Price	1978 ENT 1987 1999 1999
* - Named Most Valuable Player ECAC HOLIDAY FESTIVAL ALL-TOURNA Jim Spanarkel FIESTA BOWL CLASSIC ALL-TOURNAM Kevin Strickland GREAT ALASKA SHOOTOUT ALL-TOURNAMENT Chris Collins Jeff Capel Ricky Price * William Avery	1978 ENT 1987 1995 1995 1998
* - Named Most Valuable Player ECAC HOLIDAY FESTIVAL ALL-TOURNA Jim Spanarkel FIESTA BOWL CLASSIC ALL-TOURNAM Kevin Strickland GREAT ALASKA SHOOTOUT ALL-TOURNAMENT Chris Collins Jeff Capel Ricky Price * William Avery Trajan Langdon	1978 ENT 1983 1995 1995 1998 1998
* - Named Most Valuable Player ECAC HOLIDAY FESTIVAL ALL-TOURNA Jim Spanarkel FIESTA BOWL CLASSIC ALL-TOURNAM Kevin Strickland GREAT ALASKA SHOOTOUT ALL-TOURNAMENT Chris Collins Jeff Capel Ricky Price * William Avery Trajan Langdon Elton Brand	1978 ENT 1987 1998 1998 1998 1998 1998
* - Named Most Valuable Player ECAC HOLIDAY FESTIVAL ALL-TOURNA Jim Spanarkel FIESTA BOWL CLASSIC ALL-TOURNAM Kevin Strickland GREAT ALASKA SHOOTOUT ALL-TOURNAMENT Chris Collins Jeff Capel Ricky Price * William Avery Trajan Langdon Elton Brand Chris Duhon	1978 ENT 1983 1995 1995 1998 1998 1998 2003
* - Named Most Valuable Player ECAC HOLIDAY FESTIVAL ALL-TOURNA Jim Spanarkel FIESTA BOWL CLASSIC ALL-TOURNAM Kevin Strickland GREAT ALASKA SHOOTOUT ALL-TOURNAMENT Chris Collins Jeff Capel Ricky Price * William Avery Trajan Langdon Elton Brand Chris Duhon Luol Deng	1978 ENT 1987 1998 1998 1998 1998 1998
* - Named Most Valuable Player ECAC HOLIDAY FESTIVAL ALL-TOURNA Jim Spanarkel FIESTA BOWL CLASSIC ALL-TOURNAM Kevin Strickland GREAT ALASKA SHOOTOUT ALL-TOURNAMENT Chris Collins Jeff Capel Ricky Price * William Avery Irajan Langdon Elton Brand Chris Duhon Luol Deng * - Named Most Valuable Player	1978 ENT 1985 1995 1995 1998 1998 1998 2003
* - Named Most Valuable Player ECAC HOLIDAY FESTIVAL ALL-TOURNA Jim Spanarkel FIESTA BOWL CLASSIC ALL-TOURNAM Kevin Strickland GREAT ALASKA SHOOTOUT ALL-TOURNAMENT Chris Collins Jeff Capel Ricky Price * William Avery Trajan Langdon Elton Brand Chris Duhon Luol Deng * - Named Most Valuable Player HALL OF FAME TIP-OFF ALL-TOURNAM	1978 ENT 1983 1995 1995 1998 1998 2003 2003
* - Named Most Valuable Player ECAC HOLIDAY FESTIVAL ALL-TOURNA Jim Spanarkel FIESTA BOWL CLASSIC ALL-TOURNAM Kevin Strickland GREAT ALASKA SHOOTOUT ALL-TOURNAMENT Chris Collins Jeff Capel Ricky Price * William Avery Irajan Langdon Elton Brand Chris Duhon Luol Deng * - Named Most Valuable Player	1978 ENT 1985 1995 1995 1998 1998 1998 2003

INDUSTRIAL NATIONAL CLASSIC ALL-TOURNAMENT	
* Mike Gminski	197
* - Named Most Valuable Player	
IRON DUKE CLASSIC ALL-TOURNAL	MENT
* Gene Banks	198
Tom Emma	198
Vince Taylor	198
Chip Engelland	198
Vince Taylor * - Named Most Valuable Player	198
Named Most Valuable Flayer	
MAUI INVITATIONAL ALL-TOURNAM	
* Bobby Hurley	199
* Steve Wojciechowski	199
* Mike Dunleavy Jason Williams	200 200
DeMarcus Nelson	200
* Kyle Singler	200
Austin Rivers	200
* Ryan Kelly	20
RJ Barrett	201
Tre Jones	201
* - Named Most Valuable Player	
All-Tournament Teams began in 2000	
NIT SEASON TIPOFF ALL-TOURNAM	/FNT
* David Henderson	198
Mark Alarie	198
Johnny Dawkins	198
Trajan Langdon	199
* Carlos Boozer	200
Jason Williams	200
J.J. Redick	200
* Shelden Williams	200
Jon Scheyer	200
* Nolan Smith Rodney Hood	200 201
Jabari Parker	201
* - Named Most Valuable Player	201
* Marvin Bagley III	MENT 201
* - Named Most Valuable Player	201
RAINBOW CLASSIC ALL-TOURNAMI	ENIT
Phil Henderson	LIN I 198
Bobby Hurley	198
Christian Laettner	198
SUCAD ROWL ALL-TOURNAMENT	196
SUGAR BOWL ALL-TOURNAMENT	170
Randy Denton	198
Randy Denton * Gene Banks	
Randy Denton	
Randy Denton * Gene Banks Kenny Dennard * - Named Most Valuable Player	198
Randy Denton * Gene Banks Kenny Dennard * - Named Most Valuable Player TIP-OFF CLASSIC ALL-TOURNAMEN	198 NT
Randy Denton * Gene Banks Kenny Dennard * - Named Most Valuable Player	198 198 NT
Randy Denton * Gene Banks Kenny Dennard * - Named Most Valuable Player TIP-OFF CLASSIC ALL-TOURNAMEN * Danny Ferry * - Named Most Valuable Player	198 NT
Randy Denton * Gene Banks Kenny Dennard * - Named Most Valuable Player TIP-OFF CLASSIC ALL-TOURNAMEN * Danny Ferry * - Named Most Valuable Player TROJAN-BUD LIGHT CLASSIC	198 NT
Randy Denton * Gene Banks Kenny Dennard * - Named Most Valuable Player TIP-OFF CLASSIC ALL-TOURNAMEN * Danny Ferry * - Named Most Valuable Player TROJAN-BUD LIGHT CLASSIC ALL-TOURNAMENT	198 NT 198
Randy Denton * Gene Banks Kenny Dennard * - Named Most Valuable Player TIP-OFF CLASSIC ALL-TOURNAMEN * Danny Ferry * - Named Most Valuable Player TROJAN-BUD LIGHT CLASSIC	198 NT

Team Honors

Note: No awards selected for the 2020-21 season

SWETT-BAYLIN AWARD

Dick Groat

Given to the most valuable player as selected by the team. Established by Dr. George Baylin in memory of Dr. and Mrs. Francis Swett. Dr. Swett was a Duke faculty member and ardent basketball fan.

Dick Groat	1952
Rudy D'Emilio	1953
Bernie Janicki	1954
Ronnie Mayer	1955
Joe Belmont	1956
Bobby Joe Harris	1957
Paul Schmidt	1958
Howard Hurt	1959
Doug Kistler	1960
Art Heyman	1961
Art Heyman	1962
Art Heyman	1963
Jeff Mullins	1964
	1965
Denny Ferguson	
Jack Marin	1966
Steve Vacendak	1966
Bob Verga	1967
Mike Lewis	1968
Fred Lind	1969
Randy Denton	1970
Randy Denton	1971
Alan Shaw	1972
Gary Melchionni	1973
Bob Fleischer	1974
Bob Fleischer	1975
Tate Armstrong	1976
Tate Armstrong	1977
Jim Spanarkel	1977
Gene Banks	1978
Mike Gminski	1978
Jim Spanarkel	1978
Mike Gminski	1979
Jim Spanarkel	1979
Gene Banks	1980
Mike Gminski	1980
Gene Banks	1981
Kenny Dennard	1981
Vince Taylor	1982
Johnny Dawkins	1983
Mark Alarie	1984
Johnny Dawkins	1984
Johnny Dawkins	1985
Johnny Dawkins	1986
Tommy Amaker	1987
Danny Ferry	1987
Danny Ferry	1988
Danny Ferry	1989
Phil Henderson	1990
Christian Laettner	1990
Bobby Hurley	1991
Christian Laettner	1991
Bobby Hurley	1992
Christian Laettner	1992
Bobby Hurley	1993
Grant Hill	1994
Erik Meek	1995
Cherokee Parks	1995
Chris Collins	1996
Steve Wojciechowski	1997
Roshown McLeod	1998
Elton Brand	1999
Trajan Langdon	1999
Shane Battier	2000
Chris Carrawell	2000
Shane Battier	2001
Jason Williams	2001
Jason Williams	2002
Mike Dunleavy	2002
Dahntay Jones	2003
Chris Duhon	2004
Daniel Ewing	2005
J.J. Redick	2005
Shelden Williams	2005
J.J. Redick	2006
Shelden Williams	2006
Josh McRoberts	2007
DeMarcus Nelson	2007
DeMarcus Nelson	2008
Gerald Henderson	2009
Jon Scheyer	2009
Kyle Singler	2009

Jon Scheyer	2010
Kyle Singler	2010
Nolan Smith	2010
Lance Thomas	2010
Brian Zoubek	2010
Kyle Singler	201
Nolan Smith	201
Seth Curry	2013
Ryan Kelly	2013
Mason Plumlee	2013
Jabari Parker	2014
Quinn Cook	2015
Jahlil Okafor	2015
Grayson Allen	2016
Brandon Ingram	2016
Luke Kennard	2017
Jayson Tatum	2017
Marvin Bagley III	2018
RJ Barrett	2019
Zion Williamson	2019
Vernon Carey Jr.	2020
Tre Jones	2020

GLENN E. "TED" MANN JR. AWARD

Presented by Kappa Sigma fraternity to the player voted by his teammates as contributing the most to team morale. The award is dedicated to the memory of Ted Mann Jr., a member of the Duke basketball team who died in a swimming accident on September 12, 1964 just prior to his senior year at Duke

1964, just prior to his senior year at Duke.	
Ron Herbster	1965
Jim Liccardo	1966
Stuart McKaig	1967
Tim Kolodziej	1968
Steve Vandenberg	1969
Don Blackman	1970
Alan Shaw	1971
Pat Doughty	1972
Pete Kramer	1973
Terry Chili	1974
Terry Chili	1975
Dave O'Connell	1976
Scott Goetsch	1977
Bruce Bell	1978
Scott Goetsch	1979
Jim Corrigan	1980
Jim Suddath	1981
Todd Anderson	1982
Mike Tissaw	1983
Richard Ford	1984
Todd Anderson	1985
Billy King	1986
Robert Brickey	1987
John Smith	1988
John Smith	1989
Brian Davis	1990
Brian Davis	1991
Antonio Lang	1992
Marty Clark	1993
Marty Clark	1994
Steve Wojciechowski	1995
Steve Wojciechowski	1996
Justin Caldbeck	1997
Jay Heaps	1997
Todd Singleton	1997
Todd Singleton	1998
Nate James	1999
Mike Dunleavy	2000
Dahntay Jones	2001
J.D. Simpson	2001
Daniel Ewing	2002
Andre Buckner	2003
Sean Dockery	2004
Lee Melchionni	2005
Patrick Johnson	2006
David McClure	2007
Jon Scheyer	2008
Elliot Williams	2009
Miles Plumlee	2010
Tyler Thornton	2011
Josh Hairston	2012
Tyler Thornton	2013
Tyler Thornton	2014
Marshall Plumlee	2015
Harry Giles	2017
Antonio Vrankovic	2017
Justin Robinson	2018
Antonio Vrankovic	2019

Justin Robinson

2021-22 DUKE MEN'S BASKETBALL

THE PAGLIUCA FAMILY COACHES' A	AWARD
Presented to the player exemplifying the c	ommitment
and values of Duke Basketball while displa	ying overall
improvement as selected by the coachi	ng staff.
Ricky Price	1998
Chris Carrawell	1999
Nate James	2000
Nate James	2001
Matt Christensen	2002
Daniel Ewing	2003
Nick Horvath	2004
Patrick Davidson	2005
Patrick Johnson	2005
Ross Perkins	2006
Joe Pagliuca	2007
Gerald Henderson	2008
Lance Thomas	2009
Nolan Smith	2010
Ryan Kelly	2011
Tyler Thornton	2012
Seth Curry	2013
Rodney Hood	2014
Matt Jones	2015
Marshall Plumlee	2016
Frank Jackson	2017
Marques Bolden	2018
Javin DeLaurier	2018
Javin DeLaurier	2019
Jordan Goldwire	2020

Terry Chili	1976
Rick Mainwaring	1977
Steve Gray	1978
Mike Gminski	1979
Mike Gminski	1980
Jim Suddath	1981
Chip Engelland	1982
Chip Engelland	1983
Jay Bryan	1984
Jay Bryan	1985
Mark Alarie	1986
Quin Snyder	1987
Quin Snyder	1988
Quin Snyder	1989
Crawford Palmer	1990
Crawford Palmer	1991
Bobby Hurley	1992
Thomas Hill	1993
Antonio Lang	1994
Erik Meek	1995
Trajan Langdon	1996
Taymon Domzalski	1997
Trajan Langdon	1998
Shane Battier	1999
Shane Battier	2000
Shane Battier	2001
Matt Christensen	2002
Nick Horvath	2003
Nick Horvath	2004
Joe Pagliuca	2005
Joe Pagliuca	2006
Joe Pagliuca	2007
Greg Paulus	2008
Greg Paulus	2009
Brian Zoubek	2010
Mason Plumlee	2011
Mason Plumlee	2012
Mason Plumlee	2013
Amile Jefferson	2014
Amile Jefferson	2015
Grayson Allen	2016
Grayson Allen	2017
Amile Jefferson	2017
Grayson Allen	2018
Jack White	2019
Jack White	2020

TRUE BLUE AWARD	
Presented to the player who takes th	ne most charges
in a season (no longer presented)	,
David Henderson	1984
Dan Meagher	1985
Billy King	1986
Billy King	1987
Billy King	1988
Danny Ferry	1989
Bobby Hurley	1990
Brian Davis	1991
Brian Davis	1992

Bobby Hurley	1993
Cherokee Parks	1994
Eric Meek	1995
Greg Newton	1996
Carmen Wallace	1997
Steve Wojciechowski	1997
Shane Battier	1998
Shane Battier	1999
Shane Battier	2000
Shane Battier	2001
Mike Dunleavy	2002
Dahntay Jones	2003
Shavlik Randolph	2004
Shavlik Randolph	2005
J.J. Redick	2006
Greg Paulus	2007
Kyle Singler	2008
Gerald Henderson	2009
Brian Zoubek	2010
Lance Thomas	2010
Ryan Kelly	2011
Ryan Kelly	2012
Josh Hairston	2013
Tyler Thornton	2014
Tyus Jones	2015

BEST DEFENSIVE PLAYER AWARD	
Steve Wojciechowski	199
Shane Battier	1998
Steve Wojciechowski	1998
Shane Battier	1999
Chris Carrawell	1999
Shane Battier	2000
Chris Carrawell	2000
Shane Battier	200
Chris Duhon	200
Dahntay Jones	2002
Casey Sanders	2003
Chris Duhon	2004
Shelden Williams	2005
Shelden Williams	2006
DeMarcus Nelson	200
DeMarcus Nelson	2008
Gerald Henderson	2009
Kyle Singler	2010
Lance Thomas	2010
Kyle Singler	201
Tyler Thornton	2012
Ryan Kelly	2013
Rodney Hood	2014
Justise Winslow	2015
Matt Jones	2017
Wendell Carter Jr.	2018
Tre Jones	2019
Jordan Goldwire	2020
Tre Jones	2020

BILL KRZYZEWSKI CAPTAINS' AWARD	
Presented to the team captains.	
Jeff Capel	1997
Greg Newton	1997
Carmen Wallace	1997
Trajan Langdon	1998
Roshown McLeod	1998
Steve Wojciechowski	1998
Trajan Langdon	1999
Shane Battier	2000
Chris Carrawell	2000
Nate James	2000
Shane Battier	2001
Nate James	2001
J.D. Simpson	2001
Carlos Boozer	2002
Mike Dunleavy	2002
Jason Williams	2002
Chris Duhon	2003
Nick Horvath	2003
Dahntay Jones	2003
Chris Duhon	2004
Daniel Ewing	2004
Nick Horvath	2004
Daniel Ewing	2005
Reggie Love	2005
J.J. Redick	2005
Sean Dockery	2006
Lee Melchionni	2006
J.J. Redick	2006
Shelden Williams	2006
Josh McRoberts	2007
DeMarcus Nelson	2007
Greg Paulus	2007
DeMarcus Nelson	2008

Gerald Henderson	2009
Greg Paulus	2009
Jon Scheyer	2009
Jon Scheyer	2010
Lance Thomas	2010
Nolan Smith	2011
Kyle Singler	2011
Miles Plumlee	2012
Seth Curry	2013
Ryan Kelly	2013
Mason Plumlee	2013
Josh Hairston	2014
Rodney Hood	2014
Tyler Thornton	2014
Quinn Cook	2015
Amile Jefferson	2015
Matt Jones	2016
Amile Jefferson	2016
Marshall Plumlee	2016
Amile Jefferson	2017
Matt Jones	2017
Grayson Allen	2018
Javin DeLaurier	2019
Jack White	2019
Javin DeLaurier	2020
Tre Jones	2020
Justin Robinson	2020
Jack White	2020

GOPAL VARADHAN SENIOR MANAGER AWARD

Presented to the team's top upperclassn	nan managei
Kirsten Green	1997
Lee Rashman	1997
Luci Pitzer	1998
Glenn Toomayan	1999
Josh Berger	2000
Kenny King	2000
Kevin Marchetti	2000
Anne Wilson	2000
Wynter Galindez	2000
Lisa Kalich	2001
Shaun Rogers	2001
Nick Arison	2002
Max Perkins	2003
Brian DeStefano	2004
Mike Egan	2005
Josh Makaron	2005
Mike Morrell	2005
Charlie Rohlf	2005
Thayer Swallen	2005
Amanda Green	2006
Kevin Cullen	2007
Chris Lauten	2007
Scott Naturman	2007
Chris Lauten	2008
Joey McMahon	2009
Griffin Tormey	2009
Eric Skeffington	2010
Sarah Helfer	2011
Pat Thompson	2011
John McGinty	2012
Kyle Mumma	2012
Kate Wheelock	2012
John McGinty	2013
Kyle Mumma	2013
Kate Wheelock	2013
Scott Lamson	2014
Jamie Stark	2014
lan McKiernan	2015
Derek Rhodes	2015
Mike Stosky	2015
Graham Vehovec	2015
Ryan Kelly	2016
Alessandro Sant'Albano	2016
Alex Blutman	2017
Drew Goldstein	2017
Jon Payne	2017
Michael Karamardian	2018
Zach Marcus	2018
Zack Spiera	2018
Shane Turner	2018
David Karamardian	2019
Mike McAloon	2019
Ronald Dombroski	2020
Neb Tibebu	2020
Michael Scheinert	2020
Jack Tauber	2020

Hall of Fame Inductees

NASMITH MEMORIAL	BASKETBALL
HALL OF FAME	

Mike Krzyzewski	2001
Hubert "Hubie" Brown ^	2005
Grant Hill	2018

^ Duke assistant coach

NATIONAL COLLEGIATE BASKETBALL HALL OF FAME

HALL OF TABLE	
Mike Krzyzewski	2006
Chuck Daly ^	2006
Dick Groat	2007
Charles "Lefty" Driesell *	2007
Christian Laettner	2010
Grant Hill	2014
Jason Williams	2017
Shane Battier	2019
A D	

^ Duke assistant coach

* lettered at Duke in 1953-54, but enshrined based on coaching merit

COSIDA ACADEMIC ALL-AMERICA HALL OF FAME

Mike Gminski	2006
Shane Battier	2015

NORTH CAROLINA SPORTS HALL OF FAME

Eddie Cameron	1969
Vic Bubas	1975
Jeff Mullins	1983
Jack Marin	1998
Mike Krzyzewski	2000
Mike Gminski	2003
Randy Denton	2014
Steve Vacendak	2017



DUKE ATHLETICS HALL OF FAME

DUKE ATHLETICS HALL OF FA	ME
Eddie Cameron	1975
Dick Groat	1975
Bill Werber	1975
Vic Bubas	1977
Art Heyman	1978
Jack Marin	1978
Jeff Mullins	1978
Harry Councilor	1979
Ed Koffenberger	1980
Bob Gantt	198
Gordon Carver	1984
Bob Verga	1984
Mike Lewis	1985
Steve Vacendak	1986
Gerry Gerard	1987
Jim Spanarkel	1990
Randy Denton	1991
Bernie Janicki	1992
Charles "Lefty" Driesell	1993
Gene Banks	1994
Johnny Dawkins	1996
Mike Gminski	1996
Mark Alarie	1999
Tommy Amaker	200
Danny Ferry	2004
Christian Laettner	2007
Bobby Hurley	201
Mike Krzyzewski	201
Jason Williams	2013
Shane Battier	2016
Grant Hill	2016
Elton Brand	2018
Shelden Williams	2018

NCAA Tournament Results

1955 EAST REG First Round	3/8	New York, N.Y.	Villanova	L	73-74	22 - Tobin
i ii st Round	3/0	new rork, n.r.	vinunovu		1314	LL TOBIII
1960 EAST REG	IONAL					
First Round	3/8	New York, N.Y.	Princeton	W	84-60	26 - Kistler
Reg. Semifinal	3/11	Charlotte, N.C.	St. Joseph's	W	58-56	22 - Youngkin
Reg. Final	3/12	Charlotte, N.C.	New York Univ.	L	59-74	20 - Kistler
1963 EAST REG	IONAL					
Reg. Semifinal	3/15	College Park, Md.	New York Univ.	W	81-76	25 - Mullins
Reg. Final	3/16	College Park, Md.	St. Joseph's	W	73-59	24 - Mullins
Nat. Semifinal	3/22	Louisville, Ky.	Loyola Chicago	L	75-94	29 - Heyman
Nat. Consol.	3/23	Louisville, Ky.	Oregon State	W	85-63	22 - Heyman
1964 EAST REG	IONAL					
Reg. Semifinal	3/13	Raleigh, N.C.	Villanova	W	87-73	43 - Mullins
Reg. Final	3/14	Raleigh, N.C.	Connecticut	W	101-54	30 - Mullins
Nat. Semifinal	3/20	Kansas City, Mo.	Michigan	W	91-80	25 - Buckley
Nat. Final	3/21	Kansas City, Mo.	UCLA	L	83-98	22 - Mullins
1966 EAST REG	IONAL					
Reg. Semifinal	3/11	Raleigh, N.C.	St. Joseph's	W	76-74	22 - Verga
Reg. Final	3/12	Raleigh, N.C.	Syracuse	W	91-81	22 - Marir
Nat. Semifinal	3/18	College Park, Md.	Kentucky	L	79-83	29 - Marir
Nat. Consol.	3/19	College Park, Md.	Utah	W	79-77	23 - Marir
1978 EAST REG	IONAL					
First Round	3/12	Charlotte, N.C.	Rhode Island	W	63-62	25 - Gminski
Reg. Semifinal	3/17	Providence, R.I.	Pennsylvania	W	84-80	21 - two players
Reg. Final	3/19	Providence, R.I.	Villanova	W	90-72	23 - Spanarkel
Nat. Semifinal	3/25	St. Louis, Mo.	Notre Dame	W	90-86	29 - Gminski
Nat. Final	3/27	St. Louis, Mo.	Kentucky	L	88-94	22 - Banks
1979 EAST REG	IONAL S	EED: #2				
Second Round	3/11	Raleigh, N.C.	St. John's ^{10E}	L	78-80	24 - Banks
1000 MIDEACT	DECION	AL CEED. #4				
1980 MIDEAST	REGION		Denneylyania12MF	W	FO 40	19 - Gminski
	3/8					
Second Round	3/8	W. Lafayette, Ind.	Pennsylvania ^{12ME} Kentucky ^{IME}		52-42 55-54	
Second Round Reg. Semifinal Reg. Final	3/13 3/15	Lexington, Ky. Lexington, Ky.	Kentucky ^{ME} Purdue ^{6ME}	W	52-42 55-54 60-68	17 - Gminski 17 - Gminski
Second Round Reg. Semifinal	3/13 3/15 GIONAL S 3/18	Lexington, Ky. Lexington, Ky. SEED: #3 Pullman, Wash.	Kentucky™E	W	55-54	17 - Gminski
Second Round Reg. Semifinal Reg. Final 1984 WEST REG Second Round 1985 MIDWEST First Round	3/13 3/15 GIONAL S 3/18 REGION 3/15	Lexington, Ky. Lexington, Ky. SEED: #3 Pullman, Wash. AL SEED: #3 Houston, Texas	Kentucky ^{ME} Purdue ^{SME} Washington ^{SW} Pepperdine ^{MAWW}	W L L	55-54 60-68 78-80	17 - Gminski 17 - Gminski 22 - Dawkins 22 - Henderson
Second Round Reg. Semifinal Reg. Final 1984 WEST REG Second Round	3/13 3/15 GIONAL S 3/18	Lexington, Ky. Lexington, Ky. SEED: #3 Pullman, Wash. AL SEED: #3	Kentucky ^{ME} Purdue ^{6ME} Washington ^{6W}	W L	55-54 60-68 78-80	17 - Gminski 17 - Gminski 22 - Dawkins 22 - Henderson
Second Round Reg. Semifinal Reg. Final 1984 WEST REG Second Round 1985 MIDWEST First Round Second Round	3/13 3/15 GIONAL S 3/18 REGION 3/15 3/17	Lexington, Ky. Lexington, Ky. SEED: #3 Pullman, Wash. AL SEED: #3 Houston, Texas Houston, Texas	Kentucky ^{ME} Purdue ^{SME} Washington ^{SW} Pepperdine ^{MAWW}	W L L	55-54 60-68 78-80	17 - Gminsk 17 - Gminsk 22 - Dawkins 22 - Hendersor
Second Round Reg. Semifinal Reg. Final 1984 WEST REG Second Round 1985 MIDWEST First Round	3/13 3/15 SIONAL S 3/18 REGION 3/15 3/17	Lexington, Ky. Lexington, Ky. SEED: #3 Pullman, Wash. AL SEED: #3 Houston, Texas Houston, Texas	Kentucky ^{ME} Purdue ^{SME} Washington ^{SW} Pepperdine ^{MAWW}	W L L	55-54 60-68 78-80 75-62 73-74	17 - Gminski 17 - Gminski 22 - Dawkins 22 - Henderson 18 - Dawkins
Second Round Reg. Semifinal Reg. Final 1984 WEST REG Second Round 1985 MIDWEST First Round Second Round	3/13 3/15 GIONAL S 3/18 REGION 3/15 3/17	Lexington, Ky. Lexington, Ky. SEED: #3 Pullman, Wash. AL SEED: #3 Houston, Texas Houston, Texas	Kentucky ^{ME} Purdue ^{ME} Washington ^{6W} Pepperdine ^{MMW} Boston College ^{mMW}	W L L	55-54 60-68 78-80	17 - Gminski 17 - Gminski 22 - Dawkins 22 - Henderson 18 - Dawkins 27 - Dawkins
Second Round Reg. Semifinal Reg. Final 1984 WEST REG Second Round 1985 MIDWEST First Round Second Round 1986 EAST REG First Round Second Round Reg. Semifinal	3/13 3/15 GIONAL S 3/18 REGION 3/15 3/17 GIONAL S 3/13 3/15 3/21	Lexington, Ky. Lexington, Ky. SEED: #3 Pullman, Wash. AL SEED: #3 Houston, Texas Houston, Texas Houston, Texas EED: #1 Greensboro, N.C. Greensboro, N.C. E. Rutherford, N.J.	Kentucky ^{ME} Purdue ^{ME} Washington ^{6W} Pepperdine ^{MMW} Boston College ^{IMW} Mississippi Valley St. ^{ME} Old Dominion ^{SE} DePaul ^{DE}	W L L W L	55-54 60-68 78-80 75-62 73-74	17 - Gminski 17 - Gminski 22 - Dawkins 22 - Henderson 18 - Dawkins 27 - Dawkins 25 - Dawkins
Second Round Reg. Semifinal Reg. Final 1984 WEST REG Second Round 1985 MIDWEST First Round Second Round 1986 EAST REG First Round Second Round Reg. Semifinal Reg. Final	3/13 3/15 GIONAL S 3/18 REGION 3/15 3/17 GIONAL S 3/13 3/15 3/21 3/23	Lexington, Ky. Lexington, Ky. SEED: #3 Pullman, Wash. AL SEED: #3 Houston, Texas Houston, Texas Houston, Texas EED: #1 Greensboro, N.C. Greensboro, N.C. E. Rutherford, N.J. E. Rutherford, N.J.	Kentucky ^{ME} Purdue ^{ME} Washington ^{GW} Pepperdine ^{MAW} Boston College ^{TMW} Mississippi Valley St. ^{ME} Old Dominion ^{SE} DePaul ^{ME} Navy ^{TE}	W L W W W W W	75-62 73-74 85-78 89-61 74-67 71-50	17 - Gminski 17 - Gminski 22 - Dawkins 22 - Henderson 18 - Dawkins 27 - Dawkins 25 - Dawkins 25 - Dawkins 28 - Dawkins
Second Round Reg. Semifinal Reg. Final 1984 WEST REG Second Round 1985 MIDWEST First Round Second Round 1986 EAST REG First Round Second Round Reg. Semifinal Reg. Final Nat. Semifinal	3/13 3/15 SIONAL S 3/18 REGION 3/15 3/17 SIONAL S 3/13 3/15 3/21 3/23 3/29	Lexington, Ky. Lexington, Ky. Lexington, Ky. SEED: #3 Pullman, Wash. AL SEED: #3 Houston, Texas Houston, Texas EED: #1 Greensboro, N.C. Greensboro, N.C. E. Rutherford, N.J. Dallas, Texas	Kentucky ^{ME} Purdue ^{ME} Washington ^{6W} Pepperdine ^{MNW} Boston College ^{IMW} Mississippi Valley St. ^{ME} Old Dominion ^{SE} DePaul ^{UE} Navy ^{TE} Kansas ^{MM}	L W L W W W W	75-62 73-74 85-78 89-61 71-67	17 - Gminski 17 - Gminski 22 - Dawkins 22 - Henderson 18 - Dawkins 27 - Dawkins 25 - Dawkins 25 - Dawkins 28 - Dawkins 24 - Dawkins
Second Round Reg. Semifinal Reg. Final 1984 WEST REG Second Round 1985 MIDWEST First Round Second Round 1986 EAST REG First Round Second Round Reg. Semifinal Reg. Final	3/13 3/15 GIONAL S 3/18 REGION 3/15 3/17 GIONAL S 3/13 3/15 3/21 3/23	Lexington, Ky. Lexington, Ky. SEED: #3 Pullman, Wash. AL SEED: #3 Houston, Texas Houston, Texas Houston, Texas EED: #1 Greensboro, N.C. Greensboro, N.C. E. Rutherford, N.J. E. Rutherford, N.J.	Kentucky ^{ME} Purdue ^{ME} Washington ^{GW} Pepperdine ^{MAW} Boston College ^{TMW} Mississippi Valley St. ^{ME} Old Dominion ^{SE} DePaul ^{ME} Navy ^{TE}	W L W W W W W	75-62 73-74 85-78 89-61 74-67 71-50	17 - Gminski 17 - Gminski 22 - Dawkins 22 - Henderson 18 - Dawkins 27 - Dawkins 25 - Dawkins 25 - Dawkins 28 - Dawkins 24 - Dawkins
Second Round Reg. Semifinal Reg. Final 1984 WEST REG Second Round 1985 MIDWEST First Round Second Round 1986 EAST REG First Round Second Round Reg. Semifinal Reg. Final Nat. Semifinal	3/13 3/15 GIONAL S 3/18 REGION 3/15 3/17 GIONAL S 3/13 3/15 3/21 3/23 3/29 3/31	Lexington, Ky. Lexington, Ky. Lexington, Ky. SEED: #3 Pullman, Wash. AL SEED: #3 Houston, Texas Houston, Texas Houston, Texas EED: #1 Greensboro, N.C. Greensboro, N.C. E. Rutherford, N.J. Dallas, Texas Dallas, Texas	Kentucky ^{ME} Purdue ^{ME} Washington ^{6W} Pepperdine ^{MNW} Boston College ^{IMW} Mississippi Valley St. ^{ME} Old Dominion ^{SE} DePaul ^{UE} Navy ^{TE} Kansas ^{MM}	L W L W W W W	75-62 73-74 85-78 89-61 71-67	17 - Gminsk 17 - Gminsk 22 - Dawkins 22 - Hendersor 18 - Dawkins 27 - Dawkins 25 - Dawkins 25 - Dawkins 25 - Dawkins 24 - Dawkins
Second Round Reg. Semifinal Reg. Final 1984 WEST REG Second Round 1985 MIDWEST First Round Second Round 1986 EAST REG First Round Second Round Reg. Semifinal Reg. Final Nat. Semifinal Nat. Final 1987 MIDWEST First Round	3/13 3/15 SIONAL S 3/18 REGION 3/15 3/17 SIONAL S 3/13 3/21 3/23 3/29 3/31 REGION 3/12	Lexington, Ky. Lexington, Ky. Lexington, Ky. SEED: #3 Pullman, Wash. AL SEED: #3 Houston, Texas Houston, Texas Houston, N.C. Greensboro, N.C. E. Rutherford, N.J. E. Rutherford, N.J. Dallas, Texas Dallas, Texas AL SEED: #5 Indianapolis, Ind.	Kentucky ^{ME} Purdue ^{ME} Washington ^{6W} Pepperdine ^{MMW} Boston College ^{MMW} Mississippi Valley St. ^{ME} Old Dominion ^{SE} DePaul ^{NE} Navy ^{TE} Kansas ^{MMW} Louisville ^{2W} Texas A&Mi ^{2MW}	W L L W W W W W U	75-62 73-74 85-78 89-61 74-67 71-67 69-72	17 - Gminsk 17 - Gminsk 22 - Dawkins 22 - Hendersor 18 - Dawkins 27 - Dawkins 25 - Dawkins 25 - Dawkins 28 - Dawkins 24 - Dawkins 24 - Dawkins 20 - Stricklance
Second Round Reg. Semifinal Reg. Final 1984 WEST REG Second Round 1985 MIDWEST First Round Second Round 1986 EAST REG First Round Second Round Reg. Semifinal Reg. Final Nat. Semifinal Nat. Final 1987 MIDWEST First Round Second Round Second Round Reg. Final Nat. Semifinal Nat. Final	3/13 3/15 SIONAL S 3/18 REGION 3/15 3/17 SIONAL S 3/13 3/15 3/21 3/23 3/29 3/31 REGION 3/12 3/14	Lexington, Ky. Lexington, Ky. Lexington, Ky. SEED: #3 Pullman, Wash. AL SEED: #3 Houston, Texas Houston, Texas EED: #1 Greensboro, N.C. Greensboro, N.C. E. Rutherford, N.J. E. Rutherford, N.J. Dallas, Texas Dallas, Texas AL SEED: #5 Indianapolis, Ind. Indianapolis, Ind.	Kentucky ^{ME} Purdue ^{ME} Washington ^{6W} Pepperdine ^{MMW} Boston College ^{IMW} Mississippi Valley St. ^{ME} Old Dominion ^{NE} DePaul ^{VE} Kansas ^{MMW} Louisville ^{2W} Texas A&M ^{2MW} Xavier ^{IMMW}	L W L W W W W W W U	75-54 60-68 78-80 75-62 73-74 85-78 89-61 74-67 71-50 71-67 69-72 58-51 65-60	17 - Gminsk 17 - Gminsk 17 - Gminsk 22 - Dawkins 22 - Hendersor 18 - Dawkins 25 - Dawkins 25 - Dawkins 26 - Dawkins 28 - Dawkins 24 - Dawkins 24 - Dawkins 20 - Stricklanc 20 - Amaker
Second Round Reg. Semifinal Reg. Final 1984 WEST REG Second Round 1985 MIDWEST First Round Second Round 1986 EAST REG First Round Second Round Reg. Semifinal Reg. Final Nat. Semifinal Nat. Final 1987 MIDWEST First Round	3/13 3/15 SIONAL S 3/18 REGION 3/15 3/17 SIONAL S 3/13 3/21 3/23 3/29 3/31 REGION 3/12	Lexington, Ky. Lexington, Ky. Lexington, Ky. SEED: #3 Pullman, Wash. AL SEED: #3 Houston, Texas Houston, Texas Houston, N.C. Greensboro, N.C. E. Rutherford, N.J. E. Rutherford, N.J. Dallas, Texas Dallas, Texas AL SEED: #5 Indianapolis, Ind.	Kentucky ^{ME} Purdue ^{ME} Washington ^{6W} Pepperdine ^{MMW} Boston College ^{MMW} Mississippi Valley St. ^{ME} Old Dominion ^{SE} DePaul ^{NE} Navy ^{TE} Kansas ^{MMW} Louisville ^{2W} Texas A&Mi ^{2MW}	W L L W W W W W U	75-62 73-74 85-78 89-61 74-67 71-67 69-72	17 - Gminsk 17 - Gminsk 17 - Gminsk 22 - Dawkins 22 - Hendersor 18 - Dawkins 25 - Dawkins 25 - Dawkins 26 - Dawkins 28 - Dawkins 24 - Dawkins 24 - Dawkins 20 - Stricklanc 20 - Amaker
Second Round Reg. Semifinal Reg. Final 1984 WEST REG Second Round 1985 MIDWEST First Round Second Round 1986 EAST REG First Round Second Round Reg. Semifinal Reg. Final Nat. Semifinal Nat. Final 1987 MIDWEST First Round Second Round Second Round Reg. Final Nat. Semifinal Nat. Final	3/13 3/15 GIONAL S 3/18 REGION 3/15 3/17 FIONAL S 3/13 3/23 3/23 3/29 3/31 REGION 3/12 3/23	Lexington, Ky. Lexington, Ky. Lexington, Ky. SEED: #3 Pullman, Wash. AL SEED: #3 Houston, Texas Houston, Texas Houston, Texas Houston, N.C. Greensboro, N.C. E. Rutherford, N.J. E. Rutherford, N.J. Dallas, Texas Dallas, Texas Dallas, Texas Lexington, N.C. Lexington, N.	Kentucky ^{ME} Purdue ^{ME} Washington ^{6W} Pepperdine ^{MMW} Boston College ^{IMW} Mississippi Valley St. ^{ME} Old Dominion ^{NE} DePaul ^{VE} Kansas ^{MMW} Louisville ^{2W} Texas A&M ^{2MW} Xavier ^{IMMW}	L W L W W W W W W U	75-54 60-68 78-80 75-62 73-74 85-78 89-61 74-67 71-50 71-67 69-72 58-51 65-60	17 - Gminsk 17 - Gminsk 17 - Gminsk 22 - Dawkins 22 - Hendersor 18 - Dawkins 25 - Dawkins 25 - Dawkins 26 - Dawkins 27 - Dawkins 28 - Dawkins 28 - Dawkins 29 - Dawkins 20 - Stricklanc 20 - Amaker
Second Round Reg. Semifinal Reg. Final 1984 WEST REG Second Round 1985 MIDWEST First Round Second Round 1986 EAST REG First Round Second Round Reg. Semifinal Nat. Semifinal Nat. Final 1987 MIDWEST First Round Second Round Reg. Semifinal 1987 MIDWEST First Round Second Round Reg. Semifinal 1988 EAST REG First Round	3/13 3/15 SIONAL S 3/18 REGION 3/15 3/13 3/15 3/21 3/23 3/29 3/31 3/12 3/14 3/20 SIONAL S 3/12 3/14 3/20	Lexington, Ky. Lexington, Ky. Lexington, Ky. SEED: #3 Pullman, Wash. AL SEED: #3 Houston, Texas Houston, Texas Houston, N.C. Greensboro, N.C. E. Rutherford, N.J. E. Rutherford, N.J. Dallas, Texas Dallas, Texas Dallas, Texas AL SEED: #5 Indianapolis, Ind. Indianapolis, Ind. Cincinnati, Ohio SEED: #2 Chapel Hill, N.C.	Kentucky ^{ME} Purdue ^{ME} Washington ^{6W} Pepperdine ^{MMW} Boston College ^{MMW} Mississippi Valley St. ^{16E} Old Dominion ^{8E} DePaul ^{12E} Navy ^{TE} Kansas MM* Louisville ^{2W} Texas A&M ^{2MW} Xavier ^{GMW} Indiana ^{MMW} Boston U. ^{EE}	W L W L W W W W W U L	75-62 73-74 85-78 89-61 74-67 71-50 71-67 69-72 58-51 65-60 82-88	17 - Gminsk 17 - Gminsk 17 - Gminsk 22 - Dawkins 22 - Hendersor 18 - Dawkins 25 - Dawkins 25 - Dawkins 24 - Dawkins 24 - Dawkins 20 - Strickland 20 - Amaket 23 - Amaket
Second Round Reg. Semifinal Reg. Final 1984 WEST REG Second Round 1985 MIDWEST First Round Second Round 1986 EAST REG First Round Reg. Semifinal Nat. Semifinal Nat. Final 1987 MIDWEST First Round Second Round Reg. Semifinal Nat. Final 1988 EAST REG First Round Second Round Reg. Semifinal 1988 EAST REG First Round Second Round Reg. Semifinal	3/13 3/15 SIONAL S 3/18 REGION 3/15 3/13 3/15 3/21 3/23 3/29 3/31 REGION 3/12 3/14 3/20 SIONAL S 3/17 3/17 3/19	Lexington, Ky. Lexington, Ky. Lexington, Ky. Lexington, Ky. SEED: #3 Pullman, Wash. AL SEED: #3 Houston, Texas Houston, Texas Houston, Texas EED: #1 Greensboro, N.C. Greensboro, N.C. E. Rutherford, N.J. Dallas, Texas Dallas, Texas Dallas, Texas AL SEED: #5 Indianapolis, Ind. Indianapolis, Ind. Cincinnati, Ohio SEED: #2 Chapel Hill, N.C. Chapel Hill, N.C.	Kentucky ^{ME} Purdue ^{ME} Washington ^{6W} Pepperdine ^{MNW} Boston College ^{IMW} Mississippi Valley St. ^{ME} Old Dominion ^{SE} DePaul ^{SE} Navy ^{TE} Kansas ^{MW} Louisville ^{2W} Texas A&M ^{2MW} Xavier ^{ISMW} Indiana ^{MW} Boston U. ^{ISE} SMU ^{TE}	W L W W W W U L W W W W W W W W W W W W	55-54 60-68 78-80 75-62 73-74 89-61 74-67 71-50 71-67 69-72 58-51 65-60 82-88	17 - Gminsk 17 - Gminsk 17 - Gminsk 22 - Dawkins 22 - Hendersor 18 - Dawkins 25 - Dawkins 25 - Dawkins 26 - Dawkins 27 - Dawkins 28 - Dawkins 29 - Dawkins 20 - Stricklanc 20 - Amaket 23 - Amaket 21 - Ferry 31 - Stricklanc
Second Round Reg. Semifinal Reg. Final 1984 WEST REG Second Round 1985 MIDWEST First Round Second Round 1986 EAST REG First Round Second Round Reg. Semifinal Reg. Final Nat. Semifinal Nat. Final 1987 MIDWEST First Round Second Round Reg. Semifinal Reg. Semifinal Nat. Final	3/13 3/15 SIONAL S 3/18 REGION 3/15 3/17 IONAL S 3/21 3/23 3/29 3/31 REGION 3/12 3/12 3/12 3/12 3/12 3/13 3/15 3/17 3/17 3/17 3/17 3/17 3/17 3/17 3/17	Lexington, Ky. Lexington, Ky. Lexington, Ky. SEED: #3 Pullman, Wash. AL SEED: #3 Houston, Texas Houston, Texas Houston, Texas Houston, Texas LEED: #1 Greensboro, N.C. Greensboro, N.C. E. Rutherford, N.J. Dallas, Texas Dallas, Texas Dallas, Texas AL SEED: #5 Indianapolis, Ind. Indianapolis, Ind. Cincinnati, Ohio EED: #2 Chapel Hill, N.C. Chapel Hill, N.C. E. Rutherford, N.J.	Kentucky ^{ME} Purdue ^{ME} Washington ^{6W} Pepperdine ^{MMW} Boston College ^{INMW} Mississippi Valley St. ^{ME} Old Dominion ^{SE} DePaul ^{NE} Kansas ^{MMV} Louisville ^{2W} Texas A&M ^{2MW} Xavier ^{5MW} Indiana ^{MW} Boston U. ^{NE} SMU ^{TE} Rhode Island ^{ME}	W L W W W L W W W W W W W W W W W W W W	55-54 60-68 78-80 75-62 73-74 85-78 89-61 74-67 71-50 71-67 69-72 58-51 65-60 82-88 85-69 94-79 73-72	17 - Gminsk 17 - Gminsk 17 - Gminsk 22 - Dawkins 22 - Hendersor 18 - Dawkins 25 - Dawkins 25 - Dawkins 26 - Dawkins 27 - Dawkins 28 - Dawkins 29 - Dawkins 20 - Stricklanc 20 - Amaker 21 - Ferry 31 - Stricklanc 17 - Ferry
Second Round Reg. Semifinal Reg. Final 1984 WEST REG Second Round 1985 MIDWEST First Round Second Round 1986 EAST REG First Round Second Round 1986 EAST REG First Round Second Round Reg. Semifinal Nat. Final 1987 MIDWEST First Round Second Round Reg. Semifinal Second Round Reg. Semifinal Reg. Semifinal Reg. Semifinal Reg. Semifinal Reg. Semifinal	3/13 3/15 GIONAL S 3/18 REGION 3/15 3/17 FIONAL S 3/13 3/21 3/23 3/23 3/23 3/24 3/20 3/14 3/20 3/17 3/19 3/19 3/19 3/19 3/19 3/19 3/19 3/19	Lexington, Ky. Lexington, Ky. Lexington, Ky. Lexington, Ky. SEED: #3 Pullman, Wash. AL SEED: #3 Houston, Texas Houston, Texas Houston, Texas Houston, N.C. Greensboro, N.C. E. Rutherford, N.J. E. Rutherford, N.J. Dallas, Texas Dallas, Texas Dallas, Texas Dallas, Texas Location (Concinnation) Location (Concinnation) Letter (Conc	Kentucky ^{ME} Purdue ^{ME} Washington ^{6W} Pepperdine ^{MMW} Boston College ^{TMNW} Mississippi Valley St. ^{ME} Old Dominion ^{SE} DePaul ^{TE} Navy ^{TE} Kansas ^{MMW} Louisville ^{2W} Texas A&M ^{2MNW} Xavier ^{TSMMW} Indiana ^{MNW} Boston U. ^{TSE} SMU ^{TE} Rhode Island ^{TME} Temple ^{IE}	W L W W W L W W W W W W W W W W W W W W	55-54 60-68 78-80 75-62 73-74 85-78 89-61 74-67 71-50 71-67 69-72 58-51 65-60 82-88 85-69 94-79 73-72 63-53	17 - Gminsk 17 - Gminsk 17 - Gminsk 22 - Dawkins 22 - Hendersor 18 - Dawkins 25 - Dawkins 25 - Dawkins 28 - Dawkins 24 - Dawkins 24 - Dawkins 24 - Dawkins 21 - Stricklanc 21 - Ferry 31 - Stricklanc 17 - Ferry 21 - Stricklanc
Second Round Reg. Semifinal Reg. Final 1984 WEST REG Second Round 1985 MIDWEST First Round Second Round 1986 EAST REG First Round Second Round Reg. Semifinal Reg. Final Nat. Semifinal Nat. Final 1987 MIDWEST First Round Second Round Reg. Semifinal Reg. Semifinal Nat. Final	3/13 3/15 SIONAL S 3/18 REGION 3/15 3/17 IONAL S 3/21 3/23 3/29 3/31 REGION 3/12 3/12 3/12 3/12 3/13 3/15 3/17 3/17 3/17 3/17 3/17 3/17 3/17 3/17	Lexington, Ky. Lexington, Ky. Lexington, Ky. SEED: #3 Pullman, Wash. AL SEED: #3 Houston, Texas Houston, Texas Houston, Texas Houston, Texas LEED: #1 Greensboro, N.C. Greensboro, N.C. E. Rutherford, N.J. Dallas, Texas Dallas, Texas Dallas, Texas AL SEED: #5 Indianapolis, Ind. Indianapolis, Ind. Cincinnati, Ohio LEED: #2 Chapel Hill, N.C. Chapel Hill, N.C. E. Rutherford, N.J.	Kentucky ^{ME} Purdue ^{ME} Washington ^{6W} Pepperdine ^{MMW} Boston College ^{INMW} Mississippi Valley St. ^{ME} Old Dominion ^{SE} DePaul ^{NE} Kansas ^{MMV} Louisville ^{2W} Texas A&M ^{2MW} Xavier ^{5MW} Indiana ^{MW} Boston U. ^{NE} SMU ^{TE} Rhode Island ^{ME}	W L W W W L W W W W W W W W W W W W W W	55-54 60-68 78-80 75-62 73-74 85-78 89-61 74-67 71-50 71-67 69-72 58-51 65-60 82-88 85-69 94-79 73-72	17 - Gminsk 17 - Gminsk 17 - Gminsk 22 - Dawkins 22 - Hendersor 18 - Dawkins 25 - Dawkins 25 - Dawkins 28 - Dawkins 24 - Dawkins 24 - Dawkins 24 - Dawkins 21 - Stricklanc 21 - Ferry 31 - Stricklanc 17 - Ferry 21 - Stricklanc
Second Round Reg. Semifinal Reg. Final 1984 WEST REG Second Round 1985 MIDWEST First Round Second Round 1986 EAST REG First Round Reg. Semifinal Nat. Semifinal Nat. Final 1987 MIDWEST First Round Second Round Reg. Semifinal Nat. Final 1988 EAST REG First Round Second Round Reg. Semifinal 1988 EAST REG First Round Second Round Reg. Semifinal 1988 EAST REG First Round Second Round Reg. Semifinal 1989 EAST REG	3/13 3/15 GIONAL S 3/18 REGION 3/15 3/17 GIONAL S 3/13 3/23 3/29 3/31 3/12 3/14 3/20 3/14 3/20 3/17 3/19 3/19 3/19 3/19 3/19	Lexington, Ky. Lexington, Ky. Lexington, Ky. Lexington, Ky. SEED: #3 Pullman, Wash. AL SEED: #3 Houston, Texas Houston, Texas Houston, Texas EED: #1 Greensboro, N.C. Greensboro, N.C. E. Rutherford, N.J. Dallas, Texas Dallas, Texas Dallas, Texas AL SEED: #5 Indianapolis, Ind. Indianapolis, Ind. Cincinnati, Ohio SEED: #2 Chapel Hill, N.C. Chapel Hill, N.C. E. Rutherford, N.J. E. Rutherford, N.J. Kansas City, Mo.	Kentucky ^{ME} Purdue ^{ME} Washington ^{6W} Pepperdine ^{MANW} Boston College ^{TMW} Mississippi Valley St. ^{ME} Old Dominion ^{SE} DePaul ^{TE} Kansas ^{MM} Louisville ^{2W} Texas A&M ^{2DMW} Xavier ^{TSMM} Indiana ^{MMW} Boston U. ^{SE} SMU ^{TE} Rhode Island ^{TE} Temple ^{TE} Kansas ^{SMM}	W L W W W U L W W W W W U L W W W W W W	75-62 73-74 85-78 89-61 74-67 71-50 71-67 69-72 58-51 65-60 82-88 85-69 94-79 73-72 63-53 59-66	17 - Gminsk 17 - Gminsk 17 - Gminsk 17 - Gminsk 22 - Dawkins 22 - Hendersor 18 - Dawkins 25 - Dawkins 25 - Dawkins 24 - Dawkins 24 - Dawkins 20 - Stricklanc 20 - Amaker 23 - Amaker 21 - Ferry 31 - Stricklanc 17 - Ferry 21 - Stricklanc 19 - Ferry
Second Round Reg. Semifinal Reg. Final 1984 WEST REG Second Round 1985 MIDWEST First Round Second Round 1986 EAST REG First Round Second Round Reg. Semifinal Nat. Semifinal Nat. Final 1987 MIDWEST First Round Second Round Reg. Semifinal Reg. First Round Second Round Reg. Semifinal 1988 EAST REG First Round Second Round Reg. Semifinal 1988 EAST REG First Round Second Round Reg. Semifinal 1988 EAST REG First Round 1988 EAST REG First Round 1989 EAST REG First Round	3/13 3/15 SIONAL S 3/18 REGION 3/15 3/17 IONAL S 3/23 3/23 3/29 3/31 REGION 3/14 3/20 SIONAL S 3/17 3/19 3/24 4/2 SIONAL S 3/17 3/19 3/19 3/19 3/19 3/19 3/19 3/19 3/19	Lexington, Ky. Lexington, Ky. Lexington, Ky. Lexington, Ky. SEED: #3 Pullman, Wash. AL SEED: #3 Houston, Texas Houston, Texas Houston, Texas Houston, N.C. Greensboro, N.C. E. Rutherford, N.J. Dallas, Texas Dallas, Texas Dallas, Texas AL SEED: #5 Indianapolis, Ind. Indianapolis, Ind. Cincinnati, Ohio SEED: #2 Chapel Hill, N.C. E. Rutherford, N.J. E. Rutherford, N.J. Kansas City, Mo. SEED: #2 Greensboro, N.C.	Kentucky ^{ME} Purdue ^{ME} Washington ^{6W} Pepperdine ^{MNW} Boston College ^{INWW} Mississippi Valley St. ^{ME} Old Dominion ^{SE} DePaul ^{YE} Kansas ^{MW} Louisville ^{2W} Texas A&M ^{2MW} Xavier ^{SMW} Indiana ^{MW} Boston U. ^{SE} SMU ^{TE} Rhode Island ^{ME} Temple ^{IE} Kansas ^{SMW} South Carolina State ^{ISE}	W L W W W U L W W W W U L W W W W W U L W W W W	55-54 60-68 78-80 75-62 73-74 85-78 89-61 74-67 71-50 71-67 69-72 58-51 65-60 82-88 85-69 94-79 73-72 63-53 59-66	17 - Gminsk 17 - Gminsk 17 - Gminsk 17 - Gminsk 22 - Dawkins 22 - Hendersor 18 - Dawkins 25 - Dawkins 25 - Dawkins 26 - Dawkins 27 - Dawkins 28 - Dawkins 29 - Dawkins 29 - Dawkins 20 - Strickland 20 - Amaker 21 - Ferry 31 - Strickland 17 - Ferry 21 - Strickland 19 - Ferry 22 - Hendersor
Second Round Reg. Semifinal Reg. Final 1984 WEST REG Second Round 1985 MIDWEST First Round Second Round 1986 EAST REG First Round Second Round 1987 MIDWEST First Round Second Round 1988 EAST REG First Round Second Round Reg. Semifinal Nat. Final 1987 MIDWEST First Round Second Round Reg. Semifinal Reg. Semifinal 1988 EAST REG First Round Second Round Reg. Semifinal 1988 EAST REG First Round Second Round Reg. Semifinal 1989 EAST REG First Round Second Round Reg. Final Nat. Semifinal	3/13 3/15 GIONAL S 3/18 REGION 3/15 3/17 HIONAL S 3/13 3/21 3/23 3/23 3/23 3/24 3/20 3/21 3/20 3/21 3/20 3/21 3/21 3/21 3/21 3/21 3/21 3/21 3/21	Lexington, Ky. Lexington, Ky. Lexington, Ky. Lexington, Ky. SEED: #3 Pullman, Wash. AL SEED: #3 Houston, Texas Houston, Texas Houston, Texas Houston, N.C. Greensboro, N.C. E. Rutherford, N.J. E. Rutherford, N.J. Dallas, Texas Dallas, Texas AL SEED: #5 Indianapolis, Ind. Indianapolis, Ind. Cincinnati, Ohio SEED: #2 Chapel Hill, N.C. E. Rutherford, N.J. E. Rutherford, N.J. E. Rutherford, N.J. Kansas City, Mo. SEED: #2 Greensboro, N.C. Greensboro, N.C. Greensboro, N.C.	Kentucky ^{ME} Purdue ^{ME} Washington ^{6W} Pepperdine ^{MMW} Boston College ^{INMW} Mississippi Valley St. ^{ME} Old Dominion ^{SE} DePaul ^{NE} Navy ^{TE} Kansas ^{MMW} Louisville ^{2W} Texas A&M ^{2MMW} Xavier ^{5MMW} Indiana ^{MMW} Boston U. ^{SE} SMU ^{TE} Rhode Island ^{ME} Temple ^{IE} Kansas ^{6MMW} South Carolina State ^{ISE} West Virginia ^{TE}	W L W W W L W W W W L W W W W W W W W W	55-54 60-68 78-80 75-62 73-74 85-78 89-61 74-67 71-50 71-67 69-72 58-51 65-60 82-88 85-69 94-79 73-72 63-53 59-66	17 - Gminsk 17 - Gminsk 17 - Gminsk 17 - Gminsk 22 - Dawkins 22 - Hendersor 18 - Dawkins 25 - Dawkins 25 - Dawkins 28 - Dawkins 24 - Dawkins 24 - Dawkins 20 - Stricklanc 20 - Amaker 21 - Ferry 31 - Stricklanc 17 - Ferry 21 - Stricklanc 19 - Ferry 22 - Hendersor 20 - Ferry
Second Round Reg. Semifinal Reg. Final 1984 WEST REG Second Round 1985 MIDWEST First Round Second Round 1986 EAST REG First Round Second Round 1987 MIDWEST First Round Second Round Reg. Semifinal Nat. Final 1987 MIDWEST First Round Second Round Reg. Semifinal Reg. Final Nat. Final 1988 EAST REG First Round Second Round Reg. Semifinal Reg. Final Nat. Semifinal 1989 EAST REG First Round Second Round Reg. Semifinal 1989 EAST REG First Round Reg. Semifinal 1989 EAST REG First Round Reg. Semifinal	3/13 3/15 GIONAL S 3/18 REGION 3/15 3/17 HIONAL S 3/13 3/21 3/23 3/21 3/23 3/24 3/20 4/2 HIONAL S 3/17 3/20 3/21 3/21 3/21 3/21 3/21 3/21 3/21 3/21	Lexington, Ky. Lexington, Ky. Lexington, Ky. Lexington, Ky. SEED: #3 Pullman, Wash. AL SEED: #3 Houston, Texas Houston, Texas Houston, Texas Houston, N.C. Greensboro, N.C. E. Rutherford, N.J. E. Rutherford, N.J. Dallas, Texas Dallas, Texas Dallas, Texas Dallas, Texas Locinic Holionapolis, Ind. Cincinnati, Ohio SEED: #2 Chapel Hill, N.C. E. Rutherford, N.J. E. Rutherford, N.J. E. Rutherford, N.J. E. Rutherford, N.J. Kansas City, Mo. SEED: #2 Greensboro, N.C. Greensboro, N.C. E. Rutherford, N.J.	Kentucky ^{ME} Purdue ^{ME} Washington ^{6W} Pepperdine ^{MMW} Boston College ^{TMNW} Mississippi Valley St. ^{ME} Old Dominion ^{SE} DePaul ^{TE} Navy ^{TE} Kansas ^{MMW} Louisville ^{2W} Texas A&M ^{2MNW} Xavier ^{TSMMW} Indiana ^{MMW} Boston U.I ^{SE} SMU ^{TE} Rhode Island ^{TE} Temple ^{TE} Kansas ^{SMMW} South Carolina State ^{ISE} West Virginia ^{TE} Minnesota ^{TE}	W L W W W W W W W W L L W W W W W W W W	55-54 60-68 78-80 75-62 73-74 85-78 89-61 74-67 71-50 71-67 69-72 58-51 65-60 82-88 85-69 94-79 73-72 63-53 59-66	17 - Gminsk 17 - Gminsk 17 - Gminsk 17 - Gminsk 22 - Dawkins 22 - Hendersor 18 - Dawkins 25 - Dawkins 25 - Dawkins 26 - Dawkins 27 - Dawkins 28 - Dawkins 29 - Dawkins 20 - Stricklanc 20 - Amaker 21 - Ferry 31 - Stricklanc 17 - Ferry 21 - Stricklanc 19 - Ferry 21 - Stricklanc 20 - Ferry 21 - Stricklanc
Second Round Reg. Semifinal Reg. Final 1984 WEST REG Second Round 1985 MIDWEST First Round Second Round 1986 EAST REG First Round Second Round Reg. Semifinal Nat. Semifinal Nat. Final 1987 MIDWEST First Round Second Round Reg. Semifinal Nat. Final 1988 EAST REG First Round Second Round Reg. Semifinal 1988 EAST REG First Round Second Round Reg. Semifinal 1989 EAST REG First Round Second Round Reg. Final 1989 EAST REG First Round Second Round Reg. Semifinal 1989 EAST REG First Round Second Round Reg. Semifinal Reg. Final	3/13 3/15 GIONAL S 3/18 REGION 3/15 3/17 GIONAL S 3/13 3/23 3/29 3/31 3/12 3/14 3/20 SIONAL S 3/17 3/19 3/12 3/14 3/12 3/14 3/15 3/16 3/16 3/16 3/16 3/18	Lexington, Ky. Lexington, Ky. Lexington, Ky. Lexington, Ky. SEED: #3 Pullman, Wash. AL SEED: #3 Houston, Texas Houston, Texas Houston, Texas Houston, N.C. Greensboro, N.C. E. Rutherford, N.J. Dallas, Texas Dallas, Texas Dallas, Texas AL SEED: #5 Indianapolis, Ind. Indianapolis, Ind. Cincinnati, Ohio SEED: #2 Chapel Hill, N.C. E. Rutherford, N.J. Kansas City, Mo. SEED: #2 Greensboro, N.C. Greensboro, N.C. E. Rutherford, N.J.	Kentucky ^{ME} Purdue ^{ME} Purdue ^{ME} Washington ^{6W} Pepperdine ^{MMW} Boston College ^{MMW} Mississippi Valley St. ^{ME} Old Dominion ^{SE} DePaul ^{ME} Kansas ^{MMW} Louisville ^{2W} Texas A&M ^{2DMW} Xavier ^{1SMW} Indiana ^{MMW} Boston U. ^{ME} SMU ^{TE} Rhode Island ^{ME} Temple ^{ME} Kansas ^{MMW} South Carolina State ^{ME} West Virginia ^{TE} Minnesota ^{ME} Georgetown ^{ME}	W L W W W W W U L U W W W W W U L U W W W W	55-54 60-68 78-80 75-62 73-74 85-78 89-61 74-67 71-50 71-67 69-72 58-51 65-60 82-88 85-69 94-79 73-72 63-53 59-66	17 - Gminsk 17 - Gminsk 17 - Gminsk 17 - Gminsk 22 - Dawkins 22 - Hendersor 18 - Dawkins 25 - Dawkins 25 - Dawkins 26 - Dawkins 27 - Dawkins 28 - Dawkins 29 - Dawkins 20 - Stricklanc 20 - Amaker 21 - Ferry 31 - Stricklanc 17 - Ferry 21 - Stricklanc 19 - Ferry 21 - Stricklanc 20 - Ferry 21 - Stricklanc 21 - Ferry 21 - Stricklanc 21 - Ferry 21 - Stricklanc 22 - Hendersor 20 - Ferry 21 - Two players 24 - Laettner
Second Round Reg. Semifinal Reg. Final 1984 WEST REG Second Round 1985 MIDWEST First Round Second Round 1986 EAST REG First Round Second Round 1987 MIDWEST First Round Second Round Reg. Semifinal Nat. Final 1987 MIDWEST First Round Second Round Reg. Semifinal Reg. Final Nat. Final 1988 EAST REG First Round Second Round Reg. Semifinal Reg. Final Nat. Semifinal 1989 EAST REG First Round Second Round Reg. Semifinal 1989 EAST REG First Round Reg. Semifinal 1989 EAST REG First Round Reg. Semifinal	3/13 3/15 GIONAL S 3/18 REGION 3/15 3/17 HIONAL S 3/13 3/21 3/23 3/21 3/23 3/24 3/20 4/2 HIONAL S 3/17 3/20 3/21 3/21 3/21 3/21 3/21 3/21 3/21 3/21	Lexington, Ky. Lexington, Ky. Lexington, Ky. Lexington, Ky. SEED: #3 Pullman, Wash. AL SEED: #3 Houston, Texas Houston, Texas Houston, Texas Houston, N.C. Greensboro, N.C. E. Rutherford, N.J. E. Rutherford, N.J. Dallas, Texas Dallas, Texas Dallas, Texas Dallas, Texas Locinic Holionapolis, Ind. Cincinnati, Ohio SEED: #2 Chapel Hill, N.C. E. Rutherford, N.J. E. Rutherford, N.J. E. Rutherford, N.J. E. Rutherford, N.J. Kansas City, Mo. SEED: #2 Greensboro, N.C. Greensboro, N.C. E. Rutherford, N.J.	Kentucky ^{ME} Purdue ^{ME} Washington ^{6W} Pepperdine ^{MMW} Boston College ^{TMNW} Mississippi Valley St. ^{ME} Old Dominion ^{SE} DePaul ^{TE} Navy ^{TE} Kansas ^{MMW} Louisville ^{2W} Texas A&M ^{2MNW} Xavier ^{TSMMW} Indiana ^{MMW} Boston U.I ^{SE} SMU ^{TE} Rhode Island ^{TE} Temple ^{TE} Kansas ^{SMMW} South Carolina State ^{ISE} West Virginia ^{TE} Minnesota ^{TE}	W L W W W W W W W W L L W W W W W W W W	55-54 60-68 78-80 75-62 73-74 85-78 89-61 74-67 71-50 71-67 69-72 58-51 65-60 82-88 85-69 94-79 73-72 63-53 59-66	17 - Gminsk 17 - Gminsk 17 - Gminsk 17 - Gminsk 22 - Dawkins 22 - Hendersor 18 - Dawkins 25 - Dawkins 25 - Dawkins 26 - Dawkins 27 - Dawkins 28 - Dawkins 29 - Dawkins 20 - Stricklanc 20 - Amaker 21 - Ferry 31 - Stricklanc 17 - Ferry 21 - Stricklanc 19 - Ferry 21 - Stricklanc 20 - Ferry 21 - Stricklanc 21 - Ferry 21 - Stricklanc 21 - Ferry 21 - Stricklanc 22 - Hendersor 20 - Ferry 21 - Two players 24 - Laettner
Second Round Reg. Semifinal Reg. Final 1984 WEST REG Second Round 1985 MIDWEST First Round Second Round 1986 EAST REG First Round Second Round 1987 MIDWEST First Round Second Round Reg. Semifinal Reg. Final Nat. Semifinal 1988 EAST REG First Round Second Round Reg. Semifinal 1988 EAST REG First Round Second Round Reg. Semifinal 1988 EAST REG First Round Second Round Reg. Semifinal 1988 EAST REG First Round Second Round Reg. Final Nat. Semifinal 1989 EAST REG First Round Second Round Reg. Semifinal 1989 EAST REG First Round Second Round Reg. Semifinal 1989 EAST REG First Round Second Round Reg. Semifinal 1990 EAST REG	3/13 3/15 SIONAL S 3/18 REGION 3/15 3/17 IONAL S 3/13 3/25 3/21 3/23 3/23 3/24 3/26 4/2 SIONAL S 3/16 3/16 3/16 3/16 3/16 3/16 3/16 3/16	Lexington, Ky. Lexington, Ky. Lexington, Ky. Lexington, Ky. SEED: #3 Pullman, Wash. AL SEED: #3 Houston, Texas Houston, Texas Houston, Texas Houston, N.C. Greensboro, N.C. E. Rutherford, N.J. Dallas, Texas Dallas, Texas Dallas, Texas AL SEED: #5 Indianapolis, Ind. Cincinnati, Ohio SEED: #2 Chapel Hill, N.C. E. Rutherford, N.J.	Kentucky ^{ME} Purdue ^{ME} Washington ^{6W} Pepperdine ^{MMW} Boston College ^{INMW} Mississippi Valley St. ^{ME} Old Dominion ^{SE} DePaul ^{NE} Kansas ^{MW} Louisville ^{2W} Texas A&M ^{I2MW} Xavier ^{ISMW} Indiana ^{IMW} Boston U. ^{ME} Semul ^{NE} Rhode Island ^{ME} Temple ^{IE} Kansas ^{SMW} South Carolina State ^{ISE} West Virginia ^{NE} Minnesota ^{ME} Georgetown ^{IE} Seton Hall ^{NE} Seton Hall ^{NE}	W L W W W L W W W W L L W W W W L L W W W W L L W W W W L L W	55-54 60-68 78-80 75-62 73-74 85-78 89-61 74-67 71-50 71-67 69-72 58-51 65-60 82-88 85-69 94-79 73-72 63-53 59-66 90-69 70-63 87-70 85-77 78-95	17 - Gminsk 17 - Gminsk 17 - Gminsk 17 - Gminsk 22 - Dawkins 22 - Hendersor 18 - Dawkins 25 - Dawkins 25 - Dawkins 26 - Dawkins 27 - Dawkins 28 - Dawkins 29 - Dawkins 29 - Dawkins 20 - Strickland 20 - Strickland 21 - Ferry 31 - Strickland 17 - Ferry 21 - Strickland 19 - Ferry
Second Round Reg. Semifinal Reg. Final 1984 WEST REG Second Round 1985 MIDWEST First Round Second Round 1986 EAST REG First Round Second Round 1986 EAST REG First Round 1987 MIDWEST First Round 1987 MIDWEST First Round Second Round Reg. Semifinal 1987 MIDWEST First Round Second Round Reg. Semifinal 1988 EAST REG First Round Second Round Reg. Semifinal 1988 EAST REG First Round Second Round Reg. Semifinal 1989 EAST REG First Round Second Round Reg. Semifinal 1989 EAST REG First Round Second Round Reg. Semifinal 1989 EAST REG First Round Second Round Reg. Semifinal 1990 EAST REG First Round	3/13 3/15 SIONAL S 3/18 REGION 3/15 3/21 3/23 3/23 3/23 3/24 3/20 3/20 3/21 3/20 3/21 3/20 3/21 3/20 3/21 3/20 3/21 3/20 3/21 3/20 3/20 3/20 3/20 3/20 3/20 3/20 3/20	Lexington, Ky. Lexington, Ky. Lexington, Ky. Lexington, Ky. SEED: #3 Pullman, Wash. AL SEED: #3 Houston, Texas Houston, Texas Houston, Texas Houston, N.C. Greensboro, N.C. E. Rutherford, N.J. E. Rutherford, N.J. Dallas, Texas Dallas, Texas Dallas, Texas Dallas, Texas Lorin Holdinapolis, Ind. Cincinnati, Ohio SEED: #2 Chapel Hill, N.C. E. Rutherford, N.J. Seattle, Wash. SEED: #3 Atlanta, Ga.	Kentucky ^{ME} Purdue ^{ME} Washington ^{6W} Pepperdine ^{MMW} Boston College ^{TMNW} Mississippi Valley St. ^{ME} Old Dominion ^{SE} DePaul ^{TE} Navy ^{TE} Kansas ^{MMW} Louisville ^{2W} Texas A&M ^{2MNW} Xavier ^{TSMMW} Indiana ^{MNW} Boston U.ISE SMU ^{TE} Rhode Island ^{TE} Temple ^{IE} Kansas ^{MNW} South Carolina State ^{ISE} West Virginia ^{TE} Minnesota ^{TE} Georgetown ^{TE} Seton Hall ^{TSW} Richmond ^{ME}	W L W W W W L W W W W W L W W W W W W W	55-54 60-68 78-80 75-62 73-74 85-78 89-61 74-67 71-50 71-67 69-72 58-51 65-60 82-88 85-69 94-79 73-72 63-53 59-66 90-69 70-63 87-70 85-77 78-95	17 - Gminski 17 - Gminski 17 - Gminski 17 - Gminski 18 - Dawkins 22 - Henderson 18 - Dawkins 25 - Dawkins 25 - Dawkins 28 - Dawkins 24 - Dawkins 24 - Dawkins 20 - Strickland 20 - Amaker 23 - Amaker 21 - Ferry 21 - Strickland 19 - Ferry 21 - Strickland 20 - Ferry 21 - Strickland 21 - Ferry 21 - Strickland 22 - Henderson 20 - Ferry 21 - Two players 24 - Laettner 34 - Ferry
Second Round Reg. Semifinal Reg. Final 1984 WEST REG Second Round 1985 MIDWEST First Round Second Round 1986 EAST REG First Round Second Round 1986 EAST REG First Round 1987 MIDWEST First Round 1987 MIDWEST First Round 1987 MIDWEST First Round 1988 EAST REG First Round Second Round Reg. Semifinal 1988 EAST REG First Round Second Round Reg. Semifinal 1988 EAST REG First Round Second Round Reg. Semifinal 1989 EAST REG First Round Second Round Reg. Final Nat. Semifinal 1989 EAST REG First Round Second Round Reg. Final Nat. Semifinal 1990 EAST REG First Round Second Round Reg. Final Nat. Semifinal	3/13 3/15 GIONAL S 3/18 REGION 3/15 3/17 GIONAL S 3/13 3/21 3/23 3/29 3/12 3/12 3/12 3/12 3/12 3/12 3/12 3/12	Lexington, Ky. Lexington, Ky. Lexington, Ky. Lexington, Ky. SEED: #3 Pullman, Wash. AL SEED: #3 Houston, Texas Houston, Texas Houston, Texas Houston, N.C. Greensboro, N.C. E. Rutherford, N.J. E. Rutherford, N.J. Dallas, Texas Dallas, Texas Dallas, Texas Dallas, Texas AL SEED: #5 Indianapolis, Ind. Indianapolis, Ind. Cincinnati, Ohio SEED: #2 Chapel Hill, N.C. E. Rutherford, N.J. Seattle, Wash. SEED: #3 Atlanta, Ga. Atlanta, Ga.	Kentucky ^{ME} Purdue ^{ME} Purdue ^{ME} Washington ^{6W} Pepperdine ^{MMW} Boston College ^{MMW} Mississippi Valley St. ^{ME} Old Dominion ^{SE} DePaul ^{ME} Kansas ^{MMW} Louisville ^{2W} Texas A&M ^{EMMW} Xavier ^{ISMMW} Indiana ^{MMW} Boston U.ISE SMU ^{TE} Rhode Island ^{ME} Temple ^{ME} Kansas ^{GMW} South Carolina State ^{ME} West Virginia ^{TE} Minnesota ^{ME} Georgetown ^{ME} Seton Hall ^{MW} Richmond ^{ME} St. John's ^{GE}	W L W W W W W L L W W W W W L L W W W W	55-54 60-68 78-80 75-62 73-74 85-78 89-61 74-67 71-67 69-72 58-51 65-60 82-88 85-69 94-79 73-72 63-53 59-66 90-69 70-63 87-70 85-77 78-95	17 - Gminski 22 - Dawkins 22 - Henderson 18 - Dawkins 25 - Dawkins 25 - Dawkins 24 - Dawkins 24 - Dawkins 20 - Strickland 20 - Amaker 23 - Amaker 21 - Ferry 31 - Strickland 17 - Ferry 21 - Strickland 19 - Ferry 22 - Henderson 20 - Ferry 21 - two players 24 - Laettner 34 - Ferry 22 - Abdelnaby 22 - Brickey
Second Round Reg. Semifinal Reg. Final 1984 WEST REG Second Round 1985 MIDWEST First Round Second Round 1986 EAST REG First Round Second Round Reg. Semifinal Nat. Semifinal Nat. Final 1987 MIDWEST First Round Second Round Reg. Semifinal Nat. Final 1988 EAST REG First Round Second Round Reg. Semifinal 1989 EAST REG First Round Second Round Reg. Semifinal 1989 EAST REG First Round Second Round Reg. Semifinal 1989 EAST REG First Round Second Round Reg. Semifinal 1989 EAST REG First Round Second Round Reg. Semifinal 1990 EAST REG First Round Second Round Reg. Semifinal	3/13 3/18 REGION AL S 3/18 REGION 3/15 3/17 SIONAL S 3/13 3/23 3/29 3/31 3/23 3/29 3/31 3/12 3/14 3/20 SIONAL S 3/17 3/19 3/12 3/14 3/20 SIONAL S 3/17 3/19 3/12 3/13 3/13 3/12 3/13 3/12 3/13 3/13 3/12 3/13 3/12 3/13 3/13 3/12 3/13 3/12 3/13 3/12 3/13 3/12 3/13 3/12 3/12 3/13 3/12 3/13 3/12 3/13 3/12 3/13 3/12 3/13 3/13 3/13 3/13 3/13 3/12 3/13 3/14 3/16 3/18 3/18	Lexington, Ky. Lexington, Ky. Lexington, Ky. Lexington, Ky. SEED: #3 Pullman, Wash. AL SEED: #3 Houston, Texas Houston, Texas Houston, Texas EED: #1 Greensboro, N.C. E. Rutherford, N.J. Dallas, Texas Dallas, Texas Dallas, Texas Dallas, Texas AL SEED: #5 Indianapolis, Ind. Indianapolis, Ind. Indianapolis, Ind. Cincinnati, Ohio SEED: #2 Chapel Hill, N.C. E. Rutherford, N.J. Seattle, Wash. SEED: #3 Atlanta, Ga. Atlanta, Ga. Atlanta, Ga. E. Rutherford, N.J.	Kentucky ^{ME} Purdue ^{ME} Washington ^{6W} Pepperdine ^{MANW} Boston College ^{IMW} Mississippi Valley St. ^{ME} Old Dominion ^{SE} DePaul ^{IZE} Kansas ^{MM} Louisville ^{2W} Texas A&M ^{2DMW} Xavier ^{IMM*} Indiana ^{MM*} Boston U. ^{ISE} SMU ^{TE} Rhode Island ^{IIE} Temple ^{IE} Kansas ^{6MM*} South Carolina State ^{ISE} West Virginia ^{TE} Minnesota ^{IIE} Georgetown ^{IE} Seton Hall ^{3M*} Richmond ^{IAE} St. John's ^{GE} UCLA ^{TE}	W L W W W W W W U L W W W W W U L W W W W	55-54 60-68 78-80 75-62 73-74 85-78 89-61 74-67 71-50 69-72 58-51 65-60 82-88 85-69 94-79 73-72 63-53 59-66 90-69 70-63 87-70 85-77 78-95	17 - Gminski 22 - Dawkins 22 - Henderson 18 - Dawkins 25 - Dawkins 25 - Dawkins 28 - Dawkins 24 - Dawkins 24 - Dawkins 20 - Strickland 20 - Amaker 23 - Amaker 21 - Ferry 21 - Strickland 17 - Ferry 21 - Strickland 19 - Ferry 21 - two players 24 - Laettner 34 - Ferry 22 - Abdelnaby 22 - Brickey 28 - Henderson
Second Round Reg. Semifinal Reg. Final 1984 WEST REG Second Round 1985 MIDWEST First Round Second Round 1986 EAST REG First Round Second Round 1986 EAST REG First Round 1987 MIDWEST First Round 1987 MIDWEST First Round 1987 MIDWEST First Round 1988 EAST REG First Round Second Round Reg. Semifinal 1988 EAST REG First Round Second Round Reg. Semifinal 1988 EAST REG First Round Second Round Reg. Semifinal 1989 EAST REG First Round Second Round Reg. Final Nat. Semifinal 1989 EAST REG First Round Second Round Reg. Final Nat. Semifinal 1990 EAST REG First Round Second Round Reg. Final Nat. Semifinal	3/13 3/15 GIONAL S 3/18 REGION 3/15 3/17 GIONAL S 3/13 3/21 3/23 3/29 3/12 3/12 3/12 3/12 3/12 3/12 3/12 3/12	Lexington, Ky. Lexington, Ky. Lexington, Ky. Lexington, Ky. SEED: #3 Pullman, Wash. AL SEED: #3 Houston, Texas Houston, Texas Houston, Texas Houston, N.C. Greensboro, N.C. E. Rutherford, N.J. E. Rutherford, N.J. Dallas, Texas Dallas, Texas Dallas, Texas Dallas, Texas AL SEED: #5 Indianapolis, Ind. Indianapolis, Ind. Cincinnati, Ohio SEED: #2 Chapel Hill, N.C. E. Rutherford, N.J. Seattle, Wash. SEED: #3 Atlanta, Ga. Atlanta, Ga.	Kentucky ^{ME} Purdue ^{ME} Purdue ^{ME} Washington ^{6W} Pepperdine ^{MMW} Boston College ^{MMW} Mississippi Valley St. ^{ME} Old Dominion ^{SE} DePaul ^{ME} Kansas ^{MMW} Louisville ^{2W} Texas A&M ^{EMMW} Xavier ^{ISMMW} Indiana ^{MMW} Boston U.ISE SMU ^{TE} Rhode Island ^{ME} Temple ^{ME} Kansas ^{GMW} South Carolina State ^{ME} West Virginia ^{TE} Minnesota ^{ME} Georgetown ^{ME} Seton Hall ^{MW} Richmond ^{ME} St. John's ^{GE}	W L W W W W W L L W W W W W L L W W W W	55-54 60-68 78-80 75-62 73-74 85-78 89-61 74-67 71-67 69-72 58-51 65-60 82-88 85-69 94-79 73-72 63-53 59-66 90-69 70-63 87-70 85-77 78-95	17 - Gminski 17 - Gminski

First Round	3/14	AL SEED: #2 NATIONA Minneapolis, Minn.	Louisiana-Monroe ^{15MW}	W	102-73	22 - Laettnei
Second Round	3/16	Minneapolis, Minn.	lowa ^{7MW}	W	85-70	19 - Laettnei
Reg. Semifinal	3/22	Pontiac, Mich.	Connecticut ^{11MW}	W	81-67	19 - Laettnei
Reg. Final	3/24	Pontiac, Mich.	St. John's 4MW	W	78-61	20 - Hurley
			UNLV ^{IW}	W		28 - Laettne
Nat. Semifinal	3/30	Indianapolis, Ind.		W	79-77	18 - Laettnei
Nat. Final	4/1	Indianapolis, Ind.	Kansas ^{3SE}	VV	72-65	10 - Edettilei
		EED: #1 NATIONAL C			00.57	00 1 11
First Round	3/19	Greensboro, N.C.	Campbell ^{16E}	W	82-56	22 - Laettne
Second Round	3/21	Greensboro, N.C.	lowa ^{9E}	W	75-62	21 - Davis
Reg. Semifinal	3/26	Philadelphia, Pa.	Seton Hall ^{4E}	W	81-69	16 - two players
Reg. Final	3/28	Philadelphia, Pa.	Kentucky (ot) ^{2E}	W	104-103	31 - Laettne
Nat. Semifinal	4/4	Minneapolis, Minn.	Indiana ^{2W}	W	81-78	26 - Hurley
Nat. Final	4/6	Minneapolis, Minn.	Michigan ^{6SE}	W	71-51	19 - Laettne
1993 MIDWEST	REGION	AL SEED: #3				
First Round	3/18	Chicago, III.	Southern Illinois 14MW	W	105-70	25 - Hurley
Second Round	3/20	Chicago, III.	California ^{6MW}	L	77-82	32 - Hurley
1994 SOUTHEA						
First Round	3/18	St. Petersburg, Fla.	Texas Southern ^{15SE}	W	82-70	20 - Collins
Second Round	3/20	St. Petersburg, Fla.	Michigan State ^{7SE}	W	85-74	25 - Hil
Reg. Semifinal	3/24	Knoxville, Tenn.	Marquette ^{6SE}	W	59-49	22 - Hil
Reg. Final	3/26	Knoxville, Tenn.	Purdue ^{1SE}	W	69-60	19 - two players
Nat. Semifinal	4/2	Charlotte, N.C.	Florida ^{3E}	W	70-65	25 - Hil
Nat. Final	4/4	Charlotte, N.C.	Arkansas ^{1MW}	L	72-76	15 - Land
					.210	.5 Luii
1996 SOUTHEA	ST REGIO 3/14	ONAL SEED: #8 Indianapolis, Ind.	Eastern Michigan ^{9SE}	L	60-75	15 - two players
	·		Lastern Michigan	L	00-13	io two piayers
1997 SOUTHEAS			Museum C1-1-1500	111	71 /0	۵۲ ۵
First Round	3/14	Charlotte, N.C.	Murray State ^{15SE}	W	71-68	25 - Cape
Second Round	3/16	Charlotte, N.C.	Providence ^{10SE}	L	87-98	26 - Cape
1998 SOUTH RE	GIONAL	SEED: #1				
First Round	3/13	Lexington, Ky.	Radford ^{16S}	W	99-63	23 - McLeo
Second Round	3/15	Lexington, Ky.	Oklahoma State ^{8S}	W	79-73	22 - McLeod
Reg. Semifinal	3/20	St. Petersburg, Fla.	Syracuse ^{5S}	W	80-67	20 - Brand
Reg. Final	3/22	St. Petersburg, Fla.	Kentucky ^{2S}	L	84-86	19 - McLeod
1999 EAST REG	IUNVI S	FFD- #1				
First Round	3/12	Charlotte, N.C.	Florida A&M ^{16E}	W	99-58	17 - Branc
Second Round	3/14	Charlotte, N.C.	Tulsa ^{9E}	W	97-56	19 - Avery
Reg. Semifinal	3/19	E. Rutherford, N.J.	Missouri State ^{12E}	W	78-61	24 - Langdor
Reg. Final	3/21	E. Rutherford, N.J.	Temple ^{6E}	W	85-64	23 - Langdor
Nat. Semifinal	3/27	St. Petersburg, Fla.	Michigan State ^{IMW}	W	68-62	18 - Brand
Nat. Final	3/29	St. Petersburg, Fla.	Connecticut ^{IW}	L	74-77	25 - Langdor
2000 EAST REG First Round	3/17 3/17	SEED: #1 Winston-Salem, N.C.	Lamar ^{16E}	W	82-55	18 - Williams
Second Round	3/19	Winston-Salem, N.C.	Kansas ^{8E}	W	69-64	21 - Battie
Reg. Semifinal	3/24	Syracuse, N.Y.	Florida ^{5E}	L	78-87	20 - Battie
						Lo battion
2001 EAST REG First Round	3/15	GEED: #1 NATIONAL C Greensboro, N.C.	HAMPION Monmouth ^{16E}	W	95-52	22 - Williams
				W		
Second Round	3/17	Greensboro, N.C.	Missouri ^{9E}		94-81	31 - William
Reg. Semifinal	3/22	Philadelphia, Pa.	UCLA ^{4E}	W	76-63	34 - William
Reg. Final	3/24	Philadelphia, Pa.	Southern Cal ^{6E}	W	79-69	28 - William
Nat. Semifinal Nat. Final	3/31 4/2	Minneapolis, Minn. Minneapolis, Minn.	Maryland ^{3W} Arizona ^{2MW}	W	95-84 82-72	25 - Battie 21 - Dunleav
Ndl. Filidi	4/2	millieapolis, milli.	Alizuiid	VV	02-12	ZI - Duilledv
2002 SOUTH R			W:14. 140	144	04.07	10 ' '
First Round	3/14	Greenville, S.C.	Winthrop ^{16S}	W	84-37	19 - two players
Second Round Reg. Semifinal	3/16 3/21	Greenville, S.C. Lexington, Ky.	Notre Dame ^{8S} Indiana ^{5S}	W L	84-77 73-74	18 - two players 19 - Booze
neg. senililla	J/LI	Leanington, Ny.	iliulalia	L	13 14	17 00020
2003 WEST RE			0.1		/7.53	
First Round	3/20	Salt Lake City, Utah	Colorado State ^{14W}	W	67-57	23 - Jone
Second Round	3/22	Salt Lake City, Utah	Central Michigan ^{11W}	W	86-60	28 - Jone
Reg. Semifinal	3/27	Anaheim, Calif.	Kansas ^{2W}	L	65-69	23 - Jone
2004 ATLANTA	(SOUTH	H) REGIONAL SEED: #	1			
First Round	3/18	Raleigh, N.C.	Alabama State ^{16S}	W	96-61	20 - Randolpl
Second Round	3/20	Raleigh, N.C.	Seton Hall ^{8S}	W	90-62	21 - Redici
Reg. Semifinal	3/26	Atlanta, Ga.	Illinois ^{4S}	W	72-62	18 - Deno
Reg. Final	3/28	Atlanta, Ga.	Xavier ^{7S}	W	66-63	19 - Deno
Nat. Semifinal	4/3	San Antonio, Texas	Connecticut ^{2W}	L	78-79	16 - Deni
ac. ociminiui	TJ J	oun mitorilo, Texus	oomicciicut		1017	io belli
		REGIONAL SEED: #1				
First Round	3/18	Charlotte, N.C.	Delaware State ^{16S}	W	57-46	14 - William
Second Round	3/20	Charlotte, N.C.	Mississippi State ⁹⁸	W	63-55	22 - Ewin
Reg. Semifinal	3/26	Austin, Texas	Michigan State ⁵⁸	L	68-78	19 - William

NCAA Tournament Results

First Round	3/16) REGIONAL SEED: #1 Greensboro, N.C.	Southern16S	W	70-54	29 - two players
Second Round	3/18	Greensboro, N.C.	George Washington ⁸⁵	W	74-61	20 - Redick
Reg. Semifinal	3/23	Atlanta, Ga.	LSU ^{4S}	L	54-62	23 - Williams
		REGIONAL SEED: #6	VCHIIW		77 70	OF Devilve
First Round	3/15	Buffalo, N.Y.	VCU ^{11W}	L	77-79	25 - Paulus
2008 WEST RE						
First Round	3/20	Washington, D.C.	Belmont ^{15W}	W	71-70	21 - Henderson
Second Round	3/22	Washington, D.C.	West Virginia ^{7W}	L	67-73	18 - Henderson
2009 EAST RE	GIONAL S	SEED: #2				
First Round	3/19	Greensboro, N.C.	Binghamton ^{15E}	W	86-62	15 - Scheyer
Second Round	3/21	Greensboro, N.C.	Texas ^{7E}	W	74-69	24 - Henderson
Reg. Semifinal	3/26	Boston, Mass.	Villanova ^{3E}	L	54-77	15 - Singler
2010 SOUTH R	FGIONAL	SEED: #1 NATIONAL (CHAMPION			
First Round	3/19	Jacksonville, Fla.	Arkansas Pine-Bluff ¹⁶⁸	W	74-44	22 - Singler
Second Round	3/21	Jacksonville, Fla.	California ^{8S}	W	68-53	20 - Smith
Reg. Semifinal	3/26	Houston, Texas	Purdue ^{4S}	W	70-57	24 - Singler
Reg. Final	3/28	Houston, Texas	Baylor ^{3S}	W	78-71	29 - Smith
Nat. Semifinal	4/3	Indianapolis, Ind.	West Virginia ^{2E}	W	78-57	23 - Scheyer
Nat. Final	4/5	Indianapolis, Ind.	Butler ^{5W}	W	61-59	19 - Singler
2011 WEST DES	IONAL C	FFD. #1				
2011 WEST REG Second Round	3/18	Charlotte, N.C.	Hampton ^{16W}	W	87-45	14 - Irving
Third Round	3/20	Charlotte, N.C.	Michigan ^{8W}	W	73-71	24 - Smith
Reg. Semifinal	3/24	Anaheim, Calif.	Arizona ^{5W}	-ï	77-93	28 - Irving
nog. commu	0,2.	rinanomi, cam	711120114		11.70	20 1111119
2012 SOUTH R						
Second Round	3/16	Greensboro, N.C.	Lehigh ^{15S}	L	70-75	19 - two players
2013 MIDWEST	REGION	AI SFFD: #2				
Second Round	3/22	Philadelphia, Pa.	Albany ^{15MW}	W	73-61	26 - Curry
Third Round	3/24	Philadelphia, Pa.	Creighton ^{7MW}	W	66-50	21 - Sulaimon
Reg. Semifinal	3/29	Indianapolis, Ind.	Michigan State ^{3MW}	W	71-61	29 - Curry
Reg. Final	3/31	Indianapolis, Ind.	Louisville ^{1MW}	L	63-85	17 - Plumlee
2014 MIDWEST	DECION	VI CEED+#3				
Second Round	3/21	Raleigh, N.C.	Mercer ^{14MW}	L	71-78	23 - Cook
	- ,					
		SEED: #1 NATIONAL (
Second Round	3/20	Charlotte, N.C.	Robert Morris ^{16S}	W	85-56	22 - Cook
Third Round	3/22	Charlotte, N.C.	San Diego State ⁸⁵	W	68-49	26 - Okafor
Reg. Semifinal	3/27	Houston, Texas	Utah ^{5S}	W	63-57	21 - Winslow
Reg. Final	3/29	Houston, Texas Indianapolis, Ind.	Gonzaga ^{2S} Michigan State ^{7E}	W	66-52	16 - two players 19 - Winslow
Nat. Semifinal Nat. Final	4/4	Indianapolis, Ind.	Wisconsin ^{IW}	W	81-61 68-63	23 - T. Jones
Nat. I IIIai	4/0	mulanapons, ma.	WISCOIISIII	**	00 03	25 1. 501163
2016 WEST RE	GIONAL S	SEED: #4				
First Round	3/17	Providence, R.I.	UNC Wilmington ^{13W}	W	93-85	23 - two players
Second Round	3/19	Providence, R.I.	Yale ^{12W}	W	71-64	29 - Allen
Reg. Semifinal	3/24	Anaheim, Calif.	Oregon ^{1W}	L	68-82	24 - Ingram
2017 EAST REG	IONAL S	EED: #2				
First Round	3/17	Greenville, S.C.	Troy ^{15E}	W	87-65	21 - Allen
Second Round	3/19	Greenville, S.C.	South Carolina ^{7E}	L	81-88	20 - Allen
	REGION					
2018 MIDWEST		Pittsburgh, Pa.	Iona ^{15MW}	W	89-67	22 - Bagley
First Round	3/15					
First Round Second Round	3/17	Pittsburgh, Pa.	Rhode Island ^{7MW}	W	87-62	
First Round Second Round Reg. Semifinal	3/17 3/23	Pittsburgh, Pa. Omaha, Neb.	Rhode Island ^{7MW} Syracuse ^{11MW}	W	69-65	22 - Bagley
First Round Second Round	3/17	Pittsburgh, Pa.	Rhode Island ^{7MW}			22 - Bagley
First Round Second Round Reg. Semifinal Reg. Final	3/17 3/23 3/25	Pittsburgh, Pa. Omaha, Neb. Omaha, Neb.	Rhode Island ^{7MW} Syracuse ^{11MW}	W	69-65	22 - Bagley
First Round Second Round Reg. Semifinal Reg. Final	3/17 3/23 3/25	Pittsburgh, Pa. Omaha, Neb. Omaha, Neb.	Rhode Island ^{TMW} Syracuse ^{TMW} Kansas ^{TMW}	W Lot	69-65 65-69	22 - Bagley 20 - Duval
First Round Second Round Reg. Semifinal Reg. Final 2019 EAST REG	3/17 3/23 3/25 HONAL S 3/24	Pittsburgh, Pa. Omaha, Neb. Omaha, Neb. EED: #1 Columbia, S.C.	Rhode Island ^{TMW} Syracuse ^{11MW} Kansas ^{1MW} North Dakota State ^{16E}	W	69-65 65-69 85-62	22 - Bagley 20 - Duval 26 - Barrett
First Round Second Round Reg. Semifinal Reg. Final 2019 EAST REG First Round Second Round	3/17 3/23 3/25 SIONAL S 3/24 3/26	Pittsburgh, Pa. Omaha, Neb. Omaha, Neb. EED: #1 Columbia, S.C. Columbia, S.C.	Rhode Island ^{TMW} Syracuse ^{TMM} Kansas ^{TMW} North Dakota State ^{TAE} UCF ^{9E}	W Lot W	69-65 65-69 85-62 77-76	22 - Bagley 22 - Bagley 20 - Duval 26 - Barrett 32 - Williamson 23 - Williamson
First Round Second Round Reg. Semifinal Reg. Final 2019 EAST REG	3/17 3/23 3/25 HONAL S 3/24	Pittsburgh, Pa. Omaha, Neb. Omaha, Neb. EED: #1 Columbia, S.C.	Rhode Island ^{TMW} Syracuse ^{11MW} Kansas ^{1MW} North Dakota State ^{16E}	W Lot W W	69-65 65-69 85-62	22 - Bagley 20 - Duval 26 - Barrett



Tyus Jones earned Final Four Most Outstanding Player honors in 2015 after scoring a game-high 23 points in the championship game.

2020

The 2020 NCAA Tournament was canceled due to the COVID-19 pandemic

NCAA Tournament Breakdown

DUKE VS. OPPONENTS IN THE NCAA TOURNAMENT

DUKE VS. OPPONE	NTS IN
Alabama State	1-0
Albany	1-0
Arizona	1-1
Arkansas	1-1
Arkansas Pine-Bluff	1-0
Baylor	1-0
Belmont	1-0
Binghamton Boston College	1-0 0-1
Boston University	
Butler	1-0 1-0
California	1-1
Campbell	1-0
UCF	1-0
Central Michigan	1-0
Colorado State	1-0
Connecticut	3-2
Creighton	1-0
Delaware State	1-0
DePaul	1-0
Eastern Michigan	0-1
Florida	1-1
Florida A&M	1-0
George Washington	1-0
Georgetown	1-0
Gonzaga	1-0
Hampton	1-0
Illinois	1-0
Indiana Iona	1-2
lowa	1-0 2-0
Kansas	3-3
Kentucky	2-3
Lamar	1-0
Lehigh	0-1
Louisiana-Monroe	1-0
LSU	0-1
Louisville	0-2
Loyola-Chicago	0-1
Marquette	1-0
Maryland	1-0
Mercer	0-1
Michigan	3-0
Michigan State	4-2
Minnesota	1-0
Mississippi State	1-0
Mississippi Valley State Missouri	1-0 1-0
Missouri State	1-0
Monmouth	1-0
Murray State	1-0
Navy	1-0
UNLV	1-1
New York Univ.	1-1
North Dakota State	1-0
Notre Dame	2-0
Oklahoma State	1-0
Old Dominion	1-0
Oregon	0-1
Oregon State	1-0
Pennsylvania	2-0

Pennsylvania

Pepperdine

Princeton

2-0

1-0

1-0

HE NUAA TUUKNAN	ILIVI
Providence	0-1
Purdue	2-1
Radford	1-0
Robert Morris	1-0
Rhode Island	3-0
Richmond	1-0
San Diego State	1-0
St. John's	2-1
St. Joseph's	3-0
Seton Hall	2-1
South Carolina	0-1
South Carolina State	1-0
Southern	1-0
Southern Cal	1-0
Southern Illinois	1-0
SMU	1-0
Syracuse	3-0
Temple	2-0
Texas	1-0
Texas A&M	1-0
Texas Southern	1-0
Troy	1-0
Tulsa	1-0
UCLA	2-1
UNC Wilmington	1-0
Utah	2-0
VCU	0-1
Villanova	2-2
Virginia Tech	1-0
Washington	0-1
West Virginia	2-1
Winthrop	1-0
Wisconson	1-0
Xavier	2-0
Yale	1-0

DUKE VS. CONFERENCES IN THE NCAA TOURNAMENT

America East	3-0	Mic
American	1-0	Mis
Atlantic Coast	3-0	Мо
Atlantic 10	8-0	No
A-Sun	1-1	0h
Big East	10-8	Pat
Big Eight	2-1	Pac
Big South	3-0	So
Big Ten	15-5	So
Big 12	5-2	Soi
Big West	1-1	Su
Colonial	3-1	Su
East Coast	3-0	We
ECAC	1-0	We
Great Midwest	1-0	Yar
Horizon League	2-0	
Independents	6-4	Not
Ivy League	4-0	opp
MAAC	1-0	
Metro	0-1	
Mid-American	1-1	

Mideastern	4-0
Missouri Valley	3-0
Mountain West	2-0
Northeast	2-0
Ohio Valley	1-0
Patriot	0-1
Pac-12	7-5
Southeastern	5-7
Southwest	3-0
Southwestern Athletic	5-0
Summit	1-0
Sun Belt	2-0
West Coast	2-0
Western Athletic	2-0
Yankee	1-0

Note: Conference based on what league opponent was in at the time of the game

DUKE RECORD BY STATE IN THE NCAA TOURNAMENT

California	0-3
Colorado	1-1
District of Columbia	2-2
Florida	6-2
Georgia	4-1
Houston	2-0
Illinois	1-1
Indiana	10-2
Kentucky	4-3
Maryland	3-1
Michigan	2-0
Minnesota	6-0
Missouri	2-3
Nebraska	1-1
New Jersey	10-0
New York	1-3
North Carolina	34-6

Unio	0-1
Pennsylvania	8-0
Rhode Island	4-0
South Carolina	5-1
Tennessee	2-0
Texas	6-4
Utah	2-0
Washington	0-2

DUKE IN THE NCAA TOURNAMENT

43
5
11
16
22
27
35
114-38 (.750)
47-19 (.712)
67-19 (.779)
97-30 (.764)

AS A PARTICIPANT (INCLUDES FINAL FOUR GAMES)

Out of East Region	58-16 (.783)
Out of South Region*	25-6 (.807)
Out of Southeast Region	6-3 (.667)
Out of Mideast Region	2-1 (.667)
Out of Midwest Region	16-6 (.727)
Out of West Region	7-6 (.538)

* - will consider the 2004/2006 Atlanta Region and the 2005 Austin Region the South Region

BY DECADE

1950-59	0-1 (.000)
1960-69	11-4 (.733)
1970-79	4-2 (.667)
1980-89	18-7 (.720)
1990-99	32-7 (.821)
2000-09	23-9 (.719)
2010-19	26-8 (.765)
2020-present	0-0 (.000)

NCAA APPEARANCES (43)

1955, 1960, 1963, 1964, 1966, 1978, 1979, 1980, 1984, 1985, 1986, 1987, 1988, 1989, 1990, 1991, 1992, 1993, 1994, 1996, 1997, 1998, 1999, 2000, 2001, 2002, 2003, 2004, 2005, 2006, 2007, 2008, 2009, 2010, 2011, 2012, 2013, 2014, 2015, 2016, 2017, 2018, 2019,*

* The 2020 NCAA Tournament was canceled due to the COVID-19 pandemic

NCAA TITLES (5)

1991, 1992, 2001, 2010, 2015

TITLE GAME APPEARANCES (11)

1964, 1978, 1986, 1990, 1991, 1992, 1994, 1999, 2001, 2010, 2015

FINAL FOUR APPEARANCES (16)

1963, 1964, 1966, 1978, 1986, 1988, 1989, 1990, 1991, 1992, 1994, 1999, 2001, 2004, 2010, 2015

REGIONAL CHAMPIONSHIPS (16)

1963 (East), 1964 (East), 1966 (East), 1978 (East), 1986 (East), 1989 (East), 1990 (East), 1991 (Midwest), 1992 (East), 1994 (Southeast), 1999 (East), 2001 (East), 2004 (Atlanta/South), 2010 (South), 2015 (South)

ELITE EIGHT APPEARANCES (22)

1960, 1963, 1964, 1966, 1978, 1980, 1986, 1988, 1989, 1990, 1991, 1992, 1994, 1998, 1999, 2001, 2004, 2010, 2013, 2015, 2018, 2019

SWEET 16 APPEARANCES (27)

1978, 1980, 1986, 1987, 1988, 1989, 1990, 1991, 1992, 1994, 1998, 1999, 2000, 2001, 2002, 2003, 2004, 2005, 2006, 2009, 2010, 2011, 2013, 2015, 2016, 2018, 2019

Sweet 16 records begin in 1975

TIMES AS A NUMBER ONE SEED (14)

1986	5-1
1992	6-0
1998	3-1
1999	5-1
2000	2-1
2001	6-0
2002	2-1
2004	4-1
2005	2-1
2006	2-1
2010	6-0
2011	2-1
2015	6-0
2019	3-1
14 Times	54-10 (.844)

DUKE NCAA TOURNAMENT SEED GRID

	Орр.	1	2	3	4	5	6	7	8	9	10	11	12	13	14	15	16	Total
	1_	3-1	5-4	2-0	5-1	3-4	3-0	3-0	9-0	5-0			2-0				14-0	54-10
	2	4-3		3-2	1-0		1-1	7-2			0-2	4-0				10-1		30-11
	3	1-1	0-1		1-0		1-2	1-0				1-1			4-1			9-6
	4	1-1					0-1						2-0	1-0				4-2
DUKE	5	0-1											1-0	1-0				2-1
m	6											0-1						0-1
	7																	0-0
	8									0-1								0-1
	Totals	9-7	5-5	5-2	7-1	3-4	5-4	11-2	9-0	5-1	0-2	5-2	5-0	2-0	4-1	10-1	14-0	99-31

NCAA seeding process began in 1979

0pp

by Iowa, 3/21/1992

NCAA Tournament Records - Game

TEAM		INDIVIDUAL		FREE THROW PCT. 1. Jim Spanarkel vs. Notre Dame, 3/25/1978 [12-12	2] 1.000
MOST POINTS SCORED		POINTS		Christian Laettner vs. Kansas, 4/1/1991 [12-12	2] 1.000
Duke vs. Southern Illinois, 3/18/1993	105	1. Jeff Mullins vs. Villanova, 3/13/1964	43	Christian Laettner vs. Kentucky, 3/28/1992 [10-10	1.000
Opp 2x; last by Kentucky, 3/28/1992	103	2. Danny Ferry vs. Seton Hall, 4/1/1989	34	Shelden Williams vs. George Washington, 3/18/2006 [9-9	9] 1.000
Englace of Household of Follows	100	Jason Williams vs. UCLA, 3/22/2001	34		9] 1.000
FEWEST POINTS SCORED		4. Bobby Hurley vs. California, 3/20/1993	32		3] 1.000
Duke vs. Pennsylvania, 3/8/1980	52	Zion Williamson vs. UCF, 3/24/2019	32		3] 1.000
Opp by Winthrop, 3/14/2002	37	6. Kevin Strickland vs. SMU, 3/19/1988	31	Minimum eight made free throws	
		Christian Laettner vs. Kentucky, 3/28/1992	31	REBOUNDS	
LARGEST VICTORY MARGIN		Jason Williams vs. Missouri, 3/17/2001	31	1. Jay Buckley vs. St. Joseph's, 3/16/1963	18
Duke vs. Connecticut, 3/14/1964	[101-54] 47			Shelden Williams vs. Southern, 3/16/2006	18
vs. Winthrop, 3/14/2002	[84-37] 47	FIELD GOALS MADE		3. Jay Buckley vs. New York Univ., 3/15/1963	16
Opp by UNLV, 4/2/1990	[103-73] 30	1. Jeff Mullins vs. Villanova, 3/13/1964	19	4. Mike Lewis vs. St. Joseph's, 3/11/1966	15
		2. Jeff Mullins vs. Connecticut, 3/14/1964	14	Jack Marin vs. St. Joseph's, 3/11/1966	15
LARGEST HALFTIME MARGIN		3. Mike Gminski vs. Notre Dame, 3/25/1978 Johnny Dawkins vs. Navy, 3/23/1986	13 13	Elton Brand vs. Michigan State, 3/27/1999	15
Duke vs. Winthrop, 3/14/2002	[52-15] 37	Danny Ferry vs. Seton Hall, 4/1/1989	13	Shelden Williams vs. Mississippi State, 3/20/2005	15
		Dailily Ferry vs. Secon Hall, 4/1/1707	13	Amile Jefferson vs. South Carolina, 3/19/2017	15
MOST FIELD GOALS MADE	40	FIELD GOALS ATTEMPTED			
Duke 2x; last vs. Lousiana-Monroe, 3/14/1991	43	1. Art Heyman vs. Loyola-Chicago, 3/22/1963	30	ASSISTS	
Opp by Kentucky, 3/27/1978	39	2. Danny Ferry vs. Seton Hall, 4/1/1989	29	1. Quin Snyder vs. SMU, 3/19/1988	12
MOST SIELD COAL ATTEMPTS		3. Jeff Mullins vs. Villanova, 3/13/1964	28	2. Quinn Cook vs. Albany, 3/22/2013	11
MOST FIELD GOAL ATTEMPTS	00	4. Jack Marin vs. Utah, 3/19/1966	26	RJ Barrett vs. Virginia Tech, 3/29/2019	11
Duke vs. Loyola-Chicago, 3/22/1963 Opp by Oregon State, 3/23/1963	82 87	Jason Williams vs. Southern Cal, 3/24/2001	26	4. Bobby Hurley vs. Campbell, 3/19/1992	10
Opp by Oregon State, 3/23/1963	18			Bobby Hurley vs. Kentucky, 3/28/1992 6. Chris Duhon vs. Monmouth. 3/15/2001	10
HIGHEST FIELD GOAL PCT.		FIELD GOAL PCT.		6. Chris Duhon vs. Monmouth, 3/15/2001 Jason Williams vs. Missouri, 3/17/2001	9
Duke vs. Southern Illinois, 3/18/1993	124-571 632	1. Christian Laettner vs. Kentucky, 3/28/1992	[10-10] 1.000	Grayson Allen vs. Iona, 3/15/2018	9
Opp by Washington, 3/18/1984	[36-57] .632	2. Marshall Plumlee vs. UNC Wilmington, 3/17/2016	[9-10] .900	Jruyson Anen vs. Ionu, J/13/2010	
טין וועטווווענטוו, אווטן ואטד	[JI] .IUJ	3. Johnny Dawkins vs. Old Dominion, 3/15/1986	[10-12] .833	STEALS	
FEWEST FIELD GOALS MADE		4. Mason Plumlee vs. Albany, 3/22/2013	[9-11] .818	1. Grant Hill vs. California, 3/20/1993	8
Duke 2x; last vs. Villanova, 3/26/2009	16	Jahlil Okafor vs. Robert Morris, 3/20/2015	[9-11] .818	2. Tommy Amaker vs. Old Dominion, 3/15/1986	7
Opp 2x; by Creighton, 3/24/2013	16	Minimum 10 field goal attempts		Tommy Amaker vs. Louisville, 3/31/1986	7
		a point field coal chape		4. Phil Henderson vs. Richmond, 3/16/1990	6
FEWEST FIELD GOAL ATTEMPTS		3-POINT FIELD GOALS MADE	7	Grant Hill vs. Iowa, 3/16/1991	6
Duke vs. Texas A&M, 3/12/1987	36	1. Quinn Cook vs. Mercer, 3/21/2014	7	Chris Duhon vs. Central Michigan, 3/22/03	6
Opp by Mercer, 3/21/2014	45	2. Phil Henderson vs. UCLA, 3/22/1990 Bobby Hurley vs. Indiana, 4/4/1992	6 6		
		Bobby Hurley vs. Southern Illinois, 3/18/1993	6	BLOCKED SHOTS	
MOST 3-POINT FIELD GOALS		Bobby Hurley vs. Southern millions, 3/10/1993 Bobby Hurley vs. California, 3/20/1993	6	1. Shane Battier vs. Kansas, 3/19/2000	8
Duke vs. Monmouth, 3/15/2001	18	Jason Williams vs. UCLA, 3/22/2001	6	2. Mike Gminski vs. Pennsylvania, 3/17/1978	7
Opp vs. Kansas, 3/25/2018	13	Jason Williams vs. Monmouth, 3/15/2001	6	Shelden Williams vs. George Washington, 3/18/2006	7
		Seth Curry vs. Michigan State, 3/29/2013	6	4. Amile Jefferson vs. South Carolina, 3/19/2017	6
MOST 3-POINT ATTEMPTS		Quinn Cook vs. Robert Morris, 3/20/2015	6	5. Cherokee Parks vs. Marquette, 3/24/1994	5
Duke vs. Monmouth, 3/15/2001	38			Elton Brand vs. Missouri State, 3/19/1999	5
Opp vs. Kansas, 3/25/2018	36	3-POINT FIELD GOAL ATTEMPTS		Casey Sanders vs. Colorado State, 3/20/2003 Casey Sanders vs. Kansas, 3/27/2003	5 5
HIGHEST 2 DOINT DOT		1. Bobby Hurley vs. California, 3/20/1993	18	Shelden Williams vs. Xavier, 3/28/04	5
HIGHEST 3-POINT PCT.	n 4 401 707	2. Jason Williams vs. UCLA, 3/22/2001	13	Josh McRoberts vs. VCU, 3/15/2007	5
Duke vs. Southern Illinois, 3/18/1993	[14-19] .737	3. Jason Williams vs. Missouri, 3/17/2001	12	Marshall Plumlee vs. Yale, 3/19/2016	5
Opp by Arizona, 3/24/2011	[9-15] .600	J.J. Redick vs. Alabama State, 3/18/2004	12		
MOST FREE THROWS MADE		Rasheed Sulaimon vs. Mercer, 3/21/2014	12	MINUTES PLAYED	
Duke vs. Seton Hall, 3/20/2004	34	3-DOINT FIELD COAL DCT		1. Bobby Hurley vs. Kentucky, 3/28/1992	45
Opp by South Carolina, 3/19/2017	27	3-POINT FIELD GOAL PCT. 1. Bobby Hurley vs. Southern Illinois, 3/18/1993	[6-7] .857	Grayson Allen vs. Kansas, 3/25/2018	45
Spp Sy South Garonna, Sy 17/2011		2. Trajan Langdon vs. Temple, 3/21/1999	[5-6] .833	3. Gary Trent, Jr. vs. Kansas, 3/25/2018	44
MOST FREE THROW ATTEMPTS		3. Jeff Capel vs. Providence, 3/16/1997	[4-5] .800	Marvin Bagley III vs. Kansas, 3/25/2018	44
Duke vs. UNC Wilmington, 3/17/2016	43	Trevon Duval vs. Iona, 3/15/2018	[4-5] .800	5. Bobby Hurley vs. Connecticut, 3/24/1990	43
Opp by Villanova, 3/8/1955	42	5. J.J. Redick vs. Central Michigan, 3/22/2003	[5-7] .714	Christian Laettner vs. Kentucky, 3/28/1992	43
		Grayson Allen vs. Yale, 3/19/2016	[5-7] .714	Trevon Duval vs. Kansas, 3/25/2018	43
HIGHEST FREE THROW PCT.		Tre Jones vs. Virginia Tech, 3/29/2019	[5-7] .714		
Duke vs. Michigan State, 3/29/2013	[24-26] .923	Minimum five three-point field goal attempts			
vs. Mercer, 3/21/2014	[12-13] .923				
Opp by Temple, 3/26/1988	[13-14] .929	FREE THROWS MADE			
Minimum 10 free throws attempted		1. Grayson Allen vs. UNC Wilmington, 3/17/2016	15		
		2. Jim Spanarkel vs. Notre Dame, 3/25/1978	12		
MOST REBOUNDS		Christian Laettner vs. Kansas, 4/1/1991	12		
Duke vs. Connecticut, 3/14/1964	60	Shane Battier vs. Missouri, 3/17/2001	12		
Opp by Oregon State, 3/23/1963	54	Rasheed Sulaimon vs. Michigan State, 3/29/2013	12		
		EDEE TUDOWS ATTEMPTED			
MOST ASSISTS		FREE THROWS ATTEMPTED 1. Graveon Allen vs. UNC Wilmington 2/17/2016	17		
Duke vs. Robert Morris, 3/20/2015	28	1. Grayson Allen vs. UNC Wilmington, 3/17/2016 2. Art Heyman vs. St. Joseph's, 3/16/1963	<u>17</u> 15		
Opp by UCLA, 3/21/1964	22	2. Art Heyman vs. St. Joseph's, 3/16/1963 3. Art Heyman vs. New York, 3/15/1963	14		
MOCT CTEALC		David Henderson vs. Pepperdine, 3/15/1985	14		
MOST STEALS		Shelden Williams vs. Delaware State, 3/18/2005	14		
Duke 4x; last vs. UCLA, 3/22/2001	17	Rasheed Sulaimon vs. Michigan State, 3/29/2013	14		
Opp by UNLV, 4/2/1990	16				
MOST DI OCKED SHOTS					
MOST BLOCKED SHOTS	-11				
Duke vs. Temple, 3/26/1988	11				

10

NCAA Tournament Records - Career

Rk	NTS Player, Years			Pts
1.	•			407
2.				278
	Danny Ferry, 1986-89			269
_	Grant Hill, 1991-94			269
5.				243
6.	Bobby Hurley, 1990-93			239
7.	· · · · · · · · · · · · · · · · · · ·			233
	J.J. Redick, 2003-06			223
9.				214
10.	Kyle Singler, 2008-11			209
	RING AVERAGE			
	Name, Years	G	Pts	Avg
1.		8	200	25.0
2.		9	214	23.8
3.		12	243	20.3
4.			178	19.8
	Christian Laettner, 1989-92	23	407 153	17.7 17.0
	Gene Banks, 1978-80 Roshown McLeod, 1997-98	6	97	16.2
	J.J. Redick, 2003-06	14	223	15.9
υ.	Mark Alarie, 1983-86	9	143	15.9
10.		8	122	15.3
ile.	LD GOALS MADE			
	Player, Years			FG
1.	•			128
	Grant Hill, 1991-94			103
	Danny Ferry, 1986-89			101
	Shane Battier, 1998-01			88
5.	·			86
	Johnny Dawkins, 1983-86			86
FIEL				86 FGA
FIEL	Johnny Dawkins, 1983-86 D GOAL ATTEMPTS Player, Years			
FIEI Rk	Johnny Dawkins, 1983-86 D GOAL ATTEMPTS Player, Years Danny Ferry, 1986-89			FGA
FIEI Rk 1. 2.	Johnny Dawkins, 1983-86 D GOAL ATTEMPTS Player, Years Danny Ferry, 1986-89			FGA 218
7 IEI Rk 1. 2.	Johnny Dawkins, 1983-86 D GOAL ATTEMPTS Player, Years Danny Ferry, 1986-89 Christian Laettner, 1989-92 Jason Williams, 2000-02 Grant Hill, 1991-94			FGA 218 213
7 IEI Rk 1. 2.	Johnny Dawkins, 1983-86 D GOAL ATTEMPTS Player, Years Danny Ferry, 1986-89 Christian Laettner, 1989-92 Jason Williams, 2000-02			FGA 218 213 207
7 IEI Rk 1. 2. 3. 4. 5.	Johnny Dawkins, 1983-86 D GOAL ATTEMPTS Player, Years Danny Ferry, 1986-89 Christian Laettner, 1989-92 Jason Williams, 2000-02 Grant Hill, 1991-94			FGA 218 213 207 196
FIEI Rk 1. 2. 3. 4. 5.	Johnny Dawkins, 1983-86 D GOAL ATTEMPTS Player, Years Danny Ferry, 1986-89 Christian Laettner, 1989-92 Jason Williams, 2000-02 Grant Hill, 1991-94 Phil Henderson, 1988-90 D GOAL PCT. Name, Years	FG	FGA	FGA 218 213 207 196 193
1. 2. 3. 4. 5. FIEL Rk 1.	Johnny Dawkins, 1983-86 D GOAL ATTEMPTS Player, Years Danny Ferry, 1986-89 Christian Laettner, 1989-92 Jason Williams, 2000-02 Grant Hill, 1991-94 Phil Henderson, 1988-90 D GOAL PCT. Name, Years Mason Plumlee, 2010-13	46	65	FGA 218 213 207 196 193 Pct .708
1. 2. 3. 4. 5. FIEL Rk 1. 2. 2.	Johnny Dawkins, 1983-86 D GOAL ATTEMPTS Player, Years Danny Ferry, 1986-89 Christian Laettner, 1989-92 Jason Williams, 2000-02 Grant Hill, 1991-94 Phil Henderson, 1988-90 D GOAL PCT. Name, Years Mason Plumlee, 2010-13 Kenny Dennard, 1978-80	46 28	65 43	FGA 218 213 207 196 193 Pct .708 .651
FIEL Rk 1. 2. 3. 4. 5. FIEL Rk 1. 2. 3.	Johnny Dawkins, 1983-86 D GOAL ATTEMPTS Player, Years Danny Ferry, 1986-89 Christian Laettner, 1989-92 Jason Williams, 2000-02 Grant Hill, 1991-94 Phil Henderson, 1988-90 D GOAL PCT. Name, Years Mason Plumlee, 2010-13 Kenny Dennard, 1978-80 Carlos Boozer, 2000-02	46 28 47	65 43 75	FGA 218 213 207 196 193 Pct .708 .651
FIEL Rk 1. 2. 3. 4. 5. FIEL Rk 1. 2. 3. 4. 4.	Johnny Dawkins, 1983-86 D GOAL ATTEMPTS Player, Years Danny Ferry, 1986-89 Christian Laettner, 1989-92 Jason Williams, 2000-02 Grant Hill, 1991-94 Phil Henderson, 1988-90 D GOAL PCT. Name, Years Mason Plumlee, 2010-13 Kenny Dennard, 1978-80 Carlos Boozer, 2000-02 Elton Brand, 1998-99	46 28 47 55	65 43 75 88	FGA 218 213 207 196 193 Pct .708 .651 .627
1. 2. 3. 4. 5. FIEL Rk 1. 2. 3. 4. 5. 5.	Johnny Dawkins, 1983-86 D GOAL ATTEMPTS Player, Years Danny Ferry, 1986-89 Christian Laettner, 1989-92 Jason Williams, 2000-02 Grant Hill, 1991-94 Phil Henderson, 1988-90 D GOAL PCT. Name, Years Mason Plumlee, 2010-13 Kenny Dennard, 1978-80 Carlos Boozer, 2000-02 Elton Brand, 1998-99 Alaa Abdelnaby, 1987-90	46 28 47 55 63	65 43 75 88 102	FGA 218 213 207 196 193 Pct .708 .651 .627 .625
FIEL Rk 1. 5. FIEL Rk 1. 2. 3. 4. 5. 5. 6.	Johnny Dawkins, 1983-86 D GOAL ATTEMPTS Player, Years Danny Ferry, 1986-89 Christian Laettner, 1989-92 Jason Williams, 2000-02 Grant Hill, 1991-94 Phil Henderson, 1988-90 D GOAL PCT. Name, Years Mason Plumlee, 2010-13 Kenny Dennard, 1978-80 Carlos Boozer, 2000-02 Elton Brand, 1998-99 Alaa Abdelnaby, 1987-90	46 28 47 55	65 43 75 88	FGA 218 213 207 196 193 Pct .708 .651 .627
FIEL Rk 1. 2. 3. 4. 5. FIEL Rk 1. 2. 3. 4. 5. 6. Minim	Johnny Dawkins, 1983-86 D GOAL ATTEMPTS Player, Years Danny Ferry, 1986-89 Christian Laettner, 1989-92 Jason Williams, 2000-02 Grant Hill, 1991-94 Phil Henderson, 1988-90 D GOAL PCT. Name, Years Mason Plumlee, 2010-13 Kenny Dennard, 1978-80 Carlos Boozer, 2000-02 Elton Brand, 1998-99 Alaa Abdelnaby, 1987-90 Christian Laettner, 1989-92 num 25 field goals made	46 28 47 55 63	65 43 75 88 102	FGA 218 213 207 196 193 Pct .708 .651 .627 .625
FIEL Rk 1. 2. 3. 4. 5. FIEL Rk 1. 2. 3. 4. 5. 6. 6. Minim	Johnny Dawkins, 1983-86 D GOAL ATTEMPTS Player, Years Danny Ferry, 1986-89 Christian Laettner, 1989-92 Jason Williams, 2000-02 Grant Hill, 1991-94 Phil Henderson, 1988-90 LD GOAL PCT. Name, Years Mason Plumlee, 2010-13 Kenny Dennard, 1978-80 Carlos Boozer, 2000-02 Elton Brand, 1998-99 Alaa Abdelnaby, 1987-90 Christian Laettner, 1989-92 num 25 field goals made DINT FIELD GOALS MADE	46 28 47 55 63	65 43 75 88 102	FGA 2188 2133 20707 1960 1973 1973 Pct 7.708 6.51 6.627 6.625 6.618 6.601
1. 2. 3. 4. 5. FIEL Rk 1. 2. 3. 4. 5. 6. 6. Minimized	Johnny Dawkins, 1983-86 LD GOAL ATTEMPTS Player, Years Danny Ferry, 1986-89 Christian Laettner, 1989-92 Jason Williams, 2000-02 Grant Hill, 1991-94 Phil Henderson, 1988-90 LD GOAL PCT. Name, Years Mason Plumlee, 2010-13 Kenny Dennard, 1978-80 Carlos Boozer, 2000-02 Elton Brand, 1998-99 Alaa Abdelnaby, 1987-90 Christian Laettner, 1989-92 num 25 field goals made DINT FIELD GOALS MADE Player, Years	46 28 47 55 63	65 43 75 88 102	FGA 2188 2133 2077 1996 193 193 Pct 5651 6627 6651 6627 6618 6601
1. 2. 3. 4. 5. 6. Minimized Rk 1. 2. 3. 4. 5. 6. Minimized Rk 1. 2. 6. 1. 1. 1. 1. 1. 1. 1. 1. 1. 1. 1. 1. 1.	Johnny Dawkins, 1983-86 DGOAL ATTEMPTS Player, Years Danny Ferry, 1986-89 Christian Laettner, 1989-92 Jason Williams, 2000-02 Grant Hill, 1991-94 Phil Henderson, 1988-90 DGOAL PCT. Name, Years Mason Plumlee, 2010-13 Kenny Dennard, 1978-80 Carlos Boozer, 2000-02 Elton Brand, 1998-99 Alaa Abdelnaby, 1987-90 Christian Laettner, 1989-92 num 25 field goals made DINT FIELD GOALS MADE Player, Years Bobby Hurley, 1990-93	46 28 47 55 63	65 43 75 88 102	FGA 2188 2131 2077 1966 193 Pct .708 .651 .627 .625 .618 .601
1. 2. 3. 4. 5. 6. 6. 6. 6. Minimals PRk 1. 2. 2. 3. 4. 5. 6. 6. Minimals PRk 1. 2. 7. 7. 7. 7. 7. 7. 7. 7. 7. 7. 7. 7. 7.	Johnny Dawkins, 1983-86 D GOAL ATTEMPTS Player, Years Danny Ferry, 1986-89 Christian Laettner, 1989-92 Jason Williams, 2000-02 Grant Hill, 1991-94 Phil Henderson, 1988-90 D GOAL PCT. Name, Years Mason Plumlee, 2010-13 Kenny Dennard, 1978-80 Carlos Boozer, 2000-02 Elton Brand, 1998-99 Alaa Abdelnaby, 1987-90 Christian Laettner, 1989-92 num 25 field goals made DINT FIELD GOALS MADE Player, Years Bobby Hurley, 1990-93 J.J. Redick, 2003-06	46 28 47 55 63	65 43 75 88 102	FGA 2188 213132 2077 1966 193 Pct .708 .651 .627 .625 .618 .601 3FG 422 399
FIEI Rk 1. 2. 3. 4. 5. 6. Minima 1. 2. 3. 4. 1. 2. 3. 4. 5. 6. Minima 1. 2. 3. 3. 4. 3. 4. 1. 2. 3. 3. 4. 3. 4. 1. 2. 3. 4. 3. 4. 1. 2. 3. 4. 3. 4. 3. 4. 3. 4. 4. 5. 6. 6. 6. 6. 6. 6. 6. 6. 6. 6. 6. 6. 6.	Johnny Dawkins, 1983-86 D GOAL ATTEMPTS Player, Years Danny Ferry, 1986-89 Christian Laettner, 1989-92 Jason Williams, 2000-02 Grant Hill, 1991-94 Phil Henderson, 1988-90 D GOAL PCT. Name, Years Mason Plumlee, 2010-13 Kenny Dennard, 1978-80 Carlos Boozer, 2000-02 Elton Brand, 1998-99 Alaa Abdelnaby, 1987-90 Christian Laettner, 1989-92 num 25 field goals made DINT FIELD GOALS MADE Player, Years Bobby Hurley, 1990-93 J.J. Redick, 2003-06 Jason Williams, 2000-02	46 28 47 55 63	65 43 75 88 102	FGA 218182 2133 2077 1996 193 193 193 Pct 708 625 6627 6625 6618 6601 3FG 422 399 366
FIEL Rk 1. 2. 3. 4. 5. 6. 6. 6. Minini 1. 2. 1. 2. 2. 2. 1.	Johnny Dawkins, 1983-86 D GOAL ATTEMPTS Player, Years Danny Ferry, 1986-89 Christian Laettner, 1989-92 Jason Williams, 2000-02 Grant Hill, 1991-94 Phil Henderson, 1988-90 D GOAL PCT. Name, Years Mason Plumlee, 2010-13 Kenny Dennard, 1978-80 Carlos Boozer, 2000-02 Elton Brand, 1998-99 Alaa Abdelnaby, 1987-90 Christian Laettner, 1989-92 num 25 field goals made DINT FIELD GOALS MADE Player, Years Bobby Hurley, 1990-93 J.J. Redick, 2003-06	46 28 47 55 63	65 43 75 88 102	FGA 2188 213132 2077 1966 193 Pct .708 .651 .627 .625 .618 .601 3FG 422 399
FIEL Rk 1. 2. 3. 4. 5. 6. 6. Minim 8-P Rk 1. 2. 3. 4. 5. 6. 4. 1. 2. 3. 4. 1. 3. 4	Johnny Dawkins, 1983-86 D GOAL ATTEMPTS Player, Years Danny Ferry, 1986-89 Christian Laettner, 1989-92 Jason Williams, 2000-02 Grant Hill, 1991-94 Phil Henderson, 1988-90 D GOAL PCT. Name, Years Mason Plumlee, 2010-13 Kenny Dennard, 1978-80 Carlos Boozer, 2000-02 Elton Brand, 1998-99 Alaa Abdelnaby, 1987-90 Christian Laettner, 1989-92 num 25 field goals made OINT FIELD GOALS MADE Player, Years Bobby Hurley, 1990-93 J.J. Redick, 2003-06 Jason Williams, 2000-02 Trajan Langdon, 1995-99 Daniel Ewing, 2002-05	46 28 47 55 63	65 43 75 88 102	FGA 21818 2133 2077 1960 1978 1978 1978 1978 1978 1978 1978 1978
FIEL Rk 1. 2. 3. 4. 5. FIEL Rk 1. 2. 3. 4. 5. 6. Minimized 1. 2. 3. 4. 1. 2. 4. 1. 2. 4	Johnny Dawkins, 1983-86 D GOAL ATTEMPTS Player, Years Danny Ferry, 1986-89 Christian Laettner, 1989-92 Jason Williams, 2000-02 Grant Hill, 1991-94 Phil Henderson, 1988-90 D GOAL PCT. Name, Years Mason Plumlee, 2010-13 Kenny Dennard, 1978-80 Carlos Boozer, 2000-02 Elton Brand, 1998-99 Alaa Abdelnaby, 1987-90 Christian Laettner, 1989-92 num 25 field goals made OINT FIELD GOALS MADE Player, Years Bobby Hurley, 1990-93 JJ. Redick, 2003-06 Jason Williams, 2000-02 Trajan Langdon, 1995-99	46 28 47 55 63	65 43 75 88 102	FGA 21818 2133 2077 1960 1978 1978 1978 1978 1978 1978 1978 1978
FIEL Rk 1. 2. 3. 4. 5. FIEL Rk 1. 2. 3. 4. 5. 6. Minimized 1. 2. 3. 4. 1. 2. 4. 1. 2. 4	Johnny Dawkins, 1983-86 D GOAL ATTEMPTS Player, Years Danny Ferry, 1986-89 Christian Laettner, 1989-92 Jason Williams, 2000-02 Grant Hill, 1991-94 Phil Henderson, 1988-90 D GOAL PCT. Name, Years Mason Plumlee, 2010-13 Kenny Dennard, 1978-80 Carlos Boozer, 2000-02 Elton Brand, 1998-99 Alaa Abdelnaby, 1987-90 Christian Laettner, 1989-92 num 25 field goals made OINT FIELD GOALS MADE Player, Years Bobby Hurley, 1990-93 J.J. Redick, 2003-06 Jason Williams, 2000-02 Trajan Langdon, 1995-99 Daniel Ewing, 2002-05 OINT FIELD GOAL ATTEMPTS Player, Years	46 28 47 55 63	65 43 75 88 102	FGA 2188 2133 2077 1966 278 288 289
FIEL Rk 1. 2. 3. 4. 5. FIEL Rk 1. 2. 3. 4. 5. 6. dinim	Johnny Dawkins, 1983-86 D GOAL ATTEMPTS Player, Years Danny Ferry, 1986-89 Christian Laettner, 1989-92 Jason Williams, 2000-02 Grant Hill, 1991-94 Phil Henderson, 1988-90 D GOAL PCT. Name, Years Mason Plumlee, 2010-13 Kenny Dennard, 1978-80 Carlos Boozer, 2000-02 Elton Brand, 1998-99 Alaa Abdelnaby, 1987-90 Christian Laettner, 1989-92 num 25 field goals made DINT FIELD GOALS MADE Player, Years Bobby Hurley, 1990-93 J.J. Redick, 2003-06 Jason Williams, 2000-02 Trajan Langdon, 1995-99 Daniel Ewing, 2002-05 DINT FIELD GOAL ATTEMPTS Player, Years J.J. Redick, 2003-06	46 28 47 55 63	65 43 75 88 102	FGA 21818 21313 2077 1964 215 2077 1964 215 2077 2077 2077 2077 2077 2077 2077 207
FIEL Rk 1. 2. 3. 4. 5. 6. Minim 1. 2. 3. 4. 1. 2. 3. 4. 5. 6. Minim 1. 2. 3. 4. 1. 2. 3. 4. 1. 2. 3. 4. 1. 2. 3. 4. 1. 2. 3. 4. 1. 2. 3. 4. 1. 1. 1. 1. 1. 1. 1. 1. 1. 1. 1. 1. 1.	Johnny Dawkins, 1983-86 D GOAL ATTEMPTS Player, Years Danny Ferry, 1986-89 Christian Laettner, 1989-92 Jason Williams, 2000-02 Grant Hill, 1991-94 Phil Henderson, 1988-90 D GOAL PCT. Name, Years Mason Plumlee, 2010-13 Kenny Dennard, 1978-80 Carlos Boozer, 2000-02 Elton Brand, 1998-99 Alaa Abdelnaby, 1987-90 Christian Laettner, 1989-92 num 25 field goals made DINT FIELD GOALS MADE Player, Years Bobby Hurley, 1990-93 J.J. Redick, 2003-06 Jason Williams, 2000-02 Trajan Langdon, 1995-99 Daniel Ewing, 2002-05 DINT FIELD GOAL ATTEMPTS Player, Years J.J. Redick, 2003-06 Jason Williams, 2000-02	46 28 47 55 63	65 43 75 88 102	FGA 2188 2133 2077 1966 193 Pct 7088 .651 .627 .625 .618 .601 3FG 42 38 38 38 38 38 38 38 3
FIEL Rk 1. 2. 3. 4. 5. 5. 6. Minim 8-P Rk 1. 2. 3. 4. 5. 6. Minim 8-P Rk 1. 2. 3. 4. 2. 3. 4. 2. 3. 4. 2. 3. 4. 4. 5. 6. 6. 6. 6. 6. 6. 6. 6. 6. 6. 6. 6. 6.	Johnny Dawkins, 1983-86 D GOAL ATTEMPTS Player, Years Danny Ferry, 1986-89 Christian Laettner, 1989-92 Jason Williams, 2000-02 Grant Hill, 1991-94 Phil Henderson, 1988-90 D GOAL PCT. Name, Years Mason Plumlee, 2010-13 Kenny Dennard, 1978-80 Carlos Boozer, 2000-02 Elton Brand, 1998-99 Alaa Abdelnaby, 1987-90 Christian Laettner, 1989-92 num 25 field goals made DINT FIELD GOALS MADE Player, Years Bobby Hurley, 1990-93 J.J. Redick, 2003-06 Jason Williams, 2000-02 Trajan Langdon, 1995-99 Daniel Ewing, 2002-05 DINT FIELD GOAL ATTEMPTS Player, Years J.J. Redick, 2003-06 Jason Williams, 2000-02 Bobby Hurley, 1990-93	46 28 47 55 63	65 43 75 88 102	FGA8 2183 2133 207 1966 193 Pct 708 .651 .627 .625 .618 .601 3FG 42 28 28 3FGA8 1151

	DINT FIELD GOAL PCT.			
Rk		3FG	3FGA	Pct
1.		20	37	.541
2.		19	38	.500
3.	J	28	61	.459
	Bobby Hurley, 1990-93	42	96	.438
	Kyle Singler, 2008-11	25	61	.410
6.		16	40	.400
	Trajan Langdon, 1995-97	28	70	.400
	Nolan Smith, 2008-11	18	45	.400
inin	Seth Curry, 2011-13 num 15 three-point field goals made	16	40	.400
KL Rk	E THROWS MADE Player, Years			FT
	Christian Laettner, 1989-92			142
2.	Shane Battier, 1998-01			75
3.	Shelden Williams, 2003-06			67
4.	Bobby Hurley, 1990-93			59
5.	, ,			57
RE	E THROWS ATTEMPTED			
Rk	Player, Years			FTA
1.	Christian Laettner, 1989-92			167
2.				91
3.	Shelden Williams, 2003-06			86
4.				83
5.	Brian Davis, 1989-92			82
	E THROW PCT.			
	Name, Years	FT	FTA	Pct
	Mark Alarie, 1983-86	37	43	.860
2.	Mike Gminski, 1977-80	36	42	.857
	J.J. Redick, 2003-06	42	49	.857
	Christian Laettner, 1989-92	142	167	.850
5.	Christian Laettner, 1989-92 Grayson Allen, 2015-18 num 35 free throws made	142 51	167 61	.850 .836
5. Iinin	Grayson Allen, 2015-18 num 35 free throws made			
5. Iinin	Grayson Allen, 2015-18 num 35 free throws made OUNDS (SINCE 1973)			.836
5. Iinin REB	Grayson Allen, 2015-18 num 35 free throws made OUNDS (SINCE 1973) Player, Years			.836 Reb
5. finin REB Rk 1.	Grayson Allen, 2015-18 num 35 free throws made OUNDS (SINCE 1973) Player, Years Christian Laettner, 1989-92			.836 Reb 169
5. finin REB Rk 1. 2.	Grayson Allen, 2015-18 num 35 free throws made OUNDS (SINCE 1973) Player, Years Christian Laettner, 1989-92 Shelden Williams, 2003-06			.836 Reb 169 144
5. Minim REB Rk 1. 2.	Grayson Allen, 2015-18 num 35 free throws made OUNDS (SINCE 1973) Player, Years Christian Laettner, 1989-92 Shelden Williams, 2003-06 Shane Battier, 1998-01			.836 Reb 169
5. finin REB Rk 1. 2. 3. 4.	Grayson Allen, 2015-18 num 35 free throws made OUNDS (SINCE 1973) Player, Years Christian Laettner, 1989-92 Shelden Williams, 2003-06			.836 Reb 169 144 135
5. Minim REB Rk 1. 2. 3. 4. 5.	Grayson Allen, 2015-18 num 35 free throws made OUNDS (SINCE 1973) Player, Years Christian Laettner, 1989-92 Shelden Williams, 2003-06 Shane Battier, 1998-01 Grant Hill, 1991-94			.836 Reb 169 144 135 134
5. finin	Grayson Allen, 2015-18 num 35 free throws made OUNDS (SINCE 1973) Player, Years Christian Laettner, 1989-92 Shelden Williams, 2003-06 Shane Battier, 1998-01 Grant Hill, 1991-94 Danny Ferry, 1986-89 OUND AVERAGE			.836 Reb 169 144 135 134
5. Vinin REB Rk 1. 2. 3. 4. 5. REB Rk	Grayson Allen, 2015-18 num 35 free throws made OUNDS (SINCE 1973) Player, Years Christian Laettner, 1989-92 Shelden Williams, 2003-06 Shane Battier, 1998-01 Grant Hill, 1991-94 Danny Ferry, 1986-89 OUND AVERAGE	51	61	.836 Reb 169 144 135 134 131
5. finin	Grayson Allen, 2015-18 num 35 free throws made OUNDS (SINCE 1973) Player, Years Christian Laettner, 1989-92 Shelden Williams, 2003-06 Shane Battier, 1998-01 Grant Hill, 1991-94 Danny Ferry, 1986-89 OUND AVERAGE Name, Years Jay Buckley, 1962-64	51 G	61	.836 Reb 169 144 135 134 131
5. dinim REB Rk 1. 2. 3. 4. 5. REB Rk 1.	Grayson Allen, 2015-18 num 35 free throws made OUNDS (SINCE 1973) Player, Years Christian Laettner, 1989-92 Shelden Williams, 2003-06 Shane Battier, 1998-01 Grant Hill, 1991-94 Danny Ferry, 1986-89 OUND AVERAGE Name, Years Jay Buckley, 1962-64 Shelden Williams, 2003-06	51 G 8	61 Reb 95	.836 Reb 169 144 135 134 131
5. finim REB Rk 1. 2. 3. 4. 5.	Grayson Allen, 2015-18 num 35 free throws made OUNDS (SINCE 1973) Player, Years Christian Laettner, 1989-92 Shelden Williams, 2003-06 Shane Battier, 1998-01 Grant Hill, 1991-94 Danny Ferry, 1986-89 OUND AVERAGE Name, Years Jay Buckley, 1962-64 Shelden Williams, 2003-06	51 G 8 14	Reb 95 144	.836 Reb 169 144 135 134 131 Avg 11.9 10.3
5. linin REB Rk 1. 2. 3. 4. 5. REB Rk 1. 2. 3. 4. 3. 4. 1. 2. 4. 1. 2. 4. 1	Grayson Allen, 2015-18 num 35 free throws made OUNDS (SINCE 1973) Player, Years Christian Laettner, 1989-92 Shelden Williams, 2003-06 Shane Battier, 1998-01 Grant Hill, 1991-94 Danny Ferry, 1986-89 OUND AVERAGE Name, Years Jay Buckley, 1962-64 Shelden Williams, 2003-06 Elton Brand, 1998-99 Gene Banks, 1978-81	G 8 14 10	Reb 95 144 86	.836 Reb 169 144 135 134 131 Avg 11.9 10.3 8.6
5. Minim REB Rk 1. 2. 3. 4. 5. REB Rk 1. 2. 3. 4. 4. 3. 4. 4. 4. 4. 4.	Grayson Allen, 2015-18 num 35 free throws made OUNDS (SINCE 1973) Player, Years Christian Laettner, 1989-92 Shelden Williams, 2003-06 Shane Battier, 1998-01 Grant Hill, 1991-94 Danny Ferry, 1986-89 OUND AVERAGE Name, Years Jay Buckley, 1962-64 Shelden Williams, 2003-06 Elton Brand, 1998-99 Gene Banks, 1978-81	G 8 14 10 9	Reb 95 144 86 76	.836 Reb 169 144 135 134 131 Avg 11.9 10.3 8.6 8.4
5. finin REB Rk 1. 2. 3. 4. 5. REB Rk 1. 2. 3. 4. 5.	Grayson Allen, 2015-18 num 35 free throws made OUNDS (SINCE 1973) Player, Years Christian Laettner, 1989-92 Shelden Williams, 2003-06 Shane Battier, 1998-01 Grant Hill, 1991-94 Danny Ferry, 1986-89 OUND AVERAGE Name, Years Jay Buckley, 1962-64 Shelden Williams, 2003-06 Elton Brand, 1998-99 Gene Banks, 1978-81 Mike Gminski, 1977-80	G 8 14 10 9 9	Reb 95 144 86 76 75	.836 Reb 169 144 135 134 131 Avg 11.9 10.3 8.6 8.4 8.3
5. dinin REB Rk 1. 2. 3. 4. 5. REB Rk 1. 2. 3. 4. 5.	Grayson Allen, 2015-18 num 35 free throws made OUNDS (SINCE 1973) Player, Years Christian Laettner, 1989-92 Shelden Williams, 2003-06 Shane Battier, 1998-01 Grant Hill, 1991-94 Danny Ferry, 1986-89 OUND AVERAGE Name, Years Jay Buckley, 1962-64 Shelden Williams, 2003-06 Elton Brand, 1998-99 Gene Banks, 1978-81 Mike Gminski, 1977-80 Mark Alarie, 1983-86	G 8 14 10 9 9	Reb 95 144 86 76 75	.836 Reb 169 144 135 134 131 Avg 11.9 10.3 8.6 8.4 8.3
5. dinin REB Rk 1. 2. 3. 4. 5. REB Rk 1. 2. 3. 4. 5.	Grayson Allen, 2015-18 num 35 free throws made OUNDS (SINCE 1973) Player, Years Christian Laettner, 1989-92 Shelden Williams, 2003-06 Shane Battier, 1998-01 Grant Hill, 1991-94 Danny Ferry, 1986-89 OUND AVERAGE Name, Years Jay Buckley, 1962-64 Shelden Williams, 2003-06 Elton Brand, 1998-99 Gene Banks, 1978-81 Mike Gminski, 1977-80 Mark Alarie, 1983-86	G 8 14 10 9 9	Reb 95 144 86 76 75	Reb 169 144 135 134 131 13.8.6.6 8.4.4 8.3 8.3
5. dinin REB Rk 1. 2. 3. 4. 5. REB Rk 1. 2. 3. 4. 5.	Grayson Allen, 2015-18 num 35 free throws made OUNDS (SINCE 1973) Player, Years Christian Laettner, 1989-92 Shelden Williams, 2003-06 Shane Battier, 1998-01 Grant Hill, 1991-94 Danny Ferry, 1986-89 OUND AVERAGE Name, Years Jay Buckley, 1962-64 Shelden Williams, 2003-06 Elton Brand, 1998-99 Gene Banks, 1978-81 Mike Gminski, 1977-80 Mark Alarie, 1983-86	G 8 14 10 9 9	Reb 95 144 86 76 75	Reb 169 144 131 131 Avg 11.9 10.3 8.6 8.4 8.3 8.3
5. Minim REB Rk 1. 2. 3. 4. 5. REB Rk 1. 2. 3. 4. 5. ASS Rk 1. 1. 1. 1. 1. 1. 1. 1. 1. 1. 1. 1. 1. 1	Grayson Allen, 2015-18 num 35 free throws made OUNDS (SINCE 1973) Player, Years Christian Laettner, 1989-92 Shelden Williams, 2003-06 Shane Battier, 1998-01 Grant Hill, 1991-94 Danny Ferry, 1986-89 OUND AVERAGE Name, Years Jay Buckley, 1962-64 Shelden Williams, 2003-06 Elton Brand, 1998-99 Gene Banks, 1978-81 Mike Gminski, 1977-80 Mark Alarie, 1983-86 ISTS Player, Years Bobby Hurley, 1990-93 Grant Hill, 1991-94	G 8 14 10 9 9	Reb 95 144 86 76 75	Reb 169 144 131 131 131 Avg 11.9 10.3 8.6 8.4 8.3 8.3 Ast 145
5. Minim REB Rk 1. 2. 3. 4. 5. REB Rk 1. 2. 3. 4. 5. ASS Rk 1. 2. 2.	Grayson Allen, 2015-18 num 35 free throws made OUNDS (SINCE 1973) Player, Years Christian Laettner, 1989-92 Shelden Williams, 2003-06 Shane Battier, 1998-01 Grant Hill, 1991-94 Danny Ferry, 1986-89 OUND AVERAGE Name, Years Jay Buckley, 1962-64 Shelden Williams, 2003-06 Elton Brand, 1998-99 Gene Banks, 1978-81 Mike Gminski, 1977-80 Mark Alarie, 1983-86 ISTS Player, Years Bobby Hurley, 1990-93 Grant Hill, 1991-94	G 8 14 10 9 9	Reb 95 144 86 76 75	Reb 169 144 135 134 131 10.3 8.6 8.4 8.3 8.3 Ast 145 86
5. Minim REB Rk 1. 2. 3. 4. 5. REB Rk 1. 2. 3. 4. 5. ASS Rk 1. 2. 3. 4. 5.	Grayson Allen, 2015-18 num 35 free throws made OUNDS (SINCE 1973) Player, Years Christian Laettner, 1989-92 Shelden Williams, 2003-06 Shane Battier, 1998-01 Grant Hill, 1991-94 Danny Ferry, 1986-89 OUND AVERAGE Name, Years Jay Buckley, 1962-64 Shelden Williams, 2003-06 Elton Brand, 1998-99 Gene Banks, 1978-81 Mike Gminski, 1977-80 Mark Alarie, 1983-86 ISTS Player, Years Bobby Hurley, 1990-93 Grant Hill, 1991-94 Chris Duhon, 2001-04	G 8 14 10 9 9	Reb 95 144 86 76 75	Reb 169 144 135 134 131 13.8 6.6 8.4 8.3 8.3 8.3 Ast 145 86 79
5. dininin REB Rk 1. 2. 3. 4. 5. ASS Rk 1. 2. 3. 4. 5. 5.	Grayson Allen, 2015-18 num 35 free throws made OUNDS (SINCE 1973) Player, Years Christian Laettner, 1989-92 Shelden Williams, 2003-06 Shane Battier, 1998-01 Grant Hill, 1991-94 Danny Ferry, 1986-89 OUND AVERAGE Name, Years Jay Buckley, 1962-64 Shelden Williams, 2003-06 Elton Brand, 1998-99 Gene Banks, 1978-81 Mike Gminski, 1977-80 Mark Alarie, 1983-86 ISTS Player, Years Bobby Hurley, 1990-93 Grant Hill, 1991-94 Chris Duhon, 2001-04 Quin Snyder, 1986-89	G 8 14 10 9 9	Reb 95 144 86 76 75	Reb 169 144 135 134 131 13.8 6.6 8.4 8.3 8.3 8.3 Ast 145 86 79 69 69
5. dinin REB Rk 1. 2. 3. 4. 5. REB Rk 1. 2. 3. 4. 5. ASS Rk 1. 2. 3. 4. 5. ASS Rk 1. 2. 3. 4. 5.	Grayson Allen, 2015-18 num 35 free throws made OUNDS (SINCE 1973) Player, Years Christian Laettner, 1989-92 Shelden Williams, 2003-06 Shane Battier, 1998-01 Grant Hill, 1991-94 Danny Ferry, 1986-89 OUND AVERAGE Name, Years Jay Buckley, 1962-64 Shelden Williams, 2003-06 Elton Brand, 1998-99 Gene Banks, 1978-81 Mike Gminski, 1977-80 Mark Alarie, 1983-86 ISTS Player, Years Bobby Hurley, 1990-93 Grant Hill, 1991-94 Chris Duhon, 2001-04 Quin Snyder, 1986-89 Jason Williams, 2000-02	G 8 14 10 9 9	Reb 95 144 86 76 75	Reb 169 144 135 134 131 13.8 6.6 8.4 8.3 8.3 8.3 Ast 145 86 79 69 69
5. dinin REB Rk 1. 2. 3. 4. 5. REB Rk 1. 2. 3. 4. 5. ASS Rk 1. 2. 3. 4. 5. ASS Rk 1. 2. 3. 4. 5.	Grayson Allen, 2015-18 num 35 free throws made OUNDS (SINCE 1973) Player, Years Christian Laettner, 1989-92 Shelden Williams, 2003-06 Shane Battier, 1998-01 Grant Hill, 1991-94 Danny Ferry, 1986-89 OUND AVERAGE Name, Years Jay Buckley, 1962-64 Shelden Williams, 2003-06 Elton Brand, 1998-99 Gene Banks, 1978-81 Mike Gminski, 1977-80 Mark Alarie, 1983-86 ISTS Player, Years Bobby Hurley, 1990-93 Grant Hill, 1991-94 Chris Duhon, 2001-04 Quin Snyder, 1986-89 Jason Williams, 2000-02 ISTS PER GAME Name, Years Bobby Hurley, 1990-93	G 8 14 10 9 9 9	Reb 95 144 86 76 75 75	Reb 169 144 135 134 131 10.3 8.6 8.4 8.3 8.3 Ast 145 86 69 66
5. dinin REB Rk 1. 2. 3. 4. 5. REB Rk 1. 2. 3. 4. 5. ASS Rk 1. 2. 3. 4. 5. ASS Rk 1. 2. 3. 4. 5.	Grayson Allen, 2015-18 num 35 free throws made OUNDS (SINCE 1973) Player, Years Christian Laettner, 1989-92 Shelden Williams, 2003-06 Shane Battier, 1998-01 Grant Hill, 1991-94 Danny Ferry, 1986-89 OUND AVERAGE Name, Years Jay Buckley, 1962-64 Shelden Williams, 2003-06 Elton Brand, 1998-99 Gene Banks, 1978-81 Mike Gminski, 1977-80 Mark Alarie, 1983-86 ISTS Player, Years Bobby Hurley, 1990-93 Grant Hill, 1991-94 Chris Duhon, 2001-04 Quin Snyder, 1986-89 Jason Williams, 2000-02 ISTS PER GAME Name, Years	G 8 14 10 9 9 9	Reb 95 144 86 76 75 75	Reb 169 144 135 134 131 13.8.6.6 8.4.4 8.3.8.3 8.3 Ast 145 6.6 6.6 Avg 7.3.5.5.5.5.5.5.5.5.5.5.5.5.5.5.5.5.5.5.
5. Minin REB Rk 1. 2. 3. 4. 5. REB Rk 1. 2. 3. 4. 5. ASS Rk 1. 2. 3. 4. 5. ASS Rk 1. 2. 3. 4. 1.	Grayson Allen, 2015-18 num 35 free throws made OUNDS (SINCE 1973) Player, Years Christian Laettner, 1989-92 Shelden Williams, 2003-06 Shane Battier, 1998-01 Grant Hill, 1991-94 Danny Ferry, 1986-89 OUND AVERAGE Name, Years Jay Buckley, 1962-64 Shelden Williams, 2003-06 Elton Brand, 1998-99 Gene Banks, 1978-81 Mike Gminski, 1977-80 Mark Alarie, 1983-86 ISTS Player, Years Bobby Hurley, 1990-93 Grant Hill, 1991-94 Chris Duhon, 2001-04 Ouin Snyder, 1986-89 Jason Williams, 2000-02 STS PER GAME Name, Years Bobby Hurley, 1990-93 Jason Williams, 2000-02 Ouinn Cook, 2015	G 8 14 10 9 9 9	Reb 95 144 86 75 75 75	Reb 169 144 135 134 131 13.8 6.6 8.4 4.8 3.8 .3 Ast 145 6.6 6.6 Avg 6.5 5.2 5.2 5.2
5. Minin REB Rk 1. 2. 3. 4. 5. REB Rk 1. 2. 3. 4. 5. ASS Rk 1. 2. 3. 4. 5. ASS Rk 1. 2. 3. 4. 5.	Grayson Allen, 2015-18 num 35 free throws made OUNDS (SINCE 1973) Player, Years Christian Laettner, 1989-92 Shelden Williams, 2003-06 Shane Battier, 1998-01 Grant Hill, 1991-94 Danny Ferry, 1986-89 OUND AVERAGE Name, Years Jay Buckley, 1962-64 Shelden Williams, 2003-06 Elton Brand, 1998-99 Gene Banks, 1978-81 Mike Gminski, 1977-80 Mark Alarie, 1983-86 ISTS Player, Years Bobby Hurley, 1990-93 Grant Hill, 1991-94 Chris Duhon, 2001-04 Quin Snyder, 1986-89 Jason Williams, 2000-02 ISTS PER GAME Name, Years Bobby Hurley, 1990-93 Jason Williams, 2000-02	G 8 14 10 9 9 9	Reb 95 144 86 76 75 75	Reb 169 144 135 134 131 13.8.6.6 8.4.4 8.3.8.3 8.3 Ast 145 6.6 6.6 Avg 7.3.5.5.5.5.5.5.5.5.5.5.5.5.5.5.5.5.5.5.
5. Minin REB Rk 1. 2. 3. 4. 5. REB Rk 1. 2. 3. 4. 5. ASS Rk 1. 2. 3. 4. 5. ASS Rk 1. 2. 3. 4. 5.	Grayson Allen, 2015-18 num 35 free throws made OUNDS (SINCE 1973) Player, Years Christian Laettner, 1989-92 Shelden Williams, 2003-06 Shane Battier, 1998-01 Grant Hill, 1991-94 Danny Ferry, 1986-89 OUND AVERAGE Name, Years Jay Buckley, 1962-64 Shelden Williams, 2003-06 Elton Brand, 1998-99 Gene Banks, 1978-81 Mike Gminski, 1977-80 Mark Alarie, 1983-86 ISTS Player, Years Bobby Hurley, 1990-93 Grant Hill, 1991-94 Chris Duhon, 2001-04 Ouin Snyder, 1986-89 Jason Williams, 2000-02 ISTS PER GAME Name, Years Bobby Hurley, 1990-93 Jason Williams, 2000-02 Ouinn Cook, 2015 Tommy Amaker, 1984-87 Chris Duhon, 2001-04	G 8 14 10 9 9 9 12 12 5 12 17	Reb 95 144 86 76 75 75 Ast 145 66 26 57 79	836 Reb 169 144 135 134 131 Avg 11.9 66 Avg 69 66 Avg 7.3 5.5 5.2 4.8 4.7
5. Minin REB Rk 1. 2. 3. 4. 5. REB Rk 1. 2. 3. 4. 5. ASS Rk 1. 2. 3. 4. 5. ASS Rk 1. 2. 3. 4. 5.	Grayson Allen, 2015-18 num 35 free throws made OUNDS (SINCE 1973) Player, Years Christian Laettner, 1989-92 Shelden Williams, 2003-06 Shane Battier, 1998-01 Grant Hill, 1991-94 Danny Ferry, 1986-89 OUND AVERAGE Name, Years Jay Buckley, 1962-64 Shelden Williams, 2003-06 Elton Brand, 1998-99 Gene Banks, 1978-81 Mike Gminski, 1977-80 Mark Alarie, 1983-86 ISTS Player, Years Bobby Hurley, 1990-93 Grant Hill, 1991-94 Chris Duhon, 2001-04 Quin Snyder, 1986-89 Jason Williams, 2000-02 ISTS PER GAME Name, Years Bobby Hurley, 1990-93 Jason Williams, 2000-02 Quinn Cook, 2015 Tommy Amaker, 1984-87	G 8 14 10 9 9 9 12 5 12	Reb 95 144 86 76 75 75 Ast 145 66 26 57	836 Reb 169 144 135 134 131 Avg 11.9 10.3 8.6 8.4 8.3 8.3 Ast 145 86 66 Avg 69 66 Avg 7.3 5.5 5.2 4.8

	Player, Years Shane Battier, 1998-01			4
2.				
3.				2
4.	·			2
	Casey Sanders, 2000-03			- 7
	CKED SHOTS PER GAME			
Rk		G	Blk	A۱
1.		14	41	2
2.		9	22	2
	Shane Battier, 1998-01	19	42	2
	Cherokee Parks, 1992-95	14	25	1
5.	Elton Brand, 1998-99	10	17	1
TF	ALS			
	Player, Years			
	Grant Hill, 1991-94			3
	Chris Duhon, 2001-04			3
	Tommy Amaker, 1984-87			- 3
4.	· · · · · · · · · · · · · · · · · · ·			
	Bobby Hurley, 1990-93			
	· · ·			
. –	ALS PER GAME			
Rk	manney reare	G	Stl	A۱
1.		12	36	3
	Jason Williams, 2000-03	12	31	2
	Chris Duhon, 2001-04	17	38	2
	Grant Hill, 1991-94	20	39	2
5.	Daniel Ewing, 2002-05	14	27	1
ΔΝ	MES PLAYED			
Rk				(
1.				- 7
2.	-			
۲.	Brian Davis, 1989-92			:
	Thomas Hill, 1990-93			- 2
1	Bobby Hurley, 1990-93			2
4.	DUDDY Hulley, 1990-93			2
4.	Crant Hill 1001-04			
4.	Grant Hill, 1991-94			
4.	Grant Hill, 1991-94 Antonio Lang, 1991-94			- 7
				- 7
AN	Antonio Lang, 1991-94			
AN	Antonio Lang, 1991-94 MES STARTED Player, Years			(
AN Rk	Antonio Lang, 1991-94 MES STARTED Player, Years Christian Laettner, 1989-92			(
AN Rk	Antonio Lang, 1991-94 MES STARTED Player, Years Christian Laettner, 1989-92 Bobby Hurley, 1990-93			(
AN Rk 1. 2.	Antonio Lang, 1991-94 MES STARTED Player, Years Christian Laettner, 1989-92 Bobby Hurley, 1990-93			(
AN Rk 1. 2.	Antonio Lang, 1991-94 MES STARTED Player, Years Christian Laettner, 1989-92 Bobby Hurley, 1990-93 Chris Duhon, 2001-04 Robert Brickey, 1987-90			(
AN Rk 1. 2. 3. 4.	Antonio Lang, 1991-94 MES STARTED Player, Years Christian Laettner, 1989-92 Bobby Hurley, 1990-93 Chris Duhon, 2001-04 Robert Brickey, 1987-90			1

1990-91 RESULTS

1991 NCAA Champions

From the beginning, the goal was clear: win the national championship.

Head coach Mike Krzyzewski made no bones about it as he began his 11th season at Duke University. He told his 13 players, assembling in the locker room for the first time in September, that it was their goal.

Leading up to the glory-filled 1990-1991 season were many anxious moments, including a 30-point loss to UNLV at the 1990 NCAA championship game, Krzyzewski being wooed by the Boston Celtics, and a tiring summer which had Coach K leading the USA team (with Christian Laettner and Bobby Hurley) to medal-winning performances at the Goodwill Games and the World Championships.

All of those were memories and lessons as the 1990-91 schedule got underway at the Dodge NIT in mid-November.

Duke rushed out to two quick and decisive victories in Cameron Indoor Stadium. The Blue Devils then headed to the Big Apple and Madison Square Garden, where they faced fellow 1990 Final Four member Arkansas, whom the Blue Devils had defeated to earn a trip to the championship game. This time the Razorbacks turned back Duke and advanced to the title game with a 98-88 win.

The month of December featured a road loss to Georgetown in the ACC/Big East Challenge and a key road victory at 11th-ranked Oklahoma, which snapped the Sooners long home court winning streak. Duke triumphed 90-85 and finished the month with a 10-2 record.

The opening day of the ACC slate had the Blue Devils traveling to 18th-ranked Virginia. The Cavaliers crushed Duke, 81-64, making it time for a re-commitment to the season by the Blue Devils.

Freshman Grant Hill broke his nose at a late night practice session, which caused him to miss the next three ACC games. Duke won all three of those games, thanks in part to the emergence of sophomore Thomas Hill. The 6-4 guard/forward had 22 points in an 89-67 win over Wake Forest and then added 20 more against fifth-ranked North Carolina five days later in Duke's 74-60 victory over the Tar Heels.

The ACC regular season championship came down to the final game against the chief rival - North Carolina. The eighth-ranked Blue Devils hustled out to a 20-point margin in the early parts of the second half. The fourth-ranked Tar Heels came back but could never catch Duke as the Blue Devils posted an 83-77 victory.

A week later, the two squads met again in the ACC Tournament championship game. This time, Carolina triumphed, 96-74, to hand Duke a decisive loss and leave the Blue Devils with a 26-7 record heading into the NCAA Tournament.

It was apparent early that the Blue Devils meant business in their chance to go to Indianapolis. Duke disposed of Northeast Louisiana, Iowa and Connecticut with little resistance leading up to the Midwest Regional title game against Big East member St. John's. Pacing the victory, Hurley earned MVP honors in the region with 20 points in the title game and a remarkable 6.75:1 assist-turnover ratio in the four NCAA games.



Up first in the Final Four was UNLV, a team with a 34-0 record that had rarely been challenged. The fight was on and Duke kept the pressure on the Runnin' Rebels. Finally, it came down to a little over two minutes to play and the Blue Devils down by a 76-71 count.

Hurley connected on a three-pointer when all seemed lost to make it 76-74 with 2:14 to play. Then Duke put on the defensive pressure and UNLV was forced into a shot clock violation. Next, Brian Davis took charge with a driving layup and a foul shot to give Duke a 77-76 lead.

After a Larry Johnson free throw tied the score, the ball landed in Laettner's hands on the offensive side and he was fouled with 12.7 seconds to play. He calmly converted the two charity tosses to give Duke a 79-77 lead which never changed.

Two nights later, in the most famed game of the college basketball season, Duke took the court against Kansas, which had defeated North Carolina in the semifinals.

The fatigued Blue Devils never faltered as Hurley and Grant Hill teamed up for a spectacular alley-oop dunk in the opening minutes to set the tone and Laettner proved steady with a record-setting 12-for-12 performance from the free throw line.

It was a crowning glory to the spectacular season as the Blue Devils brought home the title with a 72-65 victory over the Jayhawks. Laettner earned MVP honors and Hurley averaged 12 points and eight assists in the two games. Sophomore Bill McCaffrey added 16 points in the title game to also earn a slot on the All-Final Four team.

The season was complete, the dream a reality. Duke had won the national championship and along the way captured the ACC regular season crown, a record 16-0 home mark, its eighth straight NCAA appearance, a fourth straight Final Four berth and fifth in the last six years, and Krzyzewski was named the Kodak/NABC National Coach of the Year.

Date	Opponent		Rank		ank Site		Result		
N 14	Marquette		6	-	H1	W	87	74	
N 16	Boston College		6	-	H1	W	100	76	
N 21	Arkansas		6	2	N1	L	88	98	
N 23	Notre Dame		6	-	N1	W	85	77	
N 26	East Carolina		6	-	Н	W	125	82	
D 1	Charlotte		8	-	Н	W	111	94	
D 5	Georgetown		5	6	A1	L	74	79	
D 8	Michigan		5	-	Н	W	75	68	
D 19	Harvard		9	-	Α	W	103	61	
D 22	Oklahoma		9	11	Α	W	90	85	
D 29	Lehigh		8	-	Н	W	97	67	
J 2	Boston		8	-	Н	W	109	55	
J 5	Virginia		8	18	Α	L	64	81	
J 9	Georgia Tech		14	24	Н	W	98	57	
J 12	Maryland		14	-	Α	W	94	78	
J 14	Wake Forest		14	-	Н	W	89	67	
J 16	The Citadel		12	-	Α	W	83	50	
J 19	North Carolina		12	5	Н	W	74	60	
J 23	NC State		9	-	Α	L	89	95	
J 26	Clemson		9	-	Α	W	99	70	
J 30	Georgia Tech		7	23	Α	W	77	75	
F 2	Notre Dame		7	-	Α	W	90	77	
F 7	Virginia		6	11	Н	W	86	74	
F 9	Maryland		6	-	Н	W	101	81	
F 10	Louisiana State		6	19	Н	W	88	70	
F 13	Davidson		5	-	Н	W	74	39	
F 16	Wake Forest		5	-	Α	L	77	86	
F 20	NC State		7	-	Н	W	72	65	
F 24	Arizona 2	20T	7	9	Α	L	96	103	
F 27	Clemson		8	-	Н	W	79	62	
М 3	North Carolina		8	4	Α	W	83	77	
М 9	NC State		6	-	N2	W	93	72	
M 10	North Carolina		6	7	N2	L	74	96	
M 14	Louisiana-Monroe		6	-	N3	W	102	73	
M 16	lowa		6	-	N3	W	85	70	
M 22	Connecticut		6	-	N4	W	81	67	
M 24	St. John's		6	20	N4	W	78	61	
M 30	UNLV		6	1	N5	W	79	77	
A 1	Kansas		6	12	N5	W	72	65	
H1 - Pres	season NIT, Cameron Indoor St	adium,	Durl	ham, N.	.C.				

N1 - Preseason NIT, Madison Square Garden, New York, N.Y.

A1 - ACC/Big East Challenge, Capital Centre, Landover, Md.

N2 - ACC Tournament, Charlotte Coliseum, Charlotte, N.C.

N3 - NCAA Tournament, Metrodome, Minneapolis, Minn. N4 - NCAA Tournament, Pontiac Silverdome, Pontiac, Mich.

N5 - NCAA Final Four, RCA Dome, Indianapolis, Ind.

HONORS & AWARDS

GRANT HILL

- First Team Freshman All-America (Basketball Times)
- Third Team Freshman All-America (Basketball Weekly)
- · ACC All-Freshman
- · ACC All-Tournament (second team)

THOMAS HILL

- · Third Team All-ACC
- · All-Region (Basketball Times)
- NCAA Midwest Region All-Tournament Team

BOBBY HURLEY

- · Honorable Mention All-America (AP)
- Third Team All-ACC
- All-Region (Basketball Times)
- NCAA All-Final Four Team
- NCAA Midwest Region MVP
- NCAA Midwest Region All-Tournament Team

GREG KOUBEK

ACC All-Tournament (second team)

CHRISTIAN LAETTNER

- First Team All-America (Basketball Times, Wooden)
- Second Team All-America (AP, UPI, NABC, USBWA)
- NCAA Final Four MVP
- NCAA All-Final Four Team
- NCAA Midwest Region All-Tournament Team
- First Team All-ACC
- ACC All-Tournament (first team)
- USBWA District Player of the Year
- USBWA First Team All-District

BILL MCCAFFREY

· NCAA All-Final Four Team

MIKE KRZYZEWSKI

· National Coach of the Year (NABC)

RECORD: 32-7; H	10ME: 16	-0; AWAY	: 8-5; NEUTRA	L: 8-2
Player	G	MP	FG-FGA	Pct

Player	G	MP	FG-FGA	PCT	FIFFIA	PCT	Red-Avg	טע-זץ	AST	10	R2	31	Pts-Avg
*Laettner	39	1,178	271-471	.575	211-263	.802	340-8.7	111-1	76	121	44	75	771-19.8
McCaffrey	38	941	167-347	.481	84-101	.832	69-1.8	50-0	71	67	4	34	442-11.6
*T. Hill	39	908	164-297	.552	101-136	.743	142-3.6	67-1	51	55	15	59	450-11.5
*Hurley	39	1,353	141-333	.423	83-114	.728	93-2.4	100-4	289	151	3	51	441-11.3
*G. Hill	36	887	160-310	.516	81-133	.609	183-5.1	79-1	79	74	30	51	402-11.2
Davis	39	902	104-228	.456	89-122	.730	158-4.1	83-2	63	60	8	39	298-7.6
*Koubek	38	600	77-177	.435	39-48	.813	110-2.9	67-2	33	29	3	21	225-5.9
Lang	36	426	57-94	.606	40-76	.526	92-2.6	55-1	7	25	28	14	154-4.3
Palmer	38	407	51-79	.646	33-40	.825	77-2.0	69-1	10	28	19	11	135-3.6
Clark	23	104	13-29	.448	20-32	.625	17-0.7	15-0	8	25	2	5	48-2.1
Ast	17	51	12-18	.667	3-4	.750	10-0.6	7-0	0	6	3	0	28-1.6
Buckley	19	93	10-18	.556	7-20	.350	20-1.1	12-0	2	4	1	2	27-1.4
Team	-	-	-	-	-	-	103-2.6	-	-	-	-	-	-
Duke	39	7,850	1,227-2,401	.511	791-1,089	.726	1,414-36.3	715-13	689	645	160	362	3,421-87.7
Opps	39	7,850	1,087-2,445	.445	525-792	.663	1,327-34.0	865-na	528	779	111	299	2,864-73.4
TI D : 1	F: 110	1 /47/	450 202) !! !	/7/ 100	40.4) 1/ 1	1 (22 7	(401) 14 0 1	(04.70	2 421	T 11111 (0	1 50 40	45 1	11 (10 50

• Three-Point Field Goals (176-459, .383): Hurley (76-188, .404); Koubek (32-76, .421); McCaffrey (24-70, .343); T. Hill (21-52, .404); Laettner (18-53, .340); Clark (2-9, .222); G. Hill (1-2, .500); Ast (1-4, .250); Davis (1-5, .200). Dunks (112): G. Hill 33; T. Hill 26; Laettner 21; Davis 19; Lang 8; Palmer 6. Charges Taken (71): Davis 16; Palmer 14; Hurley 12; T. Hill 10; Laettner 5; Lang 5; McCaffrey 4; G. Hill 2; Koubek 2; Buckley 1.

1992 NCAA Champions

The 1991-1992 Duke men's basketball season preview began this way: "When four starters return to any college basketball team there is always cause for celebration. When the four starters return from a team that captured the national championship the year before, the possibilities seem endless."

With a roster that included ACC Athlete of the Year Christian Laettner, All-ACC guards Bobby Hurley and Thomas Hill, sophomore Grant Hill and four additional returning letterwinners, the Blue Devils were poised to defend their title

On December 14, Duke faced future NCAA championship opponent Michigan in Ann Arbor. The Blue Devils were 6-0 heading into the night, having swept four of the five previous teams by at least a 25-point margin. After leading by as mans 17 points early in the second half, Duke came back from a two-point deficit when Hurley scored five points in the last two minutes of play to secure an 88-85 victory.

The ACC season started strong, with solid victories over Virginia, Florida State, Maryland, Georgia Tech and N.C. State.

On February 1, 1992, Duke celebrated its 500th win in Cameron Indoor Stadium with a 100-71 blowout against Notre Dame.

The first real challenge of the ACC season came against perennial rival North Carolina on its home court in Chapel Hill. Hurley broke his foot midway through the first half, but played anyway as the ninth-ranked Tar Heels posted a 75-73 upset victory over top-ranked Duke.

As tournament time approached, Duke had only suffered two losses: one to North Carolina and a second against Wake Forest in late February.

Laettner and Brian Davis had won just about every prize imaginable in their four-year Duke careers except one, the ACC championship. Duke recorded wins over Maryland and Georgia Tech to reach the finals. The Blue Devils registered a crushing 94-74 defeat of North Carolina in the 1992 ACC final that brought redemption after the previous year's 22-point loss to UNC in the same game. Laettner left nothing to chance with 25 points, 10 rebounds and seven steals. Five others hit double-figures, including Grant Hill who hit all eight of his shots and added seven assists.

With eight straight trips to NCAAs, Final Four berths every year but one since 1986, and the 1991 title securely under its belt, the 1992 Duke squad was looking to make history when it opened the tournament on March 19.

Duke, the top-seed in the East Regional, posted wins over Campbell, Iowa and Seton Hall to reach the Elite Eight.

The Blue Devils' Elite Eight matchup against Kentucky on March 28, 1992, saw two of the most famed programs in basketball history take aim at each other. Kentucky did everything possible to dethrone the champions and appeared to have Duke right where it wanted it with 2.1 seconds to play in overtime after Sean Woods drove by Hurley and banked in a one-handed shot over Laettner for a one-point lead.

Duke

36 7,250

1,108-2,069



Then, in a season equally filled with magical moments and overwhelming adversity, a miracle took place. Grant Hill flung the undefended inbounds pass to Laettner who leaped to catch the ball over John Pelphrey and Deron Feldhaus. Time seemed to stand still as Laettner faked to his right, turned to his left and lofted an 18-footer that found nothing but net as time expired. The Spectrum crowd erupted as the Duke players jumped on Laettner to celebrate another trip to the Final Four and a 104-103 victory over Kentucky.

Up next was Indiana, an intriguing matchup between the two winningest programs in NCAA Tournament history. The beginning of the second half, which began with Duke trailing by five points, 42-37, turned into one of Duke's finest moments of the season. The Blue Devils reeled off Is straight points and then made it a 21-3 surge to open the first 10 minutes of the frame to make the score 58-45 in favor of Duke. Free throws by Antonio Lang and Cherokee Parks closed out the 81-78 victory as the Blue Devils headed to the NCAA championship game for the third consecutive season.

The billing Michigan and Duke had entering the Metrodome on April 6th to decide the national champion read: "The Fab Five meets The Victory Tour."

Grant Hill made his first start since February when he was inserted for an injured Davis, scoring 18 points and grabbing 10 rebounds as Duke stumbled out of the blocks but hung tough in trailing by just one at the half, 31-30. The Blue Devils turned up the defensive pressure in the second frame, forcing Michigan into 29 percent shooting from the field and just 20 second-half points.

With 13.5 seconds remaining and a comfortable 20-point cushion, Coach K gave his starters one last curtain call to an incredible season-long journey. A roar echoed through the dome as players exchanged high-fives and hugs to start the celebration of the 71-51 victory.

Date	Opponent	F	Rank	Site	Re.	sult	
N 25	East Carolina	1	-	Н	W	103	75
N 30	Harvard	1	-	Н	W	118	65
D 5	St. John's	1	7	N1	W	91	81
D 7	Canisius	1	-	A1	W	96	60
D 14	Michigan 1	OT 1	18	Α	W	88	85
D 30	William & Mary	1	-	Н	W	97	61
J 2	Virginia	1	-	Α	W	68	62
J 6	Florida State	1	-	Н	W	86	70
J 8	Maryland	1	-	Α	W	83	66
J 11	Georgia Tech	1	14	Н	W	97	84
J 15	NC State	1	-	Н	W	110	75
J 18	Charlotte	1	18	Н	W	104	82
J 21	Boston	1	-	Α	W	95	85
J 25	Wake Forest	1	-	Н	W	84	68
J 27	Clemson	1	-	Н	W	112	73
J 30	Florida State	1	23	Α	W	75	62
F 1	Notre Dame	1	-	Н	W	100	71
F 5	North Carolina	1	9	Α	L	73	75
F 8	Louisiana State	1	22	Α	W	77	67
F 12	Georgia Tech	1	-	Α	W	71	62
F 16	NC State	1	-	Α	W	71	63
F 20	Maryland	1	-	Н	W	91	89
F 23	Wake Forest	1	-	Α	L	68	72
F 26	Virginia	1	-	Н	W	76	67
M 1	UCLA	1	4	Α	W	75	65
M 4	Clemson	1	-	Α	W	98	97
M 8	North Carolina	1	16	Н	W	89	77
M 13	Maryland	1	-	N2	W	94	87
M 14	Georgia Tech	1	-	N2	W	89	76
M 15	North Carolina	1	20	N2	W	94	74
M 19	Campbell	1	-	N3	W	82	56
M 21	lowa	1	-	N3	W	75	62
M 26	Seton Hall	1	19	N4	W	81	69
M 28	Kentucky 1	OT 1	6	N4	W	104	103
A 4	Indiana	1	5	N5	W	81	78
/							

N1 - ACC/Big East Challenge, Greensboro Coliseum, Greensboro, N.C.

A1 - Memorial Auditorium, Buffalo, N.Y.

N2 - ACC Tournament, Charlotte Coliseum, Charlotte, N.C.

N3 - NCAA Tournament, Greensboro Col., Greensboro, N.C.

N4 - NCAA Tournament, The Spectrum, Philadelphia, Pa. N5 - NCAA Final Four - Metrodome, Minneapolis, Minn.

HONORS & AWARDS

1991-92 RESULTS

BRIAN DAVIS

ACC All-Tournament (first team)

GRANT HILL

· Second Team All-America (UPI)

Honorable Mention All-America (AP)

NCAA All-Final Four Team

Second Team All-ACC

ACC All-Tournament (second team)

THOMAS HILL

• Third Team All-ACC

BOBBY HURLEY

- National Player of the Year finalist (Wooden, Eastman)
- First Team All-America (NABC, Wooden)
- · Second Team All-America (Basketball Times)
- Third Team All-America (AP, UPI, Basketball Weekly)
- NCAA Final Four MVP
- NCAA East Region All-Tournament Team
- Second Team All-ACC
- · ACC All-Tournament (first team)
- USBWA First Team All-District

CHRISTIAN LAETTNER

- · National Player of the Year (unanimous)
- First Team All-America (unanimous)
- · All-Final Four Team
- East Region MVP
- · ACC Player of the Year
- First Team All-ACC
- ACC Tournament MVP
 ACC All-Tournament (first team)
- USBWA District Player of the Year

MIKF KR7Y7FWSKI

- · National Coach of the Year (Sporting News, Naismith)
- USBWA District Coach of the Year

RECORD: 34-2;	HOME: 1	3-0; AWAY	/: 11-2; NEUTR	AL: 10-0									
Player	G	MP	FG-FGA	Pct	FT-FTA	Pct	Reb-Avg	PF-DQ	Ast	TO	BS	St	Pts-Avg
*Laettner	35	1,128	254-442	.575	189-232	.815	275-7.9	90-1	69	116	32	74	751-21.5
*T. Hill	36	1,102	196-367	.534	96-125	.768	121-3.4	75-1	54	50	16	60	525-14.6
*G. Hill	33	1,000	182-298	.611	99-135	.733	187-5.7	91-2	134	80	27	39	463-14.0
*Hurley	31	1,043	123-284	.433	105-133	.789	62-2.0	64-1	237	109	1	35	410-13.2
*Davis	36	1111	140-291	.481	114-154	.740	163-4.5	82-4	69	53	9	42	402-11.2
Lang	34	763	77-137	.562	65-99	.657	139-4.1	87-1	23	43	10	20	219-6.4
Parks	34	435	60-105	.571	50-69	.725	81-2.4	57-0	13	30	35	5	170-5.0
Clark	34	268	33-61	.541	21-27	.778	27-0.8	26-0	22	21	4	7	99-2.9
Meek	25	143	22-38	.579	18-36	.500	30-1.2	18-1	5	6	5	3	62-2.5
Blakeney	29	175	13-23	.565	13-20	.650	24-0.8	10-0	17	17	0	7	40-1.4
Ast	14	44	5-12	.417	6-9	.667	14-1.0	6-0	2	4	1	1	16-1.1
Burt	19	38	3-11	.273	4-4	1.000	2-0.1	3-0	8	4	1	1	10-0.5
Team	-	-	-	-	-	-	105-2.9	-	-	-	-	-	-

 Opps
 36
 7,250
 1,033-2,213
 .467
 379-583
 .650
 1,129-31.4
 837-na
 557
 639
 115
 232
 2,615-72.6

 • Three-Point Field Goals (171-394, .434): Hurley (59-140, .421); Laettner (54-97, .557); T. Hill (37-91, .407); Clark (12-18, .667); Davis (8-39, .205); Blakeney (1-4, .250); G. Hill (0-1, .000); Ast (0-4, .000). Dunks (146): G. Hill 48; T. Hill 25; Laettner 21; Davis 18; Lang 16; Parks 12; Clark 4; Meek 2.

 Charges Taken (48): Davis 9; Laettner 8; Lang 7; G. Hill 7; T. Hill 6; Hurley 5; Clark 2; Meek 2; Parks 2.

.748

1.229-34.1

609-11

780-1,043

533

294 3.167-88.0

2000-01 RESULTS

2001 NCAA Champions

The story of the 2001 championship season began in the spring and summer of 1999. After losing in the 1999 NCAA Final. Duke lost four of its superstars to the NBA, which seemingly depleted the team. But after a successful 2000 campaign, which saw the Blue Devils win the ACC Championship, the team returned in the fall ready to go all the way.

The Blue Devils started off the season hot by winning the Preseason NIT. In the process, Coach K picked up his 500th win at Duke by knocking off Villanova at home. After that game, the Cameron Indoor Stadium floor was officially renamed Coach K Court. Throughout November and December the team continued to roll. The three-point shot proved to be extremely valuable as on any given possession guards Jason Williams and Chris Duhon, or forwards Shane Battier, Mike Dunleavy, and Nate James, could knock down long range jumpers.

In the last game before Christmas break, Duke lined up against Stanford. After leading the whole game, however, the Blue Devils missed free throws in the final seconds. Stanford came down and banked in the winning shot.

After the break, Duke rattled off nine straight wins, including victories over four ranked teams. In that stretch was one of the great games in Duke history. Playing against Maryland at College Park, the Blue Devils found themselves down 89-77 with 1:05 to go in the game. However, James and Williams outscored Maryland 13-1 to send the game to overtime. In the extra session, Battier took over, scoring Duke's last six points and blocking a game-tying shot at the

Duke lost its first ACC game of the year against North Carolina, but rebounded and rolled over the next three ACC opponents before losing at the buzzer in Virginia.

Duke's victory over Georgia Tech on Feb. 21 featured the retirement of Battier's #31 jersey. The next game at Wake Forest was special as well, as Duhon came back from an injury in the first half to knock down the game winning shot at the buzzer.

Duke's final home game saw a Maryland team looking for a settling of scores after the Blue Devils' last-minute antics in College Park. Duke led 60-51 with 15:30 left in the second half. but with just under 10 minutes remaining, Carlos Boozer fractured his right foot and Duke watched as Maryland posted a 91-80 win on senior day.

In the season finale in Chapel Hill, the Blue Devils came out firing as their new offense surprised UNC. With Duhon and sophomore Casey Sanders now starting, the Devils ran North Carolina into the ground, 95-85.

FG-FGA

285-603

251-533

160-265

184-388

161-326

92-217

13-27

7-23

28-60

17-29

9-17

6-18

2-5

2-12

0-7

1,217-2,530

1,028-2,471

RECORD: 35-4: HOME: 13-2: AWAY: 8-1: NEUTRAL: 14-1

1.363

1,085

79

54

373 35

130

32

17

83

35

39 7.825

39 7,825

G MP

39 1,240

39

32 820

39 1137

39 1.085

39

6

30 253

21

22

23

13

Player

*Battier

*Boozer

*James

Duhon

Sweet

Horvath

Sanders

Christen

Simpson

Borman

Buckner

Caldbeck

Team

Love

*Dunleavy



In the ACC Tournament, Duke ran over NC State to set up a third meeting with Maryland. At the end of another intense game, James' tap-in at the buzzer gave Duke an 84-82 win. The Blue Devils headed to the finals to face North Carolina once again. In a repeat performance, Duke took a 50-30 halftime lead and ran away with a victory and the ACC Championship.

The NCAA Tournament campaign started out well as the Blue Devils easily rolled over Monmouth and topped a Missouri team coached by former Blue Devil star Quin Snyder.

As Duke moved onto the Sweet 16 in Philadelphia to play UCLA, the whole team was back in action. A recovered Boozer came in during the first half and helped spark a 12-0 run. In the second half, Williams scored 19 straight points for the Blue Devils to propel the team to a tough 76-63 victory.

Facing USC in the regional final game, Duhon's clutch three-point shooting in the second half proved to be the key as Duke moved on to the Final Four, beating the Trojans 79-

The stage was set in Minneapolis for Duke to battle the Terrapins for the fourth time in a little over two months. Duke trailed by as many as 22 points in the first half before shaking off an 11-point deficit at halftime to complete the biggest comeback in NCAA Tournament semifinal history. Duke took the lead with Williams' three-pointer, 73-72, with under seven minutes to go in the game, closing out the game 95-84 to advance to the title game.

Only one game remained. Inside the Metrodome on April 2. Duke took on fifth-ranked Arizona. The game was a back-and-forth affair throughout, with Duke riding the allaround play of Battier and three-point shooting of Dunleavy for an 82-72 victory.

Battier played all 40 minutes, scoring 18 points, grabbing 11 rebounds and handing out six assists. Dunleavy led Duke with 21 points, including a career-high five threepointers, while Boozer registered a double-double with 12 points and 12 rebounds.

With its 82-72 victory, Duke became the first No.1 ranked team to win the national championship since UCLA in 1995

St

78

82

62

6

BS

15 53

8

8 10

0

0

117

Pts-Avg

841-21.6

778-19.9

425-133

493-126

480-12.3

280-7.2

29-4.1

17-2.8

87-25

48-1.6

28-1.3

20-0.9

6-0.9

5-0.2

1-0.1

Ast T0

237 154

72 60 88

40 38 28 28

103 80

42

174 61

4 4

517 752

63

21 32

16

6

14

0 0 0

Date	Opponent .		R	Rank Site		Re.		
N 14	Princeton		2	-	Н	W	87	50
N 17	Villanova		2	-	Н	W	98	85
N 22	Texas		2	-	N1	W	95	69
N 24	Temple		2	-	N1	W	63	61
N 25	Army West Point		2	-	Н	W	91	48
N 28	Illinois		1	9	N2	W	78	77
D 2	Temple		1	17	Α	W	93	68
D 5	Davidson		1	-	Н	W	102	60
D 9	Michigan		1	-	Н	W	104	61
D 19	Portland		1	-	N3	W	97	64
D 21	Stanford		1	3	N4	L	83	84
D 30	North Carolina A&T		3	-	Н	W	108	73
J 4	Florida State		3	-	Α	W	99	72
J 7	Clemson		3	-	Н	W	115	74
J 10	NC State		2	-	Α	W	84	78
J 13	Virginia		2	10	Н	W	103	61
J 16	Boston College		2	25	Н	W	97	75
J 20	Georgia Tech		2	-	Α	W	98	77
J 24	Wake Forest		2	9	Н	W	85	62
J 27	Maryland	10T	2	8	Α	W	98	96
F 1	North Carolina		2	4	Н	L	83	85
F 4	Florida State		2	-	Н	W	100	58
F 7	Clemson		3	-	Α	W	81	64
F 11	NC State		3	-	Н	W	101	75
F 14	Virginia		3	12	Α	L	89	91
F 18	St. John's		3	-	A1	W	91	59
F 21	Georgia Tech		4	-	Н	W	98	54
F 24	Wake Forest		4	24	Α	W	82	80
F 27	Maryland		2	16	Н	L	80	91
M 4	North Carolina		2	4	Α	W	95	81
M 9	NC State		3	-	N5	W	76	61
M 10	Maryland		3	11	N5	W	84	82
M 11	North Carolina		3	6	N5	W	79	53
M 15	Monmouth		1	-	N6	W	95	52
M 17	Missouri		1	-	N6	W	94	81
M 22	UCLA		1	15	N7	W	76	63
M 24	Southern California		1	-	N7	W	79	69
M 31	Maryland		1	11	N8	W	95	84
A 2	Arizona		1	5	N8	W	82	72

N1 - Preseason NIT, Madison Square Garden, New York, N.Y.

N2 - ACC/Big Ten Challenge, Greensboro Coliseum, Greensboro, N.C.

N3 - Rose Garden, Portland, Ore.

N4 - The Coliseum in Oakland, Oakland, Calif. A1 - Madison Square Garden, New York, N.Y.

N5 - ACC Tournament, Georgia Dome, Atlanta, Ga.

N6 - NCAA Tournament, Greensboro Coliseum, Greensboro, N.C.

N7 - NCAA Tournament, Wachovia Center, Philadelphia, Pa. N8 - NCAA Final Four Metrodome Minneanolis Minn

HONORS & AWARDS SHANE BATTIER

Wooden Award winner

Naismith Award winner

National Player of the Year (consensus)

National Defensive Player of the Year

Verizon Academic All-America of the Year First Team All-America (unanimous)

NCAA Final Four MOP

NCAA East Region All-Tournament Team

ACC Co-Player of the Year

First Team All-ACC

ACC Tournament MVP

ACC All-Tournament Team

CHRIS DUHON

· ACC Rookie of the Year

MIKE DUNLEAVY

NCAA All-Final Four Team

ACC All-Tournament Team (first team)

NATE JAMES

Third Team All-ACC

ACC All-Tournament Team (second team)

ACC All-Defensive Team

JASON WILLIAMS

National Player of the Year (NABC)

First Team All-America (consensus)

NCAA All-Final Four Team

NCAA East Region MOP

NCAA East Region All-Tournament Team

First Team All-ACC

ACC All-Tournament Team (first team) MIKE KRZYZEWSKI

2001 Naismith Memorial Hall of Fame inductee Victor Award winner - National Coach of the Year

• Three-Point Field Goals (407-1057, .385): Williams (132-309, .427); Battier (124-296, .419); Dunleavy (57-153, .373); Duhon (44-122, .361); James (43-137, .314); Simpson (3-10, .300); Horvath (2-12, .167); Borman (1-3, .333); Sweet (1-5, .200); Love (0-1, .000); Buckner (0-3, .000); Caldbeck (0-6, .000). Dunks (130): Boozer 35; James 24; Williams 18; Battier 16; Dunleavy 13; Sanders 10; Christensen 6; Duhon 5; Love 3; Sweet 1. Charges Taken (58): Battier 26; Williams 9; Dunleavy 8; James 5; Boozer 3; Duhon 2; Sanders 2; Horvath 1; Love 1; Sweet 1. Forced Five-Second Calls (7): Duhon 4; Williams 2; Battier 1.

FT-FTA

139-211

152-191

105-146

68-98

115-144

52-80

2-6

1-1

31-60

14-32

10-17

5-8

1-1

1-4

1-3

697-1,002

487-701

.473

.471

604

474

494

.424

.481

.304

467

.586

.529

.333

400

.167

.000

.481

.416

Pct

659

.796

719

694

.799

.650

.333

1.000

517

.438

.588

.625

1.000

.250

.333

.696

.695

Reb-Avg

128-3.3

285-7.3

208-65

222-57

202-5.2

124-3.2

18-2.6

14-2.3

63-18

70-2.3

33-1.6

11-0.5

2-0.3

10-0.4

7-0.5

108-2.8

1,461-37.5

1,505-38.6 659-12

PF-DQ

87-0

80-3

91-2

81-1

78-0

65-0

6-0

7-0

72-2

62-3

21-1

2-0

1-0

5-0

1-0

848-na

2010 NCAA Champions

The story of the 2010 championship team is one of teamwork and consistent growth. Despite returning four starters from an ACC Championship team that won 30 games a year before, the Blue Devils were often overlooked and ignored as a title contender in 2010.

A group of seniors (Jon Scheyer, Lance Thomas & Brian Zoubek) that endured a 22-11 record as freshmen, along with junior standouts Kyle Singler and Nolan Smith, set out to do something special with a group that most considered good but not great.

The Blue Devils started strong with six straight wins, including a 68-59 victory over 13th-ranked Connecticut in the championship game of the NIT Season Tip-Off. Duke outrebounded the Huskies, 56-43, in the contest with Thomas and Zoubek each grabbing 11 boards.

Duke suffered its first setback of the year, despite 28 points from Singler, on Dec. 2 at Wisconsin. The 73-69 loss was Duke's first in the ACC/Big Ten Challenge.

The team won its next seven games, with six of the victories coming by 20+ points. Duke climbed to No. 5 in the AP poll and Scheyer established himself as an All-America candidate along the way. The senior guard netted a careerhigh 36 points on 7-of-9 shooting from three-point distance against Gardner-Webb and totaled 31 points in a win over Iowa State in Chicago.

Duke dropped an ACC contest at No. 20 Georgia Tech despite 25 points and six assists from Scheyer before returning home to post wins over Boston College and Wake

The skeptics reemerged following another road loss for the Blue Devils, this time at the hands of N.C. State. The Wolfpack shot 58.2 percent from the field in an 88-74 victory.

Duke's road woes changed in a primetime contest at Clemson with ESPN College GameDay on site. The Blue Devils avenged a 74-47 loss in 2009 at Littlejohn with a 60-47 win over the 17th-ranked Tigers. Smith paced the team with 22 points.

Duke hit a stumbling block again in Washington, D.C., against Georgetown with President Barack Obama and Vice President Joe Biden on hand. The Hoyas dismantled the Duke defense, shooting an opponent-record 71.7 percent from the field

Duke returned home to top 21st-ranked Georgia Tech and added road wins over Boston College and North Carolina. On Feb. 13, in his 1,000th career game at Duke, Mike Krzyzewski moved Zoubek into the starting lineup, and the senior center responded with 16 points and a career-best 17 rebounds against the Terrapins. He followed up with a 16-rebound effort two games later and suddenly Duke had an interior toughness to go with the NCAA's highest-scoring trio in Scheyer, Singler and Smith.



Duke entered March ranked fourth in the polls with a 25-4 record. On senior night at Maryland, it took a few unfortunate bounces and a clutch performance by Greivis Vasquez to snap the Blue Devils' four-game road win streak and an eightgame win streak overall.

The Blue Devils put everything together in their next game, an 82-50 dismantling of North Carolina. Scheyer, Singler and Smith combined for 65 points and Duke jumped out to a 53-26 halftime lead. The Tar Heels had 15 turnovers and made just 16 field goals in the contest.

In the ACC Tournament, Duke posted wins over Virginia and Miami to reach the championship game. Tournament MOP Singler went 14-of-16 from the foul line, and Schever hit a clutch three-point field goal in the final 30 seconds to secure a 65-61 victory over Georgia Tech and Duke's ninth ACC title in the last 12 years.

The Blue Devils grabbed a No. 1 seed in the NCAA Tournament for the 11th time in school history and advanced through Jacksonville by handily defeating Arkansas-Pine Bluff and California. Duke then posted a hard-fought, 70-57, win over Purdue as Singler netted 24 points and the Blue Devils posted a +21 rebound margin for the game. Left standing in the way of the program's first Final Four appearance since 2004 was Baylor. Duke trailed at the half but used timely three-point shooting and 23 offensive rebounds to claim a 78-71 victory. Smith scored a career-high 29 points in the win

Duke returned to Indianapolis, the site of its first NCAA title, to face West Virginia in the Final Four. The big three combined for 63 points as the Blue Devils shot 52.7 percent from the field in a 78-57 dismantling of the Mountaineers.

The title game pitted Duke against hometown Butler and its 25-game win streak. The seesaw battle came down to the final seconds with the outcoming hanging in the balance until a halfcourt shot caromed off the rim at the buzzer giving the Blue Devils a 61-59 victory and the program's fourth NCAA title. Singler, the Final Four MVP, led the way with 19 points, while Zoubek added 10 rebounds.

With the win in the title game, Krzyzewski's team completed its climb from good to very good to great.

Date	Opponent	F	Rank	Site	Res	sult	
N 13	UNC Greensboro	9	-	Н	W	96	62
N 16	Coastal Carolina	9	-	H1	W	74	49
N 17	Charlotte	9	-	H1	W	101	59
N 21	Radford	9	-	Н	W	104	67
N 25	Arizona State	7	-	N1	W	64	53
N 27	Connecticut	7	13	N1	W	68	59
D 2	Wisconsin	6	-	A1	L	69	73
D 5	St. John's	6	-	Н	W	80	71
D 15	Gardner-Webb	7	-	Н	W	113	68
D 19	Gonzaga	7	15	N2	W	76	41
D 29	Long Beach State	7	-	Н	W	84	63
D 31	Pennsylvania	7	-	Н	W	114	55
J 3	Clemson	7	21	Н	W	74	53
J 6	Iowa State	5	-	N3	W	86	65
J 9	Georgia Tech	5	20	Α	L	67	71
J 13	Boston College	8	-	Н	W	79	59
J 17	Wake Forest	8	-	Н	W	90	70
J 20	NC State	7	-	Α	L	74	88
J 23	Clemson	7	17	Α	W	60	47
J 27	Florida State	8	-	Н	W	70	56
J 30	Georgetown	8	7	Α	L	77	89
F 4	Georgia Tech	10	21	Н	W	86	67
F 6	Boston College	10	-	Α	W	66	63
F 10	North Carolina	8	-	Α	W	64	54
F 13	Maryland	8	-	Н	W	77	56
F 17	Miami	6	-	Α	W	81	74
F 21	Virginia Tech	6	-	Н	W	67	55
F 25	Tulsa	5	-	Н	W	70	52
F 28	Virginia	5	-	Α	W	67	49
М 3	Maryland	4	22	Α	L	72	79
M 6	North Carolina	4	-	Н	W	82	50
M 12	Virginia	4	-	N4	W	57	46
M 13	Miami	4	-	N4	W	77	74
M 14	Georgia Tech	4	-	N4	W	65	61
M 19	Arkansas-Pine Bluff	3	-	N5	W	73	44
M 21	California	3	-	N5	W	68	53
M 26	Purdue	3	10	N6	W	70	57
M 28	Baylor	3	19	N6	W	78	71
A 3	West Virginia	3	6	N7	W	78	57
A 5	Butler	3	11	N7	W	61	59
H1 - NIT	Season Tip-Off						

H1 - NIT Season Tip-Off

2009-10 RESULTS

N1 - NIT Season Tip-Off, Madison Square Garden, New York, N.Y.

A1 - ACC/Big Ten Challenge

N2 - Madison Square Garden, New York, N.Y.

N3 - United Center, Chicago, III.

N4 - ACC Tournament, Greensboro Coliseum, Greensboro, N.C.

N5 - NCAA Tournament, Veterans Memorial Arena, Jacksonville, Fla.

N6 - NCAA Tournament, Reliant Stadium, Houston, Texas N7 - NCAA Final Four, Lucas Oil Stadium, Indianapolis, Ind.

HONORS & AWARDS RYAN KELLY

· ACC All-Academic Team

JON SCHEYER

NCAA All-Final Four Team

NCAA South Region All-Tournament Team

Consensus Second Team All-America

ACC All-Tournament (first team)

First Team All-ACC (unanimous) NIT Season Tip-Off Most Outstanding Player

ACC Player of the Week (Nov. 30, Dec. 21. Feb. 15)

KYLE SINGLER

NCAA Final Four MOP

ACC Tournament MVP

First Team All-ACC

NOLAN SMITH

NCAA All-Final Four Team

NCAA Tournament South Region MOP

ACC All-Tournament (first team)

Second Team All-ACC

NIT Season Tip-Off all-tournament Team

ACC Player of the Week (Nov. 23)

LANCE THOMAS

ACC All-Defensive Team (media)

ACC All-Defensive Team (coaches)

BRIAN ZOUBEK

ACC All-Academic Team

RECORD: 35-5; HOME: 17-0; AWAY: 5-5; NEUTRAL: 13-0									
Player	G	MP	FG-FGA	Pct					
*Scheyer	40	1,470	212-531	.399					
****		4 40 4	000 550	***					

Player	G	MP	FG-FGA	Pct	FT-FTA	Pct	Reb-Avg	PF-DQ	Ast	TO	BS	St	Pts-Avg
*Scheyer	40	1,470	212-531	.399	194-221	.878	144-3.6	54-0	194	65	10	65	728-18.2
*Singler	40	1,436	228-550	.415	166-208	.798	280-7.0	86-1	96	79	32	41	707-17.7
*Smith	38	1,349	239-542	.441	122-159	.767	106-2.8	66-0	114	69	9	45	660-17.4
Zoubek	40	746	90-141	.638	43-78	.551	309-7.7	138-8	39	48	31	27	223-5.6
*Mi. Plumlee	40	654	83-148	.561	39-59	.661	197-4.9	103-3	12	43	26	20	206-5.2
*Thomas	40	1,013	68-155	.439	55-74	.743	194-4.9	121-4	36	61	8	24	191-4.8
Dawkins	38	477	54-136	.397	25-34	.735	43-1.1	36-1	13	15	2	11	169-4.4
Ma. Plumlee	34	480	49-106	.462	25-46	.543	105-3.1	73-1	30	32	30	18	125-3.7
Czyz	6	61	7-12	.583	0-0	.000	12-2.0	4-0	5	3	0	2	15-2.5
Kelly	35	227	16-45	.356	4-6	.667	38-1.1	34-0	13	8	14	8	41-1.2
Davidson	21	55	1-5	.200	6-10	.600	5-0.2	6-0	3	3	0	1	9-0.4
Johnson	14	24	1-3	.333	3-4	.750	3-0.2	0-0	0	0	0	2	5-0.4
Peters	7	8	0-0	.000	0-0	.000	1-0.1	0-0	0	1	0	0	0-0.0
Zafirovski	0	0	0-0	.000	0-0	.000	0-0.0	0-0	0	0	0	0	0-0.0
Team	-	-	-	-	-	-	123-3.2	-	-	12	-	-	-
Duke	40	8,000	1,048-2,374	.441	682-899	.759	1,560-39.0	721-18	555	439	162	264	3,079-77.0
Opps	40	8,000	883-2,202	.401	515-749	.688	1,310-32.8	781-17	432	566	155	210	2,439-61.0

• Three-Point Field Goals (301-782, .385): Scheyer (110-287, .383), Singler (85-213, .399), Smith (60-153, .392), Dawkins (36-95, .379), Kelly (5-19, .263), Ma. Plumlee (2-8, .250), Mi. Plumlee (1-1, 1.000), Davidson (1-2, .500), Czyz (1-4, .250), Dunks (86): Mi. Plumlee 33, Ma. Plumlee 24, Smith 9, Thomas 7, Singler 4, Czyz 3, Kelly 2, Zoubek 2, Dawkins 2. Charges Taken (54): Thomas 16, Zoubek 16, Singler 7, Scheyer 6, Kelly 4, Smith 4, Mi. Plumlee 1. Forced Five-Second Calls (3): Smith 2, TEAM 1.

2015 NCAA Champions

The 2014-15 campaign served as a redemptive year for the Blue Devils. After an early exit from the NCAA Tournament the previous season, Duke welcomed an impressive foursome of freshmen (Grayson Allen, Tyus Jones, Jahlil Okafor and Justise Winslow) to Durham to help bolster a lineup that included senior leader Quinn Cook. The Blue Devils showcased unparalleled maturity and focus that was evident from the outset

Duke opened the season with victories in its first 14 games, including 10-point wins over No. 19 Michigan State (81-71) and No. 2 Wisconsin (80-70). In both matchups, fans saw their first glimpse of a reoccurring theme throughout the year - Tyus Jones performing when the pressure was greatest. He helped put the game out of reach in Duke's games against the Spartans and Badgers, scoring 17 secondhalf points against Michigan State and netting a team-high 22 points on 7-of-11 shooting versus Wisconsin.

Duke suffered its initial two setbacks of the season against NC State and Miami. The first of Duke's four losses took place in Raleigh, N.C., where the Blue Devils were unable to defend the perimeter against a locked-in Wolfpack squad, surrendering 10 three-point field goals en route to an 87-75 loss. After returning home to Cameron, Duke looked to right the ship against Miami, but the Hurricanes had other plans as the Blue Devils' 41-game home court win streak came to an end with an 87-75 defeat. Duke's perimeter defense once again struggled, as Miami connected on 10-of-20 three-point attempts.

In a significant defensive shift, the Blue Devils transitioned to a zone defense against No. 6 Louisville, holding the Cardinals to just 18-of-61 shooting, the lowest field goal percentage by a Duke opponent all season. Offensively, Duke relied on team captain Amile Jefferson, who netted a career-high 19 points on 6-of-7 shooting.

Duke returned to Durham and downed Pittsburgh, 79-65, bringing head coach Mike Krzyzewski's all-time career wins total within one victory of 1,000. A win against St. John's in one of the most historic arenas in basketball, Madison Square Garden, would clinch the achievement for Krzyzewski.

Duke trailed at the break against St. John's, but a second-half push, fueled by 13 points from Tyus Jones, helped give the Blue Devils a 77-68 win and Krzyzewski his 1,000th victory.

The young Duke team once again bounced back from a loss at No. 8 Notre Dame with a road win against a top-10 opponent. While competing on College GameDay, the Blue Devils dropped No. 2 Virginia, 69-63, thanks to timely three-point shooting and a combination of man-to-man and zone defense. Five three-point field goals over the final five minutes gave Duke its third road win over a top-10 opponent, the first time in program history such a feat was achieved. Duke concluded the regular season on an 11-game winning streak. During the stretch, Duke shot 81.0 percent to rout 10th-ranked Notre Dame at home by 30 points, tying for the best first-half shooting performance in program history. Matt Jones hit 5-of-7 field goal attempts to net 15 of his 17 points in the first half.



Duke produced a thrilling two-point overtime victory over No. 15 North Carolina in its following home game, as Tyus Jones scored the final nine points in regulation to force overtime against the Tar Heels. He joined Cook in scoring a game-high 22 points, while shooting a combined 57.1 percent from beyond the arc in the process.

The Blue Devils would conclude regular-season ACC play with a 15-3 mark after defeating North Carolina, 84-77. in the Dean Dome. Tyus Jones put together a well-rounded game, scoring 24 points, six rebounds and seven assists en route to becoming the first Duke freshman in program history to register at least 20 points, five rebounds and five assists in his first two games against the Tar Heels.

Duke went into the ACC Tournament ranked No. 2 nationally and on an 11-game win streak, which was extended to 12 games after the Blue Devils defeated NC State, 77-53. Notre Dame defeated Duke, 74-64, in the ACC Tournament semifinals

Duke garnered its 13th No. 1 seed in the NCAA Tournament, After advancing through the second and third rounds with wins over Robert Morris and San Diego State in Charlotte, the Blue Devils traveled to Houston, where they outlasted Utah in a low-scoring affair and defeated Gonzaga to earn their 16th appearance in the Final Four.

An early onslaught from 23rd-ranked Michigan State set Duke behind by eight points before the first media timeout, but the Blue Devils went on a 23-6 run of their own in a Final Four matchup. Winslow's team-high 19 points helped bypass the Spartans, 81-61, in Indianapolis, Ind., the site of Duke's 1991 and 2010 national titles.

In the national championship game, Duke faced No. 3 Wisconsin. Tyus Jones garnered Final Four Most Outstanding Player honors, the first freshman ever to earn the honor. after scoring a game-high 23 points. He was joined by fellow freshmen Allen (16), Okafor (10) and Winslow (11) in scoring 60 of the team's 68 total points, the most by a group of freshmen in a national championship game.

To the last	
Last Control	
SALES OF E	
	THE NEW YORK
<u> </u>	
- 3	200

2014 15	RESULTS	
2014-13	KESULIS	

Date	Opponent		F	Rank	Site	Res	sult	
N 14	Presbyterian		4	-	H1	W	113	44
N 15	Fairfield		4	-	H1	W	109	59
N 18	Michigan State		4	19	N1	W	81	71
N 21	Temple		4	-	N2	W	74	54
N 22	Stanford		4	-	N2	W	70	59
N 26	Furman		4	-	Н	W	93	54
N 30	Army West Point		4	-	Н	W	93	73
D 3	Wisconsin		4	2	A1	W	80	70
D 15	Elon		2	-	Н	W	75	62
D 18	Connecticut		2	-	N3	W	66	56
D 29	Toledo		2	-	Н	W	86	69
D 31	Wofford		2	-	Н	W	84	55
J 3	Boston College		2	-	Н	W	85	62
J 7	Wake Forest		2	-	Α	W	73	65
J 11	NC State		2	-	Α	L	75	87
J 13	Miami		4	-	Н	L	74	90
J 17	Louisville		4	6	Α	W	63	52
J 19	Pittsburgh		5	-	Н	W	79	65
J 25	St. John's		5	-	A2	W	77	68
J 28	Notre Dame		4	8	Α	L	73	77
J 31	Virginia		4	2	Α	W	69	63
F 4	Georgia Tech		4	-	Н	W	72	66
F 7	Notre Dame		4	10	Н	W	90	60
F 9	Florida State		4	-	Α	W	73	70
F 14	Syracuse		4	-	Α	W	80	72
F 18	North Carolina	10T	4	15	Н	W	92	90
F 21	Clemson		4	-	Α	W	78	56
F 25	Virginia Tech	10T	4	-	Α	W	91	86
F 28	Syracuse		4	-	Н	W	73	54
M 4	Wake Forest		3	-	Н	W	94	51
M 7	North Carolina		3	19	Α	W	84	77
M 12	NC State		2	-	N4	W	77	53
M 13	Notre Dame		2	11	N4	L	64	74
M 20	Robert Morris		4	-	N5	W	85	56
M 22	San Diego State		4	-	N5	W	68	49
M 27	Utah		4	19	N6	W	63	57
M 29	Gonzaga		4	7	N6	W	66	52
A 4	Michigan State		4	23	N7	W	81	61
A 6	Wisconsin		4	3	N7	W	68	63
H1 - Coa	aches vs. Cancer Classic							

N1 - Champions Classic, Bankers Life Fieldhouse, Indianapolis, Ind.

N2 - Coaches vs. Cancer Classic, Barclays Center, Brooklyn, N.Y.

A1 - ACC/Rig Ten Challenge

N3 - Izod Center, East Rutherford, N.J.

A2 - Madison Square Garden, New York, N.Y.

N4 - ACC Tournament, Greensboro Coliseum, Greensboro, N.C. N5 - NCAA Tournament, Time Warner Cable Arena, Charlotte, N.C.

N6 - NCAA Tournament, NRG Stadium, Houston, Texas

N7 - NCAA Final Four, Lucas Oil Stadium, Indianapolis, Ind.

HONORS & AWARDS GRAYSON ALLEN

NCAA Final Four All-Tournament Team

All-ACC Academic Team

QUINN COOK

Second Team All-ACC (unanimous)

USBWA All-District III Team

ACC Player of the Week (Feb. 16, Feb. 23)

Coaches vs. Cancer Tournament Most Valuable Player

MATT JONES

NCAA South Regional All-Tournament Team

TYUS JONES

NCAA Final Four All-Tournmanet Most Oustanding Player

NCAA Final Four All-Tournament Team

NCAA South Regional All-Tournament Most Outstanding Player

NCAA South Regional All-Tournament Team

Third Team All-ÁCC & All-ACC Freshman Team (unanimous)

All-ACC Academic Team

Wayman Tisdale National Freshman of the Week (Feb. 23) ACC Rookie of the Week (Dec. 8, Jan. 26, Feb. 23, March 8)

JAHLII OKAFOR

First Team All-America (unanimous)

Wayman Tisdale Freshman of the Year

ACC Player & Rookie of the Year

USBWA District III Player of the Year First Team All-ACC (unanimous)

All-ACC Tournament Team (second team)

ACC Player of the Week (Jan. 5)

ACC Rookie of the Week (Nov. 17, Nov. 24, Dec. 1, Dec. 22, Jan. 5, Jan. 12, Jan. 19, Feb. 2)

JUSTISE WINSLOW

NCAA Final Four All-Tournament Team

NCAA South Regional All-Tournament Team All-ACC Freshman Team (unanimous)

USBWA All-District III Team

Coaches vs. Cancer All-Tournament Team

ACC Rookie of the Week (Feb. 9)

RECORD: 35-4; HOME: 15-1; AWAY: 9-2; NEUTRAL: 11-1

Player	G	MP	FG-FGA	Pct	FT-FTA	Pct	Reb-Avg	PF-DQ	Ast	TO	BS	St	Pts-Avg
*Okafor	38	1,143	279-420	.664	99-194	.510	322-8.5	81-0	49	95	54	29	657-17.3
*Cook	39	1,396	199-439	.453	98-110	.891	131-3.4	76-0	103	47	1	39	598-15.3
*Winslow	39	1,135	173-356	.486	100-156	.641	252-6.5	108-5	82	71	34	52	492-12.6
*T. Jones	39	1,322	135-324	.417	144-162	.889	137-3.5	46-0	217	76	3	59	461-11.8
*Jefferson	39	831	94-149	.631	51-92	.554	226-5.8	76-0	33	41	26	22	239-6.1
M. Jones	39	847	84-205	.410	25-35	.714	91-2.3	66-0	39	29	3	37	234-6.0
Allen	35	322	45-106	.425	45-53	.849	35-1.0	42-2	14	15	5	10	153-4.4
Plumlee	39	375	32-42	.762	22-31	.710	92-2.4	58-0	12	14	22	8	87-2.2
Pagliuca	11	18	1-5	.200	0-0	.000	4-0.4	4-0	1	0	0	0	3-0.3
Kelly	10	12	0-1	.000	0-0	.000	0-0.0	0-0	2	0	0	0	0-0.0
Team	-	-	-	-	-	-	92-2.4	-	-	7	-	-	-
Duke	39	7,850	1,099-2,191	.502	610-873	.699	1,436-36.8	607-7	588	421	149	278	3,091-79.3
Onns	39	7850	962-2.281	.422	379-548	.692	1.227-31.5	741-0	452	481	121	216	2.502-64.2

• Three-Point Field Goals (283-732, .387): Cook (102-258, .385), T. Jones (47-124, .379), Winslow (46-110, .418), M. Jones (41-109, .376), Allen (18-52, .346), Plumlee (1-1, 1,000), Pagliuca (1-4, .250), **Dunks (124)**; Okafor 64, Winslow 24, Plumlee 18, Jefferson 10, Allen 5,

Charges Taken (30): T. Jones 11, Winslow 8, Jefferson 5, M. Jones 3. Forced Five-Second Calls (4): Cook 2, T. Jones 1, TEAM 1.

ACC	Tournament	Results
-----	------------	---------

ACC To 1954 SEED: #1	ur	nament R	lesults			
Quarterfinals	3/4	Raleigh, N.C.	Virginia ⁸	W	96-68	13 - Mayer
Semifinals	3/5	Raleigh, N.C.	NC State⁴	L	75-79	21 - Janicki
1955 SEED: #2	2/2	D 1 : 1 NO	0 11 0 11 7		00.7	10 1 1 1
Quarterfinals	3/3	Raleigh, N.C.	South Carolina ⁷	W	83-67	18 - Lakata
Semifinals Championship	3/4	Raleigh, N.C. Raleigh, N.C.	Virginia ⁶ NC State ¹	w	90-77 (ot) 77-87	34 - Mayer 19 - Belmont
Cildilibiolizilib	3/3	Raieigii, N.C.	INC State.		11-01	19 - Dellilolit
1956 SEED: #4						
Quarterfinals	3/1	Raleigh, N.C.	Maryland⁵	W	94-69	27 - Mayer
Semifinals	3/2	Raleigh, N.C.	NC State ¹		79-91	22 - Mayer
1957 SEED: #3						
Quarterfinals	3/7	Raleigh, N.C.	South Carolina ⁶	L	81-84	20 - Newcome
1958 SEED: #1						
Quarterfinals	3/6	Raleigh, N.C.	Wake Forest ⁸	W	51-44	12 - Harris
Semifinals	3/7	Raleigh, N.C.	Maryland ⁴	L	65-71 (ot)	21 - Allen
1959 SEED: #3	2/5	D 1 : 1 NO	W 1 E 14	147	70.71	20 11 1
Quarterfinals	3/5	Raleigh, N.C.	Wake Forest ⁶	W	78-71	28 - Hurt
Semifinals	3/6	Raleigh, N.C.	North Carolina ²	L	71-74	21 - Youngkin
1960 SEED: #4	LACC	СНУМБІОМ				
Quarterfinals	3/3	Raleigh, N.C.	South Carolina⁵	W	82-69	26 - Kistler
Semifinals	3/4	Raleigh, N.C.	North Carolina ¹	W	71-69	30 - Youngkin
Championship	3/5	Raleigh, N.C.	Wake Forest ²	W	63-59	22 - Kistler
cuampionsiiih	JJJ	naiciyii, N.C.	Maye I OLG21	VV	UJ J7	LL NISHEI
1961 SEED: #2						
Quarterfinals	3/2	Raleigh, N.C.	Virginia ⁷	W	89-54	22 - Heyman
Semifinals	3/3	Raleigh, N.C.	South Carolina ⁶	W	92-75	32 - Heyman
Championship	3/4	Raleigh, N.C.	Wake Forest ¹		81-96	26 - Heyman
, ,p						
1962 SEED: #2						
Quarterfinals	3/1	Raleigh, N.C.	Maryland ⁷	W	71-58	22 - Heyman
Semifinals	3/2	Raleigh, N.C.	Clemson ⁶	L	72-77	27 - Heyman
1963 SEED: #1	ACC C	CHAMPION				
Quarterfinals	2/28	Raleigh, N.C.	Virginia ⁸	W	89-70	29 - Mullins
Semifinals	3/1	Raleigh, N.C.	NC State⁵	W	82-65	25 - Mullins
Championship	3/2	Raleigh, N.C.	Wake Forest ²	W	68-57	24 - Heyman
1964 SEED: #1						
Quarterfinals	3/5	Raleigh, N.C.	NC State ⁸	W	75-44	21 - Buckley
Semifinals	3/6	Raleigh, N.C.	North Carolina ⁵	W	65-49	20 - Buckley
Championship	3/7	Raleigh, N.C.	Wake Forest ²	W	80-59	24 - Mullins
10/E CEED. #1						
1965 SEED: #1 Quarterfinals	3/4	Raleigh, N.C.	South Carolina ⁸	W	62-60	25 - Verga
Semifinals	3/5	Raleigh, N.C.	Wake Forest ⁵	W	101-81	25 - Vacendak
Championship	3/6	Raleigh, N.C.	NC State ²	L	85-91	25 - Verga
	5/0	naraign, mo.			33 71	25 verga
1966 SEED: #1	ACC C	CHAMPION				
Quarterfinals	3/3	Raleigh, N.C.	Wake Forest ⁸	W	103-73	29 - Verga
Semifinals	3/4	Raleigh, N.C.	North Carolina ⁴	W	21-20	6 - Vacendak
Championship	3/5	Raleigh, N.C.	NC State ²	W	71-66	18 - Vacendak
-						
1967 SEED: #2						
Quarterfinals	3/9	Greensboro, N.C.	Virginia ⁷	W	99-78	35 - Verga
Semifinals	3/10	Greensboro, N.C.	South Carolina ³	W	69-66	21 - Verga
Championship	3/11	Greensboro, N.C.	North Carolina ¹	L	73-83	20 - Verga
1968 SEED: #2						
Quarterfinals	3/7	Charlotte, N.C.	Clemson ⁷	W	43-40	13 - Lewis
Semifinals	3/8	Charlotte, N.C.	NC State ³	L	10-12	4 - Lewis
1969 SEED: #3	0.10	01 1 11 11 -	11		00.0:	24 1
Quarterfinals	3/6	Charlotte, N.C.	Virginia ⁶	W	99-86	24 - two players
Semifinals Championabin	3/7	Charlotte, N.C.	South Carolina ²	W	68-59	18 - Golden
Championship	3/8	Charlotte, N.C.	North Carolina ¹	L	74-85	19 - Denton
1970 SEED: #4						
Quarterfinals	3/5	Charlotto N.C	Wake Forest⁵	L	73-81	20 - Caundoro
waar tel IIIIdlS	3/3	Charlotte, N.C.	wake totest	L	13-01	29 - Saunders
1971 SEED: #3						
Quarterfinals	3/11	Greensboro, N.C.	NC State ⁶	L	61-68	16 - Denton
waai (Cl IIIIdl)	J/ 11	orcensuord, N.C.	NO SIBLE	L	01 00	וט טפוונטוו
1972 SEED: #4						
Quarterfinals	3/9	Greensboro, N.C.	NC State ⁵	W	73-60	16 - two players
Semifinals	3/10	Greensboro, N.C.	North Carolina ¹	L	48-63	13 - Melchionni
ocaminais	J/ 10	JI CC1135010, 14.6.	north carolina		70 03	io meterilorilli
1973 SEED: #4						
Quarterfinals	3/8	Greensboro, N.C.	Virginia⁵	L	55-59	14 - Melchionni
	., -		,			

1974 SEED: #7 Quarterfinals	3/7	Greensboro, N.C.	Maryland ²	L	66-85	17 - Armstrong
1975 SEED: #6						
Quarterfinals	3/6	Greensboro, N.C.	Clemson ³	L	76-78	16 - Hodge
976 SEED: #7	2/4	Landaura Md	Manufacid? (OT)		70.00	22
Quarterfinals	3/4	Landover, Md.	Maryland ² (OT)	L	78-80	33 - Armstrong
977 SEED: #6 Juarterfinals	3/3	Greensboro, N.C.	Clemson ³	L	74-82	23 - Spanarkel
978 SEED: #2	L ACC C	HAMPION				,
Quarterfinals	3/1	Greensboro, N.C.	Clemson ⁷	W	83-72	22 - Dennard
Semifinals	3/2	Greensboro, N.C.	Maryland ⁶	W	81-69	21 - Spanarkel
Championship	3/4	Greensboro, N.C.	Wake Forest⁵	W	85-77	25 - Gminski
979 SEED: #2						
Quarterfinals	3/1	Greensboro, N.C.	Wake Forest ⁷	W	58-56	20 - Spanarkel
Semifinals Championship	3/2	Greensboro, N.C. Greensboro, N.C.	NC State ⁶ North Carolina ¹	W L	62-59 63-71	18 - Spanarkel 19 - Gminski
,			North Carolina		03 11	17 OIIIII3KI
980 SEED: #6 Quarterfinals	2/28	Greensboro, N.C.	NC State ³	W	68-62	24 - Banks
Semifinals	2/29	Greensboro, N.C.	North Carolina ²	W	75-61	24 - Gminski
Championship	3/1	Greensboro, N.C.	Maryland ¹	W	73-72	21 - Banks
981 SEED: #5						
Quarterfinals	3/5	Landover, Md.	Maryland ⁴	L	53-56	17 - Banks
982 SEED: #6						
Quarterfinals	3/5	Greensboro, N.C.	Wake Forest ³	L	53-88	17 - Taylor
983 SEED: #7						
Quarterfinals	3/11	Atlanta, Ga.	Virginia ²	L	66-109	17 - Dawkins
984 SEED: #4						
Quarterfinals	3/9	Greensboro, N.C.	Georgia Tech⁵	W	67-63	20 - Alarie
Semifinals	3/10	Greensboro, N.C.	North Carolina ¹	W	77-75	21 - Alarie
Championship	3/11	Greensboro, N.C.	Maryland ²	L	62-74	22 - Dawkins
1985 SEED: #4 Quarterfinals	3/8	Atlanta Ca	Maryland5	W	86-73	27 - Dawkins
Semifinals	3/9	Atlanta, Ga. Atlanta, Ga.	Maryland ⁵ Georgia Tech ¹	L	64-75	21 - Dawkilis 21 - Bilas
			ocorgia icen		0+13	Li bilas
1 986 SEED: #1 Quarterfinals	ACC C 3/7	HAMPION Greensboro, N.C.	Wake Forest ⁸	W	68-60	22 - Alarie
Semifinals	3/8	Greensboro, N.C.	Virginia ⁵	W	75-70	24 - Dawkins
Championship	3/9	Greensboro, N.C.	Georgia Tech²	W	68-67	20 - Dawkins
987 SEED: #3						
Quarterfinals	3/6	Landover, Md.	NC State ⁶ (OT)	L	64-71	20 - Ferry
988 SEED: #3	ACC C	CHAMPION				
Quarterfinals	3/11	Greensboro, N.C.	Virginia ⁶	W	60-48	20 - Ferry
Semifinals	3/12	Greensboro, N.C.	NC State ²	W	73-71	16 - Brickey
Championship	3/13	Greensboro, N.C.	North Carolina ¹	W	65-61	19 - Ferry
1989 SEED: #2	0/10		W I 5 17		00.44	24 5
Quarterfinals Semifinals	3/10	Atlanta, Ga.	Wake Forest ⁷ Virginia ³	W	88-64	24 - Ferry
Championship	3/11 3/12	Atlanta, Ga. Atlanta, Ga.	North Carolina ⁴	L	69-58 74-77	23 - Ferry 16 - Henderson
990 SEED: #2						
Quarterfinals	3/9	Charlotte, N.C.	Maryland ⁷	W	104-84	24 - Henderson
Semifinals	3/10	Charlotte, N.C.	Georgia Tech³	L	72-83	29 - Laettner
1991 Seed: #1						
Semifinals	3/9	Charlotte, N.C.	NC State ⁴	W	93-72	18 - two players
Championship	3/10	Charlotte, N.C.	North Carolina ²	L	74-96	22 - Laettner
1992 SEED: #1 Quarterfinals	ACC C 3/13	HAMPION Charlotte, N.C.	Maryland ⁸	W	94-87	33 - Laettner
Semifinals	3/14	Charlotte, N.C.	Georgia Tech ⁴	W	89-76	17 - two players
Championship	3/15	Charlotte, N.C.	North Carolina ³	W	94-74	25 - Laettner
993 SEED: #3 Quarterfinals	3/12	Charlotte, N.C.	Georgia Tech ⁶	L	66-69	17 - Hurley
1994 SEED: #1						
	3/11	Charlotte, N.C.	Clemson ⁸	W	77-64	23 - Hill
Quarterfinals	J/ II	ondinotte, it.o.	OICHIJOH		11 01	
Semifinals	3/12	Charlotte, N.C.	Virginia ⁴	Ĺ	61-66	19 - Hill

MEDIA	UL	ITDE				
1995 SEED: #9	2/0	Croonahara N.C	NC Ctata8	w	02.70	10 Darka
First Round Quarterfinals	3/9 3/10	Greensboro, N.C. Greensboro, N.C.	NC State ⁸ Wake Forest ¹	W L	83-70 70-87	19 - Parks 18 - Meek
1996 SEED: #4 Quarterfinals	3/8	Greensboro, N.C.	Maryland ⁵	L	69-82	21 - Price
1997 SEED: #1						
Quarterfinals	3/7	Greensboro, N.C.	NC State ⁸	L	60-66	17 - Capel
1998 SEED: #1	0/5					
First Round Semifinals	3/5 3/7	Greensboro, N.C. Greensboro, N.C.	Virginia ⁹ Clemson ⁵	W	63-41 66-64	14 - McLeod 17 - McLeod
Championship	3/8	Greensboro, N.C.	North Carolina ²	L	68-83	24 - McLeod
1000 0550 114	100.0					
1999 SEED: #1 First Round	3/4	Charlotte, N.C.	Virginia ⁹	W	104-67	18 - Avery
Semifinals	3/6	Charlotte, N.C.	NC State ⁵	W	83-68	24 - Maggette
Championship	3/7	Charlotte, N.C.	North Carolina ³	W	96-73	29 - Avery
2000 SEED: #1	ACC (CHAMPION				
First Round	3/9	Charlotte, N.C.	Clemson ⁹	W	94-63	19 - Battier
Semifinals Championship	3/11 3/12	Charlotte, N.C. Charlotte, N.C.	Wake Forest ⁵ Maryland ²	W	82-73 81-68	18 - Battier 23 - Williams
Citallibiolizilib	3/12	Cildi lotte, N.C.	Mai yiailu-	VV	01-00	ZO - WIIIIdillo
2001 SEED: #2			NC Stato7	w	74-41	10 - Williams
Quarterfinals Semifinals	3/9 3/10	Atlanta, Ga. Atlanta, Ga.	NC State ⁷ Maryland ³	W	76-61 84-82	19 - Williams 20 - Battier
Championship	3/11	Atlanta, Ga.	North Carolina ¹	W	79-53	24 - Dunleavy
2002 CEED. #2	LACC	CHAMBION				
2002 SEED: #2 Quarterfinals	3/8	Charlotte, N.C.	North Carolina ⁷	W	60-48	20 - Williams
Semifinals	3/9	Charlotte, N.C.	Wake Forest ³	W	79-64	18 - Dunleavy
Championship	3/10	Charlotte, N.C.	NC State ⁴	W	91-61	26 - Boozer
2003 SEED: #3	ACC	CHAMPION				
Quarterfinals	3/14	Greensboro, N.C.	Virginia ⁶	W	83-76	32 - Ewing
Semifinals	3/15	Greensboro, N.C.	North Carolina ⁷	W	75-63	19 - Ewing
Championship	3/16	Greensboro, N.C.	NC State ⁴	W	84-77	30 - Redick
2004 SEED: #1						
Quarterfinals	3/12	Greensboro, N.C.	Virginia ⁸	W	84-74	27 - Williams
Semifinals Championship	3/13	Greensboro, N.C. Greensboro, N.C.	Georgia Tech ⁴ Maryland ⁶ (OT)	W L	85-71 87-95	20 - Williams 21 - Duhon
			mar france (01)		0.70	21 2411011
2005 SEED: #3 Quarterfinals	3/11	CHAMPION Washington, D.C.	Virginia ¹¹	W	76-64	16 - two players
Semifinals	3/12	Washington, D.C.	NC State ⁷	W	76-69	35 - Redick
Championship	3/13	Washington, D.C.	Georgia Tech⁵	W	69-64	26 - Redick
2006 SEED: #1	I ACC (CHAMPION				
Quarterfinals	3/10	Greensboro, N.C.	Miami ⁸	W	80-76	25 - Redick
Semifinals	3/11	Greensboro, N.C.	Wake Forest ¹²	W	78-66	20 - Redick
Championship	3/12	Greensboro, N.C.	Boston College ³	W	78-76	26 - Redick
2007 SEED: #7						
First Round	3/8	Tampa, Fla.	NC State ¹⁰	L	80-85 (ot)	18 - Paulus
2008 SEED: #2						
Quarterfinals	3/14	Charlotte, N.C.	Georgia Tech ⁷	W	82-70	18 - Scheyer
Semifinals	3/15	Charlotte, N.C.	Clemson ³	L	74-78	17 - Paulus
2009 SEED: #3						
Quarterfinals	3/13	Atlanta, Ga.	Boston College ⁶ Marvland ⁷	W	66-65	26 - Singler
Semifinals Finals	3/14 3/15	Atlanta, Ga. Atlanta, Ga.	Florida State ⁴	W	67-61 79-69	22 - Scheyer 29 - Scheyer
2010 SEED: #1 Quarterfinals	3/12	Greensboro, N.C.	Virginia ⁹	W	57-46	18 - Singler
Semifinals	3/13	Greensboro, N.C.	Miami ¹²	W	77-74	27 - Singler
Finals	3/14	Greensboro, N.C.	Georgia Tech ⁷	W	65-61	20 - Singler
2011 SEED: #2	ACC C	HAMPION				
Quarterfinals	3/11	Greensboro, N.C.	Maryland ⁷	W	87-71	29 - Singler
Semifinals	3/12	Greensboro, N.C.	Virginia Tech ⁶	W	77-63	27 - Smith
Finals	3/13	Greensboro, N.C.	North Carolina ¹	W	75-58	20 - Smith
2012 SEED: #2	0.1-					·
	3/9	Atlanta, Ga.	Virginia Tech ¹⁰	W	60-56	17 - Rivers
Quarterfinals Semifinals		Atlanta Ga	Florida Stato ³		59-67	1/ - UN/Arc
Semifinals	3/10	Atlanta, Ga.	Florida State ³	L	59-62	17 - Rivers
		Atlanta, Ga. Greensboro, N.C.	Florida State ³ Maryland ⁷	L	59-62 74-83	17 - Rivers 19 - Plumlee

2014 SEED: #3		
•	V 63-62	18 - Parker
Semifinals 3/15 Greensboro, N.C. NC State ⁷ V	V 75-67	20 - Parker
Finals 3/16 Greensboro, N.C. Virginia ¹ L	L 63-72	23 - Parker
2015 SEED: #2		
· · · · · · · · · · · · · · · · · · ·	V 77-53	15 - Cook
Semifinals 3/13 Greensboro, N.C. Notre Dame ³ L	L 64-74	28 - Okafor
2016 SEED: #5		
Second Round 3/9 Washington, D.C. NC State ¹² V	V 92-89	22 - two players
Quarterfinals 3/10 Washington, D.C. Notre Dame ⁴ L	L 79-84 (o	t) 27 - Allen
2017 SEED: #5 ACC CHAMPION		
Second Round 3/8 Brooklyn, N.Y. Clemson ¹² V	V 79-72	20 - three players
Quarterfinals 3/9 Brooklyn, N.Y. Louisville ⁴ V		25 - Tatum
Semifinals 3/10 Brooklyn, N.Y. North Carolina ¹ V		24 - Tatum
Finals 3/11 Brooklyn, N.Y. Notre Dame ³ V	V 75-69	19 - Tatum
2018 SEED: #2		
•	V 88-70	33 - Bagley
Semifinals 3/9 Brooklyn, N.Y. North Carolina ⁶ L		20 - Trent Jr.
Seminas 3/2 brooklyn, N.I. North Carolina L	L 0714	Zo Helit Si.
2019 SEED: #3 ACC CHAMPION		
Quarterfinals 3/14 Charlotte, N.C. Syracuse ⁶ V		29 - Williamson
Semifinals 3/15 Charlotte, N.C. North Carolina ² V		31 - Williamson
Finals 3/16 Charlotte, N.C. Florida State ⁴ V	V 73-63	21 - Williamson
2020 SEED: #4		
Quarterfinals 3/12 Greensboro, N.C. NC State ⁵		Canceled*
* The 2020 ACC Tournament was canceled after the second round due to the	e COVID-19 pa	ndemic
2021 SEED: #10		
	V 86-51	17 - Steward
	V 70-56	23 - Williams
Quarterfinals 3/11 Greensboro, N.C. Florida State ²		*
* Duke withdrew from the 2021 ACC Tournament due to COVID-19 protocols		

ACC TOURNAMENT COMPOSITE RECORDS

TEAM	WON	LOST	PCT	SEMIFINALS	FINALS	TITLES
Duke	105	45	.700	47	33	21
North Carolina	104	49	.678	52	35	18
Notre Dame	11	6	.647	3	2	1
NC State	73	57	.562	35	17	10
Miami	17	16	.515	3	1	1
Georgia Tech	28	37	.431	12	8	4
Florida State	20	28	.417	6	4	1
Wake Forest	44	64	.407	27	10	4
Virginia	43	63	.406	26	9	3
Pittsburgh	6	9	.400	1	0	0
Syracuse	4	6	.400	0	0	0
Boston College	10	16	.385	2	1	0
Virginia Tech	10	17	.370	3	0	0
Louisville	2	5	.286	0	0	0
Clemson	21	67	.239	14	2	0



On March 8-11, 2017, in Brooklyn, N.Y., Duke became the first team in league history to win four games in four days to capture the ACC Tournament championship.

ACC Tournament Records - Game

INDIVIDUAL		FREE THROWS ATTEMPTED		TEAM	
		1. Art Heyman vs. Maryland, 3/1/1962 (QF) Art Heyman vs. Clemson, 3/2/1962 (SF)	16 16		
POINTS		Kyle Singler vs. Georgia Tech, 3/14/2010 (F)	16 16	MOST POINTS SCORED	
1. Bob Verga vs. Virginia, 3/9/1967 (QF)	35	4. Jon Scheyer vs. Florida State, 3/15/2009 (F)	16 15	Duke vs. Maryland, 3/9/1990 (QF)	104
J.J. Redick vs. N.C. State, 3/12/2005 (SF)	35	5. Joe Belmont vs. Virginia, 3/4/1955 (SF)	14	vs. Virginia, 3/4/1999 (QF)	104
3. Ronnie Mayer vs. Virginia, 3/4/1955 (SF)	34	Joe Belmont vs. Maryland, 3/1/1956 (QF)	14	Opp by Virginia, 3/11/1983 (QF)	109
4. Tate Armstrong vs. Maryland, 3/4/1976 (QF) Christian Laettner vs. Maryland, 3/13/1992 (QF)	33 33	Gene Banks vs. N.C. State, 2/28/1980 (QF)	14	FEWEGT DOINTS COOPED	
Marvin Bagley III vs. Notre Dame, 3/8/2018 (QF)	33	8. Mike Gminski vs. North Carolina, 3/3/1979 (F)	13	FEWEST POINTS SCORED	10
mai viii bagiey iii vs. Notie baille, 5/0/2010 (di)		Christian Laettner vs. Maryland, 3/13/1992 (QF)	13	Duke vs. NC State, 3/8/1968 (SF) Opp by NC State, 3/8/1968 (SF)	10 12
FIELD GOALS MADE		Shelden Williams vs. Virginia, 3/12/2004 (QF)	13	opp by NC State, 3/0/1700 (31)	12
Marvin Bagley III vs. Notre Dame, 3/8/2018 (QF)	15	Nolan Smith vs. Virginia Tech, 3/13/2011 (SF)	13	LARGEST VICTORY MARGIN	
2. Bob Verga vs. Virginia, 3/9/1967 (QF)	14			Duke vs. Virginia, 3/4/1999 (QF)	[104-67] 37
3. Art Heyman vs. South Carolina, 3/3/1961 (QF)	13	FREE THROW PCT.		Opp by Virginia, 3/11/1983 (QF)	[66-109] 43
Jeff Mullins vs. Virginia, 2/28/1963 (QF)	13	1. Gene Banks vs. N.C. State, 2/28/1980 (QF)	[14-14] 1.000		
Bob Verga vs. Wake Forest, 3/3/1966 (SF)	13	Mike Gminski vs. N.C. State, 2/28/1980 (QF)	[12-12] 1.000	MOST FIELD GOALS MADE	
Tate Armstrong vs. Maryland, 3/4/1976 (SF)	13	J.J. Redick vs. Georgia Tech, 3/13/2005 (F) Luke Kennard vs. North Carolina, 3/10/2017 (SF)	[10-10] 1.000 [10-10] 1.000	Duke vs. Wake Forest, 3/3/1966 (QF)	44
Jahlil Okafor vs. Notre Dame, 3/13/2015 (SF)	13	5. Mike Gminski vs. Wake Forest, 3/4/1978 (F)	[11-12] .917	Opp by Virginia, 3/11/1983 (QF)	40
Zion Williamson vs. Syracuse, 3/14/2019 (QF)	13	Roshown McLeod vs. Clemson, 3/7/1998 (SF)	[11-12] .917		
Zion Williamson vs. North Carolina, 3/15/2019 (SF)	13	J.J. Redick vs. N.C. State, 3/16/2003 (F)	[11-12] .917	MOST FIELD GOAL ATTEMPTS	
FIELD COALS ATTEMPTED		Minimum 10 made free throws	[]	Duke vs. NC State, 3/5/1955 (F)	102
FIELD GOALS ATTEMPTED	20	initial to made the thresh		Opp by Virginia, 3/4/1954 (QF)	91
1. Art Heyman vs. South Carolina, 3/3/1961 (SF) 2. Art Heyman vs. Clemson, 3/2/1962 (SF)	30 27	REBOUNDS			
		1. Art Heyman vs. Clemson, 3/2/1962 (SF)	20	HIGHEST FIELD GOAL PCT.	
Tate Armstrong vs. Maryland, 3/4/1976 (SF) 4. Ronnie Mayer vs. N.C. State, 3/5/1955 (F)	27 25	2. Carroll Youngkin vs. South Carolina, 3/3/1961 (SF)	19	Duke vs. North Carolina, 2/29/1980 (SF)	[33-46] .717
5. Jeff Mullins vs. Virginia, 2/28/1963 (QF)	24	Jay Buckley vs. Virginia, 2/28/1963 (QF)	19	Opp by NC State, 3/8/2007 (QF)	[31-41] .608
Jabari Parker vs. Virginia (3/16/2014 (F)	24	Mike Lewis vs. South Carolina, 3/1/0/1967 (SF)	19	FEWFOX FIELD GOALG MADE	
- Cabarranter vo. Virginia (6) 16) Ecri (1)		Mike Gminski vs. North Carolina, 2/29/1980 (SF)	19	FEWEST FIELD GOALS MADE	2
FIELD GOAL PCT.		Mark Williams vs. Louisville, 3/10/2021 (SR)	19	Duke vs. NC State, 3/8/1968 (SF) Opp by NC State, 3/8/1968 (SF)	2
1. Grant Hill vs. North Carolina, 3/15/1992 (F)	[8-8] 1.000			Opp by NC State, 3/8/1968 (SF)	4
	[13-13] 1.000	ASSISTS		FEWEST FIELD GOAL ATTEMPTS	
3. Mike Gminski vs. North Carolina, 2/29/1980 (SF)	[11-12] .917	1. Bobby Hurley vs. Maryland, 3/13/1992 (QF)	13	Duke vs. NC State, 3/8/1968 (SF)	11
Carlos Boozer vs. N.C. State, 3/10/2002 (F)	[11-12] .917	2. Bobby Hurley vs. North Carolina, 3/15/1992 (F)	11	Opp by NC State, 3/8/1968 (SF)	13
5. Amile Jefferson vs. Notre Dame, 3/11/2017 (F)	[7-8] .875	Jason Williams vs. Wake Forest, 3/11/2000 (SF) Trevon Duval vs. Notre Dame, 3/8/2018 (QF)	11 11	<u>opp</u> by no state, 9/9/1700 (01)	10
6. Larry Saunders vs. Wake Forest, 3/5/1970 (SF)	[12-15] .800	5. Joe Belmont vs. Virginia, 3/4/1955 (SF)	10	MOST 3-POINT FIELD GOALS MADE	
Minimum eight field goal attempts		Art Heyman vs. Virginia, 2/28/1963 (QF)	10	Duke vs. Clemson, 3/9/2000 (QF)	17
2 DOINT FIELD COALS MADE		Jason Williams vs. Clemson, 3/10/2000 (QF)	10	Opp by Wake Forest, 3/10/1995 (SF)	16
3-POINT FIELD GOALS MADE 1. J.J. Redick vs. N.C. State, 3/12/2005 (SF)	7	Jason Williams vs. N.C. State, 3/10/2002 (F)	10		
J.J. Redick vs. N.C. State, 3/12/2005 (SF) J.J. Redick vs. Boston College, 3/14/2006 (F)	7	Nolan Smith vs. North Carolina, 3/13/2011 (F)	10	MOST 3-POINT ATTEMPTS	
3. Phil Henderson vs. Georgia Tech, 3/10/1990 (SF)	6			Duke vs. Maryland, 3/10/2001 (SF)	33
4. 13x; last by Grayson Allen vs. Notre Dame, 3/8/2018 (STEALS		Opp by NC State, 3/9/1995 (QF)	28
		1. Christian Laettner vs. North Carolina, 3/15/1992 (F)	7		
3-POINT FIELD GOAL ATTEMPTS		2. Christian Laettner vs. Wake Forest, 3/10/1989 (QF)	5	HIGHEST 3-POINT PCT.	
1. Grayson Allen vs. Notre Dame, 3/10/2016 (QF)	15	Christian Laettner vs. Maryland, 3/13/1992 (QF)	5	Duke vs. Wake Forest, 3/10/1989 (QF)	[3-4] .750
2. Shane Battier vs. Maryland, 3/10/2001 (SF)	13	Grant Hill vs. Clemson, 3/11/1994 (QF)	5	Opp by North Carolina, 3/10/1991 (F)	[7-11] .636
Tyler Thornton vs. Virginia Tech, 3/9/2012 (QF)	13	Shane Battier vs. Maryland, 3/12/2000 (F) Chris Duhon vs. Maryland, 3/10/2001 (SF)	5 5	MOST FREE TUROWS MARE	
4. Shane Battier vs. Wake Forest, 3/11/2000 (SF)	12	Greg Paulus vs. Boston College, 3/12/2006 (F)	5	MOST FREE THROWS MADE	2.4
J.J. Redick vs. Virginia, 3/11/2005 (QF)	12	Zion Williamson vs. Syracuse, 3/14/2019 (QF)	5	Duke vs. NC State, 2/28/1980 (QF) vs. Maryland, 3/9/1990 (QF)	34 34
J.J. Redick vs. N.C. State, 3/12/2005 (SF)	12				37
J.J. Redick vs. Wake Forest, 3/11/2006 (SF)	12	BLOCKED SHOTS		Opp by NC State, 3/2/1956 (SF)	31
2 DOINT FIELD COAL DCT		Cherokee Parks vs. Clemson, 3/11/1994 (QF)	10	MOST FREE THROW ATTEMPTS	
3-POINT FIELD GOAL PCT. 1. Mike Dunleavy vs. Clemson, 3/9/2000 (QF)		2. Shelden Williams vs. Georgia Tech, 3/13/2005 (F)	6	Duke vs. Maryland, 3/1/1956 (QF)	44
Daniel Ewing vs. Virginia, 3/12/2004 (QF)	[4-4] 1.000 [4-4] 1.000	Kyle Singler vs. Boston College, 3/13/2009 (QF)	6	Opp by NC State, 3/5/1954 (SF)	50
3. Grayson Allen vs. North Carolina, 3/10/2017 (SF)	[5-6] .833	4. Grant Hill vs. Maryland, 3/13/1992 (QF)	5	555 By 110 State, 5/5/175 1 (61)	- 50
Grayson Allen vs. Notre Dame, 3/8/2018 (QF)	[5-6] .833	Shelden Williams vs. Miami, 3/10/2006 (QF)	5	HIGHEST FREE THROW PCT.	
5. Grant Hill vs. Clemson. 3/11/1994 (QF)	[4-5] .800			Duke vs. Georgia Tech, 3/14/1992 (SF)	[25-27] .926
Minimum four three-point field goal attempts	1.0,1000	MINUTES PLAYED		Opp by South Carolina, 3/7/1969 (SF)	[19-20] .950
		1. Joe Belmont vs. Virginia, 3/4/955 (SF)	45		
FREE THROWS MADE		Bucky Allen vs. Maryland, 3/7/1958 (SF)	45	MOST REBOUNDS	
 Gene Banks vs. N.C. State, 2/28/1980 (QF) 	14	Bob Vernon vs. Maryland, 3/7/1958 (SF)	45	Duke vs. South Carolina, 3/3/1955 (QF)	73
Kyle Singler vs. Georgia Tech, 3/14/2010 (F)	14	Mark Crow vs. Maryland, 3/7/1958 (SF)	45	Opp by NC State, 3/5/1955 (F)	63
3. Art Heyman vs. Clemson, 3/2/1962 (SF)	13	Paul Fox vs. Maryland, 3/7/1958 (SF)	45		
Jon Scheyer vs. Florida State, 3/15/2009 (F)	13	Tommy Amaker vs. N.C. State, 3/6/1987 (QF)	45	MOST ASSISTS	
5. Art Heyman vs. Maryland, 3/1/1962 (QF)	12			Duke vs. NC State, 3/10/2002 (F)	24
Mike Gminski vs. N.C. State, 2/28/1980 (QF)	12			Opp vs. Notre Dame, 3/8/2018 (QF)	25
7. Joe Belmont vs. N.C. State, 3/4/1955 (SF) Mike Gminski vs. Wake Forest, 3/4/1978 (F)	11 11				
Roshown McLeod vs. Clemson, 3/7/1998 (SF)	11			MOST STEALS	
J.J. Redick vs. N.C. State, 3/16/2003 (F)	11			Duke vs. Clemson, 3/9/2000 (QF)	15
Shelden Williams vs. Virginia, 3/12/2004 (QF)	11			Opp 4x, last by North Carolina, 3/9/2018 (SF)	11
Sheluen Williams vs. Viryillid, 3/12/2004 (Qf)					
				MOST BLOCKED SHOTS	
				Duke vs. Virginia, 3/4/1999 (QF)	12
				Opp by Wake Forest, 3/5/1982 (QF)	8
				MOST DEDSONAL FOLLIS	
				MOST PERSONAL FOULS	าา
				Duke vs. Wake Forest, 3/5/1982 (QF) Opp 2x, last by North Carolina, 3/10/2017 (SF)	33 28
				Opp 2x, last by North Carolina, 3/10/2017 (SF)	

ACC Tournament Records - Careen

Rk Player, Years			Pts
1. J.J. Redick, 2003-06			225
2. Art Heyman, 1961-63			193
3. Mike Gminski, 1977-80			191
Christian Laettner, 1989-92			191
 Bob Verga, 1965-67 Johnny Dawkins, 1983-86 			186 179
Kyle Singler, 2008-11			179
8. Daniel Ewing, 2002-05			174
9. Shelden Williams, 2003-06			173
10. Jeff Mullins, 1962-64			166
CORING AVERAGE			
Rk Name, Years	G	Pts	Avg
1. Art Heyman, 1961-63	8	193	24.1
2. Jayson Tatum, 2017	4	88	22.0
3. Jeff Mullins, 1962-64	<u>8</u> 9	166 186	20.8
 Bob Verga, 1965-67 Jabari Parker, 2014 	3	61	20.7
6. Johnny Dawkins, 1983-86	9	179	19.9
7. Ronnie Mayer, 1954-56	7	136	19.4
8. Mike Gminski, 1977-80	10	191	19.1
Christian Laettner, 1989-92	10	191	19.1
0. J.J. Redick, 2003-06	12	225	18.8
IELD GOALS MADE			
Rk Player, Years			FG
1. Bob Verga, 1965-67			74
Johnny Dawkins, 1983-86			74
 Christian Laettner, 1989-92 Jeff Mullins, 1962-64 			69 68
Mike Gminski, 1977-80			68
IFI D COAL ATTEMPTS			
IELD GOAL ATTEMPTS Rk Player, Years			FGA
1. Art Heyman, 1961-63			165
2. J.J. Redick, 2003-06			159
3. Bob Verga, 1965-67			154
4. Johnny Dawkins, 1983-86			148
5. Jeff Mullins, 1962-64 Jason Williams, 2000-02			142 142
IELD COAL DCT			
IELD GOAL PCT. Rk Name, Years	FG	FGA	Pct
1. Jay Bilas, 1983-86	29	42	.690
2. Alaa Abdelnaby, 1987-90	29	43	.674
3. Carlos Boozer, 2000-02	33	49	.673
4. Amile Jefferson, 2013-16	26	39	.667
5. Mason Plumlee, 2010-13	28	43	.651
6. Christian Laettner, 1989-92 inimum 25 field goals made	69	114	.605
DOINT FIELD COALS MADE			
-POINT FIELD GOALS MADE Rk Player, Years			3FG
1. J.J. Redick, 2003-06			40
2. Grayson Allen, 2015-18			27
3. Shane Battier, 1998-01			24
Jason Williams, 2000-02			24
Daniel Ewing, 2002-05			24
-POINT FIELD GOAL ATTEMPTS			
Rk Player, Years			3FGA
 J.J. Redick, 2003-06 Jason Williams, 2000-02 			101 65
Jason Williams, 2000-02 Shane Battier, 1998-01			62
Jon Schever. 2007-10			62
Grayson Allen, 2015-18			62
-POINT FIELD GOAL PCT.			
RK Name, Years	3FG	3FGA	Pct
1. Daniel Ewing, 2002-05	24	51	.471
2. Mike Dunleavy, 2000-02	20	44	.455
3. Jon Scheyer, 2007-10	18	41	.439
4. Nate James, 1997-01	17	39	.436
Grayson Allen, 2015-18	27	62	.435

				ıcı
ee	r			
	E THROWS MADE			
rke Rk				FT
	Player, Years Art Heyman, 1961-63			67
	Mike Gminski, 1977-80			55
	Jon Scheyer, 2007-10			54
	J.J. Redick, 2003-06			51
	Shelden Williams, 2003-06			51
FRE	E THROWS ATTEMPTED			
Rk	Player, Years			FTA
_1.				90
	Shelden Williams, 2003-06			82
	Mike Gminski, 1977-80			66
	Jon Scheyer, 2007-10			64
5.	Carroll Youngkin, 1959-61			63
EDE	E THROW PCT.			
	Name, Years	FT	FTA	Pct
	Gene Banks, 1978-81	36	40	.900
١.	Bobby Hurley, 1990-93	27	30	.900
	Kyle Singler, 2008-p	45	50	.900
4.	Grayson Allen, 2015-18	29	33	.879
5.	J.J. Redick, 2003-06	51	59	.864
Minin	num 25 free throws made			
	OUNDS			
	Player, Years			Reb
1.	Carroll Youngkin, 1959-61			118
2	Mike Gminski, 1977-80 Shelden Williams, 2003-06			118
	Art Heyman, 1961-63			104
5.	•			87
٥.	out buckley, 1702 of			- 01
RFR	OUND AVERAGE			
	Name, Years	G	Reb	Avo
	Carroll Youngkin, 1959-61	8	118	14.8
	Art Heyman, 1961-63	8	104	13.0
	Mike Gminski, 1977-80	10	118	11.8
4.	Randy Denton, 1969-71	5	57	11.4
5.	Jim Newcome, 1956-58	5	56	11.2
	ISTS			
	Player, Years			Ast
	Jason Williams, 2000-02			60
2.	Bobby Hurley, 1990-93			58
_	Chris Duhon, 2001-04			58
	Quin Snyder, 1986-89			38
5.	Danny Ferry, 1986-89			Ji
750	ISTS PER GAME			
Rk	Name, Years	G	Ast	Avo
1.	Bobby Hurley, 1990-93	8	58	7.3
2.		9	60	6.7
3.	Chris Duhon, 2001-04	12	58	4.8
4.	Jim Spanarkel, 1977-79	7	32	4.6
5.	Quin Snyder, 1986-89	9	38	4.2
BL0	CKED SHOTS			
Rk	Player, Years			BII
1.	Shelden Williams, 2003-06			33
2.	Mike Gminski, 1977-80			20
3.				18
4.				15
5.	Shane Battier, 1998-01			14
	Shavlik Randolph, 2003-05			14
DI ^	CKED CHOIC DED CAME			
	CKED SHOTS PER GAME	_	BI!	
Rk	Name, Years	G 12	Blk	Avg
1.		12	33	2.8
2.	Shavlik Randolph, 2003-05	6 8	14 18	2.3
4.	Cherokee Parks, 1992-95 Mike Gminski, 1977-80	10	20	2.3
4. 5.	Casey Sanders, 2000-03	10	15	1.5
J.				
	Harry Giles, 2017	4	6	1.5

STE	ALS			
Rk	Player, Years			St
1.	Christian Laettner, 1989-92			3
2.	Shane Battier, 1998-01			24
	Chris Duhon, 2001-04			24
4.	Jason Williams, 2000-02			2
5.	Danny Ferry, 1986-89			16
	Daniel Ewing, 2002-05			16
STE	ALS PER GAME			
Rk	Name, Years	G	StI	Avo
1.	Christian Laettner, 1989-92	10	31	3.
2.	Jason Williams, 2000-03	9	21	2.3
3.	Shane Battier, 1998-01	12	24	2.0
	Chris Duhon, 2001-04	12	24	2.0
5.	Grant Hill, 1991-94	8	15	1.9
	Player, Years			GP
	MES PLAYED			CD
1.	Shane Battier, 1998-01			12
	Chris Duhon, 2001-04			12
	Daniel Ewing, 2002-05			12
	J.J. Redick, 2003-06			12
	Shelden Williams, 2003-06			12
	450 CT4 DT5D			
	MES STARTED Plaver, Years			GS
	Chris Duhon. 2001-04			12
	J.J. Redick. 2003-06			12
	Shelden Williams. 2003-06			12
4	Shane Battier, 1998-01			11
٦.	Kyle Singler, 2008-11			11
6	' '			10
0.	Kenny Dennard, 1978-81			10
	Gene Banks, 1978-81			10
	Christian Laettner, 1989-92			10

In-Season Tournament Results

	EW YORK, N.Y.)	
Nov. 12	Central Arkansas*	W, 105-5
Nov. 15	Georgia State*	W, 74-6
Nov. 21	Cal	W, 87-5
Nov. 22	Georgetown	W, 81-7
* - Durham		
-	EW YORK, N.Y.)	W 00.7
Nov. 13	Siena*	W, 92-7
Nov. 14	Bryant*	W, 113-7
Nov. 20	VCU	W, 79-7
Nov. 22	Georgetown	W. 86-8
* - Durham	ocorgetown	11, 00 0
	NEW YORK, N.Y.)	
Nov. 10	Presbyterian*	W, 80-4
Nov. 11	Georgia Southern*	W, 97-5
Nov. 20	Southern Illinois	W, 83-5
Nov. 21	Michigan	W, 71-5
* - Durham	Michigan	W, 11 J
Damani		
1999-00 (N	IEW YORK, N.Y.)	
Nov. 11	Stanford	(ot) L, 79-8
Nov. 12	Connecticut	L, 66-7
/		
	GEAST CHALLENG	iΕ
	REENSBORO, N.C.)	W 01 0
Dec. 5	St. John's	W, 91-8
1990-91 (W	ASHINGTON, D.C.)	
	Georgetown	L, 74-7
DCC. 0	ocorgetown	2,711
1989-90 (G	REENSBORO, N.C.)	
	Syracuse	L, 76-7
ACC/BIC	G TEN CHALLENGE	E
2020-21 (D	URHAM, N.C.)	
Dec. 8	Illinois	L, 68-8
		L, 00 0
		2,000
2019-20 (E	AST LANSING, MICH.)	
2019-20 (E	AST LANSING, MICH.)	
2019-20 (E . Dec. 3	AST LANSING, MICH.) Michigan State	
2019-20 (E. Dec. 3 2018-19 (DI	AST LANSING, MICH.)	W, 87-7
2019-20 (E. Dec. 3 2018-19 (DI	AST LANSING, MICH.) Michigan State URHAM, N.C.)	W, 87-7
2019-20 (E. Dec. 3 2018-19 (DI Nov. 27	AST LANSING, MICH.) Michigan State URHAM, N.C.)	W, 87-7
2019-20 (E. Dec. 3 2018-19 (DI Nov. 27 2017-18 (BL	AST LANSING, MICH.) Michigan State URHAM, N.C.) Indiana .OOMINGTON, IND.)	W, 87-7 W, 90-6
2019-20 (E. Dec. 3 2018-19 (DI Nov. 27 2017-18 (BL Nov. 29	AST LANSING, MICH.) Michigan State URHAM, N.C.) Indiana OOMINGTON, IND.) Indiana	W, 87-7 W, 90-6
2019-20 (E. Dec. 3 2018-19 (DI Nov. 27 2017-18 (BL Nov. 29 2016-17 (DI	AST LANSING, MICH.) Michigan State URHAM, N.C.) Indiana OOMINGTON, IND.) Indiana JRHAM, N.C.)	W, 87-7 W, 90-6 W, 91-8
2019-20 (E. Dec. 3 2018-19 (DI Nov. 27 2017-18 (BL Nov. 29 2016-17 (DI	AST LANSING, MICH.) Michigan State URHAM, N.C.) Indiana OOMINGTON, IND.) Indiana URHAM, N.C.)	W, 87-7 W, 90-6 W, 91-8
2019-20 (E. Dec. 3 2018-19 (DI Nov. 27 2017-18 (BL Nov. 29 2016-17 (DI Nov. 29	AST LANSING, MICH.) Michigan State URHAM, N.C.) Indiana .OOMINGTON, IND.) Indiana JRHAM, N.C.) Michigan State	W, 87-7 W, 90-6 W, 91-8
2019-20 (E. Dec. 3 2018-19 (DI Nov. 27 2017-18 (BL Nov. 29 2016-17 (DI Nov. 29 2015-16 (DI	AST LANSING, MICH.) Michigan State URHAM, N.C.) Indiana OOMINGTON, IND.) Indiana JRHAM, N.C.) Michigan State	W, 87-7 W, 90-6 W, 91-8 W, 78-6
2019-20 (E. Dec. 3 2018-19 (DI Nov. 27 2017-18 (BL Nov. 29 2016-17 (DI Nov. 29 2015-16 (DI	AST LANSING, MICH.) Michigan State URHAM, N.C.) Indiana OOMINGTON, IND.) Indiana JRHAM, N.C.) Michigan State	W, 87-7 W, 90-6 W, 91-8 W, 78-6
2019-20 (E. Dec. 3 2018-19 (DI Nov. 27 2017-18 (BL Nov. 29 2016-17 (DI Nov. 29 2015-16 (DI Dec. 2	AST LANSING, MICH.) Michigan State URHAM, N.C.) Indiana OOMINGTON, IND.) Indiana JRHAM, N.C.) Michigan State URHAM, N.C.) Indiana	W, 97-6 W, 91-6 W, 78-6
2019-20 (E Dec. 3 2018-19 (DI Nov. 27 2017-18 (BL Nov. 29 2016-17 (DI Nov. 29 2015-16 (DI Dec. 2	AST LANSING, MICH.) Michigan State URHAM, N.C.) Indiana .OOMINGTON, IND.) Indiana URHAM, N.C.) Michigan State URHAM, N.C.) Indiana ADISON, WIS.)	W, 90-6 W, 91-8 W, 78-6 W, 94-7
2019-20 (E Dec. 3 2018-19 (DI Nov. 27 2017-18 (BL Nov. 29 2016-17 (DI Nov. 29 2015-16 (DI Dec. 2	AST LANSING, MICH.) Michigan State URHAM, N.C.) Indiana OOMINGTON, IND.) Indiana JRHAM, N.C.) Michigan State URHAM, N.C.) Indiana	W, 90-6 W, 91-8 W, 78-6 W, 94-7
2019-20 (E. Dec. 3 2018-19 (DI Nov. 27 2017-18 (BL Nov. 29 2016-17 (DI Nov. 29 2015-16 (DI Dec. 2 2014-15 (M. Dec. 3	AST LANSING, MICH.) Michigan State URHAM, N.C.) Indiana .OOMINGTON, IND.) Indiana URHAM, N.C.) Michigan State URHAM, N.C.) Indiana ADISON, WIS.) Wisconsin	W, 90-6 W, 91-8 W, 78-6 W, 94-7
2019-20 (E. Dec. 3 2018-19 (DI Nov. 27 2017-18 (BL Nov. 29 2016-17 (DI Nov. 29 2015-16 (DI Dec. 2 2014-15 (M. Dec. 3 2013-14 (DI 3-14)	AST LANSING, MICH.) Michigan State URHAM, N.C.) Indiana OOMINGTON, IND.) Indiana JRHAM, N.C.) Michigan State URHAM, N.C.) Indiana ADISON, WIS.) Wisconsin URHAM, N.C.)	W, 90-6 W, 91-8 W, 78-6 W, 94-7 W, 80-7
2019-20 (E. Dec. 3 2018-19 (DI Nov. 27 2017-18 (BL Nov. 29 2016-17 (DI Nov. 29 2015-16 (DI Dec. 2 2014-15 (M. Dec. 3 2013-14 (DI 3-14)	AST LANSING, MICH.) Michigan State URHAM, N.C.) Indiana .OOMINGTON, IND.) Indiana URHAM, N.C.) Michigan State URHAM, N.C.) Indiana ADISON, WIS.) Wisconsin	W, 90-6 W, 91-8 W, 78-6 W, 94-7 W, 80-7
2019-20 (E Dec. 3 2018-19 (DI Nov. 27 2017-18 (BL Nov. 29 2016-17 (DI Nov. 29 2015-16 (DI Dec. 2 2014-15 (M. Dec. 3	AST LANSING, MICH.) Michigan State URHAM, N.C.) Indiana .OOMINGTON, IND.) Indiana JRHAM, N.C.) Michigan State URHAM, N.C.) Indiana ADISON, WIS.) Wisconsin URHAM, N.C.) Michigan	W, 90-6 W, 91-8 W, 78-6 W, 94-7 W, 80-7
2019-20 (E Dec. 3 2018-19 (DI Nov. 27 2017-18 (BL Nov. 29 2016-17 (DI Nov. 29 2015-16 (DI Dec. 2 2014-15 (M. Dec. 3 2013-14 (DI Dec. 3	AST LANSING, MICH.) Michigan State URHAM, N.C.) Indiana .OOMINGTON, IND.) Indiana JRHAM, N.C.) Michigan State URHAM, N.C.) Indiana ADISON, WIS.) Wisconsin URHAM, N.C.) Michigan URHAM, N.C.)	W, 90-6 W, 91-8 W, 78-6 W, 94-7 W, 80-7
2019-20 (E Dec. 3 2018-19 (DI Nov. 27 2017-18 (BL Nov. 29 2016-17 (DI Nov. 29 2015-16 (DI Dec. 2 2014-15 (M. Dec. 3 2013-14 (DI Dec. 3	AST LANSING, MICH.) Michigan State URHAM, N.C.) Indiana .OOMINGTON, IND.) Indiana JRHAM, N.C.) Michigan State URHAM, N.C.) Indiana ADISON, WIS.) Wisconsin URHAM, N.C.) Michigan	W, 90-6 W, 91-8 W, 78-6 W, 94-7 W, 80-7
2019-20 (E. Dec. 3 2018-19 (DI Nov. 27 2017-18 (BL Nov. 29 2016-17 (DI Nov. 29 2015-16 (DI Dec. 2 2014-15 (M. Dec. 3 2013-14 (DI Dec. 3 2012-13 (DI Nov. 28	AST LANSING, MICH.) Michigan State URHAM, N.C.) Indiana .OOMINGTON, IND.) Indiana JRHAM, N.C.) Michigan State URHAM, N.C.) Indiana ADISON, WIS.) Wisconsin URHAM, N.C.) Michigan JRHAM, N.C.) Michigan JRHAM, N.C.) Ohio State	W, 90-6 W, 91-8 W, 78-6 W, 94-7 W, 80-7
2019-20 (E Dec. 3 2018-19 (DI Nov. 27 2017-18 (BL Nov. 29 2016-17 (DI Nov. 29 2015-16 (DI Dec. 2 2014-15 (M. Dec. 3 2013-14 (DI Dec. 3 2012-13 (DI Nov. 28 2011-12 (CO	AST LANSING, MICH.) Michigan State URHAM, N.C.) Indiana OOMINGTON, IND.) Indiana JRHAM, N.C.) Michigan State URHAM, N.C.) Indiana ADISON, WIS.) Wisconsin URHAM, N.C.) Michigan JRHAM, N.C.) Ohio State	W, 90-6 W, 91-8 W, 78-6 W, 94-7 W, 80-7 W, 79-6 W, 73-6
2019-20 (E Dec. 3 2018-19 (DI Nov. 27 2017-18 (BL Nov. 29 2016-17 (DI Nov. 29 2015-16 (DI Dec. 2 2014-15 (M. Dec. 3 2013-14 (DI Dec. 3 2012-13 (DI Nov. 28 2011-12 (CO	AST LANSING, MICH.) Michigan State URHAM, N.C.) Indiana OOMINGTON, IND.) Indiana JRHAM, N.C.) Michigan State URHAM, N.C.) Indiana ADISON, WIS.) Wisconsin URHAM, N.C.) Michigan JRHAM, N.C.) Ohio State	W, 90-6 W, 91-8 W, 78-6 W, 94-7 W, 80-7 W, 79-6 W, 73-6
2019-20 (E Dec. 3 2018-19 (DI Nov. 27 2017-18 (BL Nov. 29 2016-17 (DI Nov. 29 2015-16 (DI Dec. 2 2014-15 (M. Dec. 3 2013-14 (DI Dec. 3 2012-13 (DI Nov. 28 2011-12 (CO Nov. 29	AST LANSING, MICH.) Michigan State URHAM, N.C.) Indiana .OOMINGTON, IND.) Indiana JRHAM, N.C.) Michigan State URHAM, N.C.) Indiana ADISON, WIS.) Wisconsin URHAM, N.C.) Michigan JRHAM, N.C.) Ohio State LUMBUS, OHIO) Ohio State	W, 90-6 W, 91-8 W, 78-6 W, 94-7 W, 80-7 W, 79-6 W, 73-6
2019-20 (E Dec. 3 2018-19 (DI Nov. 27 2017-18 (BL Nov. 29 2016-17 (DI Nov. 29 2015-16 (DI Dec. 2 2014-15 (M. Dec. 3 2013-14 (DI Dec. 3 2012-13 (DI Nov. 28 2011-12 (CO Nov. 29 2010-11 (DI	AST LANSING, MICH.) Michigan State URHAM, N.C.) Indiana .OOMINGTON, IND.) Indiana JRHAM, N.C.) Michigan State URHAM, N.C.) Indiana ADISON, WIS.) Wisconsin URHAM, N.C.) Michigan JRHAM, N.C.) Ohio State ULUMBUS, OHIO) Ohio State	W, 90-6 W, 91-8 W, 78-6 W, 94-7 W, 80-7 W, 79-6 L, 63-8
2019-20 (E Dec. 3 2018-19 (DI Nov. 27 2017-18 (BL Nov. 29 2016-17 (DI Nov. 29 2015-16 (DI Dec. 2 2014-15 (M. Dec. 3 2013-14 (DI Dec. 3 2012-13 (DI Nov. 28 2011-12 (CO Nov. 29 2010-11 (DI	AST LANSING, MICH.) Michigan State URHAM, N.C.) Indiana .OOMINGTON, IND.) Indiana JRHAM, N.C.) Michigan State URHAM, N.C.) Indiana ADISON, WIS.) Wisconsin URHAM, N.C.) Michigan JRHAM, N.C.) Ohio State LUMBUS, OHIO) Ohio State	W, 90-6 W, 91-8 W, 78-6 W, 94-7 W, 80-7 W, 79-6 L, 63-8
2019-20 (E. Dec. 3 2018-19 (DI Nov. 27 2017-18 (BI Nov. 29 2016-17 (DI Nov. 29 2015-16 (DI Dec. 2 2014-15 (M. Dec. 3 2013-14 (DI Dec. 3 2012-13 (DI Nov. 28 2011-12 (CO Nov. 29 2010-11 (DU Dec. 1	AST LANSING, MICH.) Michigan State URHAM, N.C.) Indiana OOMINGTON, IND.) Indiana JRHAM, N.C.) Michigan State URHAM, N.C.) Indiana ADISON, WIS.) Wisconsin URHAM, N.C.) Michigan JRHAM, N.C.) Ohio State ILUMBUS, OHIO) Ohio State JRHAM, N.C.) Michigan State	W, 90-6 W, 91-8 W, 78-6 W, 94-7 W, 80-7 W, 79-6 L, 63-8
2019-20 (E Dec. 3 2018-19 (DI Nov. 27 2017-18 (BL Nov. 29 2016-17 (DI Nov. 29 2015-16 (DI Dec. 2 2014-15 (M. Dec. 3 2013-14 (DI Dec. 3 2012-13 (DI Nov. 28 2011-12 (CO Nov. 29 2010-11 (DU Dec. 1 2009-10 (M. Dec. 1	AST LANSING, MICH.) Michigan State URHAM, N.C.) Indiana .OOMINGTON, IND.) Indiana JRHAM, N.C.) Michigan State URHAM, N.C.) Indiana ADISON, WIS.) Wisconsin URHAM, N.C.) Michigan JRHAM, N.C.) Ohio State LUMBUS, OHIO) Ohio State URHAM, N.C.) Michigan State	W, 90-6 W, 91-8 W, 78-6 W, 94-7 W, 80-7 W, 79-6 L, 63-8 W, 84-7
2019-20 (E Dec. 3 2018-19 (DI Nov. 27 2017-18 (BL Nov. 29 2016-17 (DI Nov. 29 2015-16 (DI Dec. 2 2014-15 (M. Dec. 3 2013-14 (DI Dec. 3 2012-13 (DI Nov. 28 2011-12 (CO Nov. 29 2010-11 (DU Dec. 1 2009-10 (M. Dec. 1	AST LANSING, MICH.) Michigan State URHAM, N.C.) Indiana OOMINGTON, IND.) Indiana JRHAM, N.C.) Michigan State URHAM, N.C.) Indiana ADISON, WIS.) Wisconsin URHAM, N.C.) Michigan JRHAM, N.C.) Ohio State ILUMBUS, OHIO) Ohio State JRHAM, N.C.) Michigan State	W, 90-6 W, 91-8 W, 78-6 W, 94-7 W, 80-7 W, 79-6 L, 63-8 W, 84-7
2019-20 (E Dec. 3 2018-19 (DI Nov. 27 2017-18 (BL Nov. 29 2016-17 (DL Nov. 29 2015-16 (DI Dec. 2 2014-15 (M. Dec. 3 2013-14 (DI Dec. 3 2012-13 (DI Nov. 28 2011-12 (CO Nov. 29 2010-11 (DL Dec. 1 2009-10 (M Dec. 2	AST LANSING, MICH.) Michigan State URHAM, N.C.) Indiana .OOMINGTON, IND.) Indiana JRHAM, N.C.) Michigan State URHAM, N.C.) Indiana ADISON, WIS.) Wisconsin URHAM, N.C.) Ohio State LUMBUS, OHIO) Ohio State URHAM, N.C.) Michigan State LUMBUS, OHIO) Ohio State IRHAM, N.C.) Michigan State	W, 90-6 W, 91-8 W, 78-6 W, 94-7 W, 80-7 W, 79-6 L, 63-8 W, 84-7
2019-20 (EDec. 3 2018-19 (DI Nov. 27 2017-18 (BL Nov. 29 2016-17 (DL Nov. 29 2015-16 (DI Dec. 2 2014-15 (M. Dec. 3 2013-14 (DI Dec. 3 2012-13 (DI Nov. 28 2011-12 (CO Nov. 29 2010-11 (DL Dec. 1 2009-10 (MD Dec. 2 2008-09 (N	AST LANSING, MICH.) Michigan State URHAM, N.C.) Indiana .OOMINGTON, IND.) Indiana JRHAM, N.C.) Michigan State URHAM, N.C.) Indiana ADISON, WIS.) Wisconsin URHAM, N.C.) Michigan JRHAM, N.C.) Ohio State LUMBUS, OHIO) Ohio State IRHAM, N.C.) Michigan State IRHAM, N.C.) Wisconsin WEST LAFAYETTE, IND.)	W, 90-6 W, 91-8 W, 78-6 W, 94-7 W, 79-6 U, 63-8 W, 84-7 L, 69-7
2019-20 (EDec. 3 2018-19 (DI Nov. 27 2017-18 (BL Nov. 29 2016-17 (DL Nov. 29 2015-16 (DI Dec. 2 2014-15 (M. Dec. 3 2013-14 (DI Dec. 3 2012-13 (DI Nov. 28 2011-12 (CO Nov. 29 2010-11 (DL Dec. 1 2009-10 (MD Dec. 2 2008-09 (N	AST LANSING, MICH.) Michigan State URHAM, N.C.) Indiana .OOMINGTON, IND.) Indiana JRHAM, N.C.) Michigan State URHAM, N.C.) Indiana ADISON, WIS.) Wisconsin URHAM, N.C.) Ohio State LUMBUS, OHIO) Ohio State URHAM, N.C.) Michigan State LUMBUS, OHIO) Ohio State IRHAM, N.C.) Michigan State	W, 90-6 W, 91-8 W, 78-6 W, 94-7 W, 79-6 U, 63-8 W, 84-7 L, 69-7
2019-20 (E Dec. 3 2018-19 (DI Nov. 27 2017-18 (BL Nov. 29 2016-17 (DL Nov. 29 2015-16 (DL Dec. 2 2014-15 (M. Dec. 3 2013-14 (DL Dec. 3 2013-14 (DL Dec. 3 2013-14 (DL Dec. 1 2009-10 (M. Dec. 2 2008-09 (V Dec. 2	AST LANSING, MICH.) Michigan State URHAM, N.C.) Indiana JOOMINGTON, IND.) Indiana JRHAM, N.C.) Michigan State URHAM, N.C.) Indiana ADISON, WIS.) Wisconsin URHAM, N.C.) Michigan JRHAM, N.C.) Ohio State LUMBUS, OHIO) Ohio State IRHAM, N.C.) Michigan State URHAM, N.C.) Wisconsin URHAM, N.C.) Ohio State URHAM, N.C.) Michigan State URHAM, N.C.) Wisconsin WEST LAFAYETTE, IND.) Purdue	W, 90-6 W, 91-8 W, 78-6 W, 94-7 W, 80-7 W, 79-6 L, 63-8
2019-20 (E Dec. 3 2018-19 (DI Nov. 27 2017-18 (BL Nov. 29 2016-17 (DI Nov. 29 2015-16 (DI Dec. 2 2014-15 (M. Dec. 3 2013-14 (DI Dec. 3 2012-13 (DI Nov. 28 2011-12 (CO Nov. 29 2010-11 (DU Dec. 1 2009-10 (M Dec. 2 2008-09 (V Dec. 2 2007-08 (D	AST LANSING, MICH.) Michigan State URHAM, N.C.) Indiana .OOMINGTON, IND.) Indiana JRHAM, N.C.) Michigan State URHAM, N.C.) Indiana ADISON, WIS.) Wisconsin URHAM, N.C.) Ohio State LUMBUS, OHIO) Ohio State JRHAM, N.C.) Michigan State URHAM, N.C.) Michigan State LUMBUS, OHIO) Ohio State JRHAM, N.C.) Michigan State INTRIBUTION STATE JRHAM, N.C.) Michigan State INTRIBUTION STATE JRHAM, N.C.) Michigan State INTRIBUTION STATE JRHAM, N.C.) Wisconsin WEST LAFAYETTE, IND.) Purdue DURHAM, N.C.)	W, 90-6 W, 91-8 W, 78-6 W, 94-7 W, 80-7 W, 79-6 L, 63-8 W, 84-7 L, 69-7 W, 76-6
2019-20 (E Dec. 3 2018-19 (DI Nov. 27 2017-18 (BL Nov. 29 2016-17 (DI Nov. 29 2015-16 (DI Dec. 2 2014-15 (M. Dec. 3 2013-14 (DI Dec. 3 2012-13 (DI Nov. 28 2011-12 (CO Nov. 29 2010-11 (DU Dec. 1 2009-10 (M Dec. 2 2008-09 (V Dec. 2 2007-08 (D	AST LANSING, MICH.) Michigan State URHAM, N.C.) Indiana JOOMINGTON, IND.) Indiana JRHAM, N.C.) Michigan State URHAM, N.C.) Indiana ADISON, WIS.) Wisconsin URHAM, N.C.) Michigan JRHAM, N.C.) Ohio State LUMBUS, OHIO) Ohio State IRHAM, N.C.) Michigan State URHAM, N.C.) Wisconsin URHAM, N.C.) Ohio State URHAM, N.C.) Michigan State URHAM, N.C.) Wisconsin WEST LAFAYETTE, IND.) Purdue	W, 90-6 W, 91-8 W, 78-6 W, 94-7 W, 79-6 U, 63-8 W, 84-7 L, 69-7
2019-20 (E Dec. 3 2018-19 (DI Nov. 27 2017-18 (BL Nov. 29 2016-17 (DI Nov. 29 2015-16 (DI Dec. 2 2014-15 (M. Dec. 3 2013-14 (DI Dec. 3 2012-13 (DI Nov. 28 2011-12 (CO Nov. 29 2010-11 (DU Dec. 1 2009-10 (M Dec. 2 2008-09 (V Dec. 2 2007-08 (D	AST LANSING, MICH.) Michigan State URHAM, N.C.) Indiana OOMINGTON, IND.) Indiana JRHAM, N.C.) Michigan State URHAM, N.C.) Indiana ADISON, WIS.) Wisconsin URHAM, N.C.) Ohio State ILUMBUS, OHIO) Ohio State JRHAM, N.C.) Michigan State URHAM, N.C.)	W, 90-6 W, 91-8 W, 78-6 W, 94-7 W, 80-7 W, 79-6 L, 63-8 W, 84-7 L, 69-7 W, 76-6
2019-20 (EDec. 3 2018-19 (DI Nov. 27 2017-18 (BL Nov. 29 2016-17 (DL Nov. 29 2015-16 (DL Dec. 2 2014-15 (M. Dec. 3 2013-14 (DL Dec. 3 2013-14 (DL Dec. 3 2011-12 (CO Nov. 29 2010-11 (DL Dec. 1 2009-10 (M Dec. 2 2008-09 (N Dec. 2 2007-08 (D Nov. 27	AST LANSING, MICH.) Michigan State URHAM, N.C.) Indiana OOMINGTON, IND.) Indiana JRHAM, N.C.) Michigan State URHAM, N.C.) Indiana ADISON, WIS.) Wisconsin URHAM, N.C.) Ohio State ILUMBUS, OHIO) Ohio State JRHAM, N.C.) Michigan State URHAM, N.C.)	W, 90-6 W, 91-8 W, 78-6 W, 94-7 W, 80-7 W, 79-6 L, 63-8 W, 84-7 L, 69-7 W, 76-6

Resul	ts	
2005-06 (BL	DOMINGTON IND.)	
Nov. 30	Indiana	W, 75-67
2004-05 (DII	RHAM N C)	
		W, 81-74
		,
		W 72 FO
Dec. 3	Michigan State	W, 12-50
Dec. 3	Ohio State	W, 91-76
2001-02 (CHI	CAGO III)	
		W, 80-62
		W, 78-77
1101. 20	IIIIIOI3	11, 10 11
Nov. 30	Illinois	W, 72-69
BATTLE 4	ATLANTIS	
Nov. 18	Minnesota	W, 88-67 W, 89-71
Nov. 23	VCU	W, 67-58
	Louisville	W, 76-71
* - Durham		
BIG FOUR	TOURNAMENT	
Dec. 5	North Carolina NC State	L, 76-78 L, 60-74
DCC. 0	No State	L, 00 14
		70 70
		W, 72-70 W, 86-74
DCC. 1	HOTEH CALCINIA	11,0011
		W 45 42
Dec. 2	No State North Carolina	W, 65-63 W, 78-68
500.2	THO TELL GUI GIII G	,
		1 (/ 70
Dec. 2	Wake Forest	L, 66-79 W, 97-84
		, >1 0 1
		L, 80-81
Nov. 27	NC State	W, 84-82
		L, 95-104
		L, 74-77
		W, 99-96
		L, 71-75
	ENCODO NO	
		L, 61-64
		L, 75-84
1072 72 (005	ENCROPO N.C.)	
		L, 86-91
		W, 80-67
1071 72 (005)	THERODO N.C.)	
		L, 62-67
		W, 70-58
1070-71 /005	- NCBUBU M.L. I	
1970-71 (GREI Dec. 18		L, 77-83
Dec. 18	Wake Forest North Carolina	L, 77-83 L, 81-83
Dec. 18 Dec. 19	Wake Forest North Carolina	
Dec. 18 Dec. 19 BIRMINGI	Wake Forest	
Dec. 18 Dec. 19 BIRMINGI 1959-60 (BIR Dec. 18	Wake Forest North Carolina HAM CLASSIC MINGHAM, ALA.) Alabama	L, 81-83 W, 78-60
Dec. 18 Dec. 19 BIRMINGI 1959-60 (BIR	Wake Forest North Carolina HAM CLASSIC MINGHAM, ALA.)	L, 81-83
Dec. 18 Dec. 19 BIRMINGI 1959-60 (BIR Dec. 18 Dec. 19	Wake Forest North Carolina HAM CLASSIC MINGHAM, ALA.) Alabama	L, 81-83 W, 78-60
Dec. 18 Dec. 19 BIRMINGI 1959-60 (BIR Dec. 18 Dec. 19 1956-57 (BIRI Dec. 14	Wake Forest North Carolina HAM CLASSIC MINGHAM, ALA.) Alabama Navy MINGHAM, ALA.)	L, 81-83 W, 78-60
	2005-06 (BLI Nov. 30 2004-05 (DU Nov. 30 2003-04 (EA: Dec. 3 2002-03 (GRI Dec. 3 2001-02 (CHI Nov. 27 2000-01 (GRI Nov. 28 1999-00 (CHI Nov. 30 BATTLE 4 2012-13 (NAS: Nov. 18 Nov. 22 Nov. 23 Nov. 24 *- Durham BIG FOUR 1980-81 (GRE Dec. 5 Dec. 6 1979-80 (GRE Nov. 30 Dec. 1 1978-79 (GRE Nov. 30 Dec. 1 1978-79 (GRE Nov. 26 Nov. 27 1975-76 (GRE N	Nov. 22 Minnesota Nov. 23 VCU Nov. 24 Louisville *- Durham BIG FOUR TOURNAMENT 1980-81 (GREENSBORO, N.C.) Dec. 5 North Carolina Dec. 6 NC State 1979-80 (GREENSBORO, N.C.) Nov. 30 Wake Forest Dec. 1 North Carolina 1978-79 (GREENSBORO, N.C.) Dec. 1 NC State Dec. 2 North Carolina 1977-78 (GREENSBORO, N.C.) Dec. 2 North Carolina Dec. 3 Wake Forest 1976-77 (GREENSBORO, N.C.) Nov. 26 Wake Forest Nov. 27 NC State 1975-76 (GREENSBORO, N.C.) Jan. 2 NC State Jan. 3 North Carolina 1974-75 (GREENSBORO, N.C.) Jan. 4 Wake Forest 1973-74 (GREENSBORO, N.C.) Jan. 4 Wake Forest 1973-74 (GREENSBORO, N.C.) Jan. 4 Wake Forest 1973-74 (GREENSBORO, N.C.) Jan. 5 North Carolina 1972-73 (GREENSBORO, N.C.) Dec. 15 North Carolina

	NKSGIVING CLAS	SIC
1986-87 (LAI		W 0F 40
	BYU-Hawaii	
Nov. 29	Illinois	L, 62-69
CABLE CA	AR CLASSIC	
	FRANCISCO, CALIF.)	
	Santa Clara	W 69-65
	San Francisco	L, 68-72
Dec. 9	Sali i i alicisco	L, 00 12
CAROLINA 1974-75 (COL	A CLASSIC	
		I 0E 10E
Dec. 20	Louisiana State	L, 95-105
	Princeton	W, 66-57
CHAMPIO 2020-21 (DUI	NS CLASSIC	
		1 (O 7E
Dec. I	Michigan State	L, 69-15
	V YORK, N.Y.)	
Nov. 5	Kansas	W, 68-66
2018-19 (IND	IANAPOLIS, IND.)	
Nov. 6	Kentucky	W, 118-84
2017-18 (CHIO	CAGO, ILL.)	
	Michigan State	W, 88-81
	ioingan otate	11, 00 01
2016 17 (NEW	VODE NV	
2016-17 (NEW		
Nov. 15	Kansas	L, 75-77
2015-16 (CHI		
Nov. 17	Kentucky	L, 63-74
	,	
2014-15 (IND	ANAPOLIS, IND.)	
		W, 81-71
NOV. 10	wiiciliyali state	W, OI 11
2012 14 (0111	2400 111 \	
2013-14 (CHI		
Nov. 12	Kansas	L, 83-94
2012-13 (ATL		
Nov. 13	Kentucky	W, 75-68
2011-12 (NEW	YORK, N.Y.)	
Nov. 14	Michigan State	W, 74-69
	,	
CBE CLAS	SSIC	
2010-11 (KANS	SAS CITY, MO.)	
Nov. 14		W, 97-60
	Miami (Ohio)*	W, 79-45
NOV. 22	Marquette	W, 82-77
Nov. 23	Kansas StatE	W, 82-68
* - Durham		
2006-07 (KAN	ISAS CITY, MO.)	
Nov. 12	Columbia*	W, 86-43
Nov. 13	Georgia Southern*	W, 72-48
Nov. 20	Air Force	W, 71-56
Nov. 21	Marquette	L, 62-73
* - Durham		
	VS. CANCER CLA	ASSIC
2014-15 (BRO		
Nov. 14	Presbyterian*	W, 113-44
Nov. 15	Fairfield*	W, 109-59
Nov. 21	Temple	W, 74, 54
Nov. 22	Stanford	W, 70-59
* - Durham		,
Darnam		
DIXIE CLA	ופפור	
1960-61 (RAL		W 04 55
Dec. 29	Wyoming	W, 86-59
Dec. 30	Marquette	W, 86-73
Dec. 31	North Carolina	L, 71-76

Dec. 29		1 57 00
	Michigan State Yale	L, 57-82 W, 56-53
Dec. 30 Dec. 31	Louisville	W, 56-53 W, 57-54
200.01	20 diovino	11, 01 0 1
	ALEIGH, N.C.)	
	Seton Hall	W, 69-62
Dec. 27 Dec. 28	North Carolina Wake Forest	L, 62-76 (ot) W, 79-75
Dec. 20	Make Loie2f	(OL) W, 19-13
	ALEIGH, N.C.)	
	West Virginia	W, 73-67
Dec. 28	North Carolina	L, 71-87
Dec. 29	NC State	L, 80-102
1955-56 (R	ALEIGH, N.C.)	
Dec. 29	Wyoming	W, 71-54
Dec. 30	North Carolina	L, 64-74
Dec. 31	Wake Forest	W, 64-52
1954-55 (R	ALEIGH, N.C.)	
Dec. 27	West Virginia	W, 92-79
Dec. 28	Minnesota	L, 73-79
Dec. 29	North Carolina	L, 52-65
1953-54 (R	ALEIGH, N.C.)	
	Oregon State	W, 71-6
Dec. 29	Wake Forest	W, 83-66
Dec. 30	Navy	W, 98-83
1952-52 /P	ALEIGH, N.C.)	
Dec. 29		L, 68, 69
Dec. 30	Pennsylvania	L, 80-97
Dec. 31	Princeton	W, 74-59
10E1 E2 /D/	MEICH NC	
	ALEIGH, N.C.) Columbia	L, 58-66
Dec. 28	Wake Forest	W, 79-74
Dec. 29	Southern California	L, 69-87
1050 F1 (D	N FIGU. N.O.	
	ALEIGH, N.C.) Colgate	L, 69-84
Dec. 29	North Carolina	W, 71-63
Dec. 30	Tulane	W, 74-72
10.40 50 (0	ALFIGURAL AND N	
	ALEIGH, N.C.) Penn State	L, 48-51
Dec. 29	North Carolina	L, 52-59
Dec. 30	Wake Forest	
ECAC HO	OLIDAY FESTIVAL	
ECAC HO		W, 54-52
ECAC HO 1978-79 (NI Dec. 29	DLIDAY FESTIVAL EW YORK, N.Y.)	W, 54-52 (ot) L, 84-90
ECAC HO 1978-79 (NI Dec. 29 Dec. 30	DLIDAY FESTIVAL EW YORK, N.Y.) Ohio State St. John's	W, 54-52 (ot) L, 84-90
ECAC HO 1978-79 (NI Dec. 29 Dec. 30	DLIDAY FESTIVAL EW YORK, N.Y.) Ohio State St. John's	W, 54-52 (ot) L, 84-90 L, 66-69
ECAC HO 1978-79 (NI Dec. 29 Dec. 30	DLIDAY FESTIVAL EW YORK, N.Y.) Ohio State St. John's EW YORK, N.Y.) St. Peter's	W, 54-52 (ot) L, 84-90 L, 66-69
ECAC H(1978-79 (NI Dec. 29 Dec. 30 1971-72 (NE Dec. 27 Dec. 28	DLIDAY FESTIVAL EW YORK, N.Y.) Ohio State St. John's EW YORK, N.Y.) St. Peter's Syracuse	W, 54-52 (ot) L, 84-90 L, 66-69 L, 74-77 L, 72-74
ECAC HO 1978-79 (NI Dec. 29 Dec. 30 1971-72 (NE Dec. 27 Dec. 28	DLIDAY FESTIVAL EW YORK, N.Y.) Ohio State St. John's EW YORK, N.Y.) St. Peter's Syracuse BOWL CLASSIC	W, 54-52 (ot) L, 84-90 L, 66-69 L, 74-77 L, 72-74
ECAC HO 1978-79 (NI Dec. 29 Dec. 30 1971-72 (NE Dec. 27 Dec. 28 FIESTA I 1987-88 (TI	DLIDAY FESTIVAL EW YORK, N.Y.) Ohio State St. John's EW YORK, N.Y.) St. Peter's Syracuse BOWL CLASSIC UCSON, ARIZ.)	(ot) L, 84-90 L, 66-69 L, 74-77 L, 72-74
ECAC HO 1978-79 (NI Dec. 29 Dec. 30 1971-72 (NE Dec. 27 Dec. 28 FIESTA I 1987-88 (TO Dec. 29	DLIDAY FESTIVAL EW YORK, N.Y.) Ohio State St. John's EW YORK, N.Y.) St. Peter's Syracuse BOWL CLASSIC JCSON, ARIZ.) Florida	W, 54-52 (ot) L, 84-90 L, 66-69 L, 74-77 L, 72-74 W, 93-70
ECAC H(1978-79 (NI Dec. 29 Dec. 30 1971-72 (NE Dec. 27 Dec. 28 FIESTA I 1987-88 (TI Dec. 29 Dec. 30	DLIDAY FESTIVAL EW YORK, N.Y.) Ohio State St. John's EW YORK, N.Y.) St. Peter's Syracuse BOWL CLASSIC JCSON, ARIZ.) Florida Arizona	(ot) L, 84-90 L, 66-69 L, 74-77 L, 72-74
ECAC H(1978-79 (NI Dec. 29 Dec. 30 1971-72 (NE Dec. 27 Dec. 28 FIESTA I 1987-88 (TI Dec. 29 Dec. 30 GATOR I	DLIDAY FESTIVAL EW YORK, N.Y.) Ohio State St. John's EW YORK, N.Y.) St. Peter's Syracuse BOWL CLASSIC JCSON, ARIZ.) Florida Arizona BOWL CLASSIC	W, 54-52 (ot) L, 84-90 L, 66-69 L, 74-77 L, 72-74 W, 93-70
ECAC H(1978-79 (NI) Dec. 29 Dec. 30 1971-72 (NE Dec. 27 Dec. 28 FIESTA I 1987-88 (TU Dec. 29 Dec. 30 GATOR I 1973-74 (JA	DLIDAY FESTIVAL EW YORK, N.Y.) Ohio State St. John's EW YORK, N.Y.) St. Peter's Syracuse BOWL CLASSIC JCSON, ARIZ.) Florida Arizona BOWL CLASSIC CKSONVILLE, FLA.)	W, 54-52 (ot) L, 84-90 L, 66-69 L, 74-77 L, 72-74 W, 93-70 L, 85-9
ECAC H(1978-79 (NI) Dec. 29 Dec. 30 1971-72 (NE Dec. 27 Dec. 28 FIESTA I 1987-88 (TI Dec. 29 Dec. 30 GATOR I 1973-74 (JA Dec. 26 Dec. 27 Dec.	DLIDAY FESTIVAL EW YORK, N.Y.) Ohio State St. John's EW YORK, N.Y.) St. Peter's Syracuse BOWL CLASSIC UCSON, ARIZ.) Florida Arizona BOWL CLASSIC CKSONVILLE, FLA.) Western Kentucky	W, 54-52 (ot) L, 84-90 L, 66-69 L, 74-77 L, 72-74 W, 93-70 L, 85-9 W, 75-69
ECAC HO 1978-79 (NI 1978-79 (NI 1978-79 (NI 1971-72 (NE Dec. 27 Dec. 28 FIESTA I 1987-88 (I 1987-84 (JA 1973-74 (J	DLIDAY FESTIVAL EW YORK, N.Y.) Ohio State St. John's EW YORK, N.Y.) St. Peter's Syracuse BOWL CLASSIC JCSON, ARIZ.) Florida Arizona BOWL CLASSIC Arizona BOWL CLASSIC CKSONVILLE, FLA.) Western Kentucky Florida	W, 54-52 (ot) L, 84-90 L, 66-69 L, 74-77 L, 72-74 W, 93-70 L, 85-9 W, 75-69 L, 60-77
ECAC H(1978-79 (NI) Dec. 29 Dec. 30 1971-72 (NE Dec. 27 Dec. 28 FIESTA I 1987-88 (TI Dec. 29 Dec. 30 GATOR I 1973-74 (JA Dec. 26 Dec. 27 GREAT A	DLIDAY FESTIVAL EW YORK, N.Y.) Ohio State St. John's EW YORK, N.Y.) St. Peter's Syracuse BOWL CLASSIC JCSON, ARIZ.) Florida Arizona BOWL CLASSIC CKSONVILLE, FLA.) Western Kentucky Florida ALASKA SHOOTOU	W, 54-52 (ot) L, 84-90 L, 66-69 L, 74-77 L, 72-74 W, 93-70 L, 85-9 W, 75-69 L, 60-77
ECAC H(1978-79 (NI) Dec. 29 Dec. 30 1971-72 (NE Dec. 27 Dec. 28 FIESTA I 1987-88 (TU Dec. 29 Dec. 30 GATOR I 1973-74 (JA Dec. 26 Dec. 27 GREAT A 2003-04 (A 2003-04 (DLIDAY FESTIVAL EW YORK, N.Y.) Ohio State St. John's EW YORK, N.Y.) St. Peter's Syracuse BOWL CLASSIC JCSON, ARIZ.) Florida Arizona BOWL CLASSIC CKSONVILLE, FLA.) Western Kentucky Florida ALASKA SHOOTOU INCHORAGE, ALASKA)	W, 54-52 (ot) L, 84-90 L, 66-69 L, 74-77 L, 72-74 W, 93-70 L, 85-9 W, 75-69 L, 60-77
ECAC H(1978-79 (NI) Dec. 29 Dec. 30 1971-72 (NE Dec. 27 Dec. 28 FIESTA I 1987-88 (TI Dec. 29 Dec. 30 GATOR I 1973-74 (JA Dec. 26 Dec. 27 GREAT A 2003-04 (A Nov. 27 Nov. 27 CATANA (A Nov. 27 CA	DLIDAY FESTIVAL EW YORK, N.Y.) Ohio State St. John's EW YORK, N.Y.) St. Peter's Syracuse BOWL CLASSIC JCSON, ARIZ.) Florida Arizona BOWL CLASSIC CKSONVILLE, FLA.) Western Kentucky Florida ALASKA SHOOTOU UNCHORAGE, ALASKA) Pacific	W, 54-52 (ot) L, 84-90 L, 66-69 L, 74-77 L, 72-74 W, 93-70 L, 85-9 W, 75-69 L, 60-77
ECAC H(1978-79 (NI) Dec. 29 Dec. 30 1971-72 (NE) Dec. 27 Dec. 28 FIESTA I 1987-88 (TI Dec. 29 Dec. 30 GATOR I 1973-74 (JA Dec. 26 Dec. 27 GREAT A 2003-04 (A Nov. 27 Nov. 27 Nov. 29	DLIDAY FESTIVAL EW YORK, N.Y.) Ohio State St. John's EW YORK, N.Y.) St. Peter's Syracuse BOWL CLASSIC JCSON, ARIZ.) Florida Arizona BOWL CLASSIC LCKSONVILLE, FLA.) Western Kentucky Florida ALASKA SHOOTOU INCHORAGE, ALASKA) Pacific Liberty	W, 54-52 (ot) L, 84-90 L, 66-69 L, 74-77 L, 72-74 W, 93-70 L, 85-9 W, 75-69 L, 60-77 T W, 82-69 W, 76-47
ECAC H(1978-79 (NI) Dec. 29 Dec. 30 1971-72 (NE) Dec. 27 Dec. 28 FIESTA I 1987-88 (TI Dec. 29 Dec. 30 GATOR I 1973-74 (JA Dec. 26 Dec. 27 GREAT A 2003-04 (A Nov. 27 Nov. 27 Nov. 29	DLIDAY FESTIVAL EW YORK, N.Y.) Ohio State St. John's EW YORK, N.Y.) St. Peter's Syracuse BOWL CLASSIC JCSON, ARIZ.) Florida Arizona BOWL CLASSIC CKSONVILLE, FLA.) Western Kentucky Florida ALASKA SHOOTOU UNCHORAGE, ALASKA) Pacific	W, 54-52 (ot) L, 84-90 L, 66-69 L, 74-77 L, 72-74 W, 93-70 L, 85-9 W, 75-69 L, 60-77 T W, 82-69 W, 76-47
ECAC H(1978-79 (NI) Dec. 29 Dec. 29 Dec. 30 1971-72 (NE Dec. 27 Dec. 28 FIESTA I 1987-88 (TU Dec. 29 Dec. 30 GATOR I 1973-74 (JA Dec. 26 Dec. 27 GREAT A 2003-04 (A Nov. 27 Nov. 29 Nov. 30 1998-99 (A	DLIDAY FESTIVAL EW YORK, N.Y.) Ohio State St. John's EW YORK, N.Y.) St. Peter's Syracuse BOWL CLASSIC JCSON, ARIZ.) Florida Arizona BOWL CLASSIC LCKSONVILLE, FLA.) Western Kentucky Florida ALASKA SHOOTOU INCHORAGE, ALASKA) Pacific Liberty Purdue NCHORAGE, ALASKA)	W, 54-52 (ot) L, 84-90 L, 66-69 L, 74-77 L, 72-74 W, 93-70 L, 85-9 W, 75-69 L, 60-77 T W, 82-69 W, 76-47 L, 68-78
ECAC H(1978-79 (NI) Dec. 29 Dec. 30 1971-72 (NE Dec. 27 Dec. 28 FIESTA I 1987-88 (TU Dec. 29 Dec. 30 GATOR I 1973-74 (JA Dec. 26 Dec. 27 GREAT A 2003-04 (A Nov. 27 Nov. 29 Nov. 30 1998-99 (A Nov. 26	DLIDAY FESTIVAL EW YORK, N.Y.) Ohio State St. John's EW YORK, N.Y.) St. Peter's Syracuse BOWL CLASSIC JCSON, ARIZ.) Florida Arizona BOWL CLASSIC CKSONVILLE, FLA.) Western Kentucky Florida ALASKA SHOOTOU INCHORAGE, ALASKA) Pacific Liberty Purdue NCHORAGE, ALASKA) Notre Dame	W, 54-52 (ot) L, 84-90 L, 66-69 L, 74-77 L, 72-74 W, 93-70 L, 85-91 W, 75-69 L, 60-77 T W, 82-69 W, 76-47 L, 68-78
ECAC H(1978-79 (NI) Dec. 29 Dec. 30 1971-72 (NE Dec. 27 Dec. 28 FIESTA I 1987-88 (TI Dec. 29 Dec. 30 GATOR I 1973-74 (JA Dec. 26 Dec. 27 Nov. 27 Nov. 29 Nov. 30 1998-99 (A Nov. 27 Nov. 27 Nov. 26 Nov. 27	DLIDAY FESTIVAL EW YORK, N.Y.) Ohio State St. John's EW YORK, N.Y.) St. Peter's Syracuse BOWL CLASSIC JCSON, ARIZ.) Florida Arizona BOWL CLASSIC CKSONVILLE, FLA.) Western Kentucky Florida ALASKA SHOOTOU INCHORAGE, ALASKA) Pacific Liberty Purdue NCHORAGE, ALASKA) Notre Dame Fresno State	W, 54-52 (ot) L, 84-90 L, 66-69 L, 74-77 L, 72-74 W, 93-70 L, 85-91 W, 75-69 L, 60-77 T W, 82-69 W, 76-47 L, 68-78 W, 111-82 W, 93-82
ECAC H(1978-79 (NI) Dec. 29 Dec. 30 1971-72 (NE Dec. 27 Dec. 28 FIESTA I 1987-88 (TU Dec. 29 Dec. 30 GATOR I 1973-74 (JA Dec. 26 Dec. 27 GREAT A 2003-04 (A Nov. 27 Nov. 29 Nov. 30 1998-99 (A Nov. 26	DLIDAY FESTIVAL EW YORK, N.Y.) Ohio State St. John's EW YORK, N.Y.) St. Peter's Syracuse BOWL CLASSIC JCSON, ARIZ.) Florida Arizona BOWL CLASSIC CKSONVILLE, FLA.) Western Kentucky Florida ALASKA SHOOTOU INCHORAGE, ALASKA) Pacific Liberty Purdue NCHORAGE, ALASKA) Notre Dame	W, 54-52 (ot) L, 84-90 L, 66-69 L, 74-77 L, 72-74 W, 93-70 L, 85-9 W, 75-69 L, 60-77 T W, 82-69 W, 76-47 L, 68-78
ECAC H(1978-79 (NI) Dec. 29 Dec. 29 Dec. 30 1971-72 (NE Dec. 27 Dec. 28 FIESTA I 1987-88 (TU Dec. 29 Dec. 30 GATOR I 1973-74 (JA Dec. 26 Dec. 27 GREAT A 2003-04 (A Nov. 27 Nov. 29 Nov. 30 1998-99 (A Nov. 26 Nov. 27 Nov. 28 1995-96 (A 1995-96	DLIDAY FESTIVAL EW YORK, N.Y.) Ohio State St. John's EW YORK, N.Y.) St. Peter's Syracuse BOWL CLASSIC JCSON, ARIZ.) Florida Arizona BOWL CLASSIC LCKSONVILLE, FLA.) Western Kentucky Florida ALASKA SHOOTOU INCHORAGE, ALASKA) Pacific Liberty Purdue NCHORAGE, ALASKA) Notre Dame Fresno State Cincinnati NCHORAGE, ALASKA)	W, 54-52 (ot) L, 84-90 L, 66-69 L, 74-77 L, 72-74 W, 93-70 L, 85-9 W, 75-69 L, 60-77 T W, 82-69 W, 76-47 L, 68-78 W, 93-82 L, 75-77
ECAC H(1978-79 (NI) Dec. 29 Dec. 29 Dec. 30 1971-72 (NE Dec. 27 Dec. 28 FIESTA I 1987-88 (TU Dec. 29 Dec. 30 GATOR I 1973-74 (JA Dec. 26 Dec. 27 GREAT A 2003-04 (A Nov. 27 Nov. 29 Nov. 30 1998-99 (A Nov. 26 Nov. 27 Nov. 28 1995-96 (A 1995-96	DLIDAY FESTIVAL WYORK, N.Y.) Ohio State St. John's WYORK, N.Y.) St. Peter's Syracuse BOWL CLASSIC JCSON, ARIZ.) Florida Arizona BOWL CLASSIC JCSON, ARIZ.) Florida Arizona BOWL CLASSIC JCKSONVILLE, FLA.) Western Kentucky Florida ALASKA SHOOTOU INCHORAGE, ALASKA) Pacific Liberty Purdue NCHORAGE, ALASKA) Notre Dame Fresno State Cincinnati	W, 54-52 (ot) L, 84-90 L, 66-69 L, 74-77 L, 72-74 W, 93-70 L, 85-9 W, 75-69 L, 60-77 T W, 82-69 W, 76-47 L, 68-78 W, 93-82 L, 75-77

1959-60 (RALEIGH, N.C.)

Utah

Dayton

North Carolina

W, 63-52 L, 53-75 L, 63-71

Dec. 28

Dec. 29

Dec. 30

In-Season Tournament Results

	HICAGO, ILL.)	
Dec. 2	Michigan State	W, 73-6
	F FAME TIP-OFF NCASVILLE, CONN.)	
Nov. 11		W. 94-4
Nov. 12	Grand Canyon*	W, 96-6
Nov. 19	Penn State	W, 78-6
Nov. 20	Rhode Island	W, 75-6
* - Durham		
	Y CLASSIC REENSBORO, N.C.)	
Dec. 29		W, 93-8
Dec. 30	Penn State	W, 67-5
	Y DOUBLEHEADER	
	ALEIGH, N.C.)	W 70 7
	Long Beach State Tulane	W, 79-7 W, 74-6
Jan. 6	luidile	W, /4-6
1976-77 (R	ALEIGH, N.C.)	
	East Carolina	W, 88-6
	Rice	W, 87-7
1075-76 (D	ALEIGH, N.C.)	
Dec. 26		W, 85-7
Dec. 27		W, 111-9
1074 75 15	NEIGH NO	
	ALEIGH, N.C.) Pittsburgh	W, 89-7
Dec. 28	Kent State	W, 89-7 W, 83-6
	RIAL NATIONAL CI ROVIDENCE, R.I.)	-ASSIC
		(ot) W, 70-6
Dec. 22		W, 82-7
	JKE CLASSIC	
	JRHAM, N.C.)	
Dec. 29	Davidson	L, 73-7
Dec. 30	Auburn	W, 72-7
1980-81 (D	URHAM, N.C.)	
Dec. 19		W, 91-6
Dec. 20	Detroit	W, 111-7
1979-80 (D	URHAM, N.C.)	
Dec. 28	Vermont	W, 92-6
Dec. 29	Cincinnati	(ot) W, 87-7
	V CLASSIC	
	EW YORK, N.Y.)	W 047
vec. b	Florida	W, 84-7
	AST RUTHERFORD, N.J.) Kentucky	(ot) W, 95-9
	·	(UL) W, 75°9
	AST RUTHERFORD, N.J.)	14/ 71 /
υec. 22	Kentucky	W, 71-6
	KY INVITATIONAL	
	EXINGTON, KY.)	
	Dayton	
Dec. 20	Kentucky	L, 76-9
1953-54 (L	OUISVILLE, KY.)	
Dec. 21	Kentucky	
Dec. 22	UCLA	L, 67-7
LAS VEC	GAS CLASSIC	
1972-73 (L/	AS VEGAS, NEV.)	
	UNLV	L, 83-8
Dec. 28	Purdue	L, 77-8
MAKO M	IEDICAL DUKE CLA	SSIC
INIWIND IN		
	URHAM, N.C.)	

: Resu	lts	
MAULIN	VITATIONAL	
	HAINA, HAWAII)	
Nov. 19	San Diego State	W, 90-64
Nov. 20	Auburn	W, 78-72
Nov. 21	Gonzaga	L, 87-89
2011-12 /I AL	JAINIA LIAWAII)	
Nov. 11	HAINA, HAWAII) Belmont*	W, 77-76
Nov. 21	Tennessee	W, 77-67
Nov. 22	Michigan	W, 82-75
Nov. 23	Kansas	W, 68-61
* - Durham		
2007-09 (1	ALIAINA LIAWAII)	
Nov. 19	AHAINA, HAWAII) Princeton	W, 83-61
Nov. 20	Illinois	W, 79-66
Nov. 21	Marquette	W, 77-73
	AHAINA, HAWAII)	
Nov. 19	Seton Hall	W, 80-79
Nov. 20 Nov. 21	South Carolina Ball State	W, 81-56 W, 83-71
NOV. LI	Dail State	W, 03 11
1997-98 (LA	HAINA, HAWAII)	
	Chaminade	W, 106-70
Nov. 25	Missouri	W, 82-59
Nov. 26	Arizona	W, 95-87
1002-02 (1/	AHAINA, HAWAII)	
Dec. 21	DePaul	W, 89-73
Dec. 22	Louisiana State	W, 96-67
Dec. 23	Brigham Young	W, 89-66
NEON III	OODC CLACCIC	
	OOPS CLASSIC	
Dec. 10	S VEGAS, NEV.) UNLV	W, 94-55
DEC. 10	OIVLV	W, 74 33
NIT SEAS	SON TIP-OFF	
2013-14 (NE	W YORK, N.Y.)	
Nov. 18	UNC Asheville*	W, 91-55
Nov. 19 Nov. 27	East Carolina* Alabama	W, 83-74 W, 74-64
Nov. 29	Arizona	L, 66-72
* - Durham	711120110	2,0012
	EW YORK, N.Y.)	74 40
Nov. 16 Nov. 17	Coastal Carolina* Charlotte*	W, 74-49 W, 101-59
Nov. 25	Arizona State	W, 101-59 W, 64-53
Nov. 27	Connecticut	W, 68-59
* - Durham		,
	EW YORK, N.Y.)	
Nov. 14	Boston University* Seton Hall*	W, 64-47 W, 93-40
Nov. 16 Nov. 23	Drexel	W, 93-40 W, 78-68
Nov. 25	Memphis	W, 70-67
* - Durham	·	
	EW YORK, N.Y.)	W 07 F0
Nov. 14	Princeton* Villanova*	W, 87-50
Nov. 17 Nov. 22	Texas	W, 98-85 W, 95-69
Nov. 24	Temple	W, 63-61
* - Durham		
	W YORK, N.Y.)	
Nov. 20	St. Joseph's* Vanderbilt*	W, 89-60
Nov. 22 Nov. 27	Tulsa	W, 86-57 W, 72-67
Nov. 29	Indiana	L, 69-85
* - Durham		
	W YORK, N.Y.)	
Nov. 14	Marquette*	W, 87-74
Nov. 16 Nov. 21	Boston College* Arkansas	W, 100-76 L, 88-98
Nov. 23	Notre Dame	W, 85-77
* - Durham		, 50 11

NUV. ZI	Lamar*	W, 66-6
Nov. 24	Alabama-Birmingham*	W, 66-5
Nov. 29		W, 71-7
Dec. 1	Kansas	W, 92-8
* - Houston, 1	Texas	
	IVITATIONAL DRTLAND, ORE.)	
	Furman*	W, 92-6
Nov. 23	Portland State	W, 99-8
	Texas	(ot) W. 85-7
Nov. 26	Florida	W, 87-8
* - Durham		,
	W CLASSIC	
	ONOLULU, HAWAII)	
Dec. 27	lowa Boston University	L, 71-8
Dec. 29	Boston University	W, 71-5
vec. 30	Georgia Tech	W, 76-6
	ONOLULU, HAWAII) Drake	W 101 7
	Drake Cincinnati	W, 101-7
Dec. 29	Cincinnati	W, 95-8 W, 87-7
Dec. 30	Hawaii	W, 01-1
	ONOLULU, HAWAII)	1 74-7
Dec. 28	Pacific	L, 76-7
	Navy	W, 66-6 W, 90-7
Dec. 30		W, 70 I
STEEL B		
1961-62 (PI	TTSBURGH, PA.)	l 61-6
1961-62 (PI Dec. 15	TTSBURGH, PA.) Duquesne	
1961-62 (PI Dec. 15 Dec. 16	TTSBURGH, PA.) Duquesne Arizona	W, 78-4
1961-62 (PI Dec. 15 Dec. 16	TTSBURGH, PA.) Duquesne Arizona BOWL TOURNAMEN	W, 78-4
1961-62 (PI Dec. 15 Dec. 16 SUGAR 1980-81 (N	TTSBURGH, PA.) Duquesne Arizona BOWL TOURNAMEN EW ORLEANS, LA.)	W, 78-4
1961-62 (PI Dec. 15 Dec. 16 SUGAR 1980-81 (NI Dec. 28	TTSBURGH, PA.) Duquesne Arizona BOWL TOURNAMEN EW ORLEANS, LA.) New Orleans	W, 78-4
1961-62 (PI Dec. 15 Dec. 16 SUGAR 1980-81 (NI Dec. 28 Dec. 29	TTSBURGH, PA.) Duquesne Arizona BOWL TOURNAMEN EW ORLEANS, LA.) New Orleans	W, 78-4
1961-62 (PI Dec. 15 Dec. 16 SUGAR 1980-81 (NI Dec. 28 Dec. 29	TTSBURGH, PA.) Duquesne Arizona BOWL TOURNAMEN EW ORLEANS, LA.) New Orleans Tennessee NEW ORLEANS, LA.)	W, 78-4 T W, 77-6 L, 69-9
1961-62 (PI Dec. 15 Dec. 16 SUGAR 1980-81 (NI Dec. 28 Dec. 29 1968-69 (NI Dec. 30	TTSBURGH, PA.) Duquesne Arizona BOWL TOURNAMEN EW ORLEANS, LA.) New Orleans Tennessee	W, 78-4 W, 77-6 L, 69-9 W, 73-7
1961-62 (PI Dec. 15 Dec. 16 SUGAR 1980-81 (NI Dec. 28 Dec. 29 1968-69 (NI Dec. 30 Dec. 31	TTSBURGH, PA.) Duquesne Arizona BOWL TOURNAMEN EW ORLEANS, LA.) New Orleans Tennessee NEW ORLEANS, LA.) Western Kentucky Iowa NEW ORLEANS, LA.)	W, 78-4 W, 77-6 L, 69-9 W, 73-7 W, 85-8
1961-62 (PI Dec. 15 Dec. 16 SUGAR 1980-81 (NI Dec. 28 Dec. 29 1968-69 (NI Dec. 30 Dec. 31	TTSBURGH, PA.) Duquesne Arizona BOWL TOURNAMEN EW ORLEANS, LA.) New Orleans Tennessee NEW ORLEANS, LA.) Western Kentucky Iowa NEW ORLEANS, LA.)	W, 78-4 W, 77-6 L, 69-9 W, 73-7 W, 85-8
1961-62 (PI Dec. 15 Dec. 16 SUGAR 1980-81 (NI Dec. 28 Dec. 29 1968-69 (N Dec. 30 Dec. 31	TTSBURGH, PA.) Duquesne Arizona BOWL TOURNAMEN EW ORLEANS, LA.) New Orleans Tennessee NEW ORLEANS, LA.) Western Kentucky Iowa	W, 78-4 W, 77-6 L, 69-9 W, 73-7 W, 85-8
1961-62 (PI Dec. 15 Dec. 16 SUGAR 1980-81 (NI Dec. 28 Dec. 29 1968-69 (N Dec. 30 Dec. 31	TTSBURGH, PA.) Duquesne Arizona BOWL TOURNAMEN EW ORLEANS, LA.) New Orleans Tennessee NEW ORLEANS, LA.) Western Kentucky Iowa NEW ORLEANS, LA.) Auburn Kentucky	W, 78-4 W, 77-6 L, 69-9 W, 73-7 W, 85-8
1961-62 (PI Dec. 15 Dec. 16 SUGAR 1980-81 (NI Dec. 28 Dec. 29 1968-69 (N Dec. 30 Dec. 31 1963-64 (N Dec. 30 Dec. 31	TTSBURGH, PA.) Duquesne Arizona BOWL TOURNAMEN EW ORLEANS, LA.) New Orleans Tennessee NEW ORLEANS, LA.) Western Kentucky Iowa NEW ORLEANS, LA.) AUDURN	W, 78-4 W, 77-6 L, 69-9 W, 73-7 W, 85-8
1961-62 (PI Dec. 15 Dec. 16 SUGAR 1980-81 (NI Dec. 28 Dec. 29 1968-69 (N Dec. 30 Dec. 31 1963-64 (N Dec. 30 Dec. 31 TIP OFF 1988-89 (S	TTSBURGH, PA.) Duquesne Arizona BOWL TOURNAMEN EW ORLEANS, LA.) New Orleans Tennessee NEW ORLEANS, LA.) Western Kentucky Iowa NEW ORLEANS, LA.) Auburn Kentucky CLASSIC PRINGFIELD, MASS.)	W, 77-6 L, 69-9 W, 73-7 W, 85-8 W, 84-6
1961-62 (PI Dec. 15 Dec. 16 SUGAR 1980-81 (NI Dec. 28 Dec. 29 1968-69 (NI Dec. 30 Dec. 31 TIP OFF 1988-89 (SNOV. 19	TTSBURGH, PA.) Duquesne Arizona BOWL TOURNAMEN EW ORLEANS, LA.) New Orleans Tennessee NEW ORLEANS, LA.) Western Kentucky Iowa NEW ORLEANS, LA.) Auburn Kentucky CLASSIC PRINGFIELD, MASS.)	W, 78-4 T W, 77-6 L, 69-9 W, 73-7 W, 85-8 W, 84-6 L, 79-6

I, 66-62 I, 66-54	F
W, 71-70 V, 92-86	FRANCE 1983-84 SE
V, 92-63 N, 99-81 V, 85-78 V, 87-84	Muhlose of F Indesit of Ita Monaco of Fr Rupella of Fr LeMans of Fr Leverkusen of Caen of Fran
<u>L, 71-81</u> N, 71-54 V, 76-69	GREECE/ 1988-89 SE Greece (in Ath Yugoslavia (i Duke (in Athe USSR (in Maj
I, 101-77 I, 95-83 N, 87-75	Czechoslova Spain (in Maj Spain (in Cac USSR (in Cad
L, 76-78 I, 68-66 I, 90-79	LONDON 2002-03 SI Racing Baske
L, 61-66 V, 78-47	London Towe Brighton Bea London Towe
V, 77-63 ., 69-90	
N, 73-72 I, 85-82	CHINA/D 2011-12 SEAS China Olympi
l, 84-67 L, 79-81	China Olymp China Olymp UAE National
l, 80-55	
V, 82-76	

W, 76-62

W, 75-73

W, 76-75

W, 86-81

W, 81-68

W, 84-73

Alabama-Birmingham Southern California

WEST VIRGINIA CENTENNIAL 1963-64 (MORGANTOWN, W.VA.)

Ohio State

Dec. 7 West Virginia

WOODEN CLASSIC

1999-00 (ANAHEIM, CALIF.)

Nov. 27 Southern California

WOODEN TRADITION
2002-03 (INDIANAPOLIS, IND.)

Preseason Foreign Tours (UNDER COACH K)

FRANCE	
1983-84 SEASON	
Muhlose of France	W, 110-89
Indesit of Italy	L, 91-95
Monaco of France	W, 77-60
Rupella of France	W, 116-56
LeMans of France	L, 97-107
Leverkusen of Germany	W, 87-75
Caen of France	L, 67-69
Monaco of France Rupella of France LeMans of France Leverkusen of Germany	W, 116-5 L, 97-10 W, 87-7

1988-89 SEASON	
Greece (in Athens)	L. 88-89
Italy (in Athens)	L, 87-102
Yugoslavia (in Athens)	L, 103-104
Duke (in Athens)	W, 96-81
USSR (in Majorca, Spain)	L, 73-98
Czechoslovakia (in Majorca, Spain)	W, 90-72
Spain (in Majorca, Spain)	W, 69-68
Spain (in Cadiz, Spain)	L, 92-93
USSR (in Cadiz, Spain)	L, 81-114
Czechoslovakia (in Cadiz, Spain)	W, 98-94

2002-03 SEASON	
Racing Basket Antwerpen	W, 96-71
London Towers	L, 84-94
Brighton Bears	W, 93-85
London Towers	W, 89-70

"INTERNATIONAL CHALLENGE SERIES"



CHINA/DUBAI	"FRIENDSHIP GAMES"
2011-12 SEASON	
China Olympic Team (in Kunshan	w, 77-64
China Olympic Team (in Shangha	ai) W, 78-66
China Olympic Team (in Beijing)	W, 93-78
UAE National Team	W, 86-66



CANADA	"DUKE CANADA TOUR"
2018-19 SEASON	
Ryerson Univ. (in Toronto)	W, 86-67
Univ. of Toronto (in Toronto)	W, 96-60
McGill Univ. (in Montreal)	W, 103-58

Dec. 28

Dec. 29

Dec. 6

Nov. 30

CHARTING DUKE IN THE POLLS (AP ONLY)

Total Polls Ranked	841
Top 10 Rankings	697
Top 5 Rankings	426
Longest Consecutive Polls Ranked	2001
Current Streak	

YEARS RANKED

<u>Total Years</u>	60
Consecutive Years	38
Current Streak	38

FINAL POLL

IIIIALIVEL	
Total Polls	49
Top 10	38
High Rank	1 (eight times)

NO. 1 RANKING

Total Rankings	144
Most No. 1 Weeks in Succession	18 (1992)

WEEKS RANKED BY RANKING

First Ranked: Dec. 11, 1951 (No. 12) **Last Ranked**: Final 2020 poll (No. 11)

Rank	Weeks
No. 1	144
No. 2	85
No. 3	75
No. 4	58
No. 5	63
No. 6	72
No. 7	60
No. 8	57
No. 9	40
No. 10	43
No. 11	18
No. 12	16
No. 13	15
No. 14	15
No. 15	13
No. 16	12
No. 17	17
No. 18	11
No. 19	11
No. 20	<u>9</u> 5
No. 21	5
No. 22	_
No. 23	1
No. 24	1
No. 25	

^{1 -} Duke was ranked in the top 25 of 200 consecutive AP polls from 1997 through 2007, the third-longest streak in college basketball history.

ALL-TIME CONSECUTIVE AP POLLS RANKED

Team	Consecutive AP Polls Ranked
Kansas	231 (2009-21)
UCLA	221 (1966-80)
Duke	200 (1996-07)
North Carolina	172 (1990-00)
North Carolina	171 (1972-82)
Duke	167 (2007-16)
Marquette	166 (1969-79)
Kentucky	164 (1990-99)
Kansas	145 (1991-99)
Duke	143 (1986-95)

IN THE POLLS

The Duke basketball program has held a prominent spot in the national basketball scene since the beginning of the post-World War II era. The final national rankings are just one measuring stick in which the Blue Devils are among the elite in the history of the sport.

In the Coach K era, which began in 1980-81, Duke has finished in the Associated Press Top 25 a total of 33 seasons, including eight times as the No. 1 team in the nation. With consecutive AP number one finishes from 1999-2002, Duke became the first school in college basketball history to be ranked at the top of the final AP poll for four straight years.

- Duke has been ranked No. 1 at some point in the season in 23 of the past 36 years (AP & USA Today polls).
- Mike Krzyzewski has spent more weeks ranked in the Top 25 (649 weeks), top 10 (556) and No. 1 (126) than any other active coach (AP poll only).
- Duke has been ranked No. 1 in 113 weeks since 1990, the most by any school in the nation. The next closest school is Kansas at 64 weeks during the same time period.
- Duke has been No. 1 for 126 weeks (254 games, 219-35) in the AP poll in the Coach K era.
- Of the 1,399 games coached at Duke by Mike Krzyzewski, 1,238 of them have come as a ranked team (88.4 percent). Duke's record as a ranked team since 1981 is 1,007-231 (.813).
- Under Coach K, Duke has played more games as a No. 1 team (254) than as an unranked team (161).
- The Blue Devils were ranked in the Top 25 of the AP poll in 380 consecutive games (Nov. 20. 1996-Feb. 11, 2007).
- Duke has been ranked No. 1 in the nation 144 weeks overall, surpassing UCLA (134) for the highest figure in NCAA history.
- Duke finished in the top 10 for 10 consecutive seasons from 1997-2006 -- second all-time behind UCLA (13 straight years from 1967-79)
- Duke's 1991-92 team is one of only 14 schools in college basketball history to be ranked No. 1 for the entire season.
- Entering the 2021-22 season, Duke has been ranked in 461 of the last 472 AP polls.

NO. 1. BLUE DEVILS

Duke has been ranked No. 1 in the AP Poll in 20 different seasons under Mike Krzyzewski.

SEASONS RANKED NO. 1

Mike Krzyzewski	20
John Wooden	12
Roy Williams	12
Dean Smith	10

FINAL NO. 1 RANKINGS

Since 1986, Duke has claimed the No. 1 ranking in the final AP poll eight times. The Blue Devils finished the season ranked No. 1 in the AP poll for four consecutive seasons (1999-2002), an unprecedented feat in college basketball history.

END OF SEASON NO. 1 RANKINGS | SINCE 1986

Duke	8
Kansas	4
Kentucky	3
North Carolina	3
Gonzaga	2
Ohio State	2
UNLV	2

COACH K AT NO. 1

Mike Krzyzewski has coached in 254 games with his Blue Devils as the nation's No. 1 team (AP poll only), compiling a 219-35 (.862) record. Coach K's 254 games and 216 wins at No. 1 are most in NCAA history.

	No. of Games	
Coach	as No. 1 Team	Record (Pct.)
^ Mike Krzyzewski	254	219-35 (.862)
John Wooden	228	217-11 (.952)
Adolph Rupp	131	117-14 (.893)
Roy Williams	119	101-18 (.849)
Dean Smith	116	98-18 (.845)
^ active coach		

NO. 1 RANKINGS SINCE 1997-98

Since the 1997-98 season, Duke has been ranked No. 1 in the Associated Press poll 89 weeks, 36 more than the next closest team. The Blue Devils reached the top ranking in seven consecutive seasons from 1998-2004, becoming just the second program in NCAA history to accomplish that feat. UCLA holds the record with 12 consecutive seasons being ranked No. 1 at some point (1964-75). Duke finished the season ranked No. 1 in the AP poll for four consecutive seasons (1999-2002), an unprecedented feat in college basketball history.

C-----

Takal Washa

	Seasons	iotai weeks
Team	Ranked No. 1	Ranked No. 1
Duke	15	89
Kansas	10	53
North Carolina	7	39
Kentucky	9	38
Connecticut	6	28
Gonzaga	5	33
Arizona	5	27
Villanova	3	19
Stanford	3	16

2021-22 DUKE MEN'S BASKETBALL

ASSOCIATED PRESS						f wen 2 byzkelbyti	
	1955	1962	1969	1976	1983	FINAL NO 1 DANKINGS (AD)	-
	1. San Francisco	1. Ohio State	1. UCLA	1. Indiana	1. Houston	FINAL NO. 1 RANKINGS (AP)	
FINAL TOP 10						(SINCE 1986)	
40.40				2. Marquette			
1949	3. LaSalle	3. Kentucky	3. Santa Clara	3. UNLV	3. St. John's	Duke 8	3
1. Kentuck		4. Mississippi State	4. North Carolina	4. Rutgers	4. Virginia	Kansas	4
2. Oklahoma Stat		5. Bradley	5. Davidson	5. UCLA	5. Indiana	Kentucky	ã
3. St. Loui		6. Kansas State	6. Purdue	6. Alabama	6. UNLV	North Carolina	
4. Illinoi		7. Utah	7. Kentucky	7. Notre Dame	7. UCLA	Gonzaga	
5. W. Kentuck		8. Bowling Green	8. St. John's	8. North Carolina	8. North Carolina		
6. Minnesot		9. Colorado	9. Duquesne	9. Michigan	9. Arkansas	Ohio State	
7. Bradle	10. Oregon State	10. Duke	10. Villanova	10. W. Michigan	10. Missouri	UNLV	_
San Francisc)					Temple	1
9. Tulan		1963	1970	1977	1984	Arizona	1
10. Bowling Gree	1. San Francisco	1. Cincinnati	1. Kentucky	1. Michigan	1. North Carolina	Oklahoma	1
	2. NC.State	2. Duke	2. UCLA	2. UCLA	Georgetown	Indiana	1
1950	3. Dayton	3. Loyola, Chicago	St. Bonaventure	Kentucky	Kentucky	UCLA	1
1. Bradle	, 4. lowa	4. Arizona State	 Jacksonville 	4. UNLV	4. DePaul	Massachusetts	1
2. Ohio Stat		5. Wichita State	New Mexico St.	5. North Carolina	5. Houston	Stanford	1
Kentuck		6. Mississippi State	6. South Carolina	6. Syracuse	6. Illinois		1
4. Holy Cros		7. Ohio State	7. lowa	7. Marquette	7. Oklahoma	Illinois	1
5. N.C Stat		8. Illinois	8. Marquette	8. San Francisco	8. Arkansas	Louisville	1
6. Duquesn	-	9. NYU	9. Notre Dame	9. Wake Forest	9. Texas-El Paso	Florida	1
7. UCL		10. Colorado	10. NC State	10. Notre Dame	10. Purdue	Villanova	1
8. W. Kentuck						Virginia	1
9. St. John'		1964	1971	1978	1985		
10. LaSall	- 1	1. UCLA	1. UCLA	1. Kentucky	1. Georgetown		
iv. Lasdii	2. Kansas	2. Michigan	2. Marquette	2. UCLA	2. Michigan	DUKE'S FINAL TOP 25 RANKINGS	
1951	3. Kentucky	3. Duke	3. Pennsylvania	3. DePaul	3. St. John's		
1. Kentuck		4. Kentucky	4. Kansas	4. Michigan State	4. Oklahoma	YEAR AP COACHES	ç
Oklahoma Stat		5. Wichita State	5. USC	5. Arkansas	5. Memphis State		
		6. Oregon State	6. South Carolina	6. Notre Dame	6. Georgia Tech		
 Columbi Kansas Stat 		7. Villanova	7. W. Kentucky	7. Notice Daille	7. North Carolina	1954 15 20	
		8. Loyola, Chicago				<u>1956</u> 17 18	3
5. Illinoi						1958 10 13	3
6. Bradle						1960 18 15	ō
7. Indian		10. Davidson	10. Ohio State	10. Kansas		1961 10 9	9
8. NC Stat		10/5	1072	1070	1007	1962 10 13	3
9. St. John'		1965	1972	1979	1986	1963 2 2	2
10. St. Loui		1. Michigan	1. UCLA	1. Indiana State	1. Duke	1964 3	
	2. Cincinnati	2. UCLA	2. North Carolina	2. UCLA	2. Kansas	1965 10	
1952	3. Kansas State	3. St. Joseph's	3. Pennsylvania	3. Michigan State	3. Kentucky	1000 10	2
1. Kentuck		4. Providence	4. Louisville	4. Notre Dame	4. St. John's	1966 2 2	
2. Illinoi		5. Vanderbilt	5. Long Beach State	5. Arkansas	5. Michigan	1967 NR 19	
Kansas Stat		6. Davidson	6. South Carolina	6. DePaul	6. Georgia Tech	1968 10 1	
4. Duquesn		7. Minnesota	7. Marquette		7. Louisville	1978 7)
5. St. Loui		8. Villanova	8. SW Louisiana	8. Syracuse	8. North Carolina	1979 11	7
6. Washingto		9. BYU	9. BYU	9. North Carolina	9. Syracuse	1980 14 16	5
7. low	10. Duke	10. Duke	10. Florida State	10. Marquette	10. Notre Dame	1984 14 14	
8. Kansa						1985 10 12	
O W+ V::-:							
West Virgini		1966	1973	1980	1987		
10. St. John'	1959	1966 1. Kentucky	1973 1. UCLA_	1980 _1. DePaul	1987 _ 1. UNLV	1986 1	•
	1959					1986 1 1987 17 NF	R
	1959 1. Kansas State	1. Kentucky	1. UCLA	1. DePaul	1. UNLV	1986 1 1987 17 NF 1988 5	R 5
10. St. John'	1959 1. Kansas State 2. Kentucky 3. Mississippi State	1. Kentucky 2. Duke	1. UCLA 2. NC State	1. DePaul 2. LSU	1. UNLV 2. North Carolina	1986 1 1987 17 NF 1988 5 5 1989 9 7	R 5
10. St. John' 1953 1. Indian	1. Kansas State 2. Kentucky 3. Mississippi State 4. Bradley	1. Kentucky 2. Duke 3. Texas-El Paso	1. UCLA 2. NC State 3. Long Beach State	1.DePaul2.LSU3.Kentucky	1. UNLV 2. North Carolina 3. Indiana	1986 1 1987 17 NF 1988 5 5 1989 9 7 1990 15 14	R 5 7
10. St. John' 1953 1. Indian 2. Seton Ha	1. Kansas State 2. Kentucky 3. Mississippi State 4. Bradley 5. Cincinnati	 Kentucky Duke Texas-El Paso Kansas 	1. UCLA 2. NC State 3. Long Beach State 4. Providence	1. DePaul 2. LSU 3. Kentucky 4. Louisville	1. UNLV 2. North Carolina 3. Indiana 4. Georgetown	1986 1 1987 17 NF 1988 5 5 1989 9 7 1990 15 14 1991 6 6	R 5 7
10. St. John' 1953 1. Indian. 2. Seton Ha	1959	1. Kentucky 2. Duke 3. Texas-El Paso 4. Kansas 5. St. Joseph's	1. UCLA 2. NC State 3. Long Beach State 4. Providence 5. Marquette	1. DePaul 2. LSU 3. Kentucky 4. Louisville 5. Oregon State	1. UNLV 2. North Carolina 3. Indiana 4. Georgetown 5. DePaul	1986 1 1987 17 NF 1988 5 5 1989 9 7 1990 15 14 1991 6 6 1992 1 6	R 5 7 4
10. St. John 1953 1. Indian 2. Seton Ha 3. Kansa 4. Washingto	1959	1. Kentucky 2. Duke 3. Texas-El Paso 4. Kansas 5. St. Joseph's 6. Loyola, Chicago	1. UCLA 2. NC State 3. Long Beach State 4. Providence 5. Marquette 6. Indiana	1. DePaul 2. LSU 3. Kentucky 4. Louisville 5. Oregon State 6. Syracuse	1. UNLV 2. North Carolina 3. Indiana 4. Georgetown 5. DePaul 6. lowa	1986 1 1987 17 NF 1988 5 5 1989 9 7 1990 15 14 1991 6 6	R 5 7 4
10. St. John 1953 1. Indian 2. Seton Ha 3. Kansa 4. Washingto 5. LSI	1959	1. Kentucky 2. Duke 3. Texas-El Paso 4. Kansas 5. St. Joseph's 6. Loyola, Chicago 7. Cincinnati	1. UCLA 2. NC State 3. Long Beach State 4. Providence 5. Marquette 6. Indiana 7. SW Louisiana	1. DePaul 2. LSU 3. Kentucky 4. Louisville 5. Oregon State 6. Syracuse 7. Indiana	1. UNLV 2. North Carolina 3. Indiana 4. Georgetown 5. DePaul 6. lowa 7. Purdue	1986 1 1987 17 NF 1988 5 5 1989 9 7 1990 15 14 1991 6 6 1992 1 6	R 5 7 4 6
10. St. John 1953 1. Indian 2. Seton Ha 3. Kansa 4. Washingto 5. LSI 6. LaSall	1959	1. Kentucky 2. Duke 3. Texas-El Paso 4. Kansas 5. St. Joseph's 6. Loyola, Chicago 7. Cincinnati 8. Vanderbilt	1. UCLA 2. NC State 3. Long Beach State 4. Providence 5. Marquette 6. Indiana 7. SW Louisiana 8. Maryland	1. DePaul 2. LSU 3. Kentucky 4. Louisville 5. Oregon State 6. Syracuse 7. Indiana 8. Maryland	1. UNLV 2. North Carolina 3. Indiana 4. Georgetown 5. DePaul 6. Iowa 7. Purdue 8. Temple	1986 1 1987 17 NF 1988 5 5 1989 9 7 1990 15 14 1991 6 6 1992 1 1993 10 9 1994 6 6	R 5 7 4 6 1 9
10. St. John' 1953 1. Indian 2. Seton Ha 3. Kansa 4. Washingto 5. LSI 6. LaSall 7. St. John'	1959	 Kentucky Duke Texas-El Paso Kansas St. Joseph's Loyola, Chicago Cincinnati Wanderbilt Michigan 	UCLA NC State NC State NC State Marquette NC State NC	1. DePaul 2. LSU 3. Kentucky 4. Louisville 5. Oregon State 6. Syracuse 7. Indiana 8. Maryland 9. Ohio State	1. UNLV 2. North Carolina 3. Indiana 4. Georgetown 5. DePaul 6. Iowa 7. Purdue 8. Temple 9. Alabama	1986 1 1987 17 NF 1988 5 5 1989 9 7 1990 15 14 1991 6 6 1992 1 1993 1993 10 9 1994 6 2 1997 8 1	R 5 7 4 6 1
10. St. John' 1953 1. Indian 2. Seton Ha 3. Kansa 4. Washingto 5. LSI 6. LaSall 7. St. John'	1959	 Kentucky Duke Texas-El Paso Kansas St. Joseph's Loyola, Chicago Cincinnati Wanderbilt Michigan 	UCLA NC State NC State NC State Marquette NC State NC	1. DePaul 2. LSU 3. Kentucky 4. Louisville 5. Oregon State 6. Syracuse 7. Indiana 8. Maryland 9. Ohio State	1. UNLV 2. North Carolina 3. Indiana 4. Georgetown 5. DePaul 6. Iowa 7. Purdue 8. Temple 9. Alabama	1986 1 1987 17 NF 1988 5 5 1989 9 7 1990 15 14 1991 6 6 1992 1 1993 10 9 1994 6 2 1997 8 1 1998 3 5	R 5 7 4 6 1 9 2 11 5
10. St. John' 1953 1. Indian 2. Seton Ha 3. Kansa 4. Washingto 5. LSI 6. LaSall 7. St. John' 8. Oklahoma Stat 9. Duquesn	1959	1. Kentucky 2. Duke 3. Texas-El Paso 4. Kansas 5. St. Joseph's 6. Loyola, Chicago 7. Cincinnati 8. Vanderbilt 9. Michigan 10. W. Kentucky	1. UCLA 2. NC State 3. Long Beach State 4. Providence 5. Marquette 6. Indiana 7. SW Louisiana 8. Maryland 9. Kansas State 10. Minnesota	1. DePaul 2. LSU 3. Kentucky 4. Louisville 5. Oregon State 6. Syracuse 7. Indiana 8. Maryland 9. Ohio State 10. Georgetown	1. UNLV 2. North Carolina 3. Indiana 4. Georgetown 5. DePaul 6. Iowa 7. Purdue 8. Temple 9. Alabama 10. Syracuse	1986 1 1987 17 NF 1988 5 5 1989 9 7 1990 15 14 1991 6 6 1992 1 1993 1993 10 9 1994 6 2 1997 8 1 1998 3 5 1999 1 2	R 5 7 4 6 1 9 2 11 5 2
10. St. John' 1953 1. Indian 2. Seton Ha 3. Kansa 4. Washingto 5. LSI 6. LaSall 7. St. John'	1959	1. Kentucky 2. Duke 3. Texas-El Paso 4. Kansas 5. St. Joseph's 6. Loyola, Chicago 7. Cincinnati 8. Vanderbilt 9. Michigan 10. W. Kentucky 1967 1. UCLA	1. UCLA 2. NC State 3. Long Beach State 4. Providence 5. Marquette 6. Indiana 7. SW Louisiana 8. Maryland 9. Kansas State 10. Minnesota	1. DePaul 2. LSU 3. Kentucky 4. Louisville 5. Oregon State 6. Syracuse 7. Indiana 8. Maryland 9. Ohio State 10. Georgetown 1981 1. DePaul	1. UNLV 2. North Carolina 3. Indiana 4. Georgetown 5. DePaul 6. lowa 7. Purdue 8. Temple 9. Alabama 10. Syracuse 1988 1. 1. Temple	1986 1 1987 17 NF 1988 5 5 1989 9 7 1990 15 14 1991 6 6 1992 1 1993 10 9 1994 6 2 2 1997 8 1 1998 3 5 1999 1 2 2000 1 2	R 5 7 4 6 1 9 2 11 5 2
10. St. John' 1953 1. Indian 2. Seton Ha 3. Kansa 4. Washingto 5. LSI 6. LaSall 7. St. John' 8. Oklahoma Stat 9. Duquesn 10. Notre Dam	1959	1. Kentucky 2. Duke 3. Texas-El Paso 4. Kansas 5. St. Joseph's 6. Loyola, Chicago 7. Cincinnati 8. Vanderbilt 9. Michigan 10. W. Kentucky 1967 1. UCLA 2. Louisville	1. UCLA 2. NC State 3. Long Beach State 4. Providence 5. Marquette 6. Indiana 7. SW Louisiana 8. Maryland 9. Kansas State 10. Minnesota 1974 1. NC State 2. UCLA	1. DePaul 2. LSU 3. Kentucky 4. Louisville 5. Oregon State 6. Syracuse 7. Indiana 8. Maryland 9. Ohio State 10. Georgetown 1981 1. DePaul 2. Oregon State	1. UNLV 2. North Carolina 3. Indiana 4. Georgetown 5. DePaul 6. Iowa 7. Purdue 8. Temple 9. Alabama 10. Syracuse 1988 1. 1. Temple 2. Arizona	1986 1 1987 17 NF 1988 5 5 1989 9 7 1990 15 14 1991 6 6 1992 1 1993 1994 6 2 1997 8 1 1998 3 5 1999 1 2 2000 1 2 2001 1 2	R 5 7 4 6 1 9 2 11 5 2 4 1
10. St. John' 1953 1. Indian 2. Seton Ha 3. Kansa 4. Washingto 5. LSI 6. LaSall 7. St. John' 8. Oklahoma Stat 9. Duquesn 10. Notre Dam	1959	1. Kentucky 2. Duke 3. Texas-El Paso 4. Kansas 5. St. Joseph's 6. Loyola, Chicago 7. Cincinnati 8. Vanderbilt 9. Michigan 10. W. Kentucky 1967 1. UCLA 2. Louisville 3. Kansas	1. UCLA 2. NC State 3. Long Beach State 4. Providence 5. Marquette 6. Indiana 7. SW Louisiana 8. Maryland 9. Kansas State 10. Minnesota 1974 1. NC State 2. UCLA 3. Marquette	1. DePaul 2. LSU 3. Kentucky 4. Louisville 5. Oregon State 6. Syracuse 7. Indiana 8. Maryland 9. Ohio State 10. Georgetown 1981 1. DePaul 2. Oregon State 3. Virginia	1. UNLV 2. North Carolina 3. Indiana 4. Georgetown 5. DePaul 6. Iowa 7. Purdue 8. Temple 9. Alabama 10. Syracuse 1988 1. Temple 2. Arizona 3. Purdue	1986 1 1987 17 NF 1988 5 5 1989 9 7 1990 15 14 1991 6 6 1992 1 1993 1993 10 9 1994 6 2 1997 8 1 1998 3 5 1999 1 2 2000 1 2 2001 1 2 2002 1 5	R 5 7 4 6 1 9 2 11 5 2 4 1 5
10. St. John' 1953 1. Indian 2. Seton Ha 3. Kansa 4. Washingto 5. LSI 6. LaSall 7. St. John' 8. Oklahoma Stat 9. Duquesn 10. Notre Dam 1954 1. Kentuck	1959	1. Kentucky 2. Duke 3. Texas-El Paso 4. Kansas 5. St. Joseph's 6. Loyola, Chicago 7. Cincinnati 8. Vanderbilt 9. Michigan 10. W. Kentucky 1967 1. UCLA 2. Louisville 3. Kansas 4. North Carolina	1. UCLA 2. NC State 3. Long Beach State 4. Providence 5. Marquette 6. Indiana 7. SW Louisiana 8. Maryland 9. Kansas State 10. Minnesota 1974 1. NC State 2. UCLA 3. Marquette 4. Maryland	1. DePaul 2. LSU 3. Kentucky 4. Louisville 5. Oregon State 6. Syracuse 7. Indiana 8. Maryland 9. Ohio State 10. Georgetown 1981 1. DePaul 2. Oregon State 3. Virginia 4. LSU	1. UNLV 2. North Carolina 3. Indiana 4. Georgetown 5. DePaul 6. Iowa 7. Purdue 8. Temple 9. Alabama 10. Syracuse 1988 1. Temple 2. Arizona 3. Purdue 4. Oklahoma	1986 1 1987 17 NF 1988 5 5 1989 9 7 1990 15 12 1991 6 6 1992 1 9 1993 10 9 1994 6 2 1997 8 1 1998 3 5 1999 1 2 2000 1 2 2001 1 2 2002 1 5 2003 7 5	R 5 7 4 6 1 9 2 1 5 2 4 1 5 9
10. St. John' 1953 1. Indian 2. Seton Ha 3. Kansa 4. Washingto 5. LS' 6. LaSall 7. St. John' 8. Oklahoma Stat 9. Duquesn 10. Notre Dam 1954 1. Kentuck 2. LaSall	1959	1. Kentucky 2. Duke 3. Texas-El Paso 4. Kansas 5. St. Joseph's 6. Loyola, Chicago 7. Cincinnati 8. Vanderbilt 9. Michigan 10. W. Kentucky 1967 1. UCLA 2. Louisville 3. Kansas 4. North Carolina 5. Princeton	1. UCLA 2. NC State 3. Long Beach State 4. Providence 5. Marquette 6. Indiana 7. SW Louisiana 8. Maryland 9. Kansas State 10. Minnesota 1974 1. NC State 2. UCLA 3. Marquette 4. Maryland 5. Notre Dame	1. DePaul 2. LSU 3. Kentucky 4. Louisville 5. Oregon State 6. Syracuse 7. Indiana 8. Maryland 9. Ohio State 10. Georgetown 1981 1. 2. Oregon State 3. Virginia 4. LSU 5. Arizona State	1. UNLV 2. North Carolina 3. Indiana 4. Georgetown 5. DePaul 6. Iowa 7. Purdue 8. Temple 9. Alabama 10. Syracuse 1988 1. Temple 2. Arizona 3. Purdue 4. Oklahoma 5. Duke	1986 1 1987 17 NF 1988 5 5 1989 9 7 1990 15 14 1991 6 6 1992 1 9 1993 10 9 1994 6 2 1997 8 1 1998 3 5 1999 1 2 2000 1 2 2001 1 2 2002 1 5 2003 7 9 2004 6 2	R 5 7 4 6 1 9 2 11 5 2 4 1 5 9 2
10. St. John' 1953 1. Indian 2. Seton Ha 3. Kansa 4. Washingto 5. LSI 6. LaSall 7. St. John' 8. Oklahoma Stat 9. Duquesn 10. Notre Dam 1954 1. Kentuck 2. LaSall 3. Holy Cros	1959	1. Kentucky 2. Duke 3. Texas-El Paso 4. Kansas 5. St. Joseph's 6. Loyola, Chicago 7. Cincinnati 8. Vanderbilt 9. Michigan 10. W. Kentucky 1967 1. UCLA 2. Louisville 3. Kansas 4. North Carolina 5. Princeton 6. W. Kentucky	1. UCLA 2. NC State 3. Long Beach State 4. Providence 5. Marquette 6. Indiana 7. SW Louisiana 8. Maryland 9. Kansas State 10. Minnesota 1974 1. NC State 2. UCLA 3. Marquette 4. Maryland 5. Notre Dame 6. Michigan	1. DePaul 2. LSU 3. Kentucky 4. Louisville 5. Oregon State 6. Syracuse 7. Indiana 8. Maryland 9. Ohio State 10. Georgetown 1981 1. DePaul 2. Oregon State 3. Virginal 4. LSU 5. Arizona State 6. North Carolina	1. UNLV 2. North Carolina 3. Indiana 4. Georgetown 5. DePaul 6. lowa 7. Purdue 8. Temple 9. Alabama 10. Syracuse 1988 1. Temple 2. Arizona 3. Purdue 4. Oklahoma 5. Duke 6. Kentucky	1986 1 1987 17 NF 1988 5 5 1989 9 7 1990 15 12 1991 6 6 1992 1 9 1993 10 9 1994 6 2 1997 8 1 1998 3 5 1999 1 2 2000 1 2 2001 1 2 2002 1 5 2003 7 5	R 5 7 4 6 1 9 2 11 5 2 4 1 5 9 2
10. St. John' 1953 1. Indian 2. Seton Ha 3. Kansa 4. Washingto 5. LSI 6. LaSall 7. St. John' 8. Oklahoma Stat 9. Duquesn 10. Notre Dam 1954 1. Kentuck 2. LaSall 3. Holy Cros 4. Indian	1959	1. Kentucky 2. Duke 3. Texas-El Paso 4. Kansas 5. St. Joseph's 6. Loyola, Chicago 7. Cincinnati 8. Vanderbilt 9. Michigan 10. W. Kentucky 1967 1. UCLA 2. Louisville 3. Kansas 4. North Carolina 5. Princeton 6. W. Kentucky 7. Houston	1. UCLA 2. NC State 3. Long Beach State 4. Providence 5. Marquette 6. Indiana 7. SW Louisiana 8. Maryland 9. Kansas State 10. Minnesota 1974 1. NC State 2. UCLA 3. Marquette 4. Maryland 5. Notre Dame 6. Michigan 7. Kansas	1. DePaul 2. LSU 3. Kentucky 4. Louisville 5. Oregon State 6. Syracuse 7. Indiana 8. Maryland 9. Ohio State 10. Georgetown 1981 1. DePaul 2. Oregon State 3. Virginia 4. LSU 5. Arizona State 6. North Carolina 7. Indiana	1. UNLV 2. North Carolina 3. Indiana 4. Georgetown 5. DePaul 6. lowa 7. Purdue 8. Temple 9. Alabama 10. Syracuse 1988 1. 2. Arizona 3. Purdue 4. Oklahoma 5. Duke 6. Kentucky 7. North Carolina	1986 1 1987 17 NF 1988 5 5 1989 9 7 1990 15 14 1991 6 6 1992 1 9 1993 10 9 1994 6 2 1997 8 1 1998 3 5 1999 1 2 2000 1 2 2001 1 2 2002 1 5 2003 7 9 2004 6 2	R 5 7 4 6 1 9 2 11 5 2 4 1 5 9 2 7
10. St. John' 1953 1. Indian 2. Seton Ha 3. Kansa 4. Washingto 5. LSI 6. LaSall 7. St. John' 8. Oklahoma Stat 9. Duquesn 10. Kentuck 2. LaSall 3. Holy Cros 4. Indian 5. Duquesn	1959	1. Kentucky 2. Duke 3. Texas-El Paso 4. Kansas 5. St. Joseph's 6. Loyola, Chicago 7. Cincinnati 8. Vanderbilt 9. Michigan 10. W. Kentucky 1967 1. UCLA 2. Louisville 3. Kansas 4. North Carolina 5. Princeton 6. W. Kentucky 7. Houston 8. Tennessee	1. UCLA 2. NC State 3. Long Beach State 4. Providence 5. Marquette 6. Indiana 7. SW Louisiana 8. Maryland 9. Kansas State 10. Minnesota 1974 1. NC State 2. UCLA 3. Marquette 4. Maryland 5. Notre Dame 6. Michigan 7. Kansas 8. Providence	1. DePaul 2. LSU 3. Kentucky 4. Louisville 5. Oregon State 6. Syracuse 7. Indiana 8. Maryland 9. Ohio State 10. Georgetown 1981 1. DePaul 2. Oregon State 3. Virginia 4. LSU 5. Arizona State 6. North Carolina 7. Indiana 8. Kentucky	1. UNLV 2. North Carolina 3. Indiana 4. Georgetown 5. DePaul 6. lowa 7. Purdue 8. Temple 9. Alabama 10. Syracuse 1988 1. Temple 2. Arizona 3. Purdue 4. Oklahoma 5. Duke 6. Kentucky 7. North Carolina 8. Pittsburgh	1986 1 1987 17 NF 1988 5 5 1989 9 7 1990 15 14 1991 6 6 1992 1 1993 1994 6 2 1997 8 1 1998 3 5 1999 1 2 2000 1 2 2001 1 2 2002 1 5 2003 7 9 2004 6 2 2005 3 7 2006 1 7	R 5 7 4 6 1 9 2 11 5 2 4 1 5 9 2 7 7
10. St. John' 1953 1. Indian 2. Seton Ha 3. Kansa 4. Washingto 5. LSI 6. LaSall 7. St. John' 8. Oklahoma Stat 9. Duquesn 10. Notre Dam 1954 1. Kentuck 2. LaSall 3. Holy Cros 4. Indian 5. Duques 6. Notre Dam	1959	1. Kentucky 2. Duke 3. Texas-El Paso 4. Kansas 5. St. Joseph's 6. Loyola, Chicago 7. Cincinnati 8. Vanderbilt 9. Michigan 10. W. Kentucky 1967 1. UCLA 2. Louisville 3. Kansas 4. North Carolina 5. Princeton 6. W. Kentucky 7. Houston 8. Tennessee 9. Boston College	1. UCLA 2. NC State 3. Long Beach State 4. Providence 5. Marquette 6. Indiana 7. SW Louisiana 8. Maryland 9. Kansas State 10. Minnesota 1974 1. NC State 2. UCLA 3. Marquette 4. Maryland 5. Notre Dame 6. Michigan 7. Kansas 8. Providence 9. Indiana	1. DePaul 2. LSU 3. Kentucky 4. Louisville 5. Oregon State 6. Syracuse 7. Indiana 8. Maryland 9. Ohio State 10. Georgetown 1981 1. DePaul 2. Oregon State 3. Virginia 4. LSU 5. Arizona State 6. North Carolina 7. Indiana 8. Kentucky 9. Notre Dame	1. UNLV 2. North Carolina 3. Indiana 4. Georgetown 5. DePaul 6. Iowa 7. Purdue 8. Temple 9. Alabama 10. Syracuse 1988 1. Temple 2. Arizona 3. Purdue 4. Oklahoma 5. Duke 6. Kentucky 7. North Carolina 8. Pittsburgh 9. Syracuse	1986 1 1987 17 NF 1988 5 5 1989 9 7 1990 15 12 1991 6 6 1992 1 1993 1994 6 2 1997 8 1 1998 3 5 1999 1 2 2000 1 2 2001 1 2 2002 1 5 2003 7 9 2004 6 2 2005 3 7 2006 1 6 2008 9 16	R 5 7 4 6 1 9 2 11 5 2 4 1 5 9 2 7 7 6
10. St. John' 1953 1. Indian 2. Seton Ha 3. Kansa 4. Washingto 6. LaSall 7. St. John' 8. Oklahoma Stat 9. Duquesn 10. Notre Dam 1954 1. Kentuck 2. LaSall 3. Holy Cros 4. Indian 5. Duquesn 6. Notre Dam 7. Bradle	1959	1. Kentucky 2. Duke 3. Texas-El Paso 4. Kansas 5. St. Joseph's 6. Loyola, Chicago 7. Cincinnati 8. Vanderbilt 9. Michigan 10. W. Kentucky 1967 1. UCLA 2. Louisville 3. Kansas 4. North Carolina 5. Princeton 6. W. Kentucky 7. Houston 8. Tennessee	1. UCLA 2. NC State 3. Long Beach State 4. Providence 5. Marquette 6. Indiana 7. SW Louisiana 8. Maryland 9. Kansas State 10. Minnesota 1974 1. NC State 2. UCLA 3. Marquette 4. Maryland 5. Notre Dame 6. Michigan 7. Kansas 8. Providence	1. DePaul 2. LSU 3. Kentucky 4. Louisville 5. Oregon State 6. Syracuse 7. Indiana 8. Maryland 9. Ohio State 10. Georgetown 1981 1. DePaul 2. Oregon State 3. Virginia 4. LSU 5. Arizona State 6. North Carolina 7. Indiana 8. Kentucky	1. UNLV 2. North Carolina 3. Indiana 4. Georgetown 5. DePaul 6. lowa 7. Purdue 8. Temple 9. Alabama 10. Syracuse 1988 1. Temple 2. Arizona 3. Purdue 4. Oklahoma 5. Duke 6. Kentucky 7. North Carolina 8. Pittsburgh	1986 1 1987 17 NF 1988 5 5 1989 9 1 1990 15 14 1991 6 6 1992 1 1 1993 10 9 1994 6 2 1997 8 1 1998 3 5 1999 1 2 2000 1 2 2001 1 2 2002 1 5 2003 7 5 2004 6 2 2005 3 7 2006 1 7 2008 9 16 2009 6 1	R 5 7 4 6 1 9 2 11 5 2 4 1 5 9 2 7 7 6 11
10. St. John' 1953 1. Indian 2. Seton Ha 3. Kansa 4. Washingtor 5. LSI 6. LaSall 7. St. John' 8. Oklahoma Stat 9. Duquesn 10. Notre Dam 1954 1. Kentuck 2. LaSall 3. Holy Cros 4. Indian 5. Duquesn 6. Notre Dam 7. Bradle	1959	1. Kentucky 2. Duke 3. Texas-El Paso 4. Kansas 5. St. Joseph's 6. Loyola, Chicago 7. Cincinnati 8. Vanderbilt 9. Michigan 10. W. Kentucky 1967 1. UCLA 2. Louisville 3. Kansas 4. North Carolina 5. Princeton 6. W. Kentucky 7. Houston 8. Tennessee 9. Boston College 10. Texas-El Paso	1. UCLA 2. NC State 3. Long Beach State 4. Providence 5. Marquette 6. Indiana 7. SW Louisiana 8. Maryland 9. Kansas State 10. Minnesota 1974 1. NC State 2. UCLA 3. Marquette 4. Maryland 5. Notre Dame 6. Michigan 7. Kansas 8. Providence 9. Indiana 10. Long Beach State	1. DePaul 2. LSU 3. Kentucky 4. Louisville 5. Oregon State 6. Syracuse 7. Indiana 8. Maryland 9. Ohio State 10. Georgetown 1981 1. DePaul 2. Oregon State 3. Virginia 4. LSU 5. Arizona State 6. North Carolina 7. Indiana 8. Kentucky 9. Notre Dame 10. Utah	1. UNLV 2. North Carolina 3. Indiana 4. Georgetown 5. DePaul 6. lowa 7. Purdue 8. Temple 9. Alabama 10. Syracuse 1988 1. Temple 2. Arizona 3. Purdue 4. Oklahoma 5. Duke 6. Kentucky 7. North Carolina 8. Pittsburgh 9. Syracuse 10. Michigan	1986 1 1987 17 NF 1988 5 5 1989 9 7 1990 15 14 1991 6 6 1992 1 1993 1994 6 2 1997 8 1 1998 3 5 1999 1 2 2000 1 2 2001 1 2 2002 1 5 2003 7 9 2004 6 2 2005 3 7 2006 1 7 2008 9 16 2009 6 1 2010 3 1	R 5 7 4 6 1 9 2 11 5 2 4 1 5 9 2 7 7 6 11 1
10. St. John' 1953 1. Indian 2. Seton Ha 3. Kansa 4. Washingto 5. LSI 6. LaSall 7. St. John' 8. Oklahoma Stat 9. Duquesn 10. Notre Dam 1954 1. Kentuck 2. LaSall 3. Holy Cros 4. Indian 5. Duquesn 6. Notre Dam 7. Bradle 8. W. Kentuck 9. Penn Stat	1959	1. Kentucky 2. Duke 3. Texas-El Paso 4. Kansas 5. St. Joseph's 6. Loyola, Chicago 7. Cincinnati 8. Vanderbilt 9. Michigan 10. W. Kentucky 1967 1. UCLA 2. Louisville 3. Kansas 4. North Carolina 5. Princeton 6. W. Kentucky 7. Houston 8. Tennessee 9. Boston College 10. Texas-El Paso	1. UCLA 2. NC State 3. Long Beach State 4. Providence 5. Marquette 6. Indiana 7. SW Louisiana 8. Maryland 9. Kansas State 10. Minnesota 1974 1. NC State 2. UCLA 3. Marquette 4. Maryland 5. Notre Dame 6. Michigan 7. Kansas 8. Providence 9. Indiana 10. Long Beach State	1. DePaul 2. LSU 3. Kentucky 4. Louisville 5. Oregon State 6. Syracuse 7. Indiana 8. Maryland 9. Ohio State 10. Georgetown 1981 1. DePaul 2. Oregon State 3. Virginia 4. LSU 5. Arizona State 6. North Carolina 7. Indiana 8. Kentucky 9. Notre Dame 10. Utah	1. UNLV 2. North Carolina 3. Indiana 4. Georgetown 5. DePaul 6. lowa 7. Purdue 8. Temple 9. Alabama 10. Syracuse 1988 1. Temple 2. Arizona 3. Purdue 4. Oklahoma 5. Duke 6. Kentucky 7. North Carolina 8. Pittsburgh 9. Syracuse 10. Michigan	1986 1 1987 17 NF 1988 5 5 1989 9 1 1990 15 14 1991 6 6 1992 1 1 1993 10 9 1994 6 2 1997 8 1 1998 3 5 1999 1 2 2000 1 2 2001 1 2 2002 1 5 2003 7 9 2004 6 2 2005 3 1 2006 1 3 2009 6 1 2010 3 2 2011 3 2	R 5 7 4 6 1 9 2 11 5 2 4 1 5 9 2 7 7 6 11 1 7
10. St. John' 1953 1. Indian 2. Seton Ha 3. Kansa 4. Washingtor 5. LSI 6. LaSall 7. St. John' 8. Oklahoma Stat 9. Duquesn 10. Notre Dam 1954 1. Kentuck 2. LaSall 3. Holy Cros 4. Indian 5. Duquesn 6. Notre Dam 7. Bradle	1959	1. Kentucky 2. Duke 3. Texas-El Paso 4. Kansas 5. St. Joseph's 6. Loyola, Chicago 7. Cincinnati 8. Vanderbilt 9. Michigan 10. W. Kentucky 11. UCLA 2. Louisville 3. Kansas 4. North Carolina 5. Princeton 6. W. Kentucky 7. Houston 8. Tennessee 9. Boston College 10. Texas-El Paso 1968 1. 1. Houston	1. UCLA 2. NC State 3. Long Beach State 4. Providence 5. Marquette 6. Indiana 7. SW Louisiana 8. Maryland 9. Kansas State 10. Minnesota 1974 1. NC State 2. UCLA 3. Marquette 4. Maryland 5. Notre Dame 6. Michigan 7. Kansas 8. Providence 9. Indiana 10. Long Beach State	1. DePaul 2. LSU 3. Kentucky 4. Louisville 5. Oregon State 6. Syracuse 7. Indiana 8. Maryland 9. Ohio State 10. Georgetown 1981 1. DePaul 2. Oregon State 3. Virginia 4. LSU 5. Arizona State 6. North Carolina 7. Indiana 8. Kentucky 9. Notre Dame 10. Utah 1982 1. North Carolina	1. UNLV 2. North Carolina 3. Indiana 4. Georgetown 5. DePaul 6. lowa 7. Purdue 8. Temple 9. Alabama 10. Syracuse 12. Arizona 3. Purdue 4. Oklahoma 5. Duke 6. Kentucky 7. North Carolina 8. Pittsburgh 9. Syracuse 10. Michigan 1989 1. 1. Arizona	1986 1 1987 17 NF 1988 5 5 1989 9 1 1990 15 14 1991 6 6 1992 1 1 1993 10 9 1994 6 2 1997 8 1 1998 3 5 1999 1 2 2000 1 2 2001 1 2 2002 1 5 2003 7 9 2004 6 2 2005 3 5 2006 1 1 2008 9 16 2010 3 2 2011 3 2 2012 8 14	R 5 7 4 6 1 9 2 1 5 2 4 1 5 9 2 7 7 6 1 1 7 4
10. St. John' 1953 1. Indian 2. Seton Ha 3. Kansa 4. Washingto 5. LSI 6. LaSall 7. St. John' 8. Oklahoma Stat 9. Duquesn 10. Notre Dam 1954 1. Kentuck 2. LaSall 3. Holy Cros 4. Indian 5. Duquesn 6. Notre Dam 7. Bradle 8. W. Kentuck 9. Penn Stat	1959	1. Kentucky 2. Duke 3. Texas-El Paso 4. Kansas 5. St. Joseph's 6. Loyola, Chicago 7. Cincinnati 8. Vanderbilt 9. Michigan 10. W. Kentucky 1- UCLA 2. Louisville 3. Kansas 4. North Carolina 5. Princeton 6. W. Kentucky 7. Houston 8. Tennessee 9. Boston College 10. Texas-El Paso 1968 1. Houston 2. UCLA	1. UCLA 2. NC State 3. Long Beach State 4. Providence 5. Marquette 6. Indiana 7. SW Louisiana 8. Maryland 9. Kansas State 10. Minnesota 1974 1. NC State 2. UCLA 3. Marquette 4. Maryland 5. Notre Dame 6. Michigan 7. Kansas 8. Providence 9. Indiana 10. Long Beach State 1975 1. UCLA 2. Kentucky	1. DePaul 2. LSU 3. Kentucky 4. Louisville 5. Oregon State 6. Syracuse 7. Indiana 8. Maryland 9. Ohio State 10. Georgetown 1981 1. 2. Oregon State 3. Virginia 4. LSU 5. Arizona State 6. North Carolina 7. Indiana 8. Kentucky 9. Notre Dame 10. Utah 1982 1. 1. North Carolina 2. DePaul	1. UNLV 2. North Carolina 3. Indiana 4. Georgetown 5. DePaul 6. Iowa 7. Purdue 8. Temple 9. Alabama 10. Syracuse 1988 1. Temple 2. Arizona 3. Purdue 4. Oklahoma 5. Duke 6. Kentucky 7. North Carolina 8. Pittsburgh 9. Syracuse 10. Michigan 1989 1. Arizona 2. Georgetown	1986 1 1987 17 NF 1988 5 5 1989 9 1 1990 15 14 1991 6 6 1992 1 1 1993 10 9 1994 6 2 1997 8 1 1998 3 5 1999 1 2 2000 1 2 2001 1 2 2002 1 5 2003 7 9 2004 6 2 2005 3 5 2006 1 7 2008 9 16 2010 3 2 2011 3 2 2012 8 14 2013 6 5	R 5 7 4 6 1 9 2 11 5 2 4 1 5 9 2 7 7 6 11 1 7 4 5
10. St. John' 1953 1. Indian 2. Seton Ha 3. Kansa 4. Washingto 5. LSI 6. LaSall 7. St. John' 8. Oklahoma Stat 9. Duquesn 10. Notre Dam 1954 1. Kentuck 2. LaSall 3. Holy Cros 4. Indian 5. Duquesn 6. Notre Dam 7. Bradle 8. W. Kentuck 9. Penn Stat	1959	1. Kentucky 2. Duke 3. Texas-El Paso 4. Kansas 5. St. Joseph's 6. Loyola, Chicago 7. Cincinnati 8. Vanderbilt 9. Michigan 10. W. Kentucky 1. UCLA 2. Louisville 3. Kansas 4. North Carolina 5. Princeton 6. W. Kentucky 7. Houston 8. Tennessee 9. Boston College 10. Texas-El Paso 1968 1. 1. Houston 2. UCLA 3. St. Bonaventure	1. UCLA 2. NC State 3. Long Beach State 4. Providence 5. Marquette 6. Indiana 7. SW Louisiana 8. Maryland 9. Kansas State 10. Minnesota 1974 1. NC State 2. UCLA 3. Marquette 4. Maryland 5. Notre Dame 6. Michigan 7. Kansas 8. Providence 9. Indiana 10. Long Beach State 1975 1. UCLA 2. Kentucky 3. Indiana	1. DePaul 2. LSU 3. Kentucky 4. Louisville 5. Oregon State 6. Syracuse 7. Indiana 8. Maryland 9. Ohio State 10. Georgetown 1981 1. DePaul 2. Oregon State 3. Virginia 4. LSU 5. Arizona State 6. North Carolina 7. Indiana 8. Kentucky 9. Notre Dame 10. Utah 1982 1. North Carolina 2. DePaul 3. Virginia	1. UNLV 2. North Carolina 3. Indiana 4. Georgetown 5. DePaul 6. lowa 7. Purdue 8. Temple 9. Alabama 10. Syracuse 1988 1. Temple 2. Arizona 3. Purdue 4. Oklahoma 5. Duke 6. Kentucky 7. North Carolina 8. Pittsburgh 9. Syracuse 10. Michigan 1989 1. Arizona 2. Georgetown 3. Illinois	1986 1 1987 17 NF 1988 5 5 1989 9 1 1990 15 14 1991 6 6 1992 1 9 1993 10 9 1994 6 2 1997 8 1 1998 3 5 1999 1 2 2000 1 2 2001 1 2 2002 1 5 2003 7 9 2004 6 2 2005 3 3 2006 1 5 2009 6 1 2010 3 2 2011 3 2 2012 8 14 2013 6 5 2014 8 16	R 5 7 4 6 1 9 2 11 5 2 4 1 5 9 2 7 7 6 11 1 7 4 5
10. St. John' 1953 1. Indian 2. Seton Ha 3. Kansa 4. Washingto 5. LSI 6. LaSall 7. St. John' 8. Oklahoma Stat 9. Duquesn 10. Notre Dam 1954 1. Kentuck 2. LaSall 3. Holy Cros 4. Indian 5. Duquesn 6. Notre Dam 7. Bradle 8. W. Kentuck 9. Penn Stat	1959	1. Kentucky 2. Duke 3. Texas-El Paso 4. Kansas 5. St. Joseph's 6. Loyola, Chicago 7. Cincinnati 8. Vanderbilt 9. Michigan 10. W. Kentucky 1967 1. UCLA 2. Louisville 3. Kansas 4. North Carolina 5. Princeton 6. W. Kentucky 7. Houston 8. Tennessee 9. Boston College 10. Texas-El Paso 1968 1. Houston 2. UCLA 3. St. Bonaventure 4. North Carolina	1. UCLA 2. NC State 3. Long Beach State 4. Providence 5. Marquette 6. Indiana 7. SW Louisiana 8. Maryland 9. Kansas State 10. Minnesota 1974 1. NC State 2. UCLA 3. Marquette 4. Maryland 5. Notre Dame 6. Michigan 7. Kansas 8. Providence 9. Indiana 10. Long Beach State 1975 1. UCLA 2. Kentucky 3. Indiana 4. Louisville	1. DePaul 2. LSU 3. Kentucky 4. Louisville 5. Oregon State 6. Syracuse 7. Indiana 8. Maryland 9. Ohio State 10. Georgetown 1981 1. 1. DePaul 2. Oregon State 3. Virginia 4. LSU 5. Arizona State 6. North Carolina 7. Indiana 8. Kentucky 9. Notre Dame 10. Utah 1982 1. 1. North Carolina 2. DePaul 3. Virginia 4. Oregon State	1. UNLV 2. North Carolina 3. Indiana 4. Georgetown 5. DePaul 6. lowa 7. Purdue 8. Temple 9. Alabama 10. Syracuse 12. Arizona 3. Purdue 4. Oklahoma 5. Duke 6. Kentucky 7. North Carolina 8. Pittsburgh 9. Syracuse 10. Michigan 1989 1. 1. Arizona 2. Georgetown 3. Illinois 4. Oklahoma	1986 1 1987 17 NF 1988 5 5 1989 9 1 1990 15 14 1991 6 6 1992 1 1 1993 10 9 1994 6 2 1997 8 1 1998 3 5 1999 1 2 2000 1 2 2001 1 2 2002 1 5 2003 7 9 2004 6 2 2005 3 5 2006 1 7 2008 9 16 2010 3 2 2011 3 2 2012 8 14 2013 6 5	R 5 7 4 6 1 9 2 11 5 2 4 1 1 5 9 2 7 7 7 6 11 1 7 7 4 5 6
10. St. John' 1953 1. Indian 2. Seton Ha 3. Kansa 4. Washingto 5. LSI 6. LaSall 7. St. John' 8. Oklahoma Stat 9. Duquesn 10. Notre Dam 1954 1. Kentuck 2. LaSall 3. Holy Cros 4. Indian 5. Duquesn 6. Notre Dam 7. Bradle 8. W. Kentuck 9. Penn Stat	1959	1. Kentucky 2. Duke 3. Texas-El Paso 4. Kansas 5. St. Joseph's 6. Loyola, Chicago 7. Cincinnati 8. Vanderbilt 9. Michigan 10. W. Kentucky 1967 1. UCLA 2. Louisville 3. Kansas 4. North Carolina 5. Princeton 6. W. Kentucky 7. Houston 8. Tennessee 9. Boston College 10. Texas-El Paso 1968 1. Houston 2. UCLA 3. St. Bonaventure 4. North Carolina 5. Kentucky	1. UCLA 2. NC State 3. Long Beach State 4. Providence 5. Marquette 6. Indiana 7. SW Louisiana 8. Maryland 9. Kansas State 10. Minnesota 1974 1. NC State 2. UCLA 3. Marquette 4. Maryland 5. Notre Dame 6. Michigan 7. Kansas 8. Providence 9. Indiana 10. Long Beach State 1975 1. UCLA 2. Kentucky 3. Indiana 4. Louisville 5. Maryland	1. DePaul 2. LSU 3. Kentucky 4. Louisville 5. Oregon State 6. Syracuse 7. Indiana 8. Maryland 9. Ohio State 10. Georgetown 1981 1. DePaul 2. Oregon State 6. North Carolina 4. LSU 5. Arizona State 6. North Carolina 7. Indiana 8. Kentucky 9. Notre Dame 10. Utah 1982 1. North Carolina 2. DePaul 3. Virginia 4. Oregon State 5. Missouri	1. UNLV 2. North Carolina 3. Indiana 4. Georgetown 5. DePaul 6. lowa 7. Purdue 8. Temple 9. Alabama 10. Syracuse 1988 1. Temple 2. Arizona 3. Purdue 4. Oklahoma 5. Duke 6. Kentucky 7. North Carolina 8. Pittsburgh 9. Syracuse 10. Michigan 1989 1. Arizona 2. Georgetown 3. Illinois 4. Oklahoma 5. North Carolina	1986 1 1987 17 NF 1988 5 5 1989 9 7 1990 15 14 1991 6 6 1992 1 9 1993 10 9 1994 6 2 1997 8 1 1998 3 5 1999 1 2 2001 1 2 2001 1 2 2002 1 5 2003 7 9 2004 6 2 2005 3 5 2006 1 7 2008 9 16 2010 3 2 2011 3 7 2012 8 14 2013 6 5 2014 8 16 2015 4	R 5 7 4 6 1 9 2 11 5 2 4 1 5 9 2 7 7 6 11 1 7 4 5 6 1
10. St. John' 1953 1. Indian 2. Seton Ha 3. Kansa 4. Washingto 5. LSI 6. LaSall 7. St. John' 8. Oklahoma Stat 9. Duquesn 10. Notre Dam 1954 1. Kentuck 2. LaSall 3. Holy Cros 4. Indian 5. Duquesn 6. Notre Dam 7. Bradle 8. W. Kentuck 9. Penn Stat	1959	1. Kentucky 2. Duke 3. Texas-El Paso 4. Kansas 5. St. Joseph's 6. Loyola, Chicago 7. Cincinnati 8. Vanderbilt 9. Michigan 10. W. Kentucky 1. UCLA 2. Louisville 3. Kansas 4. North Carolina 5. Princeton 6. W. Kentucky 7. Houston 8. Tennessee 9. Boston College 10. Texas-El Paso 1968 1. Houston 2. UCLA 3. St. Bonaventure 4. North Carolina 5. Kentucky 6. New Mexico	1. UCLA 2. NC State 3. Long Beach State 4. Providence 5. Marquette 6. Indiana 7. SW Louisiana 8. Maryland 9. Kansas State 10. Minnesota 1974 1. NC State 2. UCLA 3. Marquette 4. Maryland 5. Notre Dame 6. Michigan 7. Kansas 8. Providence 9. Indiana 10. Long Beach State 1975 1. UCLA 2. Kentucky 3. Indiana 4. Louisville 5. Maryland 6. Syracuse	1. DePaul 2. LSU 3. Kentucky 4. Louisville 5. Oregon State 6. Syracuse 7. Indiana 8. Maryland 9. Ohio State 10. Georgetown 1981 1. 1. DePaul 2. Oregon State 3. Virginia 4. LSU 5. Arizona State 6. North Carolina 7. Indiana 8. Kentucky 9. Notre Dame 10. Utah 1982 1. 1. North Carolina 2. DePaul 3. Virginia 4. Oregon State 5. Missouri 6. Minnesota	1. UNLV 2. North Carolina 3. Indiana 4. Georgetown 5. DePaul 6. lowa 7. Purdue 8. Temple 9. Alabama 10. Syracuse 1988 1. Temple 2. Arizona 3. Purdue 4. Oklahoma 5. Duke 6. Kentucky 7. North Carolina 8. Pittsburgh 9. Syracuse 10. Michigan 1989 1. Arizona 2. Georgetown 3. Illinois 4. Oklahoma 5. North Carolina 6. Missouri	1986 1 1987 17 NF 1988 5 5 1989 9 7 1990 15 14 1991 6 6 1992 1 1993 1994 6 2 1997 8 1 1998 3 5 1999 1 2 2000 1 2 2001 1 2 2002 1 5 2003 7 9 2004 6 2 2005 3 7 2006 1 7 2008 9 16 2010 3 2 2011 3 7 2012 8 1 2013 6 1 2014 8 16 2015 4 2 2016 19 18 <td>R 5 7 4 6 1 9 2 11 5 2 4 1 5 9 2 7 7 6 11 1 7 4 5 6 1 8</td>	R 5 7 4 6 1 9 2 11 5 2 4 1 5 9 2 7 7 6 11 1 7 4 5 6 1 8
10. St. John' 1953 1. Indian 2. Seton Ha 3. Kansa 4. Washingto 5. LSI 6. LaSall 7. St. John' 8. Oklahoma Stat 9. Duquesn 10. Notre Dam 1954 1. Kentuck 2. LaSall 3. Holy Cros 4. Indian 5. Duquesn 6. Notre Dam 7. Bradle 8. W. Kentuck 9. Penn Stat	1 1959 1	1. Kentucky 2. Duke 3. Texas-El Paso 4. Kansas 5. St. Joseph's 6. Loyola, Chicago 7. Cincinnati 8. Vanderbilt 9. Michigan 10. W. Kentucky 11. UCLA 2. Louisville 3. Kansas 4. North Carolina 5. Princeton 6. W. Kentucky 7. Houston 8. Tennessee 9. Boston College 10. Texas-El Paso 1968 1. Houston 2. UCLA 3. St. Bonaventure 4. North Carolina 5. Kentucky 6. New Mexico 7. Columbia	1. UCLA 2. NC State 3. Long Beach State 4. Providence 5. Marquette 6. Indiana 7. SW Louisiana 8. Maryland 9. Kansas State 10. Minnesota 1974 1. NC State 2. UCLA 3. Marquette 4. Maryland 5. Notre Dame 6. Michigan 7. Kansas 8. Providence 9. Indiana 10. Long Beach State 1975 1. UCLA 2. Kentucky 3. Indiana 4. Louisville 5. Maryland 6. Syracuse 7. NC State	1. DePaul 2. LSU 3. Kentucky 4. Louisville 5. Oregon State 6. Syracuse 7. Indiana 8. Maryland 9. Ohio State 10. Georgetown 1981 1. 2. Oregon State 3. Virginia 4. LSU 5. Arizona State 6. North Carolina 7. Indiana 8. Kentucky 9. Notre Dame 10. Utah 1982 1. 1. North Carolina 2. DePaul 3. Virginia 4. Oregon State 5. Missouri 6. Minnesota 7. Georgetown	1. UNLV 2. North Carolina 3. Indiana 4. Georgetown 5. DePaul 6. Iowa 7. Purdue 8. Temple 9. Alabama 10. Syracuse 12. Arizona 3. Purdue 4. Oklahoma 5. Duke 6. Kentucky 7. North Carolina 8. Pittsburgh 9. Syracuse 10. Michigan 1989 1. 2. Georgetown 3. Illinois 4. Oklahoma 5. North Carolina 6. Missouri 7. Syracuse	1986 1 1987 17 NF 1988 5 5 1989 9 1 1990 15 14 1991 6 6 1992 1 1 1993 10 9 1994 6 2 1997 8 1 1998 3 5 1999 1 2 2000 1 2 2001 1 2 2002 1 5 2003 7 9 2004 6 2 2005 3 5 2006 1 5 2008 9 16 2010 3 2 2011 3 7 2012 8 14 2013 6 5 2014 8 16 2015 4 <td< td=""><td>R 5 7 4 6 1 9 2 11 5 2 4 1 5 9 2 7 7 6 11 1 7 4 5 6 1 8 3</td></td<>	R 5 7 4 6 1 9 2 11 5 2 4 1 5 9 2 7 7 6 11 1 7 4 5 6 1 8 3
10. St. John' 1953 1. Indian 2. Seton Ha 3. Kansa 4. Washingto 5. LSI 6. LaSall 7. St. John' 8. Oklahoma Stat 9. Duquesn 10. Notre Dam 1954 1. Kentuck 2. LaSall 3. Holy Cros 4. Indian 5. Duquesn 6. Notre Dam 7. Bradle 8. W. Kentuck 9. Penn Stat	1959	1. Kentucky 2. Duke 3. Texas-El Paso 4. Kansas 5. St. Joseph's 6. Loyola, Chicago 7. Cincinnati 8. Vanderbilt 9. Michigan 10. W. Kentucky 1. UCLA 2. Louisville 3. Kansas 4. North Carolina 5. Princeton 6. W. Kentucky 7. Houston 8. Tennessee 9. Boston College 10. Texas-El Paso 1968 1. Houston 2. UCLA 3. St. Bonaventure 4. North Carolina 5. Kentucky 6. New Mexico 7. Columbia 8. Davidson	1. UCLA 2. NC State 3. Long Beach State 4. Providence 5. Marquette 6. Indiana 7. SW Louisiana 8. Maryland 9. Kansas State 10. Minnesota 1974 1. NC State 2. UCLA 3. Marquette 4. Maryland 5. Notre Dame 6. Michigan 7. Kansas 8. Providence 9. Indiana 10. Long Beach State 1975 1. UCLA 2. Kentucky 3. Indiana 4. Louisville 5. Maryland 6. Syracuse 7. NC State	1. DePaul 2. LSU 3. Kentucky 4. Louisville 5. Oregon State 6. Syracuse 7. Indiana 8. Maryland 9. Ohio State 10. Georgetown 1981 1. DePaul 2. Oregon State 3. Virginia 4. LSU 5. Arizona State 6. North Carolina 7. Indiana 8. Kentucky 9. Notre Dame 10. Utah 1982 1. North Carolina 2. DePaul 3. Virginia 4. Oregon State 5. Missouri 6. Minnesota 7. Georgetown 8. Idaho	1. UNLV 2. North Carolina 3. Indiana 4. Georgetown 5. DePaul 6. lowa 7. Purdue 8. Temple 9. Alabama 10. Syracuse 1988 1. Temple 2. Arizona 3. Purdue 4. Oklahoma 5. Duke 6. Kentucky 7. North Carolina 8. Pittsburgh 9. Syracuse 10. Michigan 1989 1. 1. Arizona 2. Georgetown 3. Illinois 4. Oklahoma 5. North Carolina 6. Missouri 7. Syracuse 8. Indiana	1986 1 1987 17 NF 1988 5 5 1989 9 6 1990 15 14 1991 6 6 1992 1 1993 1994 6 2 1997 8 1 1998 3 5 1999 1 2 2000 1 2 2001 1 2 2002 1 5 2003 7 5 2004 6 2 2005 3 7 2006 1 3 2009 6 1 2010 3 2 2011 3 7 2012 8 14 2013 6 5 2014 8 16 2015 4 2 2016 19 18 <td>R 5 7 4 6 1 9 2 11 5 2 4 1 5 9 2 7 7 6 11 1 7 4 5 6 1 8 3 4</td>	R 5 7 4 6 1 9 2 11 5 2 4 1 5 9 2 7 7 6 11 1 7 4 5 6 1 8 3 4
10. St. John' 1953 1. Indian 2. Seton Ha 3. Kansa 4. Washingto 5. LSI 6. LaSall 7. St. John' 8. Oklahoma Stat 9. Duquesn 10. Notre Dam 1954 1. Kentuck 2. LaSall 3. Holy Cros 4. Indian 5. Duquesn 6. Notre Dam 7. Bradle 8. W. Kentuck 9. Penn Stat	1959	1. Kentucky 2. Duke 3. Texas-El Paso 4. Kansas 5. St. Joseph's 6. Loyola, Chicago 7. Cincinnati 8. Vanderbilt 9. Michigan 10. W. Kentucky 11. UCLA 2. Louisville 3. Kansas 4. North Carolina 5. Princeton 6. W. Kentucky 7. Houston 8. Tennessee 9. Boston College 10. Texas-El Paso 1968 1. Houston 2. UCLA 3. St. Bonaventure 4. North Carolina 5. Kentucky 6. New Mexico 7. Columbia	1. UCLA 2. NC State 3. Long Beach State 4. Providence 5. Marquette 6. Indiana 7. SW Louisiana 8. Maryland 9. Kansas State 10. Minnesota 1974 1. NC State 2. UCLA 3. Marquette 4. Maryland 5. Notre Dame 6. Michigan 7. Kansas 8. Providence 9. Indiana 10. Long Beach State 1975 1. UCLA 2. Kentucky 3. Indiana 4. Louisville 5. Maryland 6. Syracuse 7. NC State	1. DePaul 2. LSU 3. Kentucky 4. Louisville 5. Oregon State 6. Syracuse 7. Indiana 8. Maryland 9. Ohio State 10. Georgetown 1981 1. 2. Oregon State 3. Virginia 4. LSU 5. Arizona State 6. North Carolina 7. Indiana 8. Kentucky 9. Notre Dame 10. Utah 1982 1. 1. North Carolina 2. DePaul 3. Virginia 4. Oregon State 5. Missouri 6. Minnesota 7. Georgetown	1. UNLV 2. North Carolina 3. Indiana 4. Georgetown 5. DePaul 6. Iowa 7. Purdue 8. Temple 9. Alabama 10. Syracuse 12. Arizona 3. Purdue 4. Oklahoma 5. Duke 6. Kentucky 7. North Carolina 8. Pittsburgh 9. Syracuse 10. Michigan 1989 1. 2. Georgetown 3. Illinois 4. Oklahoma 5. North Carolina 6. Missouri 7. Syracuse	1986 1 1987 17 NF 1988 5 5 1989 9 1 1990 15 14 1991 6 6 1992 1 1 1993 10 9 1994 6 2 1997 8 1 1998 3 5 1999 1 2 2000 1 2 2001 1 2 2002 1 5 2003 7 9 2004 6 2 2005 3 7 2006 1 3 2008 9 16 2010 3 1 2011 3 2 2012 8 14 2013 6 5 2014 8 16 2015 4 <td< td=""><td>R 5 7 4 6 1 9 2 11 5 2 4 1 5 9 2 7 7 6 11 1 7 4 5 6 1 8 3 4 4</td></td<>	R 5 7 4 6 1 9 2 11 5 2 4 1 5 9 2 7 7 6 11 1 7 4 5 6 1 8 3 4 4
10. St. John' 1953 1. Indian 2. Seton Ha 3. Kansa 4. Washingto 5. LSI 6. LaSall 7. St. John' 8. Oklahoma Stat 9. Duquesn 10. Notre Dam 1954 1. Kentuck 2. LaSall 3. Holy Cros 4. Indian 5. Duquesn 6. Notre Dam 7. Bradle 8. W. Kentuck 9. Penn Stat	1959	1. Kentucky 2. Duke 3. Texas-El Paso 4. Kansas 5. St. Joseph's 6. Loyola, Chicago 7. Cincinnati 8. Vanderbilt 9. Michigan 10. W. Kentucky 1. UCLA 2. Louisville 3. Kansas 4. North Carolina 5. Princeton 6. W. Kentucky 7. Houston 8. Tennessee 9. Boston College 10. Texas-El Paso 1968 1. Houston 2. UCLA 3. St. Bonaventure 4. North Carolina 5. Kentucky 6. New Mexico 7. Columbia 8. Davidson	1. UCLA 2. NC State 3. Long Beach State 4. Providence 5. Marquette 6. Indiana 7. SW Louisiana 8. Maryland 9. Kansas State 10. Minnesota 1974 1. NC State 2. UCLA 3. Marquette 4. Maryland 5. Notre Dame 6. Michigan 7. Kansas 8. Providence 9. Indiana 10. Long Beach State 1975 1. UCLA 2. Kentucky 3. Indiana 4. Louisville 5. Maryland 6. Syracuse 7. NC State	1. DePaul 2. LSU 3. Kentucky 4. Louisville 5. Oregon State 6. Syracuse 7. Indiana 8. Maryland 9. Ohio State 10. Georgetown 1981 1. DePaul 2. Oregon State 3. Virginia 4. LSU 5. Arizona State 6. North Carolina 7. Indiana 8. Kentucky 9. Notre Dame 10. Utah 1982 1. North Carolina 2. DePaul 3. Virginia 4. Oregon State 5. Missouri 6. Minnesota 7. Georgetown 8. Idaho	1. UNLV 2. North Carolina 3. Indiana 4. Georgetown 5. DePaul 6. lowa 7. Purdue 8. Temple 9. Alabama 10. Syracuse 1988 1. Temple 2. Arizona 3. Purdue 4. Oklahoma 5. Duke 6. Kentucky 7. North Carolina 8. Pittsburgh 9. Syracuse 10. Michigan 1989 1. 1. Arizona 2. Georgetown 3. Illinois 4. Oklahoma 5. North Carolina 6. Missouri 7. Syracuse 8. Indiana	1986 1 1987 17 NF 1988 5 5 1989 9 6 1990 15 14 1991 6 6 1992 1 1993 1994 6 2 1997 8 1 1998 3 5 1999 1 2 2000 1 2 2001 1 2 2002 1 5 2003 7 5 2004 6 2 2005 3 7 2006 1 3 2009 6 1 2010 3 2 2011 3 7 2012 8 14 2013 6 5 2014 8 16 2015 4 2 2016 19 18 <td>R 5 7 4 6 1 9 2 11 5 2 4 1 5 9 2 7 7 6 11 1 7 4 5 6 1 8 3 4 4 8</td>	R 5 7 4 6 1 9 2 11 5 2 4 1 5 9 2 7 7 6 11 1 7 4 5 6 1 8 3 4 4 8

2004

4.

MEDIA GUIDE

21-22 DI		
Oklahoma		Kansas
		Utah
	3.	Minnesota
	4.	North Carolina
Kansas	5.	Kentucky
Syracuse	6.	South Carolina
Arkansas	7.	UCLA
Georgetown	8.	Duke
Georgia Tech	9.	Wake Forest
Purdue	_10.	Cincinnati
HMIV	1998	North Carolina
		North Carolina Kansas
		Duke
		Arizona
		Kentucky
		Connecticut
		Utah
		Princeton
		Cincinnati
Utah	10.	Stanford
	1999	
	1	Duke
		Michigan State
		Connecticut
		Auburn
		Maryland
		Utah
		Stanford
		Kentucky
		St. John's
Arizona	_10	Miami
	2000	
		Duke
		Michigan State
		Stanford
		Arizona Temple
		Iowa State
		Cincinnati
		Ohio State
		St. John's
Duke	10.	LSU
	2001	
North Carolina	1.	Duke
Arkansas	2.	Stanford
Purdue	3.	Michigan State
Connecticut	4.	Illinois
Missouri	_ 5.	Arizona
Duke	_ 6.	North Carolina
Kentucky	7.	Boston College
	8.	Florida
Arizona Louisville		Kentucky Iowa State
2001011110		Torra otato
LICLA		Duka
		Duke
		Kansas
		Oklahoma
		Maryland
		Cincinnati Gonzaga
		Arizona
		Alabama
		Pittsburgh
Maryland	10.	Connecticut
	2003	
Massachusetts		Kentucky
Kentucky	2.	Arizona
		,
	3.	Oklahoma
Connecticut Georgetown	<u>3.</u> 4.	Oklahoma Pittsburgh
	Syracuse Arkansas Georgetown Georgia Tech Purdue UNLV Arkansas Indiana North Carolina Ohio State Duke Syracuse Arizona Kentucky Utah Duke Kansas Ohio State UCLA Indiana Kentucky UNLV USC Arkansas Arizona Indiana Kentucky Michigan North Carolina Arizona Seton Hall Cincinnati Vanderbilt Kansas Duke North Carolina Arkansas Purdue Connecticut Missouri Duke Kentucky Massachusetts North Carolina Arkansas Purdue Connecticut Missouri Duke Kentucky Massachusetts Connecticut Vanderbilt Kansas Purdue Connecticut Missouri Duke Kentucky Massachusetts Connecticut Villanova Maryland	UNLV Connecticut Michigan State Kansas 5.

Kansas

Purdue

10.

Cincinnati

Texas Tech

Wake Forest

Villanova

9.

10.

Kansa

New Mexico

Villanova

Purdue

8.

9.

10.

Wake Forest

Marguette

Florida

10.

UCLA		Connecticut	
Duke	8.	Mississippi State	8.
Forest	9.	Pittsburgh	9.
cinnati	10.	Wisconsin	10.
Cililiati	10.	Misconsin	
	2005		2012
1:		III::-	1.
arolina	1.	Illinois	1.
Kansas	2.	North Carolina	2.
Duke	3	Duke	3.
rizona	4.	Louisville	4.
ntucky	5.	Wake Forest	5.
ecticut	6.	Oklahoma State	6.
Utah	7.	Kentucky	7.
nceton	8.	Washington	8.
cinnati	9.		9.
		Arizona	
anford	_10.	Gonzaga	_10.
	2006		2013
Duke	1.	Duke	1.
n State	2.	Connecticut	2.
ecticut	3.	Villanova	3.
Auburn	4.	Memphis	4.
ryland	5.	Gonzaga	5.
			6.
Utah	6	Ohio State	
anford	7.	Boston College	
ntucky		UCLA	8.
John's	9.	Texas	9.
Miami	10.	North Carolina	10.
	2007		
Duke	1.	Ohio State	2014
n State	2.	Kansas	1.
			2.
anford	3.	Florida	
rizona	4.	North Carolina	3.
Temple	5.	Memphis	4.
a State	6.	Wisconsin	_ 5.
cinnati	7.	UCLA	6.
o State	8.	Georgetown	7.
John's	9.	Texas A&M	8.
LSU	10.	Oregon	9.
		0.090	10.
	2008		
Duke	1.	North Carolina	201
anford	2.	Memphis	1.
n State	3	UCLA	_2.
Illinois	4.	Kansas	3.
rizona	5.	Tennessee	4.
arolina	6.	Wisconsin	5.
College	7.	Texas	6.
Florida	8.	Georgetown	7.
ntucky	9.	Duke	8.
a State	10.	Stanford	9.
a state	10.	Stalliolu	10.
	2000		10.
Dt-	2009	1	2016
Duke	1	Louisville	
Kansas	_ 2.	North Carolina	_1.
ahoma	3.	Memphis	_2.
ryland	4.	Pittsburgh	3.
cinnati	5.	Connecticut	4.
onzaga	6.	Duke	5.
rizona	7.	Oklahoma	6.
			7.
abama	8.	Michigan State	8.
sburgh	9.	Missouri	
ecticut	_10.	Gonzaga	9.
			_10.
	2010		
ntucky	1.	Kansas	2017
rizona	2.	Kentucky	1.
ahoma	3.	Duke	2.
sburgh	4.	Syracuse	3.
			4.
Texas	5.	Ohio State	
Kansas	_ 6.	West Virginia	5.
Duke	7.	Kansas State	

2018	
1.	Virginia
2.	Villanova
3.	Xavier
4.	Kansas
5.	Michigan State
6.	Cincinnati
7.	Michigan
8.	Gonzaga
9.	Duke
10.	North Carolina

2011

1.

Stanford

Kentucky

Gonzaga

Duke

Oklahoma State

St. Joseph's

Connecticut

Ohio State

Pittsburgh

Notre Dame

San Diego State

North Carolina

Connecticut BYU

> Kentucky Syracuse

Missouri North Carolina

> Ohio State Duke

Florida State

Baylor

Gonzaga

Louisville Kansas

Indiana

Duke

Miami [Fla.]

Ohio State

Georgetown

New Mexico

Wichita State

Michigan

Florida

Virginia

Arizona

Louisville

Villanova Michigan

Iowa State Kansas

Kentucky

Villanova

Wisconsin

Duke

Arizona

Virginia

Gonzaga

Notre Dame

Iowa State Kansas

Kansas

Virginia

Oregon

Miami

Villanova

Gonzaga

Kansas

Arizona

Kentucky

Duke

UCLA

Oregon

Louisville

North Carolina

Villanova

Oklahoma

West Virginia Xavier

Michigan State

North Carolina

Duke

Michigan State

Michigan State Kansas

Kansas

Duke

Texas

2019	
1.	Duke
2.	Virginia
3.	North Carolina
4.	Gonzaga
5.	Michigan State
6.	Tennessee
7.	Kentucky
8.	Michigan
9.	Texas Tech
10.	Florida State

2020	
1.	Kansas
2.	Gonzaga
3.	Dayton
4.	Florida State
5.	Baylor
6.	San Diego State
7.	Creighton
8.	Kentucky
9.	Michigan State
_10.	Villanova

2021	
1.	Gonzaga
2.	Illinois
3.	Baylor
4.	Michigan
5.	Alabama
6.	Houston
7.	Ohio State
8.	lowa
9.	Texas
10.	Arkansas



In 1986, Duke finished atop the final national Associated Press poll after winning 37 games and reaching the NCAA championship game.



In 1992, Duke captured the school's second national championship and was ranked No. 1 in the final national Associated Press poll.



The Blue Devils were ranked No. 1 in the final national Associated Press poll in 2001. Duke went on to defeat Arizona in the NCAA championship game.

DUKE WEEK-BY-WEEK IN THE ASSOCIATED PRESS POLL

							00	INL WL	LIV	WLLI		L AJJU		D I ILL	00 I OL	_					
SEASON	PRE	1	2	3	4	5	6	7	8	9	10	11	12	13	14	15	16	17	18	19	DATES
1949																					Jan. 20 - March 8
1950																					Jan. 5 - March 7
1951																					Dec. 19 - March 7
1952		12	19										15	12							Dec. 11 - March 4
1953											18				10	45					Dec. 16 - March 10
1954			13			8	9	13	20	8	15	14	10	11	18	15					Dec. 8 - March 23
1955		17			18	17															Dec. 7 - March 8
1956				14	8	11	6	7	10	10	8	11	11	11	19						Dec. 6 - March 6
1957			13	9		15	16	15	19		17	16									Dec. 11 - March 12
1958										13	8	7	6	6	10						Dec. 10 - March 11
1959																					Dec. 9 - March 9
1960		16	18										18								Dec. 22 - March 8
		8	7		8	0	8	5		3	3		9	10							
1961	7			6		8			4			6									Dec. 13 - March 7
1962	7		10	8	10	7	7	6	5	7	8	8	9	10							Dec. 19 - March 13
1963	2	2	2	2	8	7	6	5	4	3	3	3	2	2	2	2					Dec. 4 - March 12
1964	4	3	5	8	9	9	10	8	8	7	5	4	4	4	3						Dec. 10 - March 10
1965	5	8	6	6	8	6	10	10	10	6	6	6	5	8	10						Dec. 8 - March 9
1966	3	6	1	1	1	1	1	1	1	1	2	2	2	3	2						Dec. 7 - March 8
1967	4	7																			Dec. 6 - March 7
1968										9		10	8	10	6	10					Dec. 5 - March 12
1969	17	16	9													10					Dec. 3 - March 4
								1/													Dec. 9 - March 10
1970						19	19	16													
1971	13														19						Dec. 8 - March 16
1972																					Dec. 7 - March 14
1973																					Dec. 5 - March 13
1974																					Dec. 4 - March 27
1975																					Dec. 3 - April 2
1976																					Dec. 2 - March 16
1977																					Nov. 30 - March 15
1978									17	11	17		20	13	15	8	7				Nov. 29 - March 13
1979	1	1	1	1		1	5	7	8	7	3	3	5	6	5	6	11				Nov. 28 - March 13
1980	3	2	2	1	11	1	11	5	3	5	10	16	17		14						Dec. 4 - March 4
1981																					Dec. 2 - March 10
1982																					Dec. 1 - March 9
1983																					Nov. 30 - March 15
1984													19	14	15	16	14				Nov. 29 - March 13
1985	6	4	4	3	2	2	2	2	2	5	6	5	7	6	5	7	10				Nov. 27 - March 12
1986	6	6	3	3	3	3	3	3	3	2	5	4	2	2	1	1	1				Nov. 26 - March 11
1987						20	17	14	12	13	16	15	17	17	14	17	•				Dec. 2 - March 10
					9	9	9	7	9	5	4	8			9						
1988	15	13	10	10		9		1					6	5		8	5				Dec. 1 - March 15
1989	1	1	1	1	1	- 1	1	I	1	I	8	12	14	11	9	9	7	9			Nov. 22 - March 14
1990	10	7	6	12	12	13	13	10	8	8	5	4	6	3	5	12	15				Nov. 27 - March 13
1991	6	8	5	10	9	8	8	14	12	9	7	6	5	7	8	6	6				Nov. 27 - March 12
1992	1	1	1	1	11	1	1	1	1	1	1	1	1	11	1	1	1	11			Nov. 25 - March 16
1993	3	3	4	1	1	1	1	1	3	6	7	5	3	7	9	6	8	10			Nov. 23 - March 15
1994	4	4	6	4	3	3	3	3	2	5	2	1	2	6	2	2	5	6			Nov. 22 - March 14
1995	8	8	6	9	9	9	7	11	16												Nov. 21 - March 13
1996			12	18	21	20	20	19													Nov. 20 - March 11
1997	10	10	6	10	14	11	12	13	10	13	10	12	8	6	6	7	7	8			Nov. 19 - March 10
1998	3	3	3	1	1	3	3	3	2	2	1	1	1	2	2	1	1	3			Nov. 16 - March 6
				4																	
1999	1	1	1		3	2	2	2	2	2	2	2	2	1	1	1	1				Nov. 15 - March 8
2000	10	18	16	17	14	11	10	9	8	6	5	3	3	3	3	2	4	3			Nov. 15 - March 13
2001	2	2	2	1	1	1	1	3	3	2	2	2	2	3	3	4	2	3	1		Nov. 13 - March 12
2002	1	11	1	1	1	1	1	1	2	1	1	1	1	1	3	3	3	1			Nov. 5 - April 2
2003	6	6	6	4	3	3	3	3	1	1	3	5	9	8	8	6	10	12	7		Nov. 11-March 17
2004	2	2	2	6	4	3	3	2	2	2	1	1	1	1	3	5	3	5	6		Nov. 10-March 15
2005	11	11	9	10	9	7	6	6	5	5	4	2	4	7	7	7	6	5	3		Nov. 15-March 14
2006	1	1	1	1	1	1	1	1	1	1	1	2	2	2	2	1	1	3	1		Nov. 14-March 13
			9	11	7		6	5								18					
2007	12	11				6			5	11	14	10	8	16			14	21			Nov. 6-March 13
2008	13	13	13	7	6	6	6	10	9	9	7	4	3	2	2	5	7	6	7	9	Nov. 5-March 17
2009	8	10	7	4	7	6	5	5	2	3	2	1	4	6	9	7	7	9	6		Nov. 10-March 16
2010	9	9	7	6	8	7	7	7	5	8	7	8	10	8	6	5	4	4	3		Nov. 2-March 15
2011	11	1	11	11	11	11	11	11	11	11	4	3	5	5	5	11	4	5	3		Nov. 15-March 14
2012	6	6	6	4	7	7	7	7	5	8	4	8	7	10	5	5	4	6	8		Nov. 7-March 12
2013	8	8	5	2	2	2	1	1	1	1	3	1	5	4	2	6	3	3	2	6	Nov. 5-March 18
2014	4	4	6	6	10	8	8	9	7	16	23	18	17	11	8	5	6	4	7	8	Nov. 4-March 17
2015	4	4	4	4	2	2	2	2	2	4	5	4	4	4	4	4	3	2	4	J	Nov. 10-March 16
2016	5	5	6	7	8	7	15	15	14	9	20	24			20	15	17	19	19		Nov. 2-March 4
2017	1	1	6	5	5	5	5	5	8	7	18	17	21	18	12	10	17	14	7		Oct. 31-March 13
2018	1	11	1	1	1	4	4	4	2	7	5	4	4	9	12	5	5	5	9		Nov. 1-March 12
2019	4	1	1	3	3	2	2	1	1	1	1	2	2	2	2	1	3	4	5	1	Oct. 22-March 18
2020	4	2	1	1	10	7	4	4	2	2	3	8	9	7	7	6	7	12	10	11	Oct. 21-March 16
2021	9	9	6	10	21	20	20	21	19												Nov. 9-March 15
									17												/ march id

MEDIA GUIDE

IIDI DOLLC		to the same of the					
UPI POLLS	1957	1964	1971	1978	1985	1992	1988
FINAL TOP 10	1. North Carolina	1. UCLA	1. UCLA	1. Kentucky	1. Georgetown	1. Duke	1. Temple
(COACHES 1951-92)	2. Kansas	2. Michigan	Marquette	2. UCLA	2. Michigan	2. Kansas	2. Arizona
	3. Kentucky	3. Kentucky	Pennsylvania	3. Marquette	3. St. John's	3. Ohio State	3. Oklahoma
1951	4. SMU	4. Duke	4. Kansas	4. New Mexico	4. Memphis State	4. Indiana	4. Purdue
1. Kentucky			5. USC	5. Michigan State	5. Oklahoma	5. UCLA	
2. Oklahoma State	6. California	6. Wichita State	6. South Carolina	6. Arkansas	6. Georgia Tech	6. USC	6. Duke
Kansas State	7. Michigan State	7. Villanova	7. W. Kentucky	7. DePaul	7. North Carolina	7. Arizona	7. North Carolina
 Illinois 	8. Louisville	8. Loyola, Chicago	Kentucky	8. Kansas	Louisiana Tech	8. Arkansas	8. Pittsburgh
Columbia	9. UCLA	9. Texas-El Paso	9. Fordham	9. Duke	9. UNLV	9. Kentucky	9. Syracuse
6. Bradley	10. St. Louis	10. Davidson	10. Ohio State	10. North Carolina	10. Illinois	10. Oklahoma State	10. Michigan
7. NC State	10. 31. E0013	To. Davidson	io. Onio state	10: North Caronna	10.	io. Oktanoma State	10. micriigan
	1050	1045	1072	1070	1007	1000	4000
8. Indiana	1958	1965	1972	1979	1986	1993	1989
9. St. John's	1. West Virginia	1. Michigan	1. UCLA	1. Indiana State	1. Duke	1. Indiana	1. Arizona
10. BYU	2. Cincinnati	2. UCLA	North Carolina	2. UCLA	2. Kansas	North Carolina	2. Georgetown
	San Francisco	St. Joseph's	Pennsylvania	North Carolina	St. John's	Michigan	3. Illinois
1952	4. Kansas State	4. Providence	4. Louisville	4. Michigan State	4. Kentucky	4. Kentucky	4. North Carolina
1. Kentucky	5. Temple	5. Vanderbilt	5. South Carolina	5. Notre Dame	5. Michigan	5. Arizona	5. Indiana
2. Illinois	6. Maryland	6. BYU	6. Long Beach State	6. Arkansas	6. Georgia Tech	6. Seton Hall	6. Oklahoma
	7. Notre Dame	7. Davidson	7. Marquette	7. Duke	7. Louisville	7. Cincinnati	7. Syracuse
4. Duquesne	8. Kansas	8. Minnesota	8. SW Louisiana	8. DePaul	8. North Carolina	8. Vanderbilt	8. Duke
Washington	9. Dayton	9. Duke	9. BYU	9. LSU	Syracuse	9. Kansas	9. Missouri
Kansas State	10. Indiana	10. San Francisco	Florida State	10. Syracuse	10. UNLV	10. Duke	10. Michigan
7. St. Louis							
8. lowa	1959	1966	1973	1980	1987	IICA TODAV DOLL	1990
9. St. John's	1. Kansas State	1. Kentucky	1. UCLA	1. DePaul	1. UNLV	USA TODAY POLL	1. Oklahoma
10. Wyoming	2. Kentucky	2. Duke	2. NC State	2. LSU	2. Indiana	FINAL TOP 10	2. UNLV
io. wyonining						(1983-92)	
1052	3. Michigan State	3. Texas-El Paso	3. Long Beach State	3. Kentucky	3. North Carolina		3. Connecticut
1953	4. Cincinnati	4. Kansas	4. Marquette	4. Louisville	4. Georgetown	1983	4. Michigan State
1. Indiana	5. NC State	5. Loyola, Chicago	5. Providence	5. Oregon State	5. DePaul	1. Houston	5. Kansas
Washington	6. North Carolina	6. St. Joseph's	6. Indiana	6. Syracuse	6. Purdue	2. Louisville	6. Syracuse
LaSalle	Mississippi State	7. Michigan	7. Kansas State	7. Indiana	7. lowa	3. St. John's	7. Arkansas
4. Seton Hall	8. Bradley	8. Vanderbilt	SW Louisiana	8. Maryland	8. Temple	4. Indiana	8. Georgia Tech
5. Kansas	9. California	9. Cincinnati	9. Minnesota	9. Ohio State	9. Alabama		9. Georgetown
						5. Virginia	
	10. Auburn	10. Providence	10. Maryland	10. Georgetown	10. Syracuse	6. North Carolina	10. Missouri
7. Oklahoma State						7. UNLV	
8. N.C. State	1960	1967	1974	1981	1988	8. UCLA	1991
Kansas State	1. California	1. UCLA	 NC State 	1. DePaul	1. Temple	9. Boston College	1. Duke
10. Illinois	2. Cincinnati	2. Louisville	2. UCLA	2. Oregon State	2. Arizona	10. Villanova	2. UNLV
	3. Ohio State	3. North Carolina	Notre Dame	3. Virginia	3. Purdue	10. Villatiova	3. Kansas
1954	4. Bradley	4. Kansas	4. Maryland	4. LSU	4. Oklahoma	1005	4. North Carolina
						1985	
						1. Georgetown	5. Arkansas
2. Kentucky	6. West Virginia	6. Houston	6. Providence	6. North Carolina	6. Kentucky	2. Michigan	6. Seton Hall
3. Duquesne	7. Utah State	7. W. Kentucky	7. Vanderbilt	7. Indiana	7. Pittsburgh	St. John's	7. St. John's
Oklahoma State	Georgia Tech	Texas-El Paso	North Carolina	8. Kentucky	North Carolina	4. Oklahoma	8. Ohio State
Notre Dame	9. Villanova	9. Tennessee	9. Indiana	9. Notre Dame	9. Syracuse	5. Memphis State	9. Indiana
6. W. Kentucky	10. Indiana	10. Boston College	10. Kansas	10. Utah	10. Michigan	6. Georgia Tech	10. Arizona
7. Kansas	10. IIIdidiid	10. Boston conege	10. 11011303	10. 0tun	10. Interngun		10. /11/20110
8. LSU	1961	1968	1975	1982	1989	7. Louisiana Tech	1992
						8. North Carolina	
9. Holy Cross	1. Ohio State	1. Houston	1. Indiana	1. North Carolina	1. Arizona	9. UNLV	
10. Iowa	2. Cincinnati	UCLA	2. UCLA	2. DePaul			1. Duke
	3. St. Bonaventure	2 Ct Danavantura			2. Georgetown	10. Duke	2. Kansas
1955		3. St. Bonaventure	Louisville	3. Virginia	Georgetown Illinois	10. Duke	
1. San Francisco	4. Kansas State	4. North Carolina	3. Louisville 4. Kentucky	3. Virginia 4. Oregon State		10. Duke 1986	2. Kansas 3. Ohio State 4. Indiana
		4. North Carolina	4. Kentucky	4. Oregon State	 Illinois North Carolina 	1986	2. Kansas 3. Ohio State 4. Indiana
	5. USC				3. Illinois	1986 1. Duke	 Kansas Ohio State Indiana UCLA
2. Kentucky	5. USC 6. North Carolina	4. North Carolina5. Kentucky6. Columbia	 Kentucky Maryland Marquette 	4. Oregon State 5. Missouri 6. Minnesota	 Illinois North Carolina Oklahoma Indiana 	1986 1. Duke 2. Kansas	2. Kansas 3. Ohio State 4. Indiana 5. UCLA 6. USC
 Kentucky LaSalle 	5. USC 6. North Carolina 7. Bradley	4. North Carolina5. Kentucky6. Columbia7. New Mexico	 Kentucky Maryland Marquette Arizona State 	 4. Oregon State 5. Missouri 6. Minnesota 7. Georgetown 	 Illinois North Carolina Oklahoma Indiana Duke 	1986 1. Duke 2. Kansas 3. Kentucky	2. Kansas 3. Ohio State 4. Indiana 5. UCLA 6. USC 7. Arizona
 Kentucky LaSalle Utah 	5. USC6. North Carolina7. Bradley8. St. John's	 North Carolina Kentucky Columbia New Mexico Louisville 	 Kentucky Maryland Marquette Arizona State Alabama 	 4. Oregon State 5. Missouri 6. Minnesota 7. Georgetown 8. Idaho 	 Illinois North Carolina Oklahoma Indiana Duke Missouri 	1986 1.	2. Kansas 3. Ohio State 4. Indiana 5. UCLA 6. USC 7. Arizona 8. Arkansas
 Kentucky LaSalle Utah lowa 	 USC North Carolina Bradley St. John's Duke 	 North Carolina Kentucky Columbia New Mexico Louisville Davidson 	 Kentucky Maryland Marquette Arizona State Alabama N.C. State 	 Oregon State Missouri Minnesota Georgetown Idaho Memphis State 	 Illinois North Carolina Oklahoma Indiana Duke Missouri Syracuse 	1986 1.	2. Kansas 3. Ohio State 4. Indiana 5. UCLA 6. USC 7. Arizona 8. Arkansas 9. Kentucky
 Kentucky LaSalle Utah lowa NC State 	5. USC6. North Carolina7. Bradley8. St. John's	 North Carolina Kentucky Columbia New Mexico Louisville 	 Kentucky Maryland Marquette Arizona State Alabama 	 4. Oregon State 5. Missouri 6. Minnesota 7. Georgetown 8. Idaho 	 Illinois North Carolina Oklahoma Indiana Duke Missouri 	1986 1.	Z. Kansas 3. Ohio State 4. Indiana 5. UCLA 6. USC 7. Arizona 8. Arkansas
 Kentucky LaSalle Utah lowa NC State Duquesne 	5. USC 6. North Carolina 7. Bradley 8. St. John's 9. Duke 10. Wake Forest	 North Carolina Kentucky Columbia New Mexico Louisville Davidson Marquette 	 Kentucky Maryland Marquette Arizona State Alabama N.C. State North Carolina 	 4. Oregon State 5. Missouri 6. Minnesota 7. Georgetown 8. Idaho 9. Memphis State 10. Fresno State 	 Jillinois North Carolina Oklahoma Indiana Duke Missouri Syracuse Michigan 	1986 1. Duke 2. Kansas 3. Kentucky 4. St. John's 5. Georgia Tech 6. Michigan 7. North Carolina	2. Kansas 3. Ohio State 4. Indiana 5. UCLA 6. USC 7. Arizona 8. Arkansas 9. Kentucky
 Kentucky LaSalle Utah lowa NC State Duquesne Oregon State 	 USC North Carolina Bradley St. John's Duke Wake Forest 	 4. North Carolina 5. Kentucky 6. Columbia 7. New Mexico 8. Louisville 9. Davidson 10. Marquette 	 4. Kentucky 5. Maryland 6. Marquette 7. Arizona State 8. Alabama 9. N.C. State 10. North Carolina 	 4. Oregon State 5. Missouri 6. Minnesota 7. Georgetown 8. Idaho 9. Memphis State 10. Fresno State 	3. Illinois 4. North Carolina 5. Oklahoma 6. Indiana 7. Duke 8. Missouri 9. Syracuse 10. Michigan	1986 1. Duke 2. Kansas 3. Kentucky 4. St. John's 5. Georgia Tech 6. Michigan 7. North Carolina 8. Louisville	2. Kansas 3. Ohio State 4. Indiana 5. UCLA 6. USC 7. Arizona 8. Arkansas 9. Kentucky
 Kentucky LaSalle Utah lowa NC State Duquesne Oregon State Marquette 	 USC North Carolina Bradley St. John's Duke Wake Forest Ohio State 	 North Carolina Kentucky Columbia New Mexico Louisville Davidson Marquette 	 4. Kentucky 5. Maryland 6. Marquette 7. Arizona State 8. Alabama 9. N.C. State 10. North Carolina 1976 1. Indiana 	 4. Oregon State 5. Missouri 6. Minnesota 7. Georgetown 8. Idaho 9. Memphis State 10. Fresno State 1983 1. Houston 	 Jillinois North Carolina Oklahoma Indiana Duke Missouri Syracuse Michigan 	1986 1. Duke 2. Kansas 3. Kentucky 4. St. John's 5. Georgia Tech 6. Michigan 7. North Carolina	2. Kansas 3. Ohio State 4. Indiana 5. UCLA 6. USC 7. Arizona 8. Arkansas 9. Kentucky
 Kentucky LaSalle Utah lowa NC State Duquesne Oregon State 	 USC North Carolina Bradley St. John's Duke Wake Forest 	 4. North Carolina 5. Kentucky 6. Columbia 7. New Mexico 8. Louisville 9. Davidson 10. Marquette 	 4. Kentucky 5. Maryland 6. Marquette 7. Arizona State 8. Alabama 9. N.C. State 10. North Carolina 	 4. Oregon State 5. Missouri 6. Minnesota 7. Georgetown 8. Idaho 9. Memphis State 10. Fresno State 	3. Illinois 4. North Carolina 5. Oklahoma 6. Indiana 7. Duke 8. Missouri 9. Syracuse 10. Michigan	1986 1.	2. Kansas 3. Ohio State 4. Indiana 5. UCLA 6. USC 7. Arizona 8. Arkansas 9. Kentucky
 Kentucky LaSalle Utah lowa NC State Duquesne Oregon State Marquette 	 USC North Carolina Bradley St. John's Duke Wake Forest Ohio State Cincinnati 	4. North Carolina 5. Kentucky 6. Columbia 7. New Mexico 8. Louisville 9. Davidson 10. Marquette 1969 1. UCLA	4. Kentucky 5. Maryland 6. Marquette 7. Arizona State 8. Alabama 9. N.C. State 10. North Carolina 1976 1. Indiana 2. Marquette	4. Oregon State 5. Missouri 6. Minnesota 7. Georgetown 8. Idaho 9. Memphis State 10. Fresno State 1983 1. 1. Houston 2. Louisville	3. Illinois 4. North Carolina 5. Oklahoma 6. Indiana 7. Duke 8. Missouri 9. Syracuse 10. Michigan 1990 1. Oklahoma	1986 1.	2. Kansas 3. Ohio State 4. Indiana 5. UCLA 6. USC 7. Arizona 8. Arkansas 9. Kentucky
 Kentucky LaSalle Utah lowa NC State Duguesne Oregon State Marquette Dayton 	5. USC 6. North Carolina 7. Bradley 8. St. John's 9. Duke 10. Wake Forest 1962 1. Ohio State 2. Cincinnati 3. Kentucky	4. North Carolina 5. Kentucky 6. Columbia 7. New Mexico 8. Louisville 9. Davidson 10. Marquette 1969 1. UCLA 2. North Carolina 3. Davidson	4. Kentucky 5. Maryland 6. Marquette 7. Arizona State 8. Alabama 9. N.C. State 10. North Carolina 1976 1. Indiana 2. Marquette 3. Rutgers	 4. Oregon State 5. Missouri 6. Minnesota 7. Georgetown 8. Idaho 9. Memphis State 10. Fresno State 1983 1. Houston 2. Louisville 3. St. John's 	3. Illinois 4. North Carolina 5. Oklahoma 6. Indiana 7. Duke 8. Missouri 9. Syracuse 10. Michigan 1990 1. Oklahoma 2. UNLV 3. Connecticut	1986 1. Duke 2. Kansas 3. Kentucky 4. St. John's 5. Georgia Tech 6. Michigan 7. North Carolina 8. Louisville 9. Syracuse 10. Notre Dame	2. Kansas 3. Ohio State 4. Indiana 5. UCLA 6. USC 7. Arizona 8. Arkansas 9. Kentucky
2. Kentucky 3. LaSalle 4. Utah 5. lowa 6. NC State 7. Duquesne 8. Oregon State 9. Marquette 10. Dayton 1956	5. USC 6. North Carolina 7. Bradley 8. St. John's 9. Duke 10. Wake Forest 1962 1. Ohio State 2. Cincinnati 3. Kentucky 4. Mississippi State	4. North Carolina 5. Kentucky 6. Columbia 7. New Mexico 8. Louisville 9. Davidson 10. Marquette 1969 1. UCLA 2. North Carolina 3. Davidson 4. Santa Clara	 4. Kentucky 5. Maryland 6. Marquette 7. Arizona State 8. Alabama 9. N.C. State 10. North Carolina 1976 1. Indiana 2. Marquette 3. Rutgers 4. UNLV 	4. Oregon State 5. Missouri 6. Minnesota 7. Georgetown 8. Idaho 9. Memphis State 10. Fresno State 1983 1. Houston 2. Louisville 3. St. John's 4. Virginia	3. Illinois 4. North Carolina 5. Oklahoma 6. Indiana 7. Duke 8. Missouri 9. Syracuse 10. Michigan 1990 1. Oklahoma 2. UNLV 3. Connecticut 4. Michigan State	1986 1.	2. Kansas 3. Ohio State 4. Indiana 5. UCLA 6. USC 7. Arizona 8. Arkansas 9. Kentucky
2. Kentucky 3. LaSalle 4. Utah 5. lowa 6. NC State 7. Duquesne 8. Oregon State 9. Marquette 10. Dayton 1956 1. San Francisco	5. USC 6. North Carolina 7. Bradley 8. St. John's 9. Duke 10. Wake Forest 1962 1. Ohio State 2. Cincinnati 3. Kentucky 4. Mississippi State 5. Kansas State	4. North Carolina 5. Kentucky 6. Columbia 7. New Mexico 8. Louisville 9. Davidson 10. Marquette 1969 1. UCLA 2. North Carolina 3. Davidson 4. Santa Clara 5. Kentucky	 4. Kentucky 5. Maryland 6. Marquette 7. Arizona State 8. Alabama 9. N.C. State 10. North Carolina 1976 1. Indiana 2. Marquette 3. Rutgers 4. UNLV 5. UCLA 	 4. Oregon State 5. Missouri 6. Minnesota 7. Georgetown 8. Idaho 9. Memphis State 10. Fresno State 1983 1. Houston 2. Louisville 3. St. John's 4. Virginia 5. Indiana 	3. Illinois 4. North Carolina 5. Oklahoma 6. Indiana 7. Duke 8. Missouri 9. Syracuse 10. Michigan 1990 1. Oklahoma 2. UNLV 3. Connecticut 4. Michigan State 5. Kansas	1986 1.	2. Kansas 3. Ohio State 4. Indiana 5. UCLA 6. USC 7. Arizona 8. Arkansas 9. Kentucky
2. Kentucky 3. LaSalle 4. Utah 5. lowa 6. NC State 7. Duquesne 8. Oregon State 9. Marquette 10. Dayton 1956 1. San Francisco 2. NC State	5. USC 6. North Carolina 7. Bradley 8. St. John's 9. Duke 10. Wake Forest 1962 1. Ohio State 2. Cincinnati 3. Kentucky 4. Mississippi State 5. Kansas State 6. Bradley	 4. North Carolina 5. Kentucky 6. Columbia 7. New Mexico 8. Louisville 9. Davidson 10. Marquette 1969 1. UCLA 2. North Carolina 3. Davidson 4. Santa Clara 5. Kentucky 6. LaSalle 	4. Kentucky 5. Maryland 6. Marquette 7. Arizona State 8. Alabama 9. N.C. State 10. North Carolina 1976 1. Indiana 2. Marquette 3. Rutgers 4. UNLV 5. UCLA 6. North Carolina	4. Oregon State 5. Missouri 6. Minnesota 7. Georgetown 8. Idaho 9. Memphis State 10. Fresno State 11. Houston 2. Louisville 3. St. John's 4. Virginia 5. Indiana 6. UNLV	3. Illinois 4. North Carolina 5. Oklahoma 6. Indiana 7. Duke 8. Missouri 9. Syracuse 10. Michigan 1990 1. Oklahoma 2. UNLV 3. Connecticut 4. Michigan State 5. Kansas 6. Syracuse	1986 1.	2. Kansas 3. Ohio State 4. Indiana 5. UCLA 6. USC 7. Arizona 8. Arkansas 9. Kentucky
Z. Kentucky 3. LaSalle 4. Utah 5. lowa 6. NC State 7. Duquesne 8. Oregon State 9. Marquette 10. Dayton 1956 1. San Francisco 2. NC State 3. Dayton	5. USC 6. North Carolina 7. Bradley 8. St. John's 9. Duke 10. Wake Forest 1962 1. Ohio State 2. Cincinnati 3. Kentucky 4. Mississippi State 5. Kansas State 6. Bradley 7. Wake Forest	4. North Carolina 5. Kentucky 6. Columbia 7. New Mexico 8. Louisville 9. Davidson 10. Marquette 1969 1. UCLA 2. North Carolina 3. Davidson 4. Santa Clara 5. Kentucky 6. LaSalle 7. Purdue	4. Kentucky 5. Maryland 6. Marquette 7. Arizona State 8. Alabama 9. N.C. State 10. North Carolina 1976 1. Indiana 2. Marquette 3. Rutgers 4. UNLV 5. UCLA 6. North Carolina 7. Alabama	4. Oregon State 5. Missouri 6. Minnesota 7. Georgetown 8. Idaho 9. Memphis State 10. Fresno State 1983 1. Houston 2. Louisville 3. St. John's 4. Virginia 5. Indiana 6. UNLV 7. UCLA	3. Illinois 4. North Carolina 5. Oklahoma 6. Indiana 7. Duke 8. Missouri 9. Syracuse 10. Michigan 1990 1. Oklahoma 2. UNLV 3. Connecticut 4. Michigan State 5. Kansas 6. Syracuse 7. Georgia Tech	1986 1.	2. Kansas 3. Ohio State 4. Indiana 5. UCLA 6. USC 7. Arizona 8. Arkansas 9. Kentucky
2. Kentucky 3. LaSalle 4. Utah 5. lowa 6. NC State 7. Duquesne 8. Oregon State 9. Marquette 10. Dayton 1956 1. San Francisco 2. NC State 3. Dayton 4. lowa	5. USC 6. North Carolina 7. Bradley 8. St. John's 9. Duke 10. Wake Forest 1962 1. Ohio State 2. Cincinnati 3. Kentucky 4. Mississippi State 5. Kansas State 6. Bradley 7. Wake Forest 8. Colorado	4. North Carolina 5. Kentucky 6. Columbia 7. New Mexico 8. Louisville 9. Davidson 10. Marquette 1969 1. UCLA 2. North Carolina 3. Davidson 4. Santa Clara 5. Kentucky 6. LaSalle 7. Purdue 8. St. John's	4. Kentucky 5. Maryland 6. Marquette 7. Arizona State 8. Alabama 9. N.C. State 10. North Carolina 1976 1. Indiana 2. Marquette 3. Rutgers 4. UNLV 5. UCLA 6. North Carolina 7. Alabama 8. Notre Dame	4. Oregon State 5. Missouri 6. Minnesota 7. Georgetown 8. Idaho 9. Memphis State 10. Fresno State 1983 1. Houston 2. Louisville 3. St. John's 4. Virginia 5. Indiana 6. UNLV 7. UCLA 8. North Carolina	3. Illinois 4. North Carolina 5. Oklahoma 6. Indiana 7. Duke 8. Missouri 9. Syracuse 10. Michigan 1990 1. Oklahoma 2. UNLV 3. Connecticut 4. Michigan State 5. Kansas 6. Syracuse 7. Georgia Tech 8. Arkansas	1986 1.	2. Kansas 3. Ohio State 4. Indiana 5. UCLA 6. USC 7. Arizona 8. Arkansas 9. Kentucky
2. Kentucky 3. LaSalle 4. Utah 5. lowa 6. NC State 7. Duquesne 8. Oregon State 9. Marquette 10. Dayton 1956 1. San Francisco 2. NC State 3. Dayton 4. lowa 5. Alabama	5. USC 6. North Carolina 7. Bradley 8. St. John's 9. Duke 10. Wake Forest 1962 1. Ohio State 2. Cincinnati 3. Kentucky 4. Mississippi State 5. Kansas State 6. Bradley 7. Wake Forest 8. Colorado 9. Bowling Green	4. North Carolina 5. Kentucky 6. Columbia 7. New Mexico 8. Louisville 9. Davidson 10. Marquette 1969 1. UCLA 2. North Carolina 3. Davidson 4. Santa Clara 5. Kentucky 6. LaSalle 7. Purdue 8. St. John's 9. New Mexico St.	4. Kentucky 5. Maryland 6. Marquette 7. Arizona State 8. Alabama 9. N.C. State 10. North Carolina 1976 1. Indiana 2. Marquette 3. Rutgers 4. UNLV 5. UCLA 6. North Carolina 7. Alabama 8. Notre Dame 9. Michigan	4. Oregon State 5. Missouri 6. Minnesota 7. Georgetown 8. Idaho 9. Memphis State 10. Fresno State 1983 1. Houston 2. Louisville 3. St. John's 4. Virginia 5. Indiana 6. UNLV 7. UCLA 8. North Carolina 9. Arkansas	3. Illinois 4. North Carolina 5. Oklahoma 6. Indiana 7. Duke 8. Missouri 9. Syracuse 10. Michigan 1990 1. Oklahoma 2. UNLV 3. Connecticut 4. Michigan State 5. Kansas 6. Syracuse 7. Georgia Tech 8. Arkansas 9. Georgetown	1986 1.	2. Kansas 3. Ohio State 4. Indiana 5. UCLA 6. USC 7. Arizona 8. Arkansas 9. Kentucky
2. Kentucky 3. LaSalle 4. Utah 5. lowa 6. NC State 7. Duquesne 8. Oregon State 9. Marquette 10. Dayton 1956 1. San Francisco 2. NC State 3. Dayton 4. lowa	5. USC 6. North Carolina 7. Bradley 8. St. John's 9. Duke 10. Wake Forest 1962 1. Ohio State 2. Cincinnati 3. Kentucky 4. Mississippi State 5. Kansas State 6. Bradley 7. Wake Forest 8. Colorado	4. North Carolina 5. Kentucky 6. Columbia 7. New Mexico 8. Louisville 9. Davidson 10. Marquette 1969 1. UCLA 2. North Carolina 3. Davidson 4. Santa Clara 5. Kentucky 6. LaSalle 7. Purdue 8. St. John's	4. Kentucky 5. Maryland 6. Marquette 7. Arizona State 8. Alabama 9. N.C. State 10. North Carolina 1976 1. Indiana 2. Marquette 3. Rutgers 4. UNLV 5. UCLA 6. North Carolina 7. Alabama 8. Notre Dame	4. Oregon State 5. Missouri 6. Minnesota 7. Georgetown 8. Idaho 9. Memphis State 10. Fresno State 1983 1. Houston 2. Louisville 3. St. John's 4. Virginia 5. Indiana 6. UNLV 7. UCLA 8. North Carolina	3. Illinois 4. North Carolina 5. Oklahoma 6. Indiana 7. Duke 8. Missouri 9. Syracuse 10. Michigan 1990 1. Oklahoma 2. UNLV 3. Connecticut 4. Michigan State 5. Kansas 6. Syracuse 7. Georgia Tech 8. Arkansas	1986 1.	2. Kansas 3. Ohio State 4. Indiana 5. UCLA 6. USC 7. Arizona 8. Arkansas 9. Kentucky
Z. Kentucky 3. LaSalle 4. Utah 5. lowa 6. NC State 7. Duquesne 8. Oregon State 9. Marquette 10. Dayton 1956 1. San Francisco 2. NC State 3. Dayton 4. lowa 5. Alabama	5. USC 6. North Carolina 7. Bradley 8. St. John's 9. Duke 10. Wake Forest 1962 1. Ohio State 2. Cincinnati 3. Kentucky 4. Mississippi State 5. Kansas State 6. Bradley 7. Wake Forest 8. Colorado 9. Bowling Green	4. North Carolina 5. Kentucky 6. Columbia 7. New Mexico 8. Louisville 9. Davidson 10. Marquette 1969 1. UCLA 2. North Carolina 3. Davidson 4. Santa Clara 5. Kentucky 6. LaSalle 7. Purdue 8. St. John's 9. New Mexico St.	4. Kentucky 5. Maryland 6. Marquette 7. Arizona State 8. Alabama 9. N.C. State 10. North Carolina 1976 1. Indiana 2. Marquette 3. Rutgers 4. UNLV 5. UCLA 6. North Carolina 7. Alabama 8. Notre Dame 9. Michigan	4. Oregon State 5. Missouri 6. Minnesota 7. Georgetown 8. Idaho 9. Memphis State 10. Fresno State 1983 1. Houston 2. Louisville 3. St. John's 4. Virginia 5. Indiana 6. UNLV 7. UCLA 8. North Carolina 9. Arkansas	3. Illinois 4. North Carolina 5. Oklahoma 6. Indiana 7. Duke 8. Missouri 9. Syracuse 10. Michigan 1990 1. Oklahoma 2. UNLV 3. Connecticut 4. Michigan State 5. Kansas 6. Syracuse 7. Georgia Tech 8. Arkansas 9. Georgetown	1986 1.	2. Kansas 3. Ohio State 4. Indiana 5. UCLA 6. USC 7. Arizona 8. Arkansas 9. Kentucky
Z. Kentucky 3. LaSalle 4. Utah 5. lowa 6. NC State 7. Duquesne 8. Oregon State 9. Marquette 10. Dayton 156 1. 2. NC State 3. Dayton 4. lowa 5. Alabama 6. SMU 7. Louisville	5. USC 6. North Carolina 7. Bradley 8. St. John's 9. Duke 10. Wake Forest 1962 1. Ohio State 2. Cincinnati 3. Kentucky 4. Mississippi State 5. Kansas State 6. Bradley 7. Wake Forest 8. Colorado 9. Bowling Green	4. North Carolina 5. Kentucky 6. Columbia 7. New Mexico 8. Louisville 9. Davidson 10. Marquette 1969 1. UCLA 2. North Carolina 3. Davidson 4. Santa Clara 5. Kentucky 6. LaSalle 7. Purdue 8. St. John's 9. New Mexico St.	4. Kentucky 5. Maryland 6. Marquette 7. Arizona State 8. Alabama 9. N.C. State 10. North Carolina 1976 1. Indiana 2. Marquette 3. Rutgers 4. UNLV 5. UCLA 6. North Carolina 7. Alabama 8. Notre Dame 9. Michigan	4. Oregon State 5. Missouri 6. Minnesota 7. Georgetown 8. Idaho 9. Memphis State 10. Fresno State 1983 1. Houston 2. Louisville 3. St. John's 4. Virginia 5. Indiana 6. UNLV 7. UCLA 8. North Carolina 9. Arkansas	3. Illinois 4. North Carolina 5. Oklahoma 6. Indiana 7. Duke 8. Missouri 9. Syracuse 10. Michigan 1990 1. Oklahoma 2. UNLV 3. Connecticut 4. Michigan State 5. Kansas 6. Syracuse 7. Georgia Tech 8. Arkansas 9. Georgetown	1986 1. Duke 2. Kansas 3. Kentucky 4. St. John's 5. Georgia Tech 6. Michigan 7. North Carolina 8. Louisville 9. Syracuse 10. Notre Dame 1987 1. UNLV 2. Indiana 3. North Carolina 4. Georgetown 5. lowa 6. DePaul 7. Alabama	2. Kansas 3. Ohio State 4. Indiana 5. UCLA 6. USC 7. Arizona 8. Arkansas 9. Kentucky
2. Kentucky 3. LaSalle 4. Utah 5. lowa 6. NC State 7. Duquesne 8. Oregon State 9. Marquette 10. Dayton 1 San Francisco 2. NC State 3. Dayton 4. lowa 5. Alabama 6. SMU 7. Louisville 8. Illinois	5. USC 6. North Carolina 7. Bradley 8. St. John's 9. Duke 10. Wake Forest 1962 1. Ohio State 2. Cincinnati 3. Kentucky 4. Mississippi State 5. Kansas State 6. Bradley 7. Wake Forest 8. Colorado 9. Bowling Green 10. Utah	4. North Carolina 5. Kentucky 6. Columbia 7. New Mexico 8. Louisville 9. Davidson 10. Marquette 1969 1. UCLA 2. North Carolina 3. Davidson 4. Santa Clara 5. Kentucky 6. LaSalle 7. Purdue 8. St. John's 9. New Mexico St. 10. Duquesne	4. Kentucky 5. Maryland 6. Marquette 7. Arizona State 8. Alabama 9. N.C. State 10. North Carolina 1976 1. Indiana 2. Marquette 3. Rutgers 4. UNLV 5. UCLA 6. North Carolina 7. Alabama 8. Notre Dame 9. Michigan 10. Washington	4. Oregon State 5. Missouri 6. Minnesota 7. Georgetown 8. Idaho 9. Memphis State 10. Fresno State 11. Houston 2. Louisville 3. St. John's 4. Virginia 5. Indiana 6. UNLV 7. UCLA 8. North Carolina 9. Arkansas 10. Kentucky	3. Illinois 4. North Carolina 5. Oklahoma 6. Indiana 7. Duke 8. Missouri 9. Syracuse 10. Michigan 1990 1. Oklahoma 2. UNLV 3. Connecticut 4. Michigan State 5. Kansas 6. Syracuse 7. Georgia Tech 8. Arkansas 9. Georgetown 10. Purdue	1986 1.	2. Kansas 3. Ohio State 4. Indiana 5. UCLA 6. USC 7. Arizona 8. Arkansas 9. Kentucky
2. Kentucky 3. LaSalle 4. Utah 5. lowa 6. NC State 7. Duquesne 8. Oregon State 9. Marquette 10. Dayton 11. San Francisco 2. NC State 3. Dayton 4. lowa 5. Alabama 6. SMU 7. Louisville 8. Illinois 9. UCLA	5. USC 6. North Carolina 7. Bradley 8. St. John's 9. Duke 10. Wake Forest 1962 1. Ohio State 2. Cincinnati 3. Kentucky 4. Mississippi State 5. Kansas State 6. Bradley 7. Wake Forest 8. Colorado 9. Bowling Green 10. Utah	4. North Carolina 5. Kentucky 6. Columbia 7. New Mexico 8. Louisville 9. Davidson 10. Marquette 1969 1. UCLA 2. North Carolina 3. Davidson 4. Santa Clara 5. Kentucky 6. LaSalle 7. Purdue 8. St. John's 9. New Mexico St. 10. Duquesne 1970 1. Kentucky	4. Kentucky 5. Maryland 6. Marquette 7. Arizona State 8. Alabama 9. N.C. State 10. North Carolina 1976 1. Indiana 2. Marquette 3. Rutgers 4. UNLV 5. UCLA 6. North Carolina 7. Alabama 8. Notre Dame 9. Michigan 10. Washington	4. Oregon State 5. Missouri 6. Minnesota 7. Georgetown 8. Idaho 9. Memphis State 10. Fresno State 1983 1. Houston 2. Louisville 3. St. John's 4. Virginia 5. Indiana 6. UNLV 7. UCLA 8. North Carolina 9. Arkansas 10. Kentucky	3. Illinois 4. North Carolina 5. Oklahoma 6. Indiana 7. Duke 8. Missouri 9. Syracuse 10. Michigan 1990 1. Oklahoma 2. UNLV 3. Connecticut 4. Michigan State 5. Kansas 6. Syracuse 7. Georgia Tech 8. Arkansas 9. Georgetown 10. Purdue	1986 1.	2. Kansas 3. Ohio State 4. Indiana 5. UCLA 6. USC 7. Arizona 8. Arkansas 9. Kentucky
2. Kentucky 3. LaSalle 4. Utah 5. lowa 6. NC State 7. Duquesne 8. Oregon State 9. Marquette 10. Dayton 1 San Francisco 2. NC State 3. Dayton 4. lowa 5. Alabama 6. SMU 7. Louisville 8. Illinois	5. USC 6. North Carolina 7. Bradley 8. St. John's 9. Duke 10. Wake Forest 1962 1. Ohio State 2. Cincinnati 3. Kentucky 4. Mississippi State 5. Kansas State 6. Bradley 7. Wake Forest 8. Colorado 9. Bowling Green 10. Utah 1963 1. Cincinnati 2. Duke	4. North Carolina 5. Kentucky 6. Columbia 7. New Mexico 8. Louisville 9. Davidson 10. Marquette 1969 1. UCLA 2. North Carolina 3. Davidson 4. Santa Clara 5. Kentucky 6. LaSalle 7. Purdue 8. St. John's 9. New Mexico St. 10. Duquesne 1970 1. Kentucky 2. UCLA	4. Kentucky 5. Maryland 6. Marquette 7. Arizona State 8. Alabama 9. N.C. State 10. North Carolina 1976 1. Indiana 2. Marquette 3. Rutgers 4. UNLV 5. UCLA 6. North Carolina 7. Alabama 8. Notre Dame 9. Michigan 10. Washington 1977 1. Michigan 2. San Francisco	4. Oregon State 5. Missouri 6. Minnesota 7. Georgetown 8. Idaho 9. Memphis State 10. Fresno State 1983 1. Houston 2. Louisville 3. St. John's 4. Virginia 5. Indiana 6. UNLV 7. UCLA 8. North Carolina 9. Arkansas 10. Kentucky 1984 1. North Carolina 2. Georgetown	3. Illinois 4. North Carolina 5. Oklahoma 6. Indiana 7. Duke 8. Missouri 9. Syracuse 10. Michigan 1990 1. Oklahoma 2. UNLV 3. Connecticut 4. Michigan State 5. Kansas 6. Syracuse 7. Georgia Tech 8. Arkansas 9. Georgetown 10. Purdue 1991 1. UNLV 2. Arkansas	1986 1.	2. Kansas 3. Ohio State 4. Indiana 5. UCLA 6. USC 7. Arizona 8. Arkansas 9. Kentucky
2. Kentucky 3. LaSalle 4. Utah 5. lowa 6. NC State 7. Duquesne 8. Oregon State 9. Marquette 10. Dayton 11. San Francisco 2. NC State 3. Dayton 4. lowa 5. Alabama 6. SMU 7. Louisville 8. Illinois 9. UCLA	5. USC 6. North Carolina 7. Bradley 8. St. John's 9. Duke 10. Wake Forest 1962 1. Ohio State 2. Cincinnati 3. Kentucky 4. Mississippi State 5. Kansas State 6. Bradley 7. Wake Forest 8. Colorado 9. Bowling Green 10. Utah 1963 1. Cincinnati 2. Duke 3. Arizona State	4. North Carolina 5. Kentucky 6. Columbia 7. New Mexico 8. Louisville 9. Davidson 10. Marquette 1969 1. UCLA 2. North Carolina 3. Davidson 4. Santa Clara 5. Kentucky 6. LaSalle 7. Purdue 8. St. John's 9. New Mexico St. 10. Duquesne 1970 1. Kentucky 2. UCLA 3. St. Bonaventure	4. Kentucky 5. Maryland 6. Marquette 7. Arizona State 8. Alabama 9. N.C. State 10. North Carolina 1976 1. Indiana 2. Marquette 3. Rutgers 4. UNLV 5. UCLA 6. North Carolina 7. Alabama 8. Notre Dame 9. Michigan 10. Washington 1977 1. Michigan 2. San Francisco 3. North Carolina	4. Oregon State 5. Missouri 6. Minnesota 7. Georgetown 8. Idaho 9. Memphis State 10. Fresno State 1983 1. Houston 2. Louisville 3. St. John's 4. Virginia 5. Indiana 6. UNLV 7. UCLA 8. North Carolina 9. Arkansas 10. Kentucky 1984 1. North Carolina 2. Georgetown 3. Kentucky	3. Illinois 4. North Carolina 5. Oklahoma 6. Indiana 7. Duke 8. Missouri 9. Syracuse 10. Michigan 1990 1. Oklahoma 2. UNLV 3. Connecticut 4. Michigan State 5. Kansas 6. Syracuse 7. Georgia Tech 8. Arkansas 9. Georgetown 10. Purdue 1991 1. UNLV 2. Arkansas 3. Indiana	1986 1.	2. Kansas 3. Ohio State 4. Indiana 5. UCLA 6. USC 7. Arizona 8. Arkansas 9. Kentucky
2. Kentucky 3. LaSalle 4. Utah 5. lowa 6. NC State 7. Duquesne 8. Oregon State 9. Marquette 10. Dayton 11. San Francisco 2. NC State 3. Dayton 4. lowa 5. Alabama 6. SMU 7. Louisville 8. Illinois 9. UCLA	5. USC 6. North Carolina 7. Bradley 8. St. John's 9. Duke 10. Wake Forest 1962 1. Ohio State 2. Cincinnati 3. Kentucky 4. Mississippi State 5. Kansas State 6. Bradley 7. Wake Forest 8. Colorado 9. Bowling Green 10. Utah 1963 1. Cincinnati 2. Duke 3. Arizona State 4. Loyola, Chicago	4. North Carolina 5. Kentucky 6. Columbia 7. New Mexico 8. Louisville 9. Davidson 10. Marquette 1969 1. UCLA 2. North Carolina 3. Davidson 4. Santa Clara 5. Kentucky 6. LaSalle 7. Purdue 8. St. John's 9. New Mexico St. 10. Duquesne 1970 1. Kentucky 2. UCLA 3. St. Bonaventure 4. New Mexico St.	4. Kentucky 5. Maryland 6. Marquette 7. Arizona State 8. Alabama 9. N.C. State 10. North Carolina 1976 1. Indiana 2. Marquette 3. Rutgers 4. UNLV 5. UCLA 6. North Carolina 7. Alabama 8. Notre Dame 9. Michigan 10. Washington 1977 1. Michigan 2. San Francisco 3. North Carolina 4. UCLA	4. Oregon State 5. Missouri 6. Minnesota 7. Georgetown 8. Idaho 9. Memphis State 10. Fresno State 11. Houston 2. Louisville 3. St. John's 4. Virginia 5. Indiana 6. UNLV 7. UCLA 8. North Carolina 9. Arkansas 10. Kentucky 1984 1. North Carolina 2. Georgetown 3. Kentucky 4. DePaul	3. Illinois 4. North Carolina 5. Oklahoma 6. Indiana 7. Duke 8. Missouri 9. Syracuse 10. Michigan 1990 1. Oklahoma 2. UNLV 3. Connecticut 4. Michigan State 5. Kansas 6. Syracuse 7. Georgia Tech 8. Arkansas 9. Georgetown 10. Purdue 1991 1. UNLV 2. Arkansas 3. Indiana 4. North Carolina	1986 1.	2. Kansas 3. Ohio State 4. Indiana 5. UCLA 6. USC 7. Arizona 8. Arkansas 9. Kentucky
2. Kentucky 3. LaSalle 4. Utah 5. lowa 6. NC State 7. Duquesne 8. Oregon State 9. Marquette 10. Dayton 11. San Francisco 2. NC State 3. Dayton 4. lowa 5. Alabama 6. SMU 7. Louisville 8. Illinois 9. UCLA	5. USC 6. North Carolina 7. Bradley 8. St. John's 9. Duke 10. Wake Forest 1962 1. Ohio State 2. Cincinnati 3. Kentucky 4. Mississippi State 5. Kansas State 6. Bradley 7. Wake Forest 8. Colorado 9. Bowling Green 10. Utah 1963 1. Cincinnati 2. Duke 3. Arizona State 4. Loyola, Chicago 5. Illinois	4. North Carolina 5. Kentucky 6. Columbia 7. New Mexico 8. Louisville 9. Davidson 10. Marquette 1969 1. UCLA 2. North Carolina 3. Davidson 4. Santa Clara 5. Kentucky 6. LaSalle 7. Purdue 8. St. John's 9. New Mexico St. 10. Duquesne 1970 1. Kentucky 2. UCLA 3. St. Bonaventure 4. New Mexico St. 5. Jacksonville	4. Kentucky 5. Maryland 6. Marquette 7. Arizona State 8. Alabama 9. N.C. State 10. North Carolina 1976 1. Indiana 2. Marquette 3. Rutgers 4. UNLV 5. UCLA 6. North Carolina 7. Alabama 8. Notre Dame 9. Michigan 10. Washington 1977 1. Michigan 2. San Francisco 3. North Carolina 4. UCLA 5. Kentucky	4. Oregon State 5. Missouri 6. Minnesota 7. Georgetown 8. Idaho 9. Memphis State 10. Fresno State 11. Houston 2. Louisville 3. St. John's 4. Virginia 5. Indiana 6. UNLV 7. UCLA 8. North Carolina 9. Arkansas 10. Kentucky 1984 1. North Carolina 2. Georgetown 3. Kentucky 4. DePaul 5. Houston	3. Illinois 4. North Carolina 5. Oklahoma 6. Indiana 7. Duke 8. Missouri 9. Syracuse 10. Michigan 1990 1. Oklahoma 2. UNLV 3. Connecticut 4. Michigan State 5. Kansas 6. Syracuse 7. Georgia Tech 8. Arkansas 9. Georgetown 10. Purdue 1991 1. UNLV 2. Arkansas 3. Indiana 4. North Carolina 5. Ohio State	1986 1.	2. Kansas 3. Ohio State 4. Indiana 5. UCLA 6. USC 7. Arizona 8. Arkansas 9. Kentucky
2. Kentucky 3. LaSalle 4. Utah 5. lowa 6. NC State 7. Duquesne 8. Oregon State 9. Marquette 10. Dayton 11. San Francisco 2. NC State 3. Dayton 4. lowa 5. Alabama 6. SMU 7. Louisville 8. Illinois 9. UCLA	5. USC 6. North Carolina 7. Bradley 8. St. John's 9. Duke 10. Wake Forest 1962 1. Ohio State 2. Cincinnati 3. Kentucky 4. Mississippi State 5. Kansas State 6. Bradley 7. Wake Forest 8. Colorado 9. Bowling Green 10. Utah 1963 1. Cincinnati 2. Duke 3. Arizona State 4. Loyola, Chicago	4. North Carolina 5. Kentucky 6. Columbia 7. New Mexico 8. Louisville 9. Davidson 10. Marquette 1969 1. UCLA 2. North Carolina 3. Davidson 4. Santa Clara 5. Kentucky 6. LaSalle 7. Purdue 8. St. John's 9. New Mexico St. 10. Duquesne 1970 1. Kentucky 2. UCLA 3. St. Bonaventure 4. New Mexico St.	4. Kentucky 5. Maryland 6. Marquette 7. Arizona State 8. Alabama 9. N.C. State 10. North Carolina 1976 1. Indiana 2. Marquette 3. Rutgers 4. UNLV 5. UCLA 6. North Carolina 7. Alabama 8. Notre Dame 9. Michigan 10. Washington 1977 1. Michigan 2. San Francisco 3. North Carolina 4. UCLA 5. Kentucky 6. UNLV	4. Oregon State 5. Missouri 6. Minnesota 7. Georgetown 8. Idaho 9. Memphis State 10. Fresno State 11. Houston 2. Louisville 3. St. John's 4. Virginia 5. Indiana 6. UNLV 7. UCLA 8. North Carolina 9. Arkansas 10. Kentucky 1984 1. North Carolina 2. Georgetown 3. Kentucky 4. DePaul	3. Illinois 4. North Carolina 5. Oklahoma 6. Indiana 7. Duke 8. Missouri 9. Syracuse 10. Michigan 1990 1. Oklahoma 2. UNLV 3. Connecticut 4. Michigan State 5. Kansas 6. Syracuse 7. Georgia Tech 8. Arkansas 9. Georgetown 10. Purdue 1991 1. UNLV 2. Arkansas 3. Indiana 4. North Carolina	1986 1.	2. Kansas 3. Ohio State 4. Indiana 5. UCLA 6. USC 7. Arizona 8. Arkansas 9. Kentucky
2. Kentucky 3. LaSalle 4. Utah 5. lowa 6. NC State 7. Duquesne 8. Oregon State 9. Marquette 10. Dayton 11. San Francisco 2. NC State 3. Dayton 4. lowa 5. Alabama 6. SMU 7. Louisville 8. Illinois 9. UCLA	5. USC 6. North Carolina 7. Bradley 8. St. John's 9. Duke 10. Wake Forest 1962 1. Ohio State 2. Cincinnati 3. Kentucky 4. Mississippi State 5. Kansas State 6. Bradley 7. Wake Forest 8. Colorado 9. Bowling Green 10. Utah 1963 1. Cincinnati 2. Duke 3. Arizona State 4. Loyola, Chicago 5. Illinois	4. North Carolina 5. Kentucky 6. Columbia 7. New Mexico 8. Louisville 9. Davidson 10. Marquette 1969 1. UCLA 2. North Carolina 3. Davidson 4. Santa Clara 5. Kentucky 6. LaSalle 7. Purdue 8. St. John's 9. New Mexico St. 10. Duquesne 1970 1. Kentucky 2. UCLA 3. St. Bonaventure 4. New Mexico St. 5. Jacksonville	4. Kentucky 5. Maryland 6. Marquette 7. Arizona State 8. Alabama 9. N.C. State 10. North Carolina 1976 1. Indiana 2. Marquette 3. Rutgers 4. UNLV 5. UCLA 6. North Carolina 7. Alabama 8. Notre Dame 9. Michigan 10. Washington 1977 1. Michigan 2. San Francisco 3. North Carolina 4. UCLA 5. Kentucky	4. Oregon State 5. Missouri 6. Minnesota 7. Georgetown 8. Idaho 9. Memphis State 10. Fresno State 11. Houston 2. Louisville 3. St. John's 4. Virginia 5. Indiana 6. UNLV 7. UCLA 8. North Carolina 9. Arkansas 10. Kentucky 1984 1. North Carolina 2. Georgetown 3. Kentucky 4. DePaul 5. Houston	3. Illinois 4. North Carolina 5. Oklahoma 6. Indiana 7. Duke 8. Missouri 9. Syracuse 10. Michigan 1990 1. Oklahoma 2. UNLV 3. Connecticut 4. Michigan State 5. Kansas 6. Syracuse 7. Georgia Tech 8. Arkansas 9. Georgetown 10. Purdue 1991 1. UNLV 2. Arkansas 3. Indiana 4. North Carolina 5. Ohio State	1986 1.	2. Kansas 3. Ohio State 4. Indiana 5. UCLA 6. USC 7. Arizona 8. Arkansas 9. Kentucky
2. Kentucky 3. LaSalle 4. Utah 5. lowa 6. NC State 7. Duquesne 8. Oregon State 9. Marquette 10. Dayton 11. San Francisco 2. NC State 3. Dayton 4. lowa 5. Alabama 6. SMU 7. Louisville 8. Illinois 9. UCLA	5. USC 6. North Carolina 7. Bradley 8. St. John's 9. Duke 10. Wake Forest 1962 1. Ohio State 2. Cincinnati 3. Kentucky 4. Mississippi State 5. Kansas State 6. Bradley 7. Wake Forest 8. Colorado 9. Bowling Green 10. Utah 1963 1. Cincinnati 2. Duke 3. Arizona State 4. Loyola, Chicago 5. Illinois 6. Wichita State 7. Mississippi State	4. North Carolina 5. Kentucky 6. Columbia 7. New Mexico 8. Louisville 9. Davidson 10. Marquette 1969 1. UCLA 2. North Carolina 3. Davidson 4. Santa Clara 5. Kentucky 6. LaSalle 7. Purdue 8. St. John's 9. New Mexico St. 10. Duquesne 1970 1. Kentucky 2. UCLA 3. St. Bonaventure 4. New Mexico St. 5. Jacksonville 6. South Carolina 7. lowa	4. Kentucky 5. Maryland 6. Marquette 7. Arizona State 8. Alabama 9. N.C. State 10. North Carolina 1976 1. Indiana 2. Marquette 3. Rutgers 4. UNLV 5. UCLA 6. North Carolina 7. Alabama 8. Notre Dame 9. Michigan 10. Washington 1977 1. Michigan 2. San Francisco 3. North Carolina 4. UCLA 5. Kentucky 6. UNLV 7. Arkansas	4. Oregon State 5. Missouri 6. Minnesota 7. Georgetown 8. Idaho 9. Memphis State 10. Fresno State 1983 1. Houston 2. Louisville 3. St. John's 4. Virginia 5. Indiana 6. UNLV 7. UCLA 8. North Carolina 9. Arkansas 10. Kentucky 1984 1. North Carolina 2. Georgetown 3. Kentucky 4. DePaul 5. Houston 6. Illinois 7. Arkansas	3. Illinois 4. North Carolina 5. Oklahoma 6. Indiana 7. Duke 8. Missouri 9. Syracuse 10. Michigan 1990 1. Oklahoma 2. UNLV 3. Connecticut 4. Michigan State 5. Kansas 6. Syracuse 7. Georgia Tech 8. Arkansas 9. Georgetown 10. Purdue 1991 1. UNLV 2. Arkansas 3. Indiana 4. North Carolina 5. Ohio State 6. Duke 7. Arizona	1986 1.	2. Kansas 3. Ohio State 4. Indiana 5. UCLA 6. USC 7. Arizona 8. Arkansas 9. Kentucky
2. Kentucky 3. LaSalle 4. Utah 5. lowa 6. NC State 7. Duquesne 8. Oregon State 9. Marquette 10. Dayton 11. San Francisco 2. NC State 3. Dayton 4. lowa 5. Alabama 6. SMU 7. Louisville 8. Illinois 9. UCLA	5. USC 6. North Carolina 7. Bradley 8. St. John's 9. Duke 10. Wake Forest 1962 1. Ohio State 2. Cincinnati 3. Kentucky 4. Mississippi State 5. Kansas State 6. Bradley 7. Wake Forest 8. Colorado 9. Bowling Green 10. Utah 1963 1. Cincinnati 2. Duke 3. Arizona State 4. Loyola, Chicago 5. Illinois 6. Wichita State 7. Mississippi State	4. North Carolina 5. Kentucky 6. Columbia 7. New Mexico 8. Louisville 9. Davidson 10. Marquette 1969 1. UCLA 2. North Carolina 3. Davidson 4. Santa Clara 5. Kentucky 6. LaSalle 7. Purdue 8. St. John's 9. New Mexico St. 10. Duquesne 1970 1. Kentucky 2. UCLA 3. St. Bonaventure 4. New Mexico St. 5. Jacksonville 6. South Carolina 7. Iowa 8. Notre Dame	4. Kentucky 5. Maryland 6. Marquette 7. Arizona State 8. Alabama 9. N.C. State 10. North Carolina 1976 1. Indiana 2. Marquette 3. Rutgers 4. UNLV 5. UCL A 6. North Carolina 7. Alabama 8. Notre Dame 9. Michigan 10. Washington 1977 1. Michigan 2. San Francisco 3. North Carolina 4. UCL A 5. Kentucky 6. UNLV 7. Arkansas 8. Tennessee	4. Oregon State 5. Missouri 6. Minnesota 7. Georgetown 8. Idaho 9. Memphis State 10. Fresno State 1983 1. Houston 2. Louisville 3. St. John's 4. Virginia 5. Indiana 6. UNLV 7. UCLA 8. North Carolina 9. Arkansas 10. Kentucky 4. DePaul 5. Houston 6. Illinois 7. Arkansas 8. Oklahoma	3. Illinois 4. North Carolina 5. Oklahoma 6. Indiana 7. Duke 8. Missouri 9. Syracuse 10. Michigan 1990 1. Oklahoma 2. UNLV 3. Connecticut 4. Michigan State 5. Kansas 6. Syracuse 7. Georgia Tech 8. Arkansas 9. Georgetown 10. Purdue 1991 1. UNLV 2. Arkansas 3. Indiana 4. North Carolina 5. Ohio State 6. Duke 7. Arizona 8. Syracuse	1986 1.	2. Kansas 3. Ohio State 4. Indiana 5. UCLA 6. USC 7. Arizona 8. Arkansas 9. Kentucky
2. Kentucky 3. LaSalle 4. Utah 5. lowa 6. NC State 7. Duquesne 8. Oregon State 9. Marquette 10. Dayton 11. San Francisco 2. NC State 3. Dayton 4. lowa 5. Alabama 6. SMU 7. Louisville 8. Illinois 9. UCLA	5. USC 6. North Carolina 7. Bradley 8. St. John's 9. Duke 10. Wake Forest 1962 1. Ohio State 2. Cincinnati 3. Kentucky 4. Mississippi State 5. Kansas State 6. Bradley 7. Wake Forest 8. Colorado 9. Bowling Green 10. Utah 1963 1. Cincinnati 2. Duke 3. Arizona State 4. Loyola, Chicago 5. Illinois 6. Wichita State 7. Mississippi State	4. North Carolina 5. Kentucky 6. Columbia 7. New Mexico 8. Louisville 9. Davidson 10. Marquette 1969 1. UCLA 2. North Carolina 3. Davidson 4. Santa Clara 5. Kentucky 6. LaSalle 7. Purdue 8. St. John's 9. New Mexico St. 10. Duquesne 1970 1. Kentucky 2. UCLA 3. St. Bonaventure 4. New Mexico St. 5. Jacksonville 6. South Carolina 7. lowa	4. Kentucky 5. Maryland 6. Marquette 7. Arizona State 8. Alabama 9. N.C. State 10. North Carolina 1976 1. Indiana 2. Marquette 3. Rutgers 4. UNLV 5. UCLA 6. North Carolina 7. Alabama 8. Notre Dame 9. Michigan 10. Washington 1977 1. Michigan 2. San Francisco 3. North Carolina 4. UCLA 5. Kentucky 6. UNLV 7. Arkansas	4. Oregon State 5. Missouri 6. Minnesota 7. Georgetown 8. Idaho 9. Memphis State 10. Fresno State 1983 1. Houston 2. Louisville 3. St. John's 4. Virginia 5. Indiana 6. UNLV 7. UCLA 8. North Carolina 9. Arkansas 10. Kentucky 1984 1. North Carolina 2. Georgetown 3. Kentucky 4. DePaul 5. Houston 6. Illinois 7. Arkansas	3. Illinois 4. North Carolina 5. Oklahoma 6. Indiana 7. Duke 8. Missouri 9. Syracuse 10. Michigan 1990 1. Oklahoma 2. UNLV 3. Connecticut 4. Michigan State 5. Kansas 6. Syracuse 7. Georgia Tech 8. Arkansas 9. Georgetown 10. Purdue 1991 1. UNLV 2. Arkansas 3. Indiana 4. North Carolina 5. Ohio State 6. Duke 7. Arizona	1986 1.	2. Kansas 3. Ohio State 4. Indiana 5. UCLA 6. USC 7. Arizona 8. Arkansas 9. Kentucky

USA	TODAY/	USA	TODAY/
	,		POLLS
	POLLS		
	TOP 10 HES 1993-98)		TOP 10 HES 1999-2015)
(CUACI	163 1993-90)	(COACI	123 1999 2013)
1993		1999	
1.	North Carolina	1.	Connecticut
2.	Michigan	2.	Duke
3.	Kentucky	3.	Michigan State
4.	Kansas	4.	Ohio State
5.	Indiana	5.	Kentucky
6.	Cincinnati		St. John's
7.	Florida State	7.	Auburr
8.	Vanderbilt	8.	Maryland
9.	Duke	9.	Stanford
10.	Arkansas	10.	Utah
1994			
1	Arkansas	2000	
2.	Duke	_1	Michigan State
3.	Arizona	2.	Florida
4.	Florida	3	Iowa State
5.	Purdue	_4.	Duke
6.	Missouri	_ 5.	Stanford
7.	Connecticut	_ 6.	Oklahoma State
8.	Michigan	7	Cincinnat
9.	North Carolina	8.	Arizona
10.	Louisville	9.	Tulsa
		_10.	Temple
1995			
1	UCLA	2001	
2.	Arkansas	1.	Duke
3.	North Carolina	2.	Arizona
4.	Oklahoma State	3	Michigan State
5.	Kentucky	_4.	Maryland
6.	Connecticut	_ 5.	Stanford
7.	Massachusetts	6.	Illinois
8.	Virginia	7.	Kansas
9.	Wake Forest	8.	Kentucky
10.	Kansas	<u>9.</u> 10.	Mississipp North Carolina
1996			North Carolina
1	Kentucky	2002	
2.	Massachusetts	1	Maryland
3.	Syracuse	2.	Kansas
4.	Mississippi State	3	Indiana
5.	Kansas	4.	Oklahoma
6.	Cincinnati	_ 5.	Duke
7.	Georgetown	_ 6.	Oregor
8.	Connecticut		Connecticu
9.	Wake Forest	8.	Cincinnat
10.	Texas Tech	9.	Pittsburgh
1997		_10	Arizona
1.	Arizona	2003	
2.	Kentucky	_1	Syracuse
3.	Minnesota	2.	Kansas
4.	North Carolina	3.	Texas
5.	Kansas	4.	Kentucky
6.	Utah	5.	Arizona
7.	UCLA	6.	Marquette
8.	Clemson	7.	Oklahoma
9.	Wake Forest	8.	Pittsburgh
10.	Louisville	9.	Duke Maryland
1998			wai yidill
1	Kentucky	2004	
2.	Utah	_1	Connecticu
3.	North Carolina	2.	Duke
4.	Stanford	3.	Georgia Tech
5.	Duke	4.	Oklahoma State
6.	Arizona	_ 5.	St. Joseph's
7.	Connecticut	_6.	Stanford
8.	Kansas	_ 7.	Pittsburgh
Q	Purduo	8	Kentucky

Kentucky

Kansas

Texas

10.

8.

10.

Purdue Michigan State

9.

10.

2005 1.	North Carolina	201
2.	Illinois	2.
3.	Louisville	3.
4.	Michigan State	4.
5.	Kentucky	5.
<u>6.</u> 7.	Arizona Duke	6. 7.
8.	Oklahoma State	8.
9.	Washington	9.
10.	Wisconsin	_10.
2006		201
1.	Florida	1.
2.	UCLA	2.
3.	LSU	3.
4.	Connecticut	4.
<u>5.</u> 6.	Villanova Memphis	5. 6.
7.	Duke	7.
8.	George Mason	8.
9.	Texas	9.
10.	Gonzaga	10.
2007		201
1.	Florida	1.
2.	Ohio State	2.
3.	UCLA	3.
4.	Georgetown	_4.
<u>5.</u> 6.	Kansas North Carolina	5. 6.
7.	Memphis	7.
8.	Oregon	8.
9.	Texas A&M	_ 9.
10.	Pittsburgh	_10.
2008		201
1.	Kansas	1.
2.	Memphis	_ 2.
3	North Carolina	3.
<u>4.</u> 5.	UCLA Texas	<u>4</u> . 5.
6.	Louisville	6.
7.	Tennessee	7.
8.	Xavier	8.
9.	Davidson	9.
10.	Wisconsin	_10.
2009		US
1.	North Carolina	FIN
2.	Michigan State	(201
3.	Connecticut Villanova	201
<u>4.</u> 5.	Louisville	201
6.	Pittsburgh	2.
7.	Oklahoma	3.
8.	Missouri	4.
<u>9.</u> 10.	Memphis	5. 6.
10.	Kansas	7.
2010		8.
1	Duke	9.
2.	Butler West Virginia	_10.
3. 4.	West Virginia Michigan State	201
5.	Kentucky	1.
6.	Kansas	2.
7.	Kansas State	3.
8.	Syracuse	4.
<u>9.</u> 10.	Tennessee Baylor	5. 6.
IU.	DayIUI	7.
2011		8.
1	Connecticut	_ 9.
2.	Butler	_10.
<u>3.</u> 4.	Kentucky Kansas	
		1

	20	12
Schoo	I	A
Duke		8
Kentu	cky	1
UCLA		8
North	Carolina	6
Indian	ıa	3
Kansa	S	4
Ohio S	State	4
DePau	1	2
Houst	on	2
Michig	jan	2
	ancisco	2
UNLV		2
Conne	ecticut	1
Florid	a	1
Cincin	nati	2
Villan	ova	1
Arizor	na	1
	etown	1
Gonza	ga	2
Illinoi	S	1
	ia State	1
	s State	1
	chusetts	1
NC Sta		1
0klah		1
Stanfo		1
Templ		1
	/irginia	1
Louis		1
Virgin		1
Arkan		(
Baylo		(
Bradle		1
Califo	rnia	(
Note:	Duke is the only tea	am to
	rom 1998-99 throu	
	gular season.	-
	-	
2018		20
1.	Villanova	
2.	Michigan	-
3.	Kansas	
4.	Duke	-
5.	Virginia	
6.	Texas Tech	-
7.	Loyola-Chicago	-
8	Xavier	-

Ketucky Kansas Ohio State Louisville Syracuse North Carolina

Michigan State Baylor Florida

Marquette

Louisville Michigan

Syracuse Wichita State Duke Ohio State

Indiana Kansas Florida

Miami [Fla.]

Connecticut Kentucky

Florida

Wisconsin Arizona Michigan Wichita State

Michigan State

Louisville Virginia

Duke

Wisconsin

Kentucky

Notre Dame Gonzaga Michigan State

Arizona

Virginia

Villanova

Louisville A TODAY POLL AL TOP 10 16-CURRENT)

2016	
1.	Villanova
2.	North Carolina
3.	Kansas
4.	Oklahoma
5.	Virginia
6.	Oregon
7.	Michigan State
8.	Miami
9.	Indiana
10.	Syracuse
2017	
1.	North Carolina
2.	Gonzaga

2017	
1	North Carolina
2.	Gonzaga
3.	Oregon
4.	Kansas
5.	Kentucky
6.	South Carolina
7.	Arizona
8.	Villanova
9.	UCLA
10.	Florida

Florida

Ohio State VCU Duke North Carolina Arizona

FI	ΝΔ	П	PΛ	П	TIT	ΓLES	
ı	INA	L 1	гυ	ᄔ		ILLJ	

School AP Coaches Total Titles First Last Duke 8 9 17 1986 2019 Kentucky 10 7 17 1949 2015 UCLA 8 7 15 1964 2905 North Carolina 6 6 12 1957 2017 Indiana 3 5 8 1953 1993 Kansas 4 3 7 1997 2020 Ohio State 4 2 6 1961 2011 DePaul 2 2 4 1980 1981 Houston 2 2 4 1980 1981 Houston 2 2 4 1965 1977 San Francisco 2 2 4 1965 1977 San Francisco 2 2 4 1987 1991 UNLV 2 2 2 4 19						
Kentucky 10 7 17 1949 2015 UCLA 8 7 15 1964 1995 North Carolina 6 6 12 1957 2017 Indiana 3 5 8 1953 1993 Kansas 4 3 7 1997 2020 Ohio State 4 2 6 1961 2011 DePaul 2 2 4 1980 1981 Houston 2 2 4 1968 1983 Michigan 2 2 4 1968 1983 Michigan 2 2 4 1965 1977 Connecticut 1 3 4 1995 1956 UNLV 2 2 4 1987 1991 Connecticut 1 3 4 1999 2014 Florida 1 2 3 2006 2014 <th>School</th> <th>AP</th> <th>Coaches</th> <th>Total Titles</th> <th>First</th> <th>Last</th>	School	AP	Coaches	Total Titles	First	Last
UCLA 8 7 15 1964 1995 North Carolina 6 6 12 1957 2017 Indiana 3 5 8 1953 1993 Kansas 4 3 7 1997 2020 Ohio State 4 2 6 1961 2011 DePaul 2 2 4 1980 1981 Houston 2 2 4 1968 1983 Michigan 2 2 4 1965 1977 San Francisco 2 2 4 1965 1975 Connecticut 1 3 4 1995 1956 UNLV 2 2 4 1987 1991 Connecticut 1 3 4 1999 2014 Florida 1 2 3 2006 2014 Cincinnati 2 1 3 1960 1963	Duke	8	9	17	1986	2019
UCLA 8 7 15 1964 1995 North Carolina 6 6 12 1957 2017 Indiana 3 5 8 1953 1993 Kansas 4 3 7 1997 2020 Ohio State 4 2 6 1961 2011 DePaul 2 2 4 1980 1981 Houston 2 2 4 1968 1983 Michigan 2 2 4 1965 1977 San Francisco 2 2 4 1965 1975 Connecticut 1 3 4 1995 1956 UNLV 2 2 4 1987 1991 Connecticut 1 3 4 1999 2014 Florida 1 2 3 2006 2014 Cincinnati 2 1 3 1960 1963	Kentucky	10	7	17	1949	2015
Indiana 3 5 8 1953 1993 Kansas 4 3 7 1997 2020 Ohio State 4 2 6 1961 2011 DePaul 2 2 4 1980 1981 Houston 2 2 4 1968 1983 Michigan 2 2 4 1968 1983 Michigan 2 2 4 1968 1983 Michigan 2 2 4 1965 1977 San Francisco 2 2 4 1965 1977 San Francisco 2 2 4 1987 1991 Connaciccut 1 3 4 1999 2014 Conciccut 1 3 4 1999 2014 Cincinnati 1 2 3 2016 2018 Arizona 1 1 2 1989 1989		8	7	15	1964	1995
Kansas 4 3 7 1997 2020 Ohio State 4 2 6 1961 2011 DePaul 2 2 4 1980 1981 Houston 2 2 4 1968 1983 Michigan 2 2 4 1965 1977 San Francisco 2 2 4 1955 1956 UNLV 2 2 4 1987 1991 Connecticut 1 3 4 1999 2014 Florida 1 2 3 2006 2014 Florida 1 2 3 2016 2018 Villanova 1 2 3 2016 2018	North Carolina	6	6	12	1957	2017
Ohio State 4 2 6 1961 2011 DePaul 2 2 4 1980 1981 Houston 2 2 2 4 1968 1983 Michigan 2 2 2 4 1965 1977 San Francisco 2 2 2 4 1955 1956 UNLV 2 2 2 4 1987 1991 Connecticut 1 3 4 1999 2014 Florida 1 2 3 2006 2014 Cincinnati 2 1 3 1960 1963 Villanova 1 2 3 2016 2018 Arizona 1 1 2 1989 1989 Georgetown 1 1 2 1985 1985 Gonzaga 2 0 2 2013 2021 Illinois 1 <td< td=""><td>Indiana</td><td>3</td><td>5</td><td>8</td><td>1953</td><td>1993</td></td<>	Indiana	3	5	8	1953	1993
DePaul 2 2 4 1980 1981 Houston 2 2 4 1968 1983 Michigan 2 2 2 4 1965 1977 San Francisco 2 2 4 1955 1956 UNLV 2 2 4 1987 1991 Connecticut 1 3 4 1999 2014 Florida 1 2 3 2006 2014 Cincinati 2 1 3 1960 1963 Villanova 1 2 3 2016 2018 Arizona 1 1 2 1985 1963 Villanova 1 2 1985 1985 Georgetown 1 1 2 1985 1985 Gonzaga 2 0 2 2013 2021 Illinois 1 1 2 1979 1979 <td>Kansas</td> <td>4</td> <td>3</td> <td>7</td> <td>1997</td> <td>2020</td>	Kansas	4	3	7	1997	2020
Houston	Ohio State	4	2	6	1961	2011
Michigan 2 2 4 1965 1977 San Francisco 2 2 4 1955 1956 UNLV 2 2 4 1987 1991 Connecticut 1 3 4 1999 2014 Florida 1 2 3 2006 2014 Cincinnati 2 1 3 1960 1963 Villanova 1 2 3 2016 2018 Arizona 1 1 2 1989 1989 Georgetown 1 1 2 1985 1985 Gonzaga 2 0 2 2013 2021 Illinois 1 1 2 2005 2005 Indiana State 1 1 2 1979 1979 Kansas State 1 1 2 1996 1996 McState 1 1 2 1974 1974 </td <td>DePaul</td> <td>2</td> <td>2</td> <td>4</td> <td>1980</td> <td>1981</td>	DePaul	2	2	4	1980	1981
San Francisco 2 2 4 1955 1956 UNLV 2 2 4 1987 1991 Connecticut 1 3 4 1999 2014 Florida 1 2 3 2006 2014 Florida 1 2 3 2006 2014 Cincinnati 2 1 3 1960 1963 Villanova 1 2 3 2016 2018 Arizona 1 1 2 1989 1989 Georgetown 1 1 2 1985 1985 Gonzaga 2 0 2 2013 2021 Illinois 1 1 2 2005 2005 Indiana State 1 1 2 1979 1979 Kansas State 1 1 2 1995 1959 Massachusetts 1 1 2 1996 1	Houston	2	2	4	1968	1983
UNLV 2 2 4 1987 1991 Connecticut 1 3 4 1999 2014 Florida 1 2 3 2006 2014 Cincinnati 2 1 3 1960 2014 Villanova 1 2 3 2016 2018 Arizona 1 1 2 1989 1989 Georgetown 1 1 2 1985 1985 Gonzaga 2 0 2 2013 2021 Illinois 1 1 2 2005 2025 Illinois 1 1 2 1979 1979 Kansas State 1 1 2 1979 1979 Massachusetts 1 1 2 1996 1996 NC State 1 1 2 1974 1974 Oklahoma 1 1 2 1990 1990	Michigan	2	2	4	1965	1977
Connecticut 1 3 4 1999 2014 Florida 1 2 3 2006 2014 Cincinnati 2 1 3 1960 1963 Villanova 1 2 3 2016 2018 Arizona 1 1 2 1989 1989 Georgetown 1 1 2 1985 1985 Gonzaga 2 0 2 2013 2021 Illinois 1 1 2 2005 2005 Indiana State 1 1 2 1979 1979 Kansas State 1 1 2 1959 1959 Massachusetts 1 1 2 1974 1974 MC State 1 1 2 1974 1974 Oklahoma 1 1 2 2004 2004 Temple 1 1 2 1988 198	San Francisco	2	2	4	1955	1956
Florida	UNLV	2	2	4	1987	1991
Cincinnati 2 1 3 1960 1963 Villanova 1 2 3 2016 2018 Arizona 1 1 2 1989 1989 Georgetown 1 1 2 1985 1985 Gonzaga 2 0 2 2013 2021 Illinois 1 1 2 2005 2005 Indiana State 1 1 2 1979 1979 Kansas State 1 1 2 1959 1959 Massachusetts 1 1 2 1996 1996 NC State 1 1 2 1994 1996 NC State 1 1 2 1990 1990 Stanford 1 1 2 2004 2004 Temple 1 1 2 1988 1988 West Virginia 1 1 2 2009	Connecticut	1	3		1999	2014
Villanova 1 2 3 2016 2018 Arizona 1 1 2 1989 1989 Georgetown 1 1 2 1985 1985 Gonzaga 2 0 2 2013 2021 Illinois 1 1 2 2005 2005 Indiana State 1 1 2 1979 1979 Kansas State 1 1 2 1959 1959 Massachusetts 1 1 2 1996 1996 NC State 1 1 2 1974 1974 Oklahoma 1 1 2 1990 1990 Stanford 1 1 2 2004 2004 Temple 1 1 2 1988 1988 West Virginia 1 1 2 2009 2013 Virginia 1 1 2 2018 20	Florida	1	2		2006	2014
Arizona 1 1 2 1989 1989 Georgetown 1 1 2 1985 1985 Gonzaga 2 0 2 2013 2021 Illinois 1 1 2 2005 2005 Ildiana State 1 1 2 1979 1979 Kansas State 1 1 2 1959 1959 Massachusetts 1 1 2 1996 1996 NC State 1 1 2 1974 1974 Oklahoma 1 1 2 1990 1990 Stanford 1 1 2 2004 2004 Temple 1 1 2 1958 1958 West Virginia 1 1 2 2009 2013 Virginia 1 1 2 2009 2013 Virginia 1 1 2 2018 201	Cincinnati	2	1	3	1960	1963
Georgetown 1 1 2 1985 1985 Gonzaga 2 0 2 2013 2021 Illinois 1 1 2 2005 2005 Indiana State 1 1 2 1979 1979 Kansas State 1 1 2 1959 1959 MSasachusetts 1 1 2 1996 1996 NC State 1 1 2 1974 1974 Oklahoma 1 1 2 1990 1990 Stanford 1 1 2 2004 2004 Temple 1 1 2 1988 1988 West Virginia 1 1 2 2009 2013 Louisville 1 1 2 2018 2019 Arkansas 0 1 1 1 2021 2021 Baylor 0 1 1 1950<	Villanova	1	2	3	2016	2018
Gonzaga 2 0 2 2013 2021 Illinois 1 1 2 2005 2005 Indiana State 1 1 2 1979 1979 Kansas State 1 1 2 1959 1959 Massachusetts 1 1 2 1996 1996 Mossachusetts 1 1 2 1974 1974 Oklahoma 1 1 2 1990 1990 Stanford 1 1 2 2004 2004 Temple 1 1 2 1988 1988 West Virginia 1 1 2 1958 1958 Louisville 1 1 2 2009 2013 Virginia 1 1 2 2018 2019 Arkansas 0 1 1 1 1994 1994 Baylor 0 1 1 19	Arizona	1	1		1989	1989
Illinois 1 1 2 2005 2005 Indiana State 1 1 2 1979 1979 Kansas State 1 1 2 1959 1959 Massachusetts 1 1 2 1996 1996 NC State 1 1 2 1974 1974 Oklahoma 1 1 2 1990 1990 Stanford 1 1 2 2004 2004 Temple 1 1 2 1988 1988 West Virginia 1 1 2 1958 1958 Louisville 1 1 2 2009 2013 Virginia 1 1 2 2018 2019 Arkansas 0 1 1 1994 1994 Baylor 0 1 1 1950 1950	Georgetown	1	1	2	1985	1985
Indiana State 1 1 2 1979 1979 Kansas State 1 1 2 1959 1959 Massachusetts 1 1 2 1996 1996 1996 NC State 1 1 2 1974 1974 1974 Oklahoma 1 1 2 1990 1990 1990 Stanford 1 1 2 2004 2004 Temple 1 1 2 1988 1988 West Virginia 1 1 2 1958 1958 Louisville 1 1 2 2009 2013 Virginia 1 1 2 2019 2013 Virginia 1 1 2 2018 2019 Arkansas 0 1 1 1994 1994 Baylor 0 1 1 1950 1950 Bradley 1 <t< td=""><td>Gonzaga</td><td>2</td><td>0</td><td></td><td>2013</td><td>2021</td></t<>	Gonzaga	2	0		2013	2021
Kansas State 1 1 2 1959 1959 Massachusetts 1 1 2 1996 1996 NC State 1 1 2 1974 1974 Oklahoma 1 1 2 1990 1990 Stanford 1 1 2 2004 2004 Temple 1 1 2 1988 1988 West Virginia 1 1 2 1958 1958 Louisville 1 1 2 2009 2013 Virginia 1 1 2 2018 2019 Arkansas 0 1 1 1994 1994 Baylor 0 1 1 1902 2021 Bradley 1 0 1 1950 1950	Illinois	1	1	2	2005	2005
Massachusetts 1 1 2 1996 1996 NC State 1 1 2 1974 1974 Oklahoma 1 1 2 1990 1990 Stanford 1 1 2 2004 2004 Temple 1 1 2 1988 1988 West Virginia 1 1 2 2009 2013 Virginia 1 1 2 2009 2013 Virginia 1 1 2 2018 2019 Arkansas 0 1 1 1994 1994 Baylor 0 1 1 2021 2021 Bradley 1 0 1 1950 1950	Indiana State	11	1		1979	1979
NC State 1 1 2 1974 1974 Oklahoma 1 1 2 1990 1990 Stanford 1 1 2 2004 2004 Temple 1 1 2 1988 1988 West Virginia 1 1 2 1958 1958 Louisville 1 1 2 2009 2013 Virginia 1 1 2 2018 2019 Arkansas 0 1 1 1994 1994 Baylor 0 1 1 2021 2021 Bradley 1 0 1 1950 1950	Kansas State	1	1		1959	1959
Oklahoma 1 1 2 1990 1990 Stanford 1 1 2 2004 2004 Temple 1 1 2 1988 1988 West Virginia 1 1 2 1958 1958 Louisville 1 1 2 2009 2013 Virginia 1 1 2 2018 2019 Arkansas 0 1 1 1994 1994 Baylor 0 1 1 2021 2021 Bradley 1 0 1 1950 1950	Massachusetts	1	1	2	1996	1996
Stanford 1 1 2 2004 2004 Temple 1 1 2 1988 1988 West Virginia 1 1 2 1958 1958 Louisville 1 1 2 2009 2013 Virginia 1 1 2 2018 2019 Arkansas 0 1 1 1994 1994 Baylor 0 1 1 2021 2021 Bradley 1 0 1 1950 1950	NC State	1	1	2	1974	1974
Temple 1 1 2 1988 1988 West Virginia 1 1 2 1958 1958 Louisville 1 1 2 2009 2013 Virginia 1 1 2 2018 2019 Arkansas 0 1 1 1994 1994 Baylor 0 1 1 2021 2021 Bradley 1 0 1 1950 1950	Oklahoma	1	1	2	1990	1990
West Virginia 1 1 2 1958 1958 Louisville 1 1 2 2009 2013 Virginia 1 1 2 2018 2019 Arkansas 0 1 1 1994 1994 Baylor 0 1 1 2021 2021 Bradley 1 0 1 1950 1950	Stanford	1	1	2	2004	2004
Louisville 1 1 2 2009 2013 Virginia 1 1 2 2018 2019 Arkansas 0 1 1 1994 1994 Baylor 0 1 1 2021 2021 Bradley 1 0 1 1950 1950	Temple	1	1	2	1988	1988
Virginia 1 1 2 2018 2019 Arkansas 0 1 1 1994 1994 Baylor 0 1 1 2021 2021 Bradley 1 0 1 1950 1950	West Virginia	1	1	2	1958	1958
Arkansas 0 1 1 1994 1994 Baylor 0 1 1 2021 2021 Bradley 1 0 1 1950 1950	Louisville	1	1	2	2009	2013
Baylor 0 1 1 2021 2021 Bradley 1 0 1 1950 1950	Virginia	1	1	2	2018	2019
Bradley 1 0 1 1950 1950	Arkansas	0	1	1	1994	1994
	Baylor	0	1	1	2021	2021
California 0 1 1 1960 1960	Bradley	1	0	1	1950	1950
	California	0	1	1	1960	1960

finish the regular season at No. 1 in the rankings four straight seasons. Each 001-02, the Blue Devils topped both the AP and coaches' polls at the end of

		2021	
1.	Villanova	1.	Baylor
2.	Michigan	2.	Gonzaga
3.	Kansas	3.	Houston
4.	Duke	4.	Michigan
5.	Virginia	5.	Alabama
6.	Texas Tech	6.	Arkansas
7.	Loyola-Chicago	7.	UCLA
8.	Xavier	8.	Illinois
9.	Purdue	9.	USC
10.	Gonzaga	10.	Florida State
2019			
1.	Virginia		
2.	Texas Tech		
3.	Michigan State		
4.	Duke		
5.	Auburn		
6.	Gonzaga		
7.	Kentucky		
8.	Purdue		
9.	North Carolina		
10.	Tennessee		
2020			
1.	Kansas		
2.	Gonzaga		
3.	Dayton		
4.	Baylor		
5.	Florida State		
6.	San Diego State		
7.	Kentucky		
	Duke		
8.			
	Villanova		

ALL-TIME REC	ORD - RANKED	
RK	W-L	PC1
1	243-40	.859
2	133-22	.858
3	121-27	.818.
4	93-17	.84
5	98-31	.76
6	121-33	.78
7	91-29	.75
8	79-18	.81
9	58-20	.74
10	43-16	.72
11	22-9	.71
12	24-6	.80
13	28-4	.87
14	24-7	.77
15	20-6	.76
16	11-10	.52
17	19-12	.61
18	14-7	.66
19	9-10	.47
20	10-2	.83
21	7-1	.87
22	0-0	
23	2-0	1.00
24	0-1	.00
25	0-0	
Total	1,272-328	.79

ALL-TIME RECORD - VS. RANKED

(AP poll only)

RK	W-L	PCT.
1	9-21	.300
2	18-28	.391
3	17-24	.415
4	13-20	.394
5	12-22	.353
6	18-10	.643
_ 7	18-16	.529
8	12-21	.364
9	15-15	.500
10	11-7	.611
11	17-14	.548
12	14-6	.700
13	18-10	.643
14	19-8	.704
15	14-9	.609
16	11-6	.647
17	12-9	.571
18	10-10	.500
19	13-6	.684
20	11-12	.478
21	8-2	.800
22	7-3	.700
23	9-2	.818
24	8-2	.800
25	3-1	.750
Total	317-284	.529

ACC SCHOOLS AT NO.1 (AP)

WEEKS RANKED NO. 1 (ACC SCHOOLS ONLY))
Duke	144
North Carolina	110
Virginia	17
NC State	13
Syracuse *	3
Wake Forest	3 2
Louisville *	2
Georgia Tech	1
Boston College	0
Clemson	0
Florida State	0
Miami	0
Notre Dame *	0
Pittsburgh *	0
Virginia Tech	0
* as ACC member	

AP NO.1 RANKINGS (SINCE 1989-90)

WEEKS RANKED NO. 1 (SINCE 1990)

1.	Duke	113
2.	Kansas	64
3.	North Carolina	52
4.	Kentucky	45
5.	Gonzaga	33
6.	Connecticut	29
7.	Arizona	27
8.	Villanova	19
9.	UNLV	18
10.	Stanford	16
	Syracuse	16

AP TOP 10 RANKING STREAK

Duke has registered four of the 10 longest top 10 ranking streaks in NCAA history.

CONSECUTIVE WEEKS RANKED IN THE AP TOP 10 | ACC

Team	Weeks	Span
Duke	122	11/26/07 - 1/6/14
Duke	75	12/26/61 - 12/6/66
Duke	69	1/22/91 - 12/26/94
Maryland	68	11/25/72 - 3/2/76
Duke	67	12/20/99 - 3/3/03

CONSECUTIVE WEEKS RANKED IN THE AP TOP 10 | NCAA

COMPLEGITAL MEL	I/O I/VIAIVED IIA IIIE	או וטו וטן ווכאה
Team	Weeks	Span
UCLA	155	11/15/66 - 1/20/76
Duke	122	11/26/07 - 1/6/14
Kentucky	91	3/14/94 - 2/15/99
Kansas	76	11/21/94 - 12/7/98
Duke	75	12/26/61 - 12/6/66
Duke	69	1/22/91 - 12/26/94
Maryland	68	11/25/72 - 3/2/76
Duke	67	12/20/99 - 3/3/03
Marquette	66	2/17/70 - 2/26/74
North Carolina	62	3/6/06 - 11/16/09
North Carolina	62	2/26/85 - 1/10/89
Gonzaga	62	2/12/18 - 3/15/21



The 2019 Blue Devils, who captured the program's 21st ACC Championship, went wire-to-wire in the Associated Press top 5.

Duke's Sports Illustrated Covers

No.	Publication Date	Featured Blue Devil(s)	Theme	Magazine Title
1	March 13, 1978	Gene Banks	Duke wins ACC title	"Duke Breaks Loose"
2.	March 17, 1986	Mark Alarie	NCAA Tournament Preview	"Duke's the Team to Beat"
3.	March 31, 1986	Johnny Dawkins+	Final Four preview	"The Final Four"
4.	April 8, 1991	Grant Hill	Duke wins NCAA title	"Wish Granted"
5.	November 25, 1991	Christian Laettner	Season preview	"Devil of a Team"
6.	April 13, 1992	Bobby Hurley	Duke wins NCAA title	"Dynasty"
7.	November 17, 1997	Steve Wojciechowski	Season preview	"We're Crazy About Duke"
8.	February 22, 1999	Elton Brand	Duke back at No. 1	"Preppies No More"
9.	November 20, 2000	Shane Battier	Season preview	
10.	April 2, 2001	Jason Williams\$	NCAA Tournament preview	"Four Keys to the Final Four"
11.	April 9, 2001	Shane Battier		
		Mike Dunleavy	Duke wins NCAA title	"Oh So Sweet!"
12.	April 2001	Shane Battier	Special commemorative issue	"Champs!"
13.	November 19, 2001	Jason Williams	Season preview	"Back to School"
14.	March 18, 2002	Jason Williams	NCAA Tournament preview	"Are You Ready?"
15.	November 25, 2005	2005-06 team	Season preview	"Can Anyone Stop Duke?"
16.	March 6, 2006	J.J. Redick#	Player of the year battle	"Who's the Best?"
17.	April 12, 2010	Jon Scheyer	Duke wins NCAA title	"Back on Top"
18.	April 2010	2009-10 team	Special commemorative issue	"Fantastic Fourth"
19.	November 22, 2010	Nolan Smith	Season preview	
20.	March 21, 2011	Nolan Smith	NCAA Tournament preview	
21.	December 12, 2011	Mike Krzyzewski^	Sportsman/woman of the Year	-
22.	November 18, 2013	Jabari Parker*	Season preview	"March Rivals"
23.	February 24, 2014	Mike Krzyzewski		
	,	Jabari Parker	Jabari Parker feature "Th	e Education of Jabari Parker"
24.	November 10, 2014	Jahlil Okafor	Season preview	-
25.	April 13, 2015	Tyus Jones	Duke wins NCAA title	"Won. Done."
26.	&November 5, 2018	Zion Williamson		
		RJ Barrett		
		Tre Jones		
		Cam Reddish		
		Joey Baker	Season preview	"Fabbest Five"

- + featured on cover with Kansas' Danny Manning, LSU's Don Redden and Louisville's Herbert Cook
- \$ featured on cover with Maryland's Lonny Baxter, Arizona's Loren Woods and Michigan State's Andre Hutson
- # featured on cover with Gonzaga's Adam Morrison
- ^ featured on cover with Tennessee's Pat Summitt
- ${\it *featured on cover with North Carolina's James Michael McAdoo}$
- & special digital cover















Duke on ESPN College Gameday

Year	Date		Road Team			Home Team	Venue	Winner
2005	Feb. 12	7	Duke	at		Maryland	XFINITY Center	UM, 99-92
2006	Mar. 4	13	North Carolina	at	1	Duke	Cameron Indoor Stadium	UNC, 83-76
2008	Mar. 8	1	North Carolina	at	5	Duke	Cameron Indoor Stadium	UNC, 76-68
2010	Jan. 23	7	Duke	at	17	Clemson	Littlejohn Coliseum	Duke, 60-47
2010	Mar. 6		North Carolina	at	4	Duke	Cameron Indoor Stadium	Duke, 82-50
2011	Feb. 26	1	Duke	at		Virginia Tech	Cassell Coliseum	VT, 64-60
2012	Mar. 9	6	North Carolina	at	3	Duke	Cameron Indoor Stadium	Duke, 88-70
2013	Mar. 9	3	Duke	at		North Carolina	Dean Smith Center	Duke, 69-53
2014	Jan. 31	17	Duke	at	2	Syracuse	Carrier Dome	SU, 91-89
2014	Mar. 8	14	North Carolina	at	4	Duke	Cameron Indoor Stadium	Duke, 93-81
2015	Jan. 31	4	Duke	at	2	Virginia	John Paul Jones Arena	Duke, 69-63
2015	Mar. 7	4	Duke	at	15	North Carolina	Dean Smith Center	Duke, 84-77
2016	Mar. 5	8	North Carolina	at	17	Duke	Cameron Indoor Stadium	UNC, 76-72
2017	Jan. 21		Miami	at	18	Duke	Cameron Indoor Stadium	Duke, 70-58
2017	Mar. 4	17	Duke	at	5	North Carolina	Dean Smith Center	UNC, 90-83
2018	Feb. 8	9	Duke	at	21	North Carolina	Dean Smith Center	UNC, 82-78
2018	Mar. 3	10	North Carolina	at	5	Duke	Cameron Indoor Stadium	Duke, 74-64
2019	Jan. 19	4	Virginia	at	1	Duke	Cameron Indoor Stadium	Duke, 72-70
2019	Feb. 19	2	Duke	at	3	Virginia	John Paul Jones Arena	Duke, 81-71
2019	Mar. 9	4	Duke	at	3	North Carolina	Dean Smith Center	UNC, 79-70
2020	Jan. 18	11	Louisville	at	3	Duke	Cameron Indoor Stadium	UL, 79-73
2020	Feb. 8	7	Duke	at		North Carolina	Dean Smith Center	Duke, 98-96 (ot)
2021	ESPN did r	ot h	ost on-campus sho	ows dui	ing	the 2020-21 seaso	n due to the COVID-19 pande	mic

The list above only includes ESPN's main College Gameday show, which airs Saturdays at 11 a.m. ET from a campus location. Special edition shows are not included.

	ST APPEARANCES ON ESPN COLLEGEDAY,	
ALI	L-TIME	
1.	Duke	2
2.	North Carolina	2
3.	Kansas	1
	Kentucky	1
5.	Michigan State	10
_		

AL.	-TIME	
1.	Duke	10
2.	North Carolina	
	Kentucky	9
	Kansas	



ESPN College GameDay for Duke vs. North Carolina on March 6, 2010.



ESPN College GameDay for Duke vs. Virginia on January 19, 2019.

Retired Jerseys

Duke has set aside a day to recognize one of its own on 13 occasions. Thirteen banners hang from the rafters of Cameron Indoor Stadium, honoring each of those events. It's officially known as Retirement Day.

There is no higher honor than having your basketball number and jersey retired. The names, listed in alphabetical order, reverberate in prestige – Shane Battier, Johnny Dawkins, Danny Ferry, Mike Gminski, Dick Groat, Art Heyman, Grant Hill, Bobby Hurley, Christian Laettner, Jeff Mullins, J.J. Redick, Jason Williams and Shelden Williams.

Though there are no 'official' criteria to have a jersey retired at Duke, a player must achieve at a national level – earn National Player of the Year or National Defensive Player of the Year honors, set an NCAA record, win a gold medal representing his country in the Olympics or earn All-America recognition. What distinguishes Duke's retired jersey players from many other schools is the main criteria. No jersey will be retired at Duke unless the player has earned his degree.

Groat was the first Blue Devil to be so honored when his No. 10 was officially retired on May 1, 1952. It would not be until February 20, 1980, that the next jersey would be retired at Duke – Gminski's No. 43. In the early 1990s, Heyman's No. 25 and Mullins' No. 44 were retired nearly three decades after their Duke playing days ended.

After Mike Krzyzewski's arrival in 1980 and Duke's dominant run that began in the middle of that decade, nine players had their jerseys retired, starting with Dawkins in 1986 and ending with JJ Redick and Shelden Williams in 2007.

RETIREMENT DAY


10 - Dick Groat	May 1, 1952
25 - Art Heyman	March 4, 1990_
44 - Jeff Mullins	December 6, 1994
43 - Mike Gminski	February 20, 1980
24 - Johnny Dawkins	February 22, 1986
35 - Danny Ferry	February 18, 1989
32 - Christian Laettner	February 26, 1992
11 - Bobby Hurley	February 28, 1993
33 - Grant Hill	February 27, 1994
31 - Shane Battier	February 21, 2001
22 - Jason Williams	February 5, 2003
23 - Shelden Williams	January 28, 2007
4 - JJ Redick	February 4, 2007



- Earned ACC All-Freshman Team honors in 1998, averaging 7.6 points and 6.4 rebounds per game
- Helped lead Duke to a 37-2 record, an NCAA title game appearance and the No. 1 ranking in the season's final AP poll as a sophomore in 1999
- Won the first of his three NABC National Defensive Player of the Year awards in 1999
- Led Duke in scoring (17.4), blocked shots (70) and three-point field goal percentage (.444) as a junior in 2000
- Earned first-team Academic All-America and second-team All-America honors, as well as first-team All-ACC recognition, as a junior
- Also named NABC Co-National Defensive Player of the Year in 2000
- Capped his Duke career in 2001 with a national championship to go along with ACC regular season and tournament titles
- Averaged 19.9 points, 7.3 rebounds, 2.3 blocks, 2.1 steals and 1.8 assists as a senior, earning consensus National Player of the Year honors
- Also earned NABC National Defensive Player of the Year, first-team All-America, Verizon Academic All-America, Final Four Most Outstanding Player, ACC Co-Player of the Year, first-team All-ACC and ACC Tournament Most Valuable Player accolades in 2001
- Chosen sixth overall by the Memphis Grizzlies in the 2001 NBA Draft and was named to the 2002 NBA All-Rookie Team
- A two-time NBA All-Defensive Team selection and the winner of the 2014 Twyman-Stokes Teammate of the Year award
- Won NBA championships with the Miami Heat in 2012 and 2013; currently works in the franchise's front office as Vice President/Development and Analytics

BATTIER'S CAREER STATISTICS

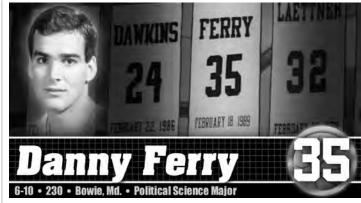
Year	G	FG-FGA	Pct	FT-FTA	Pct	Reb-Avg	Pts-Avg
1997-98	36	96-178	.539	79-108	.731	230-6.4	275-7.6
1998-99	37	114-209	.545	71-98	.724	180-4.9	338-9.1
1999-00	34	190-383	.496	134-164	.817	192-5.6	593-17.4
2000-01	39	251-533	.471	152-191	.796	285-7.3	778-19.9
Totals	146	651-1,303	.500	436-561	.777	887-6.1	1,984-13.6



- Part of the freshman class that would be the beginning of modern Duke basketball
- Named a Freshman All-American and a second-team All-ACC pick in 1983 after averaging 18.1 points per game and scoring in double figures in 27 of 28 contests
- Averaged 19.4 points per game as a sophomore, earning second-team All-ACC recognition and a spot on the All-ACC Tournament first team
- Garnered first-team All-America and first-team All-ACC honors as a junior in 1985 after averaging 18.8 points and 4.5 rebounds per game
- Led Duke to a 37-3 record, an appearance in the NCAA title game, the ACC regular season championship and the ACC Tournament title as a senior in 1986
- Averaged 20.2 points per game on his way to National Player of the Year, East Regional MVP, Final Four All-Tournament Team, first-team All-America, first-team All-ACC and ACC Tournament MVP honors as a senior
- Led Duke in scoring all four years and is currently the program's second all-time leading scorer with 2,556 career points
- Continues to own the program's career record for field goals made (1,026)
- The 10th overall pick by the San Antonio Spurs in the 1986 NBA Draft, playing in the league from 1986-95
- A member of the Duke coaching staff for 11 years before an eight-year run as head coach at Stanford; currently the head men's basketball coach at UCF

DAWKINC	CARFFR	271T2ITAT2

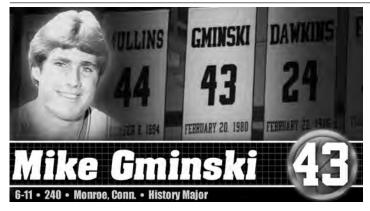
Year	G	FG-FGA	Pct	FT-FTA	Pct	Reb-Avg	Pts-Avg
1982-83	28	207-414	.500	73-107	.682	115-4.1	506-18.1
1983-84	34	263-547	.481	133-160	.831	138-4.1	659-19.4
1984-85	31	225-455	.495	132-166	.795	141-4.5	582-18.8
1985-86	40	331-603	.549	147-181	.812	142-3.6	809-20.2
Totals	133	1,026-2,019	.508	485-614	.789	536-4.0	2,556-19.2



- As a freshman in 1986, an integral part of the 37-3 Duke team that won both the ACC regular season and tournament titles, and advanced to the NCAA championship game
- Led Duke in scoring (14.0), rebounds (7.8) and assists (4.3) as a sophomore in 1987 on his way to second-team All-ACC honors
- Averaged team-bests of 19.1 points and 7.6 rebounds per game as a junior, earning first-team All-America and ACC Player of the Year accolades
- Also collected the McKevlin Award as the ACC's top athlete, MVP honors at both the ACC Tournament and NCAA East Regional, and National Player of the Year finalist recognition in 1988
- Led the ACC in scoring as a senior with an average of 22.6 points per game to lead Duke to a Final Four appearance
- Among his numerous accolades as a senior were National Player of the Year, first-team All-America, the ACC's McKevlin Award, MVP of the NCAA East Regional and USA Today Collegiate Achiever of the Year
- The first player in ACC history to compile 2,000 points, 1,000 rebounds and 500 assists
- The No. 2 overall pick in the 1989 NBA Draft by the Los Angeles Clippers, playing in the league from 1990-2003
- Won an NBA championship with the San Antonio Spurs in 2003
- Following his playing career, has spent more than a decade working as a front
 office executive with the San Antonio Spurs, Cleveland Cavaliers, Atlanta
 Hawks and New Orleans Pelicans; currently serves as Special Advisor in the
 Pelicans' front office

FERRY'S CAREER STATISTICS

Year	G	FG-FGA	Pct	FT-FTA	Pct	Reb-Avg	Pts-Avg
1985-86	40	91-198	.460	54-86	.628	221-5.5	236-5.9
1986-87	33	172-383	.449	92-109	.844	256-7.8	461-14.0
1987-88	35	247-519	.476	135-163	.828	266-7.6	667-19.1
1988-89	35	300-575	.522	146-193	.756	260-7.4	791-22.6
Totals	143	810-1,675	.484	427-551	.775	1,003-7.0	2,155-15.1



- Averaged 15.3 points and 10.7 rebounds as a freshman in 1977 to earn ACC Co-Rookie of the Year accolades
- Averaged 20.0 points and 10.0 rebounds as a sophomore in 1978 to lead Duke to the ACC championship and an appearance in the NCAA title game
- Earned Academic All-America honors as a sophomore in addition to first-team All-ACC, All-East Regional and All-Final Four accolades
- Named ACC Player of the Year as a junior after averaging 18.8 points and 9.2 rebounds to lead Duke to share of the ACC regular season crown
- Also earned first-team Academic All-America honors as a junior
- Earned his third Academic All-America selection and third nod to the All-ACC first team as a senior in 1980, averaging 21.3 points and 10.9 rebounds
- Garnered first-team All-America recognition as a senior
- Currently ranks second on Duke's career lists for rebounds (1,242) and blocks (345), as well as fifth in scoring (2,323)
- · Inducted into the CoSIDA Academic All-America Hall of Fame in 2006
- The No. 7 overall pick by the New Jersey Nets in the 1980 NBA Draft, playing 14 years in the NBA with New Jersey, Philadelphia, Charlotte and Milwaukee
- Currently works as a college basketball analyst for multiple television networks

GMINSKI'S CAREER STATISTICS

Year	G	FG-FGA	Pct	FT-FTA	Pct	Reb-Avg	Pts-Avg
1976-77	27	175-340	.515	64-91	.703	289-10.7	414-15.3
1977-78	32	246-450	.547	148-176	.841	319-10.0	640-20.0
1978-79	30	218-420	.519	129-177	.729	275-9.2	565-18.8
1979-80	33	262-487	.538	180-214	.841	359-10.9	704-21.3
Totals	122	901-1,697	53.0	521-658	.791	1,242-10.1	2,323-19.0



- The first Blue Devil to have his jersey retired on May 1, 1952
- Averaged 14.5 points per game as a sophomore in 1950 to earn second-team All-Southern Conference acclaim
- Scored a national-record 831 points, an average of 25.2 per game, as a junior in 1951 to win the McKevlin Award as the Southern Conference Athlete of the Year and earn inclusion on numerous All-America squads
- Also set a national record with 261 free throws made as a junior
- Averaged 26.0 points per game as a senior to win his second consecutive McKevlin Award and garner National Player of the Year honors in 1952
- Also named a first-team All-American in baseball as a senior after leading Duke to its first College World Series berth
- Drafted third overall by the Fort Wayne Pistons in the 1952 NBA Draft
- Played 14 years in Major League Baseball with Pittsburgh and St. Louis, making three All-Star teams
- Named National League MVP in 1960 after leading the league with a .325 batting average for the World Series champion Pirates
- Won a second World Series title with the Cardinals in 1964
- Served as the radio color analyst for the University of Pittsburgh men's basketball program for 40 years, retiring following the 2018-19 season

GROAT'S CAREER STATISTICS

Year	G	FG-FGA	Pct	FT-FTA	Pct	Reb-Avg	Pts-Avg
1949-50	19	109-256	.426	57-98	.582	NA	275-14.5
1950-51	33	285-713	.400	261-331	.789	NA	831-25.2
1951-52	30	288-700	.411	204-281	.726	229-7.6	780-26.0
Totals	82	682-1,669	.409	522-710	.735	NA	1,886-23.0



- Averaged more than 30 points per game on the freshman team in 1960 before being named a varsity co-captain as a sophomore in 1961
- Earned All-America honors and ranked eighth nationally in scoring as a sophomore at a clip of 25.2 points per game
- An All-America selection as a junior in 1962, averaging 25.3 points and 11.2 rebounds per contest
- Also a near unanimous first-team All-ACC selection as a junior
- Helped Duke earn its first Final Four berth as a senior in 1963, averaging 24.9 points and 10.8 rebounds
- Garnered National Player of the Year honors, earned All-America accolades for the third time and was named Most Outstanding Player at the Final Four
- Named the 1963 ACC Player of the Year and ACC Tournament MVP as Duke claimed the ACC championship
- Continues to hold the Duke career record for scoring average with a mark of 25.1 points per game
- Selected No. 1 overall in the 1963 NBA Draft by the New York Knicks
- Named to the 1964 NBA All-Rookie Team after averaging 15.4 points for the Knicks in his first pro season

HEYMAN'S CAREER STATISTICS

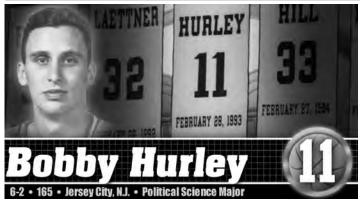
Year	G	FG-FGA	Pct	FT-FTA	Pct	Reb-Avg	Pts-Avg
1960-61	25	229-488	.469	171-263	.650	272-10.9	629-25.2
1961-62	24	219-506	.433	170-276	.616	269-11.2	608-25.3
1962-63	30	265-586	.452	217-314	.691	324-10.8	747-24.9
Totals	79	713-1,580	.451	558-853	.654	865-10.9	1,984-25.1



- Averaged 11.2 points and 5.1 rebounds to earn Freshman All-America and ACC All-Freshman honors on Duke's first national championship team in 1991
- Garnered All-America honors as a sophomore in 1992 as Duke won its second consecutive national championship
- Averaged 14.0 points, 5.7 rebounds and 3.7 assists as a sophomore, and was named to the All-ACC second team and the All-Final Four Team
- Averaged 18.0 points and 6.4 rebounds per game as a junior in 1993, garnering All-America honors and winning the Henry Iba Corinthian Award as the nation's top defender
- Also earned first-team All-ACC accolades as a junior
- Led Duke back to the Final Four as a senior in 1994, collecting first-team All-America honors after averaging 17.4 points and 6.9 rebounds per contest
- Also named ACC Player of the Year and earned a spot on the All-Final Four Team as a senior
- Became the first player in ACC history to have more than 1,900 points, 700 rebounds, 400 assists, 200 steals and 100 blocks in his career
- Chosen No. 3 overall by the Detroit Pistons in the 1994 NBA Draft and made seven All-Star teams in a 19-year NBA career
- Named 1995 NBA Co-Rookie of the Year and was a first-team All-NBA selection in 1997
- Became a part owner of the Atlanta Hawks in 2015; also serves as the franchise's Vice President of the Board
- Currently works as an NBA and college basketball analyst for CBS, Turner and NBA TV; and is among the ownership group for the Atlanta Hawks

HILL'S CAREER STATISTICS

Year	G	FG-FGA	Pct	FT-FTA	Pct	Reb-Avg	Pts-Avg
1990-91	36	160-310	.516	81-133	.609	183-5.1	402-11.2
1991-92	33	182-298	.611	99-135	.733	187-5.7	463-14.0
1992-93	26	185-320	.578	94-126	.746	166-6.4	468-18.0
1993-94	34	218-472	.462	116-165	.703	233-6.9	591-17.4
Totals	129	745-1,400	.532	390-559	.698	769-6.0	1,924-14.9



- Started all 38 games as a freshman, averaging 8.8 points and 7.6 assists to help Duke advance to the 1990 Final Four
- Earned honorable mention All-America honors from The Sporting News and Freshman All-America recognition from the Basketball Times in 1990
- Averaged 11.3 points and 7.4 assists as a sophomore in 1991 as Duke claimed the ACC title and won its first NCAA championship
- Named honorable mention All-America by the AP, earned a third-team All-ACC nod and grabbed a spot on the All-Final Four Team as a sophomore
- Helped lead Duke to its second consecutive NCAA title, as well as ACC regular season and tournament crowns. in 1992
- Named a first-team All-American and a finalist for National Player of the Year after averaging 13.2 points and 7.6 assists as a junior
- Also named Final Four Most Outstanding Player, third-team All-America and second-team All-ACC in 1992
- Named a consensus first-team All-American, earned first-team All-ACC honors and was a finalist for National Player of the Year accolades as a senior in 1993 after averaging 17.0 points and 8.2 assists per game
- Owns the NCAA career record for assists with 1,076 during his Duke career
- The No. 7 overall pick in the 1993 NBA Draft by the Sacramento Kings, playing five years in the NBA
- Currently the head men's basketball coach at Arizona State University

HURLEY'S CAREER STATISTICS

Year	G	FG-FGA	Pct	FT-FTA	Pct	Reb-Avg	Pts-Avg
1989-90	38	92-262	.351	110-143	.769	68-1.8	335-8.8
1990-91	39	141-333	.423	83-114	.728	93-2.4	441-11.3
1991-92	31	123-284	.433	105-133	.789	61-2.0	410-13.2
1992-93	32	157-373	.421	143-178	.803	84-2.6	545-17.0
Totals	140	513-1,252	.410	441-568	.776	306-2.2	1,731-12.4



- A member of four Final Four teams during his Duke career
- Averaged 8.9 points and 4.7 rebounds while shooting .723 from the field as a freshman in 1989
- Earned third-team All-America and second-team All-ACC honors as a sophomore in 1990, averaging 16.3 points and 9.6 rebounds per contest
- Led Duke to its first national championship in 1991 with averages of 19.8 points and 8.7 rebounds, earning second-team All-America honors and the McKevlin Award as the ACC Athlete of the Year
- Also named first-team All-ACC and Final Four Most Outstanding Player as a junior
- Named National Player of the Year, ACC Athlete of the Year, ACC Player of the Year and ACC Tournament MVP as a senior in 1992 as Duke won its second consecutive NCAA title and won both the ACC regular season and tournament championships
- Averaged 21.5 points and 7.9 rebounds per game during his senior season
- Won a gold medal at the 1992 Olympics in Barcelona as the only college player on the original Dream Team
- Owns the Duke career record for free throws made with 713
- Ranks third at Duke in career points (2,460) and rebounds (1,149)
- Selected third overall in the 1992 NBA Draft by the Minnesota Timberwolves
- Played 12 seasons in the NBA and was a 1997 NBA All-Star

LAETTNER'S CAREER STATISTICS


Year	G	FG-FGA	Pct	FT-FTA	Pct	Reb-Avg	Pts-Avg
1988-89	36	115-159	.723	88-121	.727	170-4.7	319-8.9
1989-90	38	194-380	.511	225-269	.836	364-9.6	619-16.3
1990-91	39	271-471	.575	211-263	.802	340-8.7	771-19.8
1991-92	35	254-442	.575	189-232	.815	275-7.9	751-21.5
Totals	148	834-1,452	.574	713-885	.806	1,149-7.8	2,460-16.6



- Averaged a team-high 24.6 points for Duke's freshman team in 1961
- Garnered All-ACC honors as a sophomore in 1962 after averaging 21.0 points and 10.4 rebounds per game
- Helped lead Duke to its first Final Four appearance in 1963, averaging 20.3 points and 8.0 rebounds per contest
- Received both All-America and All-ACC honors as a junior
- Also named first-team All-ACC and Final Four Most Outstanding Player as a junior
- Paced Duke to its second straight Final Four as a senior in 1964, earning All-America honors and claiming the McKevlin Award as the ACC's Athlete of the Year
- Averaged 24.2 points and 8.9 rebounds as a senior, garnering ACC Player of the Year and ACC Tournament MVP honors
- Won a gold medal with USA Basketball at the 1964 Olympics in Tokyo
- Drafted fifth overall by the St. Louis Hawks in the 1964 NBA Draft and was a five-time NBA All-Star
- Became the first Duke player to win an NBA championship as a member of the 1975 Golden State Warriors

MULLINS' CAREER STATISTICS

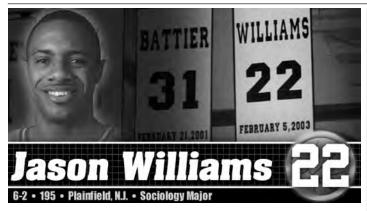
Year	G	FG-FGA	Pct	FT-FTA	Pct	Reb-Avg	Pts-Avg
1961-62	25	214-416	.515	98-138	.710	259-10.4	526-21.0
1962-63	30	256-466	.549	96-131	.733	241-8.0	608-20.3
1963-64	31	300-613	.489	150-183	.820	276-8.9	750-24.2
Totals	86	770-1,495	.515	344-452	.761	776-9.0	1,884-21.9



- Entered Duke as a McDonald's All-American and left as a two-time National and ACC Player of the Year
- Averaged 15.0 points per game and shot .399 from outside the arc as a freshman in 2003 to earn third-team All-ACC honors
- Led Duke to the 2004 Final Four with an average of 15.9 points per game as a sophomore, setting an ACC single-season record with a .953 free throw percentage and made an ACC-record 54 consecutive free throws
- Collected third-team All-America honors and second-team All-ACC accolades as a sophomore
- Led the ACC in scoring with an average of 21.8 points per game as a junior to earn the Rupp Award as 2005 National Player of the Year
- Also earned unanimous first-team All-America and ACC Player of the Year honors as a junior after scoring in double figures 31 times
- As a senior in 2006, recorded the most prolific scoring season in Duke history (964 points) and became the second Duke player - and eighth in college basketball history - to repeat as National Player of the Year
- Led the ACC and ranked second in the NCAA in scoring in 2006 at 26.8 points per game, while shooting .421 from three-point range, to repeat as a unanimous All-American and ACC Player of the Year
- Claimed the James E. Sullivan Award as the nation's top amateur athlete in 2006
- Finished his career as the ACC career leader in scoring (2,769 points) and the NCAA career leader in three-point field goals (457)
- Finished his career ranked second in NCAA history in free throw percentage (.912)
- The No.11 pick in the 2006 NBA Draft by the Orlando Magic and completed his 15th NBA season in 2021-21 before announcing his retirement on September 21, 2021

REDICK'S CAREER STATISTICS

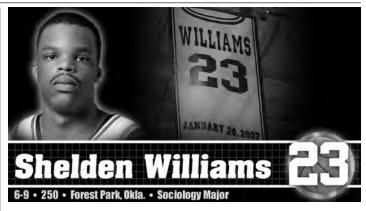
Year	G	FG-FGA	Pct	FT-FTA	Pct	Reb-Avg	Pts-Avg
2002-03	33	149-361	.413	102-111	.919	81-2.5	495-15.0
2003-04	37	172-407	.423	143-150	.953	115-3.1	589-15.9
2004-05	33	202-495	.408	196-209	.938	108-3.3	721-21.8
2005-06	36	302-643	.470	221-256	.863	71-2.0	964-26.8
Totals	139	825-1.906	.433	662-726	.912	375-2.7	2.769-19.9



- A starter for Duke from his very first game, averaging 14.5 points, 4.2 rebounds, 6.5 assists and 2.4 steals per game in 2000 to earn National Freshman of the Year honors from *The Sporting News*
- Helped lead Duke to its third NCAA title in 2001 with averages of 21.6 points, 6.1 assists and 2.0 steals, garnering National Player of the Year accolades from the NABC
- Also named a first-team All-American, a unanimous first-team All-ACC pick and Final Four All-Tournament Team member in 2001
- Named National Player of the Year and a consensus first-team All-American in 2002 after averaging 21.3 points, 5.3 assists and 2.2 steals as a junior
- Finished his career with 2,079 points, 644 assists, 313 three-point field goals and 235 steals in three seasons
- Started each of Duke's 108 games from 2000-02
- The No. 2 overall selection in the 2002 NBA Draft by the Chciago Bulls
- Graduated from Duke in just three years
- Currently works as an NBA analyst for ESPN across the network's various platforms

WILLIAMS' CAREER STATISTICS

Year	G	FG-FGA	Pct	FT-FTA	Pct	Reb-Avg	Pts-Avg
1999-00	34	179-427	.419	61-89	.685	143-4.2	492-14.5
2000-01	39	285-603	.473	139-211	.659	128-3.3	841-21.6
2001-02	35	249-545	.457	140-207	.676	124-3.5	746-21.3
Totals	108	713-1,575	.453	340-507	.671	395-3.7	2,079-19.3



- Averaged 8.2 points, 5.9 rebounds and 1.6 blocks per game as a freshman in 2003, earning ACC All-Freshman honorable mention honors
- Saw his numbers grow to 12.6 points, 8.5 rebounds and 3.0 blocks as a sophomore in 2004 as he helped guide Duke to the Final Four
- Collected numerous All-America honors and second-team All-ACC accolades as a sophomore
- As a junior, became the first player on a Mike Krzyzewski-coached team to average a double-double, posting marks of 15.5 points and 11.2 rebounds
- Set a Duke single-season record with 122 blocks while earning All-America honors and claiming the National Defensive Player of the Year award in 2005
- Captured National Defensive Player of the Year honors for the second year in a row as a senior in 2006, averaging 18.8 points, 10.7 rebounds and 3.8 blocks per game in a consensus first-team All-America season
- Owns Duke career records for rebounds (796) and blocks (422)
- Was the first player in NCAA history to register 1,750 points, 1,250 rebounds, 400 blocks and 150 steals in his career
- The fifth overall pick in the 2006 NBA Draft by the Atlanta Hawks
- Played six years in the NBA and currently is an assistant coach in the G League for the Atlanta Hawks

WILLIAMS' CAREER STATISTICS

Year	G	FG-FGA	Pct	FT-FTA	Pct	Reb-Avg	Pts-Avg
2002-03	33	95-184	.516	80-128	.625	195-5.9	270-8.2
2003-04	37	164-280	.586	138-200	.690	314-8.5	468-12.6
2004-05	33	191-328	.582	131-198	.662	369-11.2	513-15.5
2005-06	36	237-410	.578	201-270	.744	384-10.7	677-18.8
Totals	139	687-1,202	.572	550-796	.691	1,262-9.1	1,928-13.9

All-Time Jersey Numbers

0	Wendell Moore Jr.	Justise Winslow	Larry Saunders	25 Thomas Hill	Crawford Palm
	Jayson Tatum	Alex Murphy	Dave Golden	Greg Wendt	Dave Coloni
	Austin Rivers	Kyle Singler	Denny Ferguson	Mark Crow	Bill Jackma
		Jordan Davidson	Jack Mullen	Gary Melchionni	Loel Payı
1	Trevor Keels	Andre Sweet	Larry Bateman	Art Heyman ▲	Jim Spanark
	Jalen Johnson	Steve Wojciechowski	Dick Rosenthal	Bob Wayand	Bob Co
	Vernon Carey Jr.	Thomas Hill	Bernie Janicki	Joe Marcovechio	Judge Ca
	Zion Williamson	David Henderson	Jim Kulpan	Don Sims	Tim Te
	Trevon Duval	Vince Taylor	Buck Cheek	Jake Tarr	Buzzy Harriso
	Harry Giles	Tate Armstrong	Bill Fleming	Charlie Driesell	Fred C
	Jabari Parker	Richie O'Connor	Pat Lyons	C.B. Johnson	Doug Kistl
		Tony Barone		Bob Strauss	Jack Kalbf
	Kyrie Irving	Frank Harscher	21 AJ Griffin	DOD Strauss	Fred Shab
2	Level on District	Jack Boyd	Matthew Hurt	30 Michael Savarino	Rod Boy
2	Jaylen Blakes	Bob Thuemmel	Amile Jefferson		Rod Boy
	DJ Steward	Don Cashman	Miles Plumlee	Antonio Vrankovic	35 Marvin Bagley
	Cassius Stanley	Bill Martin	DeMarcus Nelson	Semi Ojeleye	
	Cam Reddish			Seth Curry	Danny Ferry A
	Gary Trent, Jr.	Scotty York	Chris Duhon	Jon Scheyer	Cameron H
	Chase Jeter	13 Joey Baker	Trajan Langdon	Joe Pagliuca	Phil McLeo
	Quinn Cook		Antonio Lang	Reggie Love	Stu Yarbroud
	Nolan Smith	Matt Jones	Robert Brickey	Dahntay Jones	Phil Alle
	Josh McRoberts	Michael Gbinije	Jay Bilas	Andy Borman	Buzz Mewho
	Luol Dena	Olek Czyz	Gordon Whitted	J.D. Simpson	George Barre
	Andre Buckner	Nick Sutton	Bob Bender	Tony Moore	Ronnie May
	Andre Dackiner	Lee Melchionni	Kenny Young	Alaa Abdelnaby	
3	Jeremy Roach	Andy Means	Jeff Burdette	Jim Suddath	40 Marshall Pluml
_	Tre Jones	J.D. Simpson	Dick DeVenzio	Rob Hardy	Griffin Torm
		Taymon Domzalski	Stuart McKaig	Rick Mainwaring	Ross Perki
	Grayson Allen	Joe Cook	Roger Hamilton	William Hannon	Andy Borm
	Tyler Thornton	Brent Kitching	Howard Hurt		Taymon Domzals
	Greg Paulus	Don Miller	Ed Bryson	Robby West	Weldon Willia
	Nick Horvath	Tony Buhowsky	Rudy Lacy	Buzzy Harrison	
	Justin Caldbeck			John Frye	Neil China
	Ricky Price	Herky Lamley	John Engberg	Bobby Joe Harris	Steve L
	Marty Clark	14	Harold Hibbitts	Joe Belmont	Joe Kenne
	Phil Henderson	14 Jordan Goldwire	Wes Skibsted		Tom Gebb
		Brandon Ingram	22	31 Shane Battier ▲	Jay Bo
4	JJ Redick 🔺	Rasheed Sulaimon	22 Jason Williams ▲	Justin Caldbeck	Bucky All
	Carlos Boozer	David McClure	Jay Heaps	Stan Brunson	Sammy Rothbar
	Roshown McLeod	Nate James	Greg Koubek	Kevin Strickland	Wright Hollingswor
	Kenny Blakeney	Kenney Brown	Andy Berndt	Mike Tissaw	Cedric Lof
	Tommy Amaker	Quin Snyder	Tom Emma	Randy Denton	John Hea
	Bernard Pergram	Vince Crump	John Harrell	Tim Kolodziej	
	bernaru rergrani	Chip Engelland	Paul Fox	Hack Tison	41 Jack Wh
5	Daala Danahana	Rob Hardy	Rick Katherman	Doug Albright	Jordan Davids
כ	Paolo Banchero	Willie Hodge	Rob Wendelin		Patrick Davids
	Jaemyn Brakefield	Bill Zimmer	Bob Riedy	Hayes Clement	Matt Christens
	R.J. Barrett	Scott Williamson	Jay Buckley	Bill Reigel	Jon Goodm
	Jordan Tucker	Jerry Robertson	Bill Watson	Bill Fleming	
	Luke Kennard			Jack Lasseter	Allen Willia
	Tyus Jones	Don Tobin	Bobby Joe Harris	22	Ray Kuhlme
	Rodney Hood	Kes Deimling	Tom Blackburn	32 Christian Laettner ▲	Doug Kist
	Mason Plumlee	Ceep Youmans	Mary Decker	Mark Alarie	Tom Pet
	Martynas Pocius	45	Dayton Allen	Geoff Northrup	Irving G
	Daniel Ewing	15 Mark Williams	Scotty York	Ron Righter	Kenny Turi
	Ryan Caldbeck	Alex O'Connell		Brad Évans	Bill Parso
	William Avery	Frank Jackson	23 Shelden Williams 🔺	Jim Liccardo	
	Jeff Capel	Jahlil Okafor	Chris Carrawell	Merrill Morgan	42 Sean Ke
	Ron Burt	Josh Hairston	Brian Davis	Bob Lakata	Lance Thon
	Billy McCaffrey	Gerald Henderson	Richard Ford	Charlie Driesell	Shavlik Rando
	Larry Ashley	Sean Dockery	Larry Linney	Carl Glasgow	Reggie Lo
		Andre Buckner	Steve Gray	Lloyd Caudle	Elton Bra
	Bob Duff	Ryan Caldbeck	Bill Suk	Lioya caudie	Joey Be
0	Dial Caral	Todd Singleton	C.B. Claiborne	33 Grant Hill ▲	George Bur
U	Dick Groat ▲	Bruce Bell	Dick Warren		Ned Frai
	Doug Ausbon	Pat Doughty	Elliott McBride	John Smith	Bob Fleiscl
1	B.14			Jay Bryan	
1	Bobby Hurley 🔺	Bob Riedy	Ray Cox	Kenny Dennard	Don Blackm
	Doug McNeely	Burton Fitts	Carroll Youngkin	Randy Abernathy	Mike Le
	Jim Corrigan	Fred Kast	Don Miller	Doug Jackson	Fred (
	Rick Gomez	Paul Schmidt	Marty Doherty	Steve Vacendak	Hal Turi
	Edgar Burch	Jim Rogers	Dick Latimer	Bob Jamieson	Garland Lo
	Zeno Edwards	Rudy D'Emilio	Buck Simmons	Larry Bateman	Bill Flen
	Bob Verga	John Engberg		Jim Newcome	Billy Huiska
	Fred Schmidt	Bill Armour	24 Johnny Dawkins 🔺	Junior Morgan	
	Johnny Morris		Harold Morrison	Dick Crowder	43 Mike Gminski
		20 Margues Bolden	Kevin Billerman	Dick Clowdel	Terry C
	Bob Vernon	Semi Ojeleye	Jeff Dawson	34 Bates Jones	John Pos
	Don Cashman	Andre Dawkins	Jack Marin		
	Dick Brewer			Henry Coleman III	Bill Ulr
	Tom Peters	Elliot Williams	John Cantwell	Wendell Carter, Jr.	Ed Koffenber
	Bill Downing	Taylor King	Marty Joyce	Sean Obi	Harry Harr
	Dave Scarborough	Casey Sanders	Jim Newcome	Andre Dawkins	Bill Mo
		D. Bryant	Tom Blackburn	Ryan Kelly	
12	Theo John	Mike Chappell	Don Cashman	Jamal Boykin	44 Cherokee Par
4		Chris Collins	Dick Johnson	Mike Dunleavy	Phil Henders
	Pairick Tabe				
ı Z	Patrick Tapé Javin DeLaurier	Gene Banks Dave O'Connell	Peter Johnson	Chris Burgess	Todd Anders

Pete Kramer Jeff Mullins▲ Doug Ausbon Richard Gilbert Ray Spuhler 45 Keenan Worthington Nick Pagliuca Joe Pagliuca Eric Boateng Joe Pagliuca Mark Causey Clay Buckley Dan Meagher Ted Mann Jr. Sammy Rothbaum Eddie Shokes Charles Kunkle 50 Stanley Borden Justin Robinson Tom Novick Michael Thompson Corey Maggette Rey Essex Alan Shaw Glen Smiley Wes Skibsted Bob Gantt Jim Bowman Albert Herrick 51 Mike Buckmire David Mayer Steve Johnson Patrick Johnson Martin Nessley Dave Elmer Cy Valasek Ken Podger Todd Zafirovski 52 Erik Meek Steve Vandenberg Terry Murray Bob Moyer Tom Wallingford Eugene Bledsoe Bob Wood 53 Brennan Besser Casey Peters Andy Means George Moses Chris Redding Fred Lind Glenn Price Ace Parker 54 Christian Ast Warren Chapman Clyde Allen Fred Edwards 55 Spencer Hubbard Brian Zoubek Greg Newton Billy King Allen Williams Ron Herbster

Chuck Holley

Lettermen


- A -	
Abdelnaby, Alaa	1987-90
Alarie, Mark	1983-86
Albert, Roy	1932
Albright, Doug	1959-61
Allen, Bucky	1956-58
Allen, Dayton	1950-51
Allen, Grayson	2015-18
Allen, J. Clyde	1940, 42
Allen, Phil	1964-66
Amaker, Tommy	1984-87
Anderson, Todd	1982-85
Armstrong, Tate	1974-77
Ashley, Larry	1950
Ast, Christian	1991-92
Ausbon, Doug	1946-48
Avery, William	1998-99

- B -Bagley III, Marvin 2018 Bailey, William F. 1944 2019-pres Baker, Joey Balitsaris, George 1944 Banchero, Paolo 2022-pres 1978-81 Banks, Eugene Barone, Tony 1966-68 Barrett, George 1958-59 Barrett, R.J. 2019 1958-60 Bateman, Larry Battier, Shane 1998-01 1959-61 Beal, Jay Beall, Curtis 1944 1994 Beard, Joey Bell, Bruce 1976-78 Bell, Sam 1933-35 1953-56 Belmont, Joe Bender, Bob 1978-80 Bennett, C.G. 1926-28 Bergman, Russell 1937-39 1987 Berndt, Andy Besser, Brennan 2016-19 1983-86 Bilas, Jay 1973-75 Billerman, Kevin Blackman, Don 1970 1992-95 Blakeney, Kenny 2022-pres Blakes, Jaylen Bledsoe, Gene 1944 Boateng, Eric 2006 Bolden, Marques 2017-19 Boozer, Carlos 2000-02 2022-pres Borden, Stanley Borman, Andy 2000-02, 2004 1940 Bowman, James Boyd, Jack 1958-59 Boykin, Jamal 2006 Brakefield, Jaemyn 2021 Brand, Elton 1998-99 Brand, Joe 1945 Brickey, Robert 1987-90 Brown, Kenney 1993 1941 Brown, Ray 1945 Brummer, George Brunson, Stan 1993-96 1982-85 Bryan, Jay 1999 Bryant, D. Bryson, Ed 1957 1988-91 Buckley, Clay Buckley, Dan 1945 1962-64 Buckley, Jay Buckmire, Mike 2018-21 Buckner, Andre 2000-03 Buhowsky, Tony 1956 Bullock, E.J. 1926

Burch, Edgar	1974
Burdette, Jeff	1972-74
Burgess, Chris	1998-99
Burgin, George	1987-89
Burt, Ron	1992
Butler, M.W.	1926-27

- C -Caldbeck, Justin 1997, 99 Caldbeck, Ryan 1999-01 Candler, Coke 1927-29 1960-61 Cantwell, John Capel, Jeff 1994-97 Capelli 1931 Carey Jr., Vernon 2020 Carrawell, Chris 1997-00 Carter, Pete 1931-32 Carter Jr., Wendell 2018 Carver, Gordon 1943-45 1956 Cashman, Don Causey, Mark 2002 Chapman, Warren 1966-67, 69 1997-98 Chappell, Mike Cheek, Herbert 1935-37 Cheek, James 1946 1973-76 Chili, Terry 1973-74 Chinault, Neil Christensen, Matt 1996, 2000-02 Claiborne, C.B. 1967-69 1933 Clark, D. Clark, Marty 1991-94 1942 Clark, Robert Clement, Hayes 1957-58 2021 Coleman III, Henry Coleman, Jack 1943 Colley, Nelson 1931-32 Collins, Ben 1947-49 1993-96 Collins, Chris Colonna, Dave 1987 Connelly, Tom 1939-41 Cook, Bob 1973-74 1988, 90 Cook, Joe 2012-2015 Cook, Quinn Cordell, Thomas 1946 Corrigan, Jim 1980 1928-30 Councilor, Harry Cowdrick, Tom 1941 1962-64 Cox, Ray Croson, Joe 1929-31 Crow, Mark 1974-77 Crowder, Dick 1950-52 Crowder, John 1945 Crump, Vince 1984 2010-13 Curry, Seth 2009 Czyz, Olek

- D -			
Davidson, Patrick	2004-05		
Davidson, Jordan	2006-10		
Davis, Brian	1989-92		
Davis, William	1935		
Dawkins, Andre	2010-12, 2013		
Dawkins, Johnny	1983-86		
Dawson, Jeff	1971		
Decker, Marvin	1953-54		
Deimling, Kes	1951-52		
DeLaurier, Javin	2017-20		
D'Emilio, Rudy	1952-54		
Deng, Luol	2004		
Dennard, Kenny	1978-81		
Denton, Randy	1969-71		
DeVenzio, Dick	1969-71		
Dockery, Sean	2003-06		



Doherty, Marty	1954-55
Domzalski, Taymon	1996-99
Doughty, Pat	1970-72
Driesell, Charles	1953-54
Duff, Bob	1948
Duhon, Chris	2001-04
Dunleavy, Mike	2000-02
Duval, Trevon	2018

Edwards, Fred	1936-38
Edwards, Zeno III	1972
Emma, Tom	1980-83
Engelland, Chip	1980-83
Essex, Rey	1987
Evans, Brad	1969-70
Ewing, Daniel	2002-05

. r .

- F -	
Farley, Roland	1928-30
Ferguson, Dennis	1963-65
Ferguson, James	1934
Ferry, Danny	1986-89
Fleischer, Bob	1972-74, 75
Fleming, Bill	1950-52
Flentye, William	1940
Ford, Richard	1982-84
Fox, Paul	1973-76
Franke, Ned	1982
Frye, John	1959-61

- G -	
Gantt, Robert	1942-44
Garber	1930
Gbinije, Michael	2012
Gilbert, Richard	1943-44
Giles, Harry	2017

Glasgow, Carl	1952
Gminski, Mike	1977-80
Godfrey, George	1948
Goetsch, Scott	1976-79
Golden, Dave	1967-69
Goldwire, Jordan	2018-21
Gomez, Rick	1975-76
Goodman, Jon	1987
Gordon, Richard	1946-49
Gray, Irving	1946
Gray, Steve	1976-79
Green, Ted	1945
Griffin, AJ	2022-pres
Groat, Dick	1950-52

- H -	
Hairston, Josh	2011-14
Hall, Cameron	1977
Hardy, Rob	1977-79
Harner, Harry	1944
Harrell, John	1978-79
Harris, Bobby Joe	1956-58
Harrison, Buzzy	1962-64
Harscher, Frank	1964
Hartley, Howard	1944
Hartness, W.R.	1926
Hayes, C.	1933
Heaps, Jay	1996-99
Henderson, David	1983-86
Henderson, Gerald	2007-09
Henderson, Phil	1987-90
Hendrickson, Evan	1938
Hendrickson, Horace	1934
Herbster, Ron	1963-65
Herrick, Albert	1935-37
Heyman, Art	1961-63
Hibbitts, Harold	1949

Hill, Grant	1991-94
Hill, Thomas	1990-93
Hobgood, Langhorne	1938
Hodge, Willie	1973-76
Hoffman, John	1936-38
Holley, Charles	1939-41
Hollingsworth, Wright	1944
Hood, Rodney	2013-14
Horne, O.W.	1931-33
Horvath, Nick	2000-04
Horvath, Nick Hubbard, Spencer	2000-04 2022-pres
Hubbard, Spencer	2022-pres
Hubbard, Spencer Hubbell, David	2022-pres 1942-43
Hubbard, Spencer Hubbell, David Hughes, Thomas	2022-pres 1942-43 1948-49
Hubbard, Spencer Hubbell, David Hughes, Thomas Huiskamp, William	2022-pres 1942-43 1948-49 1935-36
Hubbard, Spencer Hubbell, David Hughes, Thomas Huiskamp, William Hurley, Bobby	2022-pres 1942-43 1948-49 1935-36 1990-93
Hubbard, Spencer Hubbell, David Hughes, Thomas Huiskamp, William Hurley, Bobby Hurt, Howard	2022-pres 1942-43 1948-49 1935-36 1990-93 1959-61

- -	
Ingram, Brandon	2016
Irving, Kyrie	2011

- J -	
Jackman, Bill	1983
Jackson, Doug	1968, 70
Jackson, Frank	2017
James, Nate	1997, 99-01
Jamieson, Bob	1962-63
Janicki, Bernie	1952-54
Jankoski, John	1928-29
Jefferson, Amile	2013-17
Jeter, Chase	2016-17
John, Theo	2022-pres
Johnson, Dick	1951-52
Johnson, Jalen	2021
Johnson, Patrick	2003-06
Johnson, Steve	2007-10
Jones, Bates	2022-pres
Jones, Dahntay	2001-03
Jones, Matt	2014-17
Jones, Tre	2019-20
Jones, Tyus	2015
Joyce, Marty	1958-59

- K -	
Kalbfus, Jack	1955
Kast, Fred	1959-60, 62
Katherman, Rick	1969-71
Keels, Trevor	2022-pres
Kelly, D.L.	1926-28
Kelly, Ryan	2010-13
Kelly, Sean	2015
Kennard, Luke	2016-17
Kennedy, Joe	1966-68
King, Billy	1985-88
King, Taylor	2008
Kistler, Doug	1959-61
Kitching, Brent	1963-65
Koffenberger, Ed	1945-47
Kolodziej, Tim	1966-68
Koubek, Greg	1988-91
Kramer, Pete	1973-75
Kuhlmeier, Ray	1968-70
Kulpan, Jim	1950-51
Kunkle, Charles	1934-36

Lettermen

- L -	
Lacy, Rudy	1952-54
Laettner, Christian	1989-92
Lakata, Bob	1955-56
Lamley, Herky	1953, 55
Lang, Antonio	1991-94
Langdon, Trajan	1995, 97-99
Latimer, Dick	1951-52
Lewis, Cliff	1945
Lewis, Henry	1932-33
Lewis, Mike	1966-68
Liccardo, Jim	1966-67
Lind, Fred	1968-69
Linney, Larry	1980-81
Litz, Steve	1970-71
Loftis, Cedric	1942-43
Loftis, Garland	1942-43, 47
Love, Reggie	2001-02, 05
Lyons, Pat	1948

- M -	
Maggette, Corey	1999
Mainwaring, Rick	1977
Mann, Ted Jr.	1963-64
Marin, Jack	1964-66
Martin, William	1947-49
May, Reynolds	1934-35
Mayer, David	2011
Mayer, Ronnie	1953-56
McCaffrey, Bill	1990-91
McCahan, William G.	1940-42
McClure, David	2005-09
McGillicuddy, Cornelius,	
McGrane, Arthur	1943
McKaig, Stuart	1965-67
McLeod, Roshown	1997-98
McNeely, Doug	1981-82, 84
McRoberts, Josh	2006-07
Meagher, Dan	1982-85
Means, Andy	2002-04
Meek, Erik	1992-95
Melchionni, Gary	1971-73
Melchionni, Lee	2003-06
Metzler, Robert	1944
Mewhort, Buzzy	1960-62
Miller, Alex	1943
Miller, Don	1957
Minor, John	1938-39
Mock, William	1940-41
Moore, Tony	1993-95
Moore Jr., Wendell	2020-pres
Morgan, Junior	1954-56
Morgan, Merrill	1959-60
Morris, John	1959
Morrison, Harold	1976-79
Moses, George	1976
Moss, P.E.	1926
Moyer, Bob	1941
Mullen, Jack	1960, 62
Mullins, Jeff	1962-64
Murphy, Alex	2012-13

- N -		
Naktenis, Peter	1935	
Nelson, DeMarcus	2005-08	
Nessley, Martin	1984-87	
Newcome, Jim	1956-58	
Newton, Greg	1994-97	
Northrop, Geoff	1977	
Novick, Tom	2005	

- 0 -	
Obi, Sean	2016-17
O'Connell, Alex	2018-20
O'Connell, Dave	1973-74, 76
O'Connor, Richard	1971
Ojeleye, Semi	2014
Okafor, Jahlil	2015
O'Mara, Robert	1937-39

- P -	
Pagliuca, Joe	2004-07
Pagliuca, Nick	2014-17
Palmer, Crawford	1989-91
Parker, Clarence	1936
Parker, Jabari	2014
Parks, Cherokee	1992-95
Parsons, William	1939-40
Paulus, Greg	2006-09
Pergerm, Ernest	1949
Perkins, Ross	2005-06
Peters, Casey	2010-11
Plumlee, Marshall	2012-16
Plumlee, Mason	2010-13
Plumlee, Miles	2009-12
Pocius, Martynas	2006-09
Podger, Ken	1935-37
Polack, Ernest	1934-35
Pope, Warren	1946
Posen, John	1968-70
Price, Glenn	1939-41
Price, Ricky	1995-98

- R -	
Ragens, W.S.	1928
Randolph, Shavlik	2003-05
Redding, Chris	1972-74
Reddish, Cam	2019
Redick, J.J.	2003-06
Reigel, Bill	1953
Riedy, Bob	1965-67
Righter, Ron	1972
Riley, Joe	1935-37
Rivers, Austin	2012
Roach, Jeremy	2021-pres
Roach, Jeremy Robb, Spencer	2021-pres 1938
Robb, Spencer	1938
Robb, Spencer Robert, Shaw	1938 1931
Robb, Spencer Robert, Shaw Robertson, Jerry	1938 1931 1957-59
Robb, Spencer Robert, Shaw Robertson, Jerry Robinson, Jack	1938 1931 1957-59 1946
Robb, Spencer Robert, Shaw Robertson, Jerry Robinson, Jack Robinson, Justin	1938 1931 1957-59 1946 2016-20
Robb, Spencer Robert, Shaw Robertson, Jerry Robinson, Jack Robinson, Justin Roellke, Bob	1938 1931 1957-59 1946 2016-20 1945
Robb, Spencer Robert, Shaw Robertson, Jerry Robinson, Jack Robinson, Justin Roellke, Bob Rogers, George	1938 1931 1957-59 1946 2016-20 1945 1929-31

- S -	
Sanders, Casey	2000-03
Sapp, Bill	1945
Sapp, Carl	1947-49
Saunders, Larry	1970-71
Savarino, Michael	2020-pres
Scarborough, David	1949-50
Scheyer, Jon	2007-10
Schmidt, Fred	1961-63



Schmidt, Paul	1956-58
Seward, John	1942-47
Shabel, Fred	1953-54
Shaw, Alan	1971-73
Shaw, John	1930-32
Shokes, Eddie	1940-41
Simpson, J.D.	1998-01
Singler, Kyle	2008-11
Singleton, Todd	1995-98
Smiley, Glen	1968-70
Smith, John	1986-89
Smith, Nolan	2008-11
Snyder, Quin	1986-89
Spanarkel, Jim	1976-79
Spuhler, Raymond	1940-42
Stanley, Cassius	2020
Stark, Bill	1942, 48
Steele, John	1945
Steward, DJ	2021
Strickland, Kevin	1985-88
Suddath, Jim	1978-81
Suk, Bill	1973-75
Sulaimon, Rasheed	2013-14
Sutton, Nick	2007
Sweet, Andre	2001
Swindell, Ed	1937-39

- T -	
Tapé, Patrick	2021
Tatum, Jayson	2017
Taylor, Vince	1979-82
Teer, Tim	1968-70
Thomas, James	1938-39
Thomas, Lance	2007-10
Thompson, Herb	1932-34
Thompson, James	1932-34
Thompson, Michael	2003
Thorne, Robert	1929-30
Thornton, Derryck	2016
Thornton, Tyler	2011-14
Tison, Hack	1963-65
Tissaw, Mike	1980-83
Tobin, Don	1954-55
Tormey, Griffin	2007
Trent Jr., Gary	2018
Turner, Harold	1954-55
Turner, Kenneth	1944

- U -	
Ulrich, Bill	1962
- V -	
Vacendak, Steve	1964-66
Valasek, Cy	1939-41
Vandenberg, Steve	1967-69
Van Schoik, Dick	1945
Verga, Bob	1965-67
Vernon, Bob	1957-58
Vrankovic, Antonio	2016-19
- W -	

- W -	
Wallace, Carmen	1994-97
Watson, Bill	1957-59
Wayand, Bob	1959
Weaver, C.C.	1926-28
Weaver, Phil	1932-34
Wendelin, Ron	1966-68
Wendt, Greg	1982-83
Wentz, William	1935
Werber, Bill	1928-30
West, Robby	1970-72
White, Jack	2017-20
Whiting, Richard	1946

Williams, Allen	1980-82
Williams, Elliot	2009
Williams, Jason	2000-02
Williams, Mark	2021-pres
Williams, Shelden	2003-06
Williams, Weldon	1983-86
Williamson, Scott	1962-63
Williamson, Zion	2019
Winkin, John	1941
Winslow, Justise	2015
Wojciechowski, Steve	1995-98
Wood, Robert	1938
Worthington, Keenan	2020-pres
Wright, William	1944
- Y -	
Varbrough Stuart	1070-72

ı	
Yarbrough, Stuart	1970-72
York, Scotty	1949-51
Youmans, Corren	1948-50
Young, Kenny	1975-76
Youngkin, Carroll	1959-61
- Z -	
Zafirovski, Todd	2010-14
Zimmer, Bill	1965
Zoubek, Brian	2007-10

Duke In The NBA


Kyrie Irving

A total of 87 former Duke players have appeared on NBA rosters, with 101 all-time draft selections, including 68 under Mike Krzyzewski. Duke has had 28 players selected in the NBA Draft Lottery, the most in the nation since the system was put into place in 1985. In 1999, Duke became the first program in the history of the NBA Draft to have four players from the same school selected in the first round. Three of the four – Elton Brand (Chicago), Trajan Langdon (Cleveland) and Corey Maggette (Seattle) – were Lottery picks. In 2002, Jason Williams (2nd overall) and Mike Dunleavy (3rd) became the first college teammates in the history of the NBA Draft to be the first two collegians selected. In 2019, Duke joined Florida as the only college programs in NBA Draft history to have three players selected in the top 10 of a single draft. Overall, 42 Duke players have been selected in the first round of the NBA Draft in the Coach K era.

NBA CHAMPIONS	
Jeff Mullins (Golden State)	1975
Danny Ferry (San Antonio)	2003
Shane Battier (Miami)	2012, 2013
Kyrie Irving (Cleveland)	2016
Dahntay Jones (Cleveland) Quinn Cook (Golden State)	2016
Quinn Cook (Golden State) Quinn Cook (Los Angeles Lakers)	2018
Quilli Cook (Los Aligeles Lakers)	2020
ALL-NBA TEAM	
Grant Hill 1996 (2nd), 199	7 (1st), 1998 (2nd), 1999 (2nd), 2000 (2nd)
Elton Brand	2006 (2nd)
Carlos Boozer	2008 (3rd)
Kyrie Irving	2015 (3rd), 2019 (2nd), 2021 (3rd)
Jayson Tatum	2020 (3rd)
NBA ROOKIE OF THE YEAR	
Grant Hill (Co-winner with Jason Kidd)	1995
Elton Brand (Co-winner with Steve Francis)	2000
Kyrie Irving	2012
NDA MOST IMPROVED DI AVED	
NBA MOST IMPROVED PLAYER	2020
Brandon Ingram	2020
IBM AWARD	
Grant Hill	1997
NBA ALL-ROOKIE TEAM	
Art Heyman (1st)	1964
Jack Marin (1st)	1967
Christian Laettner (1st)	1993
Grant Hill (1st) Elton Brand (1st)	199 <u>5</u> 2000
Shane Battier (1st)	2002
Carlos Boozer (2nd)	2003
Jason Williams (2nd)	2003
Luol Deng (1st)	2005
Kyrie Irving (1st)	2012
Kyle Singler (2nd)	2013
Mason Plumlee (1st) Jahlil Okafor (1st)	2014 2016
Justise Winslow (2nd)	2016
Brandon Ingram (2nd)	2017
Jayson Tatum (1st)	2018
Marvin Bagley III (1st)	2019
Zion Williamson (1st)	2020
NBA ALL-DEFENSIVE TEAM	
Shane Battier	2008 (2nd), 2009 (2nd)
Luol Deng	2012 (2nd)
NBA ALL-STAR GAME SELECTIONS	▲- selected as MVP
Jeff Mullins	1969, 1970, 1971
Jack Marin Grant Hill	1972, 1973
Christian Laettner	1995, 1996, 1997, 1998, 2000, 2005 1997
Elton Brand	2002, 2006
Carlos Boozer	2007, 2008
Luol Deng	2012, 2013
Kyrie Irving	2013, \$\rightarrow\$2014, 2015, 2017, 2018, 2019, 2021
Jayson Tatum	2020, 2021
Brandon Ingram	2020
Zion Williamson Quin Snyder	2021 (head coach)
waiii Siiyuci	ZOZI (IIEdu COdCII)
NBA ALL-STAR GAME MVP	
Kyrie Irving	2014
NDA TUDEE DOINT CUCCTOUT OUT TO	
NBA THREE-POINT SHOOTOUT CHAMPIONS	2013

NDA DICINO CTADO CAME CELECTIONO	
NBA RISING STARS GAME SELECTIONS	▲- selected as MVP
Elton Brand	▲2000, 2001
Shane Battier	2002
Carlos Boozer	2003, 2004
Jason Williams	2003
Mike Dunleavy, Jr.	2004
Luol Deng	2005, 2006
Kyrie Irving	▲ 2012, 2013
Miles Plumlee	2014
Mason Plumlee	2014, 2015
Jahlil Okafor	2016, 2017
Jabari Parker	2016
Rodney Hood	2016
Brandon Ingram	2017, 2018
Jayson Tatum	2018, 2019
Marvin Bagley III	2019
RJ Barrett	2021
Zion Williamson	2021
NBA SPORTSMANSHIP AWARD	
Grant Hill	2005, 2008, 2010
Elton Brand	2006
Luol Deng	2007
TWYMAN-STOKES TEAMMATE OF THE YEAR	
Shane Battier	2014

J. WALTER KENNEDY CITIZENSHIP AWARD



Duke In The NBA

DIIKF'S	NRA	DDVLL	DICKC

	DONEON	DA DINALI FICIO	
Year	Player	Team	Round (Pick)
1947 *	Ed Koffenberger	Philadelphia Warriors	()
1952 1954	Dick Groat Rudy D'Emilio	Fort Wayne Pistons Philadelphia Warriors	1st (3) 5th (39)
1734	Bernie Janicki	Fort Wayne Pistons	7th (58)
1956	Ronnie Maver	New York Knicks	4th (-)
1700	Joe Belmont	Philadelphia Warriors	5th (-)
	Junior Morgan	St. Louis Hawks	7th (-)
1958	Bucky Allen	Philadelphia Warriors	6th (44)
	Jim Newcome	Cincinnati Royals	14th (85)
1961	Doug Kistler	Detroit Pistons	3rd (26)
10.40	Howard Hurt	L.A. Lakers	11th (95)
1963	Art Heyman	New York Knicks	1st (1)
1964	Jeff Mullins	St. Louis Hawks L.A. Lakers	1st (5)
1965	Jay Buckley Hack Tison	Boston Celtics	8th (66) 6th (49)
1966	Jack Marin	Baltimore Bullets	1st (5)
1700	Steve Vacendak	San Francisco Warriors	4th (33)
1967	Bob Verga	St. Louis Hawks	3rd (25)
	Bob Riedy	Baltimore Bullets	6th (56)
1968	Mike Lewis	Boston Celtics	7th (88)
	Joe Kennedy	Seattle Supersonics	10th (122)
1969	Steve Vandenberg	Detroit Pistons	7th (89)
1074	Fred Lind	Phoenix Suns	11th (142)
1971	Randy Denton	Boston Celtics	5th (61)
	Rick Katherman	San Diego Rockets Detroit Pistons	8th (126)
1973	Larry Saunders Gary Melchionni	Phoenix Suns	10th (177) 2nd (33)
1975	Bob Fleischer	Buffalo Braves	4th (70)
1976	Willie Hodge	Kansas City Kings	5th (71)
1977	Tate Armstrong	Chicago Bulls	1st (13)
	Mark Crow	New York Nets	6th (111)
1979	Jim Spanarkel	Philadelphia 76ers	1st (16)
	Bob Bender	San Diego Clippers	6th (119)
1980	Mike Gminski	New Jersey Nets	1st (7)
1981	Gene Banks	San Antonio Spurs	2nd (28)
1982	Kenny Dennard Vince Taylor	Kansas City Kings New York Knicks	4th (78) 2nd (34)
1983	Tom Emma	Chicago Bulls	10th (210)
1985	Dan Meagher	Chicago Bulls	6th (126)
1986	Johnny Dawkins	San Antonio Spurs	1st (10)
	Mark Alarie	Denver Nuggets	1st (18)
	David Henderson	Washington Bullets	3rd (58)
1007	Jay Bilas	Dallas Mavericks	5th (108)
1987	Tommy Amaker	Seattle Supersonics	3rd (55)
1989	Martin Nessley Danny Ferry	L.A. Clippers # L.A. Clippers	6th (116) 1st (2)
1990	Alaa Abdelnaby	Portland Trail Blazers	1st (25)
1770	Phil Henderson	Dallas Mavericks	2nd (49)
1992	Christian Laettner	Minnesota Timberwolves	1st (3)
	Brian Davis	Phoenix Suns	2nd (48)
1993	Bobby Hurley	Sacramento Kings	1st (7)
	Thomas Hill	Indiana Pacers	2nd (39)
1994	Grant Hill	Detroit Pistons	1st (3)
1005	Antonio Lang	Phoenix Suns	2nd (29)
1995	Cherokee Parks Erik Meek	Dallas Mavericks	1st (12)
1998	Roshown McLeod	Houston Rockets Atlanta Hawks	2nd (41) 1st (20)
1999	Elton Brand	Chicago Bulls	1st (20)
1777	Trajan Langdon	Cleveland Cavaliers	1st (1)
	Corey Maggette	# Seattle Supersonics	1st (13)
	William Avery	Minnesota Timberwolves	1st (14)
2000	Chris Carrawell	San Antonio Spurs	2nd (41)
2001	Shane Battier	Memphis Grizzlies	1st (6)
2002	Jason Williams	Chicago Bulls	1st (2)
	Mike Dunleavy	Golden State Warriors	1st (3)
2003	Carlos Boozer Dahntay Jones	Cleveland Cavaliers # Boston Celtics	2nd (35)
2003	Luol Deng	# Phoenix Suns	1st (20) 1st (7)
2004	Chris Duhon	Chicago Bulls	2nd (38)
2005	Daniel Ewing	L.A. Clippers	2nd (32)
2006	Shelden Williams	Atlanta Hawks	1st (5)
	J.J. Redick	Orlando Magic	1st (11)
2007	Josh McRoberts	Portland Trailblazers	2nd (37)
2009	Gerald Henderson	Charlotte Bobcats	1st (12)

Year	Player	Team	Round (Pick)
2011	Kyrie Irving	Cleveland Cavaliers	1st (1)
	Nolan Smith	Portland Trailblazers	1st (21)
	Kyle Singler	Detroit Pistons	2nd (33)
2012	Austin Rivers	New Orleans Pelicans	1st (10)
	Miles Plumlee	Indiana Pacers	1st (26)
2013	Mason Plumlee	Brooklyn Nets	1st (22)
	Ryan Kelly	L.A. Lakers	2nd (49)
2014	Jabari Parker	Milwaukee Bucks	1st (2)
	Rodney Hood	Utah Jazz	1st (23)
2015	Jahlil Okafor	Philadelphia 76ers	1st (3)
	Justise Winslow	Miami Heat	1st (10)
	Tyus Jones	# Cleveland Cavaliers	1st (24)
2016	Brandon Ingram	Los Angeles Lakers	1st (2)
2017	Jayson Tatum	Boston Celtics	1st (3)
	Luke Kennard	Detroit Pistons	1st (12)
	Harry Giles	# Portland Trailblazers	1st (20)
	Frank Jackson	# Charlotte Hornets	2nd (31)
2018	Marvin Bagley III	Sacramento Kings	1st (2)
	Wendell Carter Jr.	Chicago Bulls	1st (7)
	Grayson Allen	Utah Jazz	1st (21)
	Gary Trent Jr.	# Sacramento Kings	2nd (37)
2019	Zion Williamson	New Orleans Pelicans	1st (1)
	RJ Barrett	New York Knicks	1st (3)
	Cam Reddish	Atlanta Hawks	1st (10)
2020	Vernon Carey Jr.	Charlotte Hornets	2nd (32)
	Tre Jones	San Antonio Spurs	2nd (41)
	Cassius Stanley	Indiana Pacers	2nd (54)
2021	Jalen Johnson	Atlanta Hawks	1st (20)

^{* 1947} was the inaugural draft of the Basketball Association of America (BAA), which became the National Basketball Association (NBA) in 1950

[#] involved in draft-night trade to another franchise

DU	KE'S FIRST OVERALL PICKS IN NBA D	RAFT
Player	Team	Year
Art Heyman	New York Knicks	1963
Elton Brand	Chicago Bulls	1999
Kyrie Irving	Cleveland Cavaliers	2011
Zion Williamson	New Orleans Pelicans	2019

MOST OVERALL NO. 1 PICKS BY SCHOOL | ALL-TIME

1.	Duke	4
2.	Kentucky	3
3.	17 schools	2

MOST FIRST ROUND PICKS BY SCHOOL (IN THE LOTTERY ERA*)

1. Kentucky	45
2. Duke	42
3. North Carolina	37
4. Kansas	26
5. Arizona	23
6. UCLA	22
7. Michigan	21
8. Syracuse	20
Connecticut	20
10. Georgia Tech	18
*The NBA Draft Lottery began in 1985	

MOST LOTTERY PICKS BY SCHOOL*

1.	Duke	28
2.	Kentucky	26
3.	North Carolina	20
4.	Kansas	17
5.	Arizona	15
*TI	he NBA Draft Lottery began in 1985	

NBA FIRST ROUND PICKS BY ACTIVE COACH

1.	Mike Krzyzewski	42
2.	John Calipari	37
3.	Roy Williams	34
4	.lim Boeheim	23

Duke In The NBA

ALAA ABDELNABY Portland	1990-92
Milwaukee	1993
Boston	1993-94
Philadelphia Sacramento	1995 1995
MARK ALARIE	1775
Denver	1986-87
Washington GRAYSON ALLEN	1987-92
Utah	2018-19
Memphis	2019-21
	2021-present
TATE ARMSTRONG Chicago	1977-79
WILLIAM AVERY	171117
Minnesota	1999-02
Philadelphia MARVIN BAGLEY III	2003
Sacramento	2018-present
GENE BANKS	
San Antonio Chicago	1981-85 1985-87
RJ BARRETT	1703 01
New York	2019-present
SHANE BATTIER Memphis	2001-06
Houston	2001-08
Miami	2011-14
MARQUES BOLDEN	2020
Cleveland CARLOS BOOZER	2020
Cleveland	2002-04
Utah	2004-10
Chicago L.A. Lakers	2010-14 2014-15
ELTON BRAND	2014 13
Chicago	1999-01
L.A. Clippers Philadelphia	2001-08 2008-12
Dallas	2012-13
Atlanta	2013-15
Philadelphia VERNON CAREY JR.	2016
Charlotte	2020-present
WENDELL CARTER JR.	Loco present
Chicago Orlando	2018-21
QUINN COOK	2021-present
Dallas	2017
New Orleans Atlanta	2017
Golden State	2017 2017-19
L.A. Lakers	2019-20
Portland MARK CROW	2021-present
New Jersey	1977-78
SETH CURRY	.,,,,,
Memphis	2013-14
Cleveland Phoenix	2014 2015
Sacramento	2015-16
Dallas	2016-18
Portland Dallas	2018-19 2019-20
Philadelphia	2020-present
BRIAN DAVIS	1000.04
Minnesota ANDRE DAWKINS	1993-94
Miami	2015
JOHNNY DAWKINS	1007.00
San Antonio Philadelphia	1986-89 1989-94
Detroit	1994-95
LUOL DENG	200444
Chicago Cleveland	2004-14 2014
Miami	2014-16
L.A. Lakers	2016-18
Minnesota KENNY DENNARD	2018-19
Kansas City	1981-83
Denver	1983-84
RANDY DENTON	1071 72
Carolina-Memphis	1971-72 1972-74
Memphis	
Utah	1974-75

CHRIS DUHON	2004.00
Chicago New York	2004-08 2008-10
Orlando	2010-12
L.A. Lakers	2012-13
TREVON DUVAL Milwaukee	2018-19
MIKE DUNLEAVY	2010 17
Golden State	2002-07
Indiana Milwaukee	2007-11 2011-13
Chicago	2013-16
Cleveland	2016-17
Atlanta DANIEL EWING	2017
L.A. Clippers	2005-07
DANNY FERRY	1000.00
Cleveland San Antonio	1990-00 2000-03
BOB GANTT *	
Washington HARRY GILES	1946-47
Sacramento	2017-20
Portland	2020-21
L.A. Clippers MIKE GMINSKI	2021-present
New Jersey	1980-87
Philadelphia	1987-90
Charlotte Milwaukee	1990-94 1994
DICK GROAT	1774
Fort Wayne DAVID HENDERSON	1952-53
Philadelphia	1987-88
GERALD HENDERSON Charlotte	2009-15
Portland	2015-16
Philadelphia	2016-17
ART HEYMAN New York	1963-65
Cincinnati-Philadelphia	1965-66
New Jersey-Pittsburgh	1967-68
Minnesota Pittsburgh-Miami	1968-69 1969-70
GRANT HILL	1707-10
Detroit	1994-00
Orlando Phoenix	2000-07 2007-12
L.A. Clippers	2012-13
RODNEY HOOD	
Utah Cleveland	2014-18 2018-19
Portland	2019-21
Milwaukee	2021-present
BOBBY HURLEY	1993-98
Sacramento Vancouver	1998
BRANDON INGRAM	
L.A. Lakers New Orleans	2016-19 2019-present
KYRIE IRVING	ZOTO present
Cleveland	2011-17
Boston New Jersey/Brooklyn	2017-19 2019-present
FRANK JACKSON	ZOTO present
New Orleans	2017-present
Detroit AMILE JEFFERSON	2021-present
Orlando	2019-20
JALEN JOHNSON Atlanta	2021-present
DAHNTAY JONES	2002.07
Memphis Sacramento	2003-07 2008
Denver	2008-09
Indiana Dallas	2009-12
Atlanta	2012-13 2013
Utah	2014
L.A. Clippers Cleveland	2015 2016-17
TRE JONES	2010-11
San Antonio	2020-present
TYUS JONES Minnesota	2015-19
Memphis	2019-present
RYAN KELLY L.A. Lakers	2013-16
Atlanta	2017

THE KENNADO	
LUKE KENNARD Detroit	2017-20
L.A. Clippers	2020-present
JOE KENNEDY Seattle	1968-70
Pittsburgh	1970-71
DOUG KISTLER New York	1961-62
CHRISTIAN LAETTNER	1701 02
Minnesota	1992-96
Atlanta Detroit	1996-98 1998-00
Dallas	2000-01
Washington Miami	2001-04 2004-06
ANTONIO LANG	
Phoenix Cleveland	1994-95 1995-97
Miami	1997-98
Cleveland	1998-99
Toronto Philadelphia	2000 2000
TRAJAN LANGDON	
Cleveland MIKE LEWIS	2000-02
Indiana-Minnesota	1968-69
Pittsburgh Carolina	1969-72 1972-74
COREY MAGGETTE	1712-14
Orlando	1999-00
L.A. Clippers Golden State	2000-08 2008-10
Milwaukee	2010-11
Charlotte Detroit	2011-12 2012-13
San Antonio	2013
JACK MARIN	10// 72
Baltimore Houston	1966-72 1972-74
Buffalo	1974-75
Chicago ROSHOWN McLEOD	1975-77
Atlanta	1998-00
Philadelphia Boston	2000-01 2002
JOSH McROBERTS	2002
Portland	2007-08
Indiana L.A. Lakers	2008-11 2011-12
Orlando	2012-13
Charlotte Miami	2013-14 2014-17
Dallas	2017-18
GARY MELCHIONNI Phoenix	1973-75
JEFF MULLINS	1913-13
St. Louis	1964-66
San Francisco Golden State	1966-71 1971-76
DEMARCUS NELSON	
Golden State Chicago	2008 2009
MARTIN NESSLEY	2007
L.A. Clippers	1987-88
Sacramento JAHLIL OKAFOR	1988
Philadelphia	2015-17
Brooklyn New Orleans	2017-18 2018-20
Detroit	2020-present
JABARI PARKER Milwaukee	2014-18
Chicago	2018-19
Atlanta Sacramonto	2019-20
Sacramento Boston	2020-21 2021-present
CHEROKEE PARKS	
Dallas Minnesota	1995-96 1996-98
Vancouver	1998-00
Washington L.A. Clippers	2000 2000-01
San Antonio	2000-01
L.A. Clippers	2002-03
Golden State MARSHALL PLUMLEE	2004
New York	2016-17
Milwaukee	2017-18

MASON PLUMLEE Brooklyn	2013-15
Portland	2015-17
Denver	2017-20
Detroit	2020-21
Charlotte MILES PLUMLEE	2021-present
Indiana	2012-13
Phoenix	2013-14
Milwaukee	2015-17
Charlotte	2017
Atlanta SHAVLIK RANDOLPH	2017-19
Philadelphia	2005-08
Portland	2008-09
Miami	2009-10
Portland Boston	2010 2013
Phoenix	2014-15
Boston	2015
CAM REDDISH	
JJ REDICK	2019-present
Orlando	2006-13
Milwaukee	2013
L.A. Clippers	2013-17
Philadelphia	2017-19
New Orleans BOB RIEDY	2019-21
Houston	1967-68
AUSTIN RIVERS	1701 00
New Orleans	2012-15
L.A. Clippers	2015-18 2018-19
Washington Houston	2018-19
New York	2020-21
Denver	2021-present
KYLE SINGLER	2012 15
Detroit Oklahoma City	2012-15 2015-18
NOLAN SMITH	2013 10
Portland	2011-13
JIM SPANARKEL	1070 00
Philadelphia Dallas	1979-80 1980-84
CASSIUS STANLEY	1700 04
Indiana	2020-present
JAYSON TATUM Boston	2017 procent
VINCE TAYLOR	Zuir-present
New York	1982-83
LANCE THOMAS	
New Orleans Oklahoma City	2011-14 2014-15
New York	2015-19
Brooklyn	2020
GARY TRENT JR.	2242.24
Portland Toronto	2018-21 2021-present
STEVE VACENDAK	ZUZI-present
Pittsburgh	1967-68
Minnesota	1968-69
Pittsburgh-Minnesota	1969-70
BOB VERGA Dallas	1967-68
Denver-New York-Houston	1968-69
Carolina	1969-71
Carolina-Pittsburgh	1971-72
Portland JASON WILLIAMS	1973-74
Chicago	2002-03
SHELDEN WILLIAMS	
Atlanta	2006-08
Sacramento Minnesota	2008-09 2009
Boston	2009-10
Denver	2010-11
New York	2011
New Jersey	2011 2011
New Jersey ZION WILLIAMSON	2011
New Jersey ZION WILLIAMSON New Orleans JUSTISE WINSLOW	2011 2019-present
New Jersey ZION WILLIAMSON New Orleans JUSTISE WINSLOW Miami	2011 2019-present 2015-19
New Jersey ZION WILLIAMSON New Orleans JUSTISE WINSLOW	2011 2019-present

NBA rosters as of September 21, 2021

OLYMPIC GAMES (11 GOLD MEDALS)

International Basketball

The Duke Blue Devils have a long history of success in international basketball competition dating back to 1964 when Jeff Mullins became the first Blue Devil to play for and win a gold medal with the U.S. Olympic basketball team. Since that initial appearance, Duke players and coaches have competed on the international stage more than 200 times. The Blue Devils have accounted for 88 gold medals in international competition through the years, including six from Mike Krzyzewski as a national team head coach.

Mullins, Tate Armstrong (1976), Christian Laettner (1992), Grant Hill (1996), Carlos Boozer (2008), Kyrie Irving (2016) and Jayson Tatum (2020) each have Olympic gold medals, while Krzyzewski was an assistant coach on the 1992 gold medal team and led the United States to an unprecedented three gold medals as head coach of the 2008, 2012 and 2016 squads. Former Blue Devil standout and assistant coach Johnny Dawkins was an alternate on the 1986 Olympic team and was also a part of the staff for 2008 Olympic team, while former associate head coach Jeff Capel was part of the 2016 Olympic staff.

Krzyzewski was part of 15 medal-winning USA Basketball teams beginning with a gold medal as an assistant coach at the 1979 Pan American Games. He was part of 11 gold medal-winning teams as well as two silver medalist and two bronze medalist programs. Serving as head coach of the U.S. National Team from 2005-16, Krzyzewski led the program to an 88-1 record in international competitions, including a National Team-record streak of 76 consecutive wins to close out his tenure. Coach K became the first coach - man or woman - to lead a country to three Olympic basketball gold medals (and did so consecutively) when the U.S. earned the top spot on the podium in Rio in 2016.

Duke's consistent presence on the international scene is evident by the program having at least one current or former Blue Devil compete on a USA Basketball team every year since 1988

Jeff Mullins (USA) Tate Armstrong (USA)	▲ 1964
iale Allistivity (USA)	▲ 1976
Cameron Hall (Canada)	1976
Dan Meagher (Canada)	1984
Christian Laettner (USA)	▲ 1992
Mike Krzyzewski (USA - Asst.)	▲ 1992
Grant Hill (USA)	▲1996
Greg Newton (Canada)	2000
Crawford Palmer (France)	2000
Carlos Boozer (USA)	2004
Carlos Boozer (USA)	▲2008
Mike Krzyzewski (USA - Coach)	▲2008
Luol Deng (Great Britain)	2012
Martynas Pocius (Lithuania)	2012
Mike Krzyzewski (USA - Coach)	▲ 2012
Kyrie Irving (USA)	▲2016
Mike Krzyzewski (USA - Coach)	▲2016
Jayson Tatum (USA)	▲ 2020
Jahlil Okafor (Nigeria)	2020
FIBA WORLD CUP (5 GOLD MEDALS)	
Tommy Amaker (USA)	▲ 1986
Christian Laettner (USA)	1990
Mike Krzyzewski (USA - Coach)	1990
Trajan Langdon (USA)	1998
Greg Newton (Canada)	1998
Elton Brand (USA)	2002
Jason Williams (USA)	2002
Shane Battier (USA)	2006
Elton Brand (USA)	2006
Mike Krzyzewski (USA - Coach)	2006
Martynas Pocius (Lithuania)	2010
Mike Krzyzewski (USA - Coach)	▲2010
Kyrie Irving (USA)	▲2014
Mike Krzyzewski (USA - Coach)	▲2014
Mason Plumlee (USA)	▲2014
Martynas Pocius (Lithuania)	2014
Mason Plumlee Jayson Tatum	2019
	2017
FIBA AMERICUP (6 GOLD MEDALS) Christian Laettner	1989
CHITISTIAN FACTURE	▲1992
Christian Laottnor	
Christian Laettner	▲ 1000
Elton Brand	▲1999 ▲ 2003
Elton Brand Elton Brand	▲2003
Elton Brand Elton Brand Johnny Dawkins (Staff)	▲ 2003
Elton Brand Elton Brand Johnny Dawkins (Staff) Mike Krzyzewski (Coach)	▲2003 ▲2007 ▲2007
Elton Brand Elton Brand Johnny Dawkins (Staff)	▲2003 ▲2007 ▲2007
Elton Brand Elton Brand Johnny Dawkins (Staff) Mike Krzyzewski (Coach) Marshall Plumlee FIBA U21 WORLD CHAMPIONSHIP (4 GOLI	▲2003 ▲2007 ▲2007 ▲2017
Elton Brand Elton Brand Johnny Dawkins (Staff) Mike Krzyzewski (Coach) Marshall Plumlee FIBA U21 WORLD CHAMPIONSHIP (4 GOLI Cherokee Parks (USA)	▲2003 ▲2007 ▲2007 ▲2017 (OS)
Elton Brand Elton Brand Johnny Dawkins (Staff) Mike Krzyzewski (Coach) Marshall Plumlee FIBA U21 WORLD CHAMPIONSHIP (4 GOLI Cherokee Parks (USA) Carlos Boozer (USA)	▲2003 ▲2007 ▲2007 ▲2017 1993 ▲200
Elton Brand Elton Brand Johnny Dawkins (Staff) Mike Krzyzewski (Coach) Marshall Plumlee FIBA U21 WORLD CHAMPIONSHIP (4 GOLI Cherokee Parks (USA) Carlos Boozer (USA) Chris Duhon (USA)	▲2003 ▲2007 ▲2007 ▲2017 0S) ▲1993 ▲200
Elton Brand Elton Brand Johnny Dawkins (Staff) Mike Krzyzewski (Coach) Marshall Plumlee FIBA U21 WORLD CHAMPIONSHIP (4 GOLI Cherokee Parks (USA) Carlos Boozer (USA)	▲ 2003 ▲ 2007 ▲ 2017 ▲ 2017 DS) ▲ 1993 ▲ 200 ▲ 200
Elton Brand Elton Brand Johnny Dawkins (Staff) Mike Krzyzewski (Coach) Marshall Plumlee FIBA U21 WORLD CHAMPIONSHIP (4 GOLI Cherokee Parks (USA) Carlos Boozer (USA) Chris Duhon (USA) Dahntay Jones (USA) JJ. Redick (USA)	▲2003 ▲2007 ▲2007 ▲2017 1993 ▲200
Elton Brand Elton Brand Johnny Dawkins (Staff) Mike Krzyzewski (Coach) Marshall Plumlee FIBA U21 WORLD CHAMPIONSHIP (4 GOLI Cherokee Parks (USA) Carlos Boozer (USA) Chris Duhon (USA) Dahntay Jones (USA) J.J. Redick (USA)	▲ 2003 ▲ 2007 ▲ 2007 ▲ 2007 ▲ 2007 ▲ 2000 ▲ 2000 ▲ 2000 ▲ 2000
Elton Brand Elton Brand Johnny Dawkins (Staff) Mike Krzyzewski (Coach) Marshall Plumlee FIBA U21 WORLD CHAMPIONSHIP (4 GOLI Cherokee Parks (USA) Carlos Boozer (USA) Chris Duhon (USA) Dahntay Jones (USA) J.J. Redick (USA) FIBA AMERICAS U20 CHAMPIONSHIP Cherokee Parks	▲2003 ▲2007 ▲2007 ▲2017 A 2017 A 2017 A 200 ▲200 ▲200 A 200 A 200
Elton Brand Elton Brand Johnny Dawkins (Staff) Mike Krzyzewski (Coach) Marshall Plumlee FIBA U21 WORLD CHAMPIONSHIP (4 GOLI Cherokee Parks (USA) Carlos Boozer (USA) Chris Duhon (USA) Dahntay Jones (USA) J.J. Redick (USA)	▲ 2003 ▲ 2007 ▲ 2007 ▲ 2007 ▲ 2007 ▲ 2000 ▲ 2000 ▲ 2000 ▲ 2000
Elton Brand Elton Brand Johnny Dawkins (Staff) Mike Krzyzewski (Coach) Marshall Plumlee FIBA U21 WORLD CHAMPIONSHIP (4 GOLI Cherokee Parks (USA) Carlos Boozer (USA) Chris Duhon (USA) Dahntay Jones (USA) J.J. Redick (USA) FIBA AMERICAS U20 CHAMPIONSHIP Cherokee Parks Mike Dunleavy Jason Williams	▲2003 ▲2007 ▲2007 ▲2017 ▲2017 ▲2017 ▲200 ▲200 ▲200 ▲200 2005
Elton Brand Elton Brand Johnny Dawkins (Staff) Mike Krzyzewski (Coach) Mirshall Plumlee FIBA U21 WORLD CHAMPIONSHIP (4 GOLI Cherokee Parks (USA) Carlos Boozer (USA) Chris Duhon (USA) Dahntay Jones (USA) J.J. Redick (USA) FIBA AMERICAS U20 CHAMPIONSHIP Cherokee Parks Mike Dunleavy	▲2003 ▲2007 ▲2007 ▲2017 ●200 ▲200 ▲200 ▲200 ▲200 ▲200 2005
Elton Brand Elton Brand Johnny Dawkins (Staff) Mike Krzyzewski (Coach) Mike Krzyzewski (Coach) Marshall Plumlee FIBA U21 WORLD CHAMPIONSHIP (4 GOLI Cherokee Parks (USA) Chris Duhon (USA) Dahntay Jones (USA) J.J. Redick (USA) FIBA AMERICAS U20 CHAMPIONSHIP Cherokee Parks Mike Dunleavy Jason Williams FIBA EUROPEAN U20 CHAMPIONSHIP Alex Murphy (Finland)	▲2003 ▲2007 ▲2007 ▲2017 ●200 ▲200 ▲200 ▲200 ▲200 ▲200 2005
Elton Brand Elton Brand Johnny Dawkins (Staff) Mike Krzyzewski (Coach) Marshall Plumlee FIBA U21 WORLD CHAMPIONSHIP (4 GOLI Cherokee Parks (USA) Carlos Boozer (USA) Chris Duhon (USA) Dahntay Jones (USA) J.J. Redick (USA) FIBA AMERICAS U20 CHAMPIONSHIP Cherokee Parks Mike Dunleavy Jason Williams FIBA EUROPEAN U20 CHAMPIONSHIP Alex Murphy (Finland) FIBA U19 WORLD CUP (10 GOLD MEDALS)	▲ 2003 ▲ 2007 ▲ 2007 ▲ 2017 ▲ 200 ▲ 20
Elton Brand Elton Brand Johnny Dawkins (Staff) Mike Krzyzewski (Coach) Marshall Plumlee FIBA U21 WORLD CHAMPIONSHIP (4 GOLI Cherokee Parks (USA) Carlos Boozer (USA) Chris Duhon (USA) Dahntay Jones (USA) J.J. Redick (USA) FIBA AMERICAS U20 CHAMPIONSHIP Cherokee Parks Mike Dunleavy Jason Williams FIBA EUROPEAN U20 CHAMPIONSHIP Alex Murphy (Finland) FIBA U19 WORLD CUP (10 GOLD MEDALS) Robert Brickey (USA)	▲ 2003 ▲ 2007 ▲ 2007 ▲ 2017 ØS) ▲ 1993 ▲ 200 ▲ 2000 ▲ 2000
Elton Brand Elton Brand Johnny Dawkins (Staff) Mike Krzyzewski (Coach) Marshall Plumlee FIBA U21 WORLD CHAMPIONSHIP (4 GOLI Cherokee Parks (USA) Carlos Boozer (USA) Chris Duhon (USA) Dahntay Jones (USA) J.J. Redick (USA) FIBA AMERICAS U20 CHAMPIONSHIP Cherokee Parks Mike Dunleavy Jason Williams FIBA EUROPEAN U20 CHAMPIONSHIP Alex Murphy (Finland) FIBA U19 WORLD CUP (10 GOLD MEDALS)	▲ 2003 ▲ 2007 ▲ 2007 ▲ 2017 ▲ 200 ▲ 20

streak of 76 consecutive wins to c y) when the U.S. earned the top spo	
scene is evident by the program ha	ving at leas
Trajan Langdon (USA)	1995
Steve Wojciechowski (USA)	1995
J.J. Redick (USA) Seth Curry (USA)	2003 \$2009
Jahlil Okafor (USA)	▲ 2013
Rasheed Suliamon (USA)	▲2013
Justise Winslow (USA)	▲2013
Harry Giles (USA)	▲2015
Jayson Tatum (USA)	▲ 2015
Jack White (Australia) RJ Barrett (Canada)	▲ 2015 ▲ 2017
Cam Reddish (USA)	2017
FIBA AMERICAS U18 CHAMPIONSHIP (17	
Grant Hill (USA)	▲ 1990
Ricky Price (USA)	▲ 1994 ▲ 1994
Trajan Langdon (USA) Steve Wojciechowski (USA)	▲ 1994
Taylor King (USA)	▲2006
Kyle Singler (USA)	▲2006
Nolan Smith (USA)	▲2006
Lance Thomas (USA)	▲2006
Ryan Kelly (USA) Mason Plumlee (USA)	2008
Kyrie Irving (USA)	▲2010
Josh Hairston (USA)	▲2010
Austin Rivers (USA)	▲2010
Rasheed Sulaimon (USA)	▲2012
Tyus Jones (USA) Justise Winslow (USA)	▲ 2014 ▲ 2014
Chase Jeter (USA)	▲ 2014
Luke Kennard (USA)	▲2014
Matthew Hurt (USA)	▲2018
FIBA U17 WORLD CUP (12 GOLD MEDALS	5)
Quinn Cook (USA)	▲2010
Jabari Parker (USA) Tyus Jones (USA)	
Jabari Parker (USA) Tyus Jones (USA) Jahlil Okafor (USA)	▲2010 ▲2012 ▲2012 ▲2012
Jabari Parker (USA) Tyus Jones (USA) Jahlil Okafor (USA) Justise Winslow (USA)	▲2010 ▲2012 ▲2012 ▲2012 ▲2012
Jabari Parker (USA) Tyus Jones (USA) Jahlil Okafor (USA) Justise Winslow (USA) Harry Giles (USA)	▲ 2010 ▲ 2012 ▲ 2012 ▲ 2012 ▲ 2012 ▲ 2014
Jabari Parker (USA) Tyus Jones (USA) Jahlii Okafor (USA) Justise Winslow (USA) Harry Giles (USA) Jayson Tatum (USA)	▲ 2010 ▲ 2012 ▲ 2012 ▲ 2012 ▲ 2012 ▲ 2014 ▲ 2014
Jabari Parker (USA) Tyus Jones (USA) Jahlil Okafor (USA) Justise WInslow (USA) Harry Giles (USA) Jayson Tatum (USA) Jack White (Australia)	▲ 2010 ▲ 2012 ▲ 2012 ▲ 2012 ▲ 2012 ▲ 2014
Jabari Parker (USA) Tyus Jones (USA) Jahlil Okafor (USA) Justise Winslow (USA) Harry Giles (USA) Jayson Tatum (USA) Jack White (Australia) Wendell Carter Jr. (USA) Gary Trent Jr. (USA)	▲ 2010 ▲ 2012 ▲ 2012 ▲ 2012 ▲ 2012 ▲ 2014 ▲ 2014 2016
Jabari Parker (USA) Tyus Jones (USA) Jahlii Okafor (USA) Justise Winslow (USA) Harry Giles (USA) Jayson Tatum (USA) Jack White (Australia) Wendell Carter Jr. (USA) Gary Trent Jr. (USA) Vernon Carey Jr. (USA)	▲ 2010 ▲ 2012 ▲ 2012 ▲ 2012 ▲ 2012 ▲ 2014 ▲ 2014 2016 ▲ 2016 ▲ 2018
Jabari Parker (USA) Tyus Jones (USA) Jahlil Okafor (USA) Justise Winslow (USA) Harry Giles (USA) Jayson Tatum (USA) Jack White (Australia) Wendell Carter Jr. (USA) Gary Trent Jr. (USA)	▲ 2010 ▲ 2012 ▲ 2012 ▲ 2012 ▲ 2012 ▲ 2014 ▲ 2014 2016 ▲ 2016 ▲ 2016
Jabari Parker (USA) Tyus Jones (USA) Jahlil Okafor (USA) Justise WInslow (USA) Harry Giles (USA) Jayson Tatum (USA) Jack White (Australia) Wendell Carter Jr. (USA) Gary Trent Jr. (USA) Vernon Carey Jr. (USA) Wendell Moore Jr. (USA) Jeremy Roach (USA)	▲ 2010 ▲ 2012 ▲ 2012 ▲ 2012 ▲ 2012 ▲ 2014 ▲ 2016 ▲ 2016 ▲ 2018 ▲ 2018 ▲ 2018
Jabari Parker (USA) Tyus Jones (USA) Jahlii Okafor (USA) Justise Winslow (USA) Harry Giles (USA) Jayson Tatum (USA) Jack White (Australia) Wendell Carter Jr. (USA) Gary Trent Jr. (USA) Wendell Moore Jr. (USA)	▲ 2010 ▲ 2012 ▲ 2012 ▲ 2012 ▲ 2012 ▲ 2014 ▲ 2016 ▲ 2016 ▲ 2018 ▲ 2018 ▲ 2018
Jabari Parker (USA) Tyus Jones (USA) Jahlii Okafor (USA) Justise Winslow (USA) Harry Giles (USA) Jayson Tatum (USA) Jack White (Australia) Wendell Carter Jr. (USA) Gary Trent Jr. (USA) Wernon Carey Jr. (USA) Wendell Moore Jr. (USA) Jeremy Roach (USA) FIBA AMERICAS U16 CHAMPIONSHIP (13 Quinn Cook (USA) Tyus Jones (USA)	▲ 2010 ▲ 2012 ▲ 2012 ▲ 2012 ▲ 2014 ▲ 2014 ▲ 2016 ▲ 2016 ▲ 2018 ▲ 2018 ▲ 2018 ▲ 2018
Jabari Parker (USA) Tyus Jones (USA) Jahlil Okafor (USA) Justise Winslow (USA) Harry Giles (USA) Jayson Tatum (USA) Jack White (Australia) Wendell Carter Jr. (USA) Gary Trent Jr. (USA) Wendell Moore Jr. (USA) Wendell Moore Jr. (USA) Jeremy Roach (USA) FIBA AMERICAS U16 CHAMPIONSHIP (13 Ouinn Cook (USA) Tyus Jones (USA) Jahlil Okafor (USA)	▲ 2010 ▲ 2012 ▲ 2012 ▲ 2012 ▲ 2014 ▲ 2016 ▲ 2016 ▲ 2016 ▲ 2018 ▲ 2018 ▲ 2018 ▲ 2018 ▲ 2019 ▲ 2019 ▲ 2019 ▲ 2019 ▲ 2011
Jabari Parker (USA) Tyus Jones (USA) Jahlil Okafor (USA) Justise Winslow (USA) Harry Giles (USA) Jayson Tatum (USA) Jack White (Australia) Wendell Carter Jr. (USA) Gary Trent Jr. (USA) Vernon Carey Jr. (USA) Wendell Moore Jr. (USA) Jeremy Roach (USA) FIBA AMERICAS U16 CHAMPIONSHIP (13 Quinn Cook (USA) Jahlil Okafor (USA) Jahlil Okafor (USA) Jabari Parker (USA)	▲ 2010 ▲ 2012 ▲ 2012 ▲ 2012 ▲ 2014 ▲ 2014 ▲ 2016 ▲ 2016 ▲ 2018 ▲ 2018 ▲ 2018 ▲ 2018 ▲ 2019 ▲ 2019
Jabari Parker (USA) Tyus Jones (USA) Jahlil Okafor (USA) Jahlil Okafor (USA) Justise Winslow (USA) Harry Giles (USA) Jayson Tatum (USA) Jack White (Australia) Wendell Carter Jr. (USA) Gary Trent Jr. (USA) Vernon Carey Jr. (USA) Wendell Moore Jr. (USA) Jeremy Roach (USA) Jeremy Roach (USA) Tyus Jones (USA) Jahlil Okafor (USA) Jahlil Okafor (USA) Jahari Parker (USA) Harry Giles (USA)	▲ 2010 ▲ 2012 ▲ 2012 ▲ 2012 ▲ 2014 ▲ 2014 ▲ 2016 ▲ 2016 ▲ 2018 ▲ 2018 ▲ 2018 ▲ 2018 ▲ 2019 ▲ 2019
Jabari Parker (USA) Tyus Jones (USA) Jahlil Okafor (USA) Justise Winslow (USA) Harry Giles (USA) Jayson Tatum (USA) Jack White (Australia) Wendell Carter Jr. (USA) Gary Trent Jr. (USA) Vernon Carey Jr. (USA) Wendell Moore Jr. (USA) Jeremy Roach (USA) FIBA AMERICAS U16 CHAMPIONSHIP (13 Quinn Cook (USA) Jahlil Okafor (USA) Jahlil Okafor (USA) Jabari Parker (USA)	▲ 2010 ▲ 2012 ▲ 2012 ▲ 2012 ▲ 2014 ▲ 2014 ▲ 2016 ▲ 2016 ▲ 2018 ▲ 2018 ▲ 2018 ▲ 2018 ▲ 2019 ▲ 2019
Jabari Parker (USA) Tyus Jones (USA) Jahlil Okafor (USA) Jahlil Okafor (USA) Justise Winslow (USA) Harry Giles (USA) Jayson Tatum (USA) Jack White (Australia) Wendell Carter Jr. (USA) Gary Trent Jr. (USA) Vernon Carey Jr. (USA) Wendell Moore Jr. (USA) Jeremy Roach (USA) FIBA AMERICAS U16 CHAMPIONSHIP (13 Quinn Cook (USA) Jahlil Okafor (USA) Jahlil Okafor (USA) Jahry Giles (USA) Jayson Tatum (USA) Jayson Tatum (USA) Wendell Carter, Jr. (USA) Gary Trent, Jr. (USA)	▲ 2010 ▲ 2012 ▲ 2012 ▲ 2012 ▲ 2014 ▲ 2014 ▲ 2016 ▲ 2016 ▲ 2016 ▲ 2018 ▲ 2018 ▲ 2018 ▲ 2018 ▲ 2019 ▲ 2011 ▲ 2011 ▲ 2011 ▲ 2011 ▲ 2013 ▲ 2015 ▲ 2015
Jabari Parker (USA) Tyus Jones (USA) Jahlil Okafor (USA) Jahlil Okafor (USA) Justise Winslow (USA) Harry Giles (USA) Jayson Tatum (USA) Jack White (Australia) Wendell Carter Jr. (USA) Gary Trent Jr. (USA) Wendell Moore Jr. (USA) Wendell Moore Jr. (USA) Jeremy Roach (USA) FIBA AMERICAS U16 CHAMPIONSHIP (13 Quinn Cook (USA) Tyus Jones (USA) Jahlil Okafor (USA) Jabari Parker (USA) Jahry Giles (USA) Jayson Tatum (USA) Wendell Carter, Jr. (USA) Wendell Carter, Jr. (USA) Gary Trent, Jr. (USA) Tre Jones (USA)	▲ 2010 ▲ 2012 ▲ 2012 ▲ 2012 ▲ 2014 ▲ 2014 ▲ 2016 ▲ 2016 ▲ 2018 ▲ 2018 ▲ 2018 ▲ 2018 ▲ 2018 ▲ 2019 ▲ 2019 ▲ 2019 ▲ 2011 ▲ 2011 ▲ 2011 ▲ 2011 ▲ 2011 ▲ 2011 ▲ 2011 ▲ 2011 ▲ 2015 ▲ 2015 ▲ 2015 ▲ 2015
Jabari Parker (USA) Tyus Jones (USA) Jahlii Okafor (USA) Jahlii Okafor (USA) Justise Winslow (USA) Harry Giles (USA) Jayson Tatum (USA) Jack White (Australia) Wendell Carter Jr. (USA) Gary Trent Jr. (USA) Vernon Carey Jr. (USA) Wendell Moore Jr. (USA) Jeremy Roach (USA) FIBA AMERICAS U16 CHAMPIONSHIP (13 Quinn Cook (USA) Tyus Jones (USA) Jahlii Okafor (USA) Jahry Giles (USA) Jahry Giles (USA) Jayson Tatum (USA) Wendell Carter, Jr. (USA) Gary Trent, Jr. (USA) Tre Jones (USA) Vernon Carey Jr. (USA)	▲ 2010 ▲ 2012 ▲ 2012 ▲ 2012 ▲ 2014 ▲ 2014 ▲ 2016 ▲ 2016 ▲ 2018 ▲ 2018 ▲ 2018 ▲ 2018 ▲ 2019 ▲ 2019 ▲ 2019 ▲ 2019 ▲ 2011 ▲ 2011 ▲ 2013 ▲ 2013 ▲ 2015 ▲ 2015 ▲ 2015 ▲ 2017
Jabari Parker (USA) Tyus Jones (USA) Jahlii Okafor (USA) Jahlii Okafor (USA) Justise Winslow (USA) Harry Giles (USA) Jack White (Australia) Wendell Carter Jr. (USA) Gary Trent Jr. (USA) Vernon Carey Jr. (USA) Wendell Moore Jr. (USA) Jeremy Roach (USA) FIBA AMERICAS U16 CHAMPIONSHIP (13 Ouinn Cook (USA) Tyus Jones (USA) Jahlii Okafor (USA) Jahlii Okafor (USA) Jayson Tatum (USA) Harry Giles (USA) Jayson Tatum (USA) Wendell Carter, Jr. (USA) Gary Trent, Jr. (USA) Tre Jones (USA) Vernon Carey Jr. (USA) Wendell Moore Jr. (USA)	▲ 2010 ▲ 2012 ▲ 2012 ▲ 2012 ▲ 2014 ▲ 2016 ▲ 2016 ▲ 2016 ▲ 2018 ▲ 2018 ▲ 2018 ▲ 2018 ▲ 2019 ▲ 2011 ▲ 2011 ▲ 2011 ▲ 2013 ▲ 2015 ▲ 2015 ▲ 2017 ▲ 2017
Jabari Parker (USA) Tyus Jones (USA) Jahlii Okafor (USA) Jahlii Okafor (USA) Justise Winslow (USA) Harry Giles (USA) Jayson Tatum (USA) Jack White (Australia) Wendell Carter Jr. (USA) Gary Trent Jr. (USA) Vernon Carey Jr. (USA) Wendell Moore Jr. (USA) Jeremy Roach (USA) FIBA AMERICAS U16 CHAMPIONSHIP (13 Quinn Cook (USA) Tyus Jones (USA) Jahlii Okafor (USA) Jahry Giles (USA) Jahry Giles (USA) Jayson Tatum (USA) Wendell Carter, Jr. (USA) Gary Trent, Jr. (USA) Tre Jones (USA) Vernon Carey Jr. (USA)	▲ 2010 ▲ 2012 ▲ 2012 ▲ 2012 ▲ 2014 ▲ 2014 ▲ 2016 ▲ 2016 ▲ 2018 ▲ 2018 ▲ 2018 ▲ 2018 ▲ 2019 ▲ 2019 ▲ 2019 ▲ 2019 ▲ 2011 ▲ 2011 ▲ 2013 ▲ 2013 ▲ 2015 ▲ 2015 ▲ 2015 ▲ 2017
Jabari Parker (USA) Tyus Jones (USA) Jahlil Okafor (USA) Jahlil Okafor (USA) Justise Winslow (USA) Harry Giles (USA) Jayson Tatum (USA) Jayson Tatum (USA) Jack White (Australia) Wendell Carter Jr. (USA) Gary Trent Jr. (USA) Vernon Carey Jr. (USA) Wendell Moore Jr. (USA) Jeremy Roach (USA) FIBA AMERICAS U16 CHAMPIONSHIP (13 Quinn Cook (USA) Jahlil Okafor (USA) Jahlil Okafor (USA) Jayson Tatum (USA) Jayson Tatum (USA) Wendell Carter, Jr. (USA) Gary Trent, Jr. (USA) Tre Jones (USA) Tre Jones (USA) Vernon Carey Jr. (USA) Wendell Moore Jr. (USA) Wendell Moore Jr. (USA)	▲ 2010 ▲ 2012 ▲ 2012 ▲ 2012 ▲ 2014 ▲ 2014 ▲ 2016 ▲ 2016 ▲ 2018 ▲ 2018 ▲ 2018 ▲ 2018 ▲ 2018 ▲ 2019 ▲ 2019 ▲ 2011 ▲ 2015 ▲ 2017 ▲ 2017 ▲ 2019
Jabari Parker (USA) Tyus Jones (USA) Jahlil Okafor (USA) Jahlil Okafor (USA) Justise Winslow (USA) Harry Giles (USA) Jayson Tatum (USA) Jack White (Australia) Wendell Carter Jr. (USA) Gary Trent Jr. (USA) Wendell Moore Jr. (USA) Wendell Moore Jr. (USA) Jeremy Roach (USA) Jeremy Roach (USA) Jeremy Roach (USA) Jahlil Okafor (USA) Jahlil Okafor (USA) Jayson Tatum (USA) Jayson Tatum (USA) Gary Trent, Jr. (USA) Gary Trent, Jr. (USA) Gery Trent, Jr. (USA) Gary Trent, Jr. (USA) Gery Trent, Jr. (USA) Jeremy Roach (USA) Jayson Tatum (USA) Jeremy Roach (USA) Jeremy Roach (USA) Jeremy Roach (USA) Jayson Tatum (USA)	▲ 2010 ▲ 2012 ▲ 2012 ▲ 2012 ▲ 2014 ▲ 2014 ▲ 2016 ▲ 2016 ▲ 2018 ▲ 2018 ▲ 2018 ▲ 2018 ▲ 2019 ▲ 2019 ▲ 2011 ▲ 2011 ▲ 2011 ▲ 2013 ▲ 2013 ▲ 2015 ▲ 2017 ▲ 2017 ▲ 2019
Jabari Parker (USA) Tyus Jones (USA) Jahlii Okafor (USA) Jahlii Okafor (USA) Jahlii Okafor (USA) Harry Giles (USA) Jayson Tatum (USA) Jack White (Australia) Wendell Carter Jr. (USA) Gary Trent Jr. (USA) Vernon Carey Jr. (USA) Wendell Moore Jr. (USA) Jeremy Roach (USA) FIBA AMERICAS U16 CHAMPIONSHIP (13 Quinn Cook (USA) Tyus Jones (USA) Jahlii Okafor (USA) Jahlii Okafor (USA) Jahry Giles (USA) Jayson Tatum (USA) Wendell Carter, Jr. (USA) Wendell Carter, Jr. (USA) Tre Jones (USA) Vernon Carey Jr. (USA) Wendell Moore Jr. (USA) Wendell Moore Jr. (USA) FIBA U16 OCEANIA CHAMPIONSHIP (16)	▲ 2010 ▲ 2012 ▲ 2012 ▲ 2012 ▲ 2014 ▲ 2014 ▲ 2016 ▲ 2016 ▲ 2018 ▲ 2018 ▲ 2018 ▲ 2018 ▲ 2019 ▲ 2019 ▲ 2011 ▲ 2011 ▲ 2011 ▲ 2013 ▲ 2013 ▲ 2015 ▲ 2017 ▲ 2017 ▲ 2019

one current or former Blue Devil com	pete on
Christian Laettner (USA)	1990
Mike Krzyzewski (USA - Coach)	1990
Cherokee Parks (USA)	1994
Elton Brand (USA)	▲ 1998
Shane Battier (USA)	▲2001
WORLD UNIVERSITY GAMES (4 GOLD MED	
Johnny Dawkins (USA)	1983
Danny Ferry (USA)	1987
Billy King (USA)	1987
Mike Krzyzewski (USA - Coach)	1987
Bobby Hurley (USA)	▲1991 ▲1993
Antonio Lang (USA) Chris Carrawell (USA)	
Shelden Williams (USA)	▲1999 ▲2005
Jack White (Australia)	2019
Jack Wille (Australia)	2017
WORLD YOUTH GAMES	1000
Nick Horvath (USA)	1998
PAN AMERICAN GAMES (1 GOLD MEDAL)	A 1000
Dan Meagher (Canada)	▲ 1983
Christian Laettner (USA)	1991
Grant Hill (USA)	1991
Thomas Hill (USA)	1991
Brian Davis (USA)	1995
Lance Thomas (USA)	2011
R. WILLIAM JONES CUP (1 GOLD MEDAL)	
Tommy Amaker (USA)	1985
Jay Bilas (USA)	1985
Danny Ferry (USA)	▲ 1986
YURI GAGARIN CUP	
Gene Banks (USA)	1978
NIKE HOOP SUMMIT	
William Avery (USA)	1997
William Avery (USA) Shane Batter (USA)	1997
William Avery (USA) Shane Batter (USA) Elton Brand (USA)	1997 1997
William Avery (USA) Shane Batter (USA) Elton Brand (USA) Chris Burgess (USA)	1997 1997 1997
William Avery (USA) Shane Batter (USA) Elton Brand (USA) Chris Burgess (USA) Mike Dunleavy (USA)	1997 1997 1997 1999
William Avery (USA) Shane Batter (USA) Elton Brand (USA) Chris Burgess (USA) Mike Dunleavy (USA) Casey Sanders (USA)	1997 1997 1997 1999 1999
William Avery (USA) Shane Batter (USA) Elton Brand (USA) Chris Burgess (USA) Mike Dunleavy (USA) Casey Sanders (USA) Jason Williams (USA)	1997 1997 1997 1999 1999
William Avery (USA) Shane Batter (USA) Elton Brand (USA) Chris Burgess (USA) Mike Dunleavy (USA) Casey Sanders (USA) Jason Williams (USA) Chris Duhon (USA)	1997 1997 1997 1999 1999 1999 2000
William Avery (USA) Shane Batter (USA) Elton Brand (USA) Elton Brand (USA) Orris Burgess (USA) Mike Dunleavy (USA) Casey Sanders (USA) Jason Williams (USA) Chubon (USA) Greg Paulus (USA)	1997 1997 1997 1999 1999 1999 2000 2005
William Avery (USA) Shane Batter (USA) Elton Brand (USA) Elton Brand (USA) Mike Dunleavy (USA) Casey Sanders (USA) Jason Williams (USA) Chris Buhon (USA) Greg Paulus (USA) Martynas Pocius (Lithuania)	1997 1997 1997 1999 1999 2000 2005 2005
William Avery (USA) Shane Batter (USA) Elton Brand (USA) Chris Burgess (USA) Mike Dunleavy (USA) Casey Sanders (USA) Jason Williams (USA) Chris Duhon (USA) Greg Paulus (USA) Martynas Pocius (Lithuania) Gerald Henderson (USA)	1997 1997 1997 1999 1999 2000 2005 2005 2006
William Avery (USA) Shane Batter (USA) Elton Brand (USA) Chris Burgess (USA) Mike Dunleavy (USA) Casey Sanders (USA) Jason Williams (USA) Chris Duhon (USA) Greg Paulus (USA) Martynas Pocius (Lithuania) Gerald Henderson (USA) Jon Scheyer (USA)	1997 1997 1997 1999 1999 2000 2005 2005 2006 2006
William Avery (USA) Shane Batter (USA) Elton Brand (USA) Chris Burgess (USA) Mike Dunleavy (USA) Casey Sanders (USA) Jason Williams (USA) Chris Duhon (USA) Greg Paulus (USA) Martynas Pocius (Lithuania) Gerald Henderson (USA) Jon Scheyer (USA) Kyle Singler (USA)	1997 1997 1997 1999 1999 2000 2005 2005 2006 2006 2006
William Avery (USA) Shane Batter (USA) Elton Brand (USA) Elton Brand (USA) Mike Dunleavy (USA) Casey Sanders (USA) Jason Williams (USA) Chris Duhon (USA) Greg Paulus (USA) Martynas Pocius (Lithuania) Gerald Henderson (USA) Jon Scheyer (USA) Kyle Singler (USA) Nolan Smith (USA)	1997 1997 1997 1999 1999 2000 2005 2005 2006 2006 2007 2007
William Avery (USA) Shane Batter (USA) Elton Brand (USA) Elton Brand (USA) Mike Dunleavy (USA) Casey Sanders (USA) Jason Williams (USA) Chris Duhon (USA) Greg Paulus (USA) Martynas Pocius (Lithuania) Gerald Henderson (USA) Jon Scheyer (USA) Kyle Singler (USA) Myles Singler (USA) Mason Plumlee (USA)	1997 1997 1997 1999 1999 2000 2005 2005 2006 2006 2007 2007 2009
William Avery (USA) Shane Batter (USA) Elton Brand (USA) Chris Burgess (USA) Mike Dunleavy (USA) Casey Sanders (USA) Jason Williams (USA) Chris Duhon (USA) Greg Paulus (USA) Martynas Pocius (Lithuania) Gerald Henderson (USA) Jon Scheyer (USA) Kyle Singler (USA) Nolan Smith (USA) Nolan Smith (USA) Mason Plumlee (USA) Kyrie Irving (USA)	1997 1997 1997 1999 1999 2000 2005 2005 2006 2006 2007 2007 2009
William Avery (USA) Shane Batter (USA) Elton Brand (USA) Chris Burgess (USA) Mike Dunleavy (USA) Casey Sanders (USA) Jason Williams (USA) Chris Duhon (USA) Greg Paulus (USA) Martynas Pocius (Lithuania) Gerald Henderson (USA) Jon Scheyer (USA) Kyle Singler (USA) Nolan Smith (USA) Mason Plumlee (USA) Kyrie Irving (USA) Quinn Cook (USA)	1997 1997 1997 1999 1999 2000 2005 2005 2006 2006 2007 2007 2009 2010
William Avery (USA) Shane Batter (USA) Elton Brand (USA) Elton Brand (USA) Chris Burgess (USA) Mike Dunleavy (USA) Casey Sanders (USA) Jason Williams (USA) Greg Paulus (USA) Martynas Pocius (Lithuania) Gerald Henderson (USA) Jon Scheyer (USA) Kyle Singler (USA) Nolan Smith (USA) Mason Plumlee (USA) Kyrie Irving (USA) Quinn Cook (USA) Austin Rivers (USA)	1997 1997 1997 1999 1999 2000 2005 2006 2006 2006 2007 2007 2009 2010 2011
William Avery (USA) Shane Batter (USA) Elton Brand (USA) Elton Brand (USA) Mike Dunleavy (USA) Mike Dunleavy (USA) Casey Sanders (USA) Jason Williams (USA) Chris Duhon (USA) Greg Paulus (USA) Martynas Pocius (Lithuania) Gerald Henderson (USA) Jon Scheyer (USA) Kyle Singler (USA) Kyle Singler (USA) Mason Plumlee (USA) Kyrie Irving (USA) Quinn Cook (USA) Austin Rivers (USA) Rasheed Sulaimon (USA)	1997 1997 1997 1999 1999 2000 2005 2006 2006 2007 2007 2007 2010 2011 2011
William Avery (USA) Shane Batter (USA) Elton Brand (USA) Elton Brand (USA) Chris Burgess (USA) Mike Dunleavy (USA) Casey Sanders (USA) Jason Williams (USA) Chris Duhon (USA) Greg Paulus (USA) Martynas Pocius (Lithuania) Gerald Henderson (USA) Jon Scheyer (USA) Kyle Singler (USA) Nolan Smith (USA) Mason Plumlee (USA) Kyrie Irving (USA) Quinn Cook (USA) Austin Rivers (USA) Rasheed Sulaimon (USA) Jabari Parker (USA)	1997 1997 1997 1999 1999 2000 2005 2005 2006 2007 2007 2010 2011 2011 2012 2012 2013
William Avery (USA) Shane Batter (USA) Elton Brand (USA) Chris Burgess (USA) Mike Dunleavy (USA) Casey Sanders (USA) Jason Williams (USA) Chris Duhon (USA) Greg Paulus (USA) Martynas Pocius (Lithuania) Gerald Henderson (USA) Jon Scheyer (USA) Kyle Singler (USA) Nolan Smith (USA) Mason Plumlee (USA) Kyrie Irving (USA) Myrie Irving (USA) Austin Rivers (USA) Austin Rivers (USA) Jabari Parker (USA) Tyus Jones (USA)	1997 1997 1997 1999 1999 2000 2005 2005 2006 2006 2007 2007 2010 2011 2011 2012 2013
William Avery (USA) Shane Batter (USA) Elton Brand (USA) Elton Brand (USA) Mike Dunleavy (USA) Casey Sanders (USA) Jason Williams (USA) Chris Duhon (USA) Greg Paulus (USA) Martynas Pocius (Lithuania) Gerald Henderson (USA) Jon Scheyer (USA) Kyle Singler (USA) Nolan Smith (USA) Mason Plumlee (USA) Kyrie Irving (USA) Quinn Cook (USA) Austin Rivers (USA) Rasheed Sulaimon (USA) Jabari Parker (USA) Tyus Jones (USA)	1997 1997 1997 1999 1999 2000 2005 2005 2006 2007 2007 2010 2011 2011 2012 2013 2014
William Avery (USA) Shane Batter (USA) Elton Brand (USA) Elton Brand (USA) Mike Dunleavy (USA) Assey Sanders (USA) Jason Williams (USA) Chris Duhon (USA) Greg Paulus (USA) Martynas Pocius (Lithuania) Gerald Henderson (USA) Jon Scheyer (USA) Kyle Singler (USA) Nolan Smith (USA) Mason Plumlee (USA) Kyrie Irving (USA) Quinn Cook (USA) Austin Rivers (USA) Rasheed Sulaimon (USA) Jabari Parker (USA) Tyus Jones (USA) Jahlii Okafor (USA) Jatic Winslow (USA) Justise Winslow (USA)	1997 1997 1997 1999 1999 2000 2005 2006 2006 2007 2007 2010 2011 2011 2012 2013 2014 2014
William Avery (USA) Shane Batter (USA) Elton Brand (USA) Elton Brand (USA) Mike Dunleavy (USA) Asson Williams (USA) Chris Duhon (USA) Greg Paulus (USA) Martynas Pocius (Lithuania) Gerald Henderson (USA) Jon Scheyer (USA) Kyle Singler (USA) Kyle Singler (USA) Mason Plumlee (USA) Kyrie Irving (USA) Quinn Cook (USA) Austin Rivers (USA) Rasheed Sulaimon (USA) Jabari Parker (USA) Jabali Okafor (USA) Jahlil Okafor (USA) Justise Winslow (USA) Brandon Ingram (USA)	1997 1997 1997 1999 1999 2000 2005 2006 2006 2007 2007 2010 2011 2012 2013 2014 2014 2014 2014
William Avery (USA) Shane Batter (USA) Elton Brand (USA) Chris Burgess (USA) Mike Dunleavy (USA) Casey Sanders (USA) Jason Williams (USA) Chris Duhon (USA) Greg Paulus (USA) Martynas Pocius (Lithuania) Gerald Henderson (USA) Jon Scheyer (USA) Kyle Singler (USA) Myle Singler (USA) Mason Plumlee (USA) Kyrie Irving (USA) Austin Rivers (USA) Austin Rivers (USA) Jabari Parker (USA) Jabari Parker (USA) Jablil Okafor (USA) Jablil Okafor (USA) Jatlil Okafor (USA) Justise Winslow (USA) Brandon Ingram (USA) Luke Kennard (USA)	1997 1997 1997 1999 1999 2000 2005 2006 2006 2007 2009 2010 2011 2011 2012 2013 2014 2014 2014 2015 2015 2015
William Avery (USA) Shane Batter (USA) Elton Brand (USA) Elton Brand (USA) Mike Dunleavy (USA) Casey Sanders (USA) Jason Williams (USA) Chris Duhon (USA) Greg Paulus (USA) Martynas Pocius (Lithuania) Gerald Henderson (USA) Jon Scheyer (USA) Kyle Singler (USA) Nolan Smith (USA) Mason Plumlee (USA) Kyrie Irving (USA) Quinn Cook (USA) Austin Rivers (USA) Jabari Parker (USA) Jabari Parker (USA) Jabari Brandon (USA) Jabri Doks (USA) Justise Winslow (USA) Brandon Ingram (USA) Luke Kennard (USA) Luke Kennard (USA)	1997 1997 1997 1999 1999 2000 2005 2006 2006 2007 2007 2010 2011 2011 2012 2013 2014 2014 2014 2015 2015
William Avery (USA) Shane Batter (USA) Elton Brand (USA) Elton Brand (USA) Mike Dunleavy (USA) Assey Sanders (USA) Jason Williams (USA) Chris Duhon (USA) Greg Paulus (USA) Martynas Pocius (Lithuania) Gerald Henderson (USA) Jon Scheyer (USA) Kyle Singler (USA) Molan Smith (USA) Mason Plumlee (USA) Kyrie Irving (USA) Quinn Cook (USA) Austin Parker (USA) Rasheed Sulaimon (USA) Jabari Parker (USA) Jahlil Okafor (USA) Justise Winslow (USA) Brandon Ingram (USA) Luke Kennard (USA) Marques Bolden (USA) Marques Bolden (USA)	1997 1997 1997 1999 1999 2000 2005 2006 2006 2007 2007 2010 2011 2012 2013 2014 2014 2015 2015 2015 2016
William Avery (USA) Shane Batter (USA) Elton Brand (USA) Elton Brand (USA) Mike Dunleavy (USA) Mike Dunleavy (USA) Ason Williams (USA) Chris Duhon (USA) Greg Paulus (USA) Martynas Pocius (Lithuania) Gerald Henderson (USA) Jon Scheyer (USA) Kyle Singler (USA) Nolan Smith (USA) Mason Plumlee (USA) Kyrie Irving (USA) Quinn Cook (USA) Austin Rivers (USA) Rasheed Sulaimon (USA) Jabari Parker (USA) Tyus Jones (USA) Justise Winslow (USA) Justise Winslow (USA) Brandon Ingram (USA) Luke Kennard (USA) Chase Jeter (USA) Marques Bolden (USA) Harry Giles (USA) Harry Giles (USA)	1997 1997 1997 1999 1999 2000 2005 2006 2006 2007 2007 2010 2011 2012 2013 2014 2014 2014 2015 2015 2016 2016
William Avery (USA) Shane Batter (USA) Elton Brand (USA) Elton Brand (USA) Mike Dunleavy (USA) Asson Williams (USA) Casey Sanders (USA) Jason Williams (USA) Chris Duhon (USA) Greg Paulus (USA) Martynas Pocius (Lithuania) Gerald Henderson (USA) Jon Scheyer (USA) Kyle Singler (USA) Kyle Singler (USA) Mason Plumlee (USA) Kyrie Irving (USA) Quinn Cook (USA) Austin Rivers (USA) Jabari Parker (USA) Jabari Parker (USA) Jahlil Okafor (USA) Jahlil Okafor (USA) Brandon Ingram (USA) Luke Kennard (USA) Luke Kennard (USA) Harry Giles (USA) Harry Giles (USA) Harry Giles (USA) Frank Jackson (USA)	1997 1997 1997 1999 1999 2000 2005 2006 2006 2007 2007 2010 2011 2012 2013 2014 2014 2015 2015 2015 2016 2016
William Avery (USA) Shane Batter (USA) Elton Brand (USA) Elton Brand (USA) Mike Dunleavy (USA) Mike Dunleavy (USA) Ason Williams (USA) Chris Duhon (USA) Greg Paulus (USA) Martynas Pocius (Lithuania) Gerald Henderson (USA) Jon Scheyer (USA) Kyle Singler (USA) Nolan Smith (USA) Mason Plumlee (USA) Kyrie Irving (USA) Quinn Cook (USA) Austin Rivers (USA) Rasheed Sulaimon (USA) Jabari Parker (USA) Tyus Jones (USA) Justise Winslow (USA) Justise Winslow (USA) Brandon Ingram (USA) Luke Kennard (USA) Chase Jeter (USA) Marques Bolden (USA) Harry Giles (USA) Harry Giles (USA)	1997 1997 1997 1999 1999 2000 2005 2006 2006 2007 2007 2010 2011 2012 2013 2014 2014 2014 2015 2015 2016 2016

RJ Barrett (Canada)	2018
Tre Jones (USA)	2018
Cam Reddish (USA)	2018
Zion Williamson (USA)	2018
Vernon Carey Jr. (USA)	2019
Matthew Hurt (USA)	2019
Wendell Moore Jr. (USA)	2019
Jeremy Roach (USA)	2020
Trevor Keels (USA)	202
USA YOUTH DEVELOPMENT FESTIVA	
Nick Horvath	1998
Reggie Love	1998
Chris Duhon	199
J.J. Redick	2000
Sean Dockery	200
J.J. Redick	200
Michael Thompson	200
Shelden Williams	200
David McClure	200
DeMarcus Nelson Gerald Henderson	200
	200-
Josh McRoberts Greg Paulus	200-
Brian Zoubek	200-
Gerald Henderson	200
Kyle Singler	200
Jon Scheyer	200
Lance Thomas	200
U.S. OLYMPIC FESTIVAL	
Johnny Dawkins (East)	198
Mark Alarie (West)	198
Johnny Dawkins (East)	198
David Henderson (South)	198
Danny Ferry (East)	198
Quin Snyder (East)	198
Quin Snyder (South)	198
Greg Koubek (East)	198
Bobby Hurley (East)	198
Bill McCaffrey (East)	198
Crawford Palmer (South)	198
Thomas Hill (South)	1990
Antonio Lang (South)	1990
Cherokee Parks (West)	199
Joey Beard (East)	199
Jeff Capel (South)	199
Chris Collins (South)	199
Ricky Price (West)	199

USA BASKETBALL AWARDS NATIONAL COACH OF THE YEAR 2006, 2007, 2008. Mike Krzyzewski 2010, 2012, 2014, 2016 MALE ATHLETE OF THE YEAR Christian Laettner 1991 Elton Brand 1998 Chris Duhon 2001 Shelden Williams 2005 Jabari Parker 2011 2014 Kyrie Irving

Trevon Duval (USA)

Gary Trent, Jr. (USA)

USA Men's National Team - 2005-16

With the USA Men's Senior National Team in a tailspin following a sixth-place finish at the 2002 World Championships and bronze medal showing at the 2004 Greece Olympics, USA Basketball chairman Jerry Colangelo tabbed Mike Krzyzewski to lead the resurrection of the program on Oct. 26, 2005. Over the next seven international events, spanning more than a decade, Coach K and Team USA amassed an extraordinary 88-1 record en route to winning gold medals at the 2007 FIBA Americas Championship, 2008 Beijing Olympics, 2010 FIBA World Championship, 2012 London Olympics, 2014 FIBA World Cup and 2016 Rio Olympics, as well as a bronze medal at the 2006 FIBA World Championship.

Krzyzewski and Team USA suffered their only loss together in the 2006 FIBA World Championship in the semifinals against Greece. The program responded by winning Krzyzewski's last 76 games to re-establish the U.S. as the preeminent basketball power in the world.

The 2016 Rio Olympics marked Krzyzewski's last event as head coach of the U.S. National Team, and a group that consisted of 10 first-time Olympians who sent Coach K out with a flourish.

When the USA defeated Serbia, 96-66, in the Rio gold medal game on Aug. 21, 2016, Krzyzewski became the first coach - man or woman - to lead a country to three Olympic basketball gold medals. Coach K did so in three consecutive Olympics, giving him a perfect 24-0 record in the Games as the U.S. head coach. During his time in the USA Basketball program, Krzyzewski was part of five Olympic coaching staffs, helping his country to five gold medals and a 40-0 mark in Olympic competition.

The road through Rio was not easy for Krzyzewski and his staff. In fact, some called it perhaps the most satisfying of his three Olympic titles because his squad was relatively inexperienced on the international stage. In the end, the U.S. averaged 100.9 points per game, outscored opponents by an average of 22.5 points and forced teams into an average of 16.6 turnovers en route to posting a perfect 8-0 record.

"He is a legendary coach. I love playing for him and talking to him on off days and before practice. I have been blessed in coming straight out of high school to have a college coach and be able to play for him since '05. It means a lot to me and I have been humbled by it."

- LEBRON JAMES

"[Coach K] is successful because he understands his audience and he understands how to adapt. He is a great communicator, he is very passionate about the game and he cares about the guys."

- KOBE BRYANT

"Coach K has the same thing that makes all of us players great -- the ability to be confident, but not arrogant. There is not much difference in him than any of us players. In 2006, I was just a year removed from the ACC and I had all the reasons to not like him and now I absolutely love him. He is just such a great guy and a great family man. He is somebody that you can trust and somebody that I'd go to battle with any day."

- CHRIS PAUL

"Coach K just knows the game and he is a great motivator. He holds everybody to a certain standard. Everything is about family and team. I have learned a lot over the past few years while playing for him."

- KEVIN DURANT

"The amount of respect that he commands and the amount of respect the guys have for him is great. Whether on the college level or the pro level, he is obviously one of the best coaches, so having him here and knowing his knowledge of the game, the way he relates to pro players it makes it easy. It makes it seamless."

- BLAKE GRIFFIN

"I have so much respect for him as a human being, as a father, as a leader, as a coach, it doesn't get any better than that."

- JERRY COLANGELO





RECORDS

Career Records	112-115
Season Records	116-118
Attendance Records	119
Game Records	120-121
Freshman Records	122-125
Team Records	126-129
Cameron Indoor Records	130-133
100-Point Games	134-135
Overtime Games	136
Opponent Records	137
Yearly Statistics	138-146
Annual Statistics Leaders	147-150
Coaching Records	151
All-Time Player Statistics	152-157
1,000-Point Scorers	158-160



Career Records

1	Name, Years	Pts
1. 2.	J.J. Redick, 2003-06 [2] Johnny Dawkins, 1983-86 [4]	2,769 2,556
3.	Christian Laettner, 1989-92 [7]	2,460
4.	Kyle Singler, 2008-11 [8]	2,392
5.	Mike Gminski, 1977-80 [9]	2,323
6.	Danny Ferry, 1986-89 [22]	2,155
7. 8.	Mark Alarie, 1983-86 <i>[25]</i> Gene Banks, 1978-81	2,136 2,079
0.	Jason Williams, 2000-02	2,079
10.	Jon Scheyer, 2007-10	2,077
11.	Jim Spanarkel, 1976-79	2,012
12.	Grayson Allen, 2015-18	1,996
13.	Art Heyman, 1961-63 Shane Battier, 1998-01	1,984 1,984
15.	Trajan Langdon, 1995-99	1,974
16.	Shelden Williams, 2003-06	1,928
17.	Grant Hill, 1991-94	1,924
18.	Nolan Smith, 2008-11	1,91
19.	Dick Groat, 1950-52	1,886
20. 21.	Jeff Mullins, 1962-64 Bob Verga, 1965-67	1,884 1,758
22.	Bobby Hurley, 1990-93	1,73
23.	Randy Denton, 1969-71	1,658
24.	Ronnie Mayer, 1953-56	1,647
25.	Cherokee Parks, 1992-95	1,643
26.	Jeff Capel, 1994-97	1,60
27. 28.	Daniel Ewing, 2002-05 Thomas Hill, 1990-93	1,595 1,594
29.	Quinn Cook, 2012-15	1,57
30.	David Henderson, 1983-86	1,570
31.	Carlos Boozer, 2000-02	1,506
32.	Vince Taylor, 1979-82	1,455
2.4	Chris Carrawell, 1996-00	1,455
34. 35.	Mike Lewis, 1966-68 Phil Henderson, 1987-90	1,417 1,397
36.	Seth Curry, 2011-13	1,394
37.	Mason Plumlee, 2010-13	1,384
88.	Mike Dunleavy, 2000-02	1,37
39.	Joe Belmont, 1953-56	1,338
10. 41.	DeMarcus Nelson, 2004-08 Tate Armstrong, 1974-77	1,336 1,304
41. 42.	Robert Brickey, 1987-90	1,299
13.	Jack Marin, 1964-66	1,275
14.	Chris Duhon, 2001-04	1,268
15.	Gerald Henderson, 2007-09	1,262
16.	Bernie Janicki, 1952-54	1,247
47. 18.	Greg Paulus, 2006-09 Tommy Amaker, 1984-87	1,193 1,168
19.	Carroll Youngkin, 1959-61	1,154
0.	Luke Kennard, 2016-17	1,147
51.	Chris Redding, 1972-74	1,14
52.	Bob Fleischer, 1973-75	1,139
53.	Alaa Abdelnaby, 1987-90	1,137
54. 55.	Willie Hodge, 1973-76 Nate James, 1997-01	1,117 1,116
56.	Howard Hurt, 1959-61	1,095
	Kevin Strickland, 1985-88	1,095
58.	Chris Collins, 1993-96	1,09
59.	Amile Jefferson, 2013-17	1,079
60.	Jay Bilas, 1983-86	1,062
61. 62.	Kenny Dennard, 1978-81 Rudy D'Emilio, 1952-54	1,057 1,028
52. 53.	Ricky Price, 1995-98	1,026
64.	Chip Engelland, 1980-83	1,025
ó5.	Andre Dawkins, 2010-12, 2014	1,014
66.	Antonio Lang, 1991-94	1,012
67.	Rick Katherman, 1969-71 e, Career: Wendell Moore Jr 419	1,005
ctive		
	h K Era, Career: J.J. Redick - 2,769	

ictive, career. Wenden moore or. 117	
Coach K Era, Career: J.J. Redick - 2,769	
ACC Play, Career: J.J. Redick - 1,391	
Postseason, Career: Christian Laettner - 598	
ACC Tournament, Career: J.J. Redick - 225	
NCAA Tournament, Career: Christian Laettner - 407	
Cameron Indoor Stadium, Career: J.J. Redick - 1,238	

	ADING AVEDAGE			
SCO Rk	RING AVERAGE Name, Years	G	Pts	Av
1.		79	1,984	25
2.	Dick Groat, 1950-52	82	1,886	23.0
3.		80	1,758	22.0
	Jeff Mullins, 1962-64 [17]	86	1,884	21.9
5.	J.J. Redick, 2003-06	139	2,769	19.
6.		84	1,658	19.
7.	Jason Williams, 2000-02	108	2,079	19.
8.	Johnny Dawkins, 1983-86	133	2,556	19.
9.		122	2,323	19.0
10.	Jim Spanarkel, 1976-79	114	2,012	17.
11.		84	1,417	16.
12.	Gene Banks, 1978-81	124	2,079	16.
13.	Christian Laettner, 1989-92 Elton Brand, 1998-99	148	2,460 972	16.
14.	Kyle Singler, 2008-11	148	2,392	16.7 16.7
16.	, ,	133	2,136	16.
17.	· · · · · · · · · · · · · · · · · · ·	105	1,647	15.
11.	Tate Armstrong, 1974-77	83	1,304	15.
	Luke Kennard, 2016-17	73	1,147	15.
20.	· · · · · · · · · · · · · · · · · · ·	143	2,155	15.
	num 50 games played	110	L,100	10
	LD GOALS MADE			-
Rk	Name, Years			F(
1. 2.	▲ Johnny Dawkins, 1983-86 [1]			1,026
3.	Mike Gminski, 1977-80 Christian Laettner, 1989-92			834
4.				828
	Gene Banks, 1978-81			82
6.	J.J. Redick, 2003-06			82!
7.	· · · · · · · · · · · · · · · · · · ·			814
8.	Danny Ferry, 1986-89			810
9.				770
	Grant Hill, 1991-94			74
1.				2,019
2.	J.J. Redick, 2003-06			1,90
3.	Kyle Singler, 2008-11 Mike Gminski, 1977-80			1,879
5.	Danny Ferry, 1986-89			1,69
	Dick Groat, 1950-52			1,669
7.	Art Heyman, 1961-63			1,580
8.	•			1,57
9.				1,558
10.				1,50
	LD GOAL PCT.			_
Rk	Name, Years Carlos Boozer, 2000-02 [3]	FG	FGA 070	Pc
1. 2.	Amile Jefferson, 2013-17 [4]	554 426	878	.63
3.		355	687 580	.620
4.	Alaa Abdelnaby, 1987-90 [12]	448	748	.599
5.	/	834	1,452	.57
٥.	Mason Plumlee, 2010-13	525	914	.574
7.	Shelden Williams, 2003-06	687	1,202	.572
	Jay Buckley, 1961-64	352	617	.57
ο.	Antonio Lang, 1991-94	367	644	.570
9.		310	545	.569
9. 10.	num 300 field goals made			
9. 10.	num 500 nela yoais made			
9. 10. Minir				
9. 10. Minir	OINT FIELD GOALS MADE			3F(
9. 10. Minin				3F (
9. 10. Minin 3-P Rk 1.	OINT FIELD GOALS MADE Name, Years A.J.J. Redick, 2003-06 [1]			45
9. 10. Minin 3-P Rk 1. 2.	OINT FIELD GOALS MADE Name, Years A.J.J. Redick, 2003-06 [1] Trajan Langdon, 1995-99 [4]			45 34
9. 10. Minin 3-P Rk 1. 2. 3.	OINT FIELD GOALS MADE Name, Years A.J.J. Redick, 2003-06 [1] Trajan Langdon, 1995-99 [4] Jason Williams, 2000-02 [9]			45 34 31
9. 10. Minin 3-P Rk 1. 2.	OINT FIELD GOALS MADE Name, Years A.J.J. Redick, 2003-06 [1] Trajan Langdon, 1995-99 [4]			45 34
9. 10. Minin 3-P Rk 1. 2. 3. 4.	OINT FIELD GOALS MADE Name, Years ▲ J.J. Redick, 2003-06 [I] Trajan Langdon, 1995-99 [4] Jason Williams, 2000-02 [9] Jon Scheyer, 2007-10 [12]			45° 34; 31; 29°
9. 10. Minin 3-P Rk 1. 2. 3. 4. 5.	OINT FIELD GOALS MADE Name, Years AJ.J. Redick, 2003-06 [1] Trajan Langdon, 1995-99 [4] Jason Williams, 2000-02 [9] Jon Scheyer, 2007-10 [12] Grayson Allen, 2015-18 [13]			45 34 31 29 29
9. 10. Minim 3-P Rk 1. 2. 3. 4. 5. 6.	OINT FIELD GOALS MADE Name, Years ▲ J.J. Redick, 2003-06 [1] Trajan Langdon, 1995-99 [4] Jason Williams, 2000-02 [9] Jon Scheyer, 2007-10 [12] Grayson Allen, 2015-18 [13] Kyle Singler, 2008-11 [1-17]			45 342 313 29 29 26
9. 10. Minim 3-P Rk 1. 2. 3. 4. 5. 6. 7.	OINT FIELD GOALS MADE Name, Years ▲ J.J. Redick, 2003-06 [1] Trajan Langdon, 1995-99 [4] Jason Williams, 2000-02 [9] Jon Scheyer, 2007-10 [12] Grayson Allen, 2015-18 [13] Kyle Singler, 2008-11 [1-17] Bobby Hurley, 1990-93 [1-20] Shane Battier, 1998-2001			45 ⁵ 34 ² 31 ² 29 ² 26 ² 26 ⁴ 26 ⁴

		1EDIA		
3-D	DINT FIELD GOAL ATTEMPTS			
S-P				3FG
1.				1,12
2.				80
	Jason Williams, 2000-02			79
4.	·			78
5.	Grayson Allen, 2015-18			76
	Kyle Singler, 2008-11			73
7.				65
8.	Quinn Cook, 2012-15			62
9.				59
10.	Andre Dawkins, 2010-12, 2014			56
3-P	OINT FIELD GOAL PCT.			
Rk	Name, Years	3FG	3FGA	Po
1.	Christian Laettner, 1989-92	79	163	.48
2.	Trajan Langdon, 1995-99 [8]	342	802	.42
3.	Matthew Hurt, 2019-21	98	233	.4
4.	Seth Curry, 2011-13 [14]	223	531	.42
5.	Shane Battier, 1998-01 [16]	246	592	.4
6.	Andre Dawkins, 2010-12, 2014	231	568	.40
7.	J.J. Redick, 2003-06	457	1,126	.40
8.	Bobby Hurley, 1990-93	264	652	.40
9.	Phil Henderson, 1987-90	128	320	.40
10.	Jeff Capel, 1994-97	220	553	.39
	Greg Paulus, 2006-09 num 75 three-point field goals made	210	527	.39
Rk 1.				F 71
2.	J.J. Redick, 2003-06			66
3.	Jon Scheyer, 2007-10			60
4.	Jim Spanarkel, 1976-79			56
5.	Art Heyman, 1961-63			55
	Shelden Williams, 2003-06			55
7.	Dick Groat, 1950-52			52
8.	· · · · · · · · · · · · · · · · · · ·			5
9. 10.				5
Rk	E THROW ATTEMPTS			
ΝN				49
1.	Name, Years			49 F1
1.	Name, Years			49 F1 88
1. 2.	Name, Years Christian Laettner, 1989-92			49 F1 88
1. 2. 3. 4.	Name, Years Christian Laettner, 1989-92 Art Heyman, 1961-63 Shelden Williams, 2003-06			F1 88 85 79
1. 2. 3.	Name, Years Christian Laettner, 1989-92 Art Heyman, 1961-63 Shelden Williams, 2003-06			49 F1 88 85 79
1. 2. 3. 4. 5.	Name, Years Christian Laettner, 1989-92 Art Heyman, 1961-63 Shelden Williams, 2003-06 J.J. Redick, 2003-06			49 F1 88 85 79 72
1. 2. 3. 4. 5.	Name, Years Christian Laettner, 1989-92 Art Heyman, 1961-63 Shelden Williams, 2003-06 J.J. Redick, 2003-06 Dick Groat, 1950-52 Jon Scheyer, 2007-10			49 F1 88 85 79 72 71
1. 2. 3. 4. 5. 6.	Name, Years Christian Laettner, 1989-92 Art Heyman, 1961-63 Shelden Williams, 2003-06 J.J. Redick, 2003-06 Dick Groat, 1950-52 Jon Scheyer, 2007-10			49 F1 88 85 79 72 71 70
1. 2. 3. 4. 5. 6. 7.	Name, Years Christian Laettner, 1989-92 Art Heyman, 1961-63 Shelden Williams, 2003-06 J.J. Redick, 2003-06 Dick Groat, 1950-52 Jon Scheyer, 2007-10 Jim Spanarkel, 1976-79			F1 88 85 79 72 71 70 70
1. 2. 3. 4. 5. 6. 7.	Name, Years Christian Laettner, 1989-92 Art Heyman, 1961-63 Shelden Williams, 2003-06 J.J. Redick, 2003-06 Dick Groat, 1950-52 Jon Scheyer, 2007-10 Jim Spanarkel, 1976-79 Ronnie Mayer, 1953-56			49 F1 88 85 79 72 71 70 70 65
1. 2. 3. 4. 5. 6. 7. 8. 9. 10.	Name, Years Christian Laettner, 1989-92 Art Heyman, 1961-63 Shelden Williams, 2003-06 J.J. Redick, 2003-06 Dick Groat, 1950-52 Jon Scheyer, 2007-10 Jim Spanarkel, 1976-79 Ronnie Mayer, 1953-56 Mike Gminski, 1977-80 Kyle Singler, 2008-11 E THROW PCT.	CT	FTA	499 FTT 88885 799 720 700 670 665 644
1. 2. 3. 4. 5. 6. 7. 8. 9. 10.	Name, Years Christian Laettner, 1989-92 Art Heyman, 1961-63 Shelden Williams, 2003-06 J.J. Redick, 2003-06 Dick Groat, 1950-52 Jon Scheyer, 2007-10 Jim Spanarkel, 1976-79 Ronnie Mayer, 1953-56 Mike Gminski, 1977-80 Kyle Singler, 2008-11 E THROW PCT. Name, Years	FT 662	FTA 726	49 FTI 888 85 79 72 71 70 70 67 65 64
1. 2. 3. 4. 5. 6. 7. 8. 9. 10.	Name, Years Christian Laettner, 1989-92 Art Heyman, 1961-63 Shelden Williams, 2003-06 J.J. Redick, 2003-06 Dick Groat, 1950-52 Jon Scheyer, 2007-10 Jim Spanarkel, 1976-79 Ronnie Mayer, 1953-56 Mike Gminski, 1977-80 Kyle Singler, 2008-11 E THROW PCT. Name, Years A.J.J. Redick, 2003-06 [1]	662	726	FT 888 85 79 72 71 70 70 67 65 64 PC 91
1. 2. 3. 4. 5. 6. 7. 8. 9. 10. FRE Rk 1. 2.	Name, Years Christian Laettner, 1989-92 Art Heyman, 1961-63 Shelden Williams, 2003-06 J.J. Redick, 2003-06 Dick Groat, 1950-52 Jon Scheyer, 2007-10 Jim Spanarkel, 1976-79 Ronnie Mayer, 1953-56 Mike Gminski, 1977-80 Kyle Singler, 2008-11 E THROW PCT. Name, Years A.J.J. Redick, 2003-06 [1] Luke Kennard, 2016-17 [7]	662 248	726 286	49 FTT 88 85 79 72 71 70 70 67 65 64
1. 2. 3. 4. 5. 6. 7. 8. 9. 10. FRE Rk 1. 2. 3.	Name, Years Christian Laettner, 1989-92 Art Heyman, 1961-63 Shelden Williams, 2003-06 J.J. Redick, 2003-06 Dick Groat, 1950-52 Jon Scheyer, 2007-10 Jim Spanarkel, 1976-79 Ronnie Mayer, 1953-56 Mike Gminski, 1977-80 Kyle Singler, 2008-11 E THROW PCT. Name, Years	662 248 386	726 286 448	FTT 888 855 79 72 71 70 70 67 65 644 Property 886 886 886 886
1. 2. 3. 4. 5. 6. 7. 8. 9. 10. FRE Rk 1. 2. 3. 4.	Name, Years Christian Laettner, 1989-92 Art Heyman, 1961-63 Shelden Williams, 2003-06 J.J. Redick, 2003-06 Dick Groat, 1950-52 Jon Scheyer, 2007-10 Jim Spanarkel, 1976-79 Ronnie Mayer, 1953-56 Mike Gminski, 1977-80 Kyle Singler, 2008-11 E THROW PCT. Name, Years A.J. Redick, 2003-06 [1] Luke Kennard, 2016-17 [7] Trajan Langdon, 1995-99 [8] Jon Scheyer, 2007-10 [9]	248 386 608	726 286 448 706	49 FTT 888 85 79 71 70 67 65 64 PC 91 86 86 86
1. 2. 3. 4. 5. 6. 7. 8. 9. 10. FRE Rk 1. 2. 3.	Name, Years Christian Laettner, 1989-92 Art Heyman, 1961-63 Shelden Williams, 2003-06 J.J. Redick, 2003-06 Dick Groat, 1950-52 Jon Scheyer, 2007-10 Jim Spanarkel, 1976-79 Ronnie Mayer, 1953-56 Mike Gminski, 1977-80 Kyle Singler, 2008-11 E THROW PCT. Name, Years	662 248 386	726 286 448	FT 888 85 79 72 71 70 70 67 65 64 PC 91

◆ - NCAA Record; ▲ - ACC Record [#] - ACC All-Time Career Ranking

7. Grayson Allen, 2015-18

9. Chris Redding, 1972-74 10. Jim Spanarkel, 1976-79 Minimum 200 free throws made

8. Seth Curry, 2011-13

493

293

343

564

.834

.825

.807

.806

355

425

700

Career Records

REB	OUNDS			
Rk	Name, Years	G	Reb	Avg
1.	Shelden Williams, 2003-06 [6]	139	1,262	9.1
2.	Mike Gminski, 1977-80 [7]	122	1,242	10.2
3.	Christian Laettner, 1989-92 [14]	148	1,149	7.8
4.	Mason Plumlee, 2010-13 [19]	141	1,085	7.7
5.	Randy Denton, 1969-71 [21]	84	1,067	12.7
6.	Mike Lewis, 1966-68	84	1,051	12.5
7.	Kyle Singler, 2008-11	148	1,015	6.9
8.	Danny Ferry, 1986-89	143	1,003	7.0
9.	Gene Banks, 1978-81	124	985	7.9
10.	Ronnie Mayer, 1953-56	105	954	9.0
11.	Amile Jefferson, 2013-17	150	944	6.3
12.	Bernie Janicki, 1952-54	83	923	11.1
13.	Shane Battier, 1998-2001	146	887	6.1
14.	Cherokee Parks, 1992-95	131	874	6.7
15.	Art Heyman, 1961-63	79	865	10.9
16.	Mark Alarie, 1983-86	133	833	6.3
17.	Carroll Youngkin, 1959-61	81	829	10.2
18.	Bob Fleischer, 1973-75	78	817	10.5
19.	Jeff Mullins, 1962-64	86	776	9.0
20.	Grant Hill, 1991-94	129	769	6.0
Active	e, Career: Wendell Moore Jr 220			

Active, Career: Weelen Woore Jr. - 220 Coach K Era, Career: Shelden Williams - 1,262 ACC Play, Career: Shelden Williams - 614 Postseason, Career: Shelden Williams - 254 ACC Tournament, Career: Carl Youmans & Mike Gminski - 118 NCAA Tournament, Career: Christian Laetther - 169

NCAA Tournament, Career: Christian Laettner - 169 Cameron Indoor Stadium, Career: Shelden Williams - 565

REBOUND AVERAGE

Rk	Name, Years	G	Reb	Avg
1.	Randy Denton, 1969-71 [7]	84	1,067	12.7
2.	Mike Lewis, 1966-68 [11]	84	1,051	12.5
3.	Bernie Janicki, 1952-54 [17]	83	923	11.1
4.	Art Heyman, 1961-63 [18]	79	865	10.9
5.	Bob Fleischer, 1973-75	78	817	10.5
6.	Carroll Youngkin, 1959-61	81	829	10.2
	Mike Gminski, 1977-80	122	1,242	10.2
8.	Doug Kistler, 1959-61	81	756	9.3
9.	Ronnie Mayer, 1953-56	105	954	9.1
	Shelden Williams, 2003-06	139	1,262	9.1
11.	Jeff Mullins, 1962-64	86	776	9.0
12.	Elton Brand, 1998-99	60	536	8.9
13.	Jay Buckley, 1962-64	85	714	8.4
14.	Alan Shaw, 1971-73	82	680	8.3
15.	Junior Morgan, 1954-56	79	643	8.1
	Jack Marin, 1964-66	86	695	8.1
17.	James Newcome, 1956-58	75	600	8.0
18.	Gene Banks, 1978-81	124	985	7.9
19.	Christian Laettner, 1989-92	148	1,149	7.8
20.	Mason Plumlee, 2010-13	141	1,085	7.7

minimum 50 games played

OFFENSIVE REBOUNDS

Rk	Name, Years	G	OReb	Avg
1.	Shelden Williams, 2003-06	139	447	3.2
2.	Christian Laettner, 1989-92	148	374	2.5
3.	Amile Jefferson, 2013-16	150	361	2.4
4.	Kyle Singler, 2008-2011	148	360	2.4
5.	Shane Battier, 1998-01	146	338	2.3
6.	Mason Plumlee, 2010-13	141	328	2.3
7.	Brian Zoubek, 2007-10	133	276	2.1
8.	Antonio Lang, 1991-94	135	273	2.0
9.	Robert Brickey, 1987-90	134	268	2.0
10.	Cherokee Parks, 1992-95	131	263	2.0

minimum 50 games played

ASSISTS

Rk	Name, Years	G	Ast	Avg
1.	◆Bobby Hurley, 1990-93 [1]	140	1,076	7.7
2.	Chris Duhon, 2001-04 [6]	144	819	5.7
3.	Tommy Amaker, 1984-87 [13]	138	708	5.1
4.	Jason Williams, 2000-02 [20]	108	644	6.0
5.	Quin Snyder, 1986-89	136	575	4.2
6.	Johnny Dawkins, 1983-86	133	555	4.2
7.	Quinn Cook, 2012-15	143	509	3.6
8.	Danny Ferry, 1986-89	143	506	3.5
9.	Steve Wojciechowski, 1995-98	128	505	3.9
10.	Greg Paulus, 2006-09	139	468	3.4
Active	e, Career: Wendell Moore Jr 112			
Coacl	h K Era, Career: Bobby Hurley - 1,076			

Active, Career: Wendeil Moore Jr. - 112
Coach K Era, Career: Bobby Hurley - 1,076
ACC Play, Career: Bobby Hurley - 456
Postseason, Career: Bobby Hurley - 203
ACC Tournament, Career: Jason Williams - 60
NCCA Tournament, Career: Bobby Hurley - 145
Cameron Indoor Stadium, Career: Bobby Hurley - 481

ASSISTS PER GAME

Rk	Name, Years	G	Ast	Avg
1.	Bobby Hurley, 1990-93 [3]	140	1,076	7.7
2.	Jason Williams, 2000-02 [17]	108	644	6.0
3.	Tre Jones, 2019-20 [20]	65	377	5.8
4.	Chris Duhon, 2001-04 [22]	144	819	5.7
5.	Tommy Amaker, 1984-87	138	708	5.1
6.	Dick DeVenzio, 1969-71	81	388	4.8
7.	Johnny Dawkins, 1983-86	133	555	4.2
	Quin Snyder, 1986-89	136	575	4.2
9.	Bob Bender, 1978-80	83	332	4.0
10.	Steve Wojciechowski, 1995-98	128	505	3.9
minin	num 50 games played			

BLOCKED SHOTS

Rk	Name, Years	G	Blk	Avg
1.	Shelden Williams, 2003-06 [5]	139	422	3.0
2.	Mike Gminski, 1977-80 [6]	122	345	2.8
3.	Shane Battier, 1998-2001 [t-14]	146	254	1.7
4.	Cherokee Parks, 1992-95 [t-22]	131	230	1.8
5.	Mason Plumlee, 2010-13	141	199	1.4
6.	Christian Laettner, 1989-92	148	145	1.0
7.	Amile Jefferson, 2013-17	150	138	0.9
8.	Grant Hill, 1991-94	129	133	1.0
9.	Shavlik Randolph, 2003-05	92	129	1.4
10.	Josh McRoberts, 2005-07	69	128	1.9
Active	e, Career: Mark Williams - 32			

Coach K Fra, Career: Shelden Williams - 422 ACC Play, Career: Shelden Williams - 199 Postseason, Career: Shane Battier - 56 ACC Tournament, Career: Shane Battier - 42 Cameron Indoor Stadium, Career: Shelden Williams - 215

BLOCKED SHOTS PER GAME

Rk	Name, Years	G	Blk	Avg
1.	Shelden Williams, 2003-06 [6]	139	422	3.04
2.	Mike Gminski, 1977-80 [8]	122	345	2.83
3.	Elton Brand, 1988-99	60	113	1.88
4.	Josh McRoberts, 2005-07	69	128	1.86
5.	Cherokee Parks, 1992-95	131	230	1.76
6.	Shane Battier, 1998-2001	146	254	1.74
7.	Mason Plumlee, 2010-13	141	199	1.41
8.	Shavlik Randolph, 2003-05	92	129	1.40
9.	Marques Bolden, 2017-19	88	93	1.06
10.	Grant Hill, 1991-94	129	133	1.03
minin	num 50 games played			

STEALS

Name, Years	G	St	Avg
Chris Duhon, 2001-04 [4]	144	301	2.1
Shane Battier, 1998-2001 [7]	146	266	1.8
Tommy Amaker, 1984-87 [8]	138	259	1.9
Jim Spanarkel, 1976-79 [9]	114	253	2.2
Christian Laettner, 1989-92 [12]	148	243	1.6
Jason Williams, 2000-02 [16]	108	235	2.2
Grant Hill, 1991-94	129	218	1.7
Jon Scheyer, 2007-10	144	208	1.4
Steve Wojciechowski, 1995-98	128	203	1.6
Bobby Hurley, 1990-93	140	202	1.4
	Shane Battier, 1998-2001 [7] Tommy Amaker, 1984-87 [8] Jim Spanarkel, 1976-79 [9] Christian Laettner, 1989-92 [12] Jason Williams, 2000-02 [16] Grant Hill, 1991-94 Jon Scheyer, 2007-10 Steve Wojciechowski, 1995-98	Chris Duhon, 2001-04 [4] 144 Shane Battier, 1998-2001 [7] 146 Tommy Amaker, 1984-87 [8] 138 Jim Spanarkel, 1976-79 [9] 114 Christian Laettner, 1989-92 [12] 148 Jason Williams, 2000-02 [16] 108 Grant Hill, 1991-94 129 Jon Scheyer, 2007-10 144 Steve Wojciechowski, 1995-98 128	Chris Duhon, 2001-04 [4] 144 301 Shane Battier, 1998-2001 [7] 146 266 Tommy Amaker, 1984-87 [8] 138 259 Jim Spanarkel, 1976-79 [9] 114 253 Christian Laettner, 1989-92 [12] 148 243 Jason Williams, 2000-02 [16] 108 235 Grant Hill, 1991-94 129 218 Jon Scheyer, 2007-10 144 208 Steve Wojciechowski, 1995-98 128 203

Active, Career: Wendell Moore Jr. - 51
Coach K Era, Career: Chris Duhon - 301
ACC Play, Career: Shane Battler - 117
Postseason, Career: Christian Laettner - 63
ACC Tournament, Career: Christian Laettner - 31
NCAA Tournament, Career: Grant Hill - 39
Cameron Indoor Stadium, Career: Chris Duhon - 136

STEALS PER GAME

R	k Name, Years	G	St	Avg
_ 1	. Jim Spanarkel, 1976-79 [14]	114	253	2.22
2	. Jason Williams, 2000-02 [15]	108	235	2.18
3	. Chris Duhon, 2001-04 [17]	144	301	2.09
4	. Tommy Amaker, 1984-87	138	259	1.88
5	. Tre Jones, 2019-20	65	119	1.83
6	. Shane Battier, 1998-2001	146	266	1.82
7	7. Grant Hill, 1991-94	129	218	1.69
8	. Christian Laettner, 1989-92	148	243	1.64
9	. Mike Dunleavy, 2000-02	104	166	1.60
10	. Steve Wojciechowski, 1995-98	128	203	1.59
mir	imum 50 games played			

ASSIST-TO-TURNOVER RATIO

Rk	Name, Years	Α	TO	A:TO
1.	Tre Jones, 2019-20 [5]	377	131	2.88
2.	Quinn Cook, 2012-15 [12]	509	202	2.52
3.	Steve Wojciechowski, 1995-98 [t-13]	505	202	2.50
4.	Chris Duhon, 2001-04 [19]	819	355	2.31
5.	Tommy Amaker, 1984-87	708	336	2.11
6.	Jon Scheyer, 2007-10	440	211	2.09
7.	Bobby Hurley, 1990-93	1,076	534	2.02
8.	Bob Bender, 1978-80	332	169	1.96
9.	Quin Snyder, 1986-89	575	316	1.82
10.	Grayson Allen, 2015-18	432	240	1.80
	50 1 1 100 11			

minimum 50 games played and 3.0 assist per game

TURNOVERS

Rk	Name, Years	TO
1.	Bobby Hurley, 1990-93	534
2.	Jason Williams, 2000-02	424
3.	Johnny Dawkins, 1983-86	414
4.	Gene Banks, 1978-81	399
5.	Christian Laettner, 1989-92	398
6.	Danny Ferry, 1986-89	396
7.	Chris Duhon, 2001-04	355
8.	Tommy Amaker, 1984-87	336
9.	Jeff Capel, 1994-97	328
10.	David Henderson, 1983-86	327

◆ - NCAA Record; ▲ - ACC Record [#] - ACC All-Time Career Ranking

Career Records

	Name, Years	PF
1.		432
2.	Christian Laettner, 1989-92	425
3.	Lance Thomas, 2007-10	397
4.	Danny Ferry, 1986-89	394
5.	Mark Alarie, 1983-86	387
	Kyle Singler, 2008-11	387
	Kenny Dennard, 1978-81	383
8.	Jay Bilas, 1983-86	379
9.	Daniel Ewing, 2002-05	365
10.	Tyler Thornton, 2011-14	349
	ES DISQUALIFIED (FOULS) Name, Years	D.C.
Rk 1.	Willie Hodge, 1973-76	DC 25
1.	Kenny Dennard, 1978-81	25
3	Dick Groat, 1950-52	24
	Ronnie Mayer, 1953-56	22
	Junior Morgan, 1954-56	20
	Kevin Billerman, 1973-75	19
	Dan Meager, 1983-85	19
8.	•	17
	Tyler Thornton, 2011-14	17
10.	•	16
	MES PLAYED	
	Name, Years	GF
1.	Amile Jefferson, 2013-17	150
2.	Christian Laettner, 1989-92	148
	Kyle Singler, 2008-11	148
	Greg Koubek, 1988-91	147
	Shane Battier, 1998-2001	146
6.	Chris Duhon, 2001-04	144
8.	Jon Scheyer, 2007-10	144
0.	Danny Ferry, 1986-89 Nolan Smith, 2008-11	143 143
	Quinn Cook, 2012-15	143
	Matt Jones, 2014-17	143
ากเ	ISECUTIVE GAMES DI AVED	
CON Rk	ISECUTIVE GAMES PLAYED Name, Years	GP
	Name, Years	
Rk	Name, Years Kyle Singler, 2008-11	148
Rk 1.	Name, Years Kyle Singler, 2008-11	148 144
Rk 1.	Name, Years Kyle Singler, 2008-11 Chris Duhon, 2001-04	148 144 144
Rk 1. 2.	Name, Years Kyle Singler, 2008-11 Chris Duhon, 2001-04 Jon Scheyer, 2007-10	148 144 144 139
Rk 1. 2.	Name, Years Kyle Singler, 2008-11 Chris Duhon, 2001-04 Jon Scheyer, 2007-10 J.J. Redick, 2003-06 Shelden Williams, 2003-06 Tommy Amaker, 1984-87	148 144 144 139 139
Rk 1. 2. 4.	Name, Years Kyle Singler, 2008-11 Chris Duhon, 2001-04 Jon Scheyer, 2007-10 J.J. Redick, 2003-06 Shelden Williams, 2003-06 Tommy Amaker, 1984-87 Daniel Ewing, 2002-05	148 144 144 139 139 138
Rk 1. 2. 4. 6.	Name, Years Kyle Singler, 2008-11 Chris Duhon, 2001-04 Jon Scheyer, 2007-10 J.J. Redick, 2003-06 Shelden Williams, 2003-06 Tommy Amaker, 1984-87 Daniel Ewing, 2002-05 Mason Plumlee, 2010-13	148 144 144 139 139 138 138
Rk 1. 2. 4.	Name, Years Kyle Singler, 2008-11 Chris Duhon, 2001-04 Jon Scheyer, 2007-10 J.J. Redick, 2003-06 Shelden Williams, 2003-06 Tommy Amaker, 1984-87 Daniel Ewing, 2002-05 Mason Plumlee, 2010-13 Mark Alarie, 1983-86	148 144 144 139 139 138 138 138
Rk 1. 2. 4. 6.	Name, Years Kyle Singler, 2008-11 Chris Duhon, 2001-04 Jon Scheyer, 2007-10 J.J. Redick, 2003-06 Shelden Williams, 2003-06 Tommy Amaker, 1984-87 Daniel Ewing, 2002-05 Mason Plumlee, 2010-13 Mark Alarie, 1983-86 Johnny Dawkins, 1983-86	148 144 144 139 139 138 138 133 133
Rk 1. 2. 4. 6. 8. 9.	Name, Years Kyle Singler, 2008-11 Chris Duhon, 2001-04 Jon Scheyer, 2007-10 J.J. Redick, 2003-06 Shelden Williams, 2003-06 Tommy Amaker, 1984-87 Daniel Ewing, 2002-05 Mason Plumlee, 2010-13 Mark Alarie, 1983-86 Johnny Dawkins, 1983-86 Thomas Hill, 1990-93	148 144 144 139 139 138 138 133 133
Rk 1. 2. 4. 6. 8. 9.	Name, Years Kyle Singler, 2008-11 Chris Duhon, 2001-04 Jon Scheyer, 2007-10 J.J. Redick, 2003-06 Shelden Williams, 2003-06 Tommy Amaker, 1984-87 Daniel Ewing, 2002-05 Mason Plumlee, 2010-13 Mark Alarie, 1983-86 Johnny Dawkins, 1983-86 Thomas Hill, 1990-93	148 144 144 139 138 138 135 133 133
8. 9. GAN	Name, Years Kyle Singler, 2008-11 Chris Duhon, 2001-04 Jon Scheyer, 2007-10 J.J. Redick, 2003-06 Shelden Williams, 2003-06 Tommy Amaker, 1984-87 Daniel Ewing, 2002-05 Mason Plumlee, 2010-13 Mark Alarie, 1983-86 Johnny Dawkins, 1983-86 Thomas Hill, 1990-93 MES STARTED Name, Years	148 144 139 139 138 138 135 133 133
8. 9. GAN Rk 1.	Name, Years Kyle Singler, 2008-11 Chris Duhon, 2001-04 Jon Scheyer, 2007-10 J.J. Redick, 2003-06 Shelden Williams, 2003-06 Tommy Amaker, 1984-87 Daniel Ewing, 2002-05 Mason Plumlee, 2010-13 Mark Alarie, 1983-86 Johnny Dawkins, 1983-86 Thomas Hill, 1990-93 MES STARTED Name, Years Kyle Singler, 2008-11	148 144 139 139 138 138 135 133 133 133
8. 9. GAN Rk 1. 2.	Name, Years Kyle Singler, 2008-11 Chris Duhon, 2001-04 Jon Scheyer, 2007-10 J.J. Redick, 2003-06 Shelden Williams, 2003-06 Tommy Amaker, 1984-87 Daniel Ewing, 2002-05 Mason Plumlee, 2010-13 Mark Alarie, 1983-86 Johnny Dawkins, 1983-86 Thomas Hill, 1990-93 MES STARTED Name, Years Kyle Singler, 2008-11 Bobby Hurley, 1990-93	148 144 144 139 139 138 138 135 133 133 133 133 133
Rk 1. 2. 4. 6. 8. 9. GAN Rk 1. 2. 3.	Name, Years Kyle Singler, 2008-11 Chris Duhon, 2001-04 Jon Scheyer, 2007-10 J.J. Redick, 2003-06 Shelden Williams, 2003-06 Tommy Amaker, 1984-87 Daniel Ewing, 2002-05 Mason Plumlee, 2010-13 Mark Alarie, 1983-86 Johnny Dawkins, 1983-86 Thomas Hill, 1990-93 MES STARTED Name, Years Kyle Singler, 2008-11	148 144 144 139 139 138 138 138 135 133 133 133 133 133 133
Rk 1. 2. 4. 6. 8. 9. GAN Rk 1. 2. 3.	Name, Years Kyle Singler, 2008-11 Chris Duhon, 2001-04 Jon Scheyer, 2007-10 J.J. Redick, 2003-06 Shelden Williams, 2003-06 Tommy Amaker, 1984-87 Daniel Ewing, 2002-05 Mason Plumlee, 2010-13 Mark Alarie, 1983-86 Johnny Dawkins, 1983-86 Thomas Hill, 1990-93 MES STARTED Name, Years Kyle Singler, 2008-11 Bobby Hurley, 1990-93 Tommy Amaker, 1984-87 J.J. Redick, 2003-06	148 144 144 139 138 138 138 135 133 133 133 133 133 133 133 133
Rk 1. 2. 4. 6. 8. 9. GAN Rk 1. 2. 3. 4.	Name, Years Kyle Singler, 2008-11 Chris Duhon, 2001-04 Jon Scheyer, 2007-10 J.J. Redick, 2003-06 Shelden Williams, 2003-06 Tommy Amaker, 1984-87 Daniel Ewing, 2002-05 Mason Plumlee, 2010-13 Mark Alarie, 1983-86 Johnny Dawkins, 1983-86 Thomas Hill, 1990-93 AES STARTED Name, Years Kyle Singler, 2008-11 Bobby Hurley, 1990-93 Tommy Amaker, 1984-87	148 144 144 139 139 138 138 135 133 133 133 133 133 133 133 133 133
Rk 1. 2. 4. 6. 8. 9. GAN Rk 1. 2. 3. 4.	Name, Years Kyle Singler, 2008-11 Chris Duhon, 2001-04 Jon Scheyer, 2007-10 J.J. Redick, 2003-06 Shelden Williams, 2003-06 Tommy Amaker, 1984-87 Daniel Ewing, 2002-05 Mason Plumlee, 2010-13 Mark Alarie, 1983-86 Johnny Dawkins, 1983-86 Thomas Hill, 1990-93 MES STARTED Name, Years Kyle Singler, 2008-11 Bobby Hurley, 1990-93 Tommy Amaker, 1984-87 J.J. Redick, 2003-06 Mark Alarie, 1983-86 Johnny Dawkins, 1983-86	148 144 139 139 138 138 138 135 137 137 139 138 139 139 139 138
Rk 1. 2. 4. 6. 8. 9. GAN Rk 1. 2. 3. 4. 5.	Name, Years Kyle Singler, 2008-11 Chris Duhon, 2001-04 Jon Scheyer, 2007-10 J.J. Redick, 2003-06 Shelden Williams, 2003-06 Tommy Amaker, 1984-87 Daniel Ewing, 2002-05 Mason Plumlee, 2010-13 Mark Alarie, 1983-86 Johnny Dawkins, 1983-86 Thomas Hill, 1990-93 MES STARTED Name, Years Kyle Singler, 2008-11 Bobby Hurley, 1990-93 Tommy Amaker, 1984-87 J.J. Redick, 2003-06 Mark Alarie, 1983-86 Johnny Dawkins, 1983-86 Johnny Dawkins, 1983-86 Trajan Langdon, 1995-99	148 144 144 139 139 138 138 138 138 139 65 147 139 138 138 134 137 139 139 139 139 139 139 139 139 139 139
Rk 1. 2. 4. 6. 8. 9. GAN Rk 1. 2. 3. 4. 5. 7.	Name, Years Kyle Singler, 2008-11 Chris Duhon, 2001-04 Jon Scheyer, 2007-10 J.J. Redick, 2003-06 Shelden Williams, 2003-06 Tommy Amaker, 1984-87 Daniel Ewing, 2002-05 Mason Plumlee, 2010-13 Mark Alarie, 1983-86 Johnny Dawkins, 1983-86 Thomas Hill, 1990-93 MES STARTED Name, Years Kyle Singler, 2008-11 Bobby Hurley, 1990-93 Tommy Amaker, 1984-87 J.J. Redick, 2003-06 Mark Alarie, 1983-86 Johnny Dawkins, 1983-86 Johnny Dawkins, 1983-86 Trajan Langdon, 1995-99	148 144 144 139 138 138 138 133 133 133 133 133 133 135 136 137 137 138 138 139 139 139 139 139 139 139 139 139 139
Rk 1. 2. 4. 6. 8. 9. GAN Rk 1. 2. 3. 4. 5. 7.	Name, Years Kyle Singler, 2008-11 Chris Duhon, 2001-04 Jon Scheyer, 2007-10 J.J. Redick, 2003-06 Shelden Williams, 2003-06 Tommy Amaker, 1984-87 Daniel Ewing, 2002-05 Mason Plumlee, 2010-13 Mark Alarie, 1983-86 Johnny Dawkins, 1983-86 Thomas Hill, 1990-93 MES STARTED Name, Years Kyle Singler, 2008-11 Bobby Hurley, 1990-93 Tommy Amaker, 1984-87 J.J. Redick, 2003-06 Mark Alarie, 1983-86 Johnny Dawkins, 1983-86 Trajan Langdon, 1995-99 Christian Laettner, 1989-92	148 144 144 139 138 138 138 133 133 133 133 133 133 134 135 136 137 137 138 138 139 139 139 139 139 139 139 139 139 139
Rk 1. 2. 4. 6. 8. 9. GAN Rk 1. 2. 3. 4. 5. 7. 8. 10.	Name, Years Kyle Singler, 2008-11 Chris Duhon, 2001-04 Jon Scheyer, 2007-10 J.J. Redick, 2003-06 Shelden Williams, 2003-06 Tommy Amaker, 1984-87 Daniel Ewing, 2002-05 Mason Plumlee, 2010-13 Mark Alarie, 1983-86 Johnny Dawkins, 1983-86 Thomas Hill, 1990-93 AES STARTED Name, Years Kyle Singler, 2008-11 Bobby Hurley, 1990-93 Tommy Amaker, 1984-87 J.J. Redick, 2003-06 Mark Alarie, 1983-86 Johnny Dawkins, 1983-86 Trajan Langdon, 1995-99 Christian Laettner, 1989-92 Shelden Williams, 2003-06	148 144 144 139 138 138 138 133 133 133 133 133 133 134 135 136 137 137 138 138 139 139 139 139 139 139 139 139 139 139
Rk 1. 2. 3. 4. 5. 7. 8. 10. CON Rk	Name, Years Kyle Singler, 2008-11 Chris Duhon, 2001-04 Jon Scheyer, 2007-10 J.J. Redick, 2003-06 Shelden Williams, 2003-06 Tommy Amaker, 1984-87 Daniel Ewing, 2002-05 Mason Plumlee, 2010-13 Mark Alarie, 1983-86 Johnny Dawkins, 1983-86 Thomas Hill, 1990-93 MES STARTED Name, Years Kyle Singler, 2008-11 Bobby Hurley, 1990-93 Tommy Amaker, 1984-87 J.J. Redick, 2003-06 Mark Alarie, 1983-86 Trajan Langdon, 1995-99 Christian Laettner, 1989-92 Shelden Williams, 2003-06 Danny Ferry, 1986-89 ISECUTIVE GAMES STARTED Name, Years	148 144 139 139 138 138 138 135 133 133 133 133 133 129 128 128 124
Rk 1. 2. 4. 6. 8. 9. Final Properties of the control of the contro	Name, Years Kyle Singler, 2008-11 Chris Duhon, 2001-04 Jon Scheyer, 2007-10 J.J. Redick, 2003-06 Shelden Williams, 2003-06 Tommy Amaker, 1984-87 Daniel Ewing, 2002-05 Mason Plumlee, 2010-13 Mark Alarie, 1983-86 Johnny Dawkins, 1983-86 Thomas Hill, 1990-93 MES STARTED Name, Years Kyle Singler, 2008-11 Bobby Hurley, 1990-93 Tommy Amaker, 1984-87 J.J. Redick, 2003-06 Mark Alarie, 1983-86 Johnny Dawkins, 1983-86 Trajan Langdon, 1995-99 Christian Laettner, 1989-92 Shelden Williams, 2003-06 Danny Ferry, 1986-89 ISECUTIVE GAMES STARTED Name, Years Tommy Amaker, 1984-87	GP 148 144 144 133 139 138 138 135 1333 133 133 133 129 128 128 128 124 GS 138
Rk 1. 2. 4. 6. 8. 9. GAN Rk 1. 2. 3. 4. 5. 7. 8. 10. CON Rk	Name, Years Kyle Singler, 2008-11 Chris Duhon, 2001-04 Jon Scheyer, 2007-10 J.J. Redick, 2003-06 Shelden Williams, 2003-06 Tommy Amaker, 1984-87 Daniel Ewing, 2002-05 Mason Plumlee, 2010-13 Mark Alarie, 1983-86 Johnny Dawkins, 1983-86 Thomas Hill, 1990-93 MES STARTED Name, Years Kyle Singler, 2008-11 Bobby Hurley, 1990-93 Tommy Amaker, 1984-87 J.J. Redick, 2003-06 Mark Alarie, 1983-86 Trajan Langdon, 1995-99 Christian Laettner, 1989-92 Shelden Williams, 2003-06 Danny Ferry, 1986-89 ISECUTIVE GAMES STARTED Name, Years	14 14 14 15 15 15 16 17 17 18 18 18 18 18 18 18 18 18 18 18 18 18

MIN	UTES PLAYED	
Rk	Name, Years	Min
1.	▲ Kyle Singler, 2008-11 [1]	4,887
2.	Chris Duhon, 2001-04 [2]	4,813
3.	Bobby Hurley, 1990-93 [3]	4,802
4.	Jon Scheyer, 2007-10 [4]	4,759
5.	Johnny Dawkins, 1983-86 [5]	4,749
6.	J.J. Redick, 2003-06 [6]	4,732
7.	Tommy Amaker, 1984-87 [8]	4,666
8.	Shane Battier, 1998-2001 [24]	4,337
9.	Danny Ferry, 1986-89	4,307
10.	Gene Banks, 1978-81	4,285
MOS	ST OVERALL VICTORIES	
Rk	Name, Years	W
1.	▲ Shane Battier, 1998-01 [1]	131
2.	Kyle Singler, 2008-11 [2]	125
_ 3.	Amile Jefferson, 2013-17 [3]	124
3.	Chris Duhon, 2001-04 ft-41	123

Rk	Name, Years	W
1.	▲ Shane Battier, 1998-01 [1]	131
2.	Kyle Singler, 2008-11 [2]	125
3.	Amile Jefferson, 2013-17 [3]	124
3.	Chris Duhon, 2001-04 [t-4]	123
4.	Christian Laettner, 1989-92 [6]	122
5.	Nolan Smith, 2008-11 [t-7]	121
6.	Mason Plumlee, 2010-13 [10]	118
7.	Danny Ferry, 1986-89 [t-11]	117
	Nate James, 1997-01 [t-11]	117
	Andre Dawkins, 2010-12, 2014 [t-11]	117
	Quinn Cook, 2012-15 [t-11]	117
Victo	ries count if player saw action in game	
MAG	T ACC VICTORIEC	

MOS	ST ACC VICTORIES	
Rk	Name, Years	W
1.	▲ Shane Battier, 1998-01 [1]	70
2.	Chris Carrawell, 1997-00 [2]	66
3.	Chris Duhon, 2001-04 [4]	62
4.	Nate James, 1997-01 [t-5]	61
	Andre Dawkins, 2010-12, 2014 [t-5]	61
6.	J.J. Redick, 2003-06 [t-7]	60
	Shelden Williams, 2003-06 [t-7]	60
	Kyle Singler, 2008-11 [t-7]	60
	Mason Plumlee, 2010-13 <i>t-7</i>]	60
10.	Nick Horvath, 2000-04 [t-11]	59
	Daniel Ewing, 2002-05 [t-11]	59
	Amile Jefferson, 2013-17 [t-11]	59
Victo	ries count if player saw action in game; includes ACC Tournament game	S

HIGHEST WINNING PCT. (MINIMUM 100 GAMES PLAYED)

Rk	Name, Years	GP	W	L	Pct
1.	Shane Battier, 1998-01	146	131	15	.897
2.	Casey Sanders, 2000-03	124	111	13	.895
3.	Mike Dunleavy, 2000-02	104	92	12	.885
4.	Ryan Kelly, 2010-13	126	111	15	.881
5.	Jason Williams, 2000-02	108	95	13	.880
6.	Carlos Boozer, 2000-02	101	88	13	.871
7.	Nate James, 1997-01	135	117	18	.867
8.	Nick Horvath, 2000-04	133	115	18	.865
9.	Chris Duhon, 2001-04	144	123	21	.854
10.	Chris Carrawell, 1997-00	136	116	20	.853

HIGHEST WINNING PCT. (MINIMUM 50 GAMES PLAYED)

Rk	Name, Years	GP	W	L	Pct
1.	J.D. Simpson, 1998-01	80	78	2	.975
2.	Andre Buckner, 2000-03	84	80	4	.952
3.	Chris Burgess, 1998-99	75	69	6	.920
4.	William Avery, 1998-99	74	68	6	.919
5.	Elton Brand, 1998-99	60	55	5	.917
6.	Shane Battier, 1998-01	146	131	15	.897
7.	Clay Buckley, 1988-91	86	77	9	.8953
8.	Casey Sanders, 2000-03	124	111	13	.8952
9.	Mike Dunleavy, 2000-02	104	92	12	.885
	Patrick Johnson, 2003-06	52	46	6	.885

HIGHEST WINNING PCT. (MINIMUM 100 GAMES STARTED) Rk Name, Years

THORIZOT WITHTHOU TO I. (MINIMOM TOO OXMES STARTED)					
Rk	Name, Years	GS	W	L	Pct
1.	Shane Battier, 1998-01	120	108	12	.900
2.	Jason Williams, 2000-02	108	95	13	.880
3.	Chris Duhon, 2001-04	113	96	17	.850
4.	Shelden Williams, 2003-06	128	108	20	.8437
5.	Kyle Singler, 2008-11	147	124	23	.8435
6.	Mason Plumlee, 2010-13	100	84	16	.840
7.	J.J. Redick, 2003-06	134	111	23	.828
8.	Grant Hill, 1991-94	115	95	20	.826
9.	Amile Jefferson, 2013-17	103	85	18	.825
10.	Christian Laettner, 1989-92	128	105	23	.8203

HIGHEST WINNING PCT. (MINIMUM 50 GAMES STARTED)						
Rk	Name, Years	GS	W	L	Pct	
1.	Elton Brand, 1998-99	55	50	5	.909	
2.	Shane Battier, 1998-01	120	108	12	.900	
3.	Mike Dunleavy, 2000-02	76	68	8	.895	
4.	Carlos Boozer, 2000-02	93	82	11	.882	
5.	Jason Williams, 2000-02	108	95	13	.880	
6.	Sean Dockery, 2003-06	56	49	7	.875	
7.	Chris Carrawell, 1997-00	95	83	12	.874	
8.	Ryan Kelly, 2010-13	69	60	9	.870	
9.	Nolan Smith, 2008-11	97	84	13	.866	
10.	Nate James, 1997-01	63	54	9	.857	

TRIPLE-DOUBLES

Rk	Name, Years	No
1.	Art Heyman (Sr.), 1963	1
vs. Virginia, 2/28/1963 (21 points, 18 rebounds, 10 assists)		
	Gene Banks (Fr.), 1978	1
	vs. Lehigh, 1/9/1978 (13 points, 12 rebounds, 11 assists)	
	Shelden Williams (Sr.), 2006	1
	vs. Maryland, 1/11/2006 (19 points, 11 rebounds, 10 blocked shots)	
	RJ Barrett (Fr.), 2019	1
	vs. NC State, 2/16/2019 (23 points, 11 rebounds, 10 assists)	

DOUBLE-DOUBLES

DOUBLE DOUBLES			
Rk	Name, Years	No	
1.	Mike Gminski, 1977-80 [6]	63	
2.	Shelden Williams, 2003-06 [9]	59	
3.	Randy Denton, 1969-71 [10]	58	
4.	Mike Lewis, 1966-68 [14]	52	
5.	Art Heyman, 1961-63	46	
6.	Christian Laettner, 1989-92	42	
7.	Bob Fleischer, 1973-75	40	
8.	Carroll Youngkin, 1959-61	38	
9.	Gene Banks, 1978-81	37	
10.	Mason Plumlee, 2010-13	36	

CONSECUTIVE DOUBLE-DOUBLES

Rk	Name, Years	No
1.	Mike Lewis, 3/13/1967-2/20/1968 [2]	21
2.	Bob Fleischer, 2/13/1974-12/28/1974	13
3.	Art Heyman, 3/3/1961-12/16/1961	9
4.	Randy Denton, 1/11/1969-2/12/1969	8
5.	Marvin Bagley III, 11/23/2017-12/9/2017	7
6.	Mike Gminski, 3/1/1978-3/19/1978	6
	Mike Gminski, 1/23/1980-2/10/1980	6
	Shelden Williams, 2/19/2006-3/10/2006	6
	Jabari Parker, 2/18/2014-3/8/2014	6
10.	7x, last by Shelden Williams, 1/22/2005-2/5/2005	5

CONSECUTIVE FIELD GOALS MADE

	Rk	Name, Years	No	
	1.	▲ Alaa Abdelnaby (Jr.), 1988-89	20	
	2.	Javin DeLaurier (Jr.), 2018-19	19	
		Zion Williamson (Fr.), 2018-19	19	
	4.	Ryan Kelly (So.), 2010-11	18	

CONSECUTIVE FREE THROWS MADE

Rk	Name, Years	No
1.	J.J. Redick (So.), 2003-04	54
2.	J.J. Redick (Fr.), 2002-03	43
3.	Jon Scheyer (Fr.), 2007-10	40
4.	Christian Laettner (Sr.), 1991-92	35
5.	Grayson Allen (So.), 2015-16	31
6.	Trajan Langdon (Jr.), 1997-98	29
7.	Shane Battier (Sr.), 2000-01	27

DOUBLE-FIGURE SCORING GAMES

Rk	Name, Years	No
1.	Johnny Dawkins, 1983-86 [2]	129
	Kyle Singler, 2008-11 [2]	129
3.	J.J. Redick, 2003-06	122
4.	Mark Alarie, 1983-86	118
	Christian Laettner, 1989-92	118
6.	Jon Scheyer, 2007-10	114
7.	Mike Gminski, 1977-80	111
	Grant Hill, 1991-94	111
9.	Trajan Langdon, 1995-99	108
10.	Gene Banks, 1978-81	107

◆ - NCAA Record; ▲ - ACC Record [#] - ACC All-Time Career Ranking

	Name, Years	No
Rk 1.	,	86
2.		74
_	Danny Ferry, 12/3/1989-4/1/1989	68
	Johnny Dawkins, 2/26/1983-1/14/1985	51
	Christian Laettner, 2/16/1991-3/28/1992	46
6.		40
	Mike Gminski, 1/9/1978-2/3/1979	39
8.		38
	J.J. Redick, 3/20/2005-3/23/2006	38
	RJ Barrett, 11/6/2018-3/31/2019	38
MO:	ST 20-20 GAMES (POINTS-REBOUNDS)	
	Name, Years	No
	Randy Denton, 1969-71	6
	Mike Lewis, 1966-68	4
	Art Heyman, 1961-63	3
	Carroll Youngkin, 1959-61	1
	Elton Brand, 1998-99	1
	Jahlil Okafor, 2015	1
	Marvin Bagley III, 2018	
MU	ST 20-POINT GAMES	
	Name, Years	No
1.	J.J. Redick, 2003-06 [2]	70
2.		64
3.	Art Heyman, 1961-63 [6]	63
4.	Johnny Dawkins, 1983-86 [7]	60
5.	Jeff Mullins, 1962-64 [8]	56
6.	Dick Groat, 1950-52	54
7.	Bob Verga, 1965-67 [11]	50
8.	Jim Spanarkel, 1976-79	49
	Christian Laettner, 1989-92	49
Rk	ISECUTIVE 20-POINT GAMES Name, Years	
Rk 1.	Name, Years Dick Groat, 1/29/1951-12/3/1951	18
Rk 1. 2.	Name, Years Dick Groat, 1/29/1951-12/3/1951 Art Heyman, 2/16/1961-1/3/1962* [t-6]	18 17
Rk 1. 2.	Name, Years Dick Groat, 1/29/1951-12/3/1951 Art Heyman, 2/16/1961-1/3/1962* [t-6] J.J. Redick, 12/31/2005-2/22/2006 [t-8]	18 17 16
1. 2. 3.	Name, Years Dick Groat, 1/29/1951-12/3/1951 Art Heyman, 2/16/1961-1/3/1962* [t-6]	18 17 16
1. 2. 3.	Name, Years Dick Groat, 1/29/1951-12/3/1951 Art Heyman, 2/16/1961-1/3/1962* (t-6) J.J. Redick, 12/31/2005-2/22/2006 (t-8) Bob Verga, 1/14/1967-3/13/1967 (t-8) Pon 2/25/1961	18 17 16
1. 2. 3. * DNI	Name, Years Dick Groat, 1/29/1951-12/3/1951 Art Heyman, 2/16/1961-1/3/1962* [t-6] J.J. Redick, 12/31/2005-2/22/2006 [t-8] Bob Verga, 1/14/1967-3/13/1967 [t-8]	18 17 16 16
Rk 1. 2. 3. * DNI Rk	Name, Years Dick Groat, 1/29/1951-12/3/1951 Art Heyman, 2/16/1961-1/3/1962* (t-6) J.J. Redick, 12/31/2005-2/22/2006 (t-8) Bob Verga, 1/14/1967-3/13/1967 (t-8) Pon 2/25/1961 ST 30-POINT GAMES Name, Years	18 17 16 16
1. 2. 3. * DNI	Name, Years Dick Groat, 1/29/1951-12/3/1951 Art Heyman, 2/16/1961-1/3/1962* (t-6) J.J. Redick, 12/31/2005-2/22/2006 (t-8) Bob Verga, 1/14/1967-3/13/1967 (t-8) Pon 2/25/1961 ST 30-POINT GAMES	18 17 16 16 No 20
Rk 1. 2. 3. * DNI MO: Rk 1. 2.	Name, Years Dick Groat, 1/29/1951-12/3/1951 Art Heyman, 2/16/1961-1/3/1962* [t-6] J.J. Redick, 12/31/2005-2/22/2006 [t-8] Bob Verga, 1/14/1967-3/13/1967 [t-8] Pon 2/25/1961 ST 30-POINT GAMES Name, Years J.J. Redick, 2003-06 [t-7] Art Heyman, 1961-63 [t-9]	18 17 16 16 No 20
Rk 1. 2. 3. * DNI Rk 1. 2. 3.	Name, Years Dick Groat, 1/29/1951-12/3/1951 Art Heyman, 2/16/1961-1/3/1962* [t-6] J.J. Redick, 12/31/2005-2/22/2006 [t-8] Bob Verga, 1/14/1967-3/13/1967 [t-8] Pon 2/25/1961 ST 30-POINT GAMES Name, Years J.J. Redick, 2003-06 [t-7] Art Heyman, 1961-63 [t-9] Dick Groat, 1950-52	18 17 16 16 No 20 19
Rk 1. 2. 3. MOS Rk 1. 2. 3. 4.	Name, Years Dick Groat, 1/29/1951-12/3/1951 Art Heyman, 2/16/1961-1/3/1962* (t-6) J.J. Redick, 12/31/2005-2/22/2006 (t-8) Bob Verga, 1/14/1967-3/13/1967 (t-8) Pon 2/25/1961 ST 30-POINT GAMES Name, Years J.J. Redick, 2003-06 (t-7) Art Heyman, 1/961-63 (t-9) Dick Groat, 1950-52 Bob Verga, 1965-67	18 17 16 16 16 No 20 19 18
Rk 1. 2. 3. * DNI MOS Rk 1. 2. 3. 4. 5.	Name, Years Dick Groat, 1/29/1951-12/3/1951 Art Heyman, 2/16/1961-1/3/1962* (t-6) J.J. Redick, 12/31/2005-2/22/2006 (t-8) Bob Verga, 1/14/1967-3/13/1967 (t-8) Pon 2/25/1961 ST 30-POINT GAMES Name, Years J.J. Redick, 2003-06 (t-7) Art Heyman, 1/961-63 (t-9) Dick Groat, 1950-52 Bob Verga, 1965-67 Randy Denton, 1969-71	18 177 16 16 16 No 20 19 18 12
Rk 1. 2. 3. * DNI MOS Rk 1. 2. 3. 4. 5.	Name, Years Dick Groat, 1/29/1951-12/3/1951 Art Heyman, 2/16/1961-1/3/1962* (t-6) J.J. Redick, 12/31/2005-2/22/2006 (t-8) Bob Verga, 1/14/1967-3/13/1967 (t-8) Pon 2/25/1961 ST 30-POINT GAMES Name, Years J.J. Redick, 2003-06 (t-7) Art Heyman, 1961-63 (t-9) Dick Groat, 1950-52 Bob Verga, 1965-67 Randy Denton, 1969-71 Ronnie Mayer, 1954-56	18 177 16 16 16 No 20 19 18 12 17
Rk 1. 2. 3. * DNI MOS Rk 1. 2. 3. 4. 5.	Name, Years Dick Groat, 1/29/1951-12/3/1951 Art Heyman, 2/16/1961-1/3/1962* [t-6] J.J. Redick, 12/31/2005-2/22/2006 [t-8] Bob Verga, 1/14/1967-3/13/1967 [t-8] Pon 2/25/1961 ST 30-POINT GAMES Name, Years J.J. Redick, 2003-06 [t-7] Art Heyman, 1961-63 [t-9] Dick Groat, 1950-52 Bob Verga, 1965-67 Randy Denton, 1969-71 Ronnie Mayer, 1954-56 Mike Lewis, 1966-68	18 17 16 16 16 18 12 17 10 10
Rk 1. 2. 3. * DNA * DNA * DNA * DNA * DNA * DNA * DNA * 1. 2. 3. 4. 5. 6.	Name, Years Dick Groat, 1/29/1951-12/3/1951 Art Heyman, 2/16/1961-1/3/1962* [t-6] J.J. Redick, 12/31/2005-2/22/2006 [t-8] Bob Verga, 1/14/1967-3/13/1967 [t-8] Pon 2/25/1961 ST 30-POINT GAMES Name, Years J.J. Redick, 2003-06 [t-7] Art Heyman, 1961-63 [t-9] Dick Groat, 1950-52 Bob Verga, 1965-67 Randy Denton, 1969-71 Ronnie Mayer, 1954-56 Mike Lewis, 1966-68 Jason Williams, 2000-02	18 17 16 16 16 18 20 19 18 12 11 10 10
Rk 1. 2. 3. * DNN Rk 1. 2. 3. 4. 5. 6.	Name, Years Dick Groat, 1/29/1951-12/3/1951 Art Heyman, 2/16/1961-1/3/1962* [t-6] J.J. Redick, 12/31/2005-2/22/2006 [t-8] Bob Verga, 1/14/1967-3/13/1967 [t-8] Pon 2/25/1961 ST 30-POINT GAMES Name, Years J.J. Redick, 2003-06 [t-7] Art Heyman, 1961-63 [t-9] Dick Groat, 1950-52 Bob Verga, 1965-67 Randy Denton, 1969-71 Ronnie Mayer, 1954-56 Mike Lewis, 1966-68	18 17 16 16 16 18 20 19 18 12 1 10 10 10
Rk 1. 2. 3. * DNI MOS Rk 1. 2. 3. 4. 5. 6.	Name, Years Dick Groat, 1/29/1951-12/3/1951 Art Heyman, 2/16/1961-1/3/1962* (t-6) J.J. Redick, 12/31/2005-2/22/2006 (t-8) Bob Verga, 1/14/1967-3/13/1967 (t-8) Pon 2/25/1961 ST 30-POINT GAMES Name, Years J.J. Redick, 2003-06 (t-7) Art Heyman, 1961-63 (t-9) Dick Groat, 1950-52 Bob Verga, 1965-67 Randy Denton, 1969-71 Ronnie Mayer, 1954-56 Mike Lewis, 1966-68 Jason Williams, 2000-02 Jeff Mullins, 1962-64 Tate Armstrong, 1974-77	18 17 16 16 16 18 20 19 18 12 1 10 10 10
Rk 1. 2. 3. * DNN 1. 2. 3. 4. 5. 6. CON	Name, Years Dick Groat, 1/29/1951-12/3/1951 Art Heyman, 2/16/1961-1/3/1962* [t-6] J.J. Redick, 12/31/2005-2/22/2006 [t-8] Bob Verga, 1/14/1967-3/13/1967 [t-8] Pon 2/25/1961 ST 30-POINT GAMES Name, Years J.J. Redick, 2003-06 [t-7] Art Heyman, 1961-63 [t-9] Dick Groat, 1950-52 Bob Verga, 1965-67 Randy Denton, 1969-71 Ronnie Mayer, 1954-56 Mike Lewis, 1966-68 Jason Williams, 2000-02 Jeff Mullins, 1962-64 Tate Armstrong, 1974-77 ISECUTIVE 30-POINT GAMES Name, Years	18 17 16 16 16 17 18 12 11 10 10 10 10 8 8
Rk 1. 2. 3. * DNN 1. 2. 3. 4. 5. 6. CON	Name, Years Dick Groat, 1/29/1951-12/3/1951 Art Heyman, 2/16/1961-1/3/1962* [t-6] J.J. Redick, 12/31/2005-2/22/2006 [t-8] Bob Verga, 1/14/1967-3/13/1967 [t-8] Pon 2/25/1961 ST 30-POINT GAMES Name, Years J.J. Redick, 2003-06 [t-7] Art Heyman, 1961-63 [t-9] Dick Groat, 1950-52 Bob Verga, 1965-67 Randy Denton, 1969-71 Ronnie Mayer, 1954-56 Mike Lewis, 1966-68 Jason Williams, 2000-02 Jeff Mullins, 1962-64 Tate Armstrong, 1974-77 ISECUTIVE 30-POINT GAMES Name, Years J.J. Redick, 2/4/2006-2/19/2006 [t-5]	18 17 16 16 16 18 12 11 10 10 10 9 8
Rk 1. 2. 3. * DNI Rk 1. 2. 3. 4. 5. 6. CON Rk	Name, Years Dick Groat, 1/29/1951-12/3/1951 Art Heyman, 2/16/1961-1/3/1962* [t-6] J.J. Redick, 12/31/2005-2/22/2006 [t-8] Bob Verga, 1/14/1967-3/13/1967 [t-8] Pon 2/25/1961 ST 30-POINT GAMES Name, Years J.J. Redick, 2003-06 [t-7] Art Heyman, 1961-63 [t-9] Dick Groat, 1950-52 Bob Verga, 1965-67 Randy Denton, 1969-71 Ronnie Mayer, 1954-56 Mike Lewis, 1966-68 Jason Williams, 2000-02 Jeff Mullins, 1962-64 Tate Armstrong, 1974-77 ISECUTIVE 30-POINT GAMES Name, Years	18 17 16 16 16 18 12 11 10 10 10 10 8 8
Rk 1. 2. 3. * DNI Rk 1. 2. 3. 4. 5. 6. CON Rk 1. 1.	Name, Years Dick Groat, 1/29/1951-12/3/1951 Art Heyman, 2/16/1961-1/3/1962* [t-6] J.J. Redick, 12/31/2005-2/22/2006 [t-8] Bob Verga, 1/14/1967-3/13/1967 [t-8] Pon 2/25/1961 ST 30-POINT GAMES Name, Years J.J. Redick, 2003-06 [t-7] Art Heyman, 1961-63 [t-9] Dick Groat, 1950-52 Bob Verga, 1965-67 Randy Denton, 1969-71 Ronnie Mayer, 1954-56 Mike Lewis, 1966-68 Jason Williams, 2000-02 Jeff Mullins, 1962-64 Tate Armstrong, 1974-77 ISECUTIVE 30-POINT GAMES Name, Years J.J. Redick, 2/4/2006-2/19/2006 [t-5]	18 17 16 16 16 16 16 16 16 16 16 16 16 16 16
Rk 1. 2. 3. 4. 5. 6. 10. CON Rk 1. 2.	Name, Years Dick Groat, 1/29/1951-12/3/1951 Art Heyman, 2/16/1961-1/3/1962* [t-6] J.J. Redick, 12/31/2005-2/22/2006 [t-8] Bob Verga, 1/14/1967-3/13/1967 [t-8] Pon 2/25/1961 ST 30-POINT GAMES Name, Years J.J. Redick, 2003-06 [t-7] Art Heyman, 1961-63 [t-9] Dick Groat, 1950-52 Bob Verga, 1965-67 Randy Denton, 1969-71 Ronnie Mayer, 1954-56 Mike Lewis, 1966-68 Jason Williams, 2000-02 Jeff Mullins, 1962-64 Tate Armstrong, 1974-77 ISECUTIVE 30-POINT GAMES Name, Years J.J. Redick, 2/4/2006-2/19/2006 [t-5] Dick Groat, 3/2/1951-12/1/1951	18 17 16 16 16 16 16 16 16 16 16 16 16 16 16
Rk 1. 2. 3. 4. 5. 6. 10. CON Rk 1. 2.	Name, Years Dick Groat, 1/29/1951-12/3/1951 Art Heyman, 2/16/1961-1/3/1962* (t-6) J.J. Redick, 12/31/2005-2/22/2006 (t-8) Bob Verga, 1/14/1967-3/13/1967 (t-8) Pon 2/25/1961 ST 30-POINT GAMES Name, Years J.J. Redick, 2003-06 (t-7) Art Heyman, 1961-63 (t-9) Dick Groat, 1950-52 Bob Verga, 1965-67 Randy Denton, 1969-71 Ronnie Mayer, 1954-56 Mike Lewis, 1966-68 Jason Williams, 2000-02 Jeff Mullins, 1962-64 Tate Armstrong, 1974-77 ISECUTIVE 30-POINT GAMES Name, Years J.J. Redick, 2/4/2006-2/19/2006 (t-5) Dick Groat, 3/2/1951-12/1/1951 Bob Verga, 2/28/1967-3/9/1967	188 177 166 166 178 188 188 129 188 188 189 188 189 189 189 189 189 18
Rk 1. 2. 3. 4. 5. 6. 10. CON Rk 1. 2	Name, Years Dick Groat, 1/29/1951-12/3/1951 Art Heyman, 2/16/1961-1/3/1962* [t-6] J.J. Redick, 12/31/2005-2/22/2006 [t-8] Bob Verga, 1/14/1967-3/13/1967 [t-8] Pon 2/25/1961 ST 30-POINT GAMES Name, Years J.J. Redick, 2003-06 [t-7] Art Heyman, 1961-63 [t-9] Dick Groat, 1950-52 Bob Verga, 1965-67 Randy Denton, 1969-71 Ronnie Mayer, 1954-56 Mike Lewis, 1966-68 Jason Williams, 2000-02 Jeff Mullins, 1962-64 Tate Armstrong, 1974-77 ISECUTIVE 30-POINT GAMES Name, Years J.J. Redick, 2/4/2006-2/19/2006 [t-5] Dick Groat, 3/2/1951-12/1/1951 Bob Verga, 2/28/1967-3/9/1967 ST 40-POINT GAMES Name, Years	No 18 18 177 166 166 186 187 187 187 187 187 187 187 187 187 187
Rk 1. 2. 3. 4. 5. 6. CON Rk 1. 2	Name, Years Dick Groat, 1/29/1951-12/3/1951 Art Heyman, 2/16/1961-1/3/1962* [t-6] J.J. Redick, 12/31/2005-2/22/2006 [t-8] Bob Verga, 1/14/1967-3/13/1967 [t-8] Pon 2/25/1961 ST 30-POINT GAMES Name, Years J.J. Redick, 2003-06 [t-7] Art Heyman, 1961-63 [t-9] Dick Groat, 1950-52 Bob Verga, 1965-67 Randy Denton, 1969-71 Ronnie Mayer, 1954-56 Mike Lewis, 1966-68 Jason Williams, 2000-02 Jeff Mullins, 1962-64 Tate Armstrong, 1974-77 ISECUTIVE 30-POINT GAMES Name, Years J.J. Redick, 2/4/2006-2/19/2006 [t-5] Dick Groat, 3/2/1951-12/1/1951 Bob Verga, 2/28/1967-3/9/1967 ST 40-POINT GAMES Name, Years	18 17 16 16 16 19 18 12 11 10 10 10 9 8 8 No 5 3 3
Rk 1. 2. 3. 4. 5. 6. CON Rk 1. 2	Name, Years Dick Groat, 1/29/1951-12/3/1951 Art Heyman, 2/16/1961-1/3/1962* [t-6] J.J. Redick, 12/31/2005-2/22/2006 [t-8] Bob Verga, 1/14/1967-3/13/1967 [t-8] Pon 2/25/1961 ST 30-POINT GAMES Name, Years J.J. Redick, 2003-06 [t-7] Art Heyman, 1961-63 [t-9] Dick Groat, 1950-52 Bob Verga, 1965-67 Randy Denton, 1969-71 Ronnie Mayer, 1954-56 Mike Lewis, 1966-68 Jason Williams, 2000-02 Jeff Mullins, 1962-64 Tate Armstrong, 1974-77 ISECUTIVE 30-POINT GAMES Name, Years J.J. Redick, 2/4/2006-2/19/2006 [t-5] Dick Groat, 3/2/1951-12/1/1951 Bob Verga, 2/28/1967-3/9/1967 ST 40-POINT GAMES Name, Years Dick Groat, 1950-52	188 177 166 166 177 166 178 178 178 178 178 178 178 178 178 178
Rk 1. 2. 3. 4. 5. 6. 10. CON Rk 1. 2	Name, Years Dick Groat, 1/29/1951-12/3/1951 Art Heyman, 2/16/1961-1/3/1962* [t-6] J.J. Redick, 12/31/2005-2/22/2006 [t-8] Bob Verga, 1/14/1967-3/13/1967 [t-8] Pon 2/25/1961 ST 30-POINT GAMES Name, Years J.J. Redick, 2003-06 [t-7] Art Heyman, 1961-63 [t-9] Dick Groat, 1950-52 Bob Verga, 1965-67 Randy Denton, 1969-71 Ronnie Mayer, 1954-56 Mike Lewis, 1966-68 Jason Williams, 2000-02 Jeff Mullins, 1962-64 Tate Armstrong, 1974-77 ISECUTIVE 30-POINT GAMES Name, Years J.J. Redick, 2/4/2006-2/19/2006 [t-5] Dick Groat, 3/2/1951-12/1/1951 Bob Verga, 2/28/1967-3/9/1967 ST 40-POINT GAMES Name, Years Dick Groat, 3/2/1951-12/1/1951 Bob Verga, 2/28/1967-3/9/1967 ST 40-POINT GAMES Name, Years Dick Groat, 1950-52 J.J. Redick, 2003-06 [t-7] Tate Armstrong, 1974-77 [t-10]	188 177 166 166 178 178 178 178 178 178 178 178 178 178
Rk 1. 2. 3. 4. 5. 6. 10. CON Rk 1. 2	Name, Years Dick Groat, 1/29/1951-12/3/1951 Art Heyman, 2/16/1961-1/3/1962* [t-6] J.J. Redick, 12/31/2005-2/22/2006 [t-8] Bob Verga, 1/14/1967-3/13/1967 [t-8] Pon 2/25/1961 ST 30-POINT GAMES Name, Years J.J. Redick, 2003-06 [t-7] Art Heyman, 1961-63 [t-9] Dick Groat, 1950-52 Bob Verga, 1965-67 Randy Denton, 1969-71 Ronnie Mayer, 1954-56 Mike Lewis, 1966-68 Jason Williams, 2000-02 Jeff Mullins, 1962-64 Tate Armstrong, 1974-77 ISECUTIVE 30-POINT GAMES Name, Years J.J. Redick, 2/4/2006-2/19/2006 [t-5] Dick Groat, 3/2/1951-12/1/1951 Bob Verga, 2/28/1967-3/9/1967 ST 40-POINT GAMES Name, Years Dick Groat, 1950-52 J.J. Redick, 2003-06 [t-7] Tate Armstrong, 1974-77 [t-10] Art Heyman, 1961-63 [t-21]	188 177 166 166 179 188 122 111 100 100 100 100 100 100 100 100
Rk 1. 2. 3. 4. 5. 6. 10. CON Rk 1. 2	Name, Years Dick Groat, 1/29/1951-12/3/1951 Art Heyman, 2/16/1961-1/3/1962* [t-6] J.J. Redick, 12/31/2005-2/22/2006 [t-8] Bob Verga, 1/14/1967-3/13/1967 [t-8] Pon 2/25/1961 ST 30-POINT GAMES Name, Years J.J. Redick, 2003-06 [t-7] Art Heyman, 1961-63 [t-9] Dick Groat, 1950-52 Bob Verga, 1965-67 Randy Denton, 1969-71 Ronnie Mayer, 1954-56 Mike Lewis, 1966-68 Jason Williams, 2000-02 Jeff Mullins, 1962-64 Tate Armstrong, 1974-77 ISECUTIVE 30-POINT GAMES Name, Years J.J. Redick, 2/4/2006-2/19/2006 [t-5] Dick Groat, 3/2/1951-12/1/1951 Bob Verga, 2/28/1967-3/9/1967 ST 40-POINT GAMES Name, Years Dick Groat, 3/2/1951-12/1/1951 Bob Verga, 2/28/1967-3/9/1967 ST 40-POINT GAMES Name, Years Dick Groat, 1950-52 J.J. Redick, 2003-06 [t-7] Tate Armstrong, 1974-77 [t-10]	188 177 166 166 178 188 188 188 188 188 188 188 188 188

MOS	ST 15-REBOUND GAMES	
Rk	Name, Years	No
1.	Mike Lewis, 1966-68	30
2.	Randy Denton, 1969-71	27
_ 3.	Mike Gminski, 1977-80	17
4.	Bob Fleischer, 1973-75	15
5.	Shelden Williams, 2003-06	14
6.	Art Heyman, 1961-63	13
7.	Carroll Youngkin, 1959-61	12
8.	Jay Buckley, 1962-64	10
	Alan Shaw, 1971-73	10
10.	Jack Marin, 1964-66	9
MOS	ST 20-REBOUND GAMES	
Rk	Name, Years	No
1.	Mike Lewis, 1966-68 [t-5]	8
	Randy Denton, 1969-71 [t-5]	8
3.	Art Heyman, 1961-63	3
4.	Carroll Youngkin, 1959-61	1
	Jack Marin, 1964-66	1
	Cherokee Parks, 1992-95	1
	Elton Brand, 1998-99	1
	Miles Plumlee, 2009-12	1
	Jahlil Okafor, 2015	1
	Marvin Daglay III, 2010	1

	Elton Brand, 1770 77	
	Miles Plumlee, 2009-12	1
	Jahlil Okafor, 2015	1
	Marvin Bagley III, 2018	1
MOS	ST 10-ASSIST GAMES	
Rk	Name, Years	No
1.	Bobby Hurley, 1990-93 [2]	33
2.	Jason Williams, 2000-02	14
3.	Chris Duhon, 2001-04	12
4.	Tommy Amaker, 1984-87	7
	Quin Snyder, 1986-89	7
6.	Dick DeVenzio, 1969-71	5
7.	Quinn Cook, 2012-15	4
	Trevon Duval, 2018	4
	Tre Jones, 2019-20	4
10.	Bob Bender, 1978-80	2
	Steve Wojciechowski, 1995-98	2
	William Avery, 1998-99	2
	Nolan Smith, 2008-11	2
	Tyus Jones, 2015	2
	RJ Barrett, 2019	2

MOST 5-BLOCKED SHOTS GAMES Rk Name, Years No Shelden Williams, 2003-06 Mike Gminski, 1977-80 32 20 3. Cherokee Parks, 1992-95 8 4. Shane Battier, 1999-02 5. Josh McRoberts, 2005-07 Amile Jefferson, 2013-17 7. Antonio Lang, 1991-94 Mason Plumlee, 2010-13 4 9. Elton Brand, 1998-99 Casey Sanders, 2000-03

CHARGES TAKEN			
Rk	Name, Years	No	
1.	Shane Battier, 1998-01	111	
2.	Billy King, 1985-88	58	
3.	Bobby Hurley, 1990-93	56	
4.	Kyle Singler, 2008-11	54	
5.	Danny Ferry, 1986-89	53	
6.	Lance Thomas, 2007-10	49	
7.	Dan Meagher, 1982-85	47	
8.	Ryan Kelly, 2010-13	46	
9.	Robert Brickey, 1987-90	44	
10.	Shavlik Randolph, 2003-05	41	
Not an official NCAA statistic Duke began tracking charges in 1982			

DUN	DUNKS				
Rk	Name, Years	No			
1.	Mason Plumlee, 2010-13	217			
2.	Robert Brickey, 1987-90	147			
3.	Shelden Williams, 2003-06	146			
4.	Grant Hill, 1991-94	135			
5.	Carlos Boozer, 2000-02	116			
6.	Gerald Henderson, 2007-09	108			
7.	Cherokee Parks, 1992-95	105			
8.	Marvin Bagley III, 2018	98			
9.	Josh McRoberts, 2005-07	96			
10.	Chris Carrawell, 1997-2000	92			

◆ - NCAA Record; ▲ - ACC Record [#] - ACC All-Time Career Ranking

Season Records

POINTS				
Rk	Name, Year	G	Pts	Avg
1.	J.J. Redick (Sr.), 2006 [2]	36	964	26.8
2.	RJ Barrett (Fr.), 2019 [9]	38	860	22.6
3.	Jason Williams (So.), 2001 [10]	39	841	21.6
4.	Dick Groat (Jr.), 1951	33	831	25.2
5.	Johnny Dawkins (Sr.), 1986	40	809	20.2
6.	Danny Ferry (Sr.), 1989	35	791	22.6
7.	Dick Groat (Sr.), 1952	30	780	26.0
8.	Grayson Allen (So.), 2016	36	779	21.6
9.	Shane Battier (Sr.), 2001	39	778	19.9
10.	Christian Laettner (Jr.), 1991	39	771	19.8
11.	Nolan Smith (Sr.), 2011	37	764	20.6
12.	Christian Laettner (Sr.), 1992	35	751	21.5
13.	Jeff Mullins (Sr.), 1964	31	750	24.2
14.	Art Heyman (Sr.), 1963	30	747	24.9
15.	Jason Williams (Jr.), 2002	35	746	21.3
	Zion Williamson (Fr.), 2019	33	746	22.6
17.	Jon Scheyer (Sr.), 2010	40	728	18.2
18.	Luke Kennard (So.), 2017	37	722	19.5
19.	J.J. Redick (Jr.), 2005	33	721	21.8
20.	Jim Spanarkel (Jr.), 1978	34	708	20.8
	e, Season: Wendell Moore Jr., 2021 - 233			
	h K Era, Season: J.J. Redick, 2006 - 964			
	Play, Season: J.J. Redick, 2006 - 470 eason, Season: Johnny Dawkins, 1986 - 213			
	ournament, Season: Zion Williamson, 2019 - 81			
	Tournament, Season: Jason Williams, 2001 - 154			
Fresh	man, Season: RJ Barrett, 2019 - 860			

SCORING AVERAGE

Sophomore, Season: Jason Williams, 2001 - 841 Junior, Season: Dick Groat, 1951 - 831

Senior, Season: J.J. Redick, 2006 - 964 Cameron Indoor Stadium, Season: RJ Barrett, 2019 - 402

Rk	Name, Year	G	Pts	Avg
1.	J.J. Redick (Sr.), 2006	36	964	26.8
2.	Bob Verga (Sr.), 1967	27	705	26.1
3.	Dick Groat (Sr.), 1952	30	780	26.0
4.	Art Heyman (Jr.), 1962	24	608	25.3
5.	Dick Groat (Jr.), 1951	33	831	25.2
	Art Heyman (So.), 1961	25	629	25.2
7.	Art Heyman (Sr.), 1963	30	747	24.9
8.	Jeff Mullins (Sr.), 1964	31	750	24.2
	Tate Armstrong (Jr.), 1976	27	654	24.2
10.	Danny Ferry (Sr.), 1989	35	791	22.6
	RJ Barrett (Fr.), 2019	38	860	22.6
	Zion Williamson (Fr.), 2019	33	746	22.6
12.	Ronnie Mayer (Sr.), 1956	25	553	22.1
14.	J.J. Redick (Jr.), 2005	33	721	21.9
15.	Ronnie Mayer (Jr.), 1955	28	607	21.7
	Mike Lewis (Sr.), 1968	28	608	21.7
17.	Jason Williams (So.), 2001	39	841	21.6
	Grayson Allen (So.), 2016	36	779	21.6
19.	Randy Denton (Jr.), 1970	26	560	21.5
	Christian Laettner (Sr.), 1992	35	751	21.5

IIIIIIIIIIIIII 20 yaines piayeu

FIEL	D GOALS MADE
Rk	Name, Year

Rk	Name, Year	FG
1.	Johnny Dawkins (Sr.), 1986 [5]	331
2.	RJ Barrett (Fr.), 2019 <i>[9]</i>	319
3.	J.J. Redick (Sr.), 2006	302
4.	Jeff Mullins (Sr.), 1964	300
	Danny Ferry (Sr.), 1989	300
6.	Zion Williamson (Fr.), 2019	296
7.	Dick Groat (Sr.), 1952	288
8.	Dick Groat (Jr.), 1951	285
	Jason Williams (So.), 2001	285
10.	Bob Verga (Sr.), 1967	283

FIELD GOAL ATTEMPTS

TILLD OUAL ATTEMITIS			
	Rk	Name, Year	FGA
	1.	Dick Groat (Jr.), 1951	713
	2.	RJ Barrett (Fr.), 2019	702
	3.	Dick Groat (Sr.), 1952	700
	4.	J.J. Redick (Sr.), 2006	643
	5.	Bob Verga (Sr.), 1967	614
	6.	Jeff Mullins (Sr.), 1964	613
	7.	Johnny Dawkins (Sr.), 1986	603
		Jason Williams (So.), 2001	603
	9.	Art Heyman (Sr.), 1963	586
	10.	Danny Ferry (Sr.), 1989	575

FIELD GOAL PCT.

Rk	Name, Year	FG	FGA	Pct
1.	Christian Laettner (Fr.), 1989	115	159	.723
2.	Marshall Plumlee (Gr.), 2016	106	154	.688
3.	Zion Williamson (Fr.), 2019 [2]	296	435	.680
3.	Carlos Boozer (Jr.), 2002 [5]	230	346	.665
4.	Jahlil Okafor (Fr.), 2015 [6]	279	420	.664
5.	Cherokee Parks (So.), 1993 [9]	161	247	.652
6.	Alaa Abdelnaby (Jr.), 1989	123	194	.634
7.	Erik Meek (Sr.), 1995	118	190	.621
8.	Elton Brand (So.), 1999	255	411	.6204
9.	Bob Fleischer (Sr.), 1975	178	287	.6202
10.	Alaa Abdelnaby (Sr.), 1990	217	350	.6200
minimum 100 field goals made				

ACC record is minimum is 5.0 field goals made per game

3-POINT FIELD GOALS MADE

Rk	Name, Year	3FG
1.	▲ J.J. Redick (Sr.), 2006 [1]	139
2.	Jason Williams (So.), 2001 [3]	132
3.	Shane Battier (Sr.), 2001 [5]	124
4.	J.J. Redick (Jr.), 2005 [6]	121
5.	Trajan Langdon (Sr.), 1999 [t-9]	112
6.	Jon Scheyer (Sr.), 2010	110
7.	Jason Williams (Jr.), 2002	108
8.	J.J. Redick (So.), 2004	102
	Quinn Cook (Sr.), 2015	102
	Grayson Allen (Sr.), 2018	102

3-POINT FIELD GOAL ATTEMPTS

RK	Name, Year	3FGA
1.	J.J. Redick (Sr.), 2006	330
2.	Jason Williams (So.), 2001	309
3.	J.J. Redick (Jr.), 2005	300
4.	Shane Battier (Sr.), 2001	296
5.	Jon Scheyer (Sr.), 2010	287
6.	Jason Williams (Jr.), 2002	282
7.	Grayson Allen (Sr.), 2018	276
8.	Cam Reddish (Fr.), 2019	267
9.	J.J. Redick (So.), 2004	258
	Quinn Cook (Sr.), 2015	258

3-POINT FIELD GOAL PCT.

Rk	Name, Year	3FG	3FGA	Pct
1.	▲Christian Laettner (Sr.), 1992 [1]	54	97	.557
2.	Chip Engelland (Sr.), 1983	41	74	.554
3.	Jeff Capel (So.), 1995	63	137	.460
4.	Greg Paulus (So.), 2007	68	151	.450
5.	Quin Snyder (Jr.), 1988	41	92	.446
6.	Shane Battier (Jr.), 2000	79	178	.444
	Matthew Hurt (So.), 2021	56	126	.444
8.	Chris Collins (Sr.), 1996	79	179	.4413
9.	Trajan Langdon (So.), 1997	86	195	.4410
10.	Trajan Langdon (Sr.), 1999	112	254	.4409
minimum 35 three-noint field goals made				

ACC record is minimum 2.5 field goals made per game

FREE THROWS MADE

Rk	Name, Year	FT
1.	Dick Groat (Jr.), 1951	261
2.	Christian Laettner (So.), 1990	225
3.	J.J. Redick (Sr.), 2006	221
4.	Jim Spanarkel (Jr.), 1978	220
5.	Art Heyman (Sr.), 1963	217
6.	Christian Laettner (Jr.), 1991	211
	Grayson Allen (So.), 2016	211
8.	Dick Groat (Sr.), 1952	204
9.	Shelden Williams (Sr.), 2006	201
10.	J.J. Redick (Jr.), 2005	196

FREE THROW ATTEMPTS

Rk	Name, Year	FTA
1.	Dick Groat (Jr.), 1951	331
2.	Art Heyman (Sr.), 1963	314
3.	Dick Groat (Sr.), 1952	281
4.	Art Heyman (Jr.), 1962	276
5.	Shelden Williams (Sr.), 2006	270
6.	Christian Laettner (So.), 1990	269
7.	Art Heyman (So.), 1961	263
	Christian Laettner (Jr.), 1991	263
9.	Elton Brand (So.), 1999	256
	J.J. Redick (Sr.), 2006	256

FREE THROW PCT.

Rk	Name, Year	FT	FTA	Pct
1.	▲J.J. Redick (So.), 2004 [1]	143	150	.953
2.	J.J. Redick (Jr.), 2005 [2]	196	209	.938
3.	J.J. Redick (Fr.), 2003 [3]	102	111	.919
4.	Trajan Langdon (So.), 1997	113	126	.897
5.	Jon Scheyer (So.), 2008	120	135	.889
	Tyus Jones (Fr.), 2015	144	162	.889
7.	Trajan Langdon (Jr.), 1998	101	114	.886
8.	Jon Scheyer (Sr.), 2010	194	221	.878
9.	Seth Curry (Jr.), 2012	103	118	.873
10.	J.J. Redick (Sr.), 2006	221	256	.863
minir	num 100 free throws made			

REBOUNDS

Rk	Name, Year	G	Reb	Avg
1.	Bernie Janicki (So.), 1952	30	476	15.9
2.	Mike Lewis (Sr.), 1968	28	402	14.4
3.	Randy Denton (Sr.), 1971	30	385	12.8
4.	Shelden Williams (Sr.), 2006	36	384	10.7
5.	Elton Brand (So.), 1999	39	382	9.8
6.	Shelden Williams (Jr.), 2005	33	369	11.2
7.	Marvin Bagley III (Fr.), 2018	33	366	11.1
8.	Christian Laettner (So.), 1990	38	364	9.6
9.	Mike Gminski (Sr.), 1980	33	359	10.9
	Mason Plumlee (Sr.), 2013	36	359	10.0
11.	Randy Denton (So.), 1969	28	358	12.8
12.	Ronnie Mayer (Jr.), 1955	28	348	12.4
13.	Christian Laettner (Jr.), 1991	39	340	8.7
14.	Wendell Carter Jr. (Fr.), 2018	37	335	9.1
15.	Mike Lewis (So.), 1966	30	329	11.0
16.	Art Heyman (Sr.), 1963	30	324	10.8
	Randy Denton (Jr.), 1970	26	324	12.5
18.	Bob Fleischer (Jr.), 1974	26	323	12.4
19.	Jahlil Okafor (Fr.), 2015	38	322	8.5
20.	Mike Lewis (Jr.), 1967	26	320	12.3
	e, Season: Wendell Moore Jr., 2021 - 114			
Coacl	h K Fra. Season: Shelden Williams. 2006 - 384			

Active, Season: Melden Williams, 2006 - 384
ACC Play, Season: Shelden Williams, 2006 - 384
ACC Play, Season: Shelden Williams, 2006 - 384
ACC Tournament, Season: Carroll Youngkin, 1961 - 48
NCAA Tournament, Season: Shane Battier, 2001 - 61
Freshman, Season: Marvin Bagley III, 2018 - 366
Sophomore, Season: Bernie Janicki, 1952 - 476
Junior, Season: Shelden Williams, 2005 - 369
Senior, Season: Mike Lewis, 1968 - 402

Senior, Season: Mike Lewis, 1968 - 402 Cameron Indoor Stadium, Season: Shelden Williams, 2005 - 190

REBOUND AVERAGE

Name, Year	G	Reb	Avg
Bernie Janicki (So.), 1952	30	476	15.9
Mike Lewis (Sr.), 1968	28	402	14.4
Randy Denton (So.), 1969	28	358	12.8
Randy Denton (Sr.), 1971	30	385	12.8
Randy Denton (Jr.), 1970	26	324	12.5
Ronnie Mayer (Jr.), 1955	28	348	12.4
Bob Fleischer (Jr.), 1974	26	323	12.4
Mike Lewis (Jr.), 1967	26	320	12.3
Alan Shaw (Jr.), 1972	26	308	11.9
Jim Newcome (Jr.), 1957	24	273	11.4
	Bernie Janicki (So.), 1952 Mike Lewis (Sr.), 1968 Randy Denton (So.), 1969 Randy Denton (Sr.), 1971 Randy Denton (Jr.), 1970 Ronnie Mayer (Jr.), 1955 Bob Fleischer (Jr.), 1974 Mike Lewis (Jr.), 1967 Alan Shaw (Jr.), 1972	Bernie Janicki (So.), 1952 30 Mike Lewis (Sr.), 1968 28 Randy Denton (So.), 1969 28 Randy Denton (Sr.), 1971 30 Randy Denton (Jr.), 1970 26 Ronnie Mayer (Jr.), 1955 28 Bob Fleischer (Jr.), 1974 26 Mike Lewis (Jr.), 1967 26 Alan Shaw (Jr.), 1972 26	Bernie Janicki (So.), 1952 30 476 Mike Lewis (Sr.), 1968 28 402 Randy Denton (So.), 1969 28 358 Randy Denton (Sr.), 1971 30 385 Randy Denton (Jr.), 1970 26 324 Ronnie Mayer (Jr.), 1955 28 348 Bob Fleischer (Jr.), 1974 26 323 Mike Lewis (Jr.), 1967 26 320 Alan Shaw (Jr.), 1972 26 308

OFFENSIVE REBOUNDS

Rk	Name, Years	G	0Reb	Avg
1.	Brian Zoubek (Sr.), 2010	40	143	3.6
2.	Elton Brand (So.), 1999	39	139	3.6
3.	Jahlil Okafor (Fr.), 2015	38	134	3.5
4.	Marvin Bagley III (Fr.), 2018	33	132	4.0
5.	Christian Laettner (So.), 1990	38	129	3.4
6.	Shelden Williams (Jr.), 2005	33	127	3.8
7.	Carlos Boozer (Jr.), 2002	35	119	3.4
	Shelden Williams (So.), 2004	37	119	3.2
	Marshall Plumlee (Gr.), 2016	36	119	3.3
10.	Shelden Williams (Sr.), 2006	36	117	3.3

◆ - NCAA Record; ▲ - ACC Record [#] - ACC All-Time Career Ranking

Season Records

ASS	ISTS			
Rk	Name, Year	G	Ast	Avg
1.	Bobby Hurley (So.), 1991 [4]	39	289	7.4
2.	Bobby Hurley (Fr.), 1990 [5]	38	288	7.6
3.	Bobby Hurley (Sr.), 1993	32	262	8.2
4.	Tommy Amaker (Jr.), 1986	40	241	6.0
5.	Bobby Hurley (Jr.), 1992	31	237	7.6
	Jason Williams (So.), 2001	39	237	6.1
7.	Dick Groat (Sr.), 1952	30	229	7.6
8.	Chris Duhon (Sr.), 2004	37	225	6.1
9.	Quin Snyder (Sr.), 1989	36	223	6.2
10.	Jason Williams (Fr.), 2000	34	220	6.5
11.	Tyus Jones (Fr.), 2015	39	217	5.6
12.	Chris Duhon (Jr.), 2003	33	212	6.4
13.	Chris Duhon (So.), 2002	35	208	5.9
14.	Trevon Duval (Fr.), 2018	37	207	5.6
15.	Quin Snyder (Jr.), 1988	35	198	5.6
16.	William Avery (So.), 1999	39	196	5.0
17.	Jon Scheyer (Sr.), 2010	40	194	4.9
18.	Tre Jones (Fr.), 2019	36	192	5.3
19.	Quinn Cook (So.), 2013	36	190	5.3
20.	Nolan Smith (Sr.), 2011	37	189	5.1
Active	e, Season: Jeremy Roach, 2021 - 66			

Coach K Era, Season: Bobby Hurley, 1991 - 289 ACC Play, Season: Bobby Hurley, 1993 - 127 Postseason, Season: Bobby Hurley, 1992 - 73 ACC Tournament, Season: Jason Williams, 2000 - 27 NCAA Tournament, Season: Bobby Hurley, 1992 - 47 Freshman, Season: Bobby Hurley, 1990 - 288 Sophomore, Season: Bobby Hurley, 1991 - 289 Junior, Season: Tommy Amaker, 1986 - 241 Senior, Season: Bobby Hurley, 1993 - 262

Cameron Indoor Stadium, Season: Bobby Hurley, 1993 - 137

ASSISTS PER GAME

Rk	Name, Years	G	Ast	Avg
1.	Bobby Hurley (Sr.), 1993 [7]	32	262	8.2
2.	Bobby Hurley (Jr.), 1992	31	237	7.7
3.	Dick Groat (Sr.), 1952	30	229	7.6
	Bobby Hurley (Fr.), 1990	38	288	7.6
5.	Bobby Hurley (So.), 1991	39	289	7.4
6.	Jason Williams (Fr.), 2000	34	220	6.5
7.	Chris Duhon (Jr.), 2003	33	212	6.4
	Tre Jones (So.), 2020	29	185	6.4
9.	Quin Snyder (Sr.), 1989	36	223	6.2
10.	Chris Duhon (Sr.), 2004	37	225	6.1

BLOCKED SHOTS

Rk	Name, Year	G	Blk	Avg
1.	Shelden Williams (Sr.), 2006 [4]	36	137	3.8
2.	Shelden Williams (Jr.), 2005 [6]	33	122	3.7
3.	Shelden Williams (So.), 2004	37	111	3.0
4.	Mike Gminski (Sr.), 1980	33	97	2.9
5.	Mike Gminski (So.), 1978	32	92	2.9
6.	Mike Gminski (Fr.), 1977	27	90	3.3
7.	Shane Battier (Sr.), 2001	39	88	2.3
8.	Elton Brand (So.), 1999	39	86	2.2
9.	Josh McRoberts (So.), 2007	33	82	2.5
10.	Cherokee Parks (Jr.), 1994	34	76	2.2
	Wendell Carter Jr. (Fr.), 2018	37	76	2.1
12.	Shane Battier (Jr.), 2000	34	70	2.1
13.	Mike Gminski (Jr.), 1979	30	66	2.2
14.	Amile Jefferson (Gr.), 2017	35	65	1.9
15.	Cherokee Parks (So.), 1993	32	64	2.0
16.	Mason Plumlee (So.), 2011	37	62	1.7
17.	Shavlik Randolph (So.), 2004	37	61	1.6
18.	Marshall Plumlee (Gr.), 2016	36	59	1.6
	Zion Williamson (Fr.), 2019	33	59	1.8
20.	Marques Bolden (Jr.), 2019	35	58	1.7
Active	Coacon: Mark Williams 2021 - 22			

Active, Season: Mark Williams, 2021 - 32 Coach K Era, Season: Shelden Williams, 2006 - 137 ACC Play, Season: Shelden Williams, 2006 - 68 Postseason, Season: Cherokee Parks, 1994 - 28 ACC Tournament, Season: Shelden Williams, 2005 - 11 NCAA Tournament, Season: Cherokee Parks, 1994 - 18 Freshman, Season: Mike Gminski, 1977 - 90 Sophomore, Season: Shelden Williams, 2004 - 111 Junior, Season: Shelden Williams, 2005 - 122 Senior, Season: Shelden Williams, 2006 - 137 Cameron Indoor Stadium, Season: Shelden Williams, 2005 - 68

Rk	Name, Year	G	Blk	Avg
1.	Shelden Williams (Sr.), 2006 [t-7]	36	137	3.81
2.	Shelden Williams (Jr.), 2005	33	122	3.70
3.	Mike Gminski (Fr.), 1977	27	90	3.33
4.	Shelden Williams (So.), 2004	37	111	3.00
5.	Mike Gminski (Sr.), 1980	33	97	2.94
6.	Mike Gminski (So.), 1978	33	92	2.88
7.	Josh McRoberts (So.), 2007	33	82	2.48
8.	Shane Battier (Sr.), 2001	39	88	2.26
9.	Cherokee Parks (Jr.), 1994	34	76	2.24
10.	Elton Brand (So.), 1999	39	86	2.21

STEALS

٠. ـ	1120			
Rk	Name, Year	G	St	Avg
1.	Jim Spanarkel (Jr.), 1978 [9]	34	93	2.7
2.	Steve Wojciechowski (Jr.), 1997	33	82	2.5
	Shane Battier (Sr.), 2001	39	82	2.1
	Chris Duhon (So.), 2002	35	82	2.3
5.	Tommy Amaker (Jr.), 1986	40	81	2.0
	Jason Williams (Fr.), 2000	34	81	2.4
7.	Mike Dunleavy (Jr.), 2002	35	80	2.3
	Chris Duhon (Sr.), 2004	37	80	2.2
9.	Jason Williams (So.), 2001	39	78	2.0
10.	Chris Duhon (Fr.), 2001	39	77	2.0
11.	Jason Williams (Jr.), 2002	35	76	2.2
12.	Christian Laettner (Jr.), 1991	39	75	1.9
13.	Christian Laettner (Sr.), 1992	35	74	2.1
	Steve Wojciechowski (Sr.), 1998	36	74	2.1
15.	Quin Snyder (Sr.), 1989	36	73	2.0
16.	Zion Williamson (Fr.), 2019	33	70	2.1
17.	Jim Spanarkel (So.), 1977	27	69	2.6
18.	Shane Battier (Jr.), 2000	34	68	2.0
	Tre Jones (Fr.), 2019	36	68	1.9
20.	Bobby Hurley (Fr.), 1990	38	67	1.8
	e, Season: Wendell Moore Jr., 2021 - 29			
Coacl	h K Era, Season: 3x, last by Chris Duhon, 2002 - 82			

ACC Play, Season: Chris Duhon, 2002 - 45 Postseason, Season: Christian Laettner, 1992 - 27 ACC Tournament, Season: Christian Laettner, 1992 - 14 NCAA Tournament, Season: Tommy Amaker, 1986 - 18 Freshman, Season: Jason Williams, 2000 - 81 Sophomore, Season: Chris Duhon, 2002 - 82 Junior, Season: Jim Spanarkel, 1978 - 93 Senior, Season: Shane Battier, 2001 - 82 Cameron Indoor Stadium, Season: Steve Wojciechowski, 1997 - 49

STEALS PER GAME

Rk	Name, Years	G	St	Avg
1.	Jim Spanarkel (Jr.), 1978	34	93	2.74
2.	Jim Spanarkel (So.), 1977	27	69	2.56
3.	Steve Wojciechowski (Jr.), 1997	33	82	2.48
4.	Grant Hill (Jr.), 1993	26	64	2.46
5.	Jason Williams (Fr.), 2000	34	81	2.38
6.	Chris Duhon (So.), 2002	35	81	2.34
7.	Mike Dunleavy (Jr.), 2002	35	80	2.29
8.	George Moses (Sr.), 1976	27	61	2.26
9.	Jason Williams (Jr.), 2002	35	76	2.17
10.	Chris Duhon (Sr.), 2004	37	80	2.16

ACCICTATO-THIDMOVED DATIO

A22	121-10-10KNOVEK KATIO			
Rk	Name, Years	Α	TO	A:TO
1.	Tre Jones (Fr.), 2019 [3]	192	53	3.62
2.	Steve Wojciechowski (Jr.), 1997	176	58	3.03
3.	Jon Scheyer (Sr.), 2010	194	65	2.98
4.	Tommy Amaker (So.), 1985	184	64	2.88
5.	Tyus Jones (Fr.), 2015	217	76	2.86
6.	Chris Duhon (Fr.), 2001	174	61	2.85
7.	Jordan Goldwire (Sr.), 2021	96	34	2.82
8.	Quinn Cook (So.), 2013	153	57	2.68
9.	Steve Wojciechowski (Sr.), 1998	164	64	2.56
10.	Tommy Amaker (Jr.), 1986	241	96	2.51
minin	num 20 games played and 3.0 assist per game			

◆ - NCAA Record; ▲ - ACC Record [#] - ACC All-Time Career Ranking

TURNOVERS

Rk	Name, Years	TO
1.	Bobby Hurley (Fr.), 1990	166
2.	Jason Williams (So.) 2001	154
3.	Bobby Hurley (So.), 1991	151
4.	Jason Williams (Fr.), 2000	139
5.	Gene Banks (Fr.), 1978	134
6.	Jason Williams (Jr.), 2002	131
7.	RJ Barrett (Fr.), 2019	123
8.	Christian Laettner (Jr.), 1991	121
9.	Greg Paulus (Fr.), 2006	118
	Nolan Smith (Sr.), 2011	118

CHARGES TAKEN

CITA	INDES IANEN	
Rk	Name, Year	No
1.	Shane Battier (So.), 1999	36
2.	Shane Battier (Fr.), 1998	29
3.	Shane Battier (Sr.), 2001	26
4.	Dan Meagher (Sr.), 1985	25
	Billy King (Sr.), 1988	25
6.	Bobby Hurley (Fr.), 1990	24
7.	Dan Meagher (Jr.), 1984	22
	David Henderson (Sr.), 1986	22
	Danny Ferry (Sr.), 1989	22
	Shavlik Randolph (Jr.), 2005	22
Not a	an official NCAA stat Duke began tracking charges in 1982	

DUNKS

Rk	Name, Year	No
1.	Marvin Bagley III (Fr.), 2018	98
2.	Mason Plumlee (Sr.), 2013	87
3.	Zion Williamson (Fr.), 2019	72
4.	Jahlil Okafor (Fr.), 2015	64
5.	Jabari Parker (Fr.), 2014	6
6.	Mason Plumlee (Jr.), 2012	60
	Marshall Plumlee (Gr.), 2016	60
8.	Shelden Williams (Sr.), 2006	58
	Wendell Carter Jr. (Fr.), 2018	58
10.	Robert Brickey (Jr.), 1989	56

PERSONAL FOULS

Rk	Name, Year	PF
1.	▲ Brian Zoubek (Sr.), 2010 [1]	138
2.	Dick Groat (Jr.), 1951	128
3.	Lance Thomas (Sr.), 2010	121
4.	Christian Laettner (So.), 1990	120
	Shelden Williams (So.), 2004	120
6.	Mark Alarie (Sr.), 1986	119
	Danny Ferry (Fr.), 1986	119
8.	Dan Meagher (Jr.), 1984	118
9.	Shelden Williams (Sr.), 2006	114
10.	Junior Morgan (Jr.), 1955	113
	•	

TIMES DISQUALIFIED (FOULS)

Rk	Name, Year	DQ
1.	▲Willie Hodge (Sr.), 1976 [1]	14
2.	Junior Morgan (Jr.), 1955	13
3.	Jim Kulpan (Sr.), 1951	10
	Dick Groat (Jr.), 1951	10
	Dick Groat (Sr.), 1952	10
	Bill Riegel (Sr.), 1953	10
7.	Ronnie Mayer (Jr.), 1955	9
	Willie Hodge (Jr.), 1975	9
	George Moses (Sr.), 1976	9
	Taymon Domzalski (Fr.), 1996	9

GAMES PLAYED

Rk	Name, Year	GP
1.	▲ Mark Alarie (Sr.), 1986 [t-1]	40
	▲Tommy Amaker (Jr.), 1986 [t-1]	40
	▲Johnny Dawkins (Sr.), 1986 [t-1]	40
	▲Danny Ferry (Fr.), 1986 [t-1]	40
	▲Billy King (So.), 1986 [t-1]	40
	▲Jon Scheyer (Sr.), 2010 [t-1]	40
	▲Brian Zoubek (Sr.), 2010 [t-1]	40
	▲Lance Thomas (Sr.), 2010 [t-1]	40
	▲ Kyle Singler (Jr.), 2010 [t-1]	40
	▲ Miles Plumlee (So.), 2010 [t-1]	40

Season Records

▲ Mark Alarie (Sr.), 1986 [t-1] ▲ Tommy Amaker (Jr.), 1986 [t-1] ▲ Johnny Dawkins (Sr.), 1986 [t-1] ▲ John Scheyer (Sr.), 2010 [t-1] ▲ Kyle Singler (Jr.), 2010 [t-1] David Henderson (Sr.), 1986 [t-9] Bobby Hurley (So.), 1991 [t-9] Christian Laettner (Jr.), 1991 [t-9] William Avery (So.), 1999 [t-9] Chris Carrawell (Jr.), 1999 [t-9] Shane Battier (Sr.), 2001 [t-9] Mike Dunleavy (So.), 2001 [t-9] Jason Williams (So.), 2001 [t-9]	4 4 4 4 3 3 3 3 3 3
▲Johnny Dawkins (Sr.), 1986 [t-1] ▲Jon Scheyer (Sr.), 2010 [t-1] ▲Kyle Singler (Jr.), 2010 [t-1] David Henderson (Sr.), 1986 [t-9] Bobby Hurley (So.), 1991 [t-9] William Avery (So.), 1991 [t-9] Chris Carrawell (Jr.), 1999 [t-9] Shane Battier (Sr.), 2001 [t-9] Mike Dunleavy (So.), 2001 [t-9]	4 4 4 3 3 3 3 3 3
▲Jon Scheyer (Sr.), 2010 [t-1] ▲Kyle Singler (Jr.), 2010 [t-1] David Henderson (Sr.), 1986 [t-9] Bobby Hurley (So.), 1991 [t-9] Christian Laettner (Jr.), 1991 [t-9] William Avery (So.), 1999 [t-9] Chris Carrawell (Jr.), 1999 [t-9] Shane Battier (Sr.), 2001 [t-9] Mike Dunleavy (So.), 2001 [t-9]	4 4 3 3 3 3 3 3
▲Kyle Singler (Jr.), 2010 [t-1] David Henderson (Sr.), 1986 [t-9] Bobby Hurley (So.), 1991 [t-9] Christian Laettner (Jr.), 1991 [t-9] William Avery (So.), 1999 [t-9] Chris Carrawell (Jr.), 1999 [t-9] Shane Battier (Sr.), 2001 [t-9] Mike Dunleavy (So.), 2001 [t-9]	3 3 3 3 3
David Henderson (Sr.), 1986 [<i>t-9</i>] Bobby Hurley (So.), 1991 [<i>t-9</i>] Christian Laettner (Jr.), 1991 [<i>t-9</i>] William Avery (So.), 1999 [<i>t-9</i>] Chris Carrawell (Jr.), 1999 [<i>t-9</i>] Shane Battier (Sr.), 2001 [<i>t-9</i>] Mike Dunleavy (So.), 2001 [<i>t-9</i>]	3 3 3 3
Bobby Hurley (So.), 1991 [t-9] Christian Laettner (Jr.), 1991 [t-9] William Avery (So.), 1999 [t-9] Chris Carrawell (Jr.), 1999 [t-9] Shane Battier (Sr.), 2001 [t-9] Mike Dunleavy (So.), 2001 [t-9]	3 3 3
Christian Laettner (Jr.), 1991 [<i>t-9</i>] William Avery (So.), 1999 [<i>t-9</i>] Chris Carrawell (Jr.), 1999 [<i>t-9</i>] Shane Battier (Sr.), 2001 [<i>t-9</i>] Mike Dunleavy (So.), 2001 [<i>t-9</i>]	3 3 3
William Avery (So.), 1999 [<i>t-9</i>] Chris Carrawell (Jr.), 1999 [<i>t-9</i>] Shane Battier (Sr.), 2001 [<i>t-9</i>] Mike Dunleavy (So.), 2001 [<i>t-9</i>]	3
Chris Carrawell (Jr.), 1999 [<i>t-9</i>] Shane Battier (Sr.), 2001 [<i>t-9</i>] Mike Dunleavy (So.), 2001 [<i>t-9</i>]	3
Shane Battier (Sr.), 2001 [t-9] Mike Dunleavy (So.), 2001 [t-9]	
Mike Dunleavy (So.), 2001 [t-9]	
	3
	3
Lance Thomas (Sr.), 2010 [t-9]	3
Quinn Cook (Sr.), 2015 [t-9]	3
Tyus Jones (Fr.), 2015 [t-9]	3
Justise Winslow (Fr.), 2015 [t-9]	3
	M
	1,47
	1,43
	1,36
	1,35
	1,34
· · · ·	1,3
	1,33
Johnny Dawkins (Sr.), 1986	1,32
Tyus Jones (Fr.), 2015	1,32
	3
	3
RJ Barrett (Fr.), 2019	3
	3
	3
	3
Kyle Singler (Jr.), 2010	3
DI E-DOLIBI ES	
	N
Art Heyman (Sr.), 1963	
vs. Virginia, 2/28/1963 (21 points, 18 rebounds, 10 assists)	
Gene Banks (Fr.), 1978	
vs. NC State, 2/16/2019 (23 points, 11 rebounds, 10 assists)	
BLE-DOUBLES	
Name, Year	N
Mike Lewis (Sr.), 1968 [t-6]	2
Randy Denton (Sr.), 1971 [t-11]	2
Marvin Bagley III (Fr.), 2018 [t-11]	2
Mike Gminski (So.), 1978 [t-17]	
Shelden Williams (Sr.), 2006 [t-17]	
Mike Gminski (Sr.), 1980 [t-25]	2
Shelden Williams (Jr.), 2005 [t-25]	2
·	
	Justise Winslow (Fr.), 2015 [t-9] JTES PLAYED Name, Year A Jon Scheyer (Sr.), 2010 [t] Kyle Singler (Jr.), 2010 Quinn Cook (Sr.), 2015 Shane Battier (Sr.), 2001 Bobby Hurley (So.), 1991 Nolan Smith (Jr.), 2010 RJ Barrett (Fr.), 2019 JJ. Redick (Sr.), 2006 Johnny Dawkins (Sr.), 1986 Tyus Jones (Fr.), 2015 BLE-FIGURE SCORING GAMES Name, Year Mark Alarie (Sr.), 1986 Johnny Dawkins (Sr.), 1986 Johnny Dawkins (Sr.), 1986 Elton Brand (So.), 1999 Jon Scheyer (Sr.), 2010 RJ Barrett (Fr.), 2019 Christian Laettner (Jr.), 1991 Shane Battier (Sr.), 2001 Jason Williams (So.), 2001 JJ. Redick (Sr.), 2006 Nolan Smith (Jr.), 2010 Kyle Singler (Jr.), 2010 **LE-DOUBLES** Name, Years Art Heyman (Sr.), 1963 vs. Virginia, 2/28/1963 (21 points, 18 rebounds, 10 assists) Gene Banks (Fr.), 1978 vs. Lehigh, 1/9/1978 (13 points, 12 rebounds, 10 blocked shots) RJ Barrett (Fr.), 2019 vs. NC State, 2/16/2019 (23 points, 11 rebounds, 10 assists) BLE-DOUBLES Name, Year Mike Lewis (Sr.), 1968 [t-6] Randy Denton (Sr.), 1971 [t-11] Marvin Bagley III (Fr.), 2018 [t-17] Mike Gminski (So.), 1978 [t-17] Mike Gminski (So.), 1978 [t-17] Mike Gminski (Sr.), 1980 [t-25]

	ST 20-20 GAMES (POINTS-REBOUNDS)	No
Rk 1.	Name, Year Mike Lewis (Sr.), 1968	No 3
1.	Randy Denton (Jr.), 1970	3
3.	Randy Denton (Sr.), 1971	2
4.		1
	Art Heyman (So.), 1961	1
	Art Heyman (Jr.), 1962	1
	Art Heyman (Sr.), 1963	1
	Mike Lewis (Jr.), 1967	1
	Randy Denton (So.), 1969	1
	Elton Brand (So.), 1999	1
	Jahlil Okafor (Fr.), 2015	1
	Marvin Bagley III (Fr.), 2018	1
MO	ST 20-POINT GAMES	
Rk	Name, Year	No
1.	Dick Groat (Jr.), 1951	28
	J.J. Redick (Sr.), 2006 [t-2]	28
3.	Johnny Dawkins (Sr.), 1986 [t-6]	26
	RJ Barrett (Fr.), 2019 [t-6]	26
5.	Jeff Mullins (Sr.), 1964 [t-10]	25
6.	Dick Groat (Sr.), 1952	24
	Art Heyman (Sr.), 1963	24
	Jason Williams (So.), 2001	24
9.	2 1 11	23
	Jim Spanarkel (Jr.), 1978	23
	Zion Williamson (Fr.), 2019	23
۸O	ST 30-POINT GAMES	
nu: Rk	Name, Year	No
1.	•	14
2.	Bob Verga (Sr.), 1967 [t-8]	10
3.	•	9
	Dick Groat (Sr.), 1952	9
5.	Mike Lewis (Sr.), 1968	8
6.	Art Heyman (So.), 1961	7
	Art Heyman (Jr.), 1962	7
	Marvin Bagley III (Fr.), 2018	7
9.	Randy Denton (Jr.), 1970	6
	Tate Armstrong (Jr.), 1976	6
	Jason Williams (So.), 2001	6
	RJ Barrett (Fr.), 2019	6
MΩ	ST 40-POINT GAMES	
Rk	Name, Year	No
1.	Dick Groat (Sr.), 1952	3
	J.J. Redick (Sr.), 2006 [t-4]	3
3.		2
4.		1
	Jeff Mullins (Sr.), 1964	1
	Bob Verga (Sr.), 1967	1
	Danny Ferry (Sr.), 1989	1
	77.40 PEROUND 2 : : : 2	
	ST 10-REBOUND GAMES	ы
Rk 1.	Name, Year Mike Lewis (Sr.), 1968	No 24
2.		23
3.		22
J.	Shelden Williams (Sr.), 2006	22
	Marvin Bagley III (Fr.), 2018	
		22
6		22
6.	Randy Denton (So.), 1969	21
6.	Randy Denton (So.), 1969 Bob Fleischer (Jr.), 1974	21 21
6.	Randy Denton (So.), 1969 Bob Fleischer (Jr.), 1974 Mike Gminski (So.), 1978	21 21 21
	Randy Denton (So.), 1969 Bob Fleischer (Jr.), 1974	21 21
10.	Randy Denton (So.), 1969 Bob Fleischer (Jr.), 1974 Mike Gminski (So.), 1978 Mike Gminski (Sr.), 1980 Elton Brand (So.), 1999	21 21 21 21
10. //0 5	Randy Denton (So.), 1969 Bob Fleischer (Jr.), 1974 Mike Gminski (So.), 1978 Mike Gminski (Sr.), 1980 Elton Brand (So.), 1999	21 21 21 21 20
10. /10 : Rk	Randy Denton (So.), 1969 Bob Fleischer (Jr.), 1974 Mike Gminski (So.), 1978 Mike Gminski (Sr.), 1980 Elton Brand (So.), 1999 ST 15-REBOUND GAMES Name, Year	21 21 21 21 20 No
10. /10 : Rk 1.	Randy Denton (So.), 1969 Bob Fleischer (Jr.), 1974 Mike Gminski (So.), 1978 Mike Gminski (Sr.), 1980 Elton Brand (So.), 1999 ST 15-REBOUND GAMES Name, Year Mike Lewis (Sr.), 1968	21 21 21 21 20 No 16
10. /10 : Rk	Randy Denton (So.), 1969 Bob Fleischer (Jr.), 1974 Mike Gminski (So.), 1978 Mike Gminski (Sr.), 1980 Elton Brand (So.), 1999 ST 15-REBOUND GAMES Name, Year Mike Lewis (Sr.), 1968 Randy Denton (So.), 1969	21 21 21 21 20 No 16
10. /10 : Rk 1.	Randy Denton (So.), 1969 Bob Fleischer (Jr.), 1974 Mike Gminski (So.), 1978 Mike Gminski (Sr.), 1980 Elton Brand (So.), 1999 ST 15-REBOUND GAMES Name, Year Mike Lewis (Sr.), 1968 Randy Denton (So.), 1969 Randy Denton (Jr.), 1970	21 21 21 21 20 No 16 9
10. /10 : Rk 1.	Randy Denton (So.), 1969 Bob Fleischer (Jr.), 1974 Mike Gminski (So.), 1978 Mike Gminski (Sr.), 1980 Elton Brand (So.), 1999 ST 15-REBOUND GAMES Name, Year Mike Lewis (Sr.), 1968 Randy Denton (So.), 1969 Randy Denton (Jr.), 1970 Randy Denton (Sr.), 1971	21 21 21 20 No 16 9
10. /10: Rk 1. 2.	Randy Denton (So.), 1969 Bob Fleischer (Jr.), 1974 Mike Gminski (So.), 1978 Mike Gminski (Sr.), 1980 Elton Brand (So.), 1999 ST 15-REBOUND GAMES Name, Year Mike Lewis (Sr.), 1968 Randy Denton (So.), 1969 Randy Denton (Jr.), 1970 Randy Denton (Sr.), 1971 Alan Shaw (Jr.), 1972	21 21 21 20 No 16 9 9
10. /10 : Rk 1.	Randy Denton (So.), 1969 Bob Fleischer (Jr.), 1974 Mike Gminski (So.), 1978 Mike Gminski (Sr.), 1980 Elton Brand (So.), 1999 ST 15-REBOUND GAMES Name, Year Mike Lewis (Sr.), 1968 Randy Denton (So.), 1969 Randy Denton (Jr.), 1970 Randy Denton (Sr.), 1971 Alan Shaw (Jr.), 1972 Mike Lewis (Jr.), 1972	21 21 21 20 No 16 9 9 9
10. MOS Rk 1. 2.	Randy Denton (So.), 1969 Bob Fleischer (Jr.), 1974 Mike Gminski (So.), 1978 Mike Gminski (Sr.), 1980 Elton Brand (So.), 1999 ST 15-REBOUND GAMES Name, Year Mike Lewis (Sr.), 1968 Randy Denton (So.), 1969 Randy Denton (Jr.), 1970 Randy Denton (Sr.), 1971 Alan Shaw (Jr.), 1972 Mike Lewis (Jr.), 1972 Mike Lewis (Jr.), 1967 Marvin Bagley III (Fr.), 2018	21 21 21 20 No 16 9 9 9
10. Rk 1. 2.	Randy Denton (So.), 1969 Bob Fleischer (Jr.), 1974 Mike Gminski (So.), 1978 Mike Gminski (Sr.), 1980 Elton Brand (So.), 1999 ST 15-REBOUND GAMES Name, Year Mike Lewis (Sr.), 1968 Randy Denton (So.), 1969 Randy Denton (Jr.), 1970 Randy Denton (Jr.), 1971 Alan Shaw (Jr.), 1972 Mike Lewis (Jr.), 1967 Marvin Bagley III (Fr.), 2018 Bob Fleischer (Jr.), 1974	21 21 21 20 No 16 9 9 9 9 9
10. Rk 1. 2.	Randy Denton (So.), 1969 Bob Fleischer (Jr.), 1974 Mike Gminski (So.), 1978 Mike Gminski (Sr.), 1980 Elton Brand (So.), 1999 ST 15-REBOUND GAMES Name, Year Mike Lewis (Sr.), 1968 Randy Denton (So.), 1969 Randy Denton (Jr.), 1970 Randy Denton (Sr.), 1971 Alan Shaw (Jr.), 1972 Mike Lewis (Jr.), 1967 Marvin Bagley III (Fr.), 2018 Bob Fleischer (Jr.), 1974 Mike Lewis (So.), 1966	21 21 21 20 No 16 9 9 9 9 8 8 8
10. MOS Rk 1. 2.	Randy Denton (So.), 1969 Bob Fleischer (Jr.), 1974 Mike Gminski (So.), 1978 Mike Gminski (Sr.), 1980 Elton Brand (So.), 1999 ST 15-REBOUND GAMES Name, Year Mike Lewis (Sr.), 1968 Randy Denton (So.), 1969 Randy Denton (Jr.), 1970 Randy Denton (Sr.), 1971 Alan Shaw (Jr.), 1972 Mike Lewis (Jr.), 1967 Marvin Bagley III (Fr.), 2018 Bob Fleischer (Jr.), 1974 Mike Lewis (So.), 1966 Mike Gminski (Fr.), 1977	21 21 21 20 No 16 9 9 9 9 9 8 8 8
10. MOS Rk 1. 2.	Randy Denton (So.), 1969 Bob Fleischer (Jr.), 1974 Mike Gminski (So.), 1978 Mike Gminski (Sr.), 1980 Elton Brand (So.), 1999 ST 15-REBOUND GAMES Name, Year Mike Lewis (Sr.), 1968 Randy Denton (So.), 1969 Randy Denton (Jr.), 1970 Randy Denton (Sr.), 1971 Alan Shaw (Jr.), 1972 Mike Lewis (Jr.), 1972 Mike Lewis (Jr.), 1974 Marvin Bagley III (Fr.), 2018 Bob Fleischer (Jr.), 1974 Mike Lewis (So.), 1966 Mike Gminski (Fr.), 1977 Mike Gminski (Fr.), 1977	21 21 21 20 No 16 9 9 9 9 9 8 8 8 8
10. MO3 Rk 1. 2.	Randy Denton (So.), 1969 Bob Fleischer (Jr.), 1974 Mike Gminski (So.), 1978 Mike Gminski (Sr.), 1980 Elton Brand (So.), 1999 ST 15-REBOUND GAMES Name, Year Mike Lewis (Sr.), 1968 Randy Denton (So.), 1969 Randy Denton (Jr.), 1970 Randy Denton (Sr.), 1971 Alan Shaw (Jr.), 1972 Mike Lewis (Jr.), 1967 Marvin Bagley III (Fr.), 2018 Bob Fleischer (Jr.), 1974 Mike Lewis (So.), 1966 Mike Gminski (Fr.), 1977	21 21 21 20 No 16 9 9 9 9 9 8 8 8

1.	Name, Year Mike Lewis (Sr.), 1968 [t-3]	No.
2.	Randy Denton (So.), 1969	
۲.	Randy Denton (Jr.), 1970	
4.	Mike Lewis (So.), 1966	
٦.	Randy Denton (Sr.), 1971	
6.	Carroll Youngkin (So.), 1959	·
0.	Art Heyman (So.), 1961	
	Art Heyman (Jr.), 1962	
	Art Heyman (Sr.), 1963	
	Jack Marin(Jr.), 1965	
	Mike Lewis (Jr.), 1967	
	Cherokee Parks (Jr.), 1994	
	Elton Brand (So.), 1999	
	Miles Plumlee (Jr.), 2012	
	Jahlil Okafor (Fr.), 2015	
	Marvin Bagley III (Fr.), 2018	
	mar viir bagicy iii (11.), 2010	
IOS Rk	ST 10-ASSIST GAMES Name, Year	N
1		.,
١.	Bobby Hurley (Jr.), 1992	
3.		
4.		
٦.	Jason Williams (Fr.), 2000	
6.	Jason Williams (So.), 2001	
7.		
	Quin Snyder (Sr.), 1989	
	Chris Duhon (So.), 2002	
	Chris Duhon (Jr.), 2003	
	Trevon Duval (Fr.), 2018	
	Tre Jones (So.), 2020	
ius Rk	ST 5-BLOCKED SHOT GAMES Name, Year	No
1.	Shelden Williams (Sr.), 2006	12
2.	Shelden Williams (Jr.), 2005	10
3.	Shelden Williams (So.), 2004	
4.	Mike Gminski (So.), 1978	
5.	Mike Gminski (Fr.), 1977	(
6.	Mike Gminski (Sr.), 1980	!
	Josh McRoberts (So.), 2007	
8.	Cherokee Parks (Jr.), 1994	
	Amile Jefferson (Gr.), 2017	
0.	Cherokee Parks (So.), 1993	
	Elton Brand (So.), 1999	
	Shane Battier (Jr.), 2000	
	Shane Battier (Sr.), 2001	
	Mason Plumlee (So.), 2011	

◆ - NCAA Record; ▲ - ACC Record [#] - ACC All-Time Career Ranking

Attendance Records

	ionaanoo moodiao				
SEAS	ON BY TOTAL ATTENDANCE				
	Total Attendance	Season	Games	Average	Note
1.	679,274	2009-10	40	16,982	National Champions
2.	664,147	2014-15	39	17,029	National Champions
3.	650,550	2000-01	39	16,681	National Champions
4.	581,050	1998-99	39	14,899	NCAA Finalist
5.	577,955	1990-91	39	14,819	National Champions
6.	575,478	2018-19	38	15,145	NCAA Elite Eight
7.	544,047	1991-92	36	15,112	National Champions
8.	537,381	2003-04	37	14,524	NCAA Final Four
9.	504,777	2010-11	37	13,643	NCAA Sweet 16
10.	498,659	2005-06	36	13,852	NCAA Regional Semifinalist
11.	481,133	2008-09	37	13,004	NCAA Regional Semifinalist
AVER	AGE PER GAME				
	Average	Season	Games	Total	Note
1.	17,029	2014-15	39	664,147	National Champions
2.	16,982	2009-10	40	679,274	National Champions
3.	16,681	2000-01	39	650,550	National Champions
4.	15,145	2018-19	38	575,478	NCAA Elite Eight
5.	15,112	1991-92	36	544,047	National Champions
6.	14,899	1998-99	39	581,050	NCAA Finalist
7.	14,819	1990-91	39	577,955	National Champions
8.	14,524	2003-04	37	537,381	NCAA Final Four
9.	13,852	2005-06	36	498,659	NCAA Regional Semifinalist
10.	13,643	2010-11	37	504,777	NCAA Sweet 16
11.	13,004	2008-09	37	481,133	NCAA Regional Semifinalist
SINGL	LE GAME			- "	. lou
	Attendance	Date	Opponent	Result	Arena/City
1.	72,238	4/4/2015	Michigan State	W, 81-61 (National Semifinal)	Lucas Oil Field/Indianapolis, Ind.
2.	71,149	4/6/2015	Wisconsin	W, 68-63 (National Championship)	Lucas Oil Field/Indianapolis, Ind.
3.	71,298	4/3/2010	West Virginia	W, 78-57 (National Semifinal)	Lucas Oil Field/Indianapolis, Ind.
4.	70,930	4/5/2010	Butler	W, 61-59 (National Championship)	Lucas Oil Field/Indianapolis, Ind.
5.	50,379	4/6/1992	Michigan	W, 71-51 (National Championship)	Metrodome/Minneapolis, Minn.
6.	50,379	4/4/1992	Indiana	W, 81-78 (National Semifinal)	Metrodome/Minneapolis, Minn.
7.	47,492	3/28/2010	Baylor	W, 78-71 (Elite Eight)	Reliant Stadium/Houston, Texas
8.	47,100	4/1/1991	Kansas	W, 72-65 (National Championship)	Hoosier Dome/Indianapolis, Ind.
CINCI	I CAME (ON CAMPUS VENUE)				
SINGL	LE GAME (ON-CAMPUS VENUE)	Data	Opposest	D#	Arena/City
1	Attendance	Date	Opponent	Result	
l. 2.	◆35,642 25,446	2/23/2019	Syracuse	W, 75-65	Carrier Dome/Syracuse, N.Y. Carrier Dome/Syracuse, N.Y.
۷.	35,446 35,446	2/14/2015 2/1/2014	Syracuse Syracuse	W, 80-72 L, 89-91	Carrier Dome/Syracuse, N.Y. Carrier Dome/Syracuse, N.Y.
1	30,331	2/1/2014		L, 75-78	Carrier Dome/Syracuse, N.Y.
4.	30,331	2/22/2011	Syracuse	L, 15-18	Carrier Dome/Syracuse, N.Y.





Duke defeated Wisconsin in the 2015 National Championship at Lucas Oil Stadium before a crowd of 71,149.

Game Records

POINTS

1.	▲ Danny Ferry (Sr.) at Miami, 12/10/1988 [1]	58
2.	Dick Groat (Sr.) vs. North Carolina, 2/29/1952	48
3.	Dick Groat (Sr.) vs. George Washington, 2/2/1952	46
<u>4.</u> 5.	Jeff Mullins (Sr.) vs. Villanova, 3/13/1964 Tate Armstrong (Jr.) vs. Clemson, 2/25/1976	43
6.	Bob Verga (Sr.) vs. Ohio State, 12/29/1966	4
0.	J.J. Redick (Sr.) vs. Texas, 12/10/2005	4
	J.J. Redick (Sr.) at Georgetown, 1/21/2006	4
9.	Dick Groat (Sr.) at South Carolina, 2/23/1952	40
	Art Heyman (Sr.) vs. North Carolina, 2/23/1963	40
	Tate Armstrong (Jr.) vs. NC State, 2/18/1976	40
	J.J. Redick (Sr.) vs. Virginia, 1/28/2006	40
13.	Art Heyman (Jr.) at South Carolina, 12/13/1961	39
	Bob Verga (Sr.) at Wake Forest, 2/28/1967	39
1/	Gary Melchionni (Sr.) vs. Maryland, 2/3/1973	39
16.	Bill Reigel (Sr.) at Wake Forest, 2/12/1953	38
	Ronnie Mayer (Sr.) vs. Maryland, 1/14/1956 Art Heyman (Jr.) vs. Maryland, 1/13/1962	38 38
	Bob Verga (Sr.) vs. Penn State, 1/3/1967	38
	Tate Armstrong (Jr.) at Virginia, 2/11/1976	38
	Jason Williams (Jr.) vs. Kentucky, 12/18/2001	38
	J.J. Redick (Jr.) vs. Wake Forest, 2/20/2005	38
4ctiv	e, Game: Wendell Moore Jr., 2/25/2020 vs. Wake Forest - 25;	- 00
ı	Nendell Moore Jr., 1/6/2021 vs. Boston College - 25	
	h K Era, Game: Danny Ferry at Miami, 12/10/1988 - 58	
	Play, Game: Tate Armstrong vs. Clemson, 2/25/1976 - 42 hern Conference Play, Game: Dick Groat vs. North Carolina, 2/29/1952 -	10
	season, Game: Jeff Mullins vs. Villanova, 2/13/1964 - 43	40
	Fournament, Game: Bob Verga vs. Virginia, 3/9/1967 - 35;	
	I.J. Redick vs. NC State, 3/12/2005 - 35	
	Tournament, Game: Jeff Mullins vs. Villanova, 2/13/1964 - 43	
	eron Indoor Stadium, Game: Dick Groat vs. N. Carolina, 2/29/1952 - 48 Inman, Game: Zion Williamson vs. Syracuse, 1/14/2019 - 35	
	omore, Game: Bill Reigel at Wake Forest, 2/12/1953 - 38;	
	lason Williams vs. Kentucky, 12/18/2001 - 38	
	or, Game: Tate Armstrong vs. Clemson, 2/26/1976 - 42	
	or, Game: Danny Ferry at Miami, 12/10/1988 - 58 Geason Opener: Art Heyman vs. Davidson, 12/1/1962 - 36	
n a (Conference Onener: Luke Kennard at Virginia Tech. 12/31/2016 - 34	
	Conference Opener: Luke Kennard at Virginia Tech, 12/31/2016 - 34 he Bench: Grayson Allen vs. VCU, 11/20/2015 - 30	
Off th	he Bench: Grayson Allen vs. VCU, 11/20/2015 - 30	
Off th	he Bench: Grayson Allen vs. VCU, 11/20/2015 - 30 LD GOALS MADE	
off th	he Bench: Grayson Allen vs. VCU, 11/20/2015 - 30 LD GOALS MADE Name vs. Opponent, Date	FC
FIEL Rk 1.	he Bench: Grayson Allen vs. VCU, 11/20/2015 - 30 LD GOALS MADE Name vs. Opponent, Date Danny Ferry (Sr.) at Miami, 12/10/1988 [2]	23
off th	he Bench: Grayson Allen vs. VCU, 11/20/2015 - 30 LD GOALS MADE Name vs. Opponent, Date Danny Ferry (Sr.) at Miami, 12/10/1988 [2] Dick Groat (Sr.) vs. North Carolina, 2/29/1952	23 19
FIEI Rk 1. 2.	he Bench: Grayson Allen vs. VCU, 11/20/2015 - 30 LD GOALS MADE Name vs. Opponent, Date Danny Ferry (Sr.) at Miami, 12/10/1988 [2] ■ Dick Groat (Sr.) vs. North Carolina, 2/29/1952 Jeff Mullins (Sr.) vs. Villanova, 3/13/1964 [t-8]	23 19 19
FIEL Rk 1.	he Bench: Grayson Allen vs. VCU, 11/20/2015 - 30 LD GOALS MADE Name vs. Opponent, Date Danny Ferry (Sr.) at Miami, 12/10/1988 [2] ■ Dick Groat (Sr.) vs. North Carolina, 2/29/1952 Jeff Mullins (Sr.) vs. Villanova, 3/13/1964 [t-8] Jack Marin (Sr.) vs. Wake Forest, 1/15/1966	23 19 19 18
FIEL Rk 1. 2.	ne Bench: Grayson Allen vs. VCU, 11/20/2015 - 30 LD GOALS MADE Name vs. Opponent, Date Danny Ferry (Sr.) at Miami, 12/10/1988 [2] ■ Dick Groat (Sr.) vs. North Carolina, 2/29/1952 Jeff Mullins (Sr.) vs. Villanova, 3/13/1964 [t-8] Jack Marin (Sr.) vs. Wake Forest, 1/15/1966 Tate Armstrong (Jr.) vs. Clemson, 2/25/1976	23 19 19 18 18
Off th FIEL Rk 1. 2. 4.	he Bench: Grayson Allen vs. VCU, 11/20/2015 - 30 LD GOALS MADE Name vs. Opponent, Date Danny Ferry (Sr.) at Miami, 12/10/1988 [2] ■ Dick Groat (Sr.) vs. North Carolina, 2/29/1952 Jeff Mullins (Sr.) vs. Villanova, 3/13/1964 [t-8] Jack Marin (Sr.) vs. Wake Forest, 1/15/1966 Tate Armstrong (Jr.) vs. Clemson, 2/25/1976 Gary Melchionni (Sr.) vs. Maryland, 2/3/1973	23 19 19 18 18
FIEL Rk 1. 2.	ne Bench: Grayson Allen vs. VCU, 11/20/2015 - 30 LD GOALS MADE Name vs. Opponent, Date Danny Ferry (Sr.) at Miami, 12/10/1988 [2] ■ Dick Groat (Sr.) vs. North Carolina, 2/29/1952 Jeff Mullins (Sr.) vs. Villanova, 3/13/1964 [t-8] Jack Marin (Sr.) vs. Wake Forest, 1/15/1966 Tate Armstrong (Jr.) vs. Clemson, 2/25/1976 Gary Melchionni (Sr.) vs. Maryland, 2/3/1973 Dick Groat (Sr.) vs. George Washington, 2/2/1952	23 19 19 18 18 17
Off th FIEL Rk 1. 2. 4.	ne Bench: Grayson Allen vs. VCU, 11/20/2015 - 30 LD GOALS MADE Name vs. Opponent, Date Danny Ferry (Sr.) at Miami, 12/10/1988 [2] □ Dick Groat (Sr.) vs. North Carolina, 2/29/1952 Jeff Mullins (Sr.) vs. Villanova, 3/13/1964 [t-8] Jack Marin (Sr.) vs. Wake Forest, 1/15/1966 Tate Armstrong (Jr.) vs. Clemson, 2/25/1976 Gary Melchionni (Sr.) vs. Maryland, 2/3/1973 Dick Groat (Sr.) vs. George Washington, 2/2/1952 Dick Groat (Sr.) at South Carolina, 2/23/1952	23 19 19 18 18 17 16
Off th FIEL Rk 1. 2. 4.	ne Bench: Grayson Allen vs. VCU, 11/20/2015 - 30 LD GOALS MADE Name vs. Opponent, Date Danny Ferry (Sr.) at Miami, 12/10/1988 [2] □ Dick Groat (Sr.) vs. North Carolina, 2/29/1952 Jeff Mullins (Sr.) vs. Villanova, 3/13/1964 [t-8] Jack Marin (Sr.) vs. Wake Forest, 1/15/1966 Tate Armstrong (Jr.) vs. Clemson, 2/25/1976 Gary Melchionni (Sr.) vs. Maryland, 2/3/1973 Dick Groat (Sr.) vs. George Washington, 2/2/1952 Dick Groat (Sr.) at South Carolina, 2/23/1952 Art Heyman (Jr.) at South Carolina, 12/13/1961	23 19 18 18 18 17 16 16
Off th FIEL Rk 1. 2. 4.	ne Bench: Grayson Allen vs. VCU, 11/20/2015 - 30 LD GOALS MADE Name vs. Opponent, Date Danny Ferry (Sr.) at Miami, 12/10/1988 [2] □ Dick Groat (Sr.) vs. North Carolina, 2/29/1952 Jeff Mullins (Sr.) vs. Villanova, 3/13/1964 [t-8] Jack Marin (Sr.) vs. Wake Forest, 1/15/1966 Tate Armstrong (Jr.) vs. Clemson, 2/25/1976 Gary Melchionni (Sr.) vs. Maryland, 2/3/1973 Dick Groat (Sr.) vs. George Washington, 2/2/1952 Dick Groat (Sr.) at South Carolina, 2/23/1961 Bob Verga (Sr.) vs. Ohio State, 12/29/1966	23 19 18 18 18 17 16 16 16
Off th FIEL Rk 1. 2. 4.	he Bench: Grayson Allen vs. VCU, 11/20/2015 - 30 LD GOALS MADE Name vs. Opponent, Date Danny Ferry (Sr.) at Miami, 12/10/1988 [2] ■ Dick Groat (Sr.) vs. North Carolina, 2/29/1952 Jeff Mullins (Sr.) vs. Villanova, 3/13/1964 [t-8] Jack Marin (Sr.) vs. Wake Forest, 1/15/1966 Tate Armstrong (Jr.) vs. Clemson, 2/25/1976 Gary Melchionni (Sr.) vs. Maryland, 2/3/1973 Dick Groat (Sr.) vs. George Washington, 2/2/1952 Dick Groat (Sr.) vs. George Washington, 2/2/1952 Art Heyman (Jr.) at South Carolina, 12/13/1961 Bob Verga (Sr.) vs. Ohio State, 12/29/1966 Bob Verga (Sr.) vs. Penn State, 1/3/1967	23 19 18 18 18 17 16 16 16
Off th FIEL Rk 1. 2. 4.	ne Bench: Grayson Allen vs. VCU, 11/20/2015 - 30 LD GOALS MADE Name vs. Opponent, Date Danny Ferry (Sr.) at Miami, 12/10/1988 [2] ■ Dick Groat (Sr.) vs. North Carolina, 2/29/1952 Jeff Mullins (Sr.) vs. Villanova, 3/13/1964 [t-8] Jack Marin (Sr.) vs. Wake Forest, 1/15/1966 Tate Armstrong (Jr.) vs. Clemson, 2/25/1976 Gary Melchionni (Sr.) vs. Maryland, 2/3/1973 Dick Groat (Sr.) vs. George Washington, 2/2/1952 Dick Groat (Sr.) at South Carolina, 2/23/1952 Art Heyman (Jr.) at South Carolina, 12/13/1961 Bob Verga (Sr.) vs. Ohio State, 12/29/1966 Bob Verga (Sr.) vs. Penn State, 1/3/1967 Randy Denton (Jr.) at Clemson, 2/4/1970	23 19 18 18 18 16 16 16 16
Off th FIEL Rk 1. 2. 4.	ne Bench: Grayson Allen vs. VCU, 11/20/2015 - 30 LD GOALS MADE Name vs. Opponent, Date Danny Ferry (Sr.) at Miami, 12/10/1988 [2] □ Dick Groat (Sr.) vs. North Carolina, 2/29/1952 Jeff Mullins (Sr.) vs. Villanova, 3/13/1964 [t-8] Jack Marin (Sr.) vs. Wake Forest, 1/15/1966 Tate Armstrong (Jr.) vs. Clemson, 2/25/1976 Gary Melchionni (Sr.) vs. Maryland, 2/3/1973 Dick Groat (Sr.) vs. George Washington, 2/21/1952 Dick Groat (Sr.) at South Carolina, 2/23/1952 Art Heyman (Jr.) at South Carolina, 12/13/1961 Bob Verga (Sr.) vs. Ohio State, 12/29/1966 Bob Verga (Sr.) vs. Penn State, 1/3/1967 Randy Denton (Jr.) at Clemson, 2/4/1970 Randy Denton (Jr.) vs. Utah, 3/14/1970	23 19 18 18 18 16 16 16 16
Off th FIEL Rk 1. 2. 4.	ne Bench: Grayson Allen vs. VCU, 11/20/2015 - 30 LD GOALS MADE Name vs. Opponent, Date Danny Ferry (Sr.) at Miami, 12/10/1988 [2] □ Dick Groat (Sr.) vs. North Carolina, 2/29/1952 Jeff Mullins (Sr.) vs. Villanova, 3/13/1964 [t-8] Jack Marin (Sr.) vs. Wake Forest, 1/15/1966 Tate Armstrong (Jr.) vs. Clemson, 2/25/1976 Gary Melchionni (Sr.) vs. Maryland, 2/3/1973 Dick Groat (Sr.) vs. George Washington, 2/2/1952 Dick Groat (Sr.) at South Carolina, 2/23/1952 Art Heyman (Jr.) at South Carolina, 12/13/1961 Bob Verga (Sr.) vs. Penn State, 1/3/1967 Randy Denton (Jr.) at Clemson, 2/4/1970 Randy Denton (Jr.) vs. Utah, 3/14/1970 Tate Armstrong (Jr.) vs. Maryland, 2/7/1976	23 19 18 18 17 16 16 16 16 16
Off th FIEL Rk 1. 2. 4.	ne Bench: Grayson Allen vs. VCU, 11/20/2015 - 30 LD GOALS MADE Name vs. Opponent, Date Danny Ferry (Sr.) at Miami, 12/10/1988 [2] □ Dick Groat (Sr.) vs. North Carolina, 2/29/1952 Jeff Mullins (Sr.) vs. Villanova, 3/13/1964 [t-8] Jack Marin (Sr.) vs. Wake Forest, 1/15/1966 Tate Armstrong (Jr.) vs. Clemson, 2/25/1976 Gary Melchionni (Sr.) vs. Maryland, 2/3/1973 Dick Groat (Sr.) vs. George Washington, 2/21/1952 Dick Groat (Sr.) at South Carolina, 2/23/1952 Art Heyman (Jr.) at South Carolina, 12/13/1961 Bob Verga (Sr.) vs. Ohio State, 12/29/1966 Bob Verga (Sr.) vs. Penn State, 1/3/1967 Randy Denton (Jr.) at Clemson, 2/4/1970 Randy Denton (Jr.) vs. Utah, 3/14/1970	23 19 18 18 18 16 16 16 16
FIEL Rk 1. 2. 4. 6. 7.	ne Bench: Grayson Allen vs. VCU, 11/20/2015 - 30 LD GOALS MADE Name vs. Opponent, Date Danny Ferry (Sr.) at Miami, 12/10/1988 [2] □ Dick Groat (Sr.) vs. North Carolina, 2/29/1952 Jeff Mullins (Sr.) vs. Villanova, 3/13/1964 [t-8] Jack Marin (Sr.) vs. Wake Forest, 1/15/1966 Tate Armstrong (Jr.) vs. Clemson, 2/25/1976 Gary Melchionni (Sr.) vs. Maryland, 2/3/1973 Dick Groat (Sr.) vs. George Washington, 2/2/1952 Dick Groat (Sr.) at South Carolina, 2/23/1952 Art Heyman (Jr.) at South Carolina, 12/13/1961 Bob Verga (Sr.) vs. Ohio State, 12/29/1966 Bob Verga (Sr.) vs. Penn State, 1/3/1967 Randy Denton (Jr.) at Clemson, 2/4/1970 Randy Denton (Jr.) vs. Utah, 3/14/1970 Tate Armstrong (Jr.) vs. Maryland, 2/7/1976 Vince Taylor (Sr.) vs. Clemson, 2/24/1982	23 19 18 18 17 16 16 16 16 16
FIEL Rk 1. 2. 4. 6. 7.	ne Bench: Grayson Allen vs. VCU, 11/20/2015 - 30 LD GOALS MADE Name vs. Opponent, Date Danny Ferry (Sr.) at Miami, 12/10/1988 [2] ■ Dick Groat (Sr.) vs. North Carolina, 2/29/1952 Jeff Mullins (Sr.) vs. Villanova, 3/13/1964 [t-8] Jack Marin (Sr.) vs. Wake Forest, 1/15/1966 Tate Armstrong (Jr.) vs. Clemson, 2/25/1976 Gary Melchionni (Sr.) vs. Maryland, 2/3/1973 Dick Groat (Sr.) vs. George Washington, 2/2/1952 Dick Groat (Sr.) vs. George Washington, 2/2/1952 Dick Groat (Sr.) vs. South Carolina, 2/23/1965 Art Heyman (Jr.) at South Carolina, 12/13/1961 Bob Verga (Sr.) vs. Ohio State, 12/29/1966 Bob Verga (Sr.) vs. Penn State, 1/3/1967 Randy Denton (Jr.) at Clemson, 2/4/1970 Randy Denton (Jr.) vs. Utah, 3/14/1970 Tate Armstrong (Jr.) vs. Maryland, 2/7/1976 Vince Taylor (Sr.) vs. Clemson, 2/24/1982	23 19 18 18 17 16 16 16 16 16 16 16
FIEL Rk 1. 2. 4. 6. 7.	LD GOALS MADE Name vs. Opponent, Date Danny Ferry (Sr.) at Miami, 12/10/1988 [2] □ Dick Groat (Sr.) vs. North Carolina, 2/29/1952 Jeff Mullins (Sr.) vs. Villanova, 3/13/1964 [t-8] Jack Marin (Sr.) vs. Wake Forest, 1/15/1966 Tate Armstrong (Jr.) vs. Clemson, 2/25/1976 Gary Melchionni (Sr.) vs. Maryland, 2/3/1973 Dick Groat (Sr.) vs. George Washington, 2/2/1952 Dick Groat (Sr.) at South Carolina, 2/23/1952 Art Heyman (Jr.) at South Carolina, 12/13/1961 Bob Verga (Sr.) vs. Ohio State, 12/29/1966 Bob Verga (Sr.) vs. Penn State, 1/3/1967 Randy Denton (Jr.) vs. Utah, 3/14/1970 Tate Armstrong (Jr.) vs. Utah, 3/14/1970 Tate Armstrong (Jr.) vs. Clemson, 2/24/1982 ST FIELD GOALS MADE (NO MISSES) Name vs. Opponent, Date	23 19 18 18 17 16 16 16 16 16 16 16 16 16 16 16 16 16
FIEL Rk 1. 2. 4. 6. 7.	De Bench: Grayson Allen vs. VCU, 11/20/2015 - 30 LD GOALS MADE Name vs. Opponent, Date Danny Ferry (Sr.) at Miami, 12/10/1988 [2] □ Dick Groat (Sr.) vs. North Carolina, 2/29/1952 Jeff Mullins (Sr.) vs. Villanova, 3/13/1964 [t-8] Jack Marin (Sr.) vs. Wake Forest, 1/15/1966 Tate Armstrong (Jr.) vs. Clemson, 2/25/1976 Gary Melchionni (Sr.) vs. Maryland, 2/3/1973 Dick Groat (Sr.) vs. George Washington, 2/23/1952 Art Heyman (Jr.) at South Carolina, 2/23/1952 Art Heyman (Jr.) at South Carolina, 12/13/1961 Bob Verga (Sr.) vs. Penn State, 1/2/1976 Bob Verga (Sr.) vs. Penn State, 1/3/1967 Randy Denton (Jr.) at Clemson, 2/4/1970 Randy Denton (Jr.) vs. Utah, 3/14/1970 Tate Armstrong (Jr.) vs. Utah, 3/14/1970 Tate Armstrong (Jr.) vs. Clemson, 2/24/1982 ST FIELD GOALS MADE (NO MISSES) Name vs. Opponent, Date A Zion Williamson (Fr.) vs. Syracuse, 3/14/2019 [t-1]	23 19 18 18 18 17 16 16 16 16 16 16 16 16
FIEL Rk 1. 2. 4. 6. 7.	De Bench: Grayson Allen vs. VCU, 11/20/2015 - 30 LD GOALS MADE Name vs. Opponent, Date Danny Ferry (Sr.) at Miami, 12/10/1988 [2] □ Dick Groat (Sr.) vs. North Carolina, 2/29/1952 Jeff Mullins (Sr.) vs. Villanova, 3/13/1964 [t-8] Jack Marin (Sr.) vs. Villanova, 3/13/1964 [t-8] Jack Marin (Sr.) vs. Wake Forest, 1/15/1966 Tate Armstrong (Jr.) vs. Clemson, 2/25/1973 Dick Groat (Sr.) vs. George Washington, 2/2/1952 Dick Groat (Sr.) vs. George Washington, 2/2/1952 Dick Groat (Sr.) at South Carolina, 2/23/1952 Art Heyman (Jr.) at South Carolina, 12/13/1961 Bob Verga (Sr.) vs. Ohio State, 12/29/1966 Bob Verga (Sr.) vs. Penn State, 1/3/1967 Randy Denton (Jr.) at Clemson, 2/4/1970 Randy Denton (Jr.) vs. Utah, 3/14/1970 Tate Armstrong (Jr.) vs. Waryland, 2/7/1976 Vince Taylor (Sr.) vs. Clemson, 2/24/1982 ST FIELD GOALS MADE (NO MISSES) Name vs. Opponent, Date A Zion Williamson (Fr.) vs. Syracuse, 3/14/2019 [t-1] Carlos Boozer (So.) vs. Portland, 12/19/2000 [6]	23 19 18 18 17 16 16 16 16 16 16 16 16 16
FIEL Rk 1. 2. 4. 6. 7.	ne Bench: Grayson Allen vs. VCU, 11/20/2015 - 30 LD GOALS MADE Name vs. Opponent, Date Danny Ferry (Sr.) at Miami, 12/10/1988 [2] □ Dick Groat (Sr.) vs. North Carolina, 2/29/1952 Jeff Mullins (Sr.) vs. Villanova, 3/13/1964 [t-8] Jack Marin (Sr.) vs. Wake Forest, 1/15/1966 Tate Armstrong (Jr.) vs. Clemson, 2/25/1976 Gary Melchionni (Sr.) vs. Maryland, 2/3/1973 Dick Groat (Sr.) vs. George Washington, 2/2/1952 Dick Groat (Sr.) at South Carolina, 2/23/1952 Art Heyman (Jr.) at South Carolina, 12/13/1961 Bob Verga (Sr.) vs. Ohio State, 12/29/1966 Bob Verga (Sr.) vs. Penn State, 1/3/1967 Randy Denton (Jr.) at Clemson, 2/4/1970 Randy Denton (Jr.) vs. Utah, 3/14/1970 Tate Armstrong (Jr.) vs. Maryland, 2/7/1976 Vince Taylor (Sr.) vs. Clemson, 2/24/1982 ST FIELD GOALS MADE (NO MISSES) Name vs. Opponent, Date Azion Williamson (Fr.) vs. Syracuse, 3/14/2019 [t-1] Carlos Boozer (So.) vs. Portland, 12/19/2000 [6] ■ Mike Lewis (Jr.) vs. Penn State, 1/3/1966 [t-7]	2: 19: 18: 18: 10: 10: 10: 10: 10: 10: 10: 10: 10: 10
FIEL Rk 1. 2. 4. 6. 7.	The Bench: Grayson Allen vs. VCU, 11/20/2015 - 30 LD GOALS MADE Name vs. Opponent, Date Danny Ferry (Sr.) at Miami, 12/10/1988 [2] Dick Groat (Sr.) vs. North Carolina, 2/29/1952 Jeff Mullins (Sr.) vs. Villanova, 3/13/1964 [t-8] Jack Marin (Sr.) vs. Wake Forest, 1/15/1966 Tate Armstrong (Jr.) vs. Clemson, 2/25/1976 Gary Melchionni (Sr.) vs. Maryland, 2/3/1973 Dick Groat (Sr.) vs. George Washington, 2/2/1952 Dick Groat (Sr.) vs. George Washington, 2/2/1952 Dick Groat (Sr.) vs. South Carolina, 2/23/1965 Art Heyman (Jr.) at South Carolina, 12/13/1961 Bob Verga (Sr.) vs. Pohio State, 12/29/1966 Bob Verga (Sr.) vs. Penn State, 1/3/1967 Randy Denton (Jr.) at Clemson, 2/4/1970 Randy Denton (Jr.) vs. Utah, 3/14/1970 Tate Armstrong (Jr.) vs. Maryland, 2/7/1976 Vince Taylor (Sr.) vs. Clemson, 2/24/1982 ST FIELD GOALS MADE (NO MISSES) Name vs. Opponent, Date AZion Williamson (Fr.) vs. Syracuse, 3/14/2019 [t-1] Carlos Boozer (So.) vs. Penn State, 1/3/1966 [t-7] Mike Lewis (Jr.) vs. Penn State, 1/3/1966 [t-7] Mike Lewis (Jr.) vs. Penn State, 1/3/1966 [t-7]	2: 19 19 18 18 18 17 16 16 16 16 16 16 16 16 16 16 16 16 16
FIEL Rk 1. 2. 4. 6. 7.	ne Bench: Grayson Allen vs. VCU, 11/20/2015 - 30 LD GOALS MADE Name vs. Opponent, Date Danny Ferry (Sr.) at Miami, 12/10/1988 [2] □ Dick Groat (Sr.) vs. North Carolina, 2/29/1952 Jeff Mullins (Sr.) vs. Villanova, 3/13/1964 [t-8] Jack Marin (Sr.) vs. Wake Forest, 1/15/1966 Tate Armstrong (Jr.) vs. Clemson, 2/25/1976 Gary Melchionni (Sr.) vs. Maryland, 2/3/1973 Dick Groat (Sr.) vs. George Washington, 2/2/1952 Dick Groat (Sr.) vs. George Washington, 2/2/1952 Dick Groat (Sr.) vs. George Washington, 2/2/1952 Art Heyman (Jr.) at South Carolina, 2/13/1961 Bob Verga (Sr.) vs. Ohio State, 12/29/1966 Bob Verga (Sr.) vs. Ponn State, 1/3/1967 Randy Denton (Jr.) vs. Utah, 3/14/1970 Randy Denton (Jr.) vs. Utah, 3/14/1970 Tate Armstrong (Jr.) vs. Waryland, 2/7/1976 Vince Taylor (Sr.) vs. Clemson, 2/24/1982 ST FIELD GOALS MADE (NO MISSES) Name vs. Opponent, Date ▲ Zion Williamson (Fr.) vs. Syracuse, 3/14/2019 [t-1] Carlos Boozer (So.) vs. Pentland, 12/19/2000 [6] ■ Mike Lewis (Jr.) vs. Penn State, 1/3/1966 [t-7] ■ Mike Gminski (Fr.) vs. Johns Hopkins, 11/30/1976 [t-7] Christian Laettner (Sr.) vs. Kentucky, 3/28/1992 [t-7]	23 19 18 18 18 10 10 10 10 10 10 10 10 10 10 10 10 10
FIEL Rk 1. 2. 4. 6. 7. 7.	ne Bench: Grayson Allen vs. VCU, 11/20/2015 - 30 LD GOALS MADE Name vs. Opponent, Date Danny Ferry (Sr.) at Miami, 12/10/1988 [2] □ Dick Groat (Sr.) vs. North Carolina, 2/29/1952 Jeff Mullins (Sr.) vs. Villanova, 3/13/1964 [t-8] Jack Marin (Sr.) vs. Wake Forest, 1/15/1966 Tate Armstrong (Jr.) vs. Clemson, 2/25/1976 Gary Melchionni (Sr.) vs. Maryland, 2/3/1973 Dick Groat (Sr.) vs. George Washington, 2/2/1952 Dick Groat (Sr.) at South Carolina, 2/23/1952 Art Heyman (Jr.) at South Carolina, 2/23/1952 Art Heyman (Jr.) at South Carolina, 12/13/1966 Bob Verga (Sr.) vs. Penn State, 1/2/1966 Bob Verga (Sr.) vs. Penn State, 1/3/1967 Randy Denton (Jr.) vs. Utah, 3/14/1970 Tate Armstrong (Jr.) vs. Wahyland, 2/7/1976 Vince Taylor (Sr.) vs. Clemson, 2/24/1982 ST FIELD GOALS MADE (NO MISSES) Name vs. Opponent, Date ▲ Zion Williamson (Fr.) vs. Syracuse, 3/14/2019 [t-1] Carlos Boozer (So.) vs. Portland, 12/19/2000 [6] ■ Mike Lewis (Jr.) vs. Penn State, 1/3/1966 [t-7] ■ Mike Gminski (Fr.) vs. Johns Hopkins, 11/30/1976 [t-7] Christian Laettner (Sr.) vs. Kentucky, 3/28/1992 [t-7] Carroll Youngkin (Sr.) at Virginia, 1/11/1961	23 19 18 18 18 10 10 10 10 10 10 10 10 10 10 10 10 10
FIEL Rk 1. 2. 4. 6. 7. 7.	ne Bench: Grayson Allen vs. VCU, 11/20/2015 - 30 LD GOALS MADE Name vs. Opponent, Date Danny Ferry (Sr.) at Miami, 12/10/1988 [2] □ Dick Groat (Sr.) vs. North Carolina, 2/29/1952 Jeff Mullins (Sr.) vs. Villanova, 3/13/1964 [t-8] Jack Marin (Sr.) vs. Villanova, 3/13/1964 [t-8] Jack Marin (Sr.) vs. Wake Forest, 1/15/1966 Tate Armstrong (Jr.) vs. Clemson, 2/25/1973 Dick Groat (Sr.) vs. George Washington, 2/23/1952 Dick Groat (Sr.) at South Carolina, 2/23/1952 Art Heyman (Jr.) at South Carolina, 2/23/1952 Art Heyman (Jr.) at South Carolina, 2/23/1952 Art Heyman (Jr.) at South Carolina, 12/13/1961 Bob Verga (Sr.) vs. Penn State, 1/3/1967 Randy Denton (Jr.) vs. Ohio State, 12/29/1966 Bob Verga (Sr.) vs. Penn State, 1/3/1967 Randy Denton (Jr.) vs. Utah, 3/14/1970 Tate Armstrong (Jr.) vs. Waryland, 2/7/1976 Vince Taylor (Sr.) vs. Clemson, 2/24/1982 ST FIELD GOALS MADE (NO MISSES) Name vs. Opponent, Date Azion Williamson (Fr.) vs. Syracuse, 3/14/2019 [t-1] Carlos Boozer (So.) vs. Portland, 12/19/2000 [6] Mike Lewis (Jr.) vs. Penn State, 1/3/1966 [t-7] Mike Gminski (Fr.) vs. Johns Hopkins, 11/30/1976 [t-7] Christian Laettner (Sr.) vs. Kentucky, 3/28/1992 [t-7] Carroll Youngkin (Sr.) at Virginia, 1/11/1961 Alaa Abdelnaby (Jr.) vs. East Carolina, 11/30/1988	23 19 18 18 18 17 16 16 16 16 16 16 16 16
FIEL Rk 1. 2. 4. 6. 7. 7.	ne Bench: Grayson Allen vs. VCU, 11/20/2015 - 30 LD GOALS MADE Name vs. Opponent, Date Danny Ferry (Sr.) at Miami, 12/10/1988 [2] □ Dick Groat (Sr.) vs. North Carolina, 2/29/1952 Jeff Mullins (Sr.) vs. Villanova, 3/13/1964 [t-8] Jack Marin (Sr.) vs. Wake Forest, 1/15/1966 Tate Armstrong (Jr.) vs. Clemson, 2/25/1976 Gary Melchionni (Sr.) vs. Maryland, 2/3/1973 Dick Groat (Sr.) vs. George Washington, 2/2/1952 Dick Groat (Sr.) at South Carolina, 2/23/1952 Art Heyman (Jr.) at South Carolina, 2/23/1952 Art Heyman (Jr.) at South Carolina, 12/13/1966 Bob Verga (Sr.) vs. Penn State, 1/2/1966 Bob Verga (Sr.) vs. Penn State, 1/3/1967 Randy Denton (Jr.) vs. Utah, 3/14/1970 Tate Armstrong (Jr.) vs. Wahyland, 2/7/1976 Vince Taylor (Sr.) vs. Clemson, 2/24/1982 ST FIELD GOALS MADE (NO MISSES) Name vs. Opponent, Date ▲ Zion Williamson (Fr.) vs. Syracuse, 3/14/2019 [t-1] Carlos Boozer (So.) vs. Portland, 12/19/2000 [6] ■ Mike Lewis (Jr.) vs. Penn State, 1/3/1966 [t-7] ■ Mike Gminski (Fr.) vs. Johns Hopkins, 11/30/1976 [t-7] Christian Laettner (Sr.) vs. Kentucky, 3/28/1992 [t-7] Carroll Youngkin (Sr.) at Virginia, 1/11/1961	25 19 18 18 18 10 16 16 16 16 16 16 16 16 16 16 16 16 16
FIEL Rk 1. 2. 4. 6. 7. 7.	ne Bench: Grayson Allen vs. VCU, 11/20/2015 - 30 LD GOALS MADE Name vs. Opponent, Date Danny Ferry (Sr.) at Miami, 12/10/1988 [2] □ Dick Groat (Sr.) vs. North Carolina, 2/29/1952 Jeff Mullins (Sr.) vs. Villanova, 3/13/1964 [t-8] Jack Marin (Sr.) vs. Villanova, 3/13/1964 [t-8] Jack Marin (Sr.) vs. Clemson, 2/25/1976 Gary Melchionni (Sr.) vs. George Washington, 2/2/1952 Dick Groat (Sr.) vs. George Washington, 2/2/1952 Dick Groat (Sr.) at South Carolina, 2/23/1952 Art Heyman (Jr.) at South Carolina, 2/23/1952 Art Heyman (Jr.) at South Carolina, 12/13/1961 Bob Verga (Sr.) vs. Penn State, 1/3/1967 Randy Denton (Jr.) vs. Utah, 3/14/1970 Randy Denton (Jr.) vs. Utah, 3/14/1970 Tate Armstrong (Jr.) vs. Waryland, 2/7/1976 Vince Taylor (Sr.) vs. Clemson, 2/24/1982 ST FIELD GOALS MADE (NO MISSES) Name vs. Opponent, Date Azion Williamson (Fr.) vs. Syracuse, 3/14/2019 [t-1] Carlos Boozer (So.) vs. Portland, 12/19/2000 [6] ■ Mike Lewis (Jr.) vs. Johns Hopkins, 11/30/1976 [t-7] Christian Laettner (Sr.) vs. Kentucky, 3/28/1992 [t-7] Carroll Youngkin (Sr.) at Virginia, 1/11/1961 Alaa Abdelnaby (Jr.) vs. East Carolina, 11/30/1988 Cherokee Parks (So.) vs. San Francisco, 1/26/1993	23 19 18 18 18 18 16 16 16 16 16 16 16 16 16 16 16 16 16
FIEL Rk 1. 2. 4. 6. 7. 7.	ne Bench: Grayson Allen vs. VCU, 11/20/2015 - 30 LD GOALS MADE Name vs. Opponent, Date Danny Ferry (Sr.) at Miami, 12/10/1988 [2] Dick Groat (Sr.) vs. North Carolina, 2/29/1952 Jeff Mullins (Sr.) vs. Villanova, 3/13/1964 [t-8] Jack Marin (Sr.) vs. Wake Forest, 1/15/1966 Tate Armstrong (Jr.) vs. Clemson, 2/25/1976 Gary Melchionni (Sr.) vs. Maryland, 2/3/1973 Dick Groat (Sr.) vs. George Washington, 2/2/1952 Dick Groat (Sr.) vs. George Washington, 2/2/1952 Dick Groat (Sr.) vs. South Carolina, 2/23/1952 Art Heyman (Jr.) at South Carolina, 12/13/1961 Bob Verga (Sr.) vs. Ohio State, 12/29/1966 Bob Verga (Sr.) vs. Penn State, 1/3/1967 Randy Denton (Jr.) at Clemson, 2/4/1970 Randy Denton (Jr.) vs. Utah, 3/14/1970 Tate Armstrong (Jr.) vs. Naryland, 2/7/1976 Vince Taylor (Sr.) vs. Clemson, 2/24/1982 ST FIELD GOALS MADE (NO MISSES) Name vs. Opponent, Date A Zion Williamson (Fr.) vs. Syracuse, 3/14/2019 [t-1] Carlos Boozer (So.) vs. Portland, 12/19/2000 [6] Mike Lewis (Jr.) vs. Penn State, 1/3/1966 [t-7] Mike Gminski (Fr.) vs. Johns Hopkins, 11/30/1976 [t-7] Christian Laettner (Sr.) vs. Kentucky, 3/28/1992 [t-7] Carroll Youngkin (Sr.) at Virginia, 1/11/1961 Aliaa Abdelnaby (Jr.) vs. East Carolina, 11/30/1988 Cherokee Parks (So.) vs. Sar Francisco, 1/26/1993 Greg Newton (Jr.) vs. Western Carolina, 12/20/1995	23 19 18 18 18 10 10 10 10 10 10 10 10 10 10 10 10 10
FIEL Rk 1. 2. 4. 6. 7. 7.	ne Bench: Grayson Allen vs. VCU, 11/20/2015 - 30 LD GOALS MADE Name vs. Opponent, Date Danny Ferry (Sr.) at Miami, 12/10/1988 [2] □ Dick Groat (Sr.) vs. North Carolina, 2/29/1952 Jeff Mullins (Sr.) vs. Villanova, 3/13/1964 [t-8] Jack Marin (Sr.) vs. Wake Forest, 1/15/1966 Tate Armstrong (Jr.) vs. Clemson, 2/25/1976 Gary Melchionni (Sr.) vs. Maryland, 2/3/1973 Dick Groat (Sr.) vs. George Washington, 2/2/1952 Dick Groat (Sr.) vs. George Washington, 2/2/1952 Dick Groat (Sr.) vs. South Carolina, 2/23/1952 Art Heyman (Jr.) at South Carolina, 12/13/1961 Bob Verga (Sr.) vs. Ohio State, 12/29/1966 Bob Verga (Sr.) vs. Ponn State, 1/3/1967 Randy Denton (Jr.) vs. Utah, 3/14/1970 Randy Denton (Jr.) vs. Waryland, 2/7/1976 Vince Taylor (Sr.) vs. Clemson, 2/24/1982 ST FIELD GOALS MADE (NO MISSES) Name vs. Opponent, Date ▲ Zion Williamson (Fr.) vs. Syracuse, 3/14/2019 [t-1] Carlos Boozer (So.) vs. Portland, 12/19/2000 [6] ■ Mike Lewis (Jr.) vs. Penn State, 1/3/1966 [t-7] □ Mike Gminski (Fr.) vs. Johns Hopkins, 1/130/1976 [t-7] Christian Laettner (Sr.) vs. Kentucky, 3/28/1992 [t-7] Carroll Youngkin (Sr.) at Virginia, 1/11/1961 Alaa Abdelnaby (Jr.) vs. East Carolina, 1/130/1988 Cherokee Parks (So.) vs. San Francisco, 1/26/1993 Greg Newton (Jr.) vs. Western Carolina, 12/20/1995 Mason Plumlee (Jr.) vs. Lehigh, 3/16/2012	23 19 18 18 18 18 18 18 18 18 18 18 18 18 18
FIEL Rk 1. 2. 4. 6. 7. 6. 6.	ne Bench: Grayson Allen vs. VCU, 11/20/2015 - 30 LD GOALS MADE Name vs. Opponent, Date Danny Ferry (Sr.) at Miami, 12/10/1988 [2] ■ Dick Groat (Sr.) vs. North Carolina, 2/29/1952 Jeff Mullins (Sr.) vs. Villanova, 3/13/1964 [t-8] Jack Marin (Sr.) vs. Wake Forest, 1/15/1966 Tate Armstrong (Jr.) vs. Clemson, 2/25/1976 Gary Melchionni (Sr.) vs. Maryland, 2/3/1973 Dick Groat (Sr.) vs. George Washington, 2/2/1952 Dick Groat (Sr.) at South Carolina, 2/23/1952 Art Heyman (Jr.) at South Carolina, 2/23/1952 Art Heyman (Jr.) at South Carolina, 12/13/1961 Bob Verga (Sr.) vs. Penn State, 1/2/1966 Bob Verga (Sr.) vs. Penn State, 1/3/1967 Randy Denton (Jr.) vs. Utah, 3/14/1970 Tate Armstrong (Jr.) vs. Maryland, 2/7/1976 Vince Taylor (Sr.) vs. Clemson, 2/24/1982 ST FIELD GOALS MADE (NO MISSES) Name vs. Opponent, Date Azion Williamson (Fr.) vs. Syracuse, 3/14/2019 [t-1] Carlos Boozer (So.) vs. Portland, 12/19/2000 [6] Mike Lewis (Jr.) vs. Penn State, 1/3/1966 [t-7] Christian Laettner (Sr.) vs. Kentucky, 3/28/1992 [t-7] Carroll Youngkin (Sr.) at Virginia, 1/11/1961 Alaa Abdelnaby (Jr.) vs. East Carolina, 11/30/1976 Carg Newton (Jr.) vs. Western Carolina, 11/30/1978 Crep Newton (Jr.) vs. Western Carolina, 12/20/1995 Mason Plumlee (Jr.) vs. Lehigh, 3/16/2012 Mark Williams (Fr.) at Georgia Tech, 3/2/2021	200 199 189 189 189 189 189 189 189 189 189
FIEL Rk 1. 2. 4. 6. 7. 6. 6.	The Bench: Grayson Allen vs. VCU, 11/20/2015 - 30 LD GOALS MADE Name vs. Opponent, Date Danny Ferry (Sr.) at Miami, 12/10/1988 [2] Dick Groat (Sr.) vs. North Carolina, 2/29/1952 Jeff Mullins (Sr.) vs. Villanova, 3/13/1964 [t-8] Jack Marin (Sr.) vs. Wake Forest, 1/15/1966 Tate Armstrong (Jr.) vs. Clemson, 2/25/1973 Dick Groat (Sr.) vs. George Washington, 2/21/1952 Dick Groat (Sr.) at South Carolina, 2/23/1952 Art Heyman (Jr.) at South Carolina, 2/23/1952 Art Heyman (Jr.) at South Carolina, 12/13/1961 Bob Verga (Sr.) vs. Penn State, 1/2/1976 Bob Verga (Sr.) vs. Penn State, 1/3/1967 Randy Denton (Jr.) vs. Utah, 3/14/1970 Tate Armstrong (Jr.) vs. Utah, 3/14/1970 Tate Armstrong (Jr.) vs. Clemson, 2/24/1982 ST FIELD GOALS MADE (NO MISSES) Name vs. Opponent, Date Azion Williamson (Fr.) vs. Syracuse, 3/14/2019 [t-1] Carlos Boozer (So.) vs. Portland, 12/19/2000 [6] Mike Lewis (Jr.) vs. Penn State, 1/3/1966 [t-7] Christian Laettner (Sr.) vs. Kentucky, 3/28/1992 [t-7] Carroll Youngkin (Sr.) at Virginia, 1/11/1961 Alaa Abdelnaby (Jr.) vs. East Carolina, 11/30/1988 Cherokee Parks (So.) vs. San Francisco, 1/26/1993 Greg Newton (Jr.) vs. Western Carolina, 12/20/1995 Mason Plumlee (Jr.) vs. Lehigh, 3/16/2012 Mark Williams (Fr.) at Georgia Tech, 3/2/2021 Pete Kramer (Sr.) vs. Cornell, 11/30/1974	23 19 19 19 19 19 19 19 19 19 19 19 19 19
FIEL Rk 1. 2. 4. 6. 7. 6. 6.	ne Bench: Grayson Allen vs. VCU, 11/20/2015 - 30 LD GOALS MADE Name vs. Opponent, Date Danny Ferry (Sr.) at Miami, 12/10/1988 [2] □ Dick Groat (Sr.) vs. North Carolina, 2/29/1952 Jeff Mullins (Sr.) vs. Villanova, 3/13/1964 [t-8] Jack Marin (Sr.) vs. Villanova, 3/13/1964 [t-8] Jack Marin (Sr.) vs. Wake Forest, 1/15/1966 Tate Armstrong (Jr.) vs. Clemson, 2/25/1973 Dick Groat (Sr.) vs. George Washington, 2/21/1952 Dick Groat (Sr.) at South Carolina, 2/23/1952 Art Heyman (Jr.) at South Carolina, 2/23/1952 Art Heyman (Jr.) at South Carolina, 12/13/1961 Bob Verga (Sr.) vs. Penn State, 1/3/1967 Randy Denton (Jr.) vs. Utah, 3/14/1970 Tate Armstrong (Jr.) vs. Waryland, 2/7/1976 Vince Taylor (Sr.) vs. Clemson, 2/24/1982 ST FIELD GOALS MADE (NO MISSES) Name vs. Opponent, Date ▲ Zion Williamson (Fr.) vs. Syracuse, 3/14/2019 [t-1] Carlos Boozer (So.) vs. Portland, 12/19/2000 [6] ■ Mike Gminski (Fr.) vs. Johns Hopkins, 11/30/1976 [t-7] Christian Laettner (Sr.) vs. Kentucky, 3/28/1992 [t-7] Carroll Youngkin (Sr.) at Virginia, 1/11/1961 Alaa Abdelnaby (Jr.) vs. East Carolina, 11/30/1988 Cherokee Parks (So.) vs. San Francisco, 1/26/1993 Greg Newton (Jr.) vs. Western Carolina, 11/20/1995 Mason Plumlee (Jr.) vs. Gornell, 11/30/1974 Vince Taylor (Sr.) vs. Cornell, 11/30/1974 Vince Taylor (Sr.) vs. Cornell, 11/30/1974 Vince Taylor (Sr.) vs. East Carolina, 12/22/1981	23 19 19 18 18 18 18 18 18 18 18 18 18 18 18 18
FIEL Rk 1. 2. 4. 6. 7. 6. 6.	LD GOALS MADE Name vs. Opponent, Date Danny Ferry (Sr.) at Miami, 12/10/1988 [2] ■ Dick Groat (Sr.) vs. North Carolina, 2/29/1952 Jeff Mullins (Sr.) vs. Villanova, 3/13/1964 [t-8] Jack Marin (Sr.) vs. Wake Forest, 1/15/1966 Tate Armstrong (Jr.) vs. Clemson, 2/25/1973 Dick Groat (Sr.) vs. George Washington, 2/2/1952 Dick Groat (Sr.) vs. George Washington, 2/2/1952 Dick Groat (Sr.) at South Carolina, 2/23/1952 Art Heyman (Jr.) at South Carolina, 12/13/1961 Bob Verga (Sr.) vs. Penn State, 1/2/1966 Bob Verga (Sr.) vs. Penn State, 1/3/1967 Randy Denton (Jr.) at Clemson, 2/4/1970 Randy Denton (Jr.) vs. Utah, 3/14/1970 Tate Armstrong (Jr.) vs. Wakryland, 2/7/1976 Vince Taylor (Sr.) vs. Clemson, 2/24/1982 ST FIELD GOALS MADE (NO MISSES) Name vs. Opponent, Date ▲ Zion Williamson (Fr.) vs. Syracuse, 3/14/2019 [t-1] Carlos Boozer (So.) vs. Portland, 12/19/2000 [6] ■ Mike Lewis (Jr.) vs. Penn State, 1/3/1966 [t-7] ■ Mike Gminski (Fr.) vs. Johns Hopkins, 11/30/1976 [t-7] Christian Laettner (Sr.) vs. Kentucky, 3/28/1992 [t-7] Carroll Youngkin (Sr.) at Virginia, 1/11/1961 Alaa Abdelnaby (Jr.) vs. East Carolina, 11/30/1978 Cherokee Parks (So.) vs. San Francisco, 1/26/1993 Greg Newton (Jr.) vs. Western Carolina, 12/20/1995 Mason Plumlee (Jr.) vs. Lehigh, 3/16/2012 Mark Williams (Fr.) at Georgia Tech, 3/2/2021 Pete Kramer (Sr.) vs. Cornell, 11/30/1974 Vince Taylor (Sr.) vs. East Carolina, 12/20/1981 Robert Brickey (So.) vs. North Carolina, 3/15/1988 Grant Hill (So.) vs. North Carolina, 3/15/1992	23 19 19 18 18 18 18 18 18 18 18 18 18 18 18 18
FIEL Rk 1. 2. 4. 6. 7. 6. 6.	LD GOALS MADE Name vs. Opponent, Date Danny Ferry (Sr.) at Miami, 12/10/1988 [2] ■ Dick Groat (Sr.) vs. North Carolina, 2/29/1952 Jeff Mullins (Sr.) vs. Villanova, 3/13/1964 [t-8] Jack Marin (Sr.) vs. Wake Forest, 1/15/1966 Tate Armstrong (Jr.) vs. Clemson, 2/25/1973 Dick Groat (Sr.) vs. George Washington, 2/2/1952 Dick Groat (Sr.) vs. George Washington, 2/2/1952 Dick Groat (Sr.) at South Carolina, 2/23/1952 Art Heyman (Jr.) at South Carolina, 12/13/1961 Bob Verga (Sr.) vs. Penn State, 1/2/1966 Bob Verga (Sr.) vs. Penn State, 1/3/1967 Randy Denton (Jr.) at Clemson, 2/4/1970 Randy Denton (Jr.) vs. Utah, 3/14/1970 Tate Armstrong (Jr.) vs. Wakryland, 2/7/1976 Vince Taylor (Sr.) vs. Clemson, 2/24/1982 ST FIELD GOALS MADE (NO MISSES) Name vs. Opponent, Date ▲ Zion Williamson (Fr.) vs. Syracuse, 3/14/2019 [t-1] Carlos Boozer (So.) vs. Portland, 12/19/2000 [6] ■ Mike Lewis (Jr.) vs. Penn State, 1/3/1966 [t-7] ■ Mike Gminski (Fr.) vs. Johns Hopkins, 11/30/1976 [t-7] Christian Laettner (Sr.) vs. Kentucky, 3/28/1992 [t-7] Carroll Youngkin (Sr.) at Virginia, 1/11/1961 Alaa Abdelnaby (Jr.) vs. East Carolina, 11/30/1978 Cherokee Parks (So.) vs. San Francisco, 1/26/1993 Greg Newton (Jr.) vs. Western Carolina, 12/20/1995 Mason Plumlee (Jr.) vs. Lehigh, 3/16/2012 Mark Williams (Fr.) at Georgia Tech, 3/2/2021 Pete Kramer (Sr.) vs. Cornell, 11/30/1974 Vince Taylor (Sr.) vs. East Carolina, 12/20/1981 Robert Brickey (So.) vs. North Carolina, 3/15/1988 Grant Hill (So.) vs. North Carolina, 3/15/1992	223 159 159 159 159 159 159 159 159 159 159
FIEL Rk 1. 2. 4. 6. 7. 6. 6.	LD GOALS MADE Name vs. Opponent, Date Danny Ferry (Sr.) at Miami, 12/10/1988 [2] ■ Dick Groat (Sr.) vs. North Carolina, 2/29/1952 Jeff Mullins (Sr.) vs. Villanova, 3/13/1964 [t-8] Jack Marin (Sr.) vs. Wake Forest, 1/15/1966 Tate Armstrong (Jr.) vs. Clemson, 2/25/1976 Gary Melchionni (Sr.) vs. Maryland, 2/3/1973 Dick Groat (Sr.) vs. George Washington, 2/2/1952 Dick Groat (Sr.) vs. George Washington, 2/2/1952 Dick Groat (Sr.) vs. George Washington, 2/2/1952 Art Heyman (Jr.) at South Carolina, 2/23/1965 Art Heyman (Jr.) at South Carolina, 12/13/1961 Bob Verga (Sr.) vs. Ohio State, 12/29/1966 Bob Verga (Sr.) vs. Penn State, 1/3/1967 Randy Denton (Jr.) at Clemson, 2/4/1970 Randy Denton (Jr.) vs. Utah, 3/14/1970 Tate Armstrong (Jr.) vs. Maryland, 2/7/1976 Vince Taylor (Sr.) vs. Clemson, 2/24/1982 ST FIELD GOALS MADE (NO MISSES) Name vs. Opponent, Date ▲ Zion Williamson (Fr.) vs. Syracuse, 3/14/2019 [t-1] Carlos Boozer (So.) vs. Portland, 12/19/2000 [6] ■ Mike Lewis (Jr.) vs. Penn State, 1/3/1966 [t-7] Christian Laettner (Sr.) vs. Kentucky, 3/28/1992 [t-7] Christian Laettner (Sr.) vs. Kentucky, 3/28/1992 [t-7] Christian Laettner (Sr.) vs. Kentucky, 3/28/1992 [t-7] Carroll Youngkin (Sr.) at Virginia, 1/11/1961 Alaa Abdelnaby (Jr.) vs. East Carolina, 11/30/1978 Greg Newton (Jr.) vs. Western Carolina, 12/20/1995 Mason Plumlee (Jr.) vs. Lehigh, 3/16/2012 Mark Williams (Fr.) at Georgia Tech, 3/2/2021 Pete Kramer (Sr.) vs. Cornell, 11/30/1974 Vince Taylor (Sr.) vs. East Carolina, 12/20/198 Alaa Abdelnaby (Jr.) vs. East Carolina, 12/20/198 Alaa Abdelnaby (Jr.) vs. Seat Carolina, 12/26/1988 Alaa Abdelnaby (Jr.) vs. The Citadel, 11/26/1988	23 19 19 19 19 19 19 19 19 19 19 19 19 19
FIEL Rk 1. 2. 4. 6. 7. 6. 6.	LD GOALS MADE Name vs. Opponent, Date Danny Ferry (Sr.) at Miami, 12/10/1988 [2] □ Dick Groat (Sr.) vs. North Carolina, 2/29/1952 Jeff Mullins (Sr.) vs. Villanova, 3/13/1964 [t-8] Jack Marin (Sr.) vs. Wake Forest, 1/15/1966 Tate Armstrong (Jr.) vs. Clemson, 2/25/1973 Dick Groat (Sr.) vs. George Washington, 2/21/1952 Dick Groat (Sr.) vs. George Washington, 2/23/1952 Art Heyman (Jr.) at South Carolina, 2/23/1952 Art Heyman (Jr.) at South Carolina, 12/13/1961 Bob Verga (Sr.) vs. Penn State, 1/3/1967 Randy Denton (Jr.) vs. Utah, 3/14/1970 Randy Denton (Jr.) vs. Utah, 3/14/1970 Tate Armstrong (Jr.) vs. Clemson, 2/24/1982 ST FIELD GOALS MADE (NO MISSES) Name vs. Opponent, Date ▲ Zion Williamson (Fr.) vs. Syracuse, 3/14/2019 [t-1] Carlos Boozer (So.) vs. Penn State, 1/3/1966 [t-7] ■ Mike Gminski (Fr.) vs. Johns Hopkins, 11/30/1976 [t-7] Christian Laettner (Sr.) vs. Kentucky, 3/28/1992 [t-7] Carroll Youngkin (Sr.) at Virginia, 1/11/1961 Alaa Abdelnaby (Jr.) vs. East Carolina, 11/30/1988 Cherokee Parks (So.) vs. San Francisco, 1/26/1993 Greg Newton (Jr.) vs. Western Carolina, 12/20/1995 Mason Plumlee (Jr.) vs. Lehigh, 3/16/2012 Mark Williams (Fr.) at Georgia Tech, 3/2/2021 Pete Kramer (Sr.) vs. Cornell, 11/30/1974 Vince Taylor (Sr.) vs. East Carolina, 13/6/2012 Mark Williams (Fr.) at Georgia Tech, 3/2/2021 Pete Kramer (Sr.) vs. Cornell, 11/30/1974 Vince Taylor (Sr.) vs. East Carolina, 3/6/1988 Alaa Abdelnaby (Jr.) vs. The Citadel, 11/26/1988 Grant Hill (So.) vs. North Carolina, 3/15/1992 Cherokee Parks (So.) vs. Clemson, 1/7/2001	23 19 19 19 19 19 19 19 19 19 19 19 19 19
FIEL Rk 1. 2. 4. 6. 7. 6. 6.	LD GOALS MADE Name vs. Opponent, Date Danny Ferry (Sr.) at Miami, 12/10/1988 [2] □ Dick Groat (Sr.) vs. North Carolina, 2/29/1952 Jeff Mullins (Sr.) vs. Villanova, 3/13/1964 [t-8] Jack Marin (Sr.) vs. Wake Forest, 1/15/1966 Tate Armstrong (Jr.) vs. Clemson, 2/25/1973 Dick Groat (Sr.) vs. George Washington, 2/2/1952 Dick Groat (Sr.) vs. George Washington, 2/23/1952 Art Heyman (Jr.) at South Carolina, 12/13/1961 Bob Verga (Sr.) vs. Ohio State, 12/29/1966 Bob Verga (Sr.) vs. Penn State, 1/3/1967 Randy Denton (Jr.) at Clemson, 2/4/1970 Randy Denton (Jr.) vs. Utah, 3/14/1970 Tate Armstrong (Jr.) vs. Utah, 3/14/1970 Tate Armstrong (Jr.) vs. Clemson, 2/24/1982 ST FIELD GOALS MADE (NO MISSES) Name vs. Opponent, Date ▲ Zion Williamson (Fr.) vs. Syracuse, 3/14/2019 [t-1] Carlos Boozer (So.) vs. Portland, 12/19/2000 [6] ■ Mike Lewis (Jr.) vs. Penn State, 1/3/1966 [t-7] ■ Mike Gminski (Fr.) vs. Johns Hopkins, 11/30/1976 [t-7] Christian Laettner (Sr.) vs. Kentucky, 3/28/1992 [t-7] Carroll Youngkin (Sr.) at Virginia, 1/11/1961 Alaa Abdelnaby (Jr.) vs. East Carolina, 11/30/1988 Cherokee Parks (So.) vs. San Francisco, 1/26/1993 Greg Newton (Jr.) vs. Western Carolina, 12/20/1995 Mason Plumlee (Jr.) vs. Lehigh, 3/16/2012 Mark Williams (Fr.) at Georgia Tech, 3/2/2021 Pete Kramer (Sr.) vs. Cornell, 11/30/1974 Vince Taylor (Sr.) vs. Cornell, 11/30/1974 Vince Taylor (Sr.) vs. East Carolina, 13/6/1988 Alaa Abdelnaby (Jr.) vs. The Citadel, 11/26/1988 Grant Hill (So.) vs. North Carolina, 3/15/1992 Cherokee Parks (So.) vs. Clemson, 1/6/1993	233 151 151 151 151 151 151 151 151 151 1

Rk	.D GOALS ATTEMPTED Name vs. Opponent, Date	F
1.	■ Dick Groat (Sr.) vs. North Carolina, 2/29/1952	3
2.	Art Heyman (Sr.) vs. North Carolina, 2/23/1963	3:
	Art Heyman (Jr.) vs. Maryland, 1/13/1962	3:
4.	Bob Verga (Jr.) at Wake Forest, 2/22/1966	3
	Bob Verga (Sr.) vs. Penn State, 1/3/1967	3
6.	Art Heyman (So.) vs. South Carolina, 3/3/1961	30
	Art Heyman (Jr.) at South Carolina, 12/13/1961	30
	Art Heyman (Sr.) vs. Loyola-Chicago, 3/22/1963	30
	RJ Barrett (Fr.) vs. Syracuse, 1/14/2019	3(
10.	Bob Verga (Sr.) vs. Ohio State, 12/29/1966	2
	Bob Verga (Sr.) at North Carolina, 3/4/1967	2'
	Bob Verga (Sr.) vs. Southern Illinois, 3/13/1967	2
	Tate Armstrong (Jr.) vs. Clemson, 2/26/1976	2'
	Danny Ferry (Sr.) vs. Seton Hall, 4/1/1989	2
	OINT FIELD GOALS MADE	
Rk	Name vs. Opponent, Date	3F
1.	■ Shane Battier (Sr.) vs. Princeton, 11/14/2000 [t-4]	
_	J.J. Redick (Sr.) vs. Texas, 12/10/2005 [t-4]	
3.	William Avery (So.) vs. Florida, 12/9/1998	
	Jason Williams (So.) vs. Temple, 12/2/2000	
	Jason Williams (Jr.) at Florida State, 1/6/2002	
	Jason Williams (Jr.) vs. North Carolina, 3/3/2002	
	J.J. Redick (Jr.) at Florida State, 1/22/2005	
	J.J. Redick (Sr.) vs. Virginia, 1/28/2006 Kyle Singler (Jr.) vs. Georgia Tech, 2/4/2010	
	Andre Dawkins (So.) vs. Bradley, 12/8/2010	
	Andre Darmins (50.) 13. Diddicy, iE/0/E010	
3-P Rk	OINT FIELD GOAL ATTEMPTS Name vs. Opponent, Date	
	OINT FIELD GOAL ATTEMPTS Name vs. Opponent, Date Bobby Hurley (Sr.) vs. California, 3/20/1993 [t-5]	3FG.
Rk 1. 2.	OINT FIELD GOAL ATTEMPTS Name vs. Opponent, Date Bobby Hurley (Sr.) vs. California, 3/20/1993 [t-5] RJ Barrett (Fr.) vs. Syracuse, 1/14/2019 [t-10]	3FG.
Rk 1.	OINT FIELD GOAL ATTEMPTS Name vs. Opponent, Date Bobby Hurley (Sr.) vs. California, 3/20/1993 [t-5] RJ Barrett (Fr.) vs. Syracuse, 1/14/2019 [t-10] Jason Williams (Jr.) vs. Temple, 12/5/2001	3FG. 1. 1.
Rk 1. 2.	OINT FIELD GOAL ATTEMPTS Name vs. Opponent, Date Bobby Hurley (Sr.) vs. California, 3/20/1993 [t-5] RJ Barrett (Fr.) vs. Syracuse, 1/14/2019 [t-10]	3FG.
2. 3.	OINT FIELD GOAL ATTEMPTS Name vs. Opponent, Date Bobby Hurley (Sr.) vs. California, 3/20/1993 [t-5] RJ Barrett (Fr.) vs. Syracuse, 1/14/2019 [t-10] Jason Williams (Jr.) vs. Temple, 12/5/2001 J.J. Redick (Sr.) vs. Texas, 12/10/2005	3FG. 1. 1 1 1 1 1
2. 3.	DINT FIELD GOAL ATTEMPTS Name vs. Opponent, Date Bobby Hurley (Sr.) vs. California, 3/20/1993 [t-5] RJ Barrett (Fr.) vs. Syracuse, 1/14/2019 [t-10] Jason Williams (Jr.) vs. Temple, 12/5/2001 J.J. Redick (Sr.) vs. Texas, 12/10/2005 Jason Williams (Jr.) vs. North Carolina, 3/3/2002 J.J. Redick (Jr.) vs. Georgia Tech, 2/5/2005	3FG. 1. 1 1 1 1
2. 3.	DINT FIELD GOAL ATTEMPTS Name vs. Opponent, Date Bobby Hurley (Sr.) vs. California, 3/20/1993 [1-5] RJ Barrett (Fr.) vs. Syracuse, 1/14/2019 [1-10] — Jason Williams (Jr.) vs. Temple, 12/5/2001 J.J. Redick (Sr.) vs. Texas, 12/10/2005 Jason Williams (Jr.) vs. North Carolina, 3/3/2002	3FG. 1: 1 1 1 1 1 1 1 1 1
2. 3.	DINT FIELD GOAL ATTEMPTS Name vs. Opponent, Date Bobby Hurley (Sr.) vs. California, 3/20/1993 [t-5] RJ Barrett (Fr.) vs. Syracuse, 1/14/2019 [t-10] ■ Jason Williams (Jr.) vs. Temple, 12/5/2001 JJ. Redick (Sr.) vs. Texas, 12/10/2005 Jason Williams (Jr.) vs. North Carolina, 3/3/2002 JJ. Redick (Jr.) vs. Georgia Tech, 2/5/2005 Grayson Allen (So.) vs. Notre Dame, 3/10/2016	3FG. 1. 1 1 1 1 1 1 1 1 1 1 1 1
2. 3.	OINT FIELD GOAL ATTEMPTS Name vs. Opponent, Date Bobby Hurley (Sr.) vs. California, 3/20/1993 [t-5] RJ Barrett (Fr.) vs. Syracuse, 1/14/2019 [t-10] ■ Jason Williams (Jr.) vs. Temple, 12/5/2001 J.J. Redick (Sr.) vs. Texas, 12/10/2005 J.J. Redick (Jr.) vs. Oeorgia Tech, 2/5/2005 Grayson Allen (So.) vs. Notre Dame, 3/10/2016 Grayson Allen (Sr.) vs. Virginia Tech, 2/14/2018	3FG. 1 1 1 1 1 1 1 1 1 1 1 1 1 1
2. 3.	DINT FIELD GOAL ATTEMPTS Name vs. Opponent, Date Bobby Hurley (Sr.) vs. California, 3/20/1993 [1-5] RJ Barrett (Fr.) vs. Syracuse, 1/14/2019 [1-10] Jason Williams (Jr.) vs. Temple, 12/5/2001 J.J. Redick (Sr.) vs. Texas, 12/10/2005 Jason Williams (Jr.) vs. North Carolina, 3/3/2002 J.J. Redick (Jr.) vs. Georgia Tech, 2/5/2005 Grayson Allen (So.) vs. Notre Dame, 3/10/2016 Grayson Allen (Sr.) vs. Virginia Tech, 2/14/2018 Grayson Allen (Sr.) vs. Louisville, 2/21/2018 Grayson Allen (Sr.) vs. Waryland, 2/27/2001	3FG. 1 1 1 1 1 1 1 1 1 1 1 1 1 1 1 1 1 1 1
Rk 1. 2. 3.	DINT FIELD GOAL ATTEMPTS Name vs. Opponent, Date Bobby Hurley (Sr.) vs. California, 3/20/1993 [1-5] RJ Barrett (Fr.) vs. Syracuse, 1/14/2019 [1-10] Jason Williams (Jr.) vs. Temple, 12/5/2001 J.J. Redick (Sr.) vs. Texas, 12/10/2005 Jason Williams (Jr.) vs. North Carolina, 3/3/2002 J.J. Redick (Jr.) vs. Georgia Tech, 2/5/2005 Grayson Allen (So.) vs. Notre Dame, 3/10/2016 Grayson Allen (Sr.) vs. Virginia Tech, 2/14/2018 Grayson Allen (Sr.) vs. Louisville, 2/21/2018 Grayson Allen (Sr.) vs. Waryland, 2/27/2001 Jason Williams (Jr.) at Clemson, 2/2/2002	3F6.
Rk 1. 2. 3.	Name vs. Opponent, Date Bobby Hurley (Sr.) vs. California, 3/20/1993 [1-5] RJ Barrett (Fr.) vs. Syracuse, 1/14/2019 [1-10] Jason Williams (Jr.) vs. Temple, 12/5/2001 J.J. Redick (Sr.) vs. Texas, 12/10/2005 Jason Williams (Jr.) vs. North Carolina, 3/3/2002 J.J. Redick (Jr.) vs. Georgia Tech, 2/5/2005 Grayson Allen (So.) vs. Notre Dame, 3/10/2016 Grayson Allen (Sr.) vs. Virginia Tech, 2/14/2018 Grayson Allen (Sr.) vs. Louisville, 2/21/2018 Grayson Allen (Sr.) vs. Wirginia Tech, 2/26/2018 Shane Battier (Sr.) vs. Maryland, 2/27/2001 Jason Williams (Jr.) at Clemson, 2/2/2002 J.J. Redick (Sr.) at Florida State, 3/1/2006	3FG. 1 1 1 1 1 1 1 1 1 1 1 1 1 1 1 1 1 1 1
Rk 1. 2. 3.	DINT FIELD GOAL ATTEMPTS Name vs. Opponent, Date Bobby Hurley (Sr.) vs. California, 3/20/1993 [1-5] RJ Barrett (Fr.) vs. Syracuse, 1/14/2019 [1-10] Jason Williams (Jr.) vs. Temple, 12/5/2001 J.J. Redick (Sr.) vs. Texas, 12/10/2005 Jason Williams (Jr.) vs. North Carolina, 3/3/2002 J.J. Redick (Jr.) vs. Georgia Tech, 2/5/2005 Grayson Allen (So.) vs. Notre Dame, 3/10/2016 Grayson Allen (Sr.) vs. Virginia Tech, 2/14/2018 Grayson Allen (Sr.) vs. Louisville, 2/21/2018 Grayson Allen (Sr.) vs. Waryland, 2/27/2001 Jason Williams (Jr.) at Clemson, 2/2/2002	3FG. 1 1 1 1 1 1 1 1 1 1 1 1 1 1 1 1 1 1 1
Rk 1. 2. 3. 5.	Name vs. Opponent, Date Bobby Hurley (Sr.) vs. California, 3/20/1993 [1-5] RJ Barrett (Fr.) vs. Syracuse, 1/14/2019 [1-10] Jason Williams (Jr.) vs. Temple, 12/5/2001 J.J. Redick (Sr.) vs. Texas, 12/10/2005 Jason Williams (Jr.) vs. North Carolina, 3/3/2002 J.J. Redick (Jr.) vs. Georgia Tech, 2/5/2005 Grayson Allen (So.) vs. Notre Dame, 3/10/2016 Grayson Allen (Sr.) vs. Virginia Tech, 2/14/2018 Grayson Allen (Sr.) vs. Louisville, 2/21/2018 Grayson Allen (Sr.) vs. Wirginia Tech, 2/26/2018 Shane Battier (Sr.) vs. Maryland, 2/27/2001 Jason Williams (Jr.) at Clemson, 2/2/2002 J.J. Redick (Sr.) at Florida State, 3/1/2006	3FG. 1 1 1 1 1 1 1 1 1 1 1 1 1 1 1 1 1 1 1
Rk 1. 2. 3. 5.	DINT FIELD GOAL ATTEMPTS Name vs. Opponent, Date Bobby Hurley (Sr.) vs. California, 3/20/1993 [t-5] J Barrett (Fr.) vs. Syracuse, 1/14/2019 [t-10] J Jason Williams (Jr.) vs. Temple, 12/5/2001 J.J. Redick (Sr.) vs. Texas, 12/10/2005 Jason Williams (Jr.) vs. North Carolina, 3/3/2002 J.J. Redick (Jr.) vs. Georgia Tech, 2/5/2005 Grayson Allen (So.) vs. Notre Dame, 3/10/2016 Grayson Allen (Sr.) vs. Virginia Tech, 2/14/2018 Grayson Allen (Sr.) vs. Louisville, 2/21/2018 Grayson Allen (Sr.) vs. Waryland, 2/27/2001 Jason Williams (Jr.) at Clemson, 2/2/2002 J.J. Redick (Sr.) at Florida State, 3/1/2006 Andre Dawkins (So.) vs. Bradley, 12/8/2010	3FG. 1 1 1 1 1 1 1 1 1 1 1 1 1 1 1 1 1 1 1
1. 2. 3. 5. 11.	OINT FIELD GOAL ATTEMPTS Name vs. Opponent, Date Bobby Hurley (Sr.) vs. California, 3/20/1993 [t-5] RJ Barrett (Fr.) vs. Syracuse, 1/14/2019 [t-10] Jason Williams (Jr.) vs. Temple, 12/5/2001 J.J. Redick (Sr.) vs. Texas, 12/10/2005 Jason Williams (Jr.) vs. North Carolina, 3/3/2002 J.J. Redick (Jr.) vs. Georgia Tech, 2/5/2005 Grayson Allen (So.) vs. Notre Dame, 3/10/2016 Grayson Allen (Sr.) vs. Virginia Tech, 2/14/2018 Grayson Allen (Sr.) vs. Louisville, 2/21/2018 Grayson Allen (Sr.) vs. Maryland, 2/27/2001 Jason Williams (Jr.) at Clemson, 2/2/2002 J.J. Redick (Sr.) at Florida State, 3/1/2006 Andre Dawkins (So.) vs. Bradley, 12/8/2010 OINT FIELD GOAL PCT. (MINIMUM 6 ATTEMPTS)	3FG. 1 1 1 1 1 1 1 1 1 1 1 1 1 1 1 Pc
1. 2. 3. 5. 11. 3-P Rk	DINT FIELD GOAL ATTEMPTS Name vs. Opponent, Date Bobby Hurley (Sr.) vs. California, 3/20/1993 [1-5] RJ Barrett (Fr.) vs. Syracuse, 1/14/2019 [1-10] J.J. Redick (Sr.) vs. Temple, 12/5/2001 J.J. Redick (Sr.) vs. Texas, 12/10/2005 Jason Williams (Jr.) vs. North Carolina, 3/3/2002 J.J. Redick (Jr.) vs. Georgia Tech, 2/5/2005 Grayson Allen (Sr.) vs. Notre Dame, 3/10/2016 Grayson Allen (Sr.) vs. Virginia Tech, 2/14/2018 Grayson Allen (Sr.) vs. Louisville, 2/21/2018 Grayson Allen (Sr.) vs. Waryland, 2/27/2001 Jason Williams (Jr.) at Clemson, 2/2/2002 J.J. Redick (Sr.) at Florida State, 3/1/2006 Andre Dawkins (So.) vs. Bradley, 12/8/2010 DINT FIELD GOAL PCT. (MINIMUM 6 ATTEMPTS) Name vs. Opponent, Date	3FG/ 11 1 1 1 1 1 1 1 1 1 1 1 1 1 1 1 1 1
1. 2. 3. 5. 11. 3-P Rk 1.	DINT FIELD GOAL ATTEMPTS Name vs. Opponent, Date Bobby Hurley (Sr.) vs. California, 3/20/1993 [t-5] RJ Barrett (Fr.) vs. Syracuse, 1/14/2019 [t-10] Jason Williams (Jr.) vs. Temple, 12/5/2001 J.J. Redick (Sr.) vs. Texas, 12/10/2005 Jason Williams (Jr.) vs. North Carolina, 3/3/2002 J.J. Redick (Jr.) vs. Georgia Tech, 2/5/2005 Grayson Allen (So.) vs. Notre Dame, 3/10/2016 Grayson Allen (Sr.) vs. Virginia Tech, 2/14/2018 Grayson Allen (Sr.) vs. Louisville, 2/21/2018 Grayson Allen (Sr.) vs. Waryland, 2/27/2001 Jason Williams (Jr.) at Clemson, 2/2/2002 J.J. Redick (Sr.) at Florida State, 3/1/2006 Andre Dawkins (So.) vs. Bradley, 12/8/2010 DINT FIELD GOAL PCT. (MINIMUM 6 ATTEMPTS) Name vs. Opponent, Date Luke Kennard (So.) at Wake Forest, 1/28/2017 [t-5]	3FG. 1 1 1 1 1 1 1 1 1 1 1 1 1 1 1 1 1 (G-6) 1.00 (6-7) .85
1. 2. 3. 5. 11. 3-P Rk 1.	DINT FIELD GOAL ATTEMPTS Name vs. Opponent, Date Bobby Hurley (Sr.) vs. California, 3/20/1993 [1-5] RJ Barrett (Fr.) vs. Syracuse, 1/14/2019 [1-10] Jason Williams (Jr.) vs. Temple, 12/5/2001 J.J. Redick (Sr.) vs. Texas, 12/10/2005 Jason Williams (Jr.) vs. North Carolina, 3/3/2002 J.J. Redick (Jr.) vs. Georgia Tech, 2/5/2005 Grayson Allen (So.) vs. Notre Dame, 3/10/2016 Grayson Allen (Sr.) vs. Virginia Tech, 2/14/2018 Grayson Allen (Sr.) vs. Louisville, 2/21/2018 Grayson Allen (Sr.) vs. Louisville, 2/21/2018 Shane Battier (Sr.) vs. Maryland, 2/27/2001 Jason Williams (Jr.) at Clemson, 2/2/2002 J.J. Redick (Sr.) at Florida State, 3/1/2006 Andre Dawkins (So.) vs. Bradley, 12/8/2010 DINT FIELD GOAL PCT. (MINIMUM 6 ATTEMPTS) Name vs. Opponent, Date Luke Kennard (So.) at Wake Forest, 1/28/2017 [1-5] Bobby Hurley (Sr.) vs. Southern Illinois, 3/18/1993	3FG. 1 1 1 1 1 1 1 1 1 1 1 1 1 1 1 1 1 1 1
1. 2. 3. 5. 11. 3-P Rk 1.	DINT FIELD GOAL ATTEMPTS Name vs. Opponent, Date Bobby Hurley (Sr.) vs. California, 3/20/1993 [t-5] J Barrett (Fr.) vs. Syracuse, 1/14/2019 [t-10] J Jarcett (Fr.) vs. Syracuse, 1/14/2019 [t-10] J Jarcett (Fr.) vs. Syracuse, 1/14/2019 [t-10] J Jarcett (Fr.) vs. Syracuse, 1/14/2019 [t-10] J J. Redick (Sr.) vs. Texas, 12/10/2005 J J. Redick (Jr.) vs. Ostre Dame, 3/10/2016 Grayson Allen (Sr.) vs. Virginia Tech, 2/14/2018 Grayson Allen (Sr.) vs. Virginia Tech, 2/14/2018 Grayson Allen (Sr.) vs. Louisville, 2/21/2018 Grayson Allen (Sr.) vs. Maryland, 2/27/2001 Jason Williams (Jr.) at Clemson, 2/2/2002 J J. Redick (Sr.) at Florida State, 3/1/2006 Andre Dawkins (So.) vs. Bradley, 12/8/2010 DINT FIELD GOAL PCT. (MINIMUM 6 ATTEMPTS) Name vs. Opponent, Date Luke Kennard (So.) at Wake Forest, 1/28/2017 [t-5] Bobby Hurley (Sr.) vs. Southern Illinois, 3/18/1993 Trajan Langdon (So.) vs. St. Joseph's, 11/20/1996 Steve Wojciechowski (Jr.) at North Carolina, 3/2/1997 J J. Redick (Fr.) at Georgia Tech, 2/26/2003	3FG _i 1 1 1 1 1 1 1 1 1 1 1 1 1 1 1 1 1 1 1
1. 2. 3. 5. 11. 3-P Rk 1.	DINT FIELD GOAL ATTEMPTS Name vs. Opponent, Date Bobby Hurley (Sr.) vs. California, 3/20/1993 [t-5] J Barrett (Fr.) vs. Syracuse, 1/14/2019 [t-10] J Jarcett (Fr.) vs. Syracuse, 1/14/2019 [t-10] J Jarcett (Fr.) vs. Syracuse, 1/14/2019 [t-10] J Jarcett (Fr.) vs. Syracuse, 1/14/2019 [t-10] J J. Redick (Sr.) vs. Texas, 12/10/2005 Jason Williams (Jr.) vs. North Carolina, 3/3/2002 J J. Redick (Jr.) vs. Georgia Tech, 2/5/2005 Grayson Allen (So.) vs. Notre Dame, 3/10/2016 Grayson Allen (Sr.) vs. Virginia Tech, 2/14/2018 Grayson Allen (Sr.) vs. Louisville, 2/21/2018 Grayson Allen (Sr.) vs. Louisville, 2/21/2018 Shane Battier (Sr.) vs. Maryland, 2/27/2001 Jason Williams (Jr.) at Clemson, 2/2/2002 J J. Redick (Sr.) at Florida State, 3/1/2006 Andre Dawkins (So.) vs. Bradley, 12/8/2010 DINT FIELD GOAL PCT. (MINIMUM 6 ATTEMPTS) Name vs. Opponent, Date Luke Kennard (So.) at Wake Forest, 1/28/2017 [t-5] Bobby Hurley (Sr.) vs. Southern Illinois, 3/18/1993 Trajan Langdon (So.) vs. St. Joseph's, 11/20/1996 Steve Wojciechowski (Jr.) at North Carolina, 3/2/1997	3FG. 1 1 1 1 1 1 1 1 1 1 1 1 1 1 1 1 1 (G-7) (G-7) (S5 (

Rk	Name vs. Opponent, Date	Pct
1.	Luke Kennard (So.) at Wake Forest, 1/28/2017 [t-5]	[6-6] 1.000
2.	Bobby Hurley (Sr.) vs. Southern Illinois, 3/18/1993	[6-7] .857
	Trajan Langdon (So.) vs. St. Joseph's, 11/20/1996	[6-7] .857
	Steve Wojciechowski (Jr.) at North Carolina, 3/2/1997	[6-7] .857
	J.J. Redick (Fr.) at Georgia Tech, 2/26/2003	[6-7] .857
	Seth Curry (Sr.) vs. Georgia Tech, 1/17/2013	[6-7] .857
	Andre Dawkins (Gr.) at Pittsburgh, 1/27/2014	[6-7] .857
	Matthew Hurt (So.) at NC State, 2/13/2021	[6-7] .857
8.	Ricky Price (So.) vs. Monmouth, 12/28/1995	[5-6] .833
	Trajan Langdon (Sr.) vs. Temple, 3/21/1999	[5-6] .833
	Chris Duhon (Fr.) at Virginia, 2/14/2001	[5-6] .833
	J.J. Redick (Fr.) vs. Virginia, 1/15/2003	[5-6] .833
	J.J. Redick (So.) at Maryland, 1/21/2004	[5-6] .833
	Seth Curry (Sr.) at Virginia Tech, 2/21/2013	[5-6] .833
	Matt Jones (Jr.) vs. Bryant, 11/14/2015	[5-6] .833
	Grayson Allen (So.) vs. Georgetown, 11/22/2015	[5-6] .833
	Grayson Allen (Jr.) vs. North Carolina, 3/10/2017	[5-6] .833

3-P(OINT FIELD GOAL PCT. (MINIMUM 10 ATTEMPTS))
Rk	Name vs. Opponent, Date	Pct
1.	William Avery (So.) vs. Florida, 12/9/1998	[8-10] .800
	Jason Williams (So.) vs. Temple, 12/2/2000	[8-10] .800
	J.J. Redick (Sr.) vs. Virginia, 1/28/2006	[8-10] .800
	Kyle Singler (Jr.) vs. Georgia Tech, 2/4/2010	[8-10] .800
5.	Shane Battier (Sr.) vs. Princeton, 11/14/2000	[9-12] .750
6.	J.J. Redick (Jr.) at Florida State, 1/22/2005	[8-11] .727
7.	Shane Battier (Jr.) at Clemson, 3/1/2000	[7-10] .700
	Jason Williams (Jr.) vs. Kentucky, 12/18/2001	[7-10] .700
	Quinn Cook (Jr.) vs. Mercer, 3/21/2014	[7-10] .700
	Grayson Allen (So.) at Georgia Tech, 2/2/2016	[7-10] .700

Rk	Name vs. Opponent, Date	F
1.	Bucky Allen (Jr.) vs. NC State, 1/5/1957 [t-3]	2
2.	Joe Belmont (Jr.) at Penn, 12/16/1955	
3.	Jim Spanarkel (Jr.) vs. North Carolina, 12/2/1977	
	Jim Spanarkel (Jr.) vs. NC State, 2/15/1978	
5.	Dick Groat (Jr.) vs. Davidson, 1/29/1951	
	Bucky Allen (Jr.) at Clemson, 12/4/1956	
	Mike Gminski (Jr.) at NC State, 1/21/1979	
8.	William Riegel (So.) at Wake Forest, 2/12/1953	
	Ronnie Mayer (Sr.) at Pennsylvania, 12/16/1955	
	Richie O'Connor (Jr.) vs. Wake Forest, 12/18/1971	
	ST FREE THROWS MADE (NO MISSES)	
MOS Rk	ST FREE THROWS MADE (NO MISSES)	
	ST FREE THROWS MADE (NO MISSES) Name vs. Opponent, Date	
Rk	ST FREE THROWS MADE (NO MISSES) Name vs. Opponent, Date Dick Groat (Jr.) vs. Davidson, 1/29/1951	
Rk 1.	ST FREE THROWS MADE (NO MISSES) Name vs. Opponent, Date Dick Groat (Jr.) vs. Davidson, 1/29/1951	
Rk 1.	ST FREE THROWS MADE (NO MISSES) Name vs. Opponent, Date Dick Groat (Jr.) vs. Davidson, 1/29/1951 Gene Banks (Jr.) vs. NC State, 2/28/1980 [t-15]	
Rk 1.	ST FREE THROWS MADE (NO MISSES) Name vs. Opponent, Date Dick Groat (Jr.) vs. Davidson, 1/29/1951 Gene Banks (Jr.) vs. NC State, 2/28/1980 [t-15] J.J. Redick (Jr.) vs. Princeton, 1/5/2005 [t-15] Ryan Kelly (Jr.) vs. Georgia Tech, 1/7/2012 [t-15]	
Rk 1. 2.	Name vs. Opponent, Date Dick Groat (Jr.) vs. Davidson, 1/29/1951 Gene Banks (Jr.) vs. NC State, 2/28/1980 [t-15] J.J. Redick (Jr.) vs. Princeton, 1/5/2005 [t-15] Ryan Kelly (Jr.) vs. Georgia Tech, 1/7/2012 [t-15]	
Rk 1. 2.	Name vs. Opponent, Date Dick Groat (Jr.) vs. Davidson, 1/29/1951 Gene Banks (Jr.) vs. NC State, 2/28/1980 [t-15] J.J. Redick (Jr.) vs. Princeton, 1/5/2005 [t-15] Ryan Kelly (Jr.) vs. Georgia Tech, 1/17/2012 [t-15] Bucky Allen (Sr.) at NC State, 2/11/1958	
Rk 1. 2.	Name vs. Opponent, Date Dick Groat (Jr.) vs. Davidson, 1/29/1951 Gene Banks (Jr.) vs. NC State, 2/28/1980 [t-15] J.J. Redick (Jr.) vs. Princeton, 1/5/2005 [t-15] Ryan Kelly (Jr.) vs. Georgia Tech, 1/1/2012 [t-15] Bucky Allen (Sr.) at NC State, 2/11/1958 Mike Lewis (Jr.) at Vanderbilt, 12/13/1966	I
Rk 1. 2.	Name vs. Opponent, Date Dick Groat (Jr.) vs. Davidson, 1/29/1951 Gene Banks (Jr.) vs. NC State, 2/28/1980 [t-15] J.J. Redick (Jr.) vs. Princeton, 1/5/2005 [t-15] Ryan Kelly (Jr.) vs. Georgia Tech, 1/7/2012 [t-15] Bucky Allen (Sr.) at NC State, 2/11/1958 Mike Lewis (Jr.) at Vanderbilt, 12/13/1966 Steve Vandenberg (Sr.) vs. North Carolina, 3/1/1969	
Rk 1. 2.	Name vs. Opponent, Date Dick Groat (Jr.) vs. Davidson, 1/29/1951 Gene Banks (Jr.) vs. NC State, 2/28/1980 [t-15] J.J. Redick (Jr.) vs. Princeton, 1/5/2005 [t-15] Ryan Kelly (Jr.) vs. Georgia Tech, 1/7/2012 [t-15] Bucky Allen (Sr.) at NC State, 2/11/1958 Mike Lewis (Jr.) at Vanderbilt, 12/13/1966 Steve Vandenberg (Sr.) vs. North Carolina, 3/1/1969 Christian Laettner (So.) vs. Maryland, 1/13/1990	

FREE THROW ATTEMPTS

11/1	L IIIIVOW AITLIMI IS	
Rk	Name vs. Opponent, Date	FTA
1.	Joe Belmont (Jr.) at Penn, 12/16/1955 [t-4]	24
	Art Heyman (So.) at Navy, 2/18/1961 [t-4]	24
3.	Bucky Allen (Jr.) vs. NC State, 1/5/1957	23
4.	Ronnie Mayer (Sr.) at Pennsylvania, 12/16/1955	22
	Jim Spanarkel (Jr.) vs. NC State, 2/15/1978	22
6.	Bernie Janicki (Jr.) vs. Maryland, 3/5/1953	2
	Richie O'Connor (Jr.) vs. WakeForest, 12/18/1971	2
	Jim Spanarkel (Sr.) vs. North Carolina, 12/2/1977	2
9.	Bucky Allen (Jr.) at Clemson, 12/4/1956	20
	Carroll Youngkin (So.) vs. Pittsburgh, 1/31/1959	20
	Art Heyman (Jr.) vs. WakeForest, 12/30/1961	20
	Mike Gminski (Jr.) at NC State, 1/21/1979	20
	Christian Laettner (Sr.) at Boston U., 1/21/1992	20

REBOUNDS

Rk	Name vs. Opponent, Date	Reb
1.	■ Bernie Janicki (So.) vs. North Carolina, 2/29/1952	31
2.	Randy Denton (Sr.) vs. Northwestern, 12/29/1970 [t-17]	25
3.	Art Heyman (Sr.) vs. North Carolina, 2/23/1963	24
	Mike Lewis (Jr.) vs. (OT) Wake Forest, 2/21/1967	24
	Paul Schmidt (Sr.) vs. (OT) Wake Forest, 2/15/1968	24
6.	Bob Lakata (So.) vs. Temple, 1/5/1955	23
	Jim Newcome (Sr.) vs. West Virginia, 12/15/1956	23
	Randy Denton (So.) at Davidson, 2/19/1969	23
9.	Mike Lewis (Sr.) vs. NC State, 1/27/1968	22
	Mike Lewis (Sr.) vs. Temple, 2/17/1968	22
	Miles Plumlee (Sr.) vs. Maryland, 2/11/2012	22
12.	Art Heyman (So.) at Georgia Tech, 12/19/1960	21
	Jack Marin (Jr.) vs. Navy, 12/10/1964	21
	Mike Lewis (So.) vs. UCLA, 12/10/1965	21
	Mike Lewis (Sr.) vs. Clemson, 1/9/1968	21
	Randy Denton (So.) vs. South Carolina, 2/8/1969	21
	Randy Denton (Jr.) vs. Kentucky, 12/20/1969	21
	Randy Denton (Jr.) vs. William & Mary, 12/13/1969	21
	Randy Denton (Jr.) vs. Maryland, 2/21/1970	21
	Elton Brand (So.) vs. Fresno State, 11/27/1998	21
	Marvin Bagley III (Fr.) vs. Florida State, 12/30/2017	21
22.	9x; last by Jahlil Okafor (Fr.) vs. Elon, 12/15/2014	20
	e, Game: Mark Williams vs. Louisville, 3/10/2021 - 19	
Coacl	h K Fra. Game: Miles Plumlee vs. Maryland. 2/11/2012 - 22	

Coach K Era, Game: Miles Plumlee vs. Maryland, 2/11/2012 - 22

ACC Play, Game: 3x; last by Paul Schmidt vs. Wake Forest, 2/15/1968 - 24

Postseason, Game: 2x; last by Randy Denton vs. St. Bonaventure (NIT), 3/27/1971 - 20

ACC Tournament, Game: Art Heyman vs. Clemson, 3/2/1962 - 20

NCAA Tournament, Game: 2x; last by Shelden Williams vs. Southern, 3/16/2006 - 18

Cameron Indoor Stadium, Game: Bernie Janicki vs. UNC, 2/29/1952 - 31

Sophomore, Game: Bernie Janicki vs. North Carolina, 2/29/1952 - 31

Junior, Game: Mike Lewis vs. Wake Forest, 2/21/1967 - 24

Senior, Game: Randy Denton vs. Northwestern, 12/29/1970 - 25

■ - Cameron Indoor Stadium record

▲ - ACC Record

[#] - ACC All-Time Individual Game Rank

	ame Records		
	ENSIVE REBOUNDS		BLOCKED SHOTS
	Name vs. Opponent, Date	Reb	Rk Name vs. Opponent, Date
1.	Mike Lewis (Jr.) vs. Wake Forest, 2/21/1967	12	Cherokee Parks (Jr.) vs. Clemson Output Description:
_	Mike Lewis (Sr.) vs. Wake Forest, 2/14/1968	12	Shelden Williams (Sr.) vs. Mar
3.	Mike Lewis (So.) vs. NC State, 1/29/1966	11	3. Mike Gminski (Fr.) at Davidson, 1
	Marshall Plumlee (Gr.) vs. Syracuse, 1/18/2016	11	Mike Gminski (So.) vs. NC State,
_	Marvin Bagley III (Fr.), vs. Florida State, 12/30/2017	11 10	Mike Gminski (Jr.) at Davidson, 1
6.	Mike Lewis (So.) vs. UCLA, 12/10/1965 Jack Marin (Sr.) vs. Wake Forest, 1/15/1966	10	Mike Gminski (Sr.) vs. Wake Fore Shelden Williams (Jr.) vs. Virgini
	Elton Brand (So.) at Florida State, 2/17/1999	10	Shelden Williams (Sr.) vs. Davids
	Jabari Parker (Fr.) vs. Florida State, 1/25/2014	10	9. Mike Gminski (Fr.) vs. Connectic
	Jahlil Okafor (Fr.) vs. Flon, 12/15/2014	10	Mike Gminski (Sr.) vs. Vermont,
	outilit oldror (11.) vs. Elon, iE/15/E011	10	Shane Battier (Jr.) vs. Kansas, 3
DFF	ENSIVE REBOUNDS		Shelden Williams (So.) vs. Wake
	Name vs. Opponent, Date	Reb	Shelden Williams (Sr.) vs. Virgin
	Danny Ferry (So.) at Maryland, 1/14/1987	17	Active, Game: Mark Williams at NC State, 2/13
2.	- i - i - i - i - i - i - i - i - i - i	16	Coach K Era, Game: 2x; last by Shelden Willia
	Mike Lewis (Sr.) vs. Princeton, 12/19/1967	15	ACC Play, Game: Shelden Williams vs. Maryla
٠.	Elton Brand (So.) vs. Fresno State, 11/27/1998	15	Postseason, Game: Cherokee Parks vs. Clems ACC Tournament, Game: Cherokee Parks vs.
	Mike Dunleavy (So.) at Clemson, 2/7/2001	15	NCAA Tournament, Game: Shane Battier vs. I
	Shelden Williams (Sr.) vs. Southern, 3/16/2006	15	Cameron Indoor Stadium, Game: Shelden Wi
	Jalen Johnson (Fr.) vs. Coppin State, 11/28/2020	15	Freshman, Game: Mike Gminski at Davidson,
8.	Christian Laettner (So.) at Virginia, 2/8/1990	14	Sophomore, Game: Mike Gminski vs. NC State
	Danny Ferry (Sr.) at Harvard, 2/14/1989	13	Junior, Game: Cherokee Parks vs. Clemson, 3 Senior, Game: Shelden Williams vs. Maryland
	Grant Hill (Sr.) vs. Arkansas, 4/4/1994	13	Senior, dame. Sherden williams vs. mai yiand
	Cherokee Parks (Sr.) at Virginia, 2/15/1995	13	STEALS
	Cherokee Parks (Sr.) vs. NC State, 3/9/1995	13	
	Carlos Boozer (Jr.) vs. Iowa, 11/27/2001	13	Rk Name vs. Opponent, Date 1. ▲■ Kenny Dennard (So.) vs. M
	Shelden Williams (Sr.) vs. Virginia Tech, 12/4/2005	13	2. Grant Hill (Jr.) vs. California, 3/2
	Shelden Williams (Sr.) at Virginia Tech, 1/26/2006	13	Steve Wojciechowski (Jr.) vs. Va
	Miles Plumlee (Sr.) vs. Maryland, 2/11/2012	13	Quinn Cook (Jr.) vs. UCLA, 12/19/
	Mason Plumlee (Sr.) vs. Boston College, 2/24/2013	13	5. George Moses (Sr.) vs. Western
	Marvin Bagley III (Fr.) vs. Notre Dame, 3/8/2018	13	George Moses (Sr.) vs. Davidson
	RJ Barrett (Fr.) vs. Hartford, 12/5/2018	13	Jim Spanarkel (So.) vs. Lafayett
	RJ Barrett (Fr.) vs. Syracuse, 1/14/2019	13	Tommy Amaker (Jr.) vs. Old Don
			Tommy Amaker (Jr.) vs. Louisvil
ASS	ISTS		Christian Laettner (Sr.) vs. Nort
	Name vs. Opponent, Date	Ast	Shane Battier (Fr.) vs. Davidson,
1.	■ Bobby Hurley (Sr.) vs. Florida State, 2/24/1993 [t-15]	16	Mike Dunleavy (Jr.) vs. Maryland
2.	Bobby Hurley (Sr.) vs. Oklahoma, 1/4/1993	15	Sean Dockery (So.) vs. St. John's
	Bobby Hurley (Sr.) at NC State, 2/21/1993	15	Chris Duhon (Sr.) vs. Fairfield, 1/
	Bobby Hurley (Sr.) vs. UCLA, 2/28/1993	15	Chris Duhon (Sr.) vs. Georgia Te
	Greg Paulus (Fr.) vs. Valparaiso, 12/18/2005	15	DeMarcus Nelson (So.) vs. Bosto
6.	Kevin Billerman (So.) at North Carolina, 3/2/1974	14	David McClure (So.) vs UNC Gree
	Tommy Amaker (Jr.) vs. Miami, 2/19/1986	14	Active, Game: Wendell Moore Jr., six times -
	Bobby Hurley (So.) vs. LSU, 2/10/1991	14	Joey Baker vs. Michigan State, 12/1/2020
	Chris Duhon (Sr.) vs. Wake Forest, 1/17/2004	14	Coach K Era, Game: 3x, last by Quinn Cook v
	Quinn Cook (So.) vs. Wake Forest, 1/5/2013	14	ACC Play, Game: Kenny Dennard vs. Maryland
	e, Game: Jeremy Roach, twice - 7;		Postseason, Game: Grant Hill vs. California, 3 ACC Tournament, Game: Christian Laettner v
	Vendell Moore Jr. vs. Virginia, 2/20/2021 - 7; b K Fra. Game: Robby Hurley vs. Florida State, 2/21/1993 - 16		NCAA Tournament, Game: Grant Hill vs. Calif
	h K Era, Game: Bobby Hurley vs. Florida State, 2/24/1993 - 16 Play, Game: Bobby Hurley vs. Florida State, 2/24/1993 - 16		Cameron Indoor Stadium, Game: Kenny Deni
	eason, Game: Bobby Hurley vs. Maryland, 3/13/1992 - 13		Freshman, Game: Shane Battier vs. Davidson
ACC T	ournament, Game: Bobby Hurley vs. Maryland, 3/13/1992 - 13		Sophomore, Game: Kenny Dennard vs. Maryl
	Tournament, Game: Quin Snyder vs. SMU, 3/19/1988 - 12		Junior, Game: 3x, last by Quinn Cook vs. UCL Senior, Game: 5x, last by Chris Duhon vs. Geo
	ron Indoor Stadium, Game: Bobby Hurley vs. Florida State, 2/24/199	13 - 16	School, bullies on, last by chilis bulloff vs. bed
	man, Game: Greg Paulus vs. Valparaiso, 12/18/2005 - 15 omore, Game: Kevin Billerman at North Carolina, 3/2/1974 - 14		FEWEST FIELD COAL ATTEMPTS
	r, Game: Tommy Amaker vs. Miami, 2/19/1986 - 14		FEWEST FIELD GOAL ATTEMPTS
	r, Game: Bobby Hurley vs. Florida State, 2/24/1993 - 16		Rk Player vs. Opponent, Date
			1. Ryan Kelly vs. Georgia Tech, 1/7/
TRIF	PLE-DOUBLES		(3-4 FG, 1-2 3FG, 14-14 FT)
	Name, Years	No	2. Richard O'Connor vs. Wake Fore (4-5 FG, 16-21 FT)
	Art Heyman (Sr.), 1963	1	3. Bobby Joe Harris at Wake Fores
	vs. Virginia, 2/28/1963 (21 points, 18 rebounds, 10 assists)	•	3. Boddy Joe Harris at wake Fores (3-6 FG, 14-16 FT)
	Gene Banks (Fr.), 1978	1	
	vs. Lehigh, 1/9/1978 (13 points, 12 rebounds, 11 assists)	•	John Smith vs. Davidson, 12/8/19
	Shelden Williams (Sr.), 2006	1	(6-6 FG, 8-9 FT)
	vs. Maryland, 1/11/2006 (19 points, 11 rebounds, 10 blocked shots)		Ryan Kelly at Wake Forest, 1/22/
	RJ Barrett (Fr.), 2019	1	(6-6 FG, 4-4, 3FG, 4-4 FT)
	vs. NC State, 2/16/2019 (23 points, 11 rebounds, 10 assists)		6. Trajan Langdon vs. St. Joes, 11/2
			(6-7 FG, 6-7 3FG, 2-2 FT)
MIN	UTES PLAYED		Elton Brand vs. NC A&T, 12/20/19
	Name vs. Opponent, Date	Min	(4-7 FG, 13-13 FT)
1.		55	DeMarcus Nelson vs. Albany, 12,
2.	and the second s	54	(6-7 FG, 4-5 3FG, 7-13 FT)
	Chip Engelland (Jr.) vs. Clemson, 2/24/1982	53	Jon Scheyer vs. North Carolina
	Vince Taylor (Sr.) vs. Clemson, 2/24/1982	51	(7-7 FG, 3-3 3FG, 7-8 FT) Seth Curry vs. Michigan State, 1
		٠.	

49

49

49

49

49

48

5. Randy Denton (Jr.) vs. Virginia Tech, 12/1/1969 Dick DeVenzio (Jr) vs. Virginia Tech, 12/1/1969

Tommy Amaker (Fr.) at North Carolina, 3/3/1984

Christian Laettner (Jr.) at Airzona, 2/24/1991

10. Cherokee Parks (Sr.) vs. North Carolina, 2/2/1995

Johnny Dawkins (So.) at North Carolina, 3/3/1984

Rk 1.	CKED SHOTS Name vs. Opponent, Date Cherokee Parks (Jr.) vs. Clemson, 3/11/1994 [t-10] Shelden Williams (Sr.) vs. Maryland, 1/11/2006 [t	.101	BIk 10 10
3.	Mike Gminski (Fr.) at Davidson, 1/5/1977	10]	9
	Mike Gminski (So.) vs. NC State, 2/15/1978		9
	Mike Gminski (Jr.) at Davidson, 1/2/1979		9
	Mike Gminski (Sr.) vs. Wake Forest, 11/30/1979		9
	Shelden Williams (Jr.) vs. Virginia, 1/16/2005 Shelden Williams (Sr.) vs. Davidson, 11/19/2005		9
9.	Mike Gminski (Fr.) vs. Connecticut, 12/14/1976		- 8
٠.	Mike Gminski (Sr.) vs. Vermont, 12/28/1979		8
	Shane Battier (Jr.) vs. Kansas, 3/19/2000		8
	Shelden Williams (So.) vs. Wake Forest, 1/17/2004		8
	Shelden Williams (Sr.) vs. Virginia, 1/28/2006		8
	e, Game: Mark Williams at NC State, 2/13/2021 - 5 b K Fra. Came: 29: Jast by Sheldan Williams vs. Maryland, 1/11/	2006 - 10	
	h K Era, Game: 2x; last by Shelden Williams vs. Maryland, 1/11/ Play, Game: Shelden Williams vs. Maryland, 1/11/2006 - 10	2006 - 10	
Posts	eason, Game: Cherokee Parks vs. Clemson, 3/11/1994 - 10		
	iournament, Game: Cherokee Parks vs. Clemson, 3/11/1994 - 10)	
	Tournament, Game: Shane Battier vs. Kansas, 3/19/2000 - 8 Fron Indoor Stadium, Game: Shelden Williams vs. Md., 1/11/200	06 - 10	
	man, Game: Mike Gminski at Davidson, 1/5/1977 - 9		
	omore, Game: Mike Gminski vs. NC State, 2/15/1978 - 9		
	or, Game: Cherokee Parks vs. Clemson, 3/11/1994 - 10 or, Game: Shelden Williams vs. Maryland, 1/11/2006 - 10		
	ALS		
Rk	Name vs. Opponent, Date	41	St
1. 2.	▲■ Kenny Dennard (So.) vs. Maryland, 2/3/1979 [Grant Hill (Jr.) vs. California, 3/20/1993 [t-10]	IJ	<u>11</u> 8
۷.	Steve Wojciechowski (Jr.) vs. Vanderbilt, 11/22/199	5 [t-10]	8
	Quinn Cook (Jr.) vs. UCLA, 12/19/2013 [t-10]	J [1 10]	8
5.		'5	7
	George Moses (Sr.) vs. Davidson, 1/27/1976		7
	Jim Spanarkel (So.) vs. Lafayette, 1/10/1977		7
	Tommy Amaker (Jr.) vs. Old Dominion, 3/15/1986		7
	Tommy Amaker (Jr.) vs. Louisville, 3/31/1986	22	7
	Christian Laettner (Sr.) vs. North Carolina, 3/15/19	92	7 7
	Shane Battier (Fr.) vs. Davidson, 11/20/1997 Mike Dunleavy (Jr.) vs. Maryland, 1/17/2002		7
	Sean Dockery (So.) vs. St. John's, 12/6/2003		7
	Chris Duhon (Sr.) vs. Fairfield, 1/6/2004		7
	Chris Duhon (Sr.) vs. Georgia Tech, 3/3/2004		7
	DeMarcus Nelson (So.) vs. Boston U., 11/14/2005		7
4 - 42	David McClure (So.) vs UNC Greensboro, 1/16/2006		7
	e, Game: Wendell Moore Jr., six times - 4; loey Baker vs. Michigan State, 12/1/2020 - 4		
	h K Era, Game: 3x, last by Quinn Cook vs. UCLA, 12/19/2014 - 8		
	Play, Game: Kenny Dennard vs. Maryland, 2/3/1979 - 11		
	eason, Game: Grant Hill vs. California, 3/20/1993 - 8 ournament, Game: Christian Laettner vs. North Carolina, 3/15	/1992 - 7	
	Tournament, Game: Grant Hill vs. California, 3/20/1993 - 8	,	
	ron Indoor Stadium, Game: Kenny Dennard vs. Maryland, 2/3	/1979 - 11	
	man, Game: Shane Battier vs. Davidson, 11/20/1997 - 7 omore, Game: Kenny Dennard vs. Maryland, 2/3/1979 - 11		
	or, Game: 3x, last by Quinn Cook vs. UCLA, 11219/2014 - 8		
	r, Game: 5x, last by Chris Duhon vs. Georgia Tech, 3/3/2004 -	7	
FEW Rk	EST FIELD GOAL ATTEMPTS (MINIMUM 20 POINTS Player vs. Opponent, Date	FGA	Pts
1.	Ryan Kelly vs. Georgia Tech, 1/7/2012	4	21
	(3-4 FG, 1-2 3FG, 14-14 FT)		
2.	Richard O'Connor vs. Wake Forest, 12/18/1971 (4-5 FG, 16-21 FT)	5	24
2.		6	24
	(4-5 FG, 16-21 FT) Bobby Joe Harris at Wake Forest, 2/1/1958 (3-6 FG, 14-16 FT) John Smith vs. Davidson, 12/8/1986		
	(4-5 FG, 16-21 FT) Bobby Joe Harris at Wake Forest, 2/1/1958 (3-6 FG, 14-16 FT) John Smith vs. Davidson, 12/8/1986 (6-6 FG, 8-9 FT) Ryan Kelly at Wake Forest, 1/22/2011	6	20
	(4-5 FG, 16-21 FT) Bobby Joe Harris at Wake Forest, 2/1/1958 (3-6 FG, 14-16 FT) John Smith vs. Davidson, 12/8/1986 (6-6 FG, 8-9 FT) Ryan Kelly at Wake Forest, 1/22/2011 (6-6 FG, 4-4, 3FG, 4-4 FT) Trajan Langdon vs. St. Joes, 11/20/1996	6	20
3.	(4-5 FG, 16-21 FT) Bobby Joe Harris at Wake Forest, 2/1/1958 (3-6 FG, 14-16 FT) John Smith vs. Davidson, 12/8/1986 (6-6 FG, 8-9 FT) Ryan Kelly at Wake Forest, 1/22/2011 (6-6 FG, 4-4, 3FG, 4-4 FT) Trajan Langdon vs. St. Joes, 11/20/1996 (6-7 FG, 6-7 3FG, 2-2 FT) Elton Brand vs. NC A&T, 12/20/1998	6 6	20 20 20
3.	(4-5 FG, 16-21 FT) Bobby Joe Harris at Wake Forest, 2/1/1958 (3-6 FG, 14-16 FT) John Smith vs. Davidson, 12/8/1986 (6-6 FG, 8-9 FT) Ryan Kelly at Wake Forest, 1/22/2011 (6-6 FG, 4-4, 3FG, 4-4 FT) Trajan Langdon vs. St. Joes, 11/20/1996 (6-7 FG, 6-7 3FG, 2-2 FT) Elton Brand vs. NC A&T, 12/20/1998 (4-7 FG, 13-13 FT) DeMarcus Nelson vs. Albany, 12/17/2007	6 6 7	20 20 20 20
3.	(4-5 FG, 16-21 FT) Bobby Joe Harris at Wake Forest, 2/1/1958 (3-6 FG, 14-16 FT) John Smith vs. Davidson, 12/8/1986 (6-6 FG, 8-9 FT) Ryan Kelly at Wake Forest, 1/22/2011 (6-6 FG, 4-4, 3FG, 4-4 FT) Trajan Langdon vs. St. Joes, 11/20/1996 (6-7 FG, 6-7 3FG, 2-2 FT) Elton Brand vs. CA &T, 12/20/1998 (4-7 FG, 13-13 FT) DeMarcus Nelson vs. Albany, 12/17/2007 (6-7 FG, 4-5 3FG, 7-13 FT) Jon Scheyer vs. North Carolina, 3/8/2009	6 6 7 7	20 20 20 20 20
3.	(4-5 FG, 16-21 FT) Bobby Joe Harris at Wake Forest, 2/1/1958 (3-6 FG, 14-16 FT) John Smith vs. Davidson, 12/8/1986 (6-6 FG, 8-9 FT) Ryan Kelly at Wake Forest, 1/22/2011 (6-6 FG, 4-4, 3FG, 4-4 FT) Trajan Langdon vs. St. Joes, 11/20/1996 (6-7 FG, 6-7 3FG, 2-2 FT) Elton Brand vs. NC A&T, 12/20/1998 (4-7 FG, 13-13 FT) DeMarcus Nelson vs. Albany, 12/17/2007 (6-7 FG, 4-5 3FG, 7-13 FT)	6 6 6 7 7 7	20 20 20 20 21 23

⊏vv Rk	7	13)	FGA	Pts
1.	Shane Battier vs. Davidson, 12/21/1999 (8-9 FG, 3-4 3FG, 12-12 FT)		9	31
2.	Christian Laettner vs. Kentucky, 3/28/1992		10	31
	(10-10 FG, 1-1 3FG, 10-10 FT) Rodney Hood vs. East Carolina, 11/19/2013		10	30
_	(8-10 FG, 2-2 3FG, 12-12 FT)			
4.	Mason Plumlee vs. NC State, 2/7/2013 (9-11 FG, 12-16 FT)		11	30
5.	Chris Collins vs. Iowa, 11/25/1995		12	30
	(8-12 FG, 5-7 3FG, 9-12 FT) Jason Williams at Temple, 12/2/2000		12	30
	(10-12 FG, 8-10 3FG, 2-2 FT)			
	J.J. Redick vs. NC State, 3/16/2003 (7-12 FG, 5-10 3FG, 11-12 FT)		12	30
	Shelden Williams at Miami, 1/19/2005		12	30
	(11-12 FG, 8-8 FT) Kyrie Irving vs. Michigan State, 12/1/2010		12	31
	(8-12 FG, 2-3 3FG, 13-16 FT)		10	22
	Grayson Allen vs. Georgetown, 11/20/2015 (9-12 FG, 5-6 3FG, 9-9 FT)		12	32
W	EST FIELD GOAL ATTEMPTS (MINIMUM 40 PC	OINTS)		
k 1.	Player vs. Opponent, Date J.J. Redick vs. Virginia, 1/28/2006		FGA 13	Pts 40
	(11-13 FG, 8-10 3FG, 10-11 FT)		13	40
	J.J. Redick vs. Texas, 12/10/2005 (13-24 FG, 9-16 3FG, 6-6 FT)		24	40
	J.J. Redick at Georgetown, 1/21/2006		24	41
	(12-24 FG, 6-11 3FG, 11-13 FT) Danny Ferry at Miami, 12/10/1988		26	58
	(23-26 FG, 2-3 3FG, 10-12 FT)		20	50
	Jeff Mullins vs. Villanova, 3/13/1964 (19-28 FG, 5-6 FT)		28	43
	Tate Armstrong vs. NC State, 2/18/1976 (14-28 FG, 12-13 FT)		28	40
G	HEST POINTS EFFICIENCY (MINIMUM 30 POI	MITC)		
	Circle Little Continue Surviv	N12)	Poss	
	Player vs. Opponent, Date	Pts	Poss Pts	Eff
	Player vs. Opponent, Date Christian Laettner vs. Kentucky, 3/28/1992			Eff 1.000
	Player vs. Opponent, Date Christian Laettner vs. Kentucky, 3/28/1992 (10-10 FG, 1-1 3FG, 10-10 FT) Shelden Williams at Miami, 1/19/2005	Pts	Pts	
	Player vs. Opponent, Date Christian Laettner vs. Kentucky, 3/28/1992 (10-10 FG, 1-13 FG, 10-10 FT) Shelden Williams at Miami, 1/19/2005 (11-12 FG, 8-8 FT)	Pts 31	Pts 31	1.000
	Player vs. Opponent, Date Christian Laettner vs. Kentucky, 3/28/1992 (10-10 FG, 1-1 3FG, 10-10 FT) Shelden Williams at Miami, 1/19/2005 (11-12 FG, 8-8 FT) Carlos Boozer at Virginia, 2/28/2002 (12-13 FG, 9-10 FT)	Pts 31 30 33	Pts 31 32 36	.938 .917
	Player vs. Opponent, Date Christian Laettner vs. Kentucky, 3/28/1992 (10-10 FG, 1-1 3FG, 10-10 FT) Shelden Williams at Miami, 1/19/2005 (11-12 FG, 8-8 FT) Carlos Boozer at Virginia, 2/28/2002 (12-13 FG, 9-10 FT) Shane Battier vs. Davidson, 12/21/1999	Pts 31	Pts 31 32	.938
	Player vs. Opponent, Date Christian Laettner vs. Kentucky, 3/28/1992 (10-10 FG, 1-13 FG, 10-10 FT) Shelden Williams at Miami, 1/19/2005 (11-12 FG, 8-8 FT) Carlos Boozer at Virginia, 2/28/2002 (12-13 FG, 9-10 FT) Shane Battier vs. Davidson, 12/21/1999 (8-9 FG, 3-4 3FG, 12-12 FT) Carlos Boozer vs. NC State, 2/14/2002	Pts 31 30 33	Pts 31 32 36	.938 .917
	Player vs. Opponent, Date Christian Laettner vs. Kentucky, 3/28/1992 (10-10 FG, 1-1 3FG, 10-10 FT) Shelden Williams at Miami, 1/19/2005 (11-12 FG, 8-8 FT) Carlos Boozer at Virginia, 2/28/2002 (12-13 FG, 9-10 FT) Shane Battier vs. Davidson, 12/21/1999 (8-9 FG, 3-4 3FG, 12-12 FT)	Pts 31 30 33	Pts 31 32 36 34	.938 .917
i. i.	Player vs. Opponent, Date Christian Laettner vs. Kentucky, 3/28/1992 (10-10 FG, 1-13 FG, 10-10 FT) Shelden Williams at Miami, 1/19/2005 (11-12 FG, 8-8 FT) Carlos Boozer at Virginia, 2/28/2002 (12-13 FG, 9-10 FT) Shane Battier vs. Davidson, 12/21/1999 (8-9 FG, 3-4 3FG, 12-12 FT) Carlos Boozer vs. NC State, 2/14/2002 (13-14 FG, 6-8 FT)	Pts 31 30 33 31 32	Pts 31 32 36 34 36	.938 .917
	Player vs. Opponent, Date Christian Laettner vs. Kentucky, 3/28/1992 (10-10 FG, 1-1 3FG, 10-10 FT) Shelden Williams at Miami, 1/19/2005 (11-12 FG, 8-8 FT) Carlos Boozer at Virginia, 2/28/2002 (12-13 FG, 9-10 FT) Shane Battier vs. Davidson, 12/21/1999 (8-9 FG, 3-4 3FG, 12-12 FT) Carlos Boozer vs. NC State, 2/14/2002 (13-14 FG, 6-8 FT) s divided by total possible points if hit every shot HEST POINTS EFFICIENCY (MINIMUM 40 POI	Pts 31 30 33 31 32 INTS)	Pts 31 32 36 34 36 Poss	.938 .917 .912 .889
	Player vs. Opponent, Date Christian Laettner vs. Kentucky, 3/28/1992 (10-10 FG, 1-13 FG, 10-10 FT) Shelden Williams at Miami, 1/19/2005 (11-12 FG, 8-8 FT) Carlos Boozer at Virginia, 2/28/2002 (12-13 FG, 9-10 FT) Shane Battier vs. Davidson, 12/21/1999 (8-9 FG, 3-4 3FG, 12-12 FT) Carlos Boozer vs. NC State, 2/14/2002 (13-14 FG, 6-8 FT) s divided by total possible points if hit every shot HEST POINTS EFFICIENCY (MINIMUM 40 POI Player vs. Opponent, Date Danny Ferry at Miami, 12/10/1988	Pts 31 30 33 31 32	Pts 31 32 36 34 36	.938 .917
	Player vs. Opponent, Date Christian Laettner vs. Kentucky, 3/28/1992 (10-10 FG, 1-13 FG, 10-10 FT) Shelden Williams at Miami, 1/19/2005 (11-12 FG, 8-8 FT) Carlos Boozer at Virginia, 2/28/2002 (12-13 FG, 9-10 FT) Shane Battier vs. Davidson, 12/21/1999 (8-9 FG, 3-4 3FG, 12-12 FT) Carlos Boozer vs. NC State, 2/14/2002 (13-14 FG, 6-8 FT) s divided by total possible points if hit every shot HEST POINTS EFFICIENCY (MINIMUM 40 POI Player vs. Opponent, Date Danny Ferry at Miami, 12/10/1988 (23-26 FG, 2-3 3FG, 10-12 FT)	Pts 31 30 33 31 32 INTS) Pts	Pts 31 32 36 34 36 Poss Pts	1.000 .938 .917 .912 .889
	Player vs. Opponent, Date Christian Laettner vs. Kentucky, 3/28/1992 (10-10 FG, 1-13 FG, 10-10 FT) Shelden Williams at Miami, 1/19/2005 (11-12 FG, 8-8 FT) Carlos Boozer at Virginia, 2/28/2002 (12-13 FG, 9-10 FT) Shane Battier vs. Davidson, 12/21/1999 (8-9 FG, 3-4 3FG, 12-12 FT) Carlos Boozer vs. NC State, 2/14/2002 (13-14 FG, 6-8 FT) s divided by total possible points if hit every shot HEST POINTS EFFICIENCY (MINIMUM 40 POI Player vs. Opponent, Date Danny Ferry at Miami, 12/10/1988 (23-26 FG, 2-3 3FG, 10-12 FT) J.J. Redick vs. Virginia, 1/18/2006 (11-13 FG, 8-10 3FG, 10-11 FT)	Pts 31 30 33 31 32 Pts 58 40	Pts 31 32 36 34 36 Poss Pts 67 47	1.000 .938 .917 .912 .889 Eff .866
	Player vs. Opponent, Date Christian Laettner vs. Kentucky, 3/28/1992 (10-10 FG, 1-13 FG, 10-10 FT) Shelden Williams at Miami, 1/19/2005 (11-12 FG, 8-8 FT) Carlos Boozer at Virginia, 2/28/2002 (12-13 FG, 9-10 FT) Shane Battier vs. Davidson, 12/21/1999 (8-9 FG, 3-4 3FG, 12-12 FT) Carlos Boozer vs. NC State, 2/14/2002 (13-14 FG, 6-8 FT) s divided by total possible points if hit every shot HEST POINTS EFFICIENCY (MINIMUM 40 POI Player vs. Opponent, Date Danny Ferry at Miami, 12/10/1988 (23-26 FG, 2-3 3FG, 10-12 FT) J.J. Redick vs. Virginia, 1/18/2006 (11-13 FG, 8-10 3FG, 10-11 FT) Jeff Mullins vs. Villanova, 3/13/1964	Pts 31 30 33 31 32 NNTS) Pts 58	9ts 31 32 36 34 36 Poss Pts 67	.889 .917 .889
	Player vs. Opponent, Date Christian Laettner vs. Kentucky, 3/28/1992 (10-10 FG, 1-13 FG, 10-10 FT) Shelden Williams at Miami, 1/19/2005 (11-12 FG, 8-8 FT) Carlos Boozer at Virginia, 2/28/2002 (12-13 FG, 9-10 FT) Shane Battier vs. Davidson, 12/21/1999 (8-9 FG, 3-43 FG, 12-12 FT) Carlos Boozer vs. NC State, 2/14/2002 (13-14 FG, 6-8 FT) s divided by total possible points if hit every shot HEST POINTS EFFICIENCY (MINIMUM 40 POI Player vs. Opponent, Date Danny Ferry at Miami, 12/10/1988 (23-26 FG, 2-3 3FG, 10-12 FT) J.J. Redick vs. Virginia, 1/18/2006 (11-13 FG, 8-10 3FG, 10-11 FT) Jeff Mullins vs. Villanova, 3/13/1964 (19-28 FG, 5-6 FT) Tate Armstrong vs. Clemson, 2/25/1976	Pts 31 30 33 31 32 Pts 58 40	Pts 31 32 36 34 36 Poss Pts 67 47	1.000 .938 .917 .912 .889 Eff .866
	Player vs. Opponent, Date Christian Laettner vs. Kentucky, 3/28/1992 (10-10 FG, 1-13 FG, 10-10 FT) Shelden Williams at Miami, 1/19/2005 (11-12 FG, 8-8 FT) Carlos Boozer at Virginia, 2/28/2002 (12-13 FG, 9-10 FT) Shane Battier vs. Davidson, 12/21/1999 (8-9 FG, 3-4 3FG, 12-12 FT) Carlos Boozer vs. NC State, 2/14/2002 (13-14 FG, 6-8 FT) s divided by total possible points if hit every shot HEST POINTS EFFICIENCY (MINIMUM 40 POI Player vs. Opponent, Date Danny Ferry at Miami, 12/10/1988 (23-26 FG, 2-3 3FG, 10-12 FT) J.J. Redick vs. Virginia, 1/18/2006 (11-13 FG, 8-10 3FG, 10-11 FT) Jeff Mullins vs. Villanova, 3/13/1964 (19-28 FG, 5-6 FT) Tate Armstrong vs. Clemson, 2/25/1976 (18-29 FG, 6-8 FT)	Pts 31 30 33 31 32 Pts 58 40 43	Pts 31 32 36 34 36 Poss Pts 67 47 62	1.000 .938 .917 .912 .889 Eff .866 .851
	Player vs. Opponent, Date Christian Laettner vs. Kentucky, 3/28/1992 (10-10 FG, 1-13 FG, 10-10 FT) Shelden Williams at Miami, 1/19/2005 (11-12 FG, 8-8 FT) Carlos Boozer at Virginia, 2/28/2002 (12-13 FG, 9-10 FT) Shane Battier vs. Davidson, 12/21/1999 (8-9 FG, 3-4 3FG, 12-12 FT) Carlos Boozer vs. NC State, 2/14/2002 (13-14 FG, 6-8 FT) s divided by total possible points if hit every shot HEST POINTS EFFICIENCY (MINIMUM 40 POI Player vs. Opponent, Date Danny Ferry at Miami, 12/10/1988 (23-26 FG, 2-3 3FG, 10-12 FT) J.J. Redick vs. Virginia, 1/18/2006 (11-13 FG, 8-10 3FG, 10-11 FT) Jeff Mullins vs. Villanova, 3/13/1964 (19-28 FG, 5-6 FT) Tate Armstrong vs. Clemson, 2/25/1976 (18-29 FG, 6-8 FT) J.J. Redick vs. Texas, 12/10/2006 (13-24 FG, 9-16 3FG, 6-6 FT)	Pts 31 30 33 31 32 Pts 58 40 43 42	Pts 31 32 36 34 36 Poss Pts 67 47 62 66	1.000 .938 .917 .912 .889 Eff .866 .851
i	Player vs. Opponent, Date Christian Laettner vs. Kentucky, 3/28/1992 (10-10 FG, 1-13 FG, 10-10 FT) Shelden Williams at Miami, 1/19/2005 (11-12 FG, 8-8 FT) Carlos Boozer at Virginia, 2/28/2002 (12-13 FG, 9-10 FT) Shane Battier vs. Davidson, 12/21/1999 (8-9 FG, 3-4 3FG, 12-12 FT) Carlos Boozer vs. NC State, 2/14/2002 (13-14 FG, 6-8 FT) s divided by total possible points if hit every shot HEST POINTS EFFICIENCY (MINIMUM 40 POI Player vs. Opponent, Date Danny Ferry at Miami, 12/10/1988 (23-26 FG, 2-3 3FG, 10-12 FT) J.J. Redick vs. Virginia, 1/18/2006 (11-13 FG, 8-10 3FG, 10-11 FT) Jeff Mullins vs. Villanova, 3/13/1964 (19-28 FG, 5-6 FT) Tate Armstrong vs. Clemson, 2/25/1976 (18-29 FG, 6-8 FT) J.J. Redick vs. Texas, 12/10/2006 (13-24 FG, 9-16 3FG, 6-6 FT) s divided by total possible points if hit every shot	Pts 31 30 33 31 32 Pts 58 40 43 42	Pts 31 32 36 34 36 Poss Pts 67 47 62 66	1.000 .938 .917 .912 .889 Eff .866 .851
1. 1. 1. 1. 1. 1. 1. 1. 1. 1. 1. 1. 1. 1	Player vs. Opponent, Date Christian Laettner vs. Kentucky, 3/28/1992 (10-10 FG, 1-13 FG, 10-10 FT) Shelden Williams at Miami, 1/19/2005 (11-12 FG, 8-8 FT) Carlos Boozer at Virginia, 2/28/2002 (12-13 FG, 9-10 FT) Shane Battier vs. Davidson, 12/21/1999 (8-9 FG, 3-4 3FG, 12-12 FT) Carlos Boozer vs. NC State, 2/14/2002 (13-14 FG, 6-8 FT) s divided by total possible points if hit every shot HEST POINTS EFFICIENCY (MINIMUM 40 POI Player vs. Opponent, Date Danny Ferry at Miami, 12/10/1988 (23-26 FG, 2-3 3FG, 10-12 FT) J.J. Redick vs. Virginia, 1/18/2006 (11-13 FG, 8-10 3FG, 10-11 FT) J.J. Redick vs. Virginia, 1/18/2006 (19-28 FG, 5-6 FT) Tate Armstrong vs. Clemson, 2/25/1976 (18-29 FG, 6-8 FT) J.J. Redick vs. Texas, 12/10/2006 (13-24 FG, 9-16 3FG, 6-6 FT) s divided by total possible points if hit every shot	Pts 31 30 33 31 32 Pts 58 40 43 42	Pts 31 32 36 34 36 Poss Pts 67 47 62 66	1.000 .938 .917 .912 .889 Eff .866 .851 .694
I	Player vs. Opponent, Date Christian Laettner vs. Kentucky, 3/28/1992 (10-10 FG, 1-13 FG, 10-10 FT) Shelden Williams at Miami, 1/19/2005 (11-12 FG, 8-8 FT) Carlos Boozer at Virginia, 2/28/2002 (12-13 FG, 9-10 FT) Shane Battier vs. Davidson, 12/21/1999 (8-9 FG, 3-4 3FG, 12-12 FT) Carlos Boozer vs. NC State, 2/14/2002 (13-14 FG, 6-8 FT) s divided by total possible points if hit every shot HEST POINTS EFFICIENCY (MINIMUM 40 POI Player vs. Opponent, Date Danny Ferry at Miami, 12/10/1988 (23-26 FG, 2-3 3FG, 10-12 FT) J.J. Redick vs. Virginia, 1/18/2006 (11-13 FG, 8-10 3FG, 10-11 FT) Jeff Mullins vs. Villanova, 3/13/1964 (19-28 FG, 5-6 FT) Tate Armstrong vs. Clemson, 2/25/1976 (18-29 FG, 6-8 FT) J.J. Redick vs. Texas, 12/10/2006 (13-24 FG, 9-16 3FG, 6-6 FT) s divided by total possible points if hit every shot	Pts 31 30 33 31 32 Pts 58 40 43 42	Pts 31 32 36 34 36 Poss Pts 67 47 62 66	1.000 .938 .917 .912 .889 Eff .866 .851
G k	Player vs. Opponent, Date Christian Laettner vs. Kentucky, 3/28/1992 (10-10 FG, 1-13 FG, 10-10 FT) Shelden Williams at Miami, 1/19/2005 (11-12 FG, 8-8 FT) Carlos Boozer at Virginia, 2/28/2002 (12-13 FG, 9-10 FT) Shelden Battier vs. Davidson, 12/21/1999 (8-9 FG, 3-4 3FG, 12-12 FT) Carlos Boozer vs. NC State, 2/14/2002 (13-14 FG, 6-8 FT) s divided by total possible points if hit every shot HEST POINTS EFFICIENCY (MINIMUM 40 POI Player vs. Opponent, Date Danny Ferry at Miami, 12/10/1988 (23-26 FG, 2-3 3FG, 10-12 FT) J.J. Redick vs. Virginia, 1/18/2006 (11-13 FG, 8-10 3FG, 10-11 FT) Jeff Mullins vs. Villanova, 3/13/1964 (19-28 FG, 5-6 FT) Tate Armstrong vs. Clemson, 2/25/1976 (18-29 FG, 6-8 FT) J.J. Redick vs. Texas, 12/10/2006 (13-24 FG, 9-16 3FG, 6-6 FT) s divided by total possible points if hit every shot ST POINTS (100 PCT. EFFICIENCY) Player vs. Opponent, Date Christian Laettner vs. Kentucky, 3/28/1992 (10-10 FG, 1-1 3FG, 10-10 FT)	Pts 31 30 33 31 32 Pts 58 40 43 42	Pts 31 32 36 34 36 Poss Pts 67 47 62 66	1.000 .938 .917 .912 .889 Efff .866 .851 .634 .586
	Player vs. Opponent, Date Christian Laettner vs. Kentucky, 3/28/1992 (10-10 FG, 1-13 FG, 10-10 FT) Shelden Williams at Miami, 1/19/2005 (11-12 FG, 8-8 FT) Carlos Boozer at Virginia, 2/28/2002 (12-13 FG, 9-10 FT) Shane Battier vs. Davidson, 12/21/1999 (8-9 FG, 3-4 3FG, 12-12 FT) Carlos Boozer vs. NC State, 2/14/2002 (13-14 FG, 6-8 FT) s divided by total possible points if hit every shot HEST POINTS EFFICIENCY (MINIMUM 40 POI Player vs. Opponent, Date Danny Ferry at Miami, 12/10/1988 (23-26 FG, 2-3 3FG, 10-12 FT) J.J. Redick vs. Virginia, 1/18/2006 (11-13 FG, 8-10 3FG, 10-11 FT) Jeff Mullins vs. Villanova, 3/13/1964 (19-28 FG, 5-6 FT) J.J. Redick vs. Texas, 12/10/2006 (13-24 FG, 9-16 3FG, 6-6 FT) s divided by total possible points if hit every shot ST POINTS (100 PCT. EFFICIENCY) Player vs. Opponent, Date Christian Laettner vs. Kentucky, 3/28/1992 (10-10 FG, 1-1 3FG, 10-10 FT) Carlos Boozer vs. Clemson, 1/7/2001 (8-8 FG, 9-9 FT)	Pts 31 30 33 31 32 Pts 58 40 43 42	Pts 31 32 36 34 36 Poss Pts 67 47 62 66	1.000 .938 .917 .912 .889 Efff .866 .636 .586 Pts 31
	Player vs. Opponent, Date Christian Laettner vs. Kentucky, 3/28/1992 (10-10 FG, 1-13 FG, 10-10 FT) Shelden Williams at Miami, 1/19/2005 (11-12 FG, 8-8 FT) Carlos Boozer at Virginia, 2/28/2002 (12-13 FG, 9-10 FT) Shane Battier vs. Davidson, 12/21/1999 (8-9 FG, 3-4 3FG, 12-12 FT) Carlos Boozer vs. NC State, 2/14/2002 (13-14 FG, 6-8 FT) s divided by total possible points if hit every shot HEST POINTS EFFICIENCY (MINIMUM 40 POI Player vs. Opponent, Date Danny Ferry at Miami, 12/10/1988 (23-26 FG, 2-3 3FG, 10-12 FT) J.J. Redick vs. Virginia, 1/18/2006 (11-13 FG, 8-10 3FG, 10-11 FT) J.J. Redick vs. Virginia, 1/18/2006 (19-28 FG, 5-6 FT) Tate Armstrong vs. Clemson, 2/25/1976 (18-29 FG, 6-8 FT) J.J. Redick vs. Texas, 12/10/2006 (13-24 FG, 9-16 3FG, 6-6 FT) s divided by total possible points if hit every shot ST POINTS (100 PCT. EFFICIENCY) Player vs. Opponent, Date Christian Laettner vs. Kentucky, 3/28/1992 (10-10 FG, 1-1 3FG, 10-10 FT) Carlos Boozer vs. Clemson, 1/7/2001 (8-8 FG, 9-9 FT) Larry Saunders vs. West Virginia, 2/7/1970	Pts 31 30 33 31 32 Pts 58 40 43 42	Pts 31 32 36 34 36 Poss Pts 67 47 62 66	1.000 .938 .917 .912 .889 Efff .866 .851 .634 .586
I	Player vs. Opponent, Date Christian Laettner vs. Kentucky, 3/28/1992 (10-10 FG, 1-13 FG, 10-10 FT) Shelden Williams at Miami, 1/19/2005 (11-12 FG, 8-8 FT) Carlos Boozer at Virginia, 2/28/2002 (12-13 FG, 9-10 FT) Sanae Battier vs. Davidson, 12/21/1999 (8-9 FG, 3-4 3FG, 12-12 FT) Carlos Boozer vs. NC State, 2/14/2002 (13-14 FG, 6-8 FT) s divided by total possible points if hit every shot HEST POINTS EFFICIENCY (MINIMUM 40 POI Player vs. Opponent, Date Danny Ferry at Miami, 12/10/1988 (23-26 FG, 2-3 3FG, 10-12 FT) J.J. Redick vs. Virginia, 1/18/2006 (11-13 FG, 8-10 3FG, 10-11 FT) Jeff Mullins vs. Villanova, 3/13/1964 (19-28 FG, 5-6 FT) Tate Armstrong vs. Clemson, 2/25/1976 (18-29 FG, 6-8 FT) J.J. Redick vs. Texas, 12/10/2006 (13-24 FG, 9-16 3FG, 6-6 FT) s divided by total possible points if hit every shot ST POINTS (100 PCT. EFFICIENCY) Player vs. Opponent, Date Christian Laettner vs. Kentucky, 3/28/1992 (10-10 FG, 1-1 3FG, 10-10 FT) Carlos Boozer vs. Clemson, 17/2001 (8-8 FG, 9-9 FT) Larry Saunders vs. West Virginia, 2/7/1970 (7-7 FG, 9-9 FT) Carlos Boozer at Portland, 12/19/2000	Pts 31 30 33 31 32 Pts 58 40 43 42	Pts 31 32 36 34 36 Poss Pts 67 47 62 66	1.000 .938 .917 .912 .889 Efff .866 .636 .586 Pts 31
	Player vs. Opponent, Date Christian Laettner vs. Kentucky, 3/28/1992 (10-10 FG, 1-13 FG, 10-10 FT) Shelden Williams at Miami, 1/19/2005 (11-12 FG, 8-8 FT) Carlos Boozer at Virginia, 2/28/2002 (12-13 FG, 9-10 FT) Shane Battier vs. Davidson, 12/21/1999 (8-9 FG, 3-4 3FG, 12-12 FT) Carlos Boozer vs. NC State, 2/14/2002 (13-14 FG, 6-8 FT) s divided by total possible points if hit every shot HEST POINTS EFFICIENCY (MINIMUM 40 POI Player vs. Opponent, Date Danny Ferry at Miami, 12/10/1988 (23-26 FG, 2-3 3FG, 10-12 FT) J.J. Redick vs. Virginia, 1/18/2006 (11-13 FG, 8-10 3FG, 10-11 FT) Jeff Mullins vs. Villanova, 3/13/1964 (19-28 FG, 5-6 FT) J.J. Redick vs. Texas, 12/10/2006 (13-24 FG, 9-16 3FG, 6-6 FT) s divided by total possible points if hit every shot ST POINTS (100 PCT. EFFICIENCY) Player vs. Opponent, Date Christian Laettner vs. Kentucky, 3/28/1992 (10-10 FG, 1-1 3FG, 10-10 FT) Carlos Boozer vs. Clemson, 1/17/2001 (8-8 FG, 9-9 FT) Larry Saunders vs. West Virginia, 2/7/1970 (7-7 FG, 9-9 FT) Carlos Boozer at Portland, 12/19/2000 (11-11 FG) Grant Hill vs. North Carolina, 3/15/1992	Pts 31 30 33 31 32 Pts 58 40 43 42	Pts 31 32 36 34 36 Poss Pts 67 47 62 66	1.000 .938 .917 .912 .8889 .866 .851 .694 .586 .586 .586
i	Player vs. Opponent, Date Christian Laettner vs. Kentucky, 3/28/1992 (10-10 FG, 1-13 FG, 10-10 FT) Shelden Williams at Miami, 1/19/2005 (11-12 FG, 8-8 FT) Carlos Boozer at Virginia, 2/28/2002 (12-13 FG, 9-10 FT) Shane Battier vs. Davidson, 12/21/1999 (8-9 FG, 3-4 3FG, 12-12 FT) Carlos Boozer vs. NC State, 2/14/2002 (13-14 FG, 6-8 FT) s divided by total possible points if hit every shot HEST POINTS EFFICIENCY (MINIMUM 40 POI Player vs. Opponent, Date Danny Ferry at Miami, 12/10/1988 (23-26 FG, 2-3 3FG, 10-12 FT) J.J. Redick vs. Virginia, 1/18/2006 (11-13 FG, 8-10 3FG, 10-11 FT) Jeff Mullins vs. Villanova, 3/13/1964 (19-28 FG, 5-6 FT) Tate Armstrong vs. Clemson, 2/25/1976 (18-29 FG, 6-8 FT) J.J. Redick vs. Texas, 12/10/2006 (13-24 FG, 9-16 3FG, 6-6 FT) s divided by total possible points if hit every shot ST POINTS (100 PCT. EFFICIENCY) Player vs. Opponent, Date Christian Laettner vs. Kentucky, 3/28/1992 (10-10 FG, 1-1 3FG, 10-10 FT) Carlos Boozer vs. Clemson, 1/7/2001 (8-8 FG, 9-9 FT) Larry Saunders vs. West Virginia, 2/7/1970 (7-7 FG, 9-9 FT) Carlos Boozer at Portland, 12/19/2000 (11-11 FG)	Pts 31 30 33 31 32 Pts 58 40 43 42	Pts 31 32 36 34 36 Poss Pts 67 47 62 66	1.000 .938 .917 .912 .889 .866 .851 .694 .636 .586 .586
1G 1. 1. 2. 3. 4.	Player vs. Opponent, Date Christian Laettner vs. Kentucky, 3/28/1992 (10-10 FG, 1-13 FG, 10-10 FT) Shelden Williams at Miami, 1/19/2005 (11-12 FG, 8-8 FT) Carlos Boozer at Virginia, 2/28/2002 (12-13 FG, 9-10 FT) Shane Battier vs. Davidson, 12/21/1999 (8-9 FG, 3-4 3FG, 12-12 FT) Carlos Boozer vs. NC State, 2/14/2002 (13-14 FG, 6-8 FT) s divided by total possible points if hit every shot HEST POINTS EFFICIENCY (MINIMUM 40 POI Player vs. Opponent, Date Danny Ferry at Miami, 12/10/1988 (23-26 FG, 2-3 3FG, 10-12 FT) J.J. Redick vs. Virginia, 1/18/2006 (11-13 FG, 8-10 3FG, 10-11 FT) Jeff Mullins vs. Villanova, 3/13/1964 (19-28 FG, 5-6 FT) J.J. Redick vs. Texas, 12/10/2006 (13-24 FG, 9-16 3FG, 6-6 FT) s divided by total possible points if hit every shot ST POINTS (100 PCT. EFFICIENCY) Player vs. Opponent, Date Christian Laettner vs. Kentucky, 3/28/1992 (10-10 FG, 1-1 3FG, 10-10 FT) Carlos Boozer vs. Clemson, 1/7/2001 (8-8 FG, 9-9 FT) Larry Saunders vs. West Virginia, 2/7/1970 (7-7 FG, 9-9 FT) Carlos Boozer at Portland, 12/19/2000 (11-11 FG) Grant Hill vs. North Carolina, 3/15/1992 (8-8 FG, 4-4 FT)	Pts 31 30 33 31 32 Pts 58 40 43 42	Pts 31 32 36 34 36 Poss Pts 67 47 62 66	1.000 .938 .917 .912 .889 .694 .636 .586 .586 .25 .23

Freshman Season Records

Fresnman Season	Keci	oras	5								
POINTS				3-POINT FIELD GOAL ATTEMPTS				REBOUND AVERAGE			
Rk Name, Year	G	3 Pts	Avg	Rk Name, Year			3FGA	Rk Name, Year	G	Reb	Avg
1. ▲RJ Barrett, 2019 [1]	38		22.6	1. Cam Reddish, 2019			267	1. Marvin Bagley III, 2018 [3]	33	366	11.1
2. Zion Williamson, 2019 [2]	33		22.6	2. Gary Trent Jr., 2018			241	2. Mike Gminski, 1977 [5]	27	289	10.7
3. Marvin Bagley III, 2018 [5]	33		21.0	3. J.J. Redick, 2003			238	3. Wendell Carter Jr., 2018	37	335	9.1
4. Jabari Parker, 2014 5. Jahlil Okafor, 2015	35		19.1 17.3	4. RJ Barrett, 2019 5. Jason Williams, 2000			237	4. Zion Williamson, 2019 5. Vernon Carey Jr., 2020	33 31	293 272	8.9
6. Brandon Ingram, 2016	36		17.3	6. Brandon Ingram, 2016			195	5. Jabari Parker, 2014	35	306	8.7
7. Gene Banks, 1978	34		17.1	7. Luke Kennard, 2016			172	6. Gene Banks, 1978	34	292	8.6
8. Luol Deng, 2004	37		15.1	8. Jon Scheyer, 2007			167	7. Jahlil Okafor, 2015	38	322	8.5
9. Vernon Carey Jr., 2020	3	1 552	17.8	9. Austin Rivers, 2012			159	8. RJ Barrett, 2019	38	289	7.6
10. Gary Trent Jr., 2018	37	7 536	13.5	10. Kyle Singler, 2008			150	9. Elton Brand, 1998	21	154	7.3
CCODING AVEDAGE				2 DOINT FIELD COAL DCT				Jayson Tatum, 2017	29	213	7.3
SCORING AVERAGE Rk Name, Year	G	9 Pts	Avq	3-POINT FIELD GOAL PCT. Rk Name, Year	3FG 3	BFGA	Pct	ASSISTS			
1. ▲ RJ Barrett. 2019 <i>[t-1]</i>	38		22.6	1. Daniel Ewing, 2002	32	70	.457	Rk Name, Year	G	Ast	Avg
▲Zion Williamson, 2019 [t-1]	33		22.6	2. Chris Collins, 1993	37	85	.435	1. Bobby Hurley, 1990 [2]	38	288	7.6
3. Marvin Bagley III, 2018 [3]	33		21.0	3. Trajan Langdon, 1995	59	138	.428	2. Jason Williams, 2000	34	220	6.5
4. Jabari Parker, 2014 [7]	35		19.1	4. Jeff Capel, 1994	32	76	.421	3. Tyus Jones, 2015	39	217	5.6
5. Johnny Dawkins, 1983 [12]	28		18.1	5. Justise Winslow, 2015	46	110	.418	4. Trevon Duval, 2018	37	207	5.6
6. Vernon Carey Jr., 2020 [14]	3		17.8	6. Brandon Ingram, 2016	80	195	.410	5. Tre Jones, 2019	36	192	5.3
7. Jahlil Okafor, 2015 [t-15]	38		17.3	7. Gary Trent Jr., 2018 8. J.J. Redick, 2003	97 95	241	.402	6. Greg Paulus, 2006 7. Chris Duhon, 2001	36 39	187 174	5.2 4.5
Brandon Ingram, 2016 [t-15]	36		17.3 17.1	9. Frank Jackson, 2017	51	129	.395	8. RJ Barrett, 2019	38	164	4.3
9. Gene Banks, 1978 10. Jayson Tatum, 2017	29		16.8	10. Andre Dawkins, 2010	36	95	.379	9. Tommy Amaker, 1984	34	163	4.8
Minimum 20 games played		7 -100	10.0	Tyus Jones, 2015	47	124	.379	10. Johnny Dawkins, 1983	28	134	4.8
million 20 games played				Minimum 30 three-point field goals made							
FIELD GOALS MADE								ASSISTS PER GAME			
Rk Name, Year			FG	FREE THROWS MADE				Rk Name, Years	G	Ast	Avg
1. RJ Barrett, 2019			319	Rk Name, Year			FT	1. Bobby Hurley, 1990 [2]	38	288	7.6
2. Zion Williamson, 2019			296	1. Jabari Parker, 2014 2. RJ Barrett, 2019			160 149	2. Jason Williams, 2000 3. Tyus Jones, 2015	34 39	220 217	6.5 5.6
3. Jahlil Okafor, 2015 4. Marvin Bagley III, 2018			279 270	3. Vernon Carey Jr., 2020			146	Trevon Duval, 2018	37	207	5.6
5. Gene Banks, 1978			238	4. Tyus Jones, 2015			144	5. Tre Jones, 2019	36	192	5.3
6. Jabari Parker, 2014			236	5. Marvin Bagley III, 2018			131	6. Greg Paulus, 2006	36	187	5.2
7. Brandon Ingram, 2016			214	6. Zion Williamson, 2019			130	7. Johnny Dawkins, 1983	28	134	4.8
8. Luol Deng, 2004			210	7. Wendell Carter Jr., 2018			124	Tommy Amaker, 1984	34	163	4.8
9. Johnny Dawkins, 1983			207	8. Austin Rivers, 2012 9. Jayson Tatum, 2017			121 118	9. Chris Duhon, 2001 10. RJ Barrett, 2019	39 38	174 164	4.5
10. Vernon Carey Jr., 2020			199	10. Brandon Ingram, 2016			116	10. NJ Barrett, 2017	30	104	4.3
FIELD GOAL ATTEMPTS				To: Brandon ingram, 2010				BLOCKED SHOTS			
Rk Name, Year			FGA	FREE THROW ATTEMPTS				Rk Name, Year	G	Blk	Avg
1. RJ Barrett, 2019			702	Rk Name, Year			FTA	1. Mike Gminski, 1977	27	90	3.3
2. Jabari Parker, 2014			499	1. RJ Barrett, 2019			224	2. Wendell Carter Jr., 2018	37	76	2.1
3. Brandon Ingram, 2016			484	2. Vernon Carey Jr., 2020 3. Jabari Parker, 2014			218 214	3. Zion Williamson, 2019 4. Jahlil Okafor, 2015	33 38	59 54	1.8
4. Gene Banks, 1978			451	4. Marvin Bagley III, 2018			209	5. Shane Battier, 1998	36	53	1.5
5. Luol Deng, 2004			442	5. Zion Williamson, 2019			203	6. Shelden Williams, 2003	33	52	1.6
6. Marvin Bagley III, 2018			440	6. Jahlil Okafor, 2015			194	7. Brandon Ingram, 2016	36	49	1.4
7. Zion Williamson, 2019			435	7. Austin Rivers, 2012			184	Vernon Carey Jr., 2020	31	49	1.6
8. Cam Reddish, 2019 9. Jason Williams, 2000			432 427	8. Brandon Ingram, 2016			170	9. Josh McRoberts, 2006	36	46	1.3
Gary Trent Jr., 2018			427	9. Wendell Carter Jr., 2018			168	10. Jabari Parker, 2014	35	43	1.2
				10. Tyus Jones, 2015			162	BLOCKED SHOTS PER GAME			
FIELD GOAL PCT.				FREE THROW PCT.				Rk Name, Year	G	Blk	Avq
Rk Name, Year	FG	FGA	Pct	Rk Name, Year	FT	FTA	Pct	1. Mike Gminski, 1977	27	90	3.3
1. Christian Laettner, 1989	115	159	.723	1. ▲ J.J. Redick, 2003 [1]	102	111	.919	2. Wendell Carter Jr., 2018	37	76	2.1
2. AZion Williamson, 2019 [1]	296	435	.680	2. Kyrie Irving, 2011	64	71	.901	3. Zion Williamson, 2019	33	59	1.8
3. Jahlil Okafor, 2015 [2] 4. Carlos Boozer, 2000	279 164	420 267	.664 .614	3. Tyus Jones, 2015 [2]	144	162	.889	4. Shelden Williams, 2003	33	52	1.6
Marvin Bagley III, 2018 [6]	270	440	.614	Luke Kennard, 2016 5. Gary Trent Jr., 2018	88 85	99 97	.889	Vernon Carey Jr., 2020 6. Shane Battier, 1998	31 36	49 53	1.6 1.5
6. Josh McRoberts, 2006	115	190	.605	6. Jayson Tatum, 2017	118	139	.876 .849	7. Jahlil Okafor, 2015	38	54	1.4
7. Elton Brand, 1998	100	169	.592	7. Jon Scheyer, 2007	115	136	.846	Brandon Ingram, 2016	36	49	1.4
8. Vernon Carey Jr., 2020 [9]	199	345	.577	8. Taymon Domzalski, 1996	63	77	.818	Mark Williams, 2021	23	32	1.4
9. Wendell Carter Jr., 2018	179	319	.561	9. Mark Alarie, 1983	104	128	.813	10. Elton Brand, 1998	21	27	1.3
10. Kenny Dennard, 1978 Minimum 100 field goals made	140	254	.551	10. Rasheed Sulaimon, 2013	93	116	.802	Josh McRoberts, 2006	36	46	1.3
ACC record is minimum is 5.0 field goals made per o	name			Minimum 60 free throws made				STEALS			
nee record to minimum to die nere godio made per s	game			ACC record is minimum is 2.5 free throws made pe	r game			Rk Name, Year	G	St	Avg
3-POINT FIELD GOALS MADE				REBOUNDS				1. Jason Williams, 2000	34	81	2.4
Rk Name, Year			3FG	Rk Name, Year	G	Reb	Avg	2. Zion Williamson, 2019	33	70	2.1
1. Gary Trent Jr., 2018			97	1. Marvin Bagley III, 2018	33	366	11.1	3. Chris Duhon, 2001	39	77	2.0
2. J.J. Redick, 2003 3. Cam Reddish, 2019			95 89	2. Wendell Carter Jr., 2018	37	335	9.1	4. Tommy Amaker, 1984	34	64	1.9
4. Brandon Ingram, 2016			80	3. Jahlil Okafor, 2015	38	322	8.5	Tre Jones, 2019	36	68	1.9
5. Jason Williams, 2000			73	4. Jabari Parker, 2014 5. Zion Williamson, 2019	35 33	306 293	8.7 8.9	6. Bobby Hurley, 1990 7. Greg Paulus, 2006	38 36	67 56	1.8
RJ Barrett, 2019			73	6. Gene Banks, 1978	34	292	8.6	Cam Reddish, 2019	36	56	1.6
7. Jon Scheyer, 2007			61	7. Mike Gminski, 1977	27	289	10.7	9. Tyus Jones, 2015	39	59	1.5
8. Trajan Langdon, 1995			59	RJ Barrett, 2019	38	289	7.6	Trevon Duval, 2018	37	54	1.5
9. Austin Rivers, 2012 10. Luke Kennard, 2016			<u>58</u> 55	9. Vernon Carey Jr., 2020	31	272	8.8				
io. Lune neillalu, 2010			JJ	10. Luol Deng, 2004	37	255	6.9				

^{▲ -} ACC Freshman Record [#] - ACC All-Time Freshman Season Rank

Fı	eshman Season	Rec	ords	3
STE	ALS PER GAME			
Rk	Name, Years	G	St	Avg
1.	Jason Williams, 2000	34	81	2.4
2.	Zion Williamson, 2019	33	70	2.1
3.	Jim Spanarkel, 1976	23	45	2.0
	Chris Duhon, 2001	39	77	2.0
5.	Tommy Amaker, 1984	34	64	1.9
	Tre Jones, 2019	36	68	1.9
7.	Bobby Hurley, 1990	38	67	1.8
8.	Greg Paulus, 2006	36	56	1.6
	Cam Reddish, 2019	36	56	1.6
10.	Elton Brand, 1998	21	32	1.5
100	IST-TO-TURNOVER RATIO			
		Α	TO	A:TO
1.	Name, Years Tre Jones, 2019	192	53	3.62
_	Tyus Jones, 2015	217	76	2.86
3.	,	174	61	2.85
	Chris Duhon, 2001		102	
	Trevon Duval, 2018	207 81	42	2.03
5.	Steve Wojciechowski, 1995			1.93
6.	Bobby Hurley, 1990	288	166	1.73
7	Tommy Amaker, 1984	163	101	1.61
8.	Jeff Capel, 1994	108	68	1.59

minimum 20 games played and 2.0 assist per game

Greg Paulus, 2006

10. Jason Williams, 2000

TUR	NOVERS	
Rk	Name, Years	T0
1.	Bobby Hurley, 1990	166
2.	Jason Williams, 2000	139
3.	Gene Banks, 1978	134
4.	RJ Barrett, 2019	123
5.	Greg Paulus, 2006	118
6.	Johnny Dawkins, 1983	103
7.	Trevon Duval, 2018	102
8.	Tommy Amaker, 1984	101
9.	Cam Reddish, 2019	96

187 118

220 139 1.59

9. Cam Reddish, 2019 10. Jahlil Okafor, 2015 95 DUNKS

DUI	1113	
Rk	Name, Year	DUNKS
1.	Marvin Bagley III, 2018	98
2.	Zion Williamson, 2019	72
3.	Jahlil Okafor, 2015	64
4.	Jabari Parker, 2014	61
5.	Wendell Carter Jr., 2018	58
6.	Josh McRoberts, 2006	51
7.	Vernon Carey Jr., 2020	43
8.	Carlos Boozer, 2000	40
9.	RJ Barrett, 2019	38
10.	Grant Hill, 1991	33
	Mark Williams, 2021	33

CHA	ARGES TAKEN	
Rk	Name, Year	No
1.	Shane Battier, 1998	29
2.	Bobby Hurley, 1990	24
3.	Kyle Singler, 2008	19
4.	Robert Brickey, 1987	13
5.	Rasheed Sulaimon, 2013	11
	Tyus Jones, 2015	11
7.	Danny Ferry, 1986	10
	Thomas Hill, 1990	10
	Mike Dunleavy, 2000	10
	Tre Jones, 2019	10

Not an NCAA official stat -- Duke began tracking charges in 1982

GAN	MES PLAYED	
Rk	Name, Year	GP
1.	Danny Ferry, 1986	40
2.	Corey Maggette, 1999	39
	Chris Duhon, 2001	39
	Tyus Jones, 2015	39
	Justise Winslow, 2015	39
6.	Bobby Hurley, 1990	38
	Bill McCaffrey, 1990	38
	Andre Dawkins, 2010	38
	Jahlil Okafor, 2015	38
	RJ Barrett, 2019	38
C 4 1	ACC CTARTER	
•	MES STARTED	
Rk	manney rear	GS
1.	1 1 40 0011001 2010	39
_	Justise Winslow, 2015	39
3.	,,,	38
	Jahlil Okafor, 2015	38
	RJ Barrett, 2019	38
6.		37
	Gary Trent Jr., 2018	37
8.		36
9.		35
	Cam Reddish, 2019	35_

MINUTES PLAYED			
Rk	Name, Year	Min	
1.	RJ Barrett, 2019	1,341	
2.	Tyus Jones, 2015	1,322	
3.	Bobby Hurley, 1990	1,268	
4.	Gary Trent Jr., 2018	1,253	
5.	Brandon Ingram, 2016	1,246	
6.	Tommy Amaker, 1984	1,235	
7.	Tre Jones, 2019	1,230	
8.	Greg Paulus, 2006	1,163	
9.	Jason Williams, 2000	1,157	
10.	Luol Deng, 2004	1,149	
	·		

	UTES PER GAME Name, Year	G	Min	Avg
1.	Tommy Amaker, 1984	34	1,235	36.3
2.	Johnny Dawkins, 1983	28	1,002	35.8
3.	RJ Barrett, 2019	38	1,341	35.3
4.	Mike Gminski, 1977	27	938	34.7
5.	Brandon Ingram, 2016	36	1,246	34.6
6.	Tre Jones, 2019	36	1,230	34.2
7.	Jason Williams, 2000	34	1,157	34.0
8.	Tyus Jones, 2015	39	1,322	33.9
	Marvin Bagley, III, 2018	33	1,118	33.9
	Gary Trent Jr., 2018	37	1,253	33.9

Rk Name, Year	No
1. RJ Barrett, 2019	38
2. Jahlil Okafor, 2015	35
3. Jabari Parker, 2014	33
4. Marvin Bagley III, 2018	32
Zion Williamson, 2019	32
6. Gene Banks, 1978	31
Luol Deng, 2004	31
Brandon Ingram, 2016	31
9. Jason Williams, 2000	30
Austin Rivers, 2012	30
Justise Winslow, 2015	30
Wendell Carter Jr., 2018	30

Rk	Name, Year	No
1.	▲Marvin Bagley III, 2018	22
2.	Wendell Carter Jr., 2018	16
3.	Vernon Carey Jr., 2020	15
4.	Jabari Parker, 2014	14
	Gene Banks, 1978	14
	Zion Williamson, 2019	14
7.	Mike Gminski, 1977	12
8.	Jahlil Okafor, 2015	11
9.	RJ Barrett, 2019	10
10.	Brandon Ingram, 2016	8

TRIPLE-DOUBLES		
Rk	Name, Years	No
1.	Gene Banks, 1978	1
	vs. Lehigh, 1/9/1978 (13 points, 12 rebounds, 11 assists)	
	RJ Barrett, 2019	1
	vs. NC State, 2/16/19 (23 points, 11 rebounds, 10 assists)	

MOST 30-POINT GAMES		
Rk	Name, Year	No
1.	▲Marvin Bagley III, 2018 [1]	7
2.	RJ Barrett, 2019 <i>[2]</i>	6
3.	Zion Williamson, 2019 [3]	5
4.	J.J. Redick, 2003	2

MOST 25-POINT GAMES		
Rk	Name, Year	No
1.	Zion Williamson, 2019	16
2.	RJ Barrett, 2019	14
3.	Marvin Bagley III, 2018	8
4.	Brandon Ingram, 2016	7

MOS	ST 20-POINT GAMES	
Rk	Name, Year	No
1.	▲RJ Barrett, 2019 [1]	26
2.	Zion Williamson, 2019 [2]	23
3.	Jabari Parker, 2014 [4]	18
4.	Marvin Bagley III, 2018 [5]	17
5.	Jahlil Okafor, 2015 [t-8]	14
	Brandon Ingram, 2016 [t-8]	14
7.	Vernon Carey Jr., 2020	13
8.	Gene Banks, 1978 [t-16]	11
9.	Mike Gminski, 1977	10
10.	Johnny Dawkins, 1983	9
	J.J. Redick, 2003	9

Rk	Name, Year	No
1.	Marvin Bagley III, 2018	22
2.	Wendell Carter Jr., 2018	16
3.	Mike Gminski, 1977	15
	Vernon Carey Jr., 2020	15
5.	Jabari Parker, 2014	14
	Gene Banks, 1978	14
	Zion Williamson, 2019	14
8.	Jahlil Okafor, 2015	11
9.	RJ Barrett, 2019	9
10.	Shelden Williams, 2003	8
	Justise Winslow, 2015	8
	Brandon Ingram, 2016	8

Rk Name, Year	No
1. Marvin Bagley III, 2018	8
2. Mike Gminski, 1977	6
3. Jahlil Okafor, 2015	3
Wendell Carter Jr., 2018	3
5. Jabari Parker, 2014	2
Zion Williamson, 2019	2
RJ Barrett, 2019	2

Rk Name, Year	No
1. Bobby Hurley, 1990	9
2. Jason Williams, 2000	7
MOST 5-BLOCKED SHOTS GAMES	
MOST 5-BLOCKED SHOTS GAMES Rk Name, Year	No
	No 6

▲ - ACC Freshman Record [#] - ACC All-Time Freshman Season Rank

Freshman Game Records

Rk	Name vs. Opponent, Date	Pt
1.	Zion Williamson vs. Syracuse, 1/14/2019 [t-6]	3!
2.	J.J. Redick vs. Virginia, 1/15/2003 [t-11]	34
	Marvin Bagley III vs. Texas, 11/24/17 [t-11]	34
4.	Marvin Bagley III vs. Notre Dame, 3/8/2018 [t-16]	3:
	RJ Barrett vs. Kentucky, 11/6/2018 [t-16]	3:
	RJ Barrett vs. North Carolina, 2/20/2019 [t-16]	33
7.	Marvin Bagley III vs. Florida State, 12/30/2017	37
	RJ Barrett at Florida State, 1/12/2019	37
	Zion Williamson vs. NC State, 2/16/2019	3
	Zion Williamson vs. UCF, 3/24/2019	3
11.	Johnny Dawkins at Maryland, 1/15/1983	3
	Kyrie Irving vs. Michigan State, 12/1/2010	3
	Marvin Bagley III vs. NC State, 1/6/2018	3
	Zion Williamson vs. North Carolina, 3/15/2019	3
	Vernon Carey Jr. vs. California, 11/21/2019	3
16.		3
	Jabari Parker vs. North Carolina, 3/8/2014	3
	Jahlil Okafor at Virginia Tech, 2/25/2015	3
	Luke Kennard vs. Notre Dame, 1/16/2016	3
	Marvin Bagley III vs. Florida, 11/26/2017	3
	Marvin Bagley III vs. Wake Forest, 1/13/2018	3
	Gary Trent Jr. at Miami, 1/15/2018	30
	Marvin Bagley III vs. Virginia, 1/27/2018	30
	RJ Barrett vs. Yale, 12/8/2018	30
	Zion Williamson at Wake Forest, 1/8/2019	30
	RJ Barrett vs. Virginia, 1/19/2019	30
	RJ Barrett at Syracuse, 2/23/2019	30

Coach K Era, Game: Zion Williamson vs. Syracuse, 1/14/2019 - 35 ACC Play, Game: Zion Williamson vs. Syracuse, 1/14/2019 - 35 Postseason, Game: Marvin Bagley III vs. Notre Dame, 3/8/2018 - 33 ACC Tournament, Game: Marvin Bagley III vs. Notre Dame, 3/8/2018 - 33 NCAA Tournament, Game: Zion Williamson vs. UCF, 3/24/2019 - 32 Cameron Indoor Stadium, Game: Zion Williamson vs. Syracuse, 1/14/2019 - 35 In a Season Opener: RJ Barrett vs. Kentucky, 11/6/2018 - 33 In a Conference Opener: Jahlil Okafor vs. Boston College, 1/3/2015 - 28 Off the Bench: Kyrie Irving vs. Arizona, 3/24/2011 - 28

FIELD GOALS MADE

Rk	Name vs. Opponent, Date	FG
1.	Marvin Bagley III vs. Notre Dame, 3/8/2018	15
2.	RJ Barrett at Syracuse, 2/23/2019	14
3.	Mike Gminski at Wake Forest, 1/19/1977	13
	Jahlil Okafor at Virginia Tech, 2/25/2015	13
	Jahlil Okafor vs. Notre Dame, 3/13/2015	13
	Marvin Bagley III vs. Florida State, 12/30/2017	13
	Marvin Bagley III vs. Virginia, 1/27/2018	13
	RJ Barrett vs. Kentucky, 11/6/2018	13
	Zion Williamson at Wake Forest, 1/8/2019	13
	Zion Williamson vs. St. John's, 2/2/2019	13
	Zion Williamson vs. Syracuse, 3/14/2019	13
	Zion Williamson vs. North Carolina, 3/15/2019	13
13.	Gene Banks vs. Washington College, 11/29/1977	12
	Gene Banks at North Carolina, 2/25/1978	12
	Johnny Dawkins vs. Maryland, 2/21/1983	12
	Luol Deng vs. North Carolina, 3/6/2004	12
	Jabari Parker at Boston College, 2/8/2014	12
	Jahlil Okafor vs. Furman, 11/26/2014	12
	Jahlil Okafor vs. Toledo, 12/29/2014	12
	Jahlil Okafor vs. San Diego State, 3/22/2015	12
	Marvin Bagley III vs. Elon, 11/10/2017	12
	Marvin Bagley III vs. Texas, 11/24/2017	12
	RJ Barrett vs. Stetson, 12/1/2018	12
	Zion Williamson vs. Syracuse, 1/14/2019	12
	Zion Williamson vs. NC State, 2/16/2019	12
	Zion Williamson vs. North Dakota State, 3/22/2019	12
	Zion Williamson vs. UCF, 3/24/2019	12

MOS	ST FIELD GOALS MADE (NO MISSES)	
Rk	Name vs. Opponent, Date	FG
1.	Zion Williamson vs. Syracuse, 3/14/2019	13
2.	Mike Gminski vs. Johns Hopkins, 11/30/1976	10
3.	Mark Williams at Georgia Tech, 3/2/2021	9
4.	Jalen Johnson vs. Coppin State, 11/28/2020	8
5.	Carlos Boozer at NC State, 2/19/2000	7
6.	Jim Spanarkel at Wake Forest, 2/4/1976	6
	Tommy Amaker vs. Massachusetts, 12/12/1983	6
	Alaa Abdelnaby at North Carolina, 2/26/1987	6
	Christian Laettner vs. Arizona, 2/26/1989	6
	Cherokee Parks vs. Harvard, 11/30/1991	6
	Wendell Carter Jr. vs. Rhode Island, 3/17/2018	6
12.	13x; last by Cassius Stanley vs. Central Arkansas, 11/12/2019	5

FIELD GOALS ATTEMPTED

Rk	Name vs. Opponent, Date	FG
1.	RJ Barett at North Carolina, 3/9/2019	27
2.	Johnny Dawkins vs. Maryland, 2/21/1983	26
	RJ Barrett vs. Kentucky, 11/6/2018	26
4.	RJ Barrett vs. Gonzaga, 11/21/2018	25
5.	Mike Gminski at Wake Forest, 1/19/1977	24
	Jabari Parker vs. Virginia, 3/16/2014	24
	Zion Williamson vs. UCF, 3/24/2019	24
	RJ Barrett at Pittsburgh, 1/22/2019	24
9.	Marvin Bagley III vs. Notre Dame, 3/8/2018	23
	Cam Reddish vs. North Carolina, 2/20/2019	23
	RJ Barrett vs. Wake Forest, 3/5/2019	23
	Cam Reddish at North Carolina, 3/9/2019	23
13.	Gene Banks at La Salle, 1/21/1978	22
	Brandon Ingram vs. Virginia, 2/13/2016	22
	Jayson Tatum vs. Elon, 12/21/2016	22
	RJ Barrett vs. Texas Tech, 12/20/2018	22
	RJ Barrett vs. North Carolina, 2/20/2019	22

3-POINT FIELD GOALS MADE

Rk	Name vs. Opponent, Date	3FG
1.	Cam Reddish vs. Army West Point, 11/11/2018	7
2.	Trajan Langdon at North Carolina, 3/4/1995	6
	J.J. Redick at Georgia Tech, 2/26/2003	6
	Taylor King vs. Eastern Kentucky, 11/25/2007	6
	Kyle Singler vs. Maryland, 2/13/2008	6
	Andre Dawkins vs. Radford, 11/21/2009	6
	Austin Rivers at North Carolina, 2/8/2012	6
	Rasheed Sulaimon vs. Maryland, 2/16/2013	6
	Luke Kennard vs. NC State, 2/6/2016	6
	Jayson Tatum at Virginia, 2/15/2017	6
	Gary Trent Jr. at Boston College, 12/9/2017	6
	Gary Trent Jr. vs. Wake Forest, 1/13/2018	6
	Gary Trent Jr. at Miami, 1/15/2018	6
	Gary Trent Jr. vs. Notre Dame, 1/29/2018	6
	RJ Barrett at Virginia, 2/9/2019	6

3-POINT FIELD GOAL ATTEMPTS

Rk	Name vs. Opponent, Date	3FGA
1.	RJ Barett vs. Syracuse, 1/14/2019	17
2.	Cam Reddish at Louisville, 2/12/2019	14
3.	J.J. Redick at Florida State, 2/2/2003	13
	Gary Trent Jr. at Boston College, 12/9/2017	13
5.	Cam Reddish vs. North Carolina, 2/20/2019	12
	Cam Reddish at North Carolina, 3/9/2019	12
7.	J.J. Redick at North Carolina, 3/9/2003	11
	J.J. Redick vs. Kansas, 3/27/2003	11
	Taylor King vs. Eastern Kentucky, 11/25/2007	11
	Andre Dawkins vs. Coastal Carolina, 11/16/2009	11
	Luke Kennard vs. NC State, 2/6/2015	11
	Cam Reddish vs. Boston College, 2/5/2019	11
	RJ Barrett vs. North Carolina, 2/20/2019	11
	RJ Barrett at North Carolina, 3/9/2019	11
	DJ Steward vs. Syracuse, 2/22/2021	11

3-POINT FIELD GOAL PCT.

Rk	Name vs. Opponent, Date	Pct		
1.	J.J. Redick at Georgia Tech, 2/26/2003	[6-of-7] .857		
	Jayson Tatum at Virginia, 2/15/2017	[6-of-7] .857		
	Gary Trent Jr. vs. Wake Forest, 1/13/2018	[6-of-7] .857		
4.	Chris Duhon at Virginia, 2/14/2001	[5-of-6] .833		
	J.J. Redick vs. Virginia, 1/15/2003	[5-of-6] .833		
6.	Trajan Langdon vs. George Washington, 12/6/1994	[4-of-5] .800		
	Luol Deng vs. Pacific, 11/27/2003	[4-of-5] .800		
	Greg Paulus at Maryland, 2/11/2006	[4-of-5] .800		
	Grayson Allen vs. Wake Forest, 3/4/2015	[4-of-5] .800		
	Luke Kennard vs. Utah State, 11/29/2015	[4-of-5] .800		
	Gary Trent Jr. vs. Elon, 11/10/2017	[4-of-5] .800		
	Trevon Duval vs. Iona, 3/15/2018	[4-of-5] .800		
	Jeremy Roach vs. Syracuse, 2/22/2021	[4-of-5] .800		
14.	Andre Dawkins vs. Radford, 11/21/2009	[6-of-8] .750		
	Rasheed Sulaimon vs. Maryland, 2/16/2013	[6-of-8] .750		
Minin	Minimum five three-point attempts			

FREE THROWS MADE

Rk	Name vs. Opponent, Date	F1
1.	Wendell Moore Jr. at Wake Forest, 2/25/2020	15
2.	Jahlil Okafor vs. Boston College, 1/3/2015	14
3.	Kyrie Irving vs. Michigan State, 12/1/2011	13
4.	Rasheed Sulaimon vs. Michigan State, 3/29/2013	12
	Tyus Jones at North Carolina, 3/7/2015	12
	Luke Kennard vs. Utah, 12/19/2015	12
7.	Elton Brand vs. Chaminade, 11/24/1997	1
	Elton Brand vs. UNC-Greensboro, 12/3/1997	1
	J.J. Redick vs. Virginia, 1/15/2003	1
	J.J. Redick vs. NC State, 3/16/2003	1
	Jon Scheyer at Miami, 1/14/2007	1
	Austin Rivers vs. Virginia Tech. 2/25/2012	1

MOST FREE THROWS MADE (NO MISSES)

Rk	Name vs. Opponent, Date	FT
1.	Tyus Jones at North Carolina, 3/7/2015	12
2.	J.J. Redick vs. Virginia, 1/15/2003	11
	Jon Scheyer at Miami, 1/14/2007	11
4.	Bobby Hurley at Northwestern, 12/2/1989	10
	Tyus Jones at St. John's, 1/25/2015	10
6.	Bill McCaffrey vs. Canisius, 11/29/1989	9
	Tyus Jones vs. Toledo, 12/29/2014	9
	Luke Kennard at Wake Forest, 1/6/2016	9
9.	Jay Bilas at Wake Forest, 2/19/1983	8
	Bobby Hurley vs. Clemson, 1/31/1990	8
	J.J. Redick at Clemson, 1/5/2003	8
	Kyle Singler vs. Marquette, 11/21/2007	8
	Jayson Tatum vs. Florida, 12/6/2016	8
	Wendell Carter Jr. at St. John's, 2/3/2018	8
	Tre Jones vs. Syracuse, 3/14/2019	8
	Jeremy Roach at Virginia Tech, 1/12/2021	8

FREE THROW ATTEMPTS

Rk	Name vs. Opponent, Date	FTA
1.	Austin Rivers vs. Virginia Tech, 2/25/2012	17
	Jahlil Okafor vs. Boston College, 1/3/2015	17
3.	Elton Brand vs. Chaminade, 11/24/1997	16
	Kyrie Irving vs. Michigan State, 12/1/2010	16
	Wendell Moore Jr. at Wake Forest, 2/25/2020	16
6.	Grant Hill vs. Notre Dame, 11/23/1990	14
	Shelden Williams vs. Army, 11/23/2002	14
	Rasheed Sulaimon vs. Maryland, 2/16/2013	14
	Zion Williamson vs. Syracuse, 1/14/2019	14
	Zion Williamson vs. Virginia, 1/19/2019	14
	RJ Barrett vs. Wake Forest, 3/5/2019	14

REBOUNDS

KED	201100	
Rk	Name vs. Opponent, Date	Reb
1.	Marvin Bagley III vs. Florida State, 12/30/2017 [t-4]	2
2.	Jahlil Okafor vs. Elon, 12/15/2014 [t-6]	20
3.	Jalen Johnson vs. Coppin State, 11/28/2020	19
	Mark Williams vs. Louisville, 3/10/2021	19
5.	Mike Gminski vs. Clemson, 1/12/1977	17
	Gene Banks vs. Wake Forest, 1/18/1978	17
	Shelden Williams vs. Florida State, 3/6/2003	17
	Jahlil Okafor at Notre Dame, 1/28/2015	17
	Marvin Bagley III vs. Notre Dame, 3/8/2018	17
	Zion Williamson vs. Boston College, 2/5/2019	17
	Vernon Carey Jr. at Syracuse, 2/1/2020	17
12.	Mike Gminski vs. Rice, 12/30/1976	16
	Mike Gminski at Duquesne, 1/31/1977	16
	Mike Gminski vs. Clemson, 3/3/1977	16
	Kenny Dennard at La Salle, 1/21/1978	16
	Luol Deng vs. Maryland, 3/14/2004	16
	Jabari Parker at Boston College, 2/8/2014	16
	Wendell Carter Jr., vs. Florida State, 12/30/2017	16
	Marvin Bagley III vs. North Carolina, 2/8/2018	16
	Zion Williamson vs. Army West Point, 11/11/2018	16
	RJ Barrett vs. Syracuse, 1/14/2019	16
Active	e, Game: Mark Williams vs. Louisville, 3/10/2021 - 19	

Coach K Era, Game: Marvin Bagley III vs. Florida State, 12/30/2017 - 21 ACC Play, Game: Marvin Bagley III vs. Florida State, 12/30/2017 - 21 ACC Tournament, Game: Mark Williams vs. Louisville, 3/10/2021 - 19 NCAA Tournament, Game: Elton Brand vs. Syracuse, 3/20/1998 - 14; RJ Barrett vs. North Dakota State, 3/22/2019 - 14: Zion Williamson vs. Michigan State, 3/31/2019 - 14

Cameron Indoor Stadium, Game: Jalen Johnson vs. Coppin State, 11/28/2020 - 19

▲ - ACC Freshman Record

[#] - ACC All-Time Freshman Individual Game Rank

Freshman Game Records

Rk	Name vs. Opponent, Date	Reb
1.	Marvin Bagley III vs. Florida State, 12/30/2017	11
2.	Jabari Parker vs. Florida State, 1/25/2014	10
	Jahlil Okafor vs. Elon, 12/15/2014	10
4.	Kyle Singler vs. Princeton, 11/19/2007	9
	Marvin Bagley III at Pittsburgh, 1/10/2018	9
6.	Kenny Dennard at La Salle, 1/21/1978	8
	Elton Brand vs. Syracuse, 3/20/1998	8
	Carlos Boozer vs. Kansas, 3/19/2000	8
	Jahlil Okafor vs. Miami, 1/13/2015	8
	Brandon Ingram vs. Georgia Southern, 12/15/2015	8

Rk	Name vs. Opponent, Date	Reb
1.	Jalen Johnson vs. Coppin State, 11/28/2020	15
2.	Marvin Bagley III vs. Notre Dame, 3/8/2018	13
	RJ Barrett vs. Hartford, 12/5/2018	13
	RJ Barrett vs. Syracuse, 1/14/2019	13
5.	Luol Deng vs. Maryland, 3/14/2004	12
	Josh McRoberts vs. George Washington, 3/18/2006	12
	Jahlil Okafor at Notre Dame, 1/28/2015	12
	Justise Winslow vs. Clemson, 2/21/2015	12
	Wendell Carter Jr. at Miami, 1/15/2018	12
	Wendell Carter Jr. vs. Virginia, 1/27/2018	12
	RJ Barrett vs. St. John's, 2/2/2019	12
	Mark Williams vs. Louisville, 3/10/2021	12

Rk	Name vs. Opponent, Date	Ast
1.	Greg Paulus vs. Valparaiso, 12/18/2005 [t-5]	15
2.	Bobby Hurley vs. Georgia Tech, 1/28/1990	13
	Bobby Hurley at NC State, 2/21/1990	13
	Jason Williams vs. Virginia, 2/5/2000	13
	Jason Williams vs. St. John's, 2/26/2000	13
	Chris Duhon vs. NC A&T, 12/30/2000	13
7.	Jim Spanarkel vs. East Carolina, 12/10/1975	12
	Bobby Hurley vs. NC State, 1/24/1990	12
	Chris Duhon at Temple, 12/2/2000	12
	Tyus Jones at Florida State, 2/9/2015	12
	Trevon Duval vs. Utah Valley, 11/11/2017	12
	e, Game: Jeremy Roach, twice - 7	
Coacl	n K Era, Game: Greg Paulus vs. Valparaiso, 12/18/2005 - 15	

Coacin Eta, Gaine, Gely Faulus vs. Valparlaso, 12/16/2003 - 13 ACC Play, Game: Bobby Hurley vs. Georgia Tech, 1/28/1990 - 13; Bobby Hurley at NC State, 2/21/1990 - 13; Jason Williams vs. Virginia, 2/5/2000 - 13 Postseason, Game: Jason Williams vs. Wake Forest, 3/11/2000 - 11;

RJ Barrett vs. Virginia Tech, 3/29/2019 - 11 ACC Tournament, Game: Jason Williams vs. Wake Forest, 3/11/2000 - 11 NCAA Tournament, Game: RJ Barrett vs. Virginia Tech, 3/29/2019 - 11 Cameron Indoor Stadium, Game: Greg Paulus vs. Valparaiso, 12/18/2005 - 15

BLOCKED SHOTS

Rk	Name vs. Opponent, Date	Blk
1.	Mike Gminski at Davidson, 1/5/1977	9
2.	Mike Gminski vs. Connecticut, 12/14/1976	8
3.	Mike Gminski vs. Johns Hopkins, 11/30/1976	7
	Mike Gminski at Tennessee, 12/7/1976	7
	Vernon Carey Jr. at Syracuse, 2/1/2020	7
6.	Antonio Lang vs. East Carolina, 11/26/1990	6
	Antonio Lang vs. Michigan, 12/8/1990	6
	Shelden Williams vs. Maryland, 2/19/2003	6
	Jabari Parker vs. East Carolina, 11/19/2013	6
	Brandon Ingram vs. Virginia Tech, 1/9/2016	6
	Wendell Carter Jr. vs. Southern, 11/17/2017	6
	Zion Williamson vs. Army West Point, 11/11/2018	6
Activ	e, Game: Mark Williams at NC State, 2/13/2021 - 5	

Coach K Era, Game: Vernon Carey Jr. vs. Stephen F. Austin, 11/26/2019 - 7 ACC Play, Game: 3x, last by Wendell Carter Jr. vs. Southern, 11/17/2017 - 6 Postseason, Game: 3x; last by Wendell Carter Jr. vs. North Carolina, 3/7/2018 - 4 ACC Tournament, Game: Luol Deng vs. Virginia, 3/12/2004 - 4; Wendell Carter Jr. vs. North Carolina, 3/7/2018 - 4 NCAA Tournament, Game: Josh McRoberts vs. Southern, 3/16/2006 - 4 Cameron Indoor Stadium, Game: Mike Gminski vs. Johns Hopkins, 11/30/1976 - 7; Vernon Carey Jr. vs. Stephen F. Austin, 11/26/2019 - 7

STEALS	
Rk Name vs. Opponent, Date	St
1. Shane Battier vs. Davidson, 11/20/1997 [t-2]	7
2. Tommy Amaker vs. Appalachian State, 1/11/1984	6
Grant Hill vs. Iowa, 3/16/1991	6
Jason Williams vs. DePaul, 12/4/1999	6
Chris Duhon vs. Illinois, 11/28/2000	6
Justise Winslow vs. Wake Forest, 3/4/2015	6
Trevon Duval vs. Michigan State, 11/14/2017	6
Tre Jones vs. Texas Tech, 12/20/2018	6
Tre Jones vs. Miami, 3/2/2019	6
10. 20x; last by Zion Williamson, 3/14/2019	5
Active, Game: Jeremy Roach vs. North Carolina, 2/6/2021 - 3;	
Mark Williams at Georgia Tech, 3/2/2021 - 3	
Coach K Era, Game: Shane Battier vs. Davidson, 11/20/1997 - 7	
ACC Play, Game: Justise Winslow vs. Wake Forest, 3/4/2015 - 6; Tre Jones vs. Miami, 3/2/2019 - 6	
Postseason, Game: Grant Hill vs. Iowa. 3/16/1991 - 6	
ACC Tournament, Game: Greg Paulus vs. Boston College, 3/12/2006 - 5;	
Chris Duhon vs. Maryland, 3/10/2001 - 5;	
Christian Laettner vs. Wake Forest, 3/10/1989 - 5;	
Zion Williamson vs. Syracuse, 3/14/2019 - 5	
NCAA Tournament, Game: Grant Hill vs. Iowa, 3/16/1991 - 6	
Cameron Indoor Stadium, Game: Shane Battier vs. Davidson, 11/20/1997 - 7	
TRIPLE-DOUBLES	
Rk Name, Years	No

1. Gene Banks, 1978 vs. Lehigh, 1/9/1978 (13 points, 12 rebounds, 11 assists) RJ Barrett, 2019 vs. NC State, 2/16/19 (23 points, 11 rebounds, 10 assists)

MINIITES DI AVED

MIN	UTES PLAYED	
Rk	Name vs. Opponent, Date	Min
1.	Tommy Amaker at North Carolina, 3/3/1984	49
2.	Todd Anderson vs. Clemson, 2/24/1982	46
3.	Tommy Amaker vs. Wake Forest, 2/18/1984	45
	Jason Williams vs. DePaul, 12/4/1999	45
	Tyus Jones at Virginia Tech, 2/25/2015	45
	RJ Barrett vs. Syracuse, 1/14/2019	45
7.	Jim Spanarkel vs. Wake Forest, 1/21/1976	44
	Tommy Amaker vs. Georgia Tech, 3/9/1984	44
	Jon Scheyer vs. Virginia Tech, 1/6/2007	44
	Marvin Bagley III vs. Kansas, 3/25/2018	44
	Gary Trent Jr. vs. Kansas, 3/25/2018	44
	Zion Williamson vs. Syracuse, 1/14/2019	44
13.	Bobby Hurley vs. Connecticut, 3/24/1990	43
	Bobby Hurley vs. NC State, 1/24/1990	43
	Jason Williams at North Carolina, 2/3/2000	43
	Luol Deng vs. Maryland, 3/14/2004	43
	Jon Scheyer vs. NC State, 3/8/2007	43
	Austin Rivers vs. Miami, 2/5/2012	43
	Tyus Jones vs. North Carolina, 2/18/2015	43
	Trevon Duval vs. Kansas, 3/25/2018	43

FEW	/EST FIELD GOAL ATTEMPTS (MINIMUM 20 POINTS)		
	Player vs. Opponent, Date	FGA	Pts
1.	Jon Scheyer at Miami, 1/14/2007	8	25
	(5-8 FG, 4-6 3FG, 11-11 FT)		
	Wendell Moore Jr. at Wake Forest, 2/25/2020 (5-8 FG, 0-1 3FG, 15-16 FT)	8	25
3.	Elton Brand vs. Chaminade, 11/24/1997 (6-9 FG. 11-16 FT)	9	23
	Elton Brand vs. UNC-Greensboro, 12/3/1997 (6-9 FG. 11-13 FT)	9	23
	Corey Maggette vs. UNC-Greensboro, 12/30/1998 (6-9 FG. 3-5 3FG. 7-8 FT)	9	22
	Andre Dawkins vs. Radford, 11/21/2009 (7-9 FG, 6-8 3FG)	9	20
	Rasheed Sulaimon vs. Creighton, 3/24/2013 (5-9 FG, 3-5 3FG, 8-10 FT)	9	21
	Luke Kennard vs. Utah State, 11/29/2015 (7-9 FG. 4-5 3FG. 4-5 FT)	9	22
	Luke Kennard vs. Utah, 12/19/2015 (5-9 FG. 2-5 3FG. 12-13 FT)	9	24
	Jayson Tatum vs. Boston College, 1/7/2017 (6-9 FG, 1-2 3FG, 9-10 FT)	9	21
	Wendell Carter Jr. vs. Southern, 11/17/2017 (7-9 FG. 1-1 3FG. 5-7 FT)	9	20
	Wendell Carter Jr. at Wake Forest, 1/23/2018 (6-9 FG. 1-2 3FG. 10-13 FT)	9	23
	Mark Williams at Georgia Tech, 3/2/2021 (9-9 FG, 2-7 FT)	9	20

FFW	/EST FIELD GOAL ATTEMPTS (MINIMUM 30 POINTS)		
Rk	Player vs. Opponent, Date	FGA	Pts
1.		12	31
	J.J. Redick vs. NC State, 3/16/2003 (7-12 FG, 5-10 3FG, 11-12 FT)	12	30
3.	J.J. Redick vs. Virginia, 1/15/2003	13	34
4.	(9-13 FG, 5-6 3FG, 11-11 FT) Marvin Bagley III at NC State, 1/6/2018	14	31
5.	(11-14 FG, 0-1 3FG, 9-11 FT) Luke Kennard vs. Notre Dame, 1/16/2016 (10-15 FG, 4-6 3FG, 6-7 FT)	15	30
6.	Johnny Dawkins at Maryland, 1/15/1983 (11-16 FG. 4-6 3FG. 5-8 FT)	16	31
	Zion Williamson at Wake Forest, 1/8/2019 (13-16 FG, 3-4 3FG, 1-1 FT)	16	30
	Zion Williamson vs. NC State, 2/16/2019 (12-16 FG, 0-1 3FG, 8-13 FT)	16	32
MOS	ST POINTS (100 PCT. EFFICIENCY)		
	Player vs. Opponent, Date		Pts
1.	Josh McRoberts vs. Wake Forest, 2/14/2006 (5-5 FG, 1-1 3FG, 5-5 FT)		16
2.	Kenny Dennard vs. Wake Forest, 12/3/1977 (5-5 FG, 5-5 FT)		15
3.	Mike Dunleavy vs. Clemson, 1/29/2000 (5-5 FG, 3-3 3FG)		13
4.	Greg Paulus vs. Seton Hall, 11/16/2005 (4-4 FG, 2-2 3FG, 2-2 FT)		12
	Andre Dawkins at Wisconsin, 12/2/2009 (4-4 FG, 4-4 3FG)		12
POI	NTS OFF THE BENCH		
Rk	Name vs. Opponent, Date		Pts
1.	Kyrie Irving vs. Arizona, 3/24/2011		28
2.	Taylor King vs. Eastern Kentucky, 11/25/2007		27
	Grayson Allen vs. Wake Forest, 3/5/2015		27
4.	Luke Kennard vs. NC State, 2/6/2016		26
5.	Luol Deng vs. North Carolina, 3/6/2004		25
	Vernon Carey Jr. vs. North Carolina, 3/7/2020		25
7.			24
	Shavlik Randolph vs. Butler, 1/30/2003		24
	Luke Kennard vs. Utah, 12/19/2015		24
10.	Luke Kennard at Wake Forest, 1/6/2016		23

Team Season Records

0ver		[.793] 92-2
	er Mike Krzyzewski	[.951] 39-
	Openers Openers Under Mike Krzyzewski	[.735] 50-1 [.756] 31-1
30-l	PLUS WIN SEASONS	
15 (1986	, 1991, 1992, 1998, 1999, 2001, 2002, 2	2004, 2006,
2009	, 2010, 2011, 2013, 2015, 2019)	
	PLUS WIN SEASONS (last 25-6 in 2019-20)	
MOS	T VICTORIES	
	Year Period	(0
	1998-99 2010-11	69- 67-1
3.	1991-92	66-
	1999-00	66-
	2001-02	66-
	e-Year Period	101.1
	▲ 1999-01 1998-00	101-1 98-1
	2009-11	97-1
4.	2000-02	95-1
	1990-92	95-1
	-Year Period	100.1
1. 2.	◆ 1998-01 1000-02	133-1 132-1
	1999-02 2008-11	125-2
4.		124-2
	2010-13	124-2
HIGI	HEST WINNING PCT.	
1.	1998-99	[37-2] .94
2.		[34-2] .94
3. 4.	1985-86 1941-42	[37-3] .92 [22-2] .91
5.	1962-63	[27-3] .90
	Year Period	
	1998-99	[69-6] .92
2.	1999-00	[66-7] .90
3.	2001-02 1991-92	[66-8] .89 [66-9] .88
5.	2000-01	[64-9] .87
	e-Year Period	
1.	1999-01	[101-11] .90
<u>2.</u> 3.	1998-00 2000-02	[98-11] .89
3 4.	1997-99	.880 [95-13] .86. [93-15]
5.	2001-03	[92-15] .85
	-Year Period	
1.	1998-01	[133-15] .89
2.	1999-02 1997-00	[132-15] .89 [122-20] .85
	2000-03	[121-20] .85
<u>3.</u>	2001-04	[123-21] .85
4. 5.	2001-04	
4. 5.	EST WINNING PCT.	
4. 5.	EST WINNING PCT. 1921-22	
4. 5. LOW 1.	EST WINNING PCT. 1921-22 1924-25	[4-8] .33
4. 5. LOW 1.	EST WINNING PCT. 1921-22 1924-25 1981-82	[4-8] .33 [10-17] .37
4. 5. LOW 1.	EST WINNING PCT. 1921-22 1924-25	[4-8] .33 [10-17] .37 [10-16] .38
4. 5. LOW 1. 3. 4. 5.	EST WINNING PCT. 1921-22 1924-25 1981-82 1973-74	[4-8] .33 [10-17] .37 [10-16] .38
4. 5. LOW 1. 3. 4. 5.	EST WINNING PCT. 1921-22 1924-25 1981-82 1973-74 1982-83 T GAMES PLAYED 1985-86	[4-8] .33 [10-17] .37([10-16] .38 [11-17] .39
4. 5. LOW 1. 3. 4. 5. MOS 1.	EST WINNING PCT. 1921-22 1924-25 1981-82 1973-74 1982-83 IT GAMES PLAYED 1985-86 2009-10	[4-8] .33: [10-17] .37([10-16] .38- [11-17] .39:
4. 5. LOW 1. 3. 4. 5.	EST WINNING PCT. 1921-22 1924-25 1981-82 1973-74 1982-83 IT GAMES PLAYED 1985-86 2009-10 1990-91	[4-8] .33: [10-17] .37([10-16] .38- [11-17] .39: 4(4(
4. 5. LOW 1. 3. 4. 5. MOS 1.	EST WINNING PCT. 1921-22 1924-25 1981-82 1973-74 1982-83 IT GAMES PLAYED 1985-86 2009-10	[6-12] .33: [4-8] .33: [10-17] .37: [10-16] .38- [11-17] .39: 44: 40: 31: 31: 31: 31:

	T REGULAR SEASON GAMES	
1.	14x, last 2019-20	31
	T VICTORIEC	
MU3 1.	T VICTORIES 1985-86 [t-1]	37-3
1.	▲1998-99 [t-1]	37-2
3.	2009-10 [t-4]	35-5
	2000-01 [t-4]	35-4
	2014-15 [t-4]	35-4
6.	1991-92 [t-8]	34-2
7.	1990-91	32-7
	1997-98	32-4
	2005-06 2010-11	32-4 32-5
	2018-19	32-6
MOS	T ACC VICTORIES	
1.		16-0
2.	1997-98	15-1
	1999-2000	15-1
	2014-15	15-3
5.	2019-20 1962-63	15-5 14-0
Э.	1962-63	14-0 14-2
	2005-06	14-2
	2012-13	14-4
	2018-19	14-4
	HEST ACC WINNING PCT.	
1.	▲1998-99 [t-1]	[16-0] 1.000
	1962-63 [t-1]	[14-0] 1.000
	T LOSSES	
	1994-95	13-18
2.	1981-82	10-17
1	1982-83 1973-74	11-17 10-16
	1949-50	15-15
MOS 1.	T ACC LOSSES 1994-95	2-14
2.	1982-83	3-11
3.	1973-74	2-10
	1974-75	2-10
	1976-77 1981-82	2-10 4-10
FEW	EST VICTORIES	
1.	1905-06	2-3
	1907-08	2-3
3.	1906-07	4-2
	1909-10	4-4
	1910-11	4-3
	1924-25 1926-27	4-8 4-10
FFW	EST ACC VICTORIES	
1.	1973-74	2-10
	1974-75	2-10
	1976-77 1994-95	2-10 2-14
5.	1982-83	3-11
٥.	1975-76	3-9
FEW	EST LOSSES	
1.	1908-09	8-1
	1911-12	6-1
3.	1906-07	4-2
	1929-30	18-2
	1941-42	22-2
	1991-92 1998-99	34-2 37-2
EEW	EST ACC LOSSES	
	▲ 1962-63	14-0
1.	■ 170L 03	17 0
1.	▲ 1998-99	16-0
	▲ 1998-99 1953-54	16-0 9-1
1.	▲ 1998-99	16-0 9-1 13-1 15-1

1.	SECUTIVE WINNING SEASONS	
	1995-96 - Present	2
2.		2
3.	1927-28 - 1937-38 1983-84 - 1993-94	1
5.	1916-17 - 1920-21	
	1976-77 - 1980-81	
	SECUTIVE NON-LOSING SEASONS	
	1939-40 - 1971-72	3
2. 3.	1995-96 - Present 1927-28 - 1937-38	2
J.	1983-84 - 1993-94	1
5.	1908-09 - 1914-15	
LON	GEST WINNING STREAK	
_1.		3
2.	March 6, 2010 - Jan. 9. 2011 [6]	12
3.	March 14, 1991 - Feb. 1, 1992 [t-7] Feb. 26, 1992 - Jan. 6, 1993 [t-7]	² 2
5.	March 4, 2001 - Jan. 2, 2002 [10]	42
6.	Jan. 25, 1986 - March 29, 1986	2
	Dec. 28, 1962 - March 16, 1963	2
8.	Nov. 20, 1999 - Feb. 5, 2000	1
10	Dec. 3, 2003 - Feb. 11, 2004	1
10.	Nov. 14, 2005 - Jan. 18, 2006 t 10 of 2009-10 and first 15 of 2010-11	1
	st six of 1990-91 and first 17 of 1991-92	
	st 13 of 1991-92 and first 10 of 1992-93 st 10 of 2000-01 and first 12 of 2001-02	
ACC	WINNING STREAK	
	▲ Feb. 8, 1998 - Feb. 9, 2000 [1]	3
2.		2
3.	Dec. 4, 2005 - Feb. 22, 2006 [t-7]	1
	Dec. 18, 1965 - Feb. 22, 1966	1
J.	Feb. 27, 1991 - Feb. 5, 1992 Jan. 15, 2011 - Feb. 20, 2011	1 1
۸۲۲	HOME WINNING STREAK	
1.		2
2.	Jan. 18, 1997 - Feb. 9, 2000	2
	Dec. 2, 2001 - Feb. 22, 2004	2
	Feb. 22, 2009 - Jan. 19, 2012 Jan. 5, 2013 - Jan. 3, 2015	2
۸۲۲	ROAD WINNING STREAK	
1.	▲ Feb. 8, 1998 - Feb. 14, 2001	2
2.	Feb. 19, 1962 - Feb. 18, 1964	1
3.	Jan. 7, 2012 - Feb. 28, 2012	
4.	Jan. 8, 2006 - Feb. 22, 2006	
6.	Jan. 8, 2019 - Feb. 23, 2019 Feb. 29, 1964 - Feb. 23, 1965	
0.	Feb. 1, 1986 - Jan. 21, 1987	
HOM	IE COURT WINNING STREAK	
1.	▲ Jan. 13, 1997 - Feb. 9, 2000	4
2.	Feb. 22, 2009 - Jan. 19, 2012	4
3.	Nov. 25, 2002 - Feb. 26, 2004	4
	Nov. 9, 2012 - Jan. 3, 2015 Nov. 14, 1990 - Jan. 17, 1993	3
5.	NUV. 14, 1770 Jan. 11, 1773	J
	· · · · · · · · · · · · · · · · · · ·	
	-ACC HOME WIN STREAK	
NON	· · · · · · · · · · · · · · · · · · ·	15
NON 1. 2. 3.	Nov. 14, 2000 - Nov. 26, 2019 Feb. 2, 1983 - Dec. 2, 1995 Dec. 11, 1996 - Feb. 26, 2000	15 9 2
NON 1. 2.	Nov. 14, 2000 - Nov. 26, 2019 Feb. 2, 1983 - Dec. 2, 1995 Dec. 11, 1996 - Feb. 26, 2000 Dec. 2, 1973 - Dec. 3, 1975	15 9 2
NON 1. 2. 3.	Nov. 14, 2000 - Nov. 26, 2019 Feb. 2, 1983 - Dec. 2, 1995 Dec. 11, 1996 - Feb. 26, 2000	15 9 2
NON 1. 2. 3. 4.	Nov. 14, 2000 - Nov. 26, 2019 Feb. 2, 1983 - Dec. 2, 1995 Dec. 11, 1996 - Feb. 26, 2000 Dec. 2, 1973 - Dec. 3, 1975 Dec. 10, 1975 - Feb. 10, 1979 IT WINS TO OPEN SEASON	15 9 2 1 1
1. 2. 3. 4.	Nov. 14, 2000 - Nov. 26, 2019 Feb. 2, 1983 - Dec. 2, 1995 Dec. 11, 1996 - Feb. 26, 2000 Dec. 2, 1973 - Dec. 3, 1975 Dec. 10, 1975 - Feb. 10, 1979 IT WINS TO OPEN SEASON 1991-92	15 9 2 1 1
NON 1. 2. 3. 4.	Nov. 14, 2000 - Nov. 26, 2019 Feb. 2, 1983 - Dec. 2, 1995 Dec. 11, 1996 - Feb. 26, 2000 Dec. 2, 1973 - Dec. 3, 1975 Dec. 10, 1975 - Feb. 10, 1979 IT WINS TO OPEN SEASON	15 9 2 1 1
NON 1. 2. 3. 4. MOS 1.	Nov. 14, 2000 - Nov. 26, 2019 Feb. 2, 1983 - Dec. 2, 1995 Dec. 11, 1996 - Feb. 26, 2000 Dec. 2, 1973 - Dec. 3, 1975 Dec. 10, 1975 - Feb. 10, 1979 IT WINS TO OPEN SEASON 1991-92 2005-06	15 9 2 1 1 1
NON 1. 2. 3. 4. MOS 1.	Nov. 14, 2000 - Nov. 26, 2019 Feb. 2, 1983 - Dec. 2, 1995 Dec. 11, 1996 - Feb. 26, 2000 Dec. 2, 1973 - Dec. 3, 1975 Dec. 10, 1975 - Feb. 10, 1979 IT WINS TO OPEN SEASON 1991-92 2005-06 1985-86 2004-05 2010-11	15 9 2 1 1 1 1 1 1 1 1
NON 1. 2. 3. 4. MOS 1. 3. 4.	ACC HOME WIN STREAK	15 9 2 1 1 1 1 1 1 1 1 1
NON 1. 2. 3. 4. MOS 1. 3. 4.	Nov. 14, 2000 - Nov. 26, 2019 Feb. 2, 1983 - Dec. 2, 1995 Dec. 11, 1996 - Feb. 26, 2000 Dec. 2, 1973 - Dec. 3, 1975 Dec. 10, 1975 - Feb. 10, 1979 IT WINS TO OPEN SEASON 1991-92 2005-06 1985-86 2004-05 2010-11 2012-13 2014-15	150 9.2 1; 1; 1; 1; 1; 1; 1; 1; 1; 1; 1; 1; 1;
NON 1. 2. 3. 4. MOS 1. 3. 4.	ACC HOME WIN STREAK	155 99 22 11 11 11 11 11 11 11 11 11 11 11 11

1 (18)	GEST LOSING STREAK	
1.		
2.	Feb. 2, 1939 - Feb. 16, 1939	
3.	Jan. 17, 1925 - Feb. 7, 1925	
٥.	Jan. 4, 1995 - Jan. 21, 1995	
5.		
_J.	8x, last Feb. 16, 1977 - March	3, 1711
	GEST ACC LOSING STREAM	(
1		
2.	Jan. 19, 1974 - Feb. 6, 1974	
	Jan. 24, 1976 - Feb. 18, 1976	!
	Feb. 5, 1983 - Feb. 23, 1983	
5.	10x, last Feb. 1, 2007 - Feb. 11	, 2007
MOS	T POINTS	
1.	▲ 1998-99	[39 games] 3,58
2.	2000-01	[39 games] 3,53
3.	1990-91	[39 games] 3,42
4.	1989-90	[38 games] 3,38
5.	1985-86	[40 games] 3,19
MUc	T POINTS ALLOWED	
	1989-90	[38 games] 2,91
2.	1990-91	[39 games] 2,86
3.	2000-01	[39 games] 2,75
4.	1985-86	[40 games] 2,68
5.	1998-99	[39 games] 2,61
III 0 :	IECT CCODING AVEDAGE	
	HEST SCORING AVERAGE	92.
2.	1998-99	91.
3.	2000-01	90.
	1989-90	89
- 4. 5.	2001-02	88.
2.	1975-76 1982-83	85.0 83.1
3.	1974-75	81.
4.	1968-69	79.
5.	1964-65	77.
BES1	SCORING DEFENSE (SINC	E 1951)
1.		61.
2.	2006-07	62.
3	1959-60	63.
4.	1997-98	64
5.	2014-15	64.
HIGH	HEST AVG. SCORING MARG	SIN
1.	▲ 1998-99	24.
_	1997-98	21.
2.		
2. 3.	2000-01	20.
	2000-01 2001-02	

7

1. 1998-86 1.249 1. 1999-99 1.444 2. 1998-93 1. 1999-99 1.444 2. 1999-99 1.444 2. 1999-99 1.444 2. 1999-99 1.424 2. 1998-99 1.227 4. 2010-19 1.227 4. 2010-19 1.227 4. 2010-19 1.227 5. 1999-99 1.227 5. 1999-99 1.227 5. 1999-99 1.227 4. 2010-19 1.027 1. 1999-99 1.105 1. 1999-99 1.105 1. 1999-99 1. 1067 2. 1009-91 1.069 2. 1009-91 1.067 2. 1009-9		son Records	UICUECT 2 DOINT TO DOT		MOST THEMOVEDS SAUSED
2. 999-99 1.244 3. 999-99 1.271 4. 2000-01 1.271 5. 989-99 1.171 5. 989-99 1.171 7. 999-97-9 1.087 3. 986-86 1.082 4. 999-97 1.087 3. 986-86 1.082 4. 999-97 1.087 5. 2000-01 1.088 6. 1.082 6. 1.999-99 1.088 6. 1.082 6. 1.999-99 1.088 6. 1.082 6. 1.999-99 1.088 6. 1.082 6. 1.999-99 1.088 6. 1.082 6. 1.999-99 1.088 6. 1.092 6. 1.999-99 1.088 6. 1.092 6. 1.999-99 1.088 6. 1.092 6. 1.999-99 1.088 6. 1.092 6. 1.999-99 1.088 6. 1.092 6. 1.999-99 1.088 6. 1.092 6. 1.999-99 1.088 6. 1.092 6. 1.999-99 1.088 6. 1.092 6. 1.999-99 1.088 6. 1.999-99 1.089 6. 1.999-99 1.089 6. 1.999-99 1.089 6. 1.999-99 1.089 6. 1.999-99 1.089 6. 1.999-99 1.089 6. 1.999-99 1.089 6. 1.999-99 1.089 6. 1.999-99 1.089 6. 1.999-99 1.089 6. 1.999-99 1.089 6. 1.999-99 1.089 6. 1.999-99 1.089 6. 1.999-99 1.089 6. 1.999-99 1.089 6. 1.999-99 1.089 6. 1.999-99 1.089 6. 1.999-99 1.099 6. 1.999-99 1.099 6. 1.999-99 6. 1.999-99 6. 1.999-99 6. 1.999-99 6. 1.999-99 6. 1.999-99 6. 1.999-99 6. 1.999-99 6. 1.999-99 6. 1.999-99 6. 1.999-99 6. 1.999-99 6. 1.999-99 6. 1.999-99 6. 1.999-99 6. 1.999-99 6. 1.999-99 6. 1.999-99 6. 1.999-99 6. 1.999					MOST TURNOVERS CAUSED
3, 1999-91 1,227 4, 2000-01 1,277 4, 2000-01 1,277 4, 2000-01 1,277 4, 2000-01 1,277 4, 2000-01 1,277 4, 2000-01 1,277 4, 2000-01 1,277 4, 2000-01 1,279 4, 200					
4. 2000-01 1.171 1. 1989-90 1.117 1. 1989-90 1.118 1. 1989-90 1.118 1. 1989-90 1.118 1. 1989-90 1.118 1. 1999-91 1. 1995-91 1. 1995-91 1. 1995-91 1. 2000-01 1. 2003					
5. 1989-90					
1. 1989-90 1.115					
1. 1989-90 1.115	5. 1989-90	1,1/1	5. 1992-93	[184-463] .391	5. 1988-89
1. 1989-90 1.115	ACCT FIFI D COALC	ALLOWED.	DECT 2 DOINT FC DEFENC	-г	MOST TURNOVERS COMMITTER
2 1999-91 1,097 2 1992-93 198-997 289 2 1999-91 2 2999-92 2 2999-93 2 2999-					
3. 1985-86 1,082					
4. 999-92 1.033 4. 2016-17					
1,000 1,0					
MOST FIELD GOAL ATTEMPTS 2.530 1.00					
1. 2000-01	5. 2000-01	1,028	5. 1993-94	[145-489] .297	5. 1977-78
2. 1995-51					MOST PERSONAL FOULS
3. 1985-86					
4. 1999-99					
5. 2018-19					
MOST FIELD GOAL ATTEMPTS ALLOWED 1, 1998-99 2,486 2, 1999-99 2,471 3, 1999-99 1,125 2, 1998-99 1,125 2, 1998-99 1,125 2, 1998-99 1,125 2, 1998-99 1,125 2, 1998-99 1,125 2, 1998-99 1,125 2, 1998-99 1,125 2, 1998-99 1,125 2, 1998-99 1,125 2, 1998-99 1,125 2, 1998-99 1,125 2, 1998-99 1,125 2, 1998-99 1,125 2, 1998-99 1,125 2, 1,128 2					
1. 1998-99 2. 4.86 2. 1988-99 2. 2.486 3. 2000-01 2.471 4. 1950-51 2.454 4. 1950-51 2.454 5. 1990-91 1.089 3. 2000-01 2.471 4. 1950-51 2.454 5. 2000-01 1.002	5. 2018-19	2,418	5. 2000-01	697	5. 1989-90
2. 1989-90 2. 4.73 3. 2000-01 2. 4.71 4. 1950-51 2. 454 5. 1999-19 2. 4.45 5. 2000-01 1.002 GHEST FIELD GOAL PCT. 1. 1988-89 1. (1.63-2.66) 5.37 2. 1991-92 (1.03-2.66)					MOST PLAYERS TO FOUL OUT
3. 2000-01					
4. 1990-51 2.454 5. 2000-01 1.002 IGHEST FIELD GOAL PCT. 1. 1988-89 1. 1.692-8691.536 1. 1997-78 1. 1129-2381.527 1. 1988-89 1. 1.692-2891.536 1. 1997-78 1. 1129-2381.527 1. 1977-78 1. 1129-2381.527 1. 1977-78 1. 1129-2381.527 1. 1977-78 1. 1129-2381.527 1. 1977-78 1. 1129-2381.527 1. 1977-78 1. 1129-2381.527 1. 1988-89 1. 1. 1951-52 1. 1988-89 1. 1. 1951-52 1. 1988-89 1. 1. 1951-52 1. 1988-89 1. 1. 1951-52 1. 1988-89 1. 1. 1951-52 1. 1988-89 1. 1. 1951-52 1. 1988-99 1. 1. 1951-52 1. 198					
5. 1990-91					
IGHEST FIELD GOAL PCT. 1. 1988 8-9					
1. 1988-89	5. 1990-91	2,445	5. 2000-01	1,002	5. 1954-55
1. 1988-89	IOUECT EVEL 5 65 ::	. DOT		_	
2. 991-92 (1,008-2,069] 536 (1,023-2,01) 527 (1,008-2,069] 536 (1,023-2,01) 527 (1,008-2,069] 536 (1,023-2,01) 527 (1,008-2,069) 536 (1,023-2,01) 527 (1,008-2,069) 536 (1,023-2,01) 527 (1,008-2,02) 53 (1,008-2,02) 54 (1,009-2,01) 55 (1,008-2,02) 54 (1,009-2,01) 55 (1,008-2,02) 54 (1,009-2,01) 54 (1,009-2,01) 54 (1,009-2,01) 54 (1,009-2,01) 54 (1,009-2,01) 54 (1,009-2,01) 54 (1,009-2,01) 54 (1,009-2,01) 54 (1,009-2,01) 54 (1,009-2,01) 54 (1,009-2,01) 54 (1,009-2,01) 55 (1,009-2,01) 54 (1,009-2,01) 55 (1,009-2,01) 54 (1,009-2,01) 54 (1,009-2,01) 54 (1,009-2,01) 55 (1,009-2,01) 54 (1,009-2,01) 54 (1,009-2,01) 54 (1,009-2,01) 54 (1,009-2,01) 54 (1,009-2,01) 54 (1,009-2,01) 55 (1,009-2,01) 54 (1,009-2,01) 54 (1,009-2,01) 54 (1,009-2,01) 54 (1,009-2,01) 55 (1,009-2,01) 54 (1,0					FEWEST PLAYERS TO FOUL OUT
3. 1977-78 1984-95 1994-90 3. 1997-96 2018-19 3. 1997-96 2018-19 3. 1997-96 2018-19 3. 1997-96 2018-19 3. 1997-96 2018-19 3. 1997-98 2018-19 3. 1997-96 2018-19 3. 1997-96 2018-19 3. 1998-99 1.645 3. 1998-99 3. 1008-109 3. 1998-99 3. 1008-109 3. 1998-99 3. 1008-109 3. 1998-99 3. 1008-109 3. 1998-99 3. 100					
1984-95 1950-1804]					
5. 1975-76				.766	3. 1997-98
EST FIELD GOAL DEFENSE 1. 1951-52			4. 1989-90	.762	2018-19
NOST REBOUNDS 1, 1951-52 1,758 1, 1951-52 1,758 1, 1951-52 1,758 1, 1951-52 1,758 1, 1951-52 1,758 1, 1951-52 1,567 1, 1951-52 1,567 1, 1951-52 1,567 1, 1951-51 1, 1951-52 1,567 1, 1951-51 1, 1951-52 1,567 1, 1951-51 1, 1951-52 1,567 1, 1951-51 1, 1951-52 1,567 1, 1951-52 1,567 1, 1951-52 1,567 1, 1951-52 1, 1	5. 1975-76	[968-1,853] .522	2016-17	.762	5. 1992-93
1. 1951-52					2014-15
2. 1955-56			MOST REBOUNDS		
2. 1995-56			1. 1951-52	1,758	FEWEST PERSONAL FOULS
3. 1954-55	2. 1955-56	[581-1,617] .350	2. 1998-99		1. 2020-21
4. 1950-51 (889-2454).362 5. 1956-57 (654)723).378 EST FIELD GOAL DEFENSE (COACH K ERA) 1. 2004-05 (789-2006).390 2. 1998-99 (972-2486).391 3. 2018-19 (960-24/5).398 3. 2009-10 (889-2204].401 4. 2010-11 (896-221/405 2017-18 (957-2,364).405 HIGHEST REBOUND AVERAGE 1. 1951-52 5.8.6 2. 1961-62 5.0.5 3. 1969-70 4. 1956-57 5. 1957-58 HIGHEST REBOUND AVERAGE 1. 1951-52 5.8.6 4. 2009-10 4.07 4. 1965-66 49.6 5. 1952-53 48.8 HIGHEST REBOUND MARGIN 1. 1965-66 49.6 5. 1952-53 48.8 HIGHEST REBOUND MARGIN 1. 1965-66 49.6 5. 1952-53 48.8 HIGHEST REBOUND MARGIN 1. 1965-66 11. 1965-66	3. 1954-55	[651-1,824] .360			
5. 1956-57	4. 1950-51				
1. 2004-05 7/382,006 390 1972,2486 391 3. 2008-19 1972,2486 391 3. 2009-10 18832,202 401 4. 2010-11 1896-221 405 2. 1965-66 49.6 48.8 4. 2016-17 4. 1965-66 49.6 48.8 4. 1965-66 49.6 48.8 4. 1965-66 49.6 48.8 4. 1965-66 49.6 48.8 4. 1965-66 49.6 48.8 4. 1965-66 49.6 48.8 4. 1965-66 49.6 48.8 4. 1965-66 49.6 48.8 4. 1965-66 49.6 48.8 4. 1965-66 49.6 48.8 4. 1965-66 49.6 48.8 4. 1965-66 49.6 49.6 48.8 4. 1965-66 49.6	5. 1956-57				
1. 2004-05					5. 1957-58
2. 1998-99			HIGHEST REBOUND AVER	AGE	
2. 1998-99		[783-2,006] .390	1. 1951-52	58.6	
3. 2018-19	2. 1998-99	[972-2,486] .391			
3. 2009-10	3. 2018-19				
4. 2010-11					
2017-18					
Nost 3-Point FG 1.			J. 173L JJ	40.0	
OST 3-POINT FG 1. ▲ 2000-01	-	, ,,,,,,,,,,,,,,,,,,,,,,,,,,,,,,,,,,,,	HIGHEST REBOUND MARG	SIN	
1. ▲2000-01 407 2. 2015-16 328 3. 2013-14 316 4. 2016-17 311 5. 2017-18 309 OST 3-POINT FG ALLOWED 1. 2017-18 279 2. 2018-19 253 3. 2015-16 4226 4. 2000-01 207 5. 2014-15 199 OST 3-POINT FG ATTEMPTS 1. ▲ 2000-01 1,057 2. 2018-19 903 3. 2015-16 851 4. 2001-02 830 5. 2017-18 OST 3-POINT FG ATTEMPTS ALLOWED 1. 2017-18 831 OST 3-POINT FG ATTEMPTS ALLOWED 2. 1998-99 245 3. 2003-04 240 4. 2004-05 220 5. 1993-94 204 MOST STEALS 1. 2000-01 411 2. 2017-18 362 4. 2001-02 352 4. 2016-17 639	OST 3-POINT FG				
2. 2015-16 328 3. 2013-14 316 4. 2016-17 311 5. 2017-18 309 OST 3-POINT FG ALLOWED 1. 2017-18 279 2. 2018-19 253 3. 2015-16 226 4. 2000-01 207 5. 2014-15 199 OST 3-POINT FG ATTEMPTS 1. ▲ 2000-01 1,057 2. 2018-19 903 3. 2015-16 851 4. 2001-02 830 5. 2017-18 831 OST 3-POINT FG ATTEMPTS ALLOWED 1. 2017-18 831 OST 3-POINT FG ATTEMPTS ALLOWED 2. 2018-19 903 3. 1961-62 +10.9 4. 1967-68 +10.5 5. 1966-67 +9.5 MOST ASSISTS 1. 2000-01 701 2. 1990-91 689 3. 1988-89 684 4. 1985-86 671 5. 1989-90 663 MOST BLOCKED SHOTS 1. ▲ 2018-19 257 2. 1998-99 245 3. 2003-04 240 4. 2004-05 220 5. 1993-94 204 MOST STEALS 1. 2000-01 411 2. 1990-91 362 2. 1990-91 362 3. 1985-86 360 3. 1985-86 360 3. 1985-86 360 3. 1985-86 360 4. 2001-02 352 5. 1998-99 349		407			
3. 2013-14 316 4. 2016-17 311 5. 2017-18 309 OST 3-POINT FG ALLOWED 1. 2017-18 279 2. 2018-19 253 3. 2015-16 226 4. 2000-01 207 5. 2014-15 199 OST 3-POINT FG ATTEMPTS 1. ▲ 2000-01 1,057 2. 2018-19 903 3. 2015-16 851 4. 2000-02 830 5. 2017-18 831 OST 3-POINT FG ATTEMPTS ALLOWED 1. 2017-18 831 OST 3-POINT FG ATTEMPTS ALLOWED 2. 1998-99 245 2. 1998-99 245 3. 2003-04 240 4. 2004-05 220 4. 2004-05 220 4. 2004-05 220 4. 2004-05 220 4. 2004-05 320 5. 1993-94 204 MOST STEALS 1. 2000-01 411 2. 1990-91 362 4. 2001-02 352 4. 2016-17 639					
4. 2016-17 311 5. 2017-18 309 MOST ASSISTS 1. 2000-01 701 1. 2017-18 279 2. 1990-91 689 2. 2018-19 253 3. 1988-89 684 3. 2015-16 226 4. 1985-86 671 4. 2000-01 207 5. 1989-90 663 5. 1989-90 663 MOST BLOCKED SHOTS 1. ▲ 2018-19 257 2. 2018-19 903 3. 2015-16 851 4. 2001-02 830 5. 1998-99 245 2. 2017-18 4. 2004-05 220 5. 1998-99 245 6. 10 2017-18 4. 2004-05 220 7. 10 257 2018-19 257 80 2017-18 4. 2004-05 220 993-94 204 MOST STEALS 1. 2000-01 411 1. 2017-18 2. 1990-91 362 2. 2018-19 3. 1985-86 360 3. 2015-16 665 4. 2016-17 639 4. 2016-17 639					
Solution					
OST 3-POINT FG ALLOWED 1. 2017-18 279 2. 2018-19 253 3. 1988-89 684 4. 2000-01 207 5. 2014-15 199 OST 3-POINT FG ATTEMPTS 1. ▲ 2000-01 1,057 2. 2018-19 903 3. 2015-16 851 4. 2001-02 830 5. 2017-18 831 OST 3-POINT FG ATTEMPTS ALLOWED 1. 2017-18 831 OST 3-POINT FG ATTEMPTS ALLOWED 1. 2017-18 831 OST 3-POINT FG ATTEMPTS ALLOWED 1. 2017-18 831 OST 3-POINT FG ATTEMPTS ALLOWED 2. 2018-19 3-94 204 MOST ASSISTS 1. 2000-01 701 2. 1990-91 689 3. 1988-89 684 4. 1985-86 671 5. 1989-90 663 MOST BLOCKED SHOTS 1. ▲ 2018-19 257 2. 1998-99 245 3. 2003-04 240 3. 2004-05 220 5. 1993-94 204 MOST STEALS 1. 2000-01 411 2. 1990-91 362 2. 1990-91 362 3. 1985-86 360 3. 1985-86 360 3. 1985-86 360 3. 1985-86 360 4. 2001-02 352 4. 2016-17 639			J. 1700 ⁻ 01	+7.5	
1. 2017-18	o. Lon 10	307	MOCT ACCICTO		
1. 2017-18 279 2. 2018-19 253 3. 2015-16 226 4. 2000-01 207 5. 2014-15 199 IOST 3-POINT FG ATTEMPTS 1. ▲ 2000-01 1,057 2. 2018-19 903 3. 2015-16 851 4. 2001-02 830 5. 2017-18 831 IOST 3-POINT FG ATTEMPTS ALLOWED 1. 2017-18 871 2. 2018-19 9403 3. 2015-16 6655 4. 2017-18 871 2. 2018-19 844 3. 2015-16 6655 4. 2016-17 639	IUCT 3-DUINT EC VII	OWED		== -	
2. 2018-19 253 3. 2015-16 226 4. 2000-01 207 5. 2014-15 199 IOST 3-POINT FG ATTEMPTS 1. ▲ 2000-01 1,057 2. 2018-19 903 3. 2015-16 851 4. 2001-02 830 5. 2017-18 831 IOST 3-POINT FG ATTEMPTS ALLOWED 1. 2017-18 831 IOST 3-POINT FG ATTEMPTS ALLOWED 1. 2017-18 871 2. 2018-19 844 3. 2015-16 665 4. 2016-17 639 3. 1988-89 684 4. 1985-86 671 5. 1989-90 663 MOST BLOCKED SHOTS 1. ▲ 2018-19 257 2. 1998-99 245 3. 2003-04 240 4. 2004-05 220 5. 1993-94 204 MOST STEALS 1. 2000-01 411 2. 1900-01 411 2. 1900-01 362 3. 1985-86 360 4. 2001-02 352 5. 1998-99 349					
3. 2015-16 226 4. 2000-01 207 5. 2014-15 199 IOST 3-POINT FG ATTEMPTS 1. ▲ 2000-01 1,057 2. 2018-19 903 3. 2015-16 851 4. 2001-02 830 5. 2017-18 831 IOST 3-POINT FG ATTEMPTS ALLOWED 1. 2017-18 871 2. 2018-19 844 3. 2015-16 665 4. 2001-02 352 4. 2001-02 352 5. 1989-90 463 MOST BLOCKED SHOTS 1. ▲ 2018-19 257 3. 2003-04 240 4. 2004-05 220 5. 1993-94 204 MOST STEALS 1. 2000-01 411 2. 2019-091 362 3. 1985-86 360 4. 2001-02 352 4. 2016-17 639					
4. 2000-01 207 5. 2014-15 199 MOST 3-POINT FG ATTEMPTS 1. ▲ 2000-01 1,057 2. 2018-19 903 3. 2015-16 851 4. 2001-02 830 5. 2017-18 831 MOST 3-POINT FG ATTEMPTS ALLOWED 1. 2017-18 871 2. 2018-19 362 3. 2015-16 665 4. 2016-17 639 MOST STEALS 1. 2000-01 411 2. 1990-91 362 3. 1985-86 360 4. 2001-02 352 5. 1989-90 663					
5. 2014-15 199 MOST 3-POINT FG ATTEMPTS 1. ▲ 2000-01 1,057 2. 2018-19 903 3. 2015-16 851 4. 2001-02 830 5. 2017-18 831 MOST 3-POINT FG ATTEMPTS ALLOWED 1. 2017-18 871 2. 2018-19 844 3. 2015-16 665 4. 2016-17 639 MOST BLOCKED SHOTS 1. ▲ 2018-19 257 2. 1998-99 245 3. 2003-04 240 4. 2004-05 220 5. 1993-94 204 MOST STEALS 1. 2000-01 411 2. 1990-91 362 2. 1990-91 362 3. 1985-86 360 4. 2001-02 352 5. 1998-99 349 A - ACC Record					
MOST BLOCKED SHOTS 1.			5. 1989-90	663	
1.	5. 2014-15	199			
1. ▲ 2000-01 1,057 2. 2018-19 903 3. 2015-16 851 4. 2001-02 830 5. 2017-18 831 IOST 3-POINT FG ATTEMPTS ALLOWED 1. 2017-18 871 2. 2018-19 844 3. 2015-16 665 4. 2016-17 639 2. 1998-99 245 3. 2003-04 240 4. 2004-05 220 5. 1993-94 204 MOST STEALS 1. 2000-01 411 2. 1990-91 362 3. 1985-86 360 4. 2001-02 352 5. 1998-99 349 ▲ - ACC Record		TELLIDIO	MOST BLOCKED SHOTS		
2. 2018-19 903 3. 2015-16 851 4. 2001-02 830 5. 2017-18 831 IOST 3-POINT FG ATTEMPTS ALLOWED 1. 2017-18 871 2. 2018-19 844 3. 2015-16 665 4. 2016-17 639 3. 2003-04 240 4. 2004-05 220 5. 1993-94 204 MOST STEALS 1. 2000-01 411 2. 1990-91 362 3. 1985-86 360 4. 2001-02 352 5. 1998-99 349 ▲ - ACC Record			1. ▲2018-19	257	
3. 2015-16 851 4. 2001-02 830 5. 2017-18 831 MOST 3-POINT FG ATTEMPTS ALLOWED 1. 2017-18 871 2. 2018-19 844 3. 2015-16 665 4. 2016-17 639 4. 2004-05 220 5. 1993-94 204 MOST STEALS 1. 2000-01 411 2. 1990-91 362 2. 1990-91 362 3. 1985-86 360 4. 2001-02 352 5. 1998-99 349 ▲ - ACC Record			2. 1998-99	245	
4. 2001-02 830 5. 2017-18 831 IOST 3-POINT FG ATTEMPTS ALLOWED 1. 2017-18 871 2. 2018-19 844 3. 2015-16 665 4. 2016-17 639 MOST STEALS 1. 2000-01 411 2. 1990-91 362 3. 1985-86 360 4. 2001-02 352 5. 1998-99 349 ▲ - ACC Record		903	3. 2003-04	240	
4. 2001-02 830 5. 2017-18 831 IOST 3-POINT FG ATTEMPTS ALLOWED 1. 2017-18 871 2. 2018-19 844 3. 2015-16 665 4. 2016-17 639 5. 1993-94 204 MOST STEALS 1. 2000-01 411 2. 1990-91 362 3. 1985-86 360 4. 2001-02 352 5. 1998-99 349 ▶ - ACC Record			4. 2004-05	220	
MOST 3-POINT FG ATTEMPTS ALLOWED 1. 2017-18 871 2. 1990-91 362 3. 1985-86 360 4. 2016-17 639 5. 1998-99 349 A - ACC Record					
1. 2017-18 871 2. 1990-91 362 3. 1985-86 360 4. 2016-17 639 5. 1998-99 349 4. 400 4. 411 2. 1998-99 349 4. 400 4. 411 2. 1998-99 349 4. 400 4. 411 2. 1990-91 362 3. 1985-86 360 4. 2011-02 352 5. 1998-99 349 4. 400	5. 2017-18	831			
1. 2017-18 871 2. 2018-19 844 3. 2015-16 665 4. 2016-17 639 1. 2000-01 411 2. 1990-91 362 3. 1985-86 360 4. 2001-02 352 5. 1998-99 349			MOST STEALS		
1. 2017-18 871 2. 2018-19 844 3. 2015-16 665 4. 2016-17 639 5. 1998-99 349 2. 1990-91 362 3. 1985-86 360 4. 2001-02 352 5. 1998-99 349	OST 3-POINT FG AT	TEMPTS ALLOWED		411	
2. 2018-19 844 3. 2015-16 665 4. 2016-17 639 5. 1998-99 349 ▲ - ACC Record	1. 2017-18	871			
3. 2015-16 665 4. 2001-02 352 4. 2016-17 639 5. 1998-99 349 ▲ - △CC Record	2. 2018-19	844			
4. 2016-17 639 5. 1998-99 349 • - ACC Record	3. 2015-16	665			
					A - ACC Booord
5. 1998-99 635 → - NCAA Record				<u> </u>	

- ▲ ACC Record ◆ NCAA Record

[#] - ACC All-Time Team Ranking

Team Game Records

MOS	T POINTS, GAME	
1.	vs. Virginia, 2/11/1965	> 136
2.	vs. Harvard, 11/25/1989	130
3.	vs. Mercer, 12/21/1997	126
4.	vs. East Carolina, 11/26/1990	125
5.	vs. St. Francis (Pa.), 12/5/2017	124
6.	vs. Wake Forest, 2/12/1969	122
7.	vs. Navy, 2/1/1964	121
	vs. Penn State, 1/5/1965	121
	vs. Harvard, 12/21/1987	121
	vs. NC Central, 11/9/2007	121
11.	vs. South Carolina State, 11/21/1998	120
	vs. UCLA, 2/22/1998	120
> 400	Record for an ACC game	

> ACC Record for an ACC game

MOST POINTS, HALF

1.	vs. Virginia, 2/11/1965	[2nd Half] 72
	vs. Harvard, 11/25/1989	[1st Half] 72
3.	vs. St. Francis (Pa.), 12/5/2017	[1st Half] 71
4.	vs. Elon, 12/28/2015	[1st Half] 70
5.	at Davidson, 1/29/1975	[2nd Half] 67
	vs. Army, 11/25/2000	[1st Half] 67
	vs. Portland, 11/25/2001	[2nd Half] 67
	vs. NC Central, 11/9/2007	[1st Half] 67
9.	vs. Wake Forest, 12/29/1962	[2nd Half] 66
	vs. Colgate, 11/19/2010	[2nd Half] 66
11.	vs. Harvard, 12/21/1987	[1st Half] 65
	vs. Virginia, 2/5/2000	[1st Half] 65
	vs. Fairfield, 11/15/2014	[2nd Half] 65

MOST POINTS ALLOWED, GAME

ı.	at wake forest, 1/22/1975	122
2.	at George Washington, 12/22/1952	113
	at NC State, 2/20/1974	113
	at Michigan, 12/9/1989	113
	at Wake Forest, 2/25/2020	113

MOST POINTS ALLOWED, HALF

ı.	dt 6. WdS111119t011, 12/22/1952	[2na Hait]	סס
	at Wake Forest, 1/22/1975	[1st Half]	66
3.	at Maryland, 2/2/1980	[2nd Half]	65
	vs. South Carolina, 3/19/2017	[2nd Half]	65
5.	vs. Seton Hall, 4/1/1989	[2nd Half]	62
6.	at NC State, 2/20/1974	[1st Half]	60
	at North Carolina, 1/22/1983	[2nd Half]	60
8.	by Wake Forest, 12/14/1968	[2nd Half]	59
	at Virginia, 2/5/1983	[1st Half]	59
	vs. Virginia, 3/11/1983	[2nd Half]	59

FEWEST POINTS, GAME

ı.	VS. LITTIETON HS, 1908	3
2.	at Wake Forest, 3/16/1906	5
	vs. Wake Forest, 1907	5
	vs. Wake Forest, 1909	5
5.	vs. Wake Forest, 1907	6

FEWEST POINTS, GAME (SINCE 1955)

ı.	VS. NC State, 3/8/1968 [1]	10
2.	vs. North Carolina, 3/4/1966	21
3.	at Maryland, 1/7/1959	33
4.	vs. Maryland, 1/9/1982	36
5.	at Clemson, 3/1/1972	40

FEWEST POINTS, HALF (SINCE 1955)

1.	vs. NC State, 3/8/1968	[1st Half] 4
2.	vs. NC State, 3/8/1968	[2nd Half] 6
3.	vs. North Carolina, 3/4/1966	[1st Half] 7
	vs. North Carolina, 2/24/1979	[1st Half] 7
5.	vs. Maryland, 1/9/1982	[2nd Half] 10
6.	vs. La Salle, 12/5/1978	[1st Half] 12
7.	at Maryland, 1/7/1959	[1st Half] 13
	at Virginia, 1/31/1981	[1st Half] 13
	vs. Virginia, 1/30/1982	[1st Half] 13
10.	vs. Michigan State, 12/29/1958	[1st Half] 14
	vs. North Carolina, 3/4/1966	[2nd Half] 14

FEWEST PTS. ALLOWED, GAME

1.	by Guilford, 1907
	by Littleton HS, 1907
	by Trinity Park, 1907
4.	vs. Durham YMCA, 1909
	vs. Winston YMCA, 1909

FEW	EST POINTS ALLOWED, GAME (SIN	CE 1955)
1.	vs. NC State, 3/8/1968	12
2.	vs. North Carolina, 3/4/1966	20
3.	vs. NC State, 1/9/1960	34
4.	vs. Bucknell, 1/4/1960	36
5.	vs. UNC Greensboro, 12/3/1997	37
	1. 2. 3. 4.	 vs. North Carolina, 3/4/1966 vs. NC State, 1/9/1960 vs. Bucknell, 1/4/1960

FCT DOINTS ALLOWED HALE

vs. Winthrop, 3/14/2002

FEW	EST POINTS ALLOWED, HALF ((SINCE 1955)
1.	◆ vs. North Carolina, 2/24/1970	[1st Half] 0
2.	vs. NC State, 3/8/1968	[1st Half] 2
3.	vs. North Carolina, 3/4/1966	[1st Half] 5
4.	vs. La Salle, 12/5/1978	[1st Half] 6
5.	at Wake Forest, 2/22/1968	[2nd Half] 8
6.	at Army, 11/16/1997	[1st Half] 9
7.	vs. NC State, 3/8/1968	[2nd Half] 10
	at St. John's, 2/25/2007	[1st Half] 10
	vs. Clemson, 1/8/2013	[1st Half] 10
10.	vs. Army, 12/22/1996	[1st Half] 11
11.	vs. E. Kentucky, 11/25/2007	[1st Half] 12
	vs. Clemson, 1/3/2010	[1st Half] 12
13.	at Clemson, 1/23/1982	[1st Half] 13
	vs. Seton Hall, 11/16/2005	[1st Half] 13
	vs. Virginia Tech, 1/4/2009	[2nd Half] 13
	vs. Eastern Michigan, 11/14/2018	[1st Half] 13
17.	vs. Bucknell, 1/4/1960	[2nd Half] 14
	vs. Penn State, 12/9/1960	[1st Half] 14
	vs. Brown, 11/25/1994	[2nd Half] 14
	at Florida State 1/10/2009	[1st Half] 14

LONGEST HOLDING OPPONENT SCORELESS

 ♦ vs. North Carolina, 2/24/1970 20:48 UNC did not score until 19:11 mark of second half

LARGEST VICTORY MARGIN

1.	vs. Furman, 1910	[85-5] 80			
2.	vs. Harvard, 11/25/1989	[130-54] 76			
3.	vs. Presbyterian, 11/14/2014	[113-44] 69			
4.	vs. Carson-Newman, 1915	[70-4] 66			
5.	vs. William & Mary, 12/12/1953	[109-44] 65			
	vs. NC Central, 11/9/2007	[121-56] 65			
7.	vs. Virginia, 2/11/1965	> [136-72] 64			
	vs. Evansville, 12/20/2017	[104-40] 64			
	vs. Stetson, 12/1/2018	[113-49] 64			
> ACC Record for an ACC game					

LARGEST DEFEAT MARGIN

1.	at Washington & Lee, 1913	[15-90]	75
2.	vs. Virginia, 3/11/1983	[66-109]	43
3.	at West Virginia, 12/12/1958	[63-101]	38
	at Louisville, 1/2/1982	[61-99]	38
5.	at Atlanta AC, 2/16/1922	[19-56]	37

LARGEST COMBINED SCORE

1.	at Wake Forest, 1/22/1975	[109-122] 231
2.	at Maryland, 2/10/1990	[114-111] 225
3.	at Michigan, 12/9/1989	[108-113] 221
4.	at Miami (Fla.), 12/10/1988	[117-102] 219
5.	vs. Wake Forest, 2/12/1969	[122-93] 215

SMALLEST COMBINED SCORE (SINCE 1953)

1.	vs. NC State, 3/8/1968	[10-12] 22
2.	vs. North Carolina, 3/4/1966	[21-20] 4
3.	vs. Maryland, 1/9/1982	[36-40] 76
4.	vs. South Carolina, 2/14/1966	[41-38] 79
5.	vs. NC State, 1/9/1960	[47-34] 8

HALFTIME MARCIN

3

ПAL	HALFIIME MARGIN					
1.	vs. Harvard, 11/25/1989	[72-30] 42				
	vs. Clemson, 1/29/2000	[58-16] 42				
3.	vs. William & Mary, 1/11/1989	[55-14] 41				
	vs. Army, 11/25/2000	[67-26] 41				
	vs. Michigan, 12/9/2000	[59-18] 41				
6.	vs. Evansville, 12/20/2017	[58-18] 40				
7.	vs. Boston University, 12/30/1992	[55-16] 39				
	vs. UNC Greensboro, 11/27/2004	[60-21] 39				
	vs. Elon, 12/28/2015	[70-31] 39				
10.	vs. Virginia, 3/4/1999	[59-21] 38				
	vs. Presbyterian, 11/14/2014	[57-19] 38				

HALFTIME DEFICITS

37

1	vs. Tulane, 12/30/1950	[27-56] 29
2.	at Louisville, 1/2/1982	[27-54] 27
3.	at North Carolina, 2/27/1982	[17-42] 25
4.	at North Carolina, 1/17/1990	[21-45] 24
	vs. North Carolina, 3/3/2012	[24-48] 24
6.	at Miami, 1/23/2013	[19-42] 23
7.	at West Virginia, 12/12/1958	[28-50] 22
8.	vs. St. Peter's, 3/18/1968	[29-50] 21
	at Maryland, 2/2/1974	[30-51] 21
	vs. Wake Forest, 3/5/1982	[16-37] 21
	at. St. John's, 1/30/2011	[25-46] 21
12.	vs. North Carolina, 2/27/1960	[15-35] 20
	at North Carolina, 2/23/1980	[34-54] 20

HIGHEST POINT IMPROVEMENT BETWEEN HALVES

DET WEEK TIME TEO				
	Team, Date	1st	2nd	Diff
1.	vs. La Salle, 12/5/1978	12	54	42
2.	vs. Virginia, 1/30/1982	13	52	39
3.	vs. N. Carolina, 3/3/1996	21	57	36
4.	vs. N. Carolina, 2/24/1979	7	40	33
5.	vs. NC State, 2/15/1978	22	54	32
	at N. Carolina, 2/27/1982	17	49	32
	at Clemson, 3/2/1983	27	59	32

BEST DEFENSIVE IMPROVEMENT **BETWEEN HALVES**

	Team, Date	1st	2nd	Diff
1.	vs. Tulane, 12/30/1950	56	16	40
2.	vs. NC State, 12/1/1978	45	18	27
3.	at W. Forest, 2/22/1968	33	8	25
4.	vs. W. Forest, 2/16/1957	44	20	24
5.	vs. NC State, 1/6/1962	42	19	23
	at Wake Forest 1/6/1973	53	30	23

BEST DEFENSIVE IMPROVEMENT BETWEEN HALVES (UNDER COACH K)

		Toom Date	1-4	2nd	Diff
		Team, Date	1st	∠ 110	
	1.	vs. Florida, 11/26/2017	53	31	22
	2.	at N. Carolina, 3/5/2011	51	30	21
	3.	vs. Maryland, 1/17/2002	49	29	20
	4.	vs. Kentucky, 11/19/1988	37	18	19
		at N. Carolina, 3/6/2005	47	28	19
		vs. NC State, 2/16/2012	46	27	19
		at Wake Forest, 1/6/2016	47	28	19
		at Virginia Tech, 12/6/2019	41	22	19
	9.	at Fla. State, 2/23/1994	45	27	18
		at Ga. Tech, 1/5/1997	37	19	18
		vs. W. Forest, 1/19/2002	49	31	18
		vs. Va. Tech, 1/4/2009	31	13	18
		at St. John's. 1/25/2015	43	25	18

LARGEST DEFICIT OVERCOME TO WIN GAME

1.	◆ 74-72 over Tulane, 12/30/1950	32
	Duke trailed 54-22 in 1st Half	

LARGEST SECOND HALF DEFICIT OVERCOME TO WIN

1.	◆ 74-72 over Tulane, 12/30/1950 Duke trailed 58-27 in 2nd Half	31
2.	71-69 over Louisville, 2/12/2019 Duke trailed 59-36 with 9:05 left in 2nd Half	23
3.	64-63 over Navy, 2/14/1959 Duke trailed 46-25 in 2nd Half	21
4.	78-73 over NC State, 2/16/2012 Duke trailed 61-41 with 11:33 left in 2nd Half	20
5.	98-97 over Clemson, 3/4/1992 Duke trailed 70-51 in 2nd Half	19
6.	77-75 over North Carolina, 2/28/1998 Duke trailed 64-47 in 2nd Half	17
	87-84 over Florida, 11/26/2017	17
	Duke trailed 74-57 in 2nd Half	

LARGEST HALFTIME DEFICIT

UVE	RCOME TO WIN	
1.	◆ Duke 74-72 over Tulane, 12/30/1950	29
	Duke trailed 56-27 at halftime	
2.	Duke 78-73 over NC State, 2/16/2012	16
	Duke trailed 46-30 at halftime	
3.	Duke 101-99 over Wake Forest, 2/12/1953	14
	Duke trailed 52-38 at halftime	
	Duke 64-63 over Navy, 2/14/1959	14
	Duke trailed 31-17 at halftime	
	Duke 79-73 over North Carolina, 2/9/2011	14
	Duke trailed 43-29 at halftime	
6.	Duke 78-75 OT over Miami, 2/7/2009	13
	Duke trailed 32-19 at halftime	
	Duke 85-76 over Clemson, 2/5/1969	13
	Duke trailed 42-29 at halftime	
8.	Duke 50-44 over North Carolina, 2/10/1940	12
	Duke trailed 31-19 at halftime	
	Duke 79-69 over Virginia, 2/14/1996	12
	Duke trailed 40-28 at halftime	
	Duke 77-75 over North Carolina, 2/28/1998	12
	Duke trailed 42-30 at halftime	
	85-78 over Texas, 11/24/2017	12

MOST FIELD GOALS MADE

Duke trailed 43-31 at halftime

1.	vs. Virginia, 2/11/1965	> 5!
2.	vs. Wake Forest, 2/12/1969	57
3.	vs. Davidson, 12/5/1961	50
	vs. Harvard, 11/25/1989	50
	vs. Mercer, 12/21/1997	50
> ACC	Record for an ACC game	

N	4OS	T FIELD GOAL ATTEMPTS	
	1.	vs. NC State, 3/5/1955	102
	2.	vs. Washington & Lee, 2/14/1951	100
		vs. West Virginia, 2/5/1955	100
	4.	vs. West Virginia, 12/27/1954	99
	5.	vs. Notre Dame, 2/20/1965	98

HIGHEST FIELD GOAL PCT.

1.	vs. Johns Hopkins, 11/26/1977	[41-55] .745
2.	vs. North Carolina, 2/24/1979	[17-23] .739
3.	vs. North Carolina, 2/29/1980	[33-46] .717
4.	vs. Virginia, 2/20/1971	[42-59] .7119
5.	at William & Mary, 11/26/1985	[37-52] .7115
6.	vs. Davidson, 11/8/2013	[38-54] .704
7.	vs. Canisius, 12/1/1992	[41-59] .695
8.	at St. Joseph's, 1/13/1986	[43-62] .694
9.	vs. NC A&T, 12/19/1994	[37-54] .685
10.	vs. Clemson, 2/27/1985	[36-53] .679

FEWEST FG MADE (SINCE 1938)

1.	◆ vs. NC State, 3/8/1968 [1]	2
2.	vs. Mississippi State, 1/3/1938	7
	at Army, 2/5/1938	7
	at North Carolina, 2/5/1949	7
	vs. North Carolina, 3/4/1966	7

FEWEST FG ATTEMPTS (SINCE 1950)

1.	▲ vs. NC State, 3/8/1968 [1]	11
2.	vs. North Carolina, 3/4/1966	21
3.	vs. North Carolina, 2/24/1979	23
4.	vs. Wake Forest, 12/18/1971	26
5.	3x; last at Clemson, 1/23/1982	32

MOST 3-POINT FIELD GOALS

1.	vs. NC A&T, 12/30/2000	18
	vs. Monmouth, 3/15/2001	18
	vs. Radford, 11/21/2009	18
4.	at North Carolina, 3/2/1997	17
	vs. Clemson, 3/9/2000	17
	at Temple, 12/2/2000	17
7.	vs. Florida, 12/9/1998	16
	vs. NC Central, 11/9/2007	16
	vs. Presbyterian, 11/14/2014	16
	vs. Georgia Tech, 1/4/2017	16
	vs Evansville 12/20/2017	16

MOS	T 0 BOILT FO :	ords
- 1	T 3-POINT FG ATTEMPTS	40
1. 2.	▲ vs. Syracuse, 1/14/2019	43 39
3.	vs. Miami, 2/7/2009 vs. NC A&T, 12/30/2000	38
J.	at North Carolina, 3/4/2001	38
	vs. Monmouth, 3/15/2001	38
6.	at Florida State, 1/6/2002	37
٥.	vs. Army, 11/23/2002	37
	at Florida State, 2/2/2003	37
	at Miami, 2/20/2008	37
	vs. Mercer, 3/21/2014	37
	vs. Syracuse, 1/18/2016	37
HIGI	HEST 3-POINT FG PCT.	
1.	▲vs. Clemson, 2/1/1988	[10-11] .909
2.	vs. Minnesota, 11/22/2012	[8-10] .800
3.	vs. Notre Dame, 11/26/1998	[15-20] .750
4.	vs. Southern Illinois, 3/18/1993	[14-19] .737
5.	vs. Northwestern, 12/30/1986	[11-15] .733
6.	vs. Indiana, 3/20/1987 at Virginia Beach, 2/21/2013	[8-11] .727 112-171 706
7.	vs. Vanderbilt, 12/6/1986	[12-17] .706
8.	vs. Kansas, 2/18/1989	[7-10] .700 [7-10] .700
10.	vs. Florida, 12/9/1998	[7-10] .700 [16-23] .696
MOS 1.	T FREE THROWS MADE vs. Pennsylvania. 12/22/1980	42
1.	vs. Fairfield, 11/14/1998	42
3.	at Northwestern, 12/2/1989	41
4.	vs. Davidson, 12/16/1952	40
	vs. New Hampshire, 12/29/1982	40
	vs. Southern Illinois, 11/20/2008	40
7.	at North Carolina, 2/6/1953	39
8.	at Pennsylvania, 12/16/1955	38
	at William & Mary, 1/22/1990 vs. Clemson, 1/31/1990	38 38
1.	vs. Vanderbilt, 12/1/1952 vs. Davidson, 12/16/1952	61 61
3.	at Boston University, 1/21/1992	55
4.	at Pennsylvania, 12/16/1955	54
	vs. Fairfield, 11/14/1998	54
6.	at Northwestern, 12/2/1989	
7.	and the second s	53
_	vs. New Hampshire, 12/29/1982	51
8.	vs. Pennsylvania, 12/22/1980	51 50
8. 9.	vs. Pennsylvania, 12/22/1980 vs. Clemson, 1/31/1990	51 50 49
	vs. Pennsylvania, 12/22/1980 vs. Clemson, 1/31/1990 vs. Virginia Tech, 1/30/2005	51 50 49 49
	vs. Pennsylvania, 12/22/1980 vs. Clemson, 1/31/1990	51 50 49
9. HIGI	vs. Pennsylvania, 12/22/1980 vs. Clemson, 1/31/1990 vs. Virginia Tech, 1/30/2005 vs. Georgia Southern, 11/11/2008 HEST FREE THROW PCT.	51 50 49 49 49
9.	vs. Pennsylvania, 12/22/1980 vs. Clemson, 1/31/1990 vs. Virginia Tech, 1/30/2005 vs. Georgia Southern, 11/11/2008 HEST FREE THROW PCT. at South Carolina, 12/13/1961	51 50 49 49 49
9. HIGI	vs. Pennsylvania, 12/22/1980 vs. Clemson, 1/31/1990 vs. Virginia Tech, 1/30/2005 vs. Georgia Southern, 11/11/2008 HEST FREE THROW PCT. at South Carolina, 12/13/1961 vs. Virginia Tech, 12/2/1966	51 50 49 49 49 [14-14] 1.000 [29-29] 1.000
9. HIGI	vs. Pennsylvania, 12/22/1980 vs. Clemson, 1/31/1990 vs. Virginia Tech, 1/30/2005 vs. Georgia Southern, 11/11/2008 HEST FREE THROW PCT. at South Carolina, 12/13/1961 vs. Virginia Tech, 12/2/1966 vs. Davidson, 2/11/1978	51 50 49 49 49
9. HIGI	vs. Pennsylvania, 12/22/1980 vs. Clemson, 1/31/1990 vs. Virginia Tech, 1/30/2005 vs. Georgia Southern, 11/11/2008 HEST FREE THROW PCT. at South Carolina, 12/13/1961 vs. Virginia Tech, 12/2/1966	51 50 49 49 49 [14-14] 1.000 [29-29] 1.000 [24-24] 1.000
9. HIGI 1.	vs. Pennsylvania, 12/22/1980 vs. Clemson, 1/31/1990 vs. Virginia Tech, 1/30/2005 vs. Georgia Southern, 11/11/2008 HEST FREE THROW PCT. at South Carolina, 12/13/1961 vs. Virginia Tech, 12/2/1966 vs. Davidson, 2/11/1978 at Virginia Tech, 12/6/2019 vs. UNC Greensboro, 12/31/2005 at South Carolina, 12/16/1963	51 50 49 49 49 (14-14] 1.000 [29-29] 1.000 [24-24] 1.000 [10-10] 1.000
9. HIGI 1.	vs. Pennsylvania, 12/22/1980 vs. Clemson, 1/31/1990 vs. Virginia Tech, 1/30/2005 vs. Georgia Southern, 11/11/2008 HEST FREE THROW PCT. at South Carolina, 12/13/1961 vs. Virginia Tech, 12/2/1966 vs. Davidson, 2/11/1978 at Virginia Tech, 12/6/2019 vs. UNC Greensboro, 12/31/2005 at South Carolina, 12/16/1963 vs. Texas, 12/10/2005	51 50 49 49 49 [14-14] 1.000 [29-29] 1.000 [24-24] 1.000 [10-10] 1.000 [27-28] .964
9. HIGI 1. 5. 6. 7.	vs. Pennsylvania, 12/22/1980 vs. Clemson, 1/31/1990 vs. Virginia Tech, 1/30/2005 vs. Georgia Southern, 11/11/2008 HEST FREE THROW PCT. at South Carolina, 12/13/1961 vs. Virginia Tech, 12/2/1966 vs. Davidson, 2/11/1978 at Virginia Tech, 12/6/2019 vs. UNC Greensboro, 12/31/2005 at South Carolina, 12/16/1963 vs. Texas, 12/10/2005 at Notre Dame, 1/30/2017	51 50 49 49 49 [14-14] 1.000 [29-29] 1.000 [24-24] 1.000 [10-10] 1.000 [27-28] .962 [25-26] .952 [23-24] .958 [23-24] .958
9. HIGI 1. 5. 6. 7. 9.	vs. Pennsylvania, 12/22/1980 vs. Clemson, 1/31/1990 vs. Virginia Tech, 1/30/2005 vs. Georgia Southern, 11/11/2008 HEST FREE THROW PCT. at South Carolina, 12/13/1961 vs. Virginia Tech, 12/2/1966 vs. Davidson, 2/11/1978 at Virginia Tech, 12/6/2019 vs. UNC Greensboro, 12/31/2005 at South Carolina, 12/16/1963 vs. Texas, 12/10/2005 at Notre Dame, 1/30/2017 vs. North Carolina, 3/6/2010	51 50 49 49 49 [14-14] 1.000 [29-29] 1.000 [10-10] 1.000 [27-28] .964 [25-26] .962 [23-24] .958 [23-24] .958
9. HIGI 1. 5. 6. 7. 9. 10.	vs. Pennsylvania, 12/22/1980 vs. Clemson, 1/31/1990 vs. Virginia Tech, 1/30/2005 vs. Georgia Southern, 11/11/2008 HEST FREE THROW PCT. at South Carolina, 12/13/1961 vs. Virginia Tech, 12/2/1966 vs. Davidson, 2/11/1978 at Virginia Tech, 12/6/2019 vs. UNC Greensboro, 12/31/2005 at South Carolina, 12/16/1963 vs. Texas, 12/10/2005 at Notre Dame, 1/30/2017 vs. North Carolina, 3/9/2005	51 50 49 49 49 [14-14] 1.000 [29-29] 1.000 [24-24] 1.000 [10-10] 1.000 [27-28] .962 [25-26] .952 [23-24] .958 [23-24] .958
9. HIGI 1. 5. 6. 7. 9. 10. Minim	vs. Pennsylvania, 12/22/1980 vs. Clemson, 1/31/1990 vs. Virginia Tech, 1/30/2005 vs. Georgia Southern, 11/11/2008 HEST FREE THROW PCT. at South Carolina, 12/13/1961 vs. Virginia Tech, 12/2/1966 vs. Davidson, 2/11/1978 at Virginia Tech, 12/6/2019 vs. UNC Greensboro, 12/31/2005 at South Carolina, 12/16/1963 vs. Texas, 12/10/2005 at Notre Dame, 1/30/2017 vs. North Carolina, 3/6/2010 vs. North Carolina, 2/9/2005 uum 10 attempts	51 50 49 49 49 [14-14] 1.000 [29-29] 1.000 [10-10] 1.000 [27-28] .964 [25-26] .962 [23-24] .958 [23-24] .958
9. HIGI 1. 5. 6. 7. 9. 10. Minim	vs. Pennsylvania, 12/22/1980 vs. Clemson, 1/31/1990 vs. Virginia Tech, 1/30/2005 vs. Georgia Southern, 11/11/2008 HEST FREE THROW PCT. at South Carolina, 12/13/1961 vs. Virginia Tech, 12/2/1966 vs. Davidson, 2/11/1978 at Virginia Tech, 12/6/2019 vs. UNC Greensboro, 12/31/2005 at South Carolina, 12/16/1963 vs. Texas, 12/10/2005 at Notre Dame, 1/30/2017 vs. North Carolina, 3/6/2010 vs. North Carolina, 2/9/2005 uum 10 attempts TREBOUNDS	51 50 49 49 49 [14-14] 1.000 [29-29] 1.000 [24-24] 1.000 [10-10] 1.000 [10-10] 1.000 [27-28] 964 [27-28] 95 [23-24] .958 [23-24] .958 [22-23] .957 [21-22] .955
9. HIGI 1. 5. 6. 7. 9. 10. Minim	vs. Pennsylvania, 12/22/1980 vs. Clemson, 1/31/1990 vs. Virginia Tech, 1/30/2005 vs. Georgia Southern, 11/11/2008 HEST FREE THROW PCT. at South Carolina, 12/13/1961 vs. Virginia Tech, 12/2/1966 vs. Davidson, 2/11/1978 at Virginia Tech, 12/6/2019 vs. UNC Greensboro, 12/31/2005 at South Carolina, 12/16/1963 vs. Texas, 12/10/2005 at Notre Dame, 1/30/2017 vs. North Carolina, 3/6/2010 vs. North Carolina, 2/9/2005 uum 10 attempts	51 50 49 49 49 [14-14] 1.000 [29-29] 1.000 [10-10] 1.000 [27-28] .964 [25-26] .962 [23-24] .958 [23-24] .958
9. HIGI 1. 5. 6. 7. 9. 10. Minim	vs. Pennsylvania, 12/22/1980 vs. Clemson, 1/31/1990 vs. Virginia Tech, 1/30/2005 vs. Georgia Southern, 11/11/2008 HEST FREE THROW PCT. at South Carolina, 12/13/1961 vs. Virginia Tech, 12/2/1966 vs. Davidson, 2/11/1978 at Virginia Tech, 12/6/2019 vs. UNC Greensboro, 12/31/2005 at South Carolina, 12/16/1963 vs. Texas, 12/10/2005 at Notre Dame, 1/30/2017 vs. North Carolina, 3/6/2010 vs. North Carolina, 2/9/2005 num 10 attempts TREBOUNDS vs. Virginia, 2/9/1956	51 50 49 49 49 [14-14] 1.000 [29-29] 1.000 [24-24] 1.000 [10-10] 1.000 [27-28] .964 [25-26] .962 [23-24] .958 [23-24] .958 [22-23] .957 [21-22] .955
9. HIGI 1. 5. 6. 7. 9. 10. Minim NOS 1.	vs. Pennsylvania, 12/22/1980 vs. Clemson, 1/31/1990 vs. Virginia Tech, 1/30/2005 vs. Georgia Southern, 11/11/2008 HEST FREE THROW PCT. at South Carolina, 12/13/1961 vs. Virginia Tech, 12/2/1966 vs. Davidson, 2/11/1978 at Virginia Tech, 12/6/2019 vs. UNC Greensboro, 12/31/2005 at South Carolina, 12/16/1963 vs. Texas, 12/10/2005 at Notre Dame, 1/30/2017 vs. North Carolina, 3/6/2010 vs. North Carolina, 3/6/2010 vs. North Carolina, 2/9/2005 uum 10 attempts TREBOUNDS vs. Virginia, 2/9/1956 vs. Wake Forest, 2/14/1968 vs. South Carolina, 3/3/1955 vs. Penn State, 1/3/1966	51 50 49 49 49 [14-14] 1.000 [29-29] 1.000 [10-10] 1.000 [27-28] .964 [25-26] .962 [23-24] .958 [23-24] .958 [23-24] .958 [22-23] .957 [21-22] .955
9. HIGI 1. 5. 6. 7. 9. 10. Minima 1. 3.	vs. Pennsylvania, 12/22/1980 vs. Clemson, 1/31/1990 vs. Virginia Tech, 1/30/2005 vs. Georgia Southern, 11/11/2008 HEST FREE THROW PCT. at South Carolina, 12/13/1961 vs. Virginia Tech, 12/2/1966 vs. Davidson, 2/11/1978 at Virginia Tech, 12/6/2019 vs. UNC Greensboro, 12/31/2005 at South Carolina, 12/16/1963 vs. Texas, 12/10/2005 at Notre Dame, 1/30/2017 vs. North Carolina, 3/6/2010 vs. North Carolina, 2/9/2005 urm 10 attempts TREBOUNDS vs. Virginia, 2/9/1956 vs. Wake Forest, 2/14/1968 vs. South Carolina, 3/3/1955 vs. Penn State, 1/3/1966 vs. Virginia, 12/16/1966	51 50 49 49 49 [14-14] 1.000 [29-29] 1.000 [24-24] 1.000 [27-28] 9.50 [23-24] .958 [23-24] .958 [22-23] .957 [21-22] .955 76 76 73 72 70
9. HIGI 1. 5. 6. 7. 9. 10. Minim 1. 3. 4.	vs. Pennsylvania, 12/22/1980 vs. Clemson, 1/31/1990 vs. Virginia Tech, 1/30/2005 vs. Georgia Southern, 11/11/2008 HEST FREE THROW PCT. at South Carolina, 12/13/1961 vs. Virginia Tech, 12/2/1966 vs. Davidson, 2/11/1978 at Virginia Tech, 12/6/2019 vs. UNC Greensboro, 12/31/2005 at South Carolina, 12/16/1963 vs. Texas, 12/10/2005 at Notre Dame, 1/30/2017 vs. North Carolina, 3/6/2010 vs. North Carolina, 3/6/2010 vs. North Carolina, 2/9/2005 vs. Wirginia, 12/9/1956 vs. Wirginia, 12/9/1956 vs. South Carolina, 3/3/1955 vs. Penn State, 1/3/1966 vs. Virginia, 2/16/1966 vs. Virginia, 2/16/1966	51 50 49 49 49 [14-14] 1.000 [27-29] 1.000 [27-28] .964 [25-26] .962 [23-24] .958 [22-23] .957 [21-22] .955
9. HIGI 1. 5. 6. 7. 9. 10. Minim 1. 3. 4. 5. 6.	vs. Pennsylvania, 12/22/1980 vs. Clemson, 1/31/1990 vs. Virginia Tech, 1/30/2005 vs. Georgia Southern, 11/11/2008 HEST FREE THROW PCT. at South Carolina, 12/13/1961 vs. Virginia Tech, 12/2/1966 vs. Davidson, 2/11/1978 at Virginia Tech, 12/6/2019 vs. UNC Greensboro, 12/31/2005 at South Carolina, 12/16/1963 vs. Texas, 12/10/2005 at Notre Dame, 1/30/2017 vs. North Carolina, 3/6/2010 vs. North Carolina, 2/9/2005 vum 10 attempts TREBOUNDS vs. Virginia, 2/9/1956 vs. Wake Forest, 2/14/1968 vs. South Carolina, 3/3/1955 vs. Penn State, 1/3/1966 vs. Virginia, 12/16/1960 vs. Virginia, 2/16/1960 vs. Michigan, 12/3/1966	51 50 49 49 49 [14-14] 1.000 [29-29] 1.000 [20-24] 1.000 [27-28] .964 (25-26] .962 [23-24] .958 [23-24] .958 [23-22] .955 76 76 73 72 70 69 69
9. HIGI 1. 5. 6. 7. 9. 10. Minim. 1. 5. 6. 8.	vs. Pennsylvania, 12/22/1980 vs. Clemson, 1/31/1990 vs. Virginia Tech, 1/30/2005 vs. Georgia Southern, 11/11/2008 HEST FREE THROW PCT. at South Carolina, 12/13/1961 vs. Virginia Tech, 12/2/1966 vs. Davidson, 2/11/978 at Virginia Tech, 12/6/2019 vs. UNC Greensboro, 12/31/2005 at South Carolina, 12/16/1963 vs. Texas, 12/10/2005 at Notre Dame, 1/30/2017 vs. North Carolina, 3/6/2010 vs. North Carolina, 3/6/2010 vs. North Carolina, 2/9/2005 vs. Wirginia, 2/9/1956 vs. Wiginia, 2/9/1956 vs. Virginia, 2/9/1966 vs. Virginia, 12/16/1966 vs. Virginia, 12/16/1966 vs. Virginia, 12/3/1966 vs. West Virginia, 12/3/1966 vs. West Virginia, 12/3/1966	51 50 49 49 49 [14-14] 1,000 [29-29] 1,000 [27-28] ,964 [25-26] ,962 [23-24] ,958 [23-24] ,958 [23-23] ,955 76 76 73 72 70 69 69 68
9. HIGI 1. 5. 6. 7. 9. 10. Minim 1. 3. 4. 5. 6.	vs. Pennsylvania, 12/22/1980 vs. Clemson, 1/31/1990 vs. Virginia Tech, 1/30/2005 vs. Georgia Southern, 11/11/2008 HEST FREE THROW PCT. at South Carolina, 12/13/1961 vs. Virginia Tech, 12/2/1966 vs. Davidson, 2/11/1978 at Virginia Tech, 12/6/2019 vs. UNC Greensboro, 12/31/2005 at South Carolina, 12/16/1963 vs. Texas, 12/10/2005 at Notre Dame, 1/30/2017 vs. North Carolina, 3/6/2010 vs. North Carolina, 3/6/2010 vs. North Carolina, 2/9/2005 um 10 attempts TREBOUNDS vs. Virginia, 2/9/1956 vs. Wake Forest, 2/14/1968 vs. South Carolina, 3/3/1955 vs. Penn State, 1/3/1966 vs. Virginia, 12/16/1960 vs. Virginia, 12/16/1966 vs. West Virginia, 12/27/1954 at Virginia, 12/21/1956	51 50 49 49 49 [14-14] 1.000 [27-29] 1.000 [27-28] .964 [25-26] .962 [23-24] .958 [22-23] .957 [21-22] .955 76 73 72 70 69 68 68
9. HIGI 1. 5. 6. 7. 9. 10. Minim. 1. 5. 6. 8.	vs. Pennsylvania, 12/22/1980 vs. Clemson, 1/31/1990 vs. Virginia Tech, 1/30/2005 vs. Georgia Southern, 11/11/2008 HEST FREE THROW PCT. at South Carolina, 12/13/1961 vs. Virginia Tech, 12/2/1966 vs. Davidson, 2/11/978 at Virginia Tech, 12/6/2019 vs. UNC Greensboro, 12/31/2005 at South Carolina, 12/16/1963 vs. Texas, 12/10/2005 at Notre Dame, 1/30/2017 vs. North Carolina, 3/6/2010 vs. North Carolina, 3/6/2010 vs. North Carolina, 2/9/2005 vs. Wirginia, 2/9/1956 vs. Wiginia, 2/9/1956 vs. Virginia, 2/9/1966 vs. Virginia, 12/16/1966 vs. Virginia, 12/16/1966 vs. Virginia, 12/3/1966 vs. West Virginia, 12/3/1966 vs. West Virginia, 12/3/1966	51 50 49 49 49 [14-14] 1,000 [29-29] 1,000 [27-28] ,964 [25-26] ,962 [23-24] ,958 [23-24] ,958 [23-23] ,955 76 76 73 72 70 69 69 68

vs. South Carolina, 3/3/1961

vs. Virginia Tech, 12/15/1970

67

MOS	T ASSISTS	
1.	vs. St. Francis (Pa.), 12/5/2017	34
2.	vs. Miami (Fla.), 2/19/1986	3:
3.	vs. Virginia, 2/11/1965	3
	vs. Evansville, 12/20/2017	3
5.	at Davidson, 1/29/1975	3
6.	vs. Harvard, 11/25/1989	3
	vs. South Carolina State, 11/21/1998	3
	vs. Presbyterian, 11/14/2014	3
9.	vs. East Carolina, 11/30/1988	2
	vs. Clemson, 1/29/1989	2
	vs. Stetson, 12/1/2018	2
MOS	T BLOCKED SHOTS	
1.	vs. Illinois-Chicago, 12/14/2004	1
2.	vs. Virginia, 1/10/1999	>1
3.	vs. Virginia, 1/16/2005	1
	vs. Maryland, 1/11/2006	1
	vs. Princeton, 12/18/2018	1
	vs. Stephen F. Austin, 11/26/2019	1
7.	vs. NC A&T, 12/20/1998	1
	vs. Maryland, 2/19/2003	1
	vs. Georgia Tech, 2/5/2005 at Wake Forest, 1/8/2019	1
	Record for an ACC game	
	T STEALS	2
MOS	,	
MOS 1.	T STEALS vs. Davidson, 11/20/1997	2
MOS 1.	vs. Davidson, 11/20/1997 vs. Davidson, 1/27/1976	2
MOS 1. 2.	vs. Davidson, 11/20/1997 vs. Davidson, 11/27/1976 vs. Davidson, 12/5/2000	2 2 1
MOS 1. 2.	vs. Davidson, 11/20/1997 vs. Davidson, 1/27/1976 vs. Davidson, 12/5/2000 vs. Washington College, 11/29/1977	2 2 1 1
MOS 1. 2.	vs. Davidson, 11/20/1997 vs. Davidson, 12/5/2000 vs. Washington College, 11/29/1977 vs. Maryland, 2/3/1979 vs. Maryland, 1/11/2006 vs. Stetson, 12/1/2018	2 2 1 1 1 1
MOS 1. 2.	vs. Davidson, 11/20/1997 vs. Davidson, 11/27/1976 vs. Davidson, 12/25/2000 vs. Washington College, 11/29/1977 vs. Maryland, 2/3/1979 vs. Maryland, 1/11/2006	2 2 1 1 1 1
MOS 1. 2. 4.	vs. Davidson, 11/20/1997 vs. Davidson, 1/27/1976 vs. Davidson, 12/5/2000 vs. Washington College, 11/29/1977 vs. Maryland, 2/3/1979 vs. Maryland, 1/11/2006 vs. Stetson, 12/1/2018 vs. Vermont, 12/30/1975 vs. Chicago, 12/13/1977	2 2 1' 1' 1' 1'
MOS 1. 2. 4.	vs. Davidson, 11/20/1997 vs. Davidson, 1/27/1976 vs. Davidson, 12/5/2000 vs. Washington College, 11/29/1977 vs. Maryland, 2/3/1979 vs. Maryland, 1/11/2006 vs. Stetson, 12/1/2018 vs. Vermont, 12/30/1975 vs. Chicago, 12/13/1977 vs. Lehigh, 1/9/1978	2 2 1 1 1 1 1 1
MOS 1. 2. 4.	vs. Davidson, 11/20/1997 vs. Davidson, 11/20/1997 vs. Davidson, 1/27/1976 vs. Davidson, 12/5/2000 vs. Washington College, 11/29/1977 vs. Maryland, 2/3/1979 vs. Maryland, 1/11/2006 vs. Stetson, 12/1/2018 vs. Vermont, 12/30/1975 vs. Chicago, 12/13/1977 vs. Lehigh, 1/9/1978 vs. Cornell, 12/29/1988	1 1 1 1 1 1 1 1
MOS 1. 2. 4.	vs. Davidson, 11/20/1997 vs. Davidson, 11/20/1976 vs. Davidson, 11/27/1976 vs. Davidson, 11/25/2000 vs. Washington College, 11/29/1977 vs. Maryland, 2/3/1979 vs. Maryland, 1/11/2006 vs. Stetson, 12/1/2018 vs. Vermont, 12/30/1975 vs. Chicago, 12/13/1977 vs. Lehigh, 1/9/1978 vs. Cornell, 12/29/1988 vs. Harvard, 11/25/1989	1 1 1 1 1 1 1 1
MOS 1. 2. 4.	vs. Davidson, 11/20/1997 vs. Davidson, 11/20/1997 vs. Davidson, 12/5/2000 vs. Washington College, 11/29/1977 vs. Maryland, 2/3/1979 vs. Maryland, 1/11/2006 vs. Stetson, 12/1/2018 vs. Vermont, 12/30/1975 vs. Chicago, 12/13/1977 vs. Lehigh, 1/9/1978 vs. Cornell, 12/29/1988 vs. Harvard, 11/25/1989 vs. North Carolina, 1/29/1997	2 2 1 1 1 1 1 1 1 1 1
MOS 1. 2. 4.	vs. Davidson, 11/20/1997 vs. Davidson, 11/20/1976 vs. Davidson, 11/27/1976 vs. Davidson, 11/25/2000 vs. Washington College, 11/29/1977 vs. Maryland, 2/3/1979 vs. Maryland, 1/11/2006 vs. Stetson, 12/1/2018 vs. Vermont, 12/30/1975 vs. Chicago, 12/13/1977 vs. Lehigh, 1/9/1978 vs. Cornell, 12/29/1988 vs. Harvard, 11/25/1989	2 2 1 1 1 1 1 1 1 1 1
1. 2. 4.	vs. Davidson, 1/20/1997 vs. Davidson, 1/27/1976 vs. Davidson, 1/27/1976 vs. Davidson, 1/25/2000 vs. Washington College, 11/29/1977 vs. Maryland, 2/3/1979 vs. Maryland, 1/11/2006 vs. Stetson, 12/12018 vs. Vermont, 12/30/1975 vs. Chicago, 12/13/1977 vs. Lehigh, 1/9/1978 vs. Cornell, 12/29/1988 vs. Harvard, 11/25/1989 vs. North Carolina, 1/29/1997 vs. North Carolina, 3/3/2002	2 2 1 1 1 1 1 1 1 1 1
1. 2. 4. 8. 8.	vs. Davidson, 11/20/1997 vs. Davidson, 11/20/1997 vs. Davidson, 11/25/2000 vs. Washington College, 11/29/1977 vs. Maryland, 2/3/1979 vs. Maryland, 1/11/2006 vs. Stetson, 12/1/2018 vs. Vermont, 12/30/1975 vs. Chicago, 12/13/1977 vs. Lehigh, 1/9/1978 vs. Cornell, 12/29/1988 vs. Harvard, 11/25/1989 vs. North Carolina, 1/29/1997 vs. North Carolina, 3/3/2002	2 2 2 2 1 1 1 1 1 1 1 1 1 1 1 1 1 1 1 1
1. 2. 4. 8. MOS	vs. Davidson, 11/20/1997 vs. Davidson, 11/27/1976 vs. Davidson, 11/27/1976 vs. Davidson, 11/25/2000 vs. Washington College, 11/29/1977 vs. Maryland, 2/3/1979 vs. Maryland, 1/11/2006 vs. Stetson, 12/1/2018 vs. Vermont, 12/30/1975 vs. Chicago, 12/13/1977 vs. Lehigh, 1/9/1978 vs. Cornell, 12/29/1988 vs. Harvard, 11/25/1989 vs. North Carolina, 1/29/1997 vs. North Carolina, 3/3/2002 vs. Harvard, 11/25/1989 vs. Harvard, 11/25/1989 vs. Harvard, 11/25/1989 vs. Vermont, 12/30/1975	2 2 2 2 2 1 1 1 1 1 1 1 1 1 1 1 1 1 1 1
1. 2. 4. 8. 8.	vs. Davidson, 11/20/1997 vs. Davidson, 11/20/1997 vs. Davidson, 11/27/1976 vs. Davidson, 11/25/2000 vs. Washington College, 11/29/1977 vs. Maryland, 2/3/1979 vs. Maryland, 1/11/2006 vs. Stetson, 12/1/2018 vs. Vermont, 12/30/1975 vs. Chicago, 12/13/1977 vs. Lehigh, 1/9/1978 vs. Cornell, 12/29/1988 vs. Harvard, 11/25/1989 vs. North Carolina, 1/29/1997 vs. North Carolina, 3/3/2002 TTURNOVERS CAUSED vs. Harvard, 11/25/1989 vs. Vermont, 12/30/1975 vs. Massachusetts, 12/12/1983	2 2 2 2 2 1 1 1 1 1 1 1 1 1 1 1 1 1 1 1
1. 2. 4. 8. MOS	vs. Davidson, 11/20/1997 vs. Davidson, 12/5/2000 vs. Washington College, 11/29/1977 vs. Maryland, 2/3/1979 vs. Maryland, 2/3/1979 vs. Maryland, 1/11/2006 vs. Stetson, 12/1/2018 vs. Vermont, 12/30/1975 vs. Chicago, 12/13/1977 vs. Lehigh, 1/9/1978 vs. Cornell, 12/29/1988 vs. Harvard, 11/25/1989 vs. North Carolina, 1/29/1997 vs. North Carolina, 3/3/2002 TTURNOVERS CAUSED vs. Harvard, 11/25/1989 vs. Vermont, 12/30/1975 vs. Massachusetts, 12/12/1983 vs. South Carolina State, 12/1/1997	22 22 11 11 11 11 11 11 11 11 11 11 11 1
1. 2. 4. 8. MOS	vs. Davidson, 11/20/1997 vs. Davidson, 11/20/1997 vs. Davidson, 11/27/1976 vs. Davidson, 11/25/2000 vs. Washington College, 11/29/1977 vs. Maryland, 2/3/1979 vs. Maryland, 1/11/2006 vs. Stetson, 12/1/2018 vs. Vermont, 12/30/1975 vs. Chicago, 12/13/1977 vs. Lehigh, 1/9/1978 vs. Cornell, 12/29/1988 vs. Harvard, 11/25/1989 vs. North Carolina, 1/29/1997 vs. North Carolina, 3/3/2002 TTURNOVERS CAUSED vs. Harvard, 11/25/1989 vs. Vermont, 12/30/1975 vs. Massachusetts, 12/12/1983	22 22 11 11 11 11 11 11 11 11 11 11 11 1
1. 2. 4. 8. 8. MOS	vs. Davidson, 11/20/1997 vs. Davidson, 11/20/1976 vs. Davidson, 12/5/2000 vs. Washington College, 11/29/1977 vs. Maryland, 2/3/1979 vs. Maryland, 2/3/1979 vs. Maryland, 1/11/2006 vs. Stetson, 12/12/018 vs. Vermont, 12/30/1975 vs. Chicago, 12/13/1977 vs. Lehigh, 1/9/1978 vs. Cornell, 12/29/1988 vs. Harvard, 11/25/1989 vs. North Carolina, 1/29/1997 vs. North Carolina, 3/3/2002 TTURNOVERS CAUSED vs. Harvard, 11/25/1989 vs. Vermont, 12/30/1975 vs. Massachusetts, 12/12/1983 vs. South Carolina State, 12/1/1997 vs. Davidson, 12/5/2000	2 2 2 1 1 1 1 1 1 1 1 1 1 1 1 1 1 1 1 1
8. 8. MOS 1. 2. 3.	vs. Davidson, 11/20/1997 vs. Davidson, 11/20/1976 vs. Davidson, 11/27/1976 vs. Davidson, 11/25/2000 vs. Washington College, 11/29/1977 vs. Maryland, 2/3/1979 vs. Maryland, 2/3/1979 vs. Maryland, 1/11/2006 vs. Stetson, 12/1/2018 vs. Vermont, 12/30/1975 vs. Chicago, 12/13/1977 vs. Lehigh, 1/9/1978 vs. Cornell, 12/29/1988 vs. Harvard, 11/25/1989 vs. North Carolina, 1/29/1997 vs. North Carolina, 3/3/2002 vs. Harvard, 11/25/1989 vs. Vermont, 12/30/1975 vs. Massachusetts, 12/12/1983 vs. South Carolina State, 12/11/1997 vs. Davidson, 12/5/2000 vs. East Carolina, 12/4/1974	2 2 2 2 2 2 2 2 2 2 2 2 2 2 2 2 2 2 2
1. 2. 4. 8. 8. MOS 1. 2. 3.	vs. Davidson, 11/20/1997 vs. Davidson, 11/20/1976 vs. Davidson, 11/21/1976 vs. Davidson, 11/25/2000 vs. Washington College, 11/29/1977 vs. Maryland, 2/3/1979 vs. Maryland, 1/11/2006 vs. Stetson, 12/1/2018 vs. Vermont, 12/30/1975 vs. Chicago, 12/13/1977 vs. Lehigh, 1/9/1978 vs. Cornell, 12/29/1988 vs. Harvard, 11/25/1989 vs. North Carolina, 1/29/1997 vs. North Carolina, 1/29/1997 vs. North Carolina, 1/29/1997 vs. Harvard, 11/25/1989 vs. Vermont, 12/30/1975 vs. Massachusetts, 12/12/1983 vs. South Carolina State, 12/1/1997 vs. Davidson, 12/5/2000 vs. East Carolina, 12/4/1974 at Harvard, 2/14/1989	2 2 2 2 2 2 2 2 2 2 2 2 2 2 2 2 2 2 2
8. 8. MOS 1. 2. 3.	vs. Davidson, 11/20/1997 vs. Davidson, 11/20/1976 vs. Davidson, 11/27/1976 vs. Davidson, 11/25/2000 vs. Washington College, 11/29/1977 vs. Maryland, 2/3/1979 vs. Maryland, 2/3/1979 vs. Maryland, 1/11/2006 vs. Stetson, 12/1/2018 vs. Vermont, 12/30/1975 vs. Chicago, 12/13/1977 vs. Lehigh, 1/9/1978 vs. Cornell, 12/29/1988 vs. Harvard, 11/25/1989 vs. North Carolina, 1/29/1997 vs. North Carolina, 3/3/2002 vs. Harvard, 11/25/1989 vs. Vermont, 12/30/1975 vs. Massachusetts, 12/12/1983 vs. South Carolina State, 12/11/1997 vs. Davidson, 12/5/2000 vs. East Carolina, 12/4/1974	2 2 2 2 2 2 2 1 1 1 1 1 1 1 1 1 1 1 1 1

5. 3x; last at Tulane, 1/7/1976

1.	at Wake Forest, 1/12/1954	40
2.	vs. NC State, 3/8/1952	39
3.	vs. New York University, 2/3/1951	37
	at Wake Forest, 2/13/2003	37
5.	vs. North Carolina, 3/1/1957	35
	vs. Wake Forest, 2/26/1954	35
MOS	T PLAYERS TO FOUL OUT	
1.	vs. North Carolina, 3/1/1957	5
	vs. North Carolina, 3/11/1967	5
	at Wake Forest, 2/13/2003	5
	at Maryland, 2/12/2005	5
	at Wake Forest, 2/17/2008	5
6.	12x; last vs. Maryland, 3/14/2004	4
	EST PERSONAL FOULS at Oklahoma State, 12/19/1939	3
	vs. Perry, 12/4/1945	3
3.	vs. North Carolina, 3/4/1937	4
	at Maryland, 1/13/1939	4
	vs. Navy, 2/8/1941	4 5
	vs. North Carolina, 2/24/1979	

▲ - ACC Record ◆ - NCAA Record [#] - ACC All-Time Team Ranking

30

Cameron Indoor Stadium Records

	DUKE INDIVIDUAL RECORDS,	GAME		E THROWS MADE	
				Name vs. Opponent, Date	F
OIN	TS		1.		2
Rk	Name vs. Opponent, Date	Pts	_2.	Jim Spanarkel vs. NC State, 2/5/1978	1
1.	Dick Groat vs. North Carolina, 2/29/1952	48	3.		1
2.	Dick Groat vs. George Washington, 2/2/1952	46	4.		1
3.	Tate Armstrong vs. Clemson, 2/5/1976	42	5.	Dick Groat vs. George Washington, 2/2/1952	1
4.	Art Heyman vs. North Carolina, 2/23/1965	40		Art Heyman vs. North Carolina, 2/4/1961	1
	Tate Armstrong vs. NC State, 2/18/1976	40		Chris Redding vs. North Carolina, 1/22/1972	1
	J.J. Redick vs. Virginia, 1/28/2006	40		J.J. Redick vs. Princeton, 1/5/2005	1
7.	Gary Melchionni vs. Maryland, 2/3/1973	39		J.J. Redick vs. Wake Forest, 2/20/2005	1
8.	Ronnie Mayer vs. Maryland, 1/14/1956	38		Jahlil Okafor vs. Boston College, 1/3/2015	1-
	Art Heyman vs. Maryland, 1/13/1962	38		Grayson Allen vs. Wake Forest, 3/1/2016	1
	Robert Verga vs. Penn State, 1/3/1967	38			
	J.J. Redick vs. Wake Forest, 2/20/2005	38	FRE	E THROWS ATTEMPTED	
			Rk	Name vs. Opponent, Date	FT.
IELI	D GOALS MADE		1.	Bucky Allen vs. NC State, 1/5/1957	2
Rk	Name vs. Opponent, Date	FG	2.	Jim Spanarkel vs. NC State, 2/5/1978	2
	Dick Groat vs. North Carolina, 2/29/1952	19	3.	Carroll Youngkin vs. Pittsburgh, 1/31/1959	2
	Jack Marin vs. Wake Forest, 1/15/1966	18	4.	Grayson Allen vs. Wake Forest, 3/1/2016	1
	Tate Armstrong vs. Clemson,2/26/1976	18	5.	Carroll Youngkin vs. Wake Forest, 2/27/1959	1
4.	Gary Melchionni vs. Maryland, 2/3/1973	17		Art Heyman vs. North Carolina, 2/23/1963	18
	Dick Groat vs. George Washington, 2/2/1952	16			
٠.	Robert Verga vs. Penn State, 1/3/1967	16	FRE	E THROWS MADE (NO MISSES)	
	Vince Taylor vs. Clemson, 2/24/1982	16		Name vs. Opponent, Date	F
_			1.		1
FU	D GOAL ATTEMPTS		2.		1
	Name vs. Opponent, Date	FGA		Mike Lewis vs. Vanderbilt, 12/13/1966	1
	Art Heyman vs. North Carolina, 2/23/1962	33		Steve Vandenberg vs. North Carolina, 3/1/1969	
	Art Heyman vs. North Carolina, 1/13/1962	32		Christian Laettner vs. Maryland, 1/13/1990	1
	Robert Verga vs. Penn State, 1/1/1967	31		Elton Brand vs. NC A&T. 12/20/1998	1
3. 4.		30		Jon Scheyer vs. Rhode Island, 11/16/2008	1
_			_	3011 3CHCYCL V3. NHOUC ISIUHU, 11/10/2000	
5.	Tate Armstrong vs. Clemson, 2/25/1976	29	DED	OUNDS	
				Name vs. Opponent, Date	Do
	D GOAL PERCENTAGE				Re
	Name vs. Opponent, Date	Pct		Bernie Janicki vs. North Carolina, 2/29/1952	- 3
1.	Mike Lewis vs. Penn State, 1/3/1966	[10-of-10] 1.000	۷.	Paul Schmidt vs. Wake Forest, 2/15/1958	2
	Mike Gminski vs. Johns Hopkins, 11/30/1976	[10-of-10] 1.000		Art Heyman vs. North Carolina, 2/23/1963	2
3.	Jack Marin vs. Penn State, 1/5/1965	[13-of-14] .929	_	Mike Lewis vs. Wake Forest, 2/21/1967	2
	Carlos Boozer vs. NC State, 2/14/2002	[13-of-14] .929	5.	Bob Lakata vs. Temple, 1/5/1955	2
	Grant Hill vs. Canisius, 12/1/1992	[12-of-13] .923			
nim	um 10 made field goals			OUNDS, COACH K ERA	
			Rk	Name vs. Opponent, Date	Rel
-P0	INT FIELD GOALS MADE		1.		22
Rk	Name vs. Opponent, Date	3FG	_2.		2
1.	Shane Battier vs. Princeton, 11/14/2000	9	3.	Cherokee Parks vs. Xavier, 12/4/1993	2
2.	William Avery vs. Florida, 12/9/1998	8		Jahlil Okafor vs. Elon, 12/15/2014	21
	Jason Williams vs. North Carolina, 3/3/2002	8	5.	Shelden Williams vs. Virginia Tech, 12/4/2005	1
	J.J. Redick vs. Virginia, 1/28/2006	8		Jalen Johnson vs. Coppin State, 11/28/2020	19
	Kyle Singler vs. Georgia Tech, 2/4/2010	8			
	Andre Dawkins vs. Bradley, 12/8/2010	8	0FF	ENSIVE REBOUNDS	
	·		Rk	Name vs. Opponent, Date	0Re
-PO	INT FIELD GOAL ATTEMPTS		1.		1
	Name vs. Opponent, Date	3FGA		Mike Lewis vs. Wake Forest, 2/14/1968	1
1.	RJ Barrett vs. Syracuse, 1/14/2019	37 0A 17	3.		
2.	Jason Williams vs. Temple, 12/5/2001	16	-	Marshall Plumlee vs. Syracuse, 1/18/2016	
3.	Jason Williams vs. North Carolina, 3/3/2002	15		Marvin Bagley vs. Florida State, 12/30/2017	
J.	J.J. Redick vs. Georgia Tech, 2/5/2005	15 15		549.57 15.1 101144 01416, 12/30/2011	
		15	UEE	ENSIVE REBOUNDS. COACH K ERA	
	Grayson Allen vs. Virginia Tech, 2/14/2018			· · · · · · · · · · · · · · · · · · ·	0Re
	Grayson Allen vs. Louisville, 2/21/2018	15		Name vs. Opponent, Date	
	INT FIELD COAL DEDOCUT: 07		1.	Marshall Plumlee vs. Syracuse, 1/18/2016	
-	INT FIELD GOAL PERCENTAGE		_	Marvin Bagley vs. Florida State, 12/30/2017	1
		Pct	3.	Jabari Parker vs. Florida State, 1/25/2014	1
Rk	Name vs. Opponent, Date			Jahlil Okafor vs. Boston College, 1/3/2015	1
Rk	Trajan Langdon vs. St. Joseph's, 11/30/1996	[6-of-7] .857			
? k 1.	Trajan Langdon vs. St. Joseph's, 11/30/1996 Seth Curry vs. Georgia Tech, 1/17/2013	[6-of-7] .857 [6-of-7] .857	5.		
? k 1.	Trajan Langdon vs. St. Joseph's, 11/30/1996 Seth Curry vs. Georgia Tech, 1/17/2013 Ricky Price vs. Monmouth, 12/28/1995	[6-of-7] .857	5.	Shelden Williams vs. Tennessee-Martin, 11/20/2004	
₹k	Trajan Langdon vs. St. Joseph's, 11/30/1996 Seth Curry vs. Georgia Tech, 1/17/2013	[6-of-7] .857 [6-of-7] .857	5.		
?k 1.	Trajan Langdon vs. St. Joseph's, 11/30/1996 Seth Curry vs. Georgia Tech, 1/17/2013 Ricky Price vs. Monmouth, 12/28/1995	[6-of-7] .857 [6-of-7] .857 [5-of-6] .833	5.	Shelden Williams vs. Tennessee-Martin, 11/20/2004	
7k 1. 3.	Trajan Langdon vs. St. Joseph's, 11/30/1996 Seth Curry vs. Georgia Tech, 1/17/2013 Ricky Price vs. Monmouth, 12/28/1995 J.J. Redick vs. Virginia, 1/15/2003	[6-of-7] .857 [6-of-7] .857 [5-of-6] .833 [5-of-6] .833		Shelden Williams vs. Tennessee-Martin, 11/20/2004	
?k 1. 3.	Trajan Langdon vs. St. Joseph's, 11/30/1996 Seth Curry vs. Georgia Tech, 1/17/2013 Ricky Price vs. Monmouth, 12/28/1995 J.J. Redick vs. Virginia, 1/15/2003 Matt Jones vs. Bryant, 11/14/2015	[6-of-7] .857 [6-of-7] .857 [5-of-6] .833 [5-of-6] .833	DEF	Shelden Williams vs. Tennessee-Martin, 11/20/2004 Miles Plumlee vs. Maryland, 2/11/2012	
7k 1. 3.	Trajan Langdon vs. St. Joseph's, 11/30/1996 Seth Curry vs. Georgia Tech, 1/17/2013 Ricky Price vs. Monmouth, 12/28/1995 J.J. Redick vs. Virginia, 1/15/2003 Matt Jones vs. Bryant, 11/14/2015	[6-of-7] .857 [6-of-7] .857 [5-of-6] .833 [5-of-6] .833	DEF	Shelden Williams vs. Tennessee-Martin, 11/20/2004 Miles Plumlee vs. Maryland, 2/11/2012 ENSIVE REBOUNDS	DRe
?k 1. 3.	Trajan Langdon vs. St. Joseph's, 11/30/1996 Seth Curry vs. Georgia Tech, 1/17/2013 Ricky Price vs. Monmouth, 12/28/1995 J.J. Redick vs. Virginia, 1/15/2003 Matt Jones vs. Bryant, 11/14/2015	[6-of-7] .857 [6-of-7] .857 [5-of-6] .833 [5-of-6] .833	DEF Rk	Shelden Williams vs. Tennessee-Martin, 11/20/2004 Miles Plumlee vs. Maryland, 2/11/2012 ENSIVE REBOUNDS Name vs. Opponent, Date	DRe 1
?k 1. 3.	Trajan Langdon vs. St. Joseph's, 11/30/1996 Seth Curry vs. Georgia Tech, 1/17/2013 Ricky Price vs. Monmouth, 12/28/1995 J.J. Redick vs. Virginia, 1/15/2003 Matt Jones vs. Bryant, 11/14/2015	[6-of-7] .857 [6-of-7] .857 [5-of-6] .833 [5-of-6] .833	DEF Rk	Shelden Williams vs. Tennessee-Martin, 11/20/2004 Miles Plumlee vs. Maryland, 2/11/2012 ENSIVE REBOUNDS Name vs. Opponent, Date Randy Denton vs. Wake Forest, 2/12/1969 Mike Lewis vs. Princeton, 12/19/1967	DRe 1
Rk 1. 3.	Trajan Langdon vs. St. Joseph's, 11/30/1996 Seth Curry vs. Georgia Tech, 1/17/2013 Ricky Price vs. Monmouth, 12/28/1995 J.J. Redick vs. Virginia, 1/15/2003 Matt Jones vs. Bryant, 11/14/2015	[6-of-7] .857 [6-of-7] .857 [5-of-6] .833 [5-of-6] .833	DEF Rk 1. 2.	Shelden Williams vs. Tennessee-Martin, 11/20/2004 Miles Plumlee vs. Maryland, 2/11/2012 ENSIVE REBOUNDS Name vs. Opponent, Date Randy Denton vs. Wake Forest, 2/12/1969 Mike Lewis vs. Princeton, 12/19/1967 Jalen Johnson vs. Coppin State, 11/28/2020	DRe l 1: 1:
Rk 1. 3.	Trajan Langdon vs. St. Joseph's, 11/30/1996 Seth Curry vs. Georgia Tech, 1/17/2013 Ricky Price vs. Monmouth, 12/28/1995 J.J. Redick vs. Virginia, 1/15/2003 Matt Jones vs. Bryant, 11/14/2015	[6-of-7] .857 [6-of-7] .857 [5-of-6] .833 [5-of-6] .833	DEF Rk	Shelden Williams vs. Tennessee-Martin, 11/20/2004 Miles Plumlee vs. Maryland, 2/11/2012 ENSIVE REBOUNDS Name vs. Opponent, Date Randy Denton vs. Wake Forest, 2/12/1969 Mike Lewis vs. Princeton, 12/19/1967 Jalen Johnson vs. Coppin State, 11/28/2020 Shelden Williams vs. Virginia Tech, 12/4/2005	DRei 1 1: 1:
1. 3.	Trajan Langdon vs. St. Joseph's, 11/30/1996 Seth Curry vs. Georgia Tech, 1/17/2013 Ricky Price vs. Monmouth, 12/28/1995 J.J. Redick vs. Virginia, 1/15/2003 Matt Jones vs. Bryant, 11/14/2015	[6-of-7] .857 [6-of-7] .857 [5-of-6] .833 [5-of-6] .833	DEF Rk 1. 2.	Shelden Williams vs. Tennessee-Martin, 11/20/2004 Miles Plumlee vs. Maryland, 2/11/2012 ENSIVE REBOUNDS Name vs. Opponent, Date Randy Denton vs. Wake Forest, 2/12/1969 Mike Lewis vs. Princeton, 12/19/1967 Jalen Johnson vs. Coppin State, 11/28/2020 Shelden Williams vs. Virginia Tech, 12/4/2005 Miles Plumlee vs. Maryland, 2/11/2012	DRel 1: 1: 1: 1:
1. 3.	Trajan Langdon vs. St. Joseph's, 11/30/1996 Seth Curry vs. Georgia Tech, 1/17/2013 Ricky Price vs. Monmouth, 12/28/1995 J.J. Redick vs. Virginia, 1/15/2003 Matt Jones vs. Bryant, 11/14/2015	[6-of-7] .857 [6-of-7] .857 [5-of-6] .833 [5-of-6] .833	DEF Rk 1. 2.	Shelden Williams vs. Tennessee-Martin, 11/20/2004 Miles Plumlee vs. Maryland, 2/11/2012 ENSIVE REBOUNDS Name vs. Opponent, Date Randy Denton vs. Wake Forest, 2/12/1969 Mike Lewis vs. Princeton, 12/19/1967 Jalen Johnson vs. Coppin State, 11/28/2020 Shelden Williams vs. Virginia Tech, 12/4/2005	DRel 10 11 11 11 11 11 11

	MEDIA GUI	LDF
224	ZTZI	
Rk	Name vs. Opponent, Date	As
1.	Bobby Hurley vs. Florida State, 2/24/1993	16
2.	Bobby Hurley vs. Oklahoma, 1/4/1993	1
	Bobby Hurley vs. UCLA, 2/28/1993	1
	Greg Paulus vs. Valparaiso, 12/18/2005	1!
5.	Tommy Amaker vs. Miami, 2/19/1986	14
	Bobby Hurley vs. LSU, 2/10/1991	14
	Chris Duhon vs. Wake Forest, 1/17/2004	1.
	Quinn Cook vs. Wake Forest, 1/5/2013	1-
BLO	CKED SHOTS	
Rk	Name vs. Opponent, Date	BI
1.	Shelden Williams vs. Maryland, 1/11/2006	1
2.	Mike Gminski vs. NC State, 2/15/1978	
	Shelden Williams vs. Virginia, 1/16/2005	
	Shelden Williams vs. Davidson, 11/19/2005	
5.	Mike Gminski vs. Vermont, 12/28/1979	
	Shelden Williams vs. Wake Forest, 1/17/2004	
	Shelden Williams vs. Virginia, 1/28/2006	
STE	ALS	
Rk	Name vs. Opponent, Date	St
1.	Kenny Dennard vs. Maryland, 2/3/1979	
2.	Steve Wojciechowski vs. Vanderbilt, 11/22/1996	
3.	George Moses vs. Davidson, 1/27/1976	
	Jim Spanarkel vs. Lafayette, 1/10/1977	
	Shane Battier vs. Davidson, 11/20/1997	
	Mike Dunleavy vs. Maryland, 1/17/2002	
	Sean Dockery vs. St. John's, 12/6/2003	
	Chris Duhon vs. Fairfield, 1/6/2004	
	Chris Duhon vs, Georgia Tech, 3/3/2004	
	DeMarcus Nelson vs. Boston University, 11/14/2005	
	David McClure vs. UNC Greensboro, 11/16/2006	
	PLE-DOUBLES	
	Name, Years	No
1.		1
	vs. Lehigh, 1/9/1978 (13 points, 12 rebounds, 11 assists)	1
	Shelden Williams (Sr.), 2006 vs. Maryland, 1/11/2006 (19 points, 11 rebounds, 10 blocked shots)	ı
	RJ Barrett, 2019	1
	NO DUTTER, 2017	

vs. NC State, 2/16/19 (23 points, 11 rebounds, 10 assists)

32

31

OReb

29

27

26

26

REBOUNDS

Opponent, Date

vs. Wake Forest, 1/15/1966 5. vs. Virginia, 1/15/1966

OFFENSIVE REBOUNDS, COACH K ERA

vs. Georgia State, 11/15/2020 vs. Appalachian State, 12/29/1986

vs. Florida State, 1/25/2014

vs. UNC Greensboro, 12/30/1998

vs. Tennessee-Martin, 11/20/2004

vs. Xavier, 12/4/1993

Cameron Indoor Stadiu

	T POINTS	
Rk	Opponent, Date	P
1.	vs. Virginia, 2/11/1965	13
2. 3.	vs. Harvard, 11/25/1989 vs. Mercer, 12/21/1997	13
4.	vs. East Carolina, 11/26/1990	12
5.	vs. Evansville, 12/20/2017	12
6.	vs. Wake Forest, 2/12/1969	12
7.	vs. Navy, 2/1/1964	1
	vs. Penn State, 1/5/1965	1
	vs. Harvard, 12/21/1987	1
	vs. NC Central, 11/9/2007	1
FEW	EST POINTS	
Rk	Opponent, Date	P
1.	vs. North Carolina, 2/22/1940	â
	vs. Fort Bragg, 1/2/1945	- 1
3.	vs. Washington & Lee, 2/17/1940	2
	vs. Norfolk NAS, 1/5/1944 vs. Camp Lejuene, 12/30/1944	2
FEW Rk	EST POINTS, COACH K ERA Opponent, Date	P
1.	vs. Maryland, 1/9/1982	3
	vs. Georgia Tech, 2/3/1982	
3.	vs. NC State, 1/20/1982	
4.	vs. NC State, 2/19/1981	
5.	vs. Wake Forest, 1/10/1996	5
	vs. Indiana, 11/28/2006	5
MOS	T POINTS, FIRST HALF	
Rk	Opponent, Date	P
1.	vs. Harvard, 11/25/1989	7
2.	vs. St. Francis (Pa.), 12/5/2017	
3.	vs. Elon, 12/28/2015	7
4.	vs. Army, 11/25/2000	(
5.	vs. Harvard, 12/21/1987 vs. Virginia, 2/5/2000	6
1. 2.	Opponent, Date vs. Virginia, 2/11/1965 vs. Portland, 11/25/2001	P
	vs. NC Central, 11/9/2007	6
4.	vs. Colgate, 11/19/2010	6
5.	vs. Fairfield, 11/15/2014	6
	EST POINTS, FIRST HALF	
Rk	Opponent, Date	P
_1.	vs. North Carolina, 2/24/1979	
2.	vs. North Carolina, 2/22/1940	
3.	vs. Norfolk NAS, 1/16/1945	
4.	3x, last vs. Fort Bragg, 1/2/1945	
	EST POINTS, SECOND HALF	
Rk 1	Opponent, Date	P
1 2.	vs. Wake Forest, 2/5/1946 vs. Maryland, 1/9/1982	
3.	vs. Camp Lejuene, 12/30/1944	
4.	3x, last vs. Norfolk NTS, 1/23/45	
FFW	EST POINTS, FIRST HALF, COACH	K FR4
Rk	Opponent, Date	P
1.	vs. Virginia, 1/30/1982	
	vs. Miami, 2/7/2009	
3.	vs. North Carolina, 3/3/1996 (1)	
4.	vs. Maryland, 2/7/1981 (1)	2
	vs. Holy Cross, 12/6/2006 vs. NC State, 1/20/2009	2
	vs. Virginia, 1/27/2018	2
FFW	EST POINTS, SECOND HALF,	
	CH K ERA	
Rk	Opponent, Date	P
	vs. Maryland, 1/9/1982	
1.		
2.	vs. Georgia Tech, 2/25/1984	2
	vs. Georgia Tech, 2/25/1984 vs. Georgia Tech, 2/3/1982 vs. Indiana, 11/28/2006	2

	T FIELD GOALS	
Rk	Opponent, Date	FG
1. 2.	vs. Harvard, 12/21/1987 vs. Harvard, 11/25/1989	51
۷.	vs. Mercer, 12/21/1997	50 50
4.	vs. The Citadel, 1/3/1990	48
4.	vs. St. Francis (Pa.), 12/5/2017	48
	10. 00. 110.10.0 (1 0.)/ 12/0/2011	
	EST FIELD GOALS	
Rk	Opponent, Date	FG
1.	vs. Fort Bragg, 1/2/1945	9
2. 3.	vs. Washington & Lee, 2/17/1940 vs. Norfolk NAS, 1/5/1944) 10 11
J.	vs. North Carolina, 2/25/1949	11
5.	8x, last vs. Norfolk NTS, 1/15/19	
EEW	ECT EIEI D'COALC COACH K	EDA
rew Rk	EST FIELD GOALS, COACH K Opponent, Date	EKA FG
1.	vs. Indiana, 11/28/2006	14
2.	vs. Maryland, 2/9/1982	15
	vs. Evansville, 12/20/2017	15
4.	vs. Detroit, 11/22/2003	16
5.	vs. Princeton, 1/5/2005	17
	vs. Georgetown, 12/2/2006	17
	vs. Syracuse, 2/24/2018	17
MOS	T FIELD GOAL ATTEMPTS	
Rk	Opponent, Date	FGA
1.	vs. South Carolina, 12/12/1964	97
2.	vs. Virginia, 2/9/1956	93
_	vs. Virginia, 2/11/1965	93
<u>4.</u> 5.	vs. Penn State, 1/5/1965 3x, last vs. vs. Clemson, 1/9/196	92 8 91
J.	3A, 1031 V3. V3. CIEIII30II, 1/3/170	0 71
MOS	T FG ATTEMPTS, COACH K EI	RA
Rk	Opponent, Date	FGA
1.	vs. Harvard, 12/21/1987	89
2.		07
۷.	vs. Miami, 2/19/1986	85
	vs. Davidson, 12/5/2000	85 85
4.	vs. Davidson, 12/5/2000 vs. Mercer, 12/21/1997	85
4.	vs. Davidson, 12/5/2000 vs. Mercer, 12/21/1997 vs. Portland, 11/25/2001	85 85 84 84
4. HIGH	vs. Davidson, 12/5/2000 vs. Mercer, 12/21/1997 vs. Portland, 11/25/2001 HEST FIELD GOAL PERCENTA	85 85 84 84
4. HIGH Rk	vs. Davidson, 12/5/2000 vs. Mercer, 12/21/1997 vs. Portland, 11/25/2001 HEST FIELD GOAL PERCENTA Opponent, Date	85 85 84 84 GE
4. HIGI Rk 1.	vs. Davidson, 12/5/2000 vs. Mercer, 12/21/1997 vs. Portland, 11/25/2001 HEST FIELD GOAL PERCENTA Opponent, Date vs. Johns Hopkins, 11/26/77	85 85 84 84 GE <i>Pct</i> <i>[41-of-55]</i> .746
4. HIGH Rk 1. 2.	vs. Davidson, 12/5/2000 vs. Mercer, 12/21/1997 vs. Portland, 11/25/2001 HEST FIELD GOAL PERCENTA Opponent, Date vs. Johns Hopkins, 11/26/77 vs. North Carolina, 2/24/79	85 84 84 GE <i>(41-of-55)</i> .746 <i>[17-of-23]</i> .739
4. HIGI Rk 1.	vs. Davidson, 12/5/2000 vs. Mercer, 12/21/1997 vs. Portland, 11/25/2001 HEST FIELD GOAL PERCENTA Opponent, Date vs. Johns Hopkins, 11/26/77 vs. North Carolina, 2/24/79 vs. Virginia, 2/20/71	85 84 84 GE <i>Pct</i> <i>[41-of-55] .746</i> <i>[17-of-23] .739</i> <i>[42-of-59] .712</i>
4. HIGH Rk 1. 2. 3.	vs. Davidson, 12/5/2000 vs. Mercer, 12/21/1997 vs. Portland, 11/25/2001 HEST FIELD GOAL PERCENTA Opponent, Date vs. Johns Hopkins, 11/26/77 vs. North Carolina, 2/24/79	85 84 84 GE <i>(41-of-55)</i> .746 <i>[17-of-23]</i> .739
4. HIGH Rk 1. 2. 3. 4. 5.	vs. Davidson, 12/5/2000 vs. Mercer, 12/21/1997 vs. Portland, 11/25/2001 HEST FIELD GOAL PERCENTA Opponent, Date vs. Johns Hopkins, 11/26/77 vs. North Carolina, 2/24/79 vs. Virginia, 2/20/71 vs. Davidson, 11/8/13 vs. Canisius, 12/1/92	85 84 84 84 GE Pct [17-6-23] .739 [42-6-59] .712 [38-6-5-4] .704 [41-6-59] .695
4. HIGH Rk 1. 2. 3. 4. 5.	vs. Davidson, 12/5/2000 vs. Mercer, 12/21/1997 vs. Portland, 11/25/2001 HEST FIELD GOAL PERCENTA Opponent, Date vs. Johns Hopkins, 11/26/77 vs. North Carolina, 2/24/79 vs. Virginia, 2/20/71 vs. Davidson, 11/8/13 vs. Canisius, 12/1/92 EST FIELD GOAL PERCENTAC Opponent, Date	85 84 84 84 GE Pct [17-6-23] .739 [42-6-59] .712 [38-6-5-4] .704 [41-6-59] .695
4. HIGH Rk 1. 2. 3. 4. 5. LOW Rk 1.	vs. Davidson, 12/5/2000 vs. Mercer, 12/21/1997 vs. Portland, 11/25/2001 HEST FIELD GOAL PERCENTA Opponent, Date vs. Johns Hopkins, 11/26/77 vs. North Carolina, 2/24/79 vs. Virginia, 2/20/71 vs. Davidson, 11/8/13 vs. Canisius, 12/1/92 EST FIELD GOAL PERCENTA(Opponent, Date vs. Navy, 2/4/1950	85 84 84 84 GE Pct [41-0f-55] .746 [17-0f-23] .739 [42-0f-59] .712 [33-0f-54] .704 [41-0f-59] .695 GE Pct [18-0f-66] .273
4. HIGH Rk 1. 2. 3. 4. 5. LOW Rk 1. 2.	vs. Davidson, 12/5/2000 vs. Mercer, 12/21/1997 vs. Portland, 11/25/2001 HEST FIELD GOAL PERCENTA Opponent, Date vs. Johns Hopkins, 11/26/77 vs. North Carolina, 2/24/79 vs. Virginia, 2/20/71 vs. Davidson, 11/8/13 vs. Canisius, 12/1/92 EST FIELD GOAL PERCENTAO Opponent, Date vs. Navy, 2/4/1950 vs. Virginia Tech, 2/21/2010	85 84 84 84 GE Pct [41-of-55] .746 [17-of-23] .739 [42-of-59] .712 [38-of-54] .704 [41-of-59] .695 GE Pct [18-of-66] .273 [18-of-62] .290
4. HIGH Rk 1. 2. 3. 4. 5. LOW Rk 1. 2. 3.	vs. Davidson, 12/5/2000 vs. Mercer, 12/21/1997 vs. Portland, 11/25/2001 HEST FIELD GOAL PERCENTA Opponent, Date vs. Johns Hopkins, 11/26/77 vs. North Carolina, 2/24/79 vs. Virginia, 2/20/71 vs. Davidson, 11/8/13 vs. Canisius, 12/1/92 EST FIELD GOAL PERCENTAC Opponent, Date vs. Navy, 2/4/1950 vs. Virginia Tech, 2/21/2010 vs. Evansville, 12/20/2017	85 84 84 84 GE Pct [41-of-55] .746 [17-of-23] .739 [42-of-59] .712 [38-of-54] .704 [41-of-59] .695 GE Pct [18-of-66] .273 [18-of-62] .290 [15-of-50] .300
4. HIGH Rk 1. 2. 3. 4. 5. LOW Rk 1. 2. 3. 4.	vs. Davidson, 12/5/2000 vs. Mercer, 12/21/1997 vs. Portland, 11/25/2001 HEST FIELD GOAL PERCENTA Opponent, Date vs. Johns Hopkins, 11/26/77 vs. North Carolina, 2/24/79 vs. Virginia, 2/20/71 vs. Davidson, 11/8/13 vs. Canisius, 12/1/92 EST FIELD GOAL PERCENTAC Opponent, Date vs. Navy, 2/4/1950 vs. Virginia Tech, 2/21/2010 vs. Evansville, 12/20/2017 vs. NC State, 2/21/1973	85 84 84 84 GE Pct [I7-of-23], 739 [42-of-59], 712 [38-of-54], 704 [41-of-59], 695 GE Pct [18-of-66], 273 [18-of-66], 303 [20-of-66], 303
4. HIGH Rk 1. 2. 3. 4. 5. LOW Rk 1. 2. 3.	vs. Davidson, 12/5/2000 vs. Mercer, 12/21/1997 vs. Portland, 11/25/2001 HEST FIELD GOAL PERCENTA Opponent, Date vs. Johns Hopkins, 11/26/77 vs. North Carolina, 2/24/79 vs. Virginia, 2/20/71 vs. Davidson, 11/8/13 vs. Canisius, 12/1/92 EST FIELD GOAL PERCENTAC Opponent, Date vs. Navy, 2/4/1950 vs. Virginia Tech, 2/21/2010 vs. Evansville, 12/20/2017	85 84 84 84 GE Pct [41-of-55] .746 [17-of-23] .739 [42-of-59] .712 [38-of-54] .704 [41-of-59] .695 GE Pct [18-of-66] .273 [18-of-62] .290 [15-of-50] .300
4. HIGH Rk 1. 2. 3. 4. 5. LOW Rk 1. 2. 3. 4. 5.	vs. Davidson, 12/5/2000 vs. Mercer, 12/21/1997 vs. Portland, 11/25/2001 HEST FIELD GOAL PERCENTA Opponent, Date vs. Johns Hopkins, 11/26/77 vs. North Carolina, 2/24/79 vs. Virginia, 2/20/71 vs. Davidson, 11/8/13 vs. Canisius, 12/1/92 EST FIELD GOAL PERCENTAC Opponent, Date vs. Navy, 2/4/1950 vs. Virginia Tech, 2/21/2010 vs. Evansville, 12/20/2017 vs. NC State, 2/21/1973 vs. North Carolina, 2/4/1956 DINT FIELD GOALS	85 84 84 84 GE Pct [I7-of-23], 739 [42-of-59], 712 [38-of-54], 704 [41-of-59], 695 GE Pct [18-of-66], 273 [18-of-66], 303 [20-of-66], 303
4. HIGH Rk 1. 2. 3. 4. 5. LOW Rk 1. 2. 3. 4. 5.	vs. Davidson, 12/5/2000 vs. Mercer, 12/21/1997 vs. Portland, 11/25/2001 HEST FIELD GOAL PERCENTA Opponent, Date vs. Johns Hopkins, 11/26/77 vs. North Carolina, 2/24/79 vs. Virginia, 2/20/71 vs. Davidson, 11/8/13 vs. Canisius, 12/1/92 EST FIELD GOAL PERCENTA(Opponent, Date vs. Navy, 2/4/1950 vs. Virginia Tech, 2/21/2010 vs. Evansville, 12/20/2017 vs. NC State, 2/21/1973 vs. North Carolina, 2/4/1956 DINT FIELD GOALS Opponent, Date	85 84 84 84 GE Pct [I7-of-23], 739 [42-of-59], 712 [38-of-54], 704 [41-of-59], 695 GE Pct [18-of-66], 273 [18-of-66], 303 [20-of-66], 303
4. HIGH Rk 1. 2. 3. 4. 5. LOW Rk 1. 2. 3. 4. 5. 5.	vs. Davidson, 12/5/2000 vs. Mercer, 12/21/1997 vs. Portland, 11/25/2001 HEST FIELD GOAL PERCENTA Opponent, Date vs. Johns Hopkins, 11/26/77 vs. North Carolina, 2/24/79 vs. Virginia, 2/20/71 vs. Davidson, 11/8/13 vs. Canisius, 12/1/92 EST FIELD GOAL PERCENTAC Opponent, Date vs. Navy, 2/4/1950 vs. Virginia Tech, 2/21/2010 vs. Evansville, 12/20/2017 vs. NC State, 2/21/1973 vs. North Carolina, 2/4/1956 DINT FIELD GOALS Opponent, Date vs. NC A&T, 12/30/2000	85 85 84 84 84 GE Pct [41-of-55] .746 [17-of-23] .739 [38-of-54] .704 [41-of-59] .695 GE Pct [18-of-66] .273 [18-of-62] .290 [15-of-50] .300 [20-of-66] .303 [20-of-66] .304
4. HIGH Rk 1. 2. 3. 4. 5. LOW Rk 1. 2. 3. 4. 5. S-PC Rk 1.	vs. Davidson, 12/5/2000 vs. Mercer, 12/21/1997 vs. Portland, 11/25/2001 HEST FIELD GOAL PERCENTA Opponent, Date vs. Johns Hopkins, 11/26/77 vs. North Carolina, 2/24/79 vs. Virginia, 2/20/71 vs. Davidson, 11/8/13 vs. Canisius, 12/1/92 EST FIELD GOAL PERCENTAC Opponent, Date vs. Navy, 2/4/1950 vs. Virginia Tech, 2/21/2010 vs. Evansville, 12/20/2017 vs. NC State, 2/21/1973 vs. North Carolina, 2/4/1956 DINT FIELD GOALS Opponent, Date vs. NC AST, 12/30/2000 vs. Radford, 11/21/2009	85 84 84 84 GE Pct [I7-0f-23] .739 [42-0f-59] .712 [38-0f-54] .704 [41-0f-59] .695 GE Pct [18-0f-66] .273 [18-0f-66] .303 [20-0f-66] .304
4. HIGH Rk 1. 2. 3. 4. 5. LOW Rk 1. 2. 3. 4. 5. 5. S-PC Rk	vs. Davidson, 12/5/2000 vs. Mercer, 12/21/1997 vs. Portland, 11/25/2001 HEST FIELD GOAL PERCENTA Opponent, Date vs. Johns Hopkins, 11/26/77 vs. North Carolina, 2/24/79 vs. Virginia, 2/20/71 vs. Davidson, 11/8/13 vs. Canisius, 12/1/92 EST FIELD GOAL PERCENTAC Opponent, Date vs. Navy, 2/4/1950 vs. Virginia Tech, 2/21/2010 vs. Evansville, 12/20/2017 vs. NC State, 2/21/1973 vs. North Carolina, 2/4/1956 DINT FIELD GOALS Opponent, Date vs. NC A&T, 12/30/2000 vs. Radford, 11/21/2009 vs. Florida, 12/9/1998	85 84 84 84 6E Pct [I7-of-23] .739 [42-of-59] .712 [38-of-54] .704 [41-of-59] .695 6E Pct [18-of-62] .290 [15-of-66] .303 [20-of-66] .304
4. HIGH Rk 1. 2. 3. 4. 5. LOW Rk 1. 2. 3. 4. 5. S-PC Rk 1.	vs. Davidson, 12/5/2000 vs. Mercer, 12/21/1997 vs. Portland, 11/25/2001 HEST FIELD GOAL PERCENTA Opponent, Date vs. Johns Hopkins, 11/26/77 vs. North Carolina, 2/24/79 vs. Virginia, 2/20/71 vs. Davidson, 11/8/13 vs. Canisius, 12/1/92 EST FIELD GOAL PERCENTAC Opponent, Date vs. Navy, 2/4/1950 vs. Virginia Tech, 2/21/2010 vs. Evansville, 12/20/2017 vs. NC State, 2/21/1973 vs. North Carolina, 2/4/1956 DINT FIELD GOALS Opponent, Date vs. NC A&T, 12/30/2000 vs. Radford, 11/21/2009 vs. Florida, 12/9/1998 vs. NC Central, 11/9/2007	85 84 84 84 GE Pct [17-0f-23] .739 [42-0f-59] .712 [38-0f-54] .704 [41-0f-59] .695 GE Pct [18-0f-66] .273 [18-0f-66] .303 [20-0f-66] .304 3FG 18 18
4. HIGH Rk 1. 2. 3. 4. 5. LOW Rk 1. 2. 3. 4. 5. S-PC Rk 1.	vs. Davidson, 12/5/2000 vs. Mercer, 12/21/1997 vs. Portland, 11/25/2001 HEST FIELD GOAL PERCENTA Opponent, Date vs. Johns Hopkins, 11/26/77 vs. North Carolina, 2/24/79 vs. Virginia, 2/20/71 vs. Davidson, 11/8/13 vs. Canisius, 12/1/92 EST FIELD GOAL PERCENTA(Opponent, Date vs. Navy, 2/4/1950 vs. Virginia Tech, 2/21/2010 vs. Evansville, 12/20/2017 vs. NC State, 2/21/1973 vs. North Carolina, 2/4/1956 DINT FIELD GOALS Opponent, Date vs. Navy, 2/4/1956 DINT FIELD GOALS Opponent, Date vs. NC AST, 12/30/2000 vs. Radford, 11/21/2009 vs. Florida, 12/9/1998 vs. NC Central, 11/9/2007 vs. Presbyterian, 11/14/2014	85 84 84 84 6E Pct [41-of-55] .746 [17-of-59] .712 [38-of-54] .704 [41-of-59] .695 6E Pct [18-of-66] .273 [18-of-66] .303 [20-of-66] .303 [20-of-66] .304
4. HIGH Rk 1. 2. 3. 4. 5. LOW Rk 1. 2. 3. 4. 5. S-PC Rk 1.	vs. Davidson, 12/5/2000 vs. Mercer, 12/21/1997 vs. Portland, 11/25/2001 HEST FIELD GOAL PERCENTA Opponent, Date vs. Johns Hopkins, 11/26/77 vs. North Carolina, 2/24/79 vs. Virginia, 2/20/71 vs. Davidson, 11/8/13 vs. Canisius, 12/1/92 EST FIELD GOAL PERCENTAC Opponent, Date vs. Navy, 2/4/1950 vs. Virginia Tech, 2/21/2010 vs. Evansville, 12/20/2017 vs. NC State, 2/21/1973 vs. North Carolina, 2/4/1956 DINT FIELD GOALS Opponent, Date vs. NC A&T, 12/30/2000 vs. Radford, 11/21/2009 vs. Florida, 12/9/1998 vs. NC Central, 11/9/2007	85 84 84 84 GE Pct [17-0f-23] .739 [42-0f-59] .712 [38-0f-54] .704 [41-0f-59] .695 GE Pct [18-0f-66] .273 [18-0f-66] .303 [20-0f-66] .304 3FG 18 18
4. HIGH Rk 1. 2. 3. 4. 5. LOW Rk 1. 2. 3. 4. 5. 3. 4. 5.	vs. Davidson, 12/5/2000 vs. Mercer, 12/21/1997 vs. Portland, 11/25/2001 HEST FIELD GOAL PERCENTA Opponent, Date vs. Johns Hopkins, 11/26/77 vs. North Carolina, 2/24/79 vs. Virginia, 2/20/71 vs. Davidson, 11/8/13 vs. Canisius, 12/1/92 EST FIELD GOAL PERCENTAC Opponent, Date vs. Navy, 2/4/1950 vs. Virginia Tech, 2/21/2010 vs. Evansville, 12/20/2017 vs. NC State, 2/21/1973 vs. North Carolina, 2/4/1956 DINT FIELD GOALS Opponent, Date vs. NC AST, 12/30/2000 vs. Radford, 11/21/2009 vs. Florida, 12/9/1998 vs. NC Central, 11/9/2007 vs. Presbyterian, 11/14/2014 vs. Georgia Tech, 1/4/2017 vs. Evansville, 12/20/2017	85 85 84 84 84 GE Pct [41-of-55] .746 [17-of-33] .739 [42-of-59] .712 [38-of-54] .704 [41-of-59] .695 GE Pct [18-of-66] .273 [18-of-62] .290 [15-of-50] .300 [20-of-66] .304 3FG 18 18 16 16 16 16
4. HIGH Rk 1. 2. 3. 4. 5. LOW Rk 1. 2. 3. 4. 5. 3. 4. 5. 3. 4. 5. 3. 4. 5.	vs. Davidson, 12/5/2000 vs. Mercer, 12/21/1997 vs. Portland, 11/25/2001 HEST FIELD GOAL PERCENTA Opponent, Date vs. Johns Hopkins, 11/26/77 vs. North Carolina, 2/24/79 vs. Virginia, 2/20/71 vs. Davidson, 11/8/13 vs. Canisius, 12/1/92 EST FIELD GOAL PERCENTAC Opponent, Date vs. Navy, 2/4/1950 vs. Virginia Tech, 2/21/2010 vs. Evansville, 12/20/2017 vs. NC State, 2/21/1973 vs. North Carolina, 2/4/1956 DINT FIELD GOALS Opponent, Date vs. NC AET, 12/30/2000 vs. Radford, 11/21/2009 vs. Florida, 12/9/1998 vs. NC Central, 11/9/2007 vs. Presbyterian, 11/14/2014 vs. Georgia Tech, 1/4/2017 vs. Evansville, 12/20/2017	85 84 84 84 6E Pct [I7-0f-23] .739 [42-0f-59] .712 [38-0f-54] .704 [41-0f-59] .695 6E Pct [18-0f-66] .273 [18-0f-66] .303 [20-0f-66] .304
4. HIGH Rk 1. 2. 3. 4. 5. LOW Rk 1. 2. 3. 4. 5. 3. 4. 5. 3. 4. 5. 3P(Rk 1. 3.	vs. Davidson, 12/5/2000 vs. Mercer, 12/21/1997 vs. Portland, 11/25/2001 HEST FIELD GOAL PERCENTA Opponent, Date vs. Johns Hopkins, 11/26/77 vs. North Carolina, 2/24/79 vs. Virginia, 2/20/71 vs. Davidson, 11/8/13 vs. Canisius, 12/1/92 EST FIELD GOAL PERCENTAC Opponent, Date vs. Navy, 2/4/1950 vs. Virginia Tech, 2/21/2010 vs. Evansville, 12/20/2017 vs. NC State, 2/21/1973 vs. North Carolina, 2/4/1956 DINT FIELD GOALS Opponent, Date vs. NC A&T, 12/30/2000 vs. Radford, 11/21/2009 vs. Florida, 12/9/1998 vs. NC Central, 11/9/2007 vs. Presbyterian, 11/14/2014 vs. Georgia Tech, 1/4/2017 vs. Evansville, 12/20/2017	85 84 84 84 6E Pct [I7-of-23] .739 [42-of-59] .712 [38-of-54] .704 [41-of-59] .695 6E Pct [18-of-66] .273 [18-of-66] .303 [20-of-66] .304 3FG 18 18 16 16
4. HIGH Rk 1. 2. 3. 4. 5. LOW Rk 1. 2. 3. 4. 5. 3. 4. 5. 3. 4. 5.	vs. Davidson, 12/5/2000 vs. Mercer, 12/21/1997 vs. Portland, 11/25/2001 HEST FIELD GOAL PERCENTA Opponent, Date vs. Johns Hopkins, 11/26/77 vs. North Carolina, 2/24/79 vs. Virginia, 2/20/71 vs. Davidson, 11/8/13 vs. Canisius, 12/1/92 EST FIELD GOAL PERCENTAC Opponent, Date vs. Navy, 2/4/1950 vs. Virginia Tech, 2/21/2010 vs. Evansville, 12/20/2017 vs. NC State, 2/21/1973 vs. North Carolina, 2/4/1956 DINT FIELD GOALS Opponent, Date vs. NC A&T, 12/30/2000 vs. Radford, 11/21/2009 vs. Florida, 12/9/1998 vs. NC Central, 11/9/2007 vs. Presbyterian, 11/14/2017 vs. Evansville, 12/20/2017 DINT FIELD GOAL ATTEMPTS Opponent, Date vs. Syracuse, 1/14/2019	85 85 84 84 84 GE GE [41-of-55] .746 [17-of-23] .739 [42-of-59] .695 GE Pct [18-of-66] .273 [18-of-66] .303 [20-of-66] .304 3FG 16 16 16 16 16 3FG 43
4. HIGH Rk 1. 2. 3. 4. 5. LOW Rk 1. 2. 3. 4. 5. 3. 4. 5. 3. 4. 5. 3P(Rk 1. 3.	vs. Davidson, 12/5/2000 vs. Mercer, 12/21/1997 vs. Portland, 11/25/2001 HEST FIELD GOAL PERCENTA Opponent, Date vs. Johns Hopkins, 11/26/77 vs. North Carolina, 2/24/79 vs. Virginia, 2/20/71 vs. Davidson, 11/8/13 vs. Canisius, 12/1/92 EST FIELD GOAL PERCENTA(Opponent, Date vs. Navy, 2/4/1950 vs. Virginia Tech, 2/21/2010 vs. Evansville, 12/20/2017 vs. NC State, 2/21/1973 vs. North Carolina, 2/4/1956 DINT FIELD GOALS Opponent, Date vs. NC A&T, 12/30/2000 vs. Radford, 11/21/2009 vs. Florida, 12/9/1998 vs. NC Central, 11/9/2007 vs. Presbyterian, 11/14/2014 vs. Georgia Tech, 1/4/2017 vs. Evansville, 12/20/2017 DINT FIELD GOAL ATTEMPTS Opponent, Date vs. Syracuse, 1/14/2019 vs. Miami, 2/7/2009	85 85 84 84 84 GE Pct [41-of-55] .746 [17-of-33] .739 [42-of-59] .712 [38-of-54] .704 [41-of-59] .695 GE Pct [18-of-66] .273 [18-of-62] .290 [15-of-50] .300 [20-of-66] .304 3FG 18 18 16 16 16 16 16 16 3FGA 33 39
4. HIGH Rk 1. 2. 3. 4. 5. LOW Rk 1. 2. 3. 4. 5. 3. 4. 5. 3. 4. 5.	vs. Davidson, 12/5/2000 vs. Mercer, 12/21/1997 vs. Portland, 11/25/2001 HEST FIELD GOAL PERCENTA Opponent, Date vs. Johns Hopkins, 11/26/77 vs. North Carolina, 2/24/79 vs. Virginia, 2/20/71 vs. Davidson, 11/8/13 vs. Canisius, 12/1/92 EST FIELD GOAL PERCENTAC Opponent, Date vs. Navy, 2/4/1950 vs. Virginia Tech, 2/21/2010 vs. Evansville, 12/20/2017 vs. NC State, 2/21/1973 vs. North Carolina, 2/4/1956 DINT FIELD GOALS Opponent, Date vs. NC A&T, 12/30/2000 vs. Radford, 11/21/2009 vs. Florida, 12/9/1998 vs. NC Central, 11/9/2007 vs. Presbyterian, 11/14/2017 vs. Evansville, 12/20/2017 DINT FIELD GOAL ATTEMPTS Opponent, Date vs. Syracuse, 1/14/2019	85 85 84 84 84 GE GE [41-of-55] .746 [17-of-23] .739 [42-of-59] .695 GE Pct [18-of-66] .273 [18-of-66] .303 [20-of-66] .304 3FG 16 16 16 16 16 3FG 43

	DINT FIELD GOAL PERCENTAG			ENSIVE REBOUNDS	
Rk	Opponent, Date	Pct	Rk	Opponent, Date	DReb
1.		[10-of-11] .909	1.		40
2.	vs. Vanderbilt, 12/6/1986	[7-of-10] .700		vs. Marist, 11/11/2016	40
	vs. Kansas, 2/18/1989	[7-of-10] .700	3.		39
4.		[16-of-23] .696		vs. Virginia, 2/12/66	39
Mınım	um 10 3-point field goal attempts			vs. Wake Forest, 2/24/68	39
EDE	T TUDOWS MADE			vs. North Carolina, 3/2/68	39
	E THROWS MADE			vs. South Carolina State, 11/21/98	39
Rk	Opponent, Date	FT	DEEL	ENCIVE DEBOLINDS COACLLY ED	,
1.	vs. Penn, 12/22/1980	42	Rk	ENSIVE REBOUNDS, COACH K ERA	
3.	vs. Fairfield, 11/14/1998 vs. Davidson, 12/16/1952	42	1.	Opponent, Date vs. Marist, 11/11/2016	DReb 40
J.	vs. New Hampshire, 12/29/1982	40	2.	vs. South Carolina State, 11/21/1998	
5.	vs. Clemson, 1/31/1990	38	4.		38
٥.	vs. olemson, 1/01/1770		5.	vs. Army West Point, 11/20/1999	37
FRF	E THROWS ATTEMPTED		0.	vs. Delaware, 12/1/2012	37
Rk	Opponent, Date	FTA			
1.	vs. Davidson, 12/16/1952	61	ASSI	ISTS	
2.	vs. Fairfield, 11/14/1998	54	Rk	Opponent, Date	Ast
3.	vs. NYU, 2/5/1953	52	1.	vs. St. Francis (Pa.), 12/5/2017	34
4.	vs. New Hampshire, 12/29/1982	51	2.	vs. Miami, 2/19/1986	33
5.	vs. Penn, 12/22/1980	50	3.	vs. Evansville, 12/20/2017	32
			4.	vs. Harvard, 11/25/1989	30
HIGH	HEST FREE THROW PERCENTA	\GE		vs. South Carolina State, 11/21/1998	30
Rk	Opponent, Date	Pct		vs. Presbyterian, 11/14/2014	30
1.		24-of-24] 1.000			
2.	vs. North Carolina, 2/6/2010	[22-of-23] .956	STE	ALS	
3.	vs. North Carolina, 2/9/2005	[21-of-22] .955	Rk	Opponent, Date	Stl
4.	vs. Virginia Tech, 1/4/2009	[19-of-20] .950	1		22
5.	vs. Wake Forest, 2/14/2006	[17-of-18] .944	2.	vs. Davidson, 1/27/1976	21
				vs. Davidson, 12/5/2000	21
LOW	EST FREE THROW PERCENTA	GE	4.	4x, last vs. Stetson, 12/1/2018	19
Rk	Opponent, Date	Pct			
1.	vs. Carolina Pre Flight, 12/17/1942	[3-of-14] .214		CKED SHOTS	
2.	vs. North Carolina, 2/22/1940	[3-of-13] .231	Rk	Opponent, Date	Blk
3.	vs. Tennessee, 1/5/1942	[3-of-11] .273	1.	vs. Illinois-Chicago, 12/14/2004	18
	vs. Wake Forest, 4/15/1943	[3-of-11] .273	2.	vs. Virginia, 1/10/1999	17
	vs. Elon, 11/20/2017	[3-of-11] .273	3.	vs. Portland, 12/14/2003	14
	FCT FDFF TUDOW DFDOFNTAO	-		vs. Virginia, 1/16/2005 vs. Maryland, 1/11/2006	14 14
	EST FREE THROW PERCENTAGI	L,		vs. Princeton, 12/18/2018	14
	CH K ERA			vs. Stephen F. Austin, 11/26/2019	14
Rk	Opponent, Date	Pct		vs. stephen r. Austin, n/Lo/Lor	
1.	vs. Elon, 11/20/2017	[3-of-11] .273	IAR	GEST MARGIN OF VICTORY	
2. 3.	vs. Georgia Tech, 2/21/1981 vs. Long Beach State, 12/29/200	[7-of-19] .368	Rk	Opponent, Date	Pts
4.	vs. Louisville, 1/12/1983	[2-of-5] .400	1.	vs. Harvard, 11/25/1989	[130-54] 76
4.	vs. Coppin State, 11/28/2020	[4-of-10] .400	2.	vs. Presbyterian, 11/14/2014	[113-44] 69
	10. SUPPIN State, II/LU/LULU	LI OI IOJ .TOO	3.	vs. NC Central, 11/9/2007	[121-56] 65
RFR	OUNDS		4.	vs. South Carolina State, 11/21/1998	
Rk	Opponent, Date	Reb		vs. Evansville, 12/20/2017	[104-40] 64
1.	vs. Virginia, 2/9/1956	76		vs. Stetson, 12/1/2018	[113-49] 64
1.	vs. Wake Forest, 2/14/1968	76			
3.	vs. Penn State, 1/3/1966	72	LAR	GEST MARGIN OF DEFEAT	
4.	vs. Virginia, 12/16/1966	70	Rk	Opponent, Date	Pts
5.	vs. Virginia, 2/16/1960	69	1.	vs. Norfolk NAS, 1/5/1944	[61-28] 33
	<u> </u>		2.	vs. North Carolina, 2/27/1960	[75-50] 25
REB	OUNDS, COACH K ERA		3.	vs. North Carolina, 2/25/1949	[64-40] 24
Rk	Opponent, Date	Reb		vs. NC State, 2/21/1973	[74-50] 24
1.	vs. St. Francis (Pa.), 12/5/2017	61		vs. Maryland, 2/8/1975	[104-80] 24
2.	vs. Xavier, 12/4/1993	59		vs. North Carolina, 3/5/1983	[105-81] 24
3.	vs. Georgia Southern, 11/11/2008	58			
	vs. Georgia State, 11/15/2020	58			
5.	vs. South Carolina State, 11/21/19				
	vs. Tennessee-Martin, 11/20/200	4 57			
_					
	ENSIVE REBOUNDS				
Rk	Opponent, Date	0Reb			
1.	vs. Wake Forest, 2/14/1968	37			
2.	vs. Virginia, 12/16/1966	34			
3.	vs. Penn State, 1/3/1966	32			

OPPONENT TEAM RECORDS, GAME

Cameron Indoor Stadium Records

	OPPONENT INDIVIDUAL RECORDS	, GAME
2011	NTS	
Rk		Pts
1.	Grady Wallace, South Carolina, 2/23/1957	43
2.	Len Bias, Maryland, 1/25/1986	41
3.	Frank Selvy, Furman, 12/2/1953	40
	Lennie Rosenbluth, North Carolina, 3/1/1957	40
	Joe Smith, Maryland, 3/1/1995	40
6.	Bob Weiss, Penn State, 1/5/1965	38
7.	John Roche, South Carolina, 2/8/1969	37
	Chris Paul, Wake Forest, 2/20/2005	37
	Al Thornton, Florida State, 2/4/2006	37
10.	Terry Holland, Davidson, 12/1/1962	36
10.	Ralph Sampson, Virginia, 12/8/1982	36
	Dennis Scott, Georgia Tech, 1/28/1990	36
IEL	D GOALS	
Rk	Name, Opponent, Date	FG
1.	Ralph Sampson, Virginia, 12/8/1982	18
2.	Bob Weiss, Penn State, 1/5/1965	17
	Al Thornton, Florida State, 2/4/2006	17
4.	7x, last Joe Smith, Maryland, 3/1/1995	15
TEL	D GOAL ATTEMPTS	
Rk	Name, Opponent, Date	FGA
1.	Grady Wallace, South Carolina, 2/23/1957	32
	Al Thornton, Florida State, 2/4/2006	32
3.	Bob Weiss, Penn State, 1/5/1965	3
4.	Bud Olsen, Louisville, 12/8/1961	30
	Bob Leonard, Wake Forest, 1/16/1965	30
	Will Hetzel, Maryland, 1/11/1969	30
	Gus Gerard, Virginia, 2/13/1974	30
IEL	D GOAL PERCENTAGE	
Rk	Name, Opponent, Date	Pct
1.	Devin Gray, Clemson, 1/27/1992	[10-of-11] .909
	Rasheed Wallace, North Carolina, 2/2/1995	[10-of-11] .909
3.	Reggie Johnson, Miami, 1/2/2011	[9-of-10] .900
	Jerome Hill, Gardner-Webb, 12/16/2013	[9-of-10] .900
5.	Rodney Rogers, Wake Forest, 2/13/1993	[14-of-16] .875
Rk	DINT FIELD GOALS Name, Opponent, Date	3FG
1.		8
2.	Tyrone Perry, Delaware, 12/19/1995 6x, last Phil Cofer, Florida State, 12/30/2017	
3-P(DINT FIELD GOAL ATTEMPTS	
Rk	Name, Opponent, Date	3FGA
1.	Tony Stockman, Clemson, 1/7/2001	12
	Braian Angola, Florida State, 12/30/2017	12
	Cameron Johnson, North Carolina, 3/3/2018	12
4.	Chris Spatola, Army, 11/20/1999	1
	Kevin Foster, Santa Clara, 12/29/2012	1
	Hunter Ware, Bryant, 11/14/2015	1
-P(DINT FIELD GOAL PERCENTAGE	
Rk	Name, Opponent, Date	Pct
1.	Tyrone Perry, Delaware, 12/19/1995	[7-of-8] .875
2.	Marc Campbell, Clemson, 1/29/1983	[5-of-6] .833
	Jack McClinton, Miami, 2/7/2009	[5-of-6] .833
4.	13x, last Caleb Love, North Carolina, 2/6/2021	[4-of-5] .800
	num 4 made three-point field goals	
RE Rk	E THROWS MADE Name, Opponent, Date	FT
1.	Grady Wallace, South Carolina, 2/23/1957	2
2.	Dickie Hemric, Wake Forest, 2/19/1955	20
3.	John Roche, South Carolina, 2/8/1969	20
4.	Lennie Rosenbluth, North Carolina, 3/1/1957	16
5.	Jim O'Brien, Maryland, 2/6/1971 Carlos Yates, George Mason, 1/3/1983	15 15
RF	E THROWS ATTEMPTED	
Rk	Name, Opponent, Date	FGA
1.	Dickie Hemric, Wake Forest, 2/19/1955	26
2.	Grady Wallace, South Carolina, 2/23/1957	23
3.	Lennie Rosenbluth, N. Carolina, 3/1/1957	21
	John Roche, South Carolina, 2/8/1969	21
5.	Dickie Hemric, Wake Forest, 1/26/1952	20
		20

Rk	E THROWS MADE (NO MISSES) Name, Opponent, Date	FT
1	Carlos Yates, George Mason, 1/3/1983	15
2.	Len Bias, Maryland, 1/25/1986	13
3.	Jeff Jones, Virginia, 1/30/1982	12
	Jason Capel, North Carolina, 3/3/2002	12
5.	Shermann Nearman, North Carolina, 2/24/1950 Mike Arizin, William & Mary, 12/2/1972	10 10
	Phil Cox, Vanderbilt, 11/28/1981	10
	Dejuan Clayton, Coppin State, 11/28/2020	10
DED	OUNDS	
RED Rk	Name, Opponent, Date	Reb
1.	Brice Johnson, North Carolina, 3/5/2016	2
2.	Tyler Roberson, Syracuse, 1/18/2016	20
3.	Grady Wallace, South Carolina, 2/23/1957	18
	David Duarte, Cincinnati, 12/29/1979	18
	Joe Smith, Maryland, 3/1/1995	18
	Sean May, North Carolina, 2/9/2005	18
	ENSIVE REBOUNDS	
Rk	Name, Opponent, Date	0Reb
1.	Tyler Roberson, Syracuse, 1/18/2016	12
_	Brice Johnson, North Carolina, 3/5/2016	12
3.	Joe Smith, Maryland, 3/1/1995	10
4.	Dan Callahan, Northeastern, 11/26/1994 Stephen Marshall, Davidson, 11/20/1997	9
	Garrison Brooks, North Carolina, 3/7/2020	9
DEE	FNCIVE DEDOUNDS	
DET Rk	ENSIVE REBOUNDS Name, Opponent, Date	DDob
1.	Joseph Forte, North Carolina, 2/1/2001	DReb 15
2.	Larry Miller, North Carolina, 3/2/1968	13
	Derrick Hicks, Wake Forest, 2/13/1993	13
	Sean May, North Carolina, 2/9/2005	13
5.	J.R. Reid, North Carolina, 1/10/1987	12
	Randy Holcomb, San Diego State, 12/29/2001	12
	Cameron Moore, UAB, 1/5/2011	12
	Ayo Dosunmu, Illinois, 12/8/2020	12
	Moses Wright, Georgia Tech, 1/26/2021	12
	ISTS	
Rk	Name, Opponent, Date	Ast
_1.	Craig Neal, Georgia Tech, 2/3/1988	14
2.	Ed Cota, North Carolina, 3/4/2000	13
3.	Mike Eppley, Clemson, 2/24/1982	12
	Sidney Lowe, NC State, 2/23/1983 Tyrone Bogues, Wake Forest, 1/16/1986	12 12
	Kenny Anderson, Georgia Tech, 1/28/1990	12
	Rob Garner, Delaware, 12/19/1995	12
	Greivis Vasquez, Maryland, 2/28/2007	12
BLO	CKED SHOTS	
Rk	Name, Opponent, Date	BIK
_1.	Robert Siler, Wake Forest, 1/14/1991	9
2.	Allen Pinson, Toledo, 12/12/2004	7
	Cedric Simmons, NC State, 1/18/2006	7
	Danny Green, North Carolina, 3/8/2008	7
5	4x, last C.J. Leslie, NC State, 2/16/2012	- 6
STE		
	Name, Opponent, Date	St
Rk	Trent Forest, Florida State, 2/10/2020	8
1.		
	Kenny Carr, NC State, 2/18/1976	7
_1.	Spud Webb, NC State, 2/20/1985 7x, last Mardy Collins, Temple, 1/8/2005	1 7 6

MOST POINTS 105 North Carolina, 3/5/1983 **FEWEST POINTS** Maryland, 1941 17 **FEWEST POINTS IN A HALF** North Carolina, 2/24/1979 [1st Half] 0 MOST FIELD GOALS Penn State, 1/3/1967 39 **FEWEST FIELD GOALS** Maryland, 1941 6 MOST FIELD GOAL ATTEMPTS Penn State, 1/3/1967 89 Wake Forest, 2/12/1969 89 FEWEST FIELD GOAL ATTEMPTS NC State, 1/9/1960 30 South Carolina, 2/23/1957 30 HIGHEST FIELD GOAL PCT. Louisville, 1/12/1983 [40-56] .714 LOWEST FIELD GOAL PCT. Ft. Bragg, 1/2/1945 .126 MOST 3-POINT FIELD GOALS 15 Florida State, 12/30/2017 MOST 3-POINT FIELD GOAL ATTEMPTS Coppin State, 11/28/2020 35 MOST FREE THROWS MADE NC State, 1/8/1955 38 FEWEST FREE THROWS MADE 0 3x, last Georgia Southern, 12/15/2015 MOST FREE THROW ATTEMPTS George Washington, 2/9/1953 54 North Carolina, 3/1/1957 54 FEWEST FREE THROW ATTEMPTS Maryland, 2/18/1978 1 HIGHEST FREE THROW PCT. Penn State, 1/3/1967 [6-6] 1.000 Iowa, 1/16/1993 [5-5] 1.000 Davidson, 11/18/2011 [14-14] 1.000 Pennsylvania, 1/1/2012 [9-9] 1.000 LOWEST FREE THROW PCT. 3x, last Georgia Southern, 12/15/2015 [0-4] .000 MOST REBOUNDS North Carolina, 3/5/2016 64 MOST ASSISTS Auburn, 12/30/1981 27 LARGEST VICTORY MARGIN Norfolk, 1/5/1944 33 MOST PERSONAL FOULS 38 New Hampshire, 12/29/1982 **FEWEST PERSONAL FOULS** Cherry Point Marines, 1/8/1944 6 Fort Bragg, 12/21/1943 MOST DISQUALIFICATIONS NC State, 1/7/1950 5

Cameron Indoor Stadium Records

	YEAR-BY-YEAR REC	ORDS	
Year	W 9	L 1	Pct.
1940 1941	6	5	.900
1941	<u>0</u>	0	.545 1.000
1943	8	3	.727
1944	7	8	.467
1945	6	5	.545
1946	10	2	.833
1947	8	3	.727
1948	12	4	.800
1949	7	3	.700
1950	11	2	.846
1951	7	3	.700
1952	11	1	.917
1953	9	2	.818
1954	10	1	.909
1955	9	1	.900
1956	9	1	.900
1957	8	1	.889
1958	9	0	1.000
1959	7	3	.700
1960	5	4	.556
1961	8	0	1.000
1962	11	1	.917
1963	11	0	1.000
1964	10	0	1.000
1965	8	2	.800
1966	10	0	1.000
1967	9	1	.900
1968	9	1	.900
1969	6	4	.600
1970	8	2	.800
1971	8	2	.800
1972	10	2	.833
1973	8	2	.800
1974	7	4	.636
1975	8	4	.667
1976	8	4	.667
1977	6	5	.545
1978	12	0	1.000
1979	10	1	.909
1980	10	2	.833
1981	11	3	.786
1982	8	7	.533
1983	9	7	.563
1984	11	5	.688
1985	12	3	.800
1986	15	0	1.000
1987	14	2	.875
1988	12	2	.857
1989	14	1	.933
1990	13	1	.929
1991	16	0	1.000
1992	13	0	1.000
1993	14	2	.875
1994	14	2	.875
1995	8	6	.571
1996	11	4	.733
1997	15	2	.882
1998	15	0	1.000
1999	14	0	1.000
2000	13	2	.867
2001	13	2	.819
2002	13	0	1.000
2003	15	0	1.000
2004	14	1	.933
2005	14	1	.933
2006	14	1	.933
2007	15	4	.789
2008	15	1	.938
2009	16	1	.941
2010	17	0	1.000
2011	17	0	1.000
2012	13	3	.813
2013	16	0	1.000
2014	17	0	1.000
2015	15	1	.938
2016	15	3	.833
2017	15	1	.938
2018	15	1	.938
2019	15	2	.882
2020	15	2	.882
2021	8	5	.615
Totals	915	168	.845
	7.13		

MISCELLANEOUS

TOTALS	
Games	1,083
Duke Total Points (Average)	86,679 (80.0)
Opponent Points (Average)	69,322 (64.0)
WIN LOSS BESSERS	
WIN-LOSS RECORDS	015 140 4045)
Duke Overall Record ACC Regular Season	915-168 (.845)
Non-Conference Regular Season	399-106 (.790) 429-40 (.915)
Duke When Ranked	616-62 (.909)
Duke When Ranked No. 1	109-6 (.948)
Duke When Ranked Top 5	326-29 (.918)
Duke When Ranked Top 10	518-46 (.918)
Duke vs. Ranked Team	124-67 (.649)
Duke vs. No. 1	4-6 (.400)
Duke vs. Top 5	24-27 (.471)
Duke vs. Top 10	52-49 (.515)
Ranked vs. Ranked	99-30 (.767)
Top 5 vs. Top 5	12-4 (.750)
Top 10 vs. Top 10 Overtime	37-14 (.725) 25-15 (.625)
Overtime	23 13 (.023)
WIN-LOSS RECORDS IN COACH K EI	RΔ
Overall	557-73 (.884)
ACC Regular Season	258-62 (.806)
Non-Conference Regular Season	297-11 (.964)
Postseason NIT	2-0 (1.000)
MOST VICTORIES	
By Duke	17 in 2010
	17 in 2011
	17 in 2014
MOST LOSSES	
MOST LOSSES	0 in 1044
By Duke	8 in 1944
FEWEST LOSSES	
By Duke	0, 18 times; last in 2014 (17-0)
by bunc	0, 10 tillies, last III 2014 (11 0)
MOST 100-POINT GAMES	
By Duke	7 in 2001
By Opponents	3 in 1983
ALL-TIME 100-POINT GAMES	
By Duke	133
By Opponents	6
50TH ANNIVERSARY GAME	
Jan. 6, 1990	Duke 76, Virginia 68
ZETU ANNIVEDOARY CAME	
75TH ANNIVERSARY GAME	D (05 D (5 "
Jan. 3, 2015	Duke 85, Boston College 62
LONGECT WINNING CTDEAK	
LONGEST WINNING STREAK	4/
Jan. 13, 1997 - Feb. 5, 2000 Feb. 22, 2009 - Jan. 19, 2012	46 games 45 games
Nov. 9, 2012 - Jan. 3, 2015	45 games 41 games
	Ti guilles

KRZYZEWSKIVILLE

Though tents popped up from time to time at Duke before the arrival of Mike Krzyzewski in 1980, Krzyzewskiville – named "Tent City" prior to that – came to form as we know it today in 1986 when the popularity of the team soared with its immense success. After its humble beginnings when only a handful of students erected tents in the courtyard area outside of Cameron Indoor Stadium, Krzyzewskiville has grown and is now an integral part of the Duke culture. Today, more than a thousand students camp out for their place in line in order to get the best seats at games, sometimes for as long as 10 weeks.

The increased growth of K-ville has brought on more rules. Currently, the home game versus North Carolina is the only game designated as a "tenting game." At least one person needs to man the tent at all times unless the head line monitor, who is essentially the mayor of K-ville, declares a grace period. Generally, there are 12 people in each tent, which are often adorned with numbers and phrases to differentiate themselves.

Coach K addresses the students prior to the UNC home game, and is known to send pizzas to them for their dedication to the Duke basketball team. Keeping true to its emphasis on schoolwork, Duke officials made sure that wireless internet access is available in K-ville during a recent courtyard renovation so students could handle their academic requirements during the spring semester.

Duke's "Sixth Man," better known as the Cameron Crazies, is among the best cheering sections in all of sports. Their creativity is emulated, but never matched, at other schools around the nation. Largely because of their fervent support, the game experience at Cameron Indoor Stadium has become an event itself and a destination for many die-hard sports fans in the United States.

CAMERON INDOOR STADIUM MILESTONE GAMES

41 games

36 games

150 games

95 games

CAMERON INDOOR 31	ADIUM MILESTUNE GAMES
Game 1	Jan. 6, 1940
	Duke 36, Princeton 27
Game 100	Jan. 24, 1948
	Duke 52, Virginia Tech 45
Game 200	Feb. 5, 1957
	Duke 90, Pittsburgh 72
Game 300	Jan. 28, 1967
	Duke 99, NC State 60
Game 400	Feb. 25, 1976
	Clemson 90, Duke 89
Game 500	Jan. 11, 1984
	Duke 73, Appalachian State 60
Game 600	Dec. 1, 1990
	Duke 111, Charlotte 94
Game 700	Feb. 2, 1997
	Duke 70, Georgia Tech 61
Game 800	Feb. 8, 2004
	Duke 81, Clemson 55
Game 900	Feb. 4, 2010
	Duke 86, Georgia Tech 67
Game 1,000	Feb. 8, 2016
	Duke 72. Louisville 65

Nov. 25, 2001 - Feb. 26, 2004

Nov. 14, 1990 - Jan. 16, 1993

Nov. 14, 2000 - Nov. 26, 2019

Feb. 2, 1983 - Dec. 2, 1995

LONGEST NON-CONFERENCE WINNING STREAK

100-Point Games

DUKE'S 100-POINT GAMES (CHRONOLOGICAL ORDER)

Date 2/25/2020	Opponent Wake Forest	Loc A	W/L	Score 101-113
2/25/2020 11/12/2019	Central Arkansas	H H	L (20t) W	101-113
12/18/2018	Princeton	<u>п</u> Н	W	101-50
12/1/2018	Stetson	H	W	113-49
11/6/2018	Kentucky	N N	W	118-84
12/30/2017	Florida State	H	W	100-93
12/20/2017	Evansville	H	W	104-40
12/5/2017	St. Francis (Pa.)	Н	W	124-67
1/4/2017	Georgia Tech	Н	W	110-57
12/30/2015	Long Beach State	Н	W	103-81
12/28/2015	Elon	Н	W	105-66
11/14/2015	Bryant	Н	W	113-75
11/15/2014	Fairfield	Н	W	109-59
11/14/2014	Presbyterian	Н	W	113-44
11/8/2013	Davidson	Н	W	111-77
12/30/2011	Western Michigan	Н	W	110-70
12/29/2010	UNC Greensboro	Α	W	108-62
11/19/2010	Colgate	Н	W	110-58
12/31/2009	Pennsylvania	Н	W	114-55
12/15/2009	Gardner-Webb	Н	W	113-68
11/21/2009	Radford	Н	W	104-67
11/17/2009	Charlotte	Н	W	101-59
2/22/2009	Wake Forest	Н	W	101-91
12/17/2008	Albany	Н	W	111-70
11/9/2007	NC Central	Н	W	121-56
12/31/2005	UNC Greensboro	N	W	102-69
12/18/2005	Valparaiso	H	W	104-77
2/20/2005	Wake Forest	Н	W	102-92
1/30/2005	Virginia Tech	H	W	100-65
1/15/2003	Virginia	H	W	104-93
11/23/2002	Army	H	W	101-53
2/14/2002	NC State	Н	W	108-71
1/19/2002	Wake Forest	Н	W	103-80
1/10/2002	Georgia Tech	H	W	104-79
1/2/2002	Davidson	N	W	106-73
12/8/2001	Michigan	A	W	104-83
11/25/2001	Portland	H	W	104-62
2/11/2001	NC State	H	W	101-75
2/4/2001	Florida State	H	W	100-58
1/13/2001	Virginia	H	W	103-61
1/7/2001	Clemson	<u>Н</u> Н	W	115-72
12/30/2000 12/9/2000	NC A&T Michigan	H	W	108-73 104-61
12/5/2000	Davidson	H	W	102-60
2/16/2000	Florida State	H	W	101-68
2/5/2000	Virginia	H	W	106-86
1/5/2000	Virginia	A	W (ot)	109-100
12/21/1999	Davidson	H	W	109-65
12/19/1999	NC A&T	Н.	W	101-60
12/11/1999	Michigan	A	W	104-97
11/20/1999	Army	H	W	100-42
3/4/1999	Virginia	N	W	104-67
2/13/1999	Wake Forest	Н	W	102-71
2/11/1999	Virginia	Н	W	100-54
1/10/1999	Virginia	A	W	115-69
12/30/1998	UNC Greensboro	H	W	104-58
12/12/1998	Michigan	H	W	108-64
12/9/1998	Florida	H	W	116-86
11/26/1998	Notre Dame	N	W	111-82
11/21/1998	SC State	H	W	120-56
2/22/1998	UCLA	Н	W	120-84
1/20/1998	NC A&T	H	W	101-66
1/3/1998	Maryland	A	W	104-72
12/21/1997	Mercer	H	W	126-64
12/6/1997	Virginia	H	W	103-59
11/24/1997	Chaminade	N	W	106-70
11/20/1997	Davidson	Н	W	100-65
	SC State	Н	W	104-54
1/2/1997	or orace			104-54
	Western Carolina	Н	W	104 34
12/30/1996		H H	W	100-38
12/30/1996 12/22/1996	Western Carolina			
12/30/1996 12/22/1996 12/2/1996	Western Carolina Army	Н	W	100-38
12/30/1996 12/22/1996 12/2/1996 12/20/1995	Western Carolina Army Lehigh	H H	W	100-38 103-51
12/30/1996 12/22/1996 12/2/1996 12/20/1995 2/2/1995	Western Carolina Army Lehigh Western Carolina	H H H	W W W	100-38 103-51 107-67
12/30/1996 12/22/1996 12/2/1996 12/20/1995 2/2/1995 11/2/1995	Western Carolina Army Lehigh Western Carolina North Carolina	H H H	W W W L (20t)	100-38 103-51 107-67 100-102
12/30/1996 12/22/1996 12/2/1996 12/20/1995 2/2/1995 11/2/1994	Western Carolina Army Lehigh Western Carolina North Carolina SC State	H H H H	W W W L (20t)	100-38 103-51 107-67 100-102 107-61
12/30/1996 12/22/1996 12/2/1996 12/20/1995 12/20/1995 11/2/1995 12/6/1994 1/22/1994	Western Carolina Army Lehigh Western Carolina North Carolina SC State G. Washington	H H H H	W W L (20t) W	100-38 103-51 107-67 100-102 107-61 103-73
1/2/1997 12/30/1996 12/22/1996 12/2/1996 12/20/1995 2/2/1995 11/2/1995 12/6/1994 1/22/1994 3/18/1993 1/26/1993	Western Carolina Army Lehigh Western Carolina North Carolina SC State G. Washington Florida State	H H H H H	W W W L (20t) W W	100-38 103-51 107-67 100-102 107-61 103-73 106-79
12/30/1996 12/22/1996 12/2/1996 12/20/1995 2/2/1995 11/2/1995 12/6/1994 1/22/1994 3/18/1993	Western Carolina Army Lehigh Western Carolina North Carolina SC State G. Washington Florida State Southern Illinois	H H H H H H	W W W L (20t) W W W	100-38 103-51 107-67 100-102 107-61 103-73 106-79 105-70
12/30/1996 12/22/1996 12/2/1996 12/20/1995 2/2/1995 11/2/1995 12/6/1994 1/22/1994 3/18/1993 1/26/1993	Western Carolina Army Lehigh Western Carolina North Carolina SC State G. Washington Florida State Southern Illinois San Francisco	H H H H H H H	W W U U U U U U U U U U U W W W W W W	100-38 103-51 107-67 100-102 107-61 103-73 106-79 105-70 117-73

Date 12/1/1992	Opponent Canisius	Loc H	W/L W	Score 110-62
3/28/1992	Kentucky	N N	W (ot)	104-103
2/1/1992	Notre Dame	Н	W	100-71
1/27/1992	Clemson	Н	W	112-73
1/18/1992	Charlotte	Н	W	104-82
1/15/1992	NC State	Н	W	110-75
1/30/1991	Harvard	Н	W	118-65
11/25/1991	East Carolina	Н	W	103-75
3/14/1991	LaMonroe	N	W	102-73
2/9/1991	Maryland	H	W	101-81
/2/1991	Boston U.	H	W	109-55
12/19/1990	Harvard	A	W	103-61
12/1/1990	Charlotte	H	W	111-94
11/26/1990	East Carolina	Н.	W	125-82
11/16/1990	Boston College	H	W	100-76
3/9/1990	Maryland	N N	W	104-84
2/12/1990	Stetson	A	W	102-67
2/10/1990	Maryland	A	W (ot)	114-111
1/22/1990	William & Mary	A	W	109-76
1/3/1990	The Citadel	H	W	108-69
12/28/1989	Drake	N	W	101-77
12/9/1989	Michigan	A	L (ot)	108-113
12/2/1989	Northwestern	A	W	103-77
11/29/1989	Canisius	Н	W	102-66
11/25/1989	Harvard	Н	W	130-54
2/18/1989	Kansas	Н	W	102-77
2/5/1989	Notre Dame	А	W	102-80
/11/1989	William & Mary	Н	W	100-38
/5/1989	Davidson	H	W	101-53
2/10/1988	Miami (Fla.)	A	W	117-102
2/1/1988	Clemson	H	W	101-63
1/23/1988	Wake Forest	A	W	103-70
1/6/1988	Miami (Fla.)	H	W	107-69
1/4/1988	William & Mary	H	W	
				101-70
2/21/1987	Harvard	H	W	121-62
12/9/1987	Davidson	A	W	105-71
1/28/1987	App. State	Н	W	110-74
/24/1987	Clemson	A	W (ot)	105-103
12/30/1986	Northwestern	Н	W	106-55
2/3/1986	East Carolina	Н	W	103-65
2/19/1986	Miami (Fla.)	Н	W	104-82
1/26/1985	Clemson	Α	W	100-83
2/26/1983	Georgia Tech	Н	W	106-81
2/19/1983	Wake Forest	Α	L	104-110
2/20/1980	Detroit	Н	W	111-71
2/11/1978	Davidson	Н	W	104-88
2/8/1978	Virginia	Н	W	100-75
/28/1978	East Carolina	Н	W	105-82
/11/1978	Clemson	A	W	107-85
/9/1978	Lehigh	H	W	105-63
1/29/1977	Wash. College	Н Н	W	110-66
/5/1977	Davidson	Α Α	W	102-51
/24/1976	NC State	A	L	101-106
2/27/1975	W. Kentucky	N	W	111-90
1/29/1975	Johns Hopkins	Н	W	103-72
2/22/1975	Georgia Tech	Н	W	107-76
/29/1975	Davidson	A	W	113-76
/22/1975	Wake Forest	Α	L	109-122
1/30/1974	Cornell	Н	W	100-62
2/29/1973	Yale	Н	W	105-80
2/30/1972	Harvard	Н	W	102-76
2/12/1972	East Carolina	Н	W	108-74
2/20/1971	Virginia	Н	W	101-69
2/15/1970	Virginia Tech	H	W	104-75
2/17/1969	Virginia	Н	W	100-81
2/12/1969	Wake Forest	Н Н	W	122-93
2/14/1968	Wake Forest	H	W	105-65
1/9/1968	Clemson	<u>п</u> Н	W	101-79
2/30/1967	Wake Forest	N N	W	103-76
2/13/1967	Virginia	H	W	103-61
2/28/1967	Wake Forest	A	W	113-71
2/1/1967	Virginia	A	W	100-77
3/3/1966	Wake Forest	N	W	103-73
/15/1966	Wake Forest	Н	W	101-81
2/21/1965	Michigan	N	W (ot)	100-93
2/14/1965	Furman	Н	W	102-67
12/1/1965	Virginia Tech	N	W	112-79
3/5/1965	Wake Forest	N N	W	101-81
2/20/1965	Notre Dame	N N	W	101-88
	HULLE DUILLE	11	YÝ	101 00
2/11/1965	Virginia	Н	W	136-72

,					
ĺ	Date	Opponent	Loc	W/L	Score
l	1/16/1965	Wake Forest	Н	W	105-77
l	1/12/1965	Clemson	Н	W	106-81
l	1/5/1965	Penn State	Н	W	121-88
l	12/19/1964	Virginia	Α	W	104-91
l	12/12/1964	South Carolina	Н	W	111-72
l	3/14/1964	Connecticut	N	W	101-54
l	2/29/1964	North Carolina	Α	W	104-69
l	2/8/1964	NC State	Α	W	104-72
l	2/1/1964	Navy	Н	W	121-63
l	2/23/1963	North Carolina	Н	W	106-93
l	1/26/1963	West Virginia	Н	W	111-71
l	12/29/1962	Wake Forest	N	W	113-87
l	2/10/1962	Virginia	Н	W	101-75
l	1/11/1962	Clemson	Α	W	104-96
l	12/5/1961	Davidson	Н	W	117-72
l	2/23/1961	Seton Hall	Α	W	112-78
l	2/9/1961	Wake Forest	Н	W	100-90
l	1/31/1961	South Carolina	Α	W	107-94
l	12/12/1960	South Carolina	Н	W	107-79
l	1/11/1956	Clemson	Α	W	109-80
l	2/22/1955	Virginia	Α	W	105-92
l	2/5/1955	West Virginia	Н	W	115-75
l	1/15/1955	Virginia	Н	W	109-89
l	12/14/1954	Davidson	Α	W	107-75
l	12/3/1954	Clemson	Н	W	115-54
l	2/13/1954	Virginia Tech	Α	W	107-53
l	12/12/1953	William & Mary	Н	W	109-44
l	12/5/1953	Tennessee	Н	W	101-61
l	12/2/1953	Furman	Н	W	110-76
l	2/12/1953	Wake Forest	Α	W (ot)	101-99
l	12/15/1951	VMI	Н	W	102-45
П					

100-Point Games

RECORD VS. OPPONENT IN 100-POINT GAMES

Army	Albany	W 1	L 0
Boston College 1 Boston 2 Boston 2 Boyant 1 Canisius 2 Central Arkansas 1 Charilotte 3 Clemson 12 Colgate 1 Connecticut 1 Cornell 1 Davidson 12 Detroit 1 Davidson 12 Detroit 1 Dorake 1 East Carolina 5 Elon 1 East Carolina 1 Elon 1 Eardifeld 1 Il Cridia 1 Florida State 4 Il Cridia 1 Florida State 4 Il Cridia 1 Gardner-Webb 1 George Washington 1 George Washington 1 Georgia Tech 4 Harvard 5	Appalachian State		0
Boston 2 0 Bryant 1 0 Cansisus 2 0 Central Arkansas 1 0 Chaminade 1 0 Chemson 12 0 Clemson 12 0 Colgate 1 0 Connecticut 1 0 Cornell 1 0 Davidson 12 0 Detroit 1 0 Drake 1 0 East Carolina 5 0 Elon 1 0 Vansville 1 0 Fairfield 1 0 Florida 1 0 Florida State 4 0 Furman 2 0 Gardner-Webb 1 0 George Washington 1 0 George Washington 1 0 George Washington 1 0			0
Bryant			
Canisius 2 0 Central Arkansas 1 0 Charlotte 3 0 Clemson 12 0 Colgate 1 0 Cornecticut 1 0 Cornell 1 0 Davidson 12 0 Detroit 1 0 Detroit 1 0 East Carolina 5 0 Elon 1 0 Evansville 1 0 Fairfield 1 0 Florida 1 0 Florida State 4 0 Furman 2 0 Georger Webbi 1 0 Georgia Tech 4 0 Harvard 5 0 Johns Hopkins 1 0 Kansas 1 0 Kentucky 2 0 Lebigh 2 0 Lougisi			0
Chariotete 3 Clemson 12 Colgate 1 Connecticut 1 Cornell 1 Davidson 12 Detroit 1 Drake 1 East Carolina 5 Elon 1 Elon 1 Flarifield 1 Florida 1 Florida State 4 Gardner-Webb 1 Georgia Flor 4 Harvard 5 Georgia Flor 4 Harvard 5 Johns Hopkins 1 Kansas 1 Kentucky 2 Lehigh 2 <t< td=""><td>Canisius</td><td></td><td>0</td></t<>	Canisius		0
Charlotte 3 0 Clemson 12 0 Conglate 1 0 Connecticut 1 0 Davidson 12 0 Detroit 1 0 Davidson 12 0 Detroit 1 0 Davidson 12 0 Detroit 1 0 East Carolina 5 0 Elon 1 0 Fairfield 1 0 Florida 1 0 Florida State 4 0 Furman 2 0 Gardner-Webb 1 0 George Washington 1 0 Georgia Tech 4 0 Harvard 5 0 Johns Hopkins 1 0 Kansas 1 0 Kentucky 2 0 Lehigh 2 0 Lehigh	Central Arkansas	1	0
Clemson	Chaminade		0
Colgate 1 0 Connecticut 1 0 Cornell 1 0 Davidson 12 0 Detroit 1 0 East Carolina 5 0 Elon 1 0 East Carolina 5 0 Elon 1 0 Fairfield 1 0 Florida 1 0 Florida State 4 0 Furman 2 0 George Washington 1 0 George Washington 1 0 George Washington 1 0 George Washington 1 0 Kansas 1 0 Kentucky 2 0 Lebid 5 0 Johns Hopkins 1 0 Kentucky 2 0 Lehigh 2 0 Lehigh 2 0			0
Connecticut 1 0 Cornell 1 0 Davidson 12 0 Detroit 1 0 Davidson 12 0 Detroit 1 0 East Carolina 5 0 Elon 1 0 Furman 1 0 Florida 1 0 Florida State 4 0 Furman 2 0 Gardner-Webb 1 0 George Washington 1 0 Georgia Tech 4 0 Harvard 5 0 Johns Hopkins 1 0 Kansas 1 0 Kentucky 2 0 Lehigh 2 0 Long Beach State 1 0 Louislana Monroe 1 0 Maryland 4 0 Mercer 1 0 <			_
Cornell 1 0 Davidson 12 0 Detroit 1 0 Drake 1 0 East Carolina 5 0 Elon 1 0 Evansville 1 0 Fairfield 1 0 Florida State 4 0 George Washington 1 0 George Washington 1 0 George Washington 1 0 Kansas 1 0 Kentucke 2 0 Lebridh 2 0 Lehigh 2 0 Lehigh 2 0 Lehigh 2 0 Lehigh 2 0 <t< td=""><td></td><td></td><td></td></t<>			
Davidson 12 0 Detroit 1 0 Drake 1 0 East Carolina 5 0 Elon 1 0 Evansville 1 0 Fairfield 1 0 Florida 1 0 Florida State 4 0 Furman 2 0 Gardner-Webb 1 0 George Washington 1 0 Georgia Tech 4 0 Harvard 5 0 Johns Hopkins 1 0 Kansas 1 0 Kentucky 2 0 Lehigh 2 0 Louisiana Monroe 1 0 Maryland 4 0 Mercer 1 0 Michigan 5 1 Navy 1 0 Notribacigan 5 1 Navy<	Cornell		0
Drake 1 East Carolina 5 Elon 1 Evansville 1 Fairfield 1 Florida 1 Florida State 4 Furman 2 Gardner-Webb 1 George Washington 1 Georgia Tech 4 Harvard 5 Johns Hopkins 1 Kansas 1 Kentucky 2 Lehigh 2 Loug Beach State 1 North Carolina A&T 3 North Carolina A&T 3 <td>Davidson</td> <td>12</td> <td>0</td>	Davidson	12	0
East Carolina 5 0 Elon 1 0 Evansville 1 0 Florida 1 0 Florida State 4 0 Florida State 4 0 Florida State 4 0 Furman 2 0 Gardner-Webb 1 0 Georga Washington 1 0 Georga Tech 4 0 Harvard 5 0 Johns Hopkins 1 0 Kansas 1 0 Kentucky 2 0 Lehigh 2 0 Lehigh 2 0 Maryland 4 0 Maryland 4 0 Mercer 1 0 Maryland 4 0 Mercer 1 0 Michigan 5 1 Nort Cstate 4 1 Nor	Detroit	1	0
Elon	Drake		0
Evansville 1 0 Fairfield 1 0 Florida 1 0 Florida State 4 0 Furman 2 0 Gardner-Webb 1 0 Georga Tech 4 0 Harvard 5 0 Johns Hopkins 1 0 Kansas 1 0 Kentucky 2 0 Lehigh 2 0 Louisiana Monroe 1 0 Maryland 4 0 Mercer <			0
Fairfield 1 0 Florida 1 1 0 Florida State 4 4 1 0 Florida State 4 2 0 Florida State 5 1 0 Gedraner-Webb 1 1 0 George Washington 1 1 0 Georgia Tech 4 0 Johns Hopkins 1 0 Johns Hopkins 1 0 Kentucky 2 0 Lehigh 2 0 Lehigh 2 0 Lehigh 2 0 Lehigh 2 0 Louisiana Monroe 1 0 Maryland 4 0 Mercer 1 0 Michigan 5 1 Michigan 5 1 North Carolina 8 1 1 North Carolina 8 1 1 North Carolina 8 1 1 1 North Carolina 8 1 1 1 1 1 1 1 1 1 1 1 1 1 1 1 1 1 1			
Florida State Florida State Furman			_
Florida State			0
Gardner-Webb 1 0 George Washington 1 0 Georgia Tech 4 0 Harvard 5 0 Johns Hopkins 1 0 Kansas 1 0 Kentucky 2 0 Lehigh 2 0 Loug Beach State 1 0 Louisiana Monroe 1 0 Maryland 4 0 Mercer 1 0 Michigan 5 1 Navy 1 0 North Carolina 2 1 North Carolina & T 3 0 North Carolina A&T 3 0 North Carolina Central 1 0 <td>Florida State</td> <td></td> <td>0</td>	Florida State		0
George Washington 1 0 Georgia Tech 4 0 Harvard 5 0 Johns Hopkins 1 0 Kansas 1 0 Kentucky 2 0 Lehigh 2 0 Long Beach State 1 0 Lousiana Monroe 1 0 Mercer 1 0 Michigan 5 1 Maryland 4 1 Mercer 1 0 Michigan 5 1 Navy 1 0 Michigan 5 1 Navy 1 0 Michigan 2 1 North Carolina 2 1 North Carolina 2 1 North Carolina A&T 3 0 North Carolina Central 1 0 North Carolina Central 1 0 North Carolina Central 1	Furman	2	0
Georgia Tech 4 0 Harvard 5 0 Johns Hopkins 1 0 Kentucky 2 0 Kentucky 2 0 Lehigh 2 0 Loug Beach State 1 0 Louisiana Monroe 1 0 Mercer 1 0 Michigan 3 0 Michigan 5 1 Navy 1 0 NC State 4 1 North Carolina 2 1 North Carolina A&T 3 0 North Carolina Central 1 0 Northeastern 1 0 Northeastern 2 0 Northeestern 2 0 Northeastern 1 0 Northeastern 1 0 Northeastern 1 0 Penn State 1 0 Penn State 1	Gardner-Webb		0
Harvard 5 0 Johns Hopkins 1 0 Kansas 1 0 Kentucky 2 0 Lehigh 2 0 Loung Beach State 1 0 Maryland 4 0 Mercer 1 0 Michigan 5 1 Navy 1 0 NC State 4 1 North Carolina 2 1 North Carolina A&T 3 0 North Carolina Central 1 0 Northeastern 1 0 Northeastern 2 0 Northeastern 2 0 Northeastern 1 0 Northeastern 2 0 Northeastern 1 0 Northeastern 1 0 Northeastern 2 0 Norte Dame 4 0 Penn State 1			0
Johns Hopkins 1 0 Kansas 1 0 Kentucky 2 0 Lehigh 2 0 Loung Beach State 1 0 Morang Monroe 1 0 Maryland 4 0 Mercer 1 0 Michigan 5 1 Navy 1 0 Michigan 2 1 North Carolina 2 1 North Carolina 2 1 North Carolina A&T 3 0 North Carolina Central 1 0 North Carolina Central 1 0 Northeastern 2 0 Northeastern 2 0 Northeastern 1 0 Northeastern 2 0 Northeastern 2 0 Northeastern 2 0 Pennsylvania 1 0 Pernsylvania <			0
Kansas 1 0 Kentucky 2 0 Lehigh 2 0 Long Beach State 1 0 Louisiana Monroe 1 0 Maryland 4 0 Mercer 1 0 Miami (Fla.) 3 0 Michigan 5 1 Navy 1 0 NC State 4 1 North Carolina 2 1 North Carolina A&T 3 0 North Carolina Central 1 0 Northe Dame 4 0 Penn State 1 0 Penn State 1 0 Penn State 1 0 Pennsylvania 1 0 Portland 1 0 Pernsylverian 1 0 Princeton 1 0 Radford 1 0 San Francisco 1 0			_
Kentucky 2 0 Lehigh 2 0 Louisiana Monroe 1 0 Maryland 4 0 Mercer 1 0 Michigan 5 1 Navy 1 0 NC State 4 1 North Carolina 2 1 North Carolina A&T 3 0 North Carolina Central 1 0 Northeastern 1 0 Northeastern 2 0 Northwestern 2 0 Northeaster 1 0 Northeastern 1 0 Northeastern 2 0 Penn State 1 0 Penn State 1 0 Pennsylvania 1			
Lehigh 2 0 Long Beach State 1 0 Louisiana Monroe 1 0 Mercer 1 0 Michigan 5 1 Navy 1 0 Nor State 4 1 North Carolina 2 1 North Carolina A&T 3 0 North Carolina Central 1 0 North Carolina Central 1 0 Northeastern 1 0 Northeastern 2 0 Northeastern 1 0 Northeastern 2 0 Northeastern 1 0 Northeastern 2 0 Northeastern 2 0 Northeastern 2 0 Northeastern 2 0 Penn State 1 0 Penn State 1 0 Penn State 1 0 Pennsylvania		<u>.</u>	0
Louisiana Monroe 1 0 Maryland 4 0 Mercer 1 0 Michigan 5 1 Navy 1 0 NC State 4 1 North Carolina 2 1 North Carolina A&T 3 0 North Carolina Central 1 0 Northeastern 1 0 Northeastern 2 0 Notre Dame 4 0 Pennsylvania 1 0 Pennsylvania 1 0 Portland 1 0 Perinceton 1 0 Radford 1 0 Radford 1 0 Radford 1 0 Seton Hall 1 0 South Carolina State 3 0 Southern Illinois 1 0 St. Francis (Pa.) 1 0 Stetson 2	Lehigh		0
Maryland 4 0 Mercer 1 0 Miami (Fla.) 3 0 Michigan 5 1 Navy 1 0 NC State 4 1 North Carolina 2 1 North Carolina A&T 3 0 North Carolina Central 1 0 Northeastern 1 0 Northe Dame 4 0 Penn State 1 0 Penn State 1 0 Pennsylvania 1 0 Portland 1 0 Perisylverian 1 0 Princeton 1 0 Radford 1 0 San Francisco 1 0 Seton Hall 1 0 South Carolina 3 0 South Carolina State 3 0 South Carolina State 3 0 South Carolina State	Long Beach State	1	0
Mercer 1 0 Miami (Fla.) 3 0 Michigan 5 1 Navy 1 0 NC State 4 1 North Carolina 2 1 North Carolina A&T 3 0 North Carolina Central 1 0 Northeastern 1 0 Northeestern 2 0 Notre Dame 4 0 Penn State 1 0 Penn State 1 0 Pennsylvania 1 0 Portland 1 0 Presbyterian 1 0 Presbyterian 1 0 Prescoton 1 0 Radford 1 0 San Francisco 1 0 Seton Hall 1 0 South Carolina 3 0 South Carolina State 3 0 Virginia 1 0 UCLA 1 0 UNC Greensboro 3 0	Louisiana Monroe		0
Michigan 3 0 Michigan 5 1 Navy 1 0 NC State 4 1 North Carolina 2 1 North Carolina A&T 3 0 North Carolina Central 1 0 Northeastern 1 0 Northeastern 2 0 Penn State 1 0 Penn State 1 0 Penn State 1 0 Pennsylvania 1 0 Persbyterian 1 0 Presbyterian 1 0 Radford 1 0 San Francisco 1 0 Seton Hall 1 0 South Carolina State 3 0	· ·		0
Michigan 5 1 Navy 1 0 NC State 4 1 North Carolina 2 1 North Carolina A&T 3 0 North Carolina Central 1 0 Northeastern 1 0 Northeestern 2 0 Notre Dame 4 0 Penn State 1 0 Pennsylvania 1 0 Peristand 1 0 Peristand 1 0 Pristand 1 0 Presbyterian 1 0 Pristand 1 0 Pennsylvania 1 0 Pristand 1 0 San Francisco 1 0 Seton Hall 1 0 South Carolina 3 0 South Carolina State 3 0 South Carolina State 3 0 Stetson			_
Navy 1 0 NC State 4 1 North Carolina 2 1 North Carolina A&T 3 0 North Carolina Central 1 0 Northeastern 2 0 Northeastern 2 0 Norte Dame 4 0 Pennsylvania 1 0 Pennsylvania 1 0 Portland 1 0 Princeton 1 0 Radford 1 0 Radford 1 0 San Francisco 1 0 Seton Hall 1 0 South Carolina State 3 0 South Carolina State 3 0 Southern Illinois 1 0 St. Francis (Pa.) 1 0 Stetson 2 0 Tennessee 1 0 UCLA 1 0 UCLA 1 <td></td> <td></td> <td></td>			
NC State 4 1 North Carolina 2 1 North Carolina A&T 3 0 North Carolina Central 1 0 North Carolina Central 1 0 North Setern 2 0 Notre Dame 4 0 Penn State 1 0 Pennsylvania 1 0 Pernsylvania 1 0 Presbyterian 1 0 Princeton 1 0 Radford 1 0 San Francisco 1 0 Seton Hall 1 0 South Carolina 3 0 South Carolina State 3 0 South Carolina State 3 0 Southern Illinois 1 0 St. Francis (Pa.) 1 0 Stetson 2 0 Tennessee 1 0 The Citadel 1 0			0
North Carolina A&T 3 0 North Carolina Central 1 0 Northeastern 1 0 Northewstern 2 0 Notre Dame 4 0 Penn State 1 0 Penn State 1 0 Penn Stylvania 1 0 Portland 1 0 Presbyterian 1 0 Princeton 1 0 Radford 1 0 San Francisco 1 0 Seton Hall 1 0 South Carolina 3 0 South Carolina State 3 0 Southern Illinois 1 0 St. Francis (Pa.) 1 0 Stetson 2 0 Tennessee 1 0 UCCA 1 0 UNC Greensboro 3 0 Valparaiso 1 0 Virginia	NC State	4	1
North Carolina Central 1 0 Northeastern 1 0 Northwestern 2 0 Notre Dame 4 0 Penn State 1 0 Pennsylvania 1 0 Perispyterian 1 0 Princeton 1 0 Radford 1 0 San Francisco 1 0 Seton Hall 1 0 South Carolina 3 0 South Carolina State 3 0 Souther Illinois 1 0 St. Francis (Pa.) 1 0 Stetson 2 0 Tennessee 1 0 UCLA 1 0 UNC Greensboro 3 0 Valparaiso 1 0 Virginia 18 0 Virginia Tech 4 0 VM 1 0 Wake Forest 16 </td <td>North Carolina</td> <td>2</td> <td>1</td>	North Carolina	2	1
Northeastern 1 0 Northwestern 2 0 Notre Dame 4 0 Penn State 1 0 Pennsylvania 1 0 Portland 1 0 Princeton 1 0 Radford 1 0 San Francisco 1 0 Seton Hall 1 0 South Carolina 3 0 South Carolina State 3 0 Southern Illinois 1 0 St. Francis (Pa.) 1 0 Stetson 2 0 Tennessee 1 0 UCLA 1 0 UCLA 1 0 UUC Greensboro 3 0 Virginia 18 0 Virginia 18 0 Virginia Tech 4 0 VMI 1 0 Wake Forest 16 3			0
Northwestern 2 0 Notre Dame 4 0 Penn State 1 0 Pennsylvania 1 0 Portland 1 0 Prispyterian 1 0 Princeton 1 0 Radford 1 0 San Francisco 1 0 Seton Hall 1 0 South Carolina 3 0 South Carolina State 3 0 Southern Illinois 1 0 St. Francis (Pa.) 1 0 Stetson 2 0 Tennessee 1 0 UCLA 1 0 UCLA 1 0 UNC Greensboro 3 0 Valparaiso 1 0 Virginia 18 0 Virginia 1 0 Wake Forest 16 3 Washington College 1 0 Western Kentucky 1 0 Western Michigan 1 0 William & Mary 4 0 Yale 1 0			_
Notre Dame 4 0 Penn State 1 0 Pennsylvania 1 0 Portland 1 0 Princeton 1 0 Radford 1 0 San Francisco 1 0 South Carolina 3 0 South Carolina State 3 0 Southern Illinois 1 0 St. Francis (Pa.) 1 0 Stetson 2 0 Tennessee 1 0 The Citadel 1 0 UCLA 1 0 UNC Greensboro 3 0 Virginia 18 0 Virginia 18 0 Virginia 1 0 Wake Forest 16 3 Wast Virginia 3 0 Western Carolina 2 0 Western Kentucky 1 0 Western Michigan <td< td=""><td></td><td></td><td></td></td<>			
Penn State 1 0 Pennsylvania 1 0 Portland 1 0 Presbyterian 1 0 Princeton 1 0 Radford 1 0 San Francisco 1 0 Seton Hall 1 0 South Carolina 3 0 South Carolina State 3 0 Southern Illinois 1 0 St. Francis (Pa.) 1 0 Stetson 2 0 Tennessee 1 0 The Citadel 1 0 UCLA 1 0 UKG Greensboro 3 0 Valparaiso 1 0 Virginia 18 0 Virginia 18 0 Virginia 18 0 Wake Forest 16 3 Wastern Kentucky 1 0 Western Kentucky 1 <td></td> <td></td> <td>0</td>			0
Portland 1 0 Presbyterian 1 0 Princeton 1 0 Radford 1 0 San Francisco 1 0 Seton Hall 1 0 South Carolina 3 0 South Carolina State 3 0 Southern Illinois 1 0 St. Francis (Pa.) 1 0 Stetson 2 0 Tennessee 1 0 The Citadel 1 0 UCLA 1 0 UNG Greensboro 3 0 Valparaiso 1 0 Virginia 18 0 Virginia Tech 4 0 VMI 1 0 Wake Forest 16 3 Wastern Kentucky 1 0 Western Michigan 1 0 Western Michigan 1 0 William & Mary <td< td=""><td>Penn State</td><td></td><td>0</td></td<>	Penn State		0
Presbyterian 1 0 Princeton 1 0 Radford 1 0 San Francisco 1 0 Seton Hall 1 0 South Carolina 3 0 South Carolina State 3 0 Southern Illinois 1 0 St. Francis (Pa.) 1 0 Stetson 2 0 Tennessee 1 0 The Citadel 1 0 UCLA 1 0 UNC Greensboro 3 0 Valparaiso 1 0 Virginia 18 0 Virginia Tech 4 0 Wase Forest 16 3 Western Kentucky 1 0 Western Kentucky 1 0 Western Michigan 1 0 William & Mary 4 0 Vale 1 0	Pennsylvania	1	0
Princeton 1 0 Radford 1 0 San Francisco 1 0 Seton Hall 1 0 South Carolina 3 0 South Carolina State 3 0 Southern Illinois 1 0 St. Francis (Pa.) 1 0 Stetson 2 0 Tennessee 1 0 The Citadel 1 0 UCLA 1 0 UNC Greensboro 3 0 Valparaiso 1 0 Virginia 18 0 Virginia Tech 4 0 VMI 1 0 Wase Forest 16 3 Washington College 1 0 Western Kentucky 1 0 Western Kentucky 1 0 Western Michigan 1 0 William & Mary 4 0 Yale <	Portland	1	0
Radford 1 0 San Francisco 1 0 Seton Hall 1 0 South Carolina 3 0 South Carolina State 3 0 Southern Illinois 1 0 St. Francis (Pa.) 1 0 Stetson 2 0 Tennessee 1 0 The Citadel 1 0 UCLA 1 0 UNC Greensboro 3 0 Valparaiso 1 0 Virginia 18 0 Virginia 18 0 Virginia Tech 4 0 Wake Forest 16 3 Washington College 1 0 Western Kentucky 1 0 Western Kentucky 1 0 Western Michigan 1 0 William & Mary 4 0 Yale 1 0			0
San Francisco 1 0 Seton Hall 1 0 South Carolina 3 0 South Carolina State 3 0 Southern Illinois 1 0 St. Francis (Pa.) 1 0 Stetson 2 0 Tennessee 1 0 UCLA 1 0 UCLA 1 0 UNG Greensboro 3 0 Valparaiso 1 0 Virginia 18 0 Virginia Tech 4 0 VM 1 0 Wake Forest 16 3 Washington College 1 0 Western Kentucky 1 0 Western Michigan 1 0 Western Michigan 1 0 William & Mary 4 0 Yale 1 0			_
Seton Hall 1 0 South Carolina 3 0 South Carolina State 3 0 Southern Illinois 1 0 St. Francis (Pa.) 1 0 Stetson 2 0 Tennessee 1 0 The Citadel 1 0 UCLA 1 0 UNC Greensboro 3 0 Valparaiso 1 0 Virginia 18 0 Virginia Tech 4 0 VMI 1 0 Wake Forest 16 3 Washington College 1 0 West Virginia 3 0 Western Carolina 2 0 Western Kentucky 1 0 Western Michigan 1 0 William & Mary 4 0 Yale 1 0			
South Carolina 3 0 South Carolina State 3 0 Southern Illinois 1 0 St. Francis (Pa.) 1 0 Stetson 2 0 Tennessee 1 0 The Citadel 1 0 UCLA 1 0 UNC Greensboro 3 0 Valparaiso 1 0 Virginia 18 0 Virginia Tech 4 0 VMI 1 0 Wake Forest 16 3 Washington College 1 0 Western Kerolina 2 0 Western Kentucky 1 0 Western Michigan 1 0 William & Mary 4 0 Yale 1 0			0
South Carolina State 3 0 Southern Illinois 1 0 St. Francis (Pa.) 1 0 St. Erson (Pa.) 2 0 Tennessee 1 0 The Citadel 1 0 UCLA 1 0 UNC Greensboro 3 0 Valparaiso 1 0 Virginia 18 0 Virginia Tech 4 0 VMI 1 0 Wake Forest 16 3 Washington College 1 0 West Virginia 3 0 Western Carolina 2 0 Western Kentucky 1 0 Western Michigan 1 0 William & Mary 4 0 Yale 1 0	South Carolina		0
St. Francis (Pa.) 1 0 Stetson 2 0 Tennessee 1 0 The Citadel 1 0 UCLA 1 0 UNC Greensboro 3 0 Valparaiso 1 0 Virginia 18 0 Virginia Tech 4 0 VM 1 0 Wake Forest 16 3 Washington College 1 0 Western Carolina 2 0 Western Kentucky 1 0 Western Michigan 1 0 William & Mary 4 0 Yale 1 0	South Carolina State	3	0
Stetson 2 0 Tennessee 1 0 The Citadel 1 0 UCLA 1 0 UNG Greensboro 3 0 Valparaiso 1 0 Virginia 18 0 Virginia Tech 4 0 VM 1 0 Wake Forest 16 3 Washington College 1 0 West Virginia 3 0 Western Carolina 2 0 Western Kentucky 1 0 Western Michigan 1 0 William & Mary 4 0 Yale 1 0	Southern Illinois	11_	0
Tennessee 1 0 The Citadel 1 0 UCLA 1 0 UNC Greensboro 3 0 Valparaiso 1 0 Virginia 18 0 Virginia Tech 4 0 VMI 1 0 Wake Forest 16 3 Washington College 1 0 West Virginia 3 0 Western Carolina 2 0 Western Kentucky 1 0 Western Michigan 1 0 William & Mary 4 0 Yale 1 0			0
The Citadel 1 0 UCLA 1 0 UNC Greensboro 3 0 Valparaiso 1 0 Virginia 18 0 Virginia Tech 4 0 VMI 1 0 Wake Forest 16 3 Washington College 1 0 West Virginia 3 0 Western Carolina 2 0 Western Kentucky 1 0 Western Michigan 1 0 William & Mary 4 0 Yale 1 0			0
UCLA 1 0 UNC Greensboro 3 0 Valparaiso 1 0 Virginia 18 0 Virginia Tech 4 0 VMI 1 0 Wake Forest 16 3 Washington College 1 0 West Virginia 3 0 Western Carolina 2 0 Western Kentucky 1 0 Western Michigan 1 0 William & Mary 4 0 Yale 1 0			
UNC Greensboro 3 0 Valparaiso 1 0 Virginia 18 0 Virginia Tech 4 0 VMI 1 0 Wake Forest 16 3 Washington College 1 0 West Virginia 3 0 Western Carolina 2 0 Western Kentucky 1 0 Western Michigan 1 0 William & Mary 4 0 Yale 1 0			
Valparaiso 1 0 Virginia 18 0 Virginia Tech 4 0 VM 1 0 Wake Forest 16 3 Washington College 1 0 West Virginia 3 0 Western Carolina 2 0 Western Kentucky 1 0 Western Michigan 1 0 William & Mary 4 0 Yale 1 0			0
Virginia Tech 4 0 VMI 1 0 Wake Forest 16 3 Washington College 1 0 West Virginia 3 0 Western Carolina 2 0 Western Kentucky 1 0 Western Michigan 1 0 William & Mary 4 0 Yale 1 0	Valparaiso		0
VMI 1 0 Wake Forest 16 3 Washington College 1 0 West Virginia 3 0 Western Carolina 2 0 Western Kentucky 1 0 Western Michigan 1 0 William & Mary 4 0 Yale 1 0	Virginia		0
Wake Forest 16 3 Washington College 1 0 West Virginia 3 0 Western Carolina 2 0 Western Kentucky 1 0 Western Michigan 1 0 William & Mary 4 0 Yale 1 0			0
Washington College 1 0 West Virginia 3 0 Western Carolina 2 0 Western Kentucky 1 0 Western Michigan 1 0 William & Mary 4 0 Yale 1 0			0
West Virginia 3 0 Western Carolina 2 0 Western Kentucky 1 0 Western Michigan 1 0 William & Mary 4 0 Yale 1 0			
Western Carolina 2 0 Western Kentucky 1 0 Western Michigan 1 0 William & Mary 4 0 Yale 1 0			0
Western Kentucky 1 0 Western Michigan 1 0 William & Mary 4 0 Yale 1 0	Western Carolina		0
William & Mary 4 0 Yale 1 0	Western Kentucky		0
Yale 1 0	Western Michigan		0
	William & Mary		0
TOTAL 188-6 (.969)	Yale TOTAL		0

DUKE 100-POINT GAME FACTS

Duke 100-Point Game Record	188-6
Home 100-Point Game Record	133-1
100-Point Game Record at Cameron Indoor Stadium	133-1
Away 100-Point Game Record	32-5
Neutral Site 100-Point Game Record	23-0
Overtime 100-Point Game Record	6-3
Most Consecutive Wins When Scoring 100	[12/20/1995 - 11/12/2019] 71
	[12/15/1951 - 11/30/74] 54
Most Consecutive Losses When Scoring 100	[Five times] 1
Most Consecutive 100-Point Games	3, three times
	vs. Michigan, NC A&T and Davidson in 1999-00
	vs. Army, Western Carolina and SC State in 1996-97
	and vs. Harvard, Canisius and Northwestern in 1989-90
Most Frequent 100-Point Game Opponent	[last in 2003] Virginia, 18 times
Most 100-Point Games in a Season	[1964-65] 9
Under Mike Krzyzewski	[home: 94-0; away: 17-3; neutral: 11-0] 122-3
When Opponent Scores 100 Points	5-33
When Both Teams Score 100 Points	5-6

OPPONENTS' 100-POINT GAMES (CHRONOLOGICAL ORDER)

Date	Opponent	Loc	W/L	Score
12/22/52	George Washington	Α	L	87-113
12/29/56	NC State	N	L	80-102
12/12/58	West Virginia	Α	L	63-101
2/14/61	Wake Forest	Α	L	89-103
12/10/67	UCLA	Α	L	87-107
3/18/68	St. Peter's	N	L	71-100
12/2068	Wake Forest	N	L	78-106
12/8/73	Virginia	Α	L	82-104
2/2/74	Maryland	Α	L	83-104
2/20/74	NC State	Α	L	87-113
12/20/1974	Louisiana State	N	L	95-105
1/22/75	Wake Forest	Α	L	109-122
2/8/75	Maryland	Н	L	80-104
2/15/75	Clemson	Α	L	66-100
1/2/76	NC State	N	L	95-104
1/14/76	Clemson	Α	L (ot)	96-102
1/24/76	NC State	Α	L	101-106
2/7/76	Maryland	Α	L	91-102

Date	Opponent	Loc	W/L	Score
2/2/80	Maryland	Α	L	82-101
12/8/82	Virginia	Н	L	91-104
1/22/83	North Carolina	Α	L	82-103
2/5/83	Virginia	Α	L	84-105
2/19/83	Wake Forest	Α	L	104-110
2/21/83	Maryland	Н	L	90-101
3/5/83	North Carolina	Н	L	81-105
3/11/83	Virginia	N	L	66-109
1/24/87	Clemson	Α	W (ot)	105-103
12/10/88	Miami	0	W	117-102
12/9/89	Michigan	Α	L (ot)	108-113
2/10/90	Maryland	Α	W (ot)	114-111
4/2/90	UNLV	N	L	73-103
2/24/91	Arizona	Α	L (20t)	96-103
3/28/92	Kentucky	N	W (ot)	104-103
2/2/95	North Carolina	Н	L (20t)	100-102
2/26/95	UCLA	Α	L	77-100
1/5/00	Virginia	Α	W (ot)	109-100
2/11/09	North Carolina	Н	L	87-101
2/25/20	Wake Forest	Α	L (20t)	101-113

Overtime Games

DUKE'S OVERTIME GAMES (CHRONOLOGICAL ORDER)

Date 3/2/2021	Opponent Georgia Tech		Loc A	W/L L	Score 77-81
2/27/2021	Louisville		Н	L	83-85
2/25/2020	Wake Forest	20T	Α	L	101-113
2/8/2020	North Carolina		Α	W	98-96
11/26/2019	Stephen F. Austin		Н	L	83-85
1/14/2019	Syracuse		Н	L	91-95
3/25/2018	Kansas		N	L	81-85
11/24/2017	Texas		N	W	85-78
3/10/2016	Notre Dame		N	L	79-84
12/19/2015	Utah		N	L	75-77
2/25/2015	Virginia Tech		A	W	91-86
2/18/2015	North Carolina		H	W	92-90
2/1/2014	Syracuse		Ä		89-91
2/25/2012	Virginia Tech		H	W	70-65
	Miami		H	L	74-78
2/3/2012					
2/7/2009	Miami		H	W	78-75
12/20/2007	Pittsburgh		N	L	64-65
3/8/2007	NC State		N	L	80-85
2/1/2007	Virginia		A	L	66-68
1/6/2007	Virginia Tech		Н	L	67-69
2/4/2006	Florida State		Н	W	97-96
2/12/2005	Maryland		Α	L	92-99
3/14/2004	Maryland		N	L	87-95
2/5/2004	North Carolina		А	W	83-81
2/13/2003	Wake Forest	20T	A	L	80-94
2/18/2001	Kentucky		N	W	95-92
1/27/2001	Maryland		A	W	98-96
2/3/2000	North Carolina		A	W	90-86
	NC State		H	W	92-88
1/19/2000					
1/5/2000	Virginia		A	W	109-100
12/4/1999	DePaul		H	W	84-83
11/11/1999	Stanford		N	L	79-80
1/24/1999	St. John's		A	W	92-88
1/7/1997	Clemson		Α	L	82-86
12/5/1996	Florida State		Н	W	72-66
2/17/1996	NC State		Н	W	79-76
2/7/1996	Georgia Tech		Α	L	71-73
2/2/1995	North Carolina	20T	Н	L	100-102
1/14/1995	Virginia	20T	Н	L	88-91
1/24/1993	Florida State		A	L	88-89
1/4/1993	Oklahoma		H	W	88-84
3/28/1992	Kentucky		N	W	104-103
12/14/1991	Michigan		A	W	88-85
2/24/1991	Arizona	20T	A	L	96-103
		201	N N	W	79-78
3/24/1990	Connecticut				
2/10/1990	Maryland		Α	W	114-111
1/24/1990	NC State		Н	W	85-82
12/9/1989	Michigan		A	L	108-113
2/20/1988	Kansas		Α	W	74-70
3/6/1987	NC State		N	L	64-71
2/15/1987	Notre Dame		Α	L	66-70
1/31/1987	Wake Forest		Α	W	62-60
1/24/1987	Clemson		Α	W	105-103
1/30/1985	Wake Forest		A	W	76-70
1/17/1985	Wake Forest		H	L	89-91
1/14/1985	Maryland		A	L	76-78
3/9/1984	Georgia Tech		N N	W	67-63
3/3/1984		20T	A	L	83-96
	North Carolina	201			
2/23/1984	NC State		A	W	73-70
2/18/1984	Wake Forest		Н	W	79-77
2/24/1982	Clemson	30T	Н	W	73-72
2/8/1982	UNC Wilmington		Н	W	67-57
11/28/1981	Vanderbilt	20T	Н	L	75-76
2/28/1981	North Carolina		Н	W	66-65
2/25/1981	Clemson		А	L	52-54
12/9/1980	Vanderbilt		Α	W	72-69
2/20/1980	Clemson		Н	W	87-82
1/9/1980	Clemson		A	L	82-87
12/29/1979	Cincinnati		H	W	87-75
12/21/1979	Boston College		N	W	70-64
11/17/1979	Kentucky		N	W	82-76
			N N		
12/29/1978	Ohio State			L	84-90
12/10/1977	Southern Cal		Α	L	81-87
2/5/1977	Maryland		Н	L	64-65
1/17/1977	Virginia		Α	W	82-74
1/12/1977	Clemson		Н	L	73-80
12/14/1976	Connecticut		N	W	64-62
3/4/1976	Maryland		N	L	78-80
1/21/1976	Wake Forest		Н	W	97-93
					96-102
1/14/1976	Clemson		Α	L	70-107

Date	Opponent		Loc	W/L	Score
1/3/1975	North Carolina		N	W	99-96
3/2/1974	North Carolina		Α	L	92-96
1/3/1973	Virginia		Α	L	74-80
2/23/1972	NC State		Н	W	74-73
12/7/1971	Pennsylvania		Н	L	49-50
3/27/1971	St. Bonaventure		N	L	88-92
2/18/1970	Davidson		Α	W	79-76
1/7/1970	Wake Forest		Н	W	78-72
12/1/1969	Virginia Tech	20T	N	W	66-63
2/19/1969	Davidson		Α	L	80-88
3/2/1968	North Carolina	30T	Н	W	87-86
1/14/1967	Maryland		Α	W	72-69
2/22/1966	Wake Forest		Α	L	98-99
12/21/1965	Michigan		N	W	100-93
2/9/1965	NC State		Н	W	78-67
12/30/1964	Ohio State	20T	Α	W	94-89
12/10/1964	Navy		N	W	93-87
1/25/1964	Tennessee		N	W	67-65
12/11/1963	Vanderbilt		Α	L	92-97
2/25/1961	North Carolina		Α	L	66-69
1/11/1961	Virginia		Α	W	92-90
12/3/1960	Louisiana State		Н	W	80-74
3/7/1958	Maryland		N	L	65-71
2/25/1958	Virginia	30T	Α	L	68-70
1/11/1958	NC State	20T	Н	W	76-75
12/28/1957	Wake Forest		N	W	79-75
12/21/1957	Pittsburgh	20T	Α	L	84-87

Date 2/2/1957	Opponent Navy		Loc A	W/L L	Score 69-71
3/4/1955	Virginia		N	W	90-77
2/19/1953	William & Mary		Α	L	82-85
2/12/1953	Wake Forest		Α	W	101-99
2/9/1952	Navy		Α	W	70-68
1/5/1952	NC State		Н	L	70-72
1/6/1951	NC State		Н	L	71-77
2/11/1950	George Washington	20T	Α	L	55-62
12/17/1949	Washington & Lee		Α	W	81-67
1/9/1947	NYU	20T	Α	L	61-64
2/28/1946	NC State		N	W	44-38
1/9/1946	North Carolina		Α	W	51-46
1/1/1944	Long Island		Α	L	57-59
2/27/1942	North Carolina		Н	W	41-40
2/13/1941	Wake Forest		Н	W	42-41
2/12/1940	Clemson		Н	W	39-37
3/20/1937	NC State		Н	W	36-33
3/17/1937	VMI		Α	L	31-32
2/6/1936	North Carolina		Α	W	36-34
3/6/1935	Navy		Α	L	38-44
2/20/1932	Maryland		Н	L	18-20
2/8/1932	Tennessee		Α	L	31-32
1/9/1932	William & Mary		Н	W	28-20
2/20/1922	Florida		Α	L	26-33
1/13/1920	Elon		Α	W	18-16
1914	NC State		Н	W	33-25

Game decided in single overtime, except where noted

DUKE OVERTIME FACTS

Duke Overtime Record	71-63 (.530)
Home Overtime Record	28-16
Overtime Record at Cameron Indoor Stadium	25-15
Away Overtime Record	27-33
Neutral Site Overtime Record	16-14
Longest Win Streak	[12/4/1999 - 12/18/2001] 6
Longest Losing Streak	[1/24/1993 - 2/7/1996]; [1/6/2007 - 12/20/07] 4
Single Overtime Games	[65-51] 116
Double Overtime Games	[4-11] 15
Triple Overtime Games	[2-1] 3
Most Frequent Overtime Opponent	[last in 2007] NC State, 14 times
Most Overtime Games in a Season	[1957-58, 1979-80 & 1999-2000] 5
Most Overtime Periods in a Season	[1957-58] 9
Under Mike Krzyzewski	[home: 14-7; away: 15-15; neutral: 5-8] 34-30



A L 96·102 | Christian Laettner's game-winner at the buzzer versus Kentucky propelled Duke to the Final Four in 1992. It became known in college basketball circles as "The Shot."

Opponent Records

TEAM, GAME

TEAM, GAME	
MOST POINTS	
By Wake Forest (a), 1/22/1975	122
George Washington (a), 12/22/1952	113
NC State (a), 2/20/1974	113
Michigan (a), 12/9/1989	113
Wake Forest (a), 2/25/2020 Maryland (a), 2/10/1990	113
Mai yiaiiu (a), 2/10/1990	
MOST FIELD GOALS MADE By Wake Forest (a), 1/22/1975	49
FEWEST FIELD GOALS MADE By NC State (n), 3/8/1968	4
MOST FIELD GOAL ATTEMPTS	100
By NC State (a), 2/20/1974 Vanderbilt (h), 12/11/1962	100 100
FEWEST FIELD GOAL ATTEMPTS By NC State (n), 3/8/1968	
HIGHEST FIELD GOAL PCT.	
By Georgetown (a), 1/30/2010	[33-46] .717
LOWEST FIELD GOAL PCT. By Ft. Bragg (h), 1/2/1945	.126
MOST 3-POINT FIELD GOALS MADE By Wake Forest (n), 3/10/1995	16
MOST 3-POINT FIELD GOAL ATTEMPTS By Kansas (n), 3/25/2018	36
MOST FREE THROWS MADE	
By Wake Forest (n), 12/20/1968	42
FEWEST FREE THROWS MADE	
By Georgia Southern (h), 12/15/2015	0
Georgia Tech (h), 1/7/2014	0
Georgia Tech (h), 2/3/1982 Maryland (h), 2/18/1978	0
MOST FREE THROW ATTEMPTS By Virginia (a), 2/22/1955	55
FEWEST FREE THROW ATTEMPTS	
By NC State (n), 12/1/1978	1
Maryland (h), 2/18/1978	1
MOST FREE THROWS MADE, NO MISSES By NC State (a), 2/25/1970	[17-17] 1.000
LOWEST FREE THROW PCT. Coordia Southern (b) 12/15/2015	[0-41 000
By Georgia Southern (h), 12/15/2015 Georgia Tech (h), 1/7/2014	[0-4] .000 [0-6] .000
Georgia Tech (h), 2/3/1982	[0-7] .000
Maryland (h), 2/18/1978	
MAGE REPOUNDS	
MOST REBOUNDS By Wake Forest (n), 12/20/1968	68
MOST ASSISTS	
By Clemson (a), 2/26/1986	36
MOST PERSONAL FOULS By North Carolina (a), 2/6/1953	39
FEWEST PERSONAL FOULS	
By Washington & Lee (a), 2/16/1939 Oklahoma State (a), 12/19/1939	4
MOST DISQUALIFICATIONS	
By 5X; last by Maryland (a), 2/10/1990	5

INDIVIDUAL RECORDS, GAME	
POINTS	D4-
Rk Name, Opponent, Date 1. Ernie Beck, Pennsylvania (n), 12/30/1952	Pts 47
2. Don Hennon, Pittsburgh (a), 12/21/1957	45
Kenny Carr, NC State (n), 1/2/1976	45
4. Dickie Hemric, Wake Forest (h), 2/12/1953	44
Kenny Higgs, LSU (n), 12/20/1974	44
Kenny Carr, NC State (a), 1/24/1976	44
7. Grady Wallace, South Carolina (h), 2/23/1957	43
8. Buzzy Wilkinson, Virginia (n), 3/4/1954	42
9. Grady Wallace, South Carolina (n), 3/7/1957	41
Jack Givens, Kentucky (n), 3/27/1978	4
Len Bias, Maryland (h), 1/25/1986	40
12. 7x; last Bootsy Thornton, St. John's (a), 1/24/1999	40
MOST FIELD GOALS MADE	20
1. Don Hennon, Pittsburgh (a), 12/21/1957 2. Ernie Beck, Penn (n), 12/30/1952	20
2. Ernie Beck, Penn (n), 12/30/1952 Lew Alcindor, UCLA (a), 12/10/1966	18 18
Kenny Carr, NC State (n), 1/2/1976	18
Jack Givens, Kentucky (n), 3/27/1978	18
Ralph Sampson, Virginia (n), 12/8/1982	18
MOST FIELD GOAL ATTEMPTS	
1. Buzzy Wilkinson, Virginia (n), 3/4/1954	44
2. Don Hennon, Pittsburgh (a), 12/21/1957	42
3. Grady Wallace, South Carolina (n), 3/7/1957	40
4. Rod Hundley, West Virginia (n), 12/27/1956	32
Grady Wallace, South Carolina (h), 2/23/1957	32 32
Al Thornton, Florida State (h), 2/4/2006	32
HIGHEST FIELD GOAL PCT.	
1. Larry Miller, North Carolina (n), 3/11/1967	[13-14] .929
2. Ben Coleman, Maryland (a), 2/11/1984	[11-12] .917
3. Devin Gray, Clemson (h), 1/27/1992 Rasheed Wallace, North Carolina (h), 2/2/1995	[10-11] .909
5. Cazzie Russell , Michigan (a), 12/21/1963	[10-11] .909 [9-10] .900
Lee Raker, Virginia (a), 1/31/1981	[9-10] .900
Reggie Johnson, Miami (h), 1/2/2011	[9-10] .900
Jerome Hill, Gardner-Webb (h), 12/16/2013	[9-10] .900
Minimum 10 field goal attempts	
MOST 3-POINT FIELD GOALS MADE	
1. Randolph Childress, Wake Forest (n), 3/10/1995	8
Jimmy Baron, Rhode Island (h), 11/16/2008	8
Mark Mocnik, Campbell (n), 3/19/1992	7
Tyrone Perry, Delaware (h), 12/19/1995	1
Bootsy Thornton, St. John's (a), 1/24/1999	ī
MOST 3-POINT FIELD GOAL ATTEMPTS 1. Mark Karcher, Temple (n), 3/21/1999	15
2. Dennis Scott, Georgia Tech (n), 3/10/1990	13
Mark Mocnik, Campbell (n), 3/19/1992	13
Curtis Staples, Virginia (n), 3/5/1998	13
Bryce Brown, Auburn (n), 11/20/2018	13
6. 12x; last Malik Newman, Kansas (n), 3/25/2018	12
3-POINT FIELD GOAL PCT.	
1. Tim Mullen, Virginia (a), 2/5/1983	[5-5] 1.000
Joel Berry II, North Carolina (a), 3/4/2017	[5-5] 1.000
Jerome Robinson, Boston College (a), 12/9/2017	[5-5] 1.000
4. Tyrone Perry, Delaware (h), 12/19/1995 5. Marc Campbell, Clamson (h), 1/29/1983	[7-8] .875
5. Marc Campbell, Clemson (h), 1/29/1983 Exree Hipp, Maryland (h), 1/28/1995	[5-6] .833
Lakista McCuller, NC State (a), 2/18/1995	[5-6] .833 [5-6] .833
Devin Smith, Virginia (a), 1/11/2004	[5-6] .833
Minimum five three-point field goal attempts	[5 0] .000
MOST FREE THROWS MADE	
1. Bob Zeitz, NC State (n), 12/29/1956	22
2. Grady Wallace, South Carolina (h), 2/23/1957	2
York Larese, North Carolina (n), 12/29/1959	2
4. Dickie Hemric, Wake Forest (h), 2/19/1955	20
5. Buzzy Wilkinson, Virginia (a), 2/22/1955	18

MOS	ST FREE THROWS ATTEMPTED	
1.	■ Dickie Hemric, Wake Forest (h), 2/19/1955	26
2.	Buzzy Wilkinson, Virginia (a), 2/22/1955	25
3.	Grady Wallace, South Carolina (h), 2/23/1957	23
4.		22
_ 5.	Buzzy Wilkinson, Virginia (n), 3/4/1954	22
мо	CT FREE TUROWS MARE NO MISSES	
	ST FREE THROWS MADE, NO MISSES	21
1.	York Larese, North Carolina (n), 12/29/1959	21
2.	John Roche, South Carolina (a), 2/14/1970	15
	Carlos Yates, George Mason (h), 1/3/1983	15
5.	Bryant Crawford, Wake Forest (a), 1/28/2017 Kenny Higgs, LSU (n), 12/20/1974	15 14
Э.		14
7	Mark Price, Gerogia Tech (n), 3/9/1985	13
7		12
8.	Jeff Jones, Virginia (h), 1/30/1982 Todd Fuller, NC State (a), 1/18/1996	12
_	Jason Capel, North Carolina (h), 3/3/2002	12
REB	OUNDS	
1.	Clyde Lee, Vanderbilt (a), 12/11/1963	26
2.		24
3.		23
4.		22
	Lew Alcindor, UCLA (a), 12/10/1966	22
	Zach Auguste, Notre Dame (n), 3/10/2016	22
	ISTS	
1.	Jerry Kroll, Davidson (a), 2/19/1969	19
	Anthony Jenkins, Clemson (a), 2/26/1986	19
	Craig Neal, Georgia Tech (a), 2/28/1988	19
4.	4x; last Jason Kidd, California (n), 3/20/1993	14
RI O	CKS	
1.		10
2.	Robert Siler, Wake Forest (h), 1/14/1991	9
3.	Scott VanSchaardenburg, The Citadel (a), 1/16/1991	8
J.	Acie Earl, Iowa (n), 3/21/1992	8
5.	7x; last Hassan Martin, Rhode Island (n), 11/20/2016	7
	The fact tracean martin, thread island (ii), ii, 29, 2010	·
STE	ALS	
1.	Kenny Anderson, Georgia Tech (a), 1/30/1991	8
2.	Kenny Carr, NC State (h), 2/18/1976	7
	Clyde Austin, NC State (n), 11/27/1976	7
	Dudley Bradley vs. North Carolina (n), 3/3/1979	7
	Spud Webb, NC State (n), 2/20/1985	7
	Chris Corchiani, NC State (a), 1/26/1989	7
_	K.C. Rivers, Clemson (v), 2/4/2009	7
MIN	LITES DI AVED	
MIN 1.	Larry Miller, North Carolina (h), 3/2/1968	55
2.		53
3.		52
J.	Charles Green, East Carolina (h), 11/27/1982	52
-5	Fred Gilliam, Clemson (h), 2/24/1982	51
	Sandin, olembon (n), E/E7/170E	JI

■ - Cameron Indoor Stadium record

INDIVIDUAL RECORDS, CAREER

MOST POINTS

	,, , , , , , , , , , , , , , , , , , , ,	
1.	Dickie Hemric, Wake Forest, 1954-57	[9 Games] 270
2.	Len Chappell, Wake Forest, 1960-63	[10 games] 255
3.	Lennie Rosenbluth, North Carolina, 1954-56	[9 games] 251
	Phil Ford, North Carolina, 1975-78	[11 games] 251
5.	Bob Leonard, Wake Forest, 1964-66	[10 games] 240
6.	Len Bias, Maryland, 1983-86	[10 Games] 237
7.	Rod Griffin, Wake Forest, 1975-78	[13 Games] 228
8.	Al Wood, North Carolina, 1978-81	[14 Games] 222
9.	Kenny Carr, NC State, 1975-78	[8 Games] 217
10.	Skip Brown, Wake Forest, 1974-77	[10 Games] 194
	Conference: Cazzie Russell, Michigan, 1964-66 (4 Games)	- 104; John Gerdy,
David	son, 1979-82 (4 Games) - 103	

Yearly Statistics

Player Groat	_): 20-13; I						
irnat	G	MP	FG-FGA	Pct	FT-FTA	Pct	Reb-Avg	PF-DQ	Ast	TO	BS	St	Pts-Av
ii out	33	-	285-713	.400	261-331	.789	-	128-10	-	-	-	-	831-25
rowder	33	-	110-304	.362	53-70	.757	-	104-6	-	-	-	-	273-8
ork	33	-	104-328	.317	51-83	.614	-	66-2	-	-	-	-	259-7
leming	33		87-295	.295	60-99	.606	_	94-5		_			234-7
eimling	32			.395		.779		80-4		_		_	
			81-205		60-77								222-6
llen	28		57-177	.322	52-86	.605	-	59-2					166-5
ulpan	29	-	45-130	.346	32-49	.653	-	97-9		-		-	122-4
ohnson	29	-	39-118	.331	15-23	.652	-	52-2	-	-	-	-	93-3
atimer	27	-	32-146	.219	12-26	.461	-	41-3	-	-	-	-	76-2
oyce	8	-	3-9	.333	1-5	.200	-	12-2	-	-	-	-	7-0
trauss	3		1-6	.167	0-2	.000		4-0					2-0
owning	7		1-8	.125	1-1	1.000		4-0					3-0
audle	1	-	0-0	.000	0-0	.000	-	0-0	-	-	-	-	0-0
asseter	1	-	0-1	.000	0-0	.000	-	0-0	-	-	-	-	0-0
thers	16	-	22-74	.297	28-36	.778	-	42-3	-	-	-	-	69-4
Ouke	33	_	866-2514	.344	623-888	.702	-	783-48	_	_	_	_	2366-71
pp.	33	_	889-2454	.362	541-849	.637	-	751-41	-	-	-	-	2318-70
FF.													
951-52					RF	CORD): 24-6; H	OMF: 11-	1: AW	AY: 9	9-1: N	FUTE	RAI: 4-4
layer	G	MP	FG-FGA	Pct	FT-FTA	Pct	Reb-Avg	PF-DQ	Ast	TO	BS	St	Pts-Av
roat	30	-	288-700	.411	204-281	.726	229-7.6	107-10	229	-	_	_	780-26
anicki	30		185-487	.380	77-126	.611	476-15.9	87-6	42				447-14
'Emilio	30	-	135-382	.353	65-102	.637	121-4.0	89-6	100	-		-	335-11
rowder	30	-	77-188	.410	29-57	.509	220-7.3	104-8	28	-	-	-	183-6
leming	30	-	51-163	.313	49-93	.527	291-9.7	91-3	65	-	-	-	151-5
acy	21	-	35-83	.422	20-25	.800	80-3.8	42-1	9	-	-	-	90-4
	20	_	29-71	.394	17-29	.595	88-4.4	42-1	11	-			75-3
lasgow													
ohnson	29	-	42-120	.350	19-31	.612	38-1.3	60-0	58	-			103-3
eimling	28	-	20-66	.303	34-52	.654	123-4.4	61-5	20	-	-	-	74-2
ecker	11	-	6-23	.261	10-17	.588	42-3.8	21-2	3	-	-	-	22-2
atimer	28	-	16-47	.341	11-23	.479	39-1.4	29-0	13	-	-	-	43-1
habel	15		5-11	.455	7-10	.700	11-0.7	18-0	10			_	17-
luke	30		889-2341	.380	542-846	.641	1758-58.6	751-42	588				2320-77
)pp.	30	-	757-2282	.331	478-782	.599		707-47		_	-		2019-67
052 52					DE	CODD	. 10 0. 11	омг. о). AW	AV. C)). N	ILIT	DAI. 12
952-53	G	MP	FG-FGA	Pct	FT-FTA	Pct): 18-8; H(Reb-Avg	PF-DQ	Ast	A1: C	5-3; IN BS	St	
layer													Pts-A
anicki	26	-	155-411	.377	126-181	.696	272-10.5	86-6	-	-	-	-	436-16
iegel	26	-	147-361	.404	131-213	.615	189-7.3	93-10	-	-	-	-	425-16
'Emilio	23	-	120-363	.331	96-138	.696	105-4.6	64-3	-	-	-	-	336-14
асу	23	_	74-142	.528	52-73	.712	95-4.1	59-5		_		_	200-8
ecker	24		62-127	.504	56-74	.757	198-8.3	54-2					180-7
elmont	22	-	42-120	.350	39-62	.629	54-2.4	40-3	-	-	-	-	123-5
layer	25	-	40-101	.396	58-83	.699	121-4.8	65-3	-	-	-	-	138-5
habel	25	-	42-102	.414	36-47	.766	47-1.9	66-4	-	-	-	_	120-4
	19	_		.342		.694	78-4.1	25-0				_	79-4
amley			27-79		25-36								
)riesell	22	-	24-67	.358	17-39	.436	59-2.7	47-1	-	-	-	-	65-3
ashman	16	-	14-51	.275	16-24	.667	45-2.8	28-1	-	-	-	-	44-2
urner	10	-	12-28	.429	0-1	.000	6-0.6	8-0	-	-	-	-	24-2
eters	9	-	3-6	.500	4-6	.667	2-0.2	9-0		_			10-
										_		_	
luke	26 26		762-1958	.389	656-977	.672	1271-48.8	644-38					2180-83 2039-78
)pp.	20												2039-10
953-54	l				RF	CURL): 22-6; H	OMF: 10	-1· ΔW	ΙΔΥ۰	8-2· I	NFIII	Γ Ρ ΔΙ · Δ-
layer	G	MP	FG-FGA	Pct	FT-FTA	Pct	Reb-Avg	PF-DQ	Ast	TO	BS.	St	Pts-A
-		-							-	-	_	_	
anicki 'Emilia	27		140-385	.365	84-122	.689	175-6.5	82-3		_			364-13
'Emilio	27	_	138-380	.363	81-123	.659	104-3.9	74-4	-	-			357-13
layer	27	_	114-280	.407	121-153	.791	265-9.8	88-5	_	_	_	_	349-12
elmont	27	-	129-322	.401	77-107	.720	106-3.9	70-2	-	-	-	-	335-12
асу	26	-	49-112	.433	60-96	.625	89-3.4	35-0	-	-	-	-	158-
oherty	27	_	58-142	.408	37-52	.712	134-5.0	91-4	_	_	_	_	153-5
riesell	23		41-90	.456	34-63	.540	48-2.1	29-1		_			116-
lorgan	25	-	46-109	.422	36-59	.610	132-5.3	71-3	-	-	_	-	128-
ecker	25	-	44-94	.468	22-30	.730	110-4.4	50-1	-	-	-	-	110-4
habel	21	-	32-68	.471	13-21	.619	18-0.9	31-0	-	-	-	-	77-3
obin	23	-	26-72	.361	25-52	.481	54-2.3	54-0	-	-	-	-	77-3
urner	20		12-31	.387	2-5	.400	17-0.8	12-0					26-1
uke	27	-	829-2085	.398	592-883	.671	1252-46.4	687-53		_	_	_	2250-83
pp.	27	-	-	-	-	-	-	-	_	_	-	_	1877-69
954-55	,				RE	CORD): 20-8; H	IOME: 9-	1; AW	AY: 8	3-3; N	EUT	
layer	G	MP	FG-FGA	Pct	FT-FTA	Pct	Reb-Avg	PF-DQ	Ast	TO	BS	St	Pts-A
layer	28	-	217-509	.426	173-229	.755	348-12.4	101-9	-	-	-	-	607-2
elmont	28	-	160-436	.370	120-168	.710	137-4.9	73-1	-	-	-	-	440-15
	28	_	107-248	.440	78-134	.580	255-9.1	113-13	_	_	_	_	292-10
ornan		_										_	
	13		41-121	.340	21-30	.700	67-5.2	39-3					103-7
obin	28	-	93-278	.333	22-33	.667	29-2.8	17-1	-	-	-	-	208-7
obin urner		-	69-162	.430	37-65	.570	72-3.0	43-1	-	-	-	-	175-7
obin urner	24		72-181	.400	51-80	.640	166-5.9	61-4	-	-	-	-	195-6
obin urner alfbus	24	-		.333	39-54	.720	134-4.8	51-2		_		_	167-5
obin urner alfbus akata	28		64-196		26-44								
obin urner alfbus akata amley	28 28	-	64-196		/h-44	.590	111-4.6	54-0		-	-	-	136-5
obin urner alfbus akata amley oherty	28 28 25	-	55-118	.460		2.11							
obin urner alfbus akata amley oherty osenthal	28 28 25 16	-	55-118 15-42		6-13	.461	20-1.3	4-0	-	-	-	-	
obin urner alfbus akata amley oherty osenthal	28 28 25 16	-	55-118 15-42	.460 .360	6-13			4-0 20-1	-	-	-	-	36-2
obin urner alfbus akata amley oherty osenthal huemmel	28 28 25 16 18	-	55-118 15-42 6-25	.460 .360 .240	6-13 1-9	.111	5-0.3	20-1	-	-	-	-	36-2 13-0
lorgan bbin urner alfbus akata amley oherty osenthal huemmel lackburn	28 28 25 16 18	- - - -	55-118 15-42 6-25 4-10	.460 .360 .240 .400	6-13 1-9 3-10	.111 .300	5-0.3 1-0.1	20-1 1-0		-	-	-	36-2 13-0 11-
obin urner alfbus akata amley oherty osenthal huemmel lackburn thers	28 28 25 16 18 11 6	-	55-118 15-42 6-25 4-10 0-9	.460 .360 .240 .400 .000	6-13 1-9 3-10 3-4	.111 .300 .750	5-0.3 1-0.1 4-0.8	20-1 1-0 5-0	-	-	-	- - -	36-2 13-0 11-0 3-0
obin urner alfbus akata amley oherty osenthal huemmel lackburn	28 28 25 16 18	- - - -	55-118 15-42 6-25 4-10	.460 .360 .240 .400	6-13 1-9 3-10	.111 .300	5-0.3 1-0.1	20-1 1-0	-	-	-	-	36-2 13-0 11-

1955-56													
1955-56													
Diamer		ир	FC FC4	Dat			: 19-7; HO						
Player	G	MP	FG-FGA	Pct	FT-FTA	Pct	Reb-Avg	PF-DQ	Ast	TO	BS	St	Pts-A
Mayer	25		195-452	.431	163-208	.784	220-8.8	93-4		-	_	_	553-2
Belmont	26		140-381	.367	160-210	.761	123-4.7	76-3				_	440-1
Morgan	26		96-254	.377	101-137	.737	256-9.8	76-5		-			293-1
Kalfbus	14	-	43-98	.430	30-59	.650	44-3.0	25-1	-	-	-	-	116-
Harris	26	-	88-223	.367	39-59	.661	73-2.8	64-2	-	-	-	-	203-
akata	25	-	73-178	.410	48-73	.657	179-7.1	59-3	-	-	-	-	203-
Newcome	26	-	58-155	.374	22-37	.594	90-3.4	46-1	-	-	-	-	138-
Allen	13	-	13-37	.351	15-26	.577	21-1.6	10-0	-	-	-	-	41
Schmidt	18		13-39	.333	18-37	.486	24-1.3	22-0	-	-	-	_	44-
Rosenthal	7		5-8	.620	3-5	.600	3-0.4	1-0			_	_	13-
	15			.254	7-14	.500	33-2.2	28-1				_	27-
Buhowsky			10-39										
Cashman	14		12-44	.272	1-3	.333	15-1.1	9-0					25.
Clement	4	-	3-9	.333	0-0	.000	11-2.9	5-0	-	-	-	-	6-
Bryson	7	-	1-5	.200	0-0	.000	2-0.5	5-0	-	-	-	-	2-(
Duke	26	-	744-1922	.387	607-868	.699	1094-41.1	519-20	-	-	-	-	2095-80
Орр.	26		581-1617	.350	633-907	.697	1096-42.1	490-14	-	-	-	-	1815-69
1956-57					RE	CORD	: 13-11; H()ME: 8-1	: AWA	Y: 2-	-6: NI	EUTF	RAL: 3-4
Player	G	MP	FG-FGA	Pct	FT-FTA	Pct	Reb-Avg	PF-DQ	Ast	TO	BS	St	Pts-A
Newcome	24	-	148-360	.411	61-103	.592	273-11.4	59-2	-	-	-	-	357-1
									_	_	_	_	
Allen	22		77-195	.395	139-188	.739	62-2.8	43-2					293-1
larris	24		108-298	.362	59-75	.787	84-3.5	69-1	-	-	-	-	275-1
/ernon	24	-	92-233	.395	49-67	.731	71-2.9	24-0	-	-	-	-	233-
Clement	24	-	82-198	.414	68-100	.680	169-7.0	75-4	-	-	-	-	232-
Schmidt	24	-	78-191	.408	61-94	.649	188-7.8	78-6	-	-	-	-	217-
Robertson		-	64-161	.398	33-64	.516	131-5.5	60-5	-	-	-	-	161-
Miller	23	-	37-95	.389	22-33	.667	46-2.0	28-0	-	-	-	-	96-
Barrett	6		3-9	.333	6-7	.857	15-2.5	8-0	_	_	_	_	12-7
	10		5-17	.294	3-5	.600	4-0.4	5-0					
Vatson									-			-	13-
Bryson	6	-	1-15	.067	0-0	.000	6-1.0	7-0		-			2-1
Marco	2	-	0-3	.000	0-2	.000	1-0.5	3-0	-	-	-	-	0-0
Duke	24		695-1775	.392	501-738	.679	1050-43.8	459-20	-	_	_	-	1881-78
Opp.	24		651-1723	.378	536-773	.693	1081-45.0	438-18	_	_	_	_	1848-7
957-58					RF	CORD	: 18-7; HO	MF · 9-0	• AW	۱Y۰ 5	-5· N	FUT	RAI · 4-
Player	G	MP	FG-FGA	Pct	FT-FTA	Pct	Reb-Avg	PF-DQ	Ast	TO	BS	St	Pts-A
lewcome	25	_	129-321	.402	73-116	.629	237-9.5	74-4	_	_	_	_	331-1
Allen	23	_	76-172	.442	134-180	.742	70-3.4	44-0	_		_	_	286-1
									_	_	_	_	
/ernon	25		130-307	.423	45-65	.692	85-3.4	37-0					305-1
Schmidt	25		102-195	.523	94-142	.662	197-7.9	68-5	-		-		298-1
larris	25	-	98-247	.397	70-91	.769	96-3.8	67-2	-	-	-	-	266-10
.akata	15		11-38	.290	20-28	.714	49-3.3	35-2	-	-	-	-	42-7
Boyd	17	-	19-69	.275	10-18	.556	17-1.0	31-1	-	-	-	-	48-7
Clement	20	-	19-59	.373	15-25	.600	44-2.2	31-2	-	-	-	-	53-
Robertson		-	22-69	.319	8-17	.411	60-3.0	31-0	-	-	-	-	52-
Miller	16	-	8-26	.308	5-7	.710	17-1.9	8-0	-	-	-	-	21-
Vatson	3	_	2-5	.400	2-4	.500	4-1.8	5-0	_	_	-	-	6-7
Bateman	14	_	10-39	.256	1-8	.125	41-2.9	23-2	_		_	_	21-
	6	_	0-2	.000	0-2	.000	1-0.2	3-0	_	_	_	_	0-0
loyce	3											_	
Barrett Duke	25		0-0	.000	0-0 477-703	.000	3-1.0	3-0 460-18	_		_	_	0-0 1729-69
							921-36.8			_		_	1129-03
			626-1549 581-1484	.406			1019-40.4		-	-	-	-	1604-65
	25	-	626-1549 581-1484	.392	462-655	.705	1019-40.4	478-20	-	-	-	-	1604-65
^{)pp.} 958-59	25	-	581-1484	.392	462-655 RE	.705 CORD	: 13-12; H	478-20 OME: 7-3	•				RAL: 3-
)pp. 958-59 Player	25 G	MP	581-1484 FG-FGA	.392 Pct	462-655 RE FT-FTA	.705 CORD Pct	: 13-12; H Reb-Avg	478-20 OME: 7-3 PF-DQ	- B; AW Ast	- AY: 3	- B-7; N BS	EUT St	RAL: 3-
Opp. 1958-59 Player Youngkin	25 G 25	MP -	581-1484 FG-FGA 136-266	.392 Pct .512	462-655 RE FT-FTA 127-212	.705 CORD Pct .600	: 13-12; H Reb-Avg 277-11.1	478-20 OME: 7-3 PF-DQ 78	Ast -		BS		RAL: 3- Pts-A 399-1
Opp. 1958-59 Player Youngkin Hurt	G 25 24	MP	FG-FGA 136-266 134-379	.392 Pct .512 .354	462-655 RE FT-FTA 127-212 108-140	.705 CORD Pct .600 .760	: 13-12; H Reb-Avg 277-11.1 197-8.9	478-20 OME: 7-3 PF-DQ 78 80	Ast - -		BS - -	St - -	RAL: 3- Pts-A 399-1: 376-1
Opp. 1958-59 Player Youngkin Hurt Kistler	G 25 24 25	MP - -	FG-FGA 136-266 134-379 109-273	Pct .512 .354 .400	RE FT-FTA 127-212 108-140 32-48	.705 CORD Pct .600 .760 .668	: 13-12; H Reb-Avg 277-11.1 197-8.9 225-9.0	478-20 OME: 7-3 PF-DQ 78 80 63	Ast - - -	T0 - -	BS - - -	St - -	RAL: 3- Pts-A 399-1: 376-1 250-10
Opp. 1958-59 Player Youngkin Hurt Kistler Trye	G 25 24 25 25	MP - -	FG-FGA 136-266 134-379 109-273 72-221	Pct .512 .354 .400 .326	RE FT-FTA 127-212 108-140 32-48 80-109	.705 CORD Pct .600 .760 .668 .734	: 13-12; H Reb-Avg 277-11.1 197-8.9 225-9.0 56-2.2	478-20 OME: 7-3 PF-DQ 78 80 63 62	Ast - - - -	T0 - - -	BS	St - -	RAL: 3- Pts-A 399-1: 376-1 250-10
958-59 Player Youngkin Hurt Kistler Trye Kast	G 25 24 25 25 21	MP	FG-FGA 136-266 134-379 109-273 72-221 53-161	Pct .512 .354 .400 .326 .329	RE FT-FTA 127-212 108-140 32-48 80-109 13-23	.705 CORD Pct .600 .760 .668 .734 .566	: 13-12; H Reb-Avg 277-11.1 197-8.9 225-9.0 56-2.2 68-3.2	478-20 OME: 7-3 PF-D0 78 80 63 62 28	Ast	T0 - - - -	BS	St - - - -	Pts-A 399-1: 376-1 250-1(224-1
958-59 Player Youngkin Hurt Kistler Trye Kast Boyd	G 25 24 25 25 21 10	MP	FG-FGA 136-266 134-379 109-273 72-221 53-161 23-73	.392 Pct .512 .354 .400 .326 .329 .315	RE FT-FTA 127-212 108-140 32-48 80-109 13-23 11-19	.705 Pct .600 .760 .668 .734 .566	: 13-12; H Reb-Avg 277-11.1 197-8.9 225-9.0 56-2.2 68-3.2 30-3.0	478-20 OME: 7-3 PF-DQ 78 80 63 62 28 28	Ast	T0 - - -	BS	St	RAL: 3- Pts-A 399-1! 376-1 250-10 224-1 119- 57-
958-59 Player Youngkin Hurt Kistler Trye Kast Boyd	G 25 24 25 25 21 10	MP	FG-FGA 136-266 134-379 109-273 72-221 53-161	Pct .512 .354 .400 .326 .329	RE FT-FTA 127-212 108-140 32-48 80-109 13-23	.705 CORD Pct .600 .760 .668 .734 .566	: 13-12; H Reb-Avg 277-11.1 197-8.9 225-9.0 56-2.2 68-3.2	478-20 OME: 7-3 PF-D0 78 80 63 62 28	Ast	T0 - - - -	BS	St - - - -	RAL: 3- Pts-A 399-1: 376-1: 250-1(224-1 119- 57- 57-
1958-59 Player Youngkin Hurt Kistler Frye Kast Boyd Robertson	G 25 24 25 25 21 10	MP	FG-FGA 136-266 134-379 109-273 72-221 53-161 23-73	.392 Pct .512 .354 .400 .326 .329 .315	RE FT-FTA 127-212 108-140 32-48 80-109 13-23 11-19	.705 Pct .600 .760 .668 .734 .566	: 13-12; H Reb-Avg 277-11.1 197-8.9 225-9.0 56-2.2 68-3.2 30-3.0	478-20 OME: 7-3 PF-DQ 78 80 63 62 28 28	Ast	T0 - - - -	BS	St	RAL: 3- Pts-A 399-1! 376-1 250-10 224-1 119- 57-
958-59 Player Youngkin Hurt Kistler Frye Kast Boyd Robertson Watson	25 25 24 25 25 21 10 24	MP	FG-FGA 136-266 134-379 109-273 72-221 53-161 23-73 17-55	.392 Pct .512 .354 .400 .326 .329 .315 .309	RE FT-FTA 127-212 108-140 32-48 80-109 13-23 11-19 23-41	.705 Pct .600 .760 .668 .734 .566 .579	: 13-12; H Reb-Avg 277-11.1 197-8.9 225-9.0 56-2.2 68-3.2 30-3.0 64-2.7	478-20 OME: 7-3 PF-D0 78 80 63 62 28 28 34	Ast	T0 - - - -	BS	St	RAL: 3- Pts-A 399-1: 376-1: 250-1(224-1 119- 57- 57-
1958-59 Player Youngkin Hurt Kistler Frye Kast Boyd Robertson Watson	25 25 24 25 25 21 10 24 19	MP	FG-FGA 136-266 134-379 109-273 72-221 53-161 23-73 17-55 20-57 20-56	.392 Pct .512 .354 .400 .326 .329 .315 .309 .351	RE FT-FTA 127-212 108-140 32-48 80-109 13-23 11-19 23-41 13-20 4-9	.705 CORD Pct .600 .760 .668 .734 .566 .579 .561 .650 .444	: 13-12; H Reb-Avg 277-11.1 197-8.9 225-9.0 56-2.2 68-3.2 30-3.0 64-2.7 26-1.4 11-0.8	478-20 OME: 7-3 PF-D0 78 80 63 62 28 28 28 34 31 15	Ast	TO	B\$	St	RAL: 3- Pts-A 399-1: 376-1 250-1(224-1 119- 57- 57- 55-1 44-1
958-59 Player Coungkin Hurt Cistler Crye Cast Boyd Bobertson Watson Morgan Loyce	25 25 24 25 25 21 10 24 19 13	MP	FG-FGA 136-266 134-379 109-273 72-221 53-161 23-73 17-55 20-57 20-56 6-30	.392 Pct .512 .354 .400 .326 .329 .315 .309 .351 .357 .200	RE FT-FTA 127-212 108-140 32-48 80-109 13-23 11-19 23-41 13-20 4-9 6-10	.705 CORD Pct .600 .760 .668 .734 .566 .579 .561 .650 .444	: 13-12; H Reb-Avg 277-11.1 197-8.9 225-9.0 56-2.2 68-3.2 30-3.0 64-2.7 26-1.4 11-0.8 13-1.1	478-20 OME: 7-3 PF-D0 78 80 63 62 28 28 34 31 15 9	Ast	TO	BS	St	RAL: 3- Pts-A 399-1: 376-1 250-1(224- 119- 57- 57- 55- 44- 18-
958-59 Player Youngkin Hurt Kistler Frye Kast Boyd Robertson Watson Morgan Hoyce Bateman	25 25 24 25 25 21 10 24 19 13 12	MP	FG-FGA 136-266 134-379 109-273 72-221 53-161 23-73 17-55 20-57 20-56 6-30 5-17	.392 Pct .512 .354 .400 .326 .329 .315 .309 .351 .357 .200 .294	RE FT-FTA 127-212 108-140 32-48 80-109 13-23 11-19 23-41 13-20 4-9 6-10 7-14	.705 CORD Pct .600 .760 .668 .734 .566 .579 .561 .650 .444 .600 .500	: 13-12; H Reb-Avg 277-11.1 197-8.9 225-9.0 56-2.2 68-3.2 30-3.0 64-2.7 26-1.4 11-0.8 13-1.1 26-2.4	478-20 OME: 7-5 PF-D0 78 80 63 62 28 28 34 31 15 9 18	Ast	TO	BS	St	RAL: 3- Pts-A 399-1: 376-1 250-1(224- 119- 57- 57- 55- 44-: 18- 17-
958-59 Player Youngkin Hurt Kistler Firye Kast Boyd Robertson Watson Morgan Hoyce Bateman Kibright	25 25 24 25 25 21 10 24 19 13 12 11 5	MP	FG-FGA 136-266 134-379 109-273 72-221 53-161 23-73 17-55 20-57 20-56 6-30 5-17 2-6	.392 Pct .512 .354 .400 .326 .329 .315 .309 .351 .357 .200 .294 .333	RE FT-FTA 127-212 108-140 32-48 80-109 13-23 11-19 23-41 13-20 4-9 6-10 7-14	.705 CORD Pct .600 .760 .668 .734 .566 .579 .561 .650 .444 .600 .500 1.000	: 13-12; H Reb-Avg 277-11.1 197-8.9 225-9.0 56-2.2 68-3.2 30-3.0 64-2.7 26-1.4 11-0.8 13-1.1 26-2.4 5-1.0	478-20 OME: 7-3 PF-D0 78 80 63 62 28 28 34 31 15 9 18	Ast	TO	BS	St	RAL: 3- Pts-A 399-l: 376-1 250-l(224-l 119- 57- 57-: 55-: 44-: 18- 17- 8-
958-59 Player Youngkin Hurt Gistler Frye Gast Boyd Robertson Worgan Horgan Holyce Sateman Albright Beal	25 25 24 25 25 21 10 24 19 13 12 11 5	MP	FG-FGA 136-266 134-379 109-273 72-221 53-161 23-73 17-55 20-57 20-56 6-30 5-17 2-6 3-12	.392 Pct .512 .354 .400 .326 .329 .315 .309 .351 .357 .200 .294 .333 .250	RE FT-FTA 127-212 108-140 32-48 80-109 13-23 11-19 23-41 13-20 4-9 6-10 7-14 4-4 1-4	.705 CORD Pct .600 .760 .668 .734 .566 .579 .561 .650 .444 .600 .500 1.000 .250	: 13-12; H Reb-Avg 277-11.1 197-8.9 225-9.0 56-2.2 68-3.2 30-3.0 64-2.7 26-1.4 11-0.8 13-1.1 26-2.4 5-1.0 1-0.3	478-20 OME: 7-3 PF-D0 78 80 63 62 28 28 34 31 15 9 18 4 3	Ast	TO	BS	St	RAL: 3- Pts-A 399-1: 376-1 250-10 224-1 119- 57- 57-: 555-1 44-: 18-: 17- 8-
1958-59 Player Youngkin- Hurt Kistler Krye Kast Koobertson Watson Worgan Horye Kobertson Watson Worgan Horye Kobertson Watson Watson Watson Watson Watson	25 25 24 25 25 21 10 24 19 13 12 11 5 4	MP	FG-FGA 136-266 134-379 109-273 72-221 53-161 23-73 17-55 20-57 20-56 6-30 5-17 2-6 3-12 0-2	.392 Pct .512 .354 .400 .326 .329 .315 .309 .351 .357 .200 .294 .333 .250 .000	RE FT-FTA 127-212 108-140 32-48 80-109 13-23 11-19 23-41 13-20 4-9 6-10 7-14 4-4 1-4	.705 CORD Pct .600 .760 .668 .734 .566 .579 .561 .650 .444 .600 .500 1.000 .250	: 13-12; H Reb-Avg 277-11.1 197-8.9 56-2.2 68-3.2 30-3.0 64-2.7 26-1.4 11-0.8 13-1.1 26-2.4 5-1.0 1-0.3 2-2.0	478-20 OME: 7-2 PF-D0 78 80 63 62 28 28 34 31 15 9 18 4 3 1	Ast	TO	BS	St	RAL: 3- Pts-A 399-1! 376-1 250-1(224-1 119- 57- 57- 55- 44-1 18- 17- 8- 7-
1958-59 Player Youngkin- Hurt Kistler Trye Kast Boodertson Watson Horgan Hoyce Bateman Albright Beal Wayand Barrett	25 24 25 25 25 21 10 24 19 13 12 11 5 4 1		FG-FGA 136-266 134-379 109-273 72-221 53-161 23-73 17-55 20-57 20-56 6-30 5-17 2-6 3-12 0-2	.392 Pct .512 .354 .400 .326 .329 .315 .309 .351 .200 .294 .333 .250 .000 .000	RE FT-FTA 127-212 108-140 32-48 80-109 13-23 11-19 23-41 13-20 4-9 6-10 7-14 4-4 1-4 1-2 0-2	.705 CORD Pct .600 .760 .668 .734 .566 .579 .561 .650 .444 .600 .500 1.000 .250 .500	: 13-12; H Reb-Avg 277-11: 197-8.9 225-9.0 56-2.2 68-3.2 30-3.0 64-2.7 26-1.4 11-0.8 13-1.1 26-2.4 5-1.0 1-0.3 2-2.0 4-1.0	478-20 OME: 7-: PF-D0 78 80 63 62 28 28 34 31 15 9 18 4 3 1	Ast	TO	BS	St	RAL: 3- Pts-A 399-1! 376-1 250-1(224-1 119- 57- 57- 55- 44-1 18- 17- 8- 7- 1-
Opp. 958-59 Player foungkin furt Gistler frye Gast Boyd Bobertson Watson Horgan Hobyce Bateman Hibright Beal Mayand Barrett Horris	25 26 27 27 27 27 20 21 10 24 19 13 12 11 5 4 1 4 1	MP	FG-FGA 136-266 134-379 109-273 72-221 53-161 23-73 17-55 20-57 20-56 6-30 5-17 2-6 3-12 0-2 0-0	.392 Pct .512 .354 .400 .326 .329 .351 .357 .200 .204 .333 .250 .000 .000	RE FT-FTA 127-212 108-140 32-48 80-109 13-23 11-19 23-41 13-20 4-9 6-10 7-14 4-4 1-4 1-2 0-2 0-0 0	.705 CORD Pct .600 .760 .668 .734 .566 .579 .561 .650 .444 .600 .500 1.000 .250	: 13-12; H Reb-Avg 277-11.1 197-8.9 225-9.0 56-2.2 68-3.2 30-3.0 64-2.7 26-1.4 11-0.8 13-11 26-2.4 5-1.0 1-0.3 2-2.0 4-1.0 0-0.0	478-20 OME: 7-7 PF-D0 78 80 63 62 28 34 31 15 9 18 4 3 1 4	Ast	TO	BS	St	RAL: 3- Pts-A 399-1! 376-1 250-1(224-1 119- 57- 57- 55- 44-1 18- 17- 8- 7-
958-59 Player Ooungkin Jurt Gistler Tye Joyd Oobertson Vatson Oorgan Joyd Oobertson Oorgan Joyd Oobertson Oorgan Joyd Oobertson Oorgan	25 26 27 27 27 27 27 28 29 29 29 13 12 11 5 4 1 4 1 -	MP	FG-FGA 136-266 134-379 109-273 72-221 53-161 23-73 17-55 20-57 20-56 6-30 5-17 2-6 3-12 0-2 0-0	.392 Pct .512 .354 .400 .326 .329 .351 .357 .200 .294 .333 .353 .200 .000 .000	RE FT-FTA 127-212 108-140 32-48 80-109 13-23 11-19 23-41 13-20 4-9 6-10 7-14 4-4 1-2 0-2	.705 Pct .600 .760 .760 .668 .734 .566 .650 .444 .600 .500 .1.000 .500 .000	: 13-12; H Reb-Mg 277-11.1 197-8.9 225-9.0 56-2.2 68-3.2 30-3.0 64-2.7 26-1.4 11-0.8 13-1.1 26-2.4 5-1.0 1-0.3 2-2.0 4-1.0 0-0.0 134-5.4	478-20 OME: 7-5 PF-D0 78 80 63 62 28 28 34 31 15 9 18 4 3 1 4 2	Ast	TO	BS	St	RAL: 3- Pts-A 399-l: 376-1-1 250-1(1) 224-1 119- 57- 57- 55-: 44-: 18- 17- 8- 7- 1- 0-0
Opp. 1958-59 Player Youngkin Hurt Kistler Frye Kast Boyd Robertson Morgan Horyce Sateman Morgan Horyce Wayand Barrett Morris FEAM FEAM Duke	25 25 24 25 25 21 10 24 19 13 12 11 5 4 1 4 1 - 25	MP	FG-FGA 136-266 134-379 109-273 72-221 53-161 23-73 17-55 20-57 20-56 6-30 5-17 2-6 3-12 0-2 0-0 0-1	Pct .512 .354 .400 .326 .329 .357 .200 .294 .333 .250 .000 .000 .000	RE FT-FTA 127-212 108-140 32-48 80-109 13-23 11-19 23-41 13-20 4-9 6-10 7-14 4-4 1-4 1-2 0-2 0-0 -	.705 Pct .600 .760 .760 .668 .734 .566 .650 .444 .600 .500 .1000 .250 .000 .000	: 13-12; H Reb-Avg 277-11.1 197-8.9 225-9.0 56-2.2 68-3.2 30-3.0 64-2.7 26-1.4 11-0.8 13-11 26-2.4 5-1.0 1-0.3 2-2.0 4-1.0 0-0.0 134-5.4 1139-45.6	478-20 OME: 7-: PF-D0 78 80 63 62 28 28 34 31 15 9 18 4 2 - 460		T0	BS	St	RAL: 3- Pts-A 399-l: 250-li 119- 57- 57-; 55-: 44-: 18- 17- 8- 7- 1- 0-(
Opp. 1958-59 Player Youngkin Hurt Kistler Frye Kast Boyd Robertson Morgan Horyce Sateman Morgan Horyce Wayand Barrett Morris FEAM FEAM Duke	25 26 27 27 27 27 28 29 29 29 13 12 11 5 4 1 4 1	MP	FG-FGA 136-266 134-379 109-273 72-221 53-161 23-73 17-55 20-57 20-56 6-30 5-17 2-6 3-12 0-2 0-0	.392 Pct .512 .354 .400 .326 .329 .351 .357 .200 .294 .333 .353 .200 .000 .000	RE FT-FTA 127-212 108-140 32-48 80-109 13-23 11-19 23-41 13-20 4-9 6-10 7-14 4-4 1-2 0-2	.705 Pct .600 .760 .760 .668 .734 .566 .650 .444 .600 .500 .1.000 .500 .000	: 13-12; H Reb-Mg 277-11.1 197-8.9 225-9.0 56-2.2 68-3.2 30-3.0 64-2.7 26-1.4 11-0.8 13-1.1 26-2.4 5-1.0 1-0.3 2-2.0 4-1.0 0-0.0 134-5.4	478-20 OME: 7-5 PF-D0 78 80 63 62 28 28 34 31 15 9 18 4 3 1 4 2	Ast	TO	BS	St	RAL: 3- Pts-A 399-l: 376-1-1 250-1(1) 224-1 119- 57- 57- 55-: 44-: 18- 17- 8- 7- 1- 0-0
Opp. 1958-59 Player Youngkin Hurt Kistler Trye Kast Soyd Morgan Horgan Horgan Horight Beal Wayand Barrett Morris TEAM Duke Dypp.	25 25 24 25 21 10 24 19 13 12 11 5 4 1 - 25 25 25 21 10 24 11 5 4 1 2 2 2 2 2 2 2 2 2 2 2 2 2	MP	FG-FGA 136-266 134-379 109-273 72-221 53-161 23-73 17-55 20-57 20-56 6-30 5-17 2-6 3-12 0-2 0-0 0-1	Pct .512 .354 .400 .326 .329 .357 .200 .294 .333 .250 .000 .000 .000	RE FT-FTA 127-212 108-140 32-48 80-109 13-23 11-19 23-41 13-20 4-9 6-10 7-14 4-4 1-2 0-2 430-657 448-660	.705 CORD Pct .600 .760 .668 .734 .566 .579 .444 .600 .500 .1.000 .500 .000 .000 .000 .654 .679	: 13-12; H Reb-Avg 277-11.1 197-8.9 225-9.0 56-2.2 68-3.2 30-3.0 64-2.7 26-1.4 11-0.8 13-11 26-2.4 5-1.0 1-0.3 2-2.0 4-1.0 0-0.0 134-5.4 1139-45.6	478-20 OME: 7-3 PF-D0 78 80 63 62 28 34 31 15 9 18 4 3 1 4 2 - 460 358	Ast	T0	BS	St	RAL: 3- Pts-A 399-1! 376-1-1 250-10 224-1 119- 57- 57- 55-3 44-1 18- 17- 8- 7- 1-1 10-0-0 1634-65
1958-59 Player Youngkin Hurt Gistler Yey Good Good Watson	G 25 24 25 21 10 24 19 13 12 11 5 4 1 - 25 25 G	MP	FG-FGA 136-266 134-379 109-273 72-221 53-161 23-73 17-55 20-57 20-56 6-30 5-17 2-6 3-12 0-2 0-0 0-1 - 600-1609 640-1490	.392 Pct .512 .354 .400 .326 .329 .315 .309 .351 .200 .294 .333 .250 .000 .000 .000 .000 .7 .373 .430	RE FT-FTA 127-212 108-140 32-48 80-109 13-23 11-19 23-41 13-20 4-9 6-10 7-14 4-4 1-2 0-2 0-0 - 430-657 448-660	.705 CORD Pct .600 .760 .668 .734 .566 .650 .650 .444 .600 .250 .250 .000 .000 .000 .000 .000 .0	: 13-12; H Reb-Avg 277-11.1 197-8.9 225-9.0 56-2.2 68-3.2 30-3.0 64-2.7 26-1.4 11-0.8 13-11 26-2.4 5-1.0 1-0.3 2-2.0 4-1.0 0-0.0 134-5.4 1139-45.6 1061-42.4	478-20 OME: 7-3 PF-D0 78 80 63 62 28 28 34 31 15 9 18 4 3 1 4 2 - 460 3558	Ast	T0	BS	St	RAL: 3- Pts-A 399-1: 376-1 250-1(224-1 119- 57- 57- 55- 44-1 18- 7- 1- 0-(0-(1634-65 1728-66
9958-599 Player Oungkin furt distiller fyre asst dobbertson Valsson Volyce dateman ubright dorris EAM FAM Universe Popp Popp Popp Popp Popp Popp Popp Pop	25 25 24 25 25 21 10 24 19 13 12 11 5 4 1 1 - - - - - - - - - - - - -	MP	FG-FGA 136-266 134-379 109-273 72-221 53-161 23-73 17-55 20-57 20-56 6-30 5-17 2-6 3-12 0-2 0-0 0-1 600-1609 640-1490	Pct .354 .400 .326 .329 .351 .357 .200 .000 .000 .000373 .430	RE FT-FTA 4-4-4 4-4 4-4 4-4 4-4 4-4 4-4 4-4 4-4	.705 CORD Pct 600 .760 .668 .734 .566 .650 .444 .600 .250 .000 .000 .000 .000 .000 .000 .0	: 13-12; H Reb-Avg 277-11.1 197-8.9 225-9.0 56-2.2 68-3.2 30-3.0 64-2.7 26-1.4 11-0.8 13-1.1 26-2.4 5-1.0 1-0.3 2-2.0 0-0.0 134-5.4 1061-42.4 :17-11; HO Reb-Avg 238-8.5	478-20 OME: 7-3 PF-D0 78 80 63 62 28 28 28 31 15 9 18 4 3 1 1 4 2 460 358 ME: 5-4 PF-D0 61-1		T0	BS	St	RAL: 3- Pts-A 399-1: 376-1 250-1(224-1 119- 57- 57- 55- 55- 55- 17- 8- 18- 17- 1- 10-(0-(1634-65 1728-66
ypp. 958-59 Player oungkin furt tistler trye tasast oyod ologan klatson ologan klatson ologan ulbright eeal valarett olorris EEAM ulbre ppp. 959-60 Player lurt	G 25 24 25 21 10 24 19 13 12 11 5 4 1 - 25 25 G	MP	FG-FGA 136-266 134-379 109-273 72-221 53-161 23-73 17-55 20-57 20-56 6-30 5-17 2-6 3-12 0-2 0-0 0-1 - 600-1609 640-1490	.392 Pct .512 .354 .400 .326 .329 .315 .309 .351 .200 .294 .333 .250 .000 .000 .000 .000 .7 .373 .430	RE FT-FTA 127-212 108-140 32-48 80-109 13-23 11-19 23-41 13-20 4-9 6-10 7-14 4-4 1-2 0-2 0-0 - 430-657 448-660	.705 CORD Pct .600 .760 .668 .734 .566 .650 .650 .444 .600 .250 .250 .000 .000 .000 .000 .000 .0	: 13-12; H Reb-Avg 277-11.1 197-8.9 225-9.0 56-2.2 68-3.2 30-3.0 64-2.7 26-1.4 11-0.8 13-11 26-2.4 5-1.0 1-0.3 2-2.0 4-1.0 0-0.0 134-5.4 1139-45.6 1061-42.4	478-20 OME: 7-3 PF-D0 78 80 63 62 28 28 34 31 15 9 18 4 3 1 4 2 - 460 3558	Ast	T0	BS	St	RAL: 3- Pts-A 399-1: 376-1 250-1(224-1 119- 57- 57- 55- 44-1 18- 7- 1- 0-(0-(1634-65 1728-66
9958-599 Valyer Voundkin Valurt Valurt Valurt Valur Va	G 25 24 25 25 21 10 24 19 13 12 11 5 4 1 - 25 25 C 28 28 28	MP	FG-FGA 136-266 134-379 109-273 72-221 53-161 23-73 17-55 20-57 20-56 6-30 5-17 2-6 3-12 0-2 0-0 0-1 -6 600-1609 640-1490 FG-FGA 146-355 131-246	Pct .354 .400 .326 .329 .315 .357 .200 .000 .000 .000373 .430	RE FT-FTA 127-212 108-140 32-48 80-109 13-23 11-19 23-41 13-20 4-9 6-10 7-14 4-4 1-2 0-2 0-0 4-9 -430-657 448-660 RE FT-FTA 84-104 113-208	.705 CORD Pct .600 .760 .760 .668 .734 .566 .579 .561 .650 .500 .000 .2500 .000 .000 .000 .000 .	: 13-12; H Reb-Aug 277-11.1 197-8.9 225-9.0 56-2.2 30-3.0 64-2.7 26-1.4 11-0.8 13-1.1 26-2.4 5-1.0 1-0.3 2-2.0 4-1.0 0-0.0 134-5.4 1139-45.6 1061-42.4 *** 17-11; HO Reb-Aug 28-8.8 278-9.9	478-20 OME: 7-: PF-D0 78 80 63 62 28 34 31 15 9 18 4 3 1 4 2 - 460 358 ME: 5-4; PF-D0 61-1 75-4		T0	BS	St	RAL: 3-3 Pts-A-3 376-1 250-10-12 250-10-19 199 57-7 57-7 57-7 57-7 18-8 18-8 7 7 1-7 1-1 1634-65 1728-61 1728-63 375-1 375-1 375-1
9958-599 Palayer Youngkin Hurt Hurt Hurt Hurt Hurt Hurt Hurt Hurt	G 25 24 25 25 21 10 24 19 13 12 11 - 25 25 25 28 28 28 28	MP	FG-FGA 136-266 134-379 109-273 72-221 53-161 23-73 17-55 20-57 20-56 6-30 5-17 2-6 3-12 0-2 0-0 0-1 - 600-1609 640-1490 FG-FGA 146-355 131-246 136-300	Pct 512 354 400 326 329 315 359 200 000 000 - 373 3430 Pct 411 533 453	RE FT-FTA 127-212 108-140 32-48 80-109 13-23 11-19 23-41 13-20 4-9 6-10 7-14 4-4 1-2 0-2 0-0 - 430-657 448-660 RE FT-FTA 84-104 113-208	.705 CORD Pct _600 _760 _760 _566 _579 _561 _650 _444 _600 _250 _500	: 13-12; H Reb-Avg 277-11.1 197-8.9 225-9.0 56-2.2 68-3.2 30-3.0 64-2.7 26-1.4 11-0.8 13-1.1 26-2.4 5-1.0 1-0.3 2-2.0 4-1.0 0-0.0 134-5.4 1139-45.6 1061-42.4 :17-11; HO Reb-Avg 238-8.5 278-9.9	478-20 OME: 7-7 PF-D0 78 80 63 62 28 28 34 31 15 9 18 4 2 - 460 358 ME: 5-4; PF-D0 61-1 75-4 88-4	Ast	T0	BS	St	RAL: 3-3 Pts-A-399-19-376-16-376-16-375-1
9958-599 Palayer Oungkin furt distiller fyre asast loyoyd Obobertson Vatson Horgan Ubright eaal Wayand Harrett Horris EAM Uuke Popp Popp Popp Popp Popp Popp Popp Pop	G 25 24 25 25 21 10 24 11 5 4 1 1 - 25 25 28 28 28 28 28	MP	FG-FGA 136-266 134-379 109-273 72-221 53-161 23-73 17-55 20-57 20-56 6-30 5-17 2-6 3-12 0-2 0-0 0-1 - 600-1609 640-1490 FG-FGA 146-355 131-246 136-300 92-240	Pct .355 .357 .200 .000 .000 .373 .430 Pct .411 .533 .383	RE FT-FTA 84-104 113-208 71-104 79-112 17-12 18-	.705 CORD Pct .600 .760 .760 .760 .566 .579 .561 .600 .500 .000 .250 .000 .000 .654 .679 CORD Pct .800 .543 .683 .705	: 13-12; H Reb-Avg 277-11.1 197-8.9 225-9.0 56-2.2 30-3.0 64-2.7 26-1.4 11-0.8 13-1.1 26-2.4 5-1.0 1-0.3 2-2.0 4-1.0 0-0.0 134-5.4 1061-42.4 :17-11; HO Reb-Avg 238-8.5 278-9.9 262-9.4 87-3.1	478-20 OME: 7-3 PF-D0 78 80 63 62 28 28 28 31 15 9 18 4 3 1 - 460 358 ME: 5-4; PF-D0 61-1 75-4 88-4 57-1		T0	BS	St	RAL: 3-3 Pts-A-399-19-3376-1-1 250-10-10-20-3376-1-1 119-57-7 57-7 57-7 57-7 57-7 18-8 8-9 1-7 1-1 1-1 1-1 1-1 1-1 1-1 1-1 1-1 1-1
9958-599 Valyer Voundkin Valuer Volume Valuer Value	G 25 24 25 25 21 10 24 11 5 4 1 - 25 25 25 28 28 28 28 28 28	MP	FG-FGA 136-266 134-379 109-273 72-221 53-161 23-73 17-55 20-57 20-56 6-30 5-17 2-6 6-30 0-1 0-1 600-1609 640-1490 FG-FGA 146-355 131-246 136-300 92-240 92-340 91-336	Pct .315 .329 .315 .309 .351 .357 .200 .000 .000 .000 .000 .000 .000 .00	RE FT-FTA 127-212 108-140 32-48 80-109 13-23 11-19 23-41 13-20 4-9 6-10 7-14 4-4 1-2 0-2 430-657 448-660 RE FT-FTA 84-104 113-208 71-104 79-112 34-66	.705 CORD Pct .600 .668 .734 .566 .650 .444 .600 .1000 .000 .500 .000 .000 .543 .683 .683 .683 .543 .563 .543 .566	: 13-12; H Reb-Aug 277-11.1 197-8.9 225-9.0 56-2.2 30-3.0 64-2.7 26-1.4 11-0.8 13-1.1 26-2.4 5-1.0 1-0.3 2-2.0 4-1.0 0-0.0 134-5.4 1139-45.6 1061-42.4 5-1.7 1139-45.6 1061-42.4 8-7.1 1139-45.6 1061-42.4 8-7.1 1139-45.6 1061-42.4 17-11; HO Reb-Aug 28-8.8 278-9.9 262-9.4 87-31, 76-2.7	478-20 OME: 7-3 PF-D0 78 80 63 62 28 34 31 15 9 18 4 3 1 1 4 2 - 460 358 ME: 5-4; PF-D0 61-1 75-4 88-4 57-1 50-2	Ast	T0 T0	BS	St	RAL: 3 39-19-39-39-19-39-39-19-39-39-19-39-39-39-39-39-39-39-39-39-39-39-39-39
9958-599 Palayer Youngkin Hurt Hurt Hurt Hurt Hurt Hurt Hurt Hurt	G 25 24 25 25 21 10 24 19 13 12 11 5 4 1 1 - 25 25 28 28 28 28 28 21	MP	FG-FGA 136-266 134-379 109-273 72-221 53-161 23-73 17-55 20-57 20-56 6-30 5-17 2-6 3-12 0-2 0-0 0-1 600-1609 640-1490 FG-FGA 146-355 131-246 136-300 92-240 49-136 49-199	Pct .512 .354 .400 .326 .329 .315 .357 .200 .000 .000373 .430 .453 .383 .383 .363 .364 .364	RE FT-FTA 84-104 79-112 34-66 20-30 18-27-212	.705 CORD Pct 600 .760 .668 .579 .561 .500 .1000 .250 .000 .000 .000 .000 .543 .683 .705 .667	: 13-12; H Reb-Avg 277-11.1 197-8.9 225-9.0 56-2.2 68-3.2 30-3.0 64-2.7 26-1.4 11-0.8 13-11 26-2.4 5-1.0 1-0.3 2-2.0 4-1.0 0-0.0 134-5.4 1139-45.6 1061-42.4 :17-11; HO Reb-Avg 238-8.5 278-9.9 262-9.4 87-3.1 76-2.7 70-3.3	478-20 OME: 7-7 PF-D0 78 80 63 62 28 28 34 31 15 9 18 4 2 - 460 358 ME: 5-4; PF-D0 61-1 75-4 88-4 57-1 50-2 26-1		T0	BS	St	RAL: 3-3 Pts-A-399-19-376-11-224-4 250-10-19-57-57-55-5 44-2 177-8 8-8 7-7 1-1 1634-65-8 77-1-1 376-13-376-13-33-1 263-33-33-1 263-33-33-1 263-39-2-9
ypp. 958-59 Payer Youngkin Hurt Youngkin Hurt Youngkin You	G 25 24 25 21 10 24 19 13 12 11 5 4 1 1 - 25 25 25 28 28 28 28 28 21 24	MP	FG-FGA 136-266 134-379 109-273 72-221 53-161 23-73 17-55 20-57 20-56 6-30 5-17 2-6 3-12 0-2 0-0 0-1 - 600-1609 640-1490 FG-FGA 146-355 131-246 49-136 36-390 92-240 49-136 36-99 40-105	Pct .512 .354 .400 .326 .329 .315 .357 .200 .000 .000 .7 .373 .430 .254 .411 .533 .363 .364 .381	RE FT-FTA 84-104 113-20 42-66 55 42-66 55 42-66 56 56 56 56 56 56 56 56 56 56 56 56 5	.705 CORD Pct .600 .760 .760 .654 .650 .000 .000 .000 .543 .705 .515 .515 .6667 .6647	: 13-12; H Reb-Avg 277-11.1 197-8.9 225-9.0 56-2.2 30-3.0 64-2.7 26-1.4 11-0.8 13-1.1 26-2.4 5-1.0 1-0.3 2-2.0 4-1.0 0-0.0 134-5.4 1061-42.4 139-45.6 1061-42.4 238-8.5 278-9.9 262-9.4 87-3.1 76-2.7 70-3.3 20-0.8	478-20 OME: 7-7 PF-D0 78 80 63 62 28 28 34 31 15 9 18 4 3 1 - 460 358 ME: 5-4; PF-D0 61-1 75-4 57-1 50-2 26-1 27-1	Ast	T0 T0	BS	St	RAL: 3-3 Pts-A-399-19-376-11 250-10-12 250-10-19-57-7 57-7 57-7 57-7 18-8 8-7 7 1-1 1-1 1634-6: 1728-6: 376-13-375-1 375
958-59 Player Youngkin Hurt Gistler Grye Gast Boby Hory Hory Hory Hory Hory Hory Hory Hor	G 25 24 25 21 10 24 19 13 12 11 5 4 1 - 25 25 25 28 28 28 28 28 28 21 24 20	MP	FG-FGA 136-266 134-379 109-273 72-221 53-161 23-73 17-55 20-57 20-56 6-30 5-17 2-6 6-30 0-1 - 600-1609 640-1490 FG-FGA 146-355 131-246 136-300 92-240 49-136 36-99 40-105 26-64	Pct .512 .354 .400 .326 .329 .315 .357 .200 .000 .000 .000 .000 .000 .411 .533 .453 .360 .364 .364 .381 .406	REFI-FIA 43-660 REFI-FIA 127-212 108-140 13-23 11-19 23-41 13-20 4-9 6-10 7-14 4-4 1-2 0-2 430-657 448-660 REFI-FIA 43-104 113-208 71-104 79-112 34-66 20-30 11-17 17-40	.705 Pct 6000 .760 .668 .734 .566 .650 .404 .400 .500 .500 .000654 .679 Pct 800 .543 .683 .5515 .667 .647	: 13-12; H Reb-Avg 277-11.1 197-8.9 225-9.0 56-2.2 30-3.0 64-2.7 26-1.4 11-0.8 13-1.1 26-2.4 5-1.0 1-0.3 2-2.0 0-0.0 134-5.4 1139-45.6 1061-42.4 :17-11; HO Reb-Avg 238-8.5 278-9.9 262-9.4 87-3.1 76-2.7 70-3.3 20-0.8	478-20 OME: 7-3 PF-D0 78 80 63 62 28 34 31 15 9 18 4 3 1 2 - 460 358 ME: 5-4; PF-D0 61-1 75-4 88-4 87-1 50-2 26-1 27-1 32-1	Ast	T0	BS	St	RAL: 3-3 Pts-A-3 376-1 250-10-12 250-10-19 19 57- 57- 57- 57- 57- 10-1 18-18-18-18-18-18-18-18-18-18-18-18-18-1
958-59 Player Youngkin Hurt Gistler Grye Gast Boby Hory Hory Hory Hory Hory Hory Hory Hor	G 25 24 25 21 10 24 19 13 12 11 5 4 1 1 - 25 25 25 28 28 28 28 28 21 24	MP	FG-FGA 136-266 134-379 109-273 72-221 53-161 23-73 17-55 20-57 20-56 6-30 5-17 2-6 3-12 0-2 0-0 0-1 - 600-1609 640-1490 FG-FGA 146-355 131-246 49-136 36-390 92-240 49-136 36-99 40-105	Pct .512 .354 .400 .326 .329 .315 .357 .200 .000 .000 .7 .373 .430 .254 .411 .533 .363 .364 .381	RE FT-FTA 84-104 113-20 42-66 55 42-66 55 42-66 56 56 56 56 56 56 56 56 56 56 56 56 5	.705 CORD Pct .600 .760 .760 .654 .650 .000 .000 .000 .543 .705 .515 .515 .6667 .6647	: 13-12; H Reb-Avg 277-11.1 197-8.9 225-9.0 56-2.2 30-3.0 64-2.7 26-1.4 11-0.8 13-1.1 26-2.4 5-1.0 1-0.3 2-2.0 4-1.0 0-0.0 134-5.4 1061-42.4 139-45.6 1061-42.4 238-8.5 278-9.9 262-9.4 87-3.1 76-2.7 70-3.3 20-0.8	478-20 OME: 7-7 PF-D0 78 80 63 62 28 28 34 31 15 9 18 4 3 1 - 460 358 ME: 5-4; PF-D0 61-1 75-4 57-1 50-2 26-1 27-1	Ast	T0	BS	St	RAL: 3-3 Pts-A-399-19-376-11 250-10-12 250-10-19-57-7 57-7 57-7 57-7 18-8 8-7 7 1-1 1-1 1634-6: 1728-6: 376-13-375-1 375
958-59 Player Youngkin Hurt Gistler Goyd Robertson Watson Horgan	G 25 24 25 21 10 24 19 13 12 11 5 4 1 - 25 25 25 28 28 28 28 28 28 21 24 20	MP	FG-FGA 136-266 134-379 109-273 72-221 53-161 23-73 17-55 20-57 20-56 6-30 5-17 2-6 6-30 0-1 - 600-1609 640-1490 FG-FGA 146-355 131-246 136-300 92-240 49-136 36-99 40-105 26-64	Pct .512 .354 .400 .326 .329 .315 .357 .200 .000 .000 .000 .000 .000 .411 .533 .453 .360 .364 .364 .381 .406	REFI-FIA 43-660 REFI-FIA 127-212 108-140 13-23 11-19 23-41 13-20 4-9 6-10 7-14 4-4 1-2 0-2 430-657 448-660 REFI-FIA 43-104 113-208 71-104 79-112 34-66 20-30 11-17 17-40	.705 Pct 6000 .760 .668 .734 .566 .650 .404 .400 .500 .500 .000654 .679 Pct 800 .543 .683 .5515 .667 .647	: 13-12; H Reb-Avg 277-11.1 197-8.9 225-9.0 56-2.2 68-3.2 30-3.0 64-2.7 26-1.4 11-0.8 13-11 26-2.4 5-1.0 1-0.3 2-2.0 4-1.0 0-0.0 134-5.4 1139-45.6 1061-42.4 :17-11; H0 Reb-Avg 238-8.5 278-9.9 262-9.4 87-3.1 76-2.7 70-3.3 20-0.8 50-2.5 4-0.5	478-20 OME: 7-3 PF-D0 78 80 63 62 28 34 31 15 9 18 4 3 1 2 - 460 358 ME: 5-4; PF-D0 61-1 75-4 88-4 87-1 50-2 26-1 27-1 32-1	Ast	T0	BS	St	RAL: 3-3 Pts-A-3 376-1 250-10-12 250-10-19 19 57- 57- 57- 57- 57- 10-1 18-18-18-18-18-18-18-18-18-18-18-18-18-1
1958-59 Player Youngkin Hurt Gistler Yey Govern Gov	G 25 24 25 25 21 10 24 19 13 12 11 5 4 1 1 - 25 25 28 28 28 28 28 28 24 24 20 8 8 12	MP	FG-FGA 136-266 134-379 109-273 72-221 53-161 23-73 17-55 20-57 20-56 6-30 5-17 2-6 3-12 0-2 0-0 0-1 - 600-1609 640-1490 FG-FGA 146-355 131-246 136-300 92-240 49-136 36-99 40-105 26-64 7-16 10-31	Pct .329 .315 .329 .351 .357 .200 .000 .000 .000 .7 .373 .430 .533 .361 .353 .351 .353 .351 .353 .351 .353 .353	RE FT-FTA 84-104 113-208 479-112 34-66 20-30 11-17 17-40 4-5 6-7	.705 CORD Pct .600 .760 .760 .561 .561 .652 .561 .650 .500 .500 .000 .250 .000 .000 .000 .543 .667 CORD Pct .800 .543 .705 .515 .515 .667 .6647 .425 .800 .857	: 13-12; H Reb-Avg 277-11.1 197-8.9 225-9.0 56-2.2 68-3.2 30-3.0 64-2.7 26-1.4 11-0.8 13-11 26-2.4 5-1.0 1-0.3 2-2.0 4-1.0 0-0.0 134-5.4 1139-45.6 1061-42.4 1139-45.6 1061-42.4 5-1.0 1-0.3 2-2.0 4-1.0 0-0.0 134-5.4 139-45.6 1061-42.4 139-45.6 1061-42.4	478-20 OME: 7-7 PF-D0 78 80 63 62 28 28 34 31 15 9 18 4 3 1 4 2 - 460 358 ME: 5-4 PF-D0 61-1 75-4 88-4 57-1 50-2 26-1 27-1 32-1 2-0 11-0	Ast	T0	BS	St	RAL: 3-3 Pts-A-399-19-376-11 250-10-12 250-10-19-57- 57 57 57 18 18 17- 1- 1- 16-34-6: 1728-66 376-13-22 263-32-2 92-2 92-2 18-36-9-36-9-36-9-36-9-36-9-36-9-36-9-36-
958-59 Player Youngkin Hurt Gistler Trye Gast Soyd Sobertson Vatson Morgan Horyce Bateman Hibright Beal Wayand Barrett Morris TEAM Duke Dpp. 959-60 Player Hurt Youngkin Gistler Trye Mullen Gast Cantwell Mewhort Beal Mewhort Beal Morgan Bateman Bateman	G 25 24 25 25 21 10 24 11 5 4 1 1 - 25 25 28 28 28 28 28 28 21 24 20 8 8 12 11	MP	FG-FGA 136-266 134-379 109-273 72-221 53-161 23-73 17-55 20-57 20-56 6-30 5-17 2-6 6-30 0-1 600-1609 640-1490 FG-FGA 146-355 131-246 136-300 92-240 49-136 36-99 40-105 26-64 7-16 10-31 5-11	Pct .512 .354 .400 .326 .329 .351 .357 .200 .294 .333 .351 .553 .430 .553 .3430 .4438 .455	RE FT-FTA 427-212 108-140 23-48 80-109 13-23 41 13-20 4-9 6-10 7-14 4-4 1-2 0-2 430-657 448-660 RE FT-FTA 448-660 71-104 79-112 34-66 20-30 11-17 117-40 4-5 6-7 2-7	.705 Pct 600 .606 .734 .5566 .650 .507 .501 .500 .500 .500 .654 .679 Pct 800 .500 .500 .500 .500 .654 .679 .5515 .667 .501 .647 .425	: 13-12; H Reb-Avg 277-11.1 197-8.9 225-9.0 56-2.2 68-3.2 30-3.0 64-27 26-1.4 11-0.8 13-1.1 26-2.4 5-1.0 0-0.0 134-5.4 1139-45.6 1061-42.4 217-11; HO Reb-Avg 238-8.5 278-9.9 262-9.4 87-3.1 76-2.7 70-3.3 20-0.8 50-2.5 4-0.5 11-0.9	478-20 OME: 7-3 PF-D0 78 80 63 62 28 34 31 15 9 18 4 3 1 - 460 358 ME: 5-4; PF-D0 61-1 75-4 88-4 88-4 57-1 50-2 26-1 27-1 32-1 2-0 11-0 9-0	Ast	T0	BS	St	RAL: 3-3 Pts-A-3 376-1 250-10-12 250-10-19-19-19-19-19-19-19-19-19-19-19-19-19-
1958-59 Player Youngkin Hurt Kistler Frye Rast Robertson Watson Worgan Joyce Bateman Albright Seal Wayand Sarrett Worris FEAM FORD FORD FORD FORD FORD Rober	G 25 24 24 25 25 21 10 24 11 - 25 25 28 28 28 28 28 28 28 21 24 20 8 8 12 11 14	MP	FG-FGA 136-266 134-379 109-273 72-221 53-161 23-73 17-55 20-57 20-56 6-30 5-17 2-6 3-12 0-2 0-0 0-1 600-1609 640-1490 FG-FGA 136-300 92-240 49-136 36-99 40-105 26-64 7-16 10-31 5-11	Pct .352 .354 .400 .000 .000 .000 .373 .430 .250 .364 .381 .383 .364 .381 .383 .343 .343 .343 .343 .343 .343 .343	RE FT-FTA 84-104 87-912 84-66 20-30 11-17 17-40 4-5 6-7 2-7 3-12	.705 CORD Pct .600 .760 .760 .566 .650 .579 .561 .650 .500 .500 .000 .000 .000 .654 .679 CORD Pct .800 .543 .683 .705 .5667 .650 .667 .667 .6880 .683 .705 .8800 .8857 .8286	: 13-12; H Reb-Avg 277-11.1 197-8.9 225-9.0 56-2.2 68-3.2 30-3.0 64-2.7 26-1.4 11-0.8 13-11 26-2.4 5-1.0 1-0.3 2-2.0 4-1.0 0-0.0 134-5.4 1139-45.6 1061-42.4 :17-11; H0 Reb-Avg 238-8.5 278-9.9 262-9.4 87-3.1 76-2.7 70-3.3 20-0.8 50-2.5 4-0.5 11-0.9 15-1.5	478-20 OME: 7-: PF-D0 78 80 63 62 28 28 34 31 15 9 18 4 3 1 4 2 - 460 358 ME: 5-4; PF-D0 61-1 75-4 88-4 57-1 50-2 26-1 27-1 32-1 2-0 11-0 9-0 8-1	Ast	T0	BS	St	RAL: 3-3 Pts-#-399-19 376-1-1 250-10 199-19-19-19-19-19-19-19-19-19-19-19-19-
1958-59 Player Youngkin Hurt Kistler Yeye Kast Robertson Watson Morgan Horis Robertson Watson Morgan Horight Robertson Watson Morgan Horight Robertson Watson Morgan Horight Robertson Watson Morgan Horight Robertson Watson Morgan Horis Robertson Watson Wa	G 25 24 25 25 21 10 24 19 13 12 11 5 4 1 1 - 25 25 28 28 28 28 28 28 28 28 28 28 21 24 20 8 12 11 14 1	MP	FG-FGA 136-266 134-379 109-273 72-221 53-161 23-73 17-55 20-57 20-56 6-30 5-17 2-6 3-12 0-2 0-0 0-1 - 600-1609 640-1490 FG-FGA 146-352 131-246 136-300 92-240 49-136 36-99 40-105 26-64 10-31 5-11 1-9 0-0	Pct .512 .354 .400 .326 .329 .315 .357 .200 .000 .000 .000 .7 .373 .430 .7 .254 .453 .383 .360 .364 .381 .406 .323 .455 .323 .455 .323 .455 .323 .455 .323 .455 .323 .323 .455 .323 .323 .455 .323 .323 .455 .323 .323 .455 .323 .323 .455 .323 .323 .455 .323 .323 .455 .323 .323 .455 .323 .323 .455 .323 .323 .455 .323 .323 .455 .323 .323 .455 .323 .323 .455 .323 .323 .323 .323 .323 .323 .323 .3	RE FT-FTA 84-104 113-208 4-9 6-10 430-657 448-660 RE FT-FTA 84-104 113-20 4-9 6-10 430-657 448-660 RE FT-FTA 84-104 113-208 6-10 4-5 6-7 2-7 3-12 0-0 0-1 11-7 17-40 4-5 6-7 2-7 3-12 0-0 0-1 11-7 17-40 11-7 11-7 11-7 11-7 11-7 11-7 11-7 11-	.705 Pct 600 .606 .734 .5566 .650 .507 .501 .500 .500 .500 .654 .679 Pct 800 .500 .500 .500 .500 .654 .679 .5515 .667 .501 .647 .425	: 13-12; H Reb-Avg 277-11.1 197-8.9 225-9.0 56-2.2 68-3.2 30-3.0 64-2.7 26-1.4 11-0.8 13-11 26-2.4 5-1.0 1-0.3 2-2.0 4-1.0 0-0.0 134-5.4 1139-45.6 1061-42.4 278-9.9 87-3.1 76-2.7 70-3.3 20-0.8 50-2.5 11-0.9 15-1.5 13-0.9 0-0.0	478-20 OME: 7-7 PF-D0 78 80 63 62 28 28 34 31 15 9 18 4 3 1 4 2 - 460 358 ME: 5-4; PF-D0 61-1 75-4 88-4 57-1 50-2 26-1 27-1 32-1 21-0 9-0 8-1 1-0	Ast	T0	BS	St	RAL: 3-3 Pts-A-3 376-1 250-10-12 250-10-19-19-19-19-19-19-19-19-19-19-19-19-19-
958-59 Player Youngkin Hurt Kistler Krye Kast Boyd Robertson Vatson Horgan Horg	G 25 24 24 25 25 21 10 24 11 - 25 25 28 28 28 28 28 28 28 21 24 20 8 8 12 11 14	MP	FG-FGA 136-266 134-379 109-273 72-221 53-161 23-73 17-55 20-57 20-56 6-30 5-17 2-6 3-12 0-2 0-0 0-1 600-1609 640-1490 FG-FGA 136-300 92-240 49-136 36-99 40-105 26-64 7-16 10-31 5-11	Pct .352 .354 .400 .000 .000 .000 .373 .430 .250 .364 .381 .383 .364 .381 .383 .343 .343 .343 .343 .343 .343 .343	RE FT-FTA 84-104 87-912 84-66 20-30 11-17 17-40 4-5 6-7 2-7 3-12	.705 CORD Pct .600 .760 .760 .566 .650 .579 .561 .650 .500 .500 .000 .000 .000 .654 .679 CORD Pct .800 .543 .683 .705 .5667 .650 .667 .667 .6880 .683 .705 .8800 .8857 .8286	: 13-12; H Reb-Avg 277-11.1 197-8.9 225-9.0 56-2.2 68-3.2 30-3.0 64-2.7 26-1.4 11-0.8 13-11 26-2.4 5-1.0 1-0.3 2-2.0 4-1.0 0-0.0 134-5.4 1139-45.6 1061-42.4 :17-11; H0 Reb-Avg 238-8.5 278-9.9 262-9.4 87-3.1 76-2.7 70-3.3 20-0.8 50-2.5 4-0.5 11-0.9 15-1.5	478-20 OME: 7-: PF-D0 78 80 63 62 28 28 34 31 15 9 18 4 3 1 4 2 - 460 358 ME: 5-4; PF-D0 61-1 75-4 88-4 57-1 50-2 26-1 27-1 32-1 2-0 11-0 9-0 8-1	Ast	T0	BS	St	RAL: 3-3 Pts-#-399-19 376-1-1 250-10 199-19-19-19-19-19-19-19-19-19-19-19-19-

1960-61): 22-6; H(RAL: 8-2
Player	G	MP	FG-FGA	Pct	FT-FTA	Pct	Reb-Avg	PF-DQ	Ast	T0	BS	St	Pts-Avg
Heyman	25	-	229-448	.469	171-263	.650	272-10.9	66	-	-	-	-	629-25.2
Youngkin	28	-	146-253	.577	88-152	.578	274-9.8	79	-	-	-	-	380-13.6
Hurt	28	-	140-336	.417	63-97	.649	140-5.0	64	-	-		-	343-12.3
Kistler	28		143-291	.491	53-88	.602	269-9.6	73		-	_		339-12.1
Frye	28		103-238	.433	73-105	.695	68-2.4	60 15					279-10.0
Schmidt Mewhort	26		25-61 39-81	.410	16-19 30-43	.842	19-1.9 69-2.7	35					66-4.7 108-4.2
Beal	10		5-18	.278	12-15	.800	10-1.0	2		_			22-2.2
Cantwell	14	_	10-24	.417	3-7	.429	4-0.3	12	_	_	_	_	23-1.6
Albright	11	-	6-11	.545	5-7	.714	13-1.2	5	_	-	_	_	17-1.5
Raksnis	2	-	1-1	1.000	1-1	1.000	1-0.5	2	-	-	-	-	3-1.5
Others	-	-	33-59	.559	6-14	.429	60-3.8	26	-	-	-	-	72-4.5
TEAM	-	-	-	-	-	-	182-6.5	-	-	-	-	-	-
Duke	28	-	880-1821	.483	521-811	.642	1381-49.7	438	-	-	-	-	2281-81.5
Opp.	28	-	787-1791	.439	420-615	.699	1191-42.5	-	-	-	-	-	1994-71.2
1961-62					RE	CORD): 20-5; H			AY:		NEUT	RAL: 3-2
Player	G	MP	FG-FGA	Pct	FT-FTA	Pct	Reb-Avg	PF-DQ	Ast	T0	BS	St	Pts-Avg
Heyman	24		219-506	.433	170-276	.616	269-11.2	66-2	-	_		-	608-25.3
Mullins	25		214-416	.514	98-138	.710	259-10.4	68-1		-		-	526-21.0
Harrison	25		99-194	.510	42-56	.750	85-3.4	46-0	_	_			240-9.6
Mewhort Buckley	25 24		63-129 62-129	.488	43-58 37-80	.741	106-4.2 138-5.8	43-1 55-0		-			169-6.8
Schmidt	21		47-112	.420	13-16	.813	34-1.6	20-0					107-5.1
Ulrich	21		34-86	.395	10-18	.556	31-1.5	35-0		_		_	78-3.7
Mullen	12	_	28-57	.491	9-20	.450	58-4.8	17-0	_	_	_	_	65-5.4
Jamieson	18	-	14-26	.539	11-21	.524	42-2.3	32-1	-	-	-	-	39-2.2
Kast	15	-	13-35	.371	6-7	.857	29-1.9	13-0	-	-	-	-	32-2.1
Gebbie	3	-	1-2	.500	1-2	.500	0-0.0	12-0	-	-		-	3-1.0
Salisbury	2	-	1-2	.500	0-1	.000	0-0.0	0-0	-	-	-	-	2-1.0
Сох	17	-	7-19	.368	2-5	.400	10-0.6	3-0	-	Ξ	=	-	16-0.9
Hamilton	3	-	1-3	.333	0-0	.000	0-0.0	1-0	-	-	-	-	2-0.7
Williamsor	n 7	-	0-5	.000	1-2	.500	5-0.7	0-0	-	-	-	-	1-0.1
TEAM	-	-	-	-	-	-	197-7.9	-	-	-	-	-	-
Duke	25	-	802-1718	.466	443-700	.633	1263-50.5	411-5		_		_	2049-82.0
Opp.	25		686-1607	.427	326-500	.652	990-39.6			-		_	1698-67.9
10/2/0	,				DE	CODE	. 27 2. 110	MF. 11	O. AU		o 2.	MELIT	DAL. 71
1962-63 Player	G	MP	FG-FGA	Pct	FT-FTA	Pct): 27-3; H(Reb-Avg	PF-DQ	Ast	TO	9"Z; BS	St	Pts-Avg
Heyman	30	MIF	265-586	.452	217-314	.691	324-10.8	82-4	ASI.	-	_	اد -	747-24.9
Mullins	30		256-466	.549	96-131	.733	241-8.0	57-0		_	_	_	608-20.3
Buckley	30	-	130-217	.600	76-145	.524	298-9.9	93-3	-	-	-	-	336-11.2
Schmidt	29	_	104-198	.525	32-38	.842	53-1.8	36-0	_	_	_	_	240-8.3
Harrison	27	-	73-148	.493	21-33	.636	103-3.8	43-0	-	-	-	-	167-6.3
Tison	30	-	61-112	.545	25-41	.610	133-4.4	56-1	-	-	-	-	147-4.9
Ferguson	25	-	42-78	.538	13-15	.867	36-1.4	27-0	-	-	-	-	97-3.9
Herbster	30	-	30-66	.455	24-31	.774	33-1.1	38-0	-	-	-	-	84-2.8
Kitching	16		10-22	.455	14-18	.778	8-0.5	9-0		_		_	34-2.1
R. Cox	13	-	4-8	.500	4-8	.500	8-0.6	7-0	-	-	-	-	12-0.9
											_	_	11-0.9
Jamieson	12	_	5-6	.833	1-3	.333	11-0.9	16-0	-	-			
Williamsor	n 11	-	3-8	.375	4-4	1.000	10-0.9	3-0	-	-	-	-	10-0.9
Williamsor F. Cox	n 11 2	-	3-8 0-0	.375 .000	4-4 1-2	1.000 .500	10-0.9 1-0.5	3-0 0-0	-			-	10-0.9 1-0.5
Williamsor F. Cox Mann	n 11		3-8	.375	4-4	1.000	10-0.9 1-0.5 10-0.8	3-0					10-0.9
Williamsor F. Cox	n 11 2	- - -	3-8 0-0	.375 .000	4-4 1-2	1.000 .500	10-0.9 1-0.5	3-0 0-0	- - -			-	10-0.9 1-0.5
Williamsor F. Cox Mann TEAM	11 2 12 -	- - - -	3-8 0-0 1-11	.375 .000 .091	4-4 1-2 0-1	1.000 .500 .000	10-0.9 1-0.5 10-0.8 199-6.6	3-0 0-0 10-0	- - - -	- - - -	- - - -	- - - -	10-0.9 1-0.5 2-0.2
Williamsor F. Cox Mann TEAM Duke Opp.	11 2 12 - 30 30	- - -	3-8 0-0 1-11 - 984-1926	.375 .000 .091 -	4-4 1-2 0-1 - 528-784 431-611	1.000 .500 .000 - .673 .705	10-0.9 1-0.5 10-0.8 199-6.6 1468-48.9 1127-37.6	3-0 0-0 10-0 - 481-8	- - - - -	- - - -		- - - - -	10-0.9 1-0.5 2-0.2 - 2498-83.3 2069-68.9
Williamsor F. Cox Mann TEAM Duke Opp.	11 2 12 - 30 30	- - - - -	3-8 0-0 1-11 - 984-1926 819-2037	.375 .000 .091 - .511 .402	4-4 1-2 0-1 - 528-784 431-611	1.000 .500 .000 - .673 .705	10-0.9 1-0.5 10-0.8 199-6.6 1468-48.9 1127-37.6	3-0 0-0 10-0 - 481-8 -	- - - - - -	- - - - - - - - - - - - - - - -	- - - - - - : 6-3	- - - - - - ; NEU	10-0.9 1-0.5 2-0.2 - 2498-83.3 2069-68.9 TRAL: 10-2
Williamsor F. Cox Mann TEAM Duke Opp. 1963-64 Player	11 2 12 - 30 30 G	- - - - -	3-8 0-0 1-11 - 984-1926 819-2037	.375 .000 .091 - .511 .402	4-4 1-2 0-1 - 528-784 431-611 RE FT-FTA	1.000 .500 .000 - .673 .705	10-0.9 1-0.5 10-0.8 199-6.6 1468-48.9 1127-37.6 D: 26-5; HO Reb-Avg	3-0 0-0 10-0 - 481-8 - DME: 10 PF-DQ	- - - - - - - - Ast	- - - - - - WAY:	- - - - - - S	- - - - - ; NEU	10-0.9 1-0.5 2-0.2 - 2498-83.3 2069-68.9 TRAL: 10-2 Pts-Avg
Williamsor F. Cox Mann TEAM Duke Opp. 1963-64 Player Mullins	1 11 2 12 - 30 30 30	- - - - - - - MP	3-8 0-0 1-11 - 984-1926 819-2037 FG-FGA 300-613	.375 .000 .091 - .511 .402 Pct .489	4-4 1-2 0-1 - 528-784 431-611 RE FT-FTA 150-183	1.000 .500 .000 - .673 .705 CCORE Pct .820	10-0.9 1-0.5 10-0.8 199-6.6 1468-48.9 1127-37.6 0: 26-5; HO Reb-Avg 276-8.9	3-0 0-0 10-0 - 481-8 - DME: 10 PF-DQ 65-0	- - - - - - - - - - Ast	- - - - - - WAY:	- - - - - - : 6-3	- - - - - ; NEU	10-0.9 1-0.5 2-0.2 - 2498-83.3 2069-68.9 TRAL: 10-2 Pts-Avg 750-24.2
F. Cox Mann TEAM Duke Opp. 1963-64 Player Mullins Buckley	1 11 2 12 - 30 30 30 4 G 31 31	- - - - - - - MP	3-8 0-0 1-11 - 984-1926 819-2037 FG-FGA 300-613 160-271	.375 .000 .091 - .511 .402 Pct .489 .590	4-4 1-2 0-1 - 528-784 431-611 RE FT-FTA 150-183 109-166	1.000 .500 .000 - .673 .705 CORE Pct .820 .658	10-0.9 1-0.5 10-0.8 199-6.6 1468-48.9 1127-37.6 1: 26-5; HO Reb-Avg 276-8.9 278-9.0	3-0 0-0 10-0 - 481-8 - DME: 10 PF-D0 65-0 89-2	- - - - - - - - - Ast	- - - - - WAY: TO	- - - - - - S	- - - - - ; NEU st	10-0.9 1-0.5 2-0.2 - 2498-83.3 2069-68.9 TRAL: 10-2 Pts-Avg 750-24.2 429-13.8
Williamsor F. Cox Mann TEAM Duke Opp. 1963-64 Player Mullins Buckley Tison	11 2 12 - 30 30 30 4 G 31 31 30	- - - - - - - - - -	3-8 0-0 1-11 - 984-1926 819-2037 FG-FGA 300-613 160-271 130-260	.375 .000 .091 - .511 .402 Pct .489 .590 .500	4-4 1-2 0-1 - 528-784 431-611 RE FT-FTA 150-183 109-166 93-136	1.000 .500 .000 - .673 .705 CCORL Pct .820 .658	10-0.9 1-0.5 10-0.8 199-6.6 1468-48.9 1127-37.6 1: 26-5; H0 Reb-Avg 276-8.9 278-9.0 229-7.6	3-0 0-0 10-0 - 481-8 - DME: 10 PF-D0 65-0 89-2 74-3	- - - - - - - - - - - - - - - - - - -	- - - - - - TO - -	- - - - - : 6-3 BS - -	- - - - - - ; NEU st - -	10-0.9 1-0.5 2-0.2 - 2498-83.3 2069-68.9 TRAL: 10-2 Pts-Avg 750-24.2 429-13.8 353-11.8
Williamsor F. Cox Mann TEAM Duke Opp. 1963-64 Player Mullins Buckley Tison Harrison	11 2 12 - 30 30 30 4 G 31 31 30 31	- - - - - - - - - - - -	3-8 0-0 1-11 - 984-1926 819-2037 FG-FGA 300-613 160-271 130-260 112-247	.375 .000 .091 - .511 .402 Pct .489 .590 .500	4-4 1-2 0-1 - 528-784 431-611 RE FT-FTA 150-183 109-166 93-136 44-61	1.000 .500 .000 - .673 .705 CORE Pct .820 .658 .684 .722	10-0.9 1-0.5 10-0.8 199-6.6 1468-48.9 1127-37.6 1: 26-5; H0 Reb-Avg 276-8.9 278-9.0 229-7.6 79-2.5	3-0 0-0 10-0 - 481-8 - DME: 10 PF-D0 65-0 89-2 74-3 48-0	- - - - - - - - - Ast	- - - - - WAY: TO	- - - - - - : 6-3	- - - - - ; NEU st	10-0.9 1-0.5 2-0.2 2498-83.3 2069-68.9 TRAL: 10-2 Pts-Avg 750-24.2 429-13.8 353-11.8 268-8.7
Williamsor F. Cox Mann TEAM Duke Opp. 1963-64 Player Mullins Buckley Tison Harrison Marin	11 2 12 - 30 30 30 4 G 31 31 30 31 31 31	- - - - - - - - - - -	3-8 0-0 1-11 984-1926 819-2037 FG-FGA 300-613 160-271 130-260 112-247 97-219	.375 .000 .091 - .511 .402 Pct .489 .590 .500 .454	4-4 1-2 0-1 - 528-784 431-611 RE FT-FTA 150-183 109-166 93-136 44-61 46-65	1.000 .500 .000 - .673 .705 CCORL Pct .820 .658 .684 .722 .708	10-0.9 1-0.5 10-0.8 199-6.6 1468-48.9 1127-37.6 1: 26-5; H0 Reb-Avg 276-8.9 278-9.0 289-7.6 79-2.5 146-4.7	3-0 0-0 10-0 - 481-8 - DME: 10 PF-D0 65-0 89-2 74-3 48-0 65-2	- - - - - - - - - - - - - - - - - - -	- - - - - - TO - - -	- - - - : 6-3; BS - -	- - - - - ; NEU St - - -	10-0.9 1-0.5 2-0.2 2498-83.3 2069-68.9 TRAL: 10-2 Pts-Avg 750-24.2 429-13.8 353-11.8 268-8.7 240-7.7
Williamsor F. Cox Mann TEAM Duke Opp. 1963-64 Player Mullins Buckley Tison Harrison Marin Vacendak	10 11 2 12 - 30 30 30 31 31 30 31 30	- - - - - - - - - - - -	3-8 0-0 1-11 984-1926 819-2037 FG-FGA 300-613 160-271 130-260 112-247 97-219 61-167	.375 .000 .091 - .511 .402 Pct .489 .590 .500 .454 .443	4-4 1-2 0-1 528-784 431-611 RE FT-FTA 150-183 109-166 93-136 44-61 46-65 42-58	1.000 .500 .000 - .673 .705 CCORE Pct .820 .658 .684 .722 .708	10-0.9 1-0.5 10-0.8 199-6.6 1468-48.9 1127-37.6 1: 26-5; H/ Reb-Avg 276-8.9 278-9.0 229-7.6 146-4.7 77-2.6	3-0 0-0 10-0 - 481-8 - DME: 10 PF-D0 65-0 89-2 74-3 48-0 65-2 50-1	- - - - - - - - - - - - - - - - - - -	- - - - - TO - -	- - - - : 6-3; BS - -	- - - - - ; NEU st - - -	10-0.9 1-0.5 2-0.2 2498-83.3 2069-68.9 TRAL: 10-2 Pts-Avg 750-24.2 429-13.8 353-11.8 268-8.7 240-7.7 164-5.5
Williamsor F. Cox Mann TEAM Duke Opp. 1963-64 Player Mullins Buckley Tison Harrison Marin	11 2 12 - 30 30 30 4 G 31 31 30 31 31 31		3-8 0-0 1-11 984-1926 819-2037 FG-FGA 300-613 160-271 130-260 112-247 97-219	.375 .000 .091 - .511 .402 Pct .489 .590 .500 .454	4-4 1-2 0-1 - 528-784 431-611 RE FT-FTA 150-183 109-166 93-136 44-61 46-65	1.000 .500 .000 - .673 .705 CCORL Pct .820 .658 .684 .722 .708	10-0.9 1-0.5 10-0.8 199-6.6 1468-48.9 1127-37.6 1: 26-5; H0 Reb-Avg 276-8.9 278-9.0 289-7.6 79-2.5 146-4.7	3-0 0-0 10-0 - 481-8 - DME: 10 PF-D0 65-0 89-2 74-3 48-0 65-2	- - - - - - - - - - - - - - - - - - -	- - - - - - WAY: TO - - - -	- - - - - : 6-3 BS - - -	- - - - ; NEU st - - -	10-0.9 1-0.5 2-0.2 - 2498-83.3 2069-68.9 TRAL: 10-2 Pts-Avg 750-24.2 429-13.8 353-11.8 268-8.7 240-7.7 164-5.5 162-5.2
Williamsor F. Cox Mann TEAM Duke Opp. 1963-64 Player Mullins Buckley Tison Harrison Vacendak Ferguson	11 2 12 - 30 30 30 31 31 30 31		3-8 0-0 1-11 - 984-1926 819-2037 FG-FGA 300-613 160-271 130-260 112-247 97-219 61-167 77-181	.375 .000 .091 - .511 .402 Pct .489 .590 .500 .454 .443 .365 .425	4-4 1-2 0-1 - 528-784 431-611 RE FT-FTA 150-183 109-166 93-136 44-61 46-65 42-58 8-15	1.000 .500 .000 - .673 .705 ECORE Pct .820 .658 .684 .722 .708 .725	10-0.9 1-0.5 10-0.8 199-6.6 1468-48.9 1127-37.6 1: 26-5; H Reb-Avg 276-8.9 278-9.0 229-7.6 79-2.5 146-4.7 77-2.6 50-1.6	3-0 0-0 10-0 - 481-8 - OME: 10 PF-D0 65-0 89-2 74-3 48-0 65-2 50-1 56-1	- - - - - - - - - - - - - - - - - - -	- - - - - - - T0 - - - - -	- - - - - : 6-3 BS - - -	- - - - ; NEU St - - - -	10-0.9 1-0.5 2-0.2 2498-83.3 2069-68.9 TRAL: 10-2 Pts-Avg 750-24.2 429-13.8 353-11.8 268-8.7 240-7.7 164-5.5 162-5.2 103-3.8 76-2.5
Williamsor F. Cox Mann TEAM Duke Opp. 1963-64 Player Mullins Buckley Tison Harrison Warin Vacendak Ferguson Kitching Herbster Allen	11 2 12 - 30 30 31 31 30 31 27 30 5	MP	3-8 0-0 1-11 - 984-1926 819-2037 FG-FGA 300-613 160-271 130-260 112-247 97-219 61-167 77-181 42-97 28-56 6-7	.375 .000 .091 - .511 .402 Pct .489 .590 .454 .443 .365 .425 .433 .500 .857	4-4 1-2 0-1 528-784 431-611 RE FT-FTA 150-183 109-166 93-136 44-61 46-65 42-58 8-15 19-27 20-37 0-0	1.000 .500 .000 - .673 .705 Pct .820 .658 .684 .722 .708 .725 .534 .705 .541 .000	10-0.9 1-0.5 10-0.8 199-6.6 1468-48.9 1127-37.6 1: 26-5; Hf Reb-Avg 276-8.9 278-9.0 229-7.6 79-2.5 146-47 77-2.6 50-1.6 42-1.6 27-9 4-0.8	3-0 0-0 10-0 481-8 - DME: 10 PF-D0 65-0 89-2 74-3 48-0 65-2 50-1 56-1 34-0 24-0 2-0		- - - - - - TO - - - - - - -			10-0.9 1-0.5 2-0.2
Williamsor F. Cox Mann TEAM Duke Opp. 1963-64 Player Mullins Buckley Tison Harrison Vacendak Ferguson Kitching Herbster Allen Harscher	11 2 12 - 30 30 30 31 31 30 31 27 30 5 15	MP	3-8 0-0 1-11 - 984-1926 819-2037 FG-FGA 300-613 160-271 130-260 112-247 97-219 61-167 77-181 42-97 28-56 6-7	.375 .000 .091 - .511 .402 Pct .489 .590 .500 .454 .433 .505 .857 .355	4-4 1-2 0-1 528-784 431-611 RE FT-FTA 150-183 109-166 93-136 44-61 46-65 42-58 8-15 19-27 20-37 0-0 7-8	1.000 .500 .000 - .673 .705 ECORL Pct .820 .658 .684 .722 .708 .705 .534 .705 .534 .000 .815	10-0.9 1-0.5 10-0.8 199-6.6 1468-48.9 1127-37.6 1: 26-5; HI Reb-Avg 276-8.9 278-9.0 229-7.6 79-2.5 146-4.7 77-2.6 50-1.6 42-1.6 27-0.9 4-0.8 5-0.3	3-0 0-0 10-0 - 481-8 - DME: 10 PF-D0 65-0 89-2 74-3 48-0 65-2 50-1 56-1 34-0 24-0 2-0 5-0		- - - - - - TO - - - - - - -			10-0.9 1-0.5 2-0.2 - 2498-83.3 2069-68.9 TRAL: 10-2 Pts-Avg 750-24.2 429-13.8 268-8.7 240-7.7 240-7.7 162-5.2 103-3.8 76-2.5 12-2.4 23-1.5
Williamsor F. Cox Mann TEAM Duke Opp. 1963-64 Player Mullins Buckley Tison Harrison Marin Vacendak Ferguson Kitching Herbster Allen Harscher Mann	11 2 12 - 30 30 30 31 31 30 31 27 30 5 15 17	MP	3-8 0-0 1-11 984-1926 819-2037 FG-FGA 300-613 160-27 130-260 112-24 77-181 42-97 28-56 6-7 8-2 8-7 8-7 9-7 19-7 19-7 19-7 19-7 19-7 19-7 19-	.375 .000 .091 - .511 .402 Pct .489 .590 .500 .454 .443 .365 .425 .425 .433 .500 .857 .355	4-4 1-2 0-1 528-784 431-611 RE FT-FTA 150-183 109-166 93-136 44-61 46-65 42-58 8-15 19-27 20-37 0-0 7-8 8-14	1.000 .500 .000 - .673 .705 ECORL Pct .820 .658 .684 .722 .708 .725 .534 .705 .534 .000 .815	10-0.9 1-0.5 10-0.8 199-6.6 1468-48.9 1127-37.6 1: 26-5; Ht Reb-Nay 276-8.9 229-7.6 79-2.5 50-1.6 42-1.6 27-0.9 4-0.8 5-0.3 19-1.1	3-0 0-0 10-0 - 481-8 - OME: 10 PF-D0 65-0 89-2 74-3 48-0 65-2 50-1 56-1 34-0 24-0 2-0 7-0		- - - - - - TO - - - - - - - -			10-0.9 1-0.5 2-0.2 2498-83.3 2069-68.9 TRAL: 10-2 Pts-Avg 750-24.2 429-13.8 353-11.8 268-8.7 240-7.7 164-5.5 162-5.2 103-3.8 76-2.5 12-2.4 23-1.5 18-1.1
Williamsor F. Cox Mann TEAM Duke Opp. 1963-64 Player Mullins Buckley Tison Harrison Marin Vacendak Ferguson Kitching Herbster Allen Harscher Mann Cox	10 11 2 12 - 30 30 30 31 31 30 31 27 30 5 15 17 9	MP	3-8 0-0 1-11 984-1926 819-2037 FG-FGA 300-613 160-271 130-260 112-247 97-219 61-167 77-181 42-97 28-56 6-7 8-21 5-19	.375 .000 .091 - .511 .402 Pct .489 .590 .454 .443 .365 .425 .433 .500 .500 .500	4-4 1-2 0-1 528-784 431-611 RE FT-FTA 150-183 109-166 93-136 44-61 44-61 42-58 8-15 19-27 20-37 0-0 7-8 8-14 1-1	1.000 .500 .000 673 .705 CORE Pct .820 .658 .722 .708 .725 .534 .705 .541 .541 .541 .541 .541 .571 1.000	10-0.9 1-0.5 10-0.8 199-6.6 1468-48.9 1127-37.6 1: 26-5; HC Reb-Avg 276-8.9 229-7.6 79-2.5 146-4.7 77-2.6 50-1.6 42-1.6 27-0.9 4-0.8 5-0.3 19-11.7-0.8	3-0 0-0 10-0 - 481-8 - DME: 10 PF-D0 65-0 89-2 74-3 48-0 65-2 50-1 56-1 34-0 24-0 2-0 5-0 1-0					10-0.9 1-0.5 2-0.2 2498-83.3 2069-68.9 TRAL: 10-2 Pts-Avg 750-24.2 429-13.8 353-11.8 268-8.7 240-7.7 164-5.5 162-5.2 103-3.8 76-2.5 12-2.4 23-1.5 18-1.1 5-0.6
Williamsor F. Cox Mann TEAM Duke Opp. 1963-64 Player Mullins Buckley Tison Harrison Marin Vacendak Ferguson Kitching Herbster Allen Harscher Mann Cox Murray	10 11 2 12 - 30 30 30 31 31 30 31 27 30 5 15 17 9 1	MP	3-8 0-0 1-11 - 984-1926 819-2037 FG-FGA 300-613 160-271 130-260 112-247 97-219 42-97 28-56 6-7 8-21 5-19 2-4	.375 .000 .091 - .511 .402 Pct .489 .590 .500 .454 .443 .365 .425 .425 .433 .500 .857 .355	4-4 1-2 0-1 528-784 431-611 RE FT-FTA 150-183 109-166 44-61 44-61 44-65 42-58 8-15 19-27 20-37 0-0 7-8 8-14 1-1 0-0	1.000 .500 .000 - .673 .705 ECORL Pct .820 .658 .684 .722 .708 .725 .534 .705 .534 .000 .815	10-0.9 1-0.5 10-0.8 199-6.6 1468-48.9 1127-37.6 1: 26-5; Hf Reb-Avg 278-9.0 229-7.6 79-2.5 146-4.7 77-2.6 50-1.6 42-1.6 27-0.9 4-0.8 5-0.3 19-1.1 7-0.8 2-2.0	3-0 0-0 10-0 - 481-8 - DME: 10 PF-D0 65-0 89-2 74-3 48-0 65-2 50-1 56-1 34-0 24-0 2-0 5-0 1-0 1-0					10-0.9 1-0.5 2-0.2 2498-83.3 2069-68.9 TRAL: 10-2 Pts-Avg 750-24.2 429-13.8 353-11.8 268-8.7 240-7.7 164-5.5 162-5.2 103-3.8 76-2.5 12-2.4 23-1.5 18-1.1
Williamsor F. Cox Mann TEAM Duke Opp. 1963-64 Player Mullins Buckley Tison Harrison Harrison Kitching Herbster Allen Harscher Mann Cox Murray TEAM TEAM TEAM TEAM TEAM TEAM TEAM TEAM	11 2 12 - 30 30 30 4 G 31 31 30 31 30 31 27 30 5 15 17 9 1	MP	3-8 0-0 1-11 984-1926 819-2037 FG-FGA 300-613 160-271 130-260 112-24 77-219 61-167 77-181 42-97 28-56 6-7 8-21 5-19 2-4 0-1	.375 .000 .091 - .511 .402 Pct .489 .590 .590 .454 .443 .365 .425 .433 .500 .857 .355 .263 .500	4-4 1-2 0-1 528-784 431-611 RE FT-FTA 150-183 109-166 93-136 44-61 46-65 42-58 8-15 19-27 20-37 0-0 7-8 8-14 1-1	1.000 .500 .000 -673 .705 CCORL Pct .820 .658 .684 .722 .708 .534 .000 .815 .541 .000 .815 .571	10-0.9 1-0.5 19-0.6 199-6.6 1468-48.9 1127-37.6 1: 26-5; Ht Reb-Avg 276-8.9 278-9.0 229-7.6 79-2.5 50-1.6 27-0.9 4-0.8 5-0.3 19-1.1 7-0.8 2-2.0 185-6.0	3-0 0-0 10-0 - 481-8 - DME: 10 PF-D0 65-0 89-2 74-3 48-0 65-2 50-1 34-0 24-0 2-0 7-0 1-0					10-0.9 1-0.5 2-0.2 2498-83.3 2069-68.9 TRAL: 10-2 Pts-Avg 750-24.2 429-13.8 353-11.8 268-8.7 240-7.7 164-5.5 162-5.2 103-3.8 76-2.5 12-2.4 23-1.5 18-1.1 5-0.6 0-0.0
Williamsor F. Cox Mann Mann TEAM Duke Opp. 1963-64 Player Mullins Buckley Tison Harrison Marin Vacendak Ferguson Kitching Herbster Allen Harscher Mann Cox Murray TEAM Duke	11 2 12 - 30 30 30 4 G 31 31 30 31 30 31 27 30 5 5 15 17 9 1 - 31	MP	3-8 0-0 1-11 984-1926 819-2037 FG-FGA 300-613 160-271 130-260 112-247 97-219 61-167 77-181 42-97 28-56 6-7 8-21 5-19 2-4 0-1 	.375 .000 .091 511 .402 Pct .489 .590 .500 .454 .443 .500 .857 .355 .263 .500 .500 .700 .700 .700 .700 .700 .700	4-4 1-2 0-1 0-1 528-784 431-611 RE FT-FTA 150-183 109-166 93-136 44-61 44-65 42-58 8-15 19-27 0-0 7-8 8-14 1-1 0-0 - 561-771	1.000 .500 .000 .673 .705 Pct .820 .658 .722 .708 .725 .534 .000 .815 .571 1.000 .000	10-0.9 1-0.5 19-0.6 199-6.6 1468-48.9 1127-37.6 1: 26-5; H/ Reb-Avg 276-8.9 229-7.6 79-2.5 146-47 77-2.6 50-1.6 42-1.6 27-0.9 4-0.8 5-0.3 19-1.1 7-0.8 2-2.0 145-6.0 1426-46.0	3-0 0-0 10-0 - 481-8 - DME: 10 PF-D0 65-0 89-2 74-3 48-0 65-2 50-1 56-1 34-0 24-0 2-0 5-0 1-0 1-0					10-0.9 1-0.5 2-0.2 2498-83.3 2069-68.9 TRAL: 10-2 Pts-Avg 750-24.2 429-13.8 353-11.8 268-8.7 240-7.7 164-5.5 162-5.2 103-3.8 76-2.5 12-2.4 23-1.5 18-1.1 5-0.6 0-0.0
Williamsor F. Cox Mann TEAM Duke Opp. 1963-64 Player Mullins Buckley Tison Harrison Harrison Kitching Herbster Allen Harscher Mann Cox Murray TEAM TEAM TEAM TEAM TEAM TEAM TEAM TEAM	11 2 12 - 30 30 30 4 6 31 31 30 31 31 30 5 15 17 9 1 -	MP	3-8 0-0 1-11 984-1926 819-2037 FG-FGA 300-613 160-271 130-260 112-24 77-219 61-167 77-181 42-97 28-56 6-7 8-21 5-19 2-4 0-1	.375 .000 .091 - .511 .402 Pct .489 .590 .590 .454 .443 .365 .425 .433 .500 .857 .355 .263 .500	4-4 1-2 0-1 528-784 431-611 RE FT-FTA 150-183 109-166 93-136 44-61 46-65 42-58 8-15 19-27 20-37 0-0 7-8 8-14 1-1	1.000 .500 .000 -673 .705 CCORL Pct .820 .658 .684 .722 .708 .534 .000 .815 .541 .000 .815 .571	10-0.9 1-0.5 19-0.6 199-6.6 1468-48.9 1127-37.6 1: 26-5; Ht Reb-Avg 276-8.9 278-9.0 229-7.6 79-2.5 50-1.6 27-0.9 4-0.8 5-0.3 19-1.1 7-0.8 2-2.0 185-6.0	3-0 0-0 10-0 - 481-8 - DME: 10 PF-D0 65-0 89-2 74-3 48-0 65-2 50-1 34-0 24-0 2-0 7-0 1-0					10-0.9 1-0.5 2-0.2 2498-83.3 2069-68.9 TRAL: 10-2 Pts-Avg 750-24.2 429-13.8 353-11.8 268-8.7 240-7.7 164-5.5 162-5.2 103-3.8 76-2.5 12-2.4 23-1.5 18-1.1 5-0.6 0-0.0
Williamsor F. Cox Mann Mann TEAM Duke Opp. 1963-64 Player Mullins Buckley Tison Harrison Marin Vacendak Ferguson Kitching Herbster Allen Harscher Mann Cox Murray TEAM Duke	11 2 12 - 30 30 30 4 6 31 31 30 31 27 30 5 15 17 9 1 1 - 31 31 31	MP	3-8 0-0 1-11 984-1926 819-2037 FG-FGA 300-613 160-271 130-260 112-247 97-219 61-167 77-181 42-97 28-56 6-7 8-21 5-19 2-4 0-1 	.375 .000 .091 511 .402 Pct .489 .590 .500 .454 .443 .500 .857 .355 .263 .500 .475	4-4 1-2 0-1 528-784 431-611 RE FT-FTA 150-183 109-166 44-61 44-61 44-65 42-58 8-15 19-27 20-37 0-0 7-8 8-14 1-1 0-0 561-771 399-612	1.000 .500 .000 - .673 .705 ECORE Pet 820 .658 .684 .722 .708 .534 .705 .541 .000 .000 .000 .000	10-0.9 1-0.5 19-0.6 199-6.6 1468-48.9 1127-37.6 1: 26-5; H/ Reb-Avg 276-8.9 229-7.6 79-2.5 146-47 77-2.6 50-1.6 42-1.6 27-0.9 4-0.8 5-0.3 19-1.1 7-0.8 2-2.0 145-6.0 1426-46.0	3-0 0-0 10-0 - 481-8 - 050-0 89-2 74-3 48-0 65-2 24-0 24-0 5-0 1-0 1-0 -					10-0.9 1-0.5 2-0.2 2498-83.3 2069-68.9 TRAL: 10-2 Pts-Avg 750-24.2 429-13.8 353-11.8 268-8.7 240-7.7 164-5.5 162-5.2 103-3.8 76-2.5 12-2.4 23-1.5 18-1.1 5-0.6 0-0.0 - 2607-84.1 2143-69.3
Williamsor F. Cox Mann Mann TEAM Duke Opp. 1963-64 Player Mullins Buckley Tison Harrison Marin Vacendak Ferguson Kitching Herbster Allen Harscher Mann Cox Murray TEAM Duke Opp. 1964-65 Player	11 2 12 - 30 30 30 31 31 30 5 5 15 17 9 1 - 31 31 31 31 31 31 31 31 31 31 31 31 31	MP	3-8 0-0 1-11 984-1926 819-2037 FG-FGA 300-613 160-271 130-260 112-247 97-219 61-167 77-181 42-97 28-56 6-7 8-21 5-19 2-4 0-1 1028-2163 872-2009	.375 .000 .091 .511 .402 Pct .489 .590 .500 .454 .433 .365 .425 .263 .500 .857 .355 .263 .500 .000 	4-4 1-2 0-1 528-784 431-611 RE FT-FTA 150-183 109-166 93-136 44-61 46-65 42-58 8-15 19-27 20-37 0-0 7-8 8-14 1-1 0-0 561-771 399-612 RE FT-FTA	1.000 .500 .000 673 .705 CCORL Pct .658 .684 .722 .534 .705 .541 1.000 .000 728 .651 .651	10-0.9 1-0.5 10-0.8 199-6.6 1468-48.9 1127-37.6 1: 26-5; Ht Reb-Avg 276-8.9 229-7.6 79-2.5 146-47 77-2.6 50-1.6 42-1.6 27-0.9 4-0.8 5-0.3 19-1.1 7-0.8 2-2.0 1426-46.0 1279-41.3	3-0 0-0 10-0 - - 481-8 - DME: 10 PF-00 65-0 74-3 48-0 2-0 5-0 1-0 1-0 1-0 1-0 1-0 1-0 1-0 1-0 1-0 1					10-0.9 1-0.5 2-0.2 2498-83.3 2069-68.9 TRAL: 10-2 Pts-Avg 750-24.2 429-13.8 353-11.8 268-8.7 240-7.7 164-5.5 162-5.2 103-3.8 76-2.5 12-2.4 23-1.5 18-1.1 5-0.6 0-0.0 2607-84.1 2143-69.3
Williamsor F. Cox Mann Mann TEAM Duke Opp. 1963-64-Player Mullins Buckley Tison Marin Vacendak Ferguson Kitching Herbster Allen Harscher Mann Cox Murray TEAM Duke Opp. 1964-65-Player Verga	11 2 12 - 30 30 30 31 31 30 31 27 30 5 5 15 17 9 1 - 31 31 31 31 31 31 31 31 31 31 31 31 31	MP	3-8 0-0 1-11 1-1 984-1926 819-2037 FG-FGA 300-613 160-271 130-260 112-247 97-219 61-167 77-181 42-97 28-56 6-7 8-21 5-19 2-4 0-1 1028-2163 872-2009	.375 .000 .091 .511 .402 Pct .489 .590 .500 .454 .443 .365 .425 .433 .500 .000 .000 -475 .434	4-4 1-2 0-1 1- 528-784 431-611 RE FT-FTA 150-183 109-166 93-136 44-61 46-65 42-58 8-15 19-27 20-37 0-0 7-8 8-14 1-1 0-0 561-771 399-612 RE FT-FTA 76-116	1.000 .500 .000 - .673 .705 ECORE 820 .658 .684 .722 .708 .534 .705 .541 1.000 - .725 .571 1.000 - .728 .651	10-0.9 1-0.5 10-0.8 199-6.6 1468-48.9 1127-37.6 1: 26-5; HI Reb-Avg 276-8.9 278-9.0 229-7.6 79-2.5 146-47 77-2.6 50-1.6 42-1.6 27-0.9 4-0.8 5-0.3 19-11 7-0.8 2-2.0 185-6.0 1279-41.3	3-0 0-0 10-0 - 481-8 - 05-0 65-0 65-0 50-1 56-1 3-4-0 2-0 7-0 1-0 1-0 - 521-9 - 062-2					10-0.9 1-0.5 2-0.2 2498-83.3 2069-68.9 TRAL: 10-2 Pts-Avg 750-24.2 429-13.8 353-11.8 268-8.7 240-7.7 164-5.5 162-5.2 103-3.8 76-2.5 12-2.4 23-1.5 18-1.1 5-0.6 0-0.0 2607-84.1 2143-69.3
Williamsor F. Cox Mann TEAM Duke Opp. 1963-64 Player Mullins Buckley Tison Harrison	11 2 12 - 30 30 30 30 31 31 30 31 31 30 5 15 17 9 1 - 31 31 31 31 31 31 31 31 31 31 31 31 31	MP	3-8 0-0 1-11 984-1926 819-2037 FG-FGA 300-613 160-271 130-260 112-247 77-121 61-167 77-121 42-97 28-56 6-7 8-21 5-19 2-4 0-1 1028-2163 872-2009	.375 .000 .091 - .511 .402 Pct .489 .590 .500 .454 .443 .365 .425 .425 .425 .433 .500 .857 .355 .263 .500 .000 - .475 .434	4-4 1-2 0-1	1.000 .500 .000 - .673 .705 ECORE Pct .820 .658 .722 .708 .722 .708 .724 .705 .534 .000 .000 .000 .000 .000 .000 .000 .0	10-0.9 1-0.5 10-0.8 199-6.6 1468-48.9 1127-37.6 12-26-5; HI Reb-Nag 278-9.0 229-7.6 79-2.5 50-1.6 27-0.9 4-0.8 5-0.3 19-1.1 7-0.8 2-2.0 185-6.0 1426-46.0 1279-41.3 12-37-18-18-18-18-18-18-18-18-18-18-18-18-18-	3-0 0-0 10-0 - 481-8 - PF-D0 89-2 74-3 48-0 20-2 50-1 1-0 1-0 - 521-9 - PF-D0 2-0 1-0 0-1 0-1 0-1 0-1 0-1 0-1 0-1 0-1 0					10-0.9 1-0.5 2-0.2 2498-83.3 2069-68.9 TRAL: 10-2 Pts-Avg 750-24.2 429-13.8 353-11.8 268-8.7 240-7.7 164-5.5 162-5.2 103-3.8 76-2.5 12-2.4 23-1.5 18-1.1 5-0.6 0-0.0 2607-84.1 2143-69.3 TRAL: 6-1 Pts-Avg 534-21.4 477-19.1
Williamsor F. Cox Mann Mann TEAM Duke Opp. 1963-64 Player Mullins Buckley Tison Harrison Marin Vacendak Ferguson Kitching Herbster Allen Harscher Mann Cox Murray TEAM Duke Opp. 1964-65 Player Verga Marin Vacendak Vacendak	11 2 12 - 30 30 30 30 4 6 31 31 30 31 31 30 5 15 17 9 1 - 31 31 31 31 31 31 31 31 31 31 31 31 31	MP	3-8 0-0 1-11 984-1926 819-2037 FG-FGA 300-613 160-271 130-260 112-247 97-219 61-167 77-181 42-97 28-56 6-7 8-21 1028-2163 872-2009 FG-FGA 229-431 195-357	.375 .000 .091 - .511 .402 Pct .489 .590 .454 .443 .365 .500 .355 .263 .500 .000 - .475 .434	4-4 1-2 0-1 528-784 431-611 RE FT-FTA 150-183 109-166 93-136 44-61 46-65 42-58 8-15 19-27 20-37 0-0 7-8 8-14 1-1 0-0 561-771 399-612 RE FT-FTA 76-116 87-123 75-123	1.000 .500 .000 -673 .705 ECORE Pct .820 .658 .725 .534 .705 .541 1.000 .000 -728 .651	10-0.9 10-0.8 199-6.6 1468-48.9 1127-37.6 1: 26-5; Ht Reb-Avg 276-8.9 278-9.0 229-7.6 79-2.5 50-1.6 42-1.6 27-0.9 4-0.8 5-0.3 19-1.1 7-0.8 2-2.0 1426-46.0 1279-41.3 1: 20-5; Ht Reb-Avg 84-3.4 257-10.3 164-6.6	3-0 0-0 10-0 - - 481-8 - DME: 10 PF-D0 65-0 89-2 74-3 48-0 2-0 50-1 1-0 1-0 1-0 1-0 1-0 1-0 1-0 1-0 1-0					10-0.9 1-0.5 2-0.2 2498-83.3 2069-68.9 TRAL: 10-2 Pts-Avg 750-24.2 429-13.8 353-11.8 268-8.7 240-7.7 164-5.5 162-5.2 103-3.8 76-2.5 12-2.4 23-1.5 18-1.1 5-0.6 0-0.0 2607-84.1 2143-69.3 TRAL: 6-1 Pts-Avg 534-21.4 477-19.1 405-16.2
Williamsor F. Cox Mann F. Cox Mann F. Cox Mann Mann TEAM Duke Opp. 1963-64 Player Mullins Buckley Tison Harrison Marin Vacendak Ferguson Kitching Herbster Allen Harscher Mann Cox Murray TEAM Duke Opp. 1964-65 Player Verga Marin Vacendak Tison	11 1 2 12 12 - 30 30 30 31 31 30 31 27 30 5 15 17 9 1 - 31 31 31 31 35 6 6 25 25 25 25 25 25	MP	3-8 0-0 1-11 1-1 984-1926 819-2037 FG-FGA 300-613 160-271 130-260 112-247 99-10-1 28-56 6-7 8-21 5-19 2-4 0-1 1028-2163 872-2009 FG-FGA 229-431 195-356 165-356 165-356 165-356	.375 .000 .091 - .511 .402 Pct .489 .590 .454 .443 .365 .263 .500 .000 - .475 .434 Pct .531 .546 .546 .551	4-4 1-2 0-1 1-2 0-1 1-7 528-784 431-611 RE FT-FTA 150-183 109-166 93-136 44-61 44-61 44-63 42-58 8-15 19-27 20-37 0-0 7-8 8-14 1-1 0-0 561-771 399-612 RE FT-FTA 76-116 87-123 75-123 51-81	1.000 .500 .000 -673 .705 ECORE Pct .820 .658 .684 .725 .534 .000 .000 .000 .000 .000 .000 .000 .0	10-0.9 1-0.5 10-0.8 199-6.6 1468-48.9 1127-37.6 1: 26-5; HI Reb-Avg 276-8.9 278-9.0 229-7.6 79-2.5 146-4.7 77-2.6 50-1.6 42-1.6 27-0.9 4-0.8 5-0.3 19-11 7-0.8 2-2.0 185-6.0 1426-46.0 1279-41.3 1: 20-5; HI Reb-Avg 84-3.4 257-10.3 164-6.6	3-0 0-0 10-0 - 481-8 - 05-0 50-1 56-1 34-0 2-0 5-0 1-0 1-0 521-9 - 062-2 80-4 46-0 2-0 2-0 5-0 1-0 1-0 1-0 1-0 1-0 1-0 1-0 1-0 1-0 1					10-0.9 1-0.5 2-0.2 2498-83.3 2069-68.9 TRAL: 10-2 Pts-Avg 750-24.2 429-13.8 353-11.8 268-8.7 240-7.7 164-5.5 162-5.2 103-3.8 76-2.5 12-2.4 23-1.5 18-1.1 5-0.6 0-0.0 2607-84.1 2143-69.3 TRAL: 6-1 Pts-Avg 534-21.4 477-19.1 405-16.2 299-11.7
Williamsor F. Cox Mann F. Cox Mann TEAM Duke Opp. 1963-64 Player Mullins Buckley Tison Harrison Marin Vacendak Ferguson Kitching Herbster Allen Harscher Mann Cox Murray TEAM Duke Opp. 1964-65 Player Verga Marin Vacendak Tison Ferguson	11 2 12 12 12 13 30 30 30 31 31 31 30 5 5 15 17 9 1 1 - 31 31 31 31 35 6 25 25 25 25 25 25 25 25	MP	3-8 0-0 1-11 984-1926 819-2037 FG-FGA 300-613 160-271 130-260 112-24 77-181 42-97 28-56 6-7 77-181 5-19 2-4 0-1 1028-2163 872-2009 FG-FGA 229-431 195-357 165-356 124-245 65-143	.375 .000 .091 - .511 .402 Pct .489 .590 .590 .454 .433 .355 .263 .355 .263 .355 .434 .434 .434 .434 .435 .435 .43	4-4 1-2 0-1	1.000 .500 .000 -673 .705 ECORE Pct .820 .725 .534 .705 .534 .000 .000 -728 .551 .501 .000 .000 -728 .551 .571 .571 .571 .571 .571 .571 .571	10-0.9 1-0.5 10-0.8 199-6.6 1468-48.9 1127-37.6 12-26-5; HI Reb-Avg 276-8.9 278-9.0 229-7.6 79-2.5 50-1.6 27-0.9 4-0.8 27-0.9 4-0.8 27-0.9 142-6-4.0 1279-41.3 12-1.6 1279-41.3 12-1.6 1279-41.3	3-0 0-0 10-0 - 481-8 - PF-D0 89-2 74-3 50-1 56-1 24-0 2-0 1-0 1-0 1-0 5-1 1-0 1-0 1-0 1-0 1-0 1-0 1-0 1-0 1-0 1					10-0.9 1-0.5 2-0.2 2498-83.3 2069-68.9 TRAL: 10-2 Pts-Avg 750-24.2 429-13.8 353-11.8 268-8.7 240-7.7 164-5.5 162-5.2 103-3.8 76-2.5 12-2.4 23-1.5 18-1.1 5-0.6 0-0.0 - 2607-84.1 2143-69.3 TRAL: 6-1 Pts-Avg 534-21.4 477-19.1 405-16.2 299-11.7
Williamsor F. Cox Mann TEAM Duke Opp. 1963-64 Player Mullins Buckley Tison Harrison Kitching Herbster Allen Harscher Mann Cox Murray TEAM Duke Opp. 1964-65 Player Verga Marin Vacendak Tison Ferguson Riedy	11 1 2 12 12 12 13 30 30 31 31 30 31 27 30 15 15 17 9 1 1 - 31 31 31 31 31 31 31 31 31 31 31 31 31	MP	3-8 0-0 1-11 984-1926 819-2037 FG-FGA 300-613 160-271 130-260 112-24 77-181 42-97 28-56 6-7 8-21 1028-2163 872-2009 FG-FGA 229-431 195-357 165-356 124-245 65-143 59-133	.375 .000 .091 - .511 .402 Pct .489 .590 .500 .454 .425 .365 .365 .365 .365 .365 .375 .375 .375 .375 .375 .375 .375 .37	4-4 1-2 0-1 528-784 431-611 RE FT-FTA 150-183 109-166 93-136 44-61 46-65 42-58 8-15 19-27 20-37 0-0 7-8 8-14 1-1 0-0 561-771 399-612 RE FT-FTA 76-116 87-123 75-123 51-81 20-26 32-50	1.000 .500 .000 -673 .705 Pct 820 .658 .684 .725 .534 .705 .511 1.000 .000 -728 .651 .651 .651 .651 .6658 .6658 .670 .670 .670 .670 .670 .670 .670 .670	10-0.9 1-0.5 10-0.8 199-6.6 1468-48.9 1127-37.6 1: 26-5; Ht Reb-Avg 276-8.9 229-7.6 79-25 50-1.6 27-0.9 4-0.8 5-0.3 19-1.1 7-0.8 2-2.0 1426-46.0 1279-41.3 1: 20-5; Ht Reb-Avg 84-3.4 257-10.3 164-6.6 221-8.9 50-2.0 132-5.3	3-0 0-0 10-0 - 481-8 - PF-D0 89-2 74-3 48-0 2-0 50-1 50-1 1-0 1-0 1-0 1-0 1-0 1-0 6-2 9-2 9-2 9-2 9-2 9-2 9-2 9-2 9-2 9-2 9					10-0.9 1-0.5 2-0.2 2498-83.3 2069-68.9 TRAL: 10-2 Pts-Avg 7-24.2 429-13.8 353-11.8 268-8.7 240-7.7 164-5.5 162-5.2 103-3.8 76-2.5 12-2.4 2-3-1.5 18-1.1 5-0.6 0-0.0 150-6.0 150-6.0
Williamsor F. Cox Mann Mann TEAM Duke Opp. 1963-64 Player Mullins Buckley Tison Harrison Marin Vacendak Ferguson Kitching Herbster Allen Harscher Mann Cox Murray TEAM Duke Opp. 1964-65 Player Verga Marin Vacendak Tison Ferguson Riedy Herbster Player Verga Marin Mann Cox Marin Mann Duke Opp.	11 2 12 12 12 130 30 30 30 14 6 31 31 30 31 31 30 5 15 17 9 1 1 - 31 31 31 31 31 31 31 31 31 31 31 31 31	MP	3-8 0-0 1-11 984-1926 819-2037 FG-FGA 300-613 160-271 130-260 112-247 99-10-167 77-181 42-97 8-21 1028-2163 872-2009 FG-FGA 229-431 195-357 165-356 124-245 65-143 59-133 40-103	.375 .000 .091 - .511 .402 Pct .489 .590 .590 .454 .425 .433 .365 .425 .433 .500 .000 .857 .355 .434 .434 .434 .444 .434 .546 .550 .550 .550 .550 .550 .550 .550 .55	4-4 1-2 0-1	1.000 .500 .000 -673 .705 CCORL Pct .820 .658 .684 .725 .534 .000 .000 .000 .000 .000 .000 .000 .0	10-0.9 1-0.5 10-0.8 199-6.6 1468-48.9 1127-37.6 1: 26-5; H/ Reb-Avg 276-8.9 229-7.6 79-2.5 146-47 77-2.6 50-1.6 42-1.6 27-0.9 4-0.8 5-0.3 19-1.1 7-0.8 2-2.0 1426-46.0 1279-41.3 1: 20-5; H/ Reb-Avg 84-3.4 257-10.3 164-6.6 221-8.9 50-2.0 132-5.3 132-5.1	3-0 0-0 10-0 - - 481-8 - DME: 10 PF-D0 65-0 34-0 50-1 34-0 2-0 1-0 1-0 1-0 1-0 521-9 9-2 80-4 46-0 7-2 34-0 1-0 1-0 1-0 1-0 1-0 1-0 1-0 1-0 1-0 1					10-0.9 1-0.5 2-0.2 2498-83.3 2069-68.9 TRAL: 10-2 Pts-Avg 750-24.2 429-13.8 353-11.8 268-8.7 240-7.7 164-5.5 162-5.2 103-3.8 76-2.5 12-2.4 23-1.5 18-1.1 5-0.6 0-0.0 121-4.8
Williamsor F. Cox Mann TEAM Duke Opp. 1963-64 Player Mullins Buckley Tison Harrison Marin Vacendak Ferguson Kitching Herbster Allen Larscher Mann Cox Murray TEAM Duke Opp. 1964-65 Player Verga Marin Vacendak Tison Ferguson Ferguson Fiedy Herbster Kitching Ferguson Fiedy Herbster Kitching	11 2 12 12 - 30 30 30 30 31 31 30 31 31 35 5 15 17 9 1 1 - 31 31 31 31 31 31 31 31 31 31 31 31 31	MP	3-8 0-0 1-11 984-1926 819-2037 FG-FGA 300-613 160-271 130-260 112-24 77-181 42-97 28-56 6-7 77-181 1028-2163 872-2009 FG-FGA 229-431 195-357 165-356 124-24 59-133 40-103 39-91	.375 .000 .091 - .511 .402 Pct .489 .590 .590 .454 .425 .425 .425 .433 .500 .000 - .475 .434 .434 .500 .500 .500 .500 .500 .500 .500 .50	4-4 1-2 0-1	1.000 .500 .000 .673 .705 Pet 820 .658 .684 .722 .708 .735 .534 .705 .541 .000 .000 .000 .000 .000 .000 .000 .0	10-0.9 1-0.5 10-0.8 199-6.6 1468-48.9 1127-37.6 1: 26-5; Ht Reb-Avg 276-8.9 278-9.0 229-7.6 79-2.5 50-1.6 27-0.9 4-0.8 5-0.3 19-1.1 7-0.8 2-2.0 185-6.0 1426-46.0 1279-41.3 1: 20-5; Ht Reb-Avg 84-3.4 257-10.3 164-6.6 221-8.9 22-0.0 132-5.3 45-1.8	3-0 0-0 10-0 - 481-8 - 9P-D0 66-0 89-2 74-3 34-0 2-0 2-0 1-0 1-0 1-0 5-1 1-0 1-0 5-1 1-0 1-0 5-1 1-0 1-0 1-0 1-0 1-0 1-0 1-0 1-0 1-0 1					10-0.9 1-0.5 2-0.2 2498-83.3 2069-68.9 TRAL: 10-2 Pts-Avg 750-24.2 429-13.8 353-11.8 268-8.7 240-7.7 164-5.5 162-5.2 103-3.8 76-2.5 12-2.4 23-1.5 18-1.1 5-0.6 0-0.0 - 2607-84.1 2143-69.3 TRAL: 6-1 Pts-Avg 534-21.4 477-19.1 405-16.2 299-11.7 150-6.0 150-6.0 150-6.0 151-4.8 98-5.5
Williamsor F. Cox Mann Mann TEAM Duke Opp. 1963-64 Player Mullins Buckley Tison Harrison Harrison Kitching Herbster Allen Harscher Mann Cox MITEAM Duke Opp. 1964-65 Player Verga Marin Vacendak Tison Ferguson Riedy Herbster Kitching Tison Riedy Herbster Kitching Tison Riedy Herbster Kitching Tison Riedy Herbster Kitching Timmer	11 2 12 12 12 130 30 30 30 14 6 31 31 30 31 31 30 5 15 17 9 1 1 - 31 31 31 31 31 31 31 31 31 31 31 31 31	MP	3-8 0-0 1-11 984-1926 819-2037 FG-FGA 300-613 160-271 130-260 112-24 77-181 42-97 28-56 6-7 8-21 5-19 2-4 0-1 1028-2163 872-2009 FG-FGA 229-431 195-357 165-356 124-245 59-133 40-103 39-91 4-13	.375 .000 .091 - .511 .402 Pct .489 .590 .500 .454 .425 .263 .500 - .475 .434 Pct .531 .531 .546 .466 .506 .506 .506 .506 .506 .507 .507 .508 .508 .509 .509 .509 .509 .509 .509 .509 .509	4-4 1-2 0-1	1.000 .500 .000 .673 .705 Pct 820 .658 .684 .725 .534 .705 .511 1.000 .000 .000 .651 .651 .655 .651 .667 .666 .630 .630 .630 .640 .658 .664 .664 .665 .666 .666 .666	10-0.9 1-0.5 10-0.8 199-6.6 1468-48.9 1127-37.6 1: 26-5; Ht Reb-Avg 276-8.9 278-9.0 229-7.6 79-2.5 50-1.6 27-0.9 4-0.8 5-0.3 19-1.1 7-0.8 2-2.0 185-6.0 1426-46.0 1279-41.3 1: 20-5; Ht Reb-Avg 84-3.4 22-0-5; Ht Reb-Avg 84-3.4 22-1.6 221-8.9 50-2.0 132-5.3 45-1.8 50-2.9 4-0.7	3-0 0-0 10-0 10-0 481-8 - 481-8 - 9-10 65-0 89-2 74-3 48-0 2-0 2-0 1-0 1-0 1-0 1-0 1-0 1-0 1-0 7-0 1-0 1-0 1-0 1-0 1-0 1-0 1-0 1-0 1-0 1					10-0.9 1-0.5 2-0.2 2498-83.3 2069-68.9 TRAL: 10-2 Pts-Avg 750-24.2 429-13.8 353-11.8 268-8.7 240-7.7 164-5.5 162-5.2 103-3.8 76-2.5 12-2.4 23-1.5 18-1.1 5-0.6 0-0.0 121-4.8 477-19.1 405-16.2 299-11.7 150-6.0 150-6.0 121-4.8
Williamsor F. Cox Mann TEAM Duke Opp. 1963-64 Player Mullins Buckley Tison Harrison Marin Vacendak Ferguson Kitching Herbster Allen Larscher Mann Cox Murray TEAM Duke Opp. 1964-65 Player Verga Marin Vacendak Tison Ferguson Ferguson Fiedy Herbster Kitching Ferguson Fiedy Herbster Kitching	11 2 12 12 12 13 30 30 30 4 6 31 31 30 31 31 32 7 30 5 15 17 9 1 1 - 31 31 31 31 31 31 31 31 31 31 31 31 31	MP	3-8 0-0 1-11 984-1926 819-2037 FG-FGA 300-613 160-271 130-260 112-24 77-181 42-97 28-56 6-7 77-181 1028-2163 872-2009 FG-FGA 229-431 195-357 165-356 124-24 59-133 40-103 39-91	.375 .000 .091 - .511 .402 Pct .489 .590 .590 .454 .425 .425 .425 .433 .500 .000 - .475 .434 .434 .500 .500 .500 .500 .500 .500 .500 .50	4-4 1-2 0-1	1.000 .500 .000 .673 .705 Pet 820 .658 .684 .722 .708 .735 .534 .705 .541 .000 .000 .000 .000 .000 .000 .000 .0	10-0.9 1-0.5 10-0.8 199-6.6 1468-48.9 1127-37.6 1: 26-5; Ht Reb-Avg 276-8.9 278-9.0 229-7.6 79-2.5 50-1.6 27-0.9 4-0.8 5-0.3 19-1.1 7-0.8 2-2.0 185-6.0 1426-46.0 1279-41.3 1: 20-5; Ht Reb-Avg 84-3.4 257-10.3 164-6.6 221-8.9 22-0.0 132-5.3 45-1.8	3-0 0-0 10-0 - 481-8 - 9P-D0 66-0 89-2 74-3 34-0 2-0 2-0 1-0 1-0 1-0 5-1 1-0 1-0 5-1 1-0 1-0 5-1 1-0 1-0 1-0 1-0 1-0 1-0 1-0 1-0 1-0 1					10-0.9 1-0.5 2-0.2 2498-83.3 2069-68.9 TRAL: 10-2 Pts-Avg 750-24.2 429-13.8 353-11.8 268-8.7 240-7.7 164-5.5 162-5.2 103-3.8 76-2.5 12-2.4 23-1.5 18-1.1 5-0.6 0-0.0 - 2607-84.1 2143-69.3 TRAL: 6-1 Pts-Avg 534-21.4 477-19.1 405-16.2 299-11.7 150-6.0 150-6.0 150-6.0 151-4.8 98-5.5
Williamsor F. Cox Mann Mann TEAM Duke Opp. 1963-64 Player Mullins Buckley Tison Harrison Marin Vacendak Ferguson Kitching Cox Murray TEAM Duke Opp. 1964-65 Player Verga Marin Vacendak Tison Ferguson Fiedy Herbster Kitching Zimmer McBride	11 2 12 12 12 13 13 13 13 13 13 13 15 6 6 25 25 25 25 25 25 25 25 25 25 26 4	MP	3-8 0-0 1-11 984-1926 819-2037 FG-FGA 300-613 160-271 130-260 112-247 97-219 61-167 77-181 42-97 28-56 6-7 8-21 1028-2163 872-2009 FG-FGA 229-431 195-357 165-356 124-245 65-143 59-133 40-103 39-91 4-13 2-2	.375 .000 .091 - .511 .402 Pct .489 .590 .500 .454 .425 .433 .500 .000 - .475 .434 Pct .531 .546 .546 .556 .556 .556 .556 .556 .556	4-4 1-2 0-1	1.000 .500 .000 -673 .705 CCORL Pct .820 .658 .684 .725 .534 .000 .815 .571 1.000 - .728 .655 .655 .656 .657 .708 .657 .708 .657 .709 .657 .709 .658 .658 .658 .658 .658 .658 .709 .709 .709 .709 .709 .709 .709 .709	10-0.9 1-0.5 10-0.8 199-6.6 1468-48.9 1127-37.6 1: 26-5; H/ Reb-Avg 276-8.9 229-7.6 79-2.5 146-47 77-2.6 50-1.6 42-1.6 27-0.9 4-0.8 5-0.3 19-1.1 7-0.8 2-2.0 1426-46.0 1279-41.3 1: 20-5; H/ Reb-Avg 84-3.4 257-10.3 164-6.6 221-8.9 50-2.0 132-5.3 45-1.8 53-2.9 4-0.7 0-0.0	3-0 0-0 10-0 10-0 481-8 - 481-8 - 9-2 74-3 48-0 55-1 34-0 2-0 1-0 1-0 1-0 1-0 52-1 80-4 46-0 72-3 41-0 59-4 1-0 19-0 0-0 1-0					10-0.9 1-0.5 2-0.2 2498-83.3 2069-68.9 TRAL: 10-2 Pts-Avg 750-24.2 429-13.8 353-11.8 268-8.7 240-7.7 164-5.5 162-5.2 103-3.8 76-2.5 12-2.4 23-1.5 18-1.1 5-0.6 0-0.0 121-4.8 98-5.5 150-6.0 121-4.8 98-5.5 14-2.3 7-1.8
Williamsor F. Cox Mann Mann TEAM Duke Opp. 1963-64 Player Mullins Buckley Tison Marin Vacendak Ferguson Kitching Herbster Allen Harscher Mann Cox Murray TEAM Duke Opp. 1964-65 Player Verga Marin Vacendak Tison Ferguson Riedy Herbster Kitching Zimmer McBride Allen Harscher Mann Cox Murray TeAM Duke Opp.	11 2 12 - 30 30 30 4 6 31 31 31 30 31 31 31 35 6 6 25 25 25 25 25 25 18 6 6 4 12	MP	3-8 0-0 1-11 1-1 984-1926 819-2037 FG-FGA 300-613 160-271 130-260 112-247 97-219 61-167 77-181 42-97 28-56 6-7 8-21 5-19 1028-2163 872-2009 FG-FGA 229-431 195-357 165-356 165-356 165-143 59-133 39-91 4-13 2-2 6-19	.375 .000 .091 - .511 .402 Pct .489 .590 .590 .425 .425 .425 .433 .500 .857 .355 .425 .433 .500 .000 .500 .454 .433 .546 .546 .556 .556 .556 .556 .556 .556	4-4 1-2 0-1 0-1 528-784 431-611 RE FT-FTA 150-183 109-166 93-136 44-61 46-65 42-58 8-15 19-27 20-37 0-0 7-8 8-14 1-1 0-0 561-771 399-612 RE FT-FTA 76-116 87-123 75-123 51-81 20-26 32-50 41-55 20-29 6-9 3-3 8-8	1.000 .500 .000 -673 .705 Pct 8.20 .658 .684 .725 .534 .705 .541 .000 .000 .000 .000 .000 .000 .000 .0	10-0.9 1-0.5 10-0.8 199-6.6 1468-48.9 1127-37.6 1: 26-5; H(Reb-Avg 276-8.9 278-9.0 229-7.6 79-2.5 146-47 77-2.6 50-1.6 42-1.6 27-0.9 4-0.8 5-0.3 19-11 7-0.8 2-2.0 185-6.0 1279-41.3 1: 20-5; H(Reb-Avg 84-3.4 257-10.3 164-6.6 221-8.9 50-2.0 132-5.3 154-1.8 53-2.9 4-0.7 0-0.0 7-0.6	3-0 0-0 10-0 - 481-8 - 05-0 565-2 50-1 56-1 34-0 2-0 5-0 1-0 1-0 521-9 9-2 80-4 64-0 7-2 80-4 64-0 7-2 80-4 64-0 19-0 19-0 19-0 19-0 19-0 19-0 19-0 19					10-0.9 1-0.5 2-0.2 2498-83.3 2069-68.9 TRAL: 10-2 Pts-Avg 750-24.2 429-13.8 353-11.8 268-8.7 240-7.7 164-5.5 162-5.2 103-3.8 76-2.5 12-2.4 23-1.5 12-2.4 23-1.5 12-2.4 23-1.5 12-2.4 23-1.5 12-2.4 23-1.5 12-2.4 23-1.5 15-0.6 0-0.0 150-6.0 150-6.0 150-6.0 150-6.0 151-4.8 98-5.5 14-2.3 7-1.8 20-1.7
Williamsor F. Cox Mann TEAM Duke Opp. 1963-64 Player Mullins Buckley Tison Harrison Harrison Harrison Harrison TEAM Duke Opp. 1964-65 Player Mann Vacendak Ferguson Kitching Herbster Allen Harscher Mann Cox Murray Verga Marin Vacendak Tison Ferguson Riedy Herbster Kitching Zimmer McBride Allen Liccardo	11 2 12 - 30 30 30 30 31 30 31 30 31 31 37 30 5 15 15 5 6 25 25 25 25 25 25 25 25 25 25 25 25 25	MP	3-8 0-0 1-11 984-1926 819-2037 FG-FGA 300-613 160-271 130-260 112-24 77-181 42-97 28-56 6-7 8-21 5-19 2-4 0-1 0-1 1028-2163 872-2009 FG-FGA 229-431 195-357 165-356 124-245 59-133 40-103 39-91 4-13 2-2 6-19 5-11	.375 .000 .091 - .511 .402 Pct .489 .590 .500 .454 .443 .365 .263 .500	4-4 1-2 0-1	1.000 .500 .000 .673 .705 Pct 820 .658 .684 .725 .534 .700 .000 .000 .000 .728 .651 .655 .708 .651 .667 .708 .667 .709 .667 .709 .667	10-0.9 1-0.5 10-0.8 199-6.6 1468-48.9 1127-37.6 12 26-5; Ht Reb-Avg 276-8.9 278-9.0 229-7.6 79-2.5 50-1.6 27-0.9 4-0.8 5-0.3 19-1.1 7-0.8 2-2.0 185-6.0 1426-46.0 1279-41.3 12-5.3 164-6.6 221-8.9 50-2.0 132-5.3 45-1.8 53-2.9 4-0.7 0-0.0 7-0.6 18-1.6	3-0 0-0 10-0 - 481-8 - 9PF-00 89-2 74-3 48-0 59-1 56-1 56-1 56-1 1-0 521-9 - 0ME: 80-4 64-0 7-2-3 80-4 64-0 7-2-3 1-0 1-0 1-0 1-0 1-0 1-0 1-0 1-0 1-0 1-0					10-0.9 1-0.5 2-0.2 2498-83.3 2069-68.9 TRAL: 10-2 Pts-Avg 750-24.2 429-13.8 353-11.8 268-8.7 240-7.7 164-5.5 162-5.2 103-3.8 76-2.5 12-2.4 23-1.5 18-1.1 5-0.6 0-0.0 2607-84.1 2143-69.3 TRAL: 6-1 Pts-Avg 534-21.4 477-19.1 405-16.2 299-11.7 150-6.0 150-6.0 121-4.8 198-5.5 14-2.3 7-1.8 20-1.7 16-1.6
Williamsor F. Cox Mann F. Cox Mann TEAM Duke Opp. 1963-64 Player Mullins Buckley Tison Harrison Harrison Harrison Harrison TEAM Duke Opp. 1964-65 Player Mullins TEAM Duke Opp. 1964-65 Player Verga Marin Vacendak Tison Ferguson Riedy Herbster Mann Cox Murray TEAM Duke Opp. 1964-65 Player Verga Marin Vacendak Tison Ferguson Riedy Herbster McBride Allen Liccardo McKaig Fitts TEAM TEAM TISON TEAM	11 2 12 12 12 12 13 30 30 31 31 30 31 31 31 31 31 31 31 31 31 31 31 31 31	MP	3-8 0-0 1-11 984-1926 819-2037 FG-FGA 300-613 160-271 130-260 112-247 77-181 42-97 28-56 6-7 77-181 1028-2163 872-2009 FG-FGA 229-431 195-357 165-356 124-245 59-133 40-103 39-91 4-13 2-2 6-19 5-11 8-14 1-3	.375 .000 .091 - .511 .402 Pct .489 .590 .500 .454 .443 .365 .425 .263 .500 .000 - .475 .434 .443 .550 .500 .500 .500 .500 .500 .500 .50	4-4 1-2 0-1	1.000 500 0.000 673 .705 CORE Pct 820 658 .824 .722 .708 .725 .5344 .705 .541 .000728 .651 CORE Pct 6667 .660 .630 .640 .746 .667 .706 .667 .1000 .667 .143	10-0.9 1-0.5 10-0.8 199-6.6 1468-48.9 1127-37.6 1: 26-5; Ht Reb-Nag 276-8.9 278-9.0 229-7.6 79-2.5 50-1.6 27-0.9 4-0.8 5-0.3 19-1.1 7-0.8 2-2.0 185-6.0 1426-46.0 1279-41.3 1: 20-5; Ht Reb-Nag 84-3.4 257-10.3 164-6.6 221-8.9 50-2.0 132-5.3 45-1.8 53-2.9 4-0.7 0-0.0 7-0.6 18-1.6 9-0.7 1-0.3 185-7.4	3-0 0-0 10-0 - 481-8 - 9PF-00 89-2 74-3 48-0 2-0 59-1 10 1-0 1-0 1-0 521-9 - 00ME: 8- 9PF-00 62-2 80-4 64-0 72-3 10 10 10 10 10 10 10 10 10 10 10 10 10					10-0.9 1-0.5 2-0.2 2498-83.3 2069-68.9 TRAL: 10-2 Pts-Avg 750-24.2 429-13.8 353-11.8 268-8.7 240-7.7 164-5.5 162-5.2 103-3.8 76-2.5 12-2.4 23-1.5 18-1.1 5-0.6 0-0.0 2607-84.1 2143-69.3 TRAL: 6-1 Pts-Avg 534-21.4 477-19.1 405-16.2 299-11.7 150-6.0 121-4.8 98-5.5 14-2.3 7-1.8 20-1.7 16-1.6 17-1.3 2-0.6
Williamsor F. Cox Mann TEAM Duke Opp. 1963-64 Player Mullins Buckley Tison Harrison Kitching Herbster Allen Harscher Mann Cox Murray TEAM Duke Opp. 1964-65 Player Verga Marin Vacendak Tison Ferguson Riedy Herbster Kitching Zimmer McBride Allen Liccardo McKaig Fitts TEAM Duke	11 2 12 12 12 12 13 30 30 30 31 31 30 31 31 31 31 31 31 31 31 31 31 31 31 31	MP	3-8 0-0 1-11 984-1926 819-2037 FG-FGA 300-613 160-271 130-260 112-24 1028-2163 872-2009 FG-FGA 8-21 1028-2163 872-2009 FG-FGA 229-431 195-357 165-356 124-245 65-143 40-103 39-91 4-13 2-2 6-19 5-11 8-14 1-3 942-1921	.375 .000 .091 - .511 .402 Pct .489 .590 .500 .454 .425 .531 .500 .857 .433 .500 .857 .434 .433 .500 .445 .443 .433 .500 .500 .454 .433 .433 .500 .500 .454 .433 .433 .500 .443 .443 .443 .443 .443 .443 .443 .4	4-4 1-2 0-1	1.000 .500 .000 .673 .705 Pct 820 .658 .684 .725 .534 .705 .541 .000 .000 .000 .000 .000 .000 .655 .541 .000 .000 .000 .000 .000 .000 .000 .0	10-0.9 1-0.5 10-0.8 199-6.6 1468-48.9 1127-37.6 1: 26-5; Ht Reb-Avg 276-8.9 229-7.6 79-25 50-1.6 42-1.6 27-0.9 4-0.8 5-0.3 19-1.1 7-0.8 2-2.0 1426-46.0 1279-41.3 12-2-5; Ht Reb-Avg 84-3.4 257-10.3 164-6.6 221-8.9 50-2.0 132-5.3 45-1.8 53-2.9 1-0-0.0 7-0.6 181-6 9-0.7 1-0.3 185-7.4 1230-49.3	3-0 0-0 10-0 10-0 10-0 481-8 - 4881-8 - 9-2 74-3 48-0 2-0 1-0 1-0 1-0 1-0 1-0 1-0 1-0 1-0 1-0 1					10-0.9 1-0.5 2-0.2 2498-83.3 2069-68.9 TRAL: 10-2 Pts-Avg 353-11.8 268-8.7 240-7.7 164-5.5 162-5.2 103-3.8 76-2.5 12-2.4 2-3-1.5 18-1.1 5-0.6 0-0.0 121-4.8 98-5.5 14-2.3 7-1.8 20-1.7 16-1.6 17-1.3 2-0.6
Williamsor F. Cox Mann F. Cox Mann TEAM Duke Opp. 1963-64 Player Mullins Buckley Tison Harrison Harrison Harrison Harrison TEAM Duke Opp. 1964-65 Player Mullins TEAM Duke Opp. 1964-65 Player Verga Marin Vacendak Tison Ferguson Riedy Herbster Mann Cox Murray TEAM Duke Opp. 1964-65 Player Verga Marin Vacendak Tison Ferguson Riedy Herbster McBride Allen Liccardo McKaig Fitts TEAM TEAM TISON TEAM	11 2 12 12 12 12 13 30 30 31 31 30 31 31 31 31 31 31 31 31 31 31 31 31 31	MP	3-8 0-0 1-11 984-1926 819-2037 FG-FGA 300-613 160-271 130-260 112-247 77-181 42-97 28-56 6-7 77-181 1028-2163 872-2009 FG-FGA 229-431 195-357 165-356 124-245 59-133 40-103 39-91 4-13 2-2 6-19 5-11 8-14 1-3	.375 .000 .091 - .511 .402 Pct .489 .590 .500 .454 .443 .365 .425 .263 .500 .000 - .475 .434 .443 .550 .500 .500 .500 .500 .500 .500 .50	4-4 1-2 0-1	1.000 500 0.000 673 .705 CORE Pct 820 658 .824 .722 .708 .725 .5344 .705 .541 .000728 .651 CORE Pct 6667 .660 .630 .640 .746 .667 .706 .667 .1000 .667 .143	10-0.9 1-0.5 10-0.8 199-6.6 1468-48.9 1127-37.6 1: 26-5; Ht Reb-Nag 276-8.9 278-9.0 229-7.6 79-2.5 50-1.6 27-0.9 4-0.8 5-0.3 19-1.1 7-0.8 2-2.0 185-6.0 1426-46.0 1279-41.3 1: 20-5; Ht Reb-Nag 84-3.4 257-10.3 164-6.6 221-8.9 50-2.0 132-5.3 45-1.8 53-2.9 4-0.7 0-0.0 7-0.6 18-1.6 9-0.7 1-0.3 185-7.4	3-0 0-0 10-0 - 481-8 - 9PF-00 89-2 74-3 48-0 2-0 59-1 10 1-0 1-0 1-0 521-9 - 00ME: 8- 9PF-00 62-2 80-4 64-0 72-3 10 10 10 10 10 10 10 10 10 10 10 10 10					10-0.9 1-0.5 2-0.2 2498-83.3 2069-68.9 TRAL: 10-2 Pts-Avg 750-24.2 429-13.8 353-11.8 268-8.7 240-7.7 164-5.5 162-5.2 103-3.8 76-2.5 12-2.4 23-1.5 18-1.1 5-0.6 0-0.0 2607-84.1 2143-69.3 TRAL: 6-1 Pts-Avg 534-21.4 477-19.1 405-16.2 299-11.7 150-6.0 121-4.8 98-5.5 14-2.3 7-1.8 20-1.7 16-1.6 17-1.3 2-0.6
Williamsor F. Cox Mann TEAM Duke Opp. 1963-64 Player Mullins Buckley Tison Harrison Kitching Herbster Allen Harscher Mann Cox Murray TEAM Duke Opp. 1964-65 Player Verga Marin Vacendak Tison Ferguson Riedy Herbster Kitching Zimmer McBride Allen Liccardo McKaig Fitts TEAM Duke	11 2 12 12 12 12 13 30 30 30 31 31 30 31 31 31 31 31 31 31 31 31 31 31 31 31	MP	3-8 0-0 1-11 984-1926 819-2037 FG-FGA 300-613 160-271 130-260 112-24 1028-2163 872-2009 FG-FGA 8-21 1028-2163 872-2009 FG-FGA 229-431 195-357 165-356 124-245 65-143 40-103 39-91 4-13 2-2 6-19 5-11 8-14 1-3 942-1921	.375 .000 .091 - .511 .402 Pct .489 .590 .500 .454 .425 .531 .500 .857 .433 .500 .857 .434 .433 .500 .445 .443 .433 .500 .500 .454 .433 .433 .500 .500 .454 .433 .433 .500 .443 .443 .443 .443 .443 .443 .443 .4	4-4 1-2 0-1	1.000 .500 .000 .673 .705 Pct 820 .658 .684 .725 .534 .705 .541 .000 .000 .000 .000 .000 .000 .655 .541 .000 .000 .000 .000 .000 .000 .000 .0	10-0.9 1-0.5 10-0.8 199-6.6 1468-48.9 1127-37.6 1: 26-5; Ht Reb-Avg 276-8.9 229-7.6 79-25 50-1.6 42-1.6 27-0.9 4-0.8 5-0.3 19-1.1 7-0.8 2-2.0 1426-46.0 1279-41.3 12-2-5; Ht Reb-Avg 84-3.4 257-10.3 164-6.6 221-8.9 50-2.0 132-5.3 45-1.8 53-2.9 1-0-0.0 7-0.6 181-6 9-0.7 1-0.3 185-7.4 1230-49.3	3-0 0-0 10-0 10-0 10-0 481-8 - 4881-8 - 9-2 74-3 48-0 2-0 1-0 1-0 1-0 1-0 1-0 1-0 1-0 1-0 1-0 1					10-0.9 1-0.5 2-0.2 2498-83.3 2069-68.9 TRAL: 10-2 Pts-Avg 353-11.8 268-8.7 240-7.7 164-5.5 162-5.2 103-3.8 76-2.5 12-2.4 2-3-1.5 18-1.1 5-0.6 0-0.0 121-4.8 98-5.5 14-2.3 7-1.8 20-1.7 16-1.6 17-1.3 2-0.6

10/5 //							. 26 4	0145 40	· · ·		F ^	MET	TDA: 44
1965-66							: 26-4; H						
Player	G	MP	FG-FGA	Pct	FT-FTA	Pct	Reb-Avg	PF-DQ	Ast	T0	BS	St	Pts-A
Marin	30	-	221-451	.490	116-148	.784	292-9.7	74-2	-	-	-	-	558-18
Verga	28	-	216-441	.490	87-119	.731	113-4.0	62-1	-	-	-	-	519-18
Lewis	30	-	161-271	.595	84-112	.750	329-11.0	106-6	-	-	-	-	406-13
Vacendak	29	-	152-354	.430	80-108	.741	117-4.0	85-1	-	-	-	-	384-13
Riedy	29	-	105-228	.461	61-89	.686	224-7.7	75-2	-	-	-	-	271-9
Chapman	27	-	56-99	.569	37-58	.639	104-3.9	60-2	-	-	-	-	149-5
Kennedy	10		11-29	.380	9-11	.819	27-2.7	7-0	_	_	_	_	31-
Wendelin	28	_	33-73	.452	10-20	.500	28-1.0	38-0		_		_	76-2
		_					4-0.7		_	_	_	_	
Kolodziej	6		5-7	.714	5-6	.833		5-0					15-2
Liccardo	24		23-55	.419	7-11	.636	40-1.7	9-0					53-2
Allen	10		5-11	.455	3-5	.600	8-0.8	5-0		-	_		13-1
Zimmer	3	-	0-3	.000	2-3	.667	2-0.7	0-0	-	-	-	-	2-0
Barone	9	_	1-3	.333	1-1	1.000	5-0.6	8-0	-	-	-	-	3-0
McKaig	11	-	1-11	097	1-4	.250	4-0.4	3-0	-	-	-	-	3-0
Warren	5	-	0-3	.000	1-2	.500	3-0.6	1-0	-	-	-	-	1-0
TEAM	-	-	-	-	-	-	187-6.2	-	-	-	-	-	
Duke	30	_	990-2039	.494	504-697	.723	1487-49.6	463-14	-	_	-	_	2484-82
Opp.	30	-	837-1972	.424	473-694	.681	1108-36.9	-	_	_	-	-	2147-71
.,,													
1966-67					RE	CORD	: 18-9; H	OME: 8-1	: AW/	Y: 5	-4: N	EUTF	RAL: 5-4
Player	G	MP	FG-FGA	Pct	FT-FTA	Pct	Reb-Avg	PF-DQ	Ast	TO	BS	St	Pts-A
Verga	27	_	283-614	.461	139-179	.777	102-3.8	71-2	_	_	_	_	705-2
Lewis	26	_	152-285	.533	99-126	.786	320-12.3	83-4	-	-	-	-	403-15
Riedy	25		124-266	.466	72-94	.766	179-7.2	63-4		_	_	_	320-12
Kolodziej	26		79-176	.449	76-105	.724	138-5.3	73-3		_	_		234-9
			62-125										
Golden	24			.496	16-21	.762	37-1.5	46-0					140-5
rancis	1	-	1-2	.500	3-3	1.000	4-4.0	1-0	-	-	-	-	5-5
Wendelin	25		39-101	.386	19-32	.594	46-1.6	54-2	-	-	-	-	97-3
/anden.	20	-	32-64	.500	10-18	.555	66-3.6	27-1	-	-	-	-	74-3
Kennedy	24	-	34-94	.362	18-27	.667	67-2.8	35-0	-	-	-	-	86-3
iccardo	23	-	21-53	.396	10-13	.769	60-2.6	12-0	-	-	-	-	52-2
Chapman	23	-	18-61	.295	8-23	.388	76-3.3	28-0	-	-	-	-	44-
ind	6	-	4-8	.500	3-4	.750	5-0.8	0-0	-	-	-	-	11-1
Claiborne	12	_	9-27	.333	2-4	.500	15-1.3	3-0	_	-	-	-	20-
McKaig	25		14-30	.467	12-18	.667	28-1.1	24-0	_	_	_	_	40-1
Barone	12	_	0-4	.000	6-11	.545	4-0.4	4-0				_	6-0
	-		-	.000	- 0-11	.545		4-0					0-0
TEAM	27			457		724	168-6.2						2226 02
Duke			871-1909	.456	494-680	.724	1315-48.7	524-16		-			2236-82
Opp.	27		783-1730	.453	490-691	.709	1057-39.2			_	_	_	2056-76
1967-68					DE	CODD	: 22-6; H	OME: 0-	1. AW	۸V• 7	-2+ N	CIITO	0.41 + 6-2
Player	G	MP	FG-FGA	Pct	FT-FTA	Pct	Reb-Avg	PF-DQ	Ast	TO	BS	St	Pts-A
		MIT .							ASI	10	DS	Jι	
Lewis	28		230-418	.550	148-197	.751	402-14.4	92-3		_	_	_	608-2
Golden	28	-	147-324	.454	74-98	.755	54-1.9	63-3	-			-	368-1
Kennedy	28	-	132-306	.431	73-92	.793	171-6.1	77-1	-	-	-	-	337-12
Vanden.	28	-	125-234	.534	82-107	.766	226-8.1	76-3	-	-	-	-	332-1
Kolodziej	28	-	46-117	.393	76-96	.792	88-3.1	53-1	-	-	-	-	168-6
Wendelin	28	-	46-138	.333	30-46	.652	80-2.9	79-3	-	-	-	-	122-4
leer .	18	-	33-76	.434	5-6	.833	27-1.5	17-0	-	-	-	-	71-3
Claiborne	19	-	25-84	.298	10-15	.667	35-1.8	26-0	-	-	-	-	60-3
ind	18	-	21-57	.368	8-14	.571	54-3.0	15-0	-	-	-	-	50-2
Barone	25		19-38	.500	22-32	.688	19-0.8	42-2		_	_	_	60-2
Kuhlmeier	6		4-13	.308	6-6	1.000	5-0.8	3-0		_	_		14-2
osen							3-0.5	2-0					
	6		6-7	.857	1-3	.333							13-2
Jackson	3	_	3-10	.300	0-0	.000	4-1.3	4-0		_	_		6-2
Smiley	2		1-1	1.000	0-1	.000	4-2.0	1-0					2-1
TEAM	-	-	-			-	182-6.5		-	-	-	-	
Duke	28	-	838-1823	.458	535-713	.753	1354-48.4	550-16	-	-	-	-	2211-78
Орр.	28	-	692-1706	.406	507-740	.685	1060-37.9	-	-	-	-	-	1891-67
					_		45.40						
1968-69							: 15-13; H						
Player	G	MP	FG-FGA	Pct	FT-FTA	Pct	Reb-Avg	PF-DQ	Ast	T0	BS	St	Pts-A
Denton	28	-	212-425	.499	62-102	.608	358-12.8	88-5	18	_	_	-	486-17
Kather.	26	-	165-352	.469	27-42	.643	122-4.7	68-1	17	-	-	-	357-13
DeVenzio	28	-	150-319	.470	41-55	.745	65-2.3	80-1	169	-	-	-	341-12
ind	28	_	113-205	.551	70-96	.729	222-7.9	72-2	13	_	-	_	296-10
Golden	28	_	95-228	.417	54-71	.761	62-2.2	69-1	56	_	_	_	244-8
Janden.													
	28		82-145	.566	68-89	.708	166-5.9	75-5	13				232-8
Claiborne	22	-	54-130	.415	30-42	.714	50-2.3	54-3	19	-	-	-	138-6
vans	24	-	37-87	.425	22-42	.524	31-1.3	35-0	24	-	-	-	96-4
leer .	18	-	19-65	.292	8-13	.615	22-1.2	16-0	2		-	-	46-2
Chapman	16	-	15-33	.455	10-23	.436	36-2.3	28-1	1	-	-	-	40-2
Smiley	4	-	5-10	.500	2-4	.500	2-0.5	3-0	1	-	-	-	12-3
	5	_	2-4	.500	0-0	.000	3-0.8	5-0	0	_	_	-	4-0
nsen	J											_	
		_											
Kuhlmeier	6	-	2-4	.500	0-0	.000	0-0.0	3-0	0				4-0
Kuhlmeier FEAM	6	-	-	-	-	-	166-5.9	-	-	-	-	-	
Posen Kuhlmeier TEAM Duke Opp.			2-4 - 951-2007 811-1861	.474	0-0 - 394-579 602-857	.682		596-19 453-15	333 252	=			2296-82 2224-79

					_		KETE													TAT.		IA 6	
10/0.70						. 17.0.11	NIE 0 2	A 11/ A 1/. P	- 4. AU	TUTDAL . 4		1074.75				D.	-0000	. 12 12.		4. 411	/AV/- 4	Z. NEUT	DAL: 4.3
1969-70		F0 F01					OME: 8-2; /		•			1974-75		F0 F0									RAL: 4-3
Player G	MP	FG-FGA	Pct	FT-FTA		Reb-Avg	PF-DQ A		BS		-Avg		G MI			FT-FTA	Pct	Reb-Avg		Ast	TO	BS St	Pts-Avg
Denton 26		237-437	.542	86-132	.652	324-12.5		15 -			-21.5		26 -	178-28	.620	91-118	.771	273-10.5	74-2	47			447-17.2
Kather 26		143-322	.444	54-68	.794	121-4.7		27 -	-		0-13.1		26 -	164-312	.526	65-79	.823	106-4.1	72-3	64			393-15.1
Saunders 26		98-154	.636	64-91	.703	201-7.7		8 -	-		-10.0	Billerman		110 2 10	.471	77-101	.762	55-2.1	92-6	99	-		303-11.7
Evans 26		96-194	.494	66-112	.589	89-3.4		81 -	-		8-9.9		26 -	ILU L I	.519	44-61	.721	185-7.1	93-9	24	-		296-11.4
DeVenzio 23	-	75-177	.424	29-36	.806	47-2.0)4 -	-		9-7.8	Armstrong		10 10 1	.474	48-57	.842	46-2.3	29-0	33	-		194-9.7
Blackman 25		53-111	.477	50-70	.715	131-5.2		8 -			6-6.2	Moses	8 -	LJ 11	.610	6-17	.353	54-6.8	14-1	10			56-7.0
Kuhlmeier 17		32-74	.432	9-13	.694	25-1.5		17 -			3-4.3		23 .	0, 10,	.424	25-36	.694	15-0.7	47-0	26			143-6.2
Posen 18		20-48	.417	18-23	.783	29-1.6		23 -			8-3.2		24 .	01.112	.455	19-25	.760	54-2.3	54-1	19	-		121-5.0
Yarbro. 20		23-42	.548	13-23	.565	21-1.1		J			9-3.0		23 .		.673	14-38	.368	70-3.0	32-0	4			88-3.8
Litz 7	-	6-11	.545	3-4	.750	10-1.4		0 -			15-2.1		24 ·		.462	23-31	.741	35-1.5	44-1	16			71-3.0
West 4		3-6	.500	0-0	.000	0-0.0		0 -			6-1.5	Bell	1 .	1-2	.500	0-1	.000	1-1.0	0-0	1			2-2.0
Teer 4	-	1-9	.111	0-0	.000	5-1.2	2-0	2 -			2-0.5		18 -	7 20	.450	11-21	.524	16-0.9	17-1	4			29-1.6
Smiley 2		0-2	.000	0-0	.000	0-0.0	2-0	0 -			0-0.0	Gomez	9 -	4-15	.266	4-4	1.000	3-0.3	10-0	2			12-1.3
Doughty 2		0-1	.000	0-2	.000	0-0.0	1-0	0 -			0-0.0	TEAM					725	87-3.3		240	-		2155 02 0
Jackson 1		0-0	.000	0-0	.000	0-0.0	0-0	0 -		- 0	0-0.0					427-589	.725	1000-38.			515		2155-82.9
TEAM -		707 1500	400		-	137-5.3				- 10((Орр.	26 -	851-184	9 .460	418-567	.737	988-38.0	555-23	334	440		2120-81.5
Duke 26		787-1588	.496	392-574	.683	1140-43.9	421-12 28			- 1966-													
Opp. 26		744-1750	.425	386-539	.716	1002-38.5	441-14 25	or –		- 1874-	-12.1	1975-76				RE	CORD						RAL: 3-3
												Player	G MI	FG-FG/		FT-FTA	Pct	Reb-Avg	PF-DQ	Ast	TO	BS St	Pts-Avg
1970-71					CORD		HOME: 8-2					Armstrong		265-50		124-155	.800	77-2.9	66-1	120	-		654-24.2
Player G	MP	FG-FGA	Pct	FT-FTA	Pct	Reb-Avg	PF-DQ A		BS	St Pts	-Avg	Hodge	27 -			78-102	.765	210-7.8	106-14	48	-		456-16.9
Denton 30	-	244-433	.564	124-166	.747	385-12.8		23 81	-		20.4		23 -			67-97	.691	101-4.4	74-7	65	-	- 45	307-13.3
O'Connor 30		139-327	.425	103-131	.786	134-4.5		71 99	-		1-12.7		27 -			65-81	.802	123-4.6	88-4	49	-		325-12.0
Kather. 30	-	139-291	.478	30-34	.882	119-4.0		21 41	-		-10.3		27 -	97-185	.524	29-60	.483	262-9.7	99-9	80	-		223-8.3
Dawson 30	-	124-289	.429	40-50	.800	53-1.8		29 46	-		8-9.6		27 -	00 70	.667	29-56	.518	86-3.2	49-3	11	-		149-5.5
Saunders 30	-	93-165	.564	59-85	.694	205-6.8		16 43	-		5-8.2		19 -		.541	15-28	.536	30-1.6	31-1	10	-		95-5.0
Shaw 30	-	57-95	.600	77-99	.778	168-5.6		20 44	-		1-6.4		25 -	LI JI	.529	15-25	.600	31-1.2	43-3	16	-		69-2.8
DeVenzio 30		69-138	.500	35-47	.745	58-1.9		15 66	-		3-5.8		20 -		.328	7-12	.583	9-0.5	23-0	19	-		47-2.4
Melchi. 29	-	41-106	.387	50-58	.862	46-1.5		42 45	-		2-4.5	-	18 -	13-28	.464	9-19	.474	35-1.9	21-0	3	-		35-1.9
Doughty 8	-	4-9	.444	9-14	.644	6-0.7		3 6	-		7-2.4	Gray	10 .	2-7	.286	8-8	1.000	6-0.6	12-0	5			12-1.2
Litz 10		7-8	.875	7-10	.700	15-1.5	8-0	1 4			21-2.1	Goetsch	6 .	4-8	.500	0-1	.000	14-2.3	2-0	1			8-1.3
Yarbrough 6	-	3-9	.333	3-6	.500	3-0.5	7-0	1 3	-		9-1.5	Bell	3 .	1.0	.333	0-0	.000	0-0.0	0-0	1	-		2-0.7
West 8	-	4-11	.364	2-4	.500	6-0.8	6-0	2 5			0-1.3	Gomez	5 -	0-2	.000	2-3	.667	1-0.2	1-0	0			2-0.4
Carr 1		0-0	.000	0-0	.000	1-1.0		0 0		- 0	0-0.0	TEAM				-	-	103-3.8		-			
TEAM -	-	-	-	-	-	155-5.2	-			- 2227	-		27 -	,00 100		448-647	.692	1088-40.			541		2384-88.3
Duke 30	-	924-1881	.491	539-704		1345-44.8	552-23 34			- 2387-		Opp.	27 -	926-189	2 .489	444-616	.721	999-37.0	608-25	378	514		2296-85.0
Opp. 30	-	841-2010	.418	530-741	.715	1157-38.6	522-18 29	98 383		- 2212-	13.1												
												1976-77											「RAL: 4-2
1971-72							OME: 10-2						G MI			FT-FTA	Pct	Reb-Avg		Ast		BS St	Pts-Avg
Player G	MP	FG-FGA	Pct	FT-FTA	Pct			st TO	BS		-Avg	Armstrong				46-59	.780	41-2.9	29-1	55	35		318-22.7
O'Connor 17	-	98-216	.454	67-101	.663	102-6.0		19 -			-15.4		27 1019		.520	175-209	.837	147-5.4	73-2	96	104	- 69	519-19.2
Redding 26		124-265	.468	137-173	.792	165-6.3		12 -			-14.8		27 93			64-91	.703	289-10.7	55-0	20	66	90 -	414-15.3
Shaw 26	-	119-198	.601	85-127	.669	308-11.8		19 -			-12.4		26 84			52-65	.800	163-6.3	79-3	45	63		354-13.6
Melchi. 22		99-213	.465	61-74	.824	65-2.9		58 -	-		9-11.7		26 65	55-146	.377	32-46	.696	111-4.3	71-5	28	43		142-5.5
Yarbro. 25	-	67-124	.540	75-96	.781	92-3.6		17 -	-		9-8.3	-	27 418		.500	22-39	.564	56-2.1	71-5	20	30		116-4.3
Righter 25	-	59-128	.461	44-59	.746	78-3.1		5 -	-		2-6.5		27 59		.425	28-34	.824	35-1.3	54-4	79	88		96-3.6
West 25		55-140	.393	16-24	.667	43-1.7		38 -			6-5.0		27 24		.622	6-11	.545	59-2.2	38-0	6	17		52-1.9
Burdette 24		15-43	.349	10-22	.455	14-0.5		33 -			0-1.7	Bell	17 20	11-32	.344	7-12	.583	13-0.8	24-2	22	25		29-1.7
Doughty 13	-	4-12	.333	1-6	.167	3-0.2	- 0 0	7 -			9-0.7	Northrop	12 4		.429	5-7	.714	8-0.7	12-0	2	6		17-1.4
														0-1	.000								3-0.4
Edwards 9	-	0-2	.000	4-4	1.000	3-0.3	2-0	3 -	-	- 4	4-0.5	Mainwar.	8 20			3-4	.750	3-0.4	0-0	1_	3		
TEAM -	-	-	-	4-4 -	-	140-5.3	-		-	-	-	Hardy	6 1		.333	0-0	.000	1-0.2	4-0	0	1		2-0.3
TEAM – Duke 26	-	640-1341	.477	4-4 - 500-686	.729	140-5.3 1013-39.0	- 419-10 2	41 480	-	- - 1780-6	68.4	Hardy TEAM	6 13	1-3	.333	0-0 0-2	.000	1-0.2 168-6.2	4-0 -	0 -	1 -		2-0.3
TEAM -	-	-	-	4-4 -	-	140-5.3	-	41 480	- - -	-	68.4	Hardy TEAM Duke	6 1. 27 -	1-3 - 811-161	.333 - 3 .501	0-0 0-2 440-579	.000 .000 .760	1-0.2 168-6.2 1013-37. 5	4-0 - 5 510-22	0 - 374	1 -		2-0.3 - 2062-76.4
TEAM – Duke 26 Opp. 26	-	640-1341	.477	4-4 - 500-686 346-498	.729 .695	140-5.3 1013-39.0 955-36.7	- 419-10 2- 514-17 36	41 480 66 380	- - -	- - 1780-6 - 1772-	- 68.4 -68.1	Hardy TEAM Duke	6 13	1-3 - 811-161	.333 - 3 .501	0-0 0-2	.000	1-0.2 168-6.2	4-0 - 5 510-22	0 - 374	1 -		2-0.3
TEAM – Duke 26	-	640-1341	.477	4-4 - 500-686 346-498	.729 .695	140-5.3 1013-39.0 955-36.7	- 419-10 2	41 480 66 380	- - - 2-7; N	- - 1780-6 - 1772-	- 68.4 -68.1	Hardy TEAM Duke Opp.	6 1. 27 -	1-3 - 811-161	.333 - 3 .501	0-0 0-2 440-579 377-553	.000 .000 .760 .682	1-0.2 168-6.2 1013-37.5 925-34.3	4-0 - 5 510-22 5 522-22	0 - 374 318	1 - 524 429	 	2-0.3 - 2062-76.4 1969-72.9
TEAM – Duke 26 Opp. 26	-	- 640-1341 713-1642 FG-FGA	.477	4-4 - 500-686 346-498 RE FT-FTA	.729 .695	140-5.3 1013-39.0 955-36.7	- 419-10 2- 514-17 36 OME: 8-2; PF-DQ A:	41 480 66 380 AWAY: st T0	- - - 2-7; N	- - 1780-6 - 1772- EUTRAL: 2 St Pts	- 68.4 -68.1 2-5	Hardy TEAM Duke Opp.	6 1: 27 - 27 -	1-3 - 811-161 796-177	.333 - 8 .501 3 .449	0-0 0-2 440-579 377-553	.000 .000 .760 .682	1-0.2 168-6.2 1013-37.5 925-34.3	4-0 - 5 510-22 5 522-22 HOME: 12	0 - 374 318 -0; AV	1 - 524 429 VAY: 5	 -5; NEU	2-0.3 - 2062-76.4 1969-72.9
TEAM – Duke 26 Opp. 26 1972-73	- - -	- 640-1341 713-1642	.477 .434	4-4 - 500-686 346-498	.729 .695	140-5.3 1013-39.0 955-36.7 : 12-14; H	- 419-10 2 514-17 36 OME: 8-2; PF-DQ A:	41 480 66 380 AWAY: st TO 13 -		- - 1780-6 - 1772- EUTRAL: 2 St Pts - 440	-68.4 -68.1 2-5 -Avg	Hardy TEAM Duke Opp. 1977-78 Player	6 1: 27 - 27 -	1-3 - 811-161 796-177	.333 - 8 .501 3 .449	0-0 0-2 440-579 377-553 RE FT-FTA	.000 .000 .760 .682 ECORD	1-0.2 168-6.2 1013-37.5 925-34.3 : 27-7; h Reb-Avg	4-0 - 5 510-22 5 522-22 HOME: 12	0 - 374 318 -0; AV	1 - 524 429 VAY: 5	 	2-0.3 - 2062-76.4 1969-72.9 FRAL: 10-2 Pts-Avg
TEAM – Duke 26 Opp. 26 1972-73 Player G Redding 26 Melchi. 26	- - -	- 640-1341 713-1642 FG-FGA 158-296 165-366	477 .434 Pct .534 .451	4-4 - 500-686 346-498 RE FT-FTA 124-147 82-99	.729 .695 .695 .CORD Pct .844 .828	140-5.3 1013-39.0 955-36.7 1: 12-14; H Reb-Avg 167-6.4 96-3.7	- 419-10 2- 514-17 36 OME: 8-2; PF-DQ A: 74-4 47-1 8	AWAY: AWAY: TO 13 - 34 -		- - 1780-6 - 1772- EUTRAL: 2 St Pts- - 440- - 412-		Hardy TEAM Duke Opp. 1977-78 Player Spanar.	6 1: 27 - 27 - G MI 34 119:	1-3 - 811-161 796-177 FG-FG/ 244-46	.333 - 8 .501 3 .449 Pct .530	0-0 0-2 440-579 377-553 RE FT-FTA 220-255	.000 .000 .760 .682 ECORD Pct .863	1-0.2 168-6.2 1013-37.5 925-34.3 : 27-7; H Reb-Avg 116-3.4	4-0 - 5 510-22 5 522-22 HOME: 12 PF-DQ 83-3	0 - 374 318 -0; AV Ast 126	1 - 524 429 VAY: 5 TO 117	 -5; NEU BS St - 93	2-0.3 - 2062-76.4 1969-72.9 FRAL: 10-2 Pts-Avg 708-20.8
TEAM	- - -	- 640-1341 713-1642 FG-FGA 158-296 165-366 100-190		4-4 - 500-686 346-498 RE FT-FTA 124-147 82-99 85-108	.729 .695 .695 .700 Pct .844 .828 .787	140-5.3 1013-39.0 955-36.7 1: 12-14; H Reb-Avg 167-6.4 96-3.7 221-8.5	419-10 2: 514-17 36 10ME: 8-2; PF-DQ A: 74-4 47-1 8: 84-7 2	AWAY: St TO 13 - 13 - 27 -		- - 1780-6 - 1772- EUTRAL: 2 St Pts - 440- - 412- - 285		TEAM Duke Opp. 1977-78 Player Spanar. Gminski	6 1: 27 - 27 - G MI 34 119: 32 101	1-3 - 811-161/ 796-177 FG-FG/ 244-46 246-45	.333 - 3 .501 3 .449 Pct 0 .530 0 .547	0-0 0-2 440-579 377-553 RE FT-FTA 220-255 148-176	.000 .000 .760 .682 ECORD Pct .863 .841	1-0.2 168-6.2 1013-37.5 925-34.3 : 27-7; H Reb-Avg 116-3.4 319-10.0	4-0 - 5 510-22 5 522-22 HOME: 12 PF-D0 83-3 60-0	0 - 374 318 -0; AV Ast 126 50	1 - 524 429 VAY: 5 TO 117 75	 -5; NEU BS St - 93 92 -	2-0.3 - 2062-76.4 1969-72.9 FRAL: 10-2 Pts-Avg 708-20.8 640-20.0
TEAM	- - - MP - -	- 640-1341 713-1642 FG-FGA 158-296 165-366 100-190 87-187	477 .434 Pct .534 .451 .526	4-4 - 500-686 346-498 RE FT-FTA 124-147 82-99 85-108 56-74	.729 .695 .695 .707 .844 .828 .787 .757	140-5.3 1013-39.0 955-36.7 1: 12-14; H Reb-Avg 167-6.4 96-3.7 221-8.5 197-7.6	419-10 2- 514-17 36 10ME: 8-2; PF-D0 A: 74-4 47-1 8 84-7 2 71-3 3	AWAY: **TO** **TO** **13	BS	- 1780-6 - 1772- EUTRAL: 2 St Pts - 440 - 412- - 285 - 230		Hardy TEAM Duke Opp. 1977-78 Player Spanar. Gminski Banks	6 1: 	1-3 - 811-161: 796-177 FG-FG/ 244-46 246-45 238-45	.333 - 3 .501 3 .449 - Pct 0 .530 0 .547 1 .528	0-0 0-2 440-579 377-553 RE FT-FTA 220-255 148-176 105-146	.000 .000 .760 .682 ECORD Pct .863 .841 .719	1-0.2 168-6.2 1013-37.5 925-34.3 : 27-7; h Reb-Avg 116-3.4 319-10.0 292-8.6	4-0 - 6 510-22 8 522-22 HOME: 12 PF-D0 83-3 60-0 99-1	0 - 374 318 -0; AV Ast 126 50 120	1 - 524 429 VAY: 5 T0 117 75 134		2-0.3 - 2062-76.4 1969-72.9 FRAL: 10-2 Pts-Avg 708-20.8 640-20.0 581-17.1
TEAM	- - - MP - - -	- 640-1341 713-1642 FG-FGA 158-296 165-366 100-190 87-187 81-192	477 .434 Pct .534 .451 .526 .465	4-4 - 500-686 346-498 RE FT-FTA 124-147 82-99 85-108 56-74 50-62	.729 .695 CORD Pct .844 .828 .787 .757	140-5.3 1013-39.0 955-36.7 1: 12-14; H Reb-Avg 167-6.4 96-3.7 221-8.5 197-7.6 63-2.4	419-10 2- 514-17 36 10ME: 8-2; PF-D0 A: 74-4 47-1 8 84-7 2 71-3 3 94-7 5	AWAY: st T0 13 - 34 - 27 - 59 - 59 -	BS	- 1780-6 - 1772- EUTRAL: 2 St Pts - 440- - 412- - 285- - 230- - 212		Hardy TEAM Duke Opp. 1977-78 Player Spanar. Gminski Banks Dennard	6 1: 	1-3 - 811-161: 796-177 FG-FG/ 244-46 246-45 238-45 140-25	.333 - 8 .501 3 .449 Pct 0 .530 0 .547 1 .528	0-0 0-2 440-579 377-553 RE FT-FTA 220-255 148-176 105-146 51-76	.000 .000 .760 .682 ECORD Pct .863 .841 .719	1-0.2 168-6.2 1013-37.5 925-34.3 : 27-7; H Reb-Avg 116-3.4 319-10.0 292-8.6 215-6.3	4-0 - 5 510-22 5 522-22 HOME: 12 PF-DQ 83-3 60-0 99-1 112-7	0 - 374 318 -0; AV Ast 126 50 120 72	1 - 524 429 VAY: 5 T0 117 75 134 84	 -5; NEU BS St - 93 92 - 	2-0.3 - 2062-76.4 1969-72.9 IRAL: 10-2 Pts-Avg 708-20.8 640-20.0 581-17.1 331-9.7
TEAM	- - - MP - - - -	- 640-1341 713-1642 FG-FGA 158-296 165-366 100-190 87-187 81-192 62-139		4-4 - 500-686 346-498 RE FT-FTA 124-147 82-99 85-108 56-74 50-62 23-28	.729 .695 CCORD Pct .844 .828 .787 .757 .806 .821	140-5.3 1013-39.0 955-36.7 1: 12-14; H Reb-Avg 167-6.4 96-3.7 221-8.5 197-7.6 63-2.4 57-2.3	419-10 2- 514-17 36 OME: 8-2; PF-DQ A- 74-4 47-1 8 84-7 2 71-3 3 94-7 5 37-0	AWAY: st T0 13 - 34 - 27 - 35 - 13 - 13 -	BS	- 1780-6 - 1772- EUTRAL: 2 St Pts: - 440: - 285 - 230 - 212 - 14i	- 68.4 -68.1 2-5 -Avg -16.9 -15.8 5-11.0 -8.8 2-8.2 7-5.7	Hardy TEAM Duke Opp. 1977-78 Player Spanar. Gminski Banks Dennard Harrell	6 1: - 27 - 27 - 27 - 6 MI 34 119: 32 101 34 113: 34 98: 34 82:	1-3 - 811-161: 796-177 FG-FG/ 244-46 246-45 238-45 140-25- 68-140	.333 -38 .501 3 .449 - Pct 0 .530 0 .547 1 .528 4 .551 .486	0-0 0-2 440-579 377-553 RE FT-FTA 220-255 148-176 105-146 51-76 38-46	.000 .000 .760 .682 ECORD Pct .863 .841 .719 .671	1-0.2 168-6.2 1013-37.5 925-34.3 : 27-7; h Reb-Avg 116-3.4 319-10.0 292-8.6 215-6.3 34-1.0	4-0 - 5 510-22 5 522-22 HOME: 12 PF-D0 83-3 60-0 99-1 112-7 72-0	0 - 374 318 -O; AW Ast 126 50 120 72 54	1 - 524 429 VAY: 5 T0 117 75 134 84 43		2-0.3 - 2062-76.4 1969-72.9 FRAL: 10-2 Pts-Avg 708-20.8 640-20.0 581-17.1 331-9.7 174-5.1
TEAM	- - - MP - - - - -	FG-FGA 158-296 165-366 100-190 87-187 81-192 62-139 47-87		4-4 - 500-686 346-498 RE FT-FTA 124-147 82-99 85-108 56-74 50-62 23-28 31-40	.729 .695 CORD Pct .844 .828 .787 .757 .806 .821	140-5.3 1013-39.0 955-36.7 1: 12-14; H Reb-Avg 167-6.4 96-3.7 221-8.5 197-7.6 63-2.4 57-2.3 79-3.4	419-10 2. 514-17 36 IOME: 8-2; PF-DO A: 74-4 47-1 8 44-7 2 71-3 3 94-7 5 37-0 27-0	AWAY: st T0 13 - 27 - 35 - 59 - 13 - 10 -	BS	- 1780-6 - 1772- EUTRAL: 2 St Pts - 440- - 285 - 230 - 212 - 141- - 125	- 668.4 -668.1 2-5 -Avg -16.9 -15.8 -11.0 0-8.8 2-8.2 7-5.7 5-5.4	Hardy TEAM Duke Opp. 1977-78 Player Spanar. Gminski Banks Dennard Harrell Bender	6 1: 	1-3 - 811-161 796-177 FG-FG, 244-46 246-45 238-45 140-25- 68-140 41-84	.333 -38 .501 3 .449 - Pct 0 .530 0 .547 1 .528 1 .551 .486 .488	0-0 0-2 440-579 377-553 RE FT-FTA 220-255 148-176 105-146 51-76 38-46 31-42	.000 .000 .760 .682 ECORD Pct .863 .841 .719 .671 .826	1-0.2 168-6.2 1013-37.5 925-34.3 27-7; h Reb-Avg 116-3.4 319-10.0 292-8.6 215-6.3 34-1.0 32-1.5	4-0 510-22 522-22 HOME: 12: PF-DQ 83-3 60-0 99-1 112-7 72-0 49-1	0 - 374 318 -O; AW Ast 126 50 120 72 54 82	1 - 524 429 VAY: 5 T0 117 75 134 84 43 33		2-0.3 - 2062-76.4 1969-72.9 IRAL: 10-2 Pts-Avg 708-20.8 640-20.0 581-17.1 331-9.7 174-5.1
TEAM	- - - MP - - - - -	- 640-1341 713-1642 FG-FGA 158-296 165-366 100-190 87-187 81-192 62-139 47-87 34-81		4-4 - 500-686 346-498 RE FT-FTA 124-147 82-99 85-108 56-74 50-62 23-28 31-40 22-29	.729 .695 CORD Pct .844 .828 .787 .757 .806 .821 .775	140-5.3 1013-39.0 955-36.7 1: 12-14; H Reb-Avg 167-6.4 96-3.7 221-8.5 197-7.6 63-2.4 57-2.3 79-3.4 51-2.2	419-10 2- 514-17 36 10ME: 8-2; PF-D0 A: 74-4 47-1 8 84-7 7 71-3 3 94-7 5 37-0 27-0 5 59-5	AWAY: AWAY: Set TO 13 - 27 - 85 - 69 - 13 - 10 - 18 -	BS	- 1780-6 - 1772- EUTRAL: 2 St Pts: - 440- - 285- - 230- - 212- - 147- - 125- - 90	- 68.4 -68.1 2-5 -Avg -16.9 -15.8 -3-11.0 -8.8 -2-8.2 -7-5.7 -5-5.4 -3-3.8	Hardy TEAM Duke Opp. 1977-78 Player Spanar. Gminski Banks Dennard Harrell Bender Hall	6 1: 	1-3 - 811-1617 796-177 FG-FGI 244-46 246-45 238-45 140-25 68-140 41-84 9-16	.333 -38 .501 3 .449 4 Pct 0 .530 0 .547 1 .528 4 .551 .486 .488 .563	0-0 0-2 440-579 377-553 RE FT-FTA 220-255 148-176 105-146 51-76 38-46 31-42 6-7	.000 .000 .760 .682 ECORD Pct .863 .841 .719 .671 .826 .738	1-0.2 168-6.2 1013-37.5 925-34.3 27-7; h Reb-Avg 116-3.4 319-10.0 292-8.6 215-6.3 34-1.0 32-1.5 11-1.6	4-0 - 5 510-22 8 522-22 HOME: 12: PF-DQ 83-3 60-0 99-1 112-7 72-0 49-1 15-1	0 - 374 318 -O; AW Ast 126 50 120 72 54 82 4	1 - 524 429 VAY: 5 T0 117 75 134 84 43 33 11		2-0.3
TEAM	- - - MP - - - - - -	FG-FGA 158-296 165-366 100-190 87-187 81-192 62-139 47-87 34-81 22-72		4-4 -500-686 346-498 RE FT-FTA 124-147 82-99 85-108 56-74 50-62 23-28 31-40 22-29 17-29	.729 .695 .695 Pct .844 .828 .787 .757 .806 .821 .775 .759	140-5.3 1013-39.0 955-36.7 1: 12-14; H Reb-Avg 167-6.4 96-3.7 221-8.5 197-7.6 63-2.4 57-2.3 51-2.2 34-1.5	419-10 2. 514-17 36 OME: 8-2; PF-D0 A. 74-4 47-1 8. 84-7 71-3 3. 94-7 5. 37-0 27-0 27-0 34-1	AWAY: AWAY: Set TO 13 - 27 - 85 - 69 - 13 - 10 - 18 - 9 -	BS	- 1780-0-1772- EUTRAL: 2 St Pts - 440 - 285 - 285 - 285 - 212 - 141 - 125 - 905 - 66	- 68.4 -68.1 2-5 -Avg -16.9 -15.8 -11.0 -7.5.7 -5.5.4 -7.5.7 -5.5.4 -7.5.7 -7.5.7	Hardy TEAM Duke Opp. 1977-78 Player Spanar. Gminski Banks Dennard Harrell Bender Hall Gray	6 1: - · · · 27 - 27 - 27 - 6 Mi 34 1199 32 101 34 1133 34 981 34 82: 22 54' 7 50 25 30	1-3 - 811-161 796-177 FG-FG, 244-46 246-45 238-45 140-25- 68-140 41-84 9-16 32-69	.333 	0-0 0-2 440-579 377-553 RE FT-FTA 220-255 148-176 105-146 51-76 38-46 31-42 6-7 18-21	.000 .000 .760 .682 ECORD Pct .863 .841 .719 .671 .826 .738 .857	1-0.2 168-6.2 1013-37.5 925-34.3 : 27-7; h Reb-Avg 116-3.4 319-10.0 292-8.6 215-6.3 34-1.0 32-1.5 11-1.6 18-0.7	4-0 - 5 510-22 5 522-22 HOME: 12 PF-D0 83-3 60-0 99-1 112-7 72-0 49-1 15-1 38-3	0 - 374 318 -O; AW Ast 126 50 120 72 54 82 4 30	1 - 524 429 VAY: 5 T0 117 75 134 84 43 33 11 36		2-0.3
TEAM	- - - - - - - - - - - -	FG-FGA 158-296 105-366 100-190 87-187 81-192 62-139 47-87 34-81 22-72 2-3		4-4 - 500-686 346-498 RE FT-FTA 124-147 82-99 85-108 56-74 50-62 23-28 31-40 22-29 17-29 0-0	.729 .695 .695 Pct .844 .828 .787 .757 .806 .821 .775 .759 .586	140-5.3 1013-39.0 955-36.7 I: 12-14; H Reb-Avg 167-6.4 96-3.7 221-8.5 197-7.6 63-2.4 57-2.3 79-3.4 51-2.2 34-1.5 1-0.5	419-10 2. 514-17 36 OME: 8-2; PF-00 4. 47-1 8. 84-7 7. 71-3 3. 94-7 5. 37-0 27-0 59-5 34-1 1-0	AWAY: St T0 13 - 34 - 27 - 35 - 36 - 37 - 38 - 38 - 39 - 10 - 1 -	BS	- 1780-6 1772- EUTRAL: 2 St Pts - 440 - 412 - 285 - 230 - 212 - 141 - 125 - 90 - 66 - 44	- 68.4 -68.1 2-5 -Avg -16.9 -15.8 -11.0 -8.8 -2-8.2 -7-5.7 -5-5.4 -0-3.8 -1-2.7 -4-2.0	Hardy TEAM Duke Opp. 1977-78 Player Spanar. Gminski Banks Dennard Harrell Bender Hall Gray Goetsch	6 1: 27 27 27 27 6 Mil 34 1199 32 101 334 1133 34 981 34 82: 22 54' 7 50 25 30 32 31:	1-3 - 811-161 796-177 FG-FGJ 244-46 246-45 238-45 140-25 68-140 41-84 9-16 32-69 41-66	.333 	0-0 0-2 440-579 377-553 RE FT-FTA 220-255 148-176 105-146 51-76 38-46 31-42 6-7 18-21	.000 .000 .760 .682 ECORD Pct .863 .841 .719 .671 .826 .738 .857 .857	1-0.2 168-6.2 1013-37.5 925-34.3 : 27-7; h Reb-Avg 116-3.4 319-10.0 292-8.6 215-6.3 34-1.0 32-1.5 11-1.6 18-0.7 69-2.2	4-0 - 5 510-22 8 522-22 HOME: 12 PF-D0 83-3 60-0 99-1 112-7 72-0 49-1 15-1 38-3 45-0	0 - 374 318 -O; AW Ast 126 50 120 72 54 82 4 30 21	1 524 429 VAY: 5 T0 117 75 134 84 43 33 11 36 27		2-0.3 2062-76.4 1969-72.9 IRAL: 10-2 Pts-Avg 708-20.8 640-20.0 581-17.1 331-9.7 174-5.1 113-5.1 24-3.4 82-3.3 94-2.9
TEAM		FG-FGA 158-296 165-366 100-190 87-187 81-192 62-139 47-87 34-81 22-72 2-3 6-26		4-4 500-686 346-498 RE FT-FTA 124-147 82-99 85-108 56-74 50-62 23-28 31-40 22-29 17-29 0-0 4-14	.729 .695 .695 Pct .844 .828 .787 .757 .806 .821 .775 .759 .586 .000 .286	140-5.3 1013-39.0 955-36.7 12-14; H Reb-Avg 167-6.4 96-3.7 221-8.5 197-7.6 63-2.4 57-2.3 79-3.4 51-2.2 34-1.5 1-0.5 14-0.7	419-10 2. 514-17 36 10ME: 8-2; PF-D0 A. 74-4 47-1 84-7 4 71-3 3 70-0 27-0 27-0 36-1 1-0 36-1 2	AWAY: st T0 13 - 13 - 15 - 16 - 17 - 18 - 19 - 11 - 22 -	BS	- 1780-6 1772- EUTRAL: 2 St Pts - 440 265 - 230 - 212 - 141 - 125 - 99 - 6 - 46 - 46 - 16	- 68.4 -68.1 2-5 -Avg -16.9 -15.8 -11.0 -18.8 -2-8.2 -7-5.7 -5-5.4 -0-3.8 -11.2,7 -4-2.0 -6-0.8	Hardy TEAM Duke Opp. 1977-78 Player Spanar. Gminski Banks Dennard Harrell Bender Hall Gray Goetsch Suddath	6 1: - 27 - 27 - 27 - 6 Mi 34 1199 32 101 34 113: 34 981 34 981 34 82: 22 544 7 55 25 30 32 31: 31 25:	1-3 - 811-161 796-177 FG-FG/ 244-46 246-45 248-45 140-25-68-140 41-84 9-16 32-69 41-66 30-62	.333 -333 .449 3 .501 3 .449 4 .528 4 .558 4 .488 .563 .464 .621 .484	0-0 0-2 440-579 377-553 RE FT-FTA 220-255 148-176 105-146 51-76 38-46 31-42 6-7 18-21 12-19 18-25	.000 .000 .760 .682 ECORD Pct .863 .841 .719 .671 .826 .738 .857 .857	1-0.2 168-6.2 1013-37.5 925-34.3 : 27-7; h Reb-Avg 116-3.4 319-10.0 292-8.6 215-6.3 34-1.0 32-1.5 11-1.6 18-0.7 69-2.2 49-1.6	4-0 - 5 5 510-22 1 522-22 1 522-22 1 60-0 99-1 112-7 72-0 49-1 15-1 38-3 45-0 35-2	0 - 374 318 -O; AW Ast 126 50 120 72 54 82 4 30 21	1 - 524 429 VAY: 5 T0 117 75 134 84 43 33 11 36 27 24		2-0.3 - 2062-76.4 1969-72.9 IRAL: 10-2 Pts-Avg 708-20.8 640-20.0 581-17.1 331-9.7 174-5.1 113-5.1 24-3.4 82-3.3 94-2.9 78-2.5
TEAM	- - - - - - - - - - - - - - -	FG-FGA 158-296 165-366 100-190 87-187 81-192 47-87 34-81 22-72 2-3 6-266 1-2		4-4 -500-686 346-498 RE FT-FTA 124-147 82-99 85-108 56-74 50-62 23-28 31-40 22-29 17-29 0-0 4-14 2-2	.729 .695 .695 Pct .844 .828 .787 .757 .806 .821 .775 .759 .586 .000 .286	140-5.3 1013-39.0 955-36.7 I: 12-14; H Reb-Avg 167-6.4 96-3.7 221-8.5 197-7.6 63-2.4 57-2.3 79-3.4 51-2.2 34-1.5 1-0.5 14-0.7 2-0.4	419-10 2. 514-17 36 OME: 8-2; PF-D0 A: 74-4 47-1 8 447-1 3 71-3 3 79-7 9 75-9 5 34-1 1-0 36-1 2 2-0	AWAY: st T0 13 - 27 - 35 - 36 - 37 - 38 - 37 - 38 - 38 - 39 - 11 - 22 - 0 -	BS	- 1780-d- 1772- EUTRAL: 2 St Pts - 440- 412- 230 - 212- 141 125 900- 6 - 44- 166 44 166 44 166 44 1780 1780 166 44 44 166 44 166 44 166 44 166 44 1780 1780 1880-	- 68.4 -68.1 2-5 -Avg -16.9 -15.8 -7-10 -7-1	Hardy TEAM Duke Opp. 1977-78 Player Spanar. Gminski Banks Banks Bender Hall Gray Goetsch Suddath Morrison	6 1: - 27 - 27 - 27 - 6 MI 34 119: 32 101: 34 13: 34 82: 22 54: 7 56: 25 30: 32 31: 31 25: 22 16:	1-3 - 811-161 796-177 FG-FG/ 244-46 246-45 238-45 140-25 68-140 41-84 9-16 32-69 41-66 30-62 16-40	.333 -333 .449 3 .501 3 .449 - Pct 0 .530 0 .547 1 .528 4 .551 .486 .486 .486 .4621 .484 .400	0-0 0-2 440-579 377-553 RE FT-FTA 220-255 148-176 105-146 51-76 38-46 6-7 18-21 12-19 18-25 13-17	.000 .000 .760 .682 ECORD Pct .863 .841 .719 .671 .826 .738 .857 .857 .632 .720	1-0.2 168-6.2 1013-37.5 925-34.3 : 27-7; h Reb-Avg 116-3.4 319-10.0 292-8.6 215-6.3 34-1.0 32-1.5 11-1.6 18-0.7 69-2.2 49-1.6 32-1.5	4-0 - 5 510-22 5 522-22 HOME: 12: PF-D0 83-3 60-0 99-1 112-7 72-0 49-1 15-1 38-3 45-0 35-2 23-0	0 - 374 318 -O; AV Ast 126 50 120 72 54 82 4 30 21 15	1 - 524 429 VAY: 5 T0 117 75 134 84 43 33 11 36 27 24 16		2-0.3 2062-76.4 1969-72.9 IRAL: 10-2 Pts-Avg 708-20.8 640-20.0 581-17.1 331-9.7 174-5.1 133-5.1 24-3.4 82-3.3 94-2.9 78-2.5 45-2.0
TEAM	- - - - - - - - - - - - - - - - - - -	FG-FGA 158-296 165-366 100-190 62-139 47-87 34-81 22-72 2-3 6-26 1-2 2-7		4-4 -500-686 346-498 RE FT-FTA 82-99 85-108 56-74 50-62 23-28 31-40 22-29 0-0 4-14 2-2 0-0	.729 .695 .695 Pct .844 .828 .787 .757 .806 .821 .775 .759 .586 .000 .286 1.000	140-5.3 1013-39.0 955-36.7 I: 12-14; H Reb-Avg 167-6.4 96-3.7 221-8.5 197-7.6 63-2.4 57-2.3 79-3.4 51-2.2 34-1.5 1-0.5 14-0.7 2-0.4 1-0.2	419-10 2. 514-17 36 OME: 8-2; PF-D0 A. 47-1 84-7 47-1 84-7 59-7 59-5 34-1 1-0 36-1 2-0 1-0	AWAY: 480 66 380 AWAY: 55 T0 13 - 27 - 35 - 59 - 13 - 10 - 18 - 22 - 0 - 1 -	BS	- 1780-6 - 1772- EUTRAL: 2 St Pts - 440- - 412- - 285- - 230- - 141- - 125- - 90- - 66- - 44- - 16- - 44- -	- 68.4 -68.1 2-5 -Avg -16.9 -15.8 -71.0 -8.8 -7-5.7 -5-5.4 -7-5.7 -5-5.4 -7-5.7 -6-0.8 -1-0.8 -	Hardy TEAM Duke Opp. 1977-78 Player Spanar. Gminski Banks Dennard Harrell Bender Hall Gray Goetsch Suddath Morrison Bell	6 1:	1-3 - 811-1611 796-177 FG-FG, 244-46 246-45 238-45 140-25-68-140 32-69 41-66 30-62 16-40 10-25 16-40 10-25	.333 -333 .449 -33 .449 -349 .530 -347 .528 -4551 .486 -484 .488 .563 .464 .621 .484 .400 .400	0-0 0-2 440-579 377-553 RE FT-FTA 220-255 148-176 105-146 51-76 38-46 31-42 6-7 18-21 12-19 18-25 13-17 5-10	.000 .000 .760 .682 ECORD Pct .863 .841 .719 .671 .826 .738 .857 .857 .632 .720 .765	1-0.2 168-6.2 1013-37.5 925-34.3 27-7; h Reb-Avg 116-3.4 319-10.0 292-8.6 215-6.3 34-1.0 32-1.5 11-1.6 18-0.7 69-2.2 49-1.6 32-1.5 12-0.6	4-0 - 5 510-22 5 522-22 HOME: 12: PF-D0 83-3 60-0 99-1 112-7 72-0 49-1 15-1 38-3 45-0 35-2 23-0 9-0	0 - 374 318 -O; AW Ast 126 50 120 72 54 82 4 30 21 15 9 13	1 - 524 429 VAY: 5 TO 117 75 134 84 43 33 11 36 27 24 16 7		2-0.3 2062-76.4 1969-72.9 IRAL: 10-2 Pts-Avg 708-20.8 640-20.0 581-17.1 331-9.7 174-5.1 113-5.1 24-3.4 82-3.3 94-2.9 78-2.5 45-2.0 25-1.2
TEAM - Duke 26 26 26 26 26 26 26 2		FG-FGA 158-296 100-190 87-187 81-192 47-87 34-81 22-72 2-3 6-26 1-2 2-7 1-1		4-4 		140-5.3 1013-39.0 955-36.7 1: 12-14; H Reb-Avg 167-6.4 96-3.7 221-8.5 197-7.6 63-2.4 57-2.3 79-3.4 51-2.2 34-1.5 1-0.5 14-0.7 2-0.4 1-0.2 4-0.8	419-10 2. 514-17 36 OME: 8-2; PF-00 A 74-4 47-1 8 84-7 4 71-3 3 94-7 5 37-0 27-0 1-0 36-1 4 2-0 1-0 0-0	AWAY: AWAY: TO 13 27 35 59 10 18 9 1 22 0 0 0	BS	- 1780-6 - 1772- EUTRAL: 2 St Pts - 440- - 412- - 285- - 230- - 141- - 125- - 90- - 66- - 44- - 16- - 44- -	- 68.4 - 68.1 - 2-5 - Avg - 16.9 - 15.8 - 5-11.0 - 5-18.8 - 2-8.2 - 7-5.7 - 5-5.4 - 0-3.8 - 5-12.7 - 4-2.0 - 6-0.8 - 4-0.8 - 4-0.6 - 2-0.4	Hardy TEAM Duke Opp. 1977-78 Player Spanar. Gminski Banks Dennard Harrell Bender Hall Gray Goetsch Suddath Morrison Bell Hardy	6 1:	1-3	.333 -33 .501 3 .449 -20 .530 0 .547 1 .528 4 .551 .488 .563 .464 .621 .484 .400 .400	0-0 0-2 440-579 377-553 RF FT-FTA 220-255 148-176 105-146 51-76 38-46 31-42 6-7 18-21 12-19 18-25 13-17 5-10 0-1	.000 .000 .760 .682 ECORD Pct .863 .841 .719 .671 .826 .738 .857 .857 .632 .720 .765	1-0.2 168-6.2 1013-37.5 925-34.3 27-7; F Reb-Avg 116-3.4 319-10.0 221-5.6.3 34-1.0 32-1.5 11-1.6 18-0.7 69-2.2 49-1.6 32-1.5 12-0.6 8-0.6	4-0	0 - 374 318 - 0; AW Ast 126 50 120 72 54 82 4 30 21 15 9 13	1 - 524 429 VAY: 5 T0 117 75 134 84 43 33 11 36 27 24 16		2-0.3 2062-76.4 1969-72.9 IRAL: 10-2 Pts-Avg 708-20.8 640-20.0 581-17.1 331-9.7 174-5.1 133-5.1 24-3.4 82-3.3 94-2.9 78-2.5 45-2.0
TEAM		FG-FGA 158-296 165-366 100-190 87-187 81-192 62-139 47-87 34-81 22-72 2-3 6-26 1-2 2-7 1-1		4-4 500-686 346-498 RE FT-FTA 124-147 82-99 85-108 56-74 50-62 23-28 31-40 22-29 17-29 0-0 4-14 2-2 0-0		140-5.3 1013-39.0 955-36.7 1: 12-14; H Reb-Avg 167-6.4 96-3.7 221-8.5 197-7.6 63-2.4 57-2.3 79-3.4 51-2.2 34-1.5 1-0.5 14-0.7 2-0.4 1-0.2 4-0.8 145-5.6	419-10 2. 514-17 36 OME: 8-2; PF-D0 A: 74-4 47-1 8 447-1 71-3 394-7 5 37-0 27-0 27-0 36-1 2-0 1-0 0-0	AWAY: AWAY: st T0 13 - 27 - 34 - 27 - 39 - 10 - 18 - 9 - 1 - 22 - 0 - 1 - 0	BS	- 1780-6 - 1772- EUTRAL: 2 St Pts - 440 412 285 - 230 - 212 141 125 905 - 6 - 4 - 4 - 4 - 4 - 2 - 2	68.4 -68.1 2-5 -Avg -16.9 -15.8 -511.0 -7.57 -5.5.4 -7.57 -6.5.4 -7.57 -6.0.8 -6.	Hardy TEAM Duke Opp. 1977-78 Player Spanar. Gminski Banks Dennard Harrell Bender Hall Gray Goetsch Suddath Morrison Bell Hardy IEAM	6 1:	1-3 811-1611 796-177 FG-FGG 244-46 246-45 238-45 140-25 68-14(41-84 9-16 32-69 41-66 30-62 16-40 10-25 8-14	.333 -333 .501 3 .449 -530 .530 0 .547 1 .528 1 .551 .486 .488 .563 .464 .621 .484 .400 .400 .400	0-0 0-2 440-579 377-553 RE FT-FTA 220-255 148-176 15-176 38-46 31-42 6-7 18-21 12-19 12-19 5-10 0-1	.000 .000 .760 .682 ECORD Pct .863 .841 .719 .671 .826 .738 .857 .632 .720 .765 .500	1-0.2 168-6.2 1013-37.5 925-34.3 27-7; F Reb-Avg 116-3.4 319-10.0 32-1.5 11-1.6 18-0.7 69-2.2 49-1.6 32-1.5 12-0.6 8-0.6 154-4.5	4-0 - 510-22 5 522-22 HOME: 12: PF-D00 83-3 60-0 99-1 112-7 72-0 49-1 15-1 38-3 45-0 35-2 23-0 9-0 11-0	0 - 374 318 0; AW Ast 126 50 120 72 54 82 4 30 21 15 9 13	1 - 524 429 WAY: 5 TO 117 75 134 84 43 33 11 36 27 24 16 7 3 - 3 - 5 16 16 17 3 1 - 5 16 16 17 3 1 - 5 16 16 17 3 1 - 5 16 16 16 17 3 1 - 5 16 16 17 3 1 - 5 16 16 17 3 1 - 5 16 16 16 17 3 1 - 5 16 16 16 17 3 1 - 5 16 16 16 17 3 1 - 5 16 16 16 17 3 1 - 5 16 16 16 17 16 16 16 16 16 16 16 16 16 16 16 16 16		2-0.3 2062-76.4 1969-72.9 FRAL: 10-2 Pts-Avg 708-20.8 640-20.0 581-17.1 331-9.7 174-5.1 133-5.1 24-3.4 82-3.3 94-2.9 78-2.5 45-2.0 25-1.2
TEAM	MP	FG-FGA 158-296 165-366 100-190 87-187 81-192 62-139 47-87 34-81 22-72 2-3 6-26 1-2 2-7 1-1 - 767-1649		4-4 500-686 346-498 RE FT-FTA 124-147 82-99 85-108 56-74 50-62 23-28 31-40 22-29 17-29 0-0 4-114 2-2 0-0 0-0 496-632		140-5.3 1013-39.0 955-36.7 1: 12-14; H Reb-Avg 167-6.4 96-3.7 221-8.5 197-7.6 63-2.4 57-2.3 79-3.4 51-2.2 140-0.5 14-0.7 2-0.4 1-0.2 4-0.8 145-5.6 1132-43.5	419-10 2. 514-17 36 OME: 8-2; PF-D0 A. 47-1 8. 84-7 71-3 3. 94-7 5. 37-0 27-0 15-9-5 34-1 1-0 36-1 2-0 1-0 0-0 567-29 2-1	AWAY: st T0 33 - 34 - 27 - 35 - 36 - 37 - 38 - 39 - 10 - 18 - 22 - 0 - 1 - 0 - 91 502	BS	- 1780-6 - 1772- EUTRAL: 2 St Pts - 4400 2300 1412 14	68.4 -68.1 2-5 -Avg -16.9 -15.8 -511.0 0-8.8 2-8.2 7-5.7 -5-5.4 0-3.8 -11.27 4-2.0 -6-0.8 4-0.6 2-0.4 -7-8.1	Hardy TEAM Duke Opp. 1977-78 Player Spanar. Gminski Banks Banks Bender Hall Gray Goetsch Suddath Morrison Bell Hardy TEAM Duke	6 1:	1-3 	.333501 3 .449 Pct 0 .530 0 .547 1 .528 4 .551 .486 .488 .563 .464 .400 .400 .400 .571 1 .527	0-0 0-2 440-579 377-553 RE FT-FTA 220-255 148-176 105-146 38-46 31-42 12-19 18-25 13-17 5-10 0-1	.000 .000 .760 .682 ECORD Pct .863 .841 .719 .671 .826 .738 .857 .632 .720 .765 .500	1-0.2 168-6.2 1013-37.5 925-34.3 : 27-7; F Reb-Avg 116-3.4 319-10.0 292-8.6 215-6.3 34-1.0 32-1.5 11-1.6 18-0.7 69-2.2 49-1.6 8-0.6 8-0.6 154-4.5 1295-38.	4-0	0 - 374 318 0; AW Ast 126 50 120 72 54 82 4 30 21 15 9 13 5 5	1 - 524 429 WAY: 5 10 117 75 134 43 33 11 36 27 24 16 7 3 - 610		2-0.3 2062-76.4 1969-72.9 IRAL: 10-2 Pts-Avg 708-20.8 640-20.0 581-17.1 331-9.7 174-5.1 113-5.1 24-3.4 82-3.3 94-2.9 78-2.5 45-2.0 25-1.2 16-1.2
TEAM		FG-FGA 158-296 165-366 100-190 87-187 81-192 62-139 47-87 34-81 22-72 2-3 6-26 1-2 2-7 1-1		4-4 500-686 346-498 RE FT-FTA 124-147 82-99 85-108 56-74 50-62 23-28 31-40 22-29 17-29 0-0 4-14 2-2 0-0		140-5.3 1013-39.0 955-36.7 1: 12-14; H Reb-Avg 167-6.4 96-3.7 221-8.5 197-7.6 63-2.4 57-2.3 79-3.4 51-2.2 34-1.5 1-0.5 14-0.7 2-0.4 1-0.2 4-0.8 145-5.6	419-10 2. 514-17 36 OME: 8-2; PF-D0 A: 74-4 47-1 8 447-1 71-3 394-7 5 37-0 27-0 27-0 36-1 2-0 1-0 0-0	AWAY: st T0 33 - 34 - 27 - 35 - 36 - 37 - 38 - 39 - 10 - 18 - 22 - 0 - 1 - 0 - 91 502	BS	- 1780-6 - 1772- EUTRAL: 2 St Pts - 440 412 285 - 230 - 212 141 125 905 - 6 - 4 - 4 - 4 - 4 - 2 - 2	68.4 -68.1 2-5 -Avg -16.9 -15.8 -511.0 0-8.8 2-8.2 7-5.7 -5-5.4 0-3.8 -11.27 4-2.0 -6-0.8 4-0.6 2-0.4 -7-8.1	Hardy TEAM Duke Opp. 1977-78 Player Spanar. Gminski Banks Dennard Harrell Bender Hall Gray Goetsch Suddath Morrison Bell Hardy TEAM Duke	6 1:	1-3 	.333 -333 .501 3 .449 -530 .530 0 .547 1 .528 1 .551 .486 .488 .563 .464 .621 .484 .400 .400 .400	0-0 0-2 440-579 377-553 RE FT-FTA 220-255 148-176 105-146 38-46 31-42 12-19 18-25 13-17 5-10 0-1	.000 .000 .760 .682 ECORD Pct .863 .841 .719 .671 .826 .738 .857 .632 .720 .765 .500	1-0.2 168-6.2 1013-37.5 925-34.3 27-7; F Reb-Avg 116-3.4 319-10.0 32-1.5 11-1.6 18-0.7 69-2.2 49-1.6 32-1.5 12-0.6 8-0.6 154-4.5	4-0	0 - 374 318 0; AW Ast 126 50 120 72 54 82 4 30 21 15 9 13 5 5	1 - 524 429 WAY: 5 TO 117 75 134 84 43 33 11 36 27 24 16 7 3 - 3 - 5 16 16 17 3 1 - 5 16 16 17 3 1 - 5 16 16 17 3 1 - 5 16 16 16 17 3 1 - 5 16 16 17 3 1 - 5 16 16 17 3 1 - 5 16 16 16 17 3 1 - 5 16 16 16 17 3 1 - 5 16 16 16 17 3 1 - 5 16 16 16 17 3 1 - 5 16 16 16 17 16 16 16 16 16 16 16 16 16 16 16 16 16		2-0.3 2062-76.4 1969-72.9 FRAL: 10-2 Pts-Avg 708-20.8 640-20.0 581-17.1 331-9.7 174-5.1 133-5.1 24-3.4 82-3.3 94-2.9 78-2.5 45-2.0 25-1.2
TEAM	MP	FG-FGA 158-296 165-366 100-190 87-187 81-192 62-139 47-87 34-81 22-72 2-3 6-26 1-2 2-7 1-1 - 767-1649		4-4 500-686 346-498 RE FT-FTA 124-147 82-99 85-108 56-74 50-62 23-28 31-40 22-29 17-29 0-0 4-14 2-2 0-0 0-0 		140-5.3 1013-39.0 955-36.7 1: 12-14; H Reb-Avg 167-6.4 96-3.7 221-8.5 197-7.6 63-2.4 57-2.3 79-3.4 51-2.2 34-1.5 1-0.5 14-0.7 2-0.4 1-0.8 145-5.6 1132-43.5 1037-39.8	419-10 2. 514-17 36 OME: 8-2; PF-D0 A. 74-4 47-1 8. 84-7 2. 71-3 37-0 27-0 59-5 34-1 1-0 36-1 2. 2-0 1-0 0-0 - 567-29 2: 599-28 32	AWAY: 480 0380 AWAY: 50 133 - 50 25 - 50 99 - 11 - 50 0 - 10 0 - 11 - 50 0 - 11 - 50 0 - 11 - 50 0 - 50 457	BS	- 1780-6 - 1772- EUTRAL: 2 St Pts - 440 412 285 230 - 212 141 125 90 - 6 - 4 - 16 - 4 - 4 - 2 - 2030 1999-	68.4 68.1 2-5 -Avg -16.9 -15.8 -10.0 -15.8 -10.0 -15.8 -10.0 -15.8 -10.0 -15.8 -10.0 -15.8 -10.0 -15.8 -10.0 -15.8 -10.0 -15.8 -10.0 -15.8 -10.0 -15.8 -10.0 -15.8 -10.0 -15.8 -10.0 -15.8 -10.0 -15.8 -10.0 -15.8 -10.0 -15.8 -10.0	Hardy TEAM Duke Opp. 1977-78 Player Spanar. Gminski Banks Dennard Harrell Bender Hall Gray Goetsch Morrison Bell Hardy TEAM Duke Opp.	6 1:	1-3 	.333501 3 .449 Pct 0 .530 0 .547 1 .528 4 .551 .486 .488 .563 .464 .400 .400 .400 .571 1 .527	0-0 0-2 440-579 377-553 RI FT-FTA 220-255 148-176 105-146 51-76 38-46 31-42 6-7 18-21 12-19 18-25 13-17 5-10 0-1 - 665-841 434-634	.000 .000 .760 .682 ECORD Pct .863 .841 .719 .826 .738 .857 .857 .765 .500 .000	1-0.2 168-6.2 1013-37.5 925-34.3 27-7; F Reb-Avg 116-3.4 319-10.0 292-8.6 215-6.3 34-1.0 32-1.5 11-1.6 18-0.7 69-2.2 49-1.6 32-1.5 12-0.6 8-0.6 154-4.5 129-33.2	4-0	0 -374 318 -0; AW Ast 126 50 120 72 54 82 4 30 21 15 9 13 5 -601 415	1 - 524 429 WAY: 5 TO 117 75 134 84 43 33 11 36 27 24 16 7 3 - 610 614		2-0.3 2062-76.4 1969-72.9 IRAL: 10-2 Pts-Avg 708-20.8 640-20.0 581-17.1 331-9.7 174-5.1 113-5.1 24-3.4 82-3.3 94-2.9 78-2.5 45-2.0 25-1.2 16-1.2
TEAM	MP	FG-FGA 158-296 165-366 100-190 87-187 81-192 62-139 47-87 34-81 22-72 2-3 1-2 2-7 1-1 767-1649 805-1784		4-4 500-686 346-498 RE FT-FTA 124-147 82-99 85-108 56-74 50-62 23-28 31-40 22-29 17-29 0-0 4-14 2-2 0-0 0-0 -496-632 389-561		140-5.3 1013-39.0 955-36.7 1: 12-14; H Reb-Avg 167-6.4 96-3.7 221-8.5 197-7.6 63-2.4 57-2.3 79-3.4 51-2.2 34-1.5 1-0.5 14-0.7 2-0.4 1-0.2 4-0.8 145-5.6 1132-43.5 1037-39.8	419-10 2. 514-17 36 OME: 8-2; PF-D0 A: 74-4 47-1 8 447-1 8 47-1 3 37-0 27-0 27-0 27-0 1-0 1-0 1-0 1-0 1-0 1-0 1-0	AWAY: **TO 0 13	BS	- 1780-6 - 1772- EUTRAL: 2 St Pts - 440 412 285 - 230 - 212 141 125 96 44 - 4 - 4 - 4 - 2 - 2030 1999-	68.4 68.1 2-5 -Avg -16.9 -15.8 -11.0 -18.8 -2-8.2 -7-5.7 -5-5.4 -3-3.8 -3-1.0 -3-	Hardy TEAM Duke Opp. 1977-78 Player Spanar. Gminski Banks Dennard Harrell Bender Hall Gray Goetsch Suddath Morrison Bell Hardy TEAM Duke Opp.	G MM 11912 100 100 100 100 100 100 100 100 100 1	1-3	.333 .449 Pct P	0-0 0-2 440-579 377-553 RE FT-FTA 220-255 148-176 151-76 38-46 31-42 6-7 18-21 12-19 18-25 13-17 5-10 0-1	.000 .000 .760 .682 ECORD Pct .863 .841 .719 .671 .826 .738 .857 .632 .720 .000 765 .500 .000	1-0.2 168-6.2 1013-37.2 925-34.3 925-34.3 116-3.4 319-10.0 292-8.3 34-1.0 32-1.5 11-1.6 18-0.7 69-2.2 49-1.6 32-1.5 12-0.6 8-0.6 154-4.5 1295-38. 1129-33.2	4-0	0 -374 318 -0; AW 126 50 120 72 54 82 4 30 21 15 9 13 5 -601 415	1 - 524 429 WAY: 5 100 117 75 134 84 43 33 11 36 27 24 16 7 3 3 - 610 614 WAY: 5		2-0.3 2062-76.4 1969-72.9 IRAL: 10-2 Pts-Avg 708-20.8 640-20.0 581-17.1 331-9.7 174-5.1 133-5.1 24-3.4 82-3.3 94-2.9 78-2.5 45-2.0 25-1.2 2911-85.6 2528-74.4
TEAM	MP	FG-FGA 158-296 165-366 100-190 87-187 81-192 62-139 47-87 34-81 22-72 2-3 6-26 1-2 2-7 1-1 - 767-1649 805-1784		4-4 500-686 346-498 RE FT-FTA 124-147 82-99 85-108 56-74 50-62 23-28 31-40 22-29 17-29 0-0 4-14 4-14 2-2 0-0 0-0 -1 496-632 389-561		140-5.3 1013-39.0 955-36.7 1: 12-14; H Reb-Avg 167-6.4 96-3.7 221-8.5 197-7.6 63-2.4 57-2.3 79-3.4 51-2.2 34-1.5 1-0.5 14-0.7 2-0.4 1-0.2 4-0.8 145-5.6 1132-43.5 1037-39.8	419-10 2. 514-17 36 OME: 8-2; PF-D0 A. 74-4 47-1 8. 84-7 2. 71-3 3. 94-7 2. 37-0 27-0 1. 59-5 34-1 1-0 36-1 2. 1-0 0-0 1-0 0-0 567-29 2. 567-29 2. 10ME: 7-4; PF-D0 A.	## ABO ## AWAY: ## ABO ## AWAY: ## ABO ## AWAY: ## ABO ## AWAY: ## ABO ## ABO ## ABO ## AWAY: ## ABO #	BS	- 1780-6 - 1772- EUTRAL: 2 St Pts - 4400 - 225 - 230 - 142 - 125 - 90 - 6 - 4 - 16 - 4 - 2 - 16 - 4 - 16 - 4 - 1999- EUTRAL: 1 St Pts	68.4 668.1 2-5 -Avg -16.9 -15.811.0	Hardy TEAM Duke Opp. 1977-78 Player Spanar. Gminski Banks Dennard Harrell Bender Hall Goetsch Suddath Morrison Bell Hardy TEAM Ouke Opp. 1978-79 Player	6 1:	1-3		0-0 0-2 440-579 377-553 RE FT-FTA 220-255 148-176 105-146 38-46 31-42 6-7 18-21 12-19 18-25 13-17 5-10 0-1 - 665-841 434-634 RE FT-FTA	.000 .000 .760 .682 ECORD Pct .863 .841 .719 .671 .857 .857 .720 .765 .500 .000 .000 .000 .000 .000 .000 .0	1-0.2 168-6.2 1013-37.2; 925-34.3 925-34.3 110-3.4 319-10.0 292-8.6 215-6.3 34-1.0 32-1.5 11-0.6 8-0.6 12-0.6 8-0.6 154-4.5 1295-38. 1129-33.2 22-8; Reb-Avg	4-0	0 374 318 -0; AW Ast 126 50 120 72 54 82 4 30 21 15 9 13 55 601 415	1 - 524 429 524 429 TO 117 75 134 84 43 33 11 36 27 24 16 7 7 3 - 610 614 70 50 50 50 50 50 50 50 50 50 50 50 50 50		2-0.3 2062-76.4 1969-72.9 IRAL: 10-2 Pts-Avg 708-20.8 640-20.0 581-17.1 331-9.7 174-5.1 113-5.1 24-3.4 82-3.3 94-2.9 78-2.5 45-2.0 25-1.2 16-1.2 2911-85.6 2528-74.4 IRAL: 7-4 Pts-Avg
TEAM	MP	FG-FGA 158-296 100-190 87-187 81-192 47-87 34-81 22-72 2-3 6-26 1-2 2-7 1-1 767-1649 805-1784		4-4 500-686 346-498 RE FT-FTA 124-147 82-99 85-108 56-74 50-62 23-28 31-40 22-29 17-29 0-0 4-14 2-2 0-0 0-0 - 496-632 389-561 RE FT-FTA 81-107		140-5.3 1013-39.0 955-36.7 I: 12-14; H Reb-Avg 167-6.4 96-3.7 221-8.5 197-7.6 63-2.4 57-2.3 79-3.4 51-2.2 34-1.5 1-0.5 14-0.7 2-0.4 1-0.2 4-0.8 145-5.6 103-7-39.8 I: 10-16; H Reb-Avg 323-12.4	419-10 2. 514-17 36 OME: 8-2; PF-D0 A. 47-1 84-7 47 84-7 537-0 27-0 1 59-5 34-1 1-0 36-1 4 2-0 1 567-29 2: 599-28 32	## AWAY: ## AWA	BS	- 1780-6 - 1772- EUTRAL: 2 St Pts - 440 285 - 230 - 125 - 141 - 125 - 90 - 16 - 4 - 4 - 4 - 2 - 2030 1999- EUTRAL: 1 St Pts Pts St Pts	- 68.4 - 68.1 668.1 - 66	Hardy TEAM Duke Opp. 1977-78 Player Spanar. Gminski Banks Dennard Harrell Bender Hall Gray Goetsch Suddath Morrison Bell Hardy TEAM Ouke Opp.	G MIN 103 103 102 103 103 102 103 103 102 103 103 103 103 103 103 103 103 103 103	1-3	333 3 449 Pct 5 550 6 488 488 494 400 5711 527 36 468	0-0 0-2 440-579 377-553 RE FT-FTA 220-255 148-176 105-146 51-76 38-46 31-42 6-7 18-21 12-19 18-25 13-17 5-10 0-1 665-841 434-634 REE	.000 .000 .760 .682 ECORD Pct .863 .841 .719 .671 .826 .857 .632 .720 .765 .500 .000 .000 .000 .000 .000 .000 .0	1-0.2 168-6.2 1013-37.5 925-34.5 925-34.5 116-3.4 319-10.0 292-8.6 215-6.3 34-1.0 32-1.5 11-1.6 18-0.7 69-2.2 49-1.6 32-1.5 12-0.6 8-0.6 154-4.5 1295-38. 1129-33.2	4-0	0 374 318 318 0; AW Ast 126 50 120 72 54 82 4 30 15 5 601 415 1; AW Ast 23	1 - 524 429 524 429 TO 117 75 184 43 33 11 36 27 24 16 7 3 - 610 614 VAY: 5 10 58		2-0.3 - 2062-76.4 1969-72.9 IRAL: 10-2 Pts-Avg 708-20.8 640-20.0 581-17.1 331-9.7 174-5.1 13-5.1 24-3.4 82-3.3 94-2.9 78-2.5 45-2.0 25-1.2 16-1.2 - 2911-85.6 2528-74.4 IRAL: 7-4 Pts-Avg 565-18.8
TEAM	MP	FG-FGA 158-296 165-366 100-190 81-192 62-139 47-87 34-81 22-72 2-3 6-26 1-2 2-7 1-1 -7 767-1649 805-1784	Pct .534 .451 .526 .422 .446 .529 .420 .306 .500 .286 .667 .451 .000 .465 .451	4-4 500-686 346-498 RE FT-FTA 124-147 82-99 85-108 56-74 50-62 23-28 31-40 22-29 17-29 0-0 4-14 2-2 0-0 -4-4 496-632 389-561 RE FT-FTA 81-107 82-105		140-5.3 1013-39.0 955-36.7 1: 12-14; H Reb-Avg 167-6.4 96-3.7 221-8.5 197-7.6 63-2.4 57-2.3 79-3.4 51-2.2 34-1.5 1-0.5 14-0.7 2-0.4 1-0.2 4-0.8 145-5.6 1132-43.5 1037-39.8 1: 10-16; H Reb-Avg 323-12,4 141-5.4	419-10 2. 514-17 36 OME: 8-2; PF-D0 A: 74-4 47-1 8. 84-7 2. 71-3 37-0 27-0 59-5 34-1 1-0 1-0 1-0 1-0 1-0 1-0 1-0 1-0 1-0 1	AWAY: TO 1313 - 10559	BS	- 1780-6 - 1772- EUTRAL: 2 St Pts - 440 412 285 - 212 141 125 96 4 4 4 4 16 1999- EUTRAL: 1 St Pts - 407 - 316	68.4 668.1 2-5 -Avg -16.9 -15.8 -10.0 -15.8 -10.0 -15.8 -10.0 -15.8 -10.0 -15.8 -10.0 -15.8 -10.0 -15.8 -10.0 -15.8 -10.0 -15.8 -10.0 -15.8 -10.0 -15.8 -10.0 -15.8 -10.0 -15.8 -10.0 -15.8 -10.0 -15.8 -10.0 -15.8 -10.0 -15.8 -10.0 -15.8 -10.0 -15.8 -10.0 -15.8 -15.	Hardy TEAM Duke Opp. 1977-78 Player Spanar. Gminski Bansen Bennard Harrell Bender Hall Gray Goetsch Suddath Morrison Bell Hardy TEAM Duke Opp. 1978-79 Player Gminski Spanar.	G MIN	1-3		0-0 0-2 440-579 377-553 RE FT-FTA 220-255 148-176 105-146 51-76 38-46 31-42 6-7 18-21 12-19 18-25 13-17 5-10 0-1 -665-841 434-634 RE FT-FTA 129-177 102-139	.000 .000 .760 .682 Pct 863 .841 .719 .671 .826 .738 .857 .632 .720 .000 - - .791 .685	1-0.2 168-6.2 1013-37.5 925-34.3 925-34.3 116-3.4 319-10.0 292-8.6 215-6.3 34-1.0 32-1.5 11-1.6 18-0.7 69-2.2 49-1.6 32-1.5 129-5-38. 1129-33.2 22-8; Reb-Aug 275-9.2 90-3.0	4-0 5 510-22 6 522-22 HOME: 12: PF-D0 83-3 60-0 112-7 72-0 49-1 15-1 38-3 45-0 9-0 11-0 651-18 733-26 HOME: 10 PF-D0 57-0 75-0	0 - 374 318 318 Ast 126 50 120 72 54 82 4 30 21 15 9 13 5 - 601 415 O-1; AW Ast 123 112	1 - 524 429 429 10 117 75 134 84 43 33 31 11 36 27 24 16 16 7 3 3 - 610 614 17 10 58 88		2-0.3 2062-76.4 1969-72.9 FRAL: 10-2 Pts-Avg 708-20.8 640-20.0 581-17.1 331-9.7 174-5.1 13-5.1 24-3.4 82-3.3 94-2.9 78-2.5 45-2.0 25-1.2 2911-85.6 2528-74.4 FRAL: 7-4 Pts-Avg 565-18.8 478-15.9
TEAM - Duke 26 26 26 26 26 26 26 2	MP	FG-FGA 163-1642 FG-FGA 158-296 165-366 100-190 87-187 81-192 62-139 47-87 22-72 2-3 6-26 1-2 2-7 1-1 - 767-1649 805-1784 FG-FGA 163-312 117-252 197-227		4-4 500-686 346-498 RE FT-FTA 124-147 82-99 85-108 56-74 50-62 23-28 31-40 22-29 17-29 0-0 4-14 2-2 0-0 0-0 RE FT-FTA 81-107 82-105 84-101	-729 .695 .695 .695 .844 .828 .787 .757 .806 .821 .775 .759 .286 .1000 .000785 .693 .CCORD .Pct	140-5.3 1013-39.0 955-36.7 1: 12-14; H Reb-Avg 167-6.4 96-3.7 221-8.5 197-7.6 63:2.4 57-2.3 79-3.4 51-2.2 34-1.5 1-0.7 2-0.4 1-0.2 4-0.8 145-5.6 1132-43.5 1037-39.8 1: 10-16; H Reb-Avg 323-12.4 141-5.4 56-2.2	419-10 2. 514-17 36 OME: 8-2; PF-D0 A: 74-4 47-1 84-7 2. 71-3 3-94-7 37-0 27-0 36-1 2-0 1-0 0-0 567-29 2: 599-28 32 OME: 7-4; PF-D0 A: 68-1 54-0 101-7 1	AWAY: 480 AWAY: T0 134 134 139 139 100 110 100 110 100	BS	- 1780-6 - 1772- EUTRAL: 2 St Pts - 440 412 285 - 210 147 125 147 16 44 4 4 4 16 4 1999- EUTRAL: 1 St Pts - 407 - 3166 - 3166 - 3166 - 3166 - 3166	68.4 668.1 2-5 -Avg 1-16.9 1-15.8 1-10.0 1-15.8 1-10.0 1-15.7 1-2.7 1-2.0 1-3.8 1-4 1-4 1-4 1-4 1-4 1-10.7	Hardy TEAM Duke Opp. 1977-78 Player Spanar. Gminski Banks Banks Bender Hall Gray Goetsch Suddath Morrison Bell Hardy TEAM Duke Opp. 1978-79 Player Gminski	6 MIN 1997 - 199	1-3 811-161 796-177 FG-FG/ 244-46 246-45 238-45 140-25-68-140 41-84 9-16 32-69 41-66 30-62 16-40 10-25 8-14 1123-21: 1047-22 FG-FG/ 218-42(188-36-61	333 3 449 Pct Pct 1526 468	0-0 0-2 440-579 377-553 RE FT-FTA 220-255 148-176 105-146 51-76 38-46 31-42 6-7 18-21 12-19 18-25 13-17 5-10 0-1 - 665-841 434-634 RE FT-FTA 129-177 102-139 79-126	.000 .000 .000 .682 ECORD Pct .863 .841 .719 .826 .738 .857 .632 .720 .720 .720 .7791 .685 ECORD Pct .729 .739 .739 .739 .739 .739 .739 .739 .73	1-0.2 168-6.2 1013-37.2; 925-34.3 925-34.3 319-10.0 292-8.6 215-6.3 34-1.0 32-1.5 11-1.6 18-0.7 69-2.2 49-1.6 8-0.6 8-0.6 8-0.6 154-4.5 1295-38. 1129-33.2 : 22-8; Reb-Avg 275-9.2 90-3.0 255-8.5	4-0	0 	1 - 524 429 VAY: 5 TO 10 117 75 134 84 13 33 11 36 27 24 16 7 3 - 610 614 VAY: 5 TO 58 88 74		2-0.3 2062-76.4 1969-72.9 IRAL: 10-2 Pts-Avg 708-20.8 640-20.0 581-17.1 1331-9.7 174-5.1 133-5.1 124-3.4 82-3.3 94-2.9 78-2.5 45-2.0 25-1.2 16-1.2 16-1.2 2911-85.6 2528-74.4 IRAL: 7-4 Pts-Avg 565-18.8 478-15.9 429-14.3
TEAM	MP	FG-FGA 163-312 117-1642 FG-FGA 158-296 165-366 100-190 87-187 31-192 62-139 47-87 34-81 22-72 2-3 6-26 1-2 2-7 1-1 - 767-1649 805-1784 FG-FGA 163-312 117-252 97-227 112-246		4-4 500-686 346-498 RE FT-FTA 124-147 82-99 85-108 56-74 50-62 23-28 31-40 22-29 17-29 0-0 4-14 2-2 0-0 0-0 -0-0 -496-632 389-561 RE FT-FTA 81-107 82-105 84-101 84	.729 .695 .695 .844 .828 .848 .887 .757 .757 .806 .821 .775 .759 .886 .800 .000 .000 .000 .785 .693 .600 .785 .757 .781	140-5.3 1013-39.0 955-36.7 1: 12-14; H Reb-Avg 167-6.4 96-3.7 221-8.5 197-7.6 63-2.4 57-2.3 79-3.4 51-2.3 34-1.5 1-0.5 14-0.7 2-0.4 1-0.2 4-0.8 145-5.6 1032-43.5 1037-39.8 1: 10-16; H Reb-Avg 323-12.4 141-5.4 56-2.2 90-3.6	419-10 2. 514-17 36 OME: 8-2; PF-D0 A. 74-4 47-1 8. 84-7 71-3 3 94-7 5 37-0 1 59-5 34-1 1-0 36-1 2 2-0 1 0 0-0 - 567-29 2: 599-28 32 OME: 7-4; PF-D0 A. 68-1 54-0 101-7 1 57-2 4		BS	- 1780-6 - 1772- EUTRAL: 2 St Pts - 440 285 - 230 - 1992 16 - 44 - 44 - 4 - 2 - 2030 1999- EUTRAL: 1 St Pts - 407 - 316 - 407 - 316 - 246	68.4 668.1 2-5 -Avg -16.9 -16.8 -16.9 -16.8 -16.8 -16.9 -16.8 -16.9 -16.8 -16.9 -16.8 -16.9 -16.8 -16.9 -16.8 -16.9 -16.8 -16.9 -16.8 -16.9 -16.9 -16.9 -16.9 -16.9 -16.9 -16.9 -16.9	Hardy TEAM Duke Opp. 1977-78 Player Spanar. Gminski Banks Banks Gray Goetsch Suddath Morrison Bell Hardy TEAM Ouke Opp. 1978-79 Player Gminski Spanar. Banks Banks Bender	6 1::	1-3 811-161: 796-177 796-17		0-0 0-2 440-579 377-553 RE FT-FTA 220-255 148-176 151-146 31-42 6-7 18-21 12-19 18-25 13-17 5-10 0-1 -665-841 434-634 RE FT-FTA 129-177 102-139 79-126 53-61	.000 .000 .000 .682 Pct .863 .841 .719 .826 .738 .857 .632 .720 .000 -791 .685 ECORD Pct .729 .734	1-0.2 168-6.2 1013-37.2; 925-34.3 925-34.3 116-3.4 319-10.0 292-8.6 215-6.3 34-1.0 32-1.5 11-1.6 8-0.6 154-4.5 1295-38. 1129-33.2 22-1.5 12-0.6 8-0.6 154-4.5 1295-38.	4-0	0 374 318 0; AW Ast 126 50 120 72 54 4 30 21 15 9 9 13 5 601 415 Ast 23 112 89 91	1 - 524 429 429 175 134 84 43 33 11 36 27 24 16 7 7 3 - 610 614 7 10 58 88 88 88 74 54		2-0.3 2062-76.4 1969-72.9 IRAL: 10-2 Pts-Avg 708-20.8 640-20.0 581-17.1 133-1-9.7 174-5.1 113-5.1 24-3.4 82-3.3 94-2.9 78-2.5 45-2.0 25-1.2 16-1.2 2911-85.6 2528-74.4 IRAL: 7-4 Pts-Avg 565-18.8 478-15.9 429-14.3 191-6.8
TEAM	MP	FG-FGA 158-296 165-366 100-190 87-187 81-192 62-139 47-87 34-81 22-72 2-3 6-26 1-2 2-7 1-1 767-1649 805-1784 FG-FGA 163-312 117-252 97-227 112-246 101-212		4-4 500-686 346-498 RE FT-FTA 124-147 82-99 85-108 85-108 85-108 31-40 22-29 17-29 0-0 4-14 2-2 0-0 0-0 - 496-632 389-561 RE FT-FTA 81-107 82-105 84-101 22-38 84-101		140-5.3 1013-39.0 955-36.7 1: 12-14; H Reb-Avg 167-6.4 96-3.7 221-8.5 197-7.6 63-2.4 57-2.3 79-3.4 51-2.2 34-1.5 1-0.5 14-0.7 2-0.4 1-0.2 4-0.8 145-5.6 1132-43.5 1037-39.8 1: 10-16; H Reb-Avg 323-12.4 141-5.4 56-2.2 90-3.6 913-6 913-6 913-6	419-10 2. 514-17 36 OME: 8-2; PF-D0 A: 74-4 47-1 8. 84-7 2. 71-3 37-0 27-0 27-0 59-5 34-1 1-0 0-0 0-0 - 567-29 2: 599-28 32 OME: 7-4; PF-D0 A: 68-1 54-0 1017 1 57-2 4	AWAY: TO 1313 - 10559	BS	- 1780-6 - 1772- EUTRAL: 2 St Pts - 440 412 285 - 230 - 212 141 125 90 44 44 44 44 22 1999- EUTRAL: 1 St Pts - 407 - 316 - 278 - 407 - 316 - 278 - 2404	68.4 668.1 2-5 -Avg -16.9 -15.8 -5-10.0 -8.8 2-8.2 7-5.7 -5-5.4 -0-3.8 -1-2 -7-8.1 -76.6 -78.1 -76.6 -78.1 -76.6 -78.9 -	Hardy TEAM Duke Opp. 1977-78 Player Spanar. Gminski Bander Harrell Bender Hall Gray Goetsch Suddath Morrison Bell Hardy TEAM Duke Opp. 1978-79 Player Gminski Spanar. Banks Bender	6 1	1-3		0-0 0-2 440-579 377-553 RE FT-FTA 220-255 148-176 105-146 51-76 38-46 31-42 6-7 18-21 12-19 18-25 13-17 5-10 0-1 665-841 434-634 RE FT-FTA 129-177 102-139 79-126 53-61 25-46	.000 .000 .000 .682 Pct .863 .841 .719 .671 .826 .500 .000 .000 .000 .000 .000 .000 .00	1-0.2 168-6.2 1013-3-7; P 925-34.3 925-34.3 19-10.0 292-8.6 215-6.3 34-1.0 32-15 11-1.6 18-0.7 69-2.2 49-1.6 32-1.5 129-33.2 129-33.2 129-33.2 129-33.2 129-33.2	4-0 5 510-22 5 522-22 HOME: 12: PF-D0 83-3 60-0 99-1 112-7 72-0 49-1 15-1 38-3 45-0 99-0 11-0 1-651-18 733-26 HOME: 1C PF-D0 57-0 75-0 62-0 47-2 88-6	0 - 374 318 - 0; AW Ast 126 50 120 72 54 82 4 30 21 15 5 - 130 130 1415 - 23 112 89 91 54	1		2-0.3 2062-76.4 1969-72.9 FRAL: 10-2 Pts-Avg 708-20.8 640-20.0 581-17.1 331-9.7 174-5.1 113-5.1 24-3.4 82-3.3 94-2.9 78-2.5 45-2.0 25-1.2 251-2 251-2 251-2 271-85.6 2528-74.4 FRAL: 7-4 Pts-Avg 565-18.8 478-15.9 429-14.3 191-6.8 187-6.4
TEAM	MP	FG-FGA 153-1642 FG-FGA 158-296 165-366 100-190 87-187 47-87 34-81 22-72 2-3 6-26 1-2 2-7 1-1 - 767-1649 805-1784 FG-FGA 163-312 117-252 97-227 112-246 101-212		4-4 500-686 346-498 RE FT-FTA 124-147 82-99 85-108 56-74 50-62 23-28 31-40 22-29 17-29 0-0 4-14 2-2 0-0 0-0 4-14 2-3 389-561 RE FT-FTA 81-107 82-105 84-101 22-38 38-60 38-60 38-60 81-80 8	-729 -695 -729 -695 -720 -757 -757 -757 -757 -781 -757 -781 -7781 -7781 -7781 -7781 -7781 -7781 -7781 -7781 -7781 -7781 -7781 -7882 -7883 -7883 -7883 -7883	140-5.3 1013-39.0 955-36.7 12-14; H Reb-Avg 167-6.4 96-3.7 221-8.5 197-7.6 63-2.4 57-2.3 79-3.4 51-2.2 34-1.5 1-0.5 14-0.7 2-0.4 1-0.2 4-0.8 145-5.6 1132-43.5 1037-39.8 1: 10-16; H Reb-Avg 323-12.4 141-5.4 56-2.2 90-3.6	419-10 2. 514-17 36 OME: 8-2; PF-D0 A: 74-4 47-1 8. 84-7 2. 71-3 3. 94-7 3. 37-0 27-0 1. 59-5 34-1 1.0 0-0 1-0 0-0 567-29 2: 599-28 32 OME: 7-4; PF-D0 A: 68-1 54-0 101-7 1 57-2 4 61-2 34-1 61-2	## ABO ## AWAY: ## ABO ## AWAY: ## ABO ## AWAY: ## ABO ## AWAY: ## ABO ## A	BS	- 1780-6 - 1772- EUTRAL: 2 St Pts - 440 - 412 - 285 - 212 - 141 - 125 - 90 - 6 - 4 - 16 - 4 - 2 - 2030 - 1999- EUTRAL: 1 St Pts - 407 - 316 - 244 - 244 - 151	68.4 668.1 2-5 -Avg -16.9 -15.811.08.82.82.82.83	Hardy TEAM Duke Opp. 1977-78 Player Spanar. Gminski Banks Bender Hall Gray Goetsch Suddath Morrison Bell Hardy TEAM Duke Opp. 1978-79 Player Gminski Spanar. Banks Bender Bender Hardy TeAM Duke Opp.	6 MM 6 MM 7 5 30 108 6 MM 7 5 30 108 7 6 MM 7 5 5 30 108 7 7 7 5 5 30 108 7 7 7 5 5 30 108 7 7 7 5 5 30 108 7 7 7 7 5 5 30 108 7 7 7 7 7 7 7 7 7 7 7 7 7 7 7 7 7 7 7	1-3	333 3 449 Pct Pct Pct 152 Pct 254 Pct 255 Pct 256 Pct 257 Pct 257 Pct 258 Pct 2	0-0 0-2 440-579 377-553 RE FT-FTA 220-255 148-176 105-146 51-76 38-46 31-42 6-7 18-21 12-19 18-25 13-17 5-10 0-1	.000 .000 .000 .682 ECORD Pct .863 .841 .719 .826 .738 .857 .632 .720 .779 .791 .685 ECORD Pct .729 .734 .632 .738 .740 .751 .751 .751 .751 .751 .751 .751 .751	1-0.2 168-6.2 1013-37.2; 925-34.3 925-34.3 319-10.0 292-8.6 215-6.3 34-1.0 32-1.5 11-1.6 18-0.7 69-2.2 49-1.6 8-0.6 8-0.6 8-0.6 154-4.5 1295-38. 1129-33.2 22-8; Reb-Avg 275-9.2 90-3.0 255-8.5 42-1.5 124-4.2	4-0	0	1 - 524 429 VAY: 5 TO 10 117 75 134 84 43 33 11 36 27 24 16 7 7 3 - 610 614 VAY: 5 5 8 88 74 5 4 47 26		2-0.3 2062-76.4 1969-72.9 IRAL: 10-2 Pts-Avg 708-20.8 640-20.0 581-17.1 1331-9.7 174-5.1 133-5.1 24-3.4 82-3.3 94-2.9 25-1.2 16-1.2 2911-85.6 2528-74.4 IRAL: 7-4 Pts-Avg 565-18.8 478-15.9 429-14.3 191-6.8 187-6.4 115-3.8
TEAM - Duke 26 26 26 26 26 26 27 27	MP	FG-FGA 163-312 117-31-1642 FG-FGA 158-296 165-366 100-190 87-187 31-192 62-139 47-87 34-81 22-72 2-3 6-26 1-2 2-7 1-1 - 767-1649 805-1784 FG-FGA 163-312 117-252 97-227 112-246 101-212 72-180 55-114	Pct .534 .455 .405 .451 .451	4-4 500-686 346-498 RE FT-FTA 124-147 82-99 85-108 56-74 50-62 23-28 31-40 22-29 17-29 0-0 4-14 2-2 0-0 0-0 4-14 2-2 389-561 RE FT-FTA 81-107 82-105 84-101 22-38 38-60 13-20 28-35	729 .695 .759 .759 .759 .759 .759 .759 .693 .757 .751 .757 .755 .693 .757 .757 .757 .751 .757 .757 .757 .757	140-5.3 1013-39.0 955-36.7 1: 12-14; H Reb-Avg 167-6.4, 96-3.7 221-8.5 197-7.6 63-2.4 57-2.3 79-3.4 51-2.2 34-1.5 1-0.5 14-0.7 2-0.4 1-0.2 4-0.8 145-5.6 1132-43.5 1037-39.8 1: 10-16; H Reb-Avg 323-12.4 141-5.4 56-2.2 90-3.6 131-5.0 33-1.4 18-0.8	419-10 2. 514-17 36 OME: 8-2; PF-D0 A. 74-4 47-1 8. 84-7 . 71-3 3. 94-7 2. 37-0 27-0 1. 59-5 34-1 1-0 36-1 2. 2-0 1-0 0-0 567-29 2. 567-29 2. 567-29 2. 10ME: 7-4; PF-D0 A. 68-1 54-0 1. 57-2 4. 61-2 34-1 2. 32-0 34-1 2.	## ABO AWAY: ##	BS	- 1780-6 - 1772- EUTRAL: 2 St Pts - 4400 - 225 - 230 - 147 - 125 - 90 - 44 - 16 - 4 - 4 - 2 - 16 - 44 - 4 - 2 - 1999- EUTRAL: 1 St Pts - 407 - 316 - 246 - 246 - 246 - 246 - 155	68.4 668.1 2-5 -Avg -16.9 -15.8 -3-11.0 -3-8.8 -3-11.0 -3-8.8 -3-11.0 -3-8.8 -3-11.0 -3-8.8 -3-11.0 -3-8.8 -3-11.0 -3-8.8 -3-10.8 -3-1	Hardy TEAM Duke Opp. 1977-78 Player Spanar. Gminski Banks Dennard Harrell Bender Hall Bender Hall Hardy TEAM Ouke Opp. 1978-79 Player Gminski Spanar. Banks Bender Harrell Hardy	6 11.27 12	1-3	333 3 449 Pet 1 533 3 449 Pet 2 533 3 449 Pet 3 530 547 486 486 621 480 400 400 571 527 648 468 Fet 9 519 Fet 9	0-0 0-2 440-579 377-553 RE FT-FTA 220-255 148-176 105-146 38-46 31-42 6-7 18-21 12-19 18-25 13-17 5-10 0-1 -665-841 434-634 RE FT-FTA 129-177 102-139 79-126 53-61 25-46 17-31 9-16	.000 .000 .000 .682 ECORD Pct .863 .841 .719 .826 .738 .857 .632 .720 .000 .000 .791 .685 .500 .791 .685 .791 .685 .791 .791	1-0.2 168-6.2 1013-37.2; 925-34.3 925-34.3 319-10.0 292-8.6 215-6.3 34-1.0 32-1.5 11-0.6 8-0.6 154-4.5 1295-38. 1129-33.2 275-9.2 90-3.0 255-8.5 42-1.5 12-0.6 8-0.6 154-4.5 1295-38. 1129-33.2	4-0	0	1		2-0.3 2062-76.4 1969-72.9 IRAL: 10-2 Pts-Avg 708-20.8 640-20.0 581-17.1 133-19.7 174-5.1 113-5.1 24-3.4 82-3.3 94-2.9 78-2.5 45-2.0 25-1.2 16-1.2 2911-85.6 2528-74.4 IRAL: 7-4 Pts-Avg 565-18.8 478-15.9 191-6.8 187-6.4 115-3.8 57-2.0
TEAM	MP	FG-FGA 158-296 165-366 100-190 87-187 81-192 62-139 47-87 34-81 22-72 2-3 6-26 1-2 2-7 767-1649 805-1784 FG-FGA 163-312 117-252 97-227 112-246 101-212 72-180 55-111		4-4	-729 -695 -729 -739 -740 -757 -757 -759 -758 -759 -781 -757 -781 -757 -781 -757 -781 -757 -781 -757 -781 -757 -781 -757 -781 -781 -781 -781 -781 -781 -781 -78	140-5.3 1013-39.0 955-36.7 1: 12-14; H Reb-Avg 167-6.4 96-3.7 221-8.5 197-7.6 63-2.4 57-2.3 79-3.4 51-2.2 34-1.5 1-0.5 14-0.7 2-0.4 1-0.2 4-0.8 145-5.6 1132-43.5 1037-39.8 1: 10-16; H Reb-Avg 323-12.4 141-5.4 56-2.2 90-3.6 131-5.0 33-1.4 18-0.8	419-10 2. 514-17 36 OME: 8-2; PF-D0 A. 74-4 47-1 8. 84-7 2. 71-3 37-0 27-0 59-5 34-1 1-0 1-0 567-29 2: 599-28 32 OME: 7-4; PF-D0 A. 68-1 54-0 101-7 1 57-2 461-2 34-1 32-0 8-0	AWAY: 480 AWAY: T0 380 AWAY: T0 381 AWAY: T0 T0 T0 T0 T0 T0 T0 T0 T0 T	BS	- 1780-c - 1772- EUTRAL: 2 St Pts - 440 - 412 - 285 - 230 - 212 - 141 - 125 - 96 - 4 - 16 - 4 - 1 - 22 - 1999- EUTRAL: 1 St Pts - 2030 - 21999- EUTRAL: 1 St Pts - 407 - 316 - 228 - 278 - 218 - 218 - 218 - 240 - 218	68.4 668.1 2-5 -Avg -16.9 -15.8 -5-1.0 -9.8 2-8.2 -7-5.7 -5-5.4 -9.3 -9.3 -9.3 -9.3 -9.3 -9.3 -9.3 -9.3	Hardy TEAM Duke Opp. 1977-78 Player Spanar. Gminski Banks Dennard Harrell Bender Hall Gray Goetsch Suddath Morrison Bell Hardy TEAM Duke Opp. 1978-79 Player Gminski Spanar. Banks Bender Bender Hardy TEAM Duke Opp. Hayer Spanar. Banks Bender Dennard Taylor Harrell	6 1.2 1.	1-3		0-0 0-2 440-579 377-553 RE FT-FTA 220-255 148-176 105-146 51-76 38-46 31-42 6-7 18-21 12-19 18-25 13-17 5-10 0-1 665-841 434-634 RE FT-FTA 129-177 102-139 79-126 53-61 25-46 17-31 9-16 12-18	.000 .000 .000 .682 Pct .863 .841 .719 .671 .826 .738 .857 .632 .720 .720 .791 .685 .500 .000 .000 .000 .000 .000 .000 .0	1-0.2 168-6.2 1013-3-7; P 925-34.3 925-34.3 19-10.0 292-8.6 215-6.3 34-1.0 32-15 11-1.6 18-0.7 69-2.2 49-1.6 32-1.5 129-5-38. 1129-33.2 129-33.2 129-33.2 129-33.2 129-33.2	4-0 5 510-22 5 522-22 HOME: 12: PF-D0 83-3 60-0 99-1 112-7 72-0 49-1 15-1 38-3 45-0 91-0 11-0 15-1 15-1 38-3 45-0 75-0 75-0 75-0 75-0 62-0 47-2 88-6 54-3 39-1 28-0	0 - 374 318 - 0; AW Ast 126 50 120 72 54 82 4 30 21 15 5 - 601 415 - 601 415 - 601 415 112 89 91 54 17 44 11	1 - 429 WAY: 5 24 429 WAY: 5 10 117 75 134 43 33 11 36 27 24 16 61 614 WAY: 5 8 88 74 47 26 21 8		2-0.3 2062-76.4 1969-72.9 IRAL: 10-2 Pts-Avg 708-20.8 640-20.0 581-17.1 331-9.7 174-5.1 113-5.1 24-3.4 82-3.3 94-2.9 78-2.5 45-2.0 25-1.2 16-1.2 2911-85.6 2528-74.4 IRAL: 7-4 Pts-Avg 565-18.8 478-15.9 429-14.3 191-6.8 187-6.4 115-3.8 187-6.4
TEAM	MP	FG-FGA 158-296 100-190 87-187 22-72 2-3 4-81 22-72 2-7 767-1649 805-1784 FG-FGA 163-312 117-252 97-227 112-246 101-212 72-180 55-114 101-16 21-48	.477 .434 Pct .534 .451 .526 .465 .529 .446 .667 .465 .451 Pct .427 .445 .427 .445 .427 .445 .440 .440 .440 .482 .482 .482 .482 .484 .482 .484 .482 .484 .482 .484 .482 .484 .484	4-4 500-686 346-498 RE FT-FTA 124-147 82-99 85-108 56-74 50-62 23-28 31-40 22-29 17-29 0-0 4-14 2-2 0-0 - 496-632 389-561 RE FT-FTA 82-105 84-101 22-38 838-60 13-20 28-35 5-12 6-9		140-5.3 1013-39.0 955-36.7 12-14; H Reb-Avg 167-6.4 96-3.7 221-8.5 197-7.6 63-2.4 57-2.3 79-3.4 51-2.2 34-1.5 1-0.5 14-0.7 2-0.4 1-0.2 4-0.8 145-5.6 1132-43.5 1037-39.8 12-10-16; H Reb-Avg 323-12.4 141-5.4 56-2.2 90-3.6 131-5.0 33-1.4 18-0.8 17-1.7 22-1.1	419-10 2. 514-17 36 OME: 8-2; PF-D0 A: 74-4 47-1 8. 84-7 2. 71-3 3. 94-7 5. 37-0 27-0 27-0 27-0 1-0 0-0 0-0 1-0 0-0 0-0 567-29 2: 599-28 32 OME: 7-4; PF-D0 A: 68-1 54-0 101-7 1 57-2 4 61-2 34-1 32-0 8-0 25-0	## AWAY: ## AWA	BS	- 1780-6 - 1772- EUTRAL: 2 St Pts - 440 412 285 212 144 125 90 66 44 44 44 45 2030 1999- EUTRAL: 1 St Pts - 407 - 3166 278 - 246 218 2	68.4 668.1 2-5 -Avg -16.9 -15.8	Hardy TEAM Duke Opp. 1977-78 Player Spanar. Gminski Banks Bennard Harrell Bender Hall Gray Goetsch Suddath Morrison Bell Hardy TEAM Duke Opp. 1978-79 Player Gminski Spanar. Banks Bender Hardy TeAM Duke Opp.	6 1:	1-3	333 3 .449 Pct Pct S470	0-0 0-2 440-579 377-553 RE FT-FTA 220-255 148-176 105-146 51-76 38-46 31-42 6-7 18-21 12-19 12-19	.000 .000 .000 .682 ECORD Pct .863 .841 .826 .719 .671 .857 .857 .632 .720 .765 .500 .000 .000 .000 .000 .000 .000 .0	1-0.2 168-6.2 1013-37.5 925-34.3 925-34.3 319-10.0 292-8.6 215-6.3 34-1.0 32-1.5 11-1.6 18-0.7 69-2.2 49-1.6 154-4.5 1295-38. 1129-33.2 275-9.2 90-3.0 255-8.5 42-1.5 124-4.2 31-1.0 19-0.7 22-0.8	4-0	0	1		2-0.3 2062-76.4 1969-72.9 IRAL: 10-2 Pts-Avg 708-20.8 640-20.0 581-17.1 331-9.7 174-5.1 13-5.1 24-3.4 82-3.3 94-2.9 78-2.5 45-2.0 25-1.2 2911-85.6 2528-74.4 IRAL: 7-4 Pts-Avg 565-18.8 478-15.9 429-14.3 191-6.8 187-6.4 115-3.8 57-2.0 48-1.7 33-1.3
TEAM - Duke 26 Opp. 26 Shaw 26 Opp. 27 Opp.	MP	FG-FGA 163-112-117-1642 FG-FGA 158-296 165-366 100-190 87-187 81-192 62-139 47-87 34-81 22-72 2-3 6-26 1-2 2-7 1-1 - 767-1649 805-1784 FG-FGA 163-312 117-252 97-227 112-246 101-212 72-180 55-114 10-16 21-48 9-14		4-4 500-686 346-498 RE FT-FTA 124-147 82-99 85-108 56-74 50-62 23-28 31-40 22-29 17-29 0-0 4-14 2-2 0-0 0-0 4-14 2-2 8-389-561 RE FT-FTA 81-107 82-105 84-101 22-38 38-60 13-20 28-35 5-12 6-9 2-3		140-5.3 1013-39.0 955-36.7 12-14; H Reb-Avg 167-6.4 96-3.7 221-8.5 197-7.6 63-2.4 57-2.3 79-3.4 51-2.2 34-1.5 1-0.5 14-0.7 1-0.2 4-0.8 145-5.6 1132-43.5 1037-39.8 115-16; H Reb-Avg 323-12.4 141-5.4 141-5.4 141-5.4 141-5.4 141-5.4 141-5.6 131-5.0 131-5.0 131-5.0 131-5.0 131-5.0 131-5.0 131-6.0 16-6.6	419-10 2. 514-17 36 OME: 8-2; PF-D0 A. 74-4 47-1 8. 84-7 7-1-3 3. 94-7 37-0 27-0 1-5 59-5 34-1 1-0 36-1 2. 1-0 0-0 1-0 1-0 1-0 1-0 1-0 1-0 1-0 1-0	## ABO AWAY: ##	BS	- 1780-6 - 1772- EUTRAL: 2 St Pts - 440 225 230 - 142 16 44 44 44 44 16 44 16 44 22 2030 1999- EUTRAL: 1 St Pts - 407 - 316 218 - 244 - 246 - 246 - 155 - 138 - 246 - 246 - 156 - 138 - 244 - 246 - 266 - 156 - 138 - 244 - 246 - 266 - 278	68.4 668.1 2-5 -Avg -16.9 -16.8 -16.9 -16.8 -16.9 -16.8 -16.9 -16.8 -16.9 -16.	Hardy TEAM Duke Opp. 1977-78 Player Spanar. Gminski Banks Banks Bender Hall Gray Goetsch Suddath Morrison Bell Hardy TEAM Duke Opp. 1978-79 Player Gminski Spanar. Spanar. Gminski Spanar. Suddath TEAM TEAM Duke Opp.	6 MI 1997	1-3	333 3 449 Pct Sample Pct Sample Sample	0-0 0-2 440-579 377-553 RE FT-FTA 220-255 148-176 105-146 38-46 31-42 6-7 18-21 12-19 18-25 13-17 5-10 0-1 - 665-841 434-634 RE FT-FTA 129-117 102-139 79-126 53-61 12-18 17-21 9-16 12-18 17-21 9-11	.000 .000 .000 .682 ECORD Pct .863 .841 .719 .826 .738 .857 .632 .720 .765 .500 .000 .791 .685 ECORD Pct .729 .734 .632 .740 .751 .751 .751 .751 .751 .751 .751 .751	1-0.2 168-6.2 1013-37.2 925-34.3 925-34.3 910.0 292-8.6 215-6.3 34-1.0 32-1.5 11-1.6 18-0.7 69-2.2 49-1.6 32-1.5 12-0.6 8-0.6 154-4.5 1295-38. 1129-33.2 22-8; Reb-Avg 275-9.2 90-30. 255-8.5 42-1.5 124-4.2 31-1.0 19-0.7 22-0.8 5-0.2 35-1.2	4-0	0 - 374 318 318 - 0; AW Ast 126 50 120 120 120 120 120 120 120 120 120 12	1		2-0.3 2062-76.4 1969-72.9 IRAL: 10-2 Pts-Avg 708-20.8 640-20.0 581-17.1 133-19.7 174-5.1 113-5.1 24-3.4 82-3.3 94-2.9 78-2.5 45-2.0 25-1.2 16-1.2 2911-85.6 2528-74.4 IRAL: 7-4 Pts-Avg 565-18.8 478-15.9 429-14.3 191-6.8 187-6.4 115-3.8 57-2.0 48-1.7 33-1.3 31-1.1
TEAM - Duke 26 Opp. 26 Opp. 26 Opp. 26 Opp. 26 Opp. 26 Opp. 25 Opp. 26 Opp. 27 Opp.	MP	FG-FGA 158-296 100-190 87-187 81-192 62-139 47-87 34-81 22-72 2-3 6-26 1-2 2-7 1-1 - 767-1649 805-1784 FG-FGA 163-312 117-252 97-227 112-246 101-212 72-180 101-191 101-16 21-48 9-14 10-16 21-48 9-14 15-44		4-4	-729 -695 -729 -695 -729 -757 -757 -759 -786 -775 -781 -832 -693 -693 -693 -693 -693 -693 -693 -693	140-5.3 1013-39.0 955-36.7 121-14; H Reb-Avg 167-6.4 96-3.7 221-8.5 197-7.6 63-2.4 57-2.3 79-3.4 51-2.2 34-1.5 1-0.5 14-0.7 2-0.4 1-0.2 4-0.8 145-5.6 1132-43.5 1037-39.8 141-5.4 56-2.2 90-3.6 131-5.0 33-1.4 18-0.8 17-1.7 22-1.1 6-0.6 48-2.2	419-10 2. 514-17 36 OME: 8-2; PF-D0 A. 74-4 47-1 8. 84-7 2. 71-3 37-0 27-0 59-5 34-1 1-0 1-0 1-0 567-29 2. 599-28 32 OME: 7-4; PF-D0 A. 68-1 54-0 101-7 1 57-2 4-1 61-2 34-1 34-0 35-0 4-0 39-0		BS	- 1780-6 - 1772- EUTRAL: 2 St Pts - 440 - 412 - 285 - 230 - 212 - 141 - 125 - 96 - 4 - 16 - 4 - 1 - 22 - 2030 - 21999- EUTRAL: 1 St Pts - 407 - 316 - 22 - 218 - 407 - 316 - 218 - 218 - 240 - 157 - 318 - 246 - 240 - 157 - 318	68.4 668.1 2-5 -Avg -16.9 -15.8 -5-1.0 -9.8 2-8.2 -7-5.7 -5-5.4 -9.3 -9.3 -9.3 -9.3 -9.3 -9.3 -9.3 -9.3	Hardy TEAM Duke Opp. 1977-78 Player Spanar. Gminski Banks Banks Bender Hall Bender Bender Bender Dennard TEAM Duke Opp.	6 II Carroll of the control of th	1-3	333 3 449 Pet 1 530 540 540 646 621 1 527 646 468 Pet 2 544 551 6 468 Pet 3 550 6 468 Pet 4 551 6 468 Pet 5 551 6 468 Pet 5 551 6 468 Pet 6 551 6 468 Pet 7 551 6 468 Pet 8 551 6 468 Pet 8 551 6 468 Pet 9 551 6 468 P	0-0 0-2 440-579 377-553 RE FT-FTA 220-255 148-176 151-146 31-42 6-7 18-21 12-19 18-25 13-17 5-10 0-1 -665-841 434-634 RE FT-FTA 129-177 102-139 79-126 53-61 25-46 17-31 9-16 12-18 17-21 8-12	.000 .000 .000 .682 Pct .863 .841 .719 .671 .826 .738 .857 .632 .720 .720 .771 .685 .500 .000 .000 .000 .000 .000 .000 .0	1-0.2 168-6.2 1013-3-7; P 925-34.3 925-34.3 19-10.0 292-8.6 215-6.3 34-1.0 32-15 11-1.6 18-0.7 69-2.2 49-1.6 8-0.6 154-4.5 129-5-38. 1129-33.2 255-8.5 42-1.5 124-4.2 31-1.0 19-0.7 22-0.8 5-0.2 35-1.2 19-0.8	4-0	0 - 374 318 - 0; AW Ast 126 50 120 120 120 120 120 120 120 120 120 12	1		2-0.3 2062-76.4 1969-72.9 IRAL: 10-2 Pts-Avg 708-20.8 640-20.0 581-17.1 331-9.7 174-5.1 131-5.1 24-3.4 82-3.3 94-2.9 78-2.5 45-2.0 25-1.2 16-1.2 2911-85.6 2528-74.4 IRAL: 7-4 Pts-Avg 565-18.8 478-15.9 429-14.3 191-6.8 187-6.4 115-3.8 57-2.0 48-1.7 33-1.3 31-1.1 18-0.7
TEAM - Duke 26 26 26 26 26 26 26 2	MP	FG-FGA 158-296 105-366 100-190 87-187 81-192 62-139 47-87 34-81 22-72 2-7 767-1649 805-1784 FG-FGA 163-312 117-252 97-227 112-246 101-212 72-180 55-114 10-16 21-48 9-14 15-44	.477 .434 Pct .534 .451 .526 .446 .529 .446 .529 .286 .1000 .286 .451 Pct .522 .464 .427 .455 .427 .456 .438 .438 .643 .438 .643 .438 .643 .438 .643 .522	4-4 500-686 346-498 RE FT-FTA 124-147 82-99 85-108 56-74 50-62 23-28 31-40 22-29 17-29 0-0 414 2-2 0-0 - 496-632 389-561 RE FT-FTA 81-107 82-105 84-101 22-38 84-101 22-38 85-105 84-101 22-38 85-105		140-5.3 1013-39.0 955-36.7 121-14; H Reb-Avg 167-6.4 96-3.7 221-8.5 197-7.6 63-2.4 57-2.3 79-3.4 51-2.2 34-1.5 1-0.5 14-0.7 2-0.4 1-0.2 4-0.8 145-5.6 1132-43.5 1037-39.8 12-10-16; H Reb-Avg 323-12.4 141-5.4 56-2.2 90-3.6 131-5.0 33-1.4 18-0.8 17-1.7 22-1.1 6-0.6 48-2.2 14-0.6	419-10 2. 514-17 36 OME: 8-2; PF-D0 A: 74-4 47-1 8 447-1 8 47-1 8 47-1 8 537-0 27-0 27-0 27-0 1-0 0-0 0-0 567-29 2: 599-28 32 OME: 7-4; PF-D0 A: 68-1 101-7 1 57-2 40-1 32-0 101-7 1 57-2 40-1 32-0 40-0 39-0 14-0	## ABO ##	BS	- 1780-6 - 1772- EUTRAL: 2 St Pts - 440 412 285 212 144 125 90 66 44 44 44 22 2030 1999- EUTRAL: 1 St Pts - 206 316 278 216 316 278 246 246 155 346 246 246 33 226 33 26 278 278 336 246 346	68.4 668.1 2-5 -Avg -16.9 -15.8 -10.0 -15.8 -10.0 -15.8 -10.0 -15.8 -10.0 -15.8 -10.0 -15.8 -10.0 -15.8 -10.0 -15.8 -10.0 -15.8 -10.0 -15.8 -10.0 -15.8 -15.	Hardy TEAM Duke Opp. 1977-78 Player Spanar. Gminski Banks Bender Hall Gray Goetsch Suddath Morrison Bell TEAM Duke Opp. 1978-79 Player Gminski Spanar. Banks Bender Hardy TEAM Duke Opp.	6 1.2 1.	1-3	333 3 449 Pct Sample Pct Sample Sample	0-0 0-2 440-579 377-553 RE FT-FTA 220-255 148-176 105-146 51-76 38-46 31-42 6-7 18-21 12-19 1-2 665-841 434-634 RE FT-FTA 129-17 102-139 79-126 53-61 17-31 9-16 12-18 17-21 9-11 8-12 2-4	.000 .000 .000 .682 Pct .863 .841 .826 .719 .857 .857 .857 .765 .500 .000 .791 .685 ECORD Pct .729 .734 .627 .738 .857 .740 .791 .685	1-0.2 168-6.2 1013-37: 925-34: 925-34: 925-34: 319-10.0 292-86 215-6.3 34-1.0 32-15 11-1.6 18-0.7 69-2.2 49-1.6 32-1.5 1295-38. 1129-33.2 129-33.2 129-33.2 129-33.2 129-33.2 121-5 120-6 150-6 150-7 120-7	4-0	0	1		2-0.3 2062-76.4 1969-72.9 IRAL: 10-2 Pts-Avg 708-20.8 640-20.0 581-17.1 133-19.7 174-5.1 113-5.1 24-3.4 82-3.3 94-2.9 78-2.5 45-2.0 25-1.2 16-1.2 2911-85.6 2528-74.4 IRAL: 7-4 Pts-Avg 565-18.8 478-15.9 429-14.3 191-6.8 187-6.4 115-3.8 57-2.0 48-1.7 33-1.3 31-1.1
TEAM - Duke 26 26 26 26 26 26 26 2	MP	FG-FGA 153-112-246 101-212 77-289 9-14 15-44 12-23 7-19		4-4 500-686 346-498 RE FT-FTA 124-147 82-99 85-108 56-74 50-62 23-28 31-40 22-29 17-29 0-0 4-14 2-2 0-0 - 496-632 389-561 RE FT-FTA 81-107 82-105 84-101 22-38 38-60 13-20 28-35 5-12 26-6-9 2-3 2-6 6-9 2-3 2-6 0-0 0-0		140-5.3 1013-39.0 955-36.7 121-14; H Reb-Avg 167-6.4 96-3.7 221-8.5 197-7.6 63-2.4 57-2.3 79-3.4 57-2.3 34-1.5 1-0.5 14-0.7 2-0.4 1-0.2 4-0.8 145-5.6 1132-43.5 1037-39.8 1: 10-16; H Reb-Avg 323-12.4 141-5.4 141-5.4 18-0.8 17-17 22-1.1 6-0.6 48-2.2 14-0.6 12-0.9	419-10 2. 514-17 36 OME: 8-2; PF-D0 A: 74-4 47-1 6. 84-7 2. 71-3 3 94-7 37-0 27-0 1-0 36-1 2 2-0 1-0 0- 567-29 2: 599-28 32 OME: 7-4; PF-D0 A: 68-1 54-0 101-7 1 57-2 4 61-2 8-0 39-0 4-0 39-0 4-0 39-0 14-0 7-0	## ABO ##	BS	- 1780-6 - 1772- EUTRAL: 2 St Pts - 440 230 125 146 44 125 99 166 44 45 166 44 45 2030 1999- EUTRAL: 1 St Pts - 407 216 216 216 216 216 216 217 216	68.4 668.1 2-5 -Avg -16.9 -16.8 -16.9 -16.8 -16.9 -16.8 -16.9 -16.8 -16.9 -16.8 -16.9 -16.8 -16.9 -16.9 -16.8 -16.9 -16.	Hardy TEAM Duke Opp. 1977-78 Player Spanar. Gminski Banks Bender Hall Gray Goetsch Morrison Bell Hardy TEAM Duke Opp. 1978-79 Player Gminski Banks Bender Hall Gray Goetsch Morrison Bell Hardy TEAM Duke Opp.	6 MI 1997	1-3	333 3 449 Pct Pct 595 486 498 595 595 544 533 590 595 544 533 590 595 544 533 500 544 544 533 500 544 544 533 550 544 533 550 544 5	0-0 0-2 440-579 377-553 RE FT-FTA 220-255 148-176 105-146 51-76 38-46 31-42 6-7 18-21 12-19 18-25 13-17 5-10 0-1 665-841 434-634 RE FT-FTA 129-117 102-139 79-126 53-61 25-46 17-31 9-16 12-18 17-21 9-11 8-12 2-4	.000 .000 .000 .682 ECORD Pct .863 .841 .719 .826 .738 .857 .632 .720 .720 .791 .685 ECORD Pct .729 .739 .632 .740 .750 .750 .779 .791 .632 .791 .632 .791 .632 .791 .791 .791 .791 .791 .791 .791 .791	1-0.2 168-6.2 1013-37.5 925-34.5 925-34.5 925-34.3 319-10.0 292-8.6 215-6.3 34-1.0 32-1.5 11-1.6 18-0.7 69-2.2 49-1.6 154-4.5 1295-38. 1129-33.2 12-0.6 8-0.6 8-0.6 154-4.5 1295-38. 1129-33.2 12-0.6 154-4.5 1295-38. 1129-33.2 15-0.6 3-0.3 31-1.0 19-0.7 22-0.8 5-0.2 35-1.2 15-0.6 3-0.3 87-2.9	4-0	0	1		2-0.3 2062-76.4 1969-72.9 IRAL: 10-2 Pts-Avg 708-20.8 640-20.0 581-17.1 1331-9.7 174-5.1 133-9.7 174-5.1 13-5.1 124-3.4 82-3.3 94-2.9 78-2.5 45-2.0 25-1.2 16-1.2 16-1.2 2911-85.6 2528-74.4 IRAL: 7-4 Pts-Avg 565-18.8 478-15.9 429-14.3 191-6.8 187-6.4 115-3.8 57-2.0 48-1.7 33-1.3 31-1.1 18-0.7
TEAM	MP	FG-FGA 153-12-112-246 101-16 21-12-12-12-12-12-12-12-12-12-12-12-12-1		4-4 500-686 346-498 RE FT-FTA 124-147 82-99 85-108 56-74 50-62 23-28 31-40 22-29 17-29 0-0 4-14 2-2 0-0 0-0 - 4-16 2-38 38-60 13-20 28-35 5-12 6-9 2-3 2-6 3-10 0-0 2-2	729 .695 .759 .759 .759 .693 .759 .693 .800 .800 .785 .693 .800 .800 .831 .755 .693 .806 .831 .755 .693 .806 .832 .785 .693 .800 .800 .800 .800 .800 .800 .800 .80	140-5.3 1013-39.0 955-36.7 12-14; H Reb-Avg 167-6.4 96-3.7 221-8.5 197-7.6 63-2.4 57-2.3 79-3.4 51-2.2 4-0.8 145-5.6 1132-43.5 1037-39.8 12-10-16; H Reb-Avg 323-12.4 141-5.4 56-2.2 90-3.6 131-5.0 33-1.4 18-0.8 17-1.7 22-11 6-0.6 48-2.2 14-0.6 12-0.9 1-0.2	419-10 2. 514-17 36 OME: 8-2; PF-D0 A. 47-1 8. 84-7 71-3 3. 94-7 5. 37-0 5. 94-7 5. 34-1 1-0 36-1 7. 1-0 0-0 - 567-29 2. 567-29 2. 567-29 2. 10ME: 7-4; PF-D0 A. 8-1 1. 57-2 4. 61-2 3. 32-0 8-0 25-0 4-0 39-0 14-0 7-0 1-0 1-0 1-0	## AWAY: ## AWA	BS	- 1780-6 - 1772- EUTRAL: 2 St Pts - 4400 - 212 230 - 1441 - 125 90 - 44 - 44 - 4 - 2 - 166 - 4 - 4 - 2 - 1999 - 8 - 20300 - 1999 - 316 - 244 - 47 - 316 - 218 - 246 - 245 - 155 - 138 - 246 - 245 - 155 - 138 - 25 - 48 - 48 - 48 - 48 - 48 - 48 - 48 - 48	68.4 668.1 2-5 -Avg -16.9 -16.8 -16.9 -16.8 -16.9 -16.8 -16.9 -16.8 -16.9 -16.8 -16.9 -16.8 -16.9 -16.8 -16.9 -16.8 -16.9 -16.9 -16.8 -16.9 -16.9 -16.8 -16.9 -16.	Hardy TEAM Duke Opp. 1977-78 Player Spanar. Gminski Banks Banks Gray Goetsch Suddath Morrison Bell Hardy TEAM Opp. 1978-79 Player Gminski Spanar. Spanar. Gminski Bender Hall Bender Hall Bender Hall Bender Harrell Buddath Gray Goetsch Morrison Hardy TEAM Duke Dennard Taylor Harrell Suddath Gray Goetsch Morrison Hardy TEAM	6 1:	1-3	333 3 449 Pet 1 523 3 449 Pet 2 530 547 528 486 488 464 621 521 66 468 Pet 3 551 486 480 551 527 646 651 527 66 468 Fet 486 533 500 615 533 500 615 633 500 615 600 615 600 615 600 615 600 615 615	0-0 0-2 440-579 377-553 RE FT-FTA 220-255 148-176 105-146 31-42 6-7 18-21 12-19 18-25 13-17 5-10 0-1	.000 .000 .000 .682 ECORD Pct .863 .841 .719 .826 .738 .857 .632 .720 .000 .000 .791 .685 .500 .791 .685 .500 .791 .627 .794 .627 .869 .863 .863 .857 .795 .795 .795 .795 .795 .795 .795 .7	1-0.2 168-6.2 1013-37.2 925-34.3 925-34.3 319-10.0 292-8.6 215-6.3 34-1.0 32-1.5 11-0.6 18-0.7 69-2.2 49-1.6 18-0.7 69-2.2 15-0.6 8-0.6 154-4.5 1295-38. 1129-33.2 12-0.6 8-0.6 154-4.5 1295-38. 1129-33.2 15-0.6 3-0.3 8-0.9 10-0.7 22-0.8 5-0.2 35-1.2 15-0.6 3-0.3 87-2.9 1003-33.3	4-0 - 5 510-22 5 522-22 6 OME: 12: PF-D0 83-3 60-0 99-1 112-7 72-0 49-1 15-1 15-1 15-1 15-1 15-1 15-1 23-0 9-0 11-0 - 1 651-18 733-26 HOME: 1C PF-D0 57-0 75-0 62-0 47-2 88-6 54-3 39-1 28-0 20-0 21-0 6-0 - 4 519-12	0 - 374 318 - 0; AW Ast 126 50 120 120 120 120 120 120 120 120 120 12	1		2-0.3 2062-76.4 1969-72.9 IRAL: 10-2 Pts-Avg 708-20.8 640-20.0 581-17.1 133-1-1 13-5.1 24-3.4 82-3.3 94-2.9 78-2.5 45-2.0 25-1.2 16-1.2 2911-85.6 2528-74.4 IRAL: 7-4 Pts-Avg 565-18.8 478-15.9 429-14.3 191-6.8 187-6.4 115-3.8 57-2.0 48-1.7 33-1.3 31-1.1 18-0.7 4-0.4
TEAM - Duke 26 26 26 26 26 26 26 2	MP	FG-FGA 158-296 165-366 100-190 87-187 81-192 62-139 47-87 34-81 22-72 2-3 767-1649 805-1784 FG-FGA 163-312 117-252 97-227 112-246 101-212 72-180 55-114 10-16 21-48 9-14 15-44 12-23 7-19 2-2 1-15		4-4	-729 -695 -729 -695 -729 -757 -757 -758 -759 -781 -832 -757 -781 -833 -650 -667 -667 -667 -667 -667 -667 -667 -66	140-5.3 1013-39.0 955-36.7 121-14; H Reb-Avg 167-6.4 96-3.7 221-8.5 197-7.6 63-2.4 57-2.3 79-3.4 51-2.2 34-1.5 1-0.5 14-0.7 2-0.4 1-0.2 4-0.8 145-5.6 1132-43.5 1037-39.8 145-5.6 1132-43.5 1037-39.8 141-5.4 56-2.2 90-3.6 131-5.0 33-1.4 18-0.8 17-1.7 22-1.1 6-0.6 48-2.2 14-0.6 12-0.9 1-0.5	419-10 2. 514-17 36 OME: 8-2; PF-D0 A: 74-4 47-1 8 447-1 7 38-47 2 37-0 27-0 27-0 59-5 34-1 1-0 1-0	## AWAY: ## AWA	BS	- 1780-6 - 1772- EUTRAL: 2 St Pts - 440 412 285 230 - 212 144 125 96 44 44 44 44 22 1999- EUTRAL: 1 St Pts - 316 278 216 216 217 316 218 246 25 246 25 26 3.3 25 407 26 3.3 26 27 26 3.3 26 3.3 27 407-	68.4 668.1 2-5 -Avg -16.9 -15.8 -10.0 -15.8 -10.0 -15.8 -10.0 -15.8 -10.0 -15.8 -10.0 -15.8 -10.0 -15.8 -10.0 -15.8 -10.0 -15.8 -10.0 -15.8 -10.0 -15.8 -15.8 -10.0 -15.8 -15.	Hardy TEAM Duke Opp. 1977-78 Player Gminski Banks Dennard Harrell Bender Hall Bender Hall Hardy TEAM Ouke Opp. 1978-79 Player Gminski Spanar. Banks Bender Harrell Bender Hardy TEAM Duke Opp.	6 MI 1997	1-3	333 3 449 Pet 1 523 3 449 Pet 2 530 547 528 486 488 464 621 521 66 468 Pet 3 551 486 480 551 527 646 651 527 66 468 Fet 486 533 500 615 533 500 615 633 500 615 600 615 600 615 600 615 600 615 615	0-0 0-2 440-579 377-553 RE FT-FTA 220-255 148-176 105-146 31-42 6-7 18-21 12-19 18-25 13-17 5-10 0-1	.000 .000 .000 .682 ECORD Pct .863 .841 .719 .826 .738 .857 .632 .720 .000 .000 .791 .685 .500 .791 .685 .500 .791 .627 .794 .627 .869 .863 .863 .857 .795 .795 .795 .795 .795 .795 .795 .7	1-0.2 168-6.2 1013-37.5 925-34.5 925-34.5 925-34.3 319-10.0 292-8.6 215-6.3 34-1.0 32-1.5 11-1.6 18-0.7 69-2.2 49-1.6 154-4.5 1295-38. 1129-33.2 12-0.6 8-0.6 8-0.6 154-4.5 1295-38. 1129-33.2 12-0.6 154-4.5 1295-38. 1129-33.2 15-0.6 3-0.3 31-1.0 19-0.7 22-0.8 5-0.2 35-1.2 15-0.6 3-0.3 87-2.9	4-0 - 5 510-22 5 522-22 6 OME: 12: PF-D0 83-3 60-0 99-1 112-7 72-0 49-1 15-1 15-1 15-1 15-1 15-1 15-1 23-0 9-0 11-0 - 1 651-18 733-26 HOME: 1C PF-D0 57-0 75-0 62-0 47-2 88-6 54-3 39-1 28-0 20-0 21-0 6-0 - 4 519-12	0 - 374 318 - 0; AW Ast 126 50 120 120 120 120 120 120 120 120 120 12	1		2-0.3 2062-76.4 1969-72.9 IRAL: 10-2 Pts-Avg 708-20.8 640-20.0 581-17.1 1331-9.7 174-5.1 133-9.7 174-5.1 13-5.1 124-3.4 82-3.3 94-2.9 78-2.5 45-2.0 25-1.2 16-1.2 16-1.2 2911-85.6 2528-74.4 IRAL: 7-4 Pts-Avg 565-18.8 478-15.9 429-14.3 191-6.8 187-6.4 115-3.8 57-2.0 48-1.7 33-1.3 31-1.1 18-0.7
TEAM - Duke 26 Opp. 26 Shaw 26 Shaw 26 Shaw 26 Shaw 26 Chilling Cook 2 Chilling Cook Chilling Cook Chilling Cook Chilling Cook Cook	MP	FG-FGA 103-1178-1649 FG-FGA 158-296 165-366 100-190 87-187 81-192 62-139 47-87 34-81 22-72 2-3 6-26 1-2 2-7 1-1 - 767-1649 805-1784 FG-FGA 163-312 117-252 97-227 112-246 101-212 72-180 55-114 10-16 21-48 9-14 15-44 12-23 7-19 2-2 1-5 -		4-4 500-686 346-498 RE FT-FTA 124-147 82-99 85-108 56-74 50-62 23-28 31-40 22-29 17-29 0-0 4-14 2-2 0-0 - 496-632 389-561 RE FT-FTA 82-105 84-101 22-38 38-60 13-20 28-35 5-12 2-6-9 2-3 2-6 3-10 0-0 2-2 1-5		140-5.3 1013-39.0 955-36.7 121-14; H Reb-Avg 167-6.4 96-3.7 221-8.5 197-7.6 63-2.4 57-2.3 79-3.4 51-2.2 34-1.5 1-0.5 14-0.7 2-0.4 1-0.2 4-0.8 145-5.6 1132-43.5 1037-39.8 1: 10-16; H Reb-Avg 323-12.4 141-5.4 56-2.2 90-3.6 131-5.0 33-1.4 18-0.8 17-17 22-1.1 6-0.6 48-2.2 14-0.6 12-0.9 1-0.2 7-0.5 102-3.9	419-10 2. 514-17 36 OME: 8-2; PF-D0 A: 74-4 47-1 8. 84-7 2. 71-3 3. 94-7 3. 37-0 27-0 1. 59-5 34-1 1-0 0-0 1-0 1. 567-29 2: 599-28 32 OME: 7-4; PF-D0 A: 68-1 1. 57-2 4. 61-2 32-0 8-0 39-0 10-10 1-0 11-0 1-0 11-0 1-0 11-0 1-0 11-0 1-0 11-0 1-0 11-0 1-0 11-0 1-0 11-0 1-0 11-0 1-0 11-0 1-0 11-0 1-0 11-0 1-0 11-0 1-0 11-0 1-0 11-0 1-0 11-0 1-0	## ABO ##	BS	- 1780-6 - 1772- EUTRAL: 2 St Pts - 440 412 285 212 141 125 99 166 44 4 42 2030 1999- EUTRAL: 1 St Pts - 40 2030 1999- EUTRAL: 1 St Pts - 44 2 - 31 316 278 246 157 138 225 44 157 138 225 44 157 138 225 44 157 138 225 44 157 138 225 44 157 138 225 44 157 138 225 44 205 31 205 44 205 31 205 44 205 31 205 31 205 31 205 31 205 31	68.4 668.1 2-5 -Avg 1-16.9 1-15.8	Hardy TEAM Duke Opp. 1977-78 Player Spanar. Gminski Banks Banks Gray Goetsch Suddath Morrison Bell Hardy TEAM Opp. 1978-79 Player Gminski Spanar. Spanar. Gminski Bender Hall Bender Hall Bender Hall Bender Harrell Buddath Gray Goetsch Morrison Hardy TEAM Duke Dennard Taylor Harrell Suddath Gray Goetsch Morrison Hardy TEAM	6 1:	1-3	333 3 449 Pet 1 523 3 449 Pet 2 530 547 528 486 488 464 621 521 66 468 Pet 3 551 486 480 551 527 646 651 527 66 468 Fet 486 533 500 615 533 500 615 633 500 615 600 615 600 615 600 615 600 615 615	0-0 0-2 440-579 377-553 RE FT-FTA 220-255 148-176 105-146 31-42 6-7 18-21 12-19 18-25 13-17 5-10 0-1	.000 .000 .000 .682 ECORD Pct .863 .841 .719 .826 .738 .857 .632 .720 .000 .000 .791 .685 .500 .791 .685 .500 .791 .627 .794 .627 .869 .863 .863 .857 .795 .795 .795 .795 .795 .795 .795 .7	1-0.2 168-6.2 1013-37.2 925-34.3 925-34.3 319-10.0 292-8.6 215-6.3 34-1.0 32-1.5 11-0.6 18-0.7 69-2.2 49-1.6 18-0.7 69-2.2 15-0.6 8-0.6 154-4.5 1295-38. 1129-33.2 12-0.6 8-0.6 154-4.5 1295-38. 1129-33.2 15-0.6 3-0.3 8-0.9 10-0.7 22-0.8 5-0.2 35-1.2 15-0.6 3-0.3 87-2.9 1003-33.3	4-0 - 5 510-22 5 522-22 6 OME: 12: PF-D0 83-3 60-0 99-1 112-7 72-0 49-1 15-1 15-1 15-1 15-1 15-1 15-1 23-0 9-0 11-0 - 1 651-18 733-26 HOME: 1C PF-D0 57-0 75-0 62-0 47-2 88-6 54-3 39-1 28-0 20-0 21-0 6-0 - 4 519-12	0 - 374 318 - 0; AW Ast 126 50 120 120 120 120 120 120 120 120 120 12	1		2-0.3 2062-76.4 1969-72.9 IRAL: 10-2 Pts-Avg 708-20.8 640-20.0 581-17.1 133-1-1 13-5.1 24-3.4 82-3.3 94-2.9 78-2.5 45-2.0 25-1.2 16-1.2 2911-85.6 2528-74.4 IRAL: 7-4 Pts-Avg 565-18.8 478-15.9 429-14.3 191-6.8 187-6.4 115-3.8 57-2.0 48-1.7 33-1.3 31-1.1 18-0.7 4-0.4
TEAM - Duke 26 26 26 26 26 26 26 2	MP	FG-FGA 158-296 165-366 100-190 87-187 81-192 62-139 47-87 34-81 22-72 2-3 767-1649 805-1784 FG-FGA 163-312 117-252 97-227 112-246 101-212 72-180 55-114 10-16 21-48 9-14 15-44 12-23 7-19 2-2 1-15		4-4 500-686 346-498 RE FT-FTA 124-147 82-99 85-108 85-108 56-74 50-62 23-28 31-40 22-29 17-29 0-0 4-14 2-2 0-0 0-0		140-5.3 1013-39.0 955-36.7 121-14; H Reb-Avg 167-6.4 96-3.7 221-8.5 197-7.6 63-2.4 57-2.3 79-3.4 51-2.2 34-1.5 1-0.5 14-0.7 2-0.4 1-0.2 4-0.8 145-5.6 1132-43.5 1037-39.8 145-5.6 1132-43.5 1037-39.8 141-5.4 56-2.2 90-3.6 131-5.0 33-1.4 18-0.8 17-1.7 22-1.1 6-0.6 48-2.2 14-0.6 12-0.9 1-0.5	419-10 2. 514-17 36 OME: 8-2; PF-D0 A: 74-4 47-1 8 447-1 7 38-47 2 37-0 27-0 27-0 59-5 34-1 1-0 1-0	## ABO A WAY: ## ABO	BS	- 1780-6 - 1772- EUTRAL: 2 St Pts - 440 412 285 230 - 212 144 125 96 44 44 44 44 22 1999- EUTRAL: 1 St Pts - 316 278 216 216 217 316 218 246 25 246 25 26 3.3 25 407 26 3.3 26 27 26 3.3 26 3.3 27 407-	-68.4 -68.1 2-5 -Avg -16.9 -15.8 -75.7 -5.4 -70.3 -78.1 -76.6 -78.1 -76.6 -78.1 -76.8 -6.3 -76.8 -77.1 -76.8 -77.1 -76.8 -77.1 -76.8 -77.1 -76.8 -77.1 -77.1 -77.1 -77.1	Hardy TEAM Duke Opp. 1977-78 Player Spanar. Gminski Banks Banks Gray Goetsch Suddath Morrison Bell Hardy TEAM Opp. 1978-79 Player Gminski Spanar. Spanar. Gminski Bender Hall Bender Hall Bender Hall Bender Harrell Buddath Gray Goetsch Morrison Hardy TEAM Duke Dennard Taylor Harrell Suddath Gray Goetsch Morrison Hardy TEAM	6 1:	1-3	333 3 449 Pet 1 523 3 449 Pet 2 530 547 528 486 488 464 621 521 66 468 Pet 3 551 486 480 551 527 646 651 527 66 468 Fet 486 533 500 615 533 500 615 633 500 615 600 615 600 615 600 615 600 615 615	0-0 0-2 440-579 377-553 RE FT-FTA 220-255 148-176 105-146 31-42 6-7 18-21 12-19 18-25 13-17 5-10 0-1	.000 .000 .000 .682 ECORD Pct .863 .841 .719 .826 .738 .857 .632 .720 .000 .000 .791 .685 .500 .791 .685 .500 .791 .627 .794 .627 .869 .863 .863 .857 .795 .795 .795 .795 .795 .795 .795 .7	1-0.2 168-6.2 1013-37.2 925-34.3 925-34.3 319-10.0 292-8.6 215-6.3 34-1.0 32-1.5 11-0.6 18-0.7 69-2.2 49-1.6 18-0.7 69-2.2 15-0.6 8-0.6 154-4.5 1295-38. 1129-33.2 12-0.6 8-0.6 154-4.5 1295-38. 1129-33.2 15-0.6 3-0.3 8-0.9 10-0.7 22-0.8 5-0.2 35-1.2 15-0.6 3-0.3 87-2.9 1003-33.3	4-0 - 5 510-22 5 522-22 6 OME: 12: PF-D0 83-3 60-0 99-1 112-7 72-0 49-1 15-1 15-1 15-1 15-1 15-1 15-1 23-0 9-0 11-0 - 1 651-18 733-26 HOME: 1C PF-D0 57-0 75-0 62-0 47-2 88-6 54-3 39-1 28-0 20-0 21-0 6-0 - 4 519-12	0 - 374 318 - 0; AW Ast 126 50 120 120 120 120 120 120 120 120 120 12	1		2-0.3 2062-76.4 1969-72.9 IRAL: 10-2 Pts-Avg 708-20.8 640-20.0 581-17.1 133-1-1 13-5.1 24-3.4 82-3.3 94-2.9 78-2.5 45-2.0 25-1.2 16-1.2 2911-85.6 2528-74.4 IRAL: 7-4 Pts-Avg 565-18.8 478-15.9 429-14.3 191-6.8 187-6.4 115-3.8 57-2.0 48-1.7 33-1.3 31-1.1 18-0.7 4-0.4

1979-80					RF	CORD	: 24-9: H	OME: 10	-2: A	WAY:	4-5:	NEU	TRAL: 10-
Player	G	MP	FG-FGA	Pct	FT-FTA	Pct	Reb-Avg	PF-DQ	Ast	TO	BS	St	Pts-Avq
Gminski	33	1184	262-487	.538	180-214	.841	359-10.9	68-0	35	76	97	-	704-21.3
Banks	33	1160	212-404	.525	146-183	.798	254-7.7	102-4	103	112	-	-	570-17.3
Taylor	33	1104	138-289	.478	73-108	.675	69-2.1	105-6	82	82	-	-	349-10.6
Dennard	24	722	93-169	.550	35-60	.583	126-5.3	84-7	43	48	-	-	221-9.2
Bender	33	1076	86-180	.478	38-55	.690	42-1.3	92-7	159	82	-	-	210-6.4
ngelland	32	363	56-121	.463	15-23	.652	12-0.4	32-0	19	14	-	-	127-4.0
Suddath	30	412	34-79	.430	17-23	.739	48-1.6	40-2	29	28	-		85-2.8
Williams	32	326	26-55	.473	19-29	.655	54-1.7	35-1	2	17	-		71-2.2
mma	26	166	17-30	.567	12-14	.857	4-0.2	27-1	8	21			46-1.8
issaw	25 13	140 50	8-18 3-17	.444	10-22 0-0	.454	26-1.0	22-0 6-0	1	4			26-1.0
Linney Corrigan	9	22	1-1	1.000	2-2	1.000	5-0.4 1-0.1	3-0	3	2			6-0.5 4-0.4
TEAM	7	-	- 171	1.000	- 2-2	1.000	85-2.6	3-0					4-0.4
Duke	33		936-1850	.506	547-733	.746	1085-32.9	616-28	486	496	_	_	2419-73.3
Орр.	33	-	900-1960	.459	453-623	.727	1073-32.5	662-26	441	496	-	-	2253-68.3
1980-81	•	мь	F0 F04	D-4									RAL: 1-5
Player	G 27	MP	FG-FGA	Pct	FT-FTA	Pct .709	Reb-Avg	PF-DQ	Ast	T0	BS 9	St	Pts-Avg
Banks Taylor	30	933	202-350 169-341	.577	95-134 104-169	.615	184-6.8 110-3.7	74-2 83-1	48 63	79 77	8	37 45	499-18.5 442-14.7
Dennard	30	993	138-290	.476	42-78	.538	206-6.9	99-5	63	67	10	47	318-10.6
Emma	30	985	95-221	.430	99-115	.861	62-2.1	78-1	71	50	5	20	289-9.6
ngelland	30	585	83-149	.557	29-34	.853	29-1.0	20-0	30	23	2	15	195-6.5
Tissaw	30	728	42-106	.396	51-86	.593	117-3.9	77-5	21	46	5	12	135-4.5
Villiams	23	252	32-61	.525	9-18	.500	42-1.8	36-0	7	17	5	5	73-3.2
inney	26	248	21-57	.368	31-43	.721	44-1.7	32-0	3	16	3	22	73-2.8
Suddath	24	220	23-37	.622	10-15	.667	29-1.2	29-0	18	21	2	13	56-2.3
AcNeely	16	72	5-17	.294	4-6	.667	11-0.7	9-0	4	12	1	8	14-0.9
Dyke	3	4	1-1	1.000	0-0	.000	0-0.0	1-0	0	0	0	0	2-0.6
Veingart	6	10	1-4	.250	0-0	.000	1-0.2	1-0	1	0	0	0	2-0.3
Whitted	11	17	0-1	.000	0-2	.000	2-0.2	2-0	1	4	0	3	0-0.0
TEAM	-	-	-	-	-	-	62-2.1	-	-	-	-	-	
Ouke Opp.	30	6075 6075	812-1635 822-1656	.497 .496	474-700 362-512	.677 .707	899-30.0 937-31.2	541-14 622-24	330 389	412 482	50	227	2098-69.9
.,,,													
981-82							: 10-17; H						RAL: 1-1
Player	G	MP	FG-FGA	Pct	FT-FTA	Pct	Reb-Avg	PF-DQ	Ast	T0	BS	St	Pts-Avg
*Taylor	27	1037	217-419	.518	115-171	.673	133-4.9	84-3	50	79	1	44	549-20.3
Engell.	27	1008	167-315	.530	77-88	.875	75-2.8	71-2	68	48	2	17	411-15.2
Emma McNeely	26 25	900 567	84-202 47-99	.416 .474	48-58 22-34	.828	71-2.7 81-3.2	79-3 77-6	85 22	42 50	0	16 19	216-8.3 116-4.6
Meagher	26	442	40-103	.388	29-48	.604	102-3.9	52-3	20	33	3	7	109-4.2
Villiams	18	255	27-58	.466	19-28	.679	32-1.7	36-2	7	18	11	2	73-4.
Vendt	23	280	34-76	.447	14-28	.500	56-2.4	38-0	9	14	0	7	82-3.6
Anderson	20	297	22-49	.449	20-24	.833	49-2.5	34-2	1	12	2	5	64-3.2
Tissaw	26	611	24-51	.471	24-51	.471	90-3.5	57-5	16	38	4	6	72-2.8
Bryan	21	146	12-35	.343	11-28	.393	21-1.0	43-3	5	8	0	5	35-1.7
ranke	3	3	1-1	1.000	0-0	.000	1-0.3	0-0	0	0	0	0	2-0.7
ord	4	4	0-2	.000	0-0	.000	0-0.0	0-0	0	0	0	0	0-0.0
ГЕАМ	-	-	-	-	-	-	65-2.4	-	-	-	-	-	-
Duke	27	5550	675-1410	.479	379-558	.679	776-28.7	571-29	283	342	23	126	1729-64.0
)pp.	27	5550	728-1404	.518	434-643	.675	853-31.6	532-13	437	333	_	_	1890-70.0
982-83													
					RE	CORD:	: 11-17: H(ME: 9-	7: AW	AY: Z	:-9: N	IEUTI	RAL: 0-1
	G	MP	FG-FGA	Pct	RE FT-FTA	CORD:	: 11-17; H(Reb-Avg	OME: 9-7 PF-DQ	7; AW Ast	TO	!-9; N BS	IEUTI St	
layer		MP 1002	FG-FGA 207-414	Pct .500			: 11-17; H(Reb-Avg 115-4.1						Pts-Av
Player Dawkins	G		207-414 130-263	.500 .494	FT-FTA 73-107 104-128	Pct	Reb-Avg 115-4.1 181-6.5	PF-DQ 64-0 99-8	Ast	T0	BS 10 21	St	Pts-Avg 506-18. 364-13.0
layer Dawkins Alarie ngelland	G 28	1002	207-414 130-263 105-208	.500 .494 .505	73-107 104-128 41-46	Pct .682	Reb-Avg 115-4.1	PF-DQ 64-0 99-8 51-2	Ast 134	TO 103	10 21 1	St 26	Pts-Ave 506-18. 364-13.0
layer Dawkins Alarie ngelland Hender.	28 28 24 28	1002 785 516 697	207-414 130-263 105-208 100-238	.500 .494 .505 .420	FT-FTA 73-107 104-128 41-46 45-64	.682 .813 .891 .703	Reb-Avg 115-4.1 181-6.5 32-1.3 120-4.3	PF-D0 64-0 99-8 51-2 76-5	Ast 134 30 51 44	T0 103 70 33 72	BS 10 21 1 2	26 16 13 27	Pts-Avi 506-18. 364-13.0 292-12.3 254-9.
layer Dawkins Alarie ngelland Hender. Bilas	G 28 28 24	1002 785 516	207-414 130-263 105-208	.500 .494 .505	73-107 104-128 41-46	.682 .813 .891	Reb-Avg 115-4.1 181-6.5 32-1.3 120-4.3 159-5.7	PF-DQ 64-0 99-8 51-2	Ast 134 30 51	T0 103 70 33	BS 10 21 1 2 3	26 16 13 27 9	Pts-Avi 506-18. 364-13.0 292-12.3 254-9.
Player Dawkins Alarie ngelland Hender. Bilas Emma	28 28 24 28	1002 785 516 697	207-414 130-263 105-208 100-238	.500 .494 .505 .420	FT-FTA 73-107 104-128 41-46 45-64	.682 .813 .891 .703	Reb-Avg 115-4.1 181-6.5 32-1.3 120-4.3	PF-D0 64-0 99-8 51-2 76-5	Ast 134 30 51 44	T0 103 70 33 72 52 46	BS 10 21 1 2	26 16 13 27	Pts-Ave 506-18. 364-13.0 292-12 254-9. 245-8.0
layer Dawkins Alarie ngelland Hender. Bilas Emma leagher	28 28 24 28 28 28 28 28	1002 785 516 697 645 767 391	207-414 130-263 105-208 100-238 88-159 77-172 43-100	.500 .494 .505 .420 .553 .448 .430	73-107 104-128 41-46 45-64 69-103 55-67 51-82	Pct .682 .813 .891 .703 .670 .821	Reb-Avg 115-4.1 181-6.5 32-1.3 120-4.3 159-5.7 59-2.1 96-3.4	PF-DQ 64-0 99-8 51-2 76-5 102-6 75-2 79-6	Ast 134 30 51 44 15 81 20	T0 103 70 33 72 52 46 44	BS 10 21 1 2 3 2 2	\$t 26 16 13 27 9 21	Pts-Avi 506-18. 364-13.0 292-12.3 254-9. 245-8.0 233-8.3 137-4.9
layer Dawkins Alarie ngelland Hender. Bilas Emma leagher ackman	28 28 24 28 28 28 28 28 27	1002 785 516 697 645 767 391 286	207-414 130-263 105-208 100-238 88-159 77-172 43-100 36-91	.500 .494 .505 .420 .553 .448 .430	FT-FTA 73-107 104-128 41-46 45-64 69-103 55-67 51-82 10-10	Pct .682 .813 .891 .703 .670 .821 .622 1.000	Reb-Avg 115-4.1 181-6.5 32-1.3 120-4.3 159-5.7 59-2.1 96-3.4 44-1.6	PF-DQ 64-0 99-8 51-2 76-5 102-6 75-2 79-6 31-0	Ast 134 30 51 44 15 81 20	T0 103 70 33 72 52 46 44 19	BS 10 21 1 2 3 2 2 1	\$t 26 16 13 27 9 21 11 8	Pts-Avi 506-18. 364-13.0 292-12.3 254-9. 245-8.0 233-8.3 137-4.9 87-3.3
layer Dawkins Alarie ngelland Hender. Bilas Emma leagher ackman nderson	28 28 24 28 28 28 28 28 27 27	1002 785 516 697 645 767 391 286 232	207-414 130-263 105-208 100-238 88-159 77-172 43-100 36-91 11-29	.500 .494 .505 .420 .553 .448 .430 .396 .379	FT-FTA 73-107 104-128 41-46 45-64 69-103 55-67 51-82 10-10 25-33	Pct .682 .813 .891 .703 .670 .821 .622 1.000	Reb-Avg 115-4.1 181-6.5 32-1.3 120-4.3 159-5.7 59-2.1 96-3.4 44-1.6 41-1.9	PF-DQ 64-0 99-8 51-2 76-5 102-6 75-2 79-6 31-0 40-2	Ast 134 30 51 44 15 81 20 9	T0 103 70 33 72 52 46 44 19	BS 10 21 1 2 3 2 2 1 2	St 26 16 13 27 9 21 11 8	Pts-Avi 506-18. 364-13.0 292-12 254-9. 245-8.0 233-8 137-4.9 87-3.1 47-2.
layer Dawkins Alarie ngelland Hender. Bilas Emma leagher ackman nderson lcNeely	28 28 24 28 28 28 28 27 27 22 10	1002 785 516 697 645 767 391 286 232 75	207-414 130-263 105-208 100-238 88-159 77-172 43-100 36-91 11-29 5-12	.500 .494 .505 .420 .553 .448 .430 .396 .379	FT-FTA 73-107 104-128 41-46 45-64 69-103 55-67 51-82 10-10 25-33 10-12	Pct .682 .813 .891 .703 .670 .821 .622 1.000 .758	Reb-Avg 115-4.1 181-6.5 32-1.3 120-4.3 159-5.7 59-2.1 96-3.4 44-1.6 41-1.9 9-0.9	PF-DQ 64-0 99-8 51-2 76-5 102-6 75-2 79-6 31-0 40-2 12-0	Ast 134 30 51 44 15 81 20 9	T0 103 70 33 72 52 46 44 19 14	BS 10 21 1 2 3 2 2 1 2 0	St 26 16 13 27 9 21 11 8 2	Pts-Avi 506-18. 364-13.0 292-12.1 254-9. 245-8.0 233-8.1 137-4.9 87-3.1 47-2 20-2.0
Player Dawkins Alarie ngelland Hender. Bilas Emma feagher ackman inderson tcNeely filliams	28 28 24 28 28 28 28 27 22 10 13	1002 785 516 697 645 767 391 286 232 75	207-414 130-263 105-208 100-238 88-159 77-172 43-100 36-91 11-29 5-12 10-14	.500 .494 .505 .420 .553 .448 .430 .396 .379 .417	FT-FTA 73-107 104-128 41-46 45-64 69-103 55-67 51-82 10-10 25-33 10-12 5-8	Pct .682 .813 .891 .703 .670 .821 .622 1.000 .758 .833 .625	Reb-Avg 115-4.1 181-6.5 32-1.3 120-4.3 159-5.7 59-2.1 96-3.4 44-1.6 41-1.9 9-0.9 12-0.9	PF-D0 64-0 99-8 51-2 76-5 102-6 75-2 79-6 31-0 40-2 12-0	Ast 134 30 51 44 15 81 20 9 3 4	T0 103 70 33 72 52 46 44 19 14 6	BS 10 21 1 2 3 2 2 1 2 0 0	St 26 16 13 27 9 21 11 8 2 2	Pts-Avi 506-18. 364-13.0 292-12.2 254-9. 245-8.0 233-8.3 137-4.9 87-3.1 47-2 20-2.0
Player Dawkins Alarie ngelland Hender. Bilas Emma feagher ackman inderson fcNeely filliams fryan	28 28 24 28 28 28 28 27 22 10 13 8	1002 785 516 697 645 767 391 286 232 75 40	207-414 130-263 105-208 100-238 88-159 77-172 43-100 36-91 11-29 5-12 10-14 3-6	.500 .494 .505 .420 .553 .448 .430 .396 .379 .417 .714	FT-FTA 73-107 104-128 41-46 45-64 69-103 55-67 51-82 10-10 25-33 10-12 5-8 4-7	Pct .682 .813 .891 .703 .670 .821 .622 1.000 .758 .833 .625	Reb-Avg 115-4.1 181-6.5 32-1.3 120-4.3 159-5.7 59-2.1 96-3.4 44-1.6 41-1.9 9-0.9 12-0.9 4-0.5	PF-D0 64-0 99-8 51-2 76-5 102-6 75-2 79-6 31-0 40-2 12-0 12-0 7-0	Ast 134 30 51 44 15 81 20 9 3 4	T0 103 70 33 72 52 46 44 19 14 6	BS 10 21 1 2 3 2 2 1 2 0 0 0 0	St 26 16 13 27 9 21 11 8 2 2 1 3	Pts-Avg 506-18. 364-13.0 292-12.2 254-9. 245-8.8 233-8.3 137-4.9 87-3.2 47-2. 20-2.0 25-1.9
Player Dawkins Alarie ngelland Hender. Bilas Emma Heagher ackman Inderson HcNeely Villiams Fryan Vendt	28 28 24 28 28 28 28 27 22 10 13 8 21	1002 785 516 697 645 767 391 286 232 75 40 27	207-414 130-263 105-208 100-238 88-159 77-172 43-100 36-91 11-29 5-12 10-14 3-6 7-26	.500 .494 .505 .420 .553 .448 .430 .396 .379 .417 .714 .500	FT-FTA 73-107 104-128 41-46 45-64 69-103 55-67 51-82 10-10 25-33 10-12 5-8 4-7 7-8	Pct .682 .813 .891 .703 .670 .821 .622 1.000 .758 .833 .625 .571	Reb-Avg 115-4.1 181-6.5 32-1.3 120-4.3 159-5.7 59-2.1 96-3.4 44-1.6 41-1.9 9-0.9 12-0.9 4-0.5 15-0.7	PF-D0 64-0 99-8 51-2 76-5 102-6 75-2 79-6 31-0 40-2 12-0 12-0 7-0 16-0	Ast 134 30 51 44 15 81 20 9 3 4 1 1	T0 103 70 33 72 52 46 44 19 14 6 3 2	BS 10 21 1 2 3 2 2 1 2 0 0 0 0 0	\$t 26 16 13 27 9 21 11 8 2 2 2 1 3	Pts-Avc 506-18. 364-13.0 292-12.2 254-9. 245-8.8 233-8.3 137-4.9 87-3.2 47-2. 20-2.0 25-1.9
Player Dawkins Alarie ngelland Hender. Bilas Emma Heagher ackman Inderson IcNeely Jilliams Irryan Jendt	28 28 24 28 28 28 28 27 22 10 13 8 21 5	1002 785 516 697 645 767 391 286 232 75 40 27 86	207-414 130-263 105-208 100-238 88-159 77-172 43-100 36-91 11-29 5-12 10-14 3-6 7-26 0-3	.500 .494 .505 .420 .553 .448 .430 .396 .379 .417 .714 .500 .269	FT-FTA 73-107 104-128 41-46 45-64 69-103 55-67 51-82 10-10 25-33 10-12 5-8 4-7 7-8 2-2	Pct .682 .813 .891 .703 .670 .821 .622 1.000 .758 .833 .625 .571 .875	Reb-Avg 115-4.1 181-6.5 32-1.3 120-4.3 159-5.7 59-2.1 96-3.4 44-1.6 41-1.9 9-0.9 12-0.9 4-0.5 15-0.7 1-0.2	PF-D0 64-0 99-8 51-2 76-5 102-6 75-2 79-6 31-0 40-2 12-0 12-0 7-0 16-0 1-0	Ast 134 30 51 44 15 81 20 9 3 4 1 1 5	T0 103 70 33 72 52 46 44 19 14 6 3 2 8	BS 10 21 1 2 3 2 2 1 2 0 0 0 0 0 0 0	St 26 16 13 27 9 21 11 8 2 2 1 3 6 0	Pts-Avg 506-18. 364-13.1 292-12.2 254-9. 245-8.8 137-4.9 87-3.2 47-2. 20-2.0 10-1.1 21-1.1
Player Dawkins Alarie ngelland Hender. Bilas Emma fleagher ackman inderson flenely filliams fryan flendt ord issaw	28 28 24 28 28 28 28 27 22 10 13 8 21	1002 785 516 697 645 767 391 286 232 75 40 27	207-414 130-263 105-208 100-238 88-159 77-172 43-100 36-91 11-29 5-12 10-14 3-6 7-26	.500 .494 .505 .420 .553 .448 .430 .396 .379 .417 .714 .500	FT-FTA 73-107 104-128 41-46 45-64 69-103 55-67 51-82 10-10 25-33 10-12 5-8 4-7 7-8	Pct .682 .813 .891 .703 .670 .821 .622 1.000 .758 .833 .625 .571	Reb-Avg 115-4.1 181-6.5 32-1.3 120-4.3 159-5.7 59-2.1 96-3.4 44-1.6 41-1.9 9-0.9 12-0.9 4-0.5 15-0.7 1-0.2 11-0.8	PF-D0 64-0 99-8 51-2 76-5 102-6 75-2 79-6 31-0 40-2 12-0 12-0 7-0 16-0	Ast 134 30 51 44 15 81 20 9 3 4 1 1	T0 103 70 33 72 52 46 44 19 14 6 3 2	BS 10 21 1 2 3 2 2 1 2 0 0 0 0 0	\$t 26 16 13 27 9 21 11 8 2 2 2 1 3	Pts-Avg 506-18. 364-13.1 292-12.2 254-9. 245-8.8 137-4.9 87-3.2 47-2. 20-2.0 10-1.1 21-1.1
Dawkins Alarie ngelland Hender. Bilas Emma leagher ackman inderson lcNeely filliams fryan Jendt jord issaw EAM juke	28 28 28 28 28 28 27 22 10 13 8 21 5 13 - 28	1002 785 516 697 645 767 391 286 232 75 40 27 86 5	207-414 130-263 105-208 100-238 88-159 77-172 43-100 36-91 11-29 5-12 10-14 3-6 7-26 0-3 1-3	.500 .494 .505 .420 .553 .448 .430 .396 .379 .417 .714 .500 .269 .000	FT-FTA 73-107 104-128 41-46 41-46 45-64 69-103 55-67 51-82 10-10 25-33 10-12 5-8 4-7 7-8 2-2 0-1 5-01-678	Pct .682 .813 .891 .703 .670 .821 .622 1.000 .758 .833 .625 .571 .875 1.000 .000739	Reb-Avg 115-4.1 181-6.5 32-1.3 120-4.3 159-5.7 59-2.1 96-3.4 44-1.6 41-1.9 9-0.9 12-0.9 12-0.7 1-0.2 11-0.8 83-3.0 982-35.1	PF-D0 64-0 99-8 51-2 76-5 102-6 75-2 79-6 31-0 40-2 12-0 12-0 12-0 1-0 1-0	Ast 134 30 51 44 15 81 20 9 3 4 1 1 5 0 0 - 398	TO 103 70 33 72 52 46 44 19 14 6 3 2 8 1 4 4 78	BS 10 21 1 2 3 3 2 2 1 2 0 0 0 0 0 3 3 47	St 26 16 13 27 9 21 11 8 2 2 1 3 6 0 2 2 - 147	Pts-Aw 506-18 364-13. 292-12. 254-9. 245-8. 233-8. 137-4. 87-3. 47-2. 20-2. 25-1. 21-1. 2-0. 2-0. 2-0. 2-0. 2-0. 2-0. 2-0. 2-0
layer Dawkins Alarie ngelland Hender. Bilas Emma leagher ackman nderson lcNeely filliams ryan lendt ord issaw EAM uke	28 24 28 28 28 28 27 22 10 13 8 21 5 13 - 28 28	1002 785 516 697 645 767 391 286 232 75 40 27 86 5 46 -	207-414 130-263 105-208 100-238 88-159 77-172 43-100 36-91 11-29 5-12 10-14 3-6 0-3 1-3 	.500 .494 .505 .420 .553 .448 .430 .396 .379 .417 .714 .500 .269 .000 .333	FT-FTA 73-107 104-128 41-46 41-46 45-64 69-103 55-67 51-82 10-10 25-33 10-12 5-8 4-7 7-8 2-2 0-1 501-678 504-706	Pct .682 .813 .891 .703 .670 .821 .622 1.000 .758 .833 .625 .571 .875 1.000 .000739	Reb-Avg 115-4.1 181-6.5 32-1.3 120-4.3 159-5.7 59-2.1 96-3.4 44-1.6 41-1.9 9-0.9 4-0.5 10-0.7 1-0.2 11-0.8 83-3.0 982-35.1 948-33.9	PF-D0 64-0 99-8 51-2 76-5 102-6 75-2 79-6 31-0 40-2 12-0 7-0 16-0 1-0 10-0 - 675-31	Ast 134 30 51 44 15 81 20 9 3 4 1 1 5 0 0 - 398 442	TO 103 70 33 72 52 46 44 19 14 6 3 2 8 8 1 4 4 - 478 449	BS 10 21 1 2 3 3 2 2 2 1 2 0 0 0 0 0 3 3 47 111	St 26 16 13 27 9 21 11 8 8 2 2 1 1 3 6 0 2 2 - 147 157	Pts-Avg 506-18. 364-13. 292-12. 254-9. 245-8.8. 233-8. 137-4. 20-2. 20-2. 25-1. 21-1. 21-1. 21-1. 22-0. 2245-80. 2343-83.
Player Dawkins Alarie ngelland Hender. Bilas Emma leagher ackman inderson IcNeely filliams ryan Jendt jord issaw EAM iuke Jipp. hree-Poir Prays Jack Jack Jack Jack Jack Jack Jack Jack	28 28 24 28 28 28 28 27 22 10 13 8 21 5 13 - 28 28 27 22 10 5 13	1002 785 516 697 645 767 391 286 232 75 40 27 86 5 46 5 5600 eld Goal (5-9, .55	207-414 130-263 105-208 105-208 88-159 77-172 43-100 36-91 11-29 5-12 10-14 3-6 7-26 0-3 1-3 823-1738 877-1701 Is (98-230,66); Bryan (0	.500 .494 .505 .420 .553 .448 .430 .379 .417 .714 .500 .000 .333 .474 .516 .426): E	FT-FTA 73-107 104-128 41-46 41-46 45-64 69-103 55-67 51-82 10-10 25-33 10-12 5-8 4-7 7-8 4-7 7-8 501-678 504-706 ngelland (4	Pct .682 .813 .891 .703 .670 .821 .622 1.000 .758 .833 .625 .571 .875 1.000 .000739 .714 1-74, .554	Reb-Avg 115-4.1 181-6.5 32-1.3 120-4.3 159-5.7 59-2.1 96-3.4 44-1.6 41-1.9 9-0.9 12-0.9 4-0.5 15-0.7 11-0.8 83-3.0 982-35.1 948-33.9 948-33.9	PF-D0 64-0 99-8 51-2 76-5 102-6 75-2 79-6 31-0 40-2 12-0 12-0 7-0 16-0 1-0 10-0 - 675-31 620-30 4-55, .436)	Ast 134 30 51 44 15 81 20 9 3 3 4 1 1 5 0 0 - 398 442; Dawkin St.	TO 103 70 33 72 52 46 44 19 14 6 6 3 2 8 1 4 4 78 449	BS 10 21 1 2 3 3 2 2 2 1 1 2 0 0 0 0 0 0 0 0 0 0 0 0 0 0	St 26 16 13 27 9 21 11 8 2 2 1 3 6 0 2 - 147 157 52); Hei	Pts-Aw 506-18 364-13.1 292-12. 254-9 245-8. 233-8. 137-4. 87-3. 47-2 20-2. 10-1. 21-1. 2-0. 2-2. 2-2. 2-2. 2-2. 3-3. 3-3. 4-7-2 2-7. 2-7. 2-7. 2-7. 2-7. 2-7. 2-7.
Mayer Dawkins Alarie ngelland Hender. Bilas Emma Heagher ackman Inderson to Neely Milliams Fryan Mendt ord issaw EAM Luke Ipp. hree-Poir Ty3; Hender Dack Mendt Ord Stack Mender Ord Mend Mendt Ord Mend	28 28 24 28 28 28 27 22 10 13 8 21 5 13 - 28 28 27 22 10 5 5	1002 785 516 697 645 767 391 286 232 75 40 27 86 5 46 5 5600 eld Goal (5-9, .55	207-414 130-263 105-208 105-208 88-159 77-172 43-100 36-91 11-29 5-12 10-14 3-6 7-26 0-3 1-3 - 823-1738 877-1701 Is (98-230,	.500 .494 .505 .420 .553 .448 .430 .379 .417 .714 .500 .000 .333 .474 .516 .426): E	F1-FTA 73-107 104-128 41-46 41-46 45-64 49-103 55-67 51-82 10-10 25-33 10-12 5-8 4-7 7-8 4-7 7-8 504-706 ngelland (4'; Alarie (0-2)	Pct	Reb-Avg 115-4.1 181-6.5 32-1.3 120-4.3 159-5.7 59-2.1 96-3.4 44-1.6 41-1.9 9-0.9 12-0.9 4-0.5 15-0.7 1-0.2 11-0.8 83-3.0 982-35.1 948-33.9 4); Emma (2 Wendt (0-2,	PF-D0 64-0 99-8 51-2 76-5 102-6 75-2 79-6 31-0 40-2 12-0 7-0 10-0 10-0 - 675-31 620-30 4-55, .436)	Ast 134 30 51 44 15 81 20 9 3 4 1 1 5 0 0 - 398 442 ; Dawks (22	103 70 33 72 52 46 44 19 14 6 3 2 8 1 4 - 478 449 19: Alar	BS 10 21 1 2 3 3 2 2 2 1 2 0 0 0 0 0 3 3 - 47 111 1-54, .3 ie (9);	St 26 16 13 27 9 21 11 8 2 2 2 1 3 6 0 0 2 2 - 147 157 52); He Dawkir	Pts-Avi 506-18. 364-13.1 292-12. 254-9. 245-8.1 37-4. 87-3. 47-2. 20-2.(25-1. 10-1. 2-0. 2245-80.0 2343-83. nderson (9 is (8); Meag
Dawkins Alarie ngelland Hender. Bilas Emma leagher ackman inderson icNeely filliams iryan Jendt jord issaw EAM juke jpp. hree-Poir 273); Jack 2); Hendel	28 28 28 28 28 28 28 27 22 10 13 8 21 5 13 - 28 28 27 22 10 13	1002 785 516 697 767 391 286 232 40 27 86 5 5600 5600 (5-9, 55	207-414 130-263 105-208 105-208 100-238 88-159 77-172 43-100 36-91 11-29 5-12 10-14 3-6 7-26 0-3 1-3 823-1738 877-1701 Is (98-230, 56); Bryan (0'c; (1); Williams	.500 .494 .505 .420 .553 .448 .430 .396 .379 .417 .714 .500 .000 .333 .474 .476 .456: E	F1-F1A 73-107 104-128 41-46 45-64 69-103 55-67 51-82 10-10 25-33 10-12 5-8 4-7 7-8 2-2 0-1 - 501-678 504-706 ngelland (4; Alarie (0-2)	Pct .682 .813 .891 .703 .670 .821 .602 .1.000 .833 .625 .571 .800 .000739 .714 .74 .554 .554 .600); V	Reb-Avg 115-4.1 181-6.5 32-1.3 120-4.3 159-5.7 59-2.1 96-3.4 44-1.6 41-1.9 9-0.9 12-0.9 12-0.9 12-0.9 11-0.8 83-3.0 982-35.1 948-33.9 948-33.9 948-33.9 42-10; F	PF-D0 64-0 99-8 51-2 76-5 102-6 75-2 79-6 31-0 40-2 12-0 7-0 10-0 10-0 - 675-31 620-30 4-55, 436) 000). Dun	Ast 134 30 51 44 15 81 20 9 3 4 1 1 5 5 0 0 - 398 442 ; Dawkks (22	TO 103 70 33 72 52 46 49 14 6 3 2 8 1 4 - 478 449 stins (19): Alar	BS 10 21 1 2 3 3 2 2 2 1 1 2 2 0 0 0 0 0 0 3 3 - 47 111 1-54, .3 ie (9);	St 26 16 13 27 9 21 11 8 2 2 2 1 3 6 0 0 2 2 - 147 157 52); He Dawkir	Pts-Ave 506-18. 364-13. 1292-12. 254-9. 245-8. 233-8. 137-4. 87-3. 47-2. 20-2. 121-1. 2-10. 2-10. 2245-80. 3243-83. 3164-80. 3243-83. 3164-80. 3245
alayer Dawkins Alarie ngelland Hender. Bilas Emma leagher ackman nderson distribution ord in the same saw the same saw the same saw the saw th	28 28 24 28 28 28 28 27 22 10 13 8 21 5 13 - 28 28 28 6 6	1002 785 516 697 391 286 232 75 86 5 40 27 86 5 5 600 eld Goal (5-9, 55 (1); Bilas	207-414 130-263 105-208 100-238 88-159 77-172 43-100 36-91 11-29 10-14 3-6 0-3 1-3 - 823-1738 877-1701 15 (98-230, - 56); Bryan (0-56); Bryan (0-566); Bryan	.500 .494 .505 .420 .553 .448 .430 .396 .379 .417 .714 .500 .000 .333 .474 .516 .426): E	F1-FTA 73-107 104-128 41-46 45-64 69-103 55-67 51-82 10-10 25-33 10-12 5-8 4-7 7-8 2-2 0-1 501-678 504-706 rgelland (4) Alarie (0-2	Pct .682 .813 .703 .670 .821 .1000 .758 .833 .625 .1000 .000 .759 .714 .574 .574 .574 .575 .714 .574 .575 .714 .575 .714 .575 .715 .715 .715 .715 .715 .715 .715	Reb-Avg 115-4.1 181-6.5 32-1.3 120-4.3 159-5.7 59-2.1 96-3.4 44-1.6 41-1.9 9-0.9 12-0.9 4-0.5 15-0.7 1-0.2 11-0.8 83-3.0 982-35.1 948-33.9 192-Wendt (0-2,	PF-D0 64-0 99-8 51-2 76-5 102-6 75-2 79-6 31-0 12-0 12-0 12-0 1-0 1-0 1-0 10-0 - 675-31 620-30 44-55, 436) 000). Dun	Ast 134 30 51 44 15 81 20 9 3 4 1 1 5 0 0 - - - - - - - - - - - - -	TO 103 70 33 72 52 46 44 19 14 6 3 2 8 8 1 4 - 478 449 10): Alar	BS 10 21 1 2 3 3 2 2 2 2 1 2 2 0 0 0 0 0 3 3 - 47 111 1-54, .3 ie (9);	St 26 16 13 27 9 21 11 8 2 2 1 3 6 6 0 2 - 147 1557; He Dawkir NEU St	Pts-Avc 506-18. 364-13.1 3292-12. 254-9. 245-8. 338-8. 317-4. 20-2. 255-15. 121-1. 21-1. 21-1. 2245-80. 2348-83. 383-8
value of the control	28 28 28 28 28 28 28 27 22 10 13 8 21 5 13 - 28 28 27 6 6 34	1002 785 516 697 645 767 391 286 232 275 40 27 86 5 46 - - 5 5600 eld Goal (5-9, 55 (1); Bilass	207-414 130-263 105-208 105-208 88-159 77-172 43-100 36-91 11-29 5-12 10-14 3-6 7-26 0-3 1-3 1-3 877-1701 Is (98-230,) (5) (8) Bryan (0,) (6) (1); Williams	.500 .494 .505 .420 .420 .430 .396 .379 .417 .714 .500 .269 .000 .333 .474 .516 .426): E	F1-FTA 73-107 104-128 41-46 45-64 45-64 49-103 55-67 51-82 10-10 25-33 10-12 5-8 4-7 7-8 2-2 0-1 - 501-678 504-706 ngelland (4'; Alarie (0-2)	Pct .682 .813 .891 .703 .670 .821 .1000 .758 .833 .625 .571 .875 .1000 .739 .744 .555 .745 .745 .745 .745 .755 .755	Reb-Avg 115-4.1 181-6.5 32-1.3 120-4.3 159-5.7 59-2.1 96-3.4 44-1.6 41-1.9 9-0.9 12-0.9 4-0.5 11-0.2 11-0.2 11-0.8 83-3.0 982-35.1 948-33.9 949-40.5 14-40.6 14-40.6 15-0.7 16-0.7 16-0.8 18-0.8 18-0.8 19-0.9 19-0.	PF-D0 64-0 99-8 51-2 76-5 102-6 75-2 79-6 31-0 12-0 12-0 12-0 1-0 10-0 675-31 620-30 4-55, .436) 000). Dun	Ast 134 30 51 44 15 81 20 9 3 3 4 1 1 5 5 0 0 - 398 442 ; Dawkks (22 Ast 138	TO 103 70 33 72 52 46 44 19 14 6 3 2 8 8 1 4 - 478 449 19: Alar WAY: TO 114	BS 10 21 1 2 3 3 2 2 2 1 1 2 0 0 0 0 0 3 3 47 11-54, .3 ie (9);	St 26 16 13 27 9 9 21 11 8 8 2 2 1 3 6 0 2 2 - 147 157, Head St 38	Pts-Aw 506-18. 364-13. 292-12. 254-9. 245-8. 137-4: 87-3. 47-2- 20-2. 25-15. 10-1. 2-10. 2-2. 2245-80. 2343-83. 3243-83. 325-326.
rlayer Dawkins Alarie Dawkins	28 28 28 28 28 28 28 27 22 10 13 8 21 5 5 13 - 28 28 27 6 6 34 34	1002 785 516 697 645 767 391 286 232 75 40 27 86 5 5 600 eld Goale (1); Bilas	207-414 130-263 105-208 105-208 80-15-208 88-159 77-172 43-100 36-91 11-29 51-12 10-14 3-6 7-26 0-3 1-3 1-3 - 823-1738 877-1701 Is (98-230, 66); Byyan (0 s (1); Williams	.500 .494 .505 .420 .553 .448 .430 .396 .379 .417 .714 .500 .269 .000 .333 .474 .516 .426): E .4,000) (1).	F1-FTA 73-107 104-128 41-46 45-64 45-64 69-103 55-67 51-82 10-10 25-33 10-12 5-8 4-7 7-8 2-2 0-1 - 501-678 504-706 ngelland (4; Alarie (0-2	Pct .682 .813 .891 .703 .670 .821 .1000 .758 .833 .714 .774 .554 .776 .776 .776 .776 .776 .776 .776 .77	Reb-Avg 115-4.1 181-6.5 32-1.3 120-4.3 159-5.7 59-2.1 96-3.4 44-1.6 41-1.9 9-0.9 12-0.9 12-0.9 14-0.5 15-0.7 1-0.8 83-3.0 982-35.1 9948-33.9 948-33.9 44-1.6 Wendt (0-2,	PF-D0 64-0 99-8 51-2 76-5 102-6 75-2 79-6 31-0 40-2 12-0 12-0 16-0 1-0 10-0 65-31 620-30 4-55, .436) 000). Dun	Ast 134 30 51 44 15 81 20 9 3 4 4 1 5 5 0 0 - 398 442; Dawkks (22 1-5; Ast 138 47	T0 103 70 33 72 52 46 44 19 14 6 3 2 8 1 478 449 T0 114 61	BS 10 21 1 2 3 3 2 2 2 1 1 2 0 0 0 0 0 3 3 - 47 111 -554, .3 8 S 4 38	St 26 16 13 27 9 21 11 8 2 2 1 3 6 0 2 2 - 147 157 52); He St 38 21	Pts-Ave 506-18. 364-13
Player Dawkins Alarie Dawkins Alarie Hender. Billing Begher Meagher McReely Williams Emma McReely Williams Exam Exam McReely Williams Exam Exam McReely Williams Exam Exam McReely Williams Exam Begher McReely Williams Exam Exam Begher McReely Williams Exam Begher McReely Williams Exam Begher B	28 24 28 28 28 28 27 22 10 13 8 21 5 13 - 28 28 21 5 13 - 4 6 6 34 34 33	1002 785 516 697 645 767 391 286 232 75 40 27 5 5 46 6 - - 5600 86(5-9, 55 (1); Bilass	207-414 130-263 105-208 100-238 88-159 77-172 43-100 36-91 11-29 10-14 3-6 0-3 1-3 - 823-1738 877-1701 15 (98-230, 66); Bryan (0-6) (1); Williams FG-FGA 263-547 230-400 153-318	.500 .494 .505 .420 .553 .448 .430 .379 .417 .714 .500 .269 .000 .3333 .474 .516 .516 .426): E .41,.000) .(1).	F1-FTA 73-107 104-128 41-46 45-64 69-103 55-67 51-82 10-10 25-33 10-12 5-8 4-7 7-8 2-2 0-1 501-678 504-706 ngelland (4'; Alarie (0-2)	Pct .682 .813 .891 .703 .670 .1000 .000 .000 .758 .871 .1000 .000 .739 .714 .554 .625 .739 .745 .745 .756 .757 .757 .757 .757 .757 .757 .75	Reb-Avg 115-4.1 181-6.5 32-1.3 120-4.3 159-5.7 59-2.1 96-3.4 44-1.6 41-1.9 9-0.9 12-0.9 4-0.5 15-0.7 1-0.2 11-0.8 83-3.0 982-35.1 948-33.9 1948-33.9 1948-41 245-7.2 109-3.3	PF-D0 64-0 99-8 51-2 76-5 102-6 75-2 79-6 31-0 12-0 12-0 12-0 1-0 1-0 1-0 1-0 1-0 1-0 1-0 1-0 1-0 1	Ast 134 30 51 44 41 15 81 20 9 3 3 4 1 1 5 5 0 0 0 - 398 442 ; Dawkks (22	TO 103 70 33 72 52 46 44 19 14 6 3 2 8 1 478 449 viins (19): Alar WAY: TO 114 61 88	BS 10 21 1 2 3 3 2 2 2 1 1 2 0 0 0 0 0 3 3 - 47 111 1-54, 36 ie (9); BS 4 38 4 4	St 26 16 13 27 9 21 11 8 2 2 1 3 6 0 0 2 2 - 147 157 52); Heed Dawkin St 38 21 38	Pts-Avç 506-18. 364-13. 292-12.2 254-9. 245-8.8 233-8.3 137-4.5 87-3.2 47-2. 20-2.0 25-1.5 10-1.3 21-1.0 2-0.4 2245-80.2 2343-83.7 rderson (9- pts-Avç 659-19.4 594-17.8 446-13.5
Player Dawkins Alarie Jawkins Alarie Jaykins Jaykin	28 28 24 28 28 28 27 22 10 13 8 21 5 13 - 28 28 21 5 13 - 4 6 34 34 33 34	1002 785 516 697 645 767 391 286 232 75 40 27 86 5 5 600 eld Goale (1); Bilas	207-414 130-263 105-208 105-208 80-15-208 88-159 77-172 43-100 36-91 11-29 51-12 10-14 3-6 7-26 0-3 1-3 1-3 - 823-1738 877-1701 Is (98-230, 66); Byyan (0 s (1); Williams	.500 .494 .505 .420 .553 .448 .430 .396 .379 .417 .714 .500 .269 .000 .333 .474 .516 .426): E .4,000) (1).	F1-FTA 73-107 104-128 41-46 45-64 45-64 69-103 55-67 51-82 10-10 25-33 10-12 5-8 4-7 7-8 2-2 0-1 - 501-678 504-706 ngelland (4; Alarie (0-2	Pct .682 .813 .891 .703 .670 .821 .1000 .758 .833 .714 .774 .554 .776 .776 .776 .776 .776 .776 .776 .77	Reb-Avg 115-4.1 181-6.5 32-1.3 120-4.3 159-5.7 59-2.1 96-3.4 44-1.6 41-1.9 9-0.9 12-0.9 12-0.9 14-0.5 15-0.7 1-0.8 83-3.0 982-35.1 9948-33.9 948-33.9 44-1.6 Wendt (0-2,	PF-D0 64-0 99-8 51-2 76-5 102-6 75-2 79-6 31-0 40-2 12-0 12-0 16-0 1-0 10-0 65-31 620-30 4-55, .436) 000). Dun	Ast 134 30 51 44 15 81 20 9 3 4 4 1 5 5 0 0 - 398 442; Dawkks (22 1-5; Ast 138 47	T0 103 70 33 72 52 46 44 19 14 6 3 2 8 1 478 449 T0 114 61	BS 10 21 1 2 3 3 2 2 2 1 1 2 0 0 0 0 0 3 3 - 47 111 -554, .3 8 S 4 38	St 26 16 13 27 9 21 11 8 2 2 1 3 6 0 2 2 - 147 157 52); He St 38 21	Pts-Ave 506-18. 364-13

Player	G	MP	FG-FGA	Pct	FT-FTA	Pct	Reb-Avg	PF-DQ	Ast	TO	BS	St	Pts-Avg
*Dawkins	34	1306	263-547	.481	133-160	.831	138-4.1	65-1	138	114	4	38	659-19.4
*Alarie	34	1129	230-400	.575	134-176	.761	245-7.2	91-2	47	61	38	21	594-17.5
Hender.	33	878	153-318	.481	140-193	.725	109-3.3	94-3	76	88	4	38	446-13.5
*Bilas	34	763	95-191	.497	84-130	.646	181-5.3	97-6	19	50	14	13	274-8.1
*Meagher	34	942	94-206	.456	81-126	.643	148-4.4	118-7	51	71	4	22	269-7.9
*Amaker	34	1235	103-203	.507	48-57	.842	82-2.4	85-3	163	101	2	64	254-7.5
McNeely	34	389	31-74	.419	19-30	.633	62-1.8	66-2	16	13	2	18	81-2.4
Nessley	22	147	12-40	.300	7-15	.467	38-1.7	28-0	7	10	10	3	31-1.4
Bryan	9	26	2-4	.500	1-3	.333	11-1.2	1-0	1	4	0	0	5-0.6
Anderson	18	66	3-8	.375	3-7	.429	7-0.4	13-0	2	2	- 1	2	9-0.5
Ford	12	30	0-11	0.000	2-2	1.000	3-0.3	5-0	4	5	0	1	2-0.2
Crump	7	12	0-0	0.000	1-3	.333	1-0.1	0	0	1	0	0	1-0.1
Williams	2	2	0-1	.000	0-0	.000	1-0.5	0	0	0	0	0	0-0.0
TEAM	-	-	-	-	-	-	95-2.8	-	-	1	-	-	-
Duke	34	6925	986-2003	.492	653-902	.724	1121-33.0	663-24	524	521	79	220	2625-77.2
Opp.	34	6925	1001-2006	.499	455-662	.687	1086-31.9	788-44	521	-	-	-	2457-72.3

1984-85	,				RE	CORD	: 23-8; H	OME: 12	-3; A	WAY:	6-3;	NEU'	TRAL: 5-2
Player	G	MP	FG-FGA	Pct	FT-FTA	Pct	Reb-Avg	PF-DQ	Ast	TO	BS	St	Pts-Avg
*Dawkins	31	1117	225-455	.495	132-166	.795	141-4.5	64-1	154	90	5	51	582-18.8
*Alarie	31	935	206-352	.585	80-101	.792	158-5.1	78-4	49	60	18	25	492-15.9
Hender.	28	660	116-233	.498	85-137	.620	98-3.5	69-2	51	71	2	37	317-11.3
*Bilas	31	764	106-177	.599	100-144	.694	186-6.0	96-3	14	35	12	14	312-10.1
*Amaker	31	1047	96-214	.449	61-79	.772	69-2.2	55-4	184	64	4	56	253-8.2
*Meagher	30	808	98-187	.524	45-67	.672	130-4.3	85-3	46	41	5	34	241-8.0
Strickland	27	252	49-84	.583	10-17	.588	36-1.3	37-0	15	23	4	9	108-4.0
Williams	27	138	21-36	.583	5-10	.500	29-1.1	15-0	2	12	2	2	47-1.7
King	31	327	19-33	.576	13-40	.325	50-1.6	34-0	22	25	11	9	51-1.6
Nessley	17	101	7-11	.636	2-2	1.000	18-1.1	15-0	3	2	5	0	16-0.9
Anderson	21	81	4-10	.400	7-13	.538	20-0.9	12-0	0	5	3	2	15-0.7
Bryan	19	45	3-12	.250	6-12	.500	8-0.4	6-0	2	5	0	1	12-0.6
TEAM	-	-	-	-	-	-	73-2.4	-	-	-	-	-	-
Duke	31	6275	950-1804	.527	546-788	.693	1016-32.8	566-17	542	434	71	240	2446-78.9
Opp.	31	6275	857-1828	.469	391-557	.702	996-32.1	676-35	447	524	88	150	2105-67.9

1985-86)				RE	CORD	: 37-3; HO	ME: 15	-0; A	WAY:	10-2	; NEU	TRAL: 12-1
Player	G	MP	FG-FGA	Pct	FT-FTA	Pct	Reb-Avg	PF-DQ	Ast	T0	BS	St	Pts-Avg
*Dawkins	40	1324	331-603	.549	147-181	.812	142-3.6	77-1	129	107	5	53	809-20.2
*Alarie	40	1193	262-490	.535	162-197	.822	249-6.2	119-3	26	77	27	59	686-17.2
*Hender.	39	1090	217-419	.518	119-160	.744	186-4.8	93-3	92	96	2	49	553-14.2
*Bilas	34	692	76-128	.594	79-134	.590	166-4.9	84-2	8	30	8	18	231-6.8
*Amaker	40	1209	101-225	.449	53-70	.757	80-2.0	71-1	241	96	2	81	255-6.4
Ferry	40	912	91-198	.460	54-86	.628	221-5.5	119-2	60	69	9	39	236-5.9
King	40	673	63-120	.525	35-75	.467	115-2.9	84-1	42	40	12	24	161-4.0
Snyder	32	277	29-62	.468	16-22	.727	36-1.1	34-0	41	38	10	19	74-2.3
Strickland	32	243	29-78	.372	9-13	.692	37-1.2	23-1	19	29	4	11	67-2.1
Smith	18	91	11-24	.458	12-17	.706	26-1.4	11-0	2	7	1	2	34-1.9
Williams	31	189	21-46	.457	12-19	.632	39-1.3	27-0	8	13	2	4	54-1.7
Nessley	20	107	14-36	.389	6-9	.667	38-1.9	25-0	3	13	14	1	34-1.7
TEAM	-	-	-	-	-	-	105-2.6	-	-	1	-	-	-
Duke	40	8000	1245-2429	.513	704-983	.716	1440-36.0	767-14	671	616	96	360	3194-79.9
Орр.	40	8000	1082-2268	.477	525-763	.688	1203-30.1	861-36	564	773	106	231	2689-67.2
Dunks (88)	: Da	wkins 29	; Alarie 29; He	nderso	n 14; Bilas 5	King 5;	Strickland 3;	Smith 2; V	Villiam:	1. Ch a	rges T	aken (8	34): Henderson

22; King 17; Bilas 12; Amaker 11; Ferry 10; Williams 4; Alarie 3; Snyder 3; Smith 1; Dawkins 1.

1986-87	,				RE	CORD	: 24-9; H	OME: 14	-2; A	WAY:	6-4;	NEUT	RAL: 4-3
Player	G	MP	FG-FGA	Pct	FT-FTA	Pct	Reb-Avg	PF-DQ	Ast	T0	BS	St	Pts-Avg
*Ferry	33	1096	172-383	.449	92-109	.844	256-7.8	95-3	141	112	18	31	461-14.0
*Amaker	33	1175	156-348	.448	50-62	.806	77-2.3	50-1	120	75	3	58	406-12.3
*Smith	32	720	137-238	.576	107-134	.799	107-3.3	82-4	13	72	8	25	382-11.9
Strickland	31	806	120-261	.460	79-97	.814	143-4.6	86-2	41	57	24	29	355-11.5
*Hender.	8	94	20-36	.556	9-15	.600	6-0.8	5-0	9	3	1	4	58-7.3
*King	29	841	79-163	.485	52-95	.547	108-3.7	80-2	65	65	8	54	210-7.2
Snyder	33	802	72-190	.379	45-60	.750	62-1.9	97-4	113	75	15	37	222-6.7
Brickey	33	535	79-135	.585	30-62	.484	99-3.0	56-1	14	44	10	18	188-5.7
Nessley	33	376	53-93	.570	37-57	.649	97-2.9	76-5	17	30	24	13	143-4.3
Abdel.	29	191	47-81	.580	12-23	.522	50-1.7	32-0	6	13	3	1	106-3.7
Burgin	12	28	2-4	.500	3-11	.273	7-0.6	3-0	2	0	2	0	7-0.6
Goodman	10	20	1-7	.143	4-5	.800	2-0.2	3-0	3	7	0	0	6-0.6
Essex	6	8	1-2	.500	1-4	.250	7-1.2	0-0	0	0	0	0	3-0.5
Colonna	2	2	0-0	.000	0-0	.000	0-0.0	1-0	0	0	0	0	0-0.0
Berndt	6	9	0-2	.000	0-0	.000	3-0.5	1-0	0	1	0	0	0-0.0
TEAM	-	-	-	-	-	-	90-2.7	-	-	-	-	-	-
Duke	33	6675	939-1943	.483	521-734	.710	1114-33.8	667-22	544	554	116	270	2547-77.2
Opp.	33	6675	817-1803	.453	503-703	.716	1051-31.8	681-28	449	660	75	223	2221-67.3
Three-Poir	nt Fi	eld Goa	ls (148-368,	.402):	Amaker (44	4-103, .4	27); Strickla	nd (36-92,	.391);	Snyder	(33-9	2, .359)	Ferry (25-63

Three-Point Field Goals (148-366, -402): Amaker (44-103, -427); Strickland (36-92, 391); Snyder (33-92, 359); Ferry (25-63, 397); Henderson (9-13, -692); Smith (1-1, 1,000); Goodman (0-3, 000); King (0-1, 000). Dunks (69): Brickey 17; King 15; Strickland 12; Smith 9; Ferry 7; Nessley 6; Abdelnaby 3. Charges Taken (82): King 16; Ferry 13; Brickey 13; Amaker 12; Smith 7; Nessley 7; Snyder 6; Strickland 6; Henderson 2

1987-88	3				RE	CORD	: 28-7; HO	ME: 12	-2; A	WAY:	8-4;	NEU'	TRAL: 8-1
Player	G	MP	FG-FGA	Pct	FT-FTA	Pct	Reb-Avg	PF-DQ	Ast	TO	BS	St	Pts-Avg
*Ferry	35	1138	247-519	.476	135-163	.828	266-7.6	94-2	139	100	24	44	667-19.1
*Stricklan	d 35	1036	213-404	.527	84-104	.808	158-4.5	76-2	44	46	20	35	565-16.1
*Brickey	35	809	126-234	.538	114-167	.683	180-5.1	103-3	24	69	23	24	366-10.5
*Snyder	35	1005	95-198	.480	61-78	.782	86-2.5	98-3	198	100	19	56	292-8.3
*Smith	34	534	102-195	.523	73-102	.716	107-3.1	68-1	7	38	4	15	277-8.1
Hender.	34	561	72-168	.429	44-60	.733	59-1.7	44-1	30	47	2	33	199-5.9
King	35	984	73-148	.493	34-70	.486	117-3.3	94-2	122	50	14	53	180-5.1
Abdel.	34	320	61-123	.496	44-63	.698	67-2.0	65-0	3	33	3	9	166-4.9
Koubek	35	357	48-121	.397	19-30	.633	78-2.2	40-0	19	25	5	13	135-3.9
Cook	25	165	16-43	.372	5-9	.556	25-1.0	15-0	18	17	0	13	40-1.6
Buckley	20	92	9-15	.600	14-22	.636	15-0.8	4-0	5	3	1	1	32-1.6
Burgin	11	33	6-11	.545	1-6	.167	8-0.7	5-0	1	3	2	1	13-1.2
TEAM	-	-	-	-	-	-	129-3.7	-	-	-	-	-	-
Duke	35	7025	1068-2179	.490	628-874	.719	1295-37.0	706-14	610	531	117	297	2932-83.8
Opp.	35	7025	899-1990	.452	497-739	.673	1149-32.8	728-17	479	677	95	217	2409-68.8
Three-Poi	nt Fi	eld Goa	ls (168-451,	.373): 9	Strickland (55-149,	.369); Snyder	(41-92, .4	46); Fe	erry (3	B-109,	.349);	Koubek (20-54,

Three-Point Field Goals (168-451, .373): Strickland (55-149, .369); Snyder (41-92, .446); Ferry (38-109, .349); Koubek (20-54, .370); Henderson (11-41, .268); Cook (3-5, .600); Brickey (0-1, .000). Dunks (99): Brickey 34; Strickland 23; Smith 10; Abdelnaby 9; Ferry 8; Snyder 5; King 5; Henderson 3; Koubek 2. Charges Taken (69): King 25; Ferry 8; Smith 8; Snyder 7; Brickey 5; Strickland 4; Henderson 4; Koubek 4; Abdelnaby 3; Cook 1.

1988-89)				RE	CORE): 28-8; H	OME: 14	I-1; A	WAY:	7-4;	NEUT	RAL: 7-3
Player	G	MP	FG-FGA	Pct	FT-FTA	Pct	Reb-Avg	PF-DQ	Ast	TO	BS	St	Pts-Avg
*Ferry	35	1162	300-575	.522	146-193	.756	260-7.4	86-2	166	115	20	55	791-22.6
*Hender.	36	1066	167-318	.525	94-123	.764	124-3.4	94-2	93	99	12	36	457-12.7
*Brickey	36	904	150-263	.570	93-165	.564	207-5.8	92-2	48	80	30	39	395-11.0
*Laettner	36	608	115-159	.723	88-121	.727	170-4.7	104-7	44	58	28	35	319-8.9
Abdel.	33	531	123-194	.634	47-67	.701	125-3.8	80-1	11	40	16	14	293-8.9
*Snyder	36	1094	96-232	.414	34-63	.540	76-2.1	112-8	223	103	15	73	260-7.2
Smith	36	716	88-162	.543	51-68	.750	118-3.3	58-1	32	43	7	24	252-7.0
Koubek	36	533	61-144	.424	46-64	.719	84-2.3	51-0	34	47	- 1	15	177-4.9
Davis	29	244	20-52	.385	27-53	.509	33-1.1	32-0	21	29	1	13	67-2.3
Buckley	30	141	24-34	.706	10-18	.556	33-1.1	14-0	3	8	2	5	58-1.9
Cook	5	48	3-5	.600	2-3	.667	6-1.2	3-0	6	8	0	2	8-1.6
Palmer	23	120	13-24	.542	3-11	.273	28-1.2	22-1	2	14	7	4	29-1.3
Burgin	15	32	3-4	.750	2-4	.500	2-0.1	2-0	1	3	2	3	8-0.5
TEAM	-	-	-	-	-	-	103-2.9	-	-	1	-	-	-
Duke	36	7200	1163-2166	.537	643-953	.675	1369-38.0	750-24	684	648	141	318	3114-86.5
Opp.	36	7200	914-2160	.423	558-820	.680	1175-32.6	821-38	463	724	85	262	2511-69.8

Three-Point Field Goals (145-397, 365): Ferry (45-106, 425); Snyder (34-119, 286): Henderson (29-75, 387); Smith (25-53, 472); Koubek (9-37, 243); Brickey (2-6, 333); Laettner (1-1,1000). Dunks (113): Brickey 56; Abdelnaby 17; Henderson 12; Snyder 9; Ferry 9; Laettner 4; Smith 4; Davis 3; Koubek 2; Buckley 1. Charges Taken (90): Ferry 22; Snyder 12; Brickey 9; Koubek 9; Smith 9; Laettner 7; Abdelnaby 7; Henderson 6; Davis 4; Palmer 3; Buckley 3.

1989-90)				RE	CORD	: 29-9; H	OME: 13	-1; A	WAY:	7-5;	NEUT	RAL: 9-3
Player	G	MP	FG-FGA	Pct	FT-FTA	Pct	Reb-Avg	PF-DQ	Ast	T0	BS	St	Pts-Avg
*Hender.	37	1165	251-531	.473	102-122	.836	141-3.8	82-2	85	97	5	56	683-18.5
*Laettner	38	1135	194-380	.511	225-269	.836	364-9.6	120-4	84	103	41	59	619-16.3
*Abdel.	38	947	217-350	.620	138-178	.775	252-6.6	99-3	27	56	48	26	572-15.1
*Brickey	30	791	129-252	.512	92-137	.672	163-5.4	83-3	60	81	27	34	350-11.7
*Hurley	38	1268	92-262	.351	110-143	.769	68-1.8	96-2	288	166	1	67	335-8.8
McCaff.	38	530	86-191	.450	69-87	.793	26-0.7	45-0	34	37	1	25	249-6.6
Davis	37	531	62-130	.477	61-95	.642	80-2.2	61-0	28	36	6	25	185-5.0
Koubek	38	574	66-149	.443	29-41	.707	92-2.4	55-0	18	33	3	19	180-4.7
Hill	34	430	46-89	.517	22-35	.629	74-2.2	49-0	25	22	6	24	117-3.4
Cook	18	73	9-19	.474	16-21	.762	5-0.3	7-0	11	12	1	4	34-1.9
Buckley	17	113	8-18	.444	15-19	.789	20-1.2	14-0	2	10	2	5	31-1.8
Palmer	21	143	11-23	.478	9-18	.500	46-2.2	23-0	1	6	6	4	31-1.5
TEAM	-	-	-	-	-	-	106-2.8	-	-	2	-	-	-
Duke	38	7700	1171-2394	.489	888-1165	.762	1437-37.8	734-14	663	661	147	348	3386-89.1
Opp.	38	7700	1115-2473	.451	552-794	.695	1381-36.3	926-49	593	764	111	292	2910-76.6
Three-Poi	nt Fi	eld Goal	s (156-401,	.389): H	lenderson (79-191, .	414); Hurley	(41-115, .35	7); Koı	ubek (1	9-47, .	404); M	cCaffrey (8-25

Three-Point Field Goals (156-401, .389): Henderson (79-191, .414); Hurley (41-115, .357); Koubek (19-47, .404); McCaffrey (8-25, .320); Laettner (6-12, .500); Hill (3-7, .429); Brickey (0-2, .000); Cook (0-2, .000). Dunks (126): Brickey 40; Abdelnaby 40; Laettner 15; Henderson 14; Davis 11; Buckley 3, Hill 2; Koubek 1. Charges Taken (96): Hurley 24; Brickey 17; Hill 10; Koubek 9; Abdelnaby 8; Laettner 7; Davis 6; McCaffrey 6; Henderson 5; Buckley 3; Palmer 1.

1990-91					RE	CORD	: 32-7; HO	ME: 16	-0; A	WAY:	8-5;	NEU	TRAL: 8-2
Player	G	MP	FG-FGA	Pct	FT-FTA	Pct	Reb-Avg	PF-DQ	Ast	T0	BS	St	Pts-Avg
*Laettner	39	1178	271-471	.575	211-263	.802	340-8.7	111-1	76	121	44	75	771-19.8
McCaffrey	38	941	167-347	.481	84-101	.832	69-1.8	50-0	71	67	4	34	442-11.6
*T. Hill	39	908	164-297	.552	101-136	.743	142-3.6	67-1	51	55	15	59	450-11.5
*Hurley	39	1353	141-333	.423	83-114	.728	93-2.4	100-4	289	151	3	51	441-11.3
*G. Hill	36	887	160-310	.516	81-133	.609	183-5.1	79-1	79	74	30	51	402-11.2
Davis	39	902	104-228	.456	89-122	.730	158-4.1	83-2	63	60	8	39	298-7.6
*Koubek	38	600	77-177	.435	39-48	.813	110-2.9	67-2	33	29	3	21	225-5.9
Lang	36	426	57-94	.606	40-76	.526	92-2.6	55-1	7	25	28	14	154-4.3
Palmer	38	407	51-79	.646	33-40	.825	77-2.0	69-1	10	28	19	11	135-3.6
Clark	23	104	13-29	.448	20-32	.625	17-0.7	15-0	8	25	2	5	48-2.1
Ast	17	51	12-18	.667	3-4	.750	10-0.6	7-0	0	6	3	0	28-1.6
Buckley	19	93	10-18	.556	7-20	.350	20-1.1	12-0	2	4	1	2	27-1.4
TEAM	-	-	-	-	-	-	103-2.6	-	-	-	-	-	-
Duke	39	7850	1227-2401	.511	791-1089	.726	1414-36.3	715-13	689	645	160	362	3421-87.7
Opp.	39	7850	1087-2445	.445	525-792	.663	1327-34.0	865-na	528	779	111	299	2864-73.4

1991-92					RE	CORD	: 34-2; H	OME: 13	-0; A	WAY:	11-2;	NEU	TRAL: 10-0
Player	G	MP	FG-FGA	Pct	FT-FTA	Pct	Reb-Avg	PF-DQ	Ast	T0	BS	St	Pts-Avg
*Laettner	35	1128	254-442	.575	189-232	.815	275-7.9	90-1	69	116	32	74	751-21.5
*T. Hill	36	1102	196-367	.534	96-125	.768	121-3.4	75-1	54	50	16	60	525-14.6
*G. Hill	33	1000	182-298	.611	99-135	.733	187-5.7	91-2	134	80	27	39	463-14.0
*Hurley	31	1043	123-284	.433	105-133	.789	62-2.0	64-1	237	109	1	35	410-13.2
*Davis	36	1111	140-291	.481	114-154	.740	163-4.5	82-4	69	53	9	42	402-11.2
Lang	34	763	77-137	.562	65-99	.657	139-4.1	87-1	23	43	10	20	219-6.4
Parks	34	435	60-105	.571	50-69	.725	81-2.4	57-0	13	30	35	5	170-5.0
Clark	34	268	33-61	.541	21-27	.778	27-0.8	26-0	22	21	4	7	99-2.9
Meek	25	143	22-38	.579	18-36	.500	30-1.2	18-1	5	6	5	3	62-2.5
Blakeney	29	175	13-23	.565	13-20	.650	24-0.8	10-0	17	17	0	7	40-1.4
Ast	14	44	5-12	.417	6-9	.667	14-1.0	6-0	2	4	1	1	16-1.1
Burt	19	38	3-11	.273	4-4	1.000	2-0.1	3-0	8	4	1	1	10-0.5
TEAM	-	-	-	-	-	-	105-2.9	-	-	-	-	-	-
Duke	36	7250	1108-2069	.536	780-1043	.748	1229-34.1	609-11	653	533	141	294	3167-88.0
Opp.	36	7250	1033-2213	.467	379-583	.650	1129-31.4	837-na	557	639	115	232	2615-72.6
Three-Poir	Three-Point Field Goals (171-394, .434): Hurley (59-140, .421); Laettner (54-97, .557); T. Hill (37-91, .407); Clark (12-18, .667); Davis												
(8-39, .205)); Bla	keney (1	-4, .250); G. H	ill (0-1,	.000); Ast (0	-4, .000). Dunks (14	6): G. Hill 4	18; T. H	ill 25; L	aettne	er 21; Da	avis 18; Lang 16;

Parks 12; Clark 4; Meek 2. **Charges Taken (48):** Davis 9; Laettner 8; Lang 7; G. Hill 7; T. Hill 6; Hurley 5; Clark 2; Meek 2; Parks 2.

1992-93 RECORD: 24-8; HOME: 14-2; AWAY: 5-4; NEUTRAL: 5-2												TRAL: 5-2	
Player	G	MP	FG-FGA	Pct	FT-FTA	Pct	Reb-Avg	PF-DQ	Ast	TO	BS	St	Pts-Avg
*G. Hill	26	822	185-320	.578	94-126	.746	166-6.4	61-1	72	63	36	64	468-18.0
*Hurley	32	1138	157-373	.421	143-178	.803	84-2.6	60-0	262	108	1	49	545-17.0
*T. Hill	32	1022	184-384	.479	100-147	.680	151-4.7	73-0	47	62	12	51	502-15.7
*Parks	32	899	161-247	.652	72-100	.720	220-6.9	68-0	14	56	64	25	394-12.3
Clark	32	600	79-155	.510	58-67	.866	73-2.3	60-0	46	39	1	23	233-7.3
*Lang	31	808	80-153	.523	55-84	.655	171-5.5	80-5	25	56	30	19	215-6.9
Collins	29	367	56-139	.403	20-32	.625	33-1.1	26-0	34	23	0	15	169-5.8
Meek	32	371	38-64	.594	36-63	.571	92-2.9	51-1	5	21	10	11	112-3.5
Moore	12	77	16-27	.593	3-3	1.000	24-2.0	12-0	4	7	5	2	35-2.9
Blakeney	30	305	32-77	.416	19-29	.655	45-1.5	32-0	20	33	1	11	87-2.9
Brown	15	31	0-5	.000	4-9	.444	5-0.3	3-0	0	1	0	0	4-0.3
Brunson	8	10	1-6	.167	0-0	.000	1-0.1	2-0	0	0	0	0	2-0.3
TEAM	-	-	-	-	-	-	88-2.4	-	-	-	-	-	-
Duke	32	6450	989-1950	.507	604-838	.721	1153-36.0	528-7	529	469	160	270	2766-86.4
Opp.	32	6450	911-2062	.442	339-527	.643	1156-36.1	680-na	458	572	108	209	2279-71.2
Three-Poi	Three-Point Field Goals (184-463, .397): Hurley (88-209, .421); Collins (37-85, .435); T. Hill (34-96, .354); Clark (17-40, .425); G. Hill												
(4-14, .286)	(4-14, 286); Blakeney (4-17, 235); Brown (0-1, .000); Lang (0-1, .000). Dunks (106): G. Hill 32; Parks 30; T. Hill 17; Lang 14; Moore 5;												
Clark 5; Me	ek 2	; Blakene	y 1. Charges	Taken (44): Hurley	15; Park	ks 8; Clark 4; 1	Г. Hill 4; La	ng 4; G	. Hill 3;	Meek	3; Blake	eney 1; Collins 1

1993-94	ļ				RE	CORD): 28-6; H	IOME: 14	-2; A	WAY:	8-2;	NEU.	TRAL: 6-2
Player	G	MP	FG-FGA	Pct	FT-FTA	Pct	Reb-Avg	PF-DQ	Ast	T0	BS	St	Pts-Avg
*Hill	34	1213	218-472	.472	116-165	.703	233-6.9	85-0	176	102	40	64	591-17.4
*Parks	34	1038	186-347	.536	115-149	.772	284-8.4	77-1	31	57	76	37	490-14.4
*Lang	34	1023	153-260	.588	118-163	.724	184-5.4	83-2	35	74	38	15	424-12.5
*Collins	34	1055	110-275	.400	45-63	.714	68-2.0	52-0	77	50	1	41	341-10.0
*Capel	34	899	109-238	.458	42-64	.656	93-2.7	64-0	108	68	3	21	292-8.6
Clark	33	696	99-220	.450	51-61	.836	64-1.9	53-0	58	63	11	33	267-8.1
Meek	34	474	36-66	.545	48-80	.600	142-4.2	69-2	13	23	19	12	120-3.5
Blakeney	7	102	9-13	.692	3-4	.750	8-1.1	7-0	14	12	0	3	23-3.3
Wallace	17	45	9-16	.563	8-14	.571	9-0.5	9-0	1	1	3	2	28-1.6
Beard	16	64	7-14	.500	7-10	.700	8-0.5	4-0	3	10	0	4	21-1.3
Newton	21	115	8-22	.364	7-13	.538	27-1.3	20-0	9	13	7	6	23-1.1
Moore	18	69	6-10	.600	7-11	.636	15-0.8	10-0	3	8	6	4	19-1.1
Brunson	7	7	0-0	.000	0-0	.000	2-0.3	2-0	1	0	0	1	0-0.0
Duke	34	6800	950-1953	.486	567-797	.711	1227-36.1	535-5	529	481	204	243	2639-77.6
Opp.	34	6800	880-2121	.415	384-558	.688	1198-35.2	675-na	439	515	90	232	2289-67.3
Three-Poi	nt Fi	eld Goal	s (172-471, .	365): C	ollins (76-20	02, .376); Hill (39-100	0, .390); Ca	pel (32	-76, .4	21); Clá	ark (18-	64, .281); Park
(2-17 176)	Rial	onov (2.	2 667)· Wall	aco (2-F	400)· Lan	na (n=2	OOO). Board	1/0-2 000	\ Dunl	e (100	N. Darl	/c 22· L	lill 22- Lang 2

Three-Point Field Goals (172-471, .365): Collins (76-202, .376); Hill (39-100, .390); Capel (32-76, .421); Clark (18-64, .281); Parks (3-17, .176); Blakeney (2-3, .667); Wallace (2-5, .400); Lang (0-2, .000); Beard (0-2, .000). Dunks (109): Parks 33; Hill 22; Lang 22; Capel 11; Meek 8; Clark 5; Newton 4; Moore 4; Wallace 2; Beard 2; Blakeney 1. Charges Taken (49): Parks 11; Collins 7; Lang 7; Meek 6; Hill 5; Capel 4; Newton 3; Clark 2; Blakeney 2.

Plaver	G	MP	FG-FGA	Pct	FT-FTA	Pct	Reb-Ava	PF-DQ	Ast	T0	BS	St	Pts-Ava
. ,							,						,
*Parks	31	1091	222-443	.501	114-147	.776	289-9.3	68-1	45	63	55	26	589-19.0
*Capel	31	912	144-323	.446	36-56	.643	84-2.7	67-2	126	113	5	32	387-12.5
*Langdon	31	797	124-274	.453	44-56	.786	65-2.1	69-0	48	38	4	13	351-11.3
*Meek	31	889	118-190	.621	83-143	.580	256-8.3	103-8	26	50	38	29	319-10.3
*Price	27	647	90-190	.474	27-40	.675	90-3.3	44-1	26	34	5	23	220-8.1
Blakeney	27	483	51-116	.440	32-52	.615	47-1.7	45-0	59	46	3	12	147-5.4
Wojo	28	540	35-102	.343	15-26	.577	40-1.4	54-0	81	42	0	18	112-4.0
Newton	25	285	41-62	.661	17-36	.472	84-3.4	50-0	6	18	14	7	99-4.0
Collins	28	450	36-121	.298	20-26	.769	31-1.1	30-0	48	29	0	15	109-3.9
Moore	19	139	16-24	.667	20-27	.741	39-2.1	19-0	9	8	10	1	52-2.7
Wallace	13	64	9-18	.500	5-7	.714	14-1.1	6-0	2	5	2	1	25-1.9
Singleton	2	3	0-1	.000	0-0	.000	0-0.0	0-0	0	0	0	0	0-0.0
Duke	31	6300	886-1864	.475	413-616	.670	1143-36.9	555-12	476	446	136	177	2410-77.7
Opp.	31	6300	838-1911	.439	428-593	.722	1083-34.9	555-na	412	423	75	209	2284-73.7

Three-Point Field Goals (225-590, 381): Capel (63-137, .460); Langdon (59-138, .428); Parks (31-85, .365); Wojciechowski (27-76, .355); Collins (17-73, .233); Blakeney (13-35, .371); Price (13-41, .317); Wallace (2-5, .400). Dunks (76): Parks 30; Meek 16; Newton 11; Moore 10; Price 7; Blakeney 2; Capel 2; Wallace 2. Charges Taken (34): Meek 13; Langdon 5; Capel 4; Wojciechowski 3; Newton 3; Parks 2; Collins 2; Moore 1; Wallace 1.

1995-96	5				RE	CORD): 18-13; H	OME: 11	-4; A	WAY:	4-7;	NEU1	TRAL: 3-2
Player	G	MP	FG-FGA	Pct	FT-FTA	Pct	Reb-Avg	PF-DQ	Ast	T0	BS	St	Pts-Avg
*Capel	31	1083	185-492	.376	71-93	.763	122-3.9	71-3	114	73	5	25	514-16.6
*Collins	29	1002	155-332	.467	83-115	.722	111-3.8	58-1	132	73	2	37	472-16.3
*Price	31	989	164-374	.439	69-97	.711	107-3.5	81-0	46	87	7	18	441-14.2
*Newton	31	918	150-264	.568	79-134	.590	255-8.2	96-2	15	51	48	29	379-12.2
*Domzal.	31	635	69-140	.493	63-77	.818	155-5.0	111-9	6	39	23	20	201-6.5
Wallace	22	456	46-107	.430	25-31	.806	62-2.8	42-0	22	19	13	19	131-6.0
Moore	7	172	17-29	.586	2-6	.333	28-4.0	20-1	8	11	6	4	36-5.1
Wojo	31	675	27-85	.318	32-42	.762	64-2.1	71-1	84	38	0	29	105-3.4
Christen.	13	70	6-12	.500	6-15	.400	13-1.0	2-0	0	4	9	1	18-1.4
Perry	5	5	2-2	1.000	1-1	1.000	1-0.2	2-0	0	0	0	0	6-1.2
Singleton	13	24	3-6	.500	5-6	.833	1-0.1	0-0	1	1	0	0	11-0.8
Brunson	21	191	4-16	.250	7-12	.583	47-2.2	33-0	3	13	0	2	15-0.7
Heaps	6	16	1-5	.200	0-2	.000	1-0.2	9-0	7	2	0	2	3-0.5
Hall	10	14	1-2	.500	2-2	1.000	1-0.1	0-0	1	0	0	0	4-0.4
TEAM	-	-	-	-	-	-	115-3.7	-	-	6	-	-	-
Duke	31	6250	830-1866	.445	445-633	.703	1083-34.9	596-17	439	417	113	186	2336-75.4
Opp.	31	6250	777-1778	.437	448-647	.692	1103-35.6	586-na	401	495	106	177	2163-69.8
Three-Poi	nt Fi	eld Goal	ls (231-615,	.376): C	collins (79-1	79, .441)	; Capel (73-2	21, .330); F	rice (4	14-112,	.393);	Wojcie	chowski (19-68

Three-Point Field Goals (231-615, .376): Collins (79-179, .441); Capel (73-221, .330); Price (44-112, .393); Wojciechowski (19-68, .279); Wallace (14-32, .438); Perry (1-1, 1,000); Heaps (1-2, .500). Dunks (63): Newton 23; Domzalski 13; Capel 10; Price 9; Wallace 6; Moore 4; Christensen 1; Singleton 1. Charges Taken (38): Newton 16; Wallace 9; Collins 6; Capel 4; Domzalski 3; Wojciechowski 3; Brunson 1; Moore 1.

1996-97					DE	CUBL	· 2/1-0· H	∩MF+ 15	-2· A	wav.	7-10	NEII.	TRAL: 2-3
Player	G	MP	FG-FGA	Pct	FT-FTA	Pct	Reb-Ava	PF-DQ	Ast	TO	BS.	St	Pts-Ava
*Langd.	33	972	137-308	.445	113-126	.897	97-2.9	56-0	68	50	10	33	473-14.3
*Capel	33	880	142-309	.460	72-116	.621	91-2.8	68-3	85	74	5	32	408-12.4
*McLeod	33	797	142-290	.490	81-102	.794	175-5.3	105-5	29	57	34	30	392-11.9
Newton	30	688	111-197	.563	89-132	.674	184-6.1	67-2	18	36	32	26	311-10.4
Price	33	706	106-269	.394	65-98	.663	90-2.7	61-1	28	45	5	22	309-9.4
*Wojo	33	1032	66-149	.443	56-73	.767	100-3.0	81-4	176	58	0	82	229-6.9
*Carraw.	31	503	72-125	.576	27-47	.574	97-3.1	39-0	34	29	21	22	171-5.5
Chappell	32	383	52-146	.356	18-39	.462	54-1.7	34-0	17	24	2	8	146-4.6
Wallace	30	363	33-77	.429	19-26	.731	53-1.8	60-0	4	21	9	15	96-3.2
James	17	144	15-36	.417	11-20	.550	34-2.0	16-0	8	14	4	8	46-2.7
Domzalski	13	112	12-19	.632	4-8	.500	19-1.5	26-2	1	6	7	1	28-2.2
Singleton	8	28	5-10	.500	2-6	.333	2-0.3	8-0	2	1	2	0	12-1.5
Caldbeck	8	21	2-3	.667	2-2	1.000	3-0.4	1-0	0	1	0	0	6-0.8
Heaps	8	21	0-0	.000	2-6	.333	0-0.0	3-0	3	3	0	1	2-0.3
TEAM	-	-	-	-	-	-	118-3.6	-	-	4	-	-	-
Duke	33	6650	895-1938	.462	561-801	.700	1117-33.8	625-17	473	424	131	280	2629-79.7
Opp.	33	6650	789-1868	.422	458-675	.679	1209-36.6	679-na	402	600	94	183	2185-66.2
Three-Poir	nt Fi	eld Goal:	s (278-714, .:	389): La	angdon (86-	195, .44	l); Capel (52-1	119, .437); V	Vojcied	howsk	i (41-10	4, .394); Price (32-108

Three-Point Field Goals (278-714, .389): Langdon (86-195, .441); Capel (52-119, .437); Wojciechowski (41-104, .394); Price (32-108, .296); McLeod (27-72, .375); Chappell (24-73, .329); Wallace (11-25, .440); James (5-16, .313); Carrawell (0-2, .000). Dunks (78): Carrawell 24; Newton 20; McLeod 15; Capel 6; Price 5; Chappell 3; Domzalski 3; James 1; Wallace 1. Charges Taken (47): Wallace 10; Wojciechowski 10; Capel 9; McLeod 7; Langdon 4; Chappell 2; Domzalski 2; Newton 2; Carrawell 1.

1997-98					RE	CORD	: 32-4; H	OME: 15	-0; A	WAY:	10-2	; NEU	ITRAL: 7-2
Player	G	MP	FG-FGA	Pct	FT-FTA	Pct	Reb-Avg	PF-DQ	Ast	T0	BS	St	Pts-Avg
*McLeod	36	852	196-397	.494	113-160	.706	201-5.6	102-2	49	68	26	42	549-15.3
*Langdon	36	1035	171-385	.444	101-114	.886	104-2.9	77-0	70	58	8	22	528-14.7
*Brand	21	493	100-169	.592	81-134	.604	154-7.3	53-1	10	34	27	32	281-13.4
*Carrawell	32	710	121-251	.482	66-103	.641	117-3.7	38-0	35	49	23	19	322-10.1
Avery	35	674	102-239	.427	61-82	.744	69-2.0	54-0	87	60	1	34	297-8.5
Battier	36	887	96-178	.539	79-108	.731	230-6.4	67-0	40	25	53	51	275-7.6
Chappell	36	518	91-196	.464	39-64	.609	71-2.0	76-1	20	28	4	19	257-7.1
*Wojo	36	1016	70-181	.387	47-64	.734	87-2.4	80-1	164	64	0	74	241-6.7
Burgess	36	453	64-126	.508	26-77	.338	114-3.2	46-0	19	26	23	21	155-4.3
James	6	41	6-14	.429	7-9	.778	9-1.5	5-0	0	6	1	4	21-3.5
Domzalski	26	258	34-60	.567	12-21	.571	72-2.8	49-1	- 1	12	14	7	80-3.1
Price	21	167	22-62	.355	11-17	.647	23-1.1	16-0	12	8	1	9	56-2.7
Singleton	19	46	5-9	.556	3-5	.600	12-0.6	4-0	3	3	2	1	13-0.7
Simpson	15	28	2-10	.200	0-0	.000	4-0.3	2-0	1	2	0	0	4-0.3
Heaps	12	22	1-1	1.000	1-2	.500	4-0.3	1-0	3	1	0	4	3-0.3
TEAM	-	-	-	-	-	-	106-2.9	-	-	4	-	-	-
Duke	36	7200	1081-2278	.475	647-946	.740	1377-38.3	670-6	514	448	183	339	3082-85.6
Opp.	36	7200	841-2045	.411	470-712	.660	1272-35.3	782-na	454	716	110	199	2308-64.1
Th D . !.	4 50	-140	- (272 720	2001-1		215 20	NEX. 144 - 1 - 1 1-	L: /E 4	120 2	001.11	dere de	44 107	441). Ch II

Three-Point Field Goals (273-739, .369): Langdon (85-215, .395); Wojciechowski (54-139, .388); McLeod (44-107, .411); Chappell (36-83, .434); Avery (32-108, .296); Carrawell (14-38, .368); Battier (4-24, .167); James (2-4, .500); Burgess (1-5, .200); Price (1-12, .083); Simpson (0-4, .000), Dunks (106); Carrawell 22; Burgess 20; Brand 18; Battier 14; McLeod 10; Chappell 7; Domzalski 7; Price 2; Avery 2; James 1; Langdon 1; Singleton 1. Charges Taken (47): Battier 29; Langdon 6; McLeod 5; Wojciechowski 3; Chappell 7; Avery 1; Domzalski 1; Singleton 1. Forced Five-Second Calls (24): Wojciechowski 13; Langdon 5; Battier 1; Avery 1; Chappell 1; James 1; McLeod 1; Price 1.

1998-99)				RE	CORE): 37-2; H(ME: 14	-0; A	WAY:	10-0	; NEU	TRAL: 13-2
Player	G	MP	FG-FGA	Pct	FT-FTA	Pct	Reb-Avg	PF-DQ	Ast	T0	BS	St	Pts-Avg
*Brand	39	1141	255-411	.620	181-256	.707	382-9.8	97-1	41	67	86	49	691-17.7
*Langd.	36	1117	191-413	.462	128-152	.842	123-3.4	84-0	69	64	3	52	622-17.3
*Avery	39	1210	201-416	.483	102-126	.810	137-3.5	86-1	196	102	- 1	57	580-14.9
*Magge.	39	691	137-261	.525	111-155	.716	151-3.9	99-3	59	80	15	29	414-10.6
*Carraw.	39	1116	144-317	.454	79-137	.577	188-4.9	71-1	130	84	34	30	386-9.9
Battier	37	881	114-209	.545	71-98	.724	180-4.9	78-2	55	32	43	65	338-9.1
Burgess	39	608	86-140	.614	38-70	.543	154-3.9	79-2	30	36	35	23	212-5.4
James	39	573	69-152	.454	43-65	.662	102-2.6	52-1	34	53	6	26	196-5.0
Domzalski	30	296	39-73	.534	37-52	.712	90-3.0	53-1	8	25	20	14	115-3.8
Bryant	13	30	3-9	.333	1-4	.250	3-0.2	3-0	2	3	0	1	8-0.6
Simpson	26	80	1-8	.125	8-14	.571	9-0.3	5-0	4	9	0	1	10-0.4
J. Cald.	20	49	3-10	.300	1-6	.167	12-0.6	4-0	3	4	1	1	7-0.4
R. Cald.	12	23	1-3	.333	0-0	.000	4-0.3	2-0	0	1	0	0	2-0.2
Heaps	4	10	0-0	.000	0-0	.000	2-0.5	0-0	2	2	1	1	0-0.0
TEAM	-	-	-	-	-	-	108-2.8	-	-	10	-	-	-
Duke	39	7825	1244-2422	.514	800-1135	.705	1645-42.2	713-12	633	572	245	349	3581-91.8
Opp.	39	7825	972-2486	.391	484-730	.663	1303-33.4	895-na	468	690	100	274	2619-67.2
Thron-Dair	-+ Fi	ald Can	le (202-720	2061.	Lanadon (11	2-2E /	441). Avory (74_10E //1	1\- Dat	ior /20	0-04	41E). Ma	agotto (20-04

Three-Point Field Goals (293-739, .396): Langdon (112-254, .441); Avery (76-185, .411); Battier (39-94, .415); Maggette (29-84, .345); Carrawell (19-55, .345); James (15-52, .288); Burgess (2-4, .500); Bryant (1-3, .333); R. Caldbeck (0-2, .000); Simpson (0-6, .000). Dunks (162): Brand 50; Burgess 34; Maggette 29; Carrawell 23; James 12; Domzalski 10; Battier 4; Avery 1. Charges Taken (56): Battier 36; Langdon 7; James 3; Brand 3; Maggette 2; Domzalski 1; Simpson 1. Forced Five-Second Calls (9): Avery 4; Langdon 3; Brand 1; Maggette 1.

1999-00)				RE	CORD	: 29-5; H	OME: 13	-2; A	WAY:	9-0	; NEU	TRAL: 7-3
Player	G	MP	FG-FGA	Pct	FT-FTA	Pct	Reb-Avg	PF-DQ	Ast	T0	BS	St	Pts-Avg
*Battier	34	1206	190-383	.496	134-164	.817	192-5.6	71-3	72	44	70	68	593-17.4
*Carraw.	34	1212	205-422	.486	137-176	.778	206-6.1	58-0	110	69	36	34	576-16.9
*Williams	34	1157	179-427	.419	61-89	.685	143-4.2	86-1	220	139	6	81	492-14.5
*Boozer	34	807	164-267	.614	115-155	.742	213-6.3	90-3	37	54	23	37	443-13.0
*James	34	970	136-290	.469	55-77	.714	153-4.5	71-3	63	63	8	47	373-11.0
Dunleavy	30	724	97-211	.460	45-61	.738	128-4.3	53-1	50	61	14	33	273-9.1
Horvath	32	269	36-76	.474	14-18	.778	58-1.8	40-0	10	13	6	13	104-3.3
Christen.	31	295	20-51	.392	21-36	.583	70-2.3	52-1	10	11	11	7	61-2.0
Sanders	25	144	12-24	.500	22-34	.647	29-1.2	17-0	1	9	17	4	46-1.8
Buckner	20	68	3-6	.500	10-17	.588	9-0.5	6-0	8	2	0	5	19-1.0
Caldbeck	8	15	1-5	.200	2-4	.500	2-0.3	0-0	0	0	0	1	5-0.6
Simpson	17	46	2-10	.200	2-2	1.000	3-0.2	5-0	3	6	0	3	7-0.4
Borman	10	12	0-0	.000	0-0	.000	1-0.1	3-0	0	0	0	0	0-0.0
TEAM	-	-	-	-	-	-	106-3.1	-	-	9	-	-	-
Duke	34	6925	1045-2172	.481	618-833	.742	1313-38.6	552-12	584	480	191	333	2992-88.0
Opp.	34	6925	934-2238	.417	360-537	.670	1283-37.7	690-na	472	607	123	240	2425-71.3

Three-Point Field Goals (284-742, .383): Battier (79-178, .444); Williams (73-206, .354); James (46-122, .377); Dunleavy (34-97, .351); Carrawell (29-77, .377); Horvath (18-50, .360); Buckner (3-4, .750); Caldbeck (1-3, .333); Simpson (1-5, .200). Dunks (113): Boozer 40; Carrawell 23; Battier 15; James 12; Williams 8; Dunleavy 6; Sanders 4; Christensen 3; Horvath 2. Charges Taken (36): Battier 20; Dunleavy 10; James 3; Boozer 1; Sanders 1; Williams 1. Forced Five-Second Calls (12): Williams 6; Carrawell 3; Dunleavy 1; James 1; Horvath 1.

2000-0	1				RE	CORD	: 35-4; H	OME: 13	-2; A	WAY:	8-1;	NEUT	RAL: 14-1
Player	G	MP	FG-FGA	Pct	FT-FTA	Pct	Reb-Avg	PF-DQ	Ast	TO	BS	St	Pts-Avg
*Williams	39	1240	285-603	.473	139-211	.659	128-3.3	87-0	237	154	5	78	841-21.6
*Battier	39	1363	251-533	.471	152-191	.796	285-7.3	80-3	72	60	88	82	778-19.9
*Boozer	32	820	160-265	.604	105-146	.719	208-6.5	91-2	40	38	28	28	425-13.3
*Dunleavy	39	1137	184-388	.474	68-98	.694	222-5.7	81-1	103	80	15	53	493-12.6
*James	39	1085	161-326	.494	115-144	.799	202-5.2	78-0	42	63	8	62	480-12.3
Duhon	39	1085	92-217	.424	52-80	.650	124-3.2	65-0	174	61	1	77	280-7.2
Sweet	7	79	13-27	.481	2-6	.333	18-2.6	6-0	4	4	1	6	29-4.1
Horvath	6	54	7-23	.304	1-1	1.000	14-2.3	7-0	3	5	3	2	17-2.8
Sanders	35	373	28-60	.467	31-60	.517	63-1.8	72-2	7	21	32	3	87-2.5
Christen.	30	253	17-29	.586	14-32	.438	70-2.3	62-3	3	16	8	10	48-1.6
Love	21	130	9-17	.529	10-17	.588	33-1.6	21-1	2	6	6	4	28-1.3
Simpson	22	32	6-18	.333	5-8	.625	11-0.5	2-0	4	6	0	1	20-0.9
Borman	7	17	2-5	.400	1-1	1.000	2-0.3	1-0	1	2	0	0	6-0.9
Buckner	23	83	2-12	.167	1-4	.250	10-0.4	5-0	7	14	1	5	5-0.2
Caldbeck	13	35	0-7	.000	1-3	.333	7-0.5	1-0	2	0	0	0	1-0.1
TEAM	-	-	-	-	-	-	108-2.8	-	-	1	-	-	-
Duke	39	7825	1217-2530	.481	697-1002	.696	1505-38.6	659-12	701	531	196	411	3538-90.7
Opp.	39	7825	1028-2471	.416	487-701	.695	1461-37.5	848-na	517	752	117	282	2750-70.5
Three-Poi	nt Fi	eld Goal	s (407-1057,	.385):	Williams (13	2-309, .	427); Battier	(124-296, .4	119); D	unleav	y (57-1	53, .373); Duhon (44-
122, .361); .	Jame	s (43-13	7, .314); Simps	on (3-1	0, .300); Ho	rvath (2	-12, .167); Bor	man (1-3, .	333); 9	weet (1-5, .20	00); Lov	re (0-1, .000);
Buckner (0). ,3-(000); Ca	ldbeck (0-6, .	000). D	unks (130):	Boozer	35; James 2	4; Williams	18; Ba	ttier 16	5; Dunl	eavy 13	; Sanders 10;
Christense	en 6;	Duhon 5	; Love 3; Swe	et 1. Ch	arges Take	n (58):	Battier 26; W	illiams 9; [)unlea	vy 8; J	ames	5; Booz	er 3; Duhon 2;
Sanders 2	Hor	vath 1; L	ove 1; Sweet 1	. Force	d Five-Seco	nd Call	s (7): Duhon	4; William:	s 2; Ba	ttier 1.			

2001-02					RE	CORD	: 31-4; H(OME: 13	-0; A	WAY:	7-3;	NEUT	RAL: 11-1
Player	G	MP	FG-FGA	Pct	FT-FTA	Pct	Reb-Avg	PF-DQ	Ast	T0	BS	St	Pts-Avg
*Williams	35	1175	249-545	.457	140-207	.676	124-3.5	80-1	187	131	3	76	746-21.3
*Boozer	35	993	230-346	.665	178-236	.754	303-8.7	107-2	38	65	21	31	638-18.2
*Dunleavy	35	1133	218-451	.483	81-119	.681	251-7.2	79-2	72	61	26	80	605-17.3
*Jones	35	1011	153-303	.505	74-102	.725	146-4.2	101-3	40	58	17	29	392-11.2
*Duhon	35	1229	100-244	.410	59-83	.711	109-3.1	68-0	208	92	3	82	313-8.9
Ewing	35	638	80-167	.479	35-51	.686	78-2.2	79-0	47	29	1	32	227-6.5
Sanders	31	242	19-34	.559	12-25	.480	51-1.6	44-0	5	17	17	5	50-1.6
Christen.	23	133	11-24	.458	13-19	.684	36-1.6	27-0	3	3	7	2	35-1.5
Horvath	31	247	14-45	.311	16-32	.500	66-2.1	40-0	9	22	15	5	45-1.5
Means	10	31	4-8	.500	1-2	.500	10-1.0	3-0	1	3	0	2	11-1.1
Causey	12	47	4-10	.400	3-6	.500	8-0.7	8-0	3	5	1	3	13-1.1
Love	16	59	4-10	.400	6-12	.500	18-1.1	8-0	2	3	2	2	14-0.9
Buckner	22	72	6-21	.286	6-10	.600	6-0.3	11-0	10	5	0	3	19-0.9
Borman	7	15	1-1	1.000	1-2	.500	6-0.9	0-0	0	2	0	0	4-0.6
TEAM	-	-	-	-	-	-	91-2.8	2	-	5	-	-	-
Duke	35	7025	1093-2209	.495	625-906	.690	1303-37.2	657-8	625	501	113	352	3112-88.9
Opp.	35	7025	892-2119	.421	469-681	.689	1266-36.2	747-na	442	693	103	248	2421-69.2

2002-0	3				RE	CORD	: 26-7; H	OME: 15	-0; A	WAY:	3-6;	NEU'	FRAL: 8-1
Player	G	MP	FG-FGA	Pct	FT-FTA	Pct	Reb-Avg	PF-DQ	Ast	TO	BS	St	Pts-Avg
*Jones	33	1014	198-421	.470	140-187	.749	180-5.5	101-4	29	63	18	38	583-17.7
*Redick	33	1013	149-361	.413	102-111	.919	81-2.5	57-2	67	54	2	38	495-15.0
*Ewing	33	920	126-293	.430	101-123	.821	104-3.2	80-3	45	67	5	42	395-12.0
*Duhon	33	1188	102-264	.386	66-96	.688	106-3.2	59-0	212	98	5	62	305-9.2
*Williams	33	633	95-184	.516	80-128	.625	195-5.9	102-5	15	60	52	23	270-8.2
Randol.	26	351	65-129	.504	56-82	.683	101-3.9	59-2	9	16	24	14	193-7.4
Sanders	33	589	58-103	.563	37-78	.474	173-5.2	102-6	14	38	54	17	153-4.6
Horvath	30	405	45-90	.500	19-27	.704	87-2.9	52-0	16	18	11	14	117-3.9
Dockery	33	345	39-93	.419	28-45	.622	47-1.4	61-0	32	35	0	34	110-3.3
Thomp.	16	59	7-13	.538	6-7	.857	8-0.5	9-0	0	4	5	1	20-1.3
Melchi.	21	71	8-20	.400	1-3	.333	14-0.7	9-0	1	0	2	2	22-1.0
Buckner	19	37	5-9	.556	1-4	.250	5-0.3	4-0	2	2	0	0	12-0.6
Johnson	5	9	0-0	.000	1-4	.250	0-0.0	2-0	1	0	0	0	1-0.2
Means	7	16	0-1	.000	1-2	.500	4-0.6	0-0	1	0	0	1	1-0.1
TEAM	-	-	-	-	-	-	101-3.1	1	-	7	-	-	-
Duke	33	6650	897-1981	.453	639-897	.712	1206-36.5	698-22	444	462	178	286	2677-81.1
Opp.	33	6650	820-1893	.433	498-712	.699	1160-35.2	745-na	400	592	134	206	2298-69.6
Thron-Dai	nt Ei	old Cool	c (244-672	2621- [odick (OE-2	20 200). Ionoc (47-	110 2001-	Ewina	(42-10E	400)	· Dubo	(2E-120 272)

Three-Point Field Goals (244-672, .363): Redick (95-238, .399); Jones (47-118, .398); Ewing (42-105, .400); Duhon (35-128, .273); Horvath (8-34, .235); Randolph (7-19, .368); Melchionni (5-15, .333); Dockery (4-11, .364); Buckner (1-3, .333); Williams (0-1, .000). Dunks (118): Jones 35; Sanders 25; Williams 22; Randolph 12; Ewing 12; Horvath 7; Duhon 3; Thompson 2. Charges Taken (60): Jones 16; Sanders 9; Duhon 9; Redick 6; Williams 6; Randolph 4; Horvath 3; Dockery 2; Ewing 2; Thompson 2; Melchionni 1. Forced Five-Second Calls (11): Duhon 4; TEAM 3; Ewing 2; Randolph 1.

2003-0	4				RE	CORD	: 31-6; HO	OME: 14	-1; AV	YAY: 8	3-2; 1	NEUT	RAL: 9-3
Player	G	MP	FG-FGA	Pct	FT-FTA	Pct	Reb-Avg	PF-DQ	Ast	TO	BS	St	Pts-Avg
*Redick	37	1152	172-407	.423	143-150	.953	115-3.1	78-0	58	70	3	27	589-15.9
*Deng	37	1149	210-442	.475	98-138	.710	255-6.9	82-0	68	83	39	49	558-15.1
*Ewing	37	1131	151-362	.417	92-124	.742	96-2.6	107-5	69	64	5	62	468-12.6
*Williams	37	963	164-280	.586	138-200	.690	314-8.5	120-6	34	87	111	36	468-12.6
*Duhon	37	1311	138-308	.448	65-90	.772	150-4.1	76-1	225	104	7	80	370-10.0
Randol.	37	709	94-159	.591	70-105	.667	168-4.5	109-3	20	51	61	26	260-7.0
Dockery	27	571	46-112	.411	17-33	.515	50-1.4	64-1	47	26	1	56	112-3.0
Thomp.	3	11	2-3	.667	3-4	.750	1-0.3	3-0	0	0	1	0	7-2.3
Horvath	34	218	22-43	.512	19-33	.576	51-1.5	39-2	6	8	10	8	64-1.9
Melchi.	27	145	13-33	.394	5-5	1.000	19-0.7	14-0	4	6	2	3	40-1.5
Johnson	13	28	4-4	1.000	3-4	.750	6-0.5	1-0	1	1	0	1	11-0.8
Borman	16	34	2-3	.667	2-4	.500	3-0.2	2-0	4	4	0	1	7-0.4
Davidson	11	19	0-3	.000	0-0	.000	1-0.1	0-0	0	1	0	1_	0-0.0
Pagliuca	4	9	0-2	.000	0-0	.000	1-0.3	1-0	0	0	0	0	0-0.0
TEAM	-	-	-	-	-	-	121-3.3	2	-	6	-	-	_
Duke	37	7450	1018-2161	.471	655-890	.736	1351-36.5	399-18	536	511	240	340	2954-79.8
Opp.	37	7450	876-2154	.407	478-689	.694	1265-34.2	776-na	436	637	124	244	2406-65.0
Three-Poir	nt Fie	eld Goal	s (263-722,	.364):	Redick (102-	258, .39	95); Ewing (74	4-180, .411)	; Deng	(40-111	, .360)	; Duho	n (29-96, .302)
Melchionn	(9-2	5, .360);	Randolph (2-10, .20	0); Borman	(1-2, .50	00); Horvath	(1-7, .143);	Docke	ry (3-2	5, .120); Pagli	uca (0-1, .000)

Davidson (0-2, .000) Dunks (95): Williams 36, Deng 28, Randolph 25, Duhon 2, Horavth 2, Ewing 2. Charges Taken (47): Randolph 15; Redick 9; Deng 7; Duhon 7; Williams 4; Ewing 2; Melchionni 1; Dockery 1; Horvath 1. Forced Five-Second Calls (5): Duhon 3; Dockery 1; Randolph 1.

2004-0	5				RE	CORD	: 27-6; H	OME: 14	-1; A\	VAY:	5-4;	NEUT	RAL: 8-1
Player	G	MP	FG-FGA	Pct	FT-FTA	Pct	Reb-Avg	PF-DQ	Ast	T0	BS	St	Pts-Avg
*Redick	33	1231	202-495	.408	196-209	.938	108-3.3	37-0	86	82	2	35	721-21.8
*Williams	33	1109	191-328	.582	131-198	.662	369-11.2	96-3	31	85	122	42	513-15.5
*Ewing	33	1138	181-424	.427	74-107	.692	104-3.2	99-4	132	98	13	65	505-15.3
*Melchi.	33	716	80-197	.406	36-56	.643	111-3.4	69-5	30	35	5	23	253-7.7
*Nelson	33	634	66-165	.400	59-111	.532	150-4.5	63-2	27	47	9	28	206-6.2
Dockery	27	720	52-109	.477	40-52	.769	76-2.8	81-4	61	40	8	43	168-6.2
Randolph	29	548	46-117	.393	32-60	.533	125-4.3	89-4	27	30	44	30	127-4.4
McClure	25	184	17-39	.436	8-15	.533	34-1.4	15-0	11	10	8	9	43-1.7
Love	21	215	15-32	.469	3-7	.429	57-2.7	39-2	11	10	5	12	33-1.6
Johnson	22	87	3-5	.600	2-2	1.000	25-1.1	17-0	4	2	4	0	8-0.4
Davidson	18	32	0-2	.000	4-4	1.000	4-0.2	4-0	1	0	0	0	4-0.2
Perkins	5	5	0-1	.000	0-0	.000	1-0.2	2-0	0	1	0	0	0-0.0
Novick	2	0	0-0	.000	0-0	.000	0-0.0	1-0	0	0	0	0	0-0.0
Pagliuca	5	6	0-1	.000	0-0	.000	0-0.0	0-0	0	0	0	0	0-0.0
TEAM	-	-	-	-	-	-	97-2.9	2	-	14	-	-	-
Duke	33	6625	853-1915	.445	585-821	.713	1261-38.2	612-24	421	454	220	287	2581-78.2
Opp.	33	6625	783-2006	.390	459-643	.714	1208-36.6	698-na	328	511	132	247	2153-65.2
Thron-Dai	nt Ei	old Cool	c /200-762	2001- 0	odick /121-2	00 403). Ewina (60.	100 247)	Molchi	onni (I	7-144	204)- [lockory (24-E4

Three-Point Field Goals (290-763, .380): Redick (121-300, .403); Ewing (69-199, .347); Melchionni (57-144, .396); Dockery (24-56, .429); Nelson (15-47, .319); Randolph (3-13, .231); McClure (1-3, .333); Love (0-1, .000). Dunks (74): Williams 30, Ewing 17, Randolph 14, Nelson 7, Love 4, McClure 2, Melchionni 2. Charges Taken (49): Randolph 22; Melchionni 6; Dockery 5; Redick 5; Love 4; Williams 3; Ewing 2; Nelson 1; McClure 1. Forced Five-Second Calls (7): Dockery 2; Nelson 2; Ewing 2; Redick 1.

2005-0	6				RE	CORD	: 32-4; H	OME: 14	-1; A	WAY:	9-2;	NEUT	RAL: 9-1
Player	G	MP	FG-FGA	Pct	FT-FTA	Pct	Reb-Avg	PF-DQ	Ast	T0	BS	St	Pts-Avg
*Redick	36	1336	302-643	.470	221-256	.863	71-2.0	54-0	95	90	2	52	964-26.8
*Williams	36	1198	237-411	.577	201-270	.744	384-10.7	114-2	39	89	137	60	677-18.8
*McRoberts	36	883	115-190	.605	77-116	.664	189-5.3	107-3	53	51	46	41	312-8.7
Nelson	24	517	61-134	.455	24-37	.649	82-3.4	49-1	29	42	3	20	171-7.1
*Dockery	36	1069	93-200	.465	36-52	.692	108-3.0	89-1	94	48	4	61	256-7.1
*Paulus	36	1163	72-193	.373	76-97	.784	101-2.8	79-2	187	118	0	56	242-6.7
*Melchi.	36	717	64-176	.364	38-57	.667	116-3.2	76-1	33	26	5	35	206-5.7
Pocius	28	172	16-33	.485	5-8	.625	8-0.3	20-1	13	12	0	8	42-1.5
Boykin	26	70	8-17	.471	9-10	.900	20-0.8	16-0	2	7	4	2	25-1.0
Boateng	20	50	6-7	.857	2-2	1.000	12-0.6	11-0	1	5	0	1	14-0.7
Perkins	6	12	1-2	.500	0-0	.000	1-0.2	0-0	0	0	0	0	3-0.5
Johnson	13	23	3-3	1.000	0-0	.000	4-0.3	6-0	0	2	1	0	6-0.5
J.Davidson	10	11	1-2	.500	0-0	.000	1-0.1	0-0	0	1	0	1	3-0.3
Pagliuca	1	4	0-0	.000	0-0	.000	0-0.0	0-0	0	0	0	0	0-0.0
TEAM	-	-	-	-	-	-	107-3.0	0	-	5	-	-	-
Duke	36	7225	979-2011	.487	689-905	.761	1204-33.4	621-11	546	496	202	337	2921-81.1
0	20	7225	051 2215	420	400 (12	(17	1201 27 1	700	420	EOO	122	250	2452 (01

 Opp.
 36
 7225
 951-2215
 .429
 408-612
 .667
 1301-36.1
 760-na
 438
 582
 133
 258
 2453-68.1

 Three-Point Field Goals (274-709, .386): Redick (139-330, .421); Melchionni (40-125, .320); Dockery (34-86, .395); Nelson (25-61, .326)
 .410); Paulus (22-70, .314); McRoberts (5-13, .385); Pocius (5-16, .313); Williams (2-6, .333); J. Davidson (1-1, 1.000); Perkins (1-1, 1.000). Dunks (79): Williams 58, McRoberts 54, Nelson 5, Boateng 2, Redick 2, Melchionni 1. Charges Taken (30): Redick 12; Melchionni 11; Williams 7; Paulus 5; Pocius 4; Dockery 4; Nelson 4; McRoberts 1. Forced Five-Second Calls (9): Dockery 3; Paulus 3; Nelson 2, TEAM 1.

7				RE	CORD	: 22-11; H	OME: 15	-4; /	WAY:	5-4;	NEU	TRAL: 2-3
G	MP	FG-FGA	Pct	FT-FTA	Pct	Reb-Avg	PF-DQ	Ast	TO	BS	St	Pts-Avg
33	1052	174-364	.478	73-123	.593	177-5.4	76-2	66	82	17	44	465-14.1
33	1164	164-327	.502	97-146	.664	260-7.9	83-2	114	80	82	39	430-13.0
33	1112	113-284	.398	115-136	.846	110-3.3	57-1	61	52	5	39	402-12.2
33	1068	130-285	.456	61-81	.753	73-2.2	94-4	124	101	2	38	389-11.8
32	618	87-193	.451	37-59	.627	92-2.9	46-1	35	43	10	16	219-6.8
33	716	54-110	.491	26-42	.619	163-4.9	68-2	18	41	24	39	138-4.2
31	463	46-81	.568	32-54	.593	76-2.5	84-1	1	43	3	17	124-4.0
32	235	33-63	.524	32-48	.667	71-2.2	37-0	6	37	9	4	98-3.1
27	193	19-44	.432	6-7	.857	15-0.6	24-0	8	18	1	3	52-1.9
3	30	2-2	1.000	0-0	.000	12-4.0	5-0	0	1	3	2	4-1.3
11	15	0-1	.000	2-2	1.000	3-0.3	2-0	0	2	0	0	2-0.2
3	2	0-0	.000	0-0	.000	0-0.0	1-0	0	0	0	0	0-0.0
1	2	0-0	.000	0-0	.000	0-0.0	0-0	0	0	0	0	0-0.0
3	5	0-0	.000	0-0	.000	0-0.0	0-0	0	0	1	0	0-0.0
0	0	0-0	.000	0-0	.000	0-0.0	0-0	0	0	0	0	0-0.0
-	-	-	-	-	-	113-3.4	0	-	9	-	-	-
33		822-1754	.469	481-698	.689	1165-35.3	577-13	433	509	157	241	2323-70.4
33		765-1812	.422	378-536	.705	1004-30.4	654-16	375	491	115	251	2047-62.0
ıt Fie	eld Goals	(198-520,	.381): Pa	aulus (68-15	51, .450),	Scheyer (61-	167, .365),	Nelso	n (44-12	21, 364), Hend	lerson (8-25,
ıs (8	-26, 308), McRoberts	(5-23,	217), McClu	re (4-7, .	571). Dunks (117): McRo	berts	42, Nel	son 34	, Hend	erson 21, Mc-
	G 33 33 33 33 32 33 31 32 27 3 11 3 0 - 33 33 34 15 15 16 17 18 18 18 18 18 18 18 18 18 18 18 18 18	G MP 33 1052 33 1052 33 1052 33 1058 32 618 31 463 32 235 27 193 3 30 11 15 3 2 21 1 2 3 5 0 0 0 33 33 t Field Goals Is (8-26, 308)	G MP F6-FGA 33 1052 174-364 33 1164 164-327 33 1106 130-284 33 1068 130-285 32 2618 87-193 31 463 46-81 32 235 33-63 30 2-2 11 15 0-1 3 2 0-0 1 2 0-0 3 5 0-0 0 0 0-0 3 822-1754 33 765-1812 33 822-1754 33 765-1812 15 Field Goals (198-520, to 198-520, to 198-520	G MP FG-FGA Pct Pct 33 1052 174-364 4.78 33 1164 164-327 502 33 1112 113-284 .398 33 1068 130-285 .456 33 716 54-110 .491 31 463 46-81 .568 32 235 33-63 .524 27 193 19-44 .432 3 30 2-2 1,000 11 15 0-1 .000 3 2 0-0 .000 3 5 0-0 .000 3 5 0-0 .000 0 0 0-0 .000 3 765-1812 .422 33 765-1812 .422 15 Field Goals (198-522) .381): Pc 15 Field Goals (198-522) .381): Pc	G MP FG-FGA Pct FT-FTA 33 1052 174-364 4/8 73-123 33 1164 164-327 502 97-146 33 1112 113-284 398 115-136 33 1068 130-285 456 61-81 32 618 87-193 451 37-59 33 716 54-110 491 26-42 31 463 46-81 .568 32-54 32 235 33-63 .524 32-48 27 193 19-44 432 67- 3 30 2-2 1,000 0-0 11 15 0-1 ,000 2-2 3 2 0-0 ,000 0-0 1 2 0-0 ,000 0-0 3 5 0-0 ,000 0-0 0 0 0-0 ,00 0-0 0	G MP FG-FGA Pct FF-FTA Pct 33 1052 174-364 4.78 73-123 .953 33 1164 164-327 .502 97-146 .664 33 1112 113-284 .398 115-136 .846 33 1068 130-285 .456 61-81 .753 32 618 87-193 .451 37-59 .627 33 716 54-110 .491 26-42 .619 31 463 46-81 .568 32-54 .593 32 235 33-63 .524 32-48 .667 3 30 2-2 1.000 0-0 .000 31 20 0-0 .000 -0 .000 31 22 0-0 .000 0-0 .000 3 2 0-0 .000 0-0 .000 3 2 0-0 .000 <t< td=""><td>G MP FG-FGA Pct FT-FTA Pct Reb-Avg 33 1052 174-364 478 73-123 .593 177-54 33 1164 164-327 .502 97-146 .664 .260-79 33 1112 113-284 .398 .115-136 .846 .100-3.3 33 1068 130-285 .456 .61-81 .753 .73-2.2 33 716 54-110 .491 .26-42 .619 .163-4.9 33 716 54-110 .491 .26-42 .619 .163-4.9 31 463 .46-81 .568 .32-54 .593 .76-2.5 32 .235 .33-63 .524 .32-48 .667 .71-2.2 31 .946 .32-54 .593 .76-2.5 .32-24 .607 .71-2.2 33 .02-2 .1000 .0-0 .000 .22-1 .000 .300 .22-1 .000 <</td><td>G MP FG-FGA Pct FT-FTA Pct Reb-Avg PF-D0 33 1052 174-364 478 73-123 .593 1177-54 76-2 33 1164 164-327 .502 97-146 .664 260-79 83-2 33 1112 113-284 .398 115-136 .846 110-3.3 57-1 33 1068 130-285 .456 .61-81 .753 .73-2.2 .94-4 33 716 54-110 .491 26-42 .619 163-4.9 68-2 31 463 .46-81 .568 .32-54 .593 .76-2.5 .84-1 32 235 .33-63 .524 .32-48 .667 .71-2.2 .37-0 3 30 2-2 1.000 0-0 .000 12-4.0 5-0 3 30 2-2 1.000 0-0 .000 3-0.3 2-0 3 2 0-0</td><td>G MP FG-FGA Pct FT-TA Pct Reb-My PF-D0 Ast 33 1052 174-364 478 73-123 593 177-54 66 66 33 1164 164-327 502 97-146 664 260-7.9 83-2 114 33 1181 13-284 .398 115-136 .846 110-3.3 57-1 61 33 1068 130-285 .456 61-81 .753 73-22 94-4 124 33 716 54-110 .491 26-42 .619 163-4.9 68-2 18 31 463 46-81 .568 32-54 .593 76-2.5 84-1 1 32 253 33-63 .524 32-88 .667 71-22 37-0 6 3 30 2-2 1.000 0-0 .000 12-4.0 5-0 0 3 2 0.000 0-0</td><td>G MP FG-FGA Pct FF-TTA Pct Reb-wg PF-DQ Ast TO 33 1052 174-364 478 73-123 .593 1177-54 76-2 66 82 33 1164 164-327 .502 .97-146 .664 260-79 .83-22 .114 .80 33 1112 113-284 .398 115-136 .846 110-3.3 .57-1 .61 .52 33 1068 130-285 .456 .61-81 .753 .73-22 .94-4 .124 .101 33 716 54-110 .491 .26-42 .619 163-49 .68-2 .18 .41 31 .463 .46-81 .568 .32-54 .593 .76-2.5 .84-1 .1 .43 32 .235 .33-63 .524 .32-48 .667 .71-2.2 .37-0 .6 .37 27 193 .944 .432 .</td><td>G MP FG-FGA Pct FT-FTA Pct Reb-Avg PF-D0 Ast TO BS 33 1052 174-364 478 73-123 .593 1177-54 76-2 66 82 17 33 1164 164-327 .502 97-146 .664 260-79 83-2 114 80 82 33 1112 113-284 .398 115-136 .846 110-3,3 57-1 61 52 5 33 1068 130-285 .456 .61-81 .753 .73-22 94-4 124 101 2 33 716 54-110 .491 26-42 .619 163-4.9 66-2 18 41 24 31 463 .46-81 .568 .32-54 .593 .76-2.5 .841 1 43 .3 32 235 .33-63 .524 .32-48 .667 .71-22 .37-0 6 .37<td>G MP FG-FGA PCL FT-FTA PCL Reb-Avg PF-DO Ast TO BS St 33 1052 174-364 478 731-23 .593 1177-54 76-2 66 82 17 44 33 1164 164-327 .502 971-46 .664 260-7.9 83-2 114 80 82 39 33 1168 130-285 .456 .6181 .753 .73-22 .94-4 .124 101 2 .38 31 163 .541 .91 .26-42 .627 .92-2.9 .46-1 .35 .43 .10 .10 2 .38 32 .618 .87-193 .451 .37-59 .627 .92-29 .46-1 .35 .43 .10 .16 .43 .10 .16 .32-54 .593 .76-2.5 .84-1 .1 .43 .17 .32 .235 .33-63 .524 .32-8<</td></td></t<>	G MP FG-FGA Pct FT-FTA Pct Reb-Avg 33 1052 174-364 478 73-123 .593 177-54 33 1164 164-327 .502 97-146 .664 .260-79 33 1112 113-284 .398 .115-136 .846 .100-3.3 33 1068 130-285 .456 .61-81 .753 .73-2.2 33 716 54-110 .491 .26-42 .619 .163-4.9 33 716 54-110 .491 .26-42 .619 .163-4.9 31 463 .46-81 .568 .32-54 .593 .76-2.5 32 .235 .33-63 .524 .32-48 .667 .71-2.2 31 .946 .32-54 .593 .76-2.5 .32-24 .607 .71-2.2 33 .02-2 .1000 .0-0 .000 .22-1 .000 .300 .22-1 .000 <	G MP FG-FGA Pct FT-FTA Pct Reb-Avg PF-D0 33 1052 174-364 478 73-123 .593 1177-54 76-2 33 1164 164-327 .502 97-146 .664 260-79 83-2 33 1112 113-284 .398 115-136 .846 110-3.3 57-1 33 1068 130-285 .456 .61-81 .753 .73-2.2 .94-4 33 716 54-110 .491 26-42 .619 163-4.9 68-2 31 463 .46-81 .568 .32-54 .593 .76-2.5 .84-1 32 235 .33-63 .524 .32-48 .667 .71-2.2 .37-0 3 30 2-2 1.000 0-0 .000 12-4.0 5-0 3 30 2-2 1.000 0-0 .000 3-0.3 2-0 3 2 0-0	G MP FG-FGA Pct FT-TA Pct Reb-My PF-D0 Ast 33 1052 174-364 478 73-123 593 177-54 66 66 33 1164 164-327 502 97-146 664 260-7.9 83-2 114 33 1181 13-284 .398 115-136 .846 110-3.3 57-1 61 33 1068 130-285 .456 61-81 .753 73-22 94-4 124 33 716 54-110 .491 26-42 .619 163-4.9 68-2 18 31 463 46-81 .568 32-54 .593 76-2.5 84-1 1 32 253 33-63 .524 32-88 .667 71-22 37-0 6 3 30 2-2 1.000 0-0 .000 12-4.0 5-0 0 3 2 0.000 0-0	G MP FG-FGA Pct FF-TTA Pct Reb-wg PF-DQ Ast TO 33 1052 174-364 478 73-123 .593 1177-54 76-2 66 82 33 1164 164-327 .502 .97-146 .664 260-79 .83-22 .114 .80 33 1112 113-284 .398 115-136 .846 110-3.3 .57-1 .61 .52 33 1068 130-285 .456 .61-81 .753 .73-22 .94-4 .124 .101 33 716 54-110 .491 .26-42 .619 163-49 .68-2 .18 .41 31 .463 .46-81 .568 .32-54 .593 .76-2.5 .84-1 .1 .43 32 .235 .33-63 .524 .32-48 .667 .71-2.2 .37-0 .6 .37 27 193 .944 .432 .	G MP FG-FGA Pct FT-FTA Pct Reb-Avg PF-D0 Ast TO BS 33 1052 174-364 478 73-123 .593 1177-54 76-2 66 82 17 33 1164 164-327 .502 97-146 .664 260-79 83-2 114 80 82 33 1112 113-284 .398 115-136 .846 110-3,3 57-1 61 52 5 33 1068 130-285 .456 .61-81 .753 .73-22 94-4 124 101 2 33 716 54-110 .491 26-42 .619 163-4.9 66-2 18 41 24 31 463 .46-81 .568 .32-54 .593 .76-2.5 .841 1 43 .3 32 235 .33-63 .524 .32-48 .667 .71-22 .37-0 6 .37 <td>G MP FG-FGA PCL FT-FTA PCL Reb-Avg PF-DO Ast TO BS St 33 1052 174-364 478 731-23 .593 1177-54 76-2 66 82 17 44 33 1164 164-327 .502 971-46 .664 260-7.9 83-2 114 80 82 39 33 1168 130-285 .456 .6181 .753 .73-22 .94-4 .124 101 2 .38 31 163 .541 .91 .26-42 .627 .92-2.9 .46-1 .35 .43 .10 .10 2 .38 32 .618 .87-193 .451 .37-59 .627 .92-29 .46-1 .35 .43 .10 .16 .43 .10 .16 .32-54 .593 .76-2.5 .84-1 .1 .43 .17 .32 .235 .33-63 .524 .32-8<</td>	G MP FG-FGA PCL FT-FTA PCL Reb-Avg PF-DO Ast TO BS St 33 1052 174-364 478 731-23 .593 1177-54 76-2 66 82 17 44 33 1164 164-327 .502 971-46 .664 260-7.9 83-2 114 80 82 39 33 1168 130-285 .456 .6181 .753 .73-22 .94-4 .124 101 2 .38 31 163 .541 .91 .26-42 .627 .92-2.9 .46-1 .35 .43 .10 .10 2 .38 32 .618 .87-193 .451 .37-59 .627 .92-29 .46-1 .35 .43 .10 .16 .43 .10 .16 .32-54 .593 .76-2.5 .84-1 .1 .43 .17 .32 .235 .33-63 .524 .32-8<

Clure 8, Thomas 8, Zoubek 3, Pocius 1. Charges Taken (51): Paulus 10, Thomas 9, Henderson 7, Scheyer 6, Nelson 6, McRoberts 5, Pocius 4, Zoubek 2, Boykin 1, McClure 1. Forced Five-Second Calls (8): Paulus 2, Thomas 2, Scheyer 2, Nelson 1, TEAM 1.

2007-08	3				RE	CORD	: 28-6; H	OME: 15	-1; A	WAY:	8-2;	NEU1	TRAL: 5-3
Player	G	MP	FG-FGA	Pct	FT-FTA	Pct	Reb-Avg	PF-DQ	Ast	T0	BS	St	Pts-Avg
*Nelson	34	1051	172-351	.490	110-183	.601	197-5.8	77-2	100	84	11	53	494-14.5
*Singler	34	972	159-348	.457	82-106	.774	198-5.8	104-3	48	75	25	36	451-13.3
*Henderson	34	891	156-329	.474	101-151	.669	160-4.7	70-1	56	68	31	39	433-12.7
Scheyer	34	963	115-259	.444	120-135	.889	134-3.9	56-0	83	37	9	46	397-11.7
*Paulus	34	943	118-279	.423	67-81	.827	73-2.1	85-1	109	55	2	50	386-11.4
Smith	34	500	70-150	.467	40-52	.769	52-1.5	58-0	45	49	5	18	202-5.9
King	34	330	63-152	.414	17-29	.586	68-2.0	32-0	14	19	14	11	186-5.5
*Thomas	32	593	49-97	.505	38-73	.521	105-3.3	97-5	10	33	12	19	136-4.3
Pocius	4	32	5-13	.385	4-4	1.000	9-2.3	2-0	4	3	0	2	16-4.0
Zoubek	25	262	41-69	.594	13-29	.448	86-3.4	43-1	13	20	17	9	95-3.8
McClure	30	268	14-32	.438	2-7	.286	57-1.9	27-0	12	11	7	11	30-1.0
Davidson	13	20	2-5	.400	0-2	.000	0-0.0	2-0	3	2	0	1	4-0.3
TEAM	-	-	-	-	-	-	116-3.4	1	-	6	-	-	-
Duke	36	6825	964-2084	.463	594-852	.697	1255-36.9	654-13	497	462	133	295	2830-83.2
Opp.	33	6825	880-2025	.435	434-646	.672	1252-36.8	761-16	419	625	144	195	2361-69.4

Opp. 33 8625 860-2023 .435 434 646 .072 1222 30.6 16110 417 625 144 155 234 6.7 Three-Point Field Goals (308-816, .377): Paulus (83-196, .423), Scheyer (47-121, .388), Nelson (40-103, 388), Smith (22-57, .386), King (43-114, .377), Singler (51-150, .340), Henderson (20-63, .317), Pocius (2-8, 250), Davidson (0-2, .000), McClure (0-2, .000). Dunks (97): Henderson 45, Nelson 27, Singler 8, Thomas 6, Smith 4, King 3, Zoubek 3, Pocius 1. Charges Taken (86): Singler 19, Thomas 14, Scheyer 12, Henderson 11, King 9, Nelson 7, Paulus 6, McClure 4, Zoubek 2, Smith 2. Forced Five-Second Calls (8): Paulus 4. TEAM 3. Henderson 1. Smith 1.

2008-0	9				RE	CORD	: 30-7; HO	ME: 16	-1; A\	WAY:	6-5;	NEUT	RAL: 8-1
Player	G	MP	FG-FGA	Pct	FT-FTA	Pct	Reb-Avg	PF-DQ	Ast	T0	BS	St	Pts-Avg
*Henderson	37	1098	213-473	.450	143-188	.761	183-4.9	63-1	91	80	28	46	610-16.5
*Singler	37	1193	208-472	.441	124-174	.713	284-7.7	99-2	89	92	38	57	609-16.5
*Scheyer	37	1214	146-368	.397	179-214	.836	134-3.6	62-0	102	57	6	58	550-14.9
*Smith	34	734	98-230	.426	62-73	.849	74-2.2	70-1	58	55	2	32	285-8.4
Thomas	37	689	72-115	.626	52-94	.553	133-3.6	95-2	17	29	10	17	196-5.3
Paulus	36	578	56-150	.373	27-39	.692	46-1.3	52-0	48	29	1	28	176-4.9
Williams	34	563	56-127	.441	23-46	.500	77-2.3	58-0	23	29	1	21	144-4.2
*Zoubek	36	427	61-106	.575	24-29	.828	133-3.7	71-1	15	25	29	15	146-4.1
McClure	36	568	28-54	.519	10-22	.455	125-3.5	47-1	38	14	18	27	67-1.9
Plumlee	24	165	18-38	.474	6-11	.545	34-1.4	37-0	1	20	12	4	42-1.8
Pocius	22	135	11-39	.282	6-7	.857	13-0.6	13-0	7	10	0	6	32-1.5
Czyz	13	51	3-13	.231	2-6	.333	12-0.9	2-0	3	8	1_	0	8-0.6
Johnson	4	10	1-1	1.000	0-1	.000	1-0.3	2-0	0	0	0	0	2-0.5
TEAM	-	-	-	-	-	-	99-2.7	-	-	6	-	-	-
Duke	37	7425	971-2186	.444	658-904	.728	1348-36.4	671-8	492	454	146	311	2867-77.5
Opp.	37	7425	905-2086	.434	446-647	.689	1247-33.7	776-	388	605	143	211	2439-65.9

(41-122, .336), Paulus (37-110, .336), Williams (9-36, .250), McClure (1-6, .167), Pocius (4-26, .154), Czvz (0-3, .000), Dunks (111): Henderson 42, Singler 21, Thomas 14, Williams 11, McClure 7, Smith 7, Plumlee 6, Czyz 1, Pocius 1, Zoubek 1. Charges Taken (73): Henderson 20, Singler 10, Thomas 10, Zoubek 7, McClure 6, Smith 6, Pocius 5, Scheyer 5, Paulus 3, Williams 1. Forced Five-Second Calls (4): TEAM 2, Paulus 1, Williams 1.

2000 10					DE	CODD	. 25 5. 1	OME. 17	Λ. Α	WAV.	г г.	MELL	FDAL. 12 A
2009-10													TRAL: 13-0
Player	G	MP	FG-FGA	Pct	FT-FTA	Pct	Reb-Avg	PF-DQ	Ast	T0	BS	St	Pts-Avg
*Scheyer	40	1470	212-531	.399	194-221	.878	144-3.6	54-0	194	65	10	65	728-18.2
*Singler	40	1436	228-550	.415	166-208	.798	280-7.0	86-1	96	79	32	41	707-17.7
*Smith	38	1349	239-542	.441	122-159	.767	106-2.8	66-0	114	69	9	45	660-17.4
Zoubek	40	746	90-141	.638	43-78	.551	309-7.7	138-8	39	48	31	27	223-5.6
*Mi. Plumlee	40	654	83-148	.561	39-59	.661	197-4.9	103-3	12	43	26	20	206-5.2
*Thomas	40	1013	68-155	.439	55-74	.743	194-4.9	121-4	36	61	8	24	191-4.8
Dawkins	38	477	54-136	.397	25-34	.735	43-1.1	36-1	13	15	2	11	169-4.4
Ma. Plumlee	34	480	49-106	.462	25-46	.543	105-3.1	73-1	30	32	30	18	125-3.7
Czyz	6	61	7-12	.583	0-0	.000	12-2.0	4-0	5	3	0	2	15-2.5
Kelly	35	227	16-45	.356	4-6	.667	38-1.1	34-0	13	8	14	8	41-1.2
Davidson	21	55	1-5	.200	6-10	.600	5-0.2	6-0	3	3	0	1	9-0.4
Johnson	14	24	1-3	.333	3-4	.750	3-0.2	0-0	0	0	0	2	5-0.4
Peters	7	8	0-0	.000	0-0	.000	1-0.1	0-0	0	1	0	0	0-0.0
Zafirovski	0	0	0-0	.000	0-0	.000	0-0.0	0-0	0	0	0	0	0-0.0
TEAM	-	-	-	-	-	-	123-3.2	-	-	12	-	-	-
Duke	40	8000	1048-2374	.441	682-899	.759	1560-39.0	721-18	555	439	162	264	3079-77.0
Орр.	40	8000	883-2202	.401	515-749	.688	1310-32.8	781-17	432	566	155	210	2439-61.0
Three-Poin	t Fi	eld Goal	s (301-782, .:	3 85): S	cheyer (110-	287, .38	3), Singler (85-213, 399), Smit	th (60-	153, .39	2), Dav	kins (36-95,
.379), Kelly	(5-1	9, .263),	Ma. Plumlee (2-8, .25	0), Mi. Plum	nlee (1-1	, 1.000), Dav	idson (1-2,	500),	Czyz (1	-4, .250). Duni	ks (86): Mi.
Plumlee 33	, Ma	. Plumle	e 24, Smith 9,	Thoma	as 7, Singler	4, Czyz	3, Kelly 2, Z	oubek 2, D	awkins	2. Ch a	arges 1	Taken (54): Thomas

2010-11					RE	CORD	: 32-5; H	OME: 17	-0; A	WAY:	6-4;	NEU	TRAL: 9-1
Player	G	MP	FG-FGA	Pct	FT-FTA	Pct	Reb-Avg	PF-DQ	Ast	T0	BS	St	Pts-Avg
*Smith	37	1259	260-568	.458	187-230	.813	166-4.5	72-0	189	118	3	45	764-20.6
Irving	11	303	55-104	.529	64-71	.901	37-3.4	23-0	47	27	6	16	192-17.5
*Singler	37	1286	219-509	.430	125-155	.806	253-6.8	98-1	60	70	12	34	625-16.9
*Curry	37	924	101-239	.423	67-85	.788	67-1.8	63-2	74	35	5	52	333-9.0
Dawkins	37	778	100-208	.481	34-43	.791	70-1.9	59-1	21	28	4	21	298-8.1
*Ma. Plumlee	37	949	112-189	.593	41-93	.441	309-8.4	96-5	58	71	62	33	265-7.2
*Kelly	37	743	95-184	.516	33-41	.805	138-3.7	77-0	31	30	51	25	245-6.6
Mi. Plumlee	37	628	72-139	.518	32-54	.593	181-4.9	88-2	13	35	17	22	176-4.8
Thornton	34	337	13-29	.448	26-31	.839	22-0.6	53-2	33	22	1	16	56-1.6
Hairston	27	165	13-36	.361	13-23	.565	33-1.2	26-0	3	8	1	4	39-1.4
Zafirovski	5	11	0-1	.000	0-0	.000	0-0.0	1-0	0	0	0	0	0-0.0
Peters	10	17	0-0	.000	0-0	.000	3-0.3	0-0	0	0	0	1	0-0.0
TEAM	-	-	-	-	-	-	120-3.2	1-0	-	3	-	-	-
Duke	37	7400	1040-2206	.471	622-826	.753	1399-37.8	657-13	529	447	162	269	2993-80.9
Opp.	37	7400	896-2212	.405	426-655	.650	1299-35.1	745-18	438	546	105	219	2394-64.7
Three-Poir	nt Fi	eld Goal	s (291-778, .3	374): Ir	ving (18-39,	.462), C	urry (64-147,	.435), Dav	vkins (64-150,	.427),	Smith	(57-163, .350),
Singler (62	-193,	.321), K	elly (22-69, .3	19), Tho	ornton (4-15	.267), 1	Ma. Plumlee	(0-2, .000)	. Dunk	s (114)	: Ma. P	lumlee	46, Mi. Plum-
lee 23, Smi	th 19	, Kelly 1	4, Dawkins 6,	Singler	4, Hairston	2. Char	ges Taken (61): Kelly 1	9, Sing	jler 18,	Thorn	ton 7, N	/li. Plumlee 4,

16, Zoubek 16, Singler 7, Scheyer 6, Kelly 4, Smith 4, Mi. Plumlee 1. Forced Five-Second Calls (3): Smith 2, TEAM 1.

2011-12					RE	CORD	: 27-7; HC	ME: 13-	·3; A	WAY:	8-1; 1	NEUT	RAL: 6-3
Player	G	MP	FG-FGA	Pct	FT-FTA	Pct	Reb-Avg	PF-DQ	Ast	TO	BS	St	Pts-Avg
*Rivers	34	1129	174-402	.433	121-184	.658	115-3.4	76-2	71	79	1	33	527-15.5
*Curry	34	1026	141-336	.420	103-118	.873	89-2.6	73-2	83	69	7	43	449-13.2
*Kelly	31	803	107-241	.444	113-140	.807	167-5.4	71-1	35	43	31	24	367-11.8
*Ma.Plumlee	34	964	143-250	.572	93-176	.528	312-9.3	86-1	55	74	55	26	379-11.1
Dawkins	34	760	92-230	.400	34-46	.739	70-2.1	62-0	20	27	2	14	285-8.4
Mi. Plumlee	34	697	89-146	.610	48-76	.632	242-7.1	78-3	18	42	32	18	226-6.6
Cook	33	387	47-116	.405	38-49	.776	34-1.0	26-0	63	18	2	14	146-4.4
*Thornton	34	717	39-103	.379	33-44	.750	63-1.9	95-4	69	34	0	31	138-4.1
Hairston	29	246	31-69	.449	16-24	.667	42-1.4	39-1	5	15	4	4	78-2.7
Gbinije	19	111	11-20	.550	7-7	1.000	16-0.8	19-0	3	8	1	3	33-1.7
Zafirovski	5	10	0-2	.000	0-0	.000	2-0.4	1-0	1	1	1	0	0-0.0
TEAM	-	-	-	-	-	-	97-2.9	-	-	5	-	-	-
Duke	34	6850	874-1915	.456	606-864	.701	1249-36.7	626-14	423	415	136	210	2628-77.3
Opp.	34	6850	864-1996	.433	453-657	.689	1159-34.1	708-24	380	434	89	194	2334-68.6
Three-Poir	t Fi	eld Goal	s (274-739, .	371): Ke	elly (40-98,	.408), G	binije (4-10, .	400), Daw	kins (6	7-171, .:	392), C	urry (6	4-167, .383),
Rivers (58-	159.	.365), Th	ornton (27-7	7, .351),	Cook (14-56	, .250),	Hairston (0-1	, .000). D u	nks (1	12): Ma	a. Plum	lee 60	, Mi. Plumlee
27, Kelly 12	Dav	vkins 5, f	Rivers 4, Haii	rston 2,	Gbinije 2. C	harges	Taken (38):	Kelly 14, TI	hornto	n 10, C	urry 5,	Hairst	on 3, Mi.

Curry 3, Hairston 3, Ma. Plumlee 3, Smith 3, Dawkins 1. Forced Five-Second Calls (3): Smith 2, TEAM 1.

Plumlee 2, Ma. Plumlee 2, Cook 1, Dawkins 1. Forced Five-Second Calls (2): Cook 1, Rivers 1.

2012-13					RE	CORD	: 30-6; H	OME: 16	-0; A	WAY:	5-4	NEU	TRAL: 9-2
Player	G	MP	FG-FGA	Pct	FT-FTA	Pct	Reb-Avg	PF-DQ	Ast	TO	BS	St	Pts-Avg
*Curry	35	1130	197-424	.465	123-152	.809	89-2.5	60-0	54	42	6	30	612-17.5
*Ma.Plumlee	36	1248	221-369	.599	173-254	.681	359-10.0	92-3	70	103	52	36	615-17.1
*Kelly	23	664	96-212	.453	69-85	.812	122-5.3	55-3	38	23	37	16	296-12.9
*Cook	36	1208	151-363	.416	64-73	.877	138-3.8	96-2	190	80	5	51	421-11.7
*Sulaimon	36	1050	137-323	.424	93-116	.802	121-3.4	79-1	68	45	2	27	416-11.6
Jefferson	32	405	51-94	.543	25-41	.610	92-2.9	53-2	7	12	16	12	127-4.0
Thornton	36	791	41-101	.406	17-25	.680	82-2.3	99-6	79	38	4	46	130-3.6
Hairston	35	444	36-80	.450	18-26	.692	73-2.1	85-5	8	19	6	5	90-2.6
Murphy	31	194	27-55	.491	5-12	.417	30-1.0	18-0	0	11	3	5	64-2.1
Zafirovski	7	16	2-4	.500	1-4	.250	3-0.4	3-0	0	0	1	1_	5-0.7
Ml. Plumlee	19	50	1-8	.125	0-8	.000	11-0.6	5-0	1	5	3	3	2-0.1
TEAM	-	-	-	-	-	-	88-2.4	-	-	5	-	-	_
Duke	36	7200	960-2033	.472	588-796	.739	1208-33.6	645-22	515	383	135	232	2778-77.2
Opp.	36	7200	852-2049	.416	486-671	.724	1249-34.7	703-20	341	502	110	179	2350-65.3
Sulaimon (49-1	32, .371),	s (270-676, . Murphy (5-2- phy 2 Charn	4, .208),	Hairston (0	1, .000). Dunks (102	2): Ma. Plu	mlee 8	37, Sula	imon	6, Jeffe	erson 3,
			phy 2. Charg I IIs (2) : Cook			ton 20), Sulaimon 11	, Kelly 9, T	hornt	on 8, C	urry 6,	Cook	2, Plumlee 2

2013-14					RE	CORD	: 26-9; H	OME: 17	-0; A	WAY:	4-5;	NEU1	TRAL: 5-4
Player	G	MP	FG-FGA	Pct	FT-FTA	Pct	Reb-Avg	PF-DQ	Ast	T0	BS	St	Pts-Avg
*Parker	35	1073	236-499	.473	160-214	.748	306-8.7	83-2	41	81	43	37	670-19.1
*Hood	35	1150	191-412	.464	109-135	.807	138-3.9	91-3	75	54	9	25	562-16.1
*Cook	35	1042	137-317	.432	67-81	.827	76-2.2	66-0	153	57	1	47	406-11.6
Sulaimon	34	871	99-246	.402	96-125	.768	83-2.4	74-1	81	37	1	27	337-9.9
Dawkins	33	453	84-189	.444	30-37	.811	43-1.3	43-1	12	18	5	15	262-7.9
*Jefferson	35	796	94-146	.644	40-81	.494	240-6.9	93-1	36	23	20	23	228-6.5
*Thornton	35	745	32-75	.427	18-21	.857	64-1.8	102-5	83	24	1	46	109-3.1
Jones	32	235	15-51	.294	23-41	.561	27-0.8	24-0	5	4	1_	11	56-1.8
Ojeleye	17	80	7-14	.500	10-11	.909	15-0.9	6-0	2	5	4	4	28-1.6
Hairston	30	284	17-35	.486	9-14	.643	38-1.3	65-1	11	10	3	3	43-1.4
Plumlee	30	254	16-29	.552	6-17	.353	65-2.2	29-0	8	10	17	6	38-1.3
Murphy	5	33	1-6	.167	2-4	.500	5-1.0	3-0	2	1	0	0	5-1.0
Pagliuca	3	5	0-1	.000	1-2	.500	2-0.7	0-0	0	0	0	0	1-0.3
Zafirovski	3	4	0-0	.000	0-0	.000	0-0.0	1-0.3	1	0	0	0	00.0
TEAM	-	-	-	-	-	-	104-3.0	1	-	10	-	-	_
Duke	35	7025	929-2020	.460	571-783	.729	1207-34.5	681-14	509	334	105	244	2745-78.4
Орр.	35	7025	848-1860	.456	525-758	.693	1137-32.5	655-13	380	425	117	174	2359-67.4
Three-Poi	nt Fi	eld Goal	s (316-801, .:	395): 0	jeleye (4-7,	.571), Th	ornton (27-6	0, .450), D	awkin:	s (64-15	52, .421), Hood	171-169, .420),
Sulaimon (43-10	05, .410),	Cook (65-175	5, .371),	Parker (38-	106, .458	3), Murphy (1-	5, .200), J	lones (3-21, .1-	43), Ha	irston ((0-1, .000).
Dunks (97): Pa	rker 61, I	Hood 13, Jeffe	erson 10), Plumlee 7	, Hairsto	on 4, Dawkins	s 2, Sulain	non 1, J	Jones 1	. Char	jes Tak	en (27):
Thornton 1	0, Há	airston 7	, Jefferson 3,	Hood 2	2, Jones 1, S	ulaimor	n 1, Cook 1, Da	wkins 1, P	arker 1	. Forc	ed Five	e-Secoi	nd Calls (6):
Cook 3, TE	AM 2	, Dawkin	s 1.										

2014-15							: 35-4; H		•				
Player	G	MP	FG-FGA	Pct	FT-FTA	Pct	Reb-Avg	PF-DQ	Ast	T0	BS	St	Pts-Avg
*Okafor	38	1143	279-420	.664	99-194	.510	322-8.5	81-0	49	95	54	29	657-17.3
*Cook	39	1396	199-439	.453	98-110	.891	131-3.4	76-0	103	47	1	39	598-15.3
*Winslow	39	1135	173-356	.486	100-156	.641	252-6.5	108-5	82	71	34	52	492-12.6
*T. Jones	39	1322	135-324	.417	144-162	.889	137-3.5	46-0	217	76	3	59	461-11.8
Sulaimon	20	386	52-126	.413	22-33	.667	40-2.0	39-0	35	26	1	19	149-7.5
*Jefferson	39	831	94-149	.631	51-92	.554	226-5.8	76-0	33	41	26	22	239-6.1
M. Jones	39	847	84-205	.410	25-35	.714	91-2.3	66-0	39	29	3	37	234-6.0
Allen	35	322	45-106	.425	45-53	.849	35-1.0	42-2	14	15	5	10	153-4.4
Ojeleye	6	63	5-18	.278	4-7	.571	14-2.3	11-0	1	0	0	3	18-3.0
Plumlee	39	375	32-42	.762	22-31	.710	92-2.4	58-0	12	14	22	8	87-2.2
Pagliuca	11	18	1-5	.200	0-0	.000	4-0.4	4-0	1	0	0	0	3-0.3
Kelly	10	12	0-1	.000	0-0	.000	0-0.0	0-0	2	0	0	0	0-0.0
TEAM	-	-	-	-	-	-	92-2.4		-	7	-	-	-
Duke	39	7850	1099-2191	.502	610-873	.699	1436-36.8	607-7	588	421	149	278	3091-79.3
Opp.	39	7850	962-2281	.422	379-548	.692	1227-31.5	741-18	452	481	121	216	2502-64.2
			s (316-801, .:	, .		, ,	Vinslow (46-1 2, .346), Ojel				. ,	,,	

Okafor 64, Winslow 24, Plumlee 18, Jefferson 10, Allen 5, Sulaimon 2, Ojeleye 1. Charges Taken (32): T. Jones 11, Winslow 8, Jefferson 5, M. Jones 3, Sulaimon 3, Ojeleye 2.

2015-16					RE	CORE): 25-11; H	OME: 15	5-3; /	AWAY	: 5-4	I; NEI	UTRAL: 5-4
Player	G	MP	FG-FGA	Pct	FT-FTA	Pct	Reb-Avg	PF-DQ	Ast	T0	BS	St	Pts-Avg
*Allen	36	1317	239-513	.466	211-252	.837	165-4.6	98-4	127	72	5	47	779-21.6
*Ingram	36	1246	214-484	.442	116-170	.682	244-6.8	74-0	71	72	49	40	624-17.3
Kennard	36	961	141-335	.421	88-99	.889	129-3.6	69-1	54	28	6	34	425-11.8
Jefferson	9	273	41-60	.683	21-38	.553	93-10.3	24-1	13	14	11	7	103-11.4
*Jones	35	1113	124-304	.408	39-53	.736	88-2.5	91-4	80	39	7	36	363-10.4
*Plumlee	36	1099	106-154	.688	88-153	.575	308-8.6	100-5	38	39	59	29	300-8.3
*Thornton	36	935	94-241	.390	40-58	.690	66-1.8	76-1	93	59	8	27	255-7.1
Jeter	32	254	21-38	.553	20-37	.541	61-1.9	59-2	4	19	9	3	62-1.9
Vrankovic	5	14	2-2	1.000	0-0	.000	7-1.4	3-0	0	3	1	1	4-0.8
0bi	10	27	1-2	.500	3-6	.500	10-1.0	8-0	0	2	1	0	5-0.5
Pagliuca	10	10	0-1	.000	0-0	.000	4-0.4	1-0	0	1	0	1	0-0.0
Besser	1	1	0-1	.000	0-0	.000	0-0.0	0-0	0	0	0	0	0-0.0
TEAM	-	-	-	-	-	-	124-3.4	1-0	-	6	-	-	-
Duke	36	7250	983-2135	.460	626-866	.723	1299-36.1	604-18	480	354	156	225	2920-81.1
Opp.	36	7250	998-2244	.445	387-568	.681	1322-36.7	762-24	523	430	126	163	2609-72.5
Three-Poir	nt Fi	eld Goal	s (328-851,	.385): /	Allen (90-216	.417),	Jones (76-183	, .415), Inc	gram (80-195,	.410),	Thornt	on (27-83,
.325), Kenn	ard	(55-172,	.320), Bessei	(0-1, .0	00), Pagliuci	a (0-1, .	000). Dunks (110): Plur	nlee 6	0, Allen	20, In	ngram 1	l8, Jeter 5,

Kennard 3, Jefferson 2, Obi 1, Thornton 1. Charges Taken (31): Jeter 8, Allen 7, Thornton 6, Kennard 4, Ingram 3, Jones 2, Plumlee 1

2016-17					RE	CORD	: 28-9; H	OME: 15	-1; A	WAY:	3-6	, NEU	TRAL: 10-2
Player	G	MP	FG-FGA	Pct	FT-FTA	Pct	Reb-Avg	PF-DQ	Ast	T0	BS	St	Pts-Avg
*Kennard	37	1314	237-485	.489	160-187	.856	188-5.1	83-3	91	59	13	31	722-19.5
*Tatum	29	966	165-365	.452	118-139	.849	213-7.3	86-4	62	76	33	39	488-16.8
*Allen	34	1077	141-357	.395	129-159	.811	127-3.7	78-1	119	74	2	26	492-14.5
Jackson	36	896	133-281	.473	77-102	.755	90-2.5	85-0	61	49	2	20	394-10.9
*Jefferson	35	1039	146-238	.613	90-143	.629	293-8.4	93-3	53	49	65	24	382-10.9
*Jones	37	1216	95-238	.399	19-26	.731	104-2.8	86-1	72	41	6	63	259-7.0
Giles	26	300	45-78	.577	12-24	.500	100-3.8	58-1	9	18	17	9	102-3.9
Jeter	16	238	13-26	.500	15-27	.556	43-2.7	31-0	6	17	17	7	41-2.6
Vrankovic	13	101	13-19	.684	7-11	.636	34-2.6	16-0	5	7	4	0	33-2.5
White	10	61	6-9	.667	8-10	.800	13-1.3	5-0	1	4	2	1	21-2.1
DeLaurier	12	85	9-11	.818	1-4	.250	23-1.9	21-0	1	8	4	4	19-1.6
Bolden	24	157	16-35	.457	5-8	.625	26-1.1	32-0	2	11	7	2	37-1.5
Robinson	6	10	0-0	.000	1-2	.500	1-0.2	0-0	0	0	0	0	1-0.2
Besser	1	2	0-1	.000	0-0	.000	0-0.0	1-0	0	0	0	0	0-0.0
Pagliuca	5	8	0-2	.000	0-0	.000	0-0.0	0-0	2	0	0	0	0-0.0
TEAM	-	-	-	-	-	-	86-2.3	-	-	8	-	-	-
Duke	37	7400	1019-2145	.475	642-842	.762	1341-36.2	675-13	484	421	172	226	2991-80.8
Орр.	37	7400	959-2219	.432	492-693	.710	1245-33.6	738-15	448	447	90	175	2597-70.2

Three-Point Field Goals (311-821, .379): Kennard (88-201, .438), Jackson (51-129, .395), Allen (81-222, .365), Jones (50-146, .342), Tatum (40-117, .342), White (1-2, .500), Besser (0-1, .000), Pagliuca (0-2, .000). **Dunks (84):** Tatum 18, Giles 15, Jefferson 13, Allen 9, DeLaurier 6, Jeter 6, Bolden 4, Jackson 4, Vrankovic 4, Jones 3, Kennard 2, White 1. Charges Taken (33): Allen 9, Jones 9, Jeter 5, Jefferson 4, Kennard 2, Tatum 2, Bolden 1, Giles 1, Vrankovic 1.

2017-18					RE	CORD	: 29-8; H	OME: 15	5-1; A	WAY:	6-5;	NEU	TRAL: 8-2
Player	G	MP	FG-FGA	Pct	FT-FTA	Pct	Reb-Avg	PF-DQ	Ast	T0	BS	St	Pts-Avg
*Bagley III	33	1118	270-440	.614	131-209	.627	366-11.1	60-1	50	75	29	27	694-21.0
*Allen	37	1319	181-433	.418	108-127	.850	123-3.3	79-1	172	79	2	64	572-15.5
*Trent Jr.	37	1253	177-427	.415	85-97	.876	157-4.2	62-0	52	38	5	43	536-14.5
*Carter Jr.	37	997	179-319	.561	124-168	.738	335-9.1	105-4	74	75	76	30	501-13.5
*Duval	37	1103	148-346	.428	53-89	.596	73-2.0	89-3	207	102	5	54	380-10.3
Bolden	29	373	48-78	.615	16-27	.593	104-3.6	40-0	17	16	28	9	112-3.9
DeLaurier	33	419	45-70	.643	21-38	.553	131-4.0	74-5	16	23	19	21	112-3.4
O'Connell	36	373	42-88	.477	14-19	.737	50-1.4	16-0	19	16	4	11	120-3.3
Tucker	2	14	2-4	.500	1-2	.500	1-0.5	0-0	0	2	0	0	6-3.0
Robinson	17	82	8-19	.421	1-4	.250	11-0.6	7-0	2	5	9	0	23-1.4
Goldwire	26	169	9-28	.321	3-4	.750	12-0.5	19-0	24	7	0	9	26-1.0
Vrankovic	14	66	6-12	.500	2-4	.500	15-1.1	11-0	7	4	2	0	14-1.0
White	28	159	9-22	.409	2-2	1.000	42-1.5	11-0	7	7	6	7	22-0.8
Buckmire	4	5	1-2	.500	1-1	1.000	2-0.5	1-0	1	0	0	0	3-0.8
TEAM		-	-	-	-	-	100-2.7	1	-	11	-	-	-
Duke	37	7450	1125-2288	.492	562-791	.710	1522-41.1	575-14	648	460	185	275	3121-84.4
Орр.	37	7450	957-2364	.405	383-526	.728	1222-33.0	672-0	537	454	97	210	2576-69.6
Three-Poi	nt Fi	eld Goal	s (309-831, .	.372): A	IIen (102-27	6, .370),	Trent (97-24)	1, .402), Di	uval (3	1-107, .2	290), B	agley (23-58, .397),

Three-Point Field Goals (309-831, .372): Allen (102-276, .370), Trent (97-241, .402), Duval (31-107, .290), Bagley (23-58, .397), O'Connell (22-45, .489), Carter (19-46, .413), Robinson (6-17, .353), Goldwire (5-19, .263), White (2-12, .167), DeLaurier (1-8, .125), Tucker (1-2, .500), Bolden (0-0, .000), Buckmire (0-0, .000), Vrankovic, (0-0, .000). Dunks (235): Bagley 98, Carter 58, Allen 19, Bolden 17, DeLaurier 16, Duval 13, Trent 6, White 5, O'Connell 3, Robinson 1. Charges Taken (18): Allen 9, Bagley 3, Duval 2, Carter 2, O'Connell 1, DeLaurier 16.

2018-19					RE	CORD	: 32-6; H	OME: 15	5-2; A	WAY	: 7-2;	NEU	TRAL: 10-2
Player	G	MP	FG-FGA	Pct	FT-FTA	Pct	Reb-Avg	PF-DQ	Ast	T0	BS	St	Pts-Avg
*Barrett	38	1341	319-702	.454	149-224	.665	289-7.6	70-1	164	123	16	34	860-22.6
*Williamso	n33	990	296-435	.680	130-203	.640	293-8.9	68-1	68	78	59	70	746-22.6
*Reddish	36	1068	154-432	.356	88-114	.772	133-3.7	86-0	70	96	21	56	485-13.5
*Jones	36	1230	132-319	.414	47-62	.758	135-3.8	56-0	192	53	6	68	338-9.4
*Bolden	35	669	66-114	.579	53-73	.726	156-4.5	73-0	16	25	58	19	185-5.3
O'Connell	36	505	55-123	.447	19-25	.760	67-1.9	19-0	21	29	0	20	159-4.4
White	35	715	47-131	.359	23-27	.852	166-4.7	64-2	26	23	37	22	144-4.1
DeLaurier	38	618	59-79	.747	28-50	.560	166-4.4	101-2	17	32	50	33	146-3.8
Vrankovic	17	90	7-14	.500	9-16	.563	22-1.3	15-0	6	3	5	2	23-1.4
Robinson	17	58	8-13	.615	0-1	.000	9-0.5	7-0	1	3	4	2	20-1.2
Besser	4	11	1-6	.167	2-2	1.000	3-0.8	1-0	1	1	0	0	4-1.0
Goldwire	35	300	12-44	.273	3-6	.500	27-0.8	30-0	23	12	0	20	30-0.9
Baker	4	18	1-4	.250	0-0	.000	4-1.0	5-0	0	2	1	0	3-0.8
Buckmire	4	12	0-2	.000	0-0	.000	4-1.0	0-0	1	1	0	0	0-0.0
TEAM	-	-	-	-	-	-	93-2.4	-	-	7	-	-	-
Duke	38	7625	1157-2418	.478	551-803	.686	1567-41.2	595-6	606	488	257	346	3143-82.7
Opp.	38	7625	960-2415	.398	403-579	.696	1347-35.4	660-0	478	540	121	243	2576-67.8
Three-Poi	nt Fi	eld Goal	s (278-903,	.308): F	Reddish (89	-267, .33	3), Barrett (7	3-237, .30	8), O'C	onnell	(30-80), .375),	White (27-97,
.278), Jone	es (27	-103, .26	2), Williamso	n (24-71	, .338), Rob	inson (4	I-9, .444), Gol	dwire (3-2	25, .120), Bake	r (1-2, .	500), E	Bolden (0-7,
.000), DeL	aurie	r (0-1, .0	00), Vrankov	ic (0-0,	.000), Bess	er (0-4,	.000), Buckn	nire, (0-0,	.000).	Dunks	(191):	Willian	nson 72,

2019-20 RECORD: 25-6; HOME: 15-2; AWAY: 7-4; NEUTRAL: 3-0 FG-FGA Pct FT-FTA Reb-Avg PF-DQ Ast TO BS Player *Carey Jr. 31 770 199-345 577 146-218 .670 272-8.8 85-4 30 63 49 22 552-17.8 471-16.2 *Jones 29 162-383 108-140 51 1028 .423 .771 123-4.2 51-0 185 78 10 *Stanley 29 .474 77-105 141-4.9 364-12.6 796 128-270 63-2 30 55 21 20 .733 110-226 .487 40-54 .741 117-3.8 27 26 23 302-9.7 Moore Jr. 25 601 64-154 .416 54-67 .806 106-4.2 53-1 61 186-7.4 O'Connell 29 60-148 .405 11-18 65-2.2 21-0 22 152-5.2 386 .611 28 338 50-122 .917 24-0.9 21 139-5.0 Baker *Goldwire 31 746 58-119 .487 14-22 .636 77-2.5 47-0 70 27 147-4.7 DeLaurier 31 411 41-74 .554 26-40 .650 110-3.5 70-3 16 23 27 19 109-3.5 44-0 92-3.1 White 30 467 31-80 .388 13-18 23 22 22 .722 86-2.9 22 Robinson 15 102 22-1.5 42-2.8 Buckmire 8 1-5 .200 0-0 .000 7-0.9 0-0 0 2-0.3 94-3.0 TFAM 920-1957 .470 501-696 .720 1244-40.1 557-12 479 409 188 258 2558-82.5 31 6300 Duke
 Opp.
 31
 6300
 784-1879
 .417
 389-580
 .671
 1067-34.4
 588-0
 367
 464
 121
 225
 2107-68.

 Three-Point Field Goals (217-617, .352): Hurt (42-107, .393), Jones (39-108, .361), Stanley (31-86, .360), Baker (28-71, .394), O'Connell (21-77, .273), Goldwire (17-48, .354), White (17-52, .327), Robinson (9-21, .429), Carey Jr. (8-21, .381), Moore Jr. (4-19, .381)
 588-0 367 464 121 225 2107-68.0

Barrett 38, Bolden 33, DeLaurier 28, White 8, Reddish 6, Robinson 3, O'Connell 3. Charges Taken (24): Jones 10, DeLaurier 8,

Barrett 4, Goldwire 2.

Inree-Point Held Goals (21/F-617, 3542): Hurt (42-10/f, 393), Jones (39-108, 361), Stanley (31-86, 360), Baker (28-f 1, 394), O'Connell (21-77, 273), Goldwire (17-48, 354), White (17-52, 327), Robinson (9-21, 429), Carey Jr. (8-21, 381), Moore Jr. (4-19, 211), DeLaurier (1-6, 167), Buckmire (0-1, 000). Dunks (114): Carey Jr. 43, Stanley 32, Hurt 9, O'Connell 9, DeLaurier 8, Robinson 6, White 4, Moore Jr. 3, Charges Taken (27): Carey Jr. 6, Jones 4, Moore Jr. 3, DeLaurier 3, Baker 3, Stanley 2, White 2, Goldwire 1, Hurt 1, O'Connell 1.

2020-21	ı				RE	CORD	: 13-11: H(OME: 8-	5: A\	VAY:	3-6:	NEU1	TRAL: 2-0
Player	G	MP	FG-FGA	Pct	FT-FTA	Pct	Reb-Avg	PF-DQ	Ast	TO	BS	St	Pts-Avg
*Hurt	24	783	164-295	.556	55-76	.724	149-6.2	76-4	34	28	16	18	439-18.3
*Steward	24	739	113-265	.426	43-53	.811	93-3.9	29-0	57	48	14	26	312-13.0
Johnson	13	279	57-109	.523	24-38	.632	79-6.1	29-1	29	33	16	15	146-11.2
*Moore Jr.	24	664	86-206	.417	39-46	.848	114-4.8	57-0	65	48	5	29	233-9.7
*Roach	24	657	78-172	.453	27-40	.675	52-2.2	65-2	66	47	1_	18	209-8.7
*Williams	23	350	71-107	.664	22-41	.537	103-4.5	34-1	17	20	32	13	164-7.1
Goldwire	24	685	53-140	.379	14-19	.737	70-2.9	52-1	96	34	2	54	139-5.8
Brakefield	22	273	31-76	.408	5-12	.417	56-2.5	27-0	10	10	9	8	78-3.5
Baker	23	265	22-71	.310	6-8	.750	27-1.2	24-1	9	18	6	8	66-2.9
Worthingto	n2	4	1-2	.500	1-2	.500	2-1.0	0-0	0	0	0	0	3-1.5
Coleman	19	95	10-20	.500	1-5	.200	26-1.4	5-0	3	5	6	3	21-1.1
Tapé	10	46	5-13	.385	1-4	.250	11-1.1	11-0	3	4	2	5	11-1.1
Savarino	2	4	0-0	.000	1-2	.500	1-0.5	1-0	1	0	0	0	1-0.5
Buckmire	4	6	1-3	.333	0-0	.000	1-0.3	0-0	0	1	0	0	2-0.5
TEAM		-	-	-	-	-	67-2.8	-	-	11	-	-	
Duke	24	4850	692-1479	.468	239-346	.691	851-35.5	410-10	390	307	109	197	1824-76.0
Opp.	24	4850	623-1368	.455	308-436	.706	809-33.7	362-6	304	332	93	152	1711-71.3
			s (201-571, . 133), Baker (1								, ,		

(58): Williams 33, Johnson 8, Hurt 6, Steward 4, Moore Jr. 3, Coleman 2, Brakefield 1, Tapé 1. Charges Taken (25): Roach 7,

Brakefield 4, Moore Jr. 4, Johnson 3, Baker 2, Coleman 2, Hurt 2, Goldwire 1.

Annual Statistical Lead

-0	INTS		
	1929	Joe Croson (So)	17:
_	1930 1931	Joe Croson (Jr) Joe Croson (Sr)	189 190
	1932	James Thompson (So)	180
	1933	James Thompson (Jr)	208
	1934	James Thompson (Sr)	23
	1935	Charles Kunkle (Jr)	124
	1936	Kenneth Podger (Jr)	168
	1937	Kenneth Podger (Sr)	19
	1938	Edwin Swindell (Jr)	20
	1939	Edwin Swindell (Sr)	19
	1940	Bill Mock (Jr)	184
	1941	Charles Holley (Sr)	20
	1942 1943	Cedric Loftis (Jr) Gordon Carver (So)	30
	1944	Gordon Carver (Jr)	29
	1945	Bill Sapp	22
	1946	Ed Koffenberger (Jr)	31
	1947	Ed Koffenberger (Sr)	410
	1948	Corren Youmans (So)	32
	1949	Corren Youmans (Jr)	25
	1950	Corren Youmans (Sr)	357
	1951	Dick Groat (Jr)	83
	1952	Dick Groat (Sr)	78
	1953	Bernie Janicki (Jr)	43
	1954 1955	Bernie Janicki (Sr) Ronnie Mayer (Jr)	36 ₋
	1956	Ronnie Mayer (Sr)	55
	1957	Jim Newcome (Jr)	34
	1958	Jim Newcome (Sr)	33
	1959	Carroll Youngkin (So)	39
	1960	Howard Hurt (Jr)	37
	1961	Art Heyman (So)	62
	1962	Art Heyman (Jr)	608
A	1963	Art Heyman (Sr)	74
	1964	Jeff Mullins (Sr)	75
	1965	Bob Verga (So)	534
_	1966	Jack Marin (Sr)	55
-	1967 1968	Bob Verga (Sr) Mike Lewis (Sr)	70: 60:
	1969	Randy Denton (So)	48
	1970	Randy Denton (Jr)	56
	1971	Randy Denton (Sr)	61
	1972	Chris Redding (So)	38
	1973	Chris Redding (Jr)	44
	1974	Bob Fleischer (Jr)	40
	1975	Bob Fleischer (Sr)	44
	1976	Tate Armstrong (Jr)	65
	1977	Jim Spanarkel (So)	51
	1978	Jim Spanarkel (Jr)	70
_	1979	Mike Gminski (Jr)	56
	1980 1981	Mike Gminski (Sr) Gene Banks (Sr)	70- 49
	1982	Vince Taylor (Sr)	54
_	1983	Johnny Dawkins (Fr)	50
	1984	Johnny Dawkins (So)	65
	1985	Johnny Dawkins (Jr)	58
	1986	Johnny Dawkins (Sr)	80
	1987	Danny Ferry (So)	46
	1988	Danny Ferry (Jr)	66
<u> </u>	1989	Danny Ferry (Sr)	79
	1990	Phil Henderson (Sr)	68
	1991	Christian Laettner (Jr)	77
	1992 1993	Christian Laettner (Sr) Bobby Hurley (Sr)	75 54
	1994	Grant Hill (Sr)	59
	1995	Cherokee Parks (Sr)	58
	1996	Jeff Capel (Jr)	51
	1997	Trajan Langdon (So)	47
	1998	Roshown McLeod (Sr)	54
	1999	Elton Brand (So)	69
	2000	Shane Battier (Jr)	59
A	2001	Jason Williams (So)	84
	2002	Jason Williams (Jr)	74
	2003	Dahntay Jones (Sr)	58
	2004	J.J. Redick (So)	58
	2005	J.J. Redick (Jr)	72
A	2006	J.J. Redick (Sr)	96
	2007	Demarcus Nelson (Jr)	46 49

ers		
2009	Gerald Henderson (Jr)	610
2010	Jon Scheyer (Sr)	728
▲ 2011	Nolan Smith (Sr)	764
2012	Austin Rivers (Fr)	527
2013	Mason Plumlee (Sr)	615
2014	Jabari Parker (Fr)	670
▲ 2015	Jahlil Okafor (Fr)	657
2016	Grayson Allen (So)	779
2017	Luke Kennard (So)	722
2018	Marvin Bagley III (Fr)	694
▲ 2019	RJ Barrett (Fr)	860
2020	Vernon Carey Jr. (Fr)	552
2021	Matthew Hurt (So)	439
POINTS P		
1929	Joe Croson (So)	8.7
1930	Joe Croson (Jr)	9.5
1931	Joe Croson (Sr)	9.3
1932	James Thompson (So)	7.2
1933	James Thompson (Jr)	9.5
1934	James Thompson (Sr)	9.6
1935	Charles Kunkle (Jr)	4.8
1936	Kenneth Podger (Jr)	6.5
1937	Kenneth Podger (Sr)	8.5
1938	Edwin Swindell (Jr)	8.6
1939	Edwin Swindell (Sr)	8.6
1940	Bill Mock (Jr)	7.1
1941	Charles Holley (Sr)	9.2
1942	Cedric Loftis (Jr)	8.3
	Gordon Carver (So)	
1943		11.9
1944	Gordon Carver (Jr)	13.3
1945	Bill Sapp	11.6
1946	Ed Koffenberger (Jr)	11.7
1947	Ed Koffenberger (Sr)	15.4
1948	Corren Youmans (So)	12.1
1949	Corren Youmans (Jr)	11.5
1950	Corren Youmans (Sr)	11.8
1951	Dick Groat (Jr)	25.2
1952	Dick Groat (Sr)	26.0
1953	Bernie Janicki (Jr)	16.8
1954	Bernie Janicki (Sr)	13.5
1955	Ronnie Mayer (Jr)	21.7
1956	Ronnie Mayer (Sr)	22.1
1957	Jim Newcome (Jr)	14.5
1958	Jim Newcome (Sr)	13.2
1959	Carroll Youngkin (So)	15.9
1960	Howard Hurt (Jr)	13.4
1700	Carroll Youngkin (Jr)	13.4
1961	Art Heyman (So)	25.2
1962	Art Heyman (Jr)	25.3
▲ 1963	Art Heyman (Sr)	24.9
1964	Jeff Mullins (Sr)	24.2
1965	Bob Verga (So)	21.4
1966	Jack Marin (Sr)	18.9
▲ 1967	Bob Verga (Sr)	26.1
1968	Mike Lewis (Sr)	21.7
1969	Randy Denton (So)	17.4
1970	Randy Denton (Jr)	21.5
1971	Randy Denton (Sr)	20.4
1972	Richie O'Conner (Jr)	15.4
1973	Chris Redding (Jr)	16.9
1974	Bob Fleischer (Jr)	15.7
1975	Bob Fleischer (Sr)	17.2
1976	Tate Armstrong (Jr)	24.2
1977	Tate Armstrong (Sr)	22.7
1978	Jim Spanarkel (Jr)	
		20.8
1979	Mike Gminski (Jr)	18.8
1980	Mike Gminski (Sr)	21.3
▲ 1981	Gene Banks (Sr)	18.5
▲ 1982	Vince Taylor (Sr)	20.3
1983	Johnny Dawkins (Fr)	18.1
1984	Johnny Dawkins (So)	19.4
1985	Johnny Dawkins (Jr)	18.8
1986	Johnny Dawkins (Sr)	20.2
1987	Danny Ferry (So)	14.0
▲ 1988	Danny Ferry (Jr)	19.1
▲ 1989	Danny Ferry (Sr)	22.6
1989		
	Phil Henderson (Sr)	18.5
1991	Christian Laettner (Jr)	19.8
1992	Christian Laettner (Sr)	21.5
1003	Grant Hill (lr)	10 ∩

1993

1994

1995

Grant Hill (Jr)

Grant Hill (Sr)

Cherokee Parks (Sr)

1996	Jeff Capel (Jr)	16.6
1997	Trajan Langdon (So)	14.3
1998	Roshown McLeod (Sr)	15.3
1999	Elton Brand (So)	17.7
2000	Shane Battier (Jr)	17.4
2001	Jason Williams (So)	21.6
2002	Jason Williams (Jr)	21.3
2003	Dahntay Jones (Sr)	17.7
2004	J.J. Redick (So)	15.9
2005	J.J. Redick (Jr)	21.8
2006	J.J. Redick (Sr)	26.8
2007	DeMarcus Nelson (Jr)	14.1
2008	DeMarcus Nelson (Sr)	14.5
2009	Gerald Henderson (Jr)	16.5
	Kyle Singler (So)	16.5
2010	Jon Scheyer (Sr)	18.2
2011	Nolan Smith (Sr)	20.6
2012	Austin Rivers (Fr)	15.5
2013	Seth Curry (Sr)	17.5
2014	Jabari Parker (Fr)	19.1
2015	Jahlil Okafor (Fr)	17.3
2016	Grayson Allen (So)	21.6
2017	Luke Kennard (So)	19.5
2018		21.0
	Marvin Bagley III (Fr)	
2019	RJ Barrett (Fr)	22.6
2022	Zion Williamson (Fr)	22.6
2020	Vernon Carey Jr. (Fr)	17.8
2021	Matthew Hurt (So)	18.3
IELD GO	ALS MADE	
1943	Gordon Carver (So)	147
1944	William Wright (So)	129
1946	Ed Koffenberger (Jr)	118
1947	Ed Koffenberger (Sr)	162
1948	Corren Youmans (So)	132
1949	Corren Youmans (Jr)	98
1950	Corren Youmans (Sr)	146
1951		285
	Dick Groat (Jr)	
1952	Dick Groat (Sr)	288
1953	Bernie Janicki (Jr)	155
1954	Bernie Janicki (Sr)	140
1955	Ronnie Mayer (Jr)	217
1956	Ronnie Mayer (Sr)	195
1957	Jim Newcome (Jr)	148
1958	Bob Vernon (Sr)	130
1959	Carroll Youngkin (So)	136
1960	Howard Hurt (Jr)	146
1961	Art Heyman (So)	229
1962	Art Heyman (Jr)	219
1963	Art Heyman (Sr)	265
1964	Jeff Mullins (Sr)	300
1965	Bob Verga (So)	229
1966	Jack Marin (Sr)	221
1967	Bob Verga (Sr)	283
1968	Mike Lewis (Sr)	230
1969	Randy Denton (So)	212
1970	Randy Denton (Jr)	237
1971	Randy Denton (Sr)	244
1972	Chris Redding (So)	124
1973	Gary Melchionni (Sr)	165
1974	Bob Fleischer (Jr)	163
1975	Bob Fleischer (Sr)	178
1976	Tate Armstrong (Jr)	265
1977	Mike Gminski (Fr)	175
1977	Mike Gminski (So)	246
1979	Mike Gminski (Jr)	
		218
1980	Mike Gminski (Sr)	262
1981	Gene Banks (Sr)	202
1982	Vince Taylor (Sr)	217
1983	Johnny Dawkins (Fr)	207
1984	Johnny Dawkins (So)	263
1985	Johnny Dawkins (Jr)	225
1986	Johnny Dawkins (Sr)	331
1987	Danny Ferry (So)	172
1988	Danny Ferry (Jr)	247
1989	Danny Ferry (Sr)	300
1990	Phil Henderson (Sr)	251
1991	Christian Laettner (Jr)	271
1992	Christian Laettner (Sr)	254
1993	Grant Hill (Jr)	185
1994	Grant Hill (Sr)	218
1995	Cherokee Parks (Sr)	222
1996	Jeff Capel (Jr)	185

1EI	I'S BASKETB	ALI
1997	Jeff Capel (Sr)	142
	Roshown McLeod (Jr)	142
1998	Roshown McLeod (Sr)	196
1999	Elton Brand (So)	255
2000	Chris Carrawell (Sr)	205
2001	Jason Williams (So)	285
2002	Jason Williams (Jr) Dahntay Jones (Sr)	249 198
2003	Luol Deng (Fr)	210
2005	J.J. Redick (Jr)	202
2006	J.J. Redick (Sr)	302
2007	DeMarcus Nelson (Jr)	174
2008	DeMarcus Nelson (Sr)	172
2009	Gerald Henderson (Jr)	213
2010	Nolan Smith (Jr)	239
2011	Nolan Smith (Sr)	260
2012	Austin Rivers (Fr)	174
2013	Mason Plumlee (Sr)	221
2014	Jabari Parker (Fr)	236
2015	Jahlil Okafor (Fr) Gravson Allen (So)	279 239
2016	Luke Kennard (So)	237
2018	Marvin Bagley III (Fr)	270
2019	RJ Barrett (Fr)	319
2020	Vernon Carey Jr. (Fr)	199
2021	Matthew Hurt (So)	164
1949	AL ATTEMPTS Corren Youmans (Jr)	329
1950 1951	Corren Youmans (Sr)	449
1952	Dick Groat (Jr) Dick Groat (Sr)	713 700
1953	Bernie Janicki (Jr)	411
1954	Bernie Janicki (Sr)	385
1955	Ronnie Mayer (Jr)	509
1956	Ronnie Mayer (Sr)	452
1957	Jim Newcome (Jr)	360
1958	Jim Newcome (Sr)	321
1959	Howard Hurt (So)	379
1960	Howard Hurt (Jr)	355
1961	Art Heyman (So)	448
1962	Art Heyman (Jr)	506
1963 1964	Art Heyman (Sr) Jeff Mullins (Sr)	586 613
1965	Bob Verga (So)	431
1966	Jack Marin (Sr)	451
1967	Bob Verga (Sr)	614
1968	Mike Lewis (Sr)	418
1969	Randy Denton (So)	425
1970	Randy Denton (Jr)	437
1971	Randy Denton (Sr)	433
1972	Chris Redding (So)	265
1973	Gary Melchionni (Sr)	366
1974	Bob Fleischer (Jr)	312
1975	Pete Kramer (Sr)	312
1976	Tate Armstrong (Jr)	507
1977	Mike Gminski (Fr)	340 460
1978 1979	Jim Spanarkel (Jr) Mike Gminski (Jr)	420
1980	Mike Gminski (Sr)	487
1981	Gene Banks (Sr)	350
1982	Vince Taylor (Sr)	419
		414
1983	Johnny Dawkins (Fr)	414
1983 1984	Johnny Dawkins (Fr) Johnny Dawkins (So)	547

455

603

383

519

575

531

471

442

384

472

443 492

309

397

416

427

603

545

198

1985

1986

1987

1988 1989

1990

1991

1992

1993

1994

1995

1996

1997

1998

1999

2000

2001

2002

2003

185

Johnny Dawkins (Jr)

Johnny Dawkins (Sr)

Danny Ferry (So)

Danny Ferry (Jr)

Danny Ferry (Sr)

Thomas Hill (Sr)

Cherokee Parks (Sr)

Grant Hill (Sr)

Jeff Capel (Jr)

Jeff Capel (Sr)

Roshown McLeod

William Avery (So)

Jason Williams (Fr)

Jason Williams (So)

Jason Williams (Jr)

Dahntay Jones (Sr)

Phil Henderson (Sr)

Christian Laettner (Jr) Christian Laettner (Sr)

1996

Jeff Capel (Jr)

18.0

17.4

19.0

MEDIA GUIDE

2004	Luol Deng (Fr)	442
2005	J.J. Redick (Jr)	495
2006	J.J. Redick (Sr)	643
2007	DeMarcus Nelson (Jr)	364
2008	DeMarcus Nelson (Sr)	351
2009	Gerald Henderson (Jr)	450
2010	Kyle Singler (Jr)	550
2011	Nolan Smith (Sr)	568
2012	Austin Rivers (Fr)	402
2013	Seth Curry (Sr)	424
2014	Jabari Parker (Fr)	499
2015	Quinn Cook (Sr)	439
2016	Grayson Allen (So)	513
2017	Luke Kennard (So)	485
2018	Marvin Bagley III (Fr)	440
2019	RJ Barrett (Fr)	702
2020	Tre Jones (So)	383
2021	Matthew Hurt (So)	295
FIELD GO	AL PERCENTAGE	
10.40	D 0 III (C)	207

2013	Quillii Cook (31)	437
2016	Grayson Allen (So)	513
2017	Luke Kennard (So)	485
2018	Marvin Bagley III (Fr)	440
	RJ Barrett (Fr)	702
2019		
2020	Tre Jones (So)	383
2021	Matthew Hurt (So)	295
IELD GO	AL PERCENTAGE	
1949	Ben Collins (Sr)	.327
1950	Dick Groat (So)	.426
1951	Dick Groat (Jr)	.400
1952	Dick Groat (Sr)	
		.411
1953	Rudy Lacy (Jr)	.528
1954	Rudy Lacy (Sr)	.433
1955	Junior Morgan (Jr)	.440
1956	Ronnie Mayer (Sr)	.431
1957	Hayes Clement (Jr)	.414
1958	Paul Schmidt (Sr)	.523
1959	Carroll Youngkin (So)	.512
1960	Carroll Youngkin (Jr)	.533
1961	Carroll Youngkin (Sr)	.577
1962	Jeff Mullins (So)	.514
1963	Jay Buckley (Jr)	.600
1964	Jay Buckley (Sr)	.590
1965	Jack Marin (Jr)	.546
1966	Mike Lewis (So)	.595
1967	Mike Lewis (Jr)	
		.532
1968	Mike Lewis (Sr)	.550
1969	Fred Lind (Sr)	.546
1970	Larry Saunders (Jr)	.636
1971	Randy Denton (Sr)	.564
1972	Alan Shaw (Jr)	.601
1973	Chris Redding (Jr)	.534
1974	Bob Fleischer (Jr)	.522
1975	Bob Fleischer (Sr)	.620
1976	Jim Spanarkel (Fr)	.548
1977	Jim Spanarkel (So)	.555
1978	Kenny Dennard (Fr)	.551
1979	Mike Gminski (Jr)	.519
1980	Kenny Dennard (Jr)	.550
1981	Gene Banks (Sr)	.577
1982	Chip Engelland (Jr)	.530
1983	Jay Bilas (Fr)	.553
1984	Mark Alarie (So)	.575
1985	Jay Bilas (Jr)	.599
1986	Jay Bilas (Sr)	.594
1987	John Smith (So)	.576
1988	Robert Brickey (So)	.538
1989	Christian Laettner (Fr)	.723
1990	Alaa Abdelnaby (Sr)	.620
1991	Christian Laettner (Jr)	.575
1992	Grant Hill (So)	.611
1993	Cherokee Parks (So)	.652
1994	Antonio Lang (Sr)	.588
1995	Erik Meek (Sr)	.621
1996	Greg Newton (Jr)	.568
1997	Chris Carrawell (Fr)	.576
1998	Elton Brand (Fr)	.592
1999	Elton Brand (So)	.620
2000	Carlos Boozer (Fr)	.614
2001	Carlos Boozer (So)	.604
2002	Carlos Boozer (Jr)	.665
2003	Shelden Williams (Fr)	.516
2004	Shavlik Randolph (So)	.591
2005	Shelden Williams (Jr)	.582
2006	Josh McRoberts (Fr)	.605
2007	Josh McRoberts (So)	.502
2008	DeMarcus Nelson (Sr)	.490
2009	Gerald Henderson (Jr)	.450
	Brian Zoubek (Sr)	
2010		.638
	Mason Plumlee (So)	.593
2011		
2012	Miles Plumlee (Sr) Mason Plumlee (Sr)	.610 .599

2014	Amile Jefferson (So)	.644
▲ 2015	Jahlil Okafor (Fr)	.664
2016	Marshall Plumlee (Gr)	.688
2017	Amile Jefferson (Gr)	.613
2018	Marvin Bagley III (Fr)	.614
▲ 2019	Zion Williamson (Fr)	.680
▲ 2020	Vernon Carey Jr. (Fr)	.577
2021	Mark Williams (Fr)	.664
3-P0INT I	FIELD GOALS MADE	

2021	Mark Williams (Fr)	.664
DOINT	FIELD COALC MADE	
	FIELD GOALS MADE	41
1983	Chip Engelland (Sr)	41
1987 1988	Tommy Amaker (Sr)	<u>44</u> 55
1989	Kevin Strickland (Sr)	45
	Danny Ferry (Sr)	79
1990 1991	Phil Henderson (Sr)	76
1991	Bobby Hurley (So)	59
	Bobby Hurley (Jr)	
1993 1994	Bobby Hurley (Sr)	88 76
1994	Chris Collins (So) Jeff Capel (So)	63
1995	Chris Collins (Sr)	<u>03</u> 79
1997 1998	Trajan Langdon (So)	86 85
1998	Trajan Langdon (Jr)	112
	Trajan Langdon (Sr)	
2000	Shane Battier (Jr)	79 132
	Jason Williams (So)	
2002	Jason Williams (Jr) J.J. Redick (Fr)	108 95
2003	J.J. Redick (FI) J.J. Redick (So)	102
		121
2005	J.J. Redick (Jr) J.J. Redick (Sr)	139
2006	Grea Paulus (So)	68
2007		83
2008	Greg Paulus (Jr)	<u>03</u> 79
2010	Jon Scheyer (Jr)	110
2010	Jon Scheyer (Sr) Seth Curry (So)	64
2011	,	
2012	Andre Dawkins (So) Andre Dawkins (Jr)	64
2012		95
2013	Seth Curry (Sr) Rodney Hood (So)	
<u>2014</u> ▲ 2015	Quinn Cook (Sr)	71 102
2016 2017	Grayson Allen (So) Luke Kennard (So)	90
2017		102
2018	Grayson Allen (Sr)	89
2019	Cam Reddish (Fr) Matthew Hurt (Fr)	42
2020	Matthew Hurt (Fr) Matthew Hurt (So)	4 <u>2</u> 56
2021	Marriem Unit (20)	36

3-POINT FIELD GOAL ATTEMPTS

3-PUIN I	FIELD GOAL ATTEMPTS	
1983	Chip Engelland (Sr)	74
1987	Tommy Amaker (Sr)	103
1988	Kevin Strickland (Sr)	149
1989	Quin Snyder (Sr)	119
1990	Phil Henderson (Sr)	191
1991	Bobby Hurley (So)	188
1992	Bobby Hurley (Jr)	140
1993	Bobby Hurley (Sr)	209
1994	Chris Collins (So)	202
1995	Trajan Langdon (Fr)	138
1996	Jeff Capel (Jr)	221
1997	Trajan Langdon (So)	195
1998	Trajan Langdon (Jr)	215
1999	Trajan Langdon (Sr)	254
2000	Jason Williams (Fr)	206
2001	Jason Williams (So)	309
2002	Jason Williams (Jr)	282
2003	J.J. Redick (Fr)	238
2004	J.J. Redick (So)	258
2005	J.J. Redick (Jr)	300
2006	J.J. Redick (Sr)	330
2007	Jon Scheyer (Fr)	167
2008	Greg Paulus (Jr)	196
2009	Jon Scheyer (Jr)	205
2010	Jon Scheyer (Sr)	287
2011	Kyle Singler (Sr)	193
2012	Andre Dawkins (Jr)	171
2013	Seth Curry (Sr)	217
2014	Quinn Cook (Jr)	175
2015	Quinn Cook (Sr)	258
2016	Grayson Allen (So)	216
2017	Grayson Allen (Jr)	222
2018	Grayson Allen (Sr)	276
2019	Cam Reddish (Fr)	267
2020	Tre Jones (So)	108

2021	Matthew Hurt	126
	DJ Steward	126
	FIELD GOAL PERCENTAGE	FF 4
1983	Chip Engelland (Sr)	.554
1987	Tommy Amaker (Sr)	.427
1988	Quin Snyder (Jr)	.446
1989	Danny Ferry (Sr)	.425
1990	Phil Henderson (Sr)	.414
1991	Bobby Hurley (So)	.404
▲ 1992	Christian Laettner (Sr)	.557
1993	Chris Collins (Fr)	.435
1994	Grant Hill (Sr)	.390
1995	Jeff Capel (So)	.460
1996	Chris Collins (Sr)	.441
1997	Trajan Langdon (So)	.441
1998	Mike Chappell (So)	.434
▲ 1999	Trajan Langdon (Sr)	.441
▲ 2000	Shane Battier (Jr)	.444
2001	Jason Williams (So)	.427
2002	Daniel Ewing (Fr)	.457
2003	Daniel Ewing (So)	.400
▲ 2004	Daniel Ewing (Jr)	.411
2005	Sean Dockery (Jr)	.429
2006	J.J. Redick (Sr)	.421
2007	Greg Paulus (So)	.450
2008	Greg Paulus (Jr)	.423
2009	Jon Scheyer (Jr)	.385
2010	Kyle Singler (Jr)	.399
2011	Seth Curry (So)	.435
2012	Ryan Kelly (Jr)	.408
2013	Seth Curry (Sr)	.438
2014	Andre Dawkins (Gr)	.421
2015	Justise Winslow (Fr)	.418
2016	Gravson Allen (So)	.417
2017	Luke Kennard (So)	.438
2018	Gary Trent, Jr. (Fr)	.402
2019	Cam Reddish (Fr)	.333
2020	Justin Robinson (Gr)	.429
2021	Matthew Hurt (So)	.444
LULI	Jalen Johnson (Fr)	.444

FREE THROWS MADE

FREE THE	ROWS MADE	
1943	Gordon Carver (So)	55
1944	Gordon Carver (Jr)	41
1946	Ed Koffenberger (Jr)	81
1947	Ed Koffenberger (Sr)	92
1948	Corren Youmans (So)	65
1949	Ben Collins (Sr)	69
1950	David Scarborough (Sr)	61
1951	Dick Groat (Jr)	261
1952	Dick Groat (Sr)	204
1953	Bill Reigel	131
1954	Ronnie Mayer (So)	121
1955	Ronnie Mayer (Jr)	173
1956	Ronnie Mayer (Sr)	163
1957	Bucky Allen (Jr)	139
1958	Bucky Allen (Sr)	134
1959	Carroll Youngkin (So)	127
1960	Carroll Youngkin (Jr)	113
1961	Art Heyman (So)	171
1962	Art Heyman (Jr)	170
1963	Art Heyman (Sr)	217
1964	Jeff Mullins (Sr)	150
1965	Jack Marin (Jr)	87
1966	Jack Marin (Sr)	116
1967	Bob Verga (Sr)	139
1968	Mike Lewis (Sr)	148
1969	Fred Lind (Sr)	70
1970	Randy Denton (Jr)	86
1971	Randy Denton (Sr)	124
1972	Chris Redding (So)	137
1973	Chris Redding (Jr)	124
1974	Kevin Billerman (Jr)	84
1975	Bob Fleischer (Sr)	91
1976	Tate Armstrong (Jr)	124
1977	Jim Spanarkel (So)	175
1978	Jim Spanarkel (Jr)	220
1979	Mike Gminski (Jr)	129
1980	Mike Gminski (Sr)	180
1981	Vince Taylor (Jr)	104
1982	Vince Taylor (Sr)	115
1983	Mark Alarie (Fr)	104
1984	David Henderson (So)	140
1985	Johnny Dawkins (Jr)	132

1986	Mark Alarie (Sr)	162
1987	John Smith (So)	107
1988	Danny Ferry (Jr)	135
1989	Danny Ferry (Sr)	146
1990	Christian Laettner (So)	225
1991	Christian Laettner (Jr)	211
1992	Christian Laettner (Sr)	189
1993	Bobby Hurley (Sr)	143
1994	Antonio Lang (Sr)	118
1995	Cherokee Parks (Sr)	114
1996	Chris Collins (Sr)	83
1997	Trajan Langdon (So)	113
1998	Roshown McLeod (Sr)	113
1999	Elton Brand (So)	181
2000	Chris Carrawell (Sr)	137
2001	Shane Battier (Sr)	152
2002	Carlos Boozer (Jr)	178
2003	Dahntay Jones (Sr)	140
2004	J.J. Redick (So)	143
2005	J.J. Redick (Jr)	196
2006	J.J. Redick (Sr)	221
2007	Jon Scheyer (Fr)	115
2008	Jon Scheyer (So)	120
2009	Jon Scheyer (Jr)	179
2010	Jon Scheyer (Sr)	194
▲ 2011	Nolan Smith (Sr)	187
2012	Austin Rivers (Fr)	121
2013	Mason Plumlee (Sr)	173
2014	Jabari Parker (Fr)	160
2015	Tyus Jones (Fr)	144
2016	Grayson Allen (So)	211
2017	Luke Kennard (So)	160
2018	Marvin Bagley III (Fr)	131
2019	RJ Barrett (Fr)	149
▲ 2020	Vernon Carey Jr. (Fr)	146
2021	Matthew Hurt (So)	55

FREE THROW ATTEMPTS

REE THE	ROW ATTEMPTS	
1948	Ben Collins (Jr)	107
1949	Ben Collins (Sr)	102
1950	Corren Youmans (Sr)	116
1951	Dick Groat (Jr)	331
1952	Dick Groat (Sr)	281
1953	Bill Reigel	213
1954	Ronnie Mayer (So)	153
1955	Ronnie Mayer (Jr)	229
1956	Joe Belmont (Sr)	210
1957	Bucky Allen (Jr)	188
1958	Bucky Allen (Sr)	180
1959	Carroll Youngkin (So)	212
1960	Carroll Youngkin (Jr)	208
1961	Art Heyman (So)	263
1962	Art Heyman (Jr)	276
1963	Art Heyman (Sr)	314
1964	Jeff Mullins (Sr)	183
1965	Jack Marin (Jr)	123
	Steve Vacendak (Jr)	123
1966	Jack Marin (Sr)	148
1967	Bob Verga (Sr)	179
1968	Mike Lewis (Sr)	197
1969	Randy Denton (So)	102
1970	Randy Denton (Jr)	132
1971	Randy Denton (Sr)	166
1972	Chris Redding (So)	173
1973	Chris Redding (Jr)	147
1974	Bob Fleischer (Jr)	107
1975	Bob Fleischer (Sr)	118
1976	Tate Armstrong (Jr)	166
1977	Jim Spanarkel (So)	209
1978	Jim Spanarkel (Jr)	255
1979	Mike Gminski (Jr)	177
1980	Mike Gminski (Sr)	214
1981	Vince Taylor (Jr)	169
1982	Vince Taylor (Sr)	171
1983	Mark Alarie (Fr)	128
1984	David Henderson (So)	193
1985	Johnny Dawkins (Jr)	166
1986	Mark Alarie (Sr)	197
1987	John Smith (So)	134
1988	Robert Brickey (So)	167
1989	Danny Ferry (Sr)	193
1990	Christian Laettner (So)	269
1991	Christian Laettner (Jr)	263
1992	Christian Laettner (Sr)	232
1993	Bobby Hurley (Sr)	178

Grant Hill (Sr)	
Orditt Hill (SI)	165
Cherokee Parks (Sr)	147
Greg Newton (Jr)	134
Greg Newton (Sr)	132
Roshown McLeod (Sr)	160
Elton Brand (So)	256
Chris Carrawell (Sr)	176
Jason Williams (So)	211
Carlos Boozer (Jr)	236
Dahntay Jones (Sr)	187
Shelden Williams (So)	200
J.J. Redick (Jr)	209
Shelden Williams (Sr)	270
Jon Scheyer (Fr)	136
DeMarcus Nelson (Sr)	183
Jon Scheyer (Jr)	214
Jon Scheyer (Sr)	221
Nolan Smith (Sr)	230
Austin Rivers (Fr)	184
Mason Plumlee (Sr)	254
Jabari Parker (Fr)	214
Jahlil Okafor (Fr)	194
Grayson Allen (So)	252
Luke Kennard (So)	187
Marvin Bagley III (Fr)	209
RJ Barrett (Fr)	224
Vernon Carey Jr. (Fr)	218
Matthew Hurt (So)	76
	Greg Newton (Jr) Greg Newton (Sr) Roshown McLeod (Sr) Elton Brand (So) Chris Carrawell (Sr) Jason Williams (So) Carlos Boozer (Jr) Dahntay Jones (Sr) Shelden Williams (So) J.J. Redick (Jr) Shelden Williams (Sr) Jon Scheyer (Fr) DeMarcus Nelson (Sr) Jon Scheyer (Jr) Jon Scheyer (Jr) Jon Scheyer (Sr) Nolan Smith (Sr) Austin Rivers (Fr) Mason Plumlee (Sr) Jahii Okafor (Fr) Grayson Allen (So) Luke Kennard (So) Marvin Bagley III (Fr) RJ Barrett (Fr) Vernon Carey Jr. (Fr)

2020	vernon carey Jr. (Fr)	218
2021	Matthew Hurt (So)	76
REE THR	OW PERCENTAGE	
1949	Ben Collins (Sr)	.676
1950	Tommy Hughes	.806
1951	Dick Groat (Jr)	.789
1952	Dick Groat (Sr)	.726
1953	Marv Decker (Jr)	.757
1954	Ronnie Mayer (So)	.792
1955	Ronnie Mayer (Jr)	.755
1956	Ronnie Mayer (Sr)	.784
1957	Bobby Joe Harris (Jr)	.787
1958	Bobby Joe Harris (Sr)	.769
1959	Howard Hurt (So)	.760
1960	Howard Hurt (Jr)	.800
1961	John Frye (Sr)	.695
1962	Buzzy Harrison (So)	.750
1963	Jeff Mullins (Jr)	.733
1964	Jeff Mullins (Sr)	.820
1965	Jack Marin (Jr)	.708
1966	Jack Marin (Sr)	.784
1967	Mike Lewis (Jr)	.781
1968	Joe Kennedy (Sr)	.793
1969	Dave Golden (Sr)	.761
1970	Rick Katherman (Jr)	.794
1971		.786
1972	Gary Melchionni (Jr)	.824
1973	Chris Redding (Jr)	.844
1974	Kevin Billerman (Jr)	.832
1975	Pete Kramer (Sr)	.823
1976	Mark Crow (Jr)	.802
1977	Jim Spanarkel (So)	.837
1978	Jim Spanarkel (Jr)	.863
1979	Jim Spanarkel (Sr)	.734
1980	Mike Gminski (Sr)	.841
1981	Tom Emma (So)	.861
1982	Chip Engelland (Jr)	.875
1983	Mark Alarie (Fr)	.813
1984	Johnny Dawkins (So)	.831
1985	Johnny Dawkins (Jr)	.795
1986	Mark Alarie (Sr)	.822
1987	Danny Ferry (So)	.844
1988	Danny Ferry (Jr)	.828
1989	Phil Henderson (Jr)	.764
1990	Christian Laettner (So)	.836
1990	Billy McCaffrey (So)	.832
1992		.815
	Christian Laettner (Sr)	
1993	Bobby Hurley (Sr)	.803
1994	Cherokee Parks (Jr)	.772
1995	Trajan Langdon (Fr)	.786
1996	Taymon Domzalski (Fr)	.818.
1997	Trajan Langdon (So)	.897
1998	Trajan Langdon (Jr)	.886
1999	Trajan Langdon (Sr)	.842
2000	Shane Battier (Jr)	.817
2001	Nate James (Sr)	.799
2002	Carlos Boozer (Jr)	.754
▲ 2003	J.J. Redick (Fr)	.919

J.J. Redick (So) J.J. Redick (Jr) J.J. Redick (Sr) Jon Scheyer (Fr)	.953 .938 .863
J.J. Redick (Sr)	.863
Jon Scheyer (Fr)	0.47
	.846
Jon Scheyer (So)	.889
Jon Scheyer (Jr)	.836
Jon Scheyer (Sr)	.878
Kyrie Irving (Fr)	.901
Seth Curry (Jr)	.873
Quinn Cook (So)	.877
Quinn Cook (Jr)	.827
Quinn Cook (Sr)	.891
Luke Kennard (Fr)	.889
Luke Kennard (So)	.856
Gary Trent, Jr. (FR)	.876
Cam Reddish (Fr)	.772
Joey Baker (So)	.917
Wendell Moore Jr. (So)	.848
	Jon Scheyer (Jr) Jon Scheyer (Sr) Kyrie Irving (Fr) Seth Curry (Jr) Quinn Cook (So) Quinn Cook (Jr) Quinn Cook (Sr) Luke Kennard (Fr) Luke Kennard (So) Gary Trent, Jr. (FR) Cam Reddish (Fr) Joey Baker (So)

2018	Gary Trent, Jr. (FR)	.876
2019	Cam Reddish (Fr)	.772
2020	Joey Baker (So)	.917
2021	Wendell Moore Jr. (So)	.848
REBOUND	S	
1952	Bernie Janicki (So)	476
1953	Bernie Janicki (Jr)	272
1954	Ronnie Mayer (So)	265
1955	Ronnie Mayer (Jr)	348
1956	Junior Morgan (Sr)	256
1957	Jim Newcome (Jr)	273
1958	Jim Newcome (Sr)	237
1959	Carroll Youngkin (So)	277
1960	Carroll Youngkin (Jr)	278
1961	Carroll Youngkin (Sr)	274
1962		269
1963	Art Heyman (Jr) Art Heyman (Sr)	324
1964	Jay Buckley (Sr)	278
1965	Jack Marin (Jr)	257
▲ 1966	Mike Lewis (So)	329
1967	Mike Lewis (Jr)	320
▲ 1968	Mike Lewis (Sr)	402
1969	Randy Denton (So)	358
1970	Randy Denton (Jr)	324
1971	Randy Denton (Sr)	385
1972	Alan Shaw (Jr)	308
1973	Bob Fleischer (So)	221
1974	Bob Fleischer (Jr)	323
1975	Bob Fleischer (Sr)	273
1976	George Moses (Sr)	262
1977	Mike Gminski (Fr)	289
▲ 1978	Mike Gminski (So)	319
1979	Mike Gminski (Jr)	275
1980	Mike Gminski (Sr)	359
1981	Kenny Dennard (Sr)	206
1982	Vince Taylor (Sr)	133
1983	Mark Alarie (Fr)	181
1984	Mark Alarie (So)	245
1985	Jay Bilas (Jr)	186
1986	Mark Alarie (Sr)	249
1987	Danny Ferry (So)	256
1988	Danny Ferry (Jr)	266
1989	Danny Ferry (Sr)	260
1990	Christian Laettner (So)	364
1991	Christian Laettner (Jr)	340
1992	Christian Laettner (Sr)	275
1993	Cherokee Parks (So)	220
1994	Cherokee Parks (Jr)	284
1995	Cherokee Parks (Sr)	289
1996	Greg Newton (Jr)	255
1997	Greg Newton (Sr)	184
1998	Shane Battier (Fr)	230
1999	FIL D L/C \	382
2000	Carlos Boozer (Fr)	213
2000	Shane Battier (Sr)	285
2002	Carlos Boozer (Jr)	303
	Shelden Williams (Fr)	195
2003	Shelden Williams (So)	
2004	Shelden Williams (Jr)	314
<u>▲ 2005</u>		369
▲ 2006	Shelden Williams (Sr)	384
2007	Josh McRoberts (So)	260
2008	Kyle Singler (Fr)	198
2009	Kyle Singler (So)	284
2010	Brian Zoubek (Sr)	309
2011	Mason Plumlee (So)	309
2012	Mason Plumlee (Jr)	312
2013	Mason Plumlee (Sr)	359
▲ 2014	Jabari Parker (Fr)	306
2015	Jahlil Okafor (Fr)	322
2016	Marshall Plumlee (Gr)	308

	2021-22 1	JUKI
2017	Amile Jefferson (Gr)	293
2018	Marvin Bagley III (Fr)	366
2019	Zion Williamson (Fr)	293
2020	Vernon Carey Jr. (Fr)	272
2021	Matthew Hurt (So)	149
ASSISTS	Di-1, D-1/i- (C-)	1/0
1969	Dick DeVenzio (So)	169
1970	Dick DeVenzio (Jr)	104
1971	Dick DeVenzio (Sr)	115
1972	Gary Melchionni (Jr)	58
1973 1974	Gary Melchionni (Sr)	84 112
1975	Kevin Billerman (Jr) Kevin Billerman (Sr)	99
1976		120
1977	Tate Armstrong (Jr) Jim Spanarkel (So)	96
1978	Jim Spanarkel (Jr)	126
1979	Jim Spanarkel (Sr)	112
1980	Bob Bender (Sr)	159
1981 1982	Tom Emma (So)	<u>71</u> 85
1983	Tom Emma (Jr) Johnny Dawkins (Fr)	134
1984	Tommy Amaker (Fr)	163
1985	Tommy Amaker (So)	184
1986	Tommy Amaker (Jr)	241
1987	Danny Ferry (So)	141
1988	, ,	198
1989	Quin Snyder (Jr) Quin Snyder (Sr)	223
1990	Bobby Hurley (Fr)	288
1991	Bobby Hurley (So)	289
▲ 1992	Bobby Hurley (Jr)	237
▲ 1993	Bobby Hurley (Sr)	262
1994	Grant Hill (Sr)	176
1995	Jeff Capel (So)	126
1996	Chris Collins (Sr)	132
1997	Steve Wojciechowski (Jr)	176
1998	Steve Wojciechowski (Sr)	164
1999	William Avery (So)	196
2000	Jason Williams (Fr)	220
2001	Jason Williams (So)	237
2002	Chris Duhon (So)	208
2003	Chris Duhon (Jr)	212
2004	Chris Duhon (Sr)	225
2005	Daniel Ewing (Sr)	132
▲ 2006	Greg Paulus (Fr)	187
2007	Greg Paulus (So)	124
2008	Greg Paulus (Jr)	109
2009	Jon Scheyer (Jr)	102
2010	Jon Scheyer (Sr)	194
2011	Nolan Smith (Sr)	189
2012	Seth Curry (Jr)	83
2013	Quinn Cook (So)	190
2014	Quinn Cook (Jr)	153
2015	Tyus Jones (Fr)	217
2016	Grayson Allen (So)	127
2017	Grayson Allen (Jr)	119
2018	Trevon Duval (Fr)	207
2019	Tre Jones (Fr)	192
2020	Tre Jones (So)	185
2021	Jordan Goldwire (Sr)	96

TURNOVE	RS	
1981	Gene Banks (Sr)	79
1982	Tom Emma (Jr)	85
1983	Johnny Dawkins (Fr)	103
1984	Johnny Dawkins (So)	114
1985	Johnny Dawkins (Jr)	90
1986	Johnny Dawkins (Sr)	107
1987	Danny Ferry (So)	112
1988	Danny Ferry (Jr)	100
	Quin Snyder (Jr)	100
1989	Danny Ferry (Sr)	115
1990	Bobby Hurley (Fr)	166
1991	Bobby Hurley (So)	151
1992	Christian Laettner (Sr)	116
1993	Bobby Hurley (Sr)	108
1994	Grant Hill (Sr)	102
1995	Jeff Capel (So)	113
1996	Ricky Price (So)	87
1997	Jeff Capel (Sr)	74
1998	Roshown McLeod (Sr)	68
1999	William Avery (So)	102
2000	Jason Williams (Fr)	139
2001	Jason Williams (So)	154
2002	Jason Williams (Jr)	131

2003	Chris Duhon (Jr)	98
2004	Chris Duhon (Sr)	104
2005	Daniel Ewing (Sr)	98
2006	Greg Paulus (Fr)	118
2007	Greg Paulus (So)	101
2008	DeMarcus Nelson (Sr)	84
2009	Kyle Singler (So)	92
2010	Kyle Singler (Jr)	79
2011	Nolan Smith (Sr)	118
2012	Austin Rivers (Fr)	79
2013	Mason Plumlee (Sr)	103
2014	Jabari Parker (Fr)	81
2015	Jahlil Okafor (Fr)	95
2016	Grayson Allen (So)	72
	Brandon Ingram (Fr)	72
2017	Jayson Tatum (Fr)	76
2018	Trevon Duval (Fr)	102
2019	RJ Barrett (Fr)	123
2020	Tre Jones (So)	78
2021	Wendell Moore Jr. (So)	48
	DJ Steward (Fr)	48

${\tt BLOCKED\ SHOTS}$

1976	Willie Hodge (Sr)	38
1977	Mike Gminski (Fr)	90
▲ 1978	Mike Gminski (So)	92
▲ 1979	Mike Gminski (Jr)	66
1980	Mike Gminski (Sr)	97
1981	Kenny Dennard (Sr)	10
1982	Allen Williams (Jr)	11
1983	Mark Alarie (Fr)	21
1984	Mark Alarie (So)	38
1985	Mark Alarie (Jr)	18
1986	Mark Alarie (Sr)	27
1987	Kevin Strickland (Jr)	24
	Marty Nessley (Sr)	24
1988	Danny Ferry (Jr)	24
1989	Robert Brickey (Jr)	30
1990	Alaa Abdelnaby (Sr)	48
1991	Christian Laettner (Jr)	44
1992	Cherokee Parks (Fr)	35
1993	Cherokee Parks (So)	64
1994	Cherokee Parks (Jr)	76
1995	Cherokee Parks (Sr)	55
1996	Greg Newton (Jr)	48
1997	Roshown McLeod (Jr)	34
1998	Shane Battier (Fr)	53
1999	Elton Brand (So)	86
2000	Shane Battier (Jr)	70
2001	Shane Battier (Sr)	88
2002	Mike Dunleavy (Jr)	26
2003	Casey Sanders (Sr)	54
▲ 2004	Shelden Williams (So)	111
▲ 2005	Shelden Williams (Jr)	122
▲ 2006	Shelden Williams (Sr)	137
2007	Josh McRoberts (So)	82
2008	Gerald Henderson (So)	31
2009	Kyle Singler (So)	38
2010	Kyle Singler (Jr)	32
2011	Mason Plumlee (So)	62
2012	Mason Plumlee (Jr)	55
2013	Mason Plumlee (Sr)	52
2014	Jabari Parker (Fr)	43
2015	Jahlil Okafor (Fr)	54
2016	Marshall Plumlee (Gr)	59
2017	Amile Jefferson (Gr)	65
2018	Wendell Carter, Jr. (Fr)	76
2019	Zion Williamson (Fr)	59
2020	Vernon Carey Jr. (Fr)	49
2021	Mark Williams (Fr)	32

STEALS

1976	George Moses (Sr)	61
▲ 1977	Jim Spanarkel (So)	73
▲ 1978	Jim Spanarkel (Jr)	93
1979	Jim Spanarkel (Sr)	46
1980	Vince Taylor (So)	53
1981	Kenny Dennard (Sr)	47
1982	Vince Taylor (Sr)	44
1983	David Henderson (Fr)	27
1984	Tommy Amaker (Fr)	64
1985	Tommy Amaker (So)	56
1986	Tommy Amaker (Jr)	81
1987	Tommy Amaker (Sr)	58
1988	Quin Snyder (Jr)	56

1989	Quin Snyder (Sr)	73
1990	Bobby Hurley (Fr)	67
1991	Christian Laettner (Jr)	75
1992	Christian Laettner (Sr)	74
1993	Grant Hill (Jr)	64
1994	Grant Hill (Sr)	64
1995	Jeff Capel (So)	32
1996	Chris Collins (Sr)	37
▲ 1997	Steve Wojciechowski (Jr)	82
1998	Steve Wojciechowski (Sr)	74
1999	Shane Battier (So)	65
2000	Jason Williams (Fr)	81
2001	Shane Battier (Sr)	82
2002	Chris Duhon (So)	82
2003	Chris Duhon (Jr)	62
2004	Chris Duhon (Sr)	80
2005	Daniel Ewing (Sr)	65
2006	Sean Dockery (Sr)	61
2007	DeMarcus Nelson (Jr)	44
2008	DeMarcus Nelson (Sr)	53
2009	Jon Scheyer (Jr)	58
2010	Jon Scheyer (Sr)	65
2011	Seth Curry (So)	52
2012	Seth Curry (Jr)	43
2013	Quinn Cook (So)	51
2014	Quinn Cook (Jr)	47
2015	Tyus Jones (Fr)	59
2016	Grayson Allen (So)	47
2017	Matt Jones (Sr)	63
2018	Grayson Allen (Sr)	64
2019	Zion Williamson (Fr)	70
2020	Tre Jones (So)	51
2021	Jordan Goldwire (Sr)	54

FORCED 5-SECOND CALLS

1998	Steve Wojciechowski (Sr)	13
1999	William Avery (So)	4
2000	Jason Williams (Fr)	6
2001	Chris Duhon (Fr)	4
2002	Chris Duhon (So)	10
2003	Chris Duhon (Jr)	4
2004	Chris Duhon (Sr)	3
2005	Daniel Ewing (Sr)	<u>3</u>
	Sean Dockery (Jr)	2
	DeMarcus Nelson (Fr)	2
2006	Sean Dockery (Sr)	3
	Greg Paulus (Fr)	3 2
2007	Greg Paulus (So)	2
	Lance Thomas (Fr)	2
	Jon Scheyer (Fr)	2
2008	Greg Paulus (Jr)	4
2009	Greg Paulus (Sr)	1
	Elliot Williams (Fr)	1
2010	Nolan Smith (Jr)	2
2011	Nolan Smith (Sr)	<u>2</u>
2012	Quinn Cook (Fr)	1
	Austin Rivers (Fr)	1
2013	Quinn Cook (So)	1
2014	Quinn Cook (Jr)	2
2015	Quinn Cook (Sr)	2
2016	None	
2017	Frank Jackson (Fr)	1
2018	None	
2019	Javin DeLaurier (Jr)	1
2020	None	
2021	Jaemyn Brakefield (Fr)	1
	-	

PERSONAL FOULS

PERSUNAL FUULS		
1969	Randy Denton (So)	88
1970	Larry Saunders (Jr)	71
1971	Randy Denton (Sr)	102
1972	Chris Redding (So)	88
1973	Kevin Billerman (So)	97
1974	Kevin Billerman (Jr)	101
1975	Willie Hodge (Jr)	93
1976	Willie Hodge (Sr)	106
1977	Mark Crow (Sr)	79
1978	Kenny Dennard (Fr)	112
1979	Kenny Dennard (So)	88
1980	Vince Taylor (So)	105
1981	Kenny Dennard (Sr)	99
1982	Vince Taylor (Sr)	84
1983	Jay Bilas (Fr)	102
1984	Dan Meagher (Jr)	118
1985	Jay Bilas (Jr)	96

1986	Danny Ferry (Fr)	119
	Mark Alarie (Sr)	119
1987	Quin Snyder (So)	97
1988	Robert Brickey (So)	103
1989	Quin Snyder (Sr)	112
1990	Christian Laettner (So)	120
1991	Christian Laettner (Jr)	111
1992	Grant Hill (So)	91
1993	Antonio Lang (Jr)	80
1994	Grant Hill (Sr)	85
1995	Erik Meek (Sr.)	103
1996	Taymon Domzalski (Fr)	111
1997	Roshown McLeod (Jr)	105
1998	Roshown McLeod (Sr)	102
1999	Corey Maggette (Fr)	99
2000	Carlos Boozer (Fr)	90
2001	Carlos Boozer (So)	9
2002	Carlos Boozer (Jr)	107
2003	Casey Sanders (Sr)	102
	Shelden Williams (Fr)	102
2004	Shelden Williams (So)	120
2005	Daniel Ewing (Sr)	99
2006	Shelden Williams (Sr)	114
2007	Greg Paulus (So)	94
2008	Kyle Singler (Fr)	104
2009	Kyle Singler (So)	99
2010	Brian Zoubek (Sr)	138
2011	Kyle Singler (Sr)	98
2012	Tyler Thornton (So)	95
2013	Tyler Thornton (Jr)	99
2014	Tyler Thornton (Sr)	102
2015	Justise Winslow (Fr)	108
2016	Marshall Plumlee (Gr)	100
2017	Amile Jefferson (Gr)	93
2018	Wendell Carter, Jr. (Fr)	105
2019	Javin DeLaurier (Jr)	101
2020	Vernon Carey Jr. (Fr)	85
2021	Matthew Hurt (So)	76

CHARGES TAKEN 1984 Dan Meagher (Jr)

1984	Dan Meagher (Jr)	22
1985	Dan Meagher (Sr)	25
1986	David Henderson (Sr)	22
1987	Billy King (Jr)	16
1988	Billy King (Sr)	25
1989	Danny Ferry (Sr)	22
1990	Bobby Hurley (Fr)	24
1991	Brian Davis (Jr)	16
1992	Brian Davis (Sr)	9
1993	Bobby Hurley (Sr)	15
1994	Cherokee Parks (Jr)	11
1995	Erik Meek (Sr)	13
1996	Greg Newton (Jr)	16
1997	Carmen Wallace (Sr)	10
	Steve Wojciechowski (Jr)	10
1998	Shane Battier (Fr)	29
1999	Shane Battier (So)	36
2000	Shane Battier (Jr)	20
2001	Shane Battier (Sr)	26
2002	Mike Dunleavy (Jr)	18
2003	Dahntay Jones (Sr)	16
2004	Shavlik Randolph (So)	15
2005	Shavlik Randolph (Jr)	22
2006	J.J. Redick (Sr)	12
2007	Greg Paulus (So)	10
2008	Kyle Singler (Fr)	19
2009	Gerald Henderson (Jr)	20
2010	Lance Thomas (Sr)	16
	Brian Zoubek (Sr)	16
2011	Ryan Kelly (So)	19
2012	Ryan Kelly (Jr)	14
2013	Josh Hairston (Jr)	20
2014	Tyler Thornton (Sr.)	10
2015	Tyus Jones (Fr)	11
2016	Chase Jeter (Fr)	8
2017	Grayson Allen (Jr)	9
	Matt Jones (Sr)	9
2018	Grayson Allen (Sr)	9
2019	Tre Jones (Fr)	10
2020	Vernon Carey Jr. (Fr)	6
2021	Jeremy Roach (Fr)	7
OUNKS		
4004		

Gene Banks (Sr) Allen Williams (Sr)

1981 1982

1983	Mark Alarie (Fr)	9
1984	Mark Alarie (So)	48
1985	Johnny Dawkins (Jr)	15
1986	Johnny Dawkins (Sr)	29
	Mark Alarie (Sr)	29
1987	Robert Brickey (Fr)	17
1988	Robert Brickey (So)	34
1989	Robert Brickey (Jr)	56
1990	Robert Brickey (Sr)	40
	Alaa Abdelnaby (Sr)	40
1991	Grant Hill (Fr)	33
1992	Grant Hill (So)	48
1993	Grant Hill (Jr)	32
1994	Cherokee Parks (Jr)	33
1995	Cherokee Parks (Sr)	30
1996	Greg Newton (Jr)	23
1997	Chris Carrawell (Fr)	24
1998	Chris Carrawell (So)	22
1999	Elton Brand (So)	50
2000	Carlos Boozer (Fr)	40
2001	Carlos Boozer (So)	35
2002	Carlos Boozer (Jr)	41
2003	Dahntay Jones (Sr)	35
2004	Shelden Williams (So)	36
2005	Shelden Williams (Jr)	30
2006	Shelden Williams (Sr)	58
2007	Josh McRoberts (So)	42
2008	Gerald Henderson (So)	45
2009	Gerald Henderson (Jr)	42
2010	Miles Plumlee (So)	32
2011	Mason Plumlee (So)	46
2012	Mason Plumlee (Jr)	60
2013	Mason Plumlee (Sr)	87
2014	Jabari Parker (Fr)	61
2015	Jahlil Okafor (Fr)	64
2016	Marshall Plumlee (Gr)	60
2017	Jayson Tatum (Fr)	18
2018	Marvin Bagley III (Fr)	98
2019	Zion Williamson (Fr)	72
2020	Vernon Carey Jr. (Fr)	43
2021	Mark Williams (Fr)	33

Coaching Records

MOST VICTORIES		
Coach	Years	W-L
Mike Krzyzewski	41	1,097-302
Eddie Cameron	14	226-99
Vic Bubas	10	213-67
Harold Bradley	9	165-78
Gerry Gerard	8	131-78
Bill Foster	6	113-64
Bucky Waters	4	63-45
J.S. Burbage	2	34-13
Chick Doak	2	30-9
W.W. "Cap" Card	7	30-17

Coach	Years	W-L	Pct.	
Mike Krzyzewski	41	1,097-302	.784	
Chick Doak	2	30-9	.769	
Vic Bubas	10	213-67	.761	
Jesse S. Burbage	2	34-13	.723	
Walter J. Rothensies	1	10-4	.714	

MOST SEASONS AT DUKE

Coach	Years
Mike Krzyzewski	41
Eddie Cameron	14
Vic Bubas	10
Harold Bradley	9
Gerry Gerard	8

MOST GAMES COACHED AT DUKE

Coach	Years	Games	
Mike Krzyzewski	41	1,399	
Eddie Cameron	14	325	
Vic Bubas	10	280	
Harold Bradley	9	245	
Gerry Gerard	8	209	

NCAA TOURNAMENT VICTORIES

Coach	No.
Mike Krzyzewski	97-30
Vic Bubas	11-4
Bill Foster	6-3
Harold Bradley	0-1
Note: Mike Krzyzewski's NCAA Tournament victory total is the basketball history	e most in college



Mike Krzyzewski is the career victories leader in college basketball history.

NCAA TOURNAMENT APPEARANCES	
Coach	No.
Mike Krzyzewski	35
Vic Bubas	4
Bill Foster	3
Harold Bradley	1
ACC TOURNAMENT VICTORIES	
Coach	W-L
Mike Krzyzewski	67-23
Vic Bubas	22-6
Bill Foster	8-4
Harold Bradley	6-6
Bucky Waters	1-4
NATIONAL COACH OF THE YEAR	
Coach	Year
Bill Foster	51978
Mike Krzyzewski	1,2,71986
Mike Krzyzewski	41989
Mike Krzyzewski	⁵ 1991
Mike Krzyzewski	4, 6 1992
Mike Krzyzewski	11997

ACC COACH OF THE YEAR

Mike Krzyzewski

Mike Krzyzewski

Mike Krzyzewski

Mike Krzyzewski

Coach	Year
Harold Bradley	1959
Vic Bubas	1963
Vic Bubas	1964
Vic Bubas	1966
Bill Foster	1978
Mike Krzyzewski	1984
Mike Krzyzewski	1986
Mike Krzyzewski	1997
Mike Krzyzewski	1999
Mike Krzyzewski	2000

Coach of the Year honors selected by Basketball Times!, CBS/Chevrolet², Claire Bee³, Naismith¹, NABC³, The Sporting News¢, UPI², Victor Awards³

ALL-TIME ASSISTANT COACHES

ALL TIME ASSISTANT CONCILES	
Coach	Years
Tommy Amaker	1989-9
Tony Barone	1973-74
Bob Bender	1984-89
Jay Bilas	1990-92
Mike Brey	1988-95
Hubie Brown	1969-77
Bud Burger	1946-4
Chris Carrawell	2018-presen
Tom Carmody	1966-68
Jeff Capel	2012-18
Terry Chili	1979-80
Whitt Cobb	1958-59
Chris Collins	2001-13
Tom Connelly	1942
Chuck Daly	1964-69
Johnny Dawkins	1998-08
Mike Dement	1983
Tony Drago	1954-5
Bobby Dwyer	1981-83
Scott Easton	1988
Pete Gaudet	1984-95
Gerry Gerard	1942
Lou Goetz	1975-78
David Henderson	1998-2000
Horace Hendrickson	1950-5
Nate James	2008-11, 2013-2
Rick Johnson	1981-82
Ray Jones	1977-78
Jim Lewis	1972-76
Neill McGeachy	1973
Tim O'Toole	1996-9
Tom Rogers	1981-87
Jack Schalow	1970-7
Jon Scheyer	2014-presen
Fred Shabel	1958-63
Nolan Smith	2021-presen
Quin Snyder	1996-99
Steve Steinwedel	1979-80
Chuck Swenson	1981-87
Bucky Waters	1960-65
Bob Wenzel	1975-80
Paul Williamson	1948-49
Steve Wojciechowski	2000-14

DUKE HEAD COACHES

^{4, 5}1999

² 2000 ⁸ 2001

³ 2004

				Overall		Con	ference	
No.	Name	Years	W	L	Pct.	W	L	Pct.
1.	W.W. "Cap" Card	1906-12	30	17	.638	-	-	-
2.	Joseph E. Brinn	1913	11	8	.579	-	-	-
3.	Noble L. Clay	1914-15	22	19	.537	-	-	-
4.	Bob Doak	1916	9	11	.450	-	-	-
5.	Chick Doak	1917-18	30	9	.769	-	-	-
6.	Henry P. Cole	1919	6	5	.545	-	-	-
7.	Walter J. Rothensies	1920	10	4	.714	-	-	-
8.	Floyd Egan	1921	9	6	.600	-	-	-
9.	James Baldwin	1922	6	12	.333	-	-	-
10.	Jesse S. Burbage	1923-24	34	13	.723	-	-	-
11.	George Buchheit	1925-28	25	36	.410	-	-	-
12.	Eddie Cameron	1929-42	226	99	.695	119	56	.680
13.	Gerry Gerard	1943-50	131	78	.627	66	30	.688
14.	Harold Bradley	1951-59	165	78	.679	94	37	.718
15.	Vic Bubas	1960-69	213	67	.761	106	32	.768
16.	Bucky Waters	1970-73	63	45	.583	27	25	.519
17.	Neill McGeachy	1974	10	16	.385	2	10	.167
18.	Bill Foster	1975-80	113	64	.638	31	43	.419
19.	Mike Krzyzewski	1981-present	1,097	302	.784	450	189	.704
20.	Pete Gaudet*	1995	4	15	.211	2	13	.133

^{*-} Mike Kryzewski coached the first 12 games (9-3) in 1994-95 before leaving the team after back surgery and exhaustion. Pete Gaudet coached the final 19 games (4-15) as interim head coach. Coaching records reflect this situation.

All-Time Player Career Stats

WII-I	IIIIC LIGACI	ua	ICCI		LLJ																	
Years	Name	G	MIN	FG	FGA	PCT	3PT	3PA	PCT	FT	FTA	PCT	OR	TR	AVG	AST	T0	PF	ST	BL	PTS	AVG
1987-90	Abdelnaby, Alaa	134	1989	448	748	.599	0	0	.000	241	331	.728	184	494	3.7	47	142	276	50	70	1137	8.5
1983-86	Alarie, Mark	133	4042	828	1505	.550	0	2	.000	480	602	.797	0	833	6.3	152	268	387	121	104	2136	16.1
1959-61	Albright, Doug	30	0	9	26	.346	0	0	.000	12	23	.522	0	31	1.0	0	0	17	0	0	30	1.0
			0				0	0	.000	149				91					0			
1956-58	Allen, Bucky	36		89	209	.426					206	.723	0		2.5	0	0	54		0	327	9.1
1950-51	Allen, Dayton	58	0	136	177	.768	0	0	.000	104	0	.000	0	0	0.0	0	0	118	0	0	376	6.5
1940-42	Allen, J. Clyde	50	0	139	0	.000	0	0	.000	73	0	.000	0	0	0.0	0	0	0	0	0	351	7.0
2015-18	Allen, Grayson	142	3965	606	1409	.430	291	766	.380	493	591	.834	76	450	3.2	432	240	297	147	14	1996	14.1
1964-66	Allen, Phil	27	0	17	37	.459	0	0	.000	11	13	.846	0	19	0.7	0	0	16	0	0	45	1.7
1984-87	Amaker, Tommy	138	4666	456	990	.461	44	103	.427	212	268	.791	24	308	2.2	708	336	261	259	11	1168	8.5
1982-85	Anderson, Todd	81	676	40	96	.417	0	0	.000	55	77	.714	0	117	1.4	6	33	99	11	8	135	1.7
1948	Armour, Bill	11	0	4	0	.000	0	0	.000	1	0	.000	0	0	0.0	0	0	0	0	0	9	0.8
1974-77	Armstrong, Tate	83	520	529	1020	.519	0	0	.000	246	306	.804	0	182	2.2	217	35	156	0	0	1304	15.7
1937-37	Ashby, H. Nicholson	4	0	1	0	.000	0	0	.000	1	0	.000	0	0	0.0	0	0	0	0	0	3	0.8
1991-92	Ast, Christian	31	95	17	30	.567	1	8	.125	9	13	.692	7	24	0.8	2	10	13	1	4	44	1.4
1943-46				30	0	.000	0	0	.000	7	0		0	0	0.0	0	0					
	Ausbon, Doug	27	0									.000						0	0	0	67	2.5
1998-99	Avery, William	74	1884	303	655	.463	108	293	.369	163	208	.784	49	206	2.8	283	162	141	91	2	877	11.9
2018	Bagley, Marvin III	33	1118	270	440	.614	23	58	.397	131	209	.627	132	366	11.1	50	75	60	27	29	694	21.0
1940-44	Bailey, Bill	6	0	12	0	.000	0	0	.000	2	0	.000	0	0	0.0	0	0	0	0	0	26	4.3
2019-	Baker, Joey	54	621	73	197	.371	45	124	.363	17	20	.850	10	55	1.0	30	35	76	22	13	208	3.9
1944	Balitsaris, George	21	0	13	0	.000	0	0	.000	5	0	.000	0	0	0.0	0	0	0	0	0	31	1.5
1978-81	Banks, Gene	124	4285	827	1558	.531	0	0	.000	425	589	.722	0	985	7.9	360	399	337	37	9	2079	16.8
1966-68	Barone, Tony	46	0	20	45	.444	0	0	.000	29	44	.659	0	28	0.6	0	0	54	0	0	69	1.5
1957-59	Barrett, George	13	0	3	9	.333	0	0	.000	6	9	.667	0	22	1.7	0	0	17	0	0	12	0.9
2019	Barrett, RJ	38	1341	319	702	.454	72	237	.308	149	224	.665	59	289	7.6	164	123	70	34	16	860	22.6
1958-60	Bateman, Larry	36	0	20	67	.299	0	0	.000	10	29	.345	0	82	2.3	0	0	50	0	0	50	1.4
			4337	651		.500	246	592	.416		561	.343	338	887		239			266	254	1984	13.6
1998-01	Battier, Shane	146			1303					436					6.1		161	296				
1959-61	Beal, Jay	22	0	15	46	.326	0	0	.000	17	24	.708	0	15	0.7	0	0	7	0	0	47	2.1
1944	Beall, Curtis	6	0	0	0	.000	0	0	.000	0	0	.000	0	0	0.0	0	0	0	0	0	0	0.0
1994	Beard, Joey	16	64	7	14	.500	0	2	.000	7	10	.700	2	8	0.5	3	10	4	4	0	21	1.3
1975-78	Bell, Bruce	42	302	23	62	.371	0	0	.000	12	23	.522	0	26	0.6	37	32	33	0	0	58	1.4
1953-56	Belmont, Joe	103	0	471	1259	.374	0	0	.000	396	547	.724	0	420	4.1	0	0	259	0	0	1338	13.0
1978-80	Bender, Bob	83	2377	196	380	.516	0	0	.000	122	158	.772	0	116	1.4	332	169	188	0	0	514	6.2
1937-39	Bergman, Sparky	58	0	141	0	.000	0	0	.000	62	0	.000	0	0	0.0	0	0	0	0	0	344	5.9
1987	Berndt, Andy	6	9	0	2	.000	0	0	.000	0	0	.000	1	3	0.5	0	1	1	0	0	0	0.0
2016-19	Besser, Brennan	6	14	1	8	.125	0	6	.000	2	2	1.000	2	3	0.5	1	1	2	0	0	4	0.7
		127	2864	365	655	.557	0	0	.000	332	511	.650	0	692	5.4	56	167		54	37	1062	
1983-86	Bilas, Jay																	379				8.4
1973-75	Billerman, Kevin	78	0	291	659	.442	0	0	.000	211	264	.799	0	174	2.2	270	0	287	0	0	793	10.2
1955	Blackburn, Tom	11	0	4	10	.400	0	0	.000	3	10	.300	0	1	0.1	0	0	1	0	0	11	1.0
1970	Blackman, Don	25	0	53	111	.477	0	0	.000	50	70	.714	0	131	5.2	8	0	45	0	0	156	6.2
1992-95	Blakeney, Kenny	93	1065	105	229	.459	20	59	.339	67	105	.638	42	124	1.3	110	108	96	33	4	297	3.2
1944	Bledsoe, Gene	17	0	47	0	.000	0	0	.000	19	0	.000	0	0	0.0	0	0	0	0	0	113	6.6
2006	Boateng, Eric	20	50	6	7	.857	0	0	.000	2	2	1.000	4	12	0.6	1	5	11	1	0	14	0.7
2017-19	Bolden, Marques	88	1199	130	227	.573	0	7	.000	74	108	.685	120	286	3.3	35	52	145	30	93	334	3.8
2000-02	Boozer, Carlos	101	2620	554	878	.631	0	2	.000	398	537	.741	260	724	7.2	115	157	288	95	72	1506	14.9
					9	.556	3		.500	4	7	.571	4	12	0.3				1			
2000-04	Borman, Andy	40	78	5				6								5	8	6		0	17	0.4
1938-40	Bowman, Jim	11	0	4	0	.000	0	0	.000	2	0	.000	0	0	0.0	0	0	0	0	0	10	0.9
1951	Boyce, Rod	8	0	3	9	.333	0	0	.000	1	5	.200	0	0	0.0	0	0	12	0	0	7	0.9
1958-59	Boyd, Jack	27	0	42	142	.296	0	0	.000	21	37	.568	0	47	1.7	0	0	59	0	0	105	3.9
2006-07	Boykin, Jamal	29	100	10	19	.526	0	0	.000	9	10	.900	11	32	1.1	2	8	21	4	7	29	1.0
2021	Brakefield, Jaemyn	22	273	31	76	.408	11	35	.314	5	12	.417	15	56	2.5	10	10	27	8	9	78	3.5
1998-99	Brand, Elton	60	1634	355	580	.612	0	0	.000	262	390	.672	215	536	8.9	51	101	150	81	113	972	16.2
1946	Brand, Joe	6	0	6	0	.000	0	0	.000	2	0	.000	0	0	0.0	0	0	0	0	0	14	2.3
1987-90	Brickey, Robert	134	3039	484	884	.548	2	9	.222	329	531	.620	268	649	4.8	146	274	334	115	90	1299	9.7
1993	Brown, Kenney	15	31	0	5	.000	0	1	.000	4	9	.444	2	5	0.3	0	1	3	0	0	4	0.3
1940-41	Brown, Rav	30	0	22	0	.000	0	0	.000	10	0	.000	0	0	0.0	0	0	0	0	0	54	1.8
		1																0			0	
1944	Bruce, James		0	0	0	.000	0	0	.000	0	0	.000	0	0	0.0	0	0		0	0		0.0
1946	Brunner, George	16	0	12	0	.000	0	0	.000	7	0	.000	0	0	0.0	0	0	0	0	0	31	1.9
1993-96	Brunson, Stan	36	208	5	22	.227	0	0	.000	7	12	.583	25	50	1.4	4	13	37	3	0	17	0.5
1982-85	Bryan, Jay	57	244	20	57	.351	0	1	.000	22	50	.440	0	44	0.8	9	19	57	9	0	62	1.1
1999	Bryant, D	13	30	3	9	.333	1	3	.333	1	4	.250	0	3	0.2	2	3	4	1	0	8	0.6
1956-57	Bryson, Ed	13	0	2	20	.100	0	0	.000	0	0	.000	0	8	0.6	0	0	12	0	0	4	0.3
1988-91	Buckley, Clay	86	439	51	85	.600	0	0	.000	46	79	.582	37	88	1.0	12	25	44	13	6	148	1.7
1962-64	Buckley, Jay	85	0	352	617	.571	0	0	.000	222	391	.568	0	714	8.4	0	0	241	0	0	926	10.9
2018-21	Buckmire, Mike	20	39	3	12	.250	0	1	.000	1	1	1.000	4	14	0.7	3	3	1	0	0	7	0.4
2000-03	Buckner, Andre	84	260	16	48	.333	5	16	.313	18	35	.514	7	30	0.7	27	23	26	13	1	55	0.4
1956	Buhowsky, Tony	15	0	10	39	.256	0	0	.000	7	14	.500	0	33	2.2	0	0	28	0	0	27	1.8
1974	Burch, Edgar	23	0	72	180	.400	0	0	.000	13	20	.650	0	33	1.4	27	0	34	0	0	157	6.8
1972-74	Burdette, Jeff	57	0	22	84	.262	0	0	.000	15	41	.366	0	35	0.6	66	0	92	0	0	59	1.0
1998-99	Burgess, Chris	75	1061	150	266	.564	3	9	.333	64	147	.435	106	268	3.6	49	62	127	44	58	367	4.9
1987-89	Burgin, George	38	93	11	19	.579	0	0	.000	6	21	.286	7	17	0.4	4	6	10	4	6	28	0.7
1992	Burt, Ron	19	38	3	11	.273	0	0	.000	4	4	1.000	0	2	0.1	8	4	3	1	1	10	0.5
1997-99	Caldbeck, Justin	28	70	5	13	.385	0	0	.000	3	8	.375	5	15	0.5	3	5	5	1	1	13	0.5
1999-01	Caldbeck, Sustin	33	73	2	15	.133	1	10	.100	3	7	.429	1	13	0.5	2	1	3	1	0	8	0.3
1949	Campbell, Ray	1	0	0	0	.000	0	0	.000	0	0	.000	0	0	0.0	0	0	0	0	0	0	0.0
1960-61	Cantwell, John	38	0	50	129	.388	0	0	.000	14	24	.583	0	24	0.6	0	0	35	0	0	114	3.0
1994-97	Capel, Jeff	129	3775	580	1362	.426	220	553	.398	221	327	.676	124	390	3.0	433	328	269	110	18	1601	12.4
2020	Carey Jr., Vernon	31	770	199	345	.577	8	21	.381	146	218	.670	83	272	8.8	30	63	85	22	49	552	17.8
1971	Carr, Judge	1	0	0	0	.000	0	0	.000	0	0	.000	0	1	1.0	0	0	0	0	0	0	0.0
1997-00	Carrawell, Chris	136	3541	542	1115	.486	62	172	.360	309	463	.667	211	608	4.5	309	231	206	105	114	1455	10.7
2018	Carter, Wendell Jr.	37	997	179	319	.561	19	46	.413	124	168	.738	109	335	9.1	74	75	105	30	76	501	13.5
1943-45	Carver, Gordon	78	0	374	0	.000	0	0	.000	138	0	.000	0	0	0.0	0	0	0	0	0	886	11.4
									.000										0			
1953-56	Cashman, Don	30	0	26	95	.274	0	0	.000	17	27	.630	0	60	2.0	0	0	37	U	0	69	2.3

Years	Name	G	MIN	FG	FGA	PCT	3PT	3PA	PCT	FT	FTA	PCT	OR	TR	AVG	AST	TO	PF	ST	BL	PTS	AVG
1951	Caudle, Lloyd	1	0	0	0	.000	0	0 0	.000	0	0	.000	0	0	0.0	0	0	0	0	0	0	0.0
2002	Causey, Mark	12	47	4	10	.400	2	3	.667	3	6	.500	2	8	0.7	3	5	8	3	1	13	1.1
1966-69	Chapman, Warren	66	0	89	193	.461	0	0	.000	55	104	.529	0	216	3.3	0	0	116	0	0	233	3.5
1997-98	Chappell, Mike	68	901	143	342	.418	60	156	.385	57	103	.553	45	125	1.8	37	52	110	27	6	403	5.9
1946-50	Cheek, Buck	49	0	51	0	.000	0	0	.000	21	0	.000	0	0	0.0	0	0	1	0	0	123	2.5
1937	Cheek, Herbert	19	0	44	0	.000	0	0	.000	26	0	.000	0	0	0.0	0	0	0	0	0	114	6.0
1973-76	Chili, Terry	65	0	108	162	.667	0	0	.000	48	106	.453	0	177	2.7	17	0	89	0	0	264	4.1
1973-74	Chinault, Neil	12	0	4	9	.444	0	0	.000	2	2	1.000	0	2	0.2	3	0	2	0	0	10	0.8
2000-96	Christensen, Matt	97	751	54	116	.466	0	0	.000	54	102	.529	94	189	1.9	16	34	143	20	35	162	1.7
1967-69		53	0	88	241	.365	0	0	.000	42			0	100		19	0	83	0	0	218	
	Claiborne, C.B.										61	.689			1.9							4.1
1991-94	Clark, Marty	122	1668	224	465	.482	49	131	.374	150	187	.802	74	181	1.5	134	148	155	68	18	647	5.3
1941	Clark, Robert	40	0	0	0	.000	0	0	.000	0	125	.000	0	0	0.0	0	0	0	0	0	0	0.0
1956-58	Clement, Hayes	48	0	104	266	.391	0	0	.000	83	125	.664	0	224	4.7	0	0	111	0	0	291	6.1
2021	Coleman III, Henry	19	95	10	20	.500	0	1	.000	1	5	.200	13	26	1.4	3	5	5	3	6	21	1.1
1943	Coleman, Jack	16	0	51	0	.000	0	0	.000	13	0	.000	0	0	0.0	0	0	0	0	0	115	7.2
1947-49	Collins, Ben	77	0	259	0	.000	0	0	.000	154	0	.000	0	0	0.0	0	0	0	0	0	672	8.7
1993-96	Collins, Chris	120	2874	357	867	.412	209	539	.388	168	236	.712	55	243	2.0	291	175	167	108	3	1091	9.1
1987	Colonna, Dave	2	2	0	0	.000	0	0	.000	0	0	.000	0	0	0.0	0	0	1	0	0	0	0.0
1939-41	Connelly, Tom	55	0	31	0	.000	0	0	.000	26	0	.000	0	0	0.0	0	0	0	0	0	88	1.6
1973-74	Cook, Bob	16	0	9	22	.409	0	0	.000	0	0	.000	0	13	0.8	0	0	8	0	0	18	1.1
1988-90	Cook, Joe	48	286	28	67	.418	3	7	.429	23	33	.697	12	36	0.8	35	37	25	19	1_	82	1.7
2012-15	Cook, Quinn	143	4033	534	1235	.432	236	629	.375	267	313	.853	53	379	2.7	509	202	264	151	9	1571	11.0
1946	Cordell, Tom	19	0	21	0	.000	0	0	.000	7	0	.000	0	0	0.0	0	0	0	0	0	49	2.6
1980	Corrigan, Jim	9	22	1_	1_	1.000	0	0	.000	2	2	1.000	0	1	0.1	3	2	3	0	0	4	0.4
1946	Corrington, Jim	6	0	0	0	.000	0	0	.000	0	0	.000	0	0	0.0	0	0	0	0	0	0	0.0
1939-40	Cowdrick, Tom	3	0	0	0	.000	0	0	.000	1	0	.000	0	0	0.0	0	0	0	0	0	1	0.3
1961-63	Cox, Fred	11	0	3	6	.500	0	0	.000	1	2	.500	0	3	0.3	0	0	6	0	0	7	0.6
1962-64	Cox, Ray	39	0	13	31	.419	0	0	.000	7	14	.500	0	25	0.6	0	0	20	0	0	33	0.8
1949	Crigler, Benner	1	0	0	0	.000	0	0	.000	0	0	.000	0	0	0.0	0	0	0	0	0	0	0.0
1974-77	Crow, Mark	87	841	341	675	.505	0	0	.000	138	174	.793	0	346	4.0	116	63	225	0	0	820	9.4
1950-52	Crowder, Dick	93	0	258	492	.524	0	0	.000	116	127	.913	0	220	2.4	28	0	264	0	0	632	6.8
1984	Crump, Vince	7	12	0	0	.000	0	0	.000	1	3	.333	0	1	0.1	0	1	0	0	0	1	0.1
1944	Curry, Pat	3	0	2	0	.000	0	0	.000	0	0	.000	0	0	0.0	0	0	0	0	0	4	1.3
2011-13	Curry, Seth	106	3080	439	999	.439	223	531	.420	293	355	.825	60	245	2.3	211	146	196	125	18	1394	13.2
2009-10	Czyz, Olek	19	112	10	25	.400	1	7	.143	2	6	.333	10	24	1.3	8	11	6	2	1	23	1.2
1952-54	D'Emilio, Rudy	80	0	393	1125	.349	0	0	.000	242	363	.667	0	330	4.1	100	0	227	0	0	1028	12.9
2006-10	Davidson, Jordan	55	101	4	13	.308	2	5	.400	8	14	.571	3	9	0.2	6	8	9	3	0	18	0.3
2004-05	Davidson, Patrick	29	51	0	5	.000	0	2	.000	4	4	1.000	0	5	0.2	1	1	4	1	0	4	0.3
1989-92	Davis, Brian	141	2788	326	701	.465	9	44	.205	291	424	.686	175	434	3.1	181	178	258	119	24	952	6.8
2010-14		142	2468	330	763	.433	231	568	.407	123	160	.769	32	226	1.6	66	88	200	61	13	1014	7.1
1983-86	Dawkins, Andre	133	4749	1026	2019	.508	19	54	.352	485	614	.790	0	536	4.0	555	414	270	168	24	2556	19.2
	Dawkins, Johnny		0	124	289		0	0	.000	403	50	.800	0	53	1.8	29	0	45	0	0		9.6
1971	Dawson, Jeff	30				.429	0	0	.000								0		0	0	288	
1952-54	Decker, Marv	60	0	112	244	.459				88	121	.727	0	350	5.8	3		125			312	5.2
1951-52	Deimling, Kes	60	0	101	271	.373	0	0	.000	94	129	.729	0	123	2.1	20	0	141	0	0	296	4.9
2017-20	DeLaurier, Javin	114	1533	154	234	.658	2	16	.125	76	132	.576	165	430	3.8	50	86	266	77	100	386	3.4
2004	Deng, Luol	37	1149	210	442	.475	40	111	.360	98	138	.710	82	255	6.9	68	83	82	49	39	558	15.1
1978-81	Dennard, Kenny	117	3514	452	881	.513	0	0		153	260	.588	0	671	5.7	232	246	383	47	10	1057	9.0
1969-71	Denton, Randy	84	0	693	1295	.535	0	0	.000	272	400	.680	0	1067	12.7	56	0	259	0	0	1658	19.7
1969-71	DeVenzio, Dick	81	0	294	634	.464	0	0	.000	105	138	.761	0	170	2.1	388	0	218	0	0	693	8.6
2003-06	Dockery, Sean	133	2705	230	514	.447	65	178	.365	121	182	.665	88	281	2.1	234	149	295	194	13	646	4.9
1954-55	Doherty, Marty	52	0	113	260	.435	0	0	.000	63	96	.656	0	245	4.7	0	0	145	0	0	289	5.6
1996-99	Domzalski, Taymon	100	1301	154	292	.527	0	0	.000	116	158	.734	143	336	3.4	16	82	239	42	64	424	4.2
1970-72	Doughty, Pat	23	0	8	22	.364	0	0	.000	10	22	.455	0	9	0.4	11	0	20	0	0	26	1.1
1951	Downing, Bill	7	0	1	8	.125	0	0	.000	1	1	1.000	0	0	0.0	0	0	4	0	0	3	0.4
1953-54	Driesell, Charles	45	0	65	157	.414	0	0	.000	51	102	.500	0	107	2.4	0	0	76	0	0	181	4.0
1940	Dubois, Lou	3	0	1	0	.000	0	0	.000	1	0	.000	0	0	0.0	0	0	0	0	0	3	1.0
1948-49	Duff, Bob	20	0	24	0	.000	0	0	.000	16	0	.000	0	0	0.0	0	0	0	0	0	64	3.2
2001-04	Duhon, Chris	144	4813	432	1033	.418	162	505	.321	242	349	.693	109	489	3.4	819	355	268	301	16	1268	8.8
2000-02	Dunleavy, Mike	104	2995	499	1050	.475	179	483	.371	194	278	.698	145	601	5.8	225	202	213	166	55	1371	13.2
2018	Duval, Trevon	37	1103	148	346	.428	31	107	.290	53	89	.596	20	73	2.0	207	102	89	54	5	380	10.3
1981	Dyke, Mack	3	4	1	1_	1.000	0	0	.000	0	0	.000	0	0	0.0	0	0	1	0	0	2	0.7
1937-38	Edwards, Mouse	38	0	61	0	.000	0	0	.000	33	0	.000	0	0	0.0	0	0	0	0	0	155	4.1
1972	Edwards, Zeno	9	0	0	2	.000	0	0	.000	4	4	1.000	0	3	0.3	3	0	2	0	0	4	0.4
1980-83	Emma, Tom	110	2818	273	625	.437	24	55	.436	214	254	.843	0	196	1.8	245	159	259	57	7	784	7.1
1950-51	Engberg, John	32	0	27	74	.365	0	0	.000	34	36	.944	0	0	0.0	0	0	56	0	0	88	2.8
1980-83	Engelland, Chip	113	2472	411	793	.518	41	74	.554	162	191	.848	0	148	1.3	168	118	174	45	5	1025	9.1
1987	Essex, Rey	6	8	1	2	.500	0	0	.000	1	4	.250	2	7	1.1	0	0	0	0	0	3	0.5
1969-70	Evans, Brad	50	0	133	281	.473	0	0	.000	88	154	.571	0	120	2.4	105	0	86	0	0	354	7.1
2002-05	Ewing, Daniel	138	3825	538	1246	.432	217	554	.392	302	405	.746	117	382	2.8	293	258	365	191	24	1595	11.6
1949	Farinella, Don	2	0	1	0	.000	0	0	.000	0	0	.000	0	0	0.0	0	0	0	0	0	2	1.0
1963-65	Ferguson, Denny	81	0	184	402	.458	0	0	.000	41	56	.732	0	136	1.7	0	0	124	0	0	409	5.0
1986-89	Ferry, Danny	143	4308	810	1675	.484	108	278	.388	427	551	.775	236	1003	7.0	506	396	394	169	71	2155	15.1
1965	Fitts, Burton	3	0	1	3	.333	0	0	.000	0	0	.000	0	1	0.3	0	0	3	0	0	2	0.7
1973-75	Fleischer, Bob	78	0	441	789	.559	0	0	.000	257	333	.772	0	817	10.5	125	0	226	0	0	1139	14.6
1950-52	Fleming, Bill	75	0	164	458	.358	0	0	.000	121	192	.630	0	291	3.9	65	0	210	0	0	449	6.0
1938-40	Flentye, Bill	12	0	3	0	.000	0	0		0	0	.000	0	0	0.0	0	0	0	0	0	6	0.5
1982-84	Ford, Richard	21	39	0	16	.000	0	0	.000	4	4	1.000	0	4	0.0	4	6	6	1	0	4	0.3
1973-76	Fox, Paul	68	0	58	121	.479	0	0	.000	34	57	.596	0	71	1.0	24	0	87	0	0	150	2.2
1967	Francis, Bob	1	0	1	2	.500	0	0	.000	34	3	1.000	0	4	4.0	0	0	1	0	0	5	5.0
		3	3	1	1			0	.000	0	0		0	1	0.3		0	0	0	0	2	
1982	Franke, Ned					1.000	0					.000				0						0.7
1959-61	Frye, John	81	0	267	699	.382	0	0	.000	232	326	.712	0	211	2.6	0	0	172	0	0	766	9.5
1942-44	Gantt, Bob	46	0	174	0	.000	0	0	.000	29	0	.000	0	0	0.0	0	0	0	0	0	377	8.2
1943-44	Gantt, Samuel	11	0	6	0	.000	0	0	.000	2	0	.000	0	0	0.0	0	0	0	0	0	14	1.3
2012	Gbinije, Michael	19	111	11	20	.550	4	10	.400	7	7	1.000	5	16	0.8	3	8	19	3	1	33	1.7

MEDIA GUIDE

selection of the control of the cont	DOUL	DD DOKE I																					
984	Years	Name	G	MIN	FG	FGA	PCT	3PT	3PA	PCT	FT	FTA	PCT	OR	TR	AVG	AST	T0	PF	ST	BL	PTS	AVG
99-14 Oberl Steam 6																							1.0
Series Forms 1968 1969 1				0	38						4				0								2.0
Second part 1969																							
Mines Males 22 157 27 27 27 27 27 27 27		· · ·																					
989-99 Octores, Congrey																							
1969 1969																							
Steeley Colors June 90																							1.4
Company Comp	1976-79	Goetsch, Scott									27							49					2.0
September Member	1967-69	Golden, Dave	80	0	304	677	.449	0	0	.000	144	190	.758	0	150	1.9	56	0	178	0	0	752	9.4
Seed Free Confernia, App. 101	2018-21	Goldwire, Jordan	116	1900	132	331	.399	44	149	.295	34	51	.667	46	186	1.6	213	80	149	130	7	342	2.9
Seed Free Confernia, App. 101	1975-76	Gomez, Rick	14	0	4	17	.235	0	0	.000	6	7	.857	0	4	0.3	2	0	11	0	0	14	1.0
Methods Meth																							0.6
Selfer 1 0 0 0 0 0 0 0 0 0 0 0 0 0 0 0 0 0 0		· · · · · · · · · · · · · · · · · · ·																					
Select Grey Indiago Select Sele																							
78777 Mary Dec Charles																							
95924 Grank Beert 2 0 982 Mee 9 700 0 900 1 0 0 0 0 0 0 0 0 0 0 0 0 0 0 0																							
Prof. Prof																							
986 Harkert 4 0 3 0 000 0 0 0 0 0	1950-52	Groat, Dick	82	0	682	1669	.409	0	0	.000	522	710	.735	0	229	2.8	229	0	290	0	0	1886	23.0
201144 Sarpton, Joseph 10 12 199 97 220 441 0 3 000 56 81 544 89 186 15 27 52 22 25 16 16 14 250 27 17 184 184 184 184 184 184 184 184 184 184	1942	Gross, Robert	2	0	1	0	.000	0	0	.000	1	0	.000	0	0	0.0	0	0	0	0	0	3	1.5
977 Hail Cameron 27 68 67 94 500 0 0.000 22 29 554 0 56 21 20 30 71 0 0 16 4 0 0 18 64 18 18 18 18 18 18 18 1	1946	Hackett	4	0	3	0	.000	0	0	.000	0	0	.000	0	0	0.0	0	0	0	0	0	6	1.5
977 Hail Cameron 27 68 67 94 500 0 0.000 22 29 554 0 56 21 20 30 71 0 0 16 4 0 0 18 64 18 18 18 18 18 18 18 1	2011-14	Hairston Josh	121	1139	97	220	441	0	3	000	56	87	644	89	186	15	27	52	215	16	14	250	2.1
986 Mail, Jeremy 10 M 1 1 2 500 0 0 000 2 2 2 1000 1 1 0 1 0 0 0 0 4 0 0 0 7 7 19 19 19 19 19 19 19 19 19 19 19 19 19																							
Second Company Seco																							
1977 Marky, Rob 28 79 10 21 .476 0 0 .000 2 5 .400 0 12 .476 0 0 .20 .000																							
PM Marker, Harry 25																							
978797 Marrel, John 63 100 92 185 A97 0 0 0 000 147 62 758 0 03 08 98 64 III 0 0 0 23 31 February 1 1 1 1 1 1 1 1 1 1 1 1 1 1 1 1 1 1 1																							
																							6.4
Heartenen Hear		· · · · · · · · · · · · · · · · · · ·																					3.7
9694 Hencher, Frank 15 0 8 71 38 0 0 0 000 7 8 875 0 5 0.3 0 0 5 0 0 0 22 15 1999-99 Hengh, July 30 0 9 2 6 333 1 - 2 500 3 10 300 2 7 0 2 7 0 2 7 0 2 1 1999-99 Hengh, July 30 0 0 0 0 0 0 0 0 0 0 0 0 0 0 0 0 0 0	1956-58	Harris, Bobby Joe	75	0	288	768		0	0	.000	168	225		0	253		0	0	200		0	744	9.9
9694 Hencher, Frank 15 0 8 71 38 0 0 0 000 7 8 875 0 5 0.3 0 0 5 0 0 0 22 15 1999-99 Hengh, July 30 0 9 2 6 333 1 - 2 500 3 10 300 2 7 0 2 7 0 2 7 0 2 1 1999-99 Hengh, July 30 0 0 0 0 0 0 0 0 0 0 0 0 0 0 0 0 0 0	1962-64	Harrison, Buzzy	83	0	284	589	.482	0	0	.000	107	150	.713	0	267	3.2	0	0	137	0	0	675	8.1
1996-99 Heleng, Juy																							1.5
Mesth John Mesth John Mesth John Mesth John Mesth John Mesth M		· · · · · · · · · · · · · · · · · · ·																					0.3
9893 66 Henderson, Devid 128 3125 556 1208 485 9 33 273 389 554 702 0 513 40 263 327 332 151 00 1570 122 122 1000 709 Henderson, Phil 115 2886 510 1053 484 128 320 A00 249 320 778 103 330 2.9 277 266 225 129 20 1097 122 123 1898 705 14 185 42 182 191 179 10 69 1262 122 129 191 191 191 191 191 191 191 19																							
2007-99 Henderson, Gerald 103 2607 456 995 458 99 20 379 281 398 706 124 455 4.2 182 99 179 101 69 182 122 191 191 191 191 191 191 191 191 19																							
		·																					
Hendrickson, Ake 20		· · · · · · · · · · · · · · · · · · ·																					
		· · · · · · · · · · · · · · · · · · ·																					
Herrick, Albert																							1.4
	1963-65	Herbster, Ron	85	0	98	225	.436	0	0	.000	85	123	.691	0	105	1.2	0	0	79	0	0	281	3.3
9H99194 Hilli, Thomas 141 3462 590 1137 1599 95 266 386 319 443 720 714 488 35 177 189 264 194 491 494 1990-93 Hill, Thomas 141 3462 590 1137 1599 95 266 386 319 443 720 714 488 35 177 189 264 194 491 594 111 11 11 11 11 11 11 11 11 11 11 11 1	1937	Herrick, Albert	21	0	30	0	.000	0	0	.000	20	0	.000	0	0	0.0	0	0	0	0	0	80	3.8
1999-94 Hill Grant 199 3962 745 1400 532 44 117 376 390 559 869 203 769 60 461 399 140 218 133 1924 144 1499-93 Hill Immas 141 3462 590 137 599 246 348 399 441 720 174 843 55 177 189 240 10 10 10 10 10 10 10 10 10 10 10 10 10	1961-63	Heyman, Art	79	0	713	1580	.451	0	0	.000	558	853	.654	0	865	10.9	0	0	214	0	0	1984	25.1
1999-94 Hill Grant 199 3962 745 1400 532 44 117 376 390 559 869 203 769 60 461 399 140 218 133 1924 144 1499-93 Hill Immas 141 3462 590 137 599 246 348 399 441 720 174 843 55 177 189 240 10 10 10 10 10 10 10 10 10 10 10 10 10	1949	Hibbitts, Harold	18	0	19	0	.000	0	0	.000	9	0	.000	0	0	0.0	0	0	0	0	0	47	2.6
1999-93 Hill, Thomas		· · · · · · · · · · · · · · · · · · ·		3922		1400		44	117	376		559		203	769		461	319	316	218	133		
1938-90 Holopood, Lang 18																							
1973-76 Hodge, Wille 102 0. 463 966 511 0. 0. 000 191 263 266 0. 665 5.9 100 0. 287 0. 0 117 11. 11. 11. 11. 11. 11. 11. 11. 11. 1																							
1937-38 Hoffman, John 45 0 45 0 ,000 0 0 0 0 0 0 0 0 0 0 0 0 0 0 0 0																							
1939-94 Holley, Chuck 69 0 178 0 000 0 0 0 000 75 0 000 0 0 0 0 0 0 0																							
944 Hollingsworth, Wright 11 0 6 6 0 000 0 0 0 0 0 0 0 0 0 0 0 0		· · · · · · · · · · · · · · · · · · ·																					
2014 Hood, Rodney 35 190 191 412 464 71 169 420 109 135 807 29 138 39 75 54 91 25 9 562 16 2010 0-04 Hordsh Nick 131 193 194 277 744 8 30 124 277 744 8 30 124 277 744 8 30 124 274 69 111 625 276 21 44 66 79 42 43 30 2010 0-04 194																							6.2
2000-04 Horvath Nick 133 1193 124 277 .448 30 124 242 69 111 6.22 105 276 21 44 66 179 42 45 347 21 1444-34 Hobbel David 20 0 6 0 000 0 0 000 1 0 0.00 0 0 0 0 0 0 0 0																							1.1
1941-43 Hubbell David 20	2014	Hood, Rodney	35	1150	191	412	.464	71	169	.420	109	135	.807	29	138	3.9	75	54	91	25	9	562	16.1
1948-96 Hughes, Tommy 72	2000-04	Horvath, Nick	133	1193	124	277	.448	30	124	.242	69	111	.622	105	276	2.1	44	66	179	42	45	347	2.6
1948-96 Hughes, Tommy 72 0 179 0 0.00 0 0 0.00 175 0 0.00 0 0 0 0 0 0 0 0 0 0 583 0 0 533 125 1999-97 140 4802 513 1252 410 264 652 405 441 568 776 54 306 22 1076 354 320 202 5 1731 12999-61 Hurt, Howard 80 0 420 1070 393 0 0 0.000 255 341 348 0 575 7.2 0 0 0 205 0 0 1095 133 2020-21 Hurt, Matthew 55 1421 274 521 5.26 98 233 4.21 95 130 .73 144 266 4.8 61 54 134 32 39 741 132 149 149 149 149 149 149 149 149 149 149	1941-43	Hubbell, David	20	0	6	0	.000	0	0	.000	1	0	.000	0	0	0.0	0	0	0	0	0	13	0.7
990-99 Hurley, Bobby 140 4802 513 1252 410 264 652 ,405 441 6568 776 54 306 22 1076 514 320 202 5 1731 12. 990-99 Hurl, Howard 80 0 420 1070 393 0 0 0.00 0 255 341 748 0 575 72 0 0 205 0 0 1095 131 2020-21 Hurl, Matthew 55 1421 274 521 526 98 233 .421 95 130 .731 84 266 48 61 54 134 32 39 741 131 1944 Hyde, Henry 25 0 25 0 .000 0 0 0 0.000 3 0 .000 0 0 0 0 0 0				0		0		0	0		175	0		0			0		58	0	0		7.4
1999-6 Hurt, Howard 80 0 420 070 393 0 0 0.00 255 34 748 0 575 72 0 0 205 0 0 095 31 31 34 34 34 34 34 34																							
2020 Hurt, Matthew 55																							
1944 Hyde, Henry 25																							
2016 Ingram Brandon 36 1246 214 484 442 80 195 410 116 170 682 67 244 6.8 71 72 74 40 49 624 17.																							
2011 Irving, Kyrie																							2.1
1983 Jackman, Bill 27 286 36 91 396 5 9.556 10 10 1000 0 44 1.6 9 19 31 8 1 87 32.																							17.3
198870 Jackson, Doug																							17.5
2017 Jackson, Frank 36 896 133 281 473 51 129 395 77 102 755 23 90 25 61 49 85 20 2 394 10.5 1997-01 James, Nate 135 2813 387 818 473 111 331 335 231 315 733 221 500 3.7 147 199 222 147 27 1116 8.3 1992-24 Jamieson, Bob 30 0 19 32 594 0 0 0.000 12 24 50.00 0 53 1.8 0 0 48 0 0 50 1195-24 Jamieson, Bob 30 0 480 1283 .374 0 0 0.000 287 429 669 0 923 11.1 42 0 255 0 0 1247 15.1 1942-43 Jarvis, Camden 3 0 480 1283 .374 0 0 0.000 1 1 1 1.000 0 0 0.0 0 0 0 0 0	1983	Jackman, Bill	27	286	36	91	.396	5	9	.556	10	10	1.000	0	44		9	19	31	8	1	87	3.2
1997-01 James, Nate 135 2813 387 818 473 111 331 335 231 315 733 221 500 3.7 147 199 222 147 27 1116 8.3 1962-63 Jamieson, Bob 30 0 19 32 594 0 0 0.000 12 24 5.00 0 53 1.8 0 0 0 48 0 0 50 11 952-54 Janicki, Bernie 83 0 480 1283 3.74 0 0 0.000 287 429 669 0 923 11.1 42 0 255 0 0 1247 15.5 1942-43 Jarvis, Camden 3 0 0 0 0 0.00 0 0 0 0 0 0 0 0 0 0 0 0	1968-70	Jackson, Doug	4	0	3	10	.300	0	0	.000	0	0	.000	0	4	1.0	0	0	4	0	0	6	1.5
1997-01 James, Nate 135 2813 387 818 473 111 331 335 231 315 733 221 500 3.7 147 199 222 147 27 1116 8.3 1962-63 Jamieson, Bob 30 0 19 32 594 0 0 0.000 12 24 5.00 0 53 1.8 0 0 0 48 0 0 50 11 952-54 Janicki, Bernie 83 0 480 1283 3.74 0 0 0.000 287 429 669 0 923 11.1 42 0 255 0 0 1247 15.5 1942-43 Jarvis, Camden 3 0 0 0 0 0.00 0 0 0 0 0 0 0 0 0 0 0 0	2017		36	896	133	281		51	129	.395	77	102		23	90		61	49	85	20	2	394	10.9
1962-63 Jamieson, Bob 30 0 19 32 5.94 0 0 0.000 12 24 5.00 0 53 1.8 0 0 48 0 0 5.0 1.1 1952-54 Janicki, Bernie	1997-01																						8.3
1952-54 Janicki, Bernie 83 0 480 1283 3.74 0 0 0.000 287 429 6.669 0 923 11.1 42 0 255 0 0 1247 15.6 1942-43 Jarvis, Camden 3 0 0 0 0.000 0 0.000 1 1 1000 0 0 0 0 0																							1.7
1942-43 Jarvis, Camden 3 0 0 0 0.000 0 0.000 1 1 1 1.000 0 0 0.00 0 0 0 0 0																							15.0
2013-17 Jefferson, Amile 150 3344 426 687 .620 0 0 .000 277 395 .575 361 944 6.3 142 139 339 88 138 1079 7.2 2016-17 Jeter, Chase 48 492 34 64 .531 0 0 .000 35 64 .547 43 104 2.2 10 36 90 10 26 103 2.2 1960 Johnson, Cl. 1 0 0 0 .000 0 0 .000 0 0 0 .000 0 0 .000 0 0 .000 0 0 .000 0 0 .000 0 0 .000 1951-52 Johnson, Dick 58 0 81 238 .340 0 0 .000 34 54 .630 0 38 0.7 58 0 112 0 0 196 3.4 2021 Johnson, Dalen 13 279 57 109 .523 8 18 .444 24 38 .632 20 79 6.1 29 33 29 15 16 146 11.2 2021 Johnson, Patrick 53 147 10 12 .833 0 0 .000 6 10 .600 13 35 0.7 6 5 27 1 5 26 0.3 2003-06 Johnson, Patrick 53 147 10 12 .833 0 0 .000 6 10 .600 13 35 0.7 6 5 27 1 5 26 0.3 2007-10 Johnson, Steve 21 39 2 4 .500 0 0 .000 3 5 .600 1 4 0.2 0 0 2 2 1 7 7 0.3 2002-03 Jones, Dahntay 68 2026 351 724 .485 59 170 .347 214 289 .740 101 326 4.8 69 121 202 66 35 975 14.3 2014-17 Jones, Matt 143 3411 318 798 .398 170 459 .370 106 155 .684 118 310 2.2 196 113 267 147 17 191 2 6.4 2015-199-20 Jones, Tyus 39 1322 135 324 .417 47 124 .379 144 162 .889 19 137 3.5 217 76 46 59 3 461 11.8 1958-59 Joyce, Marty 18 0 6 32 .188 0 0 .000 67 124 .540 0 116 31 0 0 6 8 0 0 213 1969-71 1959-62 Kast, Fred 57 0 102 295 .346 0 0 .000 67 124 .540 0 116 31 0 0 6 6 0 0 224 3 4.5 1969-71 Katherman, Rick 82 0 447 965 .463 0 0 .000 67 124 .540 0 116 31 0 0 6 6 0 0 224 3 4.5 1966-68 Kennedy, Jose 62 21 37 227 378 820 .461 143 373 383 284 286 .867 78 317 17 10 42 37 73 133 399 75 120 2016-17 Kennard, Luke 73 2275 378 820 .461 143 373 383 284 286 .867 78 31 74, 34 34 58 75 152 65 19 1147 159 1958-58 King, Billy 135 2825 234 464 .504 0 1 .000 10 130 .000 2.55 4.3 1968-68 King, Billy 135 2825 234 464 .504 0 1 .000 10 134 280 .479 75 390 2.9 251 180 292 140 45 602 4.5																							0.3
2016-17 Jeter, Chase																							7.2
1960 Johnson, C.B. 1 0 0 0 0.000 0 0.000 0 0																							
1951-52 Johnson, Dick 58 0 81 238 .340 0 0.000 34 54 .630 0 38 0.7 58 0 112 0 0 196 34 2021 Johnson, Jalen 13 279 57 109 .523 8 18 .444 24 38 .632 20 79 6.1 29 33 29 15 16 146 11.2 2003-06 Johnson, Patrick 53 147 10 12 .833 0 0 .000 6 10 .600 13 35 0.7 6 5 27 1 5 26 0.5 2007-10 Johnson, Steve 21 39 2 4 .500 0 0 .000 3 5 5 .600 1 4 0.2 0 0 0 2 2 1 1 7 0.2 2002-03 Jones, Dahntay 68 2026 351 724 .485 59 170 .347 214 289 .740 101 326 4.8 69 121 202 66 35 975 14.3 2014-17 Jones, Matt 143 3411 318 798 .398 170 459 370 106 155 .684 118 310 2.2 196 113 267 147 17 912 6.4 2019-20 Jones, Tre 65 2258 294 702 .419 66 211 .311 155 202 .767 51 258 4.0 377 131 107 119 16 809 12.4 2015 Jones, Tyus 39 1322 135 324 .417 47 124 .379 144 162 .889 19 137 3.5 217 76 46 59 3 461 11.8 1955-56 Kalbfus, Jack 38 0 112 260 .431 0 0 0.000 67 124 .540 0 116 3.1 0 0 68 0 0 291 7.3 1959-62 Kast, Fred 57 0 102 295 .346 0 0 0.000 39 60 .650 0 167 2.9 0 0 66 0 0 243 4.5 1969-71 Katherman, Rick 82 0 .447 965 .463 0 0 .000 1 10 .000 0 1 0 .000 0 0 0 0 0																							2.1
2021 Johnson, Jalen 13 279 57 109 .523 8 18 .444 24 38 .632 20 79 6.1 29 33 29 15 16 146 11.2 2003-06 Johnson, Patrick 53 147 10 12 .833 0 0 0 .000 6 10 .600 13 .35 0.7 6 5 27 1 5 26 0.5 2007-10 Johnson, Steve 21 .39 2 4 .500 0 0 .000 3 5 .600 1 4 0.2 0 0 2 2 1 7 0 .3 2002-03 Jones, Dahntay 68 .2026 .351 .724 .485 59 .170 .347 .214 .289 .740 .101 .326 .4.8 69 .121 .202 .66 .35 .975 .142 2014-17 Jones, Matt 143 .3411 .318 .798 .398 .170 .459 .370 .106 .155 .684 .118 .310 .2.2 .196 .113 .267 .147 .17 .191 .6 809 .122 2015 .2																							0.0
2003-06 Johnson, Patrick 53 147 10 12 .833 0 0 0 .000 6 10 .600 13 35 0.7 6 5 27 1 5 26 0.5 2007-10 Johnson, Steve 21 39 2 4 .500 0 0 .000 3 5 .600 1 4 0.2 0 0 0 2 2 1 7 7 0.3 2002-03 Jones, Dahntay 68 2026 351 724 .485 59 170 .347 214 289 .740 101 326 4.8 69 121 202 66 35 975 14.3 2014-17 Jones, Matt 143 3411 318 798 .398 170 459 .370 106 155 .684 118 310 2.2 196 113 267 147 17 912 6.4 2019-20 Jones, Tre 65 2258 294 702 .419 66 211 .311 155 202 .767 51 258 4.0 377 131 107 119 16 809 12.4 2019-20 Jones, Tyus 39 1322 135 324 .417 47 124 .379 144 162 .889 19 137 3.5 217 76 46 59 3 461 11.8 1955-56 Kalbfus, Jack 38 0 112 260 .431 0 0 .000 6 12 .500 0 14 0.8 0 0 13 0 0 18 11. 1955-56 Kalbfus, Jack 38 0 112 260 .431 0 0 .000 67 124 .540 0 116 3.1 0 0 68 0 0 291 7.3 1959-62 Kast, Fred 57 0 102 295 .346 0 0 0.000 67 124 .540 0 116 3.1 0 0 68 0 0 291 7.3 1959-62 Kast, Fred 57 0 102 295 .346 0 0 0.000 111 144 .771 0 362 4.4 65 0 186 0 0 243 4.3 1969-71 Katherman, Rick 82 0 447 965 .463 0 0 0.000 111 144 .771 0 362 4.4 65 0 186 0 0 0 243 4.3 1969-71 Katherman, Rick 82 0 447 965 .463 0 0 0.000 11 0 0.000 0 0 0 0 0 0 0 0 0																							3.4
2007-10 Johnson, Steve 21 39 2 4 .500 0 0 .000 3 5 .600 1 4 0.2 0 0 2 2 1 7 0 .3 2002-03 Jones, Dahntay 68 2026 351 724 .485 59 170 .347 214 289 .740 101 326 4.8 69 121 202 66 35 975 14.3 2014-17 Jones, Matt 143 3411 318 798 .398 170 459 .370 106 155 .684 118 310 2.2 196 113 267 147 17 912 6.4 2019-20 Jones, Tre 65 2258 294 702 .419 66 211 .311 155 202 .767 51 258 4.0 377 131 107 119 16 809 12.4 2015 Jones, Tyus 39 1322 135 324 .417 47 124 .379 144 162 .889 19 137 3.5 217 76 46 59 3 461 11.8 1958-59 Joyce, Marty 18 0 6 6 32 .188 0 0 0.000 6 12 .500 0 14 0.8 0 0 13 0 0 18 11.8 1955-56 Kalbfus, Jack 38 0 112 260 .431 0 0 .000 67 124 .540 0 116 3.1 0 0 68 0 0 291 7.3 1959-62 Kast, Fred 57 0 102 295 .346 0 0 0.000 67 124 .540 0 116 3.1 0 0 68 0 0 291 7.3 1969-71 Katherman, Rick 82 0 447 965 .463 0 0 0.000 1 0 0.000 11 144 .771 0 362 4.4 65 0 186 0 0 0 243 4.3 1969-71 Katherman, Rick 82 0 447 965 .463 0 0 0.000 1 0 0.000 1 0 0.000 0 0 0 0 0																							11.2
2002-03 Jones, Dahntay 68 2026 351 724 .485 59 170 .347 214 289 .740 101 326 4.8 69 121 202 66 35 975 14.3 2014-17 Jones, Matt 143 3411 318 798 .398 170 459 .370 106 155 .684 118 310 2.2 196 113 267 147 17 912 6.4 2019-20 Jones, Tre 65 2258 294 702 .419 66 211 .311 155 202 .767 51 258 4.0 377 131 107 119 16 809 12-2015 Jones, Tyus 39 1322 135 324 .417 47 124 .379 144 162 .889 19 137 3.5 217 76 46 59 3 461 11.8 1958-59 Joyce, Marty 18 0 6 32 .188 0 0 0 .000 67 124 .540 0 116 .31 0 0 68 0 0 291 77. 1959-62 Kast, Fred 57 0 102 295 .346 0 0 0.000 67 124 .540 0 116 .31 0 0 68 0 0 291 77. 1959-62 Kast, Fred 57 0 102 295 .346 0 0 0.000 39 60 .650 0 167 2.9 0 0 66 0 0 243 4.3 1969-71 Katherman, Rick 82 0 447 965 .463 0 0 0.000 11 11 144 .771 0 362 4.4 65 0 186 0 0 0 105 12.3 1946 Kaufman 2 0 1 0 0.000 0 0 0.000 11 0 0.000 0 0 0	2003-06	Johnson, Patrick	53	147	10	12	.833	0	0	.000	6	10	.600	13	35	0.7	6	5	27		5	26	0.5
2002-03 Jones, Dahntay 68 2026 351 724 .485 59 170 .347 214 289 .740 101 326 4.8 69 121 202 66 35 975 14.3 2014-17 Jones, Matt 143 3411 318 798 .398 170 459 .370 106 155 .684 118 310 2.2 196 113 267 147 17 912 6.4 2019-20 Jones, Tre 65 2258 294 702 .419 66 211 .311 155 202 .767 51 258 4.0 377 131 107 119 16 809 12-2015 Jones, Tyus 39 1322 135 324 .417 47 124 .379 144 162 .889 19 137 3.5 217 76 46 59 3 461 11.8 1958-59 Joyce, Marty 18 0 6 32 .188 0 0 0 .000 67 124 .540 0 116 .31 0 0 68 0 0 291 77. 1959-62 Kast, Fred 57 0 102 295 .346 0 0 0.000 67 124 .540 0 116 .31 0 0 68 0 0 291 77. 1959-62 Kast, Fred 57 0 102 295 .346 0 0 0.000 39 60 .650 0 167 2.9 0 0 66 0 0 243 4.3 1969-71 Katherman, Rick 82 0 447 965 .463 0 0 0.000 11 11 144 .771 0 362 4.4 65 0 186 0 0 0 105 12.3 1946 Kaufman 2 0 1 0 0.000 0 0 0.000 11 0 0.000 0 0 0	2007-10	Johnson, Steve	21	39	2	4	.500	0	0	.000	3	5	.600	1	4	0.2	0	0	2	2	1	7	0.3
2014-17 Jones, Matt 143 3411 318 798 .398 170 459 .370 106 155 .684 118 310 2.2 196 113 267 147 17 912 6.4 2019-20 Jones, Tre 65 2258 294 702 .419 66 211 .311 155 202 .767 51 258 4.0 377 131 107 119 16 809 12.4 2015 Jones, Tyus 39 1322 135 324 .417 47 124 .379 144 162 .889 19 137 3.5 217 76 46 59 3 461 11.6 11.6 11.6 11.6 11.6 11.6 11.6																							14.3
2019-20 Jones, Tre 65 2258 294 702 .419 66 211 .311 155 202 .7.67 51 258 4.0 377 131 107 119 16 809 12.4 2015 Jones, Tyus 39 1322 135 324 .417 47 124 .379 144 162 .889 19 137 3.5 217 76 46 59 3 461 11.8 1958-59 Joyce, Marty 18 0 6 32 .188 0 0 0.000 6 12 .500 0 14 0.8 0 0 13 0 0 18 1.9 1955-56 Kalbfus, Jack 38 0 112 260 .431 0 0 0.000 67 124 .540 0 116 3.1 0 0 68 0 0 291 77.1 1959-62 Kast, Fred 57 0 102 295 .346 0 0 0.000 39 60 .650 0 167 2.9 0 0 66 0 0 243 4.3 1969-71 Katherman, Rick 82 0 447 965 .463 0 0 0.000 111 144 .771 0 362 4.4 65 0 186 0 0 1005 12.3 1946 Kaufman 2 0 1 0 0.000 0 0 0.000 11 1 144 .771 0 362 4.4 65 0 186 0 0 1005 12.3 1946 Kaufman 2 0 1 1 0 0.000 0 0 0.000 1 1 0 0.000 0 0 0																							6.4
2015 Jones, Tyus 39 1322 135 324 .417 47 124 .379 144 162 .889 19 137 3.5 217 76 46 59 3 461 11.8 1958-59 Joyce, Marty 18 0 6 32 .188 0 0 0 .000 6 12 .500 0 14 0.8 0 0 13 0 0 18 1.0 1955-56 Kalbfus, Jack 38 0 112 260 .431 0 0 0.000 67 124 .540 0 116 3.1 0 0 68 0 0 291 7.3 1959-62 Kast, Fred 57 0 102 295 .346 0 0 0.000 39 60 .650 0 167 2.9 0 0 66 0 0 243 4.3 1969-71 Katherman, Rick 82 0 447 965 .463 0 0 .000 111 144 .771 0 362 4.4 65 0 186 0 0 1005 12.3 1946 Kaufman 2 0 1 0 .000 0 0 .000 11 1 144 .771 0 362 4.4 65 0 186 0 0 1005 12.3 1946 Kaufman 2 0 1 0 .000 0 0 0 .000 1 0 0 0 0 0 0 0 0																							12.4
1958-59 Joyce, Marty 18 0 6 32 .188 0 0 .000 6 12 .500 0 14 0.8 0 0 13 0 0 18 1.0 1955-56 Kalbfus, Jack 38 0 112 260 .431 0 0 0.000 67 124 .540 0 116 3.1 0 0 68 0 0 291 7.3 1959-62 Kast, Fred 57 0 102 295 .346 0 0 0.000 39 60 .650 0 167 2.9 0 0 66 0 0 243 4.3 1969-71 Katherman, Rick 82 0 447 965 .463 0 0 0.000 111 144 .771 0 362 4.4 65 0 186 0 0 1005 12.3 1946 Kaufman 2 0 1 0 0.000 0 0 0.000 11 0 0.000 0 0 0																							
1955-56 Kalbfus, Jack 38 0 112 260 .431 0 0 0.000 67 124 .540 0 116 3.1 0 0 68 0 0 291 7.3 1959-62 Kast, Fred 57 0 102 295 .346 0 0 0.000 39 60 .650 0 167 2.9 0 0 66 0 0 243 4.3 1969-71 Katherman, Rick 82 0 447 965 .463 0 0 0.000 111 144 .771 0 362 4.4 65 0 186 0 0 1005 12.3 1946 Kaufman 2 0 1 0 0.000 0 0 0.000 1 0 0.000 0 0 0 0																							
1959-62 Kast, Fred 57 0 102 295 .346 0 0 0.000 39 60 .650 0 167 2.9 0 0 66 0 0 243 4.3 1969-71 Katherman, Rick 82 0 447 965 .463 0 0 0.000 111 144 .771 0 362 4.4 65 0 186 0 0 1005 12.3 1946 Kaufman 2 0 1 0 0.000 0 0 0.000 1 0 0.000 0 0 0 0																							1.0
1969-71 Katherman, Rick 82 0 447 965 .463 0 0 .000 111 144 .771 0 362 4.4 65 0 186 0 0 1005 12.3 1946 Kaufman 2 0 1 0 .000 0 </td <td></td> <td>7.7</td>																							7.7
1946 Kaufman 2 0 1 0 .000 0 0.000 1 0 .000 0 0 0.00 0 0 0																							4.3
2010-13 Kelly, Ryan 126 2437 314 682 .460 102 269 .379 219 272 .805 141 465 3.7 117 104 237 73 133 949 7.5 2015 Kelly, Sean 10 12 0 1 .000 0 1 .000 0 0 .000 0 0 0.00 2 0 0 0 0 0 0 0 2016-17 Kennard, Luke 73 2275 378 820 .461 143 373 .383 248 286 .867 78 317 4.3 145 87 152 65 19 1147 15.1 1966-68 Kennedy, Joe 62 0 177 429 .413 0 0 .000 100 130 .769 0 265 4.3 0 0 119 0 0 454 7.3 1985-88 King, Billy 135 2825 234 464 .504 0 1 .000 134 280 .479 75 390 2.9 251 180 292 140 45 602 4.5	1969-71	Katherman, Rick				965	.463				111	144							186			1005	12.3
2010-13 Kelly, Ryan 126 2437 314 682 .460 102 269 .379 219 272 .805 141 465 3.7 117 104 237 73 133 949 7.5 2015 Kelly, Sean 10 12 0 1 .000 0 1 .000 0 0 .000 0 0 0 .00 2 0 0 0 0 0 0 2016-17 Kennard, Luke 73 2275 378 820 .461 143 373 .383 248 286 .867 78 317 4.3 145 87 152 65 19 1147 15.1 1966-68 Kennedy, Joe 62 0 177 429 .413 0 0 .000 100 130 .769 0 265 4.3 0 0 119 0 0 454 7.3 1985-88 King, Billy 135 2825 234 464 .504 0 1 .000 134 280 .479 75 390 2.9 251 180 292 140 45 602 4.5	1946	Kaufman	2	0	1	0	.000	0	0	.000	1	0	.000	0	0	0.0	0	0	0	0	0	3	1.5
2015 Kelly, Sean 10 12 0 1 .000 0 1 .000 0 0 .000 0 0 0 .00 2 0 0 0 0 0 0 .00 2016-17 Kennard, Luke 73 2275 378 820 .461 143 373 .383 248 286 .867 78 317 4.3 145 87 152 65 19 1147 15.1 1966-68 Kennedy, Joe 62 0 177 429 .413 0 0 .000 100 130 .769 0 265 4.3 0 0 119 0 0 454 7.3 1985-88 King, Billy 135 2825 234 464 .504 0 1 .000 134 280 .479 75 390 2.9 251 180 292 140 45 602 4.5	2010-13	Kelly, Ryan	126	2437	314	682	.460	102	269	.379	219	272		141	465		117	104	237	73	133	949	7.5
2016-17 Kennard, Luke 73 2275 378 820 .461 143 373 .383 248 286 .867 78 317 4.3 145 87 152 65 19 1147 15.7 1966-68 Kennedy, Joe 62 0 177 429 .413 0 0 .000 100 130 .769 0 265 4.3 0 0 119 0 0 454 7.3 1985-88 King, Billy 135 2825 234 464 .504 0 1 .000 134 280 .479 75 390 2.9 251 180 292 140 45 602 4.5 19 1147 15.7 1985-88 King, Billy 135 2825 234 464 .504 0 1 .000 134 280 .479 75 390 2.9 251 180 292 140 45 602 4.5 19 1147 15.7 1985-88 King, Billy 135 2825 234 464 .504 0 1 .000 134 280 .479 75 390 2.9 251 180 292 140 45 602 4.5 19 1147 15.7 1985-88 King, Billy 135 2825 234 464 .504 0 1 .000 134 280 .479 75 390 2.9 251 180 292 140 45 602 4.5 1985-88 King, Billy 145 280 .479 75 390 2.9 251 180 292 140 45 602 4.5 1985-88 King, Billy 145 280 .479 75 390 2.9 251 180 292 140 45 602 4.5 1985-88 King, Billy 145 280 .479 75 390 2.9 251 180 292 140 45 602 4.5 1985-88 King, Billy 145 280 .479 75 390 2.9 251 180 292 140 45 602 4.5 1985-88 King, Billy 145 280 .479 75 390 2.9 251 180 292 140 45 602 4.5 1985-88 King, Billy 145 280 .479 75 390 2.9 251 180 292 140 45 602 4.5 1985-88 King, Billy 145 280 .479 75 390 2.9 251 180 292 140 45 602 4.5 1985-88 King, Billy 145 280 .479 75 390 2.9 251 180 292 140 45 602 4.5 1985-88 King, Billy 145 280 .479 75 390 2.9 251 180 292 140 45 602 4.5 1985-88 King, Billy 145 280 .479 75 390 2.9 251 180 292 140 45 602 4.5 1985-88 King, Billy 145 280 .479 75 390 2.9 251 180 292 140 45 602 4.5 1985-88 King, Billy 145 280 .479 75 390 2.9 251 180 292 140 45 602 4.5 1885-88 King, Billy 145 280 .479 75 390 2.9 251 180 292 140 45 602 4.5 1885-88 King, Billy 145 280 .479 75 390 2.9 251 180 292 140 45 602 4.5 1885-88 King, Billy 145 280 .479 75 390 2.9 251 180 292 140 45 602 4.5 1885-88 King, Billy 145 280 .479 75 390 2.9 251 180 292 140 45 602 4.5 1885-88 King, Billy 145 280 .479 75 390 2.9 251 180 292 140 45 602 4.5 1885-88 King, Billy 145 280 .479 75 80 20 20 20 20 20 20 20 20 20 20 20 20 20																							0.0
1966-68 Kennedy, Joe 62 0 177 429 .413 0 0 .000 100 130 .769 0 265 4.3 0 0 119 0 0 454 7.3 1985-88 King, Billy 135 2825 234 464 .504 0 1 .000 134 280 .479 75 390 2.9 251 180 292 140 45 602 4.3																							15.7
1985-88 King, Billy 135 2825 234 464 .504 0 1 .000 134 280 .479 75 390 2.9 251 180 292 140 45 602 4.5																							7.3
•																							
אטעט הוווק, ופון או איז אבו כי טכב איז און אולב אווי איז ואל 3.5 סופר. על אווי און																							
	2000	ming, iayivi	34	330	03	ıJZ	.414	43	114	.311	- 17	27	.500	۲3	00	۷.0	14	לו	JL	Ш	14	100	5.5

Nees Nees Nees	Vo.222	Namo	^	MIN	FC	FC.	DCT	207	204	DCT	гт	ГТА	DCT	0.0	TD	AVC	ACT	τ^	DE.	CT.	DI	DTC	AVC
98345 Michael, Befelet 6 8 9 77 29 433 0 9 300 79 29 71 76 0 107 17 9 9 28 0 0 25 39 19 40 10 10 10 10 10 10 10 10 10 10 10 10 10																							
Selection Submissioner 11																							
		•																					
989997 M. Ozboskergen 75	1946-47	Koffenberger, Ed	54	0	280	0	.000	0	0	.000	173	0	.000	0	0	0.0	0	0	0	0	0	733	13.6
98-95 Statemer Falle 20	1966-68	Kolodziej, Tim	60	0	130	300	.433	0	0	.000	157	207	.758	0	230	3.8	0	0	131	0	0	417	7.0
Marche March Mar	1988-91	Koubek, Greg	147	2064	252	591	.426	80	214	.374	133	183	.727	125	364	2.5	104	134	213	68	12	717	4.9
	1973-75	Kramer, Pete	76	0	338	697	.485	0	0	.000	110	145	.759	0	253	3.3	117	0	166	0	0	786	10.3
	1968-70	Kuhlmeier, Rav	29	0	38	91	.418	0	0	.000	15	19	.789	0	30	1.0	17	0	25	0	0	91	3.1
		· · ·		0				0	0			0		0				0		0			
		,																					
Propose Prop																							
PS-156 Lember, Nerve 47																							
PASS Lember PASS Lember PASS Lember PASS Lember PASS Lember PASS Lember PASS PA		·																					
PSP-97-12																							
PASS		Lang, Antonio																					
Piston Marche M	1995-99	Langdon, Trajan	136	3922	623	1380	.451	342	802	.426	386	448	.862	106	389	2.9	255	210	282	120	25	1974	14.5
Second S	1945	Lapp, Bob	1	0	0	0	.000	0	0	.000	0	0	.000	0	0	0.0	0	0	0	0	0	0	0.0
Second S	1943-44	Larkin, Sidney	10	0	5	0	.000	0	0	.000	0	0	.000	0	0	0.0	0	0	0	0	0	10	1.0
	1951		1	0	0	1	.000	0	0	.000	0	0	.000	0	0	0.0	0	0	0	0	0	0	
Septent																							
Septemble Sept																							
Secretary Secr																							
Marker M																							
No. Policy Mark Street 70																							
982-47 John Schwidt 49 0 20 0 00 00 00 00 00																							
		Litz, Steve	17	0		19		0			10	14		0			1	0	13	0	0		
Second Second Personal	1942-43	Loftis, Cedric	49	0	210	0	.000	0	0	.000	73	0	.000	0	0	0.0	0	0	0	0	0	493	10.1
2001 2001 2002 2002 2002 2002 2003	1942-47	Loftis, Garland	67	0	169	0	.000	0	0	.000	52	0	.000	0	0	0.0	0	0	0	0	0	390	
1948 Systeh, Hall		· · · · · · · · · · · · · · · · · · ·																					
PASE More Preference 21																							
1977 Mainwaring, Rick 8 20																							
Major Majo																	39						
1965-64 Main, Ief 29																							
Marconechin, John Park Marconechin, John Park Martin, Balt Res R																							
984-69 Marín, Jack 86 0 53 1027 500 0 0 0.000 23 336 573 0 0 695 81 0 0 0 279 0 0 129 149 984-79 Marín, Bill 1 6 0 85 0 000 0 0 0.000 51 673 3765 0 954 91 0 0 347 0 0 164 157 985-966 Mayer, Ronnie 105 0 566 1342 4.22 0 0 0.000 51 673 3765 0 954 91 0 0 0 347 0 0 164 157 985-966 Mayer, Ronnie 105 0 566 1342 4.22 0 0 0 0.000 51 673 3765 0 954 91 0 0 0 347 0 0 164 157 985-966 Mayer, Ronnie 105 0 566 1342 4.22 0 0 0 0.000 51 673 3765 0 954 91 0 0 0 0 0 0 0 1 0 0 164 157 985-966 Mayer, Ronnie 105 0 0 566 1342 4.22 0 0 0 0 0 0 0 0 0 0 0 0 0 0 0 0 0 0																							
947-96 Mertin, Bill 76 O 85 O 000 O 0 000 28 O 000 O 0 0 0 0 0 0 0 0 0 0 0 0 0 0 0	1957	Marcovecchio, Joe	2	0				0			0		.000	0			0	0		0	0		
985-965 Meyer, Romine 195 0 566 1942 4.422 0 0 0.000 515 673 755 0 954 91 0 0 0 347 0 0 1647 157 157 1595 64 140 0 2 2 1 1000 0 0 0 0 0 0 0 0 0 0 0 0 0	1964-66	Marin, Jack	86	0	513	1027	.500	0	0	.000	253	336	.753	0	695	8.1	0	0	219	0	0	1279	14.9
9859 McEride, Elliott 4 0 2 2 1000 0 0 0,000 3 3 3 1000 0 0 0 0 0 0 0 0	1947-50	Martin, Bill	76	0	85	0	.000	0	0	.000	28	0	.000	0	0	0.0	0	0	9	0	0	198	2.6
9869 McGriefe, Elliott 4 0 2 2 1000 0 0 000 0 3 3 1000 0 0 0 0 0 0 0 0	1953-56	Maver, Ronnie	105	0	566	1342	.422	0	0	.000	515	673	.765	0	954	9.1	0	0	347	0	0	1647	
999-99 McCalfree, Bill 76 Mr1 253 538 470 32 95 371 153 188 814 21 95 13 105 104 95 59 5 5 691 91 994-94 McCalere, Dave 124 1736 113 255 481 6 18 333 46 86 535 123 379 31 79 76 157 86 57 278 222 924-24 McCanen, Arthur 21 0 2 3 55 481 0 10 000 0 0 0 0 0 0	1965		4	0					0	000	3	3			0				1	0		7	
9840-42 McCahan, Bill																							
2005-09 McClure, Dowe																							
1942-43 McGrane, Arthur 21		·																					
995-96 McFaig, Staart 49																							
1997-99 McLead, Roshown		· · · · · · · · · · · · · · · · · · ·																					
981-84 McNeely, Doug																							
2004-07 McRoberts, Jush 69 2047 Z79 517 540 10 36 Z78 T74 Z62 664 30 449 65. 167 131 190 80 128 742 108 2002-03 Means, Andy 17 47 4 9 444 2 2 1000 2 4 500 5 14 88 2 3 3 3 0 12 0.7 972-95 Meek, Erik 121 1877 214 358 598 0 0 0.000 185 322 .575 225 220 43 49 100 241 55 73 613 511 2003-06 Melchioni, Lee 117 1649 165 426 .367 111 309 .399 80 121 661 66 260 2.2 68 67 166 63 14 521 455 459-34-44 Metcher, Robert 18 0 4 0 0.000 0 0.000 0 0 0 0																							
1982-895 Meagher, Dan	1981-84	McNeely, Doug	85	1103	88	202	.436	0	0	.000	55	82	.671	0	163	1.9	46	81	166	47	3	231	2.7
2002-03 Means, Andy	2006-07	McRoberts, Josh	69	2047	279	517	.540	10	36	.278	174	262	.664	130	449	6.5	167	131	190	80	128	742	10.8
2002-03 Means, Andy	1982-85	Meagher, Dan	118	2583	275	596	.461	0	0	.000	206	323	.638	0	476	4.0	137	189	334	74	14	756	6.4
1992-99 Meek, Erik 12 1877 214 358 598 0 0 0 000 185 322 575 222 520 4.3 49 100 241 55 73 613 51 79773 1977-39	2002-03		17	47	4	9	444	2	2	1000	2	4	500	5	14	0.8	2	3	3	3	0	12	
1971-73																							
2003-06 Melchionni, Lee		· · · · · · · · · · · · · · · · · · ·																					
943-44 Metzler, Robert 18		,																					
1966-62 Mewhort, Buzz																							
1942-43 Miller, Nex 19 0 9 0 000 0 000 0 0																							
1957-58 Miller, Don																							
937-39 Minor, Stoop 37		· · · · · · · · · · · · · · · · · · ·																					
994-94 Mock, Bill																							
993-96 Moore, Tony 56 456 55 90 6.11 0 0 0.000 32 47 6.81 49 106 19 24 34 61 11 26 142 2.5 2020	1937-39	Minor, Stoop	37	0				0			20	0	.000	0								92	2.5
Decision Post Pos																							
Noore Jr., Wendell 49 1265 150 360 417 26 92 283 93 113 823 69 220 4.5 112 109 110 51 11 419 8.6 1954-56 Morgan, Merrill 29 0 30 87 3.45 0 0 0.000 10 17 5.88 0 643 8.1 0 0 260 0 0 70 249 1959 1959 1964 1959 1964 196	1993-96	Moore, Tony	56	456	55	90	.611	0	0	.000	32	47	.681	49	106	1.9	24	34	61	11	26	142	2.5
P54-56 Morgan, Junior 79 0 249 611 408 0 0 0.000 215 330 652 0 643 8.1 0 0 260 0 0 713 9.0 P55-61 Morgan, Merrill 29 0 30 87 345 0 0 0.000 10 17 588 0 26 0.9 0 0 31 0 0 70 2.4 P55-61 Morgan, Merrill 29 0 30 87 345 0 0 0.000 0 0 0.000 0 0	2020-	Moore Jr., Wendell	49	1265	150	360	.417	26	92	.283	93	113	.823	69	220	4.5	112	109	110	51	11	419	8.6
1959-61 Morgan, Merrill 29 0 30 87 3.45 0 0 0.000 10 17 5.88 0 26 0.9 0 0 31 0 0 70 2.4 1959 Morris, Johnny 1 0 0 1 0.000 0 0.000 0 0 0.000 0			79	0	249	611			0	.000	215	330		0	643		0	0		0		713	
1959 Morris, Johnny																							
1976-79 Morrison, Harold 93 929 89 230 3.87 0 0 0.000 62 94 6.66 0 193 2.1 45 66 136 0 0 240 2.6 1975-76 Moses, George 35 0 122 226 5.40 0 0 0.000 35 77 4.55 0 316 9.0 90 0 113 61 0 279 8.0 1944 Mote, Kelly 2 0 0 0 0.000 0 0.000 0 0																							
1975-76 Moses, George 35																							
1944 Mote, Kelly																							
1944 Mott																							
1939-41 Moyer, Bob 16 0 5 0 .000 0 0 .000 2 0 .000 0 0 0 0 0 0 0		,																					
1960-62 Mullen, Jack 56 0 107 248 .431 0 0 .000 49 99 .495 0 187 3.3 0 0 88 0 0 263 4.7 1962-64 Mullins, Jeff 86 0 770 1495 .515 0 0 .000 344 452 .761 0 776 9.0 0 0 190 0 0 1884 21.9 2013 Murphy, Alex 36 227 28 61 .459 6 29 .207 7 16 .438 11 .35 1.0 2 12 21 5 3 69 1.9 1964 Murray, Terry 1 0 0 1 .000 0 .000 0 .000 0 .000 0																							
1962-64 Mullins, Jeff 86 0 770 1495 .515 0 0 .000 344 452 .761 0 776 9.0 0 0 190 0 0 1884 21.9 2013 Murphy, Alex 36 227 28 61 .459 6 29 .207 7 16 .438 11 .35 1.0 2 12 21 5 3 69 1.9 1964 Murray, Terry 1 0 0 1 .000 0 .000 0 .000 0 .000 0																							
2013 Murphy, Alex 36 227 28 61 .459 6 29 .207 7 16 .438 11 .35 1.0 2 12 21 5 .3 69 1.9 1964 Murray, Terry 1 0 0 1 .000 0 0 .000 0 0 .000 0																							
1964 Murray, Terry 1 0 0 1 .000 0 .000 0 .000 0 .000 0											344	452											
1964 Murray, Terry 1 0 0 1 .000 0 .000 0 .000 0 .000 0	2013	Murphy, Alex	36	227	28	61	.459	6	29	.207	7	16	.438	11	35	1.0	2	12	21	5	3	69	1.9
1942 Nauman, Robert 2 0 1 0 .000 0 .000 0 .000 0 .000 0 .000 <	1964	Murray, Terry	1	0	0	1	.000	0	0	.000	0	0	.000	0	2	2.0	0	0	1	0	0	0	0.0
1946 Neighborgall 4 0			2																0				
2005-08 Nelson, DeMarcus 124 3254 473 1015 .466 124 332 .373 266 454 .586 177 606 4.9 222 255 265 145 40 1336 10.8 1984-87 Nessley, Martin 92 731 86 180 .478 0 0 .000 52 83 .627 35 191 2.1 30 55 144 17 53 224 2.4 1956-58 Newcome, Jim 75 0 335 836 .401 0 0 .000 156 256 .609 0 600 8.0 0 0 179 0 0 826 11.0 1994-97 Newton, Greg 107 2006 310 545 .569 0 0 .000 192 315 .610 195 550 5.1 48 118 233 68 98 812 7.6 <td></td>																							
1984-87 Nessley, Martin 92 731 86 180 .478 0 0 .000 52 83 .627 35 191 2.1 30 55 144 17 53 224 2.4 1956-58 Newcome, Jim 75 0 335 836 .401 0 0 .000 156 256 .609 0 600 8.0 0 0 179 0 0 826 11.0 1994-97 Newton, Greg 107 2006 310 545 .569 0 0 .000 192 315 .610 195 550 5.1 48 118 233 68 98 812 7.6 1977 Northrop, Geofff 12 44 6 14 .429 0 0 .000 5 7 .714 0 8 0.7 2 6 12 0 0 1 1 1 1																							
1956-58 Newcome, Jim 75 0 335 836 .401 0 0.000 156 256 .609 0 600 8.0 0 0 179 0 0 826 11.0 1994-97 Newton, Greg 107 2006 310 545 .569 0 0 .000 192 315 .610 195 550 5.1 48 118 233 68 98 812 7.6 1977 Northrop, Geoff 12 44 6 14 .429 0 0 .000 5 7 .714 0 8 0.7 2 6 12 0																							
1994-97 Newton, Greg 107 2006 310 545 .569 0 0 .000 192 315 .610 195 550 5.1 48 118 233 68 98 812 7.6 1977 Northrop, Geoff 12 44 6 14 .429 0 0 .000 5 7 .714 0 8 0.7 2 6 12 0 0 0 0 .000 0		,																					
1977 Northrop, Geoff 12 44 6 14 .429 0 0 .000 5 7 .714 0 8 0.7 2 6 12 0 0 17 1.4 2005 Novick, Tom 2 0 <td< td=""><td></td><td></td><td></td><td></td><td></td><td></td><td></td><td></td><td></td><td></td><td></td><td></td><td></td><td></td><td></td><td></td><td></td><td></td><td></td><td></td><td></td><td></td><td></td></td<>																							
2005 Novick, Tom 2 0 0 0.00 0 0.00 0 0.00 0 0.00 0 </td <td></td>																							
2016-17 Obi, Sean 10 27 1 2 .500 0 0 .000 3 6 .500 6 10 1.0 0 2 8 0 1 5 0.5 2018-20 O'Connell, Alex 101 1264 157 359 .437 73 202 .361 44 62 .710 49 182 1.8 62 67 56 53 6 431 4.3 1973-76 O'Connell, Dave 64 0 74 169 .438 0 0 .000 35 67 .522 0 78 1.2 23 0 79 0 0 183 2.9	1977										5			0			2	6	12				
2016-17 Obi, Sean 10 27 1 2 .500 0 0 .000 3 6 .500 6 10 1.0 0 2 8 0 1 5 0.5 2018-20 O'Connell, Alex 101 1264 157 359 .437 73 202 .361 44 62 .710 49 182 1.8 62 67 56 53 6 431 4.3 1973-76 O'Connell, Dave 64 0 74 169 .438 0 0 .000 35 67 .522 0 78 1.2 23 0 79 0 0 183 2.9	2005	Novick, Tom	2	0	0	0	.000	0	0	.000	0	0	.000	0	0	0.0	0	0	1	0	0	0	0.0
2018-20 O'Connell, Alex 101 1264 157 359 .437 73 202 .361 44 62 .710 49 182 1.8 62 67 56 53 6 431 4.3 1973-76 O'Connell, Dave 64 0 74 169 .438 0 0 0 .000 35 67 .522 0 78 1.2 23 0 79 0 0 183 2.9																			8				
1973-76 O'Connell, Dave 64 0 74 169 .438 0 0 .000 35 67 .522 0 78 1.2 23 0 79 0 0 183 2.9																							
ט טעד. עדע אוויינען אייין איין אייין איין איין איין אייין איין אייין איין אי																							
	1711114	o connot, Nicille	41	U	LJI	J43	.450	U	U	.000	110	LJL	.133	U	۷,50	5.0	70	U	70	U	U	044	13.1

MEDIA GUIDE

Years	Name	G	MIN	FG	FGA	PCT	3PT	3PA	PCT	FT	FTA	PCT	OR	TR	AVG	AST	TO	PF	ST	BL	PTS	AVG
2015	Okafor, Jahlil	38	1143	279	420	.664	0	0	.000	99	194	.510	134	322	8.5	49	95	81	54	29	657	17.3
2014	Ojeleye, Semi	23	143	12	32	.375	0	0	.000	14	18	.778	10	29	1.3	3	5	17	7	4	46	2.0
1937-39	O'Mara, Bob	53	0	93	0	.000	0	0	.000	35	0	.000	0	0	0.0	0	0	0	0	0	221	4.2
	· · · · · · · · · · · · · · · · · · ·																					
1943	Osborn	1	0	1	0	.000	0	0	.000	0	0	.000	0	0	0.0	0	0	0	0	0	2	2.0
2004-07	Pagliuca, Joe	13	21	0	3	.000	0	1	.000	0	0	.000	0	1	1.0	0	0	2	0	0	0	0.0
2014-17	Pagliuca, Nick	29	41	1	9	.111	1	7	.143	1	2	.500	4	10	0.3	3	1	5	1	0	4	0.1
1989-91	Palmer, Crawford	82	670	75	126	.595	0	0	.000	45	70	.643	51	151	1.8	13	48	115	19	32	195	2.4
1937	Parker, Ace	2	0	0	0	.000	0	0	.000	0	0	.000	0	0	0.0	0	0	0	0	0	0	0.0
2014	Parker, Jabari	35	1073	236	499	.473	38	106	.358	160	214	.748	105	306	8.7	41	81	83	37	43	670	19.1
1992-95	Parks, Cherokee	131	3464	629	1142	.551	34	102	.333	351	465	.755	263	874	6.7	103	206	270	93	230	1643	12.5
1938-40	Parsons, Bill	66	0	87	0	.000	0	0	.000	52	0	.000	0	0	0.0	0	0	0	0	0	226	3.4
2006-09	Paulus, Greg	139	3752	376	907	.415	210	527	.398	231	298	.775	55	293	2.1	468	303	310	172	5	1193	8.6
1949	Pergerm, Ernest	16	0	8	0	.000	0	0	.000	8	0	.000	0	0	0.0	0	0	0	0	0	24	1.5
2005-06	Perkins, Ross	11	17	1	3	.333	1	1	1.000	0	0	.000	0	2	0.2	0	1	2	0	0	3	0.3
1996	Perry, Baker	5	5	2	2	1.000	1	1	1.000	1	1	1.000	0	1	0.2	0	0	2	0	0	6	1.2
								1														
2010-11	Peters, Casey	17	25	0	0	.000	0	0	.000	0	0	.000	0	4	0.2	0	1	0	1	0	0	0.0
1953	Peters, Tommy	9	0	3	6	.500	0	0	.000	4	6	.667	0	2	0.2	0	0	9	0	0	10	1.1
2013-16	Plumlee, Marshall	124	1778	155	233	.665	1	1	1.000	116	209	.555	199	476	3.8	59	68	192	46	101	427	3.4
2010-13	Plumlee, Mason	141	3641	525	914	.574	2	10	.200	332	569	.583	328	1085	7.7	213	280	347	113	199	1384	9.8
2009-12	Plumlee, Miles	135	2144	262	471	.556	1	1	1.000	125	200	.625	254	654	4.8	44	140	306	64	87	650	4.8
2006-09		81	532	51	129	.395	19	76	.250	21	26	.808	16	45	0.6	32	43	59	19	1	142	1.8
	Pocius, Martynas																					
1937	Podger, Ken	21	0	75	0	.000	0	0	.000	28	0	.000	0	0	0.0	0	0	0	0	0	178	8.5
1948	Poplin, Walt	14	0	31	0	.000	0	0	.000	6	0	.000	0	0	0.0	0	0	0	0	0	68	4.9
1968-70	Posen, John	29	0	28	59	.475	0	0	.000	19	26	.731	0	35	1.2	23	0	26	0	0	75	2.6
1939-41	Price, Glenn	58	0	170	0	.000	0	0	.000	59	0	.000	0	0	0.0	0	0	0	0	0	399	6.9
1995-98	Price, Ricky	112	2509	382	895	.427	90	273	.330	172	252	.683	105	310	2.8	112	174	202	72	18	1026	9.2
1961	Raksnis, Charlie	2	0	1	1	1.000	0	0	.000	1	1	1.000	0	1	0.5	0	0	2	0	0	3	1.5
2003-05	Randolph, Shavlik	92	1608	205	405	.506	12	42	.286	158	247	.640	174	394	4.3	56	97	257	70	129	580	6.3
1942	Rauch, Marshall	2	0	1	0	.000	0	0	.000	0	0	.000	0	0	0.0	0	0	0	0	0	2	1.0
1972-74	Redding, Chris	78	0	399	813	.491	0	0	.000	343	425	.807	0	473	6.1	44	0	216	0	0	1141	14.6
2019	Reddish, Cam	36	1068	154	432	.356	89	267	.333	88	114	.772	20	133	3.7	70	96	86	56	21	485	13.5
2003-06	Redick, J.J.	139	4732	825	1906	.433	457	1126	.406	662	726	.912	66	375	2.7	306	296	226	152	9	2769	19.9
1965-67	Riedy, Bob	79	0	288	627	.459	0	0	.000	165	233	.708	0	535	6.8	0	0	197	0	0	741	9.4
1953	Riegel, Bill	26	0	147	361	.407	0	0	.000	131	213	.615	0	189	2.4	0	0	93	0	0	425	16.3
1972	Righter, Ron	25	0	59	128	.461	0	0	.000	44	59	.746	0	78	3.1	5	0	36	0	0	162	6.5
1937	Riley, Joe	17	0	17	0	.000	0	0	.000	5	0	.000	0	0	0.0	0	0	0	0	0	39	2.3
2020-	Roach, Jeremy	24	657	78	172	.453	26	84	.310	27	40	.675	14	52	2.2	66	47	65	18	1	209	8.7
2012			1129	174	402	.433	58	159	.365	121		.658		115	3.4		79	76	33	1	527	15.5
	Rivers, Austin	34									184		21			71						
1938	Robb, Spencer	18	0	8	0	.000	0	0	.000	2	0	.000	0	0	0.0	0	0	0	0	0	18	1.0
1957-59	Robertson, Jerry	68	0	103	285	.361	0	0	.000	64	122	.525	0	255	3.8	0	0	125	0	0	270	4.0
1946	Robinson, Jack	20	0	17	0	.000	0	0	.000	3	0	.000	0	0	0.0	0	0	0	0	0	37	1.9
2017-20	Robinson, Justin	55	252	32	63	.508	19	47	.404	3	9	.333	9	43	0.8	10	11	32	7	30	86	1.6
1946	Roellke, Bob	22	0	14	0	.000	0	0	.000	9	0	.000	0	0	0.0	0	0	0	0	0	37	1.7
	· · · · · · · · · · · · · · · · · · ·																					
1955-56	Rosenthal, Dick	23	0	20	50	.400	0	0	.000	9	18	.500	0	23	1.0	0	0	5	0	0	49	2.1
19941-47	Rothbaum, Sammy	71	0	123	0	.000	0	0	.000	43	0	.000	0	0	0.0	0	0	0	0	0	289	4.1
1962	Salisbury, Steve	2	0	1	2	.500	0	0	.000	0	1	.000	0	0	0.0	0	0	0	0	0	2	1.0
2000-03	Sanders, Casey	124	1348	117	221	.529	0	0	.000	102	197	.518	150	316	2.5	27	85	238	29	120	336	2.7
1947-49	Sapp, Carl	74	0	94	0	.000	0	0	.000	51	0	.000	0	0	0.0	0	0	0	0	0	239	3.2
1970-71			0	191	319	.599	0	0	.000	123	176	.699	0	406		24	0	145	0	0	505	9.0
	Saunders, Larry	56								123				406	7.3			145			202	
2020-	Savarino, Michael	2	4	0	0	.000	0	0	.000	1_	2	.500	1	1	0.5		0	1_	0	0	1	0.5
1947-50	Scarborough, Dave	70	0	151	0	.000	0	0	.000	94	0	.000	0	0	0.0	0	0	90	0	0	396	5.7
2007-10	Scheyer, Jon	144	4759	586	1442	.406	297	780	.381	608	706	.861	148	522	3.6	440	211	229	208	30	2077	14.4
1961-63	Schmidt, Fred	64	0	176	371	.474	0	0	.000	61	73	.836	0	106	1.7	0	0	71	0	0	413	6.5
1956-58	Schmidt, Paul	67	0	193	425	.454	0	0	.000	173	273	.634	0	409	6.1	0	0	168	0	0	559	8.3
1942-47	Seward, John	100	0	354	0	.000	0	0	.000	188	0	.000	0	0	0.0	0	0	0	0	0	896	9.0
1952-54	Shabel, Fred	61	0	79	181	.436	0	0	.000	56	78	.718	0	76	1.2	10	0	115	0	0	214	3.5
1971-73	Shaw, Alan	82	0	263	480	.548	0	0	.000	218	300	.727	0	673	8.2	104	0	215	0	0	744	9.1
1939-41	Shokes, Eddie	40	0	65	0	.000	0	0	.000	16	0	.000	0	0	0.0	0	0	0	0	0	146	3.7
1944	Shy, DeWitt	13	0	11	0	.000	0	0	.000	2	0	.000	0	0	0.0	0	0	0	0	0	24	1.8
1949	Simmons, Buck	3	0	1	0	.000	0	0	.000	0	0	.000	0	0	0.0	0	0	0	0	0	2	0.7
2000-99	Simpson, J.D.	80	186	11	46	.239	4	25	.160	15	24	.625	6	27	0.0	14	22	13	9	0	41	0.7
2008-11	Singler, Kyle	148	4887	814	1879	.433	267	736	.363	497	643	.773	360	1015	6.9	293	316	387	168	107	2392	16.2
1995-98	Singleton, Todd	42	100	13	26	.500	0	0	.000	10	17	.588	5	15	0.4	5	5	12	1	4	36	0.9
1947-50	Skibstead, Wes	32	0	30	0	.000	0	0	.000	14	0	.000	0	0	0.0	0	0	13	0	0	74	2.3
1968-70	Smiley, Glen	8	0	6	13	.462	0	0	.000	2	5	.400	0	6	0.8	1	0	6	0	0	14	1.8
1986-89	Smith, John	120	2061	338	619	.546	26	54	.481	243	320	.759	118	358	3.0	54	160	219	67	21	945	7.9
2008-11	Smith, Nolan	143	3842	667	1490	.448	166	451	.368	411	514	.800	114	398	2.8	406	291	266	140	19	1911	13.4
1986-89	Snyder, Quin	136	3178	292	682	.428	108	303	.356	156	223	.700	44	260	1.9	575	316	341	185	59	848	6.2
1976-79	Spanarkel, Jim	114	3298	724	1374	.527	0	0	.000	564	700	.806	0	454	4.0	399	309	305	253	0	2012	17.6
1940-42	Spuhler, Raymond	64	0	103	0	.000	0	0	.000	29	0	.000	0	0	0.0	0	0	0	0	0	235	3.7
2020	Stanley, Cassius	29	796	128	270	.474	31	86	.360	77	105	.733	54	141	4.9	30	55	63	20	21	364	12.6
		35		33	0	.000	0	0	.000	7		.000	0	0	0.0	0	0	0	0	0	73	
1942-48	Stark, Bill		720								0											2.1
2021	Steward, DJ	24	739	113	265	.426	43	126	.341	43	53	.811	28	93	3.9	57	48	29	26	14	312	13.0
1943	Stough, Glenn	9	0	17	0	.000	0	0	.000	11	0	.000	0	0	0.0	0	0	0	0	0	45	5.0
1951	Strauss, Bob	3	0	1	6	.167	0	0	.000	0	2	.000	0	0	0.0	0	0	4	0	0	2	0.7
1985-88	Strickland, Kevin	125	2337	411	827	.497	91	241	.378	182	231	.788	115	374	3.0	119	155	222	84	52	1095	8.8
		113		105			0	0	.000					148		73	81		13	2		
1978-81	Suddath, Jim		1076		214	.491				57	81	.704	0		1.3			132			267	2.4
1973-75	Suk, Bill	70	0	73	177	.412	0	0	.000	47	66	.712	0	140	2.0	42	0	142	0	0	193	2.8
2013-15	Sulaimon, Rasheed	90	2307	288	695	.414	115	294	.391	211	274	.770	39	244	2.7	184	108	192	73	4	902	10.0
2007	Sutton, Nick	1	2	0	0	.000	0	0	.000	0	0	.000	0	0	0.0	0	0	0	0	0	0	0.0
2001	Sweet, Andre	7	79	13	27	.481	1	5	.200	2	6	.333	8	18	2.6	4	4	6	6	1	29	4.1
1937-39	Swindell, Ed	67	0	207	0	.000	0	0	.000	79	0	.000	0	0	0.0	0	0	0	0	0	493	7.4
2021	Tapé, Patrick	10	47	5	13	.385	0	0	.000	1	120	.250	6	11	1.1	3	4	11	5	2	11	1.1
2017	Tatum, Jayson	29	966	165	365	.452	40	117	.342	118	139	.849	39	213	7.3	62	76	86	39	33	488	16.8

1979-96 Paylor Vince	Years	Name	G	MIN	FG	FGA	PCT	3PT	3PA	PCT	FT	FTA	PCT	OR	TR	AVG	AST	TO	PF	ST	BL	PTS	AVG
PST-979 Thomas, Jame AT 0 45 0 0.00 0 0 0.00 0.00 0	1979-82	Taylor, Vince	120	3530	573	1112	.515	0	0	.000	309	479	.645	0	343	2.9	212	264	326	89	9	1455	12.1
200710 Thomas, Laisee 10 2798 229 448 525 0 0 000 177 279 5400 225 508 36 64 166 397 77 33 647 4.6 2016 Thomas hereps 36 975 94 241 390 27 83 25 40 95 967 10 66 18 92 97 75 77 88 255 77 77 78 78 78 78 78																							
2003-1901																							
Decision																							
Description Thornton, Type 199 259 189																							
Prof. Thumanner, Both B																							
983-98-98-98-98-98-98-98-98-98-98-98-98-98-																							
Trent, Garry Jr. 37 153 177 427 415 97 281 402 85 97 876 31 157 42 52 38 62 43 53 536 145 50 50 50 50 50 50 50																							
PS4-45 Tolin, Don																							
2007																							
Subsect Subs																	0			0			
943-44 Turner, Kenny 25	2018		2	14	2	4	.500	1	2	.500	1	2	.500	0	1	0.5	0	2	0	0	0	6	
995-6- Verga, Robinson, Stevenson, Stevenson	1953-55	Turner, Hal	58	0		337	.347	0	0	.000	24		.615	0	52	0.9	0	0	67	0	0	258	4.4
1964-66 Vacendak, Steve	1943-44	Turner, Kenny	25	0	14	0	.000	0	0	.000	7	0	.000	0	0	0.0	0	0	0	0	0	35	1.4
1939+41	1962	Ulrich, Bill	21	0	34	86	.395	0	0	.000	10	18	.556	0	31	1.5	0	0	35	0	0	78	3.7
96-Fe Vandemberg, Slawe 76																							
995-56 Verga, Boh 90 0 728 1486 490 0 0 0 0 0 0 0 0 0 0 0 0 0 0 0 0 0 0																							
19575-59																							
2006-99 Varankovic, Antonion																							
1994-97 Wallace Carmen																							
PAT-49 Wallingford, Tom 30																							
P666 Warren_Dick 5																							
1957-59 Wayand, Bob																							
1981 Weingart, Jon 6																							
P965-68 Wendelin, Ron		,																					
1982-83 Wendt, Greg																	0						
P070-72 West, Robby 37		· · · · · · · · · · · · · · · · · · ·																					
P41 Welmore								0															
P46 Whiting, Dick 29 0 80 0 000 0 0 000 62 0 000 0 0 0 0 0 0 0	1941	Wetmore	4	0	3	0	.000	0	0	.000	0	0	.000	0	0	0.0	0	0	0	0	0	6	
981 Whitted, Gordon	2017-20		103	1402	93	242	.384	47	163	.288	46	57	.807	82	307	3.0	57	56	124	52	67	279	
P46 Williams 3	1946	Whiting, Dick	29	0	80	0	.000	0	0	.000	62		.000	0		0.0	0	0	0	0	0	222	7.7
1980-82 Williams, Allen 73 833 85 174 4.89 0 0 0.000 47 75 6.627 0 128 1.8 16 52 107 7 16 217 3.0	1981	Whitted, Gordon	11	17	0		.000				0	2		0			1	4	2	3	0	0	
2009 Williams, Elloit 34 563 56 127 .441 9 36 .250 23 46 .500 29 .77 2.3 .23 .29 .58 .21 .1 .144 .42 .2000 .																							
2000-02 Williams, Jason 108 3572 713 1575 .453 313 797 .393 340 507 .671 89 395 3.7 644 424 253 235 14 2079 19.3 2003-06 Williams, Mark 23 350 71 107 .664 0 0 .000 22 41 .537 .44 103 4.5 17 20 34 13 32 164 71 2003-06 Williams, Shelden 139 3903 687 1202 .572 4 12 .333 550 796 .691 .447 1262 91 119 321 42 192 .395 0 0 .000 22 37 .595 0 81 11 11 12 24 126 110 .90 11 .06 .00 .000 0 .000 0 .000 0 .000 0 .0																					16		
2020- Williams, Mark 23 350 71 107 .664 0 0 .000 22 41 .537 44 103 4.5 17 20 34 13 32 164 7.1 2003-06 Williams, Shelden 139 3903 687 1202 .572 4 12 .333 550 796 .691 447 1262 9.1 119 321 432 161 422 1928 139 1962-63 Williamson, Scott 18 0 3 13 231 0 0 .000 25 6 8.33 0 15 0.8 0 0 3 0 0 1 0																							
2003-06 Williams, Shelden 139 3903 687 1202 .572 4 12 .333 550 796 .691 447 1262 91 119 321 432 161 422 1928 13.9 1983-86 Williams, Weldon 73 369 52 97 .536 0 0 .000 22 37 .595 0 81 11 11 11 28 54 7 4 126 17 1962-63 Williamson, Scott 18 0 3 13 .231 0 0 .000 5 6 .833 0 15 0.8 0 0 3 0 0 11 0.6 19 190 190 190 190 190 190 190 190 190																							
1983-86 Williams, Weldon 73 369 52 97 .536 0 0 .000 22 37 .595 0 81 1.1 11 28 54 7 4 126 1.7 1962-63 Williamson, Scott 18 0 3 13 .231 0 0 .000 5 6 .833 0 15 0.8 0 0 3 0 0 11 0.6 2019 Williamson, Zion 33 990 296 435 .680 24 71 .338 130 203 .640 116 293 8.9 68 78 68 70 59 746 22.6 2014 Winkin, John 2 0 0 0 0 0 0 0 0 0																							
1962-63 Williamson, Scott 18																							
2019 Williamson, Zion 33 990 296 435 680 24 71 338 130 203 640 116 293 8.9 68 78 68 70 59 746 22.6 1940-41 Winkin, John 2 0 0 0 0.000 0 0.000 0 0																							
1940-41 Winkin, John 2 0 0 0 0.000 0 0.000 0 0																							
2015 Winslow, Justise 39 1135 173 356 .486 46 110 .418 100 156 .641 49 252 6.5 82 71 108 52 34 492 12.6		· · · · · · · · · · · · · · · · · · ·																					
1995-98 Wojciechowski, Steve 128 3263 198 517 .383 141 387 .364 150 205 .732 74 291 2.3 505 202 287 203 0 687 5.4 1938 Wood, Bob 2 0 0 0 0.000 0 0.000 1 0 .000 0 0 0.00 0 0 0																							
1938 Wood, Bob 2 0 0 0 0.000 0 0.000 1 0 0.000 0 0 0.000 0 0 0																							
2020- Worthington, Keenan 2 4 1 2 .500 0 0.000 1 2 .500 2 2 1.0 0 0 0 0 3 1.5 1944 Wright, Bill 26 0 129 0 .000 0 0.000 0																							
1944 Wright, Bill 26 0 129 0 .000 0 .000 38 0 .000 0 0 0.00 0 0 0 0 0 0 0 0 0 296 11.4 1970-72 Yarbrough, Stu 51 0 93 175 .531 0 0 .000 91 125 .728 0 116 2.3 21 0 71 0 0 277 5.4 1948-51 York, Scotty 98 0 154 328 .470 0 0 .000 103 83 1.241 0 0 0 .00 0 0 96 0 0 411 4.2 1947-50 Youmans, Corren 99 0 390 0 .000 0 0 .000 193 0 .000 0 0 0.0 0 0 0 0 0 0 0 0 0 0 0 0																						3	
1970-72 Yarbrough, Stu 51 0 93 175 .531 0 0.000 91 125 .728 0 116 2.3 21 0 71 0 0 277 5.4 1948-51 York, Scotty 98 0 154 328 .470 0 0.000 103 83 1.241 0 0 0 0 96 0 0 411 4.2 1947-50 Youngans, Corren 99 0 390 0 .000 0 0.000 0 <td></td> <td></td> <td></td> <td></td> <td>129</td> <td></td>					129																		
1948-51 York, Scotty 98 0 154 328 .470 0 0.000 103 83 1.241 0 0 0 0 96 0 0 411 4.2 1947-50 Youmans, Corren 99 0 390 0 .000 0 .000 0	1970-72		51	0		175		0	0	.000	91	125	.728	0	116		21	0	71	0	0		
1975-76 Young, Kenny 43 0 79 200 .395 0 0 .000 32 48 .667 0 24 0.6 45 0 70 0 0 190 4.4 1959-61 Youngkin, Carroll 81 0 413 765 .540 0 0 0.00 328 572 .573 0 829 10.2 0 0 232 0 0 1154 14.2 2010-14 Zafirovski, Todd 20 41 2 7 .286 0 0 .000 1 4 .250 1 6 0.3 1 1 6 1 2 5 0.3 1938 Zavlaris, Pete 11 0 4 0 .000 0 .000 1 0 .000 0 0 0 0 0 0 0 0 0 0 0 0 0 0 0 <td>1948-51</td> <td>York, Scotty</td> <td>98</td> <td>0</td> <td>154</td> <td>328</td> <td>.470</td> <td>0</td> <td>0</td> <td>.000</td> <td>103</td> <td>83</td> <td>1.241</td> <td>0</td> <td>0</td> <td>0.0</td> <td>0</td> <td>0</td> <td>96</td> <td>0</td> <td>0</td> <td>411</td> <td></td>	1948-51	York, Scotty	98	0	154	328	.470	0	0	.000	103	83	1.241	0	0	0.0	0	0	96	0	0	411	
1959-61 Youngkin, Carroll 81 0 413 765 .540 0 0 0.000 328 572 .573 0 829 10.2 0 0 232 0 0 1154 14.2 2010-14 Zafirovski, Todd 20 41 2 7 .286 0 0 .000 1 4 .250 1 6 0.3 1 1 6 1 2 5 0.3 1938 Zavlaris, Pete 11 0 4 0 .000 0 .000 0	1947-50	Youmans, Corren	99	0	390	0	.000	0	0	.000	193	0	.000	0	0	0.0	0	0	62	0	0	973	9.8
2010-14 Zafirovski, Todd 20 41 2 7 .286 0 0 .000 1 4 .250 1 6 0.3 1 1 6 1 2 5 0.3 1938 Zavlaris, Pete 11 0 4 0 0.00 0 0.00 0			43					0	0						24					0			
1938 Zavlaris, Pete 11 0 4 0 .000 0 0.000 1 0 .000 0 0 0.00 0 0 0	1959-61	Youngkin, Carroll	81	0	413	765	.540	0	0	.000	328	572	.573	0	829	10.2	0	0	232	0	0	1154	14.2
1965-66 Zimmer, Bill 9 0 4 16 .250 0 0 .000 8 12 .667 0 6 0.7 0 0 0 0 16 1.8		Zafirovski, Todd	20	41	2						1								6		2		
7 0 1 10 1200 0 12 1001 0 0 011 0 0 0 10 10		· · · · · · · · · · · · · · · · · · ·																					
2007-10 Zoubek, Brian 133 1670 225 379 .594 0 0 .000 112 184 .609 276 599 4.5 73 130 289 55 86 562 4.2																							
	2007-10	Zoubek, Brian	133	1670	225	379	.594	0	0	.000	112	184	.609	276	599	4.5	73	130	289	55	86	562	4.2

1,000-Point Scorers

I. J.J.		ICK 16	-1 - 0	HADE	- DO	MOKE	- 1/4	`						-	760
Year	KED GP	ICK (6	-4 • 6 FG	UARI FGA) • KU/ Pct.	ANUKI 3FG	3FGA) Pct	FT	FTA	Pct	Reb	Ava	Pts 2	769,2 PP
02-03	33	1013	149	361	.413	95	238	.399	102	111	.919	81	Avg 2.5	495	15.
03-04	37	1151	172	407	.423	102	258	.395	143	150	.953	115	3.1	589	15
04-05	33	1231	202	495	.408	121	300	.403	196	209	.938	108	3.3	721	21
05-06	36	1336	302	643	.470	139	330	.403	221	256	.863	71	2.0	964	26
		4732		1906									2.7		19
Totals .	139	4132	825	1900	.433	457	1126	.406	662	726	.912	375	2.1	2769	17
2. J0	HNN	Y DAWK	(INS (6-2 •	GUAR	D • W	ASHIN	IGTON [).C.)					2	,55
ear/	GP	MP	FG	FGA	Pct.	3FG	3FGA	Pct	FT	FTA	Pct	Reb	Avg	Pts	PF
32-83	28	1002	207	414	.500	19	54	.352	73	107	.682	115	4.1	506	18
33-84	34	1306	263	547	.481	-	-	-	133	160	.831	138	4.1	659	19
34-85	31	1117	225	455	.495	-	-	-	132	166	.795	141	4.5	582	18
35-86	40	1324	331	603	.549	-	-	-	147	181	.812	142	3.6	809	20
otal	133	4749	1026	2019	.508	19	54	.352	485	614	.790	536	4.0	2556	19
o сп	рісті	ANIA	ETTNE	D (6	-11 a CE	MTED		COLAI	u۷۱					2	,46
ear	GP	MP	FG	FGA	Pct.	3FG	3FGA	GOLA, I	N.I.) FT	FTA	Pct	Reb	Avg	Pts	PI
88-89	36	608	115	159	.723	1	1	1.000	88	121	.727	170	4.7	319	
39-90	38	1135	194	380	.511	6	12	.500	225	269	.836	364	9.6	619	16
	39	1178	271	471	.575	18	53	.340	211	263	.802		8.7	771	19
90-91 91-92	35	1128	254	442	.575	54	97		189	232		340	7.9	751	2
otal	148	4048	834	1452	.574	79	163	.557 .485	713	885	.815 . 806	275 1149	7.8	2460	16
0141						.,				000	.000	,		2.00	
I. KY	LE SI	NGLER	(6-8	 F0I 	RWARD	• ME	DFOR	D, ORE.)					2	,39
'ear	GP	MP	FG	FGA	Pct.	3FG	3FGA	Pct	FT	FTA	Pct	Reb	Avg	Pts	P
7-08	34	972	159	348	.457	51	150	.340	82	106	.774	198	5.8	451	1
8-09	37	1193	208	472	.441	69	180	.383	124	174	.713	284	7.7	609	1
19-10	40	1436	228	550	.415	85	213	.399	166	208	.798	280	7.0	707	1
0-11	37	1286	219	509	.430	62	193	.321	125	155	.806	253	6.8	625	1
otals	148	4887	814	1879	.433	267	736	.363	497	643	.773	1015	6.9	2392	10
	/F 01	and a	// 11	051	ITED	MONI	DOF .							,	
								CONN.)		FT.	D-4		A		,3
'ear	GP	MP	FG	FGA	Pct.	3FG	3FGA	Pct	FT	FTA	Pct	Reb	Avg	Pts	P
6-77	27	938	175	340	.515				64	91	.703	289	10.7	414	1
7-78	32	1011	246	450	.547	-	-	-	148	176	.841	319	10.0	640	2
8-79	30	1024	218	420	.519	_	-	-	129	177	.729	275	9.2	565	1
9-80	33	1184	262	487	.538	-	-	-	180	214	.841	359	10.9	704	2
otals	122	4157	901	1697	.531	-	-	-	521	658	.792	1242	10.2	2323	19
. n.	NNV	FERRY	(6-10	• F0	DWADI	n • R0	WIF	MD)							2,15
ear	GP	MP	FG	FGA	Pct.	3FG	3FGA	Pct	FT	FTA	Pct	Reb	Avg	Pts	در، د Pl
35-86	40	912			ru.	310				IIA	rtt		Avy	F 13	
				10Ω	460	_				96	628		5.5	226	
			91	198	.460	- 2E	-	-	54	86	.628	221	5.5	236	
36-87	33	1096	172	383	.449	- 25	- 63	.397	54 92	109	.844	221 256	7.8	461	14
86-87 87-88	33 35	1096 1138	172 247	383 519	.449 .476	38	- 63 109	- .397 .349	54 92 135	109 163	.844 .828	221 256 266	7.8 7.6	461 667	14
36-87 37-88 38-89	33 35 35	1096 1138 1162	172 247 300	383 519 575	.449 .476 .522	38 45	63 109 106	- .397 .349 .425	54 92 135 146	109 163 193	.844 .828 .756	221 256 266 260	7.8 7.6 7.4	461 667 791	14 1 22 1!
86-87 87-88 88-89 Totals	33 35	1096 1138	172 247	383 519	.449 .476	38	- 63 109	- .397 .349	54 92 135	109 163	.844 .828	221 256 266	7.8 7.6	461 667	14
86-87 87-88 88-89 Totals	33 35 35 143 RK A	1096 1138 1162 4307 LARIE	172 247 300 810	383 519 575 1675 • FOR	.449 .476 .522 .484	38 45 108 • SCO	- 63 109 106 278	.397 .349 .425 .388	54 92 135 146 427	109 163 193 551	.844 .828 .756 .775	221 256 266 260 1003	7.8 7.6 7.4 7.0	461 667 791 2155	14 21 21 2,13
86-87 87-88 88-89 Totals 7. MA	33 35 35 143 RK A GP	1096 1138 1162 4307 LARIE MP	172 247 300 810 (6-8	383 519 575 1675 • FOR FGA	.449 .476 .522 .484 WARD Pct.	38 45 108 • SCO 3FG	- 63 109 106 278 TTSD/ 3FGA	- .397 .349 .425 .388 ALE, AR	54 92 135 146 427 IZ.)	109 163 193 551	.844 .828 .756 .775	221 256 266 260 1003	7.8 7.6 7.4 7.0	461 667 791 2155 Pts	2 1 2,13 P
36-87 37-88 38-89 Totals 7. MA Year 32-83	33 35 35 143 RK A GP 28	1096 1138 1162 4307 LARIE MP 785	172 247 300 810 (6-8 • FG 130	383 519 575 1675 • FOR FGA 263	.449 .476 .522 .484 WARD Pct. .494	38 45 108 • SCO 3FG 0	- 63 109 106 278 TTSD/ 3FGA 2	-397 .349 .425 .388 ALE, AR Pct .000	54 92 135 146 427 IZ.) FT 104	109 163 193 551 FTA 128	.844 .828 .756 .775 Pct .813	221 256 266 260 1003 Reb 18	7.8 7.6 7.4 7.0 Avg -6.5	461 667 791 2155 Pts 364	2 1 2,13 P
86-87 87-88 88-89 Fotals 7. MA Year 82-83 83-84	33 35 35 143 RK A GP 28 34	1096 1138 1162 4307 LARIE MP 785 1129	172 247 300 810 (6-8 • FG 130 230	383 519 575 1675 • FOR FGA 263 400	.449 .476 .522 .484 WARD Pct. .494 .575	38 45 108 • SCO 3FG 0	- 63 109 106 278 TTSD/ 3FGA 2	-397 .349 .425 .388 ALE, AR Pct .000	92 135 146 427 IZ.) FT 104 134	109 163 193 551 FTA 128 176	.844 .828 .756 .775 Pct .813	221 256 266 260 1003 Reb 18 245	7.8 7.6 7.4 7.0 Avg -6.5 7.2	461 667 791 2155 Pts 364 594	2,13 P
86-87 87-88 88-89 Fotals 7. MA Year 82-83 83-84 84-85	33 35 35 143 RK A GP 28 34 31	1096 1138 1162 4307 LARIE MP 785 1129 935	172 247 300 810 (6-8 G 130 230 206	383 519 575 1675 • FOR FGA 263 400 352	.449 .476 .522 .484 WARD Pct. .494 .575 .585	38 45 108 • SCO 3FG 0	- 63 109 106 278 TTSD/ 3FGA 2	-397 .349 .425 .388 ALE, AR Pct .000	92 135 146 427 IZ.) FT 104 134 80	109 163 193 551 FTA 128 176 101	.844 .828 .756 .775 Pct .813 .761	221 256 266 260 1003 Reb 18 245	7.8 7.6 7.4 7.0 Avg -6.5 7.2 5.1	461 667 791 2155 Pts 364 594 492	1. 2 1 2 ,13 P 1. 1
66-87 67-88 88-89 Fotals 7. MA Year 82-83 83-84 84-85	33 35 35 143 RK A GP 28 34 31 40	1096 1138 1162 4307 LARIE MP 785 1129 935 1193	172 247 300 810 (6-8 • FG 130 230 206 262	383 519 575 1675 • FOR FGA 263 400 352 490	.449 .476 .522 .484 WARD Pct. .494 .575 .585 .535	38 45 108 • SCO 3FG 0 - -	- 63 109 106 278 TTSD/ 3FGA 2 	.397 .349 .425 .388 ALE, AR Pct .000	92 135 146 427 IZ.) FT 104 134 80 162	109 163 193 551 FTA 128 176 101 197	.844 .828 .756 .775 Pct .813 .761 .792 .822	221 256 266 260 1003 Reb 18 245 158 249	7.8 7.6 7.4 7.0 Avg -6.5 7.2 5.1 6.2	461 667 791 2155 Pts 364 594 492 686	1. 2 2 1 2 2,13 P 1. 1
66-87 17-88 18-89 Totals 7. MA Year 12-83 13-84 14-85 15-86	33 35 35 143 RK A GP 28 34 31	1096 1138 1162 4307 LARIE MP 785 1129 935	172 247 300 810 (6-8 G 130 230 206	383 519 575 1675 • FOR FGA 263 400 352	.449 .476 .522 .484 WARD Pct. .494 .575 .585	38 45 108 • SCO 3FG 0	- 63 109 106 278 TTSD/ 3FGA 2	-397 .349 .425 .388 ALE, AR Pct .000	92 135 146 427 IZ.) FT 104 134 80	109 163 193 551 FTA 128 176 101	.844 .828 .756 .775 Pct .813 .761	221 256 266 260 1003 Reb 18 245	7.8 7.6 7.4 7.0 Avg -6.5 7.2 5.1	461 667 791 2155 Pts 364 594 492	1. 2 2 1 2 2,13 P 1. 1
66-87 17-88 18-89 Totals 7. MA Year 12-83 13-84 14-85 15-86 Totals	33 35 35 143 RK A GP 28 34 31 40 133	1096 1138 1162 4307 LARIE MP 785 1129 935 1193 4042	172 247 300 810 (6-8 G 130 230 206 262 828	383 519 575 1675 FOR FGA 263 400 352 490 1505	.449 .476 .522 .484 WARD Pct. .494 .575 .585 .535	38 45 108 • SCO 3FG 0 - - - 0	- 63 109 106 278 TTSD/ 3FGA 2 - - - 2	-397 .349 .425 .388 ALE, AR Pct .000 	54 92 135 146 427 IZ.) FT 104 134 80 162 480	109 163 193 551 FTA 128 176 101 197	.844 .828 .756 .775 Pct .813 .761 .792 .822	221 256 266 260 1003 Reb 18 245 158 249	7.8 7.6 7.4 7.0 Avg -6.5 7.2 5.1 6.2	461 667 791 2155 Pts 364 594 492 686 2136	1 2 1 2 1 1 1 1 1 1 1 1 1 1 1 1 1 1 1 1
66-87 17-88 18-89 10 tals 7. MA Year 12-83 13-84 14-85 15-86 10 tals	33 35 35 143 RK A GP 28 34 31 40 133	1096 1138 1162 4307 LARIE MP 785 1129 935 1193 4042	172 247 300 810 (6-8 G 130 230 206 262 828 (6-7	383 519 575 1675 FOR FGA 263 400 352 490 1505	.449 .476 .522 .484 WARD Pct. .494 .575 .585 .535	38 45 108 • SCO 3FG 0 - - 0	- 63 109 106 278 TTSD/ 3FGA 2 2	-397 .349 .425 .388 ALE, AR Pct .000 .000	92 135 146 427 IZ.) FT 104 134 80 162 480	109 163 193 551 FTA 128 176 101 197 602	.844 .828 .756 .775 Pct .813 .761 .792 .822 .797	221 256 266 260 1003 Reb 18 245 158 249 833	7.8 7.6 7.4 7.0 Avg -6.5 7.2 5.1 6.2 6.3	461 667 791 2155 Pts 364 594 492 686 2136	2,1; P 1 1 1 1
66-87 17-88 18-89 10 tals 12-83 13-84 14-85 15-86 10 tals 18. G	33 35 35 143 RK A GP 28 34 31 40 133 ENE I GP	1096 1138 1162 4307 LARIE MP 785 1129 935 1193 4042 BANKS MP	172 247 300 810 (6-8 • FG 130 230 206 262 828 (6-7 FG	383 519 575 1675 FOR FGA 263 400 352 490 1505 FOR FGA	.449 .476 .522 .484 WARD Pct. .494 .575 .585 .535 .550 Pct.	38 45 108 • SCO 3FG 0 - - 0	- 63 109 106 278 TTSD/ 3FGA 2 - - - 2	-397 .349 .425 .388 ALE, AR Pct .000 	54 92 135 146 427 IZ.) FT 104 134 80 162 480 PA.)	109 163 193 551 FTA 128 176 101 197 602	.844 .828 .756 .775 Pct .813 .761 .792 .822 .797	221 256 266 260 1003 Reb 18 245 158 249 833	7.8 7.6 7.4 7.0 Avg -6.5 7.2 5.1 6.2 6.3	461 667 791 2155 Pts 364 594 492 686 2136	1. 2 12,13 P 1. 1 1 1 1 1 1 1 1 1 1 1 1 1 1 1 1 1 1
86-87 87-88 88-89 Fotals 7. MA Year 82-83 83-84 84-85 85-86 Fotals F8. G	33 35 35 143 RK A GP 28 34 31 40 133 ENE I GP 34	1096 1138 1162 4307 LARIE MP 785 1129 935 1193 4042 BANKS MP 1135	172 247 300 810 (6-8 • FG 130 230 206 262 828 (6-7 FG 238	383 519 575 1675 FOR FGA 263 400 352 490 1505 FOR FGA 451	.449 .476 .522 .484 WARD Pct. .494 .575 .585 .535 .550 EWARD Pct. .528	38 45 108 • SCO 3FG 0 - - 0	- 63 109 106 278 TTSD/ 3FGA 2 2	-397 .349 .425 .388 ALE, AR Pct .000 .000	54 92 135 146 427 IZ.) FT 104 134 80 162 480 PA.) FT 105	109 163 193 551 FTA 128 176 101 197 602 FTA 146	.844 .828 .756 .775 Pct .813 .761 .792 .822 .797 Pct .719	221 256 266 260 1003 Reb 18 245 158 249 833	7.8 7.6 7.4 7.0 Avg -6.5 7.2 5.1 6.2 6.3	461 667 791 2155 Pts 364 594 492 686 2136	2,13 P 11 11 11 12,07 P
86-87 87-88 88-89 Fotals 77. MA Year 82-83 83-84 84-85 85-86 FB. G Year 77-78 88-79	33 35 35 143 RK A GP 28 34 31 40 133 ENE I GP 34 30	1096 1138 1162 4307 LARIE MP 785 1129 935 1193 4042 BANKS MP 1135 1057	172 247 300 810 (6-8 • FG 130 230 206 262 828 (6-7 FG 238 175	383 519 575 1675 FOR FGA 263 400 352 490 1505 FOR FGA 451 353	.449 .476 .522 .484 WARD Pct. .494 .575 .585 .535 .550 RWARD Pct. .528 .496	38 45 108 • SCO 3FG 0 - - 0 • PHI 3FG		-397 349 425 388 ALE, AR Pct .000 - - .000 LPHIA, Pct	54 92 135 146 427 IZ.) FT 104 134 80 162 480 PA.) FT 105 79	109 163 193 551 FTA 128 176 101 197 602 FTA 146 126	.844 .828 .756 .775 Pct .813 .761 .792 .822 .797 Pct .719 .627	221 256 266 260 1003 Reb 18 245 158 249 833 Reb 292	7.8 7.6 7.4 7.0 Avg -6.5 7.2 5.1 6.2 6.3 Avg 8.6 8.5	461 667 791 2155 Pts 364 594 492 686 2136 2 Pts 581 429	14 1 22,13 1 1 1 1 1 1 1 1 1 1 1 1 1 1
86-87 87-88 88-89 Fotals 77. MA (ear 82-83 83-84 84-85 60tals F8. G (ear 77-78 88-79 19-80	33 35 35 143 RK A GP 28 34 31 40 133 ENE I GP 34 30 33	1096 1138 1162 4307 LARIE MP 785 1129 935 1193 4042 BANKS MP 1135 1057 1160	172 247 300 810 (6-8 • FG 130 230 206 262 828 (6-7 FG 238 175 212	383 519 575 1675 • FOR FGA 400 352 490 1505 • FOR FGA 451 353 404	.449 .476 .522 .484 WARD Pct. .494 .575 .585 .535 .550 WARD Pct. .528 .496 .525	38 45 108 • SCO 3FG 0 - - 0 • PHI 3FG -	- 63 109 106 278 TTSD/ 3FGA 2 2 LADE 3FGA 2		54 92 135 146 427 IZ.) FT 104 134 80 162 480 PA.) FT 105 79 146	109 163 193 551 FTA 128 176 101 197 602 FTA 146 126 183	.844 .828 .756 .775 Pct .813 .761 .792 .822 .797 Pct .719 .627 .798	221 256 266 260 1003 Reb 18 245 158 249 833 Reb 292 255 254	7.8 7.6 7.4 7.0 Avg -6.5 7.2 5.1 6.2 6.3 Avg 8.6 8.5 7.7	461 667 791 2155 Pts 364 594 492 686 2136 2 Pts 581 429 570	14 1 22,13 P 13 11 11 11 11 12,07 P
66-87 17-88 18-89 10 tals 18-89 10 tals 12-83 13-84 14-85 15-86 10 tals 17-78 18-79 19-80 10-81	33 35 35 143 RK A GP 28 34 31 40 133 ENE I GP 34 30	1096 1138 1162 4307 LARIE MP 785 1129 935 1193 4042 BANKS MP 1135 1057	172 247 300 810 (6-8 • FG 130 230 206 262 828 (6-7 FG 238 175	383 519 575 1675 FOR FGA 263 400 352 490 1505 FOR FGA 451 353	.449 .476 .522 .484 WARD Pct. .494 .575 .585 .535 .550 RWARD Pct. .528 .496	38 45 108 • SCO 3FG 0 - - 0 • PHI 3FG -		-397 349 425 388 ALE, AR Pct .000 0000 LPHIA, Pct	54 92 135 146 427 IZ.) FT 104 134 80 162 480 PA.) FT 105 79	109 163 193 551 FTA 128 176 101 197 602 FTA 146 126	.844 .828 .756 .775 Pct .813 .761 .792 .822 .797 Pct .719 .627	221 256 266 260 1003 Reb 18 245 158 249 833 Reb 292	7.8 7.6 7.4 7.0 Avg -6.5 7.2 5.1 6.2 6.3 Avg 8.6 8.5	461 667 791 2155 Pts 364 594 492 686 2136 2 Pts 581 429	14 1 22,13 P 13 1 1 1 1 1 2,07 P 14 1 1 1 1 1 1 1 1 1 1 1 1 1
66-87 17-88 18-89 10 tals 12-83 13-84 14-85 15-86 15-86 17-78 18-79 19-80 10-81 10-10-81 10-10-81	33 35 35 143 RK A GP 28 34 31 40 133 ENE I GP 34 30 33 27	1096 1138 1162 4307 LARIE MP 785 1129 935 1193 4042 BANKS MP 1135 1057 1160 933 4285	172 247 300 810 (6-8 4 130 230 206 262 828 175 212 202 827	383 519 575 1675 • FOR 263 400 352 490 • FOR 451 353 404 350 1558	.449 .476 .522 .484 WARD Pct. .494 .575 .585 .550 Pct. .528 .496 .528 .496 .525 .577	38 45 108 • SCO 3FG 0 0 • PHI 3FG 	- 63 109 106 278 TTSD/ 3FGA 2 2 LADE 3FGA 	.397 .349 .425 .388 ALE, AR Pct .000 - - .000 LPHIA, Pct - -	54 92 135 146 427 1Z.) FT 104 134 80 162 480 PA.) FT 105 79 146 95 425	109 163 193 551 FTA 128 176 101 197 602 FTA 146 126 183 134	.844 .828 .756 .775 Pct .813 .761 .792 .822 .797 Pct .719 .627 .798 .709	221 256 266 260 1003 Reb 18 245 158 249 833 Reb 292 255 254 184	7.8 7.6 7.4 7.0 Avg -6.5 7.2 5.1 6.2 6.3 Avg 8.6 8.5 7.7 6.8	461 667 791 2155 Pts 364 594 492 686 2136 2136 22 Pts 581 429 570 499 2079	1. 2 1 2,13 P 1. 1 1 1 1 1 1 1 1 1 1 1 1 1 1 1 1 1 1
16-87 17-88 18-89 10 tals 12-83 13-84 14-85 15-86 10 tals 18- G 18- G 19-80 10-81 10 tals	33 35 35 143 RK A GP 28 34 40 133 ENE I GP 34 30 32 7 124	1096 1138 1162 4307 LARIE MP 785 1129 935 1193 4042 BANKS MP 1135 1057 1160 933 4285	172 247 300 810 (6-8 4 130 230 206 262 828 175 212 202 827 AMS (383 519 575 1675 • FOR FGA 263 352 490 1505 • FOR 451 353 404 350 1558	.449 .476 .522 .484 WARD Pct. .494 .575 .585 .550 Pct. .528 .496 .528 .525 .525 .577 .531 GUAR	38 45 108 • SCO 3FG 0 - - 0 • PHI 3FG - - -	- 63 109 106 278 TTSD/ 3FGA 2 2 LADE 3FGA 	.397 .349 .425 .388 ALE, AR Pct .000 - .000 LPHIA, Pct - -	54 92 135 146 427 1Z.) FT 104 80 162 480 PA.) FT 105 79 146 95 425	109 163 193 551 FTA 128 176 101 197 602 FTA 146 126 183 134 589	.844 .828 .756 .775 Pct .813 .761 .792 .822 .797 Pct .719 .627 .798 .709 .722	221 256 266 260 1003 Reb 18 245 158 249 833 Reb 292 255 254 184 985	7.8 7.6 7.4 7.0 Avg -6.5 7.2 5.1 6.2 6.3 Avg 8.6 8.5 7.7 6.8 7.9	461 667 791 2155 Pts 364 594 492 686 2136 2136 2 Pts 581 429 570 499 2079	1. 2 1. 2 1. 1. 1. 1. 1. 1. 1. 1. 1. 1. 1. 1. 1. 1
16-87 17-88 18-89 10-tals 17- MA (ear 12-83 13-84 14-85 15-86 10-tals 18-79 19-80 10-81 10-tals 18-79 19-80 10-81 10-tals	33 35 35 143 RK A GP 28 34 31 40 133 ENE I GP 34 30 33 27 124	1096 1138 1162 4307 LARIE MP 785 1129 935 1193 4042 MP 1135 1057 1160 933 4285 WILLI _L MP	172 247 300 810 (6-8 4 FG 130 230 206 262 828 175 212 202 827 FG	383 519 575 1675 FOR FGA 490 1505 FOR FGA 451 353 404 350 1558 6-2 •	.449 .476 .522 .484 WARD Pct. .494 .575 .585 .555 .550 WARD Pct. .528 .496 .525 .531	38 45 108 • SCO 3FG 0 	- 63 109 106 278 TTSD/ 3FGA 2 2 LADE 3FGA 	.397 .349 .425 .388 ALE, AR Pct .000 	54 92 135 146 427 1Z.) FT 104 134 80 162 480 PA.) FT 105 79 146 95 425	109 163 193 551 FTA 128 176 101 197 602 FTA 146 126 183 134 589	.844 .828 .756 .775 Pct .813 .761 .792 .822 .797 Pct .719 .627 .798 .709 .709	221 256 266 260 1003 Reb 18 249 833 Reb 292 255 254 184 985	7.8 7.6 7.4 7.0 Avg -6.5 7.2 5.1 6.2 6.3 Avg 8.6 8.5 7.7 6.8 7.9	461 667 791 2155 2155 2155 2155 2155 2155 2155 21	1 2 1 2 1 1 1 1 1 1 1 1 1 1 1 1 1 1 1 1
36-87 37-88 38-89 fotals 77. MA rear 32-83 33-84 34-85 35-86 fotals F8. G rear 7-78 99-80 10-61 fotals	33 35 35 143 RK A GP 28 34 31 40 133 ENE I GP 34 30 33 27 124 ASON GP 34	1096 1138 1162 4307 LARIE MP 785 1193 4042 MP 1135 1050 MP 135 1050 933 4285 WILLI,	172 247 300 810 (6-8 4 FG 130 230 206 262 828 (6-7 FG 238 27 212 202 827 AMMS (FG 179	383 519 575 1675 FOR FGA 263 400 352 490 1505 FGA 451 353 404 350 1558 66-2 • FGA 427	.449 .476 .522 .484 Pet. .494 .575 .585 .535 .550 Pet. .528 .496 .525 .577 .531 GUAR Pet. .419	38 45 108 • SCO 3FG 0 0 • PHII 3FG D • PI 3FG 73	- 63 109 106 278 TTSD/ 3FGA 2 2 LADE 3FGA 	-397 .349 .425 .388 ALE, AR Pct .000 	54 92 135 146 427 1Z.) FT 104 134 80 162 480 PA.) FT 105 79 146 95 425	109 163 193 551 FTA 128 176 101 197 602 FTA 146 126 183 134 589	.844 .828 .756 .775 Pct .813 .761 .792 .822 .797 Pct .719 .627 .798 .709 .722	221 256 266 260 1003 Reb 18 245 158 249 833 Reb 292 255 4184 985 Reb 143	7.8 7.6 7.4 7.0 Avg -6.5 5.1 6.2 6.3 Avg 8.6 8.5 7.7 6.8 7.9	461 667 791 2155 2 492 686 2136 2 Pts 581 429 2079 2079	1. 2.,13 P 1. 1. 1. 1. 1. 1. 1. 1. 1. 1. 1. 1. 1.
36-87 37-88 38-89 fotals 77. MA réar 32-83 33-84 44-85 35-86 fotals 77-78 88-79 99-80 300-81 fotals 78-89 99-80 99-80 99-80 99-80 99-80 99-80 99-80 99-80 99-80 99-80 99-80	33 35 35 143 RK A GP 28 34 30 133 ENE I GP 34 30 33 27 124 ASON GP 34 39	1096 1138 1162 4307 785 1129 935 1129 935 4042 1057 1160 933 4285 WILLI, MP HP 1157 1240	172 247 300 810 (6-8 4 FG 130 230 206 828 175 212 202 827 AMS (FG 179 285	383 519 575 1675 FOR 263 400 352 490 1505 FOR 451 353 404 350 1558 6-2 • FGA 427 603	.449 .476 .522 .484 Pct. .494 .575 .585 .535 .550 Pct. .528 .496 .525 .527 .531 GUAR Pct. .494 .494 .494 .494 .494 .494 .494 .4	38 45 108 • SCO 3FG 0 0 • PHI 3FG 1 STG -		-397 -349 -425 -388 ALE, AR Pet -000 	54 92 135 146 427 1Z.) FT 104 134 80 162 480 PA.) FT 105 79 146 95 425 425 425 139	109 163 193 551 FTA 128 176 101 197 602 FTA 146 126 183 134 589 FTA 89 211	.844 .828 .756 .775 Pct .813 .761 .792 .822 .797 Pct .719 .627 .709 .722 Pct .685 .659	221 256 266 260 1003 Reb 18 245 158 249 833 Reb 292 255 254 184 985 Reb 143 128	7.8 7.6 7.4 7.0 Avg -6.5 5.1 6.2 6.3 Avg 8.6 8.5 7.7 6.8 7.9 Avg 4.2 3.3	461 667 791 2155 2 155 2 159 492 686 2136 2 2 2 1570 429 2079 2079 2 2 2 8 8 492 2 3 492 2 3 492 2 3 492 2 492 2 492 2 493 2 494 2 495 2 4 4 4 4 4 4 4 4 4 4 4 4 4 4 4 4 4 4	1. 2.,13 PP 1. 1. 1. 1. 1. 1. 1. 1. 1. 1. 1. 1. 1.
86-87 37-88 38-89 Fotals 77. MA Year 32-83 33-84 34-85 35-86 Fotals FR. G Year 77-78 79-80 30-81 Fotals FR. J Year 99-00 99-00 101-02	33 35 35 143 RK A GP 28 34 31 40 133 ENE I GP 34 30 33 27 124 ASON GP 43 43 30 33 27 124	1096 1138 1162 4307 785 1129 935 1193 4042 WILLI MP 1157 1160 933 4285 WILLI MP 1157 1164 1175	172 247 300 810 (6-8 < FG 130 230 206 262 828 175 212 202 827 48 4MS (FG 179 285 249 249 249 247 247 247 247 247 247 247 247 247 247	383 519 575 1675 FGR 263 400 352 490 1505 FGR 451 353 404 350 1558 66-2 • FGR 427 603 545	.449 .476 .522 .484 Pet. .494 .575 .585 .535 .550 .550 WARD Pet. .528 .496 .525 .577 .531 .535 .549 .525 .577 .531	38 45 108 • SCO 3FG 0 0 • PHI 3FG D • PI 3FG 73 73 132 108	-3 109 106 278 278 275 2 LADE 3FGA	-397 .349 .425 .388 ALE, AR Pct .000 .000 LPHIA, Pct 	54 92 135 146 427 IZ.) FT 104 134 80 162 480 PA.) FT 105 79 146 95 425 J.) FT 61 139 140	109 163 193 551 FTA 128 176 101 197 602 FTA 146 126 183 134 589 FTA 89 211 207	.844 .828 .756 .775 Pct .813 .761 .792 .822 .797 Pct .719 .627 .798 .709 .722 Pct .685 .659 .676	221 256 260 1003 Reb 18 245 158 249 833 Reb 255 254 184 985 Reb 143 128 124 124 124 124 124 124 124 124 124 124	7.8 7.6 7.4 7.0 Avg -6.5 7.2 5.1 6.2 6.3 Avg 8.6 8.5 7.7 6.8 7.9 Avg 4.2 3.3 3.5	461 667 791 2155 2155 2155 364 492 686 2136 2136 2136 299 2079 2079 2079	14 12 12 12 12 13 11 11 11 11 12 14 16 16 17 18 18 18 18 18 18 18 18 18 18 18 18 18
36-87 37-88 38-89 otals 7. MA (ear 32-83 33-84 34-85 35-86 otals 77-78 78-79 99-80 30-81 otals 79-80 30-81 otals	33 35 35 143 RK A GP 28 34 30 133 ENE I GP 34 30 33 27 124 ASON GP 34 39	1096 1138 1162 4307 785 1129 935 1129 935 4042 1057 1160 933 4285 WILLI, MP HP 1157 1240	172 247 300 810 (6-8 4 FG 130 230 206 828 175 212 202 827 AMS (FG 179 285	383 519 575 1675 FOR 263 400 352 490 1505 FOR 451 353 404 350 1558 6-2 • FGA 427 603	.449 .476 .522 .484 Pct. .494 .575 .585 .535 .550 Pct. .528 .496 .525 .527 .531 GUAR Pct. .494 .494 .494 .494 .494 .494 .494 .4	38 45 108 • SCO 3FG 0 0 • PHI 3FG 1 STG -		-397 -349 -425 -388 ALE, AR Pet -000 	54 92 135 146 427 1Z.) FT 104 134 80 162 480 PA.) FT 105 79 146 95 425 425 425 139	109 163 193 551 FTA 128 176 101 197 602 FTA 146 126 183 134 589 FTA 89 211	.844 .828 .756 .775 Pct .813 .761 .792 .822 .797 Pct .719 .627 .709 .722 Pct .685 .659	221 256 266 260 1003 Reb 18 245 158 249 833 Reb 292 255 254 184 985 Reb 143 128	7.8 7.6 7.4 7.0 Avg -6.5 5.1 6.2 6.3 Avg 8.6 8.5 7.7 6.8 7.9 Avg 4.2 3.3	461 667 791 2155 2 155 2 159 492 686 2136 2 2 2 1570 429 2079 2079 2 2 2 8 8 492 2 3 492 2 3 492 2 3 492 2 492 2 492 2 493 2 494 2 495 2 4 4 4 4 4 4 4 4 4 4 4 4 4 4 4 4 4 4	1. 2.,13 P 1. 1. 1. 1. 1. 1. 1. 1. 1. 1. 1. 1. 1.
36-87 37-88 38-89 fotals 7. MA (ear 32-83 33-84 434-85 55-86 fotals F8. G (ear 77-78 18-79 19-80 30-81 fotals F8. July (ear 19-00 10-01 10-02 00-01 00	33 35 35 143 RK A GP 28 34 30 133 ENE I GP 34 30 33 27 124 ASON GP 34 39 35 108	1096 1138 4307 LARIE MP 785 1129 935 1193 4042 MP 1135 1160 933 4285 WILLI, MP 1157 11240 1175 3572 CHEYER	172 247 300 810 810 810 230 206 262 828 175 212 202 827 713 81 (6-5 49 713 81 61 71 81 81 (6-5 49 71 81 81 81 81 81 81 81 81 81 81 81 81 81	383 519 575 1675 FOR FGA 263 352 490 1505 FGA 451 353 404 350 1558 6-2 • FGA 427 603 545 1575	.449 .476 .522 .484 WARD Pct. .494 .575 .585 .585 .555 .550 Pct. .528 .496 .496 .575 .525 .525 .521 .521 .521 .523 .524 .494 .494 .494 .494 .494 .494 .494 .4	38 45 108 • SCO 3FG 0 	- 63 109 106 278 TTSDD 3FGA 2 2 LADE 3FGA	-397 -349 -425 -388 ALE, AR Pet -000 	54 92 92 135 146 427 1Z.) FT 104 80 162 480 PA.) FT 105 425 425 J.) FT 61 139 140 340)	109 163 193 551 FTA 128 176 101 197 602 FTA 146 126 183 134 589 FTA 89 211 207 507	.844 .828 .756 .775 .813 .761 .792 .822 .797 .627 .798 .709 .722 .685 .659 .676 .671	221 256 266 260 1003 Reb 18 249 833 Reb 292 255 254 184 985 Reb 143 128 124 395	7.8 7.6 7.4 7.0 Avg -6.5 7.2 6.3 Avg 8.6 8.5 7.7 6.8 7.9 Avg 4.2 3.3 3.5 3.5	461 667 791 2155 2155 364 594 492 686 2136 2136 2 2 499 2079 2079 2 492 2079 2 492 2079	1. 2,13 P 1. 1. 1. 1. 1. 1. 1. 1. 1. 1. 1. 1. 1.
36-87 37-88 38-89 fotals 7. MA fear 32-83 33-84 48-85 35-86 fotals 77-78 88-79 99-80 30-81 fotals 77-88 88-79 99-90 101-02 fotals	33 35 35 143 RK A GP 28 34 40 133 ENE I GP 34 30 33 27 124 ASON GP 34 39 35 108	1096 1138 4307 LARIE MP 785 1129 935 1193 4042 MP 1135 1057 1160 933 4285 WILLI, MP 1157 1240 1175 35772	172 247 3000 810 810 130 230 206 262 828 175 212 202 827 AMS (FG 179 285 249 713	383 519 575 1675 FOR FGA 400 352 490 1505 FOR FGA 451 353 404 403 350 1558 FGA 6-2 • FGA 603 545 1575	.449 .476 .522 .484 WARD Pct. .494 .575 .585 .555 .555 .555 .555 .525 .525 .52	38 45 108 • SCO 3FG 0 		-397 .349 .425 .388 ALE, AR Pet .000 .000 LPHIA, Pct 1ELD, N Pct .354 .427 .383 .393	54 92 135 146 427 1Z.) FT 104 134 80 162 480 PA.) FT 61 95 425 425 140 340 340	109 163 193 551 FTA 128 176 602 FTA 146 126 183 134 589 211 207 507	.844 .828 .756 .775 .813 .761 .822 .797 .627 .798 .709 .722 .797 .798 .709 .722 .797 .798 .627 .799 .627 .799 .627 .799 .627 .799 .627 .799 .627 .799 .627 .799 .627 .799 .627 .799 .627 .799 .627 .799 .799 .799 .799 .799 .799 .799 .7	221 256 266 260 1003 Reb 18 245 158 249 833 Reb 292 255 254 184 985 Reb 143 128 124 395	7.8 7.6 7.4 7.0 Avg -6.5 7.2 5.1 6.2 6.3 Avg 8.6 8.5 7.7 6.8 7.9 Avg 4.2 3.3 3.5 3.7	461 667 791 2155 2155 364 492 686 2136 2136 2136 429 2079 2079 2 2 Pts 492 2079 2 2 2 2 2 2 2 2 2 2 2 2 2 2 2 2 2 2 2	1. 2,13 P 1. 1. 1. 1. 1. 1. 1. 1. 1. 1. 1. 1. 1.
36-87 37-88 38-89 fotals 7. MA fear 32-83 33-84 34-85 55-86 fotals 8-79 99-80 30-81 fear 99-90 99-00 99-00 90-01 101-02 fear 90-01 101-02 fear 90-01 101-02 fear 101-02	33 35 35 143 RK A GP 28 34 40 133 40 133 27 124 4 SON GP 34 39 35 108	1096 1138 1162 4307 785 1129 935 4042 4042 4042 WILLI, MP 1135 1057 1160 933 4285 WILLI, MP 1157 1240 1175 3572 CHEYER MP	172 247 300 810 810 130 230 206 622 828 175 212 202 827 AMS (6-5 79 713 82 (6-5-5 113 13 175 249 113 113 114 115 115 115 115 115 115 115 115 115	383 519 575 1675 FOR FGA 400 352 490 1505 FOR FGA 451 353 404 350 1558 FGA 427 603 545 1575	.449 .476 .522 .484 WARD Pct. .494 .575 .585 .555 .550 WARD Pct. .528 .496 .527 .528 .496 .527 .528 .497 .473 .453 .453	38 45 108 • SCO 3FG 0 		-397 .349 .425 .388 ALE, AR Pet .000 .000 LPHIA, Pet 	54 92 135 146 427 1Z.) FT 104 134 80 162 480 PA.) FT 105 79 425 425 139 425 139 425 139 425 139 430 430 430 430 430 430 430 430 430 430	109 163 193 551 FTA 128 176 101 197 602 FTA 146 183 134 589 211 207 507	.844 .828 .756 .775 .813 .761 .792 .822 .797 .719 .627 .719 .627 .719 .627 .719 .627 .719 .627 .719 .627 .719 .627 .719 .627 .627 .719 .627 .719 .627 .719 .627 .719 .627 .719 .627 .719 .627 .719 .627 .719 .627 .719 .627 .719 .627 .719 .627 .719 .719 .719 .719 .719 .719 .719 .71	221 256 260 1003 Reb 18 249 833 Reb 143 128 128 124 395 Reb 110	7.8 7.6 7.4 7.0 Avg -6.5 7.2 5.1 6.2 6.3 Avg 8.6 8.5 7.7 6.8 7.9 Avg 4.2 3.3 3.5 3.7	461 667 791 2155 2155 2155 2136 594 492 2136 2136 2136 2136 2136 2136 2136 213	14 12 12 13 14 15 16 16 16 16 17 18 18 18 18 18 18 18 18 18 18 18 18 18
36-87 37-88 38-89 fotals 7. MA fear 22-83 33-84 44-85 35-86 fotals 77-78 8-79 900 900-81 fotals 78-80 900-01 101-02 fotals 0. JG	33 35 35 143 RK A GP 28 34 31 40 133 ENE I GP 34 30 32 7 124 ASON GP GP 35 108	1096 1138 1162 4307 785 1129 9335 4042 4042 1135 1057 1160 1175 1240 1175 1240 1175 1240 1175 1240 1175 1240 1175 1240 1175 1240 1175 1240 1175 1240 1175 1240 1175 1240 1175 1240 1175 1240 1175 1175 1175 1175 1175 1175 1175 117	172 247 300 810 810 810 130 230 206 6-8 4 828 175 212 202 827 713 285 249 713 115	383 519 575 1675 FOR FGA 263 352 490 1505 FFOR 451 353 404 350 1558 FGA 427 603 1575 1575 1575 1575	.449 .476 .522 .484 Pct. .494 .575 .585 .550 .550 .528 .496 .525 .577 .531 GUAR .473 .457 .453	38 45 108 • SCO 3FG 0 0 • PHI 3FG 0 D • PI 3FG 313 132 108 313 NORT 3FG 61 47		-397 -349 -425 -388 ALE, AR Pct -000 -0000 LPHIA, Pct 	54 92 135 146 427 1Z.) FT 104 134 80 162 480 PA.) FT 105 79 146 95 425 425 J.) FT 61 139 140 340	109 163 193 551 FTA 128 176 101 197 602 FTA 146 126 183 134 589 FTA 89 211 207 507	.844 .828 .756 .775 .813 .761 .792 .822 .797 .719 .627 .798 .799 .722 .798 .659 .676 .671	221 256 266 260 1003 Reb 18 249 833 Reb 292 255 254 184 985 Reb 143 128 124 395	7.8 7.6 7.4 7.0 Avg -6.5 7.2 5.1 6.2 6.3 Avg 8.6 8.5 7.7 6.8 7.9 Avg 4.2 3.3 3.5 3.7	461 667 791 2155 2155 2364 594 492 2136 2136 2136 2136 2236 2079 2079 2079 2079 2079 2079 2079	14 12 12 13 14 15 16 16 17 18 18 18 18 19 19 19 19 19 19 19 19 19 19 19 19 19
16-87 17-88 18-89 otals 7. MA (ear 12-83 13-84 14-85 15-86 otals 16-87 17-78 19-00 10-01 10-02 otals 0. JC (ear 19-00 10-01 10-02 otals	33 35 35 143 RK A GP 28 34 40 133 27 124 ASON GP 34 39 35 108 OP GP 6P 34 39 35 108 108 108 108 108 108 108 108 108 108	1096 1138 4307 LARIE MP 785 1129 935 1193 4042 8ANKS MP 1135 1057 1060 933 4285 WILLIA MP 1157 1240 1175 3572 CHEYER MP	172 247 300 810 810 (6-8 4 FG 130 230 206 262 828 (6-7 FG 212 202 827 713 285 249 713 115 FG 113 115 146 146 146 146 146 146 146 146 146 146	383 519 575 1675 FOR FGA 400 352 490 1505 FOR FGA 451 353 404 350 1558 6-2 • FOR FGA 427 603 545 1575 6 GU FGA 284 284 363 363	449 476 572 484 WARD Pct. 494 575 585 5550 WARD Pct. 528 496 497 498 498 498 498 498 498 498 498 498 498	38 45 108 • SCO 3FG 0 0 0 • PHI 3FG 108 313 313 NORT 3FG 61 47 79		-397 .349 .425 .388 ALE, AR Pet .000 .000 LPHIA, Pct 	54 92 135 146 427 1Z.) FT 104 134 80 162 480 PA.) FT 61 195 425 425 140 340 340) FT 61 139 140 340 340 340 340 340 340 340 340 340 3	109 163 193 551 FTA 128 176 101 197 602 FTA 146 126 183 134 589 FTA 89 211 207 507 FTA 136 135 214	.844 .828 .756 .775 .813 .761 .822 .797 .822 .797 .799 .722 .822 .797 .799 .722 .627 .798 .627 .799 .627 .627 .627 .627 .627 .627 .627 .627	221 256 266 260 1003 Reb 18 245 158 249 833 Reb 292 255 254 184 985 Reb 143 128 124 395	7.8 7.6 7.4 7.0 Avg -6.5 7.2 5.1 6.2 6.3 Avg 8.6 8.5 7.7 6.8 7.9 Avg 4.2 3.3 3.5 3.7	461 667 791 2155 2155 Pts 364 492 686 2136 22 Pts 499 2079 2 Pts 490 2079 2 Pts 492 492 97 550	1. 2.,13. P. 1. 1. 1. 1. 1. 1. 1. 1. 1. 1. 1. 1. 1.
16-87 17-88 18-89 otals 7. MA (ear 12-83 13-84 14-85 15-86 otals 18. G (ear 17-78 18-79 19-00 10-01 10-02 otals 0. JC (ear 16-07 17-08 18-09 19-10	33 35 35 143 RK A GP 28 34 31 40 133 ENE I GP 34 30 33 27 124 ASON GP 35 108 OGP 33 33 40 35 108 108 108 108 108 108 108 108 108 108	1096 1138 4307 1162 4307 785 1129 935 1027 1037 4042 4042 4042 4042 4042 4042 4042 404	172 247 300 810 810 810 810 810 810 810 810 810 8	383 519 575 1675 FOR FGA 263 400 1505 FFOR 451 353 350 1558 6-2 • FOR 603 1575 FGA 427 603 1575 FGA 427 603 1575 FGA 427 603 1575 1575 1575 1575 1575 1575 1575 157		38 45 108 • SCO 3FG 0 0 • PHI 3FG D • PL 3FG 3132 108 313 NORT 3FG 61 47 79 110		-397 .349 .425 .388 ALE, AR Pet .000000 LPHIA, Pet	54 92 135 146 427 1Z.) FT 104 134 80 162 480 PA.) FT 61 139 95 425 .J.) FT 61 139 140 340) FT 15 15 16 17 19 10 10 10 10 10 10 10 10 10 10 10 10 10	109 163 193 551 FTA 128 101 197 602 FTA 146 126 183 134 589 211 207 507 FTA 136 135 136 135 136 136 137 136 137 136 137 136 137 136 137 137 138 138 138 138 138 138 138 138 138 138	.844 .828 .756 .775 .813 .761 .792 .822 .797 .727 .799 .722 .797 .798 .709 .722 .799 .627 .799 .627 .799 .627 .799 .627 .799 .627 .799 .627 .799 .627 .799 .627 .799 .627 .799 .627 .799 .627 .799 .627 .639 .799 .799 .799 .799 .799 .799 .799 .7	221 256 260 1003 Reb 18 249 833 Reb 143 128 128 139 Reb 110 134 134 144 144 144 144 144 144 144 144	7.8 7.6 7.4 7.0 Avg -6.5 7.2 5.1 6.2 6.3 Avg 8.6 8.5 7.7 6.8 7.9 Avg 4.2 3.3 3.5 3.7 Avg 3.3 3.9 3.6 3.6	461 667 791 2155 2155 2155 2156 2136 2136 2136 2136 2136 2136 2136 213	1. 2.,13. P. 1. 1. 1. 1. 1. 1. 1. 1. 1. 1. 1. 1. 1.
66-87 37-88 38-89 Fotals F. MA 46'ear 432-83 33-84 434-85 67-61 67-61 67-77-78 68-79 69-90 60-01 60-07 60	33 35 35 143 RK A GP 28 34 40 133 27 124 ASON GP 34 39 35 108 OP GP 6P 34 39 35 108 108 108 108 108 108 108 108 108 108	1096 1138 4307 LARIE MP 785 1129 935 1193 4042 8ANKS MP 1135 1057 1060 933 4285 WILLIA MP 1157 1240 1175 3572 CHEYER MP	172 247 300 810 810 (6-8 4 FG 130 230 206 262 828 (6-7 FG 212 202 827 713 285 249 713 115 FG 113 115 146 146 146 146 146 146 146 146 146 146	383 519 575 1675 FOR FGA 400 352 490 1505 FOR FGA 451 353 404 350 1558 6-2 • FOR FGA 545 1575 603 545 1575	449 476 572 484 WARD Pct. 494 575 585 5550 WARD Pct. 528 496 6525 5577 531 GUAR Pct. 449 473 457 453 ARD Pct. 398 ARD Pct. 398 4444 3397	38 45 108 • SCO 3FG 0 0 0 • PHI 3FG 108 313 313 NORT 3FG 61 47 79		-397 .349 .425 .388 ALE, AR Pet .000 .000 LPHIA, Pct 	54 92 135 146 427 1Z.) FT 104 134 80 162 480 PA.) FT 61 195 425 425 140 340 340) FT 61 139 140 340 340 340 340 340 340 340 340 340 3	109 163 193 551 FTA 128 176 101 197 602 FTA 146 126 183 134 589 FTA 89 211 207 507 FTA 136 135 214	.844 .828 .756 .775 .813 .761 .822 .797 .822 .797 .799 .722 .822 .797 .799 .722 .627 .798 .627 .799 .627 .627 .627 .627 .627 .627 .627 .627	221 256 266 260 1003 Reb 18 245 158 249 833 Reb 292 255 254 184 985 Reb 143 128 124 395	7.8 7.6 7.4 7.0 Avg -6.5 7.2 5.1 6.2 6.3 Avg 8.6 8.5 7.7 6.8 7.9 Avg 4.2 3.3 3.5 3.7	461 667 791 2155 2155 Pts 364 492 686 2136 22 Pts 499 2079 2 Pts 490 2079 2 Pts 492 492 97 550	14 1 2 2 1 1 1 1 1 1 1 1 1 1 1 1 1 1 1 1
36-87 37-88 88-89 otals otals 77. MA (ear 122-83 33-84 144-85 otals 158-86 otals 168- G 169-00 101-02 otals 179-08 101-02 00-01 101-02 00-01 101-02 00-01 101-02 00-01 101-02 00-01 101-02 00-01 101-02 00-01 101-02 00-01 101-02 00-01 101-02 00-01 101-02 00-01 101-02 00-01 101-02	33 35 35 35 143 36 40 133 27 124 30 33 27 124 40 39 35 108 6P 34 39 35 108 6P 6P 6P 6P 6P 6P 6P 6P 6P 6P 6P 6P 6P	1096 1138 4307 LARIE MP 785 1129 935 1193 4042 1057 1160 933 4285 WILLI, MP 1157 11240 1175 3572 CHEYER MP 1111 11240 1175 11240 1175 11240 1175 11240 1175 11240 1175 11240 1175 11240 1175 11240 1175 11240 1175 11240 1175	172 247 7 300 810 810 (6-8 • F6 130 230 247 7 6 242 202 827 7 13 8 (6-5 7 6 113 115 146 212 586	383 519 575 1675 FOR FGA 263 490 1505 FOR FGA 451 353 353 404 350 1558 6-2 • FGA 427 603 545 1575 • GU FGA 284 284 368 531 1442	449 476 572 484 WARD Pct. 494 575 585 585 5550 Pct. 528 496 496 496 496 473 457 453 ABAD Pct. 398 ABAD AGA 496 496 496 493 496 496 496 496 496 496 496 496 496 496	38 45 108 • SCO 3FG 0 0 0 • PHI 3FG 1 132 108 313 NORT 79 110 297		-397 .349 .425 .388 ALE, AR Pet .000000 LPHIA, Pet	54 92 92 135 146 427 1Z.) FT 104 80 162 480 PA.) FT 105 425 425 139 140 340) FT 115 120 179 194 608	109 163 193 551 FTA 128 101 197 602 FTA 146 126 183 134 589 211 207 507 FTA 136 135 136 135 136 136 137 136 137 136 137 136 137 136 137 137 138 138 138 138 138 138 138 138 138 138	.844 .828 .756 .775 .813 .761 .792 .822 .797 .727 .799 .722 .797 .798 .709 .722 .799 .627 .799 .627 .799 .627 .799 .627 .799 .627 .799 .627 .799 .627 .799 .627 .799 .627 .799 .627 .799 .627 .799 .627 .639 .799 .799 .799 .799 .799 .799 .799 .7	221 256 260 1003 Reb 18 249 833 Reb 143 128 128 139 Reb 110 134 134 144 144 144 144 144 144 144 144	7.8 7.6 7.4 7.0 Avg -6.5 7.2 5.1 6.2 6.3 Avg 8.6 8.5 7.7 6.8 7.9 Avg 4.2 3.3 3.5 3.7 Avg 3.3 3.9 3.6 3.6	461 667 791 2155 2155 864 594 492 686 2136 29 Pts 499 2079 2 Pts 499 2079 2 Pts 491 746 2079 2 Pts 492 2077	1 2 ,13 P 1 1 1 1 1 1 1 1 1 1 1 1 1 1 1 1 1 1
36-87 37-88 38-89 Fotals Forals 32-83 33-84 44-85 55-86 Fotals Fr.79-80 30-81 Fotals Fr.99-90	33 35 143 35 143 36 28 34 40 133 32 7 124 4 30 6 6 9 34 32 32 124 4 39 35 108 6 9 35 108 108 108 108 108 108 108 108 108 108	1096 1138 4307 1162 4307 785 1129 935 1129 935 4042 4042 4042 4042 4042 4042 4042 404	172 247 300 810 810 810 810 810 810 810 810 810 8	383 519 575 1675 FOR FGA 263 400 352 490 1505 FFOR 451 353 1558 6-2 • FOR 427 603 5545 1575 • GU 259 6 GU 259 1442 5 GG 8 GG 8 GG 8 GG 8 GG 8 GG 8 GG 8 GG	449 476 476 476 484 WARD Pct. 494 494 575 585 5550 WARD Pct. 528 496 496 473 473 475 453 AFS	38 45 108 • SCO 3FG 0 			54 92 135 146 427 IZ.) FT 104 134 80 162 480 PA.) FT 61 139 140 340) FT 155 120 179 194 608 J.) FT	109 163 193 551 FTA 128 176 101 197 602 FTA 146 126 183 134 207 507 FTA 136 135 214 221 706	.844 .828 .756 .775 .813 .761 .822 .797 .627 .798 .709 .722 .797 .722 .798 .659 .676 .671 .685 .659 .676 .889 .8846 .888 .8861	221 256 260 1003 Reb 18 245 158 249 833 Reb 292 255 254 184 985 Reb 110 134 144 522 Reb	7.8 7.6 7.7 7.0 Avg -6.5 7.2 5.1 6.2 6.3 Avg 8.6 8.5 7.7 6.8 7.9 Avg 4.2 3.3 3.5 3.7 Avg 4.3 3.3 3.9 3.6 3.6 3.6 3.6	461 667 791 2155 2155 844 492 686 2136 2136 2136 2136 2136 2136 2136 213	14 12 12 12 12 12 13 14 14 16 16 17 17 18 18 18 18 18 18 18 18 18 18 18 18 18
66-87 87-88 88-89 Flotals 77. MA 6'ear 122-83 33-84 434-85 55-86 Flotals Flota	33 35 35 143 36 8 RK A GP 28 34 31 133 27 124 30 33 32 7 124 40 6 P 34 39 35 108 6 P 35 108 6 P 34 31 109 109 109 109 109 109 109 109 109 10	1096 1138 1162 4307 785 1129 9335 4042 4042 4042 4042 405 1135 11057 1160 1175 1240 1175 33572 408 408 408 408 408 408 408 408 408 408	172 247 300 810 16-8 4 FG 130 230 206 6 FG 238 175 212 202 827 AMS (6-5 FG 133 115 146 212 586 EL (6-5 FG 120 120 120 120 140 140 140 140 140 140 140 140 140 14	383 519 575 1675 FOR 263 400 352 490 1505 FOR 451 353 404 451 353 404 451 350 1558 6-2 • GQ 427 603 364 545 1575 6 GQ 427 6 GQ 427 6 6 6 6 6 6 6 6 6 6 6 6 6 6 6 6 6 6 6		38 45 108 • SCO 3FG 0 - - 0 • PHI 3FG - - - - - - - - - - - - -		-397 -349 -425 -388 ALE, AR	54 92 135 146 427 1Z.) FT 104 134 80 162 480 PA.) FT 61 139 140 340 150 179 194 608 LD FT 67 195 120 179 194 608 LD FT 67 67	109 163 193 551 FTA 128 176 101 197 602 FTA 146 126 183 134 589 211 207 507 FTA 135 214 706	.844 .828 .756 .775 .813 .761 .792 .797 .797 .797 .722 .797 .722 .797 .722 .728 .629 .629 .639 .646 .889 .836 .861	221 256 260 260 1003 Reb 18 249 833 Reb 128 124 395 Reb 110 134 134 1522 Reb 101	7.8 7.6 7.7 7.0 Avg -6.5 7.2 5.1 6.2 6.3 Avg 8.6 8.5 7.7 6.8 7.9 Avg 4.2 3.3 3.5 3.7 Avg 4.2 3.3 3.5 3.6 Avg 4.4	461 667 791 2155 2 155 94 492 2079 2079 2 2079 2 2079 2 2079 2 2 2 2 2 2 2 2 2 2 2 2 2 2 2 2 2 2 2	14 12 22,13 PI 13 11 16 16 17 18 18 16 16 17 18 18 19 19 19 19 19 19 19 19 19 19 19 19 19
66-87 87-88 88-89 Flotals 77. MA 6'ear 122-83 33-84 434-85 55-86 Flotals Flota	33 35 143 35 143 36 28 34 40 133 32 7 124 4 30 6 6 9 34 32 32 124 4 39 35 108 6 9 35 108 108 108 108 108 108 108 108 108 108	1096 1138 4307 1162 4307 785 1129 935 1129 935 4042 4042 4042 4042 4042 4042 4042 404	172 247 300 810 810 810 810 810 810 810 810 810 8	383 519 575 1675 FOR FGA 263 400 352 490 1505 FFOR 451 353 1558 6-2 • FOR 427 603 5545 1575 • GU 259 6 GU 259 1442 5 GG 8 GG 8 GG 8 GG 8 GG 8 GG 8 GG 8 GG	449 476 476 476 484 WARD Pct. 494 494 575 585 5550 WARD Pct. 528 496 496 473 473 475 453 AFS	38 45 108 • SCO 3FG 0 			54 92 135 146 427 IZ.) FT 104 134 80 162 480 PA.) FT 61 139 140 340) FT 155 120 179 194 608 J.) FT	109 163 193 551 FTA 128 176 101 197 602 FTA 146 126 183 134 207 507 FTA 136 135 214 221 706	.844 .828 .756 .775 .813 .761 .822 .797 .627 .798 .709 .722 .797 .722 .798 .659 .676 .671 .685 .659 .676 .889 .8846 .888 .8861	221 256 260 1003 Reb 18 245 158 249 833 Reb 292 255 254 184 985 Reb 110 134 144 522 Reb	7.8 7.6 7.7 7.0 Avg -6.5 7.2 5.1 6.2 6.3 Avg 8.6 8.5 7.7 6.8 7.9 Avg 4.2 3.3 3.5 3.7 Avg 4.3 3.3 3.9 3.6 3.6 3.6 3.6	461 667 791 2155 2155 844 492 686 2136 2136 2136 2136 2136 2136 2136 213	14 12 22,13 PI 13 11 16 16 17 18 18 16 16 17 18 18 19 19 19 19 19 19 19 19 19 19 19 19 19
36-87 37-88 38-89 fotals 77. MA fear 32-83 33-84 44-85 53-86 fotals 878-79 99-80 30-81 fotals 10-02 fotals 10-02 fotals 10-02 fotals 10-02 fotals 10-03 10-0	33 35 35 143 36 8 RK A GP 28 34 31 133 27 124 30 33 32 7 124 40 6 P 34 39 35 108 6 P 35 108 6 P 34 31 109 109 109 109 109 109 109 109 109 10	1096 1138 1162 4307 785 1129 9335 4042 4042 4042 4042 405 1135 11057 1160 1175 1240 1175 33572 408 408 408 408 408 408 408 408 408 408	172 247 300 810 16-8 4 FG 130 230 206 6 FG 238 175 212 202 827 AMS (6-5 FG 133 115 146 212 586 EL (6-5 FG 120 120 120 120 140 140 140 140 140 140 140 140 140 14	383 519 575 1675 FOR 263 400 352 490 1505 FOR 451 353 404 451 353 404 451 350 1558 6-2 • GQ 427 603 364 545 1575 6 GQ 427 6 GQ 427 6 6 6 6 6 6 6 6 6 6 6 6 6 6 6 6 6 6 6		38 45 108 • SCO 3FG 0 0 • PHI 3FG 73 132 108 313 NORT 3FG 61 47 79 110 297			54 92 135 146 427 1Z.) FT 104 134 80 162 480 PA.) FT 61 139 140 340 150 179 194 608 LD FT 67 195 120 179 194 608 LD FT 67 67	109 163 193 551 FTA 128 176 101 197 602 FTA 146 126 183 134 589 211 207 507 FTA 135 214 706	.844 .828 .756 .775 .813 .761 .792 .797 .797 .797 .722 .797 .722 .797 .722 .728 .629 .629 .639 .646 .889 .836 .861	221 256 260 260 1003 Reb 18 249 833 Reb 128 124 395 Reb 110 134 134 1522 Reb 101	7.8 7.6 7.7 7.0 Avg -6.5 7.2 5.1 6.2 6.3 Avg 8.6 8.5 7.7 6.8 7.9 Avg 4.2 3.3 3.5 3.7 Avg 4.2 3.3 3.5 3.6 Avg 4.4	461 667 791 2155 2 155 94 492 2079 2079 2 2079 2 2079 2 2079 2 2 2 2 2 2 2 2 2 2 2 2 2 2 2 2 2 2 2	14 122,13 Pl 13 11 16 16 16 17 18 18 18 18 18 19 11 19 11 11 18 18 18 18 19 19 19 19 19 19 19 19 19 19 19 19 19
36-87 37-88 38-89 fotals 77. MA fear 32-83 33-84 48-85 38-86 fotals 77-78 30-81 30-8	33 35 143 RK A GP 28 34 40 133 27 124 ASON GP 33 27 124 ASON GP 34 39 35 108 OP 6P 34 30 114 30 114 30 114 30 40 40 40 40 40 40 40 40 40 40 40 40 40	1096 1138 4307 LARIE MP 785 1129 3935 1193 4042 1057 1160 1057 1160 1175 1160 1175 11	172 247 7 300 810 810 (6-8 · FG 130 230 206 262 828 (6-7 FG 238 827 202 827 713 82 (6-5 FG 119 285 249 713 115 146 212 586 EL (6-FG 120 172	383 519 575 1675 FOR FGA 263 490 1505 FFOR 451 353 404 4350 1558 FGA 427 FGA 427 FGA 545 1575 FGA 284 4142 FGA 531 1442 FGA 531 1442 FGA 531 531 531 531 531 531 531 531 531 531	449 476 572 484 WARD Pct. 494 575 585 585 5550 Pct. 528 496 6525 577 493 494 473 457 453 ABD Pct. 398 496 604 AFD Pct. 499 604 607 604 607 607 607 607 607 607 607 607 607 607	38 45 108 • SCO 3FG 0 - - 0 • PHI 3FG - - - - D • PI 3FG - - - - - - 0 NO 132 108 313 NORT 379 109 100 100 100 100 100 100 10		-397 -349 -425 -388 ALE, AR Pet -0000000 LPHIA, Pct	54 92 92 92 92 92 92 92 92 92 92 92 92 92	FTA 136 221 706 FTA 2709	.844 .828 .756 .775 .813 .761 .822 .797 .822 .797 .798 .627 .798 .627 .798 .627 .798 .627 .798 .639 .646 .671 .681 .886 .878 .861	221 256 260 1003 Reb 18 249 833 Reb 292 255 254 184 985 Reb 113 128 Reb 134 134 144 522 Reb 101 147	7.8 7.6 7.7 7.0 Avg -6.5 7.2 6.3 Avg 8.6 7.7 6.8 7.9 Avg 4.2 3.3 3.5 3.7 Avg 4.2 3.3 3.5 3.6 3.6 3.6 3.6	461 667 791 2155 2155 Pts 364 492 686 2136 22 Pts 581 429 2079 2079 2 Pts 492 2079 2 Pts 492 2079 2 Pts 492 2079 2 Pts 492 550 728 2077	14 1 22

									, FLA.)	F7.4	Det	D-1	A.c.	Dt-	
ear	GP	MP	FG	FGA	Pct.		3FGA	Pct	FT	FTA	Pct	Reb		Pts	Р
4-15	35	322	45	106	.425	18	52	.346	45	53	.849	35	1.0	153	-
5-16	36	1317	239	513	.466	90	216	.417	211	252	.837	165	4.6	779	2
6-17	34	1007	141	357	.395	81	222	.365	129	159	.811	127	3.7	492	14
7-18	37	1319	181	433	.418	102	276	.370	108	127	.850	123	3.3	572	1
otals	142	3965	606	1409	.430	291	766	.380	493	591	.834	450	3.2	1996	1
	DT		,, -		D.W.4 D.F										
		EYMAN MP							NTER, I		Det	Dah	A		1,98 P
ear	GP	MP	FG	FGA	Pct.	3FG	3FGA	Pct	FT	FTA	Pct	Reb	Avg	Pts	
0-61	25		229	448	.469				171	263	.650	272	10.9	629	2
1-62	24	-	219	506	.433	-	-	-	170	276	.616	269	11.2	608	2
2-63	30	-	265	586	.452	-	-	-	217	314	.691	324	10.8	747	2
otals	79	-	713	1580	.451	-	-	-	558	853	.654	865	10.9	1984	2
									M, MICI						1,9
ear	GP	MP	FG	FGA	Pct.		3FGA	Pct	FT	FTA	Pct	Reb	Avg	Pts	P
7-98	36	887	96	178	.539	4	24	.167	79	108	.731	230	6.4	275	
8-99	37	881	114	209	.545	39	94	.415	71	98	.724	180	4.9	338	
9-00	34	1206	190	383	.496	79	178	.444	134	164	.817	192	5.6	593	
0-01	39	1363	251	533	.471	124	196	.419	152	191	.796	285	7.3	778	1
otals	146	4337	651	1303	.500	246	592	.416	436	561	.777	887	6.1	1984	1
5 TR	ΔΙΔΝ	LANGI	пΩΝ	(6-3	• GIIAR	η • Δ	исно	RAGE	ALASK	Δ١					1,9
ear	GP	MP	FG	FGA	Pct.	3FG	3FGA	Pct	FT	FTA	Pct	Reb	Avq	Pts	ر, ا P
4-95	31	797	124	274	.453	59	138	.428	44	56	.786	65	2.1	351	
6-97	33	972	137	308	.445	86	195	.441	113	126	.897	97	2.9	473	1
7-98	36	1035	171	385	.444	85	215	.395	101	114	.886	104	2.9	528	1
8-99			191	413	.462		254		128	152			3.4		
otals	36 136	1117 3921	623	1380	.462	112 342	802	.441	386	448	.842 .862	123 389	2.9	622 1974	1
			J_J	.500	. 131	J-1L	JUL		500	10		557		1717	,
6. SH	ELDE	N WILL	IAMS	(6-9	• FORV	VARD	• FOR	EST PA	RK, OKL	.A.)					1,9
ear	GP	MP	FG	FGA	Pct.	3FG	3FGA	Pct	FT	FTA	Pct	Reb	Avg	Pts	F
2-03	33	633	95	184	.516	0	1	.000	80	128	.625	195	5.9	270	
3-04	37	963	164	280	.586	2	5	.400	138	200	.690	314	8.5	468	1
4-05	33	1109	191	328	.582	0	0	.000	131	198	.662	369	11.2	513	1
5-06	36	1198	237	410	.578	2	6	.333	201	270	.744	384	10.7	677	1
otals	139	3903	687	1202	.572	4	12	.333	550	796	.691	1262	9.1	1928	1
		HLL (6													1,9
ear	GP	MP	FG	FGA	Pct.		3FGA	Pct	FT	FTA	Pct	Reb	Avg	Pts	P
0-91	36	887	160	310	.516	1	2	.500	81	133	.609	183	5.1	402	
1-92	33	1000	182	298	.611	0	1	.000	99	135	.733	187	5.7	463	1
2-93	26	822	185	320	.578	4	14	.286	94	126	.746	166	6.4	468	- 1
3-94	34	1213	218	472	.472	39	100	.390	116	165	.703	233	6.9	591	1
0-94	129	3922	745	1400	.532	44	117	.376	390	559	.698	769	6.0	1924	1
0 , 1				1-100	.552		****	.510	370						
		CLAITII													
8. NO		SMITH	(6-2	• GU	ARD • I	UPPE	R MAF	RLBOR	0, MD.)		Det		Aug	Dtc	
8. NO 'ear	GP	MP	(6-2 FG	• GU	ARD • I	UPPEI 3FG	R MAF 3FGA	RLBOR Pct	0, MD.) FT	FTA	Pct	Reb	Avg	Pts	P
8. NO ear 7-08	GP 34	MP 500	(6-2 FG 70	• GU FGA 150	ARD • I Pct. .467	JPPE 3FG 22	R MAF 3FGA 57	RLBOR Pct .386	0, MD.) FT 40	FTA 52	.769	Reb 52	1.5	202	P
8. NO ear 7-08 8-09	GP 34 37	MP 500 734	(6-2 FG 70 98	• GU FGA 150 230	ARD • I Pct. .467 .426	JPPE 3FG 22 27	R MAF 3FGA 57 78	RLBOR Pct .386 .346	O, MD.) FT 40 62	FTA 52 73	.769 .849	Reb 52 74	1.5	202 285	P
8. NO ear 7-08 8-09 9-10	GP 34 37 38	MP 500 734 1349	(6-2 FG 70 98 239	• GU FGA 150 230 542	Pct. .467 .426	UPPE 3FG 22 27 60	R MAF 3FGA 57 78 153	Pct .386 .346 .392	0, MD.) FT 40 62 122	FTA 52 73 159	.769 .849 .767	Reb 52 74 106	1.5 2.2 2.8	202 285 660	P
8. NO ear 7-08 8-09 9-10)-11	GP 34 37 38 37	MP 500 734 1349 1259	(6-2 FG 70 98 239 260	• GU FGA 150 230 542 568	Pct. .467 .426 .441 .458	JPPE 3FG 22 27 60 57	R MAF 3FGA 57 78 153 163	Pct .386 .346 .392 .350	0, MD.) FT 40 62 122 187	FTA 52 73 159 230	.769 .849 .767 .813	Reb 52 74 106 166	1.5 2.2 2.8 4.5	202 285 660 764	P 2
8. NO ear 7-08 8-09 9-10)-11	GP 34 37 38	MP 500 734 1349	(6-2 FG 70 98 239	• GU FGA 150 230 542	Pct. .467 .426	UPPE 3FG 22 27 60	R MAF 3FGA 57 78 153	Pct .386 .346 .392	0, MD.) FT 40 62 122	FTA 52 73 159	.769 .849 .767	Reb 52 74 106	1.5 2.2 2.8	202 285 660	F 2
8. NO ear 7-08 8-09 9-10 0-11 otals	GP 34 37 38 37 143	MP 500 734 1349 1259 3842	(6-2 FG 70 98 239 260 667	• GU FGA 150 230 542 568 1490	Pct. .467 .426 .441 .458 .448	3FG 22 27 60 57	R MAF 3FGA 57 78 153 163 451	Pct .386 .346 .392 .350	0, MD.) FT 40 62 122 187	FTA 52 73 159 230	.769 .849 .767 .813	Reb 52 74 106 166	1.5 2.2 2.8 4.5	202 285 660 764 1911	2 1
8. NO ear 7-08 8-09 9-10 0-11 otals	34 37 38 37 143	MP 500 734 1349 1259 3842	(6-2 FG 70 98 239 260 667	• GU FGA 150 230 542 568 1490	Pct467 .426 .441 .458 .448 RD • SW	3FG 22 27 60 57 166	R MAF 3FGA 57 78 153 163 451	Pct .386 .346 .392 .350 .368	0, MD.) FT 40 62 122 187 411	FTA 52 73 159 230 514	.769 .849 .767 .813 .800	Reb 52 74 106 166 398	1.5 2.2 2.8 4.5 2.8	202 285 660 764 1911	2 1
8. NO ear 7-08 8-09 9-10 0-11 otals	34 37 38 37 143 CK GF GP	MP 500 734 1349 1259 3842	(6-2 FG 70 98 239 260 667	• GU FGA 150 230 542 568 1490 GUAI FGA	ARD • I Pct. .467 .426 .441 .458 .448 RD • SW Pct.	3FG 22 27 60 57 166	R MAF 3FGA 57 78 153 163 451	Pct .386 .346 .392 .350	0, MD.) FT 40 62 122 187 411	FTA 52 73 159 230 514	.769 .849 .767 .813 .800	Reb 52 74 106 166 398	1.5 2.2 2.8 4.5	202 285 660 764 1911 Pts	2 1 1,88
8. NO ear 7-08 8-09 9-10 0-11 otals 9. DIC ear 9-50	34 37 38 37 143 CK GF GP 19	MP 500 734 1349 1259 3842	(6-2 FG 70 98 239 260 667 6-0 • FG 109	• GU FGA 150 230 542 568 1490 GUAF FGA 255	ARD • I Pct. .467 .426 .441 .458 .448 RD • SW Pct. .427	3FG 22 27 60 57 166	R MAF 3FGA 57 78 153 163 451	Pct .386 .346 .392 .350 .368	0, MD.) FT 40 62 122 187 411	FTA 52 73 159 230 514 FTA 98	.769 .849 .767 .813 .800 Pct .582	Reb 52 74 106 166 398 Reb -	1.5 2.2 2.8 4.5 2.8	202 285 660 764 1911 Pts 275	2 1 1,8
8. NO ear 7-08 8-09 9-10 0-11 otals 9. DIC ear 9-50 0-51	34 37 38 37 143 CK GF GP 19 33	MP 500 734 1349 1259 3842	(6-2 FG 70 98 239 260 667 6-0 • FG 109 285	• GU FGA 150 230 542 568 1490 GUAF FGA 255 713	ARD • I Pct. .467 .426 .441 .458 .448 RD • SW Pct. .427 .400	3FG 22 27 60 57 166	R MAF 3FGA 57 78 153 163 451	Pct .386 .346 .392 .350 .368 PA.)	0, MD.) FT 40 62 122 187 411 FT 57 261	FTA 52 73 159 230 514 FTA 98 331	.769 .849 .767 .813 .800 Pct .582 .789	Reb 52 74 106 166 398 Reb -	1.5 2.2 2.8 4.5 2.8 Avg	202 285 660 764 1911 Pts 275 831	2 1 1,88 F
8. NO ear 7-08 8-09 9-10 0-11 otals 9. DIC ear 9-50 0-51 1-52	34 37 38 37 143 CK GF 6P 19 33 30	MP 500 734 1349 1259 3842 ROAT (6 MP	(6-2 FG 70 98 239 260 667 6-0 • FG 109 285 288	• GUAF FGA 150 230 542 568 1490 GUAF FGA 255 713 700	ARD • I Pct. .467 .426 .441 .458 .448 RD • SW Pct. .427 .400 .411	3FG 22 27 60 57 166	R MAF 3FGA 57 78 153 163 451	RLBOR Pct .386 .346 .392 .350 .368 PA.) Pct	0, MD.) FT 40 62 122 187 411 FT 57 261 204	FTA 52 73 159 230 514 FTA 98 331 281	.769 .849 .767 .813 .800 Pct .582 .789 .726	Reb 52 74 106 166 398 Reb -	1.5 2.2 2.8 4.5 2.8 Avg - - 7.6	202 285 660 764 1911 Pts 275 831 780	2 1 1,8 F
8. NO ear 7-08 8-09 9-10 0-11 otals 9. DIC ear 9-50 0-51 1-52	34 37 38 37 143 CK GF GP 19 33	MP 500 734 1349 1259 3842	(6-2 FG 70 98 239 260 667 6-0 • FG 109 285	• GU FGA 150 230 542 568 1490 GUAF FGA 255 713	ARD • I Pct. .467 .426 .441 .458 .448 RD • SW Pct. .427 .400	3FG 22 27 60 57 166	R MAF 3FGA 57 78 153 163 451	Pct .386 .346 .392 .350 .368 PA.)	0, MD.) FT 40 62 122 187 411 FT 57 261	FTA 52 73 159 230 514 FTA 98 331	.769 .849 .767 .813 .800 Pct .582 .789	Reb 52 74 106 166 398 Reb -	1.5 2.2 2.8 4.5 2.8 Avg	202 285 660 764 1911 Pts 275 831	2 1 1,8 F
8. NO ear 7-08 8-09 9-10 0-11 otals 9. DIC ear 9-50 0-51 1-52 otal	GP 34 37 38 37 143 CK GF GP 19 33 30 82	MP 500 734 1349 1259 3842 ROAT (6 MP - - -	(6-2 FG 70 98 239 260 667 6-0 • FG 109 285 288 682	• GU. FGA 150 230 542 568 1490 GUAF FGA 255 713 700 1669	ARD • I Pct. .467 .426 .441 .458 .448 RD • SW Pct. .427 .400 .411	3FG 22 27 60 57 166 VISSV/ 3FG - -	R MAF 3FGA 57 78 153 163 451 ALE, F 3FGA	RLBOR Pct .386 .346 .392 .350 .368 PA.) Pct	0, MD.) FT 40 62 122 187 411 FT 57 261 204 522	FTA 52 73 159 230 514 FTA 98 331 281	.769 .849 .767 .813 .800 Pct .582 .789 .726	Reb 52 74 106 166 398 Reb -	1.5 2.2 2.8 4.5 2.8 Avg - - 7.6	202 285 660 764 1911 Pts 275 831 780	2 1 1,8 1 2 2 2
8. NO ear 7-08 8-09 9-10 0-11 totals 9. DIC ear 1-52 otal	GP 34 37 38 37 143 CK GF GP 19 33 30 82 EFF M GP	MP 500 734 1349 1259 3842 ROAT (6 MP	(6-2 FG 70 98 239 260 667 6-0 • FG 109 285 288 682	• GUA FGA 150 230 542 568 1490 GUAN FGA 255 713 700 1669 4 • FG FGA	Pct467 .426 .441 .458 .448 RD • SW Pct427 .400 .411 .409 Pct409 Pct400 Pct	JPPE 3FG 22 27 60 57 166 VISSV 3FG D • LE	R MAF 3FGA 57 78 153 163 451 ALE, F 3FGA	RLBOR Pct .386 .346 .392 .350 .368 PA.) Pct	0, MD.) FT 40 62 122 187 411 FT 57 261 204 522 (Y.) FT	FTA 52 73 159 230 514 FTA 98 331 281 710	.769 .849 .767 .813 .800 Pct .582 .789 .726 .735	Reb 52 74 106 166 398 Reb - 229 - Reb	1.5 2.2 2.8 4.5 2.8 Avg - - 7.6 -	202 285 660 764 1911 Pts 275 831 780 1886	2 1,8 F 2 2 2 1,8 F
8. NO ear 7-08 8-09 9-10 0-11 totals 9. DIC ear 1-52 otal 0. JE ear 1-62	GP 34 37 38 37 143 CK GF GP 19 33 30 82 EFF M	MP 500 734 1349 1259 3842 ROAT (6 MP - - - - - - ULLINS MP	(6-2 FG 70 98 239 260 667 6-0 • FG 109 285 288 682	• GUAFFGA 255 713 700 1669	ARD • I Pct467 .426 .441 .458 .448 RD • SW Pct427 .400 .411 .409 DRWARI Pct514	JPPE 3FG 22 27 60 57 166 VISSV 3FG D • LE	R MAF 3FGA 57 78 153 163 451 ALE, F 3FGA - - -	RLBOR Pct .386 .346 .392 .350 .368 PA.) Pct TON, K	0, MD.) FT 40 62 122 187 411 FT 57 261 204 522	FTA 52 73 159 230 514 FTA 98 331 281 710	.769 .849 .767 .813 .800 Pct .582 .789 .726	Reb 52 74 106 166 398 Reb - 229 -	1.5 2.2 2.8 4.5 2.8 Avg - - 7.6	202 285 660 764 1911 Pts 275 831 780 1886	2 1,8 F 2 2 2 1,8 F
8. NO ear 7-08 8-09 9-10 0-11 totals 9. DIC ear 1-52 otal 0. JE ear 1-62	GP 34 37 38 37 143 CK GF GP 19 33 30 82 EFF M GP	MP 500 734 1349 1259 3842 ROAT (6 MP - - -	(6-2 FG 70 98 239 260 667 6-0 • FG 109 285 288 682	• GUA FGA 150 230 542 568 1490 GUAN FGA 255 713 700 1669 4 • FG FGA	Pct467 .426 .441 .458 .448 RD • SW Pct427 .400 .411 .409 Pct409 Pct400 Pct	JPPE 3FG 22 27 60 57 166 VISSV 3FG D • LE	R MAF 3FGA 57 78 153 163 451 ALE, F 3FGA - - -	RLBOR Pct .386 .346 .392 .350 .368 PA.) Pct TON, K	0, MD.) FT 40 62 122 187 411 FT 57 261 204 522 (Y.) FT	FTA 52 73 159 230 514 FTA 98 331 281 710	.769 .849 .767 .813 .800 Pct .582 .789 .726 .735	Reb 52 74 106 166 398 Reb - 229 - Reb	1.5 2.2 2.8 4.5 2.8 Avg - - 7.6 -	202 285 660 764 1911 Pts 275 831 780 1886	2 1,8 1,8 1,8 1,8 1,8
8. NO ear 7-08 8-09 9-10 0-11 otals 9. DIC ear 1-52 otal 1-62 2-63	GP 34 37 38 37 143 CK GF GP 19 33 30 82 CFF M GP 25	MP 500 734 1349 1259 3842 ROAT (6 MP - - - - - - ULLINS MP	(6-2 FG 70 98 239 260 667 FG 109 285 288 682 FG 214	• GUAFGA 416	ARD • I Pct467 .426 .441 .458 .448 RD • SW Pct427 .400 .411 .409 DRWARI Pct514	JPPE 3FG 22 27 60 57 166 VISSV 3FG D • LE	R MAF 3FGA 57 78 153 163 451 ALE, F 3FGA - - -	RLBOR Pct .386 .346 .392 .350 .368 PA.) Pct TON, K	O, MD.) FT 40 62 122 187 411 FT 57 261 204 522 (Y.) FT 98	FTA 98 331 710 FTA 138	.769 .849 .767 .813 .800 Pct .582 .789 .726 .735	Reb 52 74 106 166 398 Reb 229 - Reb 259	1.5 2.2 2.8 4.5 2.8 Avg - - 7.6 -	202 285 660 764 1911 Pts 275 831 780 1886	2 11,88 F 1 2 2 2 1,88 F F
3. NO ear 7-08 8-09 9-10 1-11 otals 9. DIC ear 1-52 otal 0. JE ear 1-62 2-63 3-64	34 37 38 37 143 143 CK GF GP 19 33 30 82 EFF M GP 25 30	MP 500 734 1349 1259 3842 ROAT (6 MP - - - - - - ULLINS MP	(6-2 FG 70 98 239 260 667 FG 109 285 288 682 FG 214 256	• GU FGA 150 230 542 568 1490 GUAN FGA 255 713 700 1669 4 • FC FGA 416 466	ARD • I Pct. .467 .426 .441 .458 .448 RD • SW Pct. .427 .400 .411 .409 DRWARI Pct. .514	3FG	R MAR 3FGA 57 78 153 163 451 ALE, F - - - - - - - - - - - - -	RLBOR Pct .386 .346 .392 .350 .368 PA.) Pct TON, K	O, MD.) FT 40 62 122 187 411 FT 57 261 204 522 (Y.) FT 98 96	FTA 98 331 281 710 FTA 138 131	.769 .849 .767 .813 .800 Pct .582 .789 .726 .735 Pct .710	Reb 52 74 106 166 398 Reb - 229 - Reb 259 241	1.5 2.2 2.8 4.5 2.8 Avg - - 7.6 - 10.4 8.0 8.9	202 285 660 764 1911 Pts 275 831 780 1886	2 1,8 1,8 1 2 2 2 1,8 1 5 6 7 7 2 2 2 2
8. NO ear 7-08 8-09 9-10 0-11 otals 9. DIC ear 9-50 0-51 1-52 otal 00. JE ear 1-62 2-63 3-64 otals	GP 34 37 38 37 143 CK GF GP 19 33 30 82 EFF M GP 25 30 31 86	MP 500 734 1349 1259 3842 COAT (6 MP ULLINS MP	(6-2 FG 70 98 239 260 667 FG 109 285 288 682 662 67 770	• GU AF FGA 255 713 700 1669 4 • FC FGA 466 613 1495	ARD • Pct467 .400 .411 .409 .500 .500 .500 .500 .500 .500 .500 .5	JPPEI 3FG 22 27 60 57 166 VISSV/ 3FG - - - - - - - - - - - - -	R MAF 3FGA 57 78 153 163 451 451 ALE, F 3FGA - - - - - - - - - - -	Pct386346392350368 Pct	O, MD.) FT 40 62 122 187 411 FT 57 261 204 522 YY.) FT 98 96 150	FTA 98 331 281 710 FTA 138 131 183	.769 .849 .767 .813 .800 Pct .582 .789 .726 .735 Pct .710 .733 .820	Reb 52 74 106 166 398 Reb 229 - Reb 259 241 276	1.5 2.2 2.8 4.5 2.8 Avg - - 7.6 - 10.4 8.0 8.9	202 285 660 764 1911 Pts 275 831 780 1886	1,8 1,8 2 1,8 1,8
8. NO ear 7-08 8-09 9-10 0-11 totals 9. DIC ear 9-50 0-51 1-52 otal 0. JE ear ear e1-62 2-63 3-64 otals 11. BO	GP 34 37 38 37 143 CCK GF 6P 19 33 30 82 CFF M GP 25 30 31 86 B VE	MP 500 734 1349 1259 3842 ROAT (6 MP ULLINS MP RGA (6	(6-2 FG 70 98 239 260 667 6-0 • FG 109 285 288 682 682 667 70 5-0 • 6-0 •	• GUAFFGA 150 230 1490 GUAFFGA 255 713 700 1669 466 613 1495 GUAFFGA 466 GUAFF	ARD • Pet	UPPEI 3FG 22 27 60 57 166 WISSV/ 3FG D • LE 3FG A GIR	R MAR 3FGA 57 78 153 163 451 451 ALE, F F - - - - - - - - - - - - - - - - - -	RLBOR Pct386346392350368 PA.) Pct	O, MD.) FT 40 62 122 187 411 FT 57 261 204 522 (Y.) FT 98 96 150 344	FTA 52 73 159 230 514 FTA 98 331 281 710 FTA 138 131 183 452	.769 .849 .767 .813 .800 Pct .582 .789 .726 .735 Pct .733 .820 .761	Reb 52 74 106 166 398 Reb - 229 - Reb 259 241 276 776	1.5 2.2 2.8 4.5 2.8 Avg - - 7.6 - - 10.4 8.0 8.9 9.0	202 285 660 764 1911 Pts 275 831 780 1886	2 11,83 2 2 2 1,83 2 2 1,75
8. NO ear 7-08 8-09 9-10 0-11 otals 9. DIC ear 9-50 0-51 1-52 otal 1-62 2-63 3-64 otals 11. BO ear	GP 34 37 38 37 143 CCK GF 19 33 30 82 CFF M GP 25 30 31 86 B VE GP	MP 500 734 1349 1259 3842 COAT (6 MP	(6-2 FG 70 98 239 260 667 FG 109 285 288 682 5 (6- FG 214 256 300 770 FG	• GUA FGA 150 230 542 568 1490 GUAF FGA 255 713 700 1669 466 613 1495 GUAF FGA 416 466 613	ARD • Pct	UPPEI 3FG 22 27 60 57 166 WISSV/ 3FG D • LE 3FG A GIR 3FG	R MAF 3FGA 57 78 163 451 451 3FGA 	Pct	0, MD.) FT 40 62 122 187 411 FT 57 261 204 522 Y.) FT 98 96 150 344	FTA 52 73 159 230 514 FTA 98 331 281 710 FTA 138 131 183 452	769 849 767 813 800 Pct 582 789 726 710 733 820 761	Reb 52 74 106 166 398 Reb 229 - Reb 259 241 276 776 Reb Reb Reb Reb 276 776	1.5 2.2 2.8 4.5 2.8 Avg - - 7.6 - 10.4 8.0 8.9 9.0	202 285 660 764 1911 Pts 275 831 780 1886 1886 750 1884	22 11,88 11,88 22 22 1,88 22 22 1,79 P
8. NO ear 7-08 8-09 9-10 0-11 otals 9. DIC ear 9-50 0-51 1-52 otal 1-62 2-63 3-64 otals 11. BO ear 4-65	GP 34 37 38 37 143 CK GF GP 19 33 30 82 EFF M GP 25 30 31 86 B VE GP 25	MP 500 500 734 1349 1259 3842 COOAT (10	(6-2 FG 70 98 239 260 667 6-0 • FG 109 285 288 682 682 14 256 300 770 • FG 229	• GUAFFGA 150 230 542 568 1490 GUAFFGA 700 1669 4 • FGA 466 613 1495 GUAFFGA 431	ARD • Pet	JPPEI 3FG 22 27 166 57 166 57 166 A GIR 3FG 3FG 3FG 3FG	R MAF 3FGA 57 78 163 451 451 3FGA 	Pct	PT 176 PT	FTA 52 73 159 230 514 FTA 98 331 281 710 FTA 138 452 FTA 116	.769 .849 .767 .813 .800 Pct .582 .789 .726 .735 Pct .710 .733 .820 .761	Reb 52 74 106 166 398 Reb 229 - Reb 259 241 276 776 Reb 84	1.5 2.2 2.8 4.5 2.8 Avg - 7.6 - 4.0 8.0 8.0 9.0	202 285 660 764 1911 Pts 275 831 780 1886 608 750 1884	22 11,88 11,88 12 22 22 22 22 27 1,79
8. NO ear 7-08 8-09 9-10 0-11 otals 9. DIC ear 9-50 0-51 1-52 cotal 20. JE ear 1-62 2-63 3-64 otals 11. BO	GP 34 37 38 37 143 CK GF GP 19 33 30 82 FF M GP 25 30 31 86 B VE GP 25 28	MP 500 734 1349 1259 3842 COAT (6 MP	(6-2 FG 70 98 239 260 667 6-0 • FG 285 288 682 300 770 5-0 • FG 229 216	• GUAR FGA 466 663 1495 GUARF FGA 446 464 431 441	ARD • Pet. 467 426 441 458 448 448 448 448 449 6427 400 411 409 68 68 68 68 68 68 68 68 68 68 68 68 68	JPPEI 3FG 22 27 600 57 1666	R MAF 3FGA 57 78 163 451 451 3FGA 	Pct	PT	FTA 52 73 159 230 514 FTA 98 331 281 710 FTA 138 131 183 452 FTA 116 119	769 849 767 813 800 Pct 582 726 735 Pct 710 733 820 761	Reb 52 74 106 166 398 Reb - 229 - Reb 259 241 276 Reb 84 113	1.5 2.2 2.8 4.5 2.8 Avg - 7.6 - 4.0 4.0 4.0	202 285 660 764 1911 Pts 275 831 780 1886 608 1884	1,88 P 1 2 2 2 2 2 2 2 2 2 2 2 2 2 2 2 2 2 2 2
8. NO ear 7-08 8-09 9-10 0-11 otals 9. DIC ear 9-50 0-51 1-52 2-63 3-64 otals 1. BO ear 4-65 5-66 6-67	GP 34 37 38 37 143 37 143 30 82 FFF M 6P 25 30 31 86 B VE GP 25 28 27	MP 500 MP 13349 1259 3842 COAT (6 MP	(6-2 FG 70 98 239 260 667 6-0 • FG 109 285 288 682 214 256 770 5-0 • FG 229 216 229 216 283	• GUAFFGA 2555 713 700 1669 466 613 1495 GUAFFGA 431 441 614	ARD • Pet. 467 426 448 448 448 448 449 451 549 489 .515 RD • SE Pet. 531 490 461	UPPEI 3FG 22 27 60 57 166 WISSV/ 3FG A GIR 3FG	R MAF 3FGA 57 78 153 163 451 3FGA 	RLBOR Pct	0, MD.) FT 40 62 122 187 411 FT 57 261 204 522 Y.) FT 98 86 150 344	FTA 52 73 159 230 514 FTA 98 331 281 710 FTA 138 131 183 452 FTA 116 119 179	769 849 767 813 800 Pct 582 789 726 735 Pct 710 733 820 761 Pct 655 731 777	Reb 52 74 106 166 398 Reb 259 241 276 776 Reb 84 113 102	1.5 2.2 2.8 4.5 2.8 Avg - - 7.6 - 10.4 8.0 8.9 9.0 Avg 3.4 4.0 3.8	202 285 660 764 1911 780 1886 Pts 526 608 750 1884	22 11,88 1,88 22 22 22 27 1,79 8
8. NO ear 7-08 8-09 9-10 0-11 otals 9. DIC ear 9-50 0-51 1-52 otal 1-62 1-62 1-63 3-64 otals 11. BO	GP 34 37 38 37 143 CK GF GP 19 33 30 82 FF M GP 25 30 31 86 B VE GP 25 28	MP 500 500 734 1349 1259 3842 COOAT (10	(6-2 FG 70 98 239 260 667 6-0 • FG 285 288 682 300 770 5-0 • FG 229 216	• GUAR FGA 466 663 1495 GUARF FGA 446 464 431 441	ARD • Pet. 467 426 441 458 448 448 448 448 449 6427 400 411 409 68 68 68 68 68 68 68 68 68 68 68 68 68	JPPEI 3FG 22 27 600 57 1666	R MAF 3FGA 57 78 163 451 451 3FGA 	Pct	PT	FTA 52 73 159 230 514 FTA 98 331 281 710 FTA 138 131 183 452 FTA 116 119	769 849 767 813 800 Pct 582 726 735 Pct 710 733 820 761	Reb 52 74 106 166 398 Reb - 229 - Reb 259 241 276 Reb 84 113	1.5 2.2 2.8 4.5 2.8 Avg - 7.6 - 4.0 4.0 4.0	202 285 660 764 1911 Pts 275 831 780 1886 608 1884	22 11,88 1,88 22 22 22 27 1,79 8
8. NO ear 7-08 8-09 9-10 0-11 otals 9. DIC ear 9-50 1-1-52 otal 20. JE ear 1-62 2-63 3-64 otals 21. BO ear 4-65 6-66 6-67	GP 34 37 38 37 143 CK GF GP 19 33 30 82 EFF M GP 25 30 31 86 B VE GP 25 28 27 80	MP 500 MP 1349 1259 3842 COAT ((MP	(6-2 FG 70 98 239 260 667 FG 109 285 682 388 682 214 256 300 770 FG 229 216 283 728	• GUAFFGA 431 441 614 1486	ARD • Pet. 467 426 444 458 448 488 Pet. 427 400 AU 554 554 554 554 80 • SE Pet. 553 490 461 490	JPPEI 3FG 22 77 600 57 166 VISSV 3FG A GIR 3FG	R MAR 3FGA 57 78 153 163 451 451 ALE, F 3FGA - - - - - TT, N.J 3FGA - - - - -	RLBOR Pct	PT 100 MD.) FT 40 62 122 187 411 FT 57 261 1204 522 YY.) FT 98 96 150 344 FT 76 87 139 302	FTA 52 73 159 230 514 FTA 98 331 281 710 FTA 138 131 183 452 FTA 116 119 179	769 849 767 813 800 Pct 5582 789 726 735 Pct 710 733 820 761	Reb 52 74 106 166 398 Reb 259 241 276 776 Reb 84 113 102	1.5 2.2 2.8 4.5 2.8 Avg - - 7.6 - 10.4 8.0 8.9 9.0 Avg 3.4 4.0 3.8	202 285 660 764 1911 780 1886 Pts 526 608 750 1884	1,88 1,88 1,88 2,2 2,2 1,79 1,79 2,2 2,2
8. NO ear 7-708 8-09 9-10 0-11 otals 9. DIC ear 9-50 0-51 1-52 otal 20. JE ear 1-62 2-63 3-64 otals 21. BO exer 2-66 6-67 otals 22. BC	GP 34 37 38 37 143 CK GF GP 19 33 30 82 EFF M GP 25 30 31 86 B VE GP 25 28 27 80	MP 500 MP 13349 1259 3842 COAT (6 MP	(6-2 FG 70 98 239 260 667 FG 109 285 682 388 682 214 256 300 770 FG 229 216 283 728	• GUAFFGA 431 441 614 1486	ARD • Pet. 467 426 444 458 448 488 Pet. 427 400 AU 554 554 554 554 80 • SE Pet. 553 490 461 490	UPPEI 3FG 22 27 660 57 1666 VISSV/ 3FG	R MAR 3FGA 57 78 153 163 451 451 ALE, F 3FGA - - - - - TT, N.J 3FGA - - - - -	RLBOR Pct	PT 100 MD.) FT 40 62 122 187 411 FT 57 261 1204 522 YY.) FT 98 96 150 344 FT 76 87 139 302	FTA 52 73 159 230 514 FTA 98 331 281 710 FTA 138 131 183 452 FTA 116 119 179	769 849 767 813 800 Pct 5582 789 726 735 Pct 710 733 820 761	Reb 52 74 106 166 398 Reb 259 241 276 776 Reb 84 113 102	1.5 2.2 2.8 4.5 2.8 Avg - - 7.6 - - 8.0 9.0 Avg 3.4 4.0 3.8 3.7	202 285 660 764 1911 780 1886 Pts 526 608 750 1884	1,88 P 2 2 2 2 1,7! P 2 2 1 1,7! 1,7! 1,7! 1,7! 1,7! 1,7! 1,7! 1,
8. NO ear 7-708 8-09 9-10 0-11 otals 9. DIC ear 9-50 0-51 1-52 otal 20. JE ear 1-62 2-63 3-64 -65 5-66 6-67 otals 22. BC	GP 34 37 38 37 143 CK GF GP 19 33 30 82 CFF M 6P 25 30 31 86 B VE GP 25 28 27 80 DBBY	MP	(6-2 FG 70 98 239 260 667 FG 109 285 288 682 214 256 300 770 FG 229 216 283 728 EY (66	• GUAFFGA 416 446 441 441 441 4486 O • (ARD • Pet. 467 448 448 448 449 459 469 469 461 490 461 490 GUARD	UPPEI 3FG 22 27 660 57 1666 VISSV/ 3FG	R MAF 3FGA 57 78 153 163 451 451 3FGA 	RLBOR Pct	O, MD.) FIT 40 62 122 187 411 FIT 57 261 204 522 Y.) FT 76 87 139 302	FTA 52 73 159 230 514 FTA 98 331 281 710 FTA 138 131 183 452 FTA 116 119 179 414	769 849 767 813 800 Pct 582 789 726 710 733 820 761 Pct 655 731 777 729	Reb 52 74 106 398 Reb 229 - Reb 259 241 276 776 Reb 84 113 102 299	1.5 2.2 2.8 4.5 2.8 Avg - - 7.6 - - 8.0 9.0 Avg 3.4 4.0 3.8 3.7	202 285 660 764 1911 Pts 275 831 1886 608 750 1884 Pts 526 608 750 1884	1,75 P
8. NO ear 7-708 18-09 19-10 10-11 10	GP 34 37 38 37 143 CK GF 6P 19 33 30 82 CFF M GP 25 30 31 86 B VE GP 25 28 27 80 DBBY GP	MP	(6-2 FG 70 98 239 260 667 FG 109 285 288 682 114 256 300 770 FG 229 216 283 728 FG FG FG FG 778 788 788 788 788 FG FG FG FG 788 788 788 788 788 788 788 788 788 78	• GU 230 230 2542 568 1490 GUAR FGA 255 713 700 1669 466 613 1495 GUAR FGA 431 1496 -0 • (FGA	ARD • Pet. 467 426 441 458 448 448 448 449 451 549 451 451 451 451 451 451 451 451 451 451	UPPEG 3FG 22 27 600 57 1666 57	R MAR 576A 3FGA 451 153 163 451 451 451 451 451 451 451 451 451 451	RLBOR Pct	0, MD.) FT 40 62 122 187 411 FT 57 261 204 522 Y.) FT 76 87 139 302	FTA 52 73 159 230 514 FTA 98 331 281 710 FTA 138 131 183 452 FTA 116 119 179 414	769 849 767 767 813 800 Pct 582 789 726 735 Pct 710 733 820 761 Pct 655 731 777 729	Reb 52 74 106 166 398 Reb 229 - Reb 84 113 102 299 Reb	1.5 2.2 2.8 4.5 2.8 Avg - 7.6 - 0 10.4 8.0 9.0 Avg 3.4 4.0 3.8 3.7	202 285 660 764 1911 Pts 275 831 780 1886 Pts 526 608 750 1884 Pts 534 9705 1758 Pts	1,75 1,75 1,75 1,75 1,77 1,77 1,77
8. NO ear 7-708 8-09 9-10 0-11 otals 9. DIC ear 9-50 0-51 1-52 otal 20. JE ear 1-62 2-63 3-64 otals 21. BO ear 2-63 3-64 0-70 0-91	GP 344 37 38 37 143 37 143 30 82 25 30 88 27 80 0 0 0 0 0 0 0 0 0 0 0 0 0 0 0 0 0 0	MP 500 MP 1259 3842 COAT (6 MP	(6-2 FG 70 98 239 2600 667 6-0 • FG 218 256 300 770 - FG 229 216 288 272 272 273 274 256 274 256 274 256 274 256 274 256 274 256 274 256 274 256 275 275 275 275 275 275 275 275 275 275	• GUAFFGA 431 1495 GUAFFGA 441 644 1486 O • (FGA 262	ARD • Pet. 467 426 441 458 448 448 448 448 449 400 411 400 20 20 20 20 20 20 20 20 20 20 20 20 2	UPPEL 3FG 22 27 600 57 166 60 57 166 60 60 60 60 60 60 60 60 60 60 60 60 6	R MAR 3FGA 57 78 153 451 163 451 451 451 451 451 451 451 451 451 451	RLBOR Pct	O, MD.) FT 40 62 122 187 411 FT 57 261 204 52 24 Y.) FT 76 87 139 302	FTA 138 452 FTA 116 119 179 414	769 849 849 849 860 Pct 582 789 726 710 733 820 Pct 710 733 820 Pct 711 776 Pct 776 Pct 776 776 Pct 777 777 777 777 777 777 777 777 777 7	Reb 52 74 106 398 Reb 229 - Reb 259 241 131 102 299 Reb 93 93	1.5 2.2 2.8 4.5 2.8 Avg - - 7.6 - - 10.4 8.9 9.0 Avg 3.3 4.0 3.8 3.7	202 285 660 764 1911 Pts 275 831 1886 Pts 526 608 1884 Pts 534 519 705 1758 Pts 335	2 1,88 1,88 1,2 2 2 2 1,79 1,79 1,79 1,79
8. NO ear 7-708 8-09 9-10 0-11 0otals 9. DIC 9-50 0-51 1-52 0otal 1-62 2-63 3-64 0otals 11. BO ear 4-65 6-67 0otals 22. BC ear 9-90 0-91 1-92	GP 344 377 38 37 143 37 143 30 82 EFF M GP 25 30 31 86 B VE GP 25 28 27 80 DBBY GP 38 39	MP 500 500 500 500 500 500 500 500 500 50	(6-2 FG 70 98 239 260 667 6-0 • FG 285 288 682 662 144 256 300 770 5-0 • FG 229 216 229 216 67 67 67 67 67 67 67 67 67 67 67 67 67	• GU FGA 2555 713 700 61669 44 • FGA 466 613 1495 GUAR FGA 431 441 614 1486 -0 • (FGA 262 333 33 542 542 615 615 615 615 615 615 615 615 615 615	ARD • Pet. 467 448 448 448 448 448 448 448 448 448 44	UPPEI 3FG 22 27 60 57 166 57 166 57 40 3FG	R MAR 3FGA 57 78 153 163 163 163 3FGA — — — — — — — — — — — — — — — — — — —	RLBOR Pct	PT 100 MD.) FT 40 62 122 122 122 123 124 111 111 111 111 111 111 111 111 111	FTA 98 331 281 710 FTA 138 131 143 114 143 114	769 849 849 849 860 800 Pct 582 789 726 733 820 761 Pct 655 731 777 729	Reb 52 74 106 398 Reb 229 - Reb 84 113 102 299 Reb 68	1.5 2.2 2.8 4.5 2.8 Avg - 7.6 - 7.6 - 8.0 8.9 9.0 Avg 3.4 4.0 3.8 3.7	202 285 660 764 1911 Pts 275 831 1886 608 750 1884 Pts 534 519 705 1758 Pts 335 441	2 1,88 1,88 1,2 2 2 2 1,79 1,79 1,79 1
8. NO ear 7-708 8-09 9-10 0-11 0otals 9. DIC ear ear e9-50 0-51 1-52 otal 20. JE ear 4-65 22-63 3-64 otals 21. BO ear 9-90 0-91 1-92 22-93	GP 344 377 38 37 318 37 143 32 25 25 28 27 80 DBBY GP 38 39 31	MP	(6-2 FG 70 98 239 260 667 6-0 • FG 109 285 288 682 662 670 770 6-0 • FG 229 216 283 728 676 676 676 676 676 677 676 677 677 67	• GUAFFGA 4 • FG 4466 613 1495 GUAFFGA 4416 614 1486 -O • (FGA 262 263 284	ARD • Pet	UPPEI 3FG 22 27 60 57 166 166	R MAR 576A 3FGA 451 153 163 451 163 451 163 451 163 3FGA	RLBOR Pct	0, MD.) FT 40 62 122 187 411 FT 57 261 204 522 Y.) FT 76 87 139 302 I.J.) FT 110 83 105	FTA 98 331 281 710 FTA 116 119 179 414 143 133	769 849 849 849 813 800 Pct 582 789 726 710 733 820 761 Pct 655 731 777 729 Pct 769 789	Reb 52 74 106 166 398 Reb 229 - Reb 84 113 102 299 Reb 68 93 62	1.5 2.2 2.8 4.5 2.8 Avg 7.6 10.4 8.0 9.0 Avg 3.4 4.0 3.8 3.7 Avg 4.0 2.6	202 285 660 764 1911 Pts 275 831 1886 608 750 1884 Pts 534 519 705 1758	1,88 P 1 2 2 2 2 2 2 2 2 2 2 1,75 P 2 2 1,77 P P 1 1 1 1 1 1 1 1 1 1 1 1 1 1 1 1 1
8. NO ear 7-708 8-09 9-10 0-11 otals 9. DIC ear 19-50 0-51 1-52 2-63 3-64	GP 344 347 348 347 348 349 349 349 349 349 349 349 349 349 349	MP	(6-2 FG 70 98 239 98 260 667 FG 109 285 288 682 214 256 300 770 • FG 214 256 216 229 216 229 216 229 216 229 216 233 728 249 259 269 270 270 270 270 270 270 270 270 270 270	• GU FGA 150 230 230 542 255 713 700 1669 466 613 1495 GUAR FGA 431 441 1486 -0 • (FGA 252 333 284 373 1252	ARD • Pet. 467 426 449 458 448 448 448 448 449 400 411 400 20 20 20 20 20 20 20 20 20 20 20 20 2	UPPEI 3FG 22 27 60 57 166 57 166 6 A GIR 3FG * JEF 3FG 41 76 59 88 264	R MAR 3FGA 57 78 153 163 163 163 3FGA 57 78 153 3FG	RLBOR Pct	O, MD.) FT 40 62 122 187 411 FT 57 261 204 522 Y.) FT 76 87 139 302 I.J.) FT 110 83 105 143 441	FTA 138 131 183 452 FTA 143 114 133 178	769 849 849 849 813 800 Pct 582 776 773 789 726 776 773 733 820 761 Pct 655 731 777 7729 Pct 769 728 803	Reb 52 74 106 166 398 Reb 229 - Reb 84 4 113 102 299 Reb 68 93 36 2 84	1.5 2.2 2.8 4.5 2.8 Avg 7.6 10.4 8.0 9.0 Avg 3.4 4.0 3.8 3.7 Avg 4.0 2.6	202 285 660 764 1911 Pts 275 831 1886 608 750 1884 Pts 534 519 705 1758 Pts 441 410 545 1731	22 11,83 1,83 22 22 22 1,7! FF 22 23 1,7! FF 24 11,7!
8. NO ear 77-08 8-09 9-10 0-11 0-11 0-11 9-50 0-51 1-52 0-51 1-52 0-66 6-67 0-67 0-67 0-91 1-92 1-92 1-92 1-92 1-92 1-92 1-93 1-94 1-92 1-93 1-94 1-92 1-93 1-94 1-92 1-93 1-94 1-95 1-95 1-96 1-97 1-98 1-98 1-98 1-98 1-98 1-98 1-98 1-98	GP 38 37 38 37 38 37 143 38 37 143 38 37 38 37 38 38 37 38 38 38 28 27 80 25 28 27 80 28 27 8	MP	(6-2 FG 70 98 239 260 667 667 667 285 288 682 682 682 682 682 770 6-0 • FG 229 216 283 728 728 728 728 728 728 728 728 728 728	• GU 230 230 2542 568 1490 256 255 713 700 1669 266 466 461 1486 466 431 1486 -0 • (FGA 252 284 373 1252 -10 •	ARD • Pet. 467 426 441 458 448 448 47 400 411 409 CRWARI 549 515 CP Pet. 531 490 461 490 CGUARD Pct. 351 423 433 421 410 CCENTE	UPPEI 3FG 22 27 60 57 166 57 166 8 3FG	R MAR 3FGA 57 78 153 163 451 163 451 451 451 451 451 451 451 451 451 451	RLBOR Pct	O, MD.) FT 40 62 122 187 411 FT 57 261 204 522 Y.) FT 160 87 139 302 I.J.) FT 100 83 105 143 441	FTA 138 131 183 452 FTA 116 119 179 414 133 178 568	769 849 849 849 813 800 Pct 582 789 726 710 733 820 761 Pct 655 731 777 729 Pct 769 728 803 776	Reb 52 74 106 166 398 Reb 229 - Reb 84 113 102 299 Reb 68 84 306	1.5 2.2 2.8 4.5 2.8 Avg - - 7.6 - 8.0 8.0 8.9 9.0 Avg 4.0 3.8 3.7	202 285 660 764 1911 Pts 275 831 1886 608 750 1884 Pts 534 519 705 1758 Pts 335 1758	1,83 1,83 1,83 2,2 2,2 1,7! 1,7! 1,7! 1,7!
8. NO error (7-08) 8-09 9-10 0-11 otals 9. DIC ear 9-50 0-51 1-52 otal 20. JE ear 1-62 2-63 -64 otals 21. BC ear 9-90 0-91 1-92 2-93 otals 23. RA ear	GP 34 37 38 37 143 32 140 SP 40 SP 4	MP	(6-2 FG 70 98 2399 260 667 6-0 • FG 109 285 288 682 214 256 6 214 256 283 300 770 • FG 229 216 283 277 285 297 217 218 218 218 218 218 218 218 218 218 218	• GU FGA 150 230 230 230 242 255 713 252 255 713 1490 255 713 1495 255 713 1495 255 713 1495 255 713 1495 255 713 1495 255 713 1495 255 713 1495 255 713 1495 255 713 1255 255 713 713 1255 255 713 713 1255 255 713 713 1255 255 713 713 1255 255 713 715 713 1255 255 713 715 713 1255 255 713 715 715 715 715 715 715 715 715 715 715	ARD • Pet. 467 448 448 448 448 448 448 448 448 448 44	UPPEI 3FG 22 27 60 57 166 57 166 8 3FG	R MAR 3FGA 57 78 153 163 163 163 3FGA 57 78 153 3FG	RLBOR Pct	O, MD.) FT 40 62 122 122 127 411 FT 57 261 150 344 FT 76 87 139 302 I.J.) FT 10 83 105 143 441	FTA 116 119 179 414 FTA 143 114 133 178 568 FTA	769 849 849 849 813 800 Pct 582 776 778 778 778 776 773 733 820 761 Pct 655 731 777 7729 Pct 769 728 803 7776	Reb 52 74 106 398 Reb 259 241 276 84 113 102 299 Reb 68 93 36 22 84 4 306 Reb Reb	1.5 2.2 2.8 4.5 2.8 Avg - - 7.6 - - 8.0 8.9 9.0 Avg 3.4 4.0 3.8 3.7 Avg 1.8 2.4 2.2 2.6 4.5 2.8	202 285 660 764 1911 Pts 275 266 608 1884 Pts 526 608 1884 Pts 534 519 705 1758 Pts 335 4411 519 705 545 1731 Pts	1,88 P 1 2 2 2 2 2 1,75 P 2 2 2 2 2 1,75 P 1 1 1 1,65 P 1 1 1,65 P 1 1 1,65 P 1 1 1,65 P 1 1 1 1,65 P 1 1 1 1 1 1 1 1 1 1 1 1 1 1 1 1 1 1
8. NO error (1970) 8. NO error (1970) 9-10 0-11 otals 9. DIC ear ey-50 0-51 1-52 0-51 1-52 2-63 3-64 6-67 0-66 6-67 0-61 1-92 2-93 otals RA ee-8-69	GP 34 37 38 37 143 32 39 31 32 140 NNDY GP 28	MP 500 MP	(6-2 FG 70 98 2399 260 667 6-0 • FG 109 285 288 6682 214 2566 300 770 • FG 229 216 283 728 277 289 289 289 289 289 289 289 289 289 289	• GU FGA 150 230 230 230 2542 255 713 700 1669 44 • FG 446 466 613 1495 GUAR FGA 431 441 1486 -0 • (FGA 333 284 47 252 251 1252 -10 • FGA 425	ARD • Pet. 467 448 448 449 449 449 449 449 449 449 449	UPPEI 3FG 22 27 60 57 166 57 166 3FG	R MAR 3FGA 3FGA 451 153 3FGA 6	RLBOR Pct	O, MD.) FT 40 62 122 187 411 FT 57 261 204 522 YY.) FT 76 87 139 302 I.J.) FT 110 83 105 143 441 .) FT 62	FTA 98 331 281 710 FTA 138 131 183 452 FTA 116 119 179 414 133 114 133 178 568 FTA 102	769 849 849 849 860 Pct 582 789 7726 733 820 Pct 761 733 820 Pct 765 731 777 772 Pct 769 728 789 776 Pct 769 728 789 776 Pct 769 728 789 776	Reb 52 74 106 398 Reb 229 - Reb 259 241 106 84 113 102 299 Reb 68 93 62 84 306	1.5 2.2 2.8 4.5 2.8 4.5 2.8 Avg 10.4 8.0 9.0 Avg 3.4 4.0 3.8 3.7 Avg 1.8 2.4 2.0 2.6 2.2	202 285 660 764 1911 Pts 275 831 780 1886 608 8 45 526 608 8 45 526 608 8 45 526 608 8 45 526 608 1884 519 705 1758 Pts 335 441 410 75 545 1731 Pts 486	1,88 P 1 2 2 2 2 2 2 1,7! P 2 2 2 2 2 1,7! 1 1 1 1 1 1 1 1 1 1 1 1 1 1 1 1 1 1 1
8. NO 8. NO 9-10 9-10 9-10 0-11 otals 9. DIC ear 9-50 0-51 1-52 2-63 3-64 otals 22. BC ear 9-90 0-91 1-92 2-93 otals RA ear 8-69 9-970	GP 38 37 38 37 143 38 37 143 38 37 143 38 37 143 39 39 31 32 140 NDY GP 28 28 28 28	MP	(6-2 FG 70 98 239 260 667 667 667 682 886 682 8 (6 FG 300 770 5-0 • FG 229 216 283 728 728 728 728 728 739 740 751 751 751 751 751 751 751 751 751 751	• GU 230 230 2542 255 1490 2568 1490 2666 267 267 267 267 267 267 267 267 26	ARD • Pet. 467 426 441 458 448 448 448 448 400 411 400 600 600 600 600 600 600 600 600 600	UPPEI 3FG 22 27 60 57 166 57 166 8 3FG	R MAR 3FGA 57 78 153 163 163 451 451 451 451 451 451 451 451 451 451	RLBOR Pct	O, MD.) FT 40 62 122 187 411 FT 57 261 204 522 Y.) FT 76 87 139 302 I.J.) FT 100 83 105 143 441	FTA 98 331 281 7100 FTA 138 131 183 452 FTA 143 114 133 178 568 FTA 102 132	769 849 849 849 813 800 Pct 582 789 726 710 733 820 761 Pct 655 731 777 729 Pct 769 728 803 776 Pct 6608 803 652	Reb 52 74 106 398 Reb 229 - Reb 259 241 276 776 Reb 84 4113 102 299 Reb 68 84 306 Reb 358 358 354 824	1.5 2.2 2.8 4.5 2.8 Avg - - 7.6 - - 8.0 8.9 9.0 Avg 4.0 3.8 3.7 Avg 1.8 2.4 2.0 2.6 2.6 2.6 2.6 3.7 4.0 4.0 4.0 4.0 4.0 4.0 4.0 4.0 4.0 4.0	202 285 660 764 1911 Pts 275 831 1886 608 750 1884 1915 1758 1758 1758 1758 Pts 335 441 410 545 1731 Pts 486 560 560 760 764 1758 1758 1758 1758 1758 1758 1758 1758	1,7! 1,7! 1,7! 1,7! 1,7! 1,7! 1,7! 1,7!
8. NO 8. NO 9. 101 101 101 101 101 101 101 101 101 101	GP 34 37 38 37 143 32 39 31 32 140 NNDY GP 28	MP 500 MP	(6-2 FG 70 98 2399 260 667 6-0 • FG 109 285 288 6682 214 2566 300 770 • FG 229 216 283 728 277 289 289 289 289 289 289 289 289 289 289	• GU FGA 150 230 230 230 2542 255 713 700 1669 44 • FG 446 466 613 1495 GUAR FGA 431 441 1486 -0 • (FGA 333 284 47 252 251 1252 -10 • FGA 425	ARD • Pet. 467 448 448 449 449 449 449 449 449 449 449	UPPEI 3FG 22 27 60 57 166 57 166 3FG	R MAR 3FGA 3FGA 451 153 3FGA 6	RLBOR Pct	O, MD.) FT 40 62 122 187 411 FT 57 261 204 522 YY.) FT 76 87 139 302 I.J.) FT 110 83 105 143 441 .) FT 62	FTA 98 331 281 710 FTA 138 131 183 452 FTA 116 119 179 414 133 114 133 178 568 FTA 102	769 849 849 849 860 Pct 582 789 7726 733 820 Pct 761 733 820 Pct 765 731 777 772 Pct 769 728 789 776 Pct 769 728 789 776 Pct 769 728 789 776	Reb 52 74 106 398 Reb 229 - Reb 259 241 106 84 113 102 299 Reb 68 93 62 84 306	1.5 2.2 2.8 4.5 2.8 4.5 2.8 Avg 10.4 8.0 8.0 9.0 9.0 Avg 3.4 4.0 3.8 3.7 Avg 1.8 2.4 2.0 2.6 2.6 2.6 2.6 2.6 2.6 2.6 2.6 2.6 2.6	202 285 660 764 1911 Pts 275 831 780 1886 608 8 45 526 608 8 45 526 608 8 45 526 608 8 45 526 608 1884 519 705 1758 Pts 335 441 410 75 545 1731 Pts 486	1,9 P 11,88 P 11,88 P 12,20 23 1,75 P 24 11,75 P 11 11 11 11 11 11 11 11 11

24. R	ONNI	E MAYE	ER (6	-4 • F	ORWAR	RD • A	VALO	N. PA.)							1,647
/ear	GP	MP	FG	FGA	Pct.		3FGA	Pct	FT	FTA	Pct	Reb	Avg	Pts	PPG
2-53	25	-	40	101	.369	-	-	-	58	83	.699	121	4.8	138	5.5
3-54	27	-	114	280	.407	-	-	-	121	153	.791	265	9.8	349	12.9
4-55	28	-	217	509	.426	-	-	-	173	229	.755	348	12.4	607	21.7
5-56 otals	25 105		195 566	452 1342	.431 .422	_		-	163 515	208 673	.784 . 765	220 954	8.8 9.1	553 1647	22.1 15.7
otals	105	_	200	1342	.422	_	_	_	כוכ	013	.100	954	9.1	1047	15.7
ם כ	HEDA	VEE D	A DIVC	// 11 .	CENTE	יו ב חי	LINITIN	ICTON I	DEACH	CAI	IL.				1 (42
								NGTON E				Dob	Ava	Dtc	1,643 PPG
/ear 91-92	GP 34	MP 435	FG 60	FGA 105	Pct. .571	3FG 0	3FGA 0	Pct	FT 50	FTA 69	Pct .725	Reb 81	Avg 2.4	Pts 170	5.0
92-93	32	899	161	247	.652	0	0		72	100	.720	220	6.9	394	12.3
93-94	34	1038	186	347	.536	3	17	.176	115	149	.772	284	8.4	490	14.4
94-95	31	1091	222	443	.501	31	85	.365	114	147	.776	289	9.3	589	19.0
otals	131	3463	629	1142	.551	34	102	.333	351	465	.755	874	6.7	1643	12.5
26. JI	EFF C	APEL	(6-4	GUA	RD • F	AYETT	EVILL	E, N.C.))						1,601
/ear	GP	MP	FG	FGA	Pct.		3FGA	Pct	FT	FTA	Pct	Reb	Avg	Pts	PPG
93-94	34	899	109	238	.458	32	76	.421	42	64	.656	93	2.7	292	8.6
94-95	31	912	144	323	.446	63	147	.460	36	56	.643	84	2.7	387	12.5
95-96	31	1083	185	492	.376	73	221	.330	71	93	.763	122	3.9	514	16.6
96-97	33	880	142	309	.460	52	119	.437	72	116	.621	91	2.8	408	12.4
otals	129	3774	580	1362	.426	220	553	.398	221	329	.672	390	3.0	1601	12.4
		_ EWIN						CITY, T							1,595
/ear	GP	MP	FG	FGA	Pct.		3FGA	Pct	FT	FTA	Pct	Reb	Avg	Pts	PPG
01-02	35	638	80	167	.479	32	70	.457	35	51	.686	78	2.2	227	6.5
02-03	33	920	126	293	.430	42	105	.400	101	123	.821	104	3.2	395	12.0
03-04	37	1131	151	362	.417	74	180	.411	92	124	.742	96	2.6	468	12.6
04-05	33	1138	181	424	.427	69	199	.347	74	107	.692	104	3.2	505	15.3
otals	138	3827	538	1246	.432	217	554	.392	302	405	.746	382	2.8	1595	11.6
0 т	U014	, c LIII 1	16 -		ADD -	LANC	ACTE	TEVA	۲)						1 50 4
								R, TEXA		ETA	Def	Dak	Ava	Dto	1,594 PPG
/ear 39-90	GP 34	MP 430	FG 46	FGA 89	Pct. .517	3FG 3	3FGA 7	Pct .429	FT 22	FTA 35	Pct .629	Reb 74	Avg 2.2	Pts 117	3.4
90-90 90-91	39	908	164	297	.552	21	52	.429	101	136	.743	142	3.6	450	11.5
91-92	36	1102	196	367	.534	47	91	.404	96	125	.768	121	3.6	525	14.6
92-93	32	1022	184	384	.479	34	96	.354	100	147	.680	151	4.7	502	15.7
otals	141	3462	590	1137	.519	95	246	.386	319	443	.720	488	3.5	1594	11.3
29. 0	UINN	соок	(6-2	• GUA	RD • V	VASHI	NGTO	N, D.C.)							1,571
ear	GP	MP	FG	FGA	Pct.		3FGA	Pct	FT	FTA	Pct	Reb	Avg	Pts	PPG
1-12	33	387	47	116	.405	14	56	.250	38	49	.776	34	1.0	146	4.4
2-13	36	1208	151	363	.416	55	140	.393	64	73	.877	138	3.8	421	11.7
3-14	35	1042	137	317	.432	65	175	.371	67	81	.827	76	2.2	406	11.6
4-15	39	1396	199	439	.453	102	258	.395	98	110	.891	131	3.4	598	15.3
otals	143	4033	534	1235	.432	236	629	.375	267	313	.853	379	2.7	1571	11.0
	A1/15	HENR	-DCC	· //-			DD:::	/DV *: *							1 570
								/RY, N.C						F.	1,570
ear	GP	MP	FG 100	FGA	Pct.		3FGA	Pct	FT	FTA	Pct	Reb	Avg	Pts	PPG
32-83	28	697	100	238	.420	9	33	.273	45	64	.703	120	4.3	254	9.1
33-84	33 28	878	153	318	.481		_	-	140 85	193	.725	109 98	3.3	446 317	13.5
34-85 35-86		660	116	233 419	.498 .518					137	.620 .744	70	3.5 4.8		11.3
J 00			217												
otals	39	1090	217 586	1208					119	160 554		186		553	
otals			217 586	1208	.485	9	33	.273		160 554	.702		4.0		14.2
	39 128	1090 2447	586		.485	9	33	.273	119 389			186		553 1570	12.3
	39 128 ARLOS	1090 2447	586 ER (6	5-9 •	.485	9 R • JU	33 JNEAU	.273 J, ALAS	119 389	554	.702	186 513		553 1570	12.3 1,50 6
31. C <i>i</i>	39 128 ARLOS	1090 2447 S BOOZ	586 ER (6	5-9 •	.485 CENTE	9 R • JU	33 JNEAU	.273 J, ALAS	119 389 KA)	554	.702	186 513	4.0	553 1570	12.3 1,506 PPG
31. C <i>A</i> ⁄ear	39 128 ARLO: GP	1090 2447 S BOOZ MP	586 ZER (6	5-9 • FGA	.485 CENTE Pct.	9 R • JU 3FG	33 JNEAU 3FGA	.273 J, ALAS Pct	119 389 KA) FT	554 FTA	.702 Pct	186 513 Reb	4.0 Avg	553 1570 Pts	12.3 1,50 6
31. C /ear /9-00	39 128 ARLO: GP 34	1090 2447 S BOOZ MP 807	586 ZER (6 FG 164	FGA 267 265 346	.485 CENTE Pct. .614	9 R • JU 3FG 0	33 JNEAU 3FGA 0 0	.273 J, ALAS Pct	119 389 KA) FT 115	554 FTA 155	.702 Pct .742	186 513 Reb 213	4.0 Avg 6.3	553 1570 Pts 443	12.3 1,506 PPG 13.0
31. C <i>A</i> /ear 99-00 00-01	39 128 ARLO: GP 34 32	1090 2447 S BOOZ MP 807 820	586 ZER (6 FG 164 160	FGA 267 265	.485 CENTE Pct. .614 .604	9 R • JL 3FG 0	JNEAU 3FGA 0 0	.273 J, ALAS Pct - -	119 389 KA) FT 115 105	FTA 155 146	.702 Pct .742 .719	186 513 Reb 213 208	4.0 Avg 6.3 6.5 8.7	553 1570 Pts 443 425	12.3 1,506 PPG 13.0 13.3 18.2
31. C <i>F</i> (ear 99-00 00-01 01-02 Totals	39 128 ARLO: GP 34 32 35 101	1090 2447 S BOOZ MP 807 820 993 2620	586 ZER (6 FG 164 160 230 554	FGA 267 265 346 878	.485 CENTE Pct. .614 .604 .665 .631	9 R • JU 3FG 0 0 0 0	33 JNEAU 3FGA 0 0 1	.273 J, ALAS Pct - .000 .000	119 389 KA) FT 115 105 178 398	FTA 155 146 236	.702 Pct .742 .719 .754	186 513 Reb 213 208 303	4.0 Avg 6.3 6.5 8.7	553 1570 Pts 443 425 638	12.3 1,506 PPG 13.0 13.3 18.2 14.9
31. C / /ear /99-00 /00-01 /01-02 /otals	39 128 ARLO: GP 34 32 35 101	1090 2447 S BOOZ MP 807 820 993 2620	586 ZER (6 FG 164 160 230 554 OR (6	FGA 267 265 346 878	.485 CENTE Pct. .614 .604 .665 .631	9 R • JU 3FG 0 0 0 0 0	33 JNEAU 3FGA 0 0 1 1	.273 J, ALAS Pct000 .000 ON, KY.)	119 389 KA) FT 115 105 178 398	FTA 155 146 236 537	.702 Pct .742 .719 .754	186 513 Reb 213 208 303 724	Avg 6.3 6.5 8.7 7.2	553 1570 Pts 443 425 638 1506	12.3 1,506 PP0 13.0 13.3 18.2 14.9
81. CA Year 199-00 100-01 101-02 Totals	39 128 ARLO: GP 34 32 35 101 VINCI GP	1090 2447 S BOOZ MP 807 820 993 2620 E TAYLO	586 ZER (6 FG 164 160 230 554 DR (6 FG	FGA 267 265 346 878 -5 • G	.485 CENTE Pct614 .604 .665 .631 GUARD Pct.	9 R • JU 3FG 0 0 0 0 0 • LEX 3FG	33 JNEAU 3FGA 0 0 1 1 1 INGTO 3FGA	.273 J, ALAS Pct000 .000 DN, KY.) Pct	119 389 KA) FT 115 105 178 398	554 FTA 155 146 236 537	.702 Pct .742 .719 .754 .741	186 513 Reb 213 208 303 724	Avg 6.3 6.5 8.7 7.2	553 1570 Pts 443 425 638 1506	12.3 1,506 PP0 13.0 13.3 18.2 14.9 1,455 PP0
31. CA /ear /9-00 /00-01 /01-02 /otals //ear /8-79	39 128 ARLOS GP 34 32 35 101 VINCI GP 30	1090 2447 S BOOZ MP 807 820 993 2620 E TAYLO MP 361	586 ZER (6 FG 164 160 230 554 OR (6 FG 49	FGA 265 346 878 -5 • GFGA 90	.485 CENTE Pct614 .604 .665 .631 COURRD Pct544	9 R • JU 3FG 0 0 0 0 0	JNEAU 3FGA 0 0 1 1 1 INGTO 3FGA	.273 J, ALASI Pct000 .000 DN, KY.) Pct -	119 389 KA) FT 115 105 178 398	FTA 155 146 236 537 FTA 31	.702 Pct .742 .719 .754 .741 Pct .548	186 513 Reb 213 208 303 724 Reb 31	Avg 6.3 6.5 8.7 7.2 Avg 1.0	553 1570 Pts 443 425 638 1506 Pts 115	12.3 1,506 PPG 13.0 13.3 18.2 14.9 1,455 PPG 3.8
31. C.P. (ear 199-00) 00-01) 1-02 (otals) (ear 18-79) 19-80	39 128 ARLOS GP 34 32 35 101 VINCI GP 30 33	1090 2447 S BOOZ MP 807 820 993 2620 E TAYLO MP 361 1104	586 ZER (6 FG 164 160 230 554 OR (6 FG 49 138	FGA 267 265 346 878 -5 • GFGA 90 289	.485 CENTE Pct614 .604 .665 .631 CUARD Pct544 .478	9 R • JU 3FG 0 0 0 0 0 • LEX 3FG	33 JNEAU 3FGA 0 0 1 1 1 INGTO 3FGA	.273 J, ALASI Pct000 .000 ON, KY.) Pct	119 389 KA) FT 115 105 178 398 FT 17	FTA 155 146 236 537 FTA 31 108	.702 Pct .742 .719 .754 .741 Pct .548 .675	186 513 Reb 213 208 303 724 Reb 31	Avg 6.3 6.5 8.7 7.2 Avg 1.0 2.1	553 1570 Pts 443 425 638 1506 Pts 115 349	12.3 1,506 PPG 13.0 13.3 18.2 14.9 1,455 PPG 3.8 10.6
31. C.A. (ear 99-00 00-01 01-02 (otals (ear 18-79 19-80 80-81	39 128 ARLOS GP 34 32 35 101 VINCI GP 30 33 30	1090 2447 S BOOZ MP 807 820 993 2620 E TAYLO MP 361 1104 1028	586 ZER (6 FG 164 160 230 554 OR (6 FG 49 138 169	FGA 267 265 346 878 -5 • GFGA 90 289 341	.485 CENTE Pct. .614 .604 .665 .631 GUARD Pct. .544 .478 .496	9 R • JU 3FG 0 0 0 0 0 • LEX 3FG	JNEAU JFGA 0 0 1 1 1 INGTO	.273 J, ALAS Pct000 .000 ON, KY.) Pct	119 389 KA) FT 115 105 178 398 FT 17 73 104	FTA 155 146 236 537 FTA 31 108 169	.702 Pct .742 .719 .754 .741 Pct .548 .675 .615	186 513 Reb 213 208 303 724 Reb 31 69	Avg 6.3 6.5 8.7 7.2 Avg 1.0 2.1 3.7	553 1570 Pts 443 425 638 1506 Pts 115 349 442	12.3 1,506 PPG 13.0 13.3 18.2 14.9 1,455 PPG 3.8 10.6 14.7
81. C./(ear 99-00 00-01 01-02 fotals [32. Vear '8-79 '9-80 80-81 81-82	39 128 ARLO: GP 34 32 35 101 VINCI GP 30 33 30 27	1090 2447 S BOOZ MP 807 820 993 2620 E TAYLO MP 361 1104 1028 1037	586 ZER (6 FG 164 160 230 554 OR (6 FG 49 138 169 217	FGA 267 265 346 878 -5 • G FGA 90 289 341 419	.485 CENTE Pct. .614 .604 .665 .631 GUARD Pct. .544 .478 .496	9 R • JU 3FG 0 0 0 0 0 • LEX 3FG	JNEAU 3FGA 0 0 1 1 1 INGTO 3FGA	.273 J, ALASI Pct000 .000 ON, KY.) Pct	119 389 KA) FT 115 105 178 398 FT 17 73 104 115	FTA 155 146 236 537 FTA 31 108 169 171	.702 Pct .742 .719 .754 .741 Pct .548 .675 .615	186 513 Reb 213 208 303 724 Reb 31 69 110	Avg 6.3 6.5 8.7 7.2 Avg 1.0 2.1 3.7 4.9	553 1570 Pts 443 425 638 1506 Pts 115 349 442 549	12.3 1,506 PPG 13.0 13.3 18.2 14.9 1,455 PPG 3.8 10.6 14.7 20.3
31. C.A. (ear 99-00 00-01 01-02 (otals (ear 18-79 19-80 80-81	39 128 ARLOS GP 34 32 35 101 VINCI GP 30 33 30	1090 2447 S BOOZ MP 807 820 993 2620 E TAYLO MP 361 1104 1028	586 ZER (6 FG 164 160 230 554 OR (6 FG 49 138 169	FGA 267 265 346 878 -5 • GFGA 90 289 341	.485 CENTE Pct. .614 .604 .665 .631 GUARD Pct. .544 .478 .496	9 R • JL 3FG 0 0 0 0 • LEX 3FG	33 JNEAU 3FGA 0 0 1 1 1 INGTO 3FGA	.273 J, ALAS Pct000 .000 DN, KY.) Pct	119 389 KA) FT 115 105 178 398 FT 17 73 104	FTA 155 146 236 537 FTA 31 108 169	.702 Pct .742 .719 .754 .741 Pct .548 .675 .615	186 513 Reb 213 208 303 724 Reb 31 69	Avg 6.3 6.5 8.7 7.2 Avg 1.0 2.1 3.7 4.9	553 1570 Pts 443 425 638 1506 Pts 115 349 442	12.3 1,506 PP0 13.0 13.3 18.2 14.9 1,455 PP0 3.8 10.6 14.7 20.3
631. CA (ear 69-00 00-01 01-02 Totals (ear 78-79 79-80 80-81 81-82 Totals	39 128 ARLO: GP 34 32 35 101 VINCI GP 30 33 30 27 120	1090 2447 S BOOZ MP 807 820 993 2620 E TAYLO MP 361 1104 1028 1037 3530	586 ZER (6 FG 164 160 230 554 OR (6 FG 49 138 169 217 573	FGA 267 265 346 878 -5 • (FGA 90 289 341 419 1139	.485 CENTE Pct. .614 .604 .665 .631 GUARD Pct. .544 .478 .496 .518	9 R • JU 3FG 0 0 0 0 • LEX 3FG	33 JNEAU 3FGA 0 0 1 1 1 INGTO 3FGA	.273 J, ALAS Pct000 .000 DN, KY.) Pct	119 389 KA) FT 115 105 178 398 FT 17 73 104 115 309	FTA 155 146 236 537 FTA 31 108 169 171 479	.702 Pct .742 .719 .754 .741 Pct .548 .675 .615	186 513 Reb 213 208 303 724 Reb 31 69 110	Avg 6.3 6.5 8.7 7.2 Avg 1.0 2.1 3.7 4.9	553 1570 Pts 443 425 638 1506 Pts 115 349 442 549 1455	12.3 1,506 PP0 13.0 13.3 18.2 14.9 1,455 PP0 3.8 10.6 14.7 20.3
81. CA Year 199-00 100-01 101-02 Year 18-79	39 128 ARLO: GP 34 32 35 101 VINCI GP 30 33 30 27 120	1090 2447 S BOOZ MP 807 820 993 2620 E TAYLO MP 361 1104 1028 1037 3530 S CARR	586 ZER (6 FG 164 160 230 554 OR (6 FG 49 138 169 217 573 RAWEL	FGA 267 265 346 878 -5 • G FGA 90 289 341 419 1139 L (6-	.485 CENTE Pct614 .604 .665 .631 GUARD Pct544 .478 .496 .518 .503	9 R • JL 3FG 0 0 0 0 • LEX 3FG	33 JNEAU 3FGA 0 1 1 1 INGTO 3FGA D • S1	.273 J, ALASI Pct000 .000 ON, KY.) Pct	119 389 KA) FT 115 105 178 398 FT 17 73 104 115 309	FTA 155 146 236 537 FTA 31 108 169 171 479	.702 Pct .742 .719 .754 .741 Pct .548 .675 .615 .673 .645	Reb 213 208 303 724 Reb 31 69 110 133 343	Avg 6.3 6.5 8.7 7.2 Avg 1.0 2.1 3.7 4.9 2.9	553 1570 Pts 443 425 638 1506 Pts 115 349 442 549 1455	12.3 1,506 PPC 13.0 13.3 18.2 14.9 1,455 PPC 3.8 10.6 14.7 20.3 12.1
81. CA fear 199-00 100-01 11-02 100tals 1732. V fear 18-79 19-80 1	39 128 ARLO3 GP 34 32 35 101 VINCI GP 30 33 30 27 120 CHRIS	1090 2447 S BOOZ MP 807 820 993 2620 E TAYLO MP 361 1104 1028 1037 3530 S CARR	586 FG 164 160 230 554 OR (6 FG 49 138 169 217 573 RAWEL FG	FGA 267 265 346 878 FGA 90 289 341 419 1139 L (6-FGA	.485 CENTE Pct614 .604 .665 .631 GUARD Pct544 .478 .496 .518 .503 6 • F0 Pct.	9 R • JU 3FG 0 0 0 0 0 • LEX 3FG	33 JNEAU 3FGA 0 0 1 1 1 INGTO 3FGA D • S 3FGA	.273 J, ALAS Pct000 .000 DN, KY.) Pct	119 389 KA) FT 115 105 178 398 FT 17 73 104 115 309 5, MO.) FT	FTA 155 146 236 537 FTA 31 108 169 171 479	.702 Pct .742 .719 .754 .741 Pct .548 .675 .615 .673 .645	Reb 213 208 303 724 Reb 31 133 343 Reb	Avg 6.3 6.5 8.7 7.2 Avg 1.0 2.1 3.7 4.9 2.9	553 1570 Pts 443 425 638 1506 Pts 115 349 442 549 1455	12.3 1,506 PPC 13.0 13.3 18.2 14.9 14.9 10.6 14.1 20.3 12.
81. CA fear 199-00 100-01 11-02 fotals 1732. V fear 18-79 80-81 81-82 fotals 1732. V fear 18-79	39 128 ARLO: GP 34 32 35 101 VINCI GP 30 33 30 27 120	1090 2447 S BOOZ MP 807 820 993 2620 E TAYLO MP 361 1104 1028 1037 3530 S CARR MP 503	586 ZER (6 FG 164 160 230 554 OR (6 FG 49 138 169 217 573 RAWEL	FGA 267 265 346 878 -5 • G FGA 90 289 341 419 1139 L (6-	.485 CENTE Pct614 .604 .665 .631 COUARD Pct544 .478 .496 .518 .503 COUARD Pct576	9 R • JL 3FG 0 0 0 0 • LEX 3FG	33 JNEAU 3FGA 0 1 1 1 INGTO 3FGA D • S1	.273 J, ALASI Pct000 .000 ON, KY.) Pct	119 389 KA) FT 115 105 178 398 FT 17 73 104 115 309 FT 27	FTA 155 146 236 537 FTA 479	Pct .742 .719 .754 .741 .741 .615 .675 .615 .673 .645 .674	Reb 31 69 110 133 343 Reb 97	Avg 6.3 6.5 8.7 7.2 Avg 1.0 2.1 3.7 4.9 2.9	553 1570 Pts 443 425 638 1506 Pts 115 349 442 549 1455 Pts 171	12.3 1,506 PPC 13.0 13.3 18.2 14.9 11,455 PPC 3.8 10.6 12.1 12.1 12.5 12.5 12.5 14.5 15.6 16.6 17.6 17.6 17.6 17.6 17.6 17.6 17
81. CA fear 199-00 100-01 11-02 100tals 1732. V fear 18-79 19-80 1	39 128 ARLO3 GP 34 32 35 101 VINCI GP 30 33 30 27 120 CHRI! GP 31	1090 2447 S BOOZ MP 807 820 993 2620 E TAYLO MP 361 1104 1028 1037 3530 S CARR MP 503 710	586 EER (6 FG 164 160 230 554 OR (6 FG 49 138 169 217 573 RAWEL FG 72	FGA 267 265 346 878 FGA 90 289 341 419 1139 L (6-FGA 125	.485 CENTE Pct614 .604 .665 .631 GUARD Pct544 .478 .496 .518 .503 6 • F0 Pct.	9 R • JU 3FG 0 0 0 0 0 0 **Comparison of the comparison of the c	33 UNEAU 3FGA 0 0 1 1 1 UNGTO 3FGA 3FGA 2	.273 J, ALAS Pct000 .000 DN, KY.) Pct	119 389 KA) FT 115 105 178 398 FT 17 73 104 115 309 5, MO.) FT	FTA 155 146 236 537 FTA 31 108 169 171 479	Pct .742 .741 Pct .548 .675 .615 .673 .645 Pct .574 .641	Reb 213 208 303 724 Reb 31 133 343 Reb	Avg 6.3 6.5 8.7 7.2 Avg 1.0 2.1 3.7 4.9 2.9	553 1570 Pts 443 425 638 1506 Pts 115 349 442 549 1455	12.3 1,506 PPC 13.0 13.3 18.2 14.9 20.3 10.6 14.1 20.3 12. 1,455 PPC 3.8 10.6 14.7 20.3 12.
81. C.A. (ear 99-00) (100-01)	39 128 ARLO3 GP 34 32 35 101 VINCI GP 30 27 120 CHRI! GP 31 32 39	1090 2447 MP 807 820 993 2620 E TAYL(MP 361 1104 1028 1037 3530 S CARR MP 503 770	586 (64 160 164 160 160 160 160 160 160 160 160 160 160	FGA 267 265 346 878 -5 • (CFGA 419 1139 L (6-FGA 125 251 317	.485 CENTE Pct614 .604 .665 .631 Pct544 .478 .496 .518 .503	9 R • JU 3FG 0 0 0 0 0 • LEX 3FG 1 RWAR 3FG 0 14 19	33 37 37 37 0 0 1 1 1 1 1 1 1 1 1 1 1 1 1	.273 J, ALAS Pct000 .000 DN, KY.) Pct	119 389 KA) FT 115 105 178 398 FT 17 73 104 115 309 FT 127 73 104 115 309 FT 165 178 188 198 198 198 198 198 198 19	FTA 47 103 137	702 Pct .742 .719 .754 .741 Pct .548 .645 .673 .645 Pct .574 .641 .577	Reb 213 303 724 Reb 31 69 110 133 343 Reb 97 117 188	Avg 6.3 6.5 8.7 7.2 Avg 1.0 2.1 3.7 4.9 2.9	553 1570 Pts 443 425 638 1506 Pts 115 349 442 549 1455 Pts 171 322 386	12.3 1,506 PPC 13.0 13.3 18.2 14.9 1,455 PPC 3.8 10.6 14.7 12.0 12. 14.7 14.5 10.6 12. 12. 14.9 10.0 10.0 10.0 10.0 10.0 10.0 10.0 10
81. C.A. (ear 199-00) 100-01 101-02 101-02 101-03 1	39 128 ARLO3 GP 34 32 35 101 VINCI GP 30 33 30 27 120 CHRIS GP 31 32	1090 2447 S BOOZ MP 807 820 993 2620 E TAYLO MP 361 1104 1028 1037 3530 S CARR MP 503 710	FG 164 160 230 554 188 169 217 573 RAWEL FG 72 121	FGA 267 346 8785 • (CFGA 341 1139 L (6-FGA 125 251	.485 CENTE Pct614 .604 .665 .631 GUARD Pct544 .478 .496 .518 .503 6 • F0 Pct576	9 R • JU 3FG 0 0 0 0 0 **Comparison of the state of the	33 JNEAU 3FGA 0 0 1 1 1 IINGTC 3FGA D • ST 3FGA 2 38 55	.273 J, ALAS Pct000 .000 DN, KY.) Pct	119 389 KA) FT 115 105 178 398 FT 17 73 104 115 309 F, MO.)	FTA 31 108 169 171 479 FTA 47 103	Pct .742 .741 Pct .548 .675 .615 .673 .645 Pct .574 .641	Reb 31 69 110 133 343 Reb 97 117	Avg 6.3 6.5 8.7 7.2 Avg 1.0 2.1 3.7 4.9 2.9	553 1570 Pts 443 425 638 1506 Pts 115 349 442 549 1455 Pts 171	12.3 1,506 PPC 13.0 13.3 18.2 14.9 10.6 14.1 20.3 12. 11,455 PPC PPC 14.1 12. 12. 12. 12. 13. 14. 14. 15. 16. 16. 16. 16. 16. 16. 16. 16. 16. 16
81. C.A. (fear 199-00) (190-10	39 128 GP 34 32 35 101 VINCI GP 30 33 30 27 120 CHRI! GP 31 32 39 34	1090 2447 S S B002 MP 807 820 993 2620 E TAYLU MP 1028 1037 3530 S CARR MP 503 710 1116 1121	FG 164 1600 554 1600 1600 1600 1600 1600 1600 1600 160	FGA 267 265 346 878 -5 • G 289 341 419 1139 L (6-FGA 125 251 317 422	.485 Pct614 .604 .665 .631 Pct544 .478 .496 .518 .503	9 R • JU 3FG 0 0 0 0 **C **EEX 3FG	33 JNEAU 3FGA 0 0 1 1 1 INGTC 3FGA - - - - D • ST 3FGA 2 38 55 77	.273 J, ALAS Pct000 .000 DN, KY.) Pct	FT 17 73 104 115 309 FT 27 666 79 137	FTA 155 146 236 537 FTA 31 108 169 171 479 FTA 47 103 137 176	Pct .741 .741 .741 .741 .741 .741 .741 .741	Reb 97 117 188 206	Avg 6.3 6.5 8.7 7.2 Avg 1.0 2.1 3.7 4.9 2.9	9ts 443 425 638 1506 Pts 115 349 442 549 1455 Pts 171 322 328 326 576	12.3 1,506 PPG 13.0 13.3 18.2 14.9 10.6 14.7 20.3 12.1 1,455 PPG 3.8 10.6 14.7 12.1 14.7 15.5 10.0 10.0 10.0 10.0 10.0 10.0 10.0
81. CA fear 199-00 100-01 101-02 fotals 132. (fear 8-79 199-80 30-81 31-82 fear 66-97 177-98 188-99 199-00 fotals	39 128 ARLO3 GP 34 35 101 VINCI GP 30 33 30 27 120 CHRI! GP 31 32 39 34 136	1090 2447 S B002 MP 807 820 2620 E TAYLL 1028 1033 351 1104 1028 1037 353 710 1116 1212 3541	FG 164 160 230 554 169 217 573 121 144 205 542	FGA 267 265 346 878 -5 • (Constitution of the constitution of the	.485 CENTE Pct614 .604 .665 .631 GUARD Pct544 .478 .503 6 • FO Pct576 .482 .454 .486 .486	9 R • JU 3FG 0 0 0 0 0 0 • LEX 3FG	33 JNEAU 3FGA 0 0 1 1 1 IINGTO 3FGA - - - - - - - - - - - - -	.273 J, ALASI Pct000 .000 N, KY.) Pct	FT 17 73 104 115 309 FT 27 666 79 137	FTA 155 146 236 537 FTA 31 108 169 171 479 FTA 47 103 137 176	Pct .741 .741 .741 .741 .741 .741 .741 .741	Reb 97 117 188 206	Avg 6.3 6.5 8.7 7.2 Avg 1.0 2.1 3.7 4.9 2.9	9ts 443 425 638 1506 Pts 115 349 442 549 1455 Pts 171 322 328 328 576	12.3 1,506 PPC 13.0 13.3 18.2 14.9 14.9 10.6 14.1 120.3 12. 12. 11,455 PPC 5.5 10. 10. 10. 10. 10. 10. 10. 10. 10. 10.
81. CA fear 199-00 100-01 101-02 fotals 132. (fear 8-79 199-80 30-81 31-82 fear 66-97 177-98 188-99 199-00 fotals	39 128 ARLO3 GP 34 35 101 VINCI GP 30 33 30 27 120 CHRI! GP 31 32 39 34 136	1090 2447 S S B002 MP 807 820 993 2620 E TAYLU MP 1028 1037 3530 S CARR MP 503 710 1116 1121	FG 164 160 230 554 169 217 573 121 144 205 542	FGA 267 265 346 878 -5 • (Constitution of the constitution of the	.485 CENTE Pct614 .604 .665 .631 GUARD Pct544 .478 .503 6 • FO Pct576 .482 .454 .486 .486	9 R • JLU 3FG 0 0 0 0 0 0 • LEX 3FG	33 JNEAU 3FGA 0 0 1 1 1 IINGTO 3FGA - - - - - - - - - - - - -	.273 J, ALASI Pct000 .000 N, KY.) Pct	FT 17 73 104 115 309 FT 27 666 79 137	FTA 155 146 236 537 FTA 31 108 169 171 479 FTA 47 103 137 176	Pct .741 .741 .741 .741 .741 .741 .741 .741	Reb 31 10 110 110 110 110 110 110 110 110 1	Avg 6.3 6.5 8.7 7.2 Avg 1.0 2.1 3.7 4.9 2.9	9ts 443 425 638 1506 Pts 115 349 442 549 1455 Pts 171 322 328 328 576	12.3 1,506 PPC 13.0 13.3 18.2 14.9 1,455 PPC 20.3 12. 1,455 PPC 5.5 10. 9.9 16.5 10.6 11.4 11.4 11.4 11.4 11.4 11.4 11.4 11
81. CA fear 199-00 100-01 101-02 fotals 132. (fear 8-79 199-80 30-81 131-82 fotals 1732. (fear 199-80 199-00 199-00 199-00 199-00 199-00 199-00 199-00	39 128 ARLO3 GP 34 32 35 101 VINCC GP 30 33 30 27 120 CHRIS GP 31 32 39 34 136	1090 2447 S B002 MP 807 2620 993 2620 E TAYL(MP 361 11028 1037 3530 S CARF MP 503 710 1116 1212 3541	FG 164 160 230 554 169 138 169 217 573 RAWEL FG 72 121 144 2055 542 (6-7 •	FGA 267 265 346 878 -5 • CEN1	.485 CENTE Pct614 .604 .665 .631 SUARD Pct544 .478 .496 .518 .503 6 • FO Pct482 .454 .486 .486	9 R • JLU 3FG 0 0 0 0 0 0 • LEX 3FG	33 UNEAU 3FGA 0 0 1 1 1 UINGTO 3FGA 3FGA 2 38 55 77 172 ULA, N	.273 .273 .273 .273 .273 .273 .273 .273	119 389 KA) FT 115 105 178 398 FT 17 73 104 115 309 FT 17 73 104 115 309 FT 17 73 104 115 309 105 309 105 309 105 309 105 309 105 309 105 105 105 105 105 105 105 105	FTA 155 146 236 537 FTA 31 108 169 171 479 FTA 47 103 137 176 463	702 Pct 742 719 754 741 Pct 548 .675 .615 .673 .645 Pct .574 .641 .577 .778 .667	Reb 31 10 110 110 110 110 110 110 110 110 1	Avg 6.3 6.5 8.7 7.2 Avg 1.0 2.1 3.7 4.9 2.9 Avg 6.1 4.5	553 1570 Pts 443 425 638 1506 Pts 115 349 442 549 1455 Pts 171 322 386 576 1455	12.3 1,5066 PPG 13.0 13.3 18.2 14.9 10.6 3.8 10.6 14.7 20.3 12.1 1,455 PPG 5.5 5.0 10.8 10.8 10.8 10.8 10.8 10.8 10.8 10
81. C.A. (ear 199-00) 101-02 1	39 128 ARLO3 GP 34 32 35 101 VINCC GP 30 33 30 27 120 CHRIS GP 93 31 32 39 34 136 IKE L GP	1090 2447 8 B002 MP 807 820 9993 2620 E TAYLU MP 361 11028 1037 3530 S CARR MP 503 710 1116 1212 3541 LEWIS MP	FG 164 160 230 554 169 217 573 78AWEL FG 72 121 144 205 542 (6-7 • FG	FGA 267 265 346 878 -5 • (CEN1 FGA	.485 CENTE Pct614 .604 .665 .631 SUARD Pct544 .478 .496 .518 .503 6 • F0 Pct482 .484 .486 .486 .486	9 R • JU 3FG 0 0 0 0 0 0 • LEX 3FG	33 37GA 0 0 1 1 1 1 1 1 1 1 1 1 1 1 1	.273 J, ALASI Pct	119 389 KA) FT 115 105 107 104 115 309 FT 27 66 79 137 309 FT	FTA 31 108 169 171 103 137 176 463	Pct .742 .719 .754 .741 .741 .615 .667 .615 .648 .667 .7718 .6667 .667 .667 .667	Reb 213 303 724 Reb 31 133 343 Reb 97 117 188 606 608 Reb 329	Avg 6.3 6.5 8.7 7.2 Avg 1.0 2.1 3.7 4.9 2.9 Avg 6.1 4.5	553 1570 Pts 443 425 638 1506 Pts 115 349 442 549 1455 Pts 171 322 386 576 1455	12.3 1,506 PPC PPC 13.0 13.0 13.3 18.2 14.9 14.9 1.,455 PPC 3.8 10.0 14.7 20.3 12. 1,455 PPC 9.9 16.5 10.8 1,417 PPC 13.9
81. CA (ear 19-00) 0-01 101-02 10tals 132. 1 16ear 18-79 19-80 10-81 181-82 10tals 132. (ear 16-97 17-98 18-99 19-00 10tals	39 128 ARLOS GP 34 32 35 101 VINCI GP 30 33 30 27 120 CHRIS GP 32 39 34 136	1090 2447 8 B002 MP 807 820 9993 2620 E TAYLU MP 361 11028 1037 3530 S CARR MP 503 710 1116 1212 3541 LEWIS MP	FG 164 160 230 554 169 217 573 184 WEL FG 72 121 144 205 542 (6-7 • FG 161 161 161 161 161 161 161 161 161 16	FGA 267 251 317 422 1115 CENT FGA 271	.485 CCENTE Pct614 .604 .665 .631 SUARD Pct544 .478 .496 .518 .503 6 • F0 .576 .482 .484 .486 .486 .486	9 R • JU 3FG 0 0 0 0 0 0 • LEX 3FG	33 SINEAU 3FGA 0 1 1 1 SINGTC 3FGA 3FGA 55 77 172 UULA, N 3FGA	.273 J, ALASI Pct 0.000 .000 N, KY.) Pct	119 389 KA) FT 115 105 107 17 73 104 115 309 FT 27 66 79 137 309 FT 137 309	FTA 1155 146 236 537 108 169 171 479 FTA 47 103 137 176 463	Pct .742 .719 .754 .741 .741 .645 .675 .673 .645 .675 .673 .645 .675 .676 .677 .778 .667 .750	Reb 213 303 724 Reb 31 133 343 Reb 97 117 188 206 608 Reb 329 320	Avg 6.3 6.5 8.7 7.2 Avg 1.0 2.1 3.7 4.9 2.9 Avg 3.1 3.7 4.9 6.1 4.5	553 1570 Pts 443 425 638 1506 Pts 115 349 1455 Pts 171 322 386 1455 Pts 1455	12.3 1,5066 PPC 13.0 13.3 18.2 1,455 PPC 3.8 10.6 20.3 12. 11,455 PPC 10.6 1,417 PPC 10.8 1,417 PPC 13.9 15.5 15.5
81. CA fear 19-00 101-02 101-0	39 128 ARLO: GP 34 32 35 101 VINCI GP 30 27 120 CHRI: GP 31 32 39 34 136 136 14 16 16 17 18 18 18 18 18 18 18 18 18 18 18 18 18	1090 2447 S B BOOZ MP 807 993 2620 993 2620 E TAYL(MP 361 1028 1037 3530 S CARR MP 503 770 1116 1212 3541	586 EER (6 164 160 230 554 DR (6 49 138 169 217 573 RAWEL F6 72 121 144 205 542 (6-7 • F6 161 152	FGA 267 265 346 878 -5 • C 67 289 341 419 1139 L (6-FGA 125 251 1115 CENT FGA 271 285	.485 CENTE Pct614 .604 .605 .631 Pct544 .478 .518 .503 6 • F0 Pct556 .486 .486 .486 .486	9 R • JU 3FG 0 0 0 0 0 0 • LEX 3FG	33 JNEAU 3FGA 0 0 1 1 1 IINGTO 3FGA 1 1 1 INGTO 3FGA 2 38 55 77 172 ULA, N 3FGA	.273 .273 .273 .273 .274 .275 .276 .277 .277 .277 .277 .277 .277 .277	119 389 KA) FT 115 105 178 398 FT 17 73 104 115 309 FT 27 66 67 99 137 309	FTA 47 103 137 176 463 FTA 112 126	702 Pct .742 719 754 -615 -675 -645 -645 -641 -577 -778 -667 -667 -675 -675 -677 -778 -667	Reb 213 31 69 97 71 117 188 206 608 Reb 329 320 402	Avg 6.5 8.7 7.2 Avg 1.0 2.1 3.7 4.9 6.1 4.5 Avg 11.0	553 1570 Pts 443 425 638 1506 Pts 115 549 1455 Pts 171 322 386 576 1455 Pts 406 403	12.3 1,5066 PPC 13.0 13.3 18.2 14.9 14.7 20.3 12.1 1,455 10.0 10.9 10.9 10.9 10.8 11.4 17.4 17.4 17.4 17.4 17.4 17.4 17.4
81. CA (ear 199-00 101-02 101-	39 128 ARLO: GP 34 32 35 101 VINCI GP 30 33 30 27 120 CHRI: GP 31 32 39 34 136 INGI 136 136 136 137 137 138 138 138 138 138 138 138 138 138 138	1090 2447 8 B002 MP 807 820 9993 2620 E TAYLU MP 361 1104 11028 1037 3530 S CARR MP 503 710 1116 1212 3541 EWIS MP	586 EER (64 160 230 554 DR (66 49 217 573 RAWEL FG 72 121 144 205 542 (6-7 • FG 161 152 230	5-9 • FGA 267 346 878 -5 • C FGA 90 289 341 1139 L (6-FGA 317 422 1115 CENT FGA 271 285 418	.485 CENTE Pct614 .604 .603 .631 CHARD Pct544 .478 .496 .503 6 • FO Pct576 .482 .486 .486 EER • N Pct595 .5533	9 R • JU 3FG 0 0 0 0 0 0 • LEX 3FG RWAR 3FG 0 14 19 29 62 IISSOI 3FG	33 SFGA 0 0 1 1 SINGTC 3FGA 177 172 ULA, N 3FGA	.273 J, ALASI Pct	119 389 KA) FT 115 105 107 104 115 309 FT 27 66 67 91 137 309	FTA 47 103 137 176 463 FTA 126 197	702 Pct 742 719 754 -615 -615 -615 -645 Pct 548 -645 -645 -645 -645 -645 -645 -673 -6467 -778 -6667	Reb 213 31 69 97 71 117 188 206 608 Reb 329 320 402	Avg 6.3 6.5 8.7 7.2 Avg 1.0 2.1 3.7 4.9 2.9 Avg 3.1 3.7 4.9 6.1 4.5	Pts 443 1506 Pts 115 349 1455 Pts 406 403 608	12.3 1,506 PPC 13.0 13.3 18.2 14.9 1,455 PPC 3.8 10.6 12.1 1,455 PPC 10.9 9.9 16.5 10.1 1,417 PPC 13.9 13.9 15.5 21.7
81. CA fear /99-00 /00-01 /01-02 /01-02 /01-03 /01-	39 128 ARLO: GP 34 32 35 101 VINCI GP 30 33 30 27 120 CHRI: GP 31 32 39 34 136 UKE L GP 30 32 35 101	1090 2447 S BOOZ MP 807 820 993 2620 E TAYLU MP 361 1028 1037 3530 S CARR MP 1116 1212 33541 LEWIS MP -	586 ZER (6 164 160 230 554 DR (6 6 FG 49 138 169 217 573 RAWELL FG 72 121 144 205 542 (6-7 ● FG 161 152 230 543	FGA 90 289 1139 L (6-FGA 125 251 1115 CENT FGGA 271 285 418 974	.485 CENTE Pct614 .604 .665 .631 SUARD Pct544 .478 .496 .518 .503 6 • F0 .482 .484 .486 .486 .486 .5557	9 R • JU 3FG 0 0 0 0 0 • LEX 3FG	33 3FGA 0 0 0 1 1 1 1 1 1 1 1 1 1 1 1 1 1 1 1	.273 J, ALASI Pct	119 389 KA) FT 115 105 178 398 FT 17 73 104 115 309 5, MO.) FT 27 66 79 137 309 FT 44 99 148 331	FTA 155 146 236 537 FTA 31 108 169 171 479 FTA 47 103 137 176 463 FTA 112 126 126 127 435	702 Pct 742 719 754 -615 -615 -615 -645 Pct 548 -645 -645 -645 -645 -645 -645 -673 -6467 -778 -6667	Reb 213 31 69 97 71 117 188 206 608 Reb 329 320 402	Avg 6.3 6.5 8.7 7.2 Avg 1.0 2.1 3.7 4.9 2.9 Avg 3.1 3.7 4.9 6.1 4.5	Pts 443 1506 Pts 115 349 1455 Pts 406 403 608	12.3 1,506 13.0 13.3 18.2 14.9 14.9 14.9 15.6 10.6 14.7 12.0 15.5 10.6 15.5 10.6 14.7 16.6 16.6 16.6
81. CA fear /99-00 /00-01 /01-02 /01-02 /01-03 /01-	39 128 ARLO: GP 34 32 35 101 VINCI GP 30 33 30 27 120 CHRI: GP 31 32 39 34 136 UKE L GP 30 32 35 101	1090 2447 S BOOZ MP 807 820 993 2620 E TAYLU MP 361 1028 1037 3530 S CARR MP 1116 1212 33541 LEWIS MP -	586 ZER (6 164 160 230 554 DR (6 6 FG 49 138 169 217 573 RAWELL FG 72 121 144 205 542 (6-7 ● FG 161 152 230 543	FGA 90 289 1139 L (6-FGA 125 251 1115 CENT FGGA 271 285 418 974	.485 CENTE Pct614 .604 .665 .631 SUARD Pct544 .478 .496 .518 .503 6 • F0 .482 .484 .486 .486 .486 .5557	9 R • JU 3FG 0 0 0 0 • LEX 3FG	33 3FGA 0 0 0 1 1 1 1 1 1 1 1 1 1 1 1 1 1 1 1	.273 J, ALASI Pct000 .000 ON, KY.) Pct	119 389 KA) FT 115 105 178 398 FT 17 73 104 115 309 5, MO.) FT 27 66 79 137 309 FT 44 99 148 331	FTA 155 146 236 537 FTA 31 108 169 171 479 FTA 47 103 137 176 463 FTA 112 126 126 127 435	702 Pct 742 719 754 -615 -615 -615 -645 Pct 548 -645 -645 -645 -645 -645 -645 -673 -6467 -778 -6667	Reb 213 31 69 97 71 117 188 206 608 Reb 329 320 402	Avg 6.3 6.5 8.7 7.2 Avg 1.0 2.9 2.9 2.9 Avg 3.1 3.7 4.9 6.1 4.5 Avg 11.0 12.3 14.4 12.5	Pts 443 1506 Pts 115 349 1455 Pts 406 403 608	12.3 1,506 13.3 18.2 14.9 14.9 1,455 10.6 14.7 20.3 12. 1,455 10.6 10.1 1,417 16.5 11.417 16.9 11.417 16.9 11.417
81. CA fear p9-00 p9-00 p9-00 po-01 po-01 po-01 po-01 po-01 p-80 po-01 po-01 po-02 po-02 po-03 p	39 128 ARLO2 GP 34 32 35 101 VINCC GP 30 33 30 27 120 CCHRIS GP 31 32 39 39 31 136 GP 120 120 120 120 120 120 120 120 120 120	1090 2447 S BOO2 447 S BOO2 447 S BOO2 MP 807 820 993 2620 E TAYL(MP 361 1028 1037 3530 S CARF MP 503 3710 1116 1212 3541 EWIS MP	586 ZER (6 FG 164 160 554 DR (6 49 138 169 217 573 RAWEL FG 72 121 144 205 542 (6-7 • FG 161 152 230 543	5-9 • FGA 267 265 346 878 -5 • CFGA 90 341 419 1139 L (6-FGA 317 422 11115 FGA 418 974 (6-5 • CENT)	.485 CENTE Pct614 .604 .655 .631 CUARD Pct544 .478 .518 .503 6 • FO Pct556 .486 .486 .486 .5557	9 R • JU 3FG 0 0 0 0 • LEX 3FG	33 JNEAU 3FGA 0 0 1 1 1 INGTO 3FGA 1 3FGA 2 38 55 77 172 ULA, N 3FGA NIVEF	.273 J, ALASI Pct 000 .000 N, KY.) Pct	119 389 KA) FT 115 105 178 398 FT 17 73 104 115 309 5, MO.) FT 27 66 79 137 309 FT 84 99 148 331 ARK, I	FTA 31 108 169 171 479 FTA 47 103 137 176 463 FTA 412 126 197 435 LL.)	702 Pct 742 719 754 741 Pct 548 675 6615 6673 6645 Pct 577 778 6667 Pct 750 786 751 761	Reb 313 343 Reb 206 608 Reb 329 320 402 1051	Avg 6.3 6.5 8.7 7.2 Avg 1.0 2.9 2.9 2.9 Avg 3.1 3.7 4.9 6.1 4.5 Avg 11.0 12.3 14.4 12.5	553 1570 Pts 443 425 638 1506 Pts 115 549 1455 Pts 171 322 386 576 1455 Pts 406 403 608 1417	12.3 1,506 PPC 13.0 13.3 13.3 14.9 14.9 15.6 10.6 14.7 15.9 16.5 10.6 17.417 16.5 17.49 18.2 17.49 19.9 19.9 10.8 11.417
B1. C.A. (fear points) (fear p	39 128 ARLO3 GP 34 32 35 101 VINCI GP 30 31 32 32 39 34 136 GP 31 32 32 38 39 34 136 GP 88 84 84 84	1090 2447 8 BOO2 447 8 BOO2 447 8 BOO2 MP 807 820 9993 2620 E TAYL(1004 1004 1004 1004 1004 1004 1004 100	586 ZER (6 164 160 554 280 164 160 554 49 138 169 1217 573 217 573 211 144 205 542 (6-7 • FG 161 152 230 543 280N FG	5-9 • FGA 267 346 878 -5 • CEN1 FGA 271 289 418 974 (6-5 6 GA	.485 CENTE Pct614 .604 .605 .631 CBUARD Pct544 .478 .598 .503 6 • FO Pct576 .482 .496 .486 .486 EER • N Pct595 .557	9 R • JU 3FG 0 0 0 0 0 • LEX 3FG	33 JNEAU 3FGA 0 0 1 1 1 IINGTO 3FGA 3FGA 2 38 55 77 172 ULA, N 3FGA NIVEE 3FGA	.273 J, ALASI Pct	119 389 KA) FT 115 105 107 104 115 309 FT 27 66 67 99 137 309 FT 44 331 ARK, I FT FT 44 FT 45 47 47 47 47 47 47 47 47 47 47	FTA 31 108 171 479 171 479 172 126 197 435 LL.) FTA	Pct .742 .741 .754 .615 .673 .645 .667 .778 .667 .786 .751 .761 .786 .786 .786 .786 .786 .786 .786 .786	Reb 213 31 69 110 110 133 343 Reb 206 608 Reb 329 320 402 1051	Avg 6.3 6.5 8.7 7.2 Avg 1.0 2.1 3.7 4.9 6.1 4.5 Avg 11.0 12.3 14.4 12.5	Pts 442 549 1455 Pts 171 1455 Pts 406 608 1417 Pts	12.3 1,506 13.3 18.2 14.9 14.9 1,455 10.6 14.7 1,455 10.7 11.455 11.455 11
81. C.A. (ear (ear) (ear	39 128 ARLO2 GP 34 32 35 101 VINCI GP 30 33 30 27 120 CHRI! GP 31 32 39 34 136 IKE L GP 30 30 31 32 41 41 41 41 41 41 41 41 41 41 41 41 41	1090 2447 S B002 MP 807 820 993 2620 E TAYLU MP 361 1104 1028 1037 710 1116 1212 1212 1212 1212 1212 1212 12	586 ZER (6 164 160 230 554 49 138 169 217 573 RAWEL FG 161 144 205 542 (6-7 ◆ FG 161 152 230 543 RSON FG 20	FGA 267 265 346 878 878 90 289 341 419 1139 L (6-FGA 271 285 418 974 (6-5-5 4 6 6 6 6 6 6 6 6 6 6 6 6 6 6 6 6 6 6	.485 CENTE Pct614 .604 .665 .631 SUARD Pct544 .478 .496 .503 .503 6 • FO Pct576 .482 .454 .486 .486 .595 .533 .555 .555 • GUAR	9 R • JU SFG 0 0 0 0 0 0 0 0 0 0 0 0 0 0 0 0 0 0 0	33 JNEAU 3FGA 0 0 1 1 1 STGA D • SI 3FGA 2 38 55 77 172 ULA, I 172 NIVER 13FGA 13	.273 J, ALASI Pct 000 .000 N, KY.) Pct	119 389 KA) FT 115 105 178 398 FT 17 73 104 115 309 5, MO.) FT 27 66 79 137 309 FT 84 99 148 331 ARK, I	FTA 31 108 169 171 479 FTA 47 103 137 176 463 FTA 435 LL.)	Pct .742 .741 .741 .754 .645 .675 .615 .645 .674 .645 .677 .778 .667 .786 .751 .766 .751 .766 .751 .766 .600	Reb 213 303 724 Reb 610 810 810 810 810 810 810 810 810 810 8	Avg 6.3 6.5 8.7 7.2 Avg 1.0 2.1 3.7 4.9 2.9 Avg 3.1 4.5 Avg 11.0 12.3 14.4 12.5	553 1570 Pts 443 425 638 1506 Pts 115 349 1455 Pts 171 322 386 576 1455 Pts 406 403 608 1417	12.3.1,506 PPC 13.0.13.3.18.2.14.9.9 PPC 3.8.10.0.0 12.12.12.13.14.55 PPC 5.5.10.10.8 13.3.15.5.15.16.9 PPC 7.3.15.16.9 PPC 7.3.16.9 PPC PPC 7.3.16.9 PPC PPC PPC PPC PPC PPC PPC PPC PPC PP
81. C.A. (ear (ear (ear (ear (ear (ear (ear (ear	39 128 ARLO3 GP 34 32 35 101 VINCC GP 30 27 120 CHRI! GP 31 32 39 34 136 EP 4 8 8 4 HIL H GP 8 8 3 4	1090 2447 S BOO2 447 S BOO2 447 S BOO2 MP 807 820 993 2620 E TAYL(MP 361 1028 1037 3530 S CARF MP 503 3541 EWIS MP	TER (6 164 160 160 160 160 160 160 160 160 160 160	5-9 • FGA 267 265 346 878 -5 • (FGA 90 289 341 419 1139 L (6-FGA 422 11115 FGA 4271 285 418 974 (6-5 - FGA 36 168	.485 CENTE Pct614 .604 .605 .631 CUARD Pct544 .478 .518 .503 6 • F0 Pct482 .454 .486 .486 .556 .556 .5556 .5557	9 R • JU 3FG 0 0 0 0 0 • LEX 3FG	33 JNEAU 3FGA 0 0 1 1 1 INGTO 3FGA D • SI 3FGA 2 38 55 77 172 ULA, N 3FGA NIVER 3FGA 13 41	.273 J, ALASI Pct000 .000 N, KY.) Pct	119 389 KA) FT 115 105 178 398 FT 17 73 104 115 309 FT 27 309 137 309 FT 44 44	FTA 479 FTA 479 FTA 479 FTA 479 FTA 479 FTA 463 FTA 463 FTA 463 FTA 112 126 127 126 127 127 127 128 129 129 120 120 120 120 120 120	Pct 754 .645 .673 .645 .677 .778 .667 .750 .786 .751 .761 .761 .761	Reb 313 343 Reb 329 320 402 1051 Reb 6 59	Avg 6.3 6.5 8.7 7.2 1.0 2.1 3.7 4.9 2.9 Avg 6.1 4.5 Avg 11.0 12.3 14.4 12.5 Avg 0.8 1.7	553 1570 Pts 443 425 638 1506 Pts 115 549 1455 Pts 171 322 386 576 1455 Pts 406 403 608 1417	12.3 1,506 PPG 13.0 13.3

			20	21	-22	ום :	JKI	E M	IEN'	S	BA	SK	ΕT	'BA	L
36. SE	ETH (URRY	(6-2	• GU/	ARD •	CHARL	OTTE,	, N.C.)	1						
												89			
otals	106	3080	223	551	.420	223	531	.420	293	355	.825	245	2.3	1394	13
37. M <i>i</i>	ASON	PLUM	LEE (6-10	• FORV	WARD 4	• WAR	SAW.	IND.)						1.38
	GP	MP	FG	FGA	Pct.	3FG	3FGA	Pct	FT	FTA	Pct	Reb	Avg	Pts	PF
Part Part Fig Fi															
Section Color Co															
1-12	34	964	143	250	.572	0	0	.000	93	176	.528	312	9.2	379	1
		1248			.599							359			
otals	141	3641	525	914	.574	2	10	.200	332	569	.583	1085	7.7	1384	9
38. M	IKE C	UNLEA	VY (5-9 •	FORW	ARD •	LAKE	OSWE	GO. ORE	.)					1.37
'ear	GP	MP	FG	FGA	Pct.	3FG	3FGA	Pct	FT	FTA					PF
1.35															
00-01	39	1137	184	388	.474	57	153	.373	68	98	.694	222	5.7	493	12
11-02	35	1133	218	451	.483	88	233	.378	81	119	.681	251	7.2	605	17
otals	104	2995	499	1050	.475	179	483	.371	194	278	.698	601	5.8	1371	13
9 .10)F RF	IMON	T (5-1	1 • GI	IARD	• PHII	ADFII	PHIA	PA)						1 33
			•							FTA	Pct	Reb	Avg		
	1. SETH CURRY (6-2 * GUARD * CHARLOTTE, N.C.) ar 6														
4-55	28	_	160	436	.370		_	-	120	168	.710	137	4.9	440	15
5-56	26	-	140		.367		-	-	160		.761	123	4.7	440	17
otals	103	-	471	1259	.374	-	-	-	396	547	.723	420	4.1	1338	13
10. DI	EMAF	CUS N	ELSO	N (6-	4 • GI	JARD •	ELK	GROV	E. CALIF.)					1,33
ear	GP	MP	FG	FGA	Pct.	3FG	3FGA	Pct	FT	FTA				Pts	PI
7-08	34	1051	172	351	.490	40	103	.388	110	183	601	197	5.8	494	14
otals	124	3253	473	1015	.466	124	332	.373	266	454	.586	606	4.9	1336	10
1. TA	TF AI	RMSTR	ONG	(6-2	GUAF	RD • H	OUSTO	ON. TE	(XAX						1.30
									-	FTA	Pct	Reb	Avg		
3-74	22	-	55	114	.482	-	-	-	28	35	.800	18	0.8	138	6
4-75	20	-	73	154	.474	-	-	-	48	57	.842	46	2.3	194	9
5-76	27	-	265	507	.523	-	-	-	124	155	.800	77	2.9	654	24
6-77	14	520	136	245	.555	-	-	-	46	59	.780	41	2.9	318	22
otals	83	-	529	1020	.519	-	-	-	246	306	.804	182	2.2	1304	15
42. R(OBER	T BRIC	KEY	(6-5	FORV	WARD 4	FAYE	TTEV	ILLE, N.O	2.)					1.29
'ear	GP	MP	FG	FGA	Pct.	3FG	3FGA	Pct	FT	FTA	Pct	Reb	Avq	Pts	Pl
1,396															
Separate Color C								180	5.1	366	10				
	36	904				2	6		93						
	134	3038	484			2			329						
12 11		4 A DINI			WADD	FAR	DELL	ъ.							1 27
									FT	FΤΔ	Pct	Reh	Δνα	Pts	
		-				-		-							
		-					_	_							
			•				•	.,			D-4	D. 6	4		
Juis		1015	102	1000	110	102	303	.521		547	.075	407	J1	1200	
										ETA	Det	Dob	Aug	Dtc	
						JFU -	JI UA	-							
		-													
		-													
								1375							
			(6-1 FG						FT	CT*	Do4	Date	Auc	Dta	1,19 PI
ear 5-06	GP 36	MP 1163	72	FGA 193	Pct.	3FG 22	3FGA	Pct .314	FT 76	FTA 97	Pct 79.4	Reb 101	Avg 2.8	Pts 242	
5-06	36	1163	130		.373	68	70		76	81	.784	73		389	1:
6-07 7-08		1068		285	.456		151	.450	61		.753		2.2		1
17-08	34	943	118	279	.423	83	196	.423	67	81	.827	73	2.1	386	11
18-09	36	578	56	150	.373	37	110	.336	27	39	.692	46	1.3	176	4
	120	3752	274												
otals	139	3752	376	907	.415	210	527	.398	231	298	.775	293	2.1	1193	8


40 7		96	טע	IVI		ΕN	3	BA:	SKE		DA.	بلايا			
48. 10			•		GUARE				, VA.)						1,168
Year	GP	MP	FG	FGA	Pct.	3FG	3FGA	Pct	FT	FTA	Pct	Reb	Avg	Pts	PPG
33-84	34	1235	103	203	.507		-		48	57	.842	82	2.4	254	7.5
34-85	31 40	1047	96	214	.449				61	79 70	.772	69	2.2	253	8.2
85-86 86-87	33	1209 1175	101 156	225 348	.449	44	103	.427	53 50	62	.757 .806	80 77	2.0	255 406	12.3
otals	138	4666	456	990	.461	44	103	.427	212	268	.791	308	2.2	1168	8.5
otuis	150	4000	450	,,,	.101		100	121		200		300		1100	0.5
					-6 • F0							Date	A	Dia	1,154
ear	GP	MP	FG	FGA	Pct.	3FG	3FGA	Pct	FT	FTA	Pct	Reb	Avg	Pts	PPG
8-59	25		136	266	.512		-		127	212	.600	277	11.1	399	15.9
9-60	28		131	246	.533				113	208	.543	278	9.9	375	13.4
60-61 Fotals	28 81		146 413	253 765	.577 . 540	-	-		88 328	152 572	.578 .573	274 829	9.8	380 11 54	13.6 14.2
		/=\!\\	DD //												4447
50. Ll Year	JKE I GP	(ENNA) MP	RD (6 FG	-6 ● (FGA	OUARD Pct.	• FRA	NKLI 3FGA	N, OHIC)) FT	FTA	Pct	Reb	Avg	Pts	1,147 PPG
15-16	36	961	141	335	.421	55	172	.320	88	99	.889	129	3.6	425	11.8
16-17	37	1314	237	485	.489	88	201	.438	160	187	.856	188	5.1	722	19.5
Totals	73	2275	378	820	.461	143	373	.383	248	286	.867	389	4.3	1147	15.7
E1 CII	IDIC	DEDDIA	uc (c	10 -	CENTE	D - DI	THE	DA ME						1	1 //1
					CENTE						ъ.				141
Year	GP	MP _	FG	FGA	Pct.	3FG	3FGA	Pct	FT 127	FTA	Pct	Reb	Avg	Pts	PPG
71-72	26		124	265	.468		-	-	137	172	.779	165	6.3	385	14.7
72-73	26	-	158	296	.534	-	-	-	124	147	.844	167	6.4	440	16.9
73-74 Totals	26 78		117 399	252 813	.464 . 491			-	82 343	105 424	.781	141	5.4 6.1	316 1141	12.2
Totals	10	-	399	013	.491	_	_	_	343	424	.802	473	0.1	1141	14.6
52. B(OB FI	EISCH	ER (6	-8 • F	ORWAI	RD • 1	OUN(STOWN	N, OHIO))					1,139
Year	GP	MP	FG	FGA	Pct.	3FG	3FGA	Pct	FT	FTA	Pct	Reb	Avg	Pts	PPG
72-73	26	-	100	190	.526	_	_	_	85	108	.787	221	8.5	285	11.0
73-74	26	-	163	312	.522	-	-	-	81	107	.757	323	12.4	407	15.7
74-75	26	-	178	287	.620	-	-	-	91	118	.771	273	10.5	447	17.2
Totals	78	-	441	789	.559	-	-	-	257	333	.772	817	10.5	1139	14.6
53. AI	LAA A	ABDELI	NABY	(6-10	• CEN	TER •	BLOO	MFIELD). N.J.)						1,137
Year	GP	MP	FG	FGA	Pct.	3FG	3FGA	Pct	FT	FTA	Pct	Reb	Avg	Pts	PPG
86-87	29	191	47	81	.580	0	0	-	12	23	.522	50	1.7	106	3.7
87-88	34	320	61	123	.496	0	0	-	44	63	.698	67	2.0	166	4.9
88-89	33	531	123	194	.634	0	0	-	47	67	.701	125	3.8	293	8.9
89-90	38	947	217	350	.620	0	0	-	138	178	.775	252	6.6	572	15.1
Totals	134	2017	448	748	.599	0	0	-	241	331	.728	494	3.7	1137	8.5
51 W	11 1 15	HUDG	E (6-0	• CE	NTER •	CAN	л мто	NIO TE	VAC)						1,117
	ILLIL	11000													1,111
Year	GP	MP	FG	FGA	Pct.		3FGA	Pct	FT	FTA	Pct	Reb	Avg	Pts	PPG
	GP 23	MP -								FTA 40	Pct .775	Reb 79	Avg 3.4	Pts 125	PPG 5.3
72-73		MP -	FG	FGA	Pct.		3FGA		FT						
72-73 73-74	23	MP - -	FG 47	FGA 87	Pct. .529		3FGA		FT 31	40 60 61	.775	79	3.4	125	5.3
72-73 73-74 74-75 75-76	23 26 26 27	-	FG 47 101 126 189	FGA 87 212 243 364	Pct. .529 .476 .519 .519	3FG - -	3FGA - -	Pct - -	FT 31 38 44 78	40 60 61 102	.775 .633 .721 .765	79 131 185 210	3.4 5.0 7.1 7.8	125 240 296 456	5.3 9.2 11.4 16.9
72-73 73-74 74-75 75-76	23 26 26	-	FG 47 101 126	FGA 87 212 243	Pct. .529 .476 .519	3FG - - -	3FGA - - -	Pct - -	FT 31 38 44	40 60 61	.775 .633 .721	79 131 185	3.4 5.0 7.1	125 240 296	5.3 9.2 11.4
72-73 73-74 74-75 75-76 Totals	23 26 26 27 102	- - - - -	FG 47 101 126 189 463	FGA 87 212 243 364 906	Pct. .529 .476 .519 .519 .511	3FG - - - - - - - RWAR	3FGA - - - - - - D • W	Pct - - - - - - - - -	FT 31 38 44 78 191 GTON, D	40 60 61 102 263).C.)	.775 .633 .721 .765 .726	79 131 185 210 605	3.4 5.0 7.1 7.8 5.9	125 240 296 456 1117	5.3 9.2 11.4 16.9 11.0
72-73 73-74 74-75 75-76 Totals 55. Na	23 26 26 27 102 ATE J	- - - - - - MP	FG 47 101 126 189 463 (6-6 • FG	FGA 87 212 243 364 906 GUA FGA	Pct. .529 .476 .519 .519 .511 RD/FOI Pct.	3FG - - - - - - - - - - - - - - - - - - -	3FGA W 3FGA	Pct - - - - - - ASHINO	FT 31 38 44 78 191 GTON, D	40 60 61 102 263).C.)	.775 .633 .721 .765 .726	79 131 185 210 605 Reb	3.4 5.0 7.1 7.8 5.9	125 240 296 456 1117	5.3 9.2 11.4 16.9 11.0 1,116 PPG
72-73 73-74 74-75 75-76 Totals 55. N Year 96-97	23 26 26 27 102 ATE J GP 17	- - - - - - IAMES MP 144	FG 47 101 126 189 463 (6-6 • FG 15	FGA 87 212 243 364 906 GUA FGA 36	Pct. .529 .476 .519 .519 .511 RD/FOI Pct. .417	3FG - - - - - - - - - - - - - - - 5 -	3FGA W 3FGA 16	Pct SHINC Pct .313	FT 31 38 44 78 191 GTON, E	40 60 61 102 263).C.) FTA 20	.775 .633 .721 .765 .726 Pct .550	79 131 185 210 605 Reb 34	3.4 5.0 7.1 7.8 5.9 Avg 2.0	125 240 296 456 1117 Pts 46	5.3 9.2 11.4 16.9 11.0 1,116 PPG 2.7
72-73 73-74 74-75 75-76 Totals 55. N Year 96-97	23 26 26 27 102 ATE J GP 17 6	- - - - - - JAMES MP 144 41	FG 47 101 126 189 463 (6-6 FG 15 6	FGA 87 212 243 364 906 FGA 36 14	Pct529 .476 .519 .519 .511 RD/F0I Pct417 .429	3FG - - - - - - - - - - - - - - - - - - -	3FGA W 3FGA 16 4	Pct	FT 31 38 44 78 191 GTON, E FT 11 7	40 60 61 102 263).C.) FTA 20 9	.775 .633 .721 .765 .726 .726 Pct .550 .778	79 131 185 210 605 Reb 34 9	3.4 5.0 7.1 7.8 5.9 Avg 2.0 1.5	125 240 296 456 1117 Pts 46 21	9.2 11.4 16.9 11.0 1,116 PPG 2.7 3.5
72-73 73-74 74-75 75-76 Totals 55. N /Year 96-97 97-98	23 26 26 27 102 ATE J GP 17 6 39	- - - - - - - - - - - - - - - - - - -	FG 47 101 126 189 463 (6-6 • FG 15 6 69	FGA 87 212 243 364 906 FGA 36 14 152	Pct. .529 .476 .519 .519 .511 RD/FOI Pct. .417 .429 .454	3FG - - - - - - - - - - - - - - 5 5 2 15	3FGA	Pct	FT 31 38 44 78 191 GTON, C FT 11 7 43	40 60 61 102 263).C.) FTA 20 9 65	.775 .633 .721 .765 . 726 . 726 .550 .778 .662	79 131 185 210 605 Reb 34 9 102	3.4 5.0 7.1 7.8 5.9 Avg 2.0 1.5 2.6	125 240 296 456 1117 Pts 46 21 196	5.3 9.2 11.4 16.9 11.0 1,116 PPG 2.7 3.5 5.0
72-73 73-74 74-75 75-76 Totals 55. N. Year 96-97 97-98 98-99	23 26 26 27 102 ATE J GP 17 6 39 34	- - - - - - - - - - - - - - - - - - -	FG 47 101 126 189 463 (6-6 • FG 15 6 69 136	FGA 87 212 243 364 906 FGA 36 14 152 290	Pct. .529 .476 .519 .519 .511 RD/FOI Pct. .417 .429 .454 .469	3FG	3FGA 16 4 52 122	Pct	FT 31 38 44 78 191 GTON, C FT 11 7 43 55	40 60 61 102 263).C.) FTA 20 9 65 77	.775 .633 .721 .765 .726 Pct .550 .778 .662	79 131 185 210 605 Reb 34 9 102 153	3.4 5.0 7.1 7.8 5.9 Avg 2.0 1.5 2.6 4.5	125 240 296 456 1117 Pts 46 21 196 373	5.3 9.2 11.4 16.9 11.0 1,116 PPG 2.7 3.5 5.0 11.0
72-73 73-74 74-75 75-76 Totals 55. N Year 96-97 97-98 98-99 99-00 00-01	23 26 26 27 102 ATE J GP 17 6 39 34 39	- - - - - - - - - - - - - - - - - - -	FG 47 101 126 189 463 (6-6 • FG 15 6 69 136 161	FGA 87 212 243 364 906 FGA 36 14 152 290 326	Pct529 .476 .519 .519 .511 Pct417 .429 .454 .469 .494	3FG	3FGA D • W 3FGA 16 4 52 122 137	Pct	FT 31 38 44 78 191 FT 11 7 43 55 115	40 60 61 102 263 D.C.) FTA 20 9 65 77 144	.775 .633 .721 .765 .726 Pct .550 .778 .662 .714	79 131 185 210 605 Reb 34 9 102 153 202	3.4 5.0 7.1 7.8 5.9 Avg 2.0 1.5 2.6 4.5 5.2	125 240 296 456 1117 Pts 46 21 196 373 480	5.3 9.2 11.4 16.9 11.0 1,116 PPG 2.7 3.5 5.0 11.0
72-73 73-74 74-75 75-76 Totals 55. N A Year 96-97 97-98 98-99 99-00 00-01	23 26 26 27 102 ATE J GP 17 6 39 34	- - - - - - - - - - - - - - - - - - -	FG 47 101 126 189 463 (6-6 • FG 15 6 69 136	FGA 87 212 243 364 906 FGA 36 14 152 290	Pct. .529 .476 .519 .519 .511 RD/FOI Pct. .417 .429 .454 .469	3FG	3FGA 16 4 52 122	Pct	FT 31 38 44 78 191 GTON, C FT 11 7 43 55	40 60 61 102 263).C.) FTA 20 9 65 77	.775 .633 .721 .765 .726 Pct .550 .778 .662	79 131 185 210 605 Reb 34 9 102 153	3.4 5.0 7.1 7.8 5.9 Avg 2.0 1.5 2.6 4.5 5.2	125 240 296 456 1117 Pts 46 21 196 373	5.3 9.2 11.4 16.9 11.0 1,116 PPG 2.7 3.5 5.0 11.0
72-73 73-74 74-75 75-76 Totals 55. NA Year 96-97 97-98 98-99 99-00 00-01 Totals	23 26 26 27 102 ATE J GP 17 6 39 34 39 135	- - - - - - - - - - - - - - - - - - -	FG 47 101 126 189 463 (6-6 • FG 15 6 69 136 161 387	FGA 87 212 243 364 906 GUA FGA 36 14 152 290 326 818 3 • G	Pct529 .476 .519 .519 .511 RD/FOI Pct417 .429 .454 .469 .494 .473	3FG	3FGA D • W 3FGA 16 4 52 122 137 331 KLEY,	Pct	FT 31 38 444 78 191 FT 11 7 43 55 115 231	40 60 61 102 263 D.C.) FTA 20 9 65 77 144 315	.775 .633 .721 .765 .726 Pct .550 .778 .662 .714 .799	79 131 185 210 605 Reb 34 9 102 153 202 500	3.4 5.0 7.1 7.8 5.9 Avg 2.0 1.5 2.6 4.5 5.2 3.7	125 240 296 456 1117 Pts 46 21 196 373 480 1116	5.3 9.2 11.4 16.9 11.0 1,116 PPG 2.7 3.5 5.0 11.0 12.3 8.3
72-73 73-74 74-75 75-76 Totals 55. NA Year 96-97 97-98 98-99 99-00 00-01 Totals	23 26 26 27 102 ATE J 6 39 34 39 135	- - - - - - - - - - - - - - - - - - -	FG 47 101 126 189 463 (6-6 • FG 136 161 387 URT (6-FG	FGA 87 212 243 364 906 GUA FGA 36 14 152 290 326 818 3 • G FGA	Pct529 .476 .519 .519 .511 RD/F0I Pct417 .429 .454 .469 .494 .473	3FG	3FGA	Pct	FT 31 38 44 78 191 FT 11 7 43 55 115	40 60 61 102 263 D.C.) FTA 20 9 65 77 144	.775 .633 .721 .765 .726 Pct .550 .778 .662 .714	79 131 185 210 605 Reb 34 9 102 153 202	3.4 5.0 7.1 7.8 5.9 Avg 2.0 1.5 2.6 4.5 5.2 3.7	125 240 296 456 1117 Pts 46 21 196 373 480	5.3 9.2 11.4 16.9 11.0 1,116 PPG 2.7 3.5 5.0 11.0 12.3 8.3
72-73 73-74 74-75 75-76 Totals 55. NA Year 96-97 97-98 98-99 99-00 00-01 Totals	23 26 26 27 102 ATE J GP 17 6 39 34 39 135	- - - - - - - - - - - - - - - - - - -	FG 47 101 126 189 463 (6-6 • FG 15 6 69 136 161 387	FGA 87 212 243 364 906 GUA FGA 36 14 152 290 326 818 3 • G	Pct529 .476 .519 .519 .511 RD/FOI Pct417 .429 .454 .469 .494 .473	3FG	3FGA D • W 3FGA 16 4 52 122 137 331 KLEY,	Pct	FT 31 38 444 78 191 FT 11 7 43 55 115 231	40 60 61 102 263 D.C.) FTA 20 9 65 77 144 315	.775 .633 .721 .765 .726 Pct .550 .778 .662 .714 .799	79 131 185 210 605 Reb 34 9 102 153 202 500	3.4 5.0 7.1 7.8 5.9 Avg 2.0 1.5 2.6 4.5 5.2 3.7	125 240 296 456 1117 Pts 46 21 196 373 480 1116	5.3 9.2 11.4 16.9 11.0 1,116 PPG 2.7 3.5 5.0 11.0 12.3 8.3
72-73 73-74 74-75 75-76 Totals 55. NA Year 96-97 97-98 99-90 00-01 Totals T56. H Year 58-59 59-60	23 26 26 27 102 ATE J 6 9 17 6 39 34 39 135 HOWA 6P 24 28	- - - - - - - - - - - - - - - - - - -	FG 47 101 126 189 463 (6-6 FG 15 6 69 136 161 387 JRT (6-FG 134 146	FGA 87 212 243 364 906 GUA FGA 36 14 152 290 326 818 FGA 379 355	Pct529 .476 .519 .511 Pct417 .429 .454 .469 .494 .473 SUARD Pct354 .411	3FG	3FGA	Pct	FT 31 38 44 78 191 FT 108 84	40 60 61 102 263 D.C.) FTA 20 9 65 77 144 315	.775 .633 .721 .765 .726 Pct .550 .778 .662 .714 .799 .733 Pct .760	79 131 185 210 605 Reb 34 9 102 153 202 500 Reb 197 238	3.4 5.0 7.1 7.8 5.9 Avg 2.0 1.5 2.6 4.5 5.2 3.7 Avg 8.9 8.5	125 240 296 456 1117 Pts 46 21 196 373 480 1116 Pts 376	5.3 9.2 11.4 16.9 11.0 1,116 PPG 2.7 3.5 5.0 11.0 12.3 8.3 1,095 PPG 15.7 13.4
72-73 73-74 74-75 75-76 Totals 55. N./ Year 96-97 97-98 98-99 99-00 00-01 Totals T56. I Year 58-59 60-60-61	23 26 26 27 102 ATE J 6 9 17 6 39 34 39 135 HOWA 6P 24 28 28	- - - - - - - - - - - - - - - - - - -	FG 47 101 126 189 463 (6-6 • 15 6 69 136 161 387 IRT (6-FG FG F	FGA 87 212 243 364 906 GUA FGA 36 14 152 290 326 818 3 • G FGA 379 355 336	Pct529 .476 .519 .511 Pct417 .429 .454 .469 .494 .473 FUARD Pct354 .411 .417	3FG	3FGA	Pct	FT 31 38 44 78 191 STON, E FT 11 7 43 55 115 231 FT 108 84 63	40 60 61 102 263 0.C.) FTA 20 9 65 77 144 315 FTA 140 104 97	.775 .633 .721 .765 .726 Pct .550 .778 .662 .714 .799 .733 Pct .760 .800 .649	79 131 185 210 605 Reb 34 9 102 153 202 500 Reb 197 238 140	3.4 5.0 7.1 7.8 5.9 Avg 2.0 1.5 2.6 4.5 5.2 3.7 Avg 8.9 8.5 5.0	125 240 296 456 1117 Pts 46 21 196 373 480 1116 Pts 376 376 343	5.3 9.2 11.4 16.9 11.0 1,116 PPG 2.7 3.5 5.0 11.0 12.3 8.3 1,095 PPG 15.7 13.4 12.3
72-73 73-74 74-75 75-76 Totals 55. N./ Year 96-97 97-98 98-99 99-00 00-01 Totals T56. I Year 58-59 60-60-61	23 26 26 27 102 ATE J 6 9 17 6 39 34 39 135 HOWA 6P 24 28	- - - - - - - - - - - - - - - - - - -	FG 47 101 126 189 463 (6-6 FG 15 6 69 136 161 387 JRT (6-FG 134 146	FGA 87 212 243 364 906 GUA FGA 36 14 152 290 326 818 FGA 379 355	Pct529 .476 .519 .511 Pct417 .429 .454 .469 .494 .473 SUARD Pct354 .411	3FG	3FGA	Pct	FT 31 38 44 78 191 FT 108 84	40 60 61 102 263 D.C.) FTA 20 9 65 77 144 315	.775 .633 .721 .765 .726 Pct .550 .778 .662 .714 .799 .733 Pct .760	79 131 185 210 605 Reb 34 9 102 153 202 500 Reb 197 238	3.4 5.0 7.1 7.8 5.9 Avg 2.0 1.5 2.6 4.5 5.2 3.7 Avg 8.9 8.5	125 240 296 456 1117 Pts 46 21 196 373 480 1116 Pts 376	5.3 9.2 11.4 16.9 11.0 1,116 PPG 2.7 3.5 5.0 11.0 12.3 8.3 1,095 PPG 15.7 13.4
72-73 73-74 74-75 75-76 Totals 55. N. Year 96-97 97-98 98-99 00-01 Totals T56. I Year 58-59 60-61 Totals	23 26 26 27 102 ATE J GP 17 6 39 34 39 135 HOWA GP 24 28 80		FG 47 101 126 189 463 (6-6 • 15 6 69 136 161 387 187 (6-6 134 146 140 420 CKLAN	FGA 87 212 243 364 906 GUA 36 14 152 290 326 818 35 GG FGA 379 335 336 1070 D (6-	Pct. 529 .476 .519 .519 .511 RD/F0I RD/F0I RD/F0I 417 .429 .454 .440 .473 UARD Pct354 .411 .417 .393	3FG	3FGA	Pct	FT 31 38 44 78 191 191 19 191 19 19 19 19 19 19 19 19	40 60 61 102 263 D.C.) FTA 20 9 65 77 144 315 FTA 140 104 97 341	.775 .633 .721 .765 .726 Pct .550 .778 .662 .714 .799 .733 Pct .760 .800 .649 .748	79 131 185 210 605 Reb 34 9 102 500 Reb 197 238 140 575	3.4 5.0 7.1 7.8 5.9 Avg 2.0 1.5 2.6 4.5 5.2 3.7 Avg 8.9 8.5 5.0 7.2	125 240 296 456 1117 Pts 46 21 196 373 480 1116 Pts 376 376 343 1095	5.3 9.2 11.4 16.9 11.0 1,116 PPG 2.7 3.5 5.0 11.0 12.3 8.3 1,095 PPG 15.7 13.4 12.3 13.7
72-73 73-74 74-75 Totals 555. N.I Year 96-97 97-98 98-99 999-00 100-01 Totals 756. H Year 58-59 60-61 Totals	23 26 26 27 102 ATE J GP 17 6 39 135 HOWA GP 24 28 80 KEVIII GP		FG 477 1011 1266 189 463 (6-6 • 15 6 6 99 136 161 387 IRT (6-FG 134 146 140 420	FGA 87 212 243 364 906 • GUA FGA 36 14 152 290 326 818 - GA 379 355 336 1070 D (6-FGA	Pct. 529 476 519 519 519 511 RD/F0I Pct. 447 429 454 469 494 473 393 5 • GU/Pct. 417 393 5 • GU/Pct.	3FG	3FGA	Pct	FT 31 38 44 78 191 5TON, E FT 11 108 84 63 255 CC.)	40 60 61 102 263 0.C.) FTA 20 9 65 77 144 315 FTA 140 104 97 341	.775 .633 .721 .765 .726 Pct .550 .718 .662 .714 .799 .733 Pct .760 .800 .649 .748	79 131 185 210 605 Reb 34 9 102 153 202 500 Reb 197 238 140 575	3.4 5.0 7.1 7.8 5.9 Avg 2.0 1.5 2.6 4.5 5.2 3.7 Avg 8.5 5.0 7.2	125 240 296 456 1117 Pts 46 21 196 373 480 1116 Pts 376 376 343 1095	5.3 9.2 11.4 16.9 11.0 1,116 PPG 2.7 3.5 5.0 11.0 12.3 8.3 1,095 PPG 15.7 13.4 12.3 13.7
72-73 73-74 775-76 Totals 555. Na Year 96-97 99-99 00-01 Totals T56. I Year 88-59 60-61 Totals	23 26 26 27 102 ATE J 6 39 34 39 135 HOWA GP 24 28 80 (EVIII		FG 47 101 126 189 463 (6-6 • 15 6 69 136 161 387 (6-6 134 146 140 420 CKLAN FG 49	FGA 87 212 243 364 906 GUA 66 14 152 290 326 818 36 1070 D (6-FGA 84	Pct. 529 .476 .519 .519 .511 RD/F01 .417 .429 .454 .469 .494 .473 .354 .411 .417 .393 .55 • GU/F .583	3FG	3FGA	Pct	FT 31 38 44 78 191 5TON, E FT 11 7 43 55 115 231 FT 108 84 63 255 CC.)	40 60 61 102 263 0.C.) FTA 20 9 65 77 144 315 FTA 104 97 341	775 633 721 765 765 726 Pct 5.550 778 662 714 799 733 Pct 760 800 649 748	79 131 185 210 605 Reb 34 9 102 153 202 500 Reb 197 238 140 575	3.4 5.0 7.1 7.8 5.9 Avg 2.0 1.5 2.6 4.5 5.2 3.7 Avg 8.9 8.5 5.0 7.2	125 240 296 456 1117 Pts 46 21 196 373 480 1116 Pts 376 376 376 376 343 1095	5.3 9.2 11.4 16.9 11.0 1,116 PPG 2.7 3.5 5.0 11.0 12.3 8.3 1,095 PPG 15.7 13.4 12.3 13.7
72-73 73-74 774-75 75-76 Totals 555. N./ Year 98-99 99-00 00-01 Totals 7756. P. Year 58-59 60-61 Totals 7756. P. Year 88-85 88-86	23 26 26 27 102 ATE J 6 39 34 39 135 HOWA 28 28 80 KEVII GP 27 32		FG 47 101 126 189 463 (6-6 % 15 6 9 136 161 387 187 (6-6 % 15 14 146 140 420 420 420 420 420 420 420 420 420 4	FGA 87 212 243 364 906 GUA FGA 36 14 152 290 326 818 355 336 1070 D (6-FGA 84 78	Pct529 _519 _519 _519 _511 RD/F0I Pct417 _429 _454 _469 _494 _473 UARD Pct334 _411 _417 _393 _5 • GU/Pct583 _372	3FG	3FGA	Pct	FT 31 38 44 78 191 FT 108 84 63 255 C.)	40 60 61 102 263 203 20 77 144 315 FTA 140 97 341 FTA 17	.775 .633 .721 .765 .726 Pct .550 .778 .662 .714 .799 .733 Pct .760 .800 .649 .748	79 131 185 210 605 Reb 34 9 102 153 202 500 Reb 197 238 140 575	3.4 5.0 7.1 7.8 5.9 Avg 2.0 1.5 2.6 4.5 5.2 3.7 Avg 8.9 8.5 5.0 7.2	125 240 296 456 1117 Pts 46 21 196 373 480 1116 Pts 376 376 373 376 376 377 378 379 378 378 378 378 378 378 378 378 378 378	5.3 9.2 11.4 16.9 11.0 1,116 PPG 2.7 3.5 5.0 11.0 12.3 8.3 1,095 PPG 15.7 13.4 12.3 13.7 1,095 PPG 4.0
72-73 73-74 73-74 773-75 75-76 Totals 555. Na Year 96-97 971-98 999-00 000-01 Totals 756. P Year 88-59 60-61 Totals	23 26 26 27 102 ATE J 6 39 34 39 135 HOWA 6P 24 28 80 (EVII) 6 GP 27 32 31		FG 47 101 126 189 463 (6-6 • FG 15 16 6 69 136 161 134 146 140 420 FG 49 120 120 120 120 120 120 120 120 120 120	FGA 87 212 243 364 9066 GUA FGA 36 14 152 290 326 818 379 355 336 1070 D (6-FGA 84 78 261	Pct529 _519 _519 _519 _511 RD/F0I Pct417 _429 _454 _469 _494 _473 UARD Pct354 _411 _417 _393 5 • GU/ Pct583 _460	3FG	3FGA	Pct	FT 31 38 44 78 191 STON, C FT 11 17 7 43 555 115 231 FT 108 84 63 255 CC.) FT 10 9 79	40 60 61 102 263 0.C.) FTA 20 9 65 77 144 315 FTA 140 104 97 341	.775 .633 .721 .765 .726 .726 .726 .726 .726 .778 .662 .714 .799 .733 .733 .734 .748 .748 .748 .748 .748 .748 .748 .74	79 131 185 210 605 Reb 34 9 102 500 Reb 197 238 140 575 Reb 36 37 143	3.4 5.0 7.1 7.8 5.9 Avg 2.0 1.5 2.6 4.5 5.2 3.7 Avg 8.9 8.5 5.0 7.2 Avg 4.5 4.5 4.5 4.5 4.5 4.5 4.5 4.5	125 240 296 456 1117 Pts 46 21 196 373 383 1095 Pts 867 355	5.3 9.2 11.4 16.9 11.0 1,116 PPG 2.7 3.5 5.0 12.3 8.3 1,095 PPG 15.7 13.4 12.3 13.7 1,095 PPG 4.0 4.0 1.1 1,116 1,16 1,16 1,16 1,16 1,16 1,16 1,16
72-73 73-74 74-75 75-76 Totals 55. N. Year 96-97 97-98 98-99 99-00 00-01 Totals T56. I Year 88-59 60-61 Totals	23 26 26 27 102 ATE J 6 39 135 HOWA GP 24 28 80 KEVIII GP 27 32 31 35		FG 47 101 126 189 463 (6-6 • FG 15 6 69 136 161 387 140 420 253 120 213	FGA 87 212 243 364 906 GUA 36 14 152 290 326 818 3 • G FGA 379 355 336 1070 D (6-FGA 84 78 261 404	Pct	3FG	3FGA	Pct	FT 31 38 44 78 191 191 191 191 191 191 191 191 191 19	40 60 61 102 263 263 20.C.) 9 65 77 144 315 FTA 140 104 97 341 17 13 97 104	.775 .633 .721 .721 .725 .726 .550 .778 .662 .714 .799 .733 .748 .800 .649 .748 .808 .692 .814 .808	79 131 185 210 605 Reb 34 9 102 153 202 500 Reb 197 238 140 575 Reb 36 37 143 158	3.4 5.0 7.1 7.8 5.9 Avg 2.0 1.5 2.6 4.5 5.2 3.7 Avg 8.9 8.5 5.0 7.2 Avg 4.6 4.5 4.6 4.5	125 240 456 1117 Pts 46 21 196 373 480 1116 Pts 376 373 373 373 373 373 373 374 375 376 376 376 376 377 377 377 378 378 378 378 378 378 378	5.3 9.2 11.4 16.9 11.0 1,116 PPG 2.7 3.5 5.5 11.0 12.3 8.3 14.095 PPG 15.7 13.4 12.3 13.7 14.095 PPG 4.0 2.1 15.0 16.0
72-73 73-74 74-75 75-76 Totals 55. N. Year 96-97 97-98 98-99 99-00 00-01 Totals T56. I Year 88-59 60-61 Totals	23 26 26 27 102 ATE J 6 39 34 39 135 HOWA 6P 24 28 80 (EVII) 6 GP 27 32 31		FG 47 101 126 189 463 (6-6 • FG 15 16 6 69 136 161 134 146 140 420 FG 49 120 120 120 120 120 120 120 120 120 120	FGA 87 212 243 364 9066 GUA FGA 36 14 152 290 326 818 379 355 336 1070 D (6-FGA 84 78 261	Pct529 _519 _519 _519 _511 RD/F0I Pct417 _429 _454 _469 _494 _473 UARD Pct354 _411 _417 _393 5 • GU/ Pct583 _460	3FG	3FGA	Pct	FT 31 38 44 78 191 STON, C FT 11 17 7 43 555 115 231 FT 108 84 63 255 CC.) FT 10 9 79	40 60 61 102 263 0.C.) FTA 20 9 65 77 144 315 FTA 140 104 97 341	.775 .633 .721 .765 .726 .726 .726 .726 .726 .778 .662 .714 .799 .733 .733 .734 .748 .748 .748 .748 .748 .748 .748 .74	79 131 185 210 605 Reb 34 9 102 500 Reb 197 238 140 575 Reb 36 37 143	3.4 5.0 7.1 7.8 5.9 Avg 2.0 1.5 2.6 4.5 5.2 3.7 Avg 8.9 8.5 5.0 7.2 Avg 4.5 4.5 4.5 4.5 4.5 4.5 4.5 4.5	125 240 296 456 1117 Pts 46 21 196 373 383 1095 Pts 867 355	5.3 9.2 11.4 16.9 11.0 1,116 PPG 2.7 3.5 5.0 12.3 8.3 1,095 PPG 15.7 13.4 12.3 13.7 1,095 PPG 4.0 4.0 1.1 1,116 1,16 1,16 1,16 1,16 1,16 1,16 1,16
72-73 73-74 74-75 73-74 74-75 75-76 Totals 555. N./ Year 96-97 999-00 00-01 Totals 756. P Year 98-99 99-00 60-61 Totals 756. P Year 88-88 758-88 768-87 78-88 Totals	23 26 27 102 ATE J 6 39 34 39 135 HOWA 6P 24 28 80 KEVIII 6P 27 32 31 35 125 HRIS		FG 47 101 126 189 463 (6-6 • FG 15 16 6 6 9 136 161 134 146 140 420 120 213 411 NS (6-5 15 120 120 120 120 120 120 120 120 120 120	FGA 87 212 243 364 906 • GUA FGA 36 14 152 290 326 818 - 3 • G FGA 379 355 1070 D (6-FGA 84 404 827 - 3 • G FGA 827 - 3 • G FGA 84 - 3 • G FGA 84 - 4 • 6 - 6 • 6 - 7 • 6 - 7 • 6 - 7 • 6 - 7 • 6 - 7 • 6 - 7 • 6 - 7 • 6 - 7 • 6 - 7 • 7 • 6 - 7 • 7 • 7 • 7 • 7 • 7 • 7 • 7 • 7 • 7	Pct. 529 559 559 551 RD/F0I Pct. 417 429 454 469 494 473 S54 411 417 393 S5 • GU/Pct. 583 527 460 527 497	3FG	3FGA	Pct	FT 31 38 44 78 191 STON, C FT 11 17 7 43 555 115 231 FT 108 84 63 255 CC.) FT 10 9 79 84 182 L.)	40 60 61 102 263 0.C.) FTA 20 9 65 77 144 315 FTA 140 104 97 341 17 13 97 104 231	.775 .633 .721 .721 .721 .725 .726 .726 .726 .778 .662 .714 .799 .733 .733 .748 .758 .800 .649 .748 .758 .808 .788 .788	79 131 185 210 605 Reb 34 9 102 153 202 500 Reb 197 238 140 575 Reb 36 37 143 158 374	3.4 5.0 7.1 7.8 5.9 2.0 1.5 2.6 4.5 5.2 3.7 Avg 8.9 8.5 5.0 7.2 Avg 4.4 4.5 3.0	125 240 456 1117 Pts 46 21 196 373 480 1116 Pts 376 376 376 377 378 108 109 565 565 565 1095	5.3 9.2 11.4 16.9 11.0 1,116 PPG 2.7 3.5 5.0 11.0 12.3 8.3 1,095 PPG 4.0 4.0 4.0 11.5 16.1 8.8
72-73 73-74 74-75 73-74 74-75 75-76 Totals 555. N. Year 96-97 97-98 98-99 00 00-01 Totals 756. P Year 88-59 99-60 60-61 Totals 756. P Year 88-88 Totals T56. R T68-87 88-88 Totals	23 26 26 27 102 27 102 39 34 39 135 40 6P 24 28 80 (EVIII 32 31 35 125 HRIS GP		FG 477 101 126 189 463 (6-6 • 6 9 136 161 1387 18T (6-7 142 142 142 142 142 142 142 143 144 145 142 142 143 144 145 145 145 145 145 145 145 145 145	FGA 87 212 243 364 906 • GUA FGA 36 14 152 290 326 818 • 3 • G FGA 379 355 336 1070 • D (6-FGA 84 404 827 • BGA 87 • BGA 8	Pct354 .417 .393 .372 .440 .527 .497 .497 .401 .571 .572 .473 .473 .473 .473 .473 .473 .473 .473	3FG	3FGA	Pct	FT 31 38 44 78 191 191 25TON, E FT 11 17 7 43 55 115 231 255 CC.) FT 10 9 79 9 84 182 L.) FT	40 60 61 102 263 D.C.) FTA 20 9 9 144 315 FTA 140 104 97 341 17 13 97 104 231	.775 .633 .721 .721 .725 .726 .726 .726 .778 .662 .714 .799 .733 .733 .748 .760 .649 .748 .808 .788 .788	79 131 185 210 605 Reb 34 9 102 153 202 500 Reb 37 143 158 374 Reb	3.4 5.0 7.1 7.8 5.9 Avg 2.0 1.5 2.6 4.5 5.2 3.7 Avg 8.5 5.0 7.2 Avg 4.6 4.5 3.0	125 240 456 1117 Pts 46 21 196 373 480 1116 Pts 376 376 373 373 1095 Pts 108 67 1095 1095	5.3 9.2 11.4 16.9 11.0 1,116 PPG 2.7 5.5 5.5 11.0 12.3 8.3 1,095 PPG 15.7 13.4 12.3 13.7 1,095 PPG 4.0 2.1 1.5 1.5 1.0 1.5 1.0 1.0 1.0 1.0 1.0 1.0 1.0 1.0 1.0 1.0
72-73 73-74 73-74 74-75 775-76 Totals 555. N.I Year 96-97 999-00 00-01 Totals T56. I Year 885-99 99-00 totals T56. I Year 885-86 86-87 Totals	23 26 27 102 ATE 2 GP 17 6 39 34 39 135 HOWA GP 24 28 80 (EVIII GP 27 32 35 125 HRIS GP 29 29		FG 47 101 126 189 463 (6-6 • 69 15 6 69 136 161 134 146 140 420 213 411 NS (6-5 66 56 56 56 56 56 56 56 56 56 56 56 56	FGA 87 212 243 364 906 GUA FGA 36 14 152 290 326 818 3 • G FGA 379 261 1070 D (6-FGA 84 404 827 FGA 139	Pct. 529 559 559 559 551 RD/FOI Pct. 417 429 454 449 473 473 484 411 417 354 441 417 5583 372 450 450 450 450 450 450 450 450 450 450	3FG	3FGA	Pct	FT 31 38 44 478 191 STON, E FT 11 7 43 355 231 FT 108 84 63 255 C.) FT 10 9 79 84 182 L.) FT 20	40 60 61 102 263 0.C.) FTA 20 9 65 77 144 315 FTA 140 104 97 341 17 13 97 104 231	.775 .633 .633 .721 .765 .726 .726 .778 .662 .714 .799 .733 .800 .649 .748 .692 .814 .808 .788 .692 .814 .808 .788	79 131 185 210 605 Reb 34 9 102 153 202 500 Reb 197 238 140 575 Reb 36 37 143 374 Reb 33	3.4 5.0 7.1 7.8 5.9 Avg 2.0 1.5 2.6 4.5 5.2 3.7 Avg 8.9 8.5 5.0 7.2 Avg 4.6 4.5 3.0 Avg 4.6 4.5 3.0 4.6 4.5 4.6 4.6 4.6 4.6 4.6 4.6 4.6 4.6 4.6 4.6	125 240 296 456 1117 Pts 46 21 196 373 3480 1116 Pts 376 343 1095 Pts 108 67 355 565 1095	5.3 9.2 11.4 16.9 11.0 1,116 PPC 2.7 3.5 5.0 11.0 12.3 8.3 11,095 PPG 4.0 2.1 11.5 16.1 8.8
72-73 73-74 73-74 773-77 774-75 76 Totals 555. N./ Year 96-97 98-99 990-00 10-01 Totals T56. I Year 88-59 60-61 Totals T56. I Year 84-85 85-86 86-87 88-87 88-88 86-87 88-88 86-87 88-88 86-87 88-88 98-89 99-90	23 26 27 102 ATE 2 GP 17 6 39 34 135 14 GP 24 28 80 KEVII GP 27 32 31 35 125 HRIS GP 29 34 34 39 39 34 39 39 39 30 30 30 30 30 30 30 30 30 30		FG 477 101 126 189 463 (6-6 • 69 136 161 146 140 420 1213 411 145 (6-56 110 180 180 180 180 180 180 180 180 180	FGA 87 212 243 364 906 GUA FGA 36 14 152 290 326 818 355 336 1070 D (6-FGA 84 404 827 35 GUA 827 35	Pct. 529 559 559 559 559 551 RD/F0I Pct. 417 429 454 469 494 4473 354 411 417 393 352 460 527 497 497 VARD • Pct. 497 497 497 403 400 403 400 403 400 400 60 60 60 60 60	3FG	3FGA	Pct	FT 31 38 44 78 191 STON, E FT 11 7 43 55 115 231 FT 108 84 63 255 CC.) FT 10 9 79 84 182 L.) FT 20 45	40 60 61 102 263 20,C.) FTA 20 9 65 77 144 315 FTA 104 97 341 17 13 97 104 231	.775 .633 .633 .721 .765 .726 Pct .550 .778 .662 .714 .799 .733 Pct .760 .800 .649 .748 Pct .808 .692 .814 .808 .788 Pct .625 .714	79 131 185 210 605 Reb 34 9 102 153 202 500 Reb 36 37 143 158 374 Reb 36 33 68	3.4 5.0 7.1 7.8 5.9 Avg 2.0 1.5 2.6 4.5 5.2 3.7 Avg 8.5 5.0 7.2 Avg 4.4 4.5 5.0 7.2 4.6 4.5 5.0 7.2 4.6 4.5 5.0 7.2 4.6 4.7 4.7 4.7 4.7 4.7 4.7 4.7 4.7	125 240 296 456 1117 Pts 46 21 196 373 480 1116 Pts 376 376 375 565 565 1095 Pts 169 341	5.3 9.2 11.4 16.9 11.0 1.116 PPG 2.7 3.5 5.0 11.0 12.3 8.3 1,095 PPG 4.0 2.1 11.5 16.1 8.8 1,091 PPG 4.0 2.1 11.5 16.1 8.8
72-73 73-74 74-75 75-76 Totals 555. N. Year 96-97 98-99 90 00-01 Totals T56. P Year 88-59 60 60 61 Totals T56. P Year 84-85 86-87 87 88 88 88 88 88 88 88 88 88 88 88 8	23 26 27 102 ATE J 6 39 135 135 HOWA 6P 24 28 28 80 (EVIII 6P 27 32 31 35 125 HRIS 6P 27 4 4 4 4 4 4 4 4 4 4 4 4 4		FG 47 101 126 189 463 (6-6 • 15 6 69 136 161 387 18T (6-7 140 142 142 142 142 143 145 145 145 145 145 145 145 145 145 145	FGA 87 212 243 364 906 GUA FGA 36 14 152 290 326 818 3-5 336 1070 D (6-FGA 84 404 827 83 - GI FGA 139 275 121	Pct. 400 L98	3FG	3FGA	Pct	FT 31 38 44 78 191 5TON, E FT 11 7 43 55 115 231 FT 108 84 63 255 CC.) FT 10 9 84 182 L.) FT 20 45 20 45 20	40 60 61 102 263 20.C.) FTA 20 9 65 77 144 315 FTA 100 97 341 13 97 104 231 FTA 23 263 263 263 266	.775 .633 .721 .721 .725 .726 .726 .726 .726 .778 .6662 .714 .799 .733 .760 .800 .649 .748 .808 .788 .808 .788	79 131 185 210 605 Reb 34 9 102 153 202 500 Reb 36 37 143 158 374 Reb 33 68 31	3.4 5.0 7.1 7.8 5.9 Avg 2.0 1.5 2.6 4.5 5.2 3.7 Avg 8.9 8.5 5.0 7.2 4.6 4.5 3.0 Avg 8.9 8.9 8.5 5.0 1.3 1.2 4.6 4.5 5.0 4.6 4.5 5.0 4.6 4.6 4.6 4.6 4.6 4.6 4.6 4.6	125 240 456 1117 Pts 46 21 196 373 480 1116 Pts 376 376 373 373 1095 Pts 108 1095 1095	5.3 9.2 11.4 16.9 11.0 1,116 PPG 2.7 3.5 5.0 11.0 12.3 8.3 1,095 PPG 4.0 2.1 13.7 10
72-73 73-74 73-74 73-74 75-76 Totals 55. N.I Year 96-97 99-90 10 Totals T56. I Year 88-59 59-60 60-61 Totals T56. I Year 88-86 86-87 T56. I Year 92-93 93-94 Year 92-93	23 26 27 102 ATE 2 GP 17 6 39 34 135 14 GP 24 28 80 KEVII GP 27 32 31 35 125 HRIS GP 29 34 34 39 39 34 39 39 39 30 30 30 30 30 30 30 30 30 30		FG 477 101 126 189 463 (6-6 • 69 136 161 146 140 420 1213 411 145 (6-56 110 180 180 180 180 180 180 180 180 180	FGA 87 212 243 364 906 GUA FGA 36 14 152 290 326 818 355 336 1070 D (6-FGA 84 404 827 35 GUA 827 35	Pct. 529 559 559 559 559 551 RD/F0I Pct. 417 429 454 469 494 4473 354 411 417 393 352 460 527 497 497 VARD • Pct. 497 497 497 403 400 403 400 403 400 400 60 60 60 60 60	3FG	3FGA	Pct	FT 31 38 44 78 191 STON, E FT 11 7 43 55 115 231 FT 108 84 63 255 CC.) FT 10 9 79 84 182 L.) FT 20 45	40 60 61 102 263 20,C.) FTA 20 9 65 77 144 315 FTA 104 97 341 17 13 97 104 231	.775 .633 .633 .721 .765 .726 Pct .550 .778 .662 .714 .799 .733 Pct .760 .800 .649 .748 Pct .808 .692 .814 .808 .788 Pct .625 .714	79 131 185 210 605 Reb 34 9 102 153 202 500 Reb 36 37 143 158 374 Reb 36 33 68	3.4 5.0 7.1 7.8 5.9 Avg 2.0 1.5 2.6 4.5 5.2 3.7 Avg 8.5 5.0 7.2 Avg 4.4 4.5 5.0 7.2 4.6 4.5 5.0 7.2 4.6 4.5 5.0 7.2 4.6 4.7 4.7 4.7 4.7 4.7 4.7 4.7 4.7	125 240 296 456 1117 Pts 46 21 196 373 480 1116 Pts 376 376 375 565 565 1095 Pts 169 341	5.3 9.2 11.4 16.9 11.0 1.116 PPG 2.7 3.5 5.0 11.0 12.3 8.3 1,095 PPG 4.0 2.1 11.5 16.1 8.8 1,091 PPG 4.0 2.1 11.5 16.1 8.8
72-73 73-74 73-74 75-76 Totals 555. N./ Year 96-97 999-00 00-01 Totals T56. I Year 88-99 999-00 60-61 Totals T56. I Year 88-85 86-87 87-88 Totals Totals Totals Totals	23 26 27 102 ATE J GP 17 6 39 34 39 135 HOWA GP 24 28 80 (EVIII GP 27 32 31 35 125 HRIS GP 29 120		FG 47 101 126 189 463 463 165 15 6 6 69 136 161 387 18T (6-FG 134 146 420 29 120 213 411 18S (6-FG 15 56 15 55 55 357	FGA 87 212 243 364 906 GGA 87 87 87 88 88 88 87 88 86 1070 GGA 84 827 88 87 88 87 88 87 88 87 88 87 88 87 88 88	Pct	3FG	3FGA	Pct	FT 31 38 44 78 191 15TON, [C FT 11 1 7 43 55 515 15 231 15 231 15 15 231 15 15 25 25 25 25 25 25 25 25 25 25 25 25 25	40 60 61 102 263 20 9 65 77 144 315 FTA 140 104 97 341 FTA 1231 FTA 231 63 26 115 236	.775 .633 .721 .765 .726 .726 .778 .662 .714 .799 .733 .733 .760 .800 .649 .748 .692 .814 .808 .788 .692 .814 .789 .788 .692 .814 .789 .788	79 131 185 210 605 Reb 34 9 102 153 202 500 Reb 197 238 140 575 Reb 36 37 37 43 37 43 37 44 368 37 48 31 111	3.4 5.0 7.1 7.8 5.9 Avg 2.0 1.5 2.6 4.5 5.2 3.7 Avg 8.9 8.5 5.0 7.2 Avg 1.3 4.6 4.5 3.0 Avg 1.1 2.0 1.5 1.0 1.0 1.0 1.0 1.0 1.0 1.0 1.0	125 240 296 456 1117 Pts 46 21 196 373 480 1116 Pts 376 376 376 376 376 376 376 376 376 376	5.3 9.2 11.4 16.9 11.0 1.116 PPG 2.7 3.5 5.0 11.0 12.3 8.3 1,095 PPG 4.0 2.1 11.5 16.1 8.8 1,091 PPG 4.0 2.1 1.5 1.5 1.5 1.5 1.5 1.5 1.5 1
72-73 73-74 73-74 74-75 75-76 Totals 555. N./ Year 96-97 999-00 00-01 Totals T56. I Year 84-85 88-59 60-61 Totals T56. I Year 84-85 86-87 87-88 Totals 58. CI Year 92-93 93-94 94-95 95-96 Totals	23 26 26 27 102 ATE J 6 9 135 135 HOWA GP 24 28 28 80 (EVIII GP 27 32 31 35 125 HRIS GP 29 120		FG 477 101 126 189 463 (6-6 • 15 6 6 9 136 161 387 18T (6-7 18 14 146 142 18 18 18 18 18 18 18 18 18 18 18 18 18	FGA 87 212 243 364 906 GUA FGA 36 14 152 290 326 818 3 • G FGA 379 355 1070 D (6-FGA 84 404 827 33 • G FGA 139 275 121 332 867 (6-9	Pct. 400	3FG	3FGA	Pct	FT 31 38 44 78 191 5TON, C FT 11 7 43 55 115 231 55 231 5 FT 108 84 63 255 CC.) FT 10 9 84 182 L.) FT 20 83 168 PHIA, P	40 60 61 102 263 20 9 9 144 315 FTA 104 97 341 17 104 231 FTA 32 63 26 115 236	.775 .633 .721 .721 .725 .726 .726 .726 .726 .726 .733 .733 .733 .748 .750 .748 .750 .778 .662 .714 .760 .800 .649 .748 .808 .788 .788 .788 .788	79 131 185 210 605 Reb 34 9 102 153 202 500 Reb 197 238 140 575 Reb 36 37 143 158 374 Reb 33 1111 243	3.4 5.0 7.1 7.8 5.9 Avg 2.0 1.5 2.6 4.5 5.2 3.7 Avg 8.9 8.5 5.0 7.2 Avg 8.1 1.2 4.6 4.5 3.0 Avg 1.3 1.2 1.3 1.2 1.3 1.3 1.3 1.3 1.3 1.3 1.3 1.3	125 240 456 1117 Pts 46 21 196 373 480 1116 Pts 376 376 376 375 565 565 1095 Pts 169 472 1091	5.3 9.2 11.4 16.9 11.0 1,116 PPG 2.7 3.5 5.0 11.0 12.3 8.3 1,095 PPG 15.7 13.4 12.3 13.7 10.5 10.6 11.0 10.6
72-73 73-74 73-74 73-74 75-76 Totals 55. N.I Year 96-97 999-00 00-01 Totals T56. I Year 88-59 60-61 Totals T56. I Year 88-86 88-87 88-86 86-87 Totals T56. I Year 92-93 93-94 Totals	23 26 26 27 102 ATE J GP 17 6 39 34 39 135 HOWA 6P 24 28 80 80 (EVIII GP 32 31 35 125 HRIS GP 27 32 31 125 125 125 125 125 125 125 125 125 12		FG 47 101 126 189 463 (6-6 • 69 15 6 69 136 161 134 146 140 140 140 140 140 140 140 140 140 140	FGA 87 212 243 364 906 GUA FGA 36 14 152 290 275 336 1070 D (6-FGA 84 404 827 8139 275 121 332 867 GG-9 FGA	Pct. 529 476 519 519 519 511 RD/FOI Pct. 417 429 454 440 473 WARD Pct. 354 441 417 417 459 583 372 460 527 497 JARD • Fot. 403 400 400 298 467 412 • FORV Pct. Pct.	3FG	3FGA	Pct	FT 31 38 44 478 191 5TON, E FT 11 7 43 55 231 FT 108 84 63 255 C.) FT 10 9 79 84 182 L.) FT 20 45 20 83 168 PHIA, P FT	40 60 61 102 263 20 9 144 315 FTA 140 97 341 FTA 17 13 97 104 231 FTA 32 63 26 115 236	.775 .633 .721 .765 .726 .726 .778 .662 .714 .799 .733 .800 .649 .748 .692 .814 .808 .788 .692 .714 .799 .737 .788 .788 .788 .788 .788 .788 .788	79 131 185 210 605 Reb 34 9 102 153 202 500 Reb 197 238 140 575 Reb 36 37 143 37 48 88 81 31 111 243	3.4 5.0 7.1 7.8 5.9 Avg 2.0 4.5 5.2 3.7 Avg 8.9 8.5 5.0 7.2 Avg 1.3 1.2 4.5 2.0 4.5 5.2 3.7 Avg 8.5 5.0 Avg 8.5 5.0 Avg 8.5 8.5 8.5 8.5 8.5 8.5 8.5 8.5	125 240 296 456 1117 Pts 46 21 196 373 3480 1116 Pts 376 376 3483 1095 Pts 108 67 355 565 1095 Pts 169 472 1091 Pts	5.3 9.2 11.4 16.9 11.0 1,116 PPG 2.7 3.5 5.0 11.0 12.3 8.3 13.7 13.4 12.3 13.7 14.0 15.7 16.1 8.8 10.0 16.3 16.1 16.1 8.8 17.0 16.1 16.1 16.1 16.1 16.1 16.1 16.1 16
72-73 73-74 73-74 73-74 74-75 75-76 Totals 555. N./ Year 96-97 999-90 000-01 Totals T56. I Year 88-59 60-61 Totals T56. I Year 88-78 88-89 88-85 88-89 88-85 88-86 86-87 87 87 88 Totals 58. CI Year 99-99 99-90 10 10 10 10 10 10 10 10 10 10 10 10 10	23 26 27 102 ATE J GP 17 6 39 34 39 135 HOWA GP 28 80 (EVIII GP 27 32 31 35 125 HRIS GP 27 32 31 35 125 125 125 125 125 125 125 12		FG 47 101 126 189 463 (6-6 • 69 136 669 136 161 134 146 140 420 213 411 180 (6-5 669 155 357 RSON FG 51	FGA 87 212 243 364 906 GUA FGA 36 14 152 290 326 818 326 407 070 D (6-FGA 84 78 261 404 827 275 121 332 867 (6-9 94 94	Pct. 529 519 519 519 511 RD/F0I Pct. 417 429 454 449 473 473 494 411 417 393 372 460 527 497 494 400 298 403 400 298 407 412 • FORL 543	3FG	3FGA	Pct	FT 31 38 44 78 191 STON, C FT 11 7 43 55 115 231 FT 108 84 63 255 CC.) FT 10 9 79 84 182 L.) FT 20 45 20 168 PHIA, P FT 25	40 60 60 102 263 0.C.) FTA 20 9 65 77 144 315 FTA 140 104 97 341 FTA 17 13 97 104 231 FTA 263 263 263 263 263 263 263 263 263	775 6.633 721 765 7726 Pct 550 662 714 799 733 Pct 760 800 6.49 748 Pct 5.88 6.692 814 8.08 Pct 6.25 714 7.69 7.78 8.692 8.14 8.78 Pct 6.625 7.78 8.692 8	79 131 185 210 605 Reb 34 9 102 153 202 500 Reb 197 238 140 575 Reb 36 37 143 158 374 Reb 33 68 31 111 243	3.4 5.0 7.1 7.8 5.9 Avg 2.0 1.5 2.6 4.5 5.2 3.7 Avg 8.9 8.5 5.0 7.2 Avg 4.6 4.5 3.0 Avg 4.6 4.5 5.0 7.1 4.6 4.6 4.6 4.6 4.6 4.6 4.6 4.6	125 240 296 456 1117 Pts 46 21 196 373 480 1116 Pts 376 376 343 1095 Pts 169 341 109 1091 Pts 169 127 1091	5.3 9.2 11.4 16.9 11.0 1.116 PPG 2.7 3.5 5.0 11.0 12.3 8.3 1,095 PPG 15.7 13.4 12.3 13.7 1,095 PPG 2.1 1.5 16.1 18.8 1.0 1.0 1.0 1.0 1.0 1.0 1.0 1.0
72-73 73-74 73-74 75-76 Totals 555. N. Year 96-97 999-00 00-01 Totals 75-6. P Year 88-89 88-99 999-00 60-61 Totals 75-6. P Year 88-85 86-87 87-88 Totals 75-88 Totals 75-89 75-96 Totals	23 26 27 102 ATE J GP 17 6 39 135 135 HOWA GP 24 28 80 (EVIII GP 27 32 31 35 125 HRIS GP 29 29 120 120 120 120 120 120 120 120		FG 47 101 126 189 463 (6-6 • 56 15 15 6 6 69 136 161 1387 187 (6-76 134 146 140 1420 121 131 141 145 155 155 155 155 155 155 155 15	FGA 87 212 243 364 906 FGA 36 14 152 290 326 818 36 GFGA 379 355 1070 D (6-FGA 84 827 39 64 827 121 332 867 (6-9 FGA 94 146	Pct. 5543 A67 A12 Pct. 403 A67 A12 Pct. 403 A67 A12 Pct. 403 A67 A12 A67 A67 A67 A12 A17	3FG	3FGA	Pct	FT 31 38 44 78 191 5TON, C FT 11 7 43 55 55 231 5TO 9 9 84 182 L.) FT 20 83 168 PHIA, P FT 25 40	40 60 61 102 263 20 9 9 144 315 FTA 104 97 341 FTA 17 104 231 FTA 263 26 115 236	775 .633 .633 .721 .765 .726 Pct .550 .778 .662 .714 .799 .733 Pct .760 .800 .649 .748 Pct .588 .692 .814 .808 .788 Pct .625 .714 .769 .722 .712 Pct .640 .494	79 131 185 210 605 Reb 34 9 102 153 202 500 Reb 36 37 143 158 374 Reb 31 111 243 Reb 92 2440	3.4 5.0 7.1 7.8 5.9 Avg 2.0 1.5 2.6 4.5 5.2 3.7 Avg 8.9 8.5 5.0 7.2 4.6 4.5 3.0 Avg 1.1 2.0 1.1 3.8 2.0 4.6 4.5 5.0 7.2 4.6 4.5 5.0 7.2 4.6 4.6 4.6 4.6 4.6 4.6 4.6 4.6	125 240 456 456 456 456 456 456 456 456 456 456	5.3 9.2 11.4 16.9 11.0 1,116 PPG 2.7 3.5 5.0 11.0 12.3 8.3 1,095 PPG 4.0 2.1 11.5 16.1 8.8 1,091 PPG 3.9 16.3 1,091 PPG 1,00
72-73 73-74 73-74 73-74 75-76 Totals 55. N.I Year 96-97 999-00 00-01 Totals T56. I Year \$68-59 59-60 60-61 Totals T56. I Year \$88-86 86-87 88-88 Totals 58. CI Year 92-93 93-94 75-96 Totals 59. AI Year 12-13 13-13 13-13	23 26 27 102 ATE J GP 17 6 39 34 39 135 HOWA 6 P 24 28 80 (EVIII GP 32 31 35 125 HRIS GP 27 32 31 35 125 HOUS 125 125 125 125 125 125 125 125		FG 477 101 126 189 463 (6-6 • 6 9 15 16 16 1387 18T (6-6 19 120 120 120 120 120 120 120 120 120 120	FGA 87 212 243 364 906 GUA FGA 36 14 152 290 326 818 326 818 261 404 827 355 667 GA 39 47 664 94 146 149	Pct. 529 467 478 479 479 479 479 479 479 479 479 479 479	3FG	3FGA	Pct	FT 31 38 44 78 191 5TON, C FT 11 17 7 43 55 231 FT 108 84 63 255 CC.) FT 10 9 79 84 182 L.) FT 20 45 83 168 PHIA, P FT 25 40 51	40 60 61 102 263 20.C.) FTA 20 9 65 77 144 315 FTA 140 104 97 341 17 13 97 104 231 FTA 232 63 26 115 236 115 236 115 236	.775 .633 .721 .765 .726 .726 .778 .662 .714 .799 .733 .800 .649 .748 .692 .814 .808 .788 .788 .788 .788 .788 .788 .788	79 131 185 210 605 Reb 34 9 102 153 202 500 Reb 197 238 140 575 Reb 36 37 143 37 143 37 143 37 143 37 48 Reb 92 240 226	3.4 5.0 5.0 7.1 7.8 5.9 Avg 2.0 4.5 5.2 6.4 5.5 5.2 3.7 Avg 1.3 1.2 4.6 4.5 3.0 Avg 1.1 3.8 2.0 Avg 6.9 6.9 6.9 6.9 6.9	125 240 296 456 1117 Pts 46 21 196 373 3480 1116 Pts 376 376 3481 1095 Pts 108 67 355 565 1095 Pts 169 341 109 109 109 109 109 109 109 109 109 10	5.3 9.2 11.4 16.9 11.0 1,116 PPG 2.7 3.5.5 11.0 12.3 8.3 13.7 13.4 12.3 13.7 14.0 2.1 11.5 16.1 8.8 10.0
72-73 73-74 73-74 73-74 74-75 75-76 Totals 55. N. Year 96-97 979-98 99-90 000-01 Totals T56. I Year \$68-69 60-61 Totals T56. I Year \$88-86 86-87 Totals 58. CI Year 93-94 94-95 Totals 59. AI Year 12-13 13-14 1-15 15-16	23 26 27 102 ATE J GP 17 6 39 34 39 135 HOWA GP 24 28 80 (EVII GP 27 32 31 35 125 125 125 129 120 120 120 120 120 120 120 120 120 120		FG 477 101 126 189 463 (6-6 • 6 15 6 6 9 136 161 134 146 140 420 213 213 215 15 15 357 RSON FG 51 94 41 141 101 101 101 101 101 101 101 101	FGA 87 212 243 364 906 GUA FGA 36 14 152 290 76 1070 GEA 379 355 336 1070 GEA 379 355 326 88 84 827 8261 66 94 60 66 94 149 60 60 60 60 60 60 60 60 60 60 60 60 60	Pct. 529 519 519 519 511 RD/F0I Pct. 417 429 454 449 473 4473 447 447 447 454 494 473 473 400 298 460 497 494 411 417 417 417 417 418 418 419 419 410 417 417 417 418 418 419 419 419 411 417 411 417 418 418 419 419 419 419 419 419 419 419 419 419	3FG	3FGA	Pct	FT 31 38 44 78 191 STON, IC FT 11 7 43 355 231 FT 108 84 63 255 C.) FT 10 9 79 79 84 182 L.) FT 20 45 20 83 168 PHIA, P FT 25 40 151 21 21 21 21 21 21 21 21 21 21 21 21 21	40 60 60 102 263 0.C.) FTA 20 9 65 77 144 315 FTA 104 97 341 FTA 17 13 97 104 231 FTA 263 263 263 263 264 236 246 237 247 247 247 247 247 247 247 247 247 24	775 6.633 721 765 7726 Pct 550 662 714 799 733 Pct 760 800 6.49 814 8.808 -692 814 769 778 804 806 778 806 807 807 807 807 807 807 807 807 807 807	79 131 185 210 605 Reb 34 9 102 153 202 500 Reb 197 238 140 575 Reb 36 37 143 374 Reb 33 68 31 111 243 Reb 92 240 92 240 93	3.4 5.0 7.1 7.8 5.9 Avg 2.0 1.5 2.6 4.5 5.2 3.7 Avg 8.9 8.5 5.0 7.2 Avg 4.5 5.0 7.2 Avg 4.5 5.0 7.0 4.5 5.0 7.0 4.5 5.0 7.0 4.5 5.0 7.0 7.0 7.0 7.0 7.0 7.0 7.0 7	125 240 296 456 1117 Pts 46 21 196 373 480 1116 Pts 376 376 343 1095 Pts 169 341 109 1091 Pts 127 228 229 103 103	5.3 9.2 11.4 16.9 11.0 1.116 PPG 2.7 3.5 5.0 11.0 12.3 8.3 1.095 PPG 4.0 2.1 11.5 16.1 8.8 10.0 10.
Year 96-97 97-98 98-99 99-00 00-01 Totals T56. I Year 58-59 60 60-61 Totals T56. I Year 88-78 88-88 Totals T58. CI Year 99-99-99-99-99-99-99-99-99-99-99-99-99-	23 26 27 102 ATE J GP 17 6 39 34 39 135 HOWA 6 P 24 28 80 (EVIII GP 32 31 35 125 HRIS GP 27 32 31 35 125 HOUS 125 125 125 125 125 125 125 125		FG 477 101 126 189 463 (6-6 • 6 9 15 16 16 1387 18T (6-6 19 120 120 120 120 120 120 120 120 120 120	FGA 87 212 243 364 906 GUA FGA 36 14 152 290 326 818 326 818 261 404 827 355 667 GA 39 47 664 94 146 149	Pct. 529 467 478 479 479 479 479 479 479 479 479 479 479	3FG	3FGA	Pct	FT 31 38 44 78 191 5TON, C FT 11 17 7 43 55 231 FT 108 84 63 255 CC.) FT 10 9 79 84 182 L.) FT 20 45 83 168 PHIA, P FT 25 40 51	40 60 61 102 263 20.C.) FTA 20 9 65 77 144 315 FTA 140 104 97 341 17 13 97 104 231 FTA 232 63 26 115 236 115 236 115 236	.775 .633 .721 .765 .726 .726 .778 .662 .714 .799 .733 .800 .649 .748 .692 .814 .808 .788 .788 .788 .788 .788 .788 .788	79 131 185 210 605 Reb 34 9 102 153 202 500 Reb 197 238 140 575 Reb 36 37 143 37 143 37 143 37 143 37 48 Reb 92 240 226	3.4 5.0 5.0 7.1 7.8 5.9 Avg 2.0 4.5 5.2 6.4 5.5 5.2 3.7 Avg 1.3 1.2 4.6 4.5 3.0 Avg 1.1 3.8 2.0 Avg 6.9 6.9 6.9 6.9 6.9	125 240 296 456 1117 Pts 46 21 196 373 3480 1116 Pts 376 376 3481 1095 Pts 108 67 355 565 1095 Pts 169 341 109 109 109 109 109 109 109 109 109 10	5.3 9.2 11.4 16.9 11.0 1,116 PPG 2.7 3.5 5.0 11.0 12.3 8.3 13.7 13.4 12.3 13.7 14.0 2.1 11.5 PPG 4.0 2.1 11.5 16.1 8.8 10.0

														iUII	
60. J	AY BI	LAS (6	-8 • F(DRWA	RD • R	OLLIN	IG HIL	LS, CAL	_IF.)					1	,06
Year	GP	MP	FG	FGA	Pct.		3FGA	Pct	FT	FTA	Pct	Reb	Avq	Pts	P
32-83	28	645	88	159	.553	0	0	-	69	103	.670	159	5.7	245	
3-84	34	763	95	191	.497	_	_	-	84	130	.646	181	5.3	274	
34-85	31	764	106	177	.599	_	_	_	100	144	.694	186	6.0	312	
5-86	34	692	76	128	.594				79	134	.590	166	4.9	231	
otals	127	2864	365	655	.557				332	511	.650	692	5.4	1062	_
otais	ILI	2004	303	033	.551				332	311	.050	072	J.7	1002	
		DENN													,0
/ear	GP	MP	FG	FGA	Pct.	3FG	3FGA	Pct	FT	FTA	Pct	Reb	Avg	Pts	-
7-78	34	988	140	254	.551	-	-	-	51	76	.671	215	6.3	331	
8-79	29	811	81	168	.482	-	-	-	25	46	.543	124	4.2	187	
9-80	24	722	93	169	.550	-	-	-	35	60	.583	126	5.3	221	
30-81	30	993	138	290	.476	-	-	-	42	78	.538	206	6.9	318	
Totals	117	3514	452	881	.513	-	-	-	153	260	.588	671	5.7	1057	
62 P	IINV	D'EMII	IO (5-	11 o C	IIADD 4	• DHII	ADEI	PHIA. P	ν ν					1	.0
Year	GP	MP	FG	FGA	Pct.	3FG	3FGA	Pct	FT	FTA	Pct	Reb	Avq	Pts	ں, ا
1 ea r 51-52	30	MIT.	135	382	.353	310	JruA	-	65	102	.637	121	4.0	335	
															_
52-53	23		120	363	.331			-	96	138	.696	105	4.6	336	
53-54	27	-	138	380	.363	_		-	81	123	.659	104	3.9	357	
Total	80	-	393	1125	.349	-	-	-	242	363	.667	330	4.1	1028	
63. R	ICKY	PRICE	(6-6	FOR	WARD	• CAR	SON,	CALIF.)						1	,0
Year	GP	MP	FG	FGA	Pct.	3FG	3FGA	Pct	FT	FTA	Pct	Reb	Avg	Pts	1
94-95	27	647	90	190	.474	13	41	.317	27	40	.675	90	3.3	220	
95-96	31	989	164	374	.439	44	112	.393	69	97	.711	107	3.5	441	
96-97	33	706	106	269	.394	32	108	.296	65	98	.663	90	2.7	309	
			22	(2)	255	1	12	.083	11	17	.647	23	1.1	56	
97-98	21	16/		h/											
97-98 Totals	21 112	167 2509	382	62 895	.355 .427	90	273	.330	172	252	.683	310	2.8	1026	
Totals	112	2509	382	895	.427	90	273	.330	172	252	.683			1026	_
Totals	112 HIP E	2509 NGELL	382 .AND (895 6-4 •	.427 GUAR	90 D • PA	273 ACIFIC	.330	172 ADES, (252 CALII	.683 F.)	310	2.8	1026	
Totals 64. C l Year	112 HIP E GP	2509 NGELL MP	382 .AND (895 6-4 • FGA	.427 GUAR Pct.	90 D • PA	273	.330	172 ADES, (252 CALII FTA	.683 F.) Pct	310 Reb	2.8 Avg	1026 1 Pts	
Totals 64. C l Year 79-80	112 HIP E GP 32	2509 NGELL MP 363	382 .AND (FG 56	895 6-4 • FGA 121	.427 GUAR Pct. .463	90 D • PA	273 ACIFIC	.330	172 ADES, (FT 15	252 CALII FTA 23	.683 F.) Pct .652	310 Reb 12	2.8 Avg 0.4	1026 1 Pts 127	
Totals 64. C Year 79-80 80-81	112 HIP E GP 32 30	2509 NGELL MP 363 585	382 AND (FG 56 83	895 6-4 • FGA 121 149	.427 GUAR Pct. .463 .557	90 D • PA 3FG -	273 ACIFIC 3FGA	.330 PALISA Pct -	172 ADES, 0 FT 15 29	252 CALII FTA 23 34	.683 F.) Pct .652 .853	310 Reb 12 29	Avg 0.4 1.0	1026 Pts 127 195	
Totals 64. Cl Year 79-80 80-81 81-82	112 HIP E GP 32 30 27	2509 NGELL MP 363 585 1008	382 AND (FG 56 83 167	895 6-4 • FGA 121 149 315	.427 GUAR Pct. .463 .557 .530	90 D • PA 3FG - -	273 ACIFIC 3FGA - -	.330 PALISA Pct	172 ADES, (FT 15 29 77	252 CALII FTA 23 34 88	.683 F.) Pct .652 .853 .875	310 Reb 12 29 75	Avg 0.4 1.0 2.8	1026 Pts 127 195 411	
64. C l Year 79-80 80-81 81-82 82-83	112 HIP E GP 32 30 27 24	2509 ENGELL MP 363 585 1008 516	382 AND (FG 56 83 167 105	895 6-4 • FGA 121 149 315 208	.427 GUAR Pct. .463 .557 .530 .505	90 D • PA 3FG 41	273 ACIFIC 3FGA - - - 74	.330 PALISA Pct554	172 ADES, (FT 15 29 77 41	252 CALII FTA 23 34 88 46	.683 Pct .652 .853 .875	310 Reb 12 29 75 32	Avg 0.4 1.0 2.8 1.3	1026 Pts 127 195 411 292	
64. C l Year 79-80 80-81 81-82 82-83	112 HIP E GP 32 30 27	2509 NGELL MP 363 585 1008	382 AND (FG 56 83 167	895 6-4 • FGA 121 149 315	.427 GUAR Pct. .463 .557 .530	90 D • PA 3FG - -	273 ACIFIC 3FGA - -	.330 PALISA Pct	172 ADES, (FT 15 29 77	252 CALII FTA 23 34 88	.683 F.) Pct .652 .853 .875	310 Reb 12 29 75	Avg 0.4 1.0 2.8	1026 Pts 127 195 411	,0,
64. C Year 79-80 80-81 81-82 82-83 Totals	112 HIP E GP 32 30 27 24 113	2509 ENGELL MP 363 585 1008 516 2472 E DAWK	382 AND (FG 56 83 167 105 411	895 6-4 • FGA 121 149 315 208 793	.427 GUAR Pct463 .557 .530 .505 .518	90 D • PA 3FG 41 41 1 • CH	273 ACIFIC 3FGA 74 74 ESAPI	.330 PALISA Pct554 .554	172 ADES, (FT 15 29 77 41 162	252 CALII FTA 23 34 88 46 191	.683 Pct .652 .853 .875 .891	310 Reb 12 29 75 32	Avg 0.4 1.0 2.8 1.3	1026 Pts 127 195 411 292 1025	1,0
64. Cl Year 79-80 80-81 81-82 82-83 Totals	112 HIP E GP 32 30 27 24 113	2509 NGELL MP 363 585 1008 516 2472	382 AND (FG 56 83 167 105 411	895 6-4 • FGA 121 149 315 208 793	.427 GUAR Pct. .463 .557 .530 .505 .518	90 PA 3FG 41 41	273 ACIFIC 3FGA - - - 74 74	.330 PALISA Pct554 .554	172 ADES, (FT 15 29 77 41 162	252 CALII FTA 23 34 88 46	.683 Pct .652 .853 .875	310 Reb 12 29 75 32	Avg 0.4 1.0 2.8 1.3	1026 Pts 127 195 411 292 1025	1,0
64. Cl Year 79-80 80-81 81-82 82-83 Totals	112 HIP E GP 32 30 27 24 113	2509 ENGELL MP 363 585 1008 516 2472 E DAWK	382 AND (FG 56 83 167 105 411	895 6-4 • FGA 121 149 315 208 793	.427 GUAR Pct463 .557 .530 .505 .518	90 D • PA 3FG 41 41 1 • CH	273 ACIFIC 3FGA 74 74 ESAPI	.330 PALISA Pct554 .554	172 ADES, (FT 15 29 77 41 162	252 CALII FTA 23 34 88 46 191	.683 Pct .652 .853 .875 .891	310 Reb 12 29 75 32 148	Avg 0.4 1.0 2.8 1.3	1026 Pts 127 195 411 292 1025	1,0
64. Cl Year 79-80 80-81 81-82 82-83 Totals 65. Al Year 09-10	112 HIP E GP 32 30 27 24 113 NDRE GP	2509 ENGELL MP 363 585 1008 516 2472 E DAWK MP	382 AND (FG 56 83 167 105 411 CINS (6 FG	895 6-4 • FGA 121 149 315 208 793 793	.427 GUAR Pct463 .557 .530 .505 .518 GUARD Pct.	90 D • PA 3FG 41 41 O • CH 3FG	273 ACIFIC 3FGA 74 74 ESAPI	.330 PALISA Pct554 .554 EAKE, V.	172 ADES, (FT 15 29 77 41 162 A.)	252 CALII FTA 23 34 88 46 191	.683 Pct .652 .853 .875 .891 .848	310 Reb 12 29 75 32 148	Avg 0.4 1.0 2.8 1.3 1.3	1026 Pts 127 195 411 292 1025	1,0
70tals 64. Cl Year 79-80 80-81 81-82 82-83 Totals 65. Al Year 09-10 10-11	112 HIP E GP 32 30 27 24 113 NDRE GP 38	2509 ENGELL MP 363 585 1008 516 2472 E DAWK MP 477	382 AND (FG 56 83 167 105 411 CINS (6 FG 54	895 6-4 • FGA 121 149 315 208 793 6-5 • FGA 136	.427 GUAR Pct463 .557 .530 .505 .518 GUARD Pct397	90 D • PA 3FG 41 41) • CH 3FG 36	273 ACIFIC 3FGA 74 74 ESAPI 3FGA 95	.330 PALISA Pct5554 .5554 EAKE, V. Pct .379	172 ADES, (FT 15 29 77 41 162 A.)	252 CALII FTA 23 34 88 46 191 FTA 34	.683 Pct .652 .853 .875 .891 .848	Reb 12 29 75 32 148 Reb 43	Avg 0.4 1.0 2.8 1.3 1.3	1026 1 Pts 127 195 411 292 1025	1,0
Totals 64. Cl Year 79-80 80-81 81-82 82-83 Totals 65. Al Year 09-10 10-11 11-12	112 HIP E GP 32 30 27 24 113 NDRE GP 38 37	2509 ENGELL MP 363 585 1008 516 2472 E DAWK MP 477 778	382 AND (FG 56 83 167 105 411 AND (FG 54 100	895 6-4 • FGA 121 149 315 208 793 6-5 • FGA 136 208	.427 GUAR Pct463 .557 .530 .505 .518 GUARD Pct397 .481	90 D • PA 3FG 41 41 O • CH 3FG 36 64	273 ACIFIC 3FGA 74 74 ESAPI 3FGA 95 150	.330 PALISA Pct554 .554 EAKE, V. Pct .379 .427	172 ADES, (FT 15 29 77 41 162 A.) FT 25 34	252 CALII FTA 23 34 88 46 191 FTA 34 43	.683 Pct .652 .853 .875 .891 .848 Pct .735 .791	310 Reb 12 29 75 32 148 Reb 43 70	2.8 0.4 1.0 2.8 1.3 1.3 Avg 1.1	1026 1 Pts 127 195 411 292 1025 Pts 169 298	1,0
64. C Year 79-80 80-81 81-82 82-83 Totals	112 HIP E GP 32 30 27 24 113 NDRE GP 38 37 34	2509 ENGELL MP 363 585 1008 516 2472 E DAWK MP 477 778 760	382 AND (FG 56 83 167 105 411 AND (FG 54 100 92	895 6-4 • FGA 121 149 315 208 793 6-5 • FGA 136 208 230	.427 GUARI Pct463 .557 .530 .505 .518 GUARD Pct397 .481 .400	90 PA 3FG 41 41 P CH 3FG 36 64 67	273 ACIFIC 3FGA 74 74 ESAPI 3FGA 95 150 171	.330 PALISA Pct554 .554 .554 EAKE, V. Pct .379 .427 .392	172 ADES, (FT 15 29 77 41 162 A.) FT 25 34 34	252 CALII FTA 23 34 88 46 191 FTA 34 43 46	.683 Pct .652 .853 .875 .891 .848 Pct .735 .791 .739	Reb 12 29 75 32 148 Reb 43 70	2.8 0.4 1.0 2.8 1.3 1.3 Avg 1.1 1.9	1026 Pts 127 195 411 292 1025 Pts 169 298 285	
70tals 64. C Year 79-80 80-81 81-82 82-83 Totals 65. A Year 09-10 10-11 11-12 13-14 Totals	112 HIP E GP 32 30 27 24 113 NDRE GP 38 37 34 33 142	2509 ENGELL MP 363 585 1008 516 2472 E DAWK MP 477 778 760 453 2468	382 AND (FG 56 83 167 105 411 AND (C FG 54 100 92 84 330)	895 6-4 • FGA 121 149 315 208 793 136 208 230 189 763	.427 GUAR Pct463 .557 .530 .505 .518 GUARD Pct397 .481 .400 .444 .433	90 PA 3FG 41 41 90 CH 3FG 36 64 67 64 231	273 ACIFIC 3FGA 74 74 74 ESAPI 3FGA 95 150 171 152 568	.330 PALISA Pct554 .554 .554 EAKE, V. Pct .379 .427 .392 .421 .407	172 ADES, (FT 15 29 77 41 162 A.) FT 25 34 34 30	252 CALII FTA 23 34 88 46 191 FTA 34 43 46 37	.683 F.) Pct .652 .853 .875 .891 .848 Pct .735 .791 .739 .811	Reb 12 29 75 32 148 Reb 43 70 70 43	2.8 0.4 1.0 2.8 1.3 1.3 Avg 1.1 1.9 2.1 1.3	1026 1 Pts 127 195 411 292 1025 Pts 169 298 285 262 1014	1,0
64. Cl Year 79-80 80-81 81-82 82-83 Totals 10-11 11-12 13-14 Totals 66. Al	112 HIP E GP 32 30 27 24 113 NDRE GP 38 37 34 33 142	2509 ENGELL MP 363 585 1008 516 2472 E DAWK MP 477 778 760 453 2468	382 AND (FG 56 83 167 105 411 AND (6 FG 54 100 92 84 330) NG (6-6	895 6-4 • FGA 121 149 315 208 793 136 208 230 189 763 8 • FG	.427 GUAR Pct463 .557 .530 .505 .518 GUARD Pct397 .481 .400 .444 .433 DRWAR	90 PA 3FG 41 41 O • CH 3FG 36 64 67 64 231	273 ACIFIC 3FGA - - 74 74 74 ESAPP 3FGA 95 150 171 152 568	.330 PALISA Pct554 .554 EAKE, V. Pct .379 .427 .392 .421 .407	172 ADES, (FI 15 29 77 41 162 A.) FI 25 34 34 30 123	252 CALII FTA 23 34 88 46 191 FTA 34 43 46 37 160	.683 Pct .652 .853 .875 .891 .848 Pct .735 .791 .739 .811	Reb 12 29 75 32 148 Reb 43 70 70 43 226	Avg 0.4 1.0 2.8 1.3 1.3 1.1 1.9 2.1 1.3 1.6	1026 1 Pts 127 195 411 292 1025 Pts 169 298 285 262 1014	1,0
64. Cl Year 79-80 80-81 81-82 82-83 Totals 65. Al Year 09-10 10-11 11-12 13-14 Totals	112 HIP E GP 32 30 27 24 113 NDRE GP 38 37 34 33 142	2509 ENGELL MP 363 585 1008 516 2472 E DAWK MP 477 778 760 453 2468 HIO LAN	382 AND (FG 56 83 167 105 411 CINS (6 54 100 92 84 330) NG (6 6 FG	895 6-4 • FGA 121 149 315 208 793 136 208 230 189 763 8 • FG FGA	.427 GUAR Pct463 .557 .530 .505 .518 GUARD Pct397 .481 .400 .444 .433 DRWAR Pct.	90 PA 3FG 411 41 1 0 • CH 3FG 64 231 D • M 3FG	273 ACIFIC 3FGA 74 74 ESAPI 3FGA 95 150 151 152 568 OBILE 3FGA	.330 PALISA Pct554 .554 .554 EAKE, V. Pct .379 .427 .392 .421 .407	172 ADES, (FT 15 29 77 41 162 A.) FT 25 34 30 123	252 CALII FTA 23 34 88 46 191 FTA 34 43 46 37 160	.683 F.) Pct .652 .853 .875 .891 .848 Pct .735 .791 .739 .811 .769	Reb 12 29 75 32 148 Reb 43 70 70 43 226 Reb	Avg 0.4 1.0 2.8 1.3 1.3 1.3 Avg 1.1 1.9 2.1 1.3 1.6	1026 1 Pts 127 195 411 292 1025 Pts 169 298 285 262 1014	1,0
64. Cl Year 79-80 80-81 88-83 Totals 65. Al Year 90-10 10-11 11-12 13-14 Totals	112 HIP E GP 32 30 27 24 113 NDRE GP 38 37 34 33 142 NTON GP 36	2509 ENGELL MP 363 585 1008 516 2472 E DAWK MP 477 778 760 453 2468 HIO LAN MP 426	382 AND (FG 56 83 167 105 411 SINS (66 54 100 92 84 330 NG (6-6 FG 57	895 6-4 • 6-4 • 121 149 315 208 793 3-5 • 136 208 230 136 208 230 189 763 8 • FGA 94	.427 GUAR Pct463 .557 .530 .505 .518 GUARD Pct397 .481 .400 .444 .433 DRWAR Pct606	90 PA 3FG - 41 41 1 0 • CH 3FG 36 64 67 64 231 D • M 3FG 0	273 CIFIC 3FGA 74 74 74 ESAPI 3FGA 95 150 171 152 568 OBILE 3FGA 0	.330 PALISA Pct554 .554 EAKE, V. Pct .379 .427 .392 .421 .407	172 ADES, FT 15 29 77 41 162 A.) FT 25 34 30 123	252 CALIII FTA 23 34 46 191 FTA 34 46 37 160	.683 Pct .652 .853 .875 .891 .848 Pct .735 .791 .739 .811 .769	Reb 12 29 75 32 148 Reb 43 70 70 43 226 Reb 92	Avg 0.4 1.0 2.8 1.3 1.3 1.3 Avg 2.1 1.1 1.9 2.1 1.3 1.6	1026 1 Pts 127 195 411 292 1025 Pts 169 298 285 262 1014	1,0
Totals 644. Cl Year 79-80 80-81 80-81 Totals 655. Al Year 09-10 10-11 11-12 13-14 Totals 666. Al Year 90-91 91-92	112 HIP E GP 32 30 27 24 113 NDRE GP 38 37 34 42 NTON GP 36 34	2509 ENGELL MP 363 585 1008 516 2472 E DAWK MP 477 778 760 453 2468 HIO LAN MP 426 763	382 AND (FG 56 83 167 105 411 SINS (6 54 100 92 84 330 NG (6-1 FG 77	895 FGA 121 149 315 208 793 36-5 • 1 136 208 230 136 208 763 8 • FGA 94 137	.427 GUARI Pct463 .557 .530 .505 .518 GUARD Pct397 .481 .400 .444 .433 DRWAR Pct606 .562	90 PA 3FG 41 41 1	273 CIFIC 3FGA 74 74 ESAPI 3FGA 95 150 171 152 568 OBILE 3FGA 0 0	.330 PALISA Pct554 .554 .554 EAKE, V. Pct .379 .427 .392 .421 .407 C, ALA.) Pct	172 ADES, (FT 15 29 777 41 162 AA.) FT 34 34 34 30 123	252 CALIII FTA 23 34 46 191 FTA 34 46 37 160 FTA 76 99	.683 Pt. 652 .853 .875 .891 .848 Pct 735 .791 .739 .811 .769 Pct .526 .657	Reb 12 29 75 32 148 Reb 43 70 70 43 226 Reb 92 139	Avg 0.4 1.0 2.8 1.3 1.3 1.1 1.9 2.1 1.3 1.6 Avg 2.6 4.1	1026 1 Pts 127 195 411 292 1025 Pts 169 298 285 262 1014 Pts 154 219	1,0
Totals 644. Cl Year 79-80 80-81 81-82 82-83 Totals 655. Al Year 09-10 10-11 11-12 13-14 Totals 666. Al Year 99-91 99-91	112 HIP E GP 32 30 27 24 113 NDRE GP 38 37 34 33 142 NTON GP 36 34 31	2509 NGELL MP 363 585 1008 516 2472 E DAWK MP 477 778 760 2468 IIO LAN MP 426 763 808	382 AND (FG	895 FGA 121 149 315 208 136 FGA 136 208 230 189 763 8 • FG 94 137 153	.427 GUARI Pct463 .557 .530 .505 .518 GUARD Pct397 .481 .400 .444 .433 CRWAR Pct606 .562 .5523	90 PA 3FG - 41 41 1	273 ACIFIC 3FGA 74 74 74 ESAPI 150 151 152 568 OBILE 3FGA 0 0 1	.330 PALISA Pct554 .554 .554 .554 .27 .379 .427 .392 .421 .407 ., ALA.) Pct000	172 ADES, (FT 15 29 77 41 162 25 34 34 34 34 32 323 123	252 CALII FTA 23 34 88 46 191 FTA 34 43 46 37 160 FTA 76 99 84	.683 Pct .652 .853 .875 .891 .848 Pct .735 .791 .811 .769 Pct .526 .657 .655	Reb 12 29 148 Reb 43 70 70 43 226 Reb 92 139 171	Avg 0.4 1.0 2.8 1.3 1.3 1.1 1.9 2.1 1.3 2.6 4.1 5.5	1026 1 Pts 127 195 411 292 1025 Pts 169 298 285 262 1014 Pts 154 215	1,0
Formal States (1984) 10 (1	112 GP 32 30 27 24 113 NDRE GP 38 37 34 33 142 NTON GP 36 34 31 34	2509 INGELL MP 363 585 1008 516 2472 E DAWK MP 477 778 760 453 2468 IIO LAN MP 426 763 808 1023	382 AND (FG	895 FGA 121 149 315 208 793 3-5 • FGA 136 208 230 189 763 8 • FG FGA 94 137 153 260	.427 GUARR Pct463 .557 .530 .505 .518 GUARD Pct397 .481 .400 .444 .433 DRWAR Pct606 .562 .523 .588	90 • PA 3FG 41 41 0 • CH 3FG 64 67 64 231 D • M 3FG 0 0 0	273 ACIFIC 3FGA 74 74 74 ESAPI 150 171 152 568 OBILE 3FGA 0 0 1 2	.330 PALISA Pct554 .554 .554 EAKE, V. 27 .427 .392 .421 .407 C, ALA.) Pct 000 .000	172 ADES, (FT 15 29 77 41 162 25 34 34 30 123 FT 40 65 55 118	252 CALII FTA 23 34 88 46 191 FTA 34 43 46 37 160 FTA 76 99 84 163	.683 Pct .652 .853 .875 .891 .848 Pct .735 .799 .739 .811 .769 Pct .526 .657 .655	Reb 92 139 171 184	Avg 0.4 1.0 2.8 1.3 1.3 1.1 1.9 2.1 1.3 1.6 Avg 2.6 4.1 5.5	1026 1 1 27 195 411 192 1025 1025 1025 298 285 262 1014 Pts 154 219 242	1,0
Totals 644. Cl Year 79-80 80-81 8181-82 82-83 Totals 655. Al Year 100-11 11-12 13-14 Totals 666. Al Year 90-90 91-91 91-92 93-94	112 HIP E GP 32 30 27 24 113 NDRE GP 38 37 34 33 142 NTON GP 36 34 31	2509 NGELL MP 363 585 1008 516 2472 E DAWK MP 477 778 760 2468 IIO LAN MP 426 763 808	382 AND (FG	895 FGA 121 149 315 208 136 FGA 136 208 230 189 763 8 • FG 94 137 153	.427 GUARI Pct463 .557 .530 .505 .518 GUARD Pct397 .481 .400 .444 .433 CRWAR Pct606 .562 .5523	90 PA 3FG - 41 41 1	273 ACIFIC 3FGA 74 74 74 ESAPI 150 151 152 568 OBILE 3FGA 0 0 1	.330 PALISA Pct554 .554 .554 .554 .27 .379 .427 .392 .421 .407 ., ALA.) Pct000	172 ADES, (FT 15 29 77 41 162 25 34 34 34 34 32 323 123	252 CALII FTA 23 34 88 46 191 FTA 34 43 46 37 160 FTA 76 99 84	.683 Pct .652 .853 .875 .891 .848 Pct .735 .791 .811 .769 Pct .526 .657 .655	Reb 12 29 148 Reb 43 70 70 43 226 Reb 92 139 171	Avg 0.4 1.0 2.8 1.3 1.3 1.1 1.9 2.1 1.3 2.6 4.1 5.5	1026 1 Pts 127 195 411 292 1025 Pts 169 298 285 262 1014 Pts 154 215	1,0
Totals 64. Cl Year 79-80 80-81 81-82 82-83 Totals 65. Al Year 100-11 11-12 13-14 Totals 66. Al Year 90-91 91-92 92-93 93-94 Totals	112 GP 32 30 27 24 113 NDRE GP 38 37 34 33 142 NTON GP 36 34 31 34 31 34 35	2509 NGELL MP 363 585 1008 516 2472 E DAWK MP 477 778 760 453 22468 IIO LAN MP 426 763 808 1023 3020	382 AND (FG 556 83 167 105 411 IINS (66-1) 844 330 IING (6-1) 857 77 80 153 367	895 FGA 121 149 315 208 793 755 FGA 136 208 230 136 208 230 136 208 136 208 136 208 136 208 315 208 315 315 326 327 328 328 328 328 328 328 328 328	.427 GUARI Pct463 .557 .530 .505 .508 .518 GUARD Pct481 .400 .444 .433 DRWAR Pct606 .562 .523 .588	90 PA 3FG	273 ACIFIC 3FGA 74 74 ESAPI 150 171 152 568 OBILE 3FGA 0 0 1 2 3	.330 PALISA Pct554 .554 .554 EAKE, V. 27 .427 .392 .421 .407 C, ALA.) Pct 000 .000	172 ADES, (FIT 15 29 77 41 162 A.) FIT 25 34 30 123 FIT 40 65 55 18 8 278	252 CALII FTA 23 34 88 46 191 FTA 34 46 37 160 FTA 76 99 84 163 422	.683 Pct .652 .853 .875 .891 .848 Pct .735 .799 .739 .811 .769 Pct .526 .657 .655	Reb 92 139 171 184	Avg 0.4 1.0 2.8 1.3 1.3 1.1 1.9 2.1 1.3 1.6 Avg 2.6 4.1 5.5	1026 1 1 127 195 4411 1025 1025 1025 Pts 169 298 285 262 1014 Pts 154 219 215 424	1,(
Totals 64. C Year 79-80 80-81 81-82 82-83 Totals 65. A Year 199-10 111-12 133-14 Totals 666. A Year 99-91 91-92 92-93 93-94 Totals 67. RI	112 GP 32 30 27 24 113 NDRE GP 38 37 34 31 142 NTON GP 36 34 31 34 135 CK K	2509 NGELL MP 363 585 516 2472 E DAWK MP 477 778 760 453 2468 IIIO LAN MP 426 608 1023 3020 ATHER	382 AND (FG 556 83 167 105 411 100 92 84 100 92 84 330 NG (6-6-6 FG 57 77 80 153 367	895 FGA 121 149 315 208 793 FGA 136 208 230 189 763 8 • FG FGA 94 137 153 260 644 6-7 •	.427 GUARI Pct463 .557 .530 .505 .518 GUARD Pct397 .481 .400 .444 .433 DRWAR Pct606 .562 .562 .562 .568 .570	90 PA 3FG - 41 41 1 1 • CH 3FG 36 64 231 D • M 3FG 0 0 0 0 ARD • A	273 ACIFIC 3FGA 74 74 ESAPI 3FGA 95 150 0 0 0 1 2 3 MANO	PALISA PCt	172 ADES, (FIT 15 29 77 41 162 A.) FIT 25 34 30 123 FIT 40 65 55 18 8 278	252 CALII FTA 23 34 88 86 191 FTA 34 43 76 99 84 160 FTA 76 99 84 163 422 SS.)	.683 F.) Pct .652 .853 .875 .891 .848 Pct .735 .791 .739 .811 .769 Pct .526 .655 .724 .6559	Reb 12 29 75 32 148 Reb 43 70 70 43 226 Reb 92 139 171 1844 586	Avg 0.4 1.0 2.8 1.3 1.3 1.5 1.6 Avg 2.6 4.1 5.5 5.4 4.3	1026 1 1 Pts 127 195 292 1025 1025 Pts 169 298 285 262 1014 Pts 154 219 215 424 1012	1,0
Totals 64. Cl Year 79-80 80-81 81-82 82-83 Totals 65. Al Year 101-11 11-12 13-14 Totals 66. Al Year 90-91 91-92 992-93 393-94 Totals	112 GP 32 30 27 24 113 NDRE GP 38 37 34 33 142 NTON GP 36 34 31 34 31 34 35	2509 NGELL MP 363 585 1008 516 2472 E DAWK MP 477 778 760 453 22468 IIO LAN MP 426 763 808 1023 3020	382 AND (FG 556 83 167 105 411 IINS (66-1) 844 330 IING (6-1) 857 777 80 153 367	895 FGA 121 149 315 208 793 755 FGA 136 208 230 136 208 230 136 208 136 208 136 208 136 208 315 208 315 315 326 327 328 328 328 328 328 328 328 328	.427 GUARI Pct463 .557 .530 .505 .508 .518 GUARD Pct481 .400 .444 .433 DRWAR Pct606 .562 .523 .588	90 PA 3FG - 41 41 1 1 • CH 3FG 36 64 231 D • M 3FG 0 0 0 0 ARD • A	273 ACIFIC 3FGA 74 74 ESAPI 150 171 152 568 OBILE 3FGA 0 0 1 2 3	PALISA Pet	172 ADES, FI 15 29 77 41 162 162 34 30 123 FI 40 65 55 118 278	252 CALII FTA 23 34 88 46 191 FTA 34 46 37 160 FTA 76 99 84 163 422	.683 Pct .652 .853 .875 .891 .848 Pct .735 .799 .739 .811 .769 Pct .526 .657 .655	Reb 92 139 171 184	Avg 0.4 1.0 2.8 1.3 1.3 1.1 1.9 2.1 1.3 1.6 Avg 2.6 4.1 5.5	1026 1 1 127 195 4411 1025 1025 1025 Pts 169 298 285 262 1014 Pts 154 219 215 424	1,0
Totals 64. C Year 79-80 80-81 81-82 82-83 Totals 70-10 10-11 11-12 13-14 Totals 66. A Year 99-91 90-91 90-91 90-91 66-7. RI Year 68-69	HIP E GP 32 30 27 24 113 SNDRE GP 38 37 34 142 SNTON GP 36 34 135 CK K GP 26	2509 NGELL MP 363 585 516 2472 E DAWK MP 477 778 760 453 2468 IIIO LAN MP 426 763 3020 ATHER	382 AND (FG 56 83 3167 105 411 105 66 54 100 92 84 330 105 77 77 80 367 367 MAN (FG 165 165 165 165 165 165 165 165 165 165	895 6-4 • 6-7 • FGA 121 149 315 208 793 315 208 230 136 208 230 157 153 260 644	.427 GUARI Pct463 .557 .518 GUARD Pct397 .481 .400 .444 .433 DRWAR Pct562 .523 .588 .570 FORWA Pct469	90 PA 3FG 41 41 41 9 • CH 3FG 36 64 67 64 231 D • M 3FG 0 0 0 0 0 ARD • 3FG	273 ACIFIC 3FGA 74 74 74 150 150 171 152 568 0 0 172 3 FGA 0 0 0 173 174 175 175 177 177 177 177 177 177 177 177	.330 PALISA PALISA C	172 ADES, FI 15 29 77 41 162 AA.) FI 25 34 34 34 40 65 55 118 278 R, MAS FI 27	252 CALII FTA 23 34 46 191 FTA 34 43 46 37 160 FTA 76 99 84 163 422 SS.) FTA 42	.683 Pct .652 .853 .891 .848 Pct .735 .891 .791 .739 .811 .769 Pct .526 .657 .655 .724 .659	Reb 43 70 70 131 184 586 Reb 122	Avg 1.0 2.8 1.3 1.3 1.4 1.9 2.1 1.3 1.6 Avg 2.6 4.1 5.5 5.4 4.3 Avg 4.7	1026 1 Pts 127 195 1025 1025 Pts 169 298 285 262 1014 Pts 154 219 215 424 1012	1,()
64. CI Year 79-80 80-81 81-82 82-83 Totals 65. Al Year 09-10 10-11 11-12 13-14 Totals 66. Al Year 99-91 99-92 92-93 93-94 Totals	112 GP 32 30 27 24 113 NDRE GP 38 37 34 33 142 NTON GP 36 34 31 34 135 CK K GP	2509 NGELL MP 363 585 516 2472 E DAWK MP 477 778 760 453 2468 IIO LAN MP 426 763 808 1023 3020 ATHER MP -	382 AND (FG	895 6-4 • 6-7 • 6-4 121 149 315 208 793 1-5 • 1 136 208 230 136 208 230 136 208 230 136 644 6-7 • 66A	.427 GUARI Pct. 463 .557 .505 .518 GUARD Pct397 .481 .400 .4444 .433 DRWAR Pct606 .562 .523 .588 .570 FORW/ Pct.	90 PAR 3FG 0 0 0 ARRD • 3FG	273 CIFIC 3FGA 74 74 74 ESAPP 3FGA 95 150 171 152 568 OBILE 3FGA 0 0 1 2 3 MANG 3FGA	PALISA Pct	172 ADES, FT 15 29 77 41 162 AA.) FT 25 34 34 34 34 34 34 36 55 118 278	252 CALII FTA 23 34 88 46 191 FTA 34 43 46 37 160 FTA 76 99 84 163 422 SS.) FTA	.683 Pct .652 .853 .875 .891 .848 Pct .735 .791 .739 .811 .769 Pct .526 .655 .724 .6559	Reb 12 29 75 32 148 Reb 43 70 70 43 226 Reb 92 139 171 184 586 Reb Reb Reb Reb Reb Reb Reb Reb Reb	Avg 0.4 1.0 2.8 1.3 1.3 1.3 2.1 1.9 2.1 1.3 1.6 Avg 2.6 4.1 5.5 5.4 4.3	1026 1 1 Pts 127 195 411 292 1025 1025 Pts 169 298 285 262 1014 1014 1012 115 424 1012	1,()

	NCAA CAREER 1,000-POINT SCORERS BY SCH	00L
1.	North Carolina	78
2.	Louisville	69
3.	Duke	67
	Villanova	67
5.	Notre Dame	65
6.	Syracuse	63
7.	Kansas	62
8.	Kentucky	60
9.	Ohio State	58
10.	La Salle	57
	St. Joseph's	57
	UCLA	57
	Rhode Island	57
14.	Xavier	56
15.	Maryland	55
	Michigan	55
17.	Florida	54
	Temple	54
	Marshall	54
	West Virginia	54
20.	Cincinnati	53
	Purdue	53
	Indiana	53

RESULTS

Year-by-Year Record	162-163
All-Time Results	164-180
Series Records	181-190
Duke vs. Conferences	191
Duke Dominance	192



Year-by-Year Record

Year	Overall W-L	Conference W-L	Conference Tournament Finish	AP Poll	Coaches Poll	Postseason Results	Head Coach	Captain(s)
1905-06	2-3						W.W. Cap Card	Thad G. Stem
906-07	4-2						W.W. Cap Card	Thad G. Stem
907-08	2-3						W.W. Cap Card	Bill Lilly
908-09	8-1						W.W. Cap Card	Emsley Armfield
909-10	4-4						W.W. Cap Card	Paul Kiker
910-11	4-3						W.W. Cap Card	Henry G. "Bull" Hedrick
1911-12	6-1						W.W. Cap Card	Claude Brinn
1912-13	11-8						Joseph E. Brinn	Claude Brinn
1913-14	12-9						Noble L. Clay	Beal Siler
1914-15	10-10						Noble L. Clay	William A. "Shag" Thorne
1915-16	9-11						Bob Doak	Linville K. "Hip" Martin
1916-17	20-4						Chick Doak	Linville K. "Hip" Martin
1917-18	10-5						Chick Doak	Earl Long
1918-19	6-5						Henry P. Cole	Henry P. Cole (player-coach)
							·	
1919-20	10-4						Walter J. Rothensies	Loyd B. Hathaway
1920-21	9-6						Floyd Egan	Loyd B. Hathaway
1921-22	6-12						James Baldwin	Oscar L. Richardson
1922-23	15-7						Jesse S. Burbage	James Simpson
1923-24	19-6						Jesse S. Burbage	Everett Spikes
1924-25	4-9						George Buchheit	Ed Bullock
1925-26	8-12						George Buchheit	Pete Moss
1926-27	4-10							Marshall Butler
							George Buchheit	
1927-28	9-5						George Buchheit	Doug Kelley
1928-29	12-8	5-4	Finalist				Eddie Cameron	Coke Candler
1929-30	18-2	9-1	Finalist				Eddie Cameron	Bo Farley, Harry Councilor
1930-31	14-7	5-4	Round of Eight				Eddie Cameron	Joe Croson, George Rogers
1931-32	14-11	6-5	Semifinalist				Eddie Cameron	John Shaw
932-33	17-5	7-3	Finalist				Eddie Cameron	Appointed each game
		9-4						
933-34	18-6		Finalist				Eddie Cameron	James Thompson, Herb Thompson, Phil Weaver
1934-35	18-8	10-4	Semifinalist				Eddie Cameron	Sam Bell
1935-36	20-6	4-5	Quarterfinalist				Eddie Cameron	Charles Kunkle
1936-37	15-8	11-6	Quarterfinalist				Eddie Cameron	Ken Podger
1937-38	15-9	9-5	Champion				Eddie Cameron	Fred Edwards, John Hoffman
1938-39	10-12	8-8	Quarterfinalist				Eddie Cameron	Ed Swindell, Bob O'Mara
1939-40	19-7	13-2	Finalist				Eddie Cameron	Bill Parsons
1940-41	14-8	8-4	Champion				Eddie Cameron	Tom Connelly, Glen Price
1941-42	22-2	15-1	Champion				Eddie Cameron	Ray Spuhler
1942-43	20-6	12-1	Finalist				Gerry Gerard	
1943-44	13-13	4-2	Champion				Gerry Gerard	
944-45	13-9	6-1	Finalist				Gerry Gerard	
1945-46	21-6	12-2	Champion				Gerry Gerard	Ed Koffenberger
946-47	19-8	10-4	Quarterfinalist				Gerry Gerard	Ed Koffenberger, John Seward
947-48	17-12	8-6	Finalist				Gerry Gerard	Doug Ausbon
948-49	13-9	5-7					Gerry Gerard	Ben Collins, Dick Gordon
1949-50	15-15	9-7	Finalist				Gerry Gerard	Corren Youmans, Tommy Hughes
1950-51	20-13	13-6	Finalist				Harold Bradley	Scott York
1951-52	24-6	13-3	Finalist	12th			Harold Bradley	Dick Groat
1952-53	17-8	12-4	Quarterfinalist				Harold Bradley	Bernie Janicki, Rudy D'Emilio, Rudy Lacy
1953-54	21-6	9-1 (1st)	Semifinalist	15th	20th		Harold Bradley	Bernie Janicki, Rudy D'Emilio
								• ,
1954-55	20-8	11-3 (2nd)	Finalist			NCAA First Round	Harold Bradley	Joe Belmont, Ronnie Mayer
1955-56	19-7	10-4 (T3rd)	Semifinalist	17th 	18th		Harold Bradley	Joe Belmont
956-57	13-11	8-6 (3rd)	Quarterfinalist				Harold Bradley	Dalaha Isa Hami' P. M
957-58 958-59	18-7 13-12	11-3 (1st) 7-7 (T3rd)	Semifinalist Semifinalist	10th	13th 		Harold Bradley Harold Bradley	Bobby Joe Harris, Jim Newcome Jerry Robertson, Marty Joyce
1959-60	17-11	7-7 (4th)	Champion	18th	15th	NCAA Elite Eight	Vic Bubas	Howard Hurt
1959-60 1960-61	22-6				9th	NCAA EIITE EIGHT	Vic Bubas Vic Bubas	
		10-4 (3rd)	Finalist	10th				Howard Hurt
961-62	20-5	11-3 (2nd)	Semifinalist	10th	13th		Vic Bubas	Buzz Mewhort, Art Heyman
962-63	27-3	14-0 (1st)	Champion	2nd	2nd	NCAA Third Place	Vic Bubas	Art Heyman
963-64	26-5	13-1 (1st)	Champion	3rd	4th	NCAA Finalist	Vic Bubas	Jeff Mullins
	20-5	11-3 (1st)	Finalist	10th	9th		Vic Bubas	Denny Ferguson
964-65		12-2 (1c+)	Champion	2nd	2nd	NCAA Third Place	Vic Bubas	Steve Vacendak
	26-4	12-2 (1st)	Citatilpion	Liiu	2110			
965-66					19th	NIT		
1964-65 1965-66 1966-67 1967-68	26-4 18-9 22-6	9-3 (2nd) 11-3 (2nd)	Finalist Semifinalist				Vic Bubas Vic Bubas	Bob Verga Mike Lewis

	Overall	ACC	ACC Tournament	AP	Coaches	Postseason		
Year	W-L	W-L	Finish	Poll	Poll	Results	Head Coach	Captain(s)
1969-70	17-9	8-6 (4th)	Quarterfinalist			NIT	Bucky Waters	Larry Saunders
1970-71	20-10	9-5 (3rd)	Quarterfinalist			NIT Fourth Place	Bucky Waters	Larry Saunders
1971-72	14-12	6-6 (T4th)	Semifinalist				Bucky Waters	Pat Doughty, Gary Melchionni, Alan Shaw
1972-73	12-14	4-8 (T4th)	Quarterfinalist				Bucky Waters	Gary Melchionni, Alan Shaw
1973-74	10-16	2-10 (7th)	Quarterfinalist				Neill McGeachy	Kevin Billerman
1974-75	13-13	2-10 (T6th)	Quarterfinalist				Bill Foster	Kevin Billerman, Bob Fleischer
1975-76	13-14	3-9 (7th)	Quarterfinalist				Bill Foster	Terry Chili, Willie Hodge
1976-77	14-13	2-10 (T6th)	Quarterfinalist				Bill Foster	Tate Armstrong, Mark Crow
1977-78	27-7	8-4 (2nd)	Champion	7th	9th	NCAA Finalist	Bill Foster	Jim Spanarkel
1978-79	22-8	9-3 (T1st)	Finalist	11th	7th	NCAA Second Round	Bill Foster	Jim Spanarkel
1979-80	24-9	7-7 (T5th)	Champion	14th	16th	NCAA Elite Eight	Bill Foster	Bob Bender, Mike Gminski
1980-81	17-13	6-8 (T5th)	Quarterfinalist			NIT	Mike Krzyzewski	Gene Banks, Kenny Dennard
1981-82	10-17	4-10 (T6th)	Quarterfinalist				Mike Krzyzewski	Vince Taylor
1982-83	11-17	3-11 (7th)	Quarterfinalist				Mike Krzyzewski	Tom Emma, Chip Engelland
1983-84	24-10	7-7 (T3rd)	Finalist	14th	14th	NCAA Second Round	Mike Krzyzewski	Richard Ford, Doug McNeely
1984-85	23-8	8-6 (T4th)	Semifinalist	14th	14th	NCAA Second Round	Mike Krzyzewski	Jay Bryan, Dan Meagher
1985-86	37-3	12-2 (1st)	Champion	1st	1st	NCAA Finalist	Mike Krzyzewski	Johnny Dawkins, David Henderson
1986-87	24-9	9-5 (3rd)	Quarterfinalist	17th		NCAA FIIIdiiSt NCAA Sweet 16	Mike Krzyzewski	Tommy Amaker
1987-88	28-7		Champion	5th	5th	NCAA Sweet 16 NCAA Semifinalist	Mike Krzyzewski	
		9-5 (3rd)						Billy King, Kevin Strickland
1988-89	28-8	9-5 (T2nd)	Finalist	9th	7th	NCAA Semifinalist	Mike Krzyzewski	Danny Ferry, Quin Snyder
1989-90	29-9	9-5 (2nd)	Quarterfinalist	15th	14th	NCAA Sharrian	Mike Krzyzewski	Robert Brickey
1990-91	32-7	11-3 (1st)	Finalist	6th	6th	NCAA Champion	Mike Krzyzewski	Clay Buckley, Greg Koubek
1991-92	34-2	14-2 (1st)	Champion	1st	1st	NCAA Champion	Mike Krzyzewski	Brian Davis, Christian Laettner
1992-93	24-8	10-6 (T3rd)	Quarterfinalist	10th	10th	NCAA Second Round	Mike Krzyzewski	Thomas Hill, Bobby Hurley
1993-94	28-6	12-4 (1st)	Semifinalist	6th	6th	NCAA Finalist	Mike Krzyzewski	Marty Clark, Grant Hill, Antonio Lang
1994-95	13-18	2-14 (9th)	Quarterfinalist				Mike Krzyzewski,	Kenny Blakeney, Erik Meek,
							Pete Gaudet*	Cherokee Parks
1995-96	18-13	8-8 (T4th)	Quarterfinalist			NCAA First Round	Mike Krzyzewski	Jeff Capel, Chris Collins
1996-97	24-9	12-4 (1st)	Quarterfinalist	8th	8th	NCAA Second Round	Mike Krzyzewski	Jeff Capel, Greg Newton, Carmen Wallace
1997-98	32-4	15-1 (1st)	Finalist	3rd	5th	NCAA Elite Eight	Mike Krzyzewski	Trajan Langdon, Roshown McLeod, Steve Wojciechowski
1998-99	37-2	16-0 (1st)	Champion	1st	2nd	NCAA Finalist	Mike Krzyzewski	Trajan Langdon
1999-00	29-5	15-1 (1st)	Champion	1st	4th	NCAA Sweet 16	Mike Krzyzewski	Shane Battier, Chris Carrawell, Nate James
2000-01	35-4	13-3 (T1st)	Champion	1st	1st	NCAA Champion	Mike Krzyzewski	Shane Battier, Nate James, J.D. Simpson
2001-02	31-4	13-3 (2nd)	Champion	1st	1st	NCAA Sweet 16	Mike Krzyzewski	Carlos Boozer, Mike Dunleavy, Jason Williams
2002-03	26-7	11-5 (T2nd)	Champion	7th	9th	NCAA Sweet 16	Mike Krzyzewski	Chris Duhon, Nick Horvath, Dahntay Jones
2003-04	31-6	13-3 (1st)	Finalist	6th	2nd	NCAA Semifinalist	Mike Krzyzewski	Chris Duhon, Daniel Ewing, Nick Horvath
2004-05	27-6	11-5 (3rd)	Champion	3rd	7th	NCAA Sweet 16	Mike Krzyzewski	Daniel Ewing, Reggie Love, J.J. Redick
2005-06	32-4	14-2 (1st)	Champion	1st	7th	NCAA Sweet 16	Mike Krzyzewski	Sean Dockery, Lee Melchionni, J.J. Redick,
2006-07	22-11	8-8 (T6th)	First Rd.			NCAA First Round	Mike Krzyzewski	Shelden Williams Josh McRoberts, DeMarcus Nelson, Greg Paulus
2007-08	28-6	13-3 (2nd)	Semifinalist	9th	16th	NCAA Second Round	Mike Krzyzewski	DeMarcus Nelson
2008-09	30-7	11-5 (T2nd)	Champion	6th	11th	NCAA Sweet 16	Mike Krzyzewski	Gerald Henderson, Greg Paulus, Jon Scheyer
2006-09	35-5	13-3 (T1st)	Champion	3rd	1st	NCAA Sweet 16 NCAA Champion	Mike Krzyzewski	Jon Scheyer, Lance Thomas
2010-11	32-5	13-3 (11st) 13-3 (2nd)	Champion	3rd	7th	NCAA Champion NCAA Sweet 16	Mike Krzyzewski	Kyle Singler, Nolan Smith
2010-11	27-7	13-3 (2nd)		8th	14th		Mike Krzyzewski	Ryan Kelly, Miles Plumlee
2011-12	30-6	14-4 (2nd)	Semifinalist Quarterfinalist	6th	5th	NCAA Second Round NCAA Elite Eight	Mike Krzyzewski	Seth Curry, Ryan Kelly, Mason Plumlee
2013-14	26-9	13-5 (3rd)	Finalist	8th	16th	NCAA Second Round	Mike Krzyzewski	Tyler Thornton, Josh Hairston, Rodney Hood
2014-15	35-4	15-3 (2nd)	Semifinalist	4th	1st	NCAA Champion	Mike Krzyzewski	Quinn Cook, Amile Jefferson
2015-16	25-11	11-7 (T5th)	Quarterfinalist	19th	18th	NCAA Sweet 16	Mike Krzyzewski	Amile Jefferson, Matt Jones, Marshall Plumlee
2016-17	28-9	11-7 (T5th)	Champion	7th	13th	NCAA Second Round	Mike Krzyzewski	Amile Jefferson, Matt Jones
2017-18	29-8	13-5 (2nd)	Semifinalist	9th	4th	NCAA Elite Eight	Mike Krzyzewski	Grayson Allen
2018-19	32-6	14-4 (3rd)	Champion	1st	4th	NCAA Elite Eight	Mike Krzyzewski	Javin DeLaurier, Jack White
2019-20	25-6	15-5 (4th)	Quarterfinalist**	11th	8th	**	Mike Krzyzewski	Javin DeLaurier, Tre Jones, Justin Robinson, Jack White
2020-21	13-11	9-9 (10th)	Quarterfinalist***				Mike Krzyzewski	None

^{* -} Mike Krzyzewski coached the first 12 games before leaving the team after back surgery and exhaustion. Pete Gaudet coached the final 19 games as interim head coach. Coaching records reflect this situation. Duke moved from the Southern Conference to the Atlantic Coast Conference prior to the 1953-54 season.

^{** -} Postseason canceled due to COVID-19 pandemic

 $^{^{***}}$ - Duke reached the quarterfinals before having to withdraw due to the University's COVID-19 protocols

1905-			
Recor			
	Coach: W.W. "Cap" Card	211	- "
Date	Opponent Wales Faces to	Site	Result
M 2	Wake Forest	H	L 10 24
M 16	Wake Forest	A	L 5 15
	Trinity Park	U	W 28 18
	Trinity Park	U	L 16 19
	Trinity Park	U	W 19 13
1906- Recor	- ·		
Head (Coach: W.W. "Cap" Card	211	- "
Date	Opponent	Site	Result
	Trinity Park	U	W 24 1
	Wake Forest	U U	L 6 8
	Littleton HS	U	W 62 1 W 38 6
	Trinity Park		
	Guilford Wake Forest	U	W 20 1 L 5 22
1907- Recor			
	Coach: W.W. "Cap" Card		
Date	Opponent	Site	Result
	Trinity Park	U	W 24 1
	Littleton HS	U	W 42 10
	Wake Forest	U	L 11 20
	Wake Forest	U	L 11 20
	Littleton HS	U	L 3 11
	Portsmouth YMCA	U	W 31 10
1000			
1908- Recor			
	Coach: W.W. "Cap" Card		
Date		Site	Result
	Trinity Park	U	W 38 5
	Winston YMCA	Ü	W 19 16
	Charlotte YMCA	U	W 25 22
	Winston YMCA	U	W 44 3
	Wake Forest	U	W 22 14
	Wake Forest	U	L 5 30
	Davidson	U	W 22 8
	Durham YMCA	U	W 34 4
	Durham YMCA	U	W 31 3
1909-	10		
Recor	d: 4-4		
Head (Coach: W.W. "Cap" Card		
Date	Opponent	Site	Result
	Guilford	U	L 8 25
	Charlotte	U	W 14 13
	Charlotte	U	L 12 17
	Statesville	U	W 12 8
	Furman	U	W 85 5
	Wake Forest	U	L 18 26
	Columbus YMCA	U	L 15 34
	Portsmouth YMCA	U	W 46 18
1910-1	11		
Recor			
	Coach: W.W. "Cap" Card		
Date	Opponent	Site	Result
	Charlotte YMCA	U	L 27 28
	Charlotte YMCA	U	L 21 28
	Charlotte	U	W 54 12
	Charlotte	U	W 39 17
	Tennessee	U	W 51 25
	VMI	U	W 52 17
	Virginia	U	L 18 24
Recor			
Recor Head (Coach: W.W. "Cap" Card		
Recor Head (<i>Date</i>	Opponent	Site	Result
Recor Head (<i>Date</i> D 13	Opponent Elon	U	W 47 12
Recor Head (Date D 13 J 11	Opponent Elon William & Mary	U	W 47 12 W 52 16
Recor Head (Date D 13 J 11 F 1	Opponent Elon William & Mary Guilford	U U U	W 47 12 W 52 16 W 14 12
Recor Head (Date D 13 J 11 F 1 F 9	Opponent Elon William & Mary Guilford NC State	U U U	W 47 12 W 52 16 W 14 12 W 31 28
Recor Head (Date D 13 J 11 F 1 F 9 F 16	Opponent Elon William & Mary Guilford NC State Virginia Tech	U U U U	W 47 12 W 52 16 W 14 12 W 31 28 W 37 32
Date D 13 J 11 F 1	Opponent Elon William & Mary Guilford NC State	U U U	W 47 12 W 52 16 W 14 12 W 31 28

1912-	13					
	d: 11-8					
	Coach: J.E. Brinn					
Date	Opponent		Site	Res	sult	
	Durham YMCA		Н	L	13	28
	Asheville YMCA		Α	W	29	2
	Asheville YMCA		A	L	16	2
	Wofford		A	W	47	12
	Charlotte YMCA		A	L	25	28
	Charlotte YMCA		A	W	21	10
	Durham YMCA		H	W	28	25
	Elon		Н	W	46	12
	Washington & Lee		A	L	15	9(
	VMI		A	L	10	28
	Virginia		A	L	12	33
	Georgetown		A	L	22	3
	Catholic		A	L	27	55
	Emory & Henry		H	W	36	15
	NC State		A	W	22	18
	Wake Forest		H	W	25	10
	Wake Forest		A	W	16	15
	Virginia Tech NC State		H H	W	23 32	16
	Coach: Noble L. Clay Opponent		Site	Res	sult	
	Opponent '		Site H		s ult 30	15
Date	,		Site H A	Res W	30 23	
Date	Opponent Elon		Н	W	30	25
Date	Opponent Elon Elon		H A	W L	30 23 20 22	25
Date	Opponent Elon Elon Asheville YMCA		H A A	W L W	30 23 20	25 19 37
Date	Opponent Elon Elon Asheville YMCA Asheville YMCA Wofford Charlotte YMCA		H A A A A	W L W L W	30 23 20 22 50 31	25 19 32 15 32
Date	Opponent Elon Elon Asheville YMCA Asheville YMCA Wofford Charlotte YMCA Charlotte YMCA		H A A A A A	W L W L W	30 23 20 22 50 31 26	25 15 37 15 37 28
Date	Opponent Elon Elon Asheville YMCA Asheville YMCA Wofford Charlotte YMCA Charlotte YMCA Durham YMCA		H A A A A A H	W L W L L L	30 23 20 22 50 31 26 24	2! 1! 3: 1! 3: 2! 2:
Date	Opponent Elon Asheville YMCA Asheville YMCA Wofford Charlotte YMCA Charlotte YMCA Durham YMCA South Carolina		H A A A A A H	W L W L L L	30 23 20 22 50 31 26 24 46	25 15 32 15 32 28 27
Date	Opponent Elon Asheville YMCA Asheville YMCA Wofford Charlotte YMCA Charlotte YMCA Durham YMCA South Carolina Charlotte YMCA		H A A A A A H H H H	W L W L L L U	30 23 20 22 50 31 26 24 46 61	25 15 32 15 32 28 27 10
Date	Opponent Elon Elon Asheville YMCA Asheville YMCA Wofford Charlotte YMCA Charlotte YMCA Durham YMCA South Carolina Charlotte YMCA Roanoke		H A A A A A H H H	W L W L L L W W	30 23 20 22 50 31 26 24 46 61 42	255 199 322 255 271 131 155
Date D 15	Opponent Elon Elon Asheville YMCA Asheville YMCA Wofford Charlotte YMCA Charlotte YMCA Durham YMCA South Carolina Charlotte YMCA Roanoke Durham YMCA		H A A A A A H H H A	W L W L L L W W	30 23 20 22 50 31 26 24 46 61 42	25 19 32 15 32 28 27 13 15 15 15 15 15 15 15 15 15 15 15 15 15
D 15	Opponent Elon Asheville YMCA Asheville YMCA Wofford Charlotte YMCA Durham YMCA South Carolina Charlotte YMCA South Carolina Charlotte YMCA Roanoke Durham YMCA Virginia		H A A A A A A A H H H N	W L W L L L W W W	30 23 20 22 50 31 26 24 46 61 42 19	25 19 32 25 27 13 15 15 33 55
D 15 F 10 F 11	Opponent Elon Asheville YMCA Asheville YMCA Wofford Charlotte YMCA Charlotte YMCA Durham YMCA South Carolina Charlotte YMCA Roanoke Durham YMCA Virginia Raleigh YMCA		H A A A A A A H H H A N A	W L W L L L L W W W W W W	30 23 20 22 50 31 26 24 46 61 42 19 21 23	25 19 32 15 32 25 13 15 15 15 15 15 15 15 15 15 15 15 15 15
Date D 15 F 10 F 11 F 12	Opponent Elon Elon Asheville YMCA Asheville YMCA Wofford Charlotte YMCA Durham YMCA South Carolina Charlotte YMCA Roanoke Durham YMCA Virginia Raleigh YMCA Wake Forest		H A A A A A A H H H A A A A	W L W L L W L L L W W W L L L L W W L L L L L W W L L L L L W L L L L L W L L L L W L L L L W L L L L W L L L L L W L	30 23 20 22 50 31 26 24 46 61 42 19 21 23 23	25 19 32 28 27 13 15 15 15 15 15 15 15 15 15 15 15 15 15
Date D 15 F F 10 F 11 F 12 F F 13	Opponent Elon Elon Asheville YMCA Asheville YMCA Wofford Charlotte YMCA Charlotte YMCA Durham YMCA South Carolina Charlotte YMCA Roanoke Durham YMCA Virginia Raleigh YMCA Wake Forest Greensboro YMCA		H A A A A A A H H H A A A A A A A A A A	W L W L L W L L W W W U L U W W W W U U U W W W W	30 23 20 22 50 31 26 24 46 61 42 19 21 23 23 30	255 199 322 282 271 133 139 159 159 159 159 159 159 159 159 159 15
Date D 15 F 10 F 11 F 12 F 13	Opponent Elon Asheville YMCA Asheville YMCA Wofford Charlotte YMCA Durham YMCA South Carolina Charlotte YMCA Virginia Raleigh YMCA Wake Forest Greensboro YMCA Guilford		H A A A A A A H H H A A A A	W L W L L W L L L W W W L L L L W W L L L L L W W L L L L L W L L L L L W L L L L W L L L L W L L L L W L L L L L W L	30 23 20 22 50 31 26 24 46 61 42 19 21 23 23 30 8	255 199 322 257 133 159 159 33 257 357 357 357 357 357 357 357 357 357 3
Date D 15 F F 10 F 11 F 12 F F 13	Opponent Elon Asheville YMCA Asheville YMCA Wofford Charlotte YMCA Charlotte YMCA Durham YMCA South Carolina Charlotte YMCA Roanoke Durham YMCA Virginia Raleigh YMCA Wake Forest Greensboro YMCA Guilford NC State		H A A A A A A A H H H A A N A A A A A A	W L W L L W W L L U W W W L L U W U L U U U U	30 23 20 22 50 31 26 24 46 61 42 19 21 23 23 30	15 25 15 32 25 27 13 15 15 15 15 15 15 15 15 15 15 15 15 15
Date D 15 F F 10 F 11 F 12 F F 13	Opponent Elon Asheville YMCA Asheville YMCA Wofford Charlotte YMCA Durham YMCA South Carolina Charlotte YMCA Virginia Raleigh YMCA Wake Forest Greensboro YMCA Guilford		H A A A A A A H H A N A A A N A A A H H H H	W L W L L U W W U L U W W W U L U W W W U U U W W W U U W W W U U W W W W U U W W W W W U U W	30 23 20 22 50 31 26 24 46 61 42 19 21 23 30 8 35	255 199 322 257 133 159 159 33 257 357 357 357 357 357 357 357 357 357 3
7 10 17 11 17 12 13	Opponent Elon Asheville YMCA Asheville YMCA Wofford Charlotte YMCA Charlotte YMCA Durham YMCA South Carolina Charlotte YMCA Roanoke Durham YMCA Virginia Raleigh YMCA Wake Forest Greensboro YMCA Guilford NC State Guilford	10T	H A A A A A A H H H A A N A A A H H H H	W L W L L W W U L U W W W U U U W W W W	30 23 20 22 50 31 26 24 46 61 42 19 21 23 23 30 8 35 24	288 28 28 28 28 28 28 28 28 28 28 28 28
7 10 11 12 12 13 14	Opponent Elon Elon Asheville YMCA Asheville YMCA Wofford Charlotte YMCA Charlotte YMCA Durham YMCA South Carolina Charlotte YMCA Roanoke Durham YMCA Virginia Raleigh YMCA Wake Forest Greensboro YMCA Guilford NC State Guilford Wake Forest NC State	10T	H A A A A A A A H H H H H	W L W U L U W W U L U W W W U L U W W W W	30 23 20 22 50 31 26 24 46 61 42 19 21 23 23 30 8 35 24 28	2! 1! 3: 3: 2: 2: 1: 1: 1: 3: 5: 1! 3: 3: 2: 2: 3: 3: 3: 3: 4: 4: 4: 4: 4: 4: 4: 4: 4: 4: 4: 4: 4:
Date D 15 F 10 F 11 F 12 F 13 F 14	Opponent Elon Elon Asheville YMCA Asheville YMCA Wofford Charlotte YMCA Charlotte YMCA Durham YMCA South Carolina Charlotte YMCA Roanoke Durham YMCA Virginia Raleigh YMCA Wake Forest Greensboro YMCA Guilford NC State Guilford Wake Forest NC State 15 d: 10-10	10T	H A A A A A A A H H H H H	W L W U L U W W U L U W W W U L U W W W W	30 23 20 22 50 31 26 24 46 61 42 19 21 23 23 30 8 35 24 28	288 28 28 28 28 28 28 28 28 28 28 28 28
D 15 F 10 F 11 F 12 F 13 F 14	Opponent Elon Elon Asheville YMCA Asheville YMCA Wofford Charlotte YMCA Durham YMCA South Carolina Charlotte YMCA Roanoke Durham YMCA Virginia Raleigh YMCA Wake Forest Greensboro YMCA Guilford MC State Guilford Wake Forest NC State 15 d: 10-10 Coach: Noble L. Clay	10T	H A A A A A A H H H A A N A A A H H H H	W L W L L W W W U L U W W W U U U W W W U U U W W W W	30 23 20 22 50 31 26 24 46 61 42 19 21 23 23 30 8 35 24 24 33	255 25 25 25 25 25 25 25 25 25 25 25 25
D 15 F 10 F 11 F 12 F 13 F 14	Opponent Elon Elon Asheville YMCA Asheville YMCA Wofford Charlotte YMCA Charlotte YMCA Durham YMCA South Carolina Charlotte YMCA Roanoke Durham YMCA Virginia Raleigh YMCA Wake Forest Greensboro YMCA Guilford NC State Guilford Wake Forest NC State 15 d: 10-10 Coach: Noble L. Clay Opponent	10T	H A A A A A H H H H H H H H H H H H H H	W L W U L L U W W W U L U W W W W W W W	30 23 20 22 50 31 26 24 46 61 42 19 21 23 23 30 8 35 24 28 33	25 19 32 15 32 25 10 10 11 15 33 22 35 22 15 14 25 25 27 15 26 27 15 27 27 27 27 27 27 27 27 27 27 27 27 27
D 15 F 10 F 11 F 12 F 13 F 14	Opponent Elon Elon Asheville YMCA Asheville YMCA Wofford Charlotte YMCA Durham YMCA South Carolina Charlotte YMCA Roanoke Durham YMCA Virginia Raleigh YMCA Wake Forest Greensboro YMCA Guilford MC State Guilford Wake Forest NC State 15 d: 10-10 Coach: Noble L. Clay	10T	H A A A A A A H H H A A N A A A H H H H	W L W L L W W W U L U W W W U U U W W W U U U W W W W	30 23 20 22 50 31 26 24 46 61 42 19 21 23 23 30 8 35 24 24 33	2! 1! 3: 3: 2: 2: 1: 1: 1: 3: 5: 1! 3: 3: 2: 2: 3: 3: 3: 3: 4: 4: 4: 4: 4: 4: 4: 4: 4: 4: 4: 4: 4:

Date	Opponent .	Site	Res	sult	
	VMI	U	L	15	33
	Roanoke	U	L	19	31
	Guilford	U	W	43	25
	Virginia	N	L	24	51
	NC State	U	W	46	27
	Guilford	U	W	58	36
	Elon	U	L	16	17
	Elon	U	L	16	18
	Virginia	A	L	18	52
	Washington & Lee	A	L	22	31
	Durham YMCA	Н	W	18	15
	Durham YMCA	Н	W	28	16
	Virginia Tech	U	L	19	29
	Statesville AC	U	W	33	30
	Charleston YMCA	U	W	46	37
	Charleston YMCA	U	L	25	27
	Wake Forest	U	W	28	27
	Carson-Newman	U	W	70	4
	Wake Forest	U	L	12	23
	NC State	U	W	28	17

1915- Recor	d: 9-11				
Head	Coach: Bob Doak				
Date	Opponent	Site	Res	sult	
D 10	Durham YMCA	Н	W	37	24
D 17	Davidson	A	L	23	27
D 18	Charlotte YMCA	A	W	34	30
D 19	Asheville YMCA	A	L	25	32
D 20	Asheville YMCA	A	W	42	37
D 21	Statesville	A	L	28	31
J 13	Statesville	Н	W	45	13
J 20	Elon	Н	W	37	22

	Wake Forest	Н	L	26	28
F 8	Cardinal A.C.	Α	L	28	45
F 9	Washington & Lee	Α	L	19	33
F 10	VMI	Α	L	20	34
F 11	Virginia	Α	L	31	34
F 15	Davidson	Н	W	38	22
F 19	Elon	Α	L	19	23
F 23	NC State	Н	W	31	24
F 25	Wake Forest	Α	L	28	40
F 26	NC State	Α	L	25	27
F 29	Guilford	Н	W	61	28
One gar	me missing (1-0 record)				

1916-17 Record: 20-4 Head Coach: Chick Doak

Date	Opponent		Site	Res	sult	
	Durham YMCA		U	W	35	13
	Durham YMCA		U	W	48	31
	Statesville AC		U	W	58	11
	Charlotte YMCA		U	W	41	25
	Charlotte YMCA		U	W	37	20
	Asheville YMCA		U	W	48	24
	Asheville YMCA		U	W	31	26
	High Point AC		U	W	63	19
	Church Hill AC		U	W	72	16
	Elon		U	W	33	21
	Wake Forest		U	W	39	20
	Elon		U	W	33	29
	Stetson		U	L	37	43
	Davidson		U	W	32	26
	NC State		U	W	32	24
	Washington & Lee		U	L	18	20
	VMI		U	W	31	29
	Staunton Military		U	W	27	24
	Virginia		А	W	37	34
	Georgetown		U	W	36	24
	Catholic		U	L	24	26
	NC State		U	L	14	16
	VMI		U	W	42	24
	NC State	FORFEIT	U	W	2	0

1917-18 Record: 10-5 Head Coach: Chick Doak

IIcau	Cuacii. Cilick Duak				
Date	Opponent	Site	Res	ult	
	NC State	U	W	35	26
	Guilford	U	W	40	32
	Emory & Henry	U	W	75	27
	NC State	U	L	18	28
	VMI	U	L	26	5
	Washington & Lee	U	W	24	16
	Staunton Military	U	L	28	29
	Virginia	Α	W	32	25
	Elon	U	W	22	1
	Guilford	U	W	28	2
	Elon	U	W	40	27
	Davidson	U	W	30	24
	NC State	U	L	10	15
T	man minning (1.1 record)				

Two games missing (1-1 record)

1918-19 Record: 6-5 Head Coach: H.P. Cole

Date		Opponent	Site	Res	ult	
J	17	Durham YMCA	Н	W	39	34
J	24	Wake Forest	Н	W	41	20
F	4	NC State	Α	L	18	28
F	6	Guilford	Н	W	47	19
F	11	NC State	Н	W	22	19
F	14	Elon	Α	W	12	5
F	15	Guilford	Α	W	27	18
F	18	Davidson	Н	L	19	20
F	24	Virginia	Α	L	16	47
F	25	Washington & Lee	Α	L	17	38
F	26	VMI	A	L	19	32

1919-20 Record: 10-4
Head Coach: W.J. Rothensies
Date Opponent
D 12 Durham YMCA
J 8 Durham YMCA
J 12 Guilford
 Site
 Result

 H
 W
 26
 19

 H
 W
 32
 22

 A
 W
 22
 20

 A
 W
 18
 16

 H
 W
 28
 22

 H
 L
 25
 36
 10T A J 13 Elon J 17 NC State J 24 North Carolina

J 26	Guilford	Н	W	36	15
F 23	Virginia	A	L	20	28
F 24	Washington & Lee	A	L	12	30
F 26	Lynchburg	A	W	32	23
F 28	VMI	A	L	13	46
M 1	North Carolina	A	W	19	18
M 12	NC State	A	W	25	24
One ga	me missing (1-0 record)				

1920-21 Record: 9-6 Hoad Coach: Floyd Egan

Date	Opponent Site		Result		
	Guilford	Н	W		
J 13	South Carolina	Н	W	40	12
	NC State	Н	W	33	11
J 26	North Carolina	Н	W	25	22
	Florida State	U	W		
	Washington & Lee	A	L		
F 8	Florida	Н	W	49	21
	Wake Forest	A	W	27	20
	VMI	A	L		
F 21	Virginia	A	L	15	34
	Virginia Tech	A	L		
F 23	North Carolina	Н	L	12	44
F 0F	11	- 11	141	2.4	22

North Carolina N1 - Raleigh Auditorium, Raleigh, N.C.

Virginia

NC State

1921-22 Record: 6-12

F 25

M 5

Head Coach: James Baldwin Site Result Date Opponent South Carolina 41 25 J 13 Н W 19 10 J 21 NC State W 23 J 25 Wake Forest W 31 22 24 J 31 Wake Forest F 4 North Carolina 22 38 Elon 29 30 18 Davidson W 24 F 9 Guilford Н W 38 24 F 13 Davidson 32 29 F 14 Georgia 19 F 15 Georgia Tech 16 17 Atlanta AC 19 F 18 Alabama 16 28 F 20 Florida 10T 26 33 Durham YMCA 22 NC State Н 23 28 Durham YMCA Н W 37 26

1922-23 Record: 15-7

Head Coach: J.S. Burbage

North Carolina

Opponent	Site	Res	sult	
Camp Bragg	U	L	26	28
Winston YMCA	U	W	49	26
Durham YMCA	U	L	17	25
Camp Bragg	U	W	30	21
Statesville	U	W	28	26
Lynchburg Elks	U	W	35	27
Durham YMCA	U	L	33	37
Newberry	U	W	40	33
Lenoir	U	W	49	20
Wake Forest	U	L	18	30
North Carolina	Н	L	19	20
Davidson	U	W	39	27
Lynchburg	U	W	36	33
Virginia	Α	L	25	28
Richmond	U	W	30	22
Virginia Tech	U	W	34	33
North Carolina	Α	L	32	35
Virginia	Н	W	37	24
NC State	U	W	32	2
Wake Forest	U	W	36	26
Guilford	U	W	45	32
NC State	U	W	31	20
	Camp Bragg Winston YMCA Durham YMCA Camp Bragg Statesville Lynchburg Elks Durham YMCA Newberry Lenoir Wake Forest North Carolina Davidson Lynchburg Virginia Richmond Virginia Tech North Carolina Virginia Virginia NC State Wake Forest Guilford	Camp Bragg U Winston YMCA U Durham YMCA U Camp Bragg U Statesville U Lynchburg Elks U Durham YMCA U Newberry U Lenoir U Wake Forest U North Carolina H Davidson U Lynchburg U Virginia A Richmond U Virginia Tech U North Carolina A Virginia H NC State U Wake Forest U Guilford U	Camp Bragg U L Winston YMCA U W Durham YMCA U L Camp Bragg U W Statesville U W Lynchburg Elks U W Durham YMCA U L Newberry U W Lenoir U W Wake Forest U L North Carolina H L Davidson U W Lynchburg U W Virginia A L Virginia A L Worth Carolina A L Virginia A L Virginia A L Worth Carolina A L Worth Carolina A L Worth Carolina A L Wirginia H W Worth Carolina C U Wake Forest U W <td>Camp Bragg U L 26 Winston YMCA U W 49 Durham YMCA U L 17 Camp Bragg U W 30 Statesville U W 35 Lynchburg Elks U W 35 Durham YMCA U L 33 Newberry U W 40 Lenoir U W 49 Wake Forest U L 18 North Carolina H L 19 Davidson U W 39 Lynchburg U W 36 Virginia A L 25 Richmond U W 30 Virginia Tech U W 34 North Carolina A L 32 Virginia H W 37 NC State U W 36 Wake Forest</td>	Camp Bragg U L 26 Winston YMCA U W 49 Durham YMCA U L 17 Camp Bragg U W 30 Statesville U W 35 Lynchburg Elks U W 35 Durham YMCA U L 33 Newberry U W 40 Lenoir U W 49 Wake Forest U L 18 North Carolina H L 19 Davidson U W 39 Lynchburg U W 36 Virginia A L 25 Richmond U W 30 Virginia Tech U W 34 North Carolina A L 32 Virginia H W 37 NC State U W 36 Wake Forest

DUKE BEGINS PLAY IN ALUMNI MEMORIAL GYMNASIUM

1923-24 Record: 19-6

Head Coach: IC Burbago

	Opponent	Site	Res		
D 15	Fort Bragg	U	W	60	23
	Norfolk YPC	U	W	31	28
	Richmond Blues	U	W	36	33

	Mercer	U	W	29	25
	Durham Elks	U	W	43	36
	Guilford	U	W	30	17
	Fort Bragg	U	W	58	10
	Richmond Blues	U	W	38	32
J 25	Wake Forest	Н	W	26	22
	NC State	Н	W	35	23
J 31	North Carolina	Α	L	20	31
	Statesville AC	U	W	40	28
	Davidson	U	W	40	30
	Furman	U	W	32	29
	South Carolina	U	L	19	36
	Mercer	U	L	18	31
	Sanford	Α	W	38	16
	Alabama	Α	L	25	45
	Birmingham AC	Α	L	32	35
	South Carolina	U	W	43	24
F 19	North Carolina	Н	L	20	23
	Wake Forest	U	W	26	24
	NC State	U	W	32	15
	Elon	U	W	33	24
	Elon	U	W	34	19

TRINITY COLLEGE RENAMED DUKE UNIVERSITY

1924-25 Record: 4-9

18 55

34 27 W

W 24 22

Н

N1

Н

23 29

Head Coach: George Buchheit

Date	Opponent Sit		Res	sult	
J 9	Davidson	A	L	25	27
	Davidson	A	L	22	39
J 12	Guilford	Н	W	34	22
J 17	NC State	A	L	22	29
J 24	North Carolina	Н	L	21	25
J 31	Wake Forest	A	L	18	43
	Davidson	Н	L	18	22
F 5	William & Mary	A	L	15	23
F 7	Richmond	A	L	25	35
F 11	William & Mary	Н	W	21	16
F 14	North Carolina	A	L	18	34
	Durham Elks	Н	W	48	38
F 24	Wake Forest	Н	W	28	25

1925-26 Record: 8-12

Head Coach: George Buchheit

Date	Opponent	Site	Result			
	Durham YMCA	U	L	24	30	
	Alumni	U	W	44	29	
	Durham YMCA	U	W	34	31	
J 8	Davidson	U	L	31	32	
	Furman	U	W	28	18	
	South Carolina	U	W	36	22	
J 14	Clemson	Н	W	46	12	
	Wake Forest	U	L	24	27	
	NC State	U	L	27	28	
J 23	North Carolina	A	L	22	38	
J 30	NC State	U	L	24	32	
F 1	Guilford	U	L	30	35	
	Lynchburg	U	W	36	31	
	Wake Forest	U	L	18	33	
	Lynchburg	U	W	29	27	
	George Washington	U	L	32	42	
	Maryland	U	L	20	40	
	Richmond	U	L	30	42	
F 20	North Carolina	Н	L	21	44	
	Davidson	U	W	32	30	

1926-27 Record: 4-10

Head Coach: George Buchheit

Opponent	Site	e Result			
NC State	U	L	22	36	
Wake Forest	U	L	14	41	
North Carolina	Н	L	33	40	
Davidson	U	W	39	24	
Virginia Tech	U	W	31	18	
Virginia	Н	L	24	34	
Virginia	A	W	36	26	
Washington & Lee	U	L	20	31	
VMI	U	W	22	19	
NC State	U	L	23	29	
Wake Forest	U	L	27	36	
North Carolina	A	L	21	35	
Davidson	U	L	42	49	
Durham YMCA	U	L	27	34	
	NC State Wake Forest North Carolina Davidson Virginia Tech Virginia Washington & Lee VMI NC State Wake Forest North Carolina Davidson	NC State U Wake Forest U North Carolina H Davidson U Virginia Tech U Virginia H Virginia A Washington & Lee U VMI U NC State U Wake Forest U North Carolina A Davidson U	NC State U L Wake Forest U L North Carolina H L Davidson U W Virginia Tech U W Virginia H L Virginia A W Washington & Lee U L VMI U W NC State U L Wake Forest U L North Carolina A L Davidson U L	NC State U L 22 Wake Forest U L 14 North Carolina H L 33 Davidson U W 39 Virginia Tech U W 31 Virginia H L 24 Virginia A W 36 Washington & Lee U L 20 VMI U W 22 NC State U L 23 Wake Forest U L 27 North Carolina A L 21 Davidson U L 42	

1927-28 Record: 9-5

Hoad Coach: Goorgo Buchhoit

Date	Opponent	Site	Res	sult	
J 11	Davidson	U	W	46	27
J 12	South Carolina	U	W	39	32
	NC State	U	W	32	29
	Georgia	U	W	49	44
	Wake Forest	U	W	45	17
F 4	North Carolina	A	L	14	27
F 7	Virginia Tech	A	W	34	3
F 8	Washington & Lee	A	W	53	4
F 11	North Carolina	Н	L	23	32
F 14	Wake Forest	U	W	37	34
	Virginia	Α	L	34	44
	Georgetown	U	L	40	55
F 20	NC State	U	L	27	37
F 22	Davidson	U	W	51	33

EDDIE CAMERON ERA BEGINS

1928-29

Record: 12-8

Head Coach: Eddie Cameron

Date	Opponent Site		Result			
	Georgetown	U	L	33	48	
	Navy	U	L	38	49	
	Virginia	Α	L	23	35	
	Wake Forest	U	W	43	34	
	South Carolina	U	W	45	35	
	NC State	U	L	26	40	
	Virginia Tech	U	W	44	27	
F 2	North Carolina	Н	W	36	20	
	Mercer	U	W	47	43	
	Georgia	U	L	22	24	
	South Carolina	U	W	44	39	
	Davidson	U	L	40	47	
	NC State	U	W	32	22	
	Wake Forest	U	W	35	21	
F 16	North Carolina	A	L	24	27	
	Davidson	U	W	33	25	
M 1	Alabama	N1	W	38	32	
M 2	North Carolina	N1	W	34	17	
M 4	Georgia	N1	W	43	37	
M 5	NC State	N1	L	35	43	
N1 - Sou	uthern Conference Tournament, Municipa	l Auditorium, Atla	nta, G	а.		

1929-30 Record: 18-2

Head Coach: Eddie Cameron

te	Opponent	Site	Res	ult	
	Virginia	Α	W	65	32
9	Maryland	Α	W	28	27
	Navy	Α	W	47	29
	Washington & Lee	Н	L	29	33
	Wake Forest	U	W	49	22
	NC State	U	W	35	3
	North Carolina	Α	W	35	14
	Wake Forest	U	W	37	30
	NC State	U	W	33	26
	Davidson	U	W	33	30
	South Carolina	U	W	33	26
	Loyola, Chicago	Н	W	30	27
5	North Carolina	Н	W	37	36
	Washington & Lee	U	W	30	29
20	Maryland	U	W	39	26
	Davidson	U	W	45	2
28	Louisiana State	N1	W	43	34
	Georgia Tech	N1	W	44	35
3	Kentucky	N1	W	37	32
1	Alabama	N1	L	24	3
Souti	hern Conference Tournament, Municipal Auditor	ium, Atla	nta, G	а.	
1	Alabama	N1	Ĺ	24	

DUKE BEGINS PLAY IN CARD GYMNASIUM

1930-31 Record: 14-7

Head Coach: Eddie Cameron

Date	Opponent	Site	Res	sult	
	Villanova	U	L	21	22
	Randolph-Macon	U	W	48	18
	Wake Forest	U	W	44	27
	Wofford	U	W	43	24
	South Carolina	U	W	44	16
J 15	Maryland	U	L	24	32
	Temple	U	L	27	44
	Navy	U	W	41	27
	NC State	U	L	19	24
J 31	North Carolina	Н	W	30	18

	Davidson	U	W	27	18
	Virginia	Α	W	43	31
	NC State	U	L	23	26
	Vanderbilt	U	W	50	44
	Tennessee	U	L	25	36
F 14	North Carolina	Α	W	34	23
	Wake Forest	U	W	25	22
	Davidson	U	W	31	17
	Sewanee	U	W	65	22
F 27	Clemson	N1	W	31	27
F 28	Kentucky	N1	L	30	35

N1 - Southern Conference Tournament, Municipal Auditorium, Atlanta, Ga.

1931-32

Record: 14-11 Head Coach: Eddie Cameron

Head	Coach: Eddie Cameron	1					
Date	Opponent			Site	Res	ult	
D 17	Baltimore			Α	L	24	30
D 18	Georgetown			Α	L	26	36
D 19	Catholic			Α	W	41	29
J 8	Wake Forest			Н	W	23	16
J 9	William & Mary	10T		Н	W	28	20
J 13	Army West Point			Α	L	23	25
J 14	Crescent AC			Α	L	31	44
J 15	Navy			Α	L	25	36
J 23	NC State			Н	W	28	18
J 29	Davidson			Н	W	21	6
J 30	North Carolina			Α	L	20	37
F 1	Davidson			Α	W	33	20
F 4	Washington & Lee			Α	W	30	27
F 5	VMI			Α	W	41	26
F 6	Kentucky			Α	L	30	37
F 8	Tennessee	10T		Α	L	31	32
F 11	Wake Forest			Н	W	32	25
F 13	North Carolina			Н	W	24	18
F 16	NC State			Α	W	25	21
F 18	Washington & Lee			Н	L	12	21
F 19	VMI			Н	W	45	25
F 20	Maryland	10T		Н	L	18	20
F 26	Vanderbilt			N1	W	44	32
F 27	Florida			N1	W	33	22
F 29	Georgia			N1	L	32	43
M1 - Co.	thorn Conforance Tournan	nont Mun	icinal Auditoria	ım Atla	nta C	2	

N1 - Southern Conference Tournament, Municipal Auditorium, Atlanta, Ga.

1932-33

Record: 17-5

Head (Coach: Eddie Cameron				
Date	Opponent	Site	Res	sult	
D 15	Baltimore	Α	W	38	34
D 16	Georgetown	Α	W	35	30
D 17	George Washington	Α	W	35	34
J 6	Furman	Н	W	31	28
J 9	Davidson	Α	W	58	14
J 10	Wake Forest	Н	W	33	24
J 12	Maryland	Α	L	28	30
J 14	Navy	Α	L	22	44
J 17	Wake Forest	Α	W	34	16
J 21	NC State	Α	W	36	29
J 28	VMI	Н	W	41	20
J 31	North Carolina	Н	W	36	32
F 2	Washington & Lee	Α	W	49	25
F 3	VMI	Α	W	31	15
F 4	Virginia Tech	Α	W	31	25
F 7	Davidson	Н	W	44	28
F 11	North Carolina	Α	W	31	24
F 14	NC State	Н	L	28	40
F 18	South Carolina	Α	L	23	46
F 24	Virginia	N1	W	38	24
F 25	Washington & Lee	N1	W	41	32
F 27	South Carolina	N1	L	21	33

N1 - Southern Conference Tournament, Raleigh Auditorium, Raleigh, N.C.

1933-34

Record: 18-6
Head Coach: Eddie Cameron

Head	Coach: Eddie Cameron				
Date	Opponent	Site	Res	ult	
D 14	Catholic	Α	L	31	33
D 15	Baltimore	A	W	33	25
J 4	Clemson	Н	W	36	23
J 6	Wake Forest	Н	W	38	29
J 8	Davidson	A	W	40	35
J 10	Army West Point	A	W	27	25
J 11	Maryland	A	L	33	37
J 13	Navy	A	W	29	23
J 17	NC State	A	W	33	29
J 18	VMI	Н	W	41	20
J 20	Virginia	Н	W	26	17
J 30	Washington & Lee	Н	W	41	37
F 3	North Carolina	A	L	21	25

F 5	Washington & Lee	Α	W	41	27
F 6	VMI	Α	W	45	32
F 7	Virginia Tech	Α	W	45	15
F 10	Wake Forest	Α	W	37	21
F 12	Davidson	Н	W	57	26
F 16	North Carolina	Н	L	25	30
F 20	South Carolina	Н	L	23	28
F 24	NC State	Н	W	41	34
M 1	VMI	N1	W	35	14
M 2	North Carolina	N1	W	21	18
M 3	Washington & Lee	N1	L	29	30

N1 - Southern Conference Tournament, Raleigh Auditorium, Raleigh, N.C.

1934-35

Record: 18-8

Head Coach: Eddie Cameron

iicaa	outen. Laure cameron						
Date	Opponent -		Site	Res	Result		
D 17	South Carolina		A	L	23	24	
D 18	Florida		Α	W	55	27	
D 19	Florida		Α	L	21	40	
J 2	Davidson		N1	W	39	35	
J 4	Wofford		Н	W	40	33	
J 7	Wake Forest		Н	W	47	30	
J 9	Army West Point		Α	W	34	16	
J 11	Maryland		Α	W	48	39	
J 14	Virginia		Н	W	30	20	
J 15	NC State		Α	L	25	28	
J 18	Catholic		Н	L	25	31	
J 26	Virginia Tech		Н	W	32	25	
F 1	VMI		Н	L	27	32	
F 2	Washington & Lee		Н	W	31	27	
F 5	North Carolina		Н	W	33	27	
F 7	Virginia Tech		Α	W	27	19	
F 8	Washington & Lee		Α	W	33	30	
F 9	VMI		Α	W	28	27	
F 12	Davidson		Н	W	35	34	
F 16	North Carolina		Α	L	20	24	
F 18	Wake Forest		Α	W	37	21	
F 21	South Carolina		Н	W	37	34	
F 23	NC State		Н	W	35	28	
F 28	Virginia		N	W	39	32	
M 1	Washington & Lee		N2	L	27	31	
M 6	Navy	10T	Α	L	38	44	

N1 - Winston-Salem, N.C.

N2 - Southern Conference Tournament, Raleigh Auditorium, Raleigh, N.C.

1935-36

Record: 20-6

Head Coach: Eddie Cameron

D 9 Durham YMCA A W 57 23 D 10 High Point A W 50 22 D 12 Catham Mills A W 39 36 D 18 Catholic A W 39 36 D 19 Baltimore A W 49 29 J 2 Elon H W 58 42 J 3 Yale H W 52 28 J 6 Wofford H W 36 28 J 8 Davidson A W 46 24 J 10 Wake Forest H W 37 19 J 11 Viriginia H W 45 29 J 25 NC State A W 40 26 J 30 Viriginia Tech H W 40 20 F 1 Maryland A W 42 28	Date	Opponent	Site	Res	ult	
D 12 Catham Mills A W 73 27 D 18 Catholic A W 39 36 D 19 Baltimore A W 49 29 J 2 Elon H W 58 42 J 3 Yale H W 52 17 J 6 Wofford H W 36 28 J 8 Davidson A W 46 24 J 10 Wake Forest H W 37 29 J 11 Virginia H W 45 29 J 14 Princeton A W 40 26 J 15 Army West Point A W 31 29 J 25 NC State A L 34 38 F 1 Maryland A L 34 38 F 10 Virginia A W 40 20	D 9	Durham YMCA	Α	W	57	23
D 18 Catholic A W 39 36 D 19 Baltimore A W 49 29 J 2 Elon H W 58 21 J 3 Yale H W 52 17 J 6 Wofford H W 36 28 J 8 Davidson A W 46 24 J 10 Wake Forest H W 37 19 J 11 Virginia H W 45 29 J 14 Princeton A W 40 26 J 15 Army West Point A W 31 29 J 25 NC State A L 33 36 F 1 Maryland A L 34 38 F 6 North Carolina 10T A W 34 38 F 10 Virginia A W 44 28	D 10	High Point	A	W	50	22
D 19 Baltimore A W 49 29 J 2 Elon H W 58 42 J 3 Yale H W 52 17 J 6 Wofford H W 36 28 J 8 Davidson A W 46 24 J 10 Wake Forest H W 37 19 J 11 Virginia H W 45 29 J 14 Princeton A W 40 26 J 25 NC State A L 33 36 J 25 NC State A L 34 38 F 6 North Carolina 10T A W 36 34 F 10 Virginia A W 42 27 F 13 Davidson H W 36 33 F 14 Florida H W 42 27 <td>D 12</td> <td>Catham Mills</td> <td>Α</td> <td>W</td> <td>73</td> <td>27</td>	D 12	Catham Mills	Α	W	73	27
J 2 Elon H W 58 42 J 3 Yale H W 52 17 J 6 Wofford H W 36 28 J 8 Davidson A W 46 24 J 10 Wake Forest H W 37 19 J 11 Virginia H W 45 29 J 14 Princeton A W 40 26 J 15 Army West Point A W 31 29 J 25 NC State A L 33 36 J 30 Virginia Tech H W 40 20 F 1 Maryland A L 34 38 F 6 North Carolina 10T A W 36 34 F 10 Virginia A W 42 27 F 13 Davidson H W 36 33 </td <td>D 18</td> <td>Catholic</td> <td>Α</td> <td>W</td> <td>39</td> <td>36</td>	D 18	Catholic	Α	W	39	36
J 3 Yale H W 52 17 J 6 Wofford H W 36 28 J 8 Davidson A W 46 24 J 10 Wake Forest H W 37 19 J 11 Virginia H W 45 29 J 14 Princeton A W 40 26 J 15 Army West Point A W 31 29 J 25 NC State A L 33 36 J 30 Virginia Tech H W 40 20 F 1 Maryland A L 34 38 F 6 North Carolina 10T A W 36 34 F 10 Virginia A W 42 28 F 11 Richmond A W 42 28 F 13 Davidson H W 36 <td< td=""><td>D 19</td><td>Baltimore</td><td>Α</td><td>W</td><td>49</td><td>29</td></td<>	D 19	Baltimore	Α	W	49	29
J 6 Wofford H W 36 28 J 8 Davidson A W 46 24 J 10 Wake Forest H W 37 29 J 11 Virginia H W 45 29 J 14 Princeton A W 40 26 J 15 Army West Point A W 31 29 J 25 NC State A L 33 36 F 1 Maryland A L 34 38 F 6 North Carolina 10T A W 36 34 F 10 Virginia A W 44 28 F 11 Richmond A W 32 27 F 13 Davidson H W 36 33 F 14 Florida H W 42 27 F 18 Wake Forest A W 42 <	J 2	Elon	Н	W	58	42
J 8 Davidson A W 46 24 J 10 Wake Forest H W 37 19 J 11 Virginia H W 45 29 J 14 Princeton A W 31 29 J 15 Army West Point A W 31 29 J 25 NC State A L 33 36 J 30 Virginia Tech H W 40 20 F 1 Maryland A L 34 38 F 6 North Carolina 10T A W 34 28 F 10 Virginia A W 34 28 F 11 Richmond A W 31 27 F 13 Davidson H W 36 33 F 14 Florida H W 42 27 F 18 Wake Forest A W 42	J 3	Yale	Н	W	52	17
J 10 Wake Forest H W 37 19 J 11 Virginia H W 45 29 J 14 Princeton A W 40 26 J 15 Army West Point A W 31 29 J 25 NC State A L 33 36 J 30 Virginia Tech H W 40 20 F 1 Maryland A L 34 38 F 6 North Carolina 10T A W 36 34 F 10 Virginia A W 42 28 F 11 Richmond A W 31 27 F 13 Davidson H W 36 33 F 14 Florida H W 42 27 F 18 Wake Forest A W 42 27 F 21 North Carolina H L 29<	J 6	Wofford	Н	W	36	28
J 11 Virginia H W 45 29 J 14 Princeton A W 40 26 J 15 Army West Point A W 31 29 J 25 NC State A L 33 36 J 30 Virginia Tech H W 40 20 F 1 Maryland A L 34 38 F 10 Virginia A W 36 34 F 10 Virginia A W 42 32 F 11 Richmond A W 31 27 F 13 Davidson H W 36 33 F 14 Florida H W 42 31 F 18 Wake Forest A W 42 27 F 21 North Carolina H L 28 30 F 25 NC State H L 29 32	J 8	Davidson	Α	W	46	24
J 14 Princeton A W 40 26 J 15 Army West Point A W 31 29 J 25 NC State A L 33 36 J 30 Virginia Tech H W 40 20 F 1 Maryland A L 34 38 F 6 North Carolina 10T A W 36 34 F 10 Virginia A W 44 28 F 11 Richmond A W 31 27 F 13 Davidson H W 36 33 F 14 Florida H W 42 31 F 18 Wake Forest A W 42 27 F 25 NC State H L 28 32 F 26 Washington & Lee A L 27 43	J 10	Wake Forest	Н	W	37	19
J 15 Army West Point A W 31 29 J 25 NC State A L 33 36 J 30 Virginia Tech H W 40 20 F 1 Maryland A L 34 38 F 6 North Carolina 10T A W 42 28 F 10 Virginia A W 42 28 F 11 Richmond A W 31 27 F 13 Davidson H W 36 33 F 14 F 16 Irida H W 42 21 F 18 Wake Forest A W 42 27 F 21 North Carolina H L 28 30 F 25 NC State H L 29 32 F 26 Washington & Lee A L 27 43	J 11	Virginia	Н	W	45	29
J 25 NC State A L 33 36 J 30 Virginia Tech H W 40 20 F 1 Maryland A L 34 38 F 6 North Carolina 10T A W 44 28 F 10 Virginia A W 44 28 F 11 Richmond A W 31 27 F 13 Davidson H W 36 33 F 14 Florida H W 42 31 F 18 Wake Forest A W 42 27 F 21 North Carolina H L 28 32 F 25 NC State H L 29 32 F 26 Washington & Lee A L 27 43	J 14	Princeton	Α	W	40	26
J 30 Virginia Tech H W 40 20 F 1 Maryland A L 34 38 F 6 North Carolina 10T A W 36 34 F 10 Virginia A W 42 28 F 11 Richmond A W 31 27 F 13 Davidson H W 36 33 F 14 Florida H W 42 21 F 18 Wake Forest A W 42 27 F 21 North Carolina H L 28 32 F 25 NC State H L 29 32 F 26 Washington & Lee A L 27 43			A	W	31	
F 1 Maryland A L 34 38 F 6 North Carolina 10T A W 36 34 F 10 Virginia A W 42 27 F 11 Richmond A W 31 27 F 13 Davidson H W 36 33 F 14 Florida H W 42 21 F 18 Wake Forest A W 42 27 F 21 North Carolina H L 28 32 F 25 NC State H L 29 32 F 26 Washington & Lee A L 27 43		NC State		L	33	
F 6 North Carolina 10T A W 36 34 F 10 Virginia A W 44 28 F 11 Richmond A W 31 27 F 13 Davidson H W 36 33 F 14 F Iorida H W 42 31 F 18 Wake Forest A W 42 21 F 21 North Carolina H L 28 30 F 25 NC State H L 29 32 F 26 Washington & Lee A L 27 43	J 30	Virginia Tech	Н	W	40	20
F 10 Virginia A W 44 28 F 11 Richmond A W 31 27 F 13 Davidson H W 36 33 F 14 F Iorida H W 42 31 F 18 Wake Forest A W 42 27 F 21 North Carolina H L 28 30 F 25 NC State H L 29 32 F 26 Washington & Lee A L 27 43	F 1		A	L	34	
F 11 Richmond A W 31 27 F 13 Davidson H W 36 33 F 14 F 10rida H W 42 31 F 18 Wake Forest A W 42 27 F 21 North Carolina H L 28 30 F 25 NC State H L 29 32 F 26 Washington & Lee A L 27 43	F 6	North Carolina 10T	Α	W	36	34
F 13 Davidson H W 36 33 F 14 F 10rida H W 42 31 F 18 Wake Forest A W 42 27 F 21 North Carolina H L 28 30 F 25 NC State H L 29 32 F 26 Washington & Lee A L 27 43	F 10	Virginia	A	W	44	
F 14 Florida H W 42 31 F 18 Wake Forest A W 42 27 F 21 North Carolina H L 28 30 F 25 NC State H L 29 32 F 26 Washington & Lee A L 27 43				W		
F 18 Wake Forest A W 42 27 F 21 North Carolina H L 28 30 F 25 NC State H L 29 32 F 26 Washington & Lee A L 27 43	F 13	Davidson	Н	W	36	
F 21 North Carolina H L 28 30 F 25 NC State H L 29 32 F 26 Washington & Lee A L 27 43	F 14	Florida	Н	W	42	31
F 25 NC State H L 29 32 F 26 Washington & Lee A L 27 43	F 18	Wake Forest		W	42	27
F 26 Washington & Lee A L 27 43			Н	L	28	
	F 25	NC State	Н	L	29	32
M 5 Maryland N1 L 35 47	F 26	Washington & Lee	A	L	27	43
	M 5	Maryland	N1	L	35	47

N1 - Southern Conference Tournament, Raleigh Auditorium, Raleigh, N.C.

1936-37

Record: 15-8

Head Coach: Eddie Cameron

Date	Opponent	Site	Res	sult	
D 11	Richmond	Α	W	38	35
D 12	Randolph-Macon	Α	W	40	25
D 16	Clemson	Α	W	33	25
D 17	South Carolina	Α	W	45	35
	Wake Forest	Н	W	30	28
J 6	Davidson	Α	W	40	34
J 7	South Carolina	Н	W	52	24

J 8	Navy		А	W	33	29
J 12	Mississippi State		Н	L	29	33
J 16	Maryland		Α	W	34	3
	Catholic		Н	W	52	3
J 23	NC State		Α	L	27	30
J 30	Maryland		Н	W	34	30
F 2	Davidson		Н	W	32	27
F 3	Army West Point		Α	W	31	28
F 6	Wake Forest		Α	L	30	34
F 8	Washington & Lee		Н	W	37	35
F 12	North Carolina		Α	L	35	4
F 16	Washington & Lee		Α	L	31	37
F 17	VMI	10T	Α	L	31	32
F 20	NC State	10T	Н	W	36	33
F 25	North Carolina		Н	L	32	37
M 4	North Carolina		N1	L	30	34
N1 - Sou	ithern Conference Tourn	mont Paloigh	Auditorium Ralain	h NC		

N1 - Southern Conference Tournament, Raleigh Auditorium, Raleigh, N.C.

Record: 15-9

Head Coach: Eddie Cameron

	Southern Conference Champions				
Date	Opponent	Site	Res	ult	
D 13	High Point	Α	W	36	33
D 15	South Carolina	Α	L	26	32
D 16	Florida	Α	W	33	25
D 17	Florida	Α	W	37	33
J 3	Mississippi State	Н	L	23	25
J 5	Davidson	Α	L	22	40
J 7	Wake Forest	Н	W	38	33
J 8	Navy	Α	L	30	43
J 11	Richmond	Н	W	32	24
J 12	South Carolina	Н	W	42	34
J 15	Maryland	Α	L	35	40
J 30	Maryland	Н	W	44	34
F 2	NC State	Α	W	40	28
F 4	St. John's	A1	L	28	44
F 5	Army West Point	Α	L	20	40
F 8	Davidson	Н	W	52	28
F 12	North Carolina	Α	L	24	34
F 14	Washington & Lee	Α	W	48	39
F 19	NC State	Н	L	45	49
F 21	Wake Forest	Α	W	41	40
F 25	North Carolina	Н	W	39	33
M 3	NC State	N1	W	44	33
M 4	Maryland	N1	W	35	32
M 5	Clemson	N1	W	40	30
Δ1 - Mar	dison Square Garden, New York, N.V.				

A1 - Madison Square Garden, New York, N.Y.

N1 - Southern Conference Tournament, Raleigh Auditorium, Raleigh, N.C.

1938-39

Record: 10-12

Head Coach: Eddie Cameron

Date	Opponent	Site	Res	sult	
D 14	The Citadel	Н	W	49	37
D 17	Pittsburgh	H	Ĺ	37	51
J 4	Princeton	Н	W	46	33
J 5	Davidson	Α	L	39	41
J 7	Wake Forest	Α	W	52	41
J 9	Washington & Lee	Н	L	41	46
J 10	Clemson	Н	W	39	33
J 13	Maryland	Α	L	34	37
J 14	Navy	Α	W	44	37
J 17	Virginia Tech	Н	W	47	35
J 31	NC State	Н	W	43	37
F 2	Maryland	Н	L	44	60
F 4	Army West Point	Α	L	27	37
F 6	Brown	Α	L	33	41
F 8	Davidson	Н	L	40	42
F 10	North Carolina	Α	L	32	37
F 13	Clemson	Α	L	36	38
F 16	Washington & Lee	Α	L	35	36
F 18	Wake Forest	Н	W	59	34
F 20	NC State	Α	W	29	26
F 24	North Carolina	Н	W	41	38
M 1	NC State	N1	L	39	40
M1 - Co.	thorn Conforance Tournament, Paleigh Audito	rium Paloio	h NC		

N1 - Southern Conference Tournament, Raleigh Auditorium, Raleigh, N.C.

DUKE BEGINS PLAY IN DUKE INDOOR STADIUM

1939-40

Record: 19-7 Head Coach: Eddie Cameron

Date	Opponent	Site	Res	sult	
D 16	Hampden-Sydney	Α	W	59	28
D 19	OklahomaA&M	A	L	41	51
D 20	Washington, Md.	А	W	43	40
D 21	Baltimore	A	L	29	40
J 4	Davidson	A	W	51	28

J 9 Maryland A L 30 32 J 10 Navy A W 40 27 J 13 VMI A W 28 25 J 16 The Citadel H W 51 40 J 20 Clemson H W 54 49 J 27 Wake Forest H W 50 44 J 30 Maryland H W 87 27 F 1 NC State A W 57 27 F 3 Pennsylvania A L 35 49 F 6 Davidson H W 47 30 F 10 North Carolina A W 50 44 F 12 Clemson 10T H W 39 37 F 13 Georgia Tech A L 35 41 F 15 Wake Forest A W 44 35<	J 6	Princeton		Н	W	36	27
J 13	J 9	Maryland		Α	L	30	32
J 16 The Citadel H W 51 40 J 20 Clemson H W 54 49 J 27 Wake Forest H W 50 44 J 30 Maryland H W 82 27 F 1 NC State A W 57 27 F 3 Pennsylvania A L 35 49 F 6 Davidson H W 47 30 F 10 North Carolina A W 50 44 F 12 Clemson 10T H W 39 37 F 13 Georgia Tech A L 35 41 F 15 Wake Forest A W 44 35 F 7 Washington & Lee H W 28 27 F 19 NC State H W 46 37 F 22 North Carolina H L	J 10	Navy		Α	W	40	27
J 20 Clemson H W 54 49 J 27 Wake Forest H W 50 44 J 30 Maryland H W 48 27 F 1 NC State A L 35 49 F 3 Pennsylvania A L 35 49 F 6 Davidson H W 47 30 F 10 North Carolina A W 50 44 F 12 Clemson 10T H W 39 37 F 13 Georgia Tech A L 35 41 F 15 Wake Forest A W 44 35 F 7 Washington & Lee H W 28 27 F 19 NC State H W 46 37 F 22 North Carolina H L 27 F 19 The Citadel N1 W 40 <td< td=""><td>J 13</td><td>VMI</td><td></td><td>Α</td><td>W</td><td>28</td><td>25</td></td<>	J 13	VMI		Α	W	28	25
J 27 Wake Forest H W 50 44 J 30 Maryland H W 48 27 F 1 NC State A W 57 25 49 F 3 Pennsylvania A L 35 49 F 6 Davidson H W 47 30 F 10 North Carolina A W 50 44 F 12 Clemson 10T H W 39 37 F 13 Georgia Tech A L 35 41 F 15 Wake Forest A W 44 35 F 7 Washington & Lee H W 28 27 F 19 NC State H W 46 37 F 22 North Carolina H L 27 37 F 22 North Carolina H L 27 37 F 22 North Carolina H	J 16	The Citadel		Н	W	51	40
J 30 Maryland H W 48 27 F 1 NC State A W 57 27 F 3 Pennsylvania A L 35 49 F 6 Davidson H W 47 30 F 10 North Carolina A W 50 44 F 12 Clemson 10T H W 39 37 F 13 Georgia Tech A L 35 41 F 15 Wake Forest A W 44 35 F 7 Washington & Lee H W 28 27 F 19 NC State H W 46 37 F 22 North Carolina H L 27 31 F 29 The Citadel N1 W 40 35 M1 Maryland N1 W 43 32	J 20	Clemson		Н	W	54	49
F 1 NC State A W 57 27 F 3 Pennsylvania A L 35 49 F 6 Davidson H W 47 30 F 10 North Carolina A W 50 44 F 12 Clemson 10T H W 39 37 F 13 Georgia Tech A L 35 41 F 15 Wake Forest A W 44 35 F 7 Washington & Lee H W 28 27 F 19 NC State H W 46 37 F 22 North Carolina H L 27 37 F 29 The Citadel N1 W 40 35 M1 Maryland N1 W 44 32	J 27	Wake Forest		Н	W	50	44
F 3 Pennsylvania A L 35 49 F 6 Davidson H W 47 30 F 10 North Carolina A W 50 44 F 12 Clemson 10T H W 39 37 F 13 Georgia Tech A L 35 41 F 15 Wake Forest A W 44 35 F 7 Washington & Lee H W 28 27 F 19 NC State H W 46 37 F 22 North Carolina H L 27 31 F 29 The Citadel N1 W 40 35 M1 Maryland N1 W 43 32	J 30	Maryland		Н	W	48	27
F 6 Davidson H W 47 30 F 10 North Carolina A W 50 44 F 12 Clemson 10T H W 39 37 F 13 Georgia Tech A L 35 41 F 15 Wake Forest A W 44 35 F 7 Washington & Lee H W 28 27 F 19 NC State H W 46 37 F 22 North Carolina H L 27 37 F 29 The Citadel N1 W 40 35 M1 Maryland N1 W 44 32	F 1	NC State		Α	W	57	27
F 10 North Carolina A W 50 44 F 12 Clemson 10T H W 39 37 F 13 Georgia Tech A L 35 41 F 15 Wake Forest A W 44 35 F 7 Washington & Lee H W 28 27 F 19 NC State H W 46 37 F 22 North Carolina H L 27 31 F 29 The Citadel N1 W 40 35 M1 Maryland N1 W 44 32	F 3	Pennsylvania		Α	L	35	49
F 12 Clemson 10T H W 39 37 F 13 Georgia Tech A L 35 41 F 15 Wake Forest A W 44 35 F 7 Washington & Lee H W 28 27 F 19 NC State H W 46 37 F 22 North Carolina H L 27 31 F 29 The Citadel N1 W 40 35 M1 Maryland N1 W 44 32	F 6	Davidson		Н	W	47	30
F 13 Georgia Tech A L 35 41 F 15 Wake Forest A W 44 35 F 7 Washington & Lee H W 28 27 F 19 NC State H W 46 37 F 22 North Carolina H L 27 37 F 29 The Citadel N1 W 40 35 M1 Maryland N1 W 44 32	F 10	North Carolina		Α	W	50	44
F 15 Wake Forest A W 44 35 F 7 Washington & Lee H W 28 27 F 19 NC State H W 46 37 F 22 North Carolina H L 27 31 F 29 The Citadel N1 W 40 35 M 1 Maryland N1 W 44 32	F 12	Clemson	10T	Н	W	39	37
F 7 Washington & Lee H W 28 27 F 19 NC State H W 46 37 F 22 North Carolina H L 27 31 F 29 The Citadel N1 W 40 35 M1 Maryland N1 W 44 32	F 13	Georgia Tech		Α	L	35	41
F 19 NC State H W 46 37 F 22 North Carolina H L 27 31 F 29 The Citadel N1 W 40 35 M 1 Maryland N1 W 44 32	F 15	Wake Forest		Α	W	44	35
F 22 North Carolina H L 27 31 F 29 The Citadel N1 W 40 35 M1 Maryland N1 W 44 32	F 7	Washington & Lee		Н	W	28	27
F 29 The Citadel N1 W 40 35 M1 Maryland N1 W 44 32	F 19	NC State		Н	W	46	37
M 1 Maryland N1 W 44 32	F 22	North Carolina		Н	L	27	31
	F 29	The Citadel		N1	W	40	35
M 2 North Carolina N1 I 23 39	M 1	Maryland		N1	W	44	32
M Z NOLLI Calollila NI L ZJ J7	M 2	North Carolina		N1	L	23	39

N1 - Southern Conference Tournament, Raleigh Auditorium, Raleigh, N.C.

1940-41 Record: 14-8

Head Coach: Eddie Cameron ► Southern Conference Champions

Site Date Opponent 1 4 1 Result Lincoln Memorial D 17 Н 39 43 33 48 D 20 Catholic W 48 D 21 George Washington 38 30 .1 4 Н W Lehiah 66 33 J 6 Davidson W 57 Wake Forest 35 38 40 26 Maryland George Washington Н W 44 37 Clemson W 45 42 J 30 NC State Н 38 39 Maryland 43 17 Pittsburgh 32 46 51 North Carolina 33 F 8 32 34 Washington & Lee 28 30 F 13 Wake Forest 10T W 42 41 F 15 Washington & Lee W 45 33 NC State W 44

W 35

W 38 37

W

South Carolina N1 W N1 - Southern Conference Tournament, Raleigh Auditorium, Raleigh, N.C.

1941-42

F 20

North Carolina

F 27 North Carolina

F 28 William & Mary

Record: 22-2

Head Coach: Eddie Cameron ► Southern Conference Champions

	Southern conference champions				
Date	Opponent	Site	Res	sult	
D 8	Georgetown, Ky.	Н	W	37	31
D 18	Rider	Н	W	55	29
J 3	Temple	Α	L	41	57
J 5	Tennessee	Н	W	37	35
J 7	Davidson	Α	W	75	40
J 9	Maryland	Н	W	37	33
J 10	George Washington	Н	W	38	37
J 12	VMI	Α	W	52	47
J 17	Navy	Α	W	41	31
J 24	Wake Forest	Н	W	60	39
J 31	NC State	Н	W	40	28
F 4	Davidson	Н	W	73	37
F 7	North Carolina	Α	W	52	40
F 10	Washington & Lee	Α	W	63	34
F 14	Washington & Lee	Н	W	68	38
F 16	NC State	Α	W	53	48
F 19	Wake Forest	Α	W	58	51
F 21	George Washington	Α	L	53	55
F 23	Maryland	Α	W	64	46
F 24	Virginia Tech	Н	W	67	50
F 27	North Carolina 10T	Н	W	41	40
M 5	Washington & Lee	N1	W	59	41
M 6	Wake Forest	N1	W	54	45
M 7	NC State	N1	W	45	34
AH Co.	sthorn Conference Tournament Dalaigh Audi	tarium Dalaia	6 NC		

N1 - Southern Conference Tournament, Raleigh Auditorium, Raleigh, N.C.

1942-43 Record: 20-6

Head Coach: Gerry Gerard

	Opponent '	Site	Res	sult	
D 17	Carolina Pre-Flight	Н	L	41	46
D 19	Tennessee	A	L	33	51

D 31	Fort Bragg	Α	W	62	47
J 6	Carolina Pre-Flight	Α	W	51	48
J 7	Davidson	Α	W	60	50
J 9	VMI	Н	W	45	43
J 11	George Washington	Н	L	53	66
J 13	Norfolk Navy	Н	L	53	60
J 17	Temple	Α	W	45	44
J 23	Virginia Tech	Н	W	78	70
J 26	Wake Forest	Н	W	63	41
J 30	NC State	Н	W	60	47
F 2	Carolina Pre-Flight	Н	W	59	33
F 6	North Carolina	Α	W	51	39
F 9	Washington & Lee	Α	W	71	44
F 10	Duquesne	Н	W	55	41
F 12	Maryland	Α	W	46	43
F 13	Pennsylvania	Α	L	48	49
F 15	Wake Forest	Н	W	59	40
F 17	NC State	Α	W	53	32
F 19	George Washington	Α	W	64	61
F 20	Navy	Α	W	58	48
F 26	North Carolina	Н	W	43	24
M 4	VMI	N1	W	57	41
M 5	The Citadel	N1	W	56	37
M 6	George Washington	N1	L	40	56
N1 - Sou	ithern Conference Tournament, Raleigh Auditoriu	m, Ralei	gh, N.C.		

1943-44

Record: 13-13

Head Coach: Gerry Gerard

► Southern Conference Champions

Date	Opponent		5	ite R	esult	
N 30	Camp Butner		ŀ	l W	62	36
D 8	Carolina Pre-Flight		Į.	\ L	39	58
D 10	Milligan		ŀ	l L	40	46
D 11	Hampden-Sydney		ŀ	l W	50	25
D 14	Columbia AAB		ŀ	l W	52	33
D 17	Camp Butner		Į.	W W	49	41
D 18	Charleston USCG		ŀ	l L	46	52
D 21	Fort Bragg		ŀ	l W	42	40
D 28	Carolina Pre-Flight		ŀ	l L	35	48
J 1	LIU Brooklyn	10T	1	l1 L	57	59
J 5	Norfolk NAS		ŀ	l L	28	61
J 8	Cherry Point		ŀ	l L	52	54
J 13	Richmond AFB		ŀ	l W	44	38
J 15	Norfolk NAS		Į.	\ L	51	52
J 18	North Carolina		H	ł L	33	37
J 22	Norfolk NTS		Į.	\ L	59	72
J 26	Norfolk NTS		H	ł L	51	52
J 29	Navy		Į.	\ L	42	45
F 1	NC State		Į.	W W	60	36
F 4	South Carolina		H	l W	46	40
F 5	North Carolina		Į.	W W	41	40
F 10	North Carolina		H	ł L	30	39
F 12	NC State		H	l W	53	32
F 24	William & Mary		1	12 W	68	25
F 25	NC State		1	12 W	40	32
F 26	North Carolina		1	12 W	44	27

N1 - Madison Square Garden, New York, N.Y.

1944-45 Record: 13-9

Head Coach: Gerry Gerard

Date	Opponent	Site	Res	sult	
D 5	Richmond AAB	Н	L	32	42
D 12	Camp Butner	Α	L	49	50
D 17	Virginia	Α	W	56	44
D 20	Laurinburg-Maxton	Н	W	55	46
D 29	Carolina Pre-Flight	A	L	43	58
D 30	Camp Lejeune	Н	W	28	24
J 2	Fort Bragg	Н	W	27	21
J 6	Maryland	Н	W	51	24
J 10	Carolina Pre-Flight	Н	L	45	49
J 13	Wake Forest	Н	W	60	35
J 16	Norfolk NAS	Н	L	37	57
J 20	North Carolina	Α	W	50	41
J 23	Norfolk NTS	Н	L	37	59
J 27	Navy	A	L	43	54
J 30	NC State	Н	W	48	38
F 3	Wake Forest	N1	W	75	39
F 10	Temple	A	W	51	46
F 14	North Carolina	Н	L	38	50
F 17	NC State	Α	W	47	40
F 22	Maryland	N2	W	76	49
F 23	William & Mary	N2	W	59	22
F 24	North Carolina	N2	L	38	49
N1 - Hig	h Point, N.C.				

N2 - Southern Conference Tournament, Raleigh Auditorium, Raleigh, N.C.

1945-46

Record: 21-6

Head Coach: Gerry Gerard

Southern Conference Champions

Opponent

Date	Opponent		Site	Res	sult	
D 4	Camp Perry		Н	L	35	39
D 7	Norfolk NTS		Α	L	51	57
D 14	Davidson		Н	W	50	23
D 15	Virginia		N1	W	48	38
J 2	South Carolina		Α	W	52	36
J 4	Maryland		Н	W	59	25
J 5	Davidson		Α	W	55	27
J 9	North Carolina	10T	Α	W	51	46
J 11	NC State		Α	W	46	34
J 12	Wake Forest		Α	W	43	38
J 15	Norfolk NTS		Н	W	31	22
J 18	Georgia Tech		Α	W	54	39
J 19	Clemson		Α	W	42	29
J 23	South Carolina		Н	W	55	33
J 25	Maryland		Α	L	38	43
J 26	Navy		Α	L	40	51
J 29	Wright Field		Н	W	44	43
F 2	NC State		Н	W	56	33
F 5	Wake Forest		Н	W	32	29
F 9	Temple		Α	L	38	64
F 12	Georgia Tech		Н	W	73	51
F 16	North Carolina		Н	L	44	54
	Clemson		Н	W	61	33
F 23	Marine Institute		Н	W	49	43
F 28	NC State	10T	N2	W	44	38
M 1	Virginia Tech		N2	W	44	38
M 2	Wake Forest		N2	W	49	30
N1 - Lyn	chburg, Va.					

N2 - Southern Conference Tournament, Raleigh Auditorium, Raleigh, N.C.

1946-47 Record: 19-8

	Coach: Gerry Gerard					
Date	Opponent		Site		sult	
D 4	High Point		A	W	44	29
D 7	Hanes Hosiery		A	W	44	43
D 12	Hampden-Sydney		Н	W	61	51
D 14	Virginia		N1	W	47	34
D 17	Florida		N2	W	44	37
D 20	Jacksonville NAS		A	W	54	36
J 1	Quantico Marines		Н	W	68	41
J 4	Tennessee		Α	L	47	53
J 7	Davidson		Α	W	55	48
J 9	NYU	20T	N3	L	61	64
J 11	Temple		Α	W	59	56
J 15	Wake Forest		Н	W	65	32
J 16	George Washington		Н	W	52	46
J 18	NC State		Н	W	60	53
F 1	Navy		Н	L	48	61
F 3	William & Mary		Н	W	69	45
F 4	Washington & Lee		N	W	71	57
F 6	Virginia Tech		Н	W	52	40
F 7	Davidson		Н	W	61	47
F 11	North Carolina		A	L	28	49
F 15	Georgia Tech		А	W	64	54
F 18	NC State		A	L	57	83
F 21	Maryland		A	W	43	38
F 22	George Washington		А	L	49	51
F 25	Wake Forest		A	W	57	37
F 28	North Carolina		H1	L	47	57
M 6	South Carolina		H1	L	54	56
N1 - Lyr	nchburg, Va.					

N2 - Jacksonville, Fla.

N3 - Madison Square Garden, New York, N.Y.

H1 - Southern Conference Tournament, Duke Indoor Stadium, Durham, N.C.

1947-48

Record: 17-12

Head Coach: Gerry Gerard

Date	Opponent	Site	Res	ult	
D 6	Hanes Hosiery	Α	W	61	55
D 13	Virginia	Α	L	39	49
D 15	Hampden-Sydney	Н	W	59	45
D 17	McCrary	Н	W	71	34
D 19	Washington & Lee	Α	W	72	39
D 30	Hanes Hosiery	Н	W	70	46
J 3	Tennessee	Н	L	58	62
J 5	Maryland	Н	W	53	42
J 6	Davidson	Α	L	42	44
J 8	NYU	Α	L	56	77
J 10	Temple	A	L	54	58
J 14	George Washington	Н	L	47	48
J 16	Clemson	Н	W	80	47
J 24	Virginia Tech	Н	W	52	45

N2 - Southern Conference Tournament, Raleigh Auditorium, Raleigh, N.C.

F 4	Navy	Α	L	46	56
F 5	William & Mary	Α	W	45	36
F 7	North Carolina	Α	L	42	48
F 10	Wake Forest	Н	W	47	45
F 14	NC State	Н	L	43	44
F 16	Georgia Tech	Α	W	60	55
F 17	Clemson	Α	L	57	63
F 18	NC State	Α	L	37	70
F 19	Virginia	Н	W	57	48
F 24	Wake Forest	Α	W	49	48
F 27	North Carolina	Н	W	56	45
М 3	South Carolina	H1	W	63	48
M 4	George Washington	H1	W	54	51
M 5	Davidson	H1	W	53	37
M 6	NC State	H1	L	50	58
	NC State		, L		50

H1 - Southern Conference Tournament, Duke Indoor Stadium, Durham, N.C.

AP POLL ERA BEGINS

1948-49 Record: 13-9 Head Coach: Gerry Gerard

неаа	coacn: Gerry Gerard						
Date	Opponent	R	ank	Site	Res	sult	
D 4	Hanes Hosiery	-	-	Α	L	57	58
D 8	McCrary	-	-	Α	W	70	51
D 10	Hampden-Sydney	-	-	Α	W	58	50
D 11	Virginia	-	-	Α	W	47	37
D 15	McCrary	-	-	Н	W	51	36
D 17	Davidson	-	-	Α	W	58	41
J 4	Hanes Hosiery	-	-	Н	W	54	42
J 6	Washington & Lee	-	-	Α	W	58	45
J 8	Temple	-	-	Н	L	45	59
J 11	Virginia Tech	-	-	Α	L	46	56
J 15	NC State	-	-	Н	L	52	53
J 22	Virginia Tech	-	-	Н	W	65	52
J 27	Wake Forest	-	-	Α	L	50	52
J 29	Davidson	-	-	Н	W	57	51
F 2	Navy	-	-	Α	W	55	42
F 4	NYU	-	15	Н	W	73	44
F 5	North Carolina	-	-	Α	L	34	64
F 9	George Washington	-	-	Α	L	49	51
F 11	NC State	-	-	Α	L	44	47
F 12	Georgia Tech	-	-	Н	W	53	42
F 19	Wake Forest	-	-	Н	W	61	51
F 25	North Carolina	-	-	Н	L	40	64

1949-50 Record: 15-15

Head Coach: Gerry Gerard

	Coacii. Gerry Geraru		_			_		
Date	Opponent -		R	ank	Site	Res	sult	
D 3	Hanes Hosiery		-	-	Α	L	52	53
D 6	Hampden-Sydney		-	-	Н	W	74	59
D 8	McCrary		-	-	Α	L	54	60
D 10	Virginia		-	-	N1	W	82	61
D 15	Davidson		-	-	Α	W	66	49
D 17	Washington & Lee	10T	-	-	Α	W	81	67
D 20	South Carolina		-	-	Α	L	44	54
D 28	Penn State		-	-	N2	L	48	51
D 29	North Carolina		-	-	N2	L	52	59
D 30	Wake Forest		-	-	N2	W	54	52
J 4	Maryland		-	-	Н	W	58	46
J 7	NC State		-	7	Н	W	58	55
J 12	NYU		-	-	N3	L	64	80
J 14	Temple		-	-	Α	L	49	59
J 17	South Carolina		-	-	Н	W	79	60
J 27	Davidson		-	-	Н	W	69	59
J 28	Wake Forest		-	-	Н	W	65	55
F 4	Navy		-	-	Н	W	68	53
F 7	The Citadel		-	-	Н	W	65	39
F 10	Maryland		-	-	Α	L	57	67
F 11	George Washington	20T	-	-	Α	L	55	62
F 14	NC State		-	8	Α	L	50	68
F 17	North Carolina		-	-	Α	L	55	58
F 18	George Washington		-	-	Н	W	55	52
F 21	Wake Forest		-	-	Α	L	54	72
F 24	North Carolina		-	-	Н	L	46	64
M 2	South Carolina		-	-	H1	W	53	41
M 3	William & Mary		-	-	H1	W	60	50
M 4	NC State		-	8	H1	L	47	67
M 8	Pennsylvania		-	-	Α	L	50	68

N1 - Municipal Auditorium, Norfolk, Va.

N2 - Dixie Classic, Reynolds Coliseum, Raleigh, N.C.

N3 - Madison Square Garden, New York, N.Y.

HI - Southern Conference Tournament, Duke Indoor Stadium, Durham, N.C.

1950-5	1	
Record:	20-1	

Hoad Coach: Harold Bradlov

	Coach: Harold Bradley							
Date	Opponent		R	ank	Site	Res		
D 2	Hanes Hosiery		-	-	Α	W	76	71
D 5	McCrary		-	-	Α	W	72	60
D 9	Virginia		-	-	N1	W	77	57
D 15	VMI		-	-	Α	W	86	66
D 16	Washington & Lee		-	-	Α	W	97	69
D 22	George Washington		-	-	Α	W	70	67
D 23	Bradley		-	2	Α	L	58	93
D 28	Colgate		-	-	N2	L	69	84
D 29	North Carolina		-	-	N2	W	71	63
D 30	Tulane		-	-	N2	W	74	72
J 1	Canisius		-	-	A1	L	57	69
J 3	Pennsylvania		-	-	Α	L	76	85
J 6	NC State	10T	-	7	Н	L	71	77
J 11	South Carolina		-	-	Н	W	60	58
J 13	West Virginia		-	-	Н	W	77	73
J 15	William & Mary		-	-	Α	L	57	74
J 27	Wake Forest		-	-	Н	L	56	65
J 29	Davidson		-	-	Н	W	90	68
J 30	South Carolina		-	-	Α	L	62	82
F 2	North Carolina		-	-	Α	L	68	71
F 3	NYU		-	-	Н	L	73	79
F 5	George Washington		-	-	Н	W	85	70
F 6	William & Mary		-	-	Н	W	61	54
F 10	NC State		-	10	Α	L	65	75
F 12	Davidson		-	-	Α	W	94	73
F 14	Washington & Lee		-	-	Н	W	94	68
F 16	Maryland		-	-	Α	W	49	40
F 17	Navy		-	-	Α	L	60	85
F 19	Wake Forest		-	-	Α	W	69	64
F 23	North Carolina		-	-	Н	W	84	72
M 1	Virginia Tech		-	-	N3	W	64	61
M 2	William & Mary		-	-	N3	W	71	69
М 3	NC State		-	8	N3	L	63	67
AM 44	at at a at A codition at one. Manufaction	1/-						

N1 - Municipal Auditorium, Norfolk, Va.

N2 - Dixie Classic, Reynolds Coliseum, Raleigh, N.C.

A1 - Memorial Auditorium, Buffalo, N.Y.

N3 - Southern Conference Tournament, Reynolds Coliseum, Raleigh, N.C.

Rank

Site Result

1951-52

Record: 24-6

Head Coach: Harold Bradley Date Opponent

Date	υρροπειπ		- /\	alin	JILE	NC.	suit	
D 1	Temple		-	-	Н	W	85	48
D 3	Hanes Hosiery		-	-	Α	W	78	68
D 5	North Carolina		-	-	Н	W	77	59
D 8	Bradley		-	-	Н	W	87	69
D 11	Furman		12	-	N1	L	72	73
D 15	VMI		12	-	Н	W	102	45
D 18	Davidson		19	-	Н	W	88	49
D 21	George Washington		19	-	Α	W	98	76
D 22	West Virginia		19	-	Α	L	74	95
D 27	Columbia		-	-	N2	L	58	66
D 28	Wake Forest		-	-	N2	W	79	74
D 29	Southern California		-	-	N2	L	69	87
J 2	Pennsylvania		-	-	Н	W	62	52
J 5	NC State	20T	-	17	Н	L	70	72
J 10	NYU		-	13	N3	W	74	72
J 12	Temple		-	-	Α	W	86	65
J 26	Wake Forest		-	-	Н	W	90	69
F 1	North Carolina		-	-	Α	W	73	66
F 2	George Washington		-	-	Н	W	89	74
F 7	William & Mary		-	-	Н	W	68	62
F 9	Navy	10T	-	-	Α	W	70	68
F 12	NC State		-	-	Α	W	71	58
F 18	Maryland		-	-	Н	W	56	51
F 21	Wake Forest		-	-	Α	W	87	62
F 23	South Carolina		-	-	Α	W	96	82
F 26	Davidson		15	-	Α	W	58	50
F 29	North Carolina		15	-	Н	W	94	64
M 6	Maryland		12	-	N4	W	51	48
M 7	West Virginia		12	9	N4	W	90	88
M 8	NC State		12	-	N4	L	68	77
N1 - Cor	nmunity Center, Shelby, N.C	:						
				_				

N2 - Dixie Classic, Revnolds Coliseum, Raleigh, N.C.

N3 - Madison Square Garden, New York, N.Y. N4 -Southern Conference Tournament, Revnolds Coliseum, Raleigh, N.C.

1952-53

Record: 17-8

Head Coach: Harold Bradley

Date	Opponent	Rank		Site	Res	sult	
D 1	Vanderbilt	-	-	Н	W	94	88
D 6	Wake Forest	-	-	Н	L	86	91
D 9	Washington & Lee	-	-	Α	W	91	80
D 13	Tennessee	-	-	Α	W	89	82

D 16	Davidson		-	-	Н	W	94	65
D 20	Temple		-	-	Α	L	64	67
D 22	George Washington		-	-	Α	L	87	113
D 29	Brigham Young		-	-	N1	L	68	69
D 30	Pennsylvania		-	-	N1	L	80	97
D 31	Princeton		-	-	N1	W	74	59
J 7	South Carolina		-	-	Α	W	76	67
J 10	NC State		-	9	Н	L	64	82
J 13	VMI		-	-	Н	W	78	55
J 31	Navy		-	16	Н	W	78	73
F 3	West Virginia		-	-	Н	W	91	86
F 5	NYU		-	-	Н	W	89	82
F 6	North Carolina		-	12	Α	W	95	89
F 9	George Washington		-	-	Н	W	83	80
F 12	Wake Forest	10T	-	-	Α	W	101	99
F 14	NC State		-	12	Α	W	84	82
F 19	William & Mary	10T	18	-	Α	L	82	85
F 21	South Carolina		18	-	Н	W	98	68
F 23	Davidson		18	-	Α	W	99	72
F 27	North Carolina		-	-	Н	W	83	58
M 5	Maryland		-	-	N2	L	65	74
N1 - Dix	ie Classic, Reynolds Coliseu	m, Ralei	gh, N.C					

N2 - Southern Conference Tournament, Revnolds Coliseum, Raleigh, N.C.

ATLANTIC COAST CONFERENCE ERA BEGINS

1953-54

ACC: 9-1 (1st) Record: 21-6 Head Coach: Harold Bradley Site Date Opponent Rank Result D 2 Furman Н W 110 D 5 W 101 Tennessee 61 71 D 7 Vanderbilt 66 D 12 William & Mary Н W 109 44 37 D 15 13 Davidson Н W 78 D 19 West Virginia 13 W 67 D 21 Kentucky 13 69 85 D 22 UCLA 13 N1 67 72 D 28 Oregon State 12 N2 W 71 61 D 29 Wake Forest N2 W 83 D 30 Navy N2 W 98 83 J 2 Virginia W 86 J 4 South Carolina W 89 69 J 6 Virginia Tech W 82 45 J 9 NC State 8 20 W 87 85 Wake Forest 89 J 30 Navy 20 82 North Carolina W 47 F 4 63 George Washington 90 NC State F 13 Virginia Tech 107 53 F 16 Maryland 68 61 F 20 North Carolina F 23 South Carolina 10 W 89

10

11

N3 W 96 68

81

90

105

L 75

M 5 18 NC State 11 N3 A1 - Kentucky Invitational, Memorial Coliseum, Lexington, Ky.

N1 - Kentucky Invitational, Memorial Coliseum, Lexington, Ky.

N2 - Dixie Classic, Revnolds Coliseum, Raleigh, N.C. N3 - ACC Tournament, Reynolds Coliseum, Raleigh, N.C.

1954-55

F 22

Virginia

F 26

Wake Forest

Virginia

ACC: 11-3 (2nd) Record: 20-8 Head Coach: Harold Bradlev Date Opponent Rank Site Result D 3 Clemson Н W 115 49 D 7 Marvland 47 D 10 South Carolina 17 Н W 95 55 75 D 14 Davidson W 107 61 D 17 Maryland Н W 68 D 20 Pittsburgh W 90 68 D 27 West Virginia 12 N1 W 92 79 79 D 28 Minnesota 18 11 N1 73 D 29 North Carolina 18 N1 52 65 Florida State 18 W 97 75 Temple 17 W 81 J 8 NC State 17 91 96 W 75 Clemson J 12 South Carolina 82 J 15 Virginia W 109 89 George Washington 16 North Carolina 91 West Virginia W 115 75 Wake Forest W 75 73 F 12 71 Navy F 15 NC State 78 84 F 19 Wake Forest W 65 Н 84

F 25	North Carolina		-	-	Н	W	96	74
M 3	South Carolina		-	-	N2	W	83	67
M 4	Virginia	10T	-	-	N2	W	90	77
M 5	NC State		-	15	N2	L	77	87
м 8	Villanova		-	-	N3		73	74

N1 - Dixie Classic, Reynolds Coliseum, Raleigh, N.C.

N2 - ACC Tournament, Reynolds Coliseum, Raleigh, N.C.

N3 - NCAA Tournament, Madison Square Garden, New York, N.Y.

1955-56

ACC: 10-4 (T3rd) Record: 19-7

ILCCOI	u. 17 1	ACC. 10 4 (1514)							
Head	Coach: Harold Bradley								
Date	Opponent	R	Rank	Site	Re	sult			
D 2	Clemson	-	-	Н	W	97	63		
D 9	South Carolina	-	-	Н	W	82	68		
D 10	Georgia Tech	-	-	Н	W	87	66		
D 16	Pennsylvania	-	-	A1	W	98	80		
D 17	Villanova	-	-	A1	W	86	76		
D 20	Pittsburgh	14	-	Α	W	92	54		
D 29	Wyoming	8	-	N1	W	71	54		
D 30	North Carolina	8	4	N1	L	64	74		
D 31	Wake Forest	8	-	N1	W	64	52		
J 4	Wake Forest	11	-	Α	L	71	84		
J 7	NC State	11	2	Н	W	68	58		
J 10	South Carolina	6	-	Α	W	63	52		
J 11	Clemson	6	-	Α	W	109	80		
J 14	Maryland	6	-	Н	W	76	62		
F 1	Kentucky	10	8	Α	L	76	81		
F 4	North Carolina	10	9	Н	W	64	59		
F 7	Maryland	8	-	Α	W	82	70		
F 9	Virginia	8	-	Н	W	74	59		
F 11	Wake Forest	8	-	Н	L	77	80		
F 14	NC State	11	5	Α	L	81	90		
F 18	Navy	11	-	Н	W	93	70		
F 21	Virginia	11	-	Α	W	92	58		
F 24	North Carolina	11	9	Α	L	65	73		
F 25	George Washington	11	19	Н	W	90	71		
M 1	Maryland	11	-	N2	W	94	69		
M 2	NC State	11	5	N2	L	79	91		

A1 - The Palestra, Philadelphia, Pa.

N1 - Dixie Classic, Reynolds Coliseum, Raleigh, N.C.

N2 - ACC Tournament, Reynolds Coliseum, Raleigh, N.C.

1956-57

Record: 13-11 ACC: 8-6 (3rd) Head Coach: Harold Bradley

	out in in ord bradie,		_		611	_		
Date	Opponent		Rank		Site	Re.		
N 30	Georgia Tech		-	-	Α	W	71	61
D 4	Clemson		-	-	Α	W	84	78
D 5	South Carolina		-	-	N1	W	104	76
D 14	Alabama		-	9	N2	W	89	78
D 15	West Virginia		-	13	N2	L	82	83
D 18	Kentucky		13	7	Н	W	85	84
D 27	West Virginia		9	4	N3	W	73	67
D 28	North Carolina		9	2	N3	L	71	87
D 29	NC State		9	-	N3	L	80	102
J 5	NC State		-	-	Н	W	92	85
J 10	Maryland		15	-	Α	L	51	62
J 12	Clemson		15	-	Н	W	80	70
J 29	Wake Forest		19	13	Α	L	59	77
J 31	Maryland		19	-	Н	W	72	60
F 2	Navy	10T	19	-	Α	L	69	71
F 5	Pittsburgh		-	-	Н	W	90	72
F 9	North Carolina		-	1	Α	L	73	75
F 12	NC State		14	-	Α	L	72	79
F 16	Wake Forest		17	11	Н	W	75	64
F 19	Virginia		16	-	Α	L	81	90
F 23	South Carolina		16	-	Н	W	94	81
F 27	Virginia		-	-	Н	W	81	66
M 1	North Carolina		-	1	Н	L	72	86
M 7	South Carolina		-	-	N4	L	81	84

N1 - Charlotte Coliseum, Charlotte, N.C.

N2 - Birmingham Classic, Birmingham City Auditorium, Birmingham, Ala.

 $\it N3$ - $\it Dixie$ Classic, $\it Reynolds$ Coliseum, $\it Raleigh$, $\it N.C.$

N4 - ACC Tournament, Reynolds Coliseum, Raleigh, N.C.

1957- Recor	d: 18-7		ACC:	: 11-3 (1	st)			
Head	Coach: Harold Bradley							
Date	Opponent .		R	ank	Site	Res	sult	
D 2	Kentucky		-	-	Α	L	74	78
D 6	Clemson		-	-	Н	W	79	66
D 14	Villanova		-	-	Н	W	60	53
D 17	South Carolina		-	-	Α	L	51	62
D 21	Pittsburgh	20T	-	-	Α	L	84	87
D 26	Seton Hall		-	-	N1	W	69	62
D 27	North Carolina		-	4	N1	L	62	76
D 28	Wake Forest	10T	-	-	N1	W	79	75
J 4	NYU		-	-	N2	W	67	60
J 8	Maryland		-	11	Α	L	49	74
J 11	NC State	20T	-	13	Н	W	76	75
J 27	West Virginia		-	1	Н	W	72	68
J 30	Virginia		-	-	Н	W	88	7
F 1	Wake Forest		-	-	Α	W	70	56
F 3	South Carolina		-	-	Н	W	61	49
F 4	Clemson		13	-	N3	W	73	57
F 8	North Carolina		13	7	Α	W	91	75
F 11	NC State		8	10	Α	W	65	48
F 15	Wake Forest		8	-	Н	W	71	59
F 19	Navy		7	-	Α	W	77	63
F 21	Maryland		7	14	Н	W	68	59
F 25	Virginia	30T	6		Α	L	68	70
F 28	North Carolina		6	9	Н	W	59	46
M 6	Wake Forest		6	-	N4	W	51	44
M 7	Maryland	10T	6	17	N4	L	65	7

N2 - Madison Square Garden, New York, N.Y.

N3 - Charlotte Coliseum, Charlotte, N.C.

N4 - ACC Tournament, Reynolds Coliseum, Raleigh, N.C.

1958-59

Record: 13-12 ACC: 7-7 (T3rd) Head Coach: Harold Bradley

Date	9	Opponent	R	ank	Site	Res		
D 5		Clemson	-	-	Α	L	55	56
D 8		Kentucky	-	-	Н	L	64	78
D 12	-	West Virginia	-	4	Α	L	63	101
D 15	5	South Carolina	-	-	Н	W	68	61
D 19)	Pennsylvania	-	-	Α	W	66	57
D 20	0	Villanova	-	-	Α	L	67	74
D 29	9	Michigan State	-	9	N1	L	57	82
D 30	0	Yale	-	-	N1	W	56	53
D 31	1	Louisville	-	-	N1	W	57	54
J 5		Wake Forest	-	-	Α	W	58	57
J 7		Maryland	-	-	Α	L	33	64
J 10)	NC State	-	2	Н	L	60	67
J 13	}	Clemson	-	-	Н	W	45	41
J 15	5	Virginia	-	-	Α	L	67	86
J 17	,	Maryland	-	-	Н	W	78	69
J 31	1	Pittsburgh	-	-	Н	W	75	66
F 3		South Carolina	-	-	Α	W	80	72
F 6		North Carolina	-	2	Н	L	80	89
F 10)	NC State	-	6	Α	L	72	80
F 14	ļ	Navy	-	-	Н	W	64	63
F 17	,	Wake Forest	-	-	Н	W	85	78
F 20	0	Virginia	-	-	Н	W	71	63
F 28	8	North Carolina	-	3	Α	L	62	72
M 5		Wake Forest	-	-	N2	W	78	71
M 6		North Carolina	-	5	N2	L	71	74
N1 - E	Dixie	Classic, Reynolds Coliseum, Raleigh	, N.C	:				
		_						

N2 - ACC Tournament, Reynolds Coliseum, Raleigh, N.C.

VIC BUBAS ERA BEGINS

1959-60

Record: 17-11 ACC: 7-7 (4th)

Head Coach: Vic Bubas

► ACC Champions NCAA Elite Eight

Date	Opponent	R	ank	Site	Res	sult	
D 1	Georgia Tech	-	-	Н	L	49	59
D 5	Clemson	-	-	Н	W	68	59
D 12	South Carolina	-	-	Α	W	72	70
D 18	Alabama	-	-	N1	W	78	60
D 19	Navy	-	-	N1	W	76	71
D 28	Utah	16	6	N2	W	63	52
D 29	North Carolina	18	-	N2	L	53	75
D 30	Dayton	18	-	N2	L	63	71
J 4	Bucknell	-	-	Н	W	72	36
J 9	NC State	-	-	Н	W	47	34
J 12	Clemson	-	-	Α	W	50	41
J 16	Maryland	-	-	Н	L	48	56
J 30	South Carolina	-	-	Н	W	79	65
F 3	Wake Forest	-	-	Α	L	63	80
F 6	Navy	-	-	Α	W	58	48

F 9	NC State	-	-	Α	L	53	63
F 13	North Carolina	-	13	Α	L	58	84
F 16	Virginia	-	-	Н	W	78	66
F 18	Maryland	-	-	Α	L	61	71
F 20	Wake Forest	-	-	Н	L	64	83
F 22	Virginia	-	-	Α	W	79	63
F 27	North Carolina	-	-	Н	L	50	75
М 3	South Carolina	-	-	N3	W	82	69
M 4	North Carolina	-	16	N3	W	71	69
M 5	Wake Forest	-	18	N3	W	63	59
M 8	Princeton	18	-	N4	W	84	60
M 11	St. Joseph's	18	-	N5	W	58	56
M 12	NYU	18	12	N5	L	59	74
M1 - Dir	mingham Classic Birmingham City	Audito	rium E)irminaha	m 1/2		

N1 - Birmingham Classic, Birmingham City Auditorium, Birmingham, Ala.

N2 - Dixie Classic, Reynolds Coliseum, Raleigh, N.C.

N3 - ACC Tournament, Reynolds Coliseum, Raleigh, N.C.

N4 - NCAA Tournament, Madison Square Garden, New York, N.Y.

N5 - NCAA Tournament, Charlotte Coliseum, Charlotte, N.C.

	d: 22-6	A	CC: 1	0-4 (3	rd)			
	Coach: Vic Bubas		_			_		
Date	Opponent		K	ank	Site		sult	
D 3	Louisiana State	10T	-	-	Н	W	80	74
D 9	Penn State		-	-	N1	W	69	46
D 10	West Virginia		-	-	N	W	66	64
D 12	South Carolina		-	-	Н	W	107	79
D 15	Clemson		8	-	Α	W	75	58
D 19	Georgia Tech		8	15	Α	W	61	48
D 21	Florida		7	-	N2	W	83	64
D 29	Wyoming		6	-	N3	W	86	59
D 30	Marquette		6	-	N3	W	86	73
D 31	North Carolina		6	11	N3	L	71	76
J 3	Navy		8	-	N4	W	78	63
J 7	NC State		8	-	Н	W	81	67
J 11	Virginia	10T	8	-	Α	W	92	90
J 14	Maryland		8	-	Н	W	70	62
J 28	Clemson		5	-	Н	W	79	59
J 31	South Carolina		4	-	Α	W	107	94
F 4	North Carolina		4	5	Н	W	81	77
F 7	NC State		3	-	Α	L	59	61
F 9	Wake Forest		3	-	Н	W	100	90
F 14	Wake Forest		3	-	Α	L	89	103
F 16	Maryland		3	-	Α	L	71	76
F 18	Navy		3	-	Α	W	75	73
F 20	Virginia		3	-	Н	W	77	66
F 23	Seton Hall		6	-	N5	W	112	78
F 25	North Carolina	10T	6	7	Α	L	66	69
M 2	Virginia		9	-	N6	W	89	54
М 3	South Carolina		9	-	N6	W	92	75
								_

N6

L 81 96

N1 - Charlotte Coliseum, Charlotte, N.C.

M 4 Wake Forest

N2 - Jacksonville Coliseum, Jacksonville, Fla.

N3 - Dixie Classic, Reynolds Coliseum, Raleigh, N.C. N4 - Greensboro Coliseum, Greensboro, N.C.

N5 - Madison Square Garden, New York, N.Y.

N6 - ACC Tournament, Reynolds Coliseum, Raleigh, N.C.

1041-42

1961-	62						
	d: 20-5	ACC: 11	l-3 (2ı	nd)			
Head	Coach: Vic Bubas						
Date	Opponent	Ra	nk	Site	Re.	sult	
D 1	Florida	7	-	Н	W	80	58
D 5	Davidson	7	-	Н	W	117	72
D 8	Louisville	7	-	Н	W	86	56
D 11	Clemson	7	-	Н	W	89	66
D 13	South Carolina	7	-	Α	W	76	69
D 15	Duquesne	7	-	N1	L	61	66
D 16	Arizona	7	-	N1	W	78	47
D 18	West Virginia	7	-	Α	W	69	65
D 30	Wake Forest	10	-	N2	W	75	73
J 3	Penn State	8	-	Н	W	95	55
J 6	NC State	8	-	Н	L	60	61
J 11	Clemson	10	-	Α	W	104	96
J 13	Maryland	10	-	Н	W	84	68
J 27	Wake Forest	7	-	Н	W	82	68
J 30	South Carolina	6	-	Н	W	89	73
F 3	North Carolina	6	-	Н	W	79	57
F 6	NC State	5	-	Α	L	55	71
F 10	Virginia	5	-	Н	W	101	75
F 13	Maryland	7	-	Α	W	79	53
F 15	Wake Forest	7	-	Α	L	79	97
F 17	Navy	7	-	Н	W	91	72
F 19	Virginia	7	-	Α	W	97	71
F 24	North Carolina	8	-	Α	W	82	74
M 1	Maryland	8	-	N3	W	71	58
M 2	Clemson	8	-	N3	L	72	77
			_				

N1 - Steel Bowl, Fitzgerald Fieldhouse, Pittsburgh, Pa.

N2 - Greensboro Coliseum, Greensboro, N.C.

N3 - ACC Tournament, Reynolds Coliseum, Raleigh, N.C.

1962-63 Record: 27-3 ACC: 14-0 (1st) Head Coach: Vic Bubas ► ACC Champions NCAA Final Four Opponent Rank Site Result W 76 Davidson South Carolina W 95 D 8 Maryland Н 92 D 11 Vanderbilt 90

56 70 D 13 92 Clemson Α 67 D 15 Louisville 76 75 72 71 D 18 Davidson 69 D 21 Miami 69 D 28 Princeton W 85 74 Wake Forest W 87 D 29 N1 113 65 82 Н Virginia NC State 78 52 W .1.5 70 85 Navy W J 12 Clemson W 78 67 Н West Virginia 71 J 26 6 Н W 111 J 29 South Carolina W 88 70 77 69 North Carolina W F 6 Wake Forest W 97 66 55 74 NC State W 56 F 13 79 Virginia W F 16 Wake Forest W 73 60 F 19 Maryland W 76 70 F 23 North Carolina Н W 106 93 F 28 Virginia N2 W 89 70 NC State N2 W 82 65 M 2 Wake Forest N2 W 68 57 M 15 NYU N3 W 81 76 M 16 St. Joseph's N3 W 73 59 M 22 Loyola, Chicago N4 75 94 M 23 Oregon State W 85 63 N4

N1 - Greensboro Coliseum, Greensboro, N.C.

N2 - ACC Tournament, Reynolds Coliseum, Raleigh, N.C.

N3 - NCAA Tournament, Cole Field House, College Park, Md.

N4 - NCAA Final Four, Freedom Hall, Louisville, Ky.

1963-64

Record: 26-5 ACC: 13-1 (1st) Head Coach: Vic Bubas

► ACC Champions

	NCAA FIIIdi FUUI							
Date	Opponent		R	ank	Site	Re	sult	
N 30	Penn State		4	-	Н	W	92	62
D 6	Ohio State		4	7	N1	W	76	75
D 7	West Virginia		4	-	A1	W	86	81
D 11	Vanderbilt	10T	3	-	Α	L	92	97
D 14	Clemson		3	-	Н	W	75	52
D 16	South Carolina		3	-	Α	W	77	70
D 19	Virginia		5	-	Н	W	84	73
D 21	Michigan		5	3	Α	L	67	83
D 30	Auburn		8	-	N2	W	84	67
D 31	Kentucky		9	1	N3	L	79	81
J 4	NC State		9	-	Н	W	91	70
J 8	Clemson		9	-	Α	W	81	75
J 11	North Carolina		9	-	Н	W	84	64
J 25	Tennessee	20T	8	-	N4	W	67	65
J 30	South Carolina		8	-	Н	W	80	67
F 1	Navy		8	-	Н	W	121	63
F 5	NC State		7	-	Α	W	66	48
F 8	Maryland		7	-	Α	W	104	72
F 10	Virginia		7	-	Α	W	80	59
F 15	Davidson		5	4	Н	W	82	75
F 18	Wake Forest		4	-	Α	L	71	72
F 22	Maryland		4	-	Н	W	84	63
F 25	Wake Forest		4	-	Н	W	98	83
F 29	North Carolina		4	-	Α	W	104	69
M 5	NC State		4	-	N5	W	75	44
M 6	North Carolina		4	-	N5	W	65	49
M 7	Wake Forest		4	-	N5	W	80	59
M 13	Villanova		3	7	N6	W	87	73
M 14	Connecticut		3	-	N6	W	101	54
M 20	Michigan		3	2	N7	W	91	80
M 21	UCLA		3	1	N7	L	83	98

N1 - West Virginia Centennial, WVU Fieldhouse, Morgantown, W.Va. A1 - West Virginia Centennial, WVU Fieldhouse, Morgantown, W.Va.

N2 - Sugar Bowl Tournament, Municipal Auditorium, New Orleans, La.

N3 - Sugar Bowl Tournament, Loyola Field House, New Orleans, La.

N4 - Greensboro Coliseum, Greensboro, N.C.

N5 - ACC Tournament, Reynolds Coliseum. Raleigh. N.C.

N6 - NCAA Tournament, Reynolds Coliseum, Raleigh, N.C.

N7 - NCAA Final Four, Municipal Auditorium, Kansas Citv. Mo.

1964-	65							
Recor	d: 20-5		ACC:	11-3 (1	lst)			
Head (Coach: Vic Bubas							
Date	Opponent		Ra	ank	Site	Re.	sult	
D 1	Virginia Tech		5	-	N1	W	98	63
D 5	Michigan		5	1	Н	L	79	86
D 10	Navy	10T	8	-	N2	W	93	87
D 12	South Carolina		8	-	Н	W	111	72
D 16	Clemson		6	-	Α	W	80	79
D 19	Virginia		6	-	Α	W	104	91
D 30	Ohio State	20T	8	-	Α	W	94	89
J 2	Wake Forest		8	-	N	W	91	86
J 5	Penn State		6	-	Н	W	121	88
J 9	North Carolina		6	-	Н	L	62	65
J 12	Clemson		10	-	Н	W	106	81
J 16	Wake Forest		10	-	Н	W	105	77
F 1	Maryland		10	-	Н	W	82	64
F 3	NC State		6	-	Α	W	84	74
F 6	West Virginia		6	-	Н	W	109	89
F 9	NC State	10T	6	-	Н	W	78	67
F 11	Virginia		6	-	Н	W	136	72
F 13	Wake Forest		6	-	Α	W	93	80
F 17	South Carolina		6	-	Α	W	87	59
F 20	Notre Dame		6	-	N4	W	101	88
F 23	Maryland		5	-	Α	L	82	85
F 27	North Carolina		5	-	Α	L	66	71
M 4	South Carolina		8	-	N5	W	62	60
M 5	Wake Forest		8	-	N5	W	101	81
M 6	NC State		8	-	N5	L	85	91

N1 - Greensboro Coliseum, Greensboro, N.C.

N2 - Baltimore Civic Center, Baltimore, Md.

N4 - Chicago Stadium, Chicago, III.

N5 - ACC Tournament, Reynolds Coliseum, Raleigh, N.C.

1965-66

Record: 26-4 ACC: 12-2 (1st)

Head Coach: Vic Bubas ► ACC Champions

NCAA Final Four

Date	Opponent		R	ank	Site	Re.	sult	
D 1	Virginia Tech		3	-	N1	W	112	79
D 4	Clemson		3	-	Н	W	83	68
D 6	South Carolina		3	-	Α	L	71	73
D 10	UCLA		6	1	Н	W	82	66
D 11	UCLA		6	1	N2	W	94	75
D 14	Furman		1	-	Н	W	102	67
D 18	Virginia		1	-	Α	W	75	72
D 21	Michigan	10T	1	3	N3	W	100	93
D 31	Notre Dame		1	-	N1	W	95	73
J 1	Wake Forest		1	-	N1	W	92	76
J 3	Penn State		1	-	Н	W	83	58
J 8	North Carolina		1	-	Α	W	88	77
J 11	Clemson		1	-	Α	W	87	85
J 13	Maryland		1	-	Н	W	76	61
J 15	Wake Forest		1	-	Н	W	101	81
J 29	NC State		1	-	Н	W	84	77
F 7	West Virginia		1	-	Α	L	90	94
F 10	NC State		2	-	Α	W	78	74
F 12	Virginia		2	-	Н	W	81	55
F 14	South Carolina		2	-	Н	W	41	38
F 19	Maryland		2	-	Α	W	74	69
F 22	Wake Forest	10T	2	-	Α	L	98	99
F 26	North Carolina		2	-	Н	W	77	63
M 3	Wake Forest		3	-	N4	W	103	73
M 4	North Carolina		3	-	N4	W	21	20
M 5	NC State		3	-	N4	W	71	66
M 11	St. Joseph's		2	5	N5	W	76	74
M 12	Syracuse		2	-	N5	W	91	81
M 18	Kentucky		2	1	N6	L	79	83
M 19	Utah		2	-	N6	W	79	77

N1 - Greensboro Coliseum, Greensboro, N.C.

N2 - Charlotte Coliseum, Charlotte, N.C.

N3 - Cobo Arena, Detroit, Mich.

N4 - ACC Tournament, Reynolds Coliseum, Raleigh, N.C.

N5 - NCAA Tournament, Reynolds Coliseum, Raleigh, N.C. N6 - NCAA Final Four, Cole Field House, College Park, Md.

1966-67

Record: 18-9 ACC: 9-3 (2nd) Head Coach: Vic Bubas Date Opponent Rank Site Result Virginia Tech N1 85 D 2 71 D 3 75 Michigan 96 W UCLA 54 88 D 9 87 UCLA 107 D 10 Vanderhilt 97 89 D 13 Н W D 16 98 82 Virginia Н W D 29 Ohio State N2 82 83 D 30 Wake Forest N2 78

J 3	Penn State		-	-	Н	W	89	84
J 7	North Carolina		-	3	Н	L	56	59
J 10	Clemson		-	-	Н	W	85	61
J 14	Maryland 1	IOT	-	-	Α	W	72	69
J 28	NC State		-	-	Н	W	99	60
F 1	Virginia		-	-	Α	W	100	77
F 4	West Virginia		-	-	N2	W	91	75
F 8	NC State		-	-	Α	W	69	65
F 11	Louisiana-Lafayette		-	-	Н	W	94	83
F 14	Clemson		-	-	Α	L	68	73
F 18	Maryland		-	-	Н	W	81	58
F 21	Wake Forest		-	-	Н	W	97	84
F 25	Notre Dame		-	-	N	W	77	65
F 28	Wake Forest		-	-	Α	W	113	71
M 4	North Carolina		-	3	Α	L	79	92
M 9	Virginia		-	-	N3	W	99	78
M 10	South Carolina		-	-	N3	W	69	66
M 11	North Carolina		-	4	N3	L	73	83
M 13	Southern Illinois		-	-	N4	L	63	72
N1 - Cha	arlotte Coliseum, Charlotte, N.C	2.						
NO Co		- N.C						

N2 - Greensboro Coliseum, Greensboro, N.C.

N3 - ACC Tournament, Greensboro Coliseum, Greensboro, N.C.

N4 - NIT Tournament, Madison Square Garden, New York, N.Y.

1967-68

Record: 22-6 ACC: 11-3 (2nd) Head Coach: Vic Bubas

Date	Opponent			Rank	Site	Re	sult	
D 1	Virginia Tech		-	-	N1	W	74	66
D 6	Michigan		-	-	Α	W	93	72
D 9	Alabama		-	-	Α	W	86	80
D 13	Virginia		-	-	Н	W	103	61
D 16	Vanderbilt		-	3	Α	L	75	76
D 19	Princeton		-	-	Н	W	85	79
D 30	Wake Forest		-	-	N1	W	103	76
J 3	Davidson		-	-	Н	W	89	84
J 6	North Carolina		-	3	Α	L	72	75
J 9	Clemson		-	-	Н	W	101	79
J 13	Maryland		-	-	Α	W	84	52
J 27	NC State		-	-	Н	W	82	76
J 30	South Carolina		9	-	Α	L	80	83
F 1	Virginia		9	-	Α	W	90	78
F 6	Maryland		-	-	Н	W	85	64
F 8	Southern Illinois		-	-	N2	W	78	54
F 10	Notre Dame		-	-	N3	W	73	67
F 14	Wake Forest		10	-	Н	W	105	65
F 17	Temple		10	-	Н	W	92	57
F 20	Clemson		8	-	Α	W	82	70
F 22	Wake Forest		8	-	Α	W	50	41
F 24	South Carolina		8	-	Н	L	50	56
F 28	NC State		10	-	Α	W	71	61
M 2	North Carolina	30T	10	3	Н	W	87	86
M 7	Clemson		6	-	N4	W	43	40
M 8	NC State		6	-	N4	L	10	12
M 14	Oklahoma City		10	-	N5	W	97	81
M 18	St. Peter's		10	-	N5	L	71	100

N1 - Greensboro Coliseum, Greensboro, N.C.

N2 - Madison Square Garden, New York, N.Y.

N3 - Chicago Stadium, Chicago, III.

West Virginia

Virginia

Davidson

F 15

F 17

F 19

N4 - ACC Tournament, Charlotte Coliseum, Charlotte, N.C.

N5 - NIT Tournament, Madison Square Garden, New York, N.Y.

1968-69

Record: 15-13 ACC: 8-6 (T3rd) Head Coach: Vic Bubas Date Opponent Rank Site Result N 30 Virginia Tech N1 W 87 D 2 Alabama Н W 86 48 D 7 Princeton 16 N2 W 81 62 D 9 Michigan 80 90 D 11 Virginia 75 81 D 14 East Tennessee State 63 71 D 20 Wake Forest 78 106 D 28 Clemson W 96 70 D 30 Western Kentucky N3 W 73 72 D 31 lowa N3 W 85 82 J 4 North Carolina 4 70 94 J 8 Wake Forest W 85 81 Maryland 96 J 25 NC State 77 J 28 73 Temple 69 South Carolina 19 64 85 76 Clemson South Carolina 72 82 F 10 Maryland 93 83 F 12 Wake Forest W 122

88 90

100

80

81

W

F 26	NC State	-	-	Α	L	73	88
M 1	North Carolina	-	2	Н	W	87	81
M 6	Virginia	-	-	N4	W	99	86
M 7	South Carolina	-	13	N4	W	68	59
м 8	North Carolina	-	4	N4	1	74	85

N1 - Greensboro Coliseum, Greensboro, N.C.

1969-70

F 11

F 14

F 18

F 21

F 23

F 25

F 28

M 14

N2 - Madison Square Garden, New York, N.Y.

N3 - Sugar Bowl Tournament, Municipal Auditorium, New Orleans, La.

N4 - ACC Tournament, Charlotte Coliseum, Charlotte, N.C.

Record: 17-9 ACC: 8-6 (4th) Head Coach: Bucky Waters Site Result Date Opponent Virginia Tech W Virginia Н W 57 45 D 10 Michigan W 73 68 W 77 D 13 William & Mary Н W 80 East Carolina Н 65 D 19 N2 W 72 67 Davton Kentucky 98 D 20 76 90 D 23 Wake Forest 98 Penn State 93 43 J 3 Н 10T 78 72 Wake Forest Н 78 J 10 4 86 North Carolina 77 .1 24 10 Н 76 NC State 16 Maryland 52 J 28 50 67 55 South Carolina J 31 92 F 4 Clemson W 88 West Virginia N1 W 82 70 W 91 75 Clemson Н

Utah N1 - Greensboro Coliseum, Greensboro, N.C.

Wake Forest

Davidson

Maryland

Virginia

NC State

South Carolina

North Carolina

Wake Forest

N2 - Kentucky Invitational, Memorial Gymnasium, Lexington, Ky.

A1 - Kentucky Invitational, Memorial Gymnasium, Lexington, Ky.

N3 - ACC Tournament, Charlotte Coliseum, Charlotte, N.C.

N4 - NIT Tournament, Madison Square Garden, New York, N.Y.

1970-71 ACC: 9-5 (3rd) Record: 20-10 Head Coach: Rucky Waters

Head	Coach: Bucky Waters						
Date	Opponent	F	Rank	Site	Re.	sult	
D 1	Princeton	13	-	N1	W	79	75
D 5	Virginia	13	-	Α	L	70	75
D 7	Michigan	13	-	Н	W	95	74
D 12	South Carolina	-	2	Α	L	78	98
D 15	Virginia Tech	-	-	Н	W	104	75
D 18	Wake Forest	-	-	N2	L	77	83
D 19	North Carolina	-	20	N2	L	81	83
D 22	Dayton	-	-	Α	W	70	64
D 26	Santa Clara	-	-	Н	W	86	80
D 29	Northwestern	-	-	N3	W	93	87
D 30	Penn State	-	-	N3	W	67	56
J 6	Wake Forest	-	-	Α	W	68	67
J 9	North Carolina	-	20	Α	L	74	79
J 13	NC State	-	-	Н	L	89	93
J 16	Clemson	-	-	Α	W	82	56
F 1	South Carolina	-	10	Н	W	82	71
F 6	Maryland	-	-	Н	L	79	88
F 10	Wake Forest	-	-	Н	W	83	78
F 13	Maryland	-	-	Α	W	70	67
F 16	Davidson	-	-	N1	W	64	55
F 20	Virginia	-	-	Н	W	101	69
F 24	NC State	-	-	Α	W	82	78
F 27	Seton Hall	-	-	N4	W	89	61
M 2	Clemson	-	-	Н	W	70	60
M 6	North Carolina	-	12	Н	W	92	83
M 11	NC State	19	-	N5	L	61	68
M 20	Dayton	-	-	N6	W	68	60
M 22	Tennessee	-	17	N6	W	78	64
M 25	North Carolina	-	13	N6	L	67	73
M 27	St. Bonaventure 10	Г -	-	N6	L	88	92
N1 - Gre	enshoro Coliseum Greenshoro N	۱ſ					

N1 - Greensboro Coliseum, Greensboro, N.C.

N2 - Big Four Tournament, Greensboro Coliseum, Greensboro, N.C.

N3 - Holiday Classic, Greensboro Coliseum, Greensboro, N.C.

N4 - Madison Square Garden, New York, N.Y.

N5 - ACC Tournament, Greensboro Coliseum, Greensboro, N.C.

N6 - NIT Tournament, Madison Square Garden, New York, N.Y.

1971-	72 d: 14-12		cc.	C (TA	46)			
	Coach: Bucky Waters	А	CC: C	-6 (T4	LII)			
Date	Opponent		R	ank	Site	Res	sult	
D 1	Richmond		- "	-	Н	W	54	42
D 4	Virginia		-	-	H	-Ü	77	86
D 7	Pennsylvania	10T	-	10	H	Ĺ	49	50
D 11	East Carolina	101	-	-	H	W	71	62
D 17	NC State		-	-	N1	-Ü	62	67
D 18	Wake Forest		-	-	N1	W	70	58
D 22	Dayton		-	-	H	W	68	66
D 27	St. Peter's		-	-	N2	L	74	77
D 28	Syracuse		-	-	N2	Ī	72	74
J 5	Virginia Tech		-	-	N3	W	83	73
J 12	NC State		-	-	A	L	58	85
J 15	Clemson		-	-	Н	W	71	69
J 19	Canisius		-	-	Н	W	86	58
J 22	North Carolina		-	3	Н	W	76	74
J 26	Wake Forest		-	-	Н	W	77	66
F 5	Maryland		-	-	Α	L	58	77
F 9	Wake Forest		-	-	Α	L	57	62
F 12	William & Mary		-	-	Н	W	87	69
F 16	Davidson		-	-	Α	L	72	74
F 19	Virginia		-	6	Α	W	86	76
F 23	NC State	10T	-	-	Н	W	74	73
F 26	Maryland		-	12	Н	W	68	59
M 1	Clemson		-	-	Α	L	40	59
M 4	North Carolina		-	3	Α	L	69	93
M 9	NC State		-	-	N4	W	73	60
M 10	North Carolina		-	3	N4	L	48	63

N2 - ECAC Holiday Festival, Madison Square Garden, New York, N.Y.

N3 - Charlotte Coliseum, Charlotte, N.C.

N4 - ACC Tournament, Greensboro Coliseum, Greensboro, N.C.

1972-73

67

65 82 76

79

71

73 81

75 78

W 91 83

65

61

69

Α W

Н W 87 76

N3

N4

14 Α W

19

Record: 12-14 ACC: 4-8 (T4th) Head Coach: Bucky Waters

Da	ate	Opponent		Rá	ink	Site	Re.	sult	
D	2	William & Mary		-	-	Н	W	98	74
D	8	Santa Clara		-	-	N1	W	69	65
D	9	San Francisco		-	-	N1	L	68	72
D	12	East Carolina		-	-	Н	W	108	74
D	15	North Carolina		-	11	N2	L	86	91
D	16	Wake Forest		-	-	N2	W	80	67
D	27	UNLV		-	-	A1	L	83	89
D	28	Purdue		-	-	N3	L	77	82
D	30	Harvard		-	-	Н	W	102	76
J	3	Virginia	10T	-	-	Α	L	74	80
J	6	Wake Forest		-	-	Α	L	80	83
J	10	NC State		-	-	Α	L	87	94
J	13	Clemson		-	-	Н	W	75	73
J	17	Davidson		-	-	Α	W	78	75
J	20	North Carolina		-	4	Α	L	71	82
J	24	Richmond		-	-	Α	W	70	66
J	27	Georgia Tech		-	-	Α	L	86	88
F	3	Maryland		-	3	Н	W	85	81
F	7	Wake Forest		-	-	Н	W	84	71
F	13	Virginia		-	-	Н	W	90	66
F	17	Notre Dame		-	-	Н	W	86	74
F	21	NC State		-	-	Н	L	50	74
F	24	Maryland		-	8	Α	L	68	96
F	28	Clemson		-	-	Α	L	50	75
М	3	North Carolina		-	7	Н	L	70	72
М	8	Virginia		-	-	N4	L	55	59

Dank

Cito Pocult

N1 - Cable Car Classic, War Memorial Gymnasium, San Francisco, Calif. N2 - Big Four Tournament, Greensboro Coliseum, Greensboro, N.C. A1 - Las Vegas Classic, Las Vegas Convention Center, Las Vegas, Nev. N3 - Las Vegas Classic, Las Vegas Convention Center, Las Vegas, Nev.

N4 - ACC Tournament, Greensboro Coliseum, Greensboro, N.C.

1973-74

Record: 10-16 ACC: 2-10 (7th)

ILCCOL	itecora. 10 10		ACC. L IO (I III)					
Head	Coach: Neill McGeachy							
Date	Opponent	Ra	ank	Site	Re:	sult		
D 1	East Carolina	-	-	Н	W	82	69	
D 3	William & Mary	-	-	Α	W	93	79	
D 8	Virginia	-	-	Α	L	82	104	
D 10	Appalachian State	-	-	Н	W	83	53	
D 26	Western Kentucky	-	-	N1	W	75	69	
D 27	Florida	-	-	N1	L	60	77	
D 29	Yale	-	-	Н	W	105	80	
J 4	Wake Forest	-	-	N2	L	61	64	
J 5	North Carolina	-	4	N2	L	75	84	
J 12	Pittsburgh	-	-	Α	L	46	62	
J 16	Clemson	-	-	Н	W	63	50	
J 19	North Carolina	-	5	Н	L	71	73	
J 23	Wake Forest	-	-	Н	L	71	90	
J 26	Princeton	-	-	Α	W	73	65	

J 30	Davidson		-	-	Н	W	89	72
F 2	Maryland		-	6	Α	L	83	104
F 4	NC State		-	-	Н	L	78	92
F 6	Wake Forest		-	-	Α	L	67	74
F 9	Notre Dame		-	3	Α	L	68	87
F 13	Virginia		-	-	Н	W	88	78
F 16	Georgia Tech		-	-	Н	W	70	60
F 20	NC State		-	-	Α	L	87	113
F 23	Maryland		-	5	Н	L	61	64
F 27	Clemson		-	-	Α	L	68	74
M 2	North Carolina	10T	-	4	Α	L	92	96
M 7	Maryland		-	4	N3	L	66	85

N1 - Gator Bowl Classic, Jacksonville Coliseum, Jacksonville, Fla.

N2 - Big Four Tourament., Greensboro Coliseum, Greensboro, N.C.

N3 - ACC Tournament, Greensboro Coliseum, Greensboro, N.C.

1974-75	
Record: 13-13	ACC: 2-10 (T6th)

			C: 2	10 (16	tn)			
	Coach: Bill Foster							
Date	Opponent .		R	ank	Site		sult	
N 30	Cornell		-	-	Н	W	100	62
D 4	East Carolina		-	-	Н	W	79	73
D 20	Louisiana State		-	-	N1	L	95	105
D 21	Princeton		-		N1	W	66	57
D 27	Pittsburgh		-	-	N2	W	89	75
D 28	Kent State		-	-	N2	W	83	65
J 3	North Carolina	10T	-	8	N3	W	99	96
J 4	Wake Forest		-	19	N3	L	71	75
J 8	Maryland		-	5	Α	L	77	83
J 11	South Florida		-	-	Н	W	95	86
J 15	Clemson		-	-	Н	W	75	72
J 18	Virginia		-	-	Α	L	56	60
J 22	Wake Forest		-	-	Α	L	109	122
J 25	Princeton		-	-	Н	W	90	73
J 27	NC State		-	5	Н	L	71	95
J 29	Davidson		-	-	Α	W	113	76
F 1	Virginia	10T	-	-	Н	L	85	92
F 5	Wake Forest		-	-	Н	W	75	68
F 8	Maryland		-	4	Н	L	80	104
F 10	Duquesne		-	-	Н	W	80	73
F 12	North Carolina		-	11	Α	L	70	78
F 15	Clemson		-	18	Α	L	66	100
F 19	NC State		-	4	Α	L	78	92
F 22	Georgia Tech		-	-	Н	W	107	86
M 1	North Carolina		-	14	Н	L	70	74
M 6	Clemson		-	-	N4	L	76	78
N1 - Car	olina Classic, Carolina Co	liseum, Colu	ımbi	a, S.C.				

N2 - Holiday Doubleheader, Reynolds Coliseum, Raleigh, N.C. N3 - Big Four Tournament, Greensboro Coliseum, Greensboro, N.C.

N4 - ACC Tournament, Greensboro Coliseum, Greensboro, N.C.

1075-76

	d: 13-14		ACC:	3-9 (7	'th)			
	Coach: Bill Foster							
Date	Opponent		R	ank	Site	Re	sult	
N 29	Johns Hopkins		-	-	Н	W	103	72
D 3	Tennessee		-	8	Н	L	80	86
D 6	Virginia		-	-	Н	W	81	79
D 10	East Carolina		-	-	Н	W	93	74
D 26	Auburn		-	-	N1	W	85	74
D 27	Western Kentucky		-	-	N1	W	111	90
D 30	Vermont		-	-	Н	W	94	77
J 2	NC State		-	9	N2	L	95	104
J 3	North Carolina		-	3	N2	L	74	77
J 7	Tulane		-	-	Α	L	82	92
J 9	Georgia Tech		-	-	Α	W	91	71
J 14	Clemson	10T	-	-	Α	L	96	102
J 17	North Carolina		-	7	Н	L	87	89
J 19	Virginia Tech		-	-	N3	W	79	72
J 21	Wake Forest	10T	-	-	Н	W	97	93
J 24	NC State		-	11	Α	L	101	106
J 27	Davidson		-	-	Н	W	94	79
J 31	West Virginia		-	-	Н	W	86	77
F 4	Wake Forest		-	-	Α	L	87	89
F 7	Maryland		-	5	Α	L	91	102
F 11	Virginia		-	-	Α	L	90	94
F 14	St. Joseph's		-	-	Α	W	85	73
F 18	NC State		-	12	Н	L	95	96
F 21	Maryland		-	7	Н	W	69	67
F 25	Clemson		-	-	Н	L	89	90
F 28	North Carolina		-	4	Α	L	71	91
M 4	Maryland	10T	-	9	N4	L	78	80

N1 - Holiday Doubleheader, Reynolds Coliseum, Raleigh, N.C.

N2 - Big Four Tournament, Greensboro Coliseum, Greensboro, N.C.

N3 - Greensboro Coliseum, Greensboro, N.C.

N4 - ACC Tournament, Capital Centre, Landover, Md.

1976-	77							
Recor	d: 14-13	AC	C: 2	10 (Té	ith)			
Head (Coach: Bill Foster							
Date	Opponent		R	ank	Site	Re.	sult	
N 26	Wake Forest		-	-	N1	L	80	81
N 27	NC State		-	15	N1	W	84	82
N 30	Johns Hopkins		-	-	Н	W	85	66
D 4	Washington		-	-	Н	W	83	81
D 7	Tennessee		-	15	Α	W	81	78
D 11	Richmond		-	-	Н	W	65	63
D 14	Connecticut	10T	-	-	N2	W	64	62
D 29	East Carolina		-	-	N3	W	88	65
D 30	Rice		-	-	N3	W	87	77
J 5	Davidson		-	-	Α	W	102	51
J 10	Lafayette		-	-	Н	W	93	77
J 12	Clemson	10T	-	17	Н	L	73	80
J 15	North Carolina		-	5	Α	L	68	77
J 17	Virginia	10T	-	-	Α	W	82	74
J 19	Wake Forest		-	9	Α	L	73	85
J 22	NC State		-	-	Н	L	78	79
J 29	West Virginia		-	-	Α	L	65	70
J 31	Duquesne		-	-	Α	W	76	49
F 2	Wake Forest		-	5	Н	L	80	89
F 5	Maryland	10T	-	-	Н	L	64	65
F 9	Virginia		-	-	Н	W	65	49
F 12	St. Joseph's		-	-	Н	W	72	62
F 16	NC State		-	19	Α	L	74	92
F 19	Maryland		-	-	Α	L	72	85
F 23	Clemson		-	19	Α	L	63	67
F 26	North Carolina		-	9	Н	L	71	84
M 3	Clemson		-	18	N4	L	74	82

- N1 Big Four Tournament, Greensboro Coliseum, Greensboro, N.C.
- N2 Madison Square Garden, New York, N.Y.
- N3 Holiday Doubleheader, Reynolds Coliseum, Raleigh, N.C.
- N4 ACC Tournament, Greensboro Coliseum, Greensboro, N.C.

Record: 27-7

ACC: 8-4 (2nd)

Head Coach: Bill Foster

► ACC Champions NCAA Final Four

	NCAA FIIIdi FOUI							
Date	Opponent		F	Rank	Site	Re	sult	
N 26	Johns Hopkins		-	-	Н	W	95	49
N 29	Washington College		-	-	Н	W	110	66
D 2	North Carolina		-	2	N1	L	66	79
D 3	Wake Forest		-	18	N1	W	97	84
D 8	SMU		-	-	Α	W	91	67
D 10	Southern California	10T	-	-	Α	L	81	87
D 13	Chicago		-	-	Н	W	99	61
D 28	Duquesne		-	-	N2	W	74	65
D 29	St. Joseph's		-	-	N2	W	74	61
J 2	Virginia Tech		-	-	Α	W	86	79
J 4	Maryland		-	-	Α	W	88	78
J 7	NC State		-	-	Α	L	50	74
J 9	Lehigh		-	-	Н	W	105	63
J 11	Clemson		-	-	Α	W	107	85
J 14	North Carolina		-	2	Н	W	92	84
J 18	Wake Forest		17	-	Н	W	81	72
J 21	La Salle		17	-	Α	W	91	81
J 25	Virginia		11	18	Α	L	73	74
J 28	East Carolina		11	-	Н	W	105	82
F 2	Wake Forest		17	-	Α	L	60	79
F 8	Virginia		-	13	Н	W	100	75
F 11	Davidson		-	-	Н	W	104	88
F 15	NC State		20	-	Н	W	76	64
F 18	Maryland		20	-	Н	W	81	70
F 22	Clemson		13	-	Н	W	78	62
F 25	North Carolina		13	8	Α	L	83	87
M 1	Clemson		15	-	N3	W	83	72
M 2	Maryland		15	-	N3	W	81	69
M 4	Wake Forest		15	-	N3	W	85	77
M 12	Rhode Island		8	-	N4	W	63	62
M 17	Pennsylvania		7	20	N5	W	84	80
M 19	Villanova		7	-	N5	W	90	72
M 25	Notre Dame		7	6	N6	W	90	86
M 27	Kentucky		7	1	N6	L	88	94

- N1 Big Four Tournament, Greensboro Coliseum, Greensboro, N.C.
- N2 Reynolds Coliseum, Raleigh, N.C.
- N3 ACC Tournament, Greensboro Coliseum, Greensboro, N.C.
- N4 NCAA Tournament, Charlotte Coliseum, Charlotte, N.C.
- N5 NCAA Tournament, Providence Civic Center, Providence, R.I.
- N6 NCAA Final Four, Checkerdome, St. Louis, Mo.

1978-79

Record: 22-8 ACC: 9-3 (T1st) Head Coach: Bill Foster

Date	Opponent	Rank	Site	Res	Result	
N 25	Western Kentucky	1 -	A	W	78	53
N 27	SMU	1 -	Н	W	86	80

D 1	NO CL I			,	A14	147		
D 1	NC State		1	6	N1	W	65	63
D 2	North Carolina		1	14	N1	W	78	68
D 5	La Salle		1	-	Н	W	66	42
D 13	Southern California		1	12	Н	W	79	65
D 29	Ohio State	10T	1	-	N2	L	84	90
D 30	St. John's		1	-	N2	L	66	69
J 2	Davidson		1	-	Α	W	77	59
J 5	Long Beach State		5	15	N3	W	79	78
J 6	Tulane		5	-	N3	W	74	64
J 10	Clemson		7	-	Н	W	73	54
J 13	North Carolina		7	3	Α	L	68	74
J 18	Wake Forest		8	-	Н	W	81	69
J 21	NC State		8	14	Α	W	75	69
J 24	Virginia		7	-	Α	W	84	66
J 28	Marquette		7	13	Н	W	69	64
J 31	Wake Forest		3	-	Α	W	75	60
F 3	Maryland		3	17	Н	W	87	78
F 6	Virginia		3	-	Н	W	64	63
F 10	Pittsburgh		3	-	Н	L	69	71
F 14	NC State		5	-	Н	W	66	48
F 16	Maryland		5	-	Α	L	68	70
F 18	Louisville		5	9	N4	W	88	72
F 21	Clemson		6	-	Α	L	49	70
F 24	North Carolina		6	4	Н	W	47	40
M 1	Wake Forest		5	-	N5	W	58	56
M 2	NC State		5	-	N5	W	62	59
M 3	North Carolina		5	7	N5	L	63	71
M 11	St. John's		6	÷	N6	ī	78	80
		<i>C</i>	^	,	110		. 0	

- N1 Big Four Tourn., Greensboro Coliseum, Greensboro, N.C.
- N2 ECAC Holiday Tournament, Madison Sq. Garden, New York, N.Y.
- N3 Holiday Doubleheader, Reynolds Coliseum, Raleigh, N.C.
- N4 Charlotte Coliseum, Charlotte, N.C.
- N5 ACC Tournament, Greensboro Coliseum, Greensboro, N.C.
- N6 NCAA Tournament, Reynolds Coliseum, Raleigh, N.C.

1979-80

Record: 24-9

ACC: 7-7 (T5th)

Head Coach: Bill Foster ► ACC Champions

NCAA Elite Eight

Date	Opponent		R	Rank	Site	Res	sult	
N 17	Kentucky	10T	3	2	N1	W	82	76
N 30	Wake Forest		3	-	N2	W	72	70
D 1	North Carolina		3	6	N2	W	86	74
D 5	Princeton		2	-	Н	W	81	45
D 8	East Carolina		2	-	Н	W	92	73
D 11	Pennsylvania		2	-	Α	W	70	57
D 21	Boston College	10T	1	-	N3	W	70	64
D 22	Providence		- 1	-	A1	W	82	78
D 28	Vermont		1	-	H1	W	92	67
D 29	Cincinnati	10T	1	-	H1	W	87	75
J 5	Colgate		- 1	-	Н	W	73	44
J 7	Georgia Tech		1	-	Н	W	55	42
J 9	Clemson	10T	1	18	Α	L	82	87
J 12	North Carolina		1	15	Н	L	67	82
J 16	Wake Forest		5	-	Н	W	67	66
J 19	NC State		5	16	Н	W	67	56
J 21	Georgia Tech		5	-	Α	W	56	49
J 23	Virginia		3	17	Н	L	84	90
J 26	Pittsburgh		3	-	Α	W	78	69
J 30	Wake Forest		5	-	Α	W	82	61
F 2	Maryland		5	12	Α	L	82	101
F 6	Virginia		10	18	Α	L	69	73
F 10	Marquette		10	-	N4	L	77	80
F 13	NC State		16	-	Α	L	59	76
F 16	Maryland		16	8	Н	W	66	61
F 20	Clemson	10T	17	12	Н	W	87	82
F 23	North Carolina		17	8	Α	L	71	96
F 28	NC State		-	19	N5	W	68	62
F 29	North Carolina		-	10	N5	W	75	61
M 1	Maryland		-	7	N5	W	73	72
M 8	Pennsylvania		14	-	N6	W	52	42
M 13	Kentucky		14	4	N7	W	55	54

- N1 Tip Off Classic, Springfield Civic Center, Springfield, Mass.
- N2 Big Four Tournament, Greensboro Coliseum, Greensboro, N.C.

14 20

N7

- N3 Industrial National Classic, Providence Civic Ctr., Providence, R.I. A1 - Industrial National Classic, Providence Civic Ctr., Providence, R.I.
- H1 Iron Duke Classic

M 15 Purdue

- N4 Dane County Coliseum, Madison, Wis.
- N5 ACC Tournament, Greensboro Coliseum, Greensboro, N.C.
- N6 NCAA Tournament, Mackey Arena, West Lafayette, Ind.
- N7 NCAA Tournament, Rupp Arena, Lexington, Ky.

MIKE KRZYZEWSKI ERA BEGINS

1980-	• 81 d: 17-13	Δ	rr. <i>e</i>	5-8 (T5	th)			
	Coach: Mike Krzyzewsk		.	0 (13	111)			
Date	Opponent		R	Rank	Site	Res	sult	
N 29	Stetson		-	-	Н	W	67	49
D 2	South Florida		-	-	Α	W	83	72
D 5	North Carolina		-	10	N1	L	76	78
D 6	NC State		-	-	N1	L	60	74
D 9	Vanderbilt	10T	-	-	Α	W	72	69
D 12	Virginia		-	6	Н	L	79	91
D 19	Brown		-	-	H1	W	91	60
D 20	Detroit		-	-	H1	W	111	71
D 22	Pennsylvania		-	-	Н	W	88	82
D 28	New Orleans		-	-	N2	W	77	63
D 29	Tennessee		-	-	N2	L	69	90
J 10	Maryland		-	8	Α	L	79	94
J 14	Wake Forest		-	5	Н	L	73	76
J 17	North Carolina		-	17	Α	L	65	80
J 19	George Mason		-	-	Н	W	60	51
J 21	NC State		-	-	Α	W	56	47
J 24	Clemson		-	19	Н	W	75	57
J 27	Rutgers		-	-	Α	W	53	51
J 31	Virginia		-	1	Α	L	47	68
F 4	Georgia Tech		-	-	Α	W	82	68
F 7	Maryland		-	13	Н	W	55	54
F 14	Wake Forest		-	7	Α	L	52	58
F 19	NC State		-	-	Н	L	51	52
F 21	Georgia Tech		-	-	Н	W	83	56
F 25	Clemson	10T	-	-	Α	L	52	54
F 28	North Carolina	10T	-	11	Н	W	66	65
M 5	Maryland		-	20	N3	L	53	56
M 12	North Carolina A&T		-	-	H2	W	79	69
M 16	Alabama		-	-	H2	W	75	70
M 20	Purdue		-	-	A1	L	69	81

- N1 Big Four Tournament, Greensboro Coliseum, Greensboro, N.C.
- H1 Iron Duke Classic
- N2 Sugar Bowl Tournament, Superdome, New Orleans, La.
- N3 ACC Tournament, Capital Centre, Landover, Md.
- H2 Postseason NIT
- A1 Postseason NIT, Mackey Arena, West Lafayette, Ind.

1981-82

Record: 10-17 ACC: 4-10 (T6th) Head Coach: Mike Krzyzewski Date Opponent Rank Site Result N 28 Vanderbilt Н

76

L 75

D 2	La Salle		-	-	Н	W	61	5!
D 5	Appalachian State		-	-	Н	L	70	7
D 9	Virginia		-	5	Α	L	83	9
D 12	Princeton		-	-	Α	L	55	7
D 22	East Carolina		-	-	Н	W	70	5
D 29	Davidson		-	-	H1	L	73	7!
D 30	Auburn		-	-	H1	W	72	7
J 2	Louisville		-	14	Α	L	61	9
J 6	Rutgers		-	-	Н	W	80	6
J 9	Maryland		-	-	Н	L	36	4(
J 13	Wake Forest		-	-	A1	L	48	58
J 16	North Carolina		-	1	Н	L	63	7:
J 20	NC State		-	14	Н	W	49	48
J 23	Clemson		-	-	Α	W	50	4
J 27	Holy Cross		-	-	N1	W	66	6(
J 30	Virginia		-	3	Н	L	65	7
F 3	Georgia Tech		-	-	Н	W	47	4
F 6	Maryland		-	-	Α	L	60	7
F 8	UNC Wilmington	10T	-	-	Н	W	67	5
F 10	Stetson		-	-	Α	L	81	88
F 13	Wake Forest		-	16	Н	L	71	8
F 16	NC State		-	-	Α	L	56	7
F 20	Georgia Tech		-	-	Α	L	78	8
F 24	Clemson	30T	-	-	Н	W	73	7
F 27	North Carolina		-	2	Α	L	66	8

- Wake Forest H1 - Iron Duke Classic
- A1 Greensboro Coliseum, Greensboro, N.C.
- N1 Brendan Byrne Arena, East Rutherford, N.J.
- N2 ACC Tournament, Greensboro Coliseum, Greensboro, N.C.

1982-83

L 60 68

Kecor	Record: II-I/		3-11 (<i>1</i>	tn)			
Head (Coach: Mike Krzyzewski						
Date Opponent		Rank		Site	Result		
N 27	East Carolina	-	-	Н	W	70	65
N 29	Appalachian State	-	-	Н	W	73	57
D 2	Colorado	-	-	Α	L	70	79
D 4	California	-	-	Α	L	71	76
D 8	Virginia	-	1	Н	L	91	104
D 11	Vanderbilt	-	-	Α	L	65	74

ACC. 2 11 (7+b)

MEDIA GUIDE

2021-22 DUKE MEN'S BASKETBALL

D 14	Davidson	-	-	Н	W	63	60
D 29	New Hampshire	-	-	Н	W	84	48
J 3	George Mason	-	-	Н	W	90	79
J 5	Wagner	-	-	Н	L	77	84
J 8	La Salle	-	-	Α	W	61	60
J 12	Louisville	-	9	Н	L	76	91
J 15	Maryland	-	-	Α	W	86	67
J 19	Wake Forest	-	-	Н	L	84	88
J 22	North Carolina	-	3	Α	L	82	103
J 26	NC State	-	-	Α	L	79	94
J 29	Clemson	-	-	Н	W	99	96
F 2	William & Mary	-	-	Н	W	73	71
F 5	Virginia	-	3	Α	L	84	105
F 9	Georgia Tech	-	-	Α	L	66	67
F 16	Stetson	-	-	Н	W	89	80
F 19	Wake Forest	-	-	A1	L	104	110
F 21	Maryland	-	-	Н	L	90	101
F 23	NC State	-	-	Н	L	79	96
F 26	Georgia Tech	-	-	Н	W	106	81
M 2	Clemson	-	-	Α	L	86	93
M 5	North Carolina	-	8	Н	L	81	105
M 11	Virginia	-	2	N1	L	66	109

A1 - Greensboro Coliseum, Greensboro, N.C.

N1 - ACC Tournament, The Omni, Atlanta, Ga.

1983-84

Record: 24-10 ACC: 7-7 (T3rd)

Head Coach: Mi	ke Krzyzewski
----------------	---------------

	Coach: Mike Krzyzewski	A	J. 1	-1 (131u	,			
Date	Opponent		F	Rank	Site	Res	ult	
N 26	Vanderbilt		-	-	Н	W	78	74
N 30	William & Mary		-	-	Α	W	70	68
D 3	Davidson		-	-	Α	W	90	63
D 5	South Florida		-	-	Н	W	95	66
D 7	Ohio		-	-	Н	W	82	63
D 10	East Carolina		-	-	Н	W	80	64
D 12	Massachusetts		-	-	Н	W	88	56
D 21	Colorado		-	-	Н	W	79	72
D 28	SMU		-	-	N1	L	76	78
D 29	Pacific		-	-	N1	W	68	66
D 30	Navy		-	-	N	W	90	79
J 4	Loyola, Md.		-	-	Н	W	92	68
J 7	Virginia		-	20	Α	W	78	72
J 9	Bucknell		-	-	Н	W	84	67
J 11	Appalachian State		-	-	Н	W	73	60
J 14	Maryland		-	5	Н	L	75	81
J 18	Wake Forest		-	12	A1	L	66	97
J 21	North Carolina		-	1	Н	L	73	78
J 26	NC State		-	-	Н	L	76	79
J 28	Clemson		-	-	Α	W	67	65
J 30	Georgia Tech		-	-	Α	W	69	68
F 4	Virginia		-	-	Н	W	67	64
F 8	Harvard		-	-	Α	W	89	86
F 11	Maryland		-	13	Α	W	89	84
F 15	Stetson		19	-	Α	W	80	69
F 18	Wake Forest	10T	19	13	Н	W	79	77
F 23	NC State	10T	14	-	Α	W	73	70
F 25	Georgia Tech		14	-	Н	L	56	58
F 29	Clemson		15	-	Н	L	76	77
М 3	North Carolina	20T	15	1	Α	L	83	96
M 9	Georgia Tech	10T	16	-	N2	W	67	63
M 10	North Carolina		16	1	N2	W	77	75
M 11	Maryland		16	14	N2	L	62	74
M 18	Washington		14	15	N3	L	78	80

N1 - Rainbow Classic, Neil S. Blaisdell Center, Honolulu, Hawaii

N3 - NCAA Tournament, Beasley Coliseum, Pullman, Wash.

1984-85

J 26 Clemson

Record: 23-8 ACC: 8-6 (T4th)

Head Coach: Mike Krzyzewski Date Opponent Site Result N 26 Saint Louis W 97 N 28 William & Mary W 92 60 D 1 St. Joseph's Н W 59 46 Appalachian State W 98 64 D 8 Virginia Н W 78 65 D 17 Davidson W 82 65 Northwestern 76 D 28 Alabama-Birmingham N1 76 D 29 W 75 73 Southern California A1 Virginia 63 East Carolina W 87 Washington Н 71 Maryland 78 76 Wake Forest 10T 77 North Carolina W 93 Α J 23 NC State 71 89

J 30	Wake Forest	10T	6	-	A2	W	76	70
F 4	Harvard		6	-	Н	W	82	53
F 6	Georgia Tech		5	10	Α	L	71	81
F 9	Maryland		5	-	Н	W	70	62
F 13	Stetson		7	-	Н	W	94	51
F 16	Notre Dame		7	-	N2	W	81	69
F 20	NC State		6	-	Н	L	66	70
F 23	Georgia Tech		6	8	Н	W	67	62
F 27	Clemson		5	-	Н	W	90	73
M 2	North Carolina		5	8	Н	L	68	78
M 8	Maryland		7	-	N3	W	86	73
M 9	Georgia Tech		7	9	N3	L	64	75
M 15	Pepperdine		10	-	N4	W	75	62
M 17	Boston College		10	-	N4	L	73	74
114 T		, ,	,				.,	

N1 - Trojan-Bud Light Classic, Los Angeles Sports Arena, Los Angeles, Calif. A1 - Trojan-Bud Light Classic, Los Angeles Sports Arena, Los Angeles, Calif.

A2 - Greensboro Coliseum, Greensboro, N.C.

N2 - Brendan Byrne Arena, East Rutherford, N.J. N3 - ACC Tournament, The Omni, Atlanta, Ga.

N4 - NCAA Tournament, Hofheinz Pavilion, Houston, Texas

1985-86

Record: 37-3 ACC: 12-2 (1st)

Head Coach: Mike Krzyzewski

► ACC Champions

NCAA Final Four

Date	Opponent	F	Rank	nk Site		Result		
N 21	Lamar	6	-	N1	W	66	62	
N 24	Alabama-Birmingham	6	16	N1	W	66	54	
N 26	William & Mary	6	-	Α	W	84	61	
N 29	St. John's	6	18	N2	W	71	70	
D 1	Kansas	6	5	N2	W	92	86	
D 2	East Carolina	6	-	Н	W	98	66	
D 4	Vanderbilt	3	-	Α	W	84	74	
D 7	Virginia	3	-	Н	W	72	64	
D 18	Davidson	3	-	Α	W	69	52	
D 28	Appalachian State	3	-	Н	W	88	46	
D 30	Northwestern	3	-	Н	W	78	55	
J 4	Maryland	3	-	Α	W	81	75	
J 8	Saint Louis	3	-	Н	W	84	58	
J 11	NC State	3	-	Н	W	74	64	
J 13	St. Joseph's	3	-	Α	W	87	66	
J 16	Wake Forest	3	-	Н	W	92	63	
J 18	North Carolina	3	1	Α	L	92	95	
J 21	Georgia Tech	2	4	Α	L	80	87	
J 25	Maryland	2	-	Н	W	80	68	
J 27	Harvard	2	-	Н	W	89	52	
J 29	Clemson	5	-	Н	W	89	78	
F 1	Wake Forest	5	-	A1	W	68	58	
F 6	Virginia	4	-	Α	W	77	65	
F 9	Georgia Tech	4	2	Н	W	75	59	
F 11	Stetson	2	-	Α	W	85	66	
F 15	NC State	2	17	Α	W	72	70	
F 16	Notre Dame	2	14	Н	W	75	74	
F 19	Miami	2	-	Н	W	104	82	
F 22	Oklahoma	2	10	Н	W	93	84	
F 26	Clemson	1	-	Α	W	77	69	
M 2	North Carolina	1	3	Н	W	82	74	
M 7	Wake Forest	1	-	N3	W	68	60	
M 8	Virginia	1	-	N3	W	75	70	
M 9	Georgia Tech	1	6	N3	W	68	67	
M 13	Mississippi Valley State	1	-	N4	W	85	78	
M 15	Old Dominion	1	-	N4	W	89	61	
M 21	DePaul	1	-	N5	W	74	67	
M 23	Navy	1	17	N5	W	71	50	
M 29	Kansas	1	2	N6	W	71	67	
M 31	Louisville	1	7	N6	L	69	72	

N1 - Preseason NIT, The Summit, Houston, Texas

N2 - Preseason NIT, Madison Square Garden, New York, N.Y.

A1 - Greensboro Coliseum, Greensboro, N.C.

N3 - ACC Tournament, Greensboro Coliseum, Greensboro, N.C.

N4 - NCAA Tournament, Greensboro Coliseum, Greensboro, N.C.

N5 - NCAA Tournament, Brendan Byrne Arena, East Rutherford, N.J.

N6 - NCAA Final Four, Reunion Arena, Dallas, Texas

1986-87

W 100 Record: 24-9 ACC: 9-5 (3rd)

Head Coach: Mike Krzyzewski NCAA Sweet 16

Date Opponent Rank Site Result BYU-Hawaii W 85 N 29 Illinois 14 N1 62 69 East Carolina W 103 65 Vanderbilt 78 66 Davidson 95 D 13 Alabama 18 N2 76 74 D 22 Miami W 67 Appalachian State 80 D 30 Northwestern W 106

J	3	Virginia		20	-	Α	W	70	63
J	5	William & Mary		20	-	Н	W	82	46
J	7	St. Joseph's		17	-	Н	W	93	83
J	10	North Carolina		17	3	Н	L	77	85
J	14	Maryland		14	-	Α	W	85	61
J	17	Wake Forest		14	-	Н	W	69	49
J	21	NC State		12	20	Α	L	74	87
J	24	Clemson	10T	12	10	Α	W	105	103
J	26	Cornell		12	-	Н	W	85	59
J	29	Georgia Tech		13	-	Α	L	66	75
J	31	Wake Forest	10T	13	-	A2	W	62	60
F	2	Stetson		13	-	Н	W	62	59
F	4	Virginia		16	-	Н	W	75	61
F	7	Maryland		16	-	Н	W	76	67
F	10	Harvard		15	-	Α	W	98	86
F	15	Notre Dame	10T	15	-	Α	L	66	70
F	19	NC State		17	-	Н	W	66	50
F	21	Georgia Tech		17	-	Н	L	72	79
	26	North Carolina		17	2	Α	L	71	77
F	28	Clemson		17	13	Н	W	65	59
М	6	NC State	10T	14	-	N3	L	64	71
М	12	Texas A&M		17	-	N4	W	58	51
М	14	Xavier		17	-	N4	W	65	60
М	20	Indiana		17	3	N5	L	82	88
A1 -	- RYII	I-Hawaii Thanksniving Classic	Cann	on Ac	tivities	Center La	aie Ha	waii	

N1 - BYU-Hawaii Thanksgiving Classic, Cannon Activities Center, Laie, Hawaii

N2 - Brendan Byrne Arena, East Rutherford, N.J.

A2 - Greensboro Coliseum, Greensboro, N.C.

N3 - ACC Tournament, Capital Centre, Landover, Md.

N4 - NCAA Tournament, Hoosier Dome, Indianapolis, Ind.

N5 - NCAA Tournament, The Crown, Cincinnati, Ohio

1987-88

Record: 28-7

ACC: 9-5 (3rd)

Head Coach: Mike Krzyzewski

► ACC Champions

	NCAA Final Four							
Date	Opponent		R	ank	Site	Re.	sult	
N 28	Appalachian State		15	-	Н	W	110	74
N 30	East Carolina		15	-	Н	W	94	45
D 3	Northwestern		13	-	Α	W	79	57
D 9	Davidson		10	-	Α	W	105	71
D 21	Harvard		10	-	Н	W	121	62
D 29	Florida		9	8	N1	W	93	70
D 30	Arizona		9	1	A1	L	85	91
J 4	William & Mary		9	-	Н	W	101	70
J 6	Miami		9	-	Н	W	107	69
J 9	Virginia		9	-	Α	W	77	59
J 14	Saint Louis		7	-	Н	W	69	53
J 16	Maryland		7	-	Н	L	69	72
J 21	North Carolina		9	2	Α	W	70	69
J 23	Wake Forest		9	-	A2	W	103	70
J 25	Stetson		9	-	Α	W	81	78
F 1	Clemson		5	-	Н	W	101	63
F 3	Georgia Tech		4	-	Н	W	78	65
F 6	NC State		4	-	Н	L	74	77
F 7	Notre Dame		4	-	Н	W	70	6
F 11	Wake Forest		8	-	Н	W	98	67
F 13	Maryland		8	-	Α	W	90	83
F 17	Virginia		6	-	Н	W	73	54
F 20		10T	6	-	Α	W	74	70
F 24	NC State		5	18	Α	L	78	89
F 28	Georgia Tech		5	20	Α	L	87	9
M 2	Clemson		9	-	Α	L	77	79
M 6	North Carolina		9	6	Н	W	96	8
M 11	Virginia		8	-	N2	W	60	48
M 12	NC State		8	11	N2	W	73	7
M 13	North Carolina		8	9	N2	W	65	6
M 17	Boston		5	-	N3	W	85	69
M 19	SMU		5	-	N3	W	94	79
M 24	Rhode Island		5	-	N4	W	73	72
M 26	Temple		5	1	N4	W	63	53
A 2	Kansas		5	-	N5	L	59	66
N1 - Fie:	sta Bowl Classic, McKale Cente	r, Tuc	son, A	riz.				

A1 - Fiesta Bowl Classic, McKale Center, Tucson, Ariz.

A2 - Greensboro Coliseum, Greensboro, N.C.

N2 - ACC Tournament, Greensboro Coliseum, Greensboro, N.C.

N3 - NCAA Tournament, Dean E. Smith Center, Chapel Hill, N.C.

N4 - NCAA Tournament, Brendan Byrne Arena, East Rutherford, N.J.

N5 - NCAA Final Four, Kemper Arena, Kansas City, Mo.

A1 - Greensboro Coliseum, Greensboro, N.C.

N2 - ACC Tournament, Greensboro Coliseum, Greensboro, N.C.

1988-89 Record: 28-8

ACC: 9-5 (T2nd)

Head Coach: Mike Krzyzewski

	NCAA Final Four						
Date	Opponent	1	Rank	Site	Re	sult	
N 19	Kentucky	1	-	N1	W	80	55
N 26	The Citadel	1	-	Н	W	93	52
N 30	East Carolina	1	-	Н	W	95	46
D 3	Northwestern	1	-	Н	W	86	62
D 5	Stetson	1	-	Н	W	90	62
D 10	Miami	1	-	Α	W	117	102
D 21	Wake Forest	1	-	Н	W	94	88
D 29	Cornell	1	-	Н	W	94	59
J 3	Washington	1	-	Α	W	87	61
J 5	Davidson	1	-	Н	W	101	53
J 7	Virginia	1	-	Α	W	84	76
J 11	William & Mary	1	-	Н	W	100	38
J 14	Maryland	1	-	Α	W	82	72
J 18	North Carolina	1	13	Н	L	71	91
J 21	Wake Forest	1	-	A1	L	71	75
J 26	NC State	8	15	Α	L	73	88
J 29	Clemson	8	-	Н	W	92	62
F 2	Georgia Tech	12	-	Α	L	76	81
F 5	Notre Dame	12	-	Α	W	102	80
F 8	Virginia	14	-	Н	W	85	66
F 11	Maryland	14	-	Н	W	86	60
F 14	Harvard	11	-	Α	W	98	59
F 18	Kansas	11	-	Н	W	102	77
F 20	Georgia Tech	11	-	Н	W	91	66
F 23	NC State	9	17	Н	W	86	65
F 26	Arizona	9	2	N2	L	75	77
M 1	Clemson	9	-	Α	L	74	79
M 5	North Carolina	9	5	Α	W	88	86
M 10	Wake Forest	7	-	N3	W	88	64
M 11	Virginia	7	-	N3	W	69	58
M 12	North Carolina	7	9	N3	L	74	77
M 16	South Carolina State	9	-	N4	W	90	69
M 18	West Virginia	9	17	N4	W	70	63
M 24	Minnesota	9	-	N5	W	87	70
M 26	Georgetown	9	2	N5	W	85	77
A 1	Seton Hall	9	11	N6	L	78	95

N1 - Tipoff Classic, Springfield Civic Center, Springfield, Mass.

A1 - Greensboro Coliseum, Greensboro, N.C.

N2 - Brendan Byrne Arena, East Rutherford, N.J.

N3 - ACC Tournament, The Omni, Atlanta, Ga.

N4 - NCAA Tournament, Greensboro Coliseum, Greensboro, N.C.

N5 - NCAA Tournament, Brendan Byrne Arena, East Rutherford, N.J.

N6 - NCAA Final Four, Kingdome, Seattle, Wash.

1989-90

Record: 29-9 Head Coach: Mike Krzyzewski ACC: 9-5 (2nd)

NCAA Final Four

	NCAA I IIIdi I Oui							
Date	Opponent			Rank	Site		sult	
N 25	Harvard		10	-	Н	W	130	54
N 29	Canisius		7	-	Н	W	102	66
D 2	Northwestern		7	-	Α	W	103	77
D 6	Syracuse		6	1	N1	L	76	78
D 9	Michigan	10T	6	8	Α	L	108	113
D 21	Davidson		12	-	Α	W	89	44
D 23	Washington		12	-	Н	W	74	64
D 28	Drake		13	-	N2	W	101	77
D 29	Cincinnati		13	-	N2	W	95	83
D 30	Hawaii		13	-	A1	W	87	75
J 3	The Citadel		13	-	Н	W	108	69
J 6	Virginia		13	-	Н	W	76	68
J 11	Georgia Tech		10	9	Α	W	96	91
J 13	Maryland		10	-	Н	W	91	80
J 17	North Carolina		8	-	Α	L	60	79
J 20	Wake Forest		8	-	Α	W	97	69
J 22	William & Mary		8	-	Α	W	109	76
J 24	NC State	10T	8	-	Н	W	85	82
J 28	Georgia Tech		8	13	Н	W	88	86
J 31	Clemson		5	-	Н	W	94	80
F 4	Notre Dame		5	-	Н	W	88	76
F 8	Virginia		4	-	Α	L	69	72
F 10	Maryland	10T	4	-	Α	W	114	111
F 12	Stetson		4	-	Α	W	102	67
F 14	East Carolina		6	-	Н	W	84	51
F 18	Wake Forest		6	-	Н	W	71	56
F 21	NC State		3	-	Α	L	71	76
F 25	Arizona		3	21	Н	W	78	76
F 28	Clemson		5	20	Α	L	93	97
M 4	North Carolina		5	-	Н	L	75	87
М 9	Maryland		12	-	N3	W	104	84
M 10	Georgia Tech		12	14	N3	L	72	83
M 16	Richmond		15	-	N4	W	81	46
M 18	St. John's		15	-	N4	W	76	72
M 22	UCLA		15	-	N5	W	90	81

M 24	Connecticut	10T	15	3	N5	W	79	78	
M 31	Arkansas		15	7	N6	W	97	83	
A 2	UNLV		15	2	N6	L	73	103	

N1 - ACC/Big East Challenge, Greensboro Coliseum, Greensboro, N.C.

N2 - Rainbow Classic, Neil S. Blaisdell Center, Honolulu, Hawaii

A1 - Rainbow Classic, Neil S. Blaisdell Center, Honolulu, Hawaii

N3 - ACC Tournament, Charlotte Coliseum, Charlotte, N.C.

N4 - NCAA Tournament, The Omni, Atlanta, Ga.

N5 - NCAA Tournament, Brendan Byrne Arena, East Rutherford, N.J.

N6 - NCAA Final Four, McNichols Arena, Denver, Colo.

1990-91

ACC: 11-3 (1st) Record: 32-7

Head Coach: Mike Krzyzewski

	NCAA Chamaiana							
Date	NCAA Champions			Rank	Site	Da	sult	
N 14	Opponent Marquette		6	diik	H1	W	87	74
N 14	Marquette Boston College		6		H1	W	100	76
N 21	Arkansas		6	2	N1	L	88	98
N 23	Notre Dame		6		N1	W	85	77
N 26	East Carolina		6		H	W	125	82
D 1	Charlotte		8		H	W	111	94
D 5	Georgetown		5	6	A1	L	74	79
D 8	Michigan		5	-	H	W	75	68
D 19	Harvard		9		A	W	103	61
D 22	Oklahoma		9	11	A	W	90	85
			8	- !!	H	W	97	
D 29 J 2	Lehigh Boston		8		H	W	109	67 55
J 5			8	18	A	L	64	33 81
	Virginia Coorgin Took		14	24	H	W	98	57
	Georgia Tech		14	- 24	A	W	94	78
J 12 J 14	Maryland Wake Forest		14		H	W	89	67
	The Citadel		12			W	83	
J 16 J 19	North Carolina		12	5	A H	W	74	50 60
	NC State		9	5			89	95
					A	L W		
J 26 J 30	Clemson		7	23	A A	W	99 77	70 75
J 30 F 2	Georgia Tech		7	- 23	A	W	90	77
	Notre Dame							
	Virginia		6	11	H	W	86	74
F 9 F 10	Maryland Louisiana State		6	19	H	W	101 88	81 70
F 13			5	- 19	H	W	74	39
F 16	Davidson		5		A A		77	86
F 20	Wake Forest NC State		7		H	L W	72	65
F 24		OT.	7	9	A		96	103
F 27	Clemson	UI	8	-	H	L W	79	62
M 3	North Carolina		8	4	A	W	83	77
M 9	NC State		6	4	N2	W	93	72
M 10	North Carolina		6	7	N2 N2	L	74	96
M 14	Louisiana-Monroe		6	-	N3	W	102	73
M 16	lowa		6		N3	W	85	70
M 22	Connecticut		6		N4	W	81	67
M 24	St. John's		6	20	N4 N4	W	78	61
M 24 M 30				1		W		
	UNLV Kansas		6	12	N5 N5	W	79 72	77 65
A 1	NdIISdS		D	IΖ	CN	٧V	12	65

H1 - Preseason NIT, Cameron Indoor Stadium, Durham, N.C.

N1 - Preseason NIT, Madison Square Garden, New York, N.Y.

A1 - ACC/Big East Challenge, Capital Centre, Landover, Md.

N2 - ACC Tournament, Charlotte Coliseum, Charlotte, N.C. N3 - NCAA Tournament, Metrodome, Minneapolis, Minn.

N4 - NCAA Tournament, Pontiac Silverdome, Pontiac, Mich.

N5 - NCAA Final Four, RCA Dome, Indianapolis, Ind.

1991-92

Record: 34-2 ACC: 14-2 (1st)

Head Coach: Mike Krzyzewski

► ACC Champions ► NCAA Champions

Date	Opponent		R	Pank	Site	Re.	sult	
N 25	East Carolina		1	-	Н	W	103	75
N 30	Harvard		1	-	Н	W	118	65
D 5	St. John's		- 1	7	N1	W	91	81
D 7	Canisius		1	-	A1	W	96	60
D 14	Michigan	10T	1	18	Α	W	88	85
D 30	William & Mary		- 1	-	Н	W	97	61
J 2	Virginia		1	-	Α	W	68	62
J 6	Florida State		1	-	Н	W	86	70
J 8	Maryland		- 1	-	Α	W	83	66
J 11	Georgia Tech		- 1	14	Н	W	97	84
J 15	NC State		- 1	-	Н	W	110	75
J 18	Charlotte		- 1	18	Н	W	104	82
J 21	Boston		- 1	-	Α	W	95	85
J 25	Wake Forest		1	-	Н	W	84	68
J 27	Clemson		- 1	-	Н	W	112	73
J 30	Florida State		- 1	23	Α	W	75	62
F 1	Notre Dame		1	-	Н	W	100	71
F 5	North Carolina		- 1	9	Α	L	73	75
F 8	Louisiana State		1	22	Α	W	77	67
F 12	Georgia Tech		1	-	Α	W	71	62

F 16	NC State		1	-	Α	W	71	63
F 20	Maryland		1	-	Н	W	91	89
F 23	Wake Forest		1	-	Α	L	68	72
F 26	Virginia		1	-	Н	W	76	67
M 1	UCLA		1	4	Α	W	75	65
M 4	Clemson		1	-	Α	W	98	97
M 8	North Carolina		1	16	Н	W	89	77
M 13	Maryland		1	-	N2	W	94	87
M 14	Georgia Tech		1	-	N2	W	89	76
M 15	North Carolina		1	20	N2	W	94	74
M 19	Campbell		1	-	N3	W	82	56
M 21	lowa		1	-	N3	W	75	62
M 26	Seton Hall		1	19	N4	W	81	69
M 28	Kentucky	10T	1	6	N4	W	104	103
A 4	Indiana		1	5	N5	W	81	78
A 6	Michigan		1	15	N5	W	71	51
N1 - ACC/Big East Challenge, Greensboro Coliseum, Greensboro, N.C.								

ACC: 10-6 (T3rd)

A1 - Memorial Auditorium, Buffalo, N.Y.

N2 - ACC Tournament, Charlotte Coliseum, Charlotte, N.C.

N3 - NCAA Tournament, Greensboro Col., Greensboro, N.C.

N4 - NCAA Tournament, The Spectrum, Philadelphia, Pa. N5 - NCAA Final Four - Metrodome, Minneapolis, Minn.

Record: 24-8

Record			LC: IC	J-6 (13	ra)			
	Coach: Mike Krzyzewsk	i						
Date	Opponent .			Pank	Site		sult	
D 1	Canisius		4	-	Н	W	110	62
D 5	Michigan		4	1	Н	W	79	68
D 7	Northeastern		1	-	Н	W	103	72
D 12	Rutgers		1	-	N1	W	88	79
D 21	DePaul		1	-	N2	W	89	73
D 22	Louisiana State		1	-	N2	W	96	67
D 23	Brigham Young		1	-	N2	W	89	66
D 30	Boston		1	-	Н	W	106	62
J 4	Oklahoma	10T	1	11	Н	W	88	84
J 6	Clemson		1	-	Н	W	110	67
J 10	Georgia Tech		1	10	Α	L	79	80
J 13	Wake Forest		3	-	Α	W	86	59
J 16	lowa		3	13	Н	W	65	56
J 17	Virginia		3	14	Н	L	69	77
J 21	NC State		6	-	Н	W	92	56
J 24	Florida State	10T	6	-	Α	L	88	89
J 26	San Francisco		7	-	Н	W	117	73
J 30	Maryland		7	-	Α	W	78	62
F 3	North Carolina		5	6	Н	W	81	67
F 6	Notre Dame		5	-	Α	W	67	50
F 8	Clemson		3	-	Α	W	93	84
F 10	Georgia Tech		3	-	Н	W	73	63
F 13	Wake Forest		3	9	Н	L	86	98
F 18	Virginia		7	23	Α	L	55	58
F 21	NC State		7	-	Α	W	91	82
F 24	Florida State		9	6	Н	W	98	75
F 28	UCLA		9	-	Н	W	78	67
М 3	Maryland		6	-	Н	W	95	79
M 7	North Carolina		6	1	A	L	69	83
M 12	Georgia Tech		8	-	N3	L	66	69
M 18	Southern Illinois		10	-	N4	W	105	70
M 20	California		10	-	N4	L	77	82
N1 - Con	tinental Airlines Arena. Fas	t Ruther	ford.	N.J.				

N2 - Maui Invitational, Lahaina Civic Center, Lahaina, Hawaii,

N3 - ACC Tournament, Charlotte Coliseum, Charlotte, N.C.

N4 - NCAA Tournament, Rosemont Horizon, Chicago, III.

1993-94

Record: 28-6 ACC: 12-4 (1st) Head Coach: Mike Krzyzewski

NCAA Final Four Date Opponent Rank Northeastern N 27 D 1 The Citadel D 4 Xavier South Carolina State D 6 D 11 Michigan D 22 lowa Western Carolina

Wake Forest

79 76 87 D 30 67 J 5 Clemson W 71 65 J 8 Georgia Tech 12 W 88 71 71 J 10 Brown W 89 J 13 Wake Forest 68 69 J 15 Virginia W 66 58 J 20 NC State 92 65 J 22 Florida State W 106 79 J 26 Notre Dame 72 J 29 Maryland 18 W 75 62 North Carolina 78 89 W 78 74 Clemson Georgia Tech 66 F 13

Site

Н

Н W 82 60

Н W 97 61

Result

73 63

63

W 86

W 78

W

W

MEDIA GUIDE

2021-22 DUKE MEN'S BASKETBALL

F 16	Virginia	6	-	Н	W	84	54
F 20	NC State	6	-	Н	W	85	58
F 23	Florida State	2	-	Α	W	84	72
F 27	Temple	2	8	Н	W	59	47
M 2	Maryland	2	-	Α	W	73	69
M 5	North Carolina	2	5	Н	L	77	87
M 11	Clemson	5	-	N1	W	77	64
M 12	Virginia	5	-	N1	L	61	66
M 18	Texas Southern	6	-	N2	W	82	70
M 20	Michigan State	6	-	N2	W	85	74
M 24	Marquette	6	21	N3	W	59	49
M 26	Purdue	6	3	N3	W	69	60
A 2	Florida	6	14	N4	W	70	65
A 4	Arkansas	6	2	N4	L	72	76

NI - ACC Tournament, Charlotte Coliseum, Charlotte, N.C.

N2 - NCAA Tournament, Thunderdome, St. Petersburg, Fla.

N3 - NCAA Tournament, Thompson-Boling Arena, Knoxville, Tenn.

N4 - NCAA Final Four, Charlotte Coliseum, Charlotte, N.C.

1994-95

1994-	95							
Recor	d: 13-18	ŀ	ACC:	2-14 (9	9th)			
Head (Coach: Mike Krzyzewski	, Pete	Gaud	let*				
Date	Opponent		R	ank	Site	Re	sult	
N 25	Brown		8	-	Н	W	80	38
N 26	Northeastern		8	-	Н	W	93	70
N 29	Connecticut		6	16	N1	L	86	90
D 3	Illinois		6	-	N2	W	70	65
D 6	George Washington		9	-	Н	W	103	73
D 10	Michigan		9	23	Н	W	69	59
D 19	North Carolina A&T		9	-	Н	W	99	56
D 27	lowa		7	-	N3	L	71	81
D 29	Boston		7	-	N3	W	73	54
D 30	Georgia Tech		7	17	N3	W	76	69
J 2	South Carolina State		7	-	Н	W	107	61
J 4	Clemson		11	-	Н	L	70	75
J 7	Georgia Tech		11	24	Α	L	68	75
J 11	Wake Forest		16	14	Α	L	64	74
J 14	Virginia	20T	16	-	Н	L	88	91
J 18	NC State		-	-	Н	L	60	77
J 21	Florida State		-	-	Α	L	75	78
J 24	Notre Dame		-	-	Α	W	87	74
J 28	Maryland		-	8	Α	L	72	74
F 2	North Carolina	20T	-	2	Н	L	100	102
F 4	Clemson		-	-	Α	L	44	51
F 9	Georgia Tech		-	18	Н	W	77	70
F 11	Wake Forest		-	11	Н	L	61	62
F 15	Virginia		-	16	Α	L	58	64
F 18	NC State		-	-	Α	L	79	84
F 22	Florida State		-	-	Н	W	72	67
F 26	UCLA		-	2	Α	L	77	100
M 1	Maryland		-	6	Н	L	92	94
M 4	North Carolina		-	2	Α	L	86	99
M 9	NC State				N4	W	83	70
M 10	Wake Forest		-	7	N4	L	70	87

N1 - Palace of Auburn Hills, Auburn Hills, Mich.

N2 - United Center, Chicago, III.

N3 - Rainbow Classic, Stan Sheriff Center, Honolulu, Hawaii.

N4 - ACC Tournament, Greensboro Coliseum, Greensboro, N.C.

*Krzyzewski coached first 12 games before leaving team after back surgery and exhaustion. Gaudet coached final 19 games as interim head coach. Coaching records reflect this situation.

1995-96

1773								
Recor	d: 18-13	Α	CC: 8	3-8 (T4	lth)			
Head (Coach: Mike Krzyzewski							
Date	Opponent		R	ank	Site	Re.	sult	
N 23	Old Dominion		-	-	N1	W	75	55
N 24	Indiana		-	23	N1	W	70	64
N 25	lowa		-	10	N1	W	88	81
N 29	UNC Greensboro		12	-	Н	W	71	57
D 2	Illinois		12	-	Н	L	65	75
D 4	South Carolina State		18	-	Н	W	84	64
D 9	Michigan		18	22	Α	L	84	88
D 19	Delaware		21	-	Н	W	79	73
D 20	Western Carolina		21	-	Н	W	107	67
D 28	Monmouth		20	-	Н	W	69	53
D 30	Northeastern		20	-	Α	W	87	56
J 3	Clemson		19	22	Α	L	48	51
J 7	Georgia Tech		19	-	Н	L	81	86
J 10	Wake Forest		-	8	Н	L	54	57
J 13	Virginia		-	-	Α	L	66	77
J 18	NC State		-	-	Α	W	71	70
J 20	Florida State		-	-	Н	W	85	65
J 25	Temple		-	-	A1	L	58	59
J 28	Maryland		-	-	Н	W	83	73
J 31	North Carolina		-	8	Α	L	72	73
F 3	Clemson		-	24	Н	W	83	53
F 7	Georgia Tech	10T	-	-	Α	L	71	73

F 11	Wake Forest		-	9	Α	L	65	79
F 14	Virginia		-	-	Н	W	79	69
F 17	NC State	10T	-	-	Н	W	79	76
F 22	Florida State		-	-	Α	W	93	87
F 25	UCLA		-	16	Н	W	85	66
F 28	Maryland		-	-	Α	W	77	75
M 3	North Carolina		-	19	Н	L	78	84
M 8	Maryland		-	-	N2	L	69	82
M 14	Eastern Michigan		-	-	N3	L	60	75

N1 - Great Alaska Shootout, Sullivan Arena, Anchorage, Alaska

A1 - The Spectrum, Philadelphia, Pa.

N2 - ACC Tournament, Greensboro Coliseum, Greensboro, N.C.

N3 - NCAA Tournament, RCA Dome, Indianapolis, Ind.

1996-97

Record: 24-9 ACC: 12-4 (1st) Head Coach: Mike Krzyzewski Date **Opponent** Rank Site Result St. Joseph's 10 W 89 60 N 22 10 86 57 Vanderbilt H1 N 27 Tulsa N1 W 72 67 6 20 Indiana 10 W 103 D 2 Lehigh 51 D 5 Florida State 10T 10 66 D 8 Michigan 10 61 62 85 58 D 11 Davidson D 14 87 79 Villanova 14 W Army West Point 38 D 22 100 104 54 D 30 Western Carolina 13 W South Carolina State W 104 54 56 Georgia Tech 66 10T 10 82 86 Clemson Wake Forest 81 J 11 10 69 J 13 Campbell 13 W 84 59 49 J 15 87 **UNC Greensboro** W J 18 Virginia 13 W 78 59 55 J 21 NC State 70 10 W 74 J 26 Maryland 10 70 J 29 North Carolina 12 19 W 80 73 Georgia Tech 12 W 70 61 Wake Forest W 73 F 8 NC State W 80 51 Virginia 62 61 F 15 Florida State W 89 79 F 18 Clemson 84 77 F 23 UCLA 17 69 73 F 27 Maryland 16 81 69 M 2 North Carolina 85 91 8 М 7 NC State N2 60 M 14 Murray State N3 71 Providence

H1 - Preseason NIT, Cameron Indoor Stadium, Durham, N.C.

N1 - Preseason NIT, Madison Square Garden, New York, N.Y.

A1 - CoreStates Center, Philadelphia, Pa. N2 - ACC Tournament, Greensboro Coliseum, Greensboro, N.C.

N3 - NCAA Tournament, Charlotte Coliseum, Charlotte, N.C.

1997-98

Date

N 16

N 20

N 24

F 22 UCLA

Record: 32-4 **ACC:** 15-1 (1st)

Head Coach: Mike Krzyzewski

► NCAA Elite Eight

 Opponent
 Rank
 Site

 Army West Point
 3 - A
 A

 Davidson
 3 - H
 H

 Chaminade
 3 - NI
 NI

 Arizona
 3 1 NI
 NI

Result

W

W

W 106

78 45

100

W 120

65

70

59 N 25 Missouri W 82 87 N 26 95 Arizona W South Carolina State 98 40 D 1 W D 3 **UNC Greensboro** Н W 93 37 59 D 6 Virginia W 103 D 10 Villanova W 94 66 D 13 Michigan 73 81 D 21 Mercer W 126 64 39 D 30 Portland State W 89 Maryland 20 W 104 72 50 NC State 64 J 10 Florida State 13 W 75 63 J 14 Wake Forest 88 52 J 17 Clemson 81 80 J 20 North Carolina A&T N2 101 66 Virginia 72 J 29 Maryland 23 86 59 Georgia Tech 90 69 North Carolina 97 NC State 65 49 F 10 Florida State 86 72 W 47 Wake Forest W 78 70 Clemson

F 25	Georgia Tech	1	-	Α	W	76	53
F 28	North Carolina	1	3	Н	W	77	75
M 5	Virginia	1	-	N3	W	63	41
M 7	Clemson	1	-	N3	W	66	64
M 8	North Carolina	1	4	N3	L	68	83
M 13	Radford	3	-	N4	W	99	63
M 15	Oklahoma State	3	-	N4	W	79	73
M 20	Syracuse	3	21	N5	W	80	67
M 22	Kentucky	3	5	N5	L	84	86

N1 - Maui Invitational, Lahaina Civic Center, Lahaina, Hawaii

N2 - Greensboro Coliseum, Greensboro, N.C.

N3 - ACC Tournament, Greensboro Coliseum, Greensboro, N.C.

N4 - NCAA Tournament, Rupp Arena, Lexington, Ky.

N5 - NCAA Tournament, Tropicana Field, St. Petersburg, Fla.

1998-99

Record: 37-2 ACC: 16-0 (1st) Head Coach: Mike Krzyzewski

ACC Champions

NCAA Final Four

		NCAA FIIIdi FOUI							
Dat		Opponent .		R	ank	Site	Re	sult	
N 14		Fairfield		1	-	Н	W	98	66
N 17		Davidson		1	-	N1	W	94	61
N 2		South Carolina State		1	-	Н	W	120	56
N 2		Notre Dame		1	-	N2	W	111	82
N 2		Fresno State		1	-	N2	W	93	82
N 2		Cincinnati		1	15	N2	L	75	77
D 2		Michigan State		4	9	N3	W	73	67
D 5		NC State		4	-	Н	W	89	69
D 9		Florida		3	-	Н	W	116	86
D 12		Michigan		3	-	Н	W	108	64
D 2	0	North Carolina A&T		2	-	Н	W	88	53
D 2	2	Kentucky		2	3	N4	W	71	60
D 3	0	UNC Greensboro		2	-	Н	W	104	58
J 3		Maryland		2	4	Α	W	82	64
J 6		Georgia Tech		2	-	Н	W	99	58
J 10	0	Virginia		2	-	Н	W	115	69
J 13	3	Wake Forest		2	-	Α	W	82	72
J 16	6	Florida State		2	-	Н	W	98	73
J 2	0	Clemson		2	-	Α	W	82	60
J 2	4	St. John's	10T	2	8	A1	W	92	88
J 2	7	North Carolina		2	10	Н	W	89	77
J 3	0	NC State		2	-	Α	W	80	61
F 3		Maryland		2	7	Н	W	95	77
F 6		Georgia Tech		2	-	Α	W	87	79
F 11		Virginia		1	-	Α	W	100	54
F 13	3	Wake Forest		1	-	Н	W	102	71
F 17	7	Florida State		1	-	Α	W	85	59
F 2	0	Clemson		1	-	Н	W	92	65
F 2	4	DePaul		1	-	Α	W	96	64
F 2	7	North Carolina		1	14	Α	W	81	61
M 4		Virginia		1	-	N5	W	104	67
M 6		NC State		1	-	N5	W	83	68
M 7		North Carolina		1	15	N5	W	96	73
M 12	2	Florida A&M		1	-	N6	W	99	58
M 14	4	Tulsa		1	-	N6	W	97	56
M 19	9	Missouri State		1	-	N7	W	78	61
M 2	1	Temple		1	-	N7	W	85	64
M 2	7	Michigan State		1	2	N8	W	68	62
M 2	9	Connecticut		1	3	N8	L	74	77
N1 -	Char	lotte Coliseum, Charlotte, I	V.C.						

N1 - Charlotte Coliseum, Charlotte, N.C.

N2 - Great Alaska Shootout, Sullivan Arena, Anchorage, Alaska

N3 - Great Eight, United Center, Chicago, III.

N4 - Jimmy V Classic, Continental Airlines Arena, East Rutherford, N.J.

A1 - Madison Square Garden, New York, N.Y.

N5 - ACC Tournament, Charlotte Coliseum, Charlotte, N.C.

 ${\it N6-NCAA\ Tournament,\ Charlotte\ Coliseum,\ Charlotte,\ N.C.}$

N7 - NCAA Tournament, Continental Airlines Arena, East Rutherford, N.J.

N8 - NCAA Final Four, Tropicana Field, St. Petersburg, Fla.

1999-00 Record: 29-5

ACC: 15-1 (1st)

Head Coach: Mike Krzyzewski

► ACC Champions

NCAA Sweet 16

	INCAA SWCCL IO							
Date	Opponent		R	ank	Site	Re	sult	
N 11	Stanford	10T	10	13	N1	L	79	80
N 12	Connecticut		10	1	N1	L	66	71
N 20	Army West Point		18	-	Н	W	100	42
N 23	Columbia		16	-	Н	W	99	52
N 27	Southern California		16	-	N2	W	81	68
N 30	Illinois		17	16	N3	W	72	69
D 4	DePaul	10T	17	22	Н	W	84	83
D 11	Michigan		14	-	Α	W	104	97
D 19	North Carolina A&T		11	-	Н	W	101	60
D 21	Davidson		10	-	Н	W	109	65
J 2	William & Mary		9	-	Н	W	96	55
J 5	Virginia	10T	8	-	Α	W	109	100
J 9	Maryland		8	12	Α	W	80	70
J 12	Georgia Tech		6	-	Н	W	82	57
J 16	Florida State		6	-	Α	W	85	54
J 19	NC State	10T	5	-	Н	W	92	88
J 22	Wake Forest		5	-	Α	W	75	61
J 29	Clemson		3	-	Н	W	93	59
F 3	North Carolina	10T	3	-	Α	W	90	86
F 5	Virginia		3	-	Н	W	106	86
F 9	Maryland		3	23	Н	L	87	98
F 12	Georgia Tech		3	-	Α	W	84	65
F 16	Florida State		3	-	Н	W	101	68
F 19	NC State		3	-	Α	W	71	66
F 22	Wake Forest		2	-	Н	W	96	78
F 26	St. John's		2	-	Н	L	82	83
M 1	Clemson		4	-	Α	W	92	78
M 4	North Carolina		4	-	Н	W	90	76
М 9	Clemson		3	-	N4	W	94	63
M 11	Wake Forest		3	-	N4	W	82	73
M 12	Maryland		3	20	N4	W	81	68
M 17	Lamar		1	-	N5	W	82	55
M 19	Kansas		1	-	N5	W	69	64
M 24	Florida		1	11	N6	L	78	87

N1 - Coaches vs. Cancer Classic, Madison Sq. Garden, New York, N.Y.

N2 - Wooden Classic, Arrowhead Pond, Anaheim, Calif.

N3 - ACC/Big 10 Challenge, United Center, Chicago, III.

N4 - ACC Tournament, Charlotte Coliseum, Charlotte, N.C. N5 - NCAA Tournament, LJVM Coliseum, Winston-Salem, N.C.

N6 - NCAA Tournament, Carrier Dome, Syracuse, N.Y.

Record: 35-4

ACC: 13-3 (T1st)

Head Coach: Mike Krzyzewski

► ACC Champions

	NCAA Champions							
Date	Opponent .		F	Rank	Site	Re	sult	
N 14	Princeton		2	-	Н	W	87	50
N 17	Villanova		2	-	Н	W	98	85
N 22	Texas		2	-	N1	W	95	69
N 24	Temple		2	-	N1	W	63	61
N 25	Army West Point		2	-	Н	W	91	48
N 28	Illinois		1	9	N2	W	78	77
D 2	Temple		1	17	Α	W	93	68
D 5	Davidson		1	-	Н	W	102	60
D 9	Michigan		1	-	Н	W	104	61
D 19	Portland		1	-	N3	W	97	64
D 21	Stanford		1	3	N4	L	83	84
D 30	North Carolina A&T		3	-	Н	W	108	73
J 4	Florida State		3	-	Α	W	99	72
J 7	Clemson		3	-	Н	W	115	74
J 10	NC State		2	-	Α	W	84	78
J 13	Virginia		2	10	Н	W	103	61
J 16	Boston College		2	25	Н	W	97	75
J 20	Georgia Tech		2	-	Α	W	98	77
J 24	Wake Forest		2	9	Н	W	85	62
J 27	Maryland	10T	2	8	Α	W	98	96
F 1	North Carolina		2	4	Н	L	83	85
F 4	Florida State		2	-	Н	W	100	58
F 7	Clemson		3	-	Α	W	81	64
F 11	NC State		3	-	Н	W	101	75
F 14	Virginia		3	12	Α	L	89	91
F 18	St. John's		3	-	A1	W	91	59
F 21	Georgia Tech		4	-	Н	W	98	54
F 24	Wake Forest		4	24	Α	W	82	80
F 27	Maryland		2	16	Н	L	80	91
M 4	North Carolina		2	4	Α	W	95	81
M 9	NC State		3	-	N5	W	76	61
M 10	Maryland		3	11	N5	W	84	82
M 11	North Carolina		3	6	N5	W	79	53
M 15	Monmouth		1	-	N6	W	95	52
M 17	Missouri		1	-	N6	W	94	81
M 22	UCLA		1	15	N7	W	76	63

M 24	Southern California	1	-	N7	W	79	69
M 31	Maryland	1	11	N8	W	95	84
A 2	Arizona	1	5	N8	W	82	72

N1 - Preseason NIT, Madison Square Garden, New York, N.Y.

N2 - ACC/Big Ten Challenge, Greensboro Coliseum, Greensboro, N.C.

N3 - Rose Garden, Portland, Ore.

N4 - The Coliseum in Oakland, Oakland, Calif.

A1 - Madison Square Garden, New York, N.Y. N5 - ACC Tournament, Georgia Dome, Atlanta, Ga.

N6 - NCAA Tournament, Greensboro Coliseum, Greensboro, N.C.

N7 - NCAA Tournament, Wachovia Center, Philadelphia, Pa.

N8 - NCAA Final Four, Metrodome, Minneapolis, Minn.

2001-02

Record: 31-4

ACC: 13-3 (2nd)

Head Coach: Mike Krzyzewski

► ACC Champions

	► NCAA Sweet 16							
Date	Opponent		F	Rank	Site	Re	sult	
N 19	Seton Hall		1	-	N1	W	80	79
N 20	South Carolina		- 1	-	N1	W	81	56
N 21	Ball State		1	-	N1	W	83	71
N 25	Portland		1	-	Н	W	104	62
N 27	lowa		- 1	7	N2	W	80	62
D 2	Clemson		1	-	Н	W	96	80
D 5	Temple		1	-	Н	W	82	57
D 8	Michigan		- 1	-	Α	W	104	83
D 16	North Carolina A&T		1	-	Н	W	93	51
D 18	Kentucky	10T	1	7	N3	W	95	92
D 29	San Diego State		- 1	-	Н	W	92	79
J 2	Davidson		1	-	N4	W	106	71
J 6	Florida State		1	-	Α	L	76	77
J 10	Georgia Tech		2	-	Н	W	104	79
J 13	NC State		2	-	Α	W	76	57
J 17	Maryland		1	3	Н	W	99	78
J 19	Wake Forest		1	14	Н	W	103	80
J 24	Boston College		1	-	Α	W	88	78
J 27	Virginia		1	7	Н	W	94	81
J 31	North Carolina		1	-	Α	W	87	58
F 2	Clemson		1	-	Α	W	98	88
F 7	Florida State		1	-	Н	W	80	49
F 9	Georgia Tech		1	-	Α	W	95	63
F 14	NC State		1	24	Н	W	108	71
F 17	Maryland		1	3	Α	L	73	87
F 21	Wake Forest		3	20	Α	W	90	61
F 24	St. John's		3	-	Н	W	97	55
F 28	Virginia		3	-	Α	L	84	87
M 3	North Carolina		3	-	Н	W	93	68
M 8	North Carolina		3	-	N5	W	60	48
M 9	Wake Forest		3	-	N5	W	79	64
M 10	NC State		3	-	N5	W	91	61
M 14	Winthrop		1	-	N6	W	84	37
M 16	Notre Dame		1	-	N6	W	84	77
M 21	Indiana		1	-	N7	L	73	74
		0 1						

N1 - Maui Invitational, Lahaina Civic Center, Lahaina, Maui

N2 - ACC/Big Ten Challenge, United Center, Chicago, III.

N3 - Jimmy V. Classic, Continental Airlines Arena, East Rutherford, N.J.

N4 - Charlotte Coliseum, Charlotte, N.C.

N5 - ACC Tournament, Charlotte Coliseum, Charlotte, N.C.

N6 - NCAA Tournament, BI-LO Center, Greenville, S.C.

N7 - NCAA Tournament, Rupp Arena, Lexington, Ky.

2002-03

Record: 26-7

ACC: 11-5 (T2nd)

Head Coach: Mike Krzyzewski

► ACC Champions ► NCAA Sweet 16

	INCAA SWEEL ID							
Date	Opponent		R	ank	Site	Re:	sult	
N 23	Army West Point		6	-	Н	W	101	53
N 25	Davidson		6	-	Н	W	95	80
N 30	UCLA		6	14	N1	W	84	73
D 3	Ohio State		6	-	N2	W	91	76
D 7	Michigan		4	-	Н	W	81	59
D 17	North Carolina A&T		4	-	N3	W	91	57
D 29	Dayton		3	-	Н	W	85	74
J 2	Fairfield		3	-	Н	W	86	58
J 5	Clemson		3	-	Α	W	89	71
J 8	Georgetown		- 1	-	Н	W	93	86
J 12	Wake Forest		- 1	17	Н	W	74	55
J 15	Virginia		1	-	Н	W	104	93
J 18	Maryland		- 1	17	Α	L	72	87
J 22	NC State		3	-	Α	L	71	80
J 25	Georgia Tech		3	-	Н	W	91	71
J 30	Butler		5	-	Н	W	80	60
F 2	Florida State		5	-	Α	L	70	75
F 5	North Carolina		9	-	Н	W	83	74
F 9	Clemson		9	-	Н	W	65	55
F 13	Wake Forest	20T	8	15	Α	L	80	94
F 15	Virginia		8	-	Α	W	78	59

			حد				
F 19	Maryland	8	13	Н	W	75	70
F 22	NC State	8	-	Н	W	79	68
F 26	Georgia Tech	6	-	Α	W	77	58
M 2	St. John's	6	-	A1	L	71	72
M 6	Florida State	10	-	Н	W	72	56
M 9	North Carolina	10	-	Α	L	79	82
M 14	Virginia	12	-	N4	W	83	76
M 15	North Carolina	12	-	N4	W	75	63
M 16	NC State	12	-	N4	W	84	77
M 20	Colorado State	7	-	N5	W	67	57
M 22	Central Michigan	7	-	N5	W	86	60
M 27	Kansas	7	6	N6	L	65	69

N1 - Wooden Tradition, Conseco Fieldhouse, Indianapolis, Ind.

N2 - ACC/Big Ten Challenge, Greensboro Col., Greensboro, N.C.

N3 - Greensboro Coliseum, Greensboro, N.C.

A1 - Madison Square Garden, New York, N.Y.

N4 - ACC Tournament, Greensboro Coliseum, Greensboro, N.C.

N5 - NCAA Tournament, Huntsman Center, Salt Lake City, Utah

N6 - NCAA Tournament, Arrowhead Pond, Anaheim, Calif.

2003-04

Record: 31-6 ACC: 13-3 (1st) Head Coach: Mike Krzyzewski

NCAA Final Four

	NCAA Final Four							
Date	Opponent		R	ank	Site	Res	sult	
N 22	Detroit		2	-	Н	W	67	56
N 27	Pacific		2	-	N1	W	82	69
N 28	Liberty		2	-	N1	W	76	47
N 29	Purdue		2	-	N1	L	68	78
D 3	Michigan State		6	5	A1	W	72	50
D 6	St. John's		6	-	Н	W	79	58
D 14	Portland		4	-	Н	W	84	43
D 17	Princeton		3	-	Н	W	69	51
D 20	Texas		3	11	N2	W	89	61
D 29	Davidson		3	-	Н	W	88	54
J 3	Clemson		2	-	Α	W	73	54
J 6	Fairfield		2	-	Н	W	99	58
J 11	Virginia		2	-	Α	W	93	71
J 15	NC State		2	-	Н	W	76	57
J 17	Wake Forest		2	4	Н	W	84	72
J 21	Maryland		1	-	Α	W	68	60
J 24	Georgetown		1	-	Α	W	85	66
J 29	Florida State		1	-	Н	W	56	49
J 31	Georgia Tech		1	14	Α	W	82	74
F 5	North Carolina	10T	1	17	Α	W	83	81
F 8	Clemson		1	-	Н	W	81	55
F 11	Virginia		1	-	Н	W	93	75
F 15	NC State		1	21	Α	L	74	78
F 18	Wake Forest		3	15	Α	L	84	90
F 22	Maryland		3	-	Н	W	86	63
F 26	Valparaiso		5	-	Н	W	97	63
F 29	Florida State		5	-	Α	W	70	65
М 3	Georgia Tech		3	19	Н	L	68	76
M 6	North Carolina		3	14	Н	W	70	65
M 12	Virginia		5	-	N3	W	84	74
M 13	Georgia Tech		5	14	N3	W	85	71
M 14	Maryland	10T	5	-	N3	L	87	95
M 18	Alabama State		6	-	N4	W	96	61
M 20	Seton Hall		6	-	N4	W	90	62
M 26	Illinois		6	13	N5	W	72	62
M 28	Xavier		6	-	N5	W	66	63
A 3	Connecticut		6	7	N6	L	78	79

N1 - Great Alaska Shootout, Sullivan Arena, Anchorage, Alaska

A1 - ACC/Big Ten Challenge

N2 - Dreyfus Classic, Madison Square Garden, New York, N.Y.

N3 - ACC Tournament, Greensboro Coliseum, Greensboro, N.C.

N4 - NCAA Tournament, RBC Center, Raleigh, N.C.

N5 - NCAA Tournament, Georgia Dome, Atlanta, Ga

N6 - NCAA Final Four, Alamodome, San Antonio, Texas

2004-05

Record: 27-6 Head Coach: Mike Krzyzewski

► ACC Champions

	► NCAA Sweet 16						
Date	Opponent	R	ank	Site	Res	sult	
N 20	Tennessee-Martin	11	-	Н	W	88	46
N 22	Davidson	11	-	N1	W	74	61
N 27	UNC Greensboro	9	-	Н	W	98	44
N 30	Michigan State	10	11	H1	W	81	74
D 4	Valparaiso	10	-	N2	W	93	61
D 12	Toledo	9	-	Н	W	82	54
D 14	Illinois-Chicago	7	-	Н	W	88	55
D 18	Oklahoma	7	-	N3	W	78	67
J 2	Clemson	6	-	Н	W	62	54
J 5	Princeton	5	-	Н	W	59	46
J 8	Temple	5	-	Н	W	82	74
J 13	NC State	5	-	Α	W	86	74
J 16	Virginia	5	-	Н	W	80	66

ACC: 11-5 (3rd)

9 A1

13

6

10

8

24 Н W 84 81

11 Ν5 L

10T

Site

H1 W 80 49

H1 W 97 54

N1 W 71 56

N2

Н W 73 56

Н

Δ2

N3 W 66 65

N3 W

N3 W 79 69

N4 W 86 62

Result

W 82 79

W 83 58

W 82 64

W 92 44 69

W

W 66 58

W 70

W 76

W

W

W 78

W

W 101 91

W 78 67

W 72 65

W 74

78 58 95 72

79 67

85

68

79

47 75

87 101

74 80

76 69

71 79

61 67

51

56

67

44

70

54 74

J 19	Miami		4	-	Α	W	92	83
J 22	Florida State		4	-	Α	W	88	56
J 26	Maryland		2	-	Н	L	66	75
J 30	Virginia Tech		2	-	Н	W	100	65
F 2	Wake Forest		4	7	Α	L	89	92
F 5	Georgia Tech		4	25	Н	W	82	65
F 9	North Carolina		7	2	Н	W	71	70
F 12	Maryland	10T	7	-	Α	L	92	99
F 17	Virginia Tech		7	-	Α	L	65	67
F 20	Wake Forest		7	5	Н	W	102	92
F 23	Georgia Tech		7	-	Α	W	60	56
F 26	St. John's		7	-	A1	W	58	47
M 3	Miami		6	-	Н	W	83	59
M 6	North Carolina		6	2	Α	L	73	75
M 11	Virginia		5	-	N4	W	76	64
M 12	NC State		5	-	N4	W	76	69
M 13	Georgia Tech		5	-	N4	W	69	64
M 18	Delaware State		3	-	N5	W	57	46
M 20	Mississippi State		3	-	N5	W	63	55
M 25	Michigan State		3	15	N6	L	68	78

- N1 Charlotte Coliseum, Charlotte, N.C.
- H1 ACC/Big Ten Challenge
- N2 United Center, Chicago, III.
- N3 Dreyfus Classic, Madison Square Garden, New York, N.Y.
- A1 Madison Square Garden, New York, N.Y.
- N4 ACC Tournament, MCI Center, Washington, D.C.
- N5 NCAA Tournament, Charlotte Coliseum, Charlotte, N.C.
- N6 NCAA Tournament, Erwin Center, Austin, Texas

2005-06

Record: 32-4

ACC: 14-2 (1st)

Head Coach: Mike Krzyzewski

▶ ACC Champions

NCAA Sweet 16

	F HOME ON CCL 10							
Date	Opponent		R	Rank	Site	Re.	sult	
N 14	Boston		1	-	H1	W	64	47
N 16	Seton Hall		1	-	H1	W	93	40
N 19	Davidson		1	-	Н	W	84	55
N 23	Drexel		1	-	N1	W	78	68
N 25	Memphis		1	11	N1	W	70	67
N 30	Indiana		1	17	A1	W	75	67
D 4	Virginia Tech		1	-	Н	W	77	75
D 7	Pennsylvania		1	-	Н	W	72	59
D 10	Texas		1	2	N2	W	97	66
D 18	Valparaiso		1	-	Н	W	104	77
D 21	St. John's		1	-	Н	W	70	57
D 31	UNC Greensboro		1	-	N3	W	102	69
J 2	Bucknell		1	-	Н	W	84	50
J 8	Wake Forest		1	23	Α	W	82	64
J 11	Maryland		1	23	Н	W	76	52
J 14	Clemson		1	-	Α	W	87	77
J 18	NC State		1	14	Н	W	81	68
J 21	Georgetown		1	-	Α	L	84	87
J 26	Virginia Tech		2	-	Α	W	80	67
J 28	Virginia		2	-	Н	W	82	63
F 1	Boston College		2	15	Α	W	83	81
F 4	Florida State	10T	2	-	Н	W	97	96
F 7	North Carolina		2	23	Α	W	87	83
F 11	Maryland		2	-	Α	W	96	88
F 14	Wake Forest		2	-	Н	W	93	70
F 19	Miami		2	-	Н	W	92	71
F 22	Georgia Tech		1	-	Α	W	73	66
F 25	Temple		1	-	Α	W	74	66
M 1	Florida State		1	-	Α	L	74	79
M 4	North Carolina		1	13	Н	L	76	83
M 10	Miami		3	-	N4	W	80	76
M 11	Wake Forest		3	-	N4	W	78	66
M 12	Boston College		3	11	N4	W	78	76
M 16	Southern		1	-	N5	W	70	54
M 18	George Washington		1	14	N5	W	74	61
M 23	Louisiana State		1	18	N6	L	54	62

- H1 NIT Season Tip-Off
- N1 NIT Season Tip-Off, Madison Square Garden, New York, N.Y.
- A1 ACC/Big Ten Challenge
- N2 Continental Airlines Arena, East Rutherford, N.J.
- N3 Greensboro Coliseum, Greensboro, N.C.
- N4 ACC Tournament, Greensboro Coliseum, Greensboro, N.C.
- N5 NCAA Tournament, Greensboro Coliseum, Greensboro, N.C.
- N6 NCAA Tournament, Georgia Dome, Atlanta, Ga.

2006	5-07							
Recor	r d: 22-11	F	ACC: 8	3-8 (T6	th)			
Head	Coach: Mike Krzyzewski							
Date	Opponent .			Rank	Site		sult	
N 12	Columbia		12	-	H1	W	86	43
N 13	Georgia Southern		11	-	H1	W	72	48
N 16	UNC Greensboro		11	-	Н	W	75	48
N 20	Air Force		9	-	N1	W	71	56
N 21	Marquette		9	13	N1	L	62	73
N 25	Davidson		11	-	Н	W	75	47
N 28	Indiana		11	-	H2	W	54	51
D 2	Georgetown		11	18	Н	W	61	52
D 6	Holy Cross		7	-	Н	W	57	45
D 9	George Mason		7	-	Н	W	69	53
D 19	Kent State		6	-	Н	W	79	72
D 21	Gonzaga		6	22	N2	W	61	54
D 31	San Jose State		5	-	Н	W	70	51
J 2	Temple		5	-	Н	W	73	55
J 6	Virginia Tech	10T	5	-	Н	L	67	69
J 10	Georgia Tech		11	-	Α	L	63	74
J 14	Miami		11	-	Α	W	85	63
J 18	Wake Forest		14	-	Н	W	62	40
J 20	NC State		14	-	Α	W	79	56
J 25	Clemson		10	19	Н	W	68	66
J 28	Boston College		10	-	Н	W	75	61
F 1	Virginia	10T	8	-	Α	L	66	68
F 4	Florida State		8	-	Н	L	67	68
F 7	North Carolina		16	5	Н	L	73	79
F 11	Maryland		16	-	Α	L	60	72
F 14	Boston College		-	21	Α	W	78	70
F 18	Georgia Tech		-	-	Н	W	71	62
F 22	Clemson		18	-	Α	W	71	66
F 25	St. John's		18	-	A1	W	67	50
F 28	Maryland		14	24	Н	L	77	85
M 4	North Carolina		14	8	Α	L	72	86
M 8	NC State	10T	21	-	N3	L	80	85
M 15	VCU				N4	L	77	79
H1 - CBI	E Classic							

2006 07

- N1 CBE Classic, Municipal Auditorium, Kansas City, Mo.
- H2 ACC/Big Ten Challenge
- N2 Madison Square Garden, New York, N.Y.
- A1 Madison Square Garden, New York, N.Y.
- N3 ACC Tournament, St. Petersburg Times Forum, Tampa, Fla..
- N4 NCAA Tournament, HSBC Arena, Buffalo, N.Y.

2007-08

Record: 28-6 ACC: 13-3 (2nd) Head Coach: Mike Krzyzewski **Opponent** Site Result Date Rank North Carolina Central W 121 56 New Mexico State 86 61 61 N 12 13 W N 19 13 83 Princeton N1 W N 20 Illinois 13 N1 W 79 66 13 77 73 N 21 Marguette 11 N1 W N 25 Eastern Kentucky 78 43 13 W N 27 20 82 58 H1 Wisconsin W D 1 Davidson W 79 73 D 8 95 67 Michigan W Albany D 17 W 111 70 10T D 20 Pittsburgh 11 N2 64 65 J 6 81 Cornell W 67 74 64 Temple W J 13 J 16 Virginia Н W 87 Florida State W 70 57 24 J 19 Clemson Н W 93 80 J 24 Virginia Tech W 81 64 J 27 Maryland W 93 84 J 31 NC State 92 72 Miami W 88 73 F 6 North Carolina 3 89 78 F 9 Boston College W 90 80 F 13 Maryland F 17 Wake Forest 73 86

- N1 Maui Invitational, Lahaina Civic Center, Lahaina, Hawaii
- H1 ACC/Bia Ten Challenge

St. John's

NC State

Virginia

Clemson

Belmont

Georgia Tech

North Carolina

Georgia Tech

West Virginia

F 20 Miami

F 23

F 27

M 1

M 5

M 14

M 15

M 20

M 22

- N2 Madison Square Garden, New York, N.Y.
- N3 ACC Tournament, Charlotte Bobcats Arena, Charlotte, N.C.
- N4 NCAA Tournament, Verizon Center, Washington, D.C.

L	66 T	IOVE MEN	3 DF	79.	N.
43		-09 d: 30-7 Coach: Mike Krzyzewski ▶ ACC Champions ▶ NCAA Sweet 16	ACC: 11-	5 (T2ı	nd)
18	Date	Opponent	Ra	nk	S
18	N 10	Presbyterian	8	-	H
56	N 11	Georgia Southern	8	-	H
73	N 16	Rhode Island	8	-	H
47	N 20	Southern Illinois	10	-	Ν
47 51 52	N 21	Michigan	10	-	Ν
52	N 23	Montana	10	-	H
45	N 28	Duquesne	7	-	H
53	D 2	Purdue	4	9	Α
72	D 6	Michigan	4	-	Α
54	D 17	UNC Asheville	6	-	Н

D 20 Xavier

D 31

J 4

J 10

J 14

J 17

J 20

.1 24

J 28

F 4

F 11

F 15

F 19

F 22

F 25

F 28

М 3

M 8

M 13

M 14

M 15

M 19

Lovola, Md.

Davidson

Virginia Tech

Florida State

Georgia Tech

Georgetown

NC State

Marvland

Virginia

Clemson

Miami

Wake Forest

North Carolina

Boston College

St. John's

Maryland

Maryland

Florida State

Binghamton

Wake Forest

Virginia Tech

Florida State

North Carolina

Boston College

Texas Villanova M 26 H1 - 2K Sports Classic

- N1 2K Sports Classic, Madison Square Garden, New York, N.Y.
- A1 ACC/Big Ten Challenge
- N2 Izod Center, East Rutherford, N.J.
- A2 Madison Square Garden, New York, N.Y.
- N3 ACC Tournament, Georgia Dome, Atlanta, Ga.
- N4 NCAA Tournament, Greensboro Coliseum, Greensboro, N.C.
- N5 NCAA Tournament, TD Banknorth Garden, Boston, Mass.

95 96

87 86

82 70

74 71

67 73

58

76 68

78

70

M 6

North Carolina

W 86

W 86 70

W

N3

N3

Record: 35-5 ACC: 13-3 (T1st) Head Coach: Mike Krzyzewski

► ACC Champions

		NCAA Champions						
Dá	ate	Opponent '		Rank	Site	Re.	sult	
Ν	13	UNC Greensboro	9	-	Н	W	96	62
N	16	Coastal Carolina	9	-	H1	W	74	49
N	17	Charlotte	9	-	H1	W	101	59
N	21	Radford	9	-	Н	W	104	67
N	25	Arizona State	7	-	N1	W	64	53
N	27	Connecticut	7	13	N1	W	68	59
D	2	Wisconsin	6	-	A1	L	69	73
D	5	St. John's	6	-	Н	W	80	71
D	15	Gardner-Webb	7	-	Н	W	113	68
D	19	Gonzaga	7	15	N2	W	76	41
D	29	Long Beach State	7	-	Н	W	84	63
D	31	Pennsylvania	7	-	Н	W	114	55
J	3	Clemson	7	21	Н	W	74	53
J	6	Iowa State	5	-	N3	W	86	65
J	9	Georgia Tech	5	20	Α	L	67	71
J	13	Boston College	8	-	Н	W	79	59
J	17	Wake Forest	8	-	Н	W	90	70
J	20	NC State	7	-	Α	L	74	88
J	23	Clemson	7	17	Α	W	60	47
J	27	Florida State	8	-	Н	W	70	56
J	30	Georgetown	8	7	Α	L	77	89
F	4	Georgia Tech	10	21	Н	W	86	67
F	6	Boston College	10	-	Α	W	66	63
F	10	North Carolina	8	-	Α	W	64	54
F	13	Maryland	8	-	Н	W	77	56
F	17	Miami	6	-	Α	W	81	74
F	21	Virginia Tech	6	-	Н	W	67	55
F	25	Tulsa	5	-	Н	W	70	52
F	28	Virginia	5	-	Α	W	67	49
М	3	Maryland	4	22	Α	L	72	79

M 12	Virginia	4	-	N4	W	57	46
M 13	Miami	4	-	N4	W	77	74
M 14	Georgia Tech	4	-	N4	W	65	61
M 19	Arkansas-Pine Bluff	3	-	N5	W	73	44
M 21	California	3	-	N5	W	68	53
M 26	Purdue	3	10	N6	W	70	57
M 28	Baylor	3	19	N6	W	78	71
A 3	West Virginia	3	6	N7	W	78	57
A 5	Butler	3	11	N7	W	61	59

- H1 NIT Season Tip-Off
- N1 NIT Season Tip-Off, Madison Square Garden, New York, N.Y.
- A1 ACC/Big Ten Challenge
- N2 Madison Square Garden, New York, N.Y.
- N3 United Center, Chicago, III.
- N4 ACC Tournament, Greensboro Coliseum, Greensboro, N.C.
- N5 NCAA Tournament, Veterans Memorial Arena, Jacksonville, Fla.
- N6 NCAA Tournament, Reliant Stadium, Houston, Texas
- N7 NCAA Final Four, Lucas Oil Stadium, Indianapolis, Ind.

2010-11

Record: 32-5 ACC: 13-3 (2nd)

Head Coach: Mike Krzyzewski ► ACC Champions

	NCAA Sweet 16						
Date	Opponent	F	Rank		Re.	sult	
N 14	Princeton	1	-	H1	W	97	60
N 16	Miami, Ohio	1	-	H1	W	79	45
N 19	Colgate	1	-	Н	W	110	58
N 22	Marquette	1	-	N1	W	82	77
N 23	Kansas State	1	4	N1	W	82	68
N 27	Oregon	1	-	N2	W	98	71
D 1	Michigan State	1	6	H2	W	84	79
D 4	Butler	1	-	N3	W	82	70
D 8	Bradley	1	-	Н	W	83	48
D 11	Saint Louis	1	-	Н	W	84	47
D 20	Elon	1	-	Н	W	98	72
D 29	UNC Greensboro	1	-	A1	W	108	62
J 2	Miami	1	-	Н	W	74	63
J 5	Alabama-Birmingham	1	-	Н	W	85	64
J 9	Maryland	1	-	Н	W	71	64
J 12	Florida State	1	-	Α	L	61	66
J 15	Virginia	1	-	Н	W	76	60
J 19	NC State	4	-	Α	W	92	78
J 22	Wake Forest	4	-	Α	W	83	59
J 27	Boston College	3	-	Н	W	84	68
J 30	St. John's	3	-	A2	L	78	93
F 2	Maryland	5	-	Α	W	80	62
F 5	NC State	5	-	Н	W	76	52
F 9	North Carolina	5	20	Н	W	79	73
F 13	Miami	5	-	Α	W	81	71
F 16	Virginia	5	-	Α	W	56	41
F 20	Georgia Tech	5	-	Н	W	79	57
F 23	Temple	1	24	Н	W	78	61
F 26	Virginia Tech	1	-	Α	L	60	64
M 2	Clemson	4	-	Н	W	70	59
M 5	North Carolina	4	13	Α	L	67	81
M 11	Maryland	5	-	N4	W	87	71
M 12	Virginia Tech	5	-	N4	W	77	63
M 13	North Carolina	5	6	N4	W	75	58
M 18	Hampton	3	-	N5	W	87	45
M 20	Michigan	3	-	N5	W	73	71
M 24	Arizona	3	17	N6	L	77	93
14 00							

- H1 CBF Classic
- N1 CBE Classic, Kemper Arena, Kansas City, K.C.
- N2 Rose Garden, Portland, Ore.
- H2 ACC/Big Ten Challenge
- N3 Izod Center, East Rutherford, N.J.
- A1 Greensboro Coliseum, Greensboro, N.C.
- A2 Madison Square Garden, New York, N.Y.
- N4 ACC Tournament, Greensboro Coliseum, Greensboro, N.C. N5 - NCAA Tournament, Time Warner Cable Arena, Charlotte, N.C.
- N6 NCAA Tournament, Honda Center, Anaheim, Calif.

2011-12

Record: 27-7 ACC: 13-3 (2nd)

Head Coach: Mike Krzyzewski									
Date	Opponent .	F	Rank	Site	Res	ult			
N 11	Belmont	6	-	H1	W	77	76		
N 12	Presbyterian	6	-	Н	W	96	55		
N 15	Michigan State	6	-	N1	W	74	69		
N 18	Davidson	6	-	Н	W	82	69		
N 21	Tennessee	6	-	N2	W	77	67		
N 22	Michigan	6	15	N2	W	82	75		
N 23	Kansas	6	14	N2	W	68	61		
N 29	Ohio State	3	2	A1	L	63	85		
D 7	Colorado State	7	-	Н	W	87	64		
D 10	Washington	7	-	N3	W	86	80		
D 19	UNC Greensboro	7	-	Н	W	90	63		
D 30	Western Michigan	7	-	Н	W	110	70		

J 1	Pennsylvania		7	-	Н	W	85	55
J 4	Temple		5	-	A2	L	73	78
J 7	Georgia Tech		5	-	А3	W	81	74
J 12	Virginia		8	16	Н	W	61	58
J 15	Clemson		8	-	Α	W	73	66
J 19	Wake Forest		4	-	Н	W	91	73
J 21	Florida State		4	-	Н	L	73	76
J 25	Maryland		8	-	Α	W	74	61
J 28	St. John's		8	-	Н	W	83	76
F 2	Virginia Tech		7	-	Α	W	75	60
F 5	Miami	10T	7	-	Н	L	74	78
F 8	North Carolina		10	5	Α	W	85	84
F 11	Maryland		10	-	Н	W	73	55
F 16	NC State		5	-	Н	W	78	73
F 19	Boston College		5	-	Α	W	75	50
F 23	Florida State		5	15	Α	W	74	66
F 25	Virginia Tech	10T	5	-	Н	W	70	65
F 28	Wake Forest		4	-	Α	W	79	71
М 3	North Carolina		4	6	Н	L	70	88
M 9	Virginia Tech		6	-	N4	W	60	56
M 10	Florida State		6	17	N4	L	59	62
M 16	Lehigh		8	-	N5	L	70	75
Н1 - Ма	ui Invitational							

- N1 Champions Classic, Madison Square Garden, New York, N.Y.
- N2 Maui Invitational, Lahaina Civic Center, Lahaina, Hawaii
- A1 ACC/Big Ten Challenge
- N3 Madison Square Garden, New York, N.Y.
- A2 Wells Fargo Center, Philadelphia, Pa.
- A3 Philips Arena, Atlanta, Ga.
- N4 ACC Tournament, Philips Arena, Atlanta, Ga.
- N5 NCAA Tournament, Greensboro Coliseum, Greensboro, N.C.

2012-13

Record: 30-6 ACC: 14-4 (2nd)

Head Coach: Mike Krzyzewski

NCAA Elite Eight Date Opponent

	NCAA EIITE EIGHT									
Date	Opponent	Rank		Site		sult				
N 9	Georgia State	8	-	Н	W	74	55			
N 13	Kentucky	9	3	N1	W	75	68			
N 18	Florida Gulf Coast	9	-	H1	W	88	67			
N 22	Minnesota	5	-	N2	W	89	71			
N 23	VCU	5	-	N2	W	67	58			
N 24	Louisville	5	2	N2	W	76	71			
N 28	Ohio State	2	4	H2	W	73	68			
D 1	Delaware	2	-	Н	W	88	50			
D 8	Temple	2	-	N3	W	90	67			
D 19	Cornell	1	-	Н	W	88	47			
D 20	Elon	1	-	Н	W	76	54			
D 29	Santa Clara	1	-	Н	W	90	77			
J 2	Davidson	1	-	A1	W	67	50			
J 5	Wake Forest	1	-	Н	W	80	62			
J 8	Clemson	1	-	Н	W	68	40			
J 12	NC State	1	20	Α	L	76	84			
J 17	Georgia Tech	3	-	Н	W	73	57			
J 23	Miami	1	25	Α	L	63	90			
J 26	Maryland	1	-	Н	W	84	64			
J 30	Wake Forest	5	-	Α	W	75	70			
F 2	Florida State	5	-	Α	W	79	60			
F 7	NC State	4	-	Н	W	98	85			
F 10	Boston College	4	-	Α	W	62	61			
F 13	North Carolina	2	-	Н	W	73	68			
F 16	Maryland	2	-	Α	L	81	83			
F 21	Virginia Tech	6	-	Α	W	88	56			
F 24	Boston College	6	-	Н	W	89	68			
F 28	Virginia	3	-	Α	L	68	73			
M 2	Miami	3	5	Н	W	79	76			
M 5	Virginia Tech	3	-	Н	W	85	57			
M 9	North Carolina	3	-	Α	W	69	53			
M 15	Maryland	2	-	N4	L	74	83			
M 22	Albany	6	-	N5	W	73	61			
M 24	Creighton	6	22	N5	W	66	50			
M 29	Michigan State	6	9	N6	W	71	61			
M 31	Louisville	6	2	N6	L	63	85			

- N1 Champions Classic, Georgia Dome, Atlanta, Ga.
- H1 Battle 4 Atlantis
- N2 Battle 4 Atlantis, Imperial Arena, Nassau, Bahamas
- H2 ACC/Big Ten Challenge
- N3 Izod Center, East Rutherford, N.J.
- A1 Time Warner Cable Arena, Charlotte, N.C.
- N4 ACC Tournament, Greensboro Coliseum, Greensboro, N.C.
- N5 NCAA Tournament, Wells Fargo Center, Philadelphia, Pa.
- N6 NCAA Tournament, Lucas Oil Stadium, Indianapolis, Ind.

2013-14

Record: 26-9 ACC: 13-5 (3rd)

	a: 26-9 Coach: Mike Krzyzewski	ACC:	13-5 (3	ra)			
Date	Opponent	Rank Site			Res	sult	
N 8	Davidson	4	-	Н	W	111	77
N 12	Kansas	4	5	N1	L	83	94
N 15	Florida Atlantic	4	-	Н	W	97	64
N 18	UNC Asheville	6	-	H1	W	91	55
N 19	East Carolina	6	-	H1	W	83	74
N 24	Vermont	6	-	Н	W	91	90
N 27	Alabama	6	-	N2	W	74	64
N 29	Arizona	6	4	N2	L	66	72
D 3	Michigan	10	22	H2	W	79	69
D 16	Gardner-Webb	8	-	Н	W	85	66
D 19	UCLA	8	-	N3	W	80	63
D 28	Eastern Michigan	9	-	Н	W	82	59
D 31	Elon	7	-	N4	W	86	48
J 4	Notre Dame	7	-	Α	L	77	79
J 7	Georgia Tech	16	-	Н	W	79	57
J 11	Clemson	16	-	Α	L	59	72
J 13	Virginia	23	-	Н	W	69	65
J 18	NC State	23	-	Н	W	95	60
J 22	Miami	18	-	Α	W	67	46
J 25	Florida State	18	-	Н	W	78	56
J 27	Pittsburgh	17	18	Α	W	80	65
F 1	Syracuse 10T	17	2	Α	L	89	9
F 4	Wake Forest	11	-	Н	W	83	63
F 8	Boston College	11	-	Α	W	89	68
F 15	Maryland	8	-	Н	W	69	67
F 18	Georgia Tech	5	-	Α	W	68	51
F 20	North Carolina	5	-	Α	L	66	74
F 22	Syracuse	5	1	Н	W	66	60
F 25	Virginia Tech	6	-	Н	W	66	48
M 5	Wake Forest	4	-	Α	L	72	82
M 8	North Carolina	4	14	Н	W	93	81
M 14	Clemson	7	-	N5	W	63	62
M 15	NC State	7	-	N5	W	75	67
M 16	Virginia	7	6	N5	L	63	72
M 21	Mercer	8	-	N6	L	71	78
N1 - Cha	ampions Classic, United Center, Cl	nicago, I	II.				

H1 - NIT Season Tip-Off

- N2 NIT Season Tip-Off, Madison Square Garden, New York, N.Y.
- H2 ACC/Big Ten Challenge
- N3 Carquest Auto Parts Classic, Madison Square Garden, New York, N.Y.
- N4 Greensboro Coliseum, Greensboro, N.C.
- N5 ACC Tournament, Greensboro Coliseum, Greensboro, N.C.
- N6 NCAA Tournament, PNC Arena, Raleigh, N.C.

2014-15

Record: 35-4 ACC: 15-3 (2nd)

Head Coach: Mike Krzyzewski

	NCAA Champions								
Date	Opponent .		Rá		Site	Re	Result		
N 14	Presbyterian		4	-	H1	W	113	44	
N 15	Fairfield		4	-	H1	W	109	59	
N 18	Michigan State		4	19	N1	W	81	71	
N 21	Temple		4	-	N2	W	74	54	
N 22	Stanford		4	-	N2	W	70	59	
N 26	Furman		4	-	Н	W	93	54	
N 30	Army West Point		4	-	Н	W	93	73	
D 3	Wisconsin		4	2	A1	W	80	70	
D 15	Elon		2	-	Н	W	75	62	
D 18	Connecticut		2	-	N3	W	66	56	
D 29	Toledo		2	-	Н	W	86	69	
D 31	Wofford		2	-	Н	W	84	55	
J 3	Boston College		2	-	Н	W	85	62	
J 7	Wake Forest		2	-	Α	W	73	65	
J 11	NC State		2	-	Α	L	75	87	
J 13	Miami		4	-	Н	L	74	90	
J 17	Louisville		4	6	Α	W	63	52	
J 19	Pittsburgh		5	-	Н	W	79	65	
J 25	St. John's		5	-	A2	W	77	68	
J 28	Notre Dame		4	8	Α	L	73	77	
J 31	Virginia		4	2	Α	W	69	63	
F 4	Georgia Tech		4	-	Н	W	72	66	
F 7	Notre Dame		4	10	Н	W	90	60	
F 9	Florida State		4	-	Α	W	73	70	
F 14	Syracuse		4	-	Α	W	80	72	
F 18	North Carolina	10T	4	15	Н	W	92	90	
F 21	Clemson		4	-	Н	W	78	56	
F 25	Virginia Tech	10T	4	-	Α	W	91	86	
F 28	Syracuse		4	-	Н	W	73	54	
M 4	Wake Forest		3	-	Н	W	94	51	
M 7	North Carolina		3	19	Α	W	84	77	
M 12	NC State		2	-	N4	W	77	53	
M 13	Notre Dame		2	11	N4	L	64	74	
M 20	Robert Morris		4	-	N5	W	85	56	
M 22	San Diego State		4	-	N5	W	68	49	
M 27	Utah		4	19	N6	W	63	57	

M 29	Gonzaga	4	7	N6	W	66	52
A 4	Michigan State	4	23	N7	W	81	61
A 6	Wisconsin	4	3	N7	W	68	63

- H1 Coaches vs. Cancer Classic
- N1 Champions Classic, Bankers Life Fieldhouse, Indianapolis, Ind.
- N2 Coaches vs. Cancer Classic, Barclays Center, Brooklyn, N.Y.
- A1 ACC/Big Ten Challenge
- N3 Izod Center, East Rutherford, N.J.
- A2 Madison Square Garden, New York, N.Y.
- N4 ACC Tournament, Greensboro Coliseum, Greensboro, N.C.
- N5 NCAA Tournament, Time Warner Cable Arena, Charlotte, N.C.
- N6 NCAA Tournament, NRG Stadium, Houston, Texas
- N7 NCAA Final Four, Lucas Oil Stadium, Indianapolis, Ind.

2015-16

Record: 25-11 ACC: 11-7 (T5th)

Head Coach: Mike Krzyzewski

	NCAA Sweet 16							
Date	Opponent		R	ank	Site	Re	sult	
N 13	Siena		5	-	H1	W	92	74
N 14	Bryant		5	-	Н	W	113	75
N 17	Kentucky		5	2	N1	L	63	74
N 20	VCU		5	-	N2	W	79	71
N 22	Georgetown		5	-	N2	W	86	84
N 25	Yale		6	-	Н	W	80	61
N 29	Utah State		6	-	Н	W	85	52
D 2	Indiana		7	-	H2	W	94	74
D 5	Buffalo		7	-	Н	W	82	59
D 15	Georgia Southern		7	-	Н	W	99	65
D 19	Utah	10T	7	-	N3	L	75	77
D 28	Elon		15	-	Н	W	105	66
D 30	Long Beach State		15	-	Н	W	103	81
J 2	Boston College		15	-	Α	W	81	64
J 6	Wake Forest		14	-	Α	W	91	75
J 9	Virginia Tech		14	-	Н	W	82	58
J 13	Clemson		9	-	A1	L	63	68
J 16	Notre Dame		9	-	Н	L	91	95
J 18	Syracuse		20	-	Н	L	62	64
J 23	NC State		20	-	Α	W	88	78
J 25	Miami		24	15	Α	L	69	80
F 2	Georgia Tech		-	-	Α	W	80	71
F 6	NC State		-	-	Н	W	88	80
F 8	Louisville		-	13	Н	W	72	65
F 13	Virginia		-	7	Н	W	63	62
F 17	North Carolina		20	5	Α	W	74	73
F 20	Louisville		20	18	Α	L	64	71
F 25	Florida State		15	-	Н	W	80	65
F 28	Pittsburgh		15	-	Α	L	62	76
M 1	Wake Forest		17	-	Н	W	79	71
M 5	North Carolina		17	8	Н	L	72	76
M 9	NC State		19	-	N4	W	92	89
M 10	Notre Dame	10T	19	-	N4	L	79	84
M 17	UNC Wilmington		19	-	N5	W	93	85
M 19	Yale		19	-	N5	W	71	64
M 24	Oregon		19	5	N6	L	68	82
14 01/	01 '							

- N1 Champions Classic, United Center, Chicago, III.
- N2 2K Classic, Madison Square Garden, New York, N.Y.
- H2 ACC/Big Ten Challenge
- N3 Ameritas Insurance Classic, Madison Sq. Garden, New York
- A1 Bon Secours Wellness Arena, Greenville, S.C.
- N4 ACC Tournament, Verizon Center, Washington, D.C.
- N5 NCAA Tournament, Dunkin' Donuts Center, Providence, R.I.
- N6 NCAA Tournament, Honda Center, Anaheim, Calif.

2016-17 Record: 28-9 ACC: 11-7 (T5th)

Head Coach: Mike Krzyzewski

	ACC Champions						
Date	Opponent .	F	Rank	Site	Res	sult	
N 11	Marist	1	-	H1	W	94	49
N 12	Grand Canyon	1	-	H1	W	96	61
N 15	Kansas	1	7	N1	L	75	77
N 19	Penn State	1	-	N2	W	78	68
N 20	Rhode Island	1	21	N2	W	75	65
N 23	William & Mary	6	-	Н	W	88	67
N 26	Appalachian State	6	-	Н	W	93	58
N 29	Michigan State	5	-	H2	W	78	69
D 3	Maine	5	-	Н	W	94	55
D 6	Florida	5	21	N3	W	84	74
D 10	UNLV	5	-	N4	W	94	55
D 19	Tennessee State	5	-	Н	W	65	55
D 21	Elon	5	-	N5	W	72	61
D 31	Virginia Tech	5	-	Α	L	75	89
J 4	Georgia Tech	8	-	Н	W	110	57
J 7	Boston College	8	-	Н	W	93	82
J 10	Florida State	7	9	Α	L	72	88
J 14	Louisville	7	14	Α	L	69	78
J 21	Miami	18	-	Н	W	70	58
J 23	NC State	17	-	Н	L	82	84
J 28	Wake Forest	17	-	Α	W	85	83
J 30	Notre Dame	21	20	Α	W	84	74
F 4	Pittsburgh	21	-	Н	W	72	64
F 9	North Carolina	18	8	Н	W	86	78
F 11	Clemson	18	-	Н	W	64	62
F 15	Virginia	12	14	Α	W	65	55
F 18	Wake Forest	12	-	Н	W	99	94
F 22	Syracuse	10	-	Α	L	75	78
F 25	Miami	10	-	Α	L	50	55
F 28	Florida State	17	15	Н	W	75	70
M 4	North Carolina	17	5	Α	L	83	90
M 8	Clemson	14	-	N6	W	79	72
M 9	Louisville	14	10	N6	W	81	77

N6

N6 W 75 69

N7

14 22 93

87

- M 19 South Carolina H1 - Basketball Hall of Fame Tip-Off
- N1 Champions Classic, Madison Square Garden, New York
- N2 Basketball HOF Tip-Off, Mohegan Sun Arena, Uncasville, Conn.
- H2 ACC/Big Ten Challenge

M 10 North Carolina

M 11 Notre Dame

Troy

M 17

- N3 Jimmy V Classic, Madison Square Garden, New York, N.Y.
- N4 Neon Hoops Classic, T-Mobile Arena, Las Vegas, Nev.
- N5 Greensboro Coliseum, Greensboro, N.C.
- N6 ACC Tournament, Barclays Center, Brooklyn, N.Y.
- N7 NCAA Tournament, Bon Secours Wellness Arena, Greenville, S.C.

2017-18

Record: 29-8 ACC: 13-5 (2nd)

Head Coach: Mike Krzyzewski

NCAA Elite Eight

	NCAA EIILE EIGIL							
Date	Opponent		F	Rank	Site	Re:	sult	
N 10	Elon		1	-	Н	W	97	68
N 11	Utah Valley		1	-	Н	W	99	69
N 14	Michigan State		1	2	N1	W	88	81
N 17	Southern		1	-	Н	W	78	61
N 20	Furman		1	-	H1	W	92	63
N 23	Portland State		1	-	N2	W	99	81
N 24	Texas	10T	1	-	N3	W	85	78
N 26	Florida		1	7	N3	W	87	84
N 29	Indiana		1	-	A1	W	91	81
D 2	South Dakota		1	-	Н	W	96	80
D 5	St. Francis, Pa.		1	-	Н	W	124	67
D 9	Boston College		1	-	Α	L	84	89
D 20	Evansville		4	-	Н	W	104	40
D 30	Florida State		4	24	Н	W	100	93
J 6	NC State		2	-	Α	L	85	96
J 10	Pittsburgh		7	-	Α	W	87	52
J 13	Wake Forest		7	-	Н	W	89	71
J 15	Miami		5	25	Α	W	83	75
J 20	Pittsburgh		5	-	Н	W	81	54
J 23	Wake Forest		4	-	Α	W	84	70
J 27	Virginia		4	2	Н	L	63	65
J 29	Notre Dame		4	-	Н	W	88	66
F 3	St. John's		5	-	A2	L	77	81
F 8	North Carolina		9	21	Α	L	78	82
F 11	Georgia Tech		9	-	Α	W	80	69
F 14	Virginia Tech		12	-	Н	W	74	52
F 18	Clemson		12	11	Α	W	66	57
F 21	Louisville		5	-	Н	W	82	56
F 24	Syracuse		5	-	Н	W	60	44
F 26	Virginia Tech		5	-	Α	L	63	64
М 3	North Carolina		5	12	Н	W	74	64
M 8	Notre Dame		5	-	N4	W	88	70

М 9	North Carolina		5	12	N4	L	69	74
M 15	lona		9	-	N5	W	89	67
M 17	Rhode Island		9	-	N5	W	87	62
M 23	Syracuse		9	-	N6	W	69	65
M 25	Kansas	10T	9	4	N6	L	81	85

- N1 Champions Classic, United Center, Chicago, III.
- H1 PK80 Invitational
- N2 PK80 Invitational, Veterans Memorial Coliseum, Portland, Ore.
- N3 PK80 Invitational, Moda Center, Portland, Ore.
- A1 Big Ten/ACC Challenge
- A2 The Garf, Madison Square Garden, New York, N.Y.
- N4 ACC Tournament, Barclays Center, Brooklyn, N.Y.
- N5 NCAA Tournament, PPG Paints Arena, Pittsburgh, Pa.
- N6 NCAA Tournament, CenturyLink Center, Omaha, Neb.

2018-19

Record: 32-6 ACC: 14-4 (3rd)

Head Coach: Mike Krzyzewski

► ACC Champions

	NCAA Elite Eight							
Date	Opponent		F	Rank	Site	Res	sult	
N 6	Kentucky		4	2	N1	W	118	84
N 11	Army West Point		4	-	Н	W	94	72
N 14	Eastern Michigan		1	-	Н	W	84	46
N 19	San Diego State		1	-	N2	W	90	64
N 20	Auburn		1	8	N2	W	78	72
N 21	Gonzaga		1	3	N2	L	87	89
N 27	Indiana		3	-	H1	W	90	69
D 1	Stetson		3	-	Н	W	113	49
D 5	Hartford		3	-	Н	W	84	54
D 8	Yale		3	-	Н	W	91	58
D 18	Princeton		2	-	Н	W	101	50
D 20	Texas Tech		2	12	N3	W	69	58
J 5	Clemson		1	-	Н	W	87	68
J 8	Wake Forest		1	-	Α	W	87	65
J 12	Florida State		1	13	Α	W	80	78
J 14	Syracuse	10T	1	-	Н	L	91	95
J 19	Virginia		1	4	Н	W	72	70
J 22	Pittsburgh		2	-	Α	W	79	64
J 26	Georgia Tech		2	-	Н	W	66	53
J 28	Notre Dame		2	-	Α	W	83	61
F 2	St. John's		2	-	Н	W	91	61
F 5	Boston College		2	-	Н	W	80	55
F 9	Virginia		2	3	Α	W	81	71
F 12	Louisville		2	16	Α	W	71	69
F 16	NC State		2	-	Н	W	94	78
F 20	North Carolina		1	8	Н	L	72	88
F 23	Syracuse		1	-	Α	W	75	65
F 26	Virginia Tech		3	20	Α	L	72	77
M 2	Miami		3	-	Н	W	87	57
M 5	Wake Forest		4	-	Н	W	71	70
M 9	North Carolina		4	3	Α	L	70	79
M 14	Syracuse		5	-	N4	W	84	72
M 15	North Carolina		5	3	N4	W	74	73
M 16	Florida State		5	12	N4	W	73	63
M 22	North Dakota State		1	-	N5	W	85	62
M 24	UCF		1	-	N5	W	77	76
M 29	Virginia Tech		1	16	N6	W	75	73
M 31	Michigan State		1	5	N6	L	67	68
N1 - Cha	mpions Classic, Bankers Life	Fieldh	ouse,	Indiana	polis, Ind.			

- N2 Maui Invitational, Lahaina Civic Center, Lahaina, Hawaii
- H1 ACC/Big Ten Challenge
- N3 Ameritas Insurance Classic, Madison Square Garden, New York, N.Y.
- N4 ACC Tournament, Spectrum Center, Charlotte, N.C.
- N5 NCAA Tournament, Colonial Life Arena, Columbia, S.C. N6 - NCAA Tournament, Capital One Arena, Washington, D.C.

2021-22 DUKE MEN'S BASKETBALL

2019-								
Recor	d: 25-6	F	ACC: 1	5-5 (4	th)			
Head (Coach: Mike Krzyzewski							
Date	Opponent		R	ank	Site	Re:	sult	
N 5	Kansas		4	3	N1	W	69	63
N 8	Colorado State		4	-	Н	W	89	55
N 12	Central Arkansas		2	-	H1	W	105	54
N 15	Georgia State		2	-	H1	W	74	63
N 21	California		1	-	N2	W	87	52
N 22	Georgetown		1	-	N2	W	81	73
N 26	Stephen F. Austin	10T	1	-	Н	L	83	85
N 29	Winthrop		1	-	Н	W	83	70
D 3	Michigan State		10	11	A1	W	87	75
D 6	Virginia Tech		10	-	Α	W	77	63
D 19	Wofford		4	-	Н	W	86	57
D 28	Brown		4	-	Н	W	75	50
D 31	Boston College		2	-	Н	W	88	49
J 4	Miami		2	-	Α	W	95	62
J 8	Georgia Tech		2	-	Α	W	73	64
J 11	Wake Forest		2	-	Н	W	90	59
J 14	Clemson		3	-	Α	L	72	79
J 18	Louisville		3	11	Н	L	73	79
J 21	Miami		8	-	Н	W	89	59
J 28	Pittsburgh		9	-	Н	W	79	67
F 1	Syracuse		9	-	Α	W	97	88
F 4	Boston College		7	-	Α	W	63	55
F 8	North Carolina	10T	7	-	Α	W	98	96
F 10	Florida State		7	8	Н	W	70	65
F 15	Notre Dame		7	-	Н	W	94	60
F 19	NC State		6	-	Α	L	66	88
F 22	Virginia Tech		6	-	Н	W	88	64
F 25	Wake Forest	20T	7	-	Α	L	101	113
F 29	Virginia		7	-	Α	L	50	52
M 2	NC State		12	-	Н	W	88	69
M 7	North Carolina		12	-	Н	W	89	76
M 12	NC State		10	-	N3		cance	led*

N1 - Champions Classic, Madison Square Garden, New York, N.Y.

DUKE VS. ACC

Totals

2020-21												
Recor	d: 13-11		ACC:	9-9 (10	th)							
Head (Coach: Mike Krzyzewsk	i										
Date	Opponent		R	ank	Site	Res	ult					
N 28	Coppin State		9	-	Н	W	81	71				
D 1	Michigan State		6	8	H1	L	69	75				
D 4	Bellarmine		6	-	H2	W	76	54				
D 8	Illinois		10	6	Н3	L	68	83				
D 16	Notre Dame		21	-	Α	W	75	65				
J 6	Boston College		21	-	Н	W	83	82				
J 9	Wake Forest		21	-	Н	W	79	68				
J 12	Virginia Tech		19	20	Α	L	67	74				
J 19	Pittsburgh		-	-	Α	L	73	79				
J 23	Louisville		-	-	Α	L	65	70				
J 26	Georgia Tech		-	-	Н	W	75	68				
J 30	Clemson		-	-	Н	W	79	53				
F 1	Miami		-	-	Α	L	75	77				
F 6	North Carolina		-	-	Н	L	87	91				
F 9	Notre Dame		-	-	Н	L	89	93				
F 13	NC State		-	-	Α	W	69	53				
F 17	Wake Forest		-	-	Α	W	84	60				
F 20	Virginia		-	7	Н	W	66	65				
F 22	Syracuse		-	-	Н	W	85	71				
F 27	Louisville	10T	-	-	Н	L	83	85				
M 2	Georgia Tech	10T	-	-	Α	L	77	81				
M 6	North Carolina		-	-	Α	L	73	91				
M 9	Boston College		-	-	N1	W	86	51				
M 10	Louisville		-	-	N1	W	70	56				
M 11	Florida State		-	15	N1			*				

H1 - Champions Classic

		,)vera	11		Hom	0		Awa	,		Neuti	ral		nkno Venu		Cameron Indoor			C Red Seas	gular		Jnde oach		Tou	AC	C ament		Last	
	Membership	w	L	Pct.	W	L	Pct.	W	L	Pct.	w'	L	Pct.	W		Pct.	W	L	Pct.	W	L	Pct.	W	L	Pct.	W	L	Pct.	Strk	10
Boston College	2005-present	25	3	.893	12	0	1.000	9	2	.818	4	1	.800	-	-	-	12	0	1.000	18	2	.900	24	3	.889	3	0	1.000	W5	9-1
Clemson	1953-present	112	32	.778	64	4	.941	38	24	.613	10	4	.714	-	-	-	61	4	.939	93	26	.782	58	14	.806	7	4	.636	W1	7-3
Florida State	1991-present	41	10	.804	22	2	.917	16	7	.696	2	1	.667	1	0 1	.000	22	2	.917	37	9	.804	38	9	.809	2	1	.667	W5	9-1
Georgia Tech	1979-present	75	24	.758	37	5	.881	29	16	.644	9	3	.750	-	-	-	37	5	.881	55	17	.764	60	19	.760	7	3	.700	L1	9-1
Louisville	2014-present	11	9	.550	3	3	.500	3	4	.429	5	2	.714	-	-	-	3	3	.500	4	5	.444	7	9	.438	2	0	1.000	W1	5-5
Miami	2004-present	22	8	.733	11	2	.846	9	6	.600	2	0	1.000	-	-	-	11	2	.846	16	7	.696	22	7	.759	2	0	1.000	L1	6-4
North Carolina	1953-present	114	141	.447	55	50	.524	37	64	.366	22	27	.449	-	-	-	46	38	.548	62	74	.446	49	46	.516	14	9	.603	L2	4-6
NC State	1953-present	149	102	.594	65	30	.684	48	43	.528	23	17	.575	13	12	.520	52	26	.667	74	50	.597	57	25	.695	17	9	.654	W2	7-3
Notre Dame	2013-present	27	8	.771	9	2	.818	7	4	.636	11	2	.846	-	-	-	9	2	.818	6	4	.600	20	7	.741	2	2	.500	L1	7-3
Pittsburgh	2013-present	13	8	.619	6	3	.667	6	4	.600	1	1	.500	-	-	-	6	2	.750	7	2	.778	7	3	.700	-	-	-	L1	7-3
Syracuse	2013-present	11	6	.647	4	2	.667	3	2	.600	4	2	.667	-	-	-	4	2	.667	7	4	.636	10	5	.667	-	-	-	W4	7-3
Virginia	1953-present	122	52	.701	59	10	.855	42	35	.545	21	6	.778	0	1.	.000	54	9	.857	87	34	.719	58	20	.744	15	4	.789	W1	7-3
Virginia Tech	2004-present	50	11	.820	21	1	.955	13	8	.619	12	1	.923	4	1.	.800	17	1	.944	17	7	.708	20	7	.741	2	0	1.000	L1	6-4
Wake Forest	1953-present	176	79	.690	79	18	.814	51	40	.560	33	9	.786	13	12	.520	64	16	.800	87	45	.659	57	25	.695	14	4	.778	W2	9-1
Totals		948	493	.658	447	132	.772	311	259	.546	159	76	.677	31	26 .	.668	398	112	.780				487	199	.710					
Maryland	1953-2014	114	63	.644	56	16	.778	41	35	.539	16	10	.615	1	2	.333	54	14	.794	79	41	.658	55	23	.705	11	8	.579		
South Carolina	1953-1971	57	20	.740	27	5	.844	14	11	.560	9	3	.750	7		.875	21	4	.840	25	9	.735	1	1	.500	6	1	.857		
oodiii caroiiila	1700 1711	- 51		.1 10	LI		.0 17	- 17	- 11	.000			.100	- '		.010			.0 10	23		.1 00	- '		.550	- 0		.001		

674 336 .667

105 45 .700

H1 - 2K Empire Classic

N2 - 2K Empire Classic, Madison Square Garden, New York, N.Y.

A1 - ACC/Big Ten Challenge

N3 - ACC Tournament, Greensboro Coliseum, Greensboro, N.C.

^{*} POSTSEASON CANCELED BY COVID-19 PANDEMIC

H2 - Mako Medical Classic Honoring Dr. Onye E. Akwari

H3 - ACC/Big Ten Challenge

N1 - ACC Tournament, Greensboro Coliseum, Greensboro, N.C.

^{*}Duke withdrew from the ACC Tournament due to COVID-19 protocols

Series :	Re	sul	ts
▲ ACC Tournam	ent ga	ame	
NIT game			
■ NCAA Tournar	nent ç	jame	
AIR FORCE			
Duke leads 1-0			
11/20/06	N	W	71-56
ALABAMA			
Duke leads 8-3			
2/18/22	Α	L	16-28
1924	Α	L	25-45
3/1/29	N	W	38-32
3/4/30	N	L	24-31
12/14/56	N	W	89-78
12/18/59	N	W	78-60
12/9/67 12/2/68	A H	W	86-80
• 3/16/81	H	W	86-48 75-70
12/13/86	N	W	76-67
11/27/13	N	W	74-64
11/21/13	13	**	17 07
ALABAMA-BIR	MING	нам	
Duke leads 3-0			
12/28/84	N	W	76-62
11/24/85	N	W	66-54
1/5/11	Н	W	85-64
ALABAMA STA	ΤE		
Duke leads 1-0			
■ 3/18/04	N	W	96-61
ALBANY			
Duke leads 2-0			
12/17/07	Н	W	111-70
3/22/13	N	W	73-61
12/10/73 12/5/81	H	W	83-53 70-75
11/29/82	Н	W	73-57
1/11/84	Н	W	73-60
12/5/84	Н	W	98-64
12/28/85	Н	W	88-46
12/29/86	Н	W	80-50
11/28/88	Н	W	110-74
11/26/16	Н	W	93-58
ARIZONA			
Duke trails 4-5			
12/16/61	N	W	78-47
12/30/87	A	L	85-91
2/26/89	N	L	75-77
2/25/90	H	W	78-76
2/24/91 (20T)	A	L	96-103
11/26/97	N	W	95-87
■ 4/2/01 ■ 3/24/11	N N	W	82-72 77-93
3/24/11	N N	L	
11/29/13	N	L	66-72
ARIZONA STAT	F		
Duke leads 1-0	_		
11/25/09	N	W	64-53
11/23/07	- 11	.,,	0-1-33
ARKANSAS			
Duke trails 1-2			
■ 3/31/90	N	W	97-83
11/21/90	N	L	88-98
4/4/94	N	Ĺ	72-76
ARKANSAS-PII	NE BL	.UFF	
Duke leads 1-0 ■ 3/19/10	N	W	73-44
ARMY WEST P	TNIC		
Duke leads 11-3			
1/13/32	A	L	23-25
1/10/34	A	W	27-25
1/9/35	A	W	34-16
1/15/36 2/3/37	A	W	31-29
(13131	Α	W	31-28

1/2/91

W 109-55

12/20/40

2/5/38	Α	L	20-40	1/21/92	Α	W	95-85
2/4/39	A	Ĺ	27-37	12/30/92	H	W	106-62
12/22/96	Н	W	100-38	12/29/94	N	W	73-54
11/16/97	Α	W	78-45	11/14/05	Н	W	64-47
11/20/99	Н	W	100-42				
11/25/00	Н	W	91-48	BRADLEY			
11/23/02	H_	W	101-53	Duke leads 2-1			F0 00
11/30/14	H	W	93-73	12/23/50	A	L W	58-93
11/11/18	Н	W	94-72	12/8/51 12/8/10	H	W	87-69 83-48
UBURN				12/0/10	-"	"	03 10
Ouke leads 4-0				BRIGHAM YOU	NG		
12/30/63	N	W	84-67	Series tied 1-1			
12/26/75	N	W	85-74	12/29/52	N	L	68-69
12/30/81	Н	W	72-71	12/23/92	N	W	89-66
11/20/18	N	W	78-72	DDOWN			
ALL STATE				BROWN			
uke leads 1-0				Duke leads 4-1 2/6/39	Α	L	33-41
11/21/01	N	W	83-71	12/19/80	H	W	91-60
.,,,,,,,				1/10/94	Н	W	89-71
AYLOR				11/25/94	H	W	80-38
uke leads 1-0				12/28/19	Н	W	75-50
3/28/10	N	W	78-71				
FILLABOURE				BRYANT			
ELLARMINE				Duke leads 1-0		100	440 7-
uke leads 1-0	- 11	147	7/ 54	11/14/15	Н	W	113-75
12/4/20	Н	W	76-54	BUCKNELL			
BELMONT				Duke leads 3-0			
uke leads 2-0				1/4/60	Н	W	72-36
3/20/08	N	W	71-70	1/9/84	H	W	84-67
11/11/11	Н	W	77-76	1/2/06	Н	W	84-50
INGHAMTON				BUFFALO			
uke leads 1-0				Duke leads 1-0			
3/19/09	N	W	86-62	12/5/15	Н	W	82-59
OSTON COLL	EC E			BUTLER			
uke leads 25-3				Duke leads 3-0			
12/21/79 (<i>0T</i>)	N	W	70-64	1/30/03	Н	W	80-60
3/17/85	N	-ï	73-74	4/5/10	N	W	61-59
11/16/90	Н	W	100-76	12/4/10	N	W	82-70
1/16/01	Н	W	97-75				
1/24/02	Α	W	88-78	BYU-HAWAII			
2/1/06	Α	W	83-81	Duke leads 1-0			
3/12/06	N	W	78-76	11/28/86	N	W	85-68
1/28/07	H	W	75-61	CALIFORNIA			
2/14/07	A H	W	78-70	CALIFORNIA Series tied 2-2			
2/9/08 2/15/09	H A	W L	90-80 74-80	12/4/82	A	L	71-76
2/15/09 ▲ 3/13/09	N N	W	66-65	3/20/93	N N	L	77-82
1/13/10	H	W	79-59	3/21/10	N	W	68-53
2/6/10	A	W	66-63	11/21/19	N	W	87-52
1/27/11	Н	W	84-68				
2/19/12	Α	W	75-50	CAMPBELL			
2/10/13	Α	W	62-61	Duke leads 2-0			
2/24/13	H	W	89-68	3/19/92	N	W	82-56
2/8/14	A	W	89-68	1/13/97	Н	W	84-59
1/3/15	Н	W	85-62	CANICILIC			
1/2/16	A H	W	81-64 93-82	CANISIUS Duke leads 4-1			
1/7/17 12/9/17	H A	W L	93-82 84-89	Duke leads 4-1 1/1/51	A	L	57-69
2/5/19	H	W	80-55	1/19/72	H	W	86-58
12/31/19	H	W	88-49	11/29/89	-!'- H	W	102-66
2/4/20	A	W	63-55	12/7/91	A	W	96-60
1/6/21	Н	W	83-82	12/1/92	Н	W	110-62
3/9/21	N	W	86-51				
t Cameron Indoor:)	CARSON-NEWN	MAN		
t Conte Forum: Du				Duke leads 1-0			
n ACC Tournament:				1915		W	70-4
ongest Duke win s				CATHOLIC			
ongest BC win stre			5)	CATHOLIC			
iggest Duke win: 8 iggest Duke loss: ī				Series tied 4-4 1913	A	L	27-55
iggest Duke loss. I ince Joining the Al			ike leads 21-2	1917	л	L	24-26
uke under Mike Kr.			ine redus 2172	12/19/31	Α	W	41-29
	,			12/14/33	A	L	31-33
OSTON UNIVI	ERSIT	Υ		1/18/35	Н	Ĺ	25-31
Ouke leads 6-0				12/18/35	Α	W	39-36
3/17/88	N	W	85-69	1937	Н	W	52-31
1/2/91	Н	W	109-55	12/20/40	Α	W	48-33

CENTRAL ARKA	NC		
CENTRAL ARKA	INS/	AS	
Duke leads 1-0			
11/12/19	Н	W	105-54
05UTD41 510D			
CENTRAL FLOR	IDA		
Duke leads 1-0			
3/24/19	N	W	77-76
CENTRAL MICH	IGA	N	
Duke leads 1-0			
3/22/03	N	W	86-60
CHAMINADE			
Duke leads 1-0			
11/24/97	Α	W	106-70
CHARLOTTE			
Duke leads 3-0			
12/1/90	Н	W	111-94
1/18/92	Н	W	104-82
11/17/09	Н	W	101-59
01110100			
CHICAGO			
Duke leads 1-0			
12/13/77	Н	W	99-61
CINCINNATI			
Duke leads 2-1			
12/29/79 (OT)	Н	W	87-75
12/29/89	N	W	95-83
11/28/98	N	L	75-77
CLEMSON			
Duke leads 112-32	2		
1/14/26	Н	W	46-12
2/27/31	N	W	31-27
1/4/34	Н	W	36-23
12/16/36	Α	W	33-25
3/5/38	N	W	40-30
1/10/39	Н	W	39-33
2/13/39	Α	L	36-38
1/20/40	Н	W	54-49
2/12/40 (OT)	Н	W	39-37
1/18/41	Н	W	45-42
1/19/46	Α	W	42-29
2/14/46	Н	W	61-33
1/16/48	Н	W	80-47
2/17/48	Α	L	57-63
12/3/54	Н	W	115-54
1/11/55	Α	W	75-66
12/2/55	Н	W	97-63
1/11/56	Α	W	109-80
12/4/56	Α	W	84-78
1/12/57	Н	W	80-70
12/6/57	Н	W	79-66
2/4/58	N	W	73-57
12/5/58	Α	L	55-56
1/13/59	Н	W	45-41
12/5/59	Н	W	68-59
1/12/60	Α	W	50-41
12/15/60	Α	W	75-58
1/28/61	Н	W	79-59
12/11/61	Н	W	89-66
1/11/62	Α	W	104-96
▲ 3/2/62	N	L	72-77
12/13/62	Α	W	92-67
1/12/63	Н	W	78-67
12/14/63	Н	W	75-52
1/8/64	Α	W	81-75
12/16/64	A	W	80-79
1/12/65	Н	W	106-81
12/4/65	Н	W	83-68
1/11/66	A	W	87-85
1/10/67	H	W	85-61
2/14/67	A	L	68-73
1/9/68	H	W	101-79
2/20/68	A	W	82-70
▲ 3/7/68	N	W	43-40
12/28/68	Н	W	96-70
2/5/69	A	W	85-76
2/4/70	A	W	92-88
2/9/70	Н	W	91-75

1/16/71	Α	W	82-56
3/2/71	Н	W	70-60
1/15/72	Н	W	71-69
3/1/72	A	L	40-59
1/13/73	H A	W	75-73
2/28/73 1/16/74	H	L W	50-75 63-50
2/27/74	A	L	68-74
1/15/75	H	W	75-72
2/15/75	Α	L	66-100
▲ 3/6/75	N	L	76-78
1/14/76 (OT)	Α	L	96-102
2/25/76	Н	L	89-90
1/12/77 (OT)	Н	L	73-80
2/23/77	A	L	63-67
▲ 3/3/77 1/11/79	N A	L W	74-82 107-85
<u>1/11/78</u> 2/22/78	Н	W	78-62
▲ 3/1/78	N	W	83-72
1/10/79	H	W	73-54
2/21/79	Α	L	49-70
1/9/80 (OT)	Α	L	82-87
2/20/80 (OT)	Н	W	87-82
1/24/81	Н	W	75-57
2/25/81 (OT)	Α	L	52-54
1/23/82	Α	W	50-44
2/24/82 (30T)	Н	W	73-72
1/29/83	H	W	99-96
3/2/83	A	L	86-93
1/28/84 2/29/84	A H	W L	67-65 76-77
1/26/85	A	W	100-83
2/27/85	Н	W	90-73
1/29/86	Н	W	89-78
2/26/86	Α	W	77-69
1/24/87 (OT)	Α	W	105-103
2/28/87	Н	W	65-59
2/1/88	Н	W	101-63
3/2/88	Α	L	77-79
1/29/89	Н	W	92-62
3/1/89	A	L	74-79
1/31/90 2/28/90	H A	W	94-80 93-97
1/26/91	A	L W	99-70
2/27/91	Н	W	79-62
1/27/92	H	W	112-73
3/4/92	Α	W	98-97
1/6/93	Н	W	110-67
2/8/93	Α	W	93-84
1/5/94	Α	W	71-65
2/5/94	Н	W	78-74
▲ 3/11/94	N	W	77-64
1/4/95	H	L	70-75
2/4/95 1/3/96	A A	L	44-51 48-51
2/3/96	Ĥ	W	83-53
1/7/97 (OT)	A	- i	82-86
2/18/97	Н	W	84-77
1/17/98	Н	W	81-80
2/18/98	Α	W	70-66
▲ 3/7/98	N	W	66-64
1/20/99	Α	W	82-60
2/20/99	Н	W	92-65
1/29/00	H	W	93-59
3/1/00 ▲ 3/9/00	A	W	92-78
▲ 3/9/00 1/7/01	N H	W	94-63 115-74
2/7/01	A	W	81-64
12/2/01	Н	W	96-80
2/2/02	Α	W	98-88
1/5/03	Α	W	89-71
2/9/03	Н	W	65-55
1/3/04	A	W	73-54
2/8/04	Н	W	81-55
1/2/05	Н	W	62-54
1/14/06 1/25/07	A H	W	87-77
2/22/07	A	W	68-66 71-66
1/19/08	H	W	93-80
▲ 3/15/08	N	L	74-78
2/4/09	A	L	47-74
1/3/10	Н	W	74-53

MEDIA GUIDE

1/23/10	A	W	60-47
3/2/11	H	W	70-59
1/15/12	A	W	73-66
1/8/13	Н	W	68-40
1/11/14	Α	L	59-72
3/14/14	N	W	63-62
2/21/15	Н	W	78-56
1/13/16	*A	L	63-68
2/11/17	Н	W	64-62
▲ 3/8/17	N	W	79-72
2/18/18	Α	W	66-57
1/5/19	Н	W	87-68
1/14/20	Α	L	72-79
1/30/21	Н	W	79-53
t Cameron Indoor: D			
At Littlejohn Coliseun			
At Bon Secours Welli			ke trails 0-1
n ACC Tournament: D			146600
ongest Duke win stre			
ongest CU win stream			3/11)
Biggest Duke win: 115			
Biggest Duke loss: 66			
Ouke under Mike Krzy	zews	кі: 58-14	
COASTAL CARO		1	
Ouke leads 1-0	∟11 1 /	1	
11/16/09	Н	W	74-49
COLGATE			
Ouke leads 2-1			
12/28/50	N	L	69-84
1/5/80	Н	W	73-44
11/19/10	Н	W	110-58
20100100			
COLORADO			
Series tied 1-1	,		70.70
12/2/82	Α	L	70-79
12/21/83	Н	W	79-72
	N H H	W W W	67-57 87-64 89-55
3/20/03 12/7/11 11/8/19	Н	W	87-64
3/20/03 12/7/11 11/8/19 COLUMBIA Duke leads 2-1	H H	W	87-64 89-55
■ 3/20/03 12/7/11 11/8/19 COLUMBIA Ouke leads 2-1 12/27/51	H H N	W W	87-64 89-55 58-66
3/20/03 12/7/11 11/8/19 COLUMBIA Duke leads 2-1 12/27/51 11/23/99	H H N H	W W	87-64 89-55 58-66 99-52
3/20/03 12/7/11 11/8/19 COLUMBIA Ouke leads 2-1 12/27/51	H H N	W W	87-64 89-55 58-66
3/20/03 12/7/11 11/8/19 COLUMBIA Duke leads 2-1 12/27/51 11/23/99 11/12/06 CONNECTICUT	H H N H	W W	87-64 89-55 58-66 99-52
3/20/03 12/7/11 11/8/19 COLUMBIA Duke leads 2-1 12/27/51 11/23/99 11/12/06 CONNECTICUT Duke leads 6-4	H H N H	W W	87-64 89-55 58-66 99-52 86-43
■ 3/20/03 12/7/11 11/8/19 COLUMBIA Duke leads 2-1 12/27/51 11/23/99 11/12/06 CONNECTICUT Duke leads 6-4 ■ 3/14/63	H H N H H	W W L W W	87-64 89-55 58-66 99-52 86-43
3/20/03 12/7/11 11/8/19 COLUMBIA Duke leads 2-1 12/27/51 11/23/99 11/12/06 CONNECTICUT Duke leads 6-4 3/14/63 12/14/76 (07)	H H N H H	W W L W W	87-64 89-55 58-66 99-52 86-43
3/20/03 12/7/11 11/8/19 COLUMBIA Duke leads 2-1 12/27/51 11/23/99 11/12/06 CONNECTICUT Duke leads 6-4 3/14/63 12/14/76 (07) 3/24/90 (07)	H H N H H N N	W W W W W	87-64 89-55 58-66 99-52 86-43 101-54 64-62 79-78
3/20/03 12/7/11 11/8/19 COLUMBIA Duke leads 2-1 12/27/51 11/23/99 11/12/06 CONNECTICUT Duke leads 6-4 3/14/63 12/14/76 (07) 3/24/90 (07)	H H N H H N N N	W W W W W W	87-64 89-55 58-66 99-52 86-43 101-54 64-62 79-78 81-67
3/20/03 12/7/11 11/8/19 COLUMBIA Ouke leads 2-1 12/27/51 11/23/99 11/12/06 CONNECTICUT Ouke leads 6-4 3/14/63 12/14/76 (07) 3/22/91 11/29/94	N H H N N N N	W W W W W W W	87-64 89-55 58-66 99-52 86-43 101-54 64-62 79-78 81-67 86-90
■ 3/20/03 12/7/11 11/8/19 COLUMBIA Duke leads 2-1 12/27/51 11/23/99 11/12/06 CONNECTICUT Duke leads 6-4 ■ 3/14/63 12/14/76 (07) ■ 3/24/90 (07) ■ 3/22/91 11/29/94 ■ 3/29/99	N H H N N N N N N N N N N	W W W W W W L L	58-66 99-52 86-43 101-54 64-62 79-78 81-67 86-90
■ 3/20/03 12/7/11 11/8/19 COLUMBIA Uuke leads 2-1 12/27/51 11/23/99 11/12/06 CONNECTICUT Uuke leads 6-4 ■ 3/14/63 12/14/76 (07) ■ 3/22/91 11/29/94 ■ 3/29/99 11/12/99	N H H N N N N N N N N N N N N N N N N N	W W W W W W L L	87-64 89-55 58-66 99-52 86-43 101-54 64-62 79-78 81-67 86-90 74-77 66-71
3/20/03 12/7/11 11/8/19 COLUMBIA Uuke leads 2-1 12/27/51 11/23/99 11/12/06 CONNECTICUT Uuke leads 6-4 3/14/63 12/14/76 (0T) 3/22/91 11/29/94 3/29/99 11/12/99 4/3/04	N H H N N N N N N N N N N N N N N N N N	W W W W W W L L L	87-64 89-55 58-66 99-52 86-43 101-54 64-62 79-78 81-67 86-90 76-71 78-79
3/20/03 12/7/11 11/8/19 20LUMBIA Duke leads 2-1 12/27/51 11/23/99 11/12/06 20NNECTICUT Duke leads 6-4 3/14/63 12/14/76 (07) 3/22/91 11/29/94 3/29/99 11/12/99 4/3/04 11/27/09	N H H H N N N N N N N N N N N N N N N N	W W W W W W U L L	58-66 99-52 86-43 101-54 64-62 79-78 81-67 86-71 74-77 66-71 78-79 68-59
3/20/03 12/7/11 11/8/19 COLUMBIA Uuke leads 2-1 12/27/51 11/23/99 11/12/06 CONNECTICUT Uuke leads 6-4 3/14/63 12/14/76 (0T) 3/22/91 11/29/94 3/29/99 11/12/99 4/3/04	N H H N N N N N N N N N N N N N N N N N	W W W W W W L L L	87-64 89-55 58-66 99-52 86-43 101-54 64-62 79-78 81-67 86-90 76-71 78-79
■ 3/20/03 12/7/11 11/8/19 COLUMBIA Duke leads 2-1 12/27/51 11/23/99 11/12/06 CONNECTICUT Duke leads 6-4 ■ 3/14/63 12/14/76 (07) ■ 3/22/91 ■ 3/22/99 11/12/99 ■ 4/3/04 11/27/09 12/18/14 COPPIN STATE	N H H N N N N N N N N N N N N N N N N N	W W W W W W U L L	58-66 99-52 86-43 101-54 64-62 79-78 81-67 86-71 74-77 66-71 78-79 68-59
3/20/03 12/7/11 11/8/19 COLUMBIA Duke leads 2-1 12/27/51 11/23/99 11/12/06 CONNECTICUT Duke leads 6-4 3/14/63 12/14/76 (0T) 3/22/91 11/29/94 3/22/99 11/12/99 4/3/04 11/27/09 12/18/14 COPPIN STATE Duke leads 1-0	N H H H N N N N N N N N	W W W W W W L L L L	87-64 89-55 58-66 99-52 86-43 101-54 64-62 79-78 81-67 86-71 78-79 68-59 66-56
■ 3/20/03 12/7/11 11/8/19 COLUMBIA Duke leads 2-1 12/27/51 11/23/99 11/12/06 CONNECTICUT Duke leads 6-4 ■ 3/14/63 12/14/76 (07) ■ 3/24/90 (07) ■ 3/22/91 11/29/94 ■ 3/29/99 11/12/99 ■ 4/3/04 11/27/09 12/18/14	N H H N N N N N N N N N N N N N N N N N	W W W W W W U L L	58-66 99-52 86-43 101-54 64-62 79-78 81-67 86-71 74-77 66-71 78-79 68-59
■ 3/20/03 12/7/11 11/8/19 COLUMBIA Ouke leads 2-1 12/27/51 11/23/99 11/12/06 CONNECTICUT Ouke leads 6-4 ■ 3/14/63 12/14/76 (07) ■ 3/24/90 (07) ■ 1/29/94 ■ 3/29/99 11/12/99 ■ 4/3/04 11/27/09 12/18/14 COPPIN STATE Ouke leads 1-0 11/28/20 CORNELL	N H H H N N N N N N N N	W W W W W W L L L L	87-64 89-55 58-66 99-52 86-43 101-54 64-62 79-78 81-67 86-71 78-79 68-59 66-56
■ 3/20/03 12/7/11 11/8/19 COLUMBIA Duke leads 2-1 12/27/51 11/23/99 11/12/06 CONNECTICUT Duke leads 6-4 ■ 3/14/63 12/14/76 (07) ■ 3/24/90 (07) ■ 3/29/99 11/29/94 ■ 3/29/91 11/29/94 ■ 1/27/09 12/18/14 COPPIN STATE Duke leads 1-0 11/28/20 CORNELL Duke leads 5-0	N H H N N N N N N N N N N N N N N N N N	W W W W W W L L L L	87-64 89-55 58-66 99-52 86-43 101-54 64-62 79-78 81-67 74-77 66-71 78-79 68-59 66-56
■ 3/20/03 12/7/11 11/8/19 COLUMBIA Duke leads 2-1 12/27/51 11/23/99 11/12/06 CONNECTICUT Duke leads 6-4 ■ 3/14/63 12/14/76 (07) ■ 3/24/90 (07) ■ 3/22/91 11/29/94 ■ 3/29/99 11/12/99 ■ 4/3/04 11/27/09 12/18/14 COPPIN STATE Duke leads 1-0 11/28/20 CORNELL Duke leads 5-0 11/30/74	N H H N N N N N N N N N N N N N N N N N	W W W W W W W L L L L	87-64 89-55 58-66 99-52 86-43 101-54 64-62 79-78 81-67 78-79 68-59 66-56
■ 3/20/03 12/7/11 11/8/19 COLUMBIA Uke leads 2-1 12/27/51 11/23/99 11/12/06 CONNECTICUT Uke leads 6-4 ■ 3/14/63 12/14/76 (07) ■ 3/24/90 (07) ■ 3/24/90 (07) ■ 3/29/91 11/27/09 12/18/14 COPPIN STATE Uke leads 1-0 11/28/20 CORNELL Uke leads 5-0 11/28/20 CORNELL Uke leads 5-0 11/28/20	N H H N N N N N N N N N N N N N N N N N	W W W W W W W W W W W W	87-64 89-55 58-66 99-52 86-43 101-54 64-62 79-78 81-67 74-77 66-71 78-79 68-59 66-56
■ 3/20/03 12/7/11 11/8/19 COLUMBIA Duke leads 2-1 12/27/51 11/23/99 11/12/06 CONNECTICUT Duke leads 6-4 ■ 3/14/63 12/14/76 (0T) ■ 3/24/90 (0T) ■ 3/24/90 11/12/99 ■ 4/3/04 11/27/09 12/18/14 COPPIN STATE Duke leads 1-0 11/28/20 CONNELL Duke leads 5-0 11/30/74 1/26/87 12/29/88	N H H N N N N N N N N N N N N N N N N N	W W W W W W U L L L L W W	87-64 89-55 58-66 99-52 86-43 101-54 64-62 79-78 81-67 86-71 78-79 68-59 66-56 81-71
■ 3/20/03 12/7/11 11/8/19 COLUMBIA Ouke leads 2-1 12/27/51 11/23/99 11/12/06 CONNECTICUT Ouke leads 6-4 ■ 3/14/63 12/14/76 (07) ■ 3/24/90 (07) ■ 3/29/99 11/12/99 ■ 4/3/04 11/27/09 12/18/14 COPPIN STATE Ouke leads 1-0 11/28/20 CORNELL OUKE leads 5-0 11/30/74 1/26/87 12/29/88 1/6/08	N H H N N N N N N N N N N N N N N N N N	W W W W W W W W W W W W W W W W W W W	87-64 89-55 58-66 99-52 86-43 101-54 64-62 79-78 81-67 86-71 78-79 66-76 81-71
■ 3/20/03 12/7/11 11/8/19 COLUMBIA Duke leads 2-1 12/27/51 11/23/99 11/12/06 CONNECTICUT Duke leads 6-4 ■ 3/14/63 12/14/76 (0T) ■ 3/24/90 (0T) ■ 3/24/90 11/29/94 ■ 3/29/99 11/12/99 ■ 4/3/04 11/27/09 12/18/14 COPPIN STATE Duke leads 1-0 11/28/20 CORNELL Duke leads 5-0 11/30/74 1/26/87 12/29/88	N H H N N N N N N N N N N N N N N N N N	W W W W W W U L L L L W W	87-64 89-55 58-66 99-52 86-43 101-54 64-62 79-78 81-67 86-71 78-79 68-59 66-56 81-71
12/7/11 11/8/19 COLUMBIA Duke leads 2-1 12/27/51 11/23/99 11/12/06 CONNECTICUT Duke leads 6-4 3/14/63 12/14/76 (0T) 3/22/91 11/29/94 3/29/99 11/12/99 4/3/04 11/27/09 12/18/14 COPPIN STATE Duke leads 1-0 11/28/20 CORNELL Duke leads 5-0 11/30/47 12/29/88 1/6/08	N H H N N N N N N N N N N N N N N N N N	W W W W W W W W W W W W W W W W W W W	87-64 89-55 58-66 99-52 86-43 101-54 64-62 79-78 81-67 86-71 78-79 66-76 81-71
■ 3/20/03 12/7/11 11/8/19 COLUMBIA Duke leads 2-1 12/27/51 11/23/99 11/12/06 CONNECTICUT Duke leads 6-4 ■ 3/14/63 12/14/76 (07) ■ 3/24/90 (07) ■ 3/22/91 11/29/94 ■ 3/29/99 11/12/99 ■ 4/3/04 11/27/09 12/18/14 COPPIN STATE Duke leads 1-0 11/28/20 CORNELL Duke leads 5-0 11/30/74 1/26/87 12/29/88 16/08 12/19/12 CREIGHTON	N H H N N N N N N N N N N N N N N N N N	W W W W W W W W W W W W W W W W W W W	87-64 89-55 58-66 99-52 86-43 101-54 64-62 79-78 81-67 86-71 78-79 66-76 81-71
■ 3/20/03 12/7/11 11/8/19 COLUMBIA Duke leads 2-1 12/27/51 11/23/99 11/12/06 CONNECTICUT Duke leads 6-4 ■ 3/14/63 12/14/76 (07) ■ 3/24/90 (07) ■ 3/24/91 11/29/94 ■ 3/29/91 11/29/99 11/12/99 ■ 4/3/04 11/27/09 12/18/14 COPPIN STATE Duke leads 1-0 11/28/20 CORNELL Duke leads 5-0 11/30/74 1/26/87 12/29/88 1/6/08 12/19/12 CREIGHTON Duke leads 1-0 ■ 3/24/13 DAVIDSON	N N N N N N N N N N N N N N N N N N N	W W W W W W W W W W W W W W W W W W W	87-64 89-55 58-66 99-52 86-43 101-54 64-62 79-78 81-67 66-71 78-79 68-59 66-56 81-71 100-62 85-59 94-59 81-67 88-47
■ 3/20/03 12/7/11 11/8/19 COLUMBIA Duke leads 2-1 12/27/51 11/23/99 11/12/06 CONNECTICUT Duke leads 6-4 ■ 3/14/63 12/14/76 (07) ■ 3/24/90 (07) ■ 3/22/91 11/29/94 ■ 3/29/91 11/29/94 ■ 3/29/91 11/29/90 ■ 4/3/04 11/27/09 12/18/14 COPPIN STATE Duke leads 1-0 11/28/20 CORNELL Duke leads 5-0 11/30/74 1/26/87 12/29/88 1/6/08 12/19/12 CREIGHTON Duke leads 1-0 ■ 3/24/13 DAVIDSON Duke leads 90-17	N N N N N N N N N N N N N N N N N N N	W W W W W W W W W W W W W W W W W W W	87-64 89-55 58-66 99-52 86-43 101-54 64-62 79-78 81-67 66-71 78-79 68-59 66-56 81-71 100-62 85-59 94-59 81-67 88-47
■ 3/20/03 12/7/11 11/8/19 COLUMBIA Duke leads 2-1 12/27/51 11/23/99 11/12/06 CONNECTICUT Duke leads 6-4 ■ 3/14/63 12/14/76 (07) ■ 3/24/90 (07) ■ 3/24/91 11/27/09 11/12/99 ■ 4/3/04 11/27/09 11/28/20 CORNELL Duke leads 1-0 11/28/20 CORNELL Duke leads 5-0 11/30/74 1/26/87 12/29/88 1/6/08 12/19/12 CORPIN STATE CORPIN S	N N N N N N N N N N N N N N N N N N N	W W W W W W W W W W W W W W W W W W W	87-64 89-55 58-66 99-52 86-43 101-54 64-62 79-78 81-67 66-71 78-79 68-59 66-56 81-71 100-62 85-59 94-59 81-67 88-47

N'S BAS	SK	ET:	BALI
2/15/16	Н	W	38-22
1917		W	32-26
1918		W	30-24
2/18/19 2/7/22	H	L W	19-20 24-18
2/13/22	A	L	27-32
1923		W	39-27
1924		W	40-30
1/9/25	A	L	25-27
1925 1925	A H	L L	22-39 18-22
1/8/26	- 11	Ĺ	31-32
1926		W	32-30
1927		W	39-24
1927 1/11/28		L W	42-49 46-27
2/22/28		W	51-33
1929		L	40-47
1929		W	33-25
1930		W	33-30
1930 1931		W	45-21 27-18
1931		W	31-17
1/29/32	Н	W	21-6
2/1/32	Α	W	33-20
1/9/33	A	W	58-14
2/7/33 1/8/34	H A	W	44-28 40-35
2/12/34	Н	W	57-26
1/2/35	N	W	39-35
2/12/35	Н	W	35-34
1/8/36 2/13/36	A H	W	46-24 36-33
1/6/37	A	W	40-34
2/2/37	Н	W	32-27
1/5/38	Α	L	22-40
2/8/38	Н	W	52-28
1/5/39 2/8/39	A H	<u>L</u> L	39-41 40-42
1/4/40	A	W	51-28
2/6/40	Н	W	47-30
1/6/41	N	W	57-33
1/7/42	A	W	75-40
2/4/42 1/7/43	H A	W	73-37 60-50
12/14/45	Н	W	50-23
1/5/46	Α	W	55-27
1/7/47	Α	W	55-48
2/7/47	H	W	61-47
1/6/48 3/5/48	A N	L W	<u>42-44</u> 53-37
12/17/49	A	W	58-41
1/29/49	Н	W	57-51
12/15/49	A	W	66-49
1/27/50 1/29/51	Н	W	69-59
2/12/51	H A	W	90-68 94-73
12/18/51	Н	W	88-49
2/26/52	Α	W	58-50
12/16/52	H	W	94-65
2/23/53 12/15/53	A H	W	99-72 78-37
12/13/53	A	W	107-75
12/5/61	Н	W	117-72
12/1/62	Н	W	76-68
12/18/62	A	L	69-72
2/15/64 1/3/68	H	W	82-75 89-84
2/19/69 (OT)	A	L	80-88
2/18/70 (OT)	Α	W	79-76
2/16/71	N	W	64-55
2/16/72	A	L	72-74
1/17/73 1/30/74	A H	W	78-75 89-72
1/29/75	A	W	113-76
1/27/76	Н	W	94-79
1/5/77	Α	W	102-51
2/11/78	Н	W	104-88
1/2/79 12/29/81	A H	W L	77-59 73-75
12/14/82	Н	W	63-60
12/3/83	Α	W	90-63
12/17/84	Н	W	82-65
12/18/85	A	W	69-52

12/0/07		W	05.75
12/8/86 12/9/87	H A	W	95-65 105-71
1/5/89	Н	W	101-53
12/21/89	A	W	89-44
2/13/91	Н	W	74-39
12/11/96	Н	W	85-58
11/20/97	Н	W	100-65
11/17/98	N	W	94-61
12/21/99	H	W	109-65
12/5/00 1/2/02	H N	W	102-60 106-71
11/25/02	H	W	95-80
12/29/03	H	W	88-54
11/22/04	N	W	74-61
11/19/05	Н	W	84-55
11/25/06	Н	W	75-47
12/1/07	A	W	79-73
1/7/09	H	W	79-67
11/18/11	H	W	82-69
1/2/13 11/8/13	N H	W	67-50 111-77
11/0/13	-11	VV	111 11
DAYTON			
Duke leads 5-1			
12/30/59	N	L	63-71
12/19/69	N	W	72-67
12/22/70	Α	W	70-64
• 3/20/71	N	W	68-60
12/23/71	H_	W	68-66
12/29/02	Н	W	85-74
DELAWARE			
Duke leads 2-0			
12/19/95	Н	W	79-73
12/1/12	Н	W	88-50
DELAWARE STA	\ΤΕ		
Duke leads 1-0			
3/18/05	N	W	57-46
DEDALII			
DEPAUL Duke leads 4-0			
■ 3/21/86	N	W	74-67
12/21/92	N	W	89-73
2/24/99	A	W	96-64
12/4/99 (OT)	Н	W	84-83
DETROIT			
Duke leads 2-0			
12/20/80	<u>H</u>	W	111-71
11/22/03	Н	W	67-56
DRAKE			
Duke leads 1-0			
12/28/89	N	W	101-77
DREXEL			
Duke leads 1-0			
11/23/05	N	W	78-68
DUQUECNE			
DUQUESNE Duke leads 5-1			
2/10/43	Н	W	55-41
12/15/61	N	-ï	61-66
2/10/75	Н	W	80-73
1/31/77	Α	W	76-49
12/28/77	N	W	74-65
11/28/09	Н	W	95-72
FACT 0450			
EAST CAROLIN	A		
Duke leads 21-0	Ш	W	Q0-4F
12/15/69 12/11/71	H	W	80-65 71-62
12/11/71	H	W	108-74
12/1/73	H	W	82-69
12/4/74	H	W	79-73
12/10/75	Н	W	93-74
12/29/76	N	W	88-65
1/28/78	Н	W	105-82
12/8/79	Н	W	92-73
12/22/81	Н	W	70-57
11/27/82	Н	W	70-65

12/2/85	Н	W	98-66
12/3/86	Н	W	103-65
11/30/87	Н	W	94-45
11/30/88	Н	W	95-46
2/14/90	Н	W	84-51
11/26/90	Н	W	125-82
11/25/91	Н	W	103-75
11/19/13	Н	W	83-74
			00 1 1
EAST TENNESS Duke trails 0-1		IAIL	
12/14/68	Н	L	63-71
EASTERN KENT Duke leads 1-0	UCK	Y	
11/25/07	Н	W	78-43
EASTERN MICH	IGAI	٧	
Duke leads 2-1 3/14/96	N	1	40-75
_ 0/11/0		L W	60-75
12/28/13 11/14/18	H H	W	82-59 84-46
ELON			
Duke leads 20-5			
12/13/11		W	47-12
1913	Н	W	46-12
1913	Н	W	30-15
12/15/13	Α	L	23-25
1915		L	16-17
1915		L	16-18
1/20/16	Н	W	37-22
2/19/16	Α	L	19-23
1917		W	33-21
1917		W	33-29
1918		W	22-11
1918		W	40-27
2/14/19	Α	W	12-5
1/13/20	A	W	18-16
2/6/22	Α	L	29-30
1924		W	33-24
1924	,.	W	34-19
1/2/36	Н	W	58-42
12/20/10	Н	W	98-72
12/20/12	Н	W	76-54
12/31/13	N	W	86-48
12/15/14	Н	W	75-62
12/28/15	Н	W	105-66
12/21/16	N	W	72-61
11/10/17	Н	W	97-68
EMORY & HENR	RY		
1913	Н	W	36-15
1918		W	75-27
EVANSVILLE Duke leads 1-0			
12/20/17	Н	W	104-40
FAIRFIELD			
Duke leads 4-0			
11/14/98	Н	W	98-66
1/2/03	Н	W	86-58
1/6/04	Н	W	99-58
11/15/14	Н	W	109-59
FLORIDA			
Duke leads 14-4	Ц	W	AU-31
2/8/21 2/20/22 (OT)	H		49-21
2/20/22 (OT) 2/27/32	A N	L W	30-33
2/27/32	N A	W	33-22
12/18/34	A	W	55-27
12/19/34	A	L	21-40
2/14/36	H	W	42-31
12/16/37	A	W	33-25
12/17/37	A	W	37-33
12/17/46	N	W	44-37
12/21/60	N	W	83-64
12/1/61	H	W	80-58
12/27/73	N N	L W	60-77 93-70

	14177	1.5	. 61	
6	3/24/00	N	L	78-87
		N	W	
5_	12/6/16			84-74
5	11/26/17	N	W	87-84
6				
i1	FLORIDA A&M			
2	Duke leads 1-0			
5	3/12/99	N	W	99-58
4	_ 0/12///			,, 00
-	FLORIDA ATLA	MTIC		
		VIIC		
	Duke leads 1-0			
	11/15/13	Н	W	97-64
1_				
	FLORIDA GULF	COA	ST	
	Duke leads 1-0			
	11/18/12	Н	W	88-67
2	11/10/12	-''	- "	00 01
3	FLODIDA CTATI			
	FLORIDA STATE			
	Duke leads 41-10			
	1921		W	
5	1/3/55	Н	W	97-75
9	1/6/92	Н	W	86-70
6	1/30/92	A	W	75-62
_				
	1/24/93 (OT)	A	L	88-89
	2/24/93	Н	W	98-75
	1/22/94	Н	W	106-79
2	2/23/94	Α	W	84-72
2	1/21/95	Α	L	75-78
5	2/22/95	H	W	72-67
		H	W	85-65
5_	1/20/96			
7_	2/22/96	Α	W	93-87
8	12/5/96 (OT)	Н	W	72-66
2	2/15/97	Α	W	89-79
3	1/10/98	Α	W	75-63
1	2/10/98	Н	W	86-72
9	1/16/99	H	W	98-73
_				
1_	2/17/99	A	W	85-59
7_	1/16/00	Α	W	85-54
5_	2/16/00	Н	W	101-68
6	1/4/01	Α	W	99-72
0	2/4/01	Н	W	100-58
4	1/6/02	Α	L	76-77
9		Н	W	80-49
_	2/7/02			
2	2/2/03	A	L	70-75
2	3/6/03	Н	W	72-56
4	1/29/04	Н	W	56-49
8	2/29/04	Α	W	70-65
2	1/22/05	Α	W	88-56
6	2/4/06 (OT)	Н	W	97-96
51	3/1/06	A	ï.	74-79
8	2/4/07	Н	L	67-68
	1/16/08	Α	W	70-57
	1/10/09	Α	W	66-58
	3/3/09	Н	W	84-81
5	▲ 3/15/09	N	W	79-69
7	1/27/10	Н	W	70-56
-	1/12/11	A	L	61-66
	1/21/12	H	L	73-76
	2/23/12	Α	W	74-66
00	▲ 3/10/12	N	L	59-62
	2/2/13	Α	W	79-60
	1/25/14	Н	W	78-56
	2/9/15	Α	W	73-70
6	2/25/16	Н	W	80-65
8	1/10/17	A	L	72-88
8	2/28/17	Н	W	75-70
9	12/30/17	Н	W	100-93
	1/12/19	Α	W	80-78
	▲ 3/16/19	N	W	73-63
	2/10/20	H	W	70-65
1	At Cameron Indoor:			
3_	At Donald L. Tucker (1US 10-/
2	In ACC Tournament:			
7_	Longest Duke win st			
0	Longest FSU win stre	ak: 2	(three tin	nes)
11	Biggest Duke win: 10	0-58	(2/4/01)	

Biggest Duke loss: 72-88 (1/10/07) Since Joining the ACC (1991-92): Duke leads 39-10 Duke under Mike Krzyzewski: 38-9

93-70 70-65

116-86

Н W

Н W

W

11/27/82

1/9/85

70-65

80-64

87-63

12/29/87 ■ 4/2/94

12/9/98

N W

N W

W

2021-22 DUKE MEN'S BASKETBALL

FRESNO STATE Duke leads 1-0			
11/27/98	N	W	93-
FURMAN			
Duke leads 8-1			
1910		W	85
1924		W	32-
1926		W	28
1/6/33	H	W	31-
12/11/52 12/2/53	H	L W	72 ⁻
12/14/65	H	W	102
11/26/14	H	W	93-
11/20/17	Н	W	92-
GARDNER-WEB	R		
Duke leads 2-0			
12/15/09	H	W	113-
12/16/13	Н	W	85-
GEORGE MASO	N		
Duke leads 3-0 1/19/81	Н	W	60
1/3/83	H	W	90-
12/9/06	Н	W	69-
GEORGE WASHI Duke leads 14-13	NGT	ON	
1926		L	32-
12/17/32	Α	W	35-
12/21/40	A	L	38-
1/16/41	H	L	44
1/10/42 2/21/42	H A	W L	38 ⁻ 53-
1/11/43	H	L	53-
2/19/43	A	W	64
3/6/43	N	- i	40-
1/16/47	Н	W	52-
2/22/47	Α	L	49
1/14/48	Н	L	47-
3/4/48	N	W	54
2/9/49	A	L	49
2/11/50 (20T)	A	L	55-
2/18/50 12/22/50	H A	W	55- 70-
2/5/51	H	W	85
12/21/51	A	W	98
2/2/52	Н	W	89
12/22/52	Α	L	87-
2/9/53	Н	W	83-
2/6/54	Н	L	71
1/31/55	A	L	73
2/25/56	Н	W	90
12/6/94 3/18/06	H N	W	103 74
	- 11	- "	
GEORGETOWN Duke leads 9-7			
1913	Α	L	22
1917		W	36
1928		L	40-
1929	_	L	33-
12/17/31 12/16/32	A	L W	26 ⁻ 35 ⁻
■ 3/26/89	A N	W	85
12/5/90	A	L.	74
1/8/03	Н	W	93-
1/24/04	Α	W	85-
1/21/06	Α	L	84-
12/2/06	Н	W	61-
1/17/00	Н	W	76
1/17/09	A	L	77:
1/30/10	N	W	86 ⁻ 81
1/30/10 11/22/15	N	.,	UI
1/30/10 11/22/15 11/22/19	N		
1/30/10 11/22/15 11/22/19 GEORGETOWN (
1/30/10 11/22/15 11/22/19		W	37

GEORGIA			
Duke trails 2-3			
1922	Α	L	19-29
1928		W	49-44
1929		L	22-24
1929	N	W	43-37
2/29/32	N	-ï-	32-43
LILIJSL	- 11		JL 4J
GEORGIA SOUT	HER	N	
Duke leads 3-0	- 11	\A/	72.40
11/13/06	H	W	72-48
11/11/09	H	W	97-54
12/15/15	Н	W	99-65
GEORGIA STATI	E		
Duke leads 2-0			
11/9/12 11/15/19	<u>Н</u> Н	W	74-55 74-63
11/13/17	-''	-"-	14 03
GEORGIA TECH Duke leads 75-24			
2/15/22	A	L	16-17
3/1/30	N N	W	44-35
2/13/40	A	L	35-41
1/18/46	A	W	54-39
2/12/46	H	W	73-51
2/15/47	Α	W	64-54
2/16/48	Α	W	60-55
2/12/49	Н	W	53-42
12/10/55	Н	W	87-66
11/30/56	Α	W	71-61
12/1/59	Н	L	49-59
12/19/60	Α	W	61-48
1/27/73	Α	L	86-88
2/16/74	Н	W	70-60
2/22/75	Н	W	107-86
1/9/76	A	W	91-71
1/7/80	Н	W	55-42
1/21/80	A	W	56-49
2/4/81	A	W	82-68
2/21/81	H	W	83-56
		W	
2/3/82	H		47-46
2/20/82	A	L	78-87
2/9/83	A	L	66-67
2/26/83	H	W	106-81
1/30/84	Α	W	69-68
2/25/84	H	L	56-58
▲ 3/9/84 (OT)	N	W	67-63
2/6/85	A	L	71-81
2/23/85	Н	W	67-62
▲ 3/9/85	N	L	64-75
1/21/86	Α	L	80-87
2/9/86	Н	W	75-59
▲ 3/9/86	N	W	68-67
1/29/87	Α	L	66-75
2/21/87	Н	L	72-79
2/3/88	Н	W	78-65
2/28/88	A	L	87-91
2/2/89	A	Ĺ	76-81
2/20/89	H	W	91-66
1/11/90	A	W	96-91
1/28/90	H	W	88-86
▲ 3/10/90 1/0/01	N	L	72-83
1/9/91	H	W	98-57
1/30/91	A	W	77-75
1/11/92	Н	W	97-84
2/12/92	Α	W	71-62
	N	W	89-76
▲ 3/14/92	-	L	79-80
▲ 3/14/92 1/10/93	Α		
▲ 3/14/92 1/10/93 2/10/93	Н	W	73-63
▲ 3/14/92 1/10/93	H N		
▲ 3/14/92 1/10/93 2/10/93	Н	W	73-63
▲ 3/14/92 1/10/93 2/10/93 ▲ 3/12/93	H N	W L	73-63 66-69
▲ 3/14/92 1/10/93 2/10/93 ▲ 3/12/93 1/8/94	H N H	W L W	73-63 66-69 88-71
▲ 3/14/92 1/10/93 2/10/93 ▲ 3/12/93 1/8/94 2/8/94 12/30/94	H N H A	W L W W	73-63 66-69 88-71 66-63 76-69
▲ 3/14/92 1/10/93 2/10/93 ▲ 3/12/93 1/8/94 2/8/94 12/30/94 1/7/95	H N H A N	W L W W	73-63 66-69 88-71 66-63 76-69 68-75
▲ 3/14/92 1/10/93 2/10/93 ▲ 3/12/93 1/8/94 2/8/94 12/30/94 1/7/95 2/9/95	H N H A N A	W L W W L	73-63 66-69 88-71 66-63 76-69 68-75 77-70
▲ 3/14/92 1/10/93 2/10/93 ▲ 3/12/93 1/8/94 2/8/94 12/30/94 1/7/95 2/9/95 1/7/96	H N H A N A H	W L W W L W	73-63 66-69 88-71 66-63 76-69 68-75 77-70 81-86
▲ 3/14/92 1/10/93 2/10/93 3/12/93 1/8/94 2/8/94 12/30/94 1/7/95 2/9/95 1/7/96 2/7/96 (OT)	H N H A N A H H	W L W W L W	73-63 66-69 88-71 66-63 76-69 68-75 77-70 81-86 71-73
▲ 3/14/92 1/10/93 2/10/93 ▲ 3/12/93 1/8/94 12/8/94 12/30/94 1/7/95 2/9/95 1/7/96 2/7/96 2/7/96 0(0T)	H N H A N A H H A	W L W W L L L	73-63 66-69 88-71 66-63 76-69 68-75 77-70 81-86 71-73 66-56
▲ 3/14/92 1/10/93 2/10/93 2/10/93 3/12/93 1/8/94 12/30/94 1/7/95 2/9/95 1/7/96 2/7/96 (07) 1/5/97 2/2/97	H N H A N A H H A A	W L W W L L W W	73-63 66-69 88-71 66-63 76-69 68-75 77-70 81-86 71-73 66-56 70-61
▲ 3/14/92 1/10/93 2/10/93 2/10/93 ▲ 3/12/93 1/8/94 2/8/94 12/30/94 1/7/95 2/9/95 1/7/96 2/7/96 (0T) 1/5/97 2/2/97 2/1/98	H N H A N A H H A A	W L W W L L W W W W W W W W W W W W W W	73-63 66-69 88-71 66-63 76-69 68-75 77-70 81-86 71-73 66-56 70-61 90-69
▲ 3/14/92 1/10/93 2/10/93 2/10/93 3/12/93 1/8/94 12/30/94 1/7/95 2/9/95 1/7/96 2/7/96 (07) 1/5/97 2/2/97	H N H A N A H H A A	W L W W L L W W	73-63 66-69 88-71 66-63 76-69 68-75 77-70 81-86 71-73 66-56 70-61

1/12/00				
1/20/01 A W 98-77 2/21/01 H W 98-54 1/10/02 H W 104-79 2/9/02 A W 95-63 1/25/03 H W 91-71 2/26/03 A W 77-58 1/31/04 A W 82-74 3/3/04 H L 68-76 ▲ 3/13/04 N W 85-71 2/5/05 H W 82-65 2/23/05 A W 60-56 2/23/05 A W 60-56 1/10/07 A L 63-74 2/18/07 H W 71-62 2/18/07 H W 71-62 2/18/07 H W 71-58 A 3/14/08 N W 82-70 1/14/09 A W 70-56 1/9/10 A L 67-71 2/4/10 H W 79-57 1/71/2 *A W 81-74 1/17/13 H W 79-57 1/71/12 *A W 81-74 1/17/13 H W 79-57 1/71/14 H W 79-57 1/71/14 H W 79-57 2/18/14 A W 68-51 2/2/16 A W 80-71 1/4/17 H W 110-57 2/11/18 A W 80-69 1/26/19 H W 73-66 1/26/19 H W 73-66 2/2/16 A W 80-71 1/4/17 H W 110-57 2/11/18 A W 80-69 1/26/19 H W 66-53 1/8/20 A W 73-64 1/26/21 H W 75-68 3/2/21 (07) A L 77-81 At Cameron Indoor: Duke leads 37-5 At McCamish Pavilion: Duke leads 37-5 At McCamish Pa	2/12/00	Н	W	82-57
2/21/01 H W 98-54 1/10/02 H W 104-79 2/9/02 A W 95-63 1/25/03 H W 91-71 2/26/03 A W 77-58 1/31/04 A W 82-74 3/3/04 H L 68-76 ▲ 3/13/04 N W 85-71 2/5/05 H W 82-65 2/23/05 A W 60-56 Δ 3/13/05 N W 69-64 2/22/06 A W 73-66 1/10/07 A L 63-74 2/18/07 H W 71-62 2/27/08 H W 71-62 2/27/08 H W 71-62 2/27/08 H W 71-58 Δ 3/14/10 N W 82-70 1/14/09 A W 70-56 1/9/10 A L 67-71 2/4/10 H W 86-67 Δ 3/14/10 N W 65-61 Δ 3/14/10 N W 65-61 2/20/11 H W 79-57 1/7/12 *A W 81-74 1/17/13 H W 73-57 1/7/14 H W 79-57 2/18/14 A W 68-51 2/4/15 H W 72-66 2/2/16 A W 80-71 1/4/17 H W 100-57 2/11/18 A W 80-69 1/26/19 H W 66-53 1/8/20 A W 73-68 3/2/21 (07) A L 77-81 At Cameron Indoor: Duke leads 25-13 *At Philips Arena: Duke leads 37-5 At McCamish Pavilion: Duke leads 37-5 At McCamish Pavilion: Duke leads 25-13 *At Philips Arena: Duke leads 37-5 At McCamish Pavilion: Duke leads 25-13 *At Philips Arena: Duke leads 37-5 At McCamish Pavilion: Duke leads 25-13 *At Philips Arena: Duke leads 37-5 At McCamish Pavilion: Duke leads 62-2 Duke under Mike Krzyzewski: 60-19 GONZAGA Duke leads 3-1 12/21/06 N W 61-54 12/19/09 N W 76-41 ■ 3/29/15 N W 66-52 11/21/18 N L 87-89 GRAND CANYON Duke leads 1-0 11/12/16 H W 96-61 GUILFORD Duke leads 17-3 1907 W 20-1 1910 L 8-25 2/11/12 W 14-12 2/11/14 A L 8-35 1914 H W 24-15 1915 W 33-25 1918 W 40-32 1918 W 40-32 1918 W 28-21				
1/10/02 H W 104-79 2/9/02 A W 95-63 1/25/03 H W 91-71 2/26/03 A W 77-58 1/31/04 A W 82-74 3/3/04 H L 68-76 ▲ 3/13/04 N W 85-71 2/5/05 H W 82-65 2/23/05 A W 60-56 Δ 3/13/05 N W 69-64 2/22/06 A W 73-66 1/10/07 A L 63-74 2/18/07 H W 71-62 2/27/08 H W 71-62 2/27/08 H W 71-62 2/27/08 H W 71-56 1/9/10 A L 67-71 2/4/10 H W 86-67 1/14/09 A W 70-56 1/9/10 A L 67-71 2/4/10 H W 86-67 Δ 3/14/10 N W 65-61 2/20/11 H W 79-57 1/7/12 *A W 81-74 1/17/13 H W 73-57 1/7/14 H W 79-57 2/18/14 A W 68-51 2/4/15 H W 72-66 2/2/16 A W 80-71 1/4/17 H W 100-57 2/11/18 A W 80-69 1/26/19 H W 66-53 1/8/20 A W 73-64 1/26/19 H W 66-53 1/8/20 A W 73-64 1/26/21 H W 75-68 3/2/21 (07) A L 77-81 At Cameron Indoor: Duke leads 27-3 Longest Duke win: streak: 2 (several times) Biggest Duke loss: 72-83 (3/10/90); 64-75 (3/9/85) Since Joining the ACC - 1979-80: Duke leads 62-2 Duke under Mike Krzyzewski: 60-19 GONZAGA Duke leads 3-1 12/21/106 N W 66-52 11/21/18 N L 87-89 GRAND CANYON Duke leads 1-0 11/12/16 H W 96-61 GUILFORD Duke leads 17-3 1997 W 20-1 1917 W 32-2 1918 W 43-25 1918 W 43-25 1918 W 40-32 1918 W 28-21				
2/9/02 A W 95-63 1/25/03 H W 91-71 2/26/03 A W 77-58 1/31/04 A W 82-74 3/3/04 H L 68-76 ▲ 3/13/04 N W 85-71 2/5/05 H W 82-65 2/2/3/05 A W 60-56 ▲ 3/13/05 N W 69-64 1/10/07 A L 63-74 2/18/07 H W 71-62 2/27/08 H W 71-62 2/27/08 H W 71-58 ▲ 3/14/08 N W 82-70 1/14/09 A W 70-56 1/9/10 A L 67-71 2/4/10 H W 86-67 1/10/10 H W 86-67 1/10/11 H W 79-57 1/17/12 *A W 81-74 1/17/13 H W 73-57 1/7/14 H W 79-57 1/7/14 H W 79-57 2/18/14 A W 68-51 2/2/16 A W 80-69 1/26/19 H W 66-53 1/8/20 A W 73-64 1/26/21 H W 75-68 1/26/21 H				
1/25/03 H W 91-71 2/26/03 A W 77-58 1/31/04 A W 82-74 3/3/04 H L 68-76 3/31/04 N W 85-71 2/5/05 H W 82-65 2/23/05 A W 60-56 3/13/05 N W 69-64 2/22/06 A W 73-66 1/10/07 A L 63-74 2/18/07 H W 71-62 2/27/08 H W 71-58 3/14/08 N W 32-70 1/14/09 A W 70-56 1/9/10 A L 67-71 2/4/10 H W 66-67 1/9/10 A L 67-71 2/4/10 H W 79-57 1/7/12 *A W 81-74 1/17/13 H W 79-57 1/7/14 H W 79-57 1/7/14 H W 79-57 1/7/14 H W 79-57 1/1/14 H W 79-57 1/1/16 H W 73-66 2/2/16 A W 80-71 1/4/17 H W 110-57 2/11/18 A W 80-69 1/26/19 H W 66-53 1/8/20 A W 73-64 1/26/21 H W 75-68 3/2/21 (07) A L 77-81 At Cameron Indoor: Duke leads 37-5 At McCamish Pavilion: Duke leads 57-3 Longest Duke win: 110-57 (1/5/17) Biggest Duke leads 1-0 In ACC Tournament: Duke leads 62-2 Duke under Mike Krzyzewski: 60-19 GONZAGA GUILFORD Duke leads 3-1 12/21/06 N W 61-54 12/19/09 N W 76-61 GUILFORD Duke leads 1-0 11/12/16 H W 96-61 1/26/19 H W 66-53 1/29/15 N W 66-52 11/21/18 N L 87-89 GRAND CANYON Duke leads 1-0 11/12/16 H W 96-61 1/26/19 H W 66-53 1/29/15 N W 66-52 11/21/18 N L 87-89				
2/26/03 A W 77-58 1/31/04 A W 82-74 3/3/04 H L 68-76 A 3/13/04 N W 85-71 2/5/05 H W 82-65 2/23/05 A W 60-56 A 3/13/05 N W 69-64 2/22/06 A W 73-66 1/10/07 A L 63-74 2/18/07 H W 71-62 2/21/18 H W 71-62 2/21/18 H W 71-62 2/21/18 H W 71-58 A 3/14/08 N W 82-70 1/14/09 A W 70-56 1/9/10 A L 67-71 2/4/10 H W 86-67 1/17/12 *A W 81-74 1/17/13 H W 79-57 1/7/12 *A W 81-74 1/17/13 H W 79-57 1/7/14 H W 79-57 1/7/14 H W 79-57 1/1/14 H W 79-57 1/1/14 H W 79-57 1/1/14 H W 79-57 1/2/18/14 A W 68-51 2/4/15 H W 73-66 2/2/16 A W 80-71 1/4/17 H W 110-57 2/11/18 A W 80-69 1/26/19 H W 66-53 1/26/19 H W 66-53 1/26/19 H W 75-68 3/2/21 (07) A L 77-81 At Cameron Indoor: Duke leads 37-5 At McCamish Pavilion: Duke leads 37-5 At McCamish Pavilion: Duke leads 57-3 Longest Duke win: 110-57 (1/5/17) Biggest Du				
1/31/04 A W 82-74 3/3/04 H L 68-76 A 3/3/04 H L 68-76 A 3/3/3/04 N W 85-71 2/5/05 H W 82-65 2/23/05 A W 60-56 A 3/13/05 N W 69-64 2/22/06 A W 73-66 1/10/07 A L 63-74 2/18/07 H W 71-62 2/18/07 H W 71-58 A 3/14/08 N W 82-70 1/14/09 A W 70-56 1/9/10 A L 67-71 2/4/10 H W 86-67 1/19/10 A L 67-71 2/4/10 H W 86-67 1/17/12 *A W 81-74 1/17/13 H W 79-57 1/7/12 *A W 81-74 1/17/13 H W 79-57 1/7/14 H W 79-57 2/18/14 A W 68-51 1/4/17 H W 110-57 2/11/18 A W 80-69 1/26/19 H W 66-53 1/8/20 A W 73-64 1/26/21 H W 75-68 3/2/21 (07) A L 77-81 At Cameron Indoor: Duke leads 37-5 At McCamish Pavilion: Duke leads 37-5 At McCamish Pavilion: Duke leads 25-13 *At Phillips Arena: Duke leads 37-5 At McCamish Pavilion: Duke leads 37-5 At McCamish Pavilion: Duke leads 37-5 At McCamish Pavilion: Duke leads 38-6 Inacc Tournament: Duke leads 37-5 At McCamish Pavilion: Duke leads 37-5 A				
▲ 3/13/04 N W 85-71 2/5/05 H W 82-65 2/23/05 A W 60-56 4 3/13/05 N W 69-64 2/22/06 A W 73-66 1/10/07 A L 63-74 2/18/07 H W 71-62 2/217/08 H W 71-58 4 3/14/08 N W 82-70 1/14/09 A W 70-56 1/9/10 A L 67-71 2/4/10 H W 86-67 1/9/10 A L 67-71 2/4/10 H W 79-57 1/7/12 *A W 81-74 1/17/13 H W 79-57 1/7/14 H W 79-57 1/7/14 H W 79-57 2/18/14 A W 68-51 2/20/16 A W 80-71 1/4/17 H W 10-57 2/11/18 A W 80-69 1/26/19 H W 66-53 1/8/20 A W 73-64 1/26/21 H W 75-68 3/2/21 (07) A L 77-81 At Cameron Indoor: Duke leads 37-5 At McCamish Pavillion: Duke leads 57-3 At Philips Arena: Duke leads 37-5 At McCamish Pavillion: Duke leads 57-3 Longest Of win streak: 2 (several times) Biggest Duke win: 110-57 (1/5/17) Biggest Duke win: 110-57 (1/5/17) Biggest Duke win: 110-57 (1/5/17) Biggest Duke leads 3-1 12/21/100 N W 61-54 12/19/09 N W 76-41 3/29/15 N W 66-52 11/21/18 N L 87-89 GRAND CANYON Duke leads 1-0 11/12/16 H W 96-61 GUILFORD Duke leads 17-3 1907 W 20-1 1917 W 20-1 1919 W 3-25 2/11/12 W 14-12 2/14/14 A L 8-35 1914 H W 24-15 1915 W 3-25 1916 W 9-32 1918 W 28-21			W	
2/5/05 H W 82-65 2/23/05 A W 60-56 A 3/13/05 N W 69-64 2/22/06 A W 73-66 1/10/07 A L 63-74 2/18/07 H W 71-62 2/27/08 H W 71-58 A 3/14/08 N W 82-70 1/14/09 A W 70-56 1/9/10 A L 67-71 2/4/10 H W 86-67 A 3/14/10 N W 65-61 2/20/11 H W 79-57 1/7/12 *A W 81-74 1/17/13 H W 73-57 1/7/14 H W 79-57 1/7/14 H W 79-57 2/18/14 A W 68-51 2/4/15 H W 72-66 2/2/16 A W 80-71 1/4/17 H W 10-57 2/11/18 A W 80-69 1/26/19 H W 66-53 1/8/20 A W 73-64 1/26/21 H W 75-68 3/2/21 (07) A L 77-81 At Cameron Indoor: Duke leads 37-5 At McCamish Pavilion: Duke leads 57-3 Longest Duke win: 10-57 (1/5/17) Biggest Duke leads 7-3 Longest G win streak: 2 (several times) Biggest Duke leads 31-1 12/21/06 N W 61-54 12/19/09 N W 76-41 3/29/15 N W 66-52 11/21/18 N L 87-89 GRAND CANYON Duke leads 1-0 11/12/16 H W 96-61 GUILFORD Duke leads 17-3 1907 W 20-1 11/12/16 H W 96-61 GUILFORD Duke leads 17-3 1907 W 20-1 11/12/16 H W 96-61 GUILFORD Duke leads 17-3 1907 W 20-1 11/12/16 H W 96-61 GUILFORD Duke leads 17-3 1907 W 20-1 11/12/16 H W 96-61	3/3/04	Н	L	68-76
2/23/05 A W 60-56 ▲ 3/13/05 N W 69-64 2/22/06 A W 73-66 1/10/07 A L 63-74 2/18/07 H W 71-62 2/27/08 H W 71-58 ▲ 3/14/08 N W 82-70 1/14/09 A W 70-56 1/9/10 A L 67-71 2/4/10 H W 86-67 ▲ 3/14/10 N W 65-61 2/20/11 H W 79-57 1/7/12 *A W 81-74 1/17/13 H W 73-57 1/7/14 H W 79-57 1/4/17 H W 10-57 2/18/14 A W 68-51 2/4/15 H W 72-66 2/2/16 A W 80-71 1/4/17 H W 10-57 2/11/18 A W 80-69 1/26/19 H W 66-53 1/26/19 H W 66-53 1/26/19 H W 66-53 1/26/21 H W 75-68 3/2/21 (07) A L 77-81 At Cameron Indoor: Duke leads 25-13 *At Philips Arena: Duke leads 37-5 At McCamish Pavilion: Duke leads 52-13 *At Philips Arena: Duke leads 73 Longest Duke win: 110-57 (1/5/17) Biggest Duke loss: 72-83 (3/10/90); 64-75 (3/9/85) Since Joining the ACC - 1979-80: Duke leads 62-2 Duke under Mike Krzyzewski: 60-19 GONZAGA Duke leads 3-1 12/21/106 N W 61-54 12/19/09 N W 76-41 12/19/09 N W 76-41 12/19/10 N W 66-52 11/21/18 N L 87-89 GRAND CANYON Duke leads 1-0 11/12/16 H W 96-61 GUILFORD Duke leads 17-3 1907 W 20-1 1910 L 8-25 2/1/12 W 14-12 2/14/14 A L 8-35 1914 H W 24-15 1915 W 43-25 1915 W 43-25 1916 H W 61-28 1918 W 40-32 1918 W 28-21	▲ 3/13/04	N	W	85-71
▲ 3/13/05 N W 69-64 2/22/06 A W 73-66 1/10/07 A L 63-74 2/18/07 H W 71-62 2/18/07 H W 71-62 2/12/108 H W 71-58 ▲ 3/14/08 N W 82-70 1/14/09 A W 70-56 1/9/10 A L 67-71 2/4/10 H W 86-67 1/9/10 A L 67-71 2/4/10 H W 79-57 1/7/12 *A W 81-74 1/17/13 H W 79-57 1/7/12 *A W 81-74 1/17/13 H W 79-57 1/7/14 H W 79-57 2/18/14 A W 68-51 2/2/16 A W 80-71 1/4/17 H W 10-57 2/11/18 A W 80-69 1/26/19 H W 66-53 1/8/20 A W 73-64 1/26/21 H W 75-68 3/2/21 (07) A L 77-81 At Cameron Indoor: Duke leads 37-5 At McCamish Pavilion: Duke leads 37-5 At McCamish Pavilion: Duke leads 37-5 At McCamish Pavilion: Duke leads 57-3 Longest Duke win: \$10-57\$ (1/5/17) Biggest Du	2/5/05	Н	W	82-65
2/22/06 A W 73-66 1/10/07 A L 63-74 2/18/07 H W 71-62 2/27/08 H W 71-62 2/27/08 H W 71-62 2/27/08 N W 82-70 1/14/09 A W 70-56 1/9/10 A L 67-71 2/4/10 H W 86-67 A 3/14/10 N W 65-61 2/20/11 H W 79-57 1/7/12 *A W 81-74 1/17/13 H W 79-57 1/7/14 H W 79-57 2/18/14 A W 68-51 2/4/15 H W 72-67 2/18/14 A W 68-51 2/4/15 H W 72-67 2/18/14 A W 68-51 2/4/15 H W 72-67 2/11/18 A W 80-71 1/4/17 H W 110-57 2/11/18 A W 80-69 1/26/19 H W 66-53 1/8/20 A W 73-64 1/26/21 H W 75-68 3/2/21 (07) A L 77-81 At Cameron Indoor: Duke leads 25-13 **At Philips Arena: Duke leads 37-5 At McCamish Pavilion: Duke leads 25-13 **At Philips Arena: Duke leads 7-3 Longest Duke win: \$10-57 (1/5/17) Biggest Duke wins streak: \$2 (several times) Biggest Duke wins treak: \$2 (several times) Biggest Duke wins 110-57 (1/5/17) Biggest Duke wins 110-57 (1/5/17				
1/10/07 A L 63-74 2/18/07 H W 71-62 2/27/08 H W 71-62 2/27/08 H W 71-63 A 3/14/08 N W 82-70 1/14/09 A W 70-56 1/9/10 A L 67-71 2/4/10 H W 86-67 A 3/14/10 N W 65-61 2/20/11 H W 79-57 1/7/12 *A W 81-74 1/17/13 H W 73-57 1/7/14 H W 79-57 2/18/14 A W 68-51 2/4/15 H W 72-66 2/2/16 A W 80-71 1/4/17 H W 110-57 2/11/18 A W 80-69 1/26/19 H W 66-53 1/8/20 A W 73-64 1/26/21 H W 75-68 3/2/21 (07) A L 77-81 At Cameron Indoor: Duke leads 25-13 *At Philips Arena: Duke leads 37-3 Longest Duke win: streak: 2 (several times) Biggest Duke win: streak: 15 (1/5/97+/31/04) Longest Gr win streak: 2 (several times) Biggest Duke win: 110-57 (1/5/17) Biggest Duke leads 3-1 12/21/10 N W 61-54 12/19/09 N W 76-41 3/29/15 N W 66-52 11/21/18 N L 87-89 GRAND CANYON Duke leads 1-0 11/12/16 H W 96-61 GUILFORD Duke leads 17-3 1907 W 20-1 1910 L 8-25 2/11/12 W 14-12 2/14/14 A L 8-35 1914 H W 24-15 1915 W 43-25 1915 W 58-36 1918 W 40-32 1918 W 40-32 1918 W 40-32 1918 W 28-21				
2/18/07 H W 71-62 2/27/08 H W 71-58 A 3/14/08 N W 82-70 1/14/09 A W 70-56 1/9/10 A L 67-71 2/4/10 H W 86-67 A 3/14/10 N W 65-61 2/20/11 H W 79-57 1/7/12 *A W 81-74 1/17/13 H W 73-57 1/7/14 H W 79-57 1/7/14 H W 79-57 1/7/14 H W 79-57 2/18/14 A W 68-51 2/4/15 H W 72-66 2/2/16 A W 80-71 1/4/17 H W 10-57 2/11/18 A W 80-69 1/26/19 H W 66-53 1/8/20 A W 73-64 1/26/21 H W 75-68 3/2/21 (07) A L 77-81 At Cameron Indoor: Duke leads 37-5 At McCamish Pavilion: Duke leads 37-5 At McCamish Pavilion: Duke leads 57-3 Longest Duke win: 110-57 (1/5/17) Biggest Duke leads 3-1 12/21/06 N W 61-54 12/19/09 N W 76-41 3/29/15 N W 66-52 11/21/18 N L 87-89 GRAND CANYON Duke leads 1-0 11/12/16 H W 96-61 GUILFORD Duke leads 17-3 1907 W 20-1 1910 L 8-25 2/1/1/2 W 14-12 2/14/14 A L 8-35 1914 H W 24-15 1915 W 43-25 1918 W 40-32 1918 W 40-32 1918 W 28-21				
2/27/08 H W 71-58 ▲ 3/14/08 N W 82-70 1/14/09 A W 70-56 1/9/10 A L 67-71 2/4/10 H W 86-67 ▲ 3/14/10 N W 65-61 2/20/11 H W 79-57 1/7/12 *A W 81-74 1/17/13 H W 73-57 1/7/14 H W 79-57 2/18/14 A W 68-51 2/4/15 H W 72-66 2/2/16 A W 80-71 1/4/17 H W 110-57 2/11/18 A W 80-69 1/26/19 H W 66-53 1/8/20 A W 73-64 1/26/21 H W 75-68 3/2/21 (07) A L 77-81 At Cameron Indoor: Duke leads 37-5 At McCamish Pavilion: Duke leads 52-13 *At Philips Arena: Duke leads 52-13 *At Philips Arena: Duke leads 73 Longest Duke win: 110-57 (1/5/17) Biggest Duke win: 110-57 (1/5/17) Biggest Duke win: 110-57 (1/5/17) Biggest Duke leads 37-5 Duke leads 3-1 12/21/06 N W 61-54 12/19/09 N W 76-41 12/21/106 N W 66-52 Duke leads 1-0 11/12/16 H W 96-61 GONZAGA GRAND CANYON Duke leads 1-0 11/12/16 H W 96-61 GUILFORD Duke leads 17-3 1907 W 20-1 1910 L 8-25 2/1/12 W 14-12 2/14/14 A L 8-35 1914 H W 24-15 1915 W 43-25 1918 W 40-32 1918 W 28-21				
▲ 3/14/08 N W 82-70 1/14/09 A W 70-56 1/9/10 A L 67-71 2/4/10 H W 86-67 ▲ 3/14/10 N W 65-61 2/20/11 H W 79-57 1/7/12 *A W 81-74 1/17/13 H W 73-57 1/7/14 H W 79-57 1/7/14 H W 79-57 1/7/14 H W 79-57 1/7/14 H W 79-57 1/4/15 H W 72-66 2/2/16 A W 80-71 1/4/17 H W 110-57 2/11/18 A W 80-69 1/26/19 H W 66-53 1/8/20 A W 73-64 1/26/21 H W 75-68 3/2/21 (07) A L 77-81 At Cameron Indoor: Duke leads 37-5 At McCamish Pavilion: Duke leads 25-13 *At Philips Arena: Duke leads 37-5 Att McCamish Pavilion: Duke leads 57-3 Longest Duke win: 110-57 (1/5/17) Biggest Duke win: 150-57 (1/5/17) Biggest Duke win: 170-57 (1/5/17) Biggest Duke lois: 72-83 (3/0/90); 64-75 (3/9/85) Since Joining the ACC - 1979-80: Duke leads 62-2 Duke under Mike Krzyzewski: 60-19 GONZAGA Duke leads 3-1 12/21/06 N W 61-54 12/19/09 N W 76-41 3/29/15 N W 66-52 11/21/18 N L 87-89 GRAND CANYON Duke leads 1-0 11/12/16 H W 96-61 GUILFORD Duke leads 1-1 1910 L 8-25 2/1/12 W 14-12 2/14/14 A L 8-35 1914 H W 24-15 1915 W 43-25 1918 W 40-32 1918 W 28-21				
1/14/09 A W 70-56 1/9/10 A L 67-71 2/4/10 H W 86-67 A 3/14/10 N W 65-61 2/20/11 H W 79-57 1/7/12 *A W 81-74 1/17/13 H W 79-57 1/7/14 H W 79-57 2/18/14 A W 68-51 2/4/15 H W 72-66 2/2/16 A W 80-71 1/4/17 H W 110-57 2/11/18 A W 80-69 1/26/19 H W 66-53 1/8/20 A W 73-64 1/26/21 H W 75-68 3/2/21 (07) A L 77-81 At Cameron Indoor: Duke leads 37-5 At McCamish Pavilion: Duke leads 25-13 *At Phillips Arena: Duke leads 37-5 At McCamish Pavilion: Duke leads 57-3 Longest Duke win: 110-57 (1/5/17) Biggest Duke Win: 110-57 (
1/9/10 A L 67-71 2/4/10 H W 86-67 2/4/10 H W 86-67 A 3/14/10 N W 65-61 2/20/11 H W 79-57 1/7/12 *A W 81-74 1/17/13 H W 73-57 1/7/14 H W 79-57 2/18/14 A W 68-51 2/4/15 H W 72-66 2/2/16 A W 80-71 1/4/17 H W 110-57 2/11/18 A W 80-69 1/26/19 H W 66-53 1/8/20 A W 73-64 1/26/21 H W 75-68 3/2/21 (07) A L 77-81 At Cameron Indoor: Duke leads 37-5 At McCamish Pavilion: Duke leads 25-13 **At Philips Arena: Duke leads 1-0 In ACC Tournament: Duke leads 7-3 Longest Duke win: \$10-57 (1/5/17) Biggest Duke Win: \$10-57 (1/5/1				
2/4/10 H W 86-67 ▲ 3/14/10 N W 65-61 2/20/11 H W 79-57 1/7/12 *A W 81-74 1/17/13 H W 79-57 1/7/14 H W 79-57 2/18/14 A W 68-51 2/4/15 H W 72-66 2/2/16 A W 80-71 1/4/17 H W 10-57 2/11/18 A W 80-69 1/26/19 H W 66-53 1/8/20 A W 73-64 1/26/21 H W 75-68 3/2/21 (07) A L 77-81 At Cameron Indoor: Duke leads 37-5 At McCamish Pavilion: Duke leads 37-5 At McCamish Pavilion: Duke leads 57-3 Longest Duke win: streak: 2 (several times) Biggest Duke win: streak: 15 (1/5/97+/31/04) Longest Gr win streak: 2 (several times) Biggest Duke win: 110-57 (1/5/17) Biggest Duke leads 3-1 Longest Gr win streak: 2 (several times) Biggest Duke leads 3-1 12/21/06 N W 61-54 12/19/09 N W 76-41 ■ 3/29/15 N W 66-52 11/21/18 N L 87-89 GRAND CANYON Duke leads 1-0 11/12/16 H W 96-61 GUILFORD Duke leads 17-3 1907 W 20-1 1910 L 8-25 2/11/12 W 14-12 2/14/14 A L 8-35 1914 H W 24-15 1915 W 43-25 1915 W 58-36 1916 W 40-32 1918 W 40-32 1918 W 40-32 1918 W 40-32				
▲ 3/14/10 N W 65-61 2/20/11 H W 79-57 1/7/12 *A W 81-74 1/17/13 H W 79-57 1/7/14 H W 79-57 2/18/14 A W 68-51 2/4/15 H W 72-66 2/2/16 A W 80-71 1/4/17 H W 110-57 2/11/18 A W 80-69 1/26/19 H W 66-53 1/8/20 A W 73-64 1/26/21 H W 75-68 3/2/21 (0T) A L 77-81 At Cameron Indoor: Duke leads 27-5 At McCamish Pavilion: Duke leads 52-13 *At Philips Arena: Duke leads 7-3 Longest Duke win streak: 2 (several times) Biggest Duke win: 110-57 (1/5/17) Longest GT win streak: 2 (several times) Biggest Duke leads 1-0 In ACC Tournament: Duke leads 62-2 Duke under Mike Kcryzewski: 60-19 GONZAGA Duke leads 3-1 12/21/06 N W 61-54 12/19/09 N W 76-41 3/29/15 N W 66-52 11/21/18 N L 87-89 GRAND CANYON Duke leads 1-0 11/12/16 H W 96-61 GUILFORD Duke leads 1-0 11/12/16 H W 96-61 11/12/16 H W 96-61 11/12/16 N W 61-54 12/14/14 A L 8-35 1914 H W 24-15 1915 W 43-25 1915 W 58-36 2/29/16 H W 61-28 1918 W 40-32 1918 W 28-21				
1/7/12 *A W 81-74 1/17/13 H W 73-57 1/7/14 H W 79-57 2/18/14 A W 68-51 2/4/15 H W 72-66 2/2/16 A W 80-71 1/4/17 H W 110-57 2/11/18 A W 80-69 1/26/19 H W 66-53 1/8/20 A W 73-64 1/26/21 H W 75-68 3/2/21 (07) A L 77-81 At Cameron Indoor: Duke leads 37-5 At McCamish Pavilion: Duke leads 37-5 At McCamish Pavilion: Duke leads 25-13 *At Philips Arena: Duke leads 37-5 At McCamish Pavilion: Duke leads 57-3 Longest Duke win: \$10-57\$ (1/5/17) Biggest Duke leads 3-1 12/21/06 N W 61-54 12/19/09 N W 76-41 3/29/15 N W 66-52 11/21/18 N L 87-89 GRAND CANYON Duke leads 1-0 11/12/16 H W 96-61 GUILFORD Duke leads 1-0 11/12/16 H W 96-61 GUILFORD Duke leads 1-0 11/12/16 H W 96-61 GUILFORD Duke leads 1-0 11/12/16 H W 96-61 1910 L 8-25 2/1/12 W 14-12 2/14/14 A L 8-35 1914 H W 24-15 1915 W 43-25 1915 W 43-25 1918 W 40-32 1918 W 40-32 1918 W 40-32		N	W	65-61
1/17/13 H W 73-57 1/7/14 H W 79-57 2/18/14 A W 68-51 2/4/15 H W 72-66 2/2/16 A W 80-71 1/4/17 H W 110-57 2/11/18 A W 66-51 1/4/17 H W 110-57 2/11/18 A W 80-69 1/26/19 H W 66-53 1/8/20 A W 73-64 1/26/21 H W 75-68 3/2/21 (07) A L 77-81 At Cameron Indoor: Duke leads 37-5 At McCamish Pavilion: Duke leads 25-13 * At Philips Arena: Duke leads 37-5 At McCamish Pavilion: Duke leads 25-13 * At Philips Arena: Duke leads 1-0 In ACC Tournament: Duke leads 7-3 Longest Duke win: \$10-57 (1/5/17) Biggest Duke Win: \$10-57 (1/5	2/20/11	Н	W	79-57
1/7/14 H W 79-57 2/18/14 A W 68-51 2/4/15 H W 72-66 2/2/16 A W 80-71 1/4/17 H W 110-57 2/11/18 A W 80-69 1/26/19 H W 66-53 1/8/20 A W 73-64 1/26/21 H W 75-68 3/2/21 (0T) A L 77-81 At Cameron Indoor: Duke leads 37-5 At McCamish Pavilion: Duke leads 25-13 **At Philips Arena: Duke leads 1-0 In ACC Tournament: Duke leads 7-3 Longest Duke win: streak: 15 (1/5/97+/31/04) Longest Gr win streak: 2 seeveral times) Biggest Duke win: 110-57 (1/5/17) Biggest Duke leads 3-1 Longest Gr win streak: 2 seeveral times) Biggest Duke leads 3-1 Longest Gr win streak: 60-19 GONZAGA Duke leads 3-1 12/21/06 N W 61-54 12/19/09 N W 76-41 ■ 3/29/15 N W 66-52 11/21/18 N L 87-89 GRAND CANYON Duke leads 1-0 11/12/16 H W 96-61 GUILFORD Duke leads 17-3 1907 W 20-1 1910 L 8-25 2/11/12 W 14-12 2/14/14 A L 8-35 1914 H W 24-15 1915 W 43-25 1915 W 58-36 2/29/16 H W 61-28 1918 W 40-32 1918 W 40-32	1/7/12	*A	W	81-74
2/18/14 A W 68-51 2/4/15 H W 72-66 2/2/16 A W 80-71 1/4/17 H W 110-57 2/11/18 A W 80-69 1/26/19 H W 66-53 1/8/20 A W 73-64 1/26/21 H W 75-68 3/2/21 (07) A L 77-81 At Cameron Indoor: Duke leads 25-13 *At Philips Arena: Duke leads 25-13 *At Philips Arena: Duke leads 25-13 *At Philips Arena: Duke leads 1-0 In ACC Tournament: Duke leads 25-13 *At Philips Arena: Duke leads 1-0 In ACC Tournament: Duke leads 62-2 In ACC Tournament: Duke leads 62-2 Siggest Duke win streak: 15 (1/5/97-1/31/04) Longest GT win streak: 2 (several times) Siggest Duke loss: 72-83 (3/10/90); 64-75 (3/9/85) Since Joining the ACC -1979-80: Duke leads 62-2 Duke under Mike Krzyzewski: 60-19 GONZAGA Duke leads 3-1 12/21/106 N W 61-54 12/19/09 N W 76-41 ■ 3/29/15 N W 66-52 11/21/18 N L 87-89 GRAND CANYON Duke leads 1-0 11/12/16 H W 96-61 GUILFORD Duke leads 17-3 1907 W 20-1 1910 L 8-25 2/1/12 W 14-12 2/14/14 A L 8-35 1914 H W 24-15 1915 W 43-25 1915 W 58-36 2/29/16 H W 61-28 1918 W 40-32 1918 W 40-32				
2/4/15 H W 72-66 2/2/16 A W 80-71 1/4/17 H W 110-57 2/11/18 A W 80-69 1/26/19 H W 66-53 1/8/20 A W 73-64 1/26/21 H W 75-68 3/2/21 (0T) A L 77-81 At Cameron Indoor: Duke leads 37-5 At McCamish Pavilion: Duke leads 37-5 At McCamish Pavilion: Duke leads 25-13 **At Philips Arena: Duke leads 25-13 **At Philips Arena: Duke leads 7-3 Longest Duke win streak: 15 (1/5/97-1/31/04) Longest GT win streak: 2 (several times) Biggest Duke win: 110-57 (1/5/17) Biggest Duke loss: 72-83 (3/10/90); 64-75 (3/9/85) Since Joining the ACC -1979-80: Duke leads 62-2 Duke under Mike Krzyzewski: 60-19 GONZAGA Duke leads 3-1 12/21/06 N W 61-54 12/19/09 N W 76-41 ■ 3/29/15 N W 66-52 11/21/18 N L 87-89 GRAND CANYON Duke leads 1-0 11/12/16 H W 96-61 GUILFORD Duke leads 17-3 1907 W 20-1 1910 L 8-25 2/1/12 W 14-12 2/14/14 A L 8-35 1914 H W 24-15 1915 W 43-25 1915 W 58-36 2/29/16 H W 61-28 1918 W 40-32 1918 W 28-21				
2/2/16 A W 80-71 1/4/17 H W 110-57 2/11/18 A W 80-69 1/26/19 H W 66-53 1/8/20 A W 73-64 1/26/21 H W 75-68 3/2/21 (0T) A L 77-81 At Cameron Indoor: Duke leads 37-5 At McCamish Pavilion: Duke leads 37-5 At Philips Arena: Duke leads 1-0 In ACC Tournament: Duke leads 62-73 Longest Duke win streak: 2 (several times) Biggest Duke win: 110-57 (1/5/17) Biggest Duke win: 110-57 (1/5/17) Biggest Duke leads 7-8 Duke leads 62-2 Duke under Mike Krzyzewski: 60-19 GONZAGA Duke leads 3-1 12/21/06 N W 61-54 12/19/09 N W 76-41 ■ 3/29/15 N W 66-52 11/21/18 N L 87-89 GRAND CANYON Duke leads 1-0 11/12/16 H W 96-61 GUILFORD Duke leads 17-3 1907 W 20-1 1910 L 8-25 2/1/12 W 14-12 2/14/14 A L 8-35 1914 H W 24-15 1915 W 43-25 1915 W 58-36 2/29/16 H W 61-28 1918 W 40-32 1918 W 40-32 1918 W 40-32				
1/4/17 H W 110-57 2/11/18 A W 80-69 1/26/19 H W 66-53 1/8/20 A W 73-64 1/26/21 H W 75-68 3/2/21 (0T) A L 77-81 At Cameron Indoor: Duke leads 37-5 At McCamish Pavilion: Duke leads 25-13 * At Phillips Arena: Duke leads 73 Longest Duke win: streak: 5 (1/5/97-1/31/04) Longest Duke win: 110-57 (1/5/17) Biggest Duke win: 110-57 (1/5/17) Biggest Duke loss: 72-83 (3/0/9/0); 64-75 (3/9/85) Since Joining the Act - 1979-80: Duke leads 62-2 Duke under Mike Krzyzewski: 60-19 GONZAGA Duke leads 3-1 12/21/06 N W 61-54 12/19/09 N W 76-41 3/29/15 N W 66-52 11/21/18 N L 87-89 GRAND CANYON Duke leads 1-0 11/12/16 H W 96-61 GUILFORD Duke leads 17-3 1907 W 20-1 1910 L 8-25 2/1/12 W 14-12 2/14/14 A L 8-35 1914 H W 24-15 1915 W 43-25 1915 W 58-36 1915 W 58-36 1916 W 40-32 1918 W 40-32 1918 W 40-32 1918 W 40-32				
2/11/18 A W 80-69 1/26/19 H W 66-53 1/8/20 A W 73-64 1/26/21 H W 75-68 3/2/21 (0T) A L 77-81 At Cameron Indoor: Duke leads 37-5 At McCamish Pavilion: Duke leads 25-13 *At Philips Arena: Duke leads 1-0 In ACC Tournament: Duke leads 7-3 Longest Duke win: streak: 2 (several times) Biggest Duke win: 110-57 (1/5/17) Biggest Duke loss: 72-83 (3/10/90); 64-75 (3/9/85) Since Joining the ACC - 1979-80: Duke leads 62-2 Duke under Mike Krzyzewski: 60-19 GONZAGA Duke leads 3-1 12/21/06 N W 61-54 12/19/09 N W 76-41 12/19/09 N W 76-41 13/29/15 N W 66-52 11/21/18 N L 87-89 GRAND CANYON Duke leads 1-0 11/12/16 H W 96-61 GUILFORD Duke leads 17-3 1907 W 20-1 1910 L 8-25 2/11/12 W 14-12 2/14/14 A L 8-35 1914 H W 24-15 1915 W 43-25 1915 W 58-36 1915 W 58-36 1916 W 40-32 1918 W 40-32 1918 W 40-32 1918 W 40-32				
1/26/19 H W 66-53 1/8/20 A W 73-64 1/26/21 H W 75-68 3/2/21 (OT) A L 77-81 At Cameron Indoor: Duke leads 37-5 At McCamish Pavilion: Duke leads 37-5 At McCamish Pavilion: Duke leads 37-5 At McCamish Pavilion: Duke leads 7-3 Longest Duke win: Streak: 15 (1/5/97-1/31/04) Longest GT win streak: 2 (several times) Biggest Duke loss: 72-83 (3/10/90); 64-75 (3/9/85) Since Joining the ACC - 1979-80: Duke leads 62-2 Duke under Mike Krzyzewski: 60-19 GONZAGA Duke leads 3-1 12/21/06 N W 61-54 12/19/09 N W 76-41 12/21/108 N L 87-89 GRAND CANYON Duke leads 1-0 11/12/16 H W 96-61 GUILFORD Duke leads 17-3 1907 W 20-1 1910 L 8-25 2/11/12 W 14-12 2/14/14 A L 8-35 1914 H W 24-15 1915 W 43-25 1915 W 58-36 1915 W 40-32 1918 W 40-32				
1/8/20 A W 73-64 1/26/21 H W 75-68 3/2/21 (07) A L 77-81 At Cameron Indoor: Duke leads 25-13 *At Philips Arena: Duke leads 25-13 *At Philips Arena: Duke leads 1-0 In ACC Tournament: Duke leads 62-2 Duke win: 110-57 (1/5/17) Since Joining the ACC -1979-80: Duke leads 62-2 Duke under Mike Krzyzewski: 60-19 GONZAGA Duke leads 3-1 12/21/106 N W 61-54 12/19/09 N W 76-41 ■ 3/29/15 N W 66-52 11/21/18 N L 87-89 GRAND CANYON Duke leads 1-0 11/12/16 H W 96-61 GUILFORD Duke leads 17-3 1907 W 20-1 1910 L 8-25 2/1/12 W 14-12 2/14/14 A L 8-35 1914 H W 24-15 1915 W 43-25 1915 W 58-36 2/29/16 H W 61-28 1918 W 40-32 1918 W 40-32				
1/26/21 H W 75-68 3/2/21 (07) A L 77-81 At Cameron Indoor: Duke leads 37-5 At McCamish Pavilion: Duke leads 25-13 *At Philips Arena: Duke leads 25-13 *At Philips Arena: Duke leads 17-0 In ACC Tournament: Duke leads 7-3 Longest Duke win: 110-57 (1/5/17) Biggest Duke loss: 72-83 (3/10/90); 64-75 (3/9/85) Since Joining the ACC - 1979-80: Duke leads 62-2 Duke under Mike Krzyzewski: 60-19 GONZAGA Duke leads 3-1 12/21/06 N W 61-54 12/19/09 N W 76-41 12/19/09 N W 76-41 ■ 3/29/15 N W 66-52 11/21/18 N L 87-89 GRAND CANYON Duke leads 1-0 11/12/16 H W 96-61 GUILFORD Duke leads 17-3 1907 W 20-1 1910 L 8-25 2/1/12 W 14-12 2/14/14 A L 8-35 1914 H W 24-15 1915 W 43-25 1915 W 58-36 2/29/16 H W 61-28 1918 W 40-32 1918 W 40-32				
3/2/21 (07) A L 77-81 At Cameron Indoor: Duke leads 37-5 At McCamish Pavilion: Duke leads 37-5 At McCamish Pavilion: Duke leads 27-13 * At Philips Arena: Duke leads 1-0 In ACC Tournament: Duke leads 7-3 Longest Duke win streak: 15 (1/5/97-1/31/04) Longest Duke win: 110-57 (1/5/17) Biggest Duke win: 110-57 (1/5/17) Biggest Duke loss: 72-83 (3/0/90); 64-75 (3/9/85) Since Joining the ACC - 1979-80: Duke leads 62-2 Duke under Mike Krzyzewski: 60-19 GONZAGA Duke leads 3-1 12/21/06 N W 61-54 12/19/09 N W 76-41 ■ 3/29/15 N W 66-52 11/21/18 N L 87-89 GRAND CANYON Duke leads 1-0 11/12/16 H W 96-61 GUILFORD Duke leads 17-3 1907 W 20-1 1910 L 8-25 2/1/12 W 14-12 2/14/14 A L 8-35 1914 H W 24-15 1915 W 43-25 1915 W 43-25 1916 H W 61-28 1918 W 40-32 1918 W 40-32 1918 W 28-21				
At Cameron Indoor: Duke leads 37-5 At McCamish Pavilion: Duke leads 25-13 ** At Philips Arena: Duke leads 1-0 In ACC Tournament: Duke leads 7-3 Longest Duke win: streak: 5 (1/5/97-1/31/04) Longest GT win streak: 2 (several times) Biggest Duke win: 110-57 (1/5/17) Biggest Duke loss: 72-83 (3/0/9/0); 64-75 (3/9/85) Since Joining the ACC - 1979-80: Duke leads 62-2 Duke under Mike Krzyzewski: 60-19 GONZAGA Duke leads 3-1 12/21/06 N W 61-54 12/19/09 N W 76-41 ■ 3/29/15 N W 66-52 11/21/18 N L 87-89 GRAND CANYON Duke leads 1-0 11/12/16 H W 96-61 GUILFORD Duke leads 17-3 1907 W 20-1 1910 L 8-25 2/1/12 W 14-12 2/14/14 A L 8-35 1914 H W 24-15 1915 W 43-25 1915 W 58-36 1918 W 40-32 1918 W 40-32 1918 W 40-32 1918 W 28-21				
Duke leads 3-1 12/21/06 N W 61-54 12/19/09 N W 76-41 ■ 3/29/15 N W 66-52 11/21/18 N L 87-89 GRAND CANYON Duke leads 1-0 11/12/16 H W 96-61 GUILFORD Duke leads 17-3 1907 W 20-1 1910 L 8-25 2/1/12 W 14-12 2/14/14 A L 8-35 1914 H W 24-15 1915 W 43-25 1915 W 58-36 2/29/16 H W 61-28 1918 W 40-32 1918 W 28-21	ongest Duke win st	reak: 1	5 (1/5/97-	
12/21/06 N W 61-54 12/19/09 N W 76-41 ■ 3/29/15 N W 66-52 11/21/18 N L 87-89 GRAND CANYON Duke leads 1-0 11/12/16 H W 96-61 GUILFORD Duke leads 17-3 1907 W 20-1 1910 L 8-25 2/1/12 W 14-12 2/14/14 A L 8-35 1914 H W 24-15 1915 W 43-25 1915 W 58-36 2/29/16 H W 61-28 1918 W 40-32 1918 W 28-21	ongest Duke win st ongest GT win stre liggest Duke win: 11 liggest Duke loss: 72- ince Joining the AC	treak: 15 ak: 2 (s) 0-57 (1, 83 (3/10 CC - 1975	5 (1/5/97- everal tii /5/17) 1/90); 64-1 9-80: Dul	mes) 75 (3/9/85)
12/19/09 N W 76-41 ■ 3/29/15 N W 66-52 11/21/18 N L 87-89 GRAND CANYON Duke leads 1-0 11/12/16 H W 96-61 GUILFORD Duke leads 17-3 1907 W 20-1 1910 L 8-25 2/1/12 W 14-12 2/14/14 A L 8-35 1914 H W 24-15 1915 W 43-25 1915 W 58-36 2/29/16 H W 61-28 1918 W 40-32 1918 W 28-21	ongest Duke win st ongest GT win strea liggest Duke win: 11 liggest Duke loss: 72- ince Joining the AC Duke under Mike Kr. GONZAGA	treak: 15 ak: 2 (s) 0-57 (1, 83 (3/10 CC - 1975	5 (1/5/97- everal tii /5/17) 1/90); 64-1 9-80: Dul	mes) 75 (3/9/85)
■ 3/29/15 N W 66-52 11/21/18 N L 87-89 GRAND CANYON Duke leads 1-0 11/12/16 H W 96-61 GUILFORD Duke leads 17-3 1907 W 20-1 1910 L 8-25 2/1/12 W 14-12 2/14/14 A L 8-35 1914 H W 24-15 1915 W 43-25 1915 W 58-36 2/29/16 H W 61-28 1918 W 40-32 1918 W 28-21	ongest Duke win st ongest GT win stre. tiggest Duke win: 11 tiggest Duke loss: 72- ince Joining the AC tuke under Mike Kr. GONZAGA Duke leads 3-1	reak: 15 ak: 2 (s 0-57 (1, 83 (3/10 CC - 1979 zyzewsi	5 (1/5/97- everal tii /5/17) /90); 64- 9-80: Dul ki: 60-19	mes) 75 (3/9/85) se leads 62-20
11/21/18 N L 87-89 GRAND CANYON Duke leads 1-0 11/12/16 H W 96-61 GUILFORD Duke leads 17-3 1907 W 20-1 1910 L 8-25 2/1/12 W 14-12 2/14/14 A L 8-35 1914 H W 24-15 1915 W 43-25 1915 W 58-36 1915 W 58-36 1916 H W 61-28 1918 W 40-32 1918 W 28-21	ongest Duke win st ongest GT win stre. liggest Duke win: 11 liggest Duke loss: 72- ince Joining the AC Juke under Mike Kr. GONZAGA Duke leads 3-1 12/21/06	reak: 15 ak: 2 (si 0-57 (1, 83 (3/10 CC - 1979 zyzewsi	5 (1/5/97- everal tii /5/17) /90); 64-; 9-80: Dul ki: 60-19	75 (3/9/85) (se leads 62-20
GRAND CANYON Duke leads 1-0 11/12/16 H W 96-61 GUILFORD Duke leads 17-3 1907 W 20-1 1910 L 8-25 2/1/12 W 14-12 2/14/14 A L 8-35 1914 H W 24-15 1915 W 43-25 1915 W 58-36 2/29/16 H W 61-28 1918 W 40-32 1918 W 28-21	ongest Duke win st ongest GT win stre. liggest Duke win: 11 liggest Duke loss: 72- ince Joining the AC buke under Mike Kr. GONZAGA Juke leads 3-1 12/21/06 12/19/09	reak: 1! ak: 2 (si 0-57 (1, 83 (3/10 CC - 1979 zyzewsi N N	5 (1/5/97- everal tii /5/17) /90); 64-; 9-80: Dul ki: 60-19 W	75 (3/9/85) te leads 62-20 61-54 76-41
11/12/16 H W 96-61 GUILFORD Duke leads 17-3 1907 W 20-1 1910 L 8-25 2/1/12 W 14-12 2/14/14 A L 8-35 1914 H W 24-15 1915 W 43-25 1915 W 58-36 2/29/16 H W 61-28 1918 W 40-32 1918 W 28-21	ongest Duke win stongest GT win stre. iggest Duke win: It iggest Duke win: It iggest Duke win: It iggest Duke loss: 72- ince Joining the AC buke under Mike Kr. GONZAGA Duke leads 3-1 12/21/06 12/19/09 3/29/15	reak: 1! ak: 2 (si 0-57 (1, 83 (3/10 CC - 1979 zyzewsi N N	5 (1/5/97- everal tir /5/17) /90); 64-: 9-80: Dur ki: 60-19 W W	75 (3/9/85) se leads 62-20 61-54 76-41 66-52
GUILFORD Duke leads 17-3 1907 W 20-1 1910 L 8-25 2/1/12 W 14-12 2/14/14 A L 8-35 1914 H W 24-15 1915 W 43-25 1915 W 58-36 1915 W 58-36 1916 H W 61-28 1918 W 40-32 1918 W 28-21	ongest Duke win stongest GT win streviggest Duke win: It iggest Duke win: It iggest Duke loss: 72-ince Joining the AC uke under Mike Kr. GONZAGA Duke leads 3-1 12/21/06 12/19/09 3/29/15 11/21/18 GRAND CANYO	Rreak: 15 ak: 2 (si 0-57 (1, 83 (3/10 CC - 1979 zyzewsi N N N	5 (1/5/97- everal tir /5/17) /90); 64-: 9-80: Dur ki: 60-19 W W	75 (3/9/85) se leads 62-20 61-54 76-41 66-52
Duke leads 17-3 1907 W 20-1 1910 L 8-25 2/1/12 W 14-12 2/14/14 A L 8-35 1914 H W 24-15 1915 W 43-25 1915 W 58-36 2/29/16 H W 61-28 1918 W 40-32 1918 W 28-21	ongest Duke win stoongest GT win streetiggest Duke win: It iggest Duke loss: 72-tince Joining the AC buke under Mike Kr. GONZAGA Duke leads 3-1 12/21/06 12/19/09 3/29/15 11/21/18 GRAND CANYO Duke leads 1-0	Reads: 19 (19 (19 (19 (19 (19 (19 (19 (19 (19	5 (1/5/97- everal tii /5/17) //90); 64-; 9-80: Dul ki: 60-19 W W	nes) 75 (3/9/85) 4e leads 62-20 61-54 76-41 66-52 87-89
1910 L 8-25	ongest Duke win stoongest GT win streetiggest Duke win: It iggest Duke loss: 72-tince Joining the AC buke under Mike Kr. GONZAGA Duke leads 3-1 12/21/06 12/19/09 3/29/15 11/21/18 GRAND CANYO Duke leads 1-0	Reads: 19 (19 (19 (19 (19 (19 (19 (19 (19 (19	5 (1/5/97- everal tii /5/17) //90); 64-; 9-80: Dul ki: 60-19 W W W	nes) 75 (3/9/85) 4e leads 62-20 61-54 76-41 66-52 87-89
2/I/12 W 14-12 2/14/14 A L 8-35 1914 H W 24-15 1915 W 43-25 1915 W 58-36 2/29/16 H W 61-28 1918 W 40-32 1918 W 28-21	ongest Duke win stongest GT win streetiggest Duke win: It liggest Duke win: It liggest Duke loss: 72-ince Joining the AC John Leads 3-1 12/19/06 12/19/09 3/29/15 11/21/18 GRAND CANYO Duke leads 1-0 11/12/16 GUILFORD Duke leads 17-3	Reads: 19 (19 (19 (19 (19 (19 (19 (19 (19 (19	5 (1/5/97-everal tit /5/17) /90): 64-: -80: Duh W W W L	nes) 75 (3/9/85) 10 le leads 62-20 61-54 76-41 66-52 87-89
2/14/14 A L 8·35 1914 H W 24·15 1915 W 43·25 1915 W 58·36 2/29/16 H W 61·28 1918 W 40·32 1918 W 28·21	ongest Duke win stongest GT win streetiggest Duke win: It liggest Duke loss: 72-ince Joining the AC duke under Mike Kr. GONZAGA Duke leads 3-1 12/21/06 12/19/09 3/29/15 11/21/18 GRAND CANYO Duke leads 1-0 11/12/16 GUILFORD Duke leads 17-3 1907	Reads: 19 (19 (19 (19 (19 (19 (19 (19 (19 (19	6 (1/5/97-everal tit /5/17) /90): 64-: -80: Duh W W W L	nes) 775 (3/9/85) 180 leads 62-20 181 leads 62
1914 H W 24-15 1915 W 43-25 1915 W 58-36 2/29/16 H W 61-28 1918 W 40-32 1918 W 28-21	ongest Duke win stongest GT win streetiggest Duke win: It iggest Duke win: It iggest Duke loss: 72-ince Joining the AC duke under Mike Kr. GONZAGA Duke leads 3-1 12/21/06 12/19/09 3/29/15 11/21/18 GRAND CANYO Duke leads 1-0 11/12/16 GUILFORD Duke leads 17-3 1907 1910	Reads: 19 (19 (19 (19 (19 (19 (19 (19 (19 (19	6 (1/5/97-everal tii /5/17) /90); 64 80- 0.0 u W W W L	mes) 75 (3/9/85) 46 leads 62-20 61-54 76-41 66-52 87-89 96-61
1915 W 43-25 1915 W 58-36 2/29/16 H W 61-28 1918 W 40-32 1918 W 28-21	ongest Duke win stongest GT win stre. iggest Duke win: It iggest Duke win: It iggest Duke win: It iggest Duke win: It iggest Duke loss: 72- SONZAGA Duke leads 3-1 12/21/06 12/19/09 3/29/15 11/21/18 SRAND CANYO Duke leads 1-0 11/12/16 SUILFORD Duke leads 17-3 1907 1910 2/1/12	N N N N H	6 (1/5/97-everal tit /5/17) /90); 64 80- 04 W W W L	mes) 75 (3/9/85) 175 (3/9/85) 175 (3/9/85) 175 (3/9/85) 175 (3/9/85) 176 (41) 176 (4
1915 W 58-36 2/29/16 H W 61-28 1918 W 40-32 1918 W 28-21	ongest Duke win stongest GT win stre. iggest Duke win: It iggest Duke win: It iggest Duke win: It iggest Duke win: It iggest Duke loss: 72- buke loss: 72- buke leads 3-1 12/21/06 12/19/09 3/29/15 11/21/18 GRAND CANYO Duke leads 10 11/12/16 SUILFORD Duke leads 17-3 1907 1910 2/1/12 2/14/14	N N N N H	6 (1/5/97-everal tit /5/17) /90): 64- 9-80: Dul W W W L W	nes) 75 (3/9/85) 175 (3/9/85) 175 (3/9/85) 176 (41) 176 -41 176 -41 176 -52 178 -89 178 -9 17
2/29/16 H W 61-28 1918 W 40-32 1918 W 28-21	ongest Duke win stongest GT win streetiggest Duke win: It iggest Duke win: It iggest Duke win: It iggest Duke win: It iggest Duke loss: 72-in ince Joining the AC Duke Leads 3-1 12/21/06 12/19/09 3/29/15 11/21/18 GRAND CANYO Duke Leads 1-0 11/12/16 GUILFORD Duke Leads 17-3 1907 1910 2/1/12 2/14/14 1914	N N N N H	6 (1/5/97-everal tit /5/17) /5/17) /90): 64- 9-80: Dul W W W L W	75 (3/9/85) 46 leads 62-20 61-54 76-41 66-52 87-89 96-61 20-1 8-25 14-12 8-35 24-15
1918 W 40-32 1918 W 28-21	ongest Duke win stongest GT win streetiggest Duke win: It liggest Duke win: It liggest Duke win: It liggest Duke win: It liggest Duke loss: 72-ince Joining the AC Joining	N N N N H	6 (1/5/97-everal tii /5/17) //90): 64-: 980: Duh W W U L W U W	96-61 20-1 8-25 14-12 8-35 24-15 43-25
1918 W 28-21	ongest Duke win stongest GT win streetiggest Duke win: It liggest Duke win: It liggest Duke loss: 72-ince Joining the AC buke under Mike Kr. GONZAGA Duke leads 3-1 12/21/06 12/19/09 3/29/15 11/21/18 SRAND CANYO Duke leads 1-0 11/12/16 GUILFORD Duke leads 17-3 1907 1910 2/1/12 2/14/14 1915 1915 1915	N N N N H H	6 (1/5/97-everal tit /5/17) /90): 64-: 980: Dul W W W W L W L W W	96-61 20-1 8-25 14-12 8-35 24-15 43-25 58-36
	ongest Duke win stongest GT win streetiggest Duke win: It	N N N N H H	6 (1/5/97-everal til 1/5/17)	96-61 20-1 8-25 14-12 8-35 24-15 43-25 58-36 61-28
	ongest Duke win stongest GT win streetiggest Duke win: It	N N N N H H	6 (1/5/97-everal tii 1/5/17) (/9-00: 04-i- 1/6-80: 06-i- 1/6-80: 06-i- 1	96-61 20-1 8-25 14-12 8-35 24-15 43-25 58-36 61-28 40-32
2/15/19 A W 27-18	ongest Duke win stongest GT win streetiggest Duke win: It iggest Duke loss: 72. SONZAGA Duke leads 3-1 12/21/06 3/29/15 11/21/18 SGRAND CANYO Duke leads 1-0 11/12/16 SUILFORD Duke leads 17-3 1907 1910 2/1/12 2/14/14 1914 1915 1915 1915 1915 2/29/16 1918 1918	N N N N H H H H H H H H H H H H H H H H	6 (1/5/97-everal tii /5/17) //90): 64-: /90): 64-: W W W U U W W W U U W W W W W W W W W	75 (3/9/85) re leads 62-20 61-54 76-41 66-52 87-89 96-61 20-1 8-25 14-12 8-35 24-15 43-25 58-36 61-28 40-32 28-21
1/12/20 A W 22-20	ongest Duke win stongest GT win streetiggest Duke win: It offices to Uke under Mike Kr. SONZAGA Duke leads 3-1 12/21/06 12/19/09 3/29/15 11/21/18 SCRAND CANYO Duke leads 1-0 11/12/16 SUILFORD Duke leads 17-3 1907 1910 2/1/12 2/14/14 1915 1915 1915 1915 1915 1915 1915 19	Read: 1: 1	6 (1/5/97-everal tii /5/17) //90): 64-: /90): 64-: W W W U U W W W W W W W W W W W W W W	96-61 20-1 8-25 14-12 8-35 24-15 43-25 58-36 61-28 40-32 28-21 47-19
1/26/20 H W 36-15	ongest Duke win stongest GT win stre. iggest Duke win: It iggest Duke loss: 72- Buke leads 3-1 12/21/06 12/19/09 ■ 3/29/15 11/21/18 GRAND CANYO Duke leads 1-0 11/12/16 GUILFORD Duke leads 1-0 11/12/16 GUILFORD 1910 2/1/12 2/14/14 1914 1914 1915 1915 2/29/16 1918 1918 1918 1918 1918 2/6/19 2/15/19 1/12/20	Representation	6 (1/5/97-everal tii /5/17) //90): 64-: 980: Duh W W W L W L W W W W W W W W W W W W W	96-61 20-1 8-25 14-12 8-35 24-15 43-25 58-36 61-28 40-32 28-21 47-19 27-18
1921 H W	ongest Duke win stongest GT win strengest GT win strengest GT win strengest GT win strengest Duke win: It liggest Duke win: It liggest Duke win: It liggest Duke loss: 72. SONZAGA Duke leads 3-1 12/21/06 12/19/09 3/29/15 11/21/18 SGRAND CANYO Duke leads 1-0 11/12/18 SUILFORD Duke leads 17-3 1907 1910 2/1/12 2/14/14 1914 1915 1915 1915 2/29/16 1918 1918 2/6/19 2/15/19 1/12/20 1/26/20	N N N N N N N N N N N N N N N N N N N	6 (1/5/97-everal tii /5/17) /9-90: 06-i- /9-80: 04i: 60-19 W W W U L W W U W W W W W W W W W W W W	96-61 20-1 8-25 14-12 8-35 24-15 43-25 58-36 61-28 40-32 28-21 47-19 27-18 22-20
2/9/22 H W 38-24	ongest Duke win stongest GT win streetiggest Duke win: It	Representation	6 (1/5/97-everal tii /5/17) /90): 64-:- /90): 64-:- W W W W L W U U W W W W W W W W W W W W	75 (3/9/85) re leads 62-20 61-54 76-41 66-52 87-89 96-61 20-1 8-25 14-12 8-35 24-15 43-25 58-36 61-28 40-32 28-21 47-19 27-18 22-20 36-15
	ongest Duke win stongest GT win streetiggest Duke win: It ince Joining the AC buke under Mike Kr. SONZAGA Duke leads 3-1 12/21/06 12/19/09 3/29/15 11/21/18 SCRAND CANYO Duke leads 1-0 11/12/16 SUILFORD Duke leads 17-3 1907 1910 2/1/12 2/14/14 1915 1915 2/29/16 1918 1918 1918 2/6/19 2/15/19 1/12/20 1/26/20 1921 2/9/22	Representation	6 (1/5/97-everal tii /5/17) //90): 64-: /90): 64-: W W W W L W W U U W W W W W W W W W W W	96-61 20-1 8-25 14-12 8-35 24-15 43-25 58-36 61-28 40-32 28-21 47-19 27-18 22-20 36-15 38-24
	ongest Duke win stongest GT win streetiggest Duke win: It offices to Uke under Mike Kr. SONZAGA Duke leads 3-1 12/21/06 12/19/09 3/29/15 11/21/18 SCRAND CANYO Duke leads 1-0 11/12/16 SUILFORD Duke leads 1-0 11/12/16 SUILFORD 1910 2/1/12 2/14/14 1915 1915 1915 1915 1915 1915 1918 1918	Representation	6 (1/5/97-everal tii /5/17) //90): 64-: /90): 64-: W W W W L W W U U W W W W W W W W W W W	96-61 20-1 8-25 14-12 8-35 24-15 43-25 58-36 61-28 40-32 28-21 47-19 27-18 22-20 36-15 38-24 45-32
	ongest Duke win stongest GT win streetingest Ouke win: It ingest buke less: 72 foot of the properties of the	neak: 1: ak: 2 (si ak: 2	6 (1/5/97-everal tii /5/17) W W W W L W W U W W W W W W W W W W W	96-61 20-1 8-25 14-12 8-35 24-15 43-25 58-36 61-28 40-32 28-21 47-19 27-18 22-20 36-15 38-24 45-32 30-17
	ongest Duke win stongest GT win streetiggest Duke win: It offices to Uke under Mike Kr. SONZAGA Duke leads 3-1 12/21/06 12/19/09 3/29/15 11/21/18 SCRAND CANYO Duke leads 1-0 11/12/16 SUILFORD Duke leads 1-0 11/12/16 SUILFORD 1910 2/1/12 2/14/14 1915 1915 1915 1915 1915 1915 1918 1918	Representation	6 (1/5/97-everal tii /5/17) //90): 64-: /90): 64-: W W W W L W W U U W W W W W W W W W W W	96-61 20-1 8-25 14-12 8-35 24-15 43-25 58-36 61-28 40-32 28-21 47-19 27-18 22-20 36-15 38-24 45-32

HAMPDEN-SYD Duke leads 6-0 12/16/39	MEV		E M
	NET		
	A	W	59-28
12/11/44	Н	W	50-2
12/12/46	H	W	61-5
12/15/47	H	W	59-4
12/10/48	Α	W	58-50
12/6/49	Н	W	74-59
HAMPTON Duke leads 1-0			
■ 3/19/11	N	W	87-4
HARTFORD Duke leads 1-0			
12/5/18	Н	W	84-5
HARVARD			
Duke leads 10-0			
12/30/72	Н	W	102-7
2/8/84	Α	W	89-8
2/4/85	Н	W	82-5
1/27/86	Н	W	89-5
2/10/87	Α	W	98-8
12/21/87	Н	W	121-6
2/14/89	Α	W	98-5
11/25/89	Н	W	130-5
12/19/90	Α	W	103-6
11/30/91	Н	W	118-6
HAWAII			
Duke leads 1-0	Λ.	W	יל לח
12/30/89	Α	VV	87-7
HIGH POINT			
Duke leads 3-0			F0 C
12/10/35	A	W	50-2
12/13/37 12/4/46	A	W	36-3 44-2
1/27/82 12/6/06	N H	W	66-6 57-4
ILLINOIS			
Duke leads 5-3			
11/29/86	N	L	62-6
12/3/94	N	W	70-6
12/2/95	Н	L	65-7
11/30/99	N	W	72-6
11/28/00	N	W	78-7
3 /26/04	N	W	72-6
	N	W	
11/20/07			
	Н	L	
11/20/07 12/8/20 ILLINOIS-CHICA		L	
11/20/07 12/8/20 ILLINOIS-CHICA		L W	68-8
11/20/07 12/8/20 ILLINOIS-CHICA Duke leads 1-0 12/14/04	\G0		68-8
11/20/07 12/8/20 ILLINOIS-CHICA Duke leads 1-0 12/14/04 INDIANA Duke leads 7-3	AGO H		68-8
11/20/07 12/8/20 ILLINOIS-CHICA Duke leads 1-0 12/14/04 INDIANA Duke leads 7-3	\G0		68-8 88-5
11/20/07 12/8/20 ILLINOIS-CHICA Duke leads 1-0 12/14/04 INDIANA Duke leads 7-3 3/20/87 4/4/92	H N N	W L W	88-5 82-8 81-7
11/20/07 12/8/20 ILLINOIS-CHICA Duke leads 1-0 12/14/04 INDIANA Duke leads 7-3 3/20/87 4/4/92 11/24/95	AGO H N N	W L W	88-5 82-8 81-7 70-6
11/20/07 12/8/20 ILLINOIS-CHICA Duke leads 1-0 12/14/04 INDIANA Duke leads 7-3 3/20/20 11/24/95 11/24/95 11/27/96	N N N N	W L W W	82-8 81-7 70-6 69-8
11/20/07 12/8/20 ILLINOIS-CHICA Duke leads 1-0 12/14/04 INDIANA Duke leads 7-3 3/20/87 4/4/92 11/24/95 11/27/96 3/21/02	N N N N	W L W L L	88-5: 82-8: 81-7: 70-6: 69-8: 73-7-
11/20/07 12/8/20 ILLINOIS-CHICA Duke leads 1-0 12/14/04 INDIANA Duke leads 7-3 3/20/87 4/4/92 11/24/95 11/27/96 3/21/02 11/30/05	N N N N N	W L L W	88-5 82-8 81-7 70-6 69-8 73-7 75-6
11/20/07 12/8/20 ILLINOIS-CHICA Duke leads 1-0 12/14/04 INDIANA Duke leads 7-3 3/20/87 4/4/92 11/24/95 11/24/95 11/27/96 3/21/02 11/30/05 11/28/06	N N N N N A A H	W L W W L L W	88-5 82-8 81-7 70-6 69-8 73-7 75-6 54-5
11/20/07 12/8/20 ILLINOIS-CHIC/A Duke leads 1-0 12/14/04 INDIANA Duke leads 7-3 3/20/87 4/4/92 11/24/95 11/27/96 3/21/02 11/30/05 11/28/06 12/2/15	N N N N N A H H	W L W W L W W W	88-5 82-8 81-7 70-6 69-8 73-7 75-6 54-5 94-7
11/20/07 12/8/20 ILLINOIS-CHIC/A Duke leads 1-0 12/14/04 INDIANA Duke leads 7-3 3/20/87 4/4/92 11/24/95 11/27/96 3/21/02 11/30/05 11/28/06 12/2/15 11/29/17	N N N N A H H A	W L W W L L W W W W	88-5 82-8 81-7 70-6 69-8 73-7 75-6 54-5 94-7 91-8
11/20/07 12/8/20 ILLINOIS-CHIC/A Duke leads 1-0 12/14/04 INDIANA Duke leads 7-3 3/20/87 4/4/92 11/24/95 11/27/96 3/21/02 11/30/05 11/28/06 12/2/15	N N N N N A H H	W L W W L W W W	88-5 82-8 81-7 70-6 69-8 73-7 75-6 54-5 94-7 91-8
11/20/07 12/8/20 ILLINOIS-CHICA Duke leads 1-0 12/14/04 INDIANA Duke leads 7-3 3/20/87 4/4/92 11/24/95 11/27/96 3/21/02 11/30/05 11/28/06 12/2/15 11/29/17 11/27/18 IONA	N N N N A H H A	W L W W L L W W W W	88-5 82-8 81-7 70-6 69-8 73-7 75-6 54-5 94-7 91-8
11/20/07 12/8/20 ILLINOIS-CHICA Duke leads 1-0 12/14/04 INDIANA Duke leads 7-3 3/20/87 4/4/92 11/24/95 11/27/96 3/21/02 11/30/05 11/28/06 12/2/15 11/29/17 11/27/18 IONA Duke leads 1-0	N N N N A H H A H	W L W W L L W W W W W	88-5 82-8: 81-7: 70-6- 69-8: 73-7: 75-6- 54-5 94-7: 91-8: 90-6
11/20/07 12/8/20 ILLINOIS-CHIC/A Duke leads 1-0 12/14/04 INDIANA Duke leads 7-3 3/20/87 4/4/92 11/24/95 11/27/96 3/21/02 11/30/05 11/28/06 12/2/15 11/29/17 11/27/18 IONA Duke leads 1-0 3/15/18	N N N N A H H A	W L W W L L W W W W	88-5 82-8: 81-7: 70-6- 69-8: 73-7: 75-6- 54-5 94-7: 91-8: 90-6
11/20/07 12/8/20 ILLINOIS-CHICA Duke leads 1-0 12/14/04 INDIANA Duke leads 7-3 3/20/87 4/4/92 11/24/95 11/27/96 3/21/02 11/30/05 11/28/06 12/2/15 11/29/17 11/27/18 IONA Duke leads 1-0 3/15/18 IOWA	N N N N A H H A H	W L W W L L W W W W W	88-5 82-8: 81-7: 70-6- 69-8: 73-7: 75-6- 54-5 94-7: 91-8: 90-6
11/20/07 12/8/20 ILLINOIS-CHIC/A Duke leads 1-0 12/14/04 INDIANA INDIANA 3/20/87 4/4/92 11/24/95 11/27/96 3/21/02 11/30/05 11/28/06 12/2/15 11/29/17 11/27/18 IONA Duke leads 1-0 3/15/18	N N N N A H H A H	W L W W L L W W W W W	88-5: 82-8: 81-77: 70-6- 69-8: 73-7- 75-6 94-7- 91-8 90-6:
11/20/07 12/8/20 ILLINOIS-CHICA Duke leads 1-0 12/14/04 INDIANA Duke leads 7-3 3/20/87 4/4/92 11/24/95 11/27/96 3/21/02 11/30/05 11/28/06 12/2/15 11/29/17 11/27/18 IONA Duke leads 1-0 3/15/18 IOWA Duke leads 7-1	N N N N N A A H H A H	W W U U W W W W W W W W	79-66 68-8: 88-5! 82-8! 81-77 70-6- 69-8! 73-77 75-6- 54-5- 94-77 91-8 90-6'
11/20/07 12/8/20 ILLINOIS-CHICA Duke leads 1-0 12/14/04 INDIANA Duke leads 7-3 3/20/87 4/4/92 11/24/95 11/27/96 3/21/02 11/30/05 11/28/06 12/2/15 11/29/17 11/27/18 IONA Duke leads 1-0 3/15/18 IOWA Duke leads 7-1 12/31/68	N N N N A A H H A N N N N N N N N N N N	W W W L L W W W W W W W	88-5: 82-8: 81-77: 70-6: 54-5: 94-7: 91-8: 90-6:

121-52	Ш	IJK	E ME	N'S BAS	K	TE	BALI
MPDEN-SYD	NEY			12/22/93	Α	W	79-76
ke leads 6-0				12/27/94	N	L	71-81
12/16/39	Α	W	59-28	11/25/95	N	W	88-81
12/11/44	Н	W	50-25	11/27/01	N	W	80-62
12/12/46	Н	W	61-51				
12/15/47	Н	W	59-45	IOWA STATE			
12/10/48	Α	W	58-50	Duke leads 1-0			
12/6/49	Н	W	74-59	1/6/10	N	W	86-65
MPTON				JOHNS HOPKIN	IS		
ke leads 1-0				Duke leads 3-0			400.70
3/19/11	N	W	87-45	11/29/75	H	W	103-72
DTEADD				11/30/76 11/26/77	<u>Н</u> Н	W	85-66 95-49
NRTFORD ke leads 1-0				11/20/11	п	VV	95-49
12/5/18	Н	W	84-54	KANSAS			
12/3/10		**	04 54	Duke leads 8-5			
RVARD				12/1/85	N	W	92-86
ke leads 10-0				3/29/86	N	W	71-67
12/30/72	Н	W	102-76	2/20/88 (OT)	Α	W	74-70
2/8/84	A	W	89-86	4/2/88	N	L	59-66
2/4/85	Н	W	82-53	2/18/89	Н	W	102-77
1/27/86	H	W	89-52	4/1/91	N	W	72-65
2/10/87	A	W	98-86	3/19/00	N	W	69-64
12/21/87	Н	W	121-62	3/27/03	N	L	65-69
2/14/89	A	W	98-59	11/23/11	N	W	68-61
11/25/89	Ĥ	W	130-54	11/12/13	N	L	83-94
12/19/90	A	W	103-61	11/15/16	N	Ĺ	75-77
11/30/91	Н	W	118-65	■ 3/25/18 (OT)	N	Ĺ	81-85
11/00/71	-11	11	110 03	11/5/19	N	W	68-66
WAII				.,,,,,			55 55
ke leads 1-0				KANSAS STATE			
12/30/89	Α	W	87-75	Duke leads 1-0			
				11/23/10	N	W	82-68
GH POINT							
ke leads 3-0				KENT STATE			
12/10/35	Α	W	50-22	Duke leads 2-0			
12/13/37	Α	W	36-33	12/28/74	N	W	83-65
12/4/46	Α	W	44-29	12/19/06	Н	W	79-72
LY CROSS				KENTUCKY			
ke leads 2-0				Duke trails 10-12			
1/27/82	N	W	66-60	3/3/30	N	W	37-32
12/6/06	Н	W	57-45	1931	N	L	30-35
				2/6/32	Α	L	30-37
INOIS				12/21/53	Α	L	69-85
ke leads 5-3				2/1/56	Α	L	76-81
11/29/86	N	L	62-69	12/18/56	Н	W	85-84
12/3/94	N	W	70-65	12/2/57	Α	L	74-78
12/2/95	Н	L	65-75	12/8/58	Н	L	64-78
11/30/99	N	W	72-69	12/31/63	N	L	79-81
11/28/00	N	W	78-77	3/18/66	N	L	79-83
3/26/04	N	W	72-62	12/20/69	N	L	76-98
11/20/07	N	W	79-66	3/27/78	N	L	88-94
12/8/20	Н	L	68-83	11/17/79 (OT)	N	W	82-76
				3/13/80	Α	W	55-54
INOIS-CHICA	AGO			11/19/88	N	W	80-55
ce leads 1-0				■ 3/28/92 (OT)	N	W	104-103
12/14/04	Н	W	88-55	3/22/98	N	L	84-86
				12/22/98	N	W	71-60
DIANA				12/18/01 (OT)	N	W	95-92
ce leads 7-3				11/13/12	N	W	75-68
3/20/87	N	L	82-88	11/17/15	N	L	63-74
4/4/92	N	W	81-78	11/6/18	N	W	118-84
11/24/95	N	W	70-64				
11/27/96	N	L	69-85	LA SALLE			
3/21/02	N	L	73-74	Duke leads 4-0			
11/30/05	A	W	75-67	1/21/78	Α	W	91-81
11/28/06	H	W	54-51	12/5/78	Н	W	66-42
12/2/15	H	W	94-74	12/2/81	Н	W	61-55
11/29/17	A	W	91-81	1/8/83	Α	W	61-60
11/27/18	Н	W	90-69				
				LAFAYETTE			
NA				Duke leads 1-0			
ke leads 1-0				1/10/77	Н	W	93-77
3/15/18	N	W	89-67				
				LAMAR			
WA				Duke leads 2-0			
ce leads 7-1				11/21/85	N	W	66-62
12/31/68	N	W	85-82	3/17/00	N	W	82-55
3/16/91	N	W	85-70				
3/21/92	N	W	75-62				

LOYOLA-CHICAGO Series tied 1-1

1930 **3/22/63**

LYNCHBURG Duke leads 4-0 2/26/20

1923

1926

1926 MAINE

MARIST Duke leads 1-0 11/11/16

Duke leads 1-0 12/3/16

MARQUETTE Duke leads 6-2 12/30/60

1/28/79

2/10/80 11/14/90

3/24/94

11/21/06

11/21/07

11/22/10 MARYLAND Duke leads 114-63 1926 1/9/30

2/20/30

1/15/31 2/20/32 (OT) 1/12/33 1/11/34 1/11/35

2/1/36 3/5/36 1/16/37

1/30/37

1/15/38 1/29/38

3/5/38

1/13/39

2/2/39

1/9/40 1/30/40

3/1/40

1/11/41

2/1/41

1/10/42

2/25/42

2/12/43

1/6/45

2/22/45

1/4/46

1/25/46 2/21/47

1/5/48

1/4/50

2/10/50 2/16/51

2/18/52

3/6/52

3/5/53 2/16/54

12/7/54 12/17/54

1/14/56

2/7/56

1/10/57 1/31/57

1/8/58

2/21/58

▲ 3/7/58 (OT)

1/7/59

1/17/59

1/16/60

▲ 3/1/56

W

W

W

W

W

H W

W

W

W

W

W

W

W

W

W

W

W

W

W

W

W

W Α

W

W

W

W

W

W

W Ν

W

Н W

Н

Ν

Н W

Н W

Ν W

Н W

Н W

Н W

Н W

N

Н W

Н W

Ν W

Ν

N W

N

2021-2	2 I	וטכ	KE I
LEHIGH			
Duke leads 4-1			
1/4/41	Н	W	66-3
1/9/78	H	W	105-6
12/29/90	Н	W	97-6
12/2/96 3/16/12	H	W	103-5
■ 3/16/12	N	L	70-7
LENOIR			
Duke leads 1-0 1923		W	49-2
		**	77 2
LIBERTY Duke leads 1-0			
11/28/03	N	W	76-4
LONG BEACH S	TATE		
Duke leads 3-0	INIL		
1/5/79	N	W	79-7
12/29/09 12/30/15	H	W	84-6 103-8
LONG ISLAND Duke trails 0-1			
1/1/44 (OT)	Α	L	57-5
LOUISIANA-LA	FAYF	TTF	
(SW Louisiana St.,			
Duke leads 1-0 2/11/67	Н	W	94-8
LOUISIANA-MO	MDO		
Duke leads 1-0			
3/14/91	N	W	102-7
LOUISIANA STA	ATE		
Duke leads 5-2 2/28/30	N	W	43-3
12/3/60 (OT)	H	W	80-7
12/20/74	N		95-10
2/10/91	H	W	88-7
2/8/92	A	W	77-6
12/22/92	N	W	96-6
■ 3/23/06	N	L	54-6
LOUISVILLE			
Duke leads 11-9			
12/31/58	N	W	57-5
12/8/61	Н	W	86-5
12/15/62	A	W	76-7
2/18/79	N	W	88-7
1/2/82	A	L	61-9
1/12/83	Н	L	76-9
3/31/86	N	L	69-7
11/24/12	N	W	76-7
3/31/13	N A	L	63-8
1/17/15	A	W	63-5
2/8/16	H	W	72-6
2/20/16	Α	L	64-7
1/14/17	A	L	69-7
▲ 3/9/17	N	W	81-7
2/21/18	H	W	82-5
2/12/19	A	W	71-6
1/18/20	Н	L	73-7
1/23/21	A	L_	65-7
2/27/21 (OT)	H	L	73-8
▲ 3/10/21	N	W	70-5
At Cameron Indoor: At KFC Yum! Center: In ACC Tournament: Longest Duke win st Longest Louisville v 1/18/20-2/27/21) Biggest Duke win: 86-:	Duke t Duke l treak: 4 vin stri 56 (12/8	rails 2-3 eads 2-0 1 (12/31/5 eak: 3 (1,	8-2/18/79)
	1-00 /1		d 5-5
Biggest Duke loss: 6 Since Joining the Al Duke under Mike Kr.	CC - 20 zyzews	ki: 7-9	
Biggest Duke loss: 6 Since Joining the Al Duke under Mike Kr. LOYOLA-MARY	CC - 20 zyzews LANE	ki: 7-9	
Biggest Duke loss: 6 Since Joining the Al Duke under Mike Kr.	CC - 20 zyzews	ki: 7-9	92-6 92-5

ALL	
	_
30-27	
75-94	_
	_
	_
	_
32-23 36-33	_
	_
36-31	_
29-27	_
	_
	_
94-55	
	_
	_
	_
94-49	_
	_
86-73	_
69-64	_
77-80	_
87-74	_
59-49	_
62-73	_
77-73	_
82-77	_
	_
	_
	_
20-40	
28-27	_
39-26	
24-32	_
18-20	
28-30	
33-37	_
48-39	_
34-38	_
35-47	_
34-31	_
34-30	_
35-40	
44-34	_
35-32	_
34-37	A
44-60	_
30-32	
48-27	_
44-32	
40-26	_
43-17	_
37-33	_
64-46	
46-43	_
51-24	
76-49	
59-25	_
38-43 43-38	_
	_
53-42 58-46	_
57-67	
49-40	_
56-51	
51-48	
65-74	_
68-61	
47-49 68-61	_
68-61 76-62	
	_
82-70 94-69	_
	_
51-62 72-60	_
49-74	_
	_
68-59 65-71	
	_
78-69	
78-69 48-56	A
-tu Ju	_

	2/18/60	Α	L	61-71
				61-71
	1/14/61	Н	W	70-62
	2/16/61	Α	L	71-76
	1/13/62	Н	W	84-68
	2/13/62	Α	W	79-53
	3/1/62	N	W	71-58
	12/8/62	Н	W	92-56
	2/19/63	Α	W	76-70
	2/8/64	Α	W	104-72
	2/22/64	Н	W	84-63
	2/1/65	Н	W	82-64
	2/23/65	Α	L	82-85
	1/13/66	Н	W	76-61
	2/19/66	Α	W	74-69
	1/14/67 (OT)	Α	W	72-69
	2/18/67	Н	W	81-58
	1/13/68	Α	W	84-52
	2/6/68	Н	W	85-64
	1/11/69	Н	W	96-85
			W	
	2/10/69	Α		93-83
	1/28/70	Α	L	50-52
	2/21/70	Н	W	87-76
	2/6/71	Н	L	79-88
_				
	2/13/71	Α	W	70-67
	2/5/72	Α	L	58-77
		Н	W	68-59
	2/26/72			
	2/3/73	Н	W	85-81
	2/24/73	Α	L	68-96
	2/2/74	A	Ĺ	83-104
	2/23/74	Н	L	61-64
•	3/7/74	N	L	66-85
_	1/8/75	A	ī	
				77-83
	2/8/75	Н	L	80-104
	2/7/76	Α	L	91-102
	2/21/76	Н	W	69-67
<u> </u>	3/4/76 (OT)	N	L	78-80
	2/5/77 (OT)	Н	L	64-65
	2/19/77	A	L	72-85
_				
	1/4/78	Α	W	88-78
	2/18/78	Н	W	81-70
•	3/2/78	N	W	81-69
_				
	2/3/79	Н	W	87-78
	2/16/79	Α	L	68-70
	2/2/80	Α	L	82-101
_				
	2/16/80	Н	W	66-61
\blacksquare	3/1/80	N	W	73-72
	1/10/81	Α	L	79-94
_				
	2/7/81	Н	W	55-54
	3/5/81	N	L	53-56
	1/9/82	Н	L	36-40
	2/6/82	Α		
		/1	L	60-77
	1/15/83	A	W	86-67
_	1/15/83	Α	W	86-67
	2/21/83	A H	W L	86-67 90-101
	2/21/83 1/14/84	A H H	W L L	86-67 90-101 75-81
	2/21/83	A H	W L	86-67 90-101
_	2/21/83 1/14/84 2/11/84	A H H	W L L	86-67 90-101 75-81 89-84
<u> </u>	2/21/83 1/14/84 2/11/84 3/11/84	A H H A	W L L W L	86-67 90-101 75-81 89-84 62-74
<u> </u>	2/21/83 1/14/84 2/11/84 3/11/84 1/14/85 (OT)	A H H A N	W L L W L	86-67 90-101 75-81 89-84 62-74 76-78
<u> </u>	2/21/83 1/14/84 2/11/84 3/11/84	A H H A	W L L W L	86-67 90-101 75-81 89-84 62-74
<u> </u>	2/21/83 1/14/84 2/11/84 3/11/84 1/14/85 (OT) 2/9/85	A H H A N A	W L L W L L	86-67 90-101 75-81 89-84 62-74 76-78 70-62
A	2/21/83 1/14/84 2/11/84 3/11/84 1/14/85 (OT) 2/9/85 3/8/85	A H H A N A H	W L L W L L W	86-67 90-101 75-81 89-84 62-74 76-78 70-62 86-73
<u> </u>	2/21/83 1/14/84 2/11/84 3/11/84 1/14/85 (OT) 2/9/85 3/8/85 1/4/86	A H H A N A H N	W L L W L L W	86-67 90-101 75-81 89-84 62-74 76-78 70-62 86-73 81-75
A	2/21/83 1/14/84 2/11/84 3/11/84 1/14/85 (OT) 2/9/85 3/8/85 1/4/86 1/25/86	A H H A N A H N A	W L L W L W W W W	86-67 90-101 75-81 89-84 62-74 76-78 70-62 86-73 81-75 80-68
<u> </u>	2/21/83 1/14/84 2/11/84 3/11/84 1/14/85 (OT) 2/9/85 3/8/85 1/4/86	A H H A N A H N	W L L W L L W	86-67 90-101 75-81 89-84 62-74 76-78 70-62 86-73 81-75 80-68
A	2/21/83 1/14/84 2/11/84 3/11/84 1/14/85 (OT) 2/9/85 3/8/85 1/4/86 1/25/86 1/14/87	A H H A N A H N A H A	W L L W L L W W W W	86-67 90-101 75-81 89-84 62-74 76-78 70-62 86-73 81-75 80-68 85-61
A	2/21/83 1/14/84 2/11/84 3/11/84 1/14/85 (OT) 2/9/85 3/8/85 1/4/86 1/25/86 1/14/87 2/7/87	A H H A N A H N A H N A	W L L W U U W W W W W W	86-67 90-101 75-81 89-84 62-74 76-78 70-62 86-73 81-75 80-68 85-61 76-67
A	2/21/83 1/14/84 2/11/84 3/11/84 1/14/85 (OT) 2/9/85 3/8/85 1/4/86 1/25/86 1/14/87 2/7/87 1/16/88	A H A N A H N A H N A H H H	W L L W L L W W W W L L L L L L W L	86-67 90-101 75-81 89-84 62-74 76-78 70-62 86-73 81-75 80-68 85-61 76-67 69-72
A	2/21/83 1/14/84 2/11/84 3/11/84 1/14/85 (OT) 2/9/85 3/8/85 1/4/86 1/25/86 1/14/87 2/7/87	A H H A N A H N A H N A	W L L W U U W W W W W W	86-67 90-101 75-81 89-84 62-74 76-78 70-62 86-73 81-75 80-68 85-61 76-67
<u> </u>	2/21/83 1/14/84 2/11/84 3/11/84 1/14/85 (OT) 2/9/85 3/8/85 1/4/86 1/25/86 1/14/87 2/7/87 1/16/88 2/13/88	A H A N A H N A H A H A H A	W L L W U L W W W W W W W W W W	86-67 90-101 75-81 89-84 62-74 76-78 70-62 86-73 81-75 80-68 85-61 76-67 69-72 90-83
A	2/21/83 1/14/84 2/11/84 3/11/84 1/14/85 (0T) 2/9/85 3/8/85 1/4/86 1/25/86 1/14/87 2/7/87 1/16/88 2/13/88	A H H A N A H N A H H A A H A A	W L L W U L W W W W W W W W W W W W	86-67 90-101 75-81 89-84 62-74 76-78 70-62 86-73 81-75 80-68 85-61 76-67 69-72 90-83 82-72
A	2/21/83 1/14/84 2/11/84 3/11/84 3/11/84 1/14/85 (0T) 2/9/85 3/8/85 1/4/86 1/25/86 1/14/87 2/7/87 1/16/88 2/13/88 1/14/89 2/11/89	A H H A N A H H A H H A H H A H H A H H H A A H H H A A H H H A A H H H A A H H H H A A A H H H A A A H H H A A A H H H A A A H H H A A A B H H A A A B B B B	W L L W U U W W W W W W W W W W W W W W	86-67 90-101 75-81 89-84 62-74 76-78 70-62 86-73 81-75 80-68 85-61 76-67 90-83 82-72 86-60
A	2/21/83 1/14/84 2/11/84 3/11/84 1/14/85 (0T) 2/9/85 3/8/85 1/4/86 1/25/86 1/14/87 2/7/87 1/16/88 2/13/88	A H H A N A H N A H H A A H A A	W L L W U L W W W W W W W W W W W W	86-67 90-101 75-81 89-84 62-74 76-78 70-62 86-73 81-75 80-68 85-61 76-67 69-72 90-83 82-72
<u> </u>	2/21/83 1/14/84 2/11/84 3/11/84 3/11/84 1/14/85 (0T) 2/9/85 3/8/85 1/4/86 1/25/86 1/14/87 2/7/87 1/16/88 2/13/88 1/14/89 2/11/89	A H H A N A H H A H H A H H A H H A H H H A A H H H A A H H H A A H H H A A H H H H A A A H H H A A A H H H A A A H H H A A A H H H A A A B H H A A A B B B B	W L L W U U W W W W W W W W W W W W W W	86-67 90-101 75-81 89-84 62-74 76-78 70-62 86-73 81-75 80-68 85-61 76-67 90-83 82-72 86-60
<u> </u>	2/21/83 1/14/84 2/11/84 3/11/84 3/11/85 (0T) 2/9/85 3/8/85 1/4/86 1/25/86 1/25/86 1/14/87 2/7/87 1/16/88 2/13/88 1/14/89 2/11/89 1/13/90 2/10/90 (0T)	A H H A N A H N A H H A H H A H H A A H H A A H H A	W L L W W W W W W W W W W W W W W W W W	86-67 90-101 75-81 89-84 62-74 76-78 70-62 86-73 81-75 80-68 85-61 76-67 69-72 90-83 82-72 86-60 91-80
A	2/21/83 1/14/84 2/11/84 3/11/84 3/11/85 (0T) 2/9/85 3/8/85 1/4/86 1/25/86 1/14/87 2/7/87 1/16/88 2/13/88 1/14/89 2/11/89 2/11/90 2/10/90 (0T) 3/9/90	A H H A N A H H N A H H A H H A N N A H H A N N A H H A N N	W L L W W W W W W W W W W W W W W W W W	86·67 90·101 75·81 89·84 62·74 76·78 70·62 86·73 81·75 80·68 85·61 76·67 69·72 90·83 82·72 86·60 91·80 114·111
A	2/21/83 1/14/84 2/11/84 3/11/84 3/11/84 3/11/85 (07) 2/9/85 3/8/85 1/4/86 1/25/86 1/14/87 1/16/88 2/13/88 1/14/89 2/11/89 1/13/90 2/10/90 (07) 3/9/90 1/12/91	A H H A N A H H H A N A H H A A H H A A A H H A A A H A A A A A B A A A A	W L L W W W W W W W W W W W W W W W W W	86-67 90-101 75-81 89-84 62-74 76-78 70-62 86-73 81-75 80-63 85-61 76-67 69-72 90-83 82-72 86-60 91-80 91-80 91-81 91-91
A	2/21/83 1/14/84 2/11/84 3/11/84 3/11/85 (0T) 2/9/85 3/8/85 1/4/86 1/25/86 1/14/87 2/7/87 1/16/88 2/13/88 1/14/89 2/11/89 2/11/90 2/10/90 (0T) 3/9/90	A H H A N A H H N A H H A H H A N N A H H A N N A H H A N N	W L L W W W W W W W W W W W W W W W W W	86·67 90·101 75·81 89·84 62·74 76·78 70·62 86·73 81·75 80·68 85·61 76·67 69·72 90·83 82·72 86·60 91·80 114·111
A	2/21/83 1/14/84 2/11/84 3/11/84 3/11/84 1/14/85 (0T) 2/9/85 3/8/85 1/4/86 1/25/86 1/14/87 2/7/87 1/16/88 2/13/88 1/14/89 2/11/89 1/13/90 2/10/90 (0T) 3/9/90 1/12/91	A H H A N A H H H A A H H A A H H A A H H H A A H H H A H A H H A H H A H H A H H A H H A H H A H H A H H A H H A H H A H A H H A H H A H H A H H A H H A H H A H H A H H A H H A H H A H A H H A H H A H H A H H A H H A H H A H H A H H A H H A H H A H A H H A H H A H H A H H A H H A H H A H H A H H A H H A H H A H A H H A H H A H H A H H A H H A H H A H H A H H A H H A H H A H A H H A H H A H H A H H A H H A H H A H H A H H A H H A H H A H A H H A H H A H H A H H A H H A H H A H H A H H A H H A H H A H A H H H A H A H H A H H A H H A H H A H H A H H A H H A H H A H H A H H A H A H H A H A H H A H A H H A A H A H A H A A H A H A A H A H A A H A H A A H A A H A A H A A A H A A A H A A A B A B	W L L W W W W W W W W W W W W W W W W W	86-67 90-101 75-81 89-84 62-74 76-78 70-62 86-73 81-75 80-68 85-61 76-67 69-72 90-83 82-72 86-60 91-80 114-111 104-84 94-78 101-81
A	2/21/83 1/14/84 2/11/84 3/11/84 3/11/84 1/14/85 (0T) 2/9/85 3/8/85 1/4/86 1/25/86 1/14/87 2/7/87 1/16/88 2/13/88 1/14/89 2/11/89 1/13/90 2/10/90 (0T) 3/9/90 1/12/91 2/9/91 1/8/92	A H H A A A H H A A A H A A A H A A A H A	W L L W W W W W W W W W W W W W W W W W	86-67 90-101 75-81 89-84 62-74 76-78 70-62 86-73 81-75 80-68 85-61 76-67 69-72 90-83 82-72 86-60 91-80 114-111 104-84 94-78 101-81 83-66
A	2/21/83 1/14/84 2/11/84 3/11/84 1/14/85 (OT) 2/9/85 3/8/85 1/4/86 1/25/86 1/25/86 1/14/87 2/7/87 1/16/88 2/13/88 1/14/89 1/13/90 2/10/90 (OT) 3/9/90 1/12/91 2/9/91 1/8/92 2/20/92	A H H A A A H H A A H H H A A A H H H A A A H H A A A H H A A A H H A A A A H H A	W L L W W W W W W W W W W W W W W W W W	86-67 90-101 75-81 89-84 62-74 76-78 70-62 86-73 81-75 80-68 85-61 76-67 69-72 90-83 82-72 86-60 91-80 114-111 104-84 94-78 83-66 91-89
A	2/21/83 1/14/84 2/11/84 3/11/84 3/11/84 1/14/85 (0T) 2/9/85 3/8/85 1/4/86 1/25/86 1/14/87 2/7/87 1/16/88 2/13/88 1/14/89 2/11/89 1/13/90 2/10/90 (0T) 3/9/90 1/12/91 2/9/91 1/8/92	A H H A A A H H A A A H A A A H A A A H A	W L L W W W W W W W W W W W W W W W W W	86-67 90-101 75-81 89-84 62-74 76-78 70-62 86-73 81-75 80-68 85-61 76-67 69-72 90-83 82-72 86-60 91-80 114-111 104-84 94-78 101-81 83-66
A	2/21/83 1/14/84 2/11/84 3/11/84 3/11/85 (0T) 2/9/85 3/8/85 1/4/86 1/25/86 1/14/87 1/14/87 2/7/87 1/16/88 2/13/88 1/14/89 2/11/89 2/11/90 2/10/90 (0T) 3/9/90 1/12/91 2/9/91 1/8/92 2/20/92 3/13/92	A H H A N A H N A H H A A H H A A H H H A A H H N A H H N A H H N	W L L W L L W W W W W W W W W W W W W W	86-67 90-101 75-81 89-84 62-74 76-78 70-62 86-73 81-75 80-68 85-61 76-67 69-72 90-83 82-72 86-60 91-80 114-111 104-84 94-78 101-81 83-66 91-89 94-87
A	2/21/83 1/14/84 2/11/84 3/11/84 3/11/84 3/11/85 (0T) 2/9/85 3/8/85 1/4/86 1/25/86 1/14/87 1/16/88 2/13/88 1/14/89 2/11/89 1/13/90 2/10/90 (0T) 3/9/90 1/12/91 2/9/91 1/8/92 2/20/92 3/13/92 1/30/93	H H A A A H H A A A H H A A A H H A A A H H A A A A H H A	W L L W W W W W W W W W W W W W W W W W	86·67 90·101 75·81 89·84 62·74 76·78 70·62 86·73 81·75 80·68 85·61 76·67 69·72 90·83 82·72 86·60 91·80 114·111 104·84 94·78 101·81 83·66 91·89 94·87 78·62
A	2/21/83 1/14/84 2/11/84 3/11/84 3/11/84 3/11/85 (0T) 2/9/85 3/8/85 1/4/86 1/25/86 1/14/87 1/16/88 2/13/88 1/14/89 2/11/89 1/13/90 2/11/89 1/13/90 1/12/91 2/9/91 1/8/92 2/20/92 3/13/92 1/30/93 3/3/93	A H H A A A H H A A A H H A A A H H H A A A H H H A A A H H H A A A H H H A A A H H A A A H H A A A H H A A A H H A A A A H H A A A A H H A	W L L W W W W W W W W W W W W W W W W W	86-67 90-101 75-81 89-84 62-74 76-78 70-62 86-73 81-75 80-68 85-61 76-67 69-72 90-83 82-72 86-60 91-80 91-80 114-111 104-84 94-78 101-81 83-66 91-89 94-87 78-62 95-79
A	2/21/83 1/14/84 2/11/84 3/11/84 3/11/84 3/11/85 (0T) 2/9/85 3/8/85 1/4/86 1/25/86 1/14/87 1/16/88 2/13/88 1/14/89 2/11/89 1/13/90 2/10/90 (0T) 3/9/90 1/12/91 2/9/91 1/8/92 2/20/92 3/13/92 1/30/93	H H A A A H H A A A H H A A A H H A A A H H A A A A H H A	W L L W W W W W W W W W W W W W W W W W	86·67 90·101 75·81 89·84 62·74 76·78 70·62 86·73 81·75 80·68 85·61 76·67 69·72 90·83 82·72 86·60 91·80 114·111 104·84 94·78 101·81 83·66 91·89 94·87 78·62
A A A A A A A A A A	2/21/83 1/14/84 2/11/84 3/11/84 3/11/84 3/11/85 (0T) 2/9/85 3/8/85 1/4/86 1/25/86 1/14/87 2/7/87 1/16/88 2/13/88 1/14/89 2/11/89 1/13/90 2/10/90 (0T) 3/9/90 1/12/91 2/9/91 1/8/92 2/20/92 3/13/93 3/13/93 1/29/94	A H H A A H H A A H H A A H H H A A H H H H A A H H H H A A H H H A A H H H A A H H H A A H H H H A A A H H H A A A H H H A A A H H H A A A A H H A A A A H H A A A A H H A A A A H H A A A A H H A A A A H H A A A A H H A A A A H H A A A A H H A A A A H H A A A A H H A A A A H H A A A A H H A A A A H H A A A A H H A	W L L L W W W W W W W W W W W W W W W W	86-67 90-101 75-81 89-84 62-74 76-78 70-62 86-73 81-75 80-68 85-61 76-67 69-72 90-83 82-72 86-60 91-80 114-111 104-84 94-78 101-81 83-66 91-89 94-87 78-62 95-79 75-62
A A A	2/21/83 1/14/84 2/11/84 3/11/84 3/11/84 1/14/85 (0T) 2/9/85 3/8/85 1/4/86 1/25/86 1/14/87 2/7/87 1/16/88 2/13/88 1/14/89 2/11/89 1/13/90 2/10/90 (0T) 3/9/90 1/12/91 1/8/92 2/20/92 3/13/92 1/30/93 3/3/93 1/29/94	A H H A A H H A A H H A A H H A A H H A A H H A A H H A A A H H A A A H H A A A A H A	W L L W W W W W W W W W W W W W W W W W	86-67 90-101 75-81 89-84 62-74 76-78 70-62 86-73 81-75 80-68 85-61 76-67 69-72 90-83 82-72 86-60 91-80 114-111 104-84 94-78 91-81 94-87 78-62 95-79 75-62 73-69
A A A A	2/21/83 1/14/84 2/11/84 3/11/84 1/14/85 (0T) 2/9/85 3/8/85 1/4/86 1/25/86 1/25/86 1/14/87 1/14/89 2/11/89 2/11/89 1/13/90 2/10/90 (0T) 3/9/90 1/12/91 2/9/91 1/8/92 2/2(20/92 3/13/93 1/3/93 1/3/94 1/28/95	A H H A A H H A A H H A A A H H A A A A	W L L W W W W W W W W W W W W W W W W W	86-67 90-101 75-81 89-84 62-74 76-78 70-62 86-73 81-75 80-68 85-61 76-67 69-72 90-83 82-72 86-60 91-80 114-111 104-84 94-78 101-81 101-81 94-87 78-62 95-79 75-62 73-69 72-74
A	2/21/83 1/14/84 2/11/84 3/11/84 3/11/84 1/14/85 (0T) 2/9/85 3/8/85 1/4/86 1/25/86 1/14/87 2/7/87 1/16/88 2/13/88 1/14/89 2/11/89 1/13/90 2/10/90 (0T) 3/9/90 1/12/91 1/8/92 2/20/92 3/13/92 1/30/93 3/3/93 1/29/94	A H H A A H H A A H H A A H H A A H H A A H H A A H H A A A H H A A A H H A A A A H A	W L L W W W W W W W W W W W W W W W W W	86-67 90-101 75-81 89-84 62-74 76-78 70-62 86-73 81-75 80-68 85-61 76-67 69-72 90-83 82-72 86-60 91-80 114-111 104-84 94-78 91-81 94-87 78-62 95-79 75-62 73-69
A	2/21/83 1/14/84 2/11/84 3/11/84 3/11/84 1/14/85 (0T) 2/9/85 3/8/85 1/4/86 1/25/86 1/14/87 1/14/87 2/7/87 1/16/88 2/13/88 1/14/89 2/11/89 2/11/90 2/10/90 (0T) 3/9/90 1/12/91 1/8/92 2/20/92 3/13/93 1/29/94 3/2/94 1/28/95 3/1/95	A H H A A H H A A H H H A A H H H A A H H H A A A H H H A A A A H H H A	W L L W W W W W W W W W W W W W W W W W	86-67 90-101 75-81 89-84 62-74 76-78 70-62 86-73 81-75 80-68 85-61 76-67 69-72 90-83 82-72 86-60 91-80 114-111 104-84 94-78 101-81 83-66 91-89 94-87 78-62 95-79 75-62 73-69 72-74
A	2/21/83 1/14/84 2/11/84 3/11/84 3/11/84 3/11/84 3/11/85 (0T) 2/9/85 3/8/85 1/4/86 1/125/86 1/14/87 1/16/88 2/13/88 1/14/89 2/11/89 1/13/90 2/10/90 (0T) 3/9/90 1/12/91 2/9/91 1/8/92 2/20/92 3/13/92 1/30/93 3/3/93 1/29/94 3/2/94 1/28/95 3/1/95 1/28/96	A H H A A H H A A H H H A A A H H H H A A A H H H A A A A H H H A A A A H H H A A A A H H H A A A A A H H H A A A A A A A A A H H H A	W L L L W W W W W W W W W W W W W W W W	86-67 90-101 75-81 89-84 62-74 76-78 70-62 86-73 81-75 80-68 85-61 76-67 69-72 90-83 82-72 86-60 91-81 104-84 94-78 101-81 83-66 91-89 94-87 78-62 95-79 75-62 73-62 73-74 92-94 83-73
A	2/21/83 1/14/84 2/11/84 3/11/84 3/11/84 3/11/85 (0T) 2/9/85 3/8/85 1/4/86 1/25/86 1/14/87 1/16/88 2/13/88 1/14/89 2/11/89 1/13/90 2/11/89 1/13/90 1/12/91 2/9/91 1/8/92 2/20/92 3/3/93 1/29/94 3/2/94 1/28/95 1/28/96	A H H A A H H A A A H H H A A A H H H A A A A H H H A A A A A H H H A	W L L L W W W W W W W W W W W W W W W W	86-67 90-101 75-81 89-84 62-74 76-78 70-62 86-73 81-75 80-68 85-61 76-67 69-72 90-83 82-72 86-60 91-80 114-111 104-84 94-78 101-81 83-66 91-89 94-87 78-62 75-62 73-62 73-73 77-75
A	2/21/83 1/14/84 2/11/84 3/11/84 3/11/84 3/11/84 3/11/85 (0T) 2/9/85 3/8/85 1/4/86 1/125/86 1/14/87 1/16/88 2/13/88 1/14/89 2/11/89 1/13/90 2/10/90 (0T) 3/9/90 1/12/91 2/9/91 1/8/92 2/20/92 3/13/92 1/30/93 3/3/93 1/29/94 3/2/94 1/28/95 3/1/95 1/28/96	A H H A A H H A A H H H A A A H H H H A A A H H H A A A A H H H A A A A H H H A A A A H H H A A A A A H H H A A A A A A A A A H H H A	W L L L W W W W W W W W W W W W W W W W	86-67 90-101 75-81 89-84 62-74 76-78 70-62 86-73 81-75 80-68 85-61 76-67 69-72 90-83 82-72 86-60 91-81 104-84 94-78 101-81 83-66 91-89 94-87 78-62 95-79 75-62 73-62 73-74 92-94 83-73

1/26/97	Α	L	70-74
2/27/97	Н	W	81-69
1/3/98	A	W	104-72
1/29/98	Н	W	86-59
1/3/99	Α	W	82-64
2/3/99	Н	W	95-77
1/9/00	Α	W	80-70
2/9/00	Н	L	87-98
▲ 3/12/00	N	W	81-68
1/27/01 (OT)	Α	W	98-96
2/27/01	Н	L	80-91
▲ 3/10/01	N	W	84-82
3/31/01	N	W	95-84
1/17/02	Н	W	99-78
2/17/02	Α	L	73-87
1/18/03	Α	L	72-87
2/19/03	Н	W	75-70
1/21/04	Α	W	68-60
2/22/04	Н	W	86-63
▲ 3/14/04 (OT)	N	L	87-95
1/26/05	Н	L	66-75
2/12/05 (OT)	Α	L	92-99
1/11/06	Н	W	76-52
2/11/06	Α	W	96-88
2/11/07	Α	L	60-72
2/28/07	Н	L	77-85
1/27/08	Α	W	93-84
2/13/08	Н	W	77-65
1/24/09	Н	W	85-44
2/25/09	Α	W	78-67
▲ 3/14/09	N	W	67-61
2/13/10	Н	W	77-56
3/3/10	Α	L	72-79
1/9/11	Н	W	71-64
2/2/11	Α	W	80-62
▲ 3/11/11	N	W	87-71
1/25/12	Α	W	74-61
2/11/12	Н	W	73-55
1/26/13	Н	W	84-64
2/16/13	A	L	81-83
▲ 3/15/13	N	L	74-83
2/15/14	Н	W	69-67
MASSACHUSET	TC		
Duke leads 1-0	13		
12/12/83	Н	W	88-56
12/12/00		-"	00 00
MEMPHIS			
Duke leads 1-0			
11/25/05	N	W	70-67
.,,=,, ==			
MERCER			
Duke leads 3-2			
1924		W	29-25
1924		L	18-31
1929		W	47-43
12/21/97	Н	W	126-64
3/21/14	N	L	71-78
MIAMI (FLA.)			
Duke leads 22-8			
12/21/62	Α	L	69-71
2/19/86	Н	W	104-82
12/22/86	Α	W	74-67
1/6/88	Н	W	107-69
12/10/88	Α	W	117-102
1/19/05	Α	W	92-83
3/3/05	Н	W	83-59
2/19/06	Н	W	92-71
▲ 3/10/06	N	W	80-76
1/14/07	Α	W	85-63
2/2/08	Н	W	88-73
2/20/08	Α.	L	95-96
2/7/09 (0T)	Α		
2/17/10	Н	W	78-75
2/17/10	H A	W	81-74
▲ 3/13/10	H A N	W W W	81-74 77-74
▲ 3/13/10 1/2/11	H A N H	W W W	81-74 77-74 74-63
▲ 3/13/10 1/2/11 2/13/11	H A N H A	W W W W	81-74 77-74 74-63 81-71
▲ 3/13/10 1/2/11 2/13/11 2/5/12 (OT)	H A N H A	W W W W L	81-74 77-74 74-63 81-71 74-78
▲ 3/13/10 1/2/11 2/13/11 2/5/12 (0T) 1/23/13	H A N H A	W W W W L L	81-74 77-74 74-63 81-71 74-78 63-90
▲ 3/13/10 1/2/11 2/13/11 2/5/12 (OT) 1/23/13 3/2/13	H A N H A H	W W W W L L	81-74 77-74 74-63 81-71 74-78 63-90 79-76
▲ 3/13/10 1/2/11 2/13/11 2/5/12 (OT) 1/23/13 3/2/13 1/22/14	H A N H A H A	W W W W L L	81-74 77-74 74-63 81-71 74-78 63-90 79-76 67-46
▲ 3/13/10 1/2/11 2/13/11 2/5/12 (OT) 1/23/13 3/2/13	H A N H A H	W W W W L L	81-74 77-74 74-63 81-71 74-78 63-90 79-76

				MED	IA	. 6L	TINE
26/97	Α	L	70-74	1/21/17	Н	W	70-58
27/97	Н	W	81-69	2/25/17	A	Ĺ	50-55
3/98	Α	W	104-72	1/15/18	Α	W	83-75
29/98	Н	W	86-59	3/2/19	Н	W	87-57
3/99	A	W	82-64	1/4/20	A	W	95-62
3/99	Н	W	95-77	1/21/20	H	W	89-59
9/00 9/00	A H	W L	80-70 87-98	2/1/21 At Cameron Indoor: I	A Duka la	L 2010 11-2	75-77
12/00	N	W	81-68	At Watsco Center: Du			
27/01 <i>(0T)</i>	A	W	98-96	In ACC Tournament: I			
27/01	Н	L	80-91	Longest Duke win sti			
10/01	N	W	84-82	Longest Miami win			
31/01	N	W	95-84	1/13/15-1/25/16)			
17/02	Н	W	99-78	Biggest Duke win: 10	7-69 (1,	(6/88)	
17/02	Α	L	73-87	Biggest Duke loss: 63			
18/03	A	L	72-87	Since Joining the ACC			ıke leads 16-7
19/03	Н	W	75-70	Duke under Mike Krz	yzewsk	a: 22-7	
21/04 22/04	A H	W	68-60 86-63	MIAMI (OHIO)			
14/04 <i>(0T)</i>	N		87-95	Duke leads 1-0			
26/05	H	Ĺ	66-75	11/16/10	Н	W	79-45
12/05 <i>(OT)</i>	Α	L	92-99				
1/06	Н	W	76-52	MICHIGAN			
11/06	Α	W	96-88	Duke leads 22-8			
11/07	Α	L	60-72	12/21/63	Α	L	67-83
28/07	Н	L	77-85	3/20/64	N	W	91-80
27/08	A	W	93-84	12/5/64	H	L	79-86
13/08	H	W	77-65	12/21/65 (OT)	N	W	100-93
24/09 25/09	H A	W	85-44 78-67	12/3/66 12/6/68	H A	W	96-75 93-72
14/09	N	W	67-61	12/9/68	Н	L	80-90
13/10	H	W	77-56	12/10/69	A	W	73-68
3/10	A	L	72-79	12/7/70	Н	W	95-74
9/11	Н	W	71-64	12/9/89 (OT)	Α	L	108-113
2/11	Α	W	80-62	12/8/90	Н	W	75-68
11/11	N	W	87-71	12/14/91 (OT)	Α	W	88-85
25/12	Α	W	74-61	4/6/92	N	W	71-51
11/12	Н	W	73-55	12/5/92	H	W	79-68
26/13	H	W	84-64	12/11/93	A	W	73-63
16/13 15/13	A N	L L	81-83 74-83	12/10/94 12/9/95	H A	W L	69-59 84-88
15/14	H	W	69-67	12/8/96	H	L	61-62
13/17		-"-	07 01	12/13/97	A	Ĺ	73-81
SACHUSET	TS			12/12/98	Н	W	108-64
leads 1-0				12/11/99	Α	W	104-97
/12/83	Н	W	88-56	12/9/00	Н	W	104-61
				12/8/01	Α	W	104-83
PHIS				12/7/02	Н	W	81-59
leads 1-0		147	70.77	12/8/07	H	W	95-67
25/05	N	W	70-67	11/21/09	N A	W	71-56 73-81
CER				12/6/09 3/20/11	A N	L W	73-71
leads 3-2				11/22/11	N	W	82-75
24		W	29-25	12/3/13	Н	W	79-69
24		L	18-31				,
29		W	47-43	MICHIGAN STAT	ſΕ		
/21/97	Н	W	126-64	Duke leads 13-4			
21/14	N	L	71-78	12/29/58	N	L	57-82
11 /E! A \				3/20/94	N	W	85-74
II (FLA.)				12/2/98	N	W	73-67
leads 22-8	٨	,	40.71	3/27/99	N	W	68-62
/21/62 19/86	A H	L W	69-71 104-82	12/3/03 11/30/04	H	W	72-50 81-74
/22/86	A	W	74-67	■ 3/25/05	N N	L	68-78
5/88	Н	W	107-69	12/1/10	H	W	84-79
/10/88	A	W	117-102	11/15/11	N	W	74-69
9/05	Α	W	92-83	3/29/13	N	W	71-61
3/05	Н	W	83-59	11/18/14	N	W	81-71
19/06	Н	W	92-71	4/4/15	N	W	81-61
10/06	N	W	80-76	11/29/16	Н	W	78-69
14/07	Α	W	85-63	11/14/17	N	W	88-81
2/08	Н	W	88-73	3/31/19	N	L	67-68
20/08	A	L	95-96	12/2/19	A	W	87-75
7/09 <i>(0T)</i> 17/10	H A	W	78-75 81-74	12/1/20	Н	L	69-75
13/10	N	W	77-74	MILLIGAN			
2/11	Н	W	74-63	Duke trails 0-1			
13/11	A	W	81-71	12/10/43	Н	L	40-46
5/12 (OT)	Н	L	74-78				

MINNESOTA

Duke leads 2-1

12/28/54

11/22/12

3/24/89

69-80

N

N

W

W

73-79

87-70

89-71

1/25/16

2021-22 DUKE MEN'S BASKETBALI

MISSISSIPPI ST	TATE		
Duke trails 1-2			
1/12/37	H	L	29-33
1/3/38	H	L	23-25 63-55
3/20/05	N	W	6 3⁻55
MISSISSIPPI V	ALLE'	Y STAT	E
Duke leads 1-0 3/13/86	N	W	85-78
	-11	"	03 10
MISSOURI Duke leads 2-0			
11/25/97	N	W	82-59
■ 3/17/01	N	W	94-81
MISSOURI STA			
Duke leads 1-0	IL		
■ 3/19/99	N	W	78-61
моммоитн			
Duke leads 2-0			
12/28/95 3/15/01	H N	W	69-53 95-52
3/15/01	N	W	95-52
MONTANA			
Duke leads 1-0 11/23/09	Н	W	78-58
II/EJ/U7	-11	YY	10-30
MURRAY STATE	Ξ		
Duke leads 1-0 3/14/97	N	W	71-68
			00
NAVY	,		
Duke leads 28-13 1929)	L	38-49
1930	Α	W	47-29
1931		W	41-27
1/15/32	Α	L	25-36
1/17/33	A	L	22-44
1/13/34	A	W	29-23
3/6/35 (OT) 1/9/37	A	L W	38-44 33-29
1/8/38	A	L	30-43
1/14/39	A	W	44-37
1/10/40	A	W	40-27
2/8/41	Н	L	32-34
1/17/42	A	W	41-31
2/20/43 1/29/44	A	W L	58-48 42-45
1/27/45	A	L	43-54
1/26/46	A	Ĺ	40-51
2/1/47	Н	L	48-61
2/4/48	Α	L	46-56
2/2/49	Α	W	55-42
2/4/50	H	W	68-53
2/17/51 2/9/52 (OT)	A A	L W	60-85 70-68
1/31/53	H	W	78-73
12/30/53	N	W	98-83
1/30/54	A	W	82-65
2/12/55	Α	W	71-56
2/18/56	H	W	93-70
2/2/57 (OT)	A	L	69-71
2/19/58 2/14/59	A H	W	77-63 64-63
12/19/59	N N	W	76-71
2/6/60	A	W	58-48
1/3/61	N	W	78-63
2/18/61	Α	W	75-73
2/17/62	Н	W	91-72
1/9/63	A	W	85-70
2/1/64 12/10/64 (OT)	H N	W	121-63 93-87
12/10/64 (01)	N N	W	93-87
■ 3/23/86	N	W	71-50
NEW HANDOW	DE		
NEW HAMPSHI Duke leads 1-0	KĖ		
12/29/82	Н	W	84-48
NEW MEVIOO 0	TA7-		
NEW MEXICO S Duke leads 1-0	IAIE		

Duke leads 1-0 12/28/80	NEW ORLEANS			
NEW YORK UNIVERSITY Series tied 5-5 1/9/47 (207) A L 61-64 1/8/48 A L 56-77 2/4/49 H W 73-44 1/12/50 N L 64-80 2/3/51 H L 73-79 1/10/52 N W 74-72 2/5/53 H W 89-82 1/4/58 A W 67-60 ■ 3/12/60 N L 59-74 ■ 3/15/63 N W 81-76 NEWBERRY Duke leads 1-0 1923 W 40-33 NORTH CAROLINA Duke trails 114-111 1/24/20 H L 25-36 3/1/20 A W 19-18 1/26/21 H W 25-22 2/2/3/21 H L 12-44 3/5/21 N L 18-55 2/4/22 A L 22-38 3/7/22 H L 23-29 2/3/23 H L 19-20 2/17/23 A L 32-35 1/31/24 A L 20-31 2/19/24 H L 20-23 1/24/25 H L 21-25 2/14/25 A L 8-34 1/23/26 A L 22-38 2/10/26 H L 21-44 1/31/27 H L 33-40 2/22/27 A L 21-35 2/4/28 A L 14-27 2/11/28 H L 23-32 2/12/29 N W 36-20 2/12/29 N W 36-14 1/31/31 H W 30-18 2/14/31 A W 34-17 2/11/30 A W 35-14 2/15/30 H W 37-36 1/31/31 H W 30-18 2/14/31 A W 34-23 1/30/32 A L 20-37 2/13/32 H W 24-18 1/31/33 H W 36-32 2/12/29 N W 34-17 2/11/30 A W 35-14 2/15/30 H W 37-36 1/31/31 H W 30-18 2/14/31 A W 34-23 1/30/32 A L 20-37 2/13/32 H W 24-18 1/31/33 H W 36-32 2/11/33 A W 31-24 2/15/35 H W 33-27 2/16/35 A L 20-37 2/13/32 H W 24-18 1/31/37 N L 30-34 2/21/2/37 A L 35-31 2/21/4/31 A W 31-24 2/3/34 N W 21-18 2/5/35 H W 33-27 2/14/31 A W 34-23 1/30/32 A L 20-37 2/13/34 N W 31-24 2/3/34 N W 21-18 2/5/35 H W 33-37 2/14/31 A W 36-34 2/21/37 A L 35-31 2/21/4/31 A W 36-34 2/21/37 A L 35-31 2/21/4/31 A W 36-34 2/21/3/34 N W 21-18 2/5/35 H W 33-37 2/14/31 A W 36-34 2/21/3/34 N W 31-24 2/3/34 N W 31-34 2/15/35 H W 33-37 2/14/31 A L 33-35 2/14/41 N W 36-33 2/10/40 N L 33-37 2/14/42 N L 33-37 2/14/44 N W 31-33 2/10/44 N L 33-37 2/14/45 H U 33-36 2/10/44 N W 41-40 2/2/44/45 H U 33-37 2/14/45 H U 33-37	Duke leads 1-0		14/	77.70
Series tied 5-5 1/9/47 (207) A L 61-64 1/8/48 A L 56-77 2/4/49 H W 73-44 1/12/50 N L 64-80 2/3/51 H L 73-79 1/10/52 N W 74-72 2/5/53 H W 89-82 1/4/58 A W 67-60 3/12/60 N L 59-74 3/15/63 N W 81-76 NEWBERRY Duke leads 1-0 1923 W 40-33 NORTH CAROLINA Duke trails 114-141 1/24/20 H L 25-36 3/1/20 A W 19-18 1/26/21 H W 25-22 2/2/3/21 H L 12-44 3/5/21 N L 18-55 2/4/22 A L 22-38 3/1/22 H L 23-29 2/3/23 H L 20-23 1/3/1/24 A L 20-31 2/19/24 H L 20-23 1/24/25 H L 21-25 2/14/25 A L 18-34 1/23/26 A L 22-38 2/20/26 H L 21-44 1/31/27 H L 33-40 2/22/27 A L 21-35 2/4/28 A L 14-27 2/11/28 H L 23-29 2/3/29 H W 36-20 2/1/1/29 H W 36-20 2/1/1/20 H L 23-32 1/24/25 H L 21-35 2/4/26 A L 22-38 1/24/25 H L 21-25 2/14/25 A L 18-34 1/23/26 A L 22-38 2/20/26 H L 21-44 1/31/27 H L 33-40 2/22/27 A L 21-35 2/4/28 H L 23-32 2/12/29 H W 36-20 2/1/6/29 A L 24-27 3/2/29 H W 36-20 2/1/6/29 A L 24-27 3/2/29 N W 34-17 2/1/30 A W 35-14 2/15/30 H W 37-36 1/31/31 H W 30-18 2/14/31 A W 34-23 1/30/32 A L 20-37 2/13/32 H W 24-18 1/31/33 H W 36-32 2/11/37 A L 25-30 3/2/40 N L 25-30 3/2/40 N L 28-30 2/12/37 A L 26-37 2/16/35 A L 20-24 2/2/37 A L 21-35 2/16/34 H L 25-30 3/2/34 N W 21-18 2/2/3/34 A L 20-37 2/13/32 H W 24-18 1/31/33 H W 36-32 2/11/37 A L 32-37 3/4/37 N L 30-34 2/12/37 A L 27-25 2/16/35 A L 20-24 2/2/3/34 A L 21-25 2/16/36 (07) A W 36-34 2/12/37 A L 28-30 2/12/37 A L 28-30 2/12/37 A L 28-30 2/12/37 A L 32-37 3/4/37 N L 30-34 2/12/38 A L 20-24 2/2/39 H W 34-38 2/10/40 A W 50-44 2/2/2/39 H W 34-39 2/10/40 A W 50-44 2/2/2/39 H W 31-34 2/2/2/39 H W 31-34 2/2/2/39 H W 31-34 2/2/2/39 H W 31-34 2/2/3/34 A L 21-25 2/16/34 H L 33-37 3/4/37 N L 30-34 2/12/37 A L 33-37 3/4/37 N L 30-34 2/12/37 A L 33-37 3/4/37 N L 30-34 2/12/37 A L 33-37 3/4/37 A L 33-37 3/4/37 A L 33-37 2/4/49 H W 41-30 2/2/4/49 H W 41-30 2/2/2/44 H U 30-39 2/2/4/44 H U 30-39 2/2/4/45 H U 30-36 2/12/4/45 H	12/20/00	IN	VV	11-03
1/9/47 (20T) A L 61-64 1/8/48 A L 56-77 2/4/49 H W 73-44 1/12/50 N L 64-80 2/3/51 H L 73-79 1/10/52 N W 74-72 2/5/53 H W 89-82 1/4/58 A W 67-60 ■ 3/12/60 N L 59-74 ■ 3/15/63 N W 81-76 NEWBERRY Duke leads 1-0 1923 W 40-33 NORTH CAROLINA Duke trails 114-141 1/24/20 H L 25-36 3/1/20 A W 19-18 1/26/21 H W 25-22 2/23/21 H L 12-44 3/5/21 N L 18-55 2/4/22 A L 22-38 3/1/22 H L 23-29 2/3/23 H L 19-20 2/17/23 A L 32-35 1/31/24 A L 20-31 2/19/24 H L 20-23 1/24/25 H L 21-25 2/14/25 A L 18-34 1/23/26 A L 22-38 2/20/26 H L 21-44 1/31/27 H L 33-40 2/22/27 A L 21-35 2/4/28 A L 14-27 2/11/28 H L 23-32 2/21/29 H W 36-20 2/16/29 A L 24-27 3/2/29 H W 36-20 2/16/29 A L 24-27 3/2/29 N W 34-17 2/13/30 A W 35-14 2/15/30 H W 37-36 1/31/31 H W 30-18 2/14/31 A W 34-23 1/30/32 A L 20-37 2/13/32 H L 21-25 2/14/31 A W 34-23 1/30/32 A L 20-37 2/13/32 H W 24-18 1/31/33 H W 36-32 2/11/33 A L 21-25 2/14/31 A W 34-23 1/30/32 A L 20-37 2/13/32 H W 24-18 1/31/33 H W 36-32 2/11/33 A W 31-24 2/15/30 H W 37-36 1/31/31 H W 30-18 2/14/31 A W 34-23 1/30/32 A L 20-37 2/13/32 H W 24-18 1/31/33 H W 36-32 2/11/33 A W 31-24 2/15/30 H L 25-30 3/2/34 N W 21-18 2/5/35 H W 33-27 2/14/31 A W 34-23 1/30/32 A L 20-37 2/13/34 A L 21-25 2/14/31 A W 34-23 1/30/32 A L 20-37 2/13/34 N W 21-18 2/5/35 H W 33-37 2/14/31 A W 34-23 1/30/32 A L 20-37 2/13/34 N W 21-18 2/5/35 H W 33-37 2/14/31 A W 34-23 1/30/32 A L 20-37 3/2/34 N U 21-18 2/5/35 H W 33-37 2/14/31 A W 34-23 1/30/32 A L 20-37 3/2/34 N U 21-18 2/5/35 H W 33-37 2/14/31 A W 34-23 1/30/34 N W 21-18 2/5/35 H W 33-37 2/14/41 N W 35-33 2/20/41 H W 35-33 2/20/41 H W 35-33 2/20/41 H W 35-33 2/20/44 H L 33-37 3/2/40 N L 33-37 3/2/40 N L 33-37 2/2/4/40 N L 33-37 3/2/40 N L 33-37 2/14/45 H W 41-40 2/5/444 H U 30-39 2/2/6/44 N W 41-40 2/5/6/44		IVER:	SITY	
1/8/48 A L 56-77 2/4/49 H W 73-44 1/12/50 N L 64-80 2/3/51 H L 73-79 1/10/52 N W 74-72 2/5/53 H W 89-82 1/4/58 A W 67-60 ■ 3/12/60 N L 59-74 ■ 3/15/63 N W 81-76 NEWBERRY Duke leads 1-0 1923 W 40-33 NORTH CAROLINA Duke trails 114-141 1/24/20 H L 25-36 3/1/20 A W 19-18 1/26/21 H W 25-22 2/23/21 H L 12-44 3/5/21 N L 18-55 2/4/22 A L 22-38 3/7/22 H L 23-29 2/3/23 H L 19-20 2/11/23 A L 32-35 1/31/24 A L 20-31 2/19/24 H L 20-23 1/24/25 H L 21-25 2/14/25 A L 18-34 1/23/26 A L 22-38 2/20/26 H L 21-44 1/31/27 H L 33-40 2/22/27 A L 21-35 2/4/28 A L 14-27 2/11/28 H L 23-32 2/21/29 H W 36-20 2/15/30 H W 37-36 1/31/31 H W 30-18 2/15/30 H W 37-36 1/31/31 H W 30-18 2/14/31 A W 34-23 1/30/32 A L 20-37 2/13/32 H U 24-18 1/30/32 A L 20-37 2/13/32 H U 24-18 1/30/33 H W 36-32 2/12/29 N W 34-17 2/11/30 A W 35-14 2/15/30 H W 37-36 1/31/31 H W 30-18 2/14/31 A W 34-23 1/30/32 A L 20-37 2/13/32 H W 24-18 1/31/33 H W 36-32 2/11/33 A W 31-24 2/15/35 H W 33-27 2/13/34 N W 21-18 2/15/35 H W 33-27 2/13/34 N W 21-18 2/5/35 H W 33-27 2/13/34 N W 21-18 2/5/35 H W 33-27 2/13/34 N W 21-18 2/5/35 H W 33-37 2/14/31 A W 36-32 2/12/37 A L 32-37 3/4/37 N L 30-34 2/12/38 H U 35-33 2/12/39 H W 36-32 2/12/37 A L 33-37 3/4/37 N L 30-34 2/12/38 H U 33-37 2/13/34 N W 21-18 2/5/35 H W 33-27 2/13/34 N W 31-24 2/25/37 H L 32-37 3/4/37 N L 30-34 2/12/38 H U 33-37 2/13/34 N W 31-24 2/25/37 H L 32-37 3/4/37 N L 30-34 2/12/38 H U 33-37 2/14/40 N L 23-39 2/12/34 H U 32-37 2/13/34 H U 33-37 2/14/44 H L 33-37 2/14/45 H U 33-37		Α	L	61-64
1/12/50 N L 64-80 2/3/51 H L 73-79 1/10/52 N W 74-72 2/5/53 H W 89-82 1/4/58 A W 67-60 ■ 3/12/60 N L 59-74 ■ 3/15/63 N W 81-76 NEWBERRY Duke leads 1-0 1923 W 40-33 NORTH CAROLINA Duke trails 114-141 1/24/20 H L 25-36 3/1/20 A W 19-18 1/26/21 H W 25-22 2/23/21 H L 12-44 3/5/21 N L 18-55 2/4/22 A L 22-38 3/1/22 H L 23-29 2/3/23 H L 19-20 2/17/23 A L 32-35 1/31/24 A L 20-31 2/19/24 H L 20-23 1/24/25 H L 21-25 2/14/25 A L 18-34 1/23/26 A L 22-38 2/20/26 H L 21-44 1/31/27 H L 33-40 2/22/27 A L 21-35 2/4/28 A L 14-27 2/11/28 H L 23-32 2/12/29 H W 36-20 2/16/29 A L 24-27 3/2/29 N W 34-17 2/11/30 A W 35-14 2/15/30 H W 37-36 1/31/31 H W 30-18 2/14/31 A W 34-23 1/30/32 A L 20-37 2/13/32 H W 24-18 1/31/33 H W 36-32 2/14/31 A W 34-23 1/30/32 A L 20-37 2/13/32 H W 24-18 1/31/33 H W 30-18 2/14/31 A W 34-23 1/30/32 A L 20-37 2/13/32 H U 21-35 2/14/31 A W 34-23 1/30/32 A L 20-37 2/13/32 H W 24-18 1/31/33 H W 30-18 2/14/31 A W 34-23 1/30/32 A L 20-37 2/13/34 A L 21-25 2/16/35 H U 33-31 2/14/31 A W 34-23 1/30/32 A L 20-37 2/13/34 A L 21-25 2/16/35 H U 33-31 2/14/31 A W 34-23 1/30/32 A L 20-37 2/13/34 A L 21-25 2/16/34 H L 25-30 3/2/34 N W 21-18 2/12/37 A L 32-37 2/13/34 A L 21-25 2/16/35 H U 33-31 2/12/37 A L 32-37 2/13/34 A L 21-25 2/16/35 H U 33-37 2/13/34 A L 21-25 2/16/35 A L 32-37 2/13/34 A L 21-25 2/16/35 H U 33-37 2/13/34 A L 21-25 2/16/35 H U 33-37 2/13/34 A L 21-25 2/16/35 H U 33-37 2/13/34 A L 21-25 2/16/34 H L 33-37 2/13/34 A L 21-25 2/16/35 H U 33-37 2/13/34 A L 32-37 2/13/34 A L 32-37 2/13/34 A L 32-37 2/13/34 A L 32-37 3/4/37 N L 30-34 2/12/37 A L 33-31 2/20/40 N L 33-39 2/11/41 A L 33-37 2/12/42 (07) H W 41-40 2/2/6/43 A W 51-39 2/2/6/44 H U 30-39		Α	L	
2/3/51 H L 73-79 1/10/52 N W 74-72 2/5/53 H W 89-82 1/4/58 A W 67-60 ■ 3/12/60 N L 59-74 ■ 3/15/63 N W 81-76 NEWBERRY Duke leads 1-0 1923 W 40-33 NORTH CAROLINA Duke trails 114-141 1/24/20 H L 25-36 3/1/20 A W 19-18 1/26/21 H W 25-22 2/23/21 H L 12-44 3/5/21 N L 18-55 2/4/22 A L 22-38 3/7/22 H L 23-29 2/3/23 H L 19-20 2/17/23 A L 32-35 1/31/24 A L 20-31 2/19/24 H L 20-23 1/24/25 H L 21-25 2/14/25 A L 18-34 1/23/26 A L 22-38 2/20/26 H L 21-44 1/31/27 H L 33-40 2/22/27 A L 21-35 2/4/28 A L 14-27 2/11/28 H L 23-32 2/16/29 A L 24-27 3/2/29 N W 34-17 2/1/30 A W 35-14 2/15/30 H W 37-36 1/31/31 H W 30-18 2/14/31 A W 34-23 1/30/32 A L 20-37 2/13/32 H W 24-18 1/31/33 H W 30-18 2/14/31 A W 34-23 1/30/32 A L 20-37 2/13/32 H W 24-18 1/31/33 H W 30-18 2/14/31 A W 34-23 1/30/32 A L 20-37 2/13/32 H W 24-18 1/31/33 H W 30-18 2/14/31 A W 34-23 1/30/32 A L 20-37 2/13/32 H W 24-18 1/31/33 H W 30-18 2/14/31 A W 34-23 1/30/32 A L 20-37 2/13/34 A L 21-25 2/16/36 (OT) A W 36-34 2/12/37 A L 32-37 2/13/38 H U 24-38 2/10/40 A W 30-34 2/12/37 A L 32-37 3/4/37 N L 30-34 2/12/38 A L 24-34 2/25/38 H W 39-33 2/10/40 A W 35-34 2/12/38 A L 24-34 2/25/38 H W 39-33 2/10/40 N L 23-39 2/26/43 H W 41-40 2/26/43 A W 51-39 2/26/44 N W 41-40 2/26/44 N W			W	
1/10/52 N W 74-72 2/5/53 H W 89-82 1/4/58 A W 67-60 ■ 3/15/60 N L 59-74 ■ 3/15/63 N W 81-76 NEWBERRY Duke leads 1-0 1923 W 40-33 NORTH CAROLINA Duke trails 114-141 1/24/20 H L 25-36 3/1/20 A W 19-18 1/26/21 H W 25-22 2/23/21 H L 12-44 3/5/21 N L 18-55 2/4/22 A L 22-38 3/1/22 H L 23-29 2/3/23 H L 20-23 1/24/25 H L 20-23 1/24/25 H L 20-23 1/24/25 H L 20-23 1/24/25 H L 21-25 2/14/25 A L 18-34 1/23/26 A L 22-38 2/20/26 H L 21-44 1/31/27 H L 33-40 2/22/27 A L 21-35 2/4/28 A L 14-27 2/11/28 H L 23-29 2/15/30 H W 36-20 2/16/29 A L 24-27 3/2/29 H W 36-20 2/16/29 A L 24-27 3/2/29 H W 36-20 2/16/29 A L 24-27 3/2/29 H W 36-32 2/12/30 H W 37-36 1/31/31 H W 30-18 2/14/31 A W 34-23 1/30/32 A L 20-37 2/13/32 H W 24-18 1/31/33 H W 36-32 2/11/33 A W 31-24 2/15/30 H W 37-36 1/31/31 H W 30-18 2/14/31 A W 34-23 1/30/32 A L 20-37 2/13/32 H W 24-18 1/31/33 H W 36-32 2/11/33 A W 31-24 2/15/36 H L 25-30 3/2/34 N W 21-18 2/5/35 H W 33-27 2/16/35 A L 20-24 2/6/36 (07) A W 36-34 2/12/37 A L 32-37 3/4/37 N L 30-34 2/12/38 A L 21-25 2/16/34 H L 25-30 3/2/34 N W 21-18 2/5/35 H W 33-37 2/14/37 A L 32-37 3/4/37 N L 30-34 2/12/38 A L 20-24 2/16/36 (07) A W 36-34 2/12/37 A L 32-37 3/4/37 N L 30-34 2/12/38 A L 21-25 2/16/34 H L 23-39 2/12/37 A L 32-37 3/4/37 N L 30-34 2/12/38 A L 20-24 2/25/38 H W 39-33 2/10/40 A W 50-44 2/25/38 H W 39-33 2/10/40 A W 50-44 2/22/40 N L 23-39 2/12/37 A L 33-31 2/12/38 A L 24-34 2/25/38 H W 39-33 2/10/40 A W 50-44 2/22/40 N L 23-39 2/12/37 A L 33-31 2/12/38 A L 24-34 2/25/38 H W 39-33 2/10/40 A W 50-44 2/25/38 H W 39-33 2/10/40 A W 50-44 2/25/38 H W 39-33 2/10/40 A W 50-44 2/25/44 N W 41-40 2/6/43 A W 51-39 2/26/44 N W 41-40 2/6/44 N W 41-40 2/6/44 N W 41-40 2/6/44 N W 41-40 2/6/44 N W 41-40 2/10/44 H L 30-39 2/26/44 N W 41-40 2/10/44 H L 30-39 2/26/44 N W 41-40 2/10/44 H L 30-39 2/26/44 N W 41-40 2/10/45 H U 38-50				
2/5/53 H W 89-82 1/4/58 A W 67-60 ■ 3/12/60 N L 59-74 ■ 3/15/63 N W 81-76 NEWBERRY Duke leads 1-0 1923 W 40-33 NORTH CAROLINA Duke trails 114-141 1/24/20 H L 25-36 3/1/20 A W 19-18 1/26/21 H W 25-22 2/23/21 H L 12-44 3/5/21 N L 18-55 2/4/22 A L 22-38 3/7/22 H L 23-29 2/3/23 H L 19-20 2/13/23 A L 32-35 1/31/24 A L 20-31 2/19/24 H L 20-23 1/24/25 H L 21-25 2/14/25 A L 18-34 1/23/26 A L 22-38 2/20/26 H L 21-44 1/31/27 H L 33-40 2/22/27 A L 21-35 2/4/28 A L 14-27 2/11/28 A L 12-35 2/4/28 A L 14-27 2/11/28 A L 23-32 2/2/29 H W 36-20 2/16/29 A L 24-27 3/2/29 H W 36-10 2/16/29 A L 24-27 3/2/29 H W 36-10 2/16/29 A L 24-27 3/2/29 H W 36-20 2/16/29 A L 24-27 3/2/29 H W 36-30 1/31/31 H W 30-18 2/14/31 A W 34-23 1/30/32 A L 20-37 2/13/32 H W 24-18 1/31/33 H W 36-32 2/11/33 A W 31-14 2/15/30 H W 37-36 1/31/31 H W 30-18 2/14/31 A W 34-23 1/30/32 A L 20-37 2/13/32 H W 24-18 1/31/33 H W 36-32 2/11/33 A W 31-24 2/13/34 A L 21-25 2/16/35 A L 20-37 2/13/34 N W 21-18 2/5/35 H W 33-27 2/16/35 A L 20-37 3/2/34 N W 21-18 2/5/35 H W 33-37 2/12/37 A L 32-37 3/4/37 N L 30-34 2/12/38 A L 24-34 2/25/37 H L 32-37 3/4/37 N L 30-34 2/12/38 A L 24-34 2/25/37 H L 32-37 3/4/37 N L 30-34 2/12/38 A L 24-34 2/25/37 H L 32-37 3/4/37 N L 30-34 2/12/38 A L 24-34 2/25/37 H L 32-37 3/4/37 N L 30-34 2/12/38 A L 24-34 2/25/37 H L 32-37 3/4/37 N L 30-34 2/12/38 A L 24-34 2/25/37 H L 32-37 3/4/37 N L 30-34 2/12/38 A L 24-34 2/25/37 H L 32-37 3/4/37 N L 30-34 2/12/38 A L 24-34 2/25/37 H L 32-37 3/4/37 N L 30-34 2/12/38 A L 24-34 2/25/37 H L 32-37 3/4/37 N L 30-34 2/12/38 A L 24-34 2/25/38 H W 39-33 2/10/40 N L 23-39 2/12/44 N W 41-30 2/12/44 H L 33-37 2/14/42 H L 33-37 2/24/44 H L 33-37 2/24/49 H W 41-30 2/26/44 N W 41-40 2/26/44 N W				
1/4/58 A W 67-60 3/12/60 N L 59-74 3/15/63 N W 81-76 NEWBERRY Duke leads 1-0 1923 W 40-33 NORTH CAROLINA Duke trails 114-141 1/24/20 H L 25-36 3/1/20 A W 19-18 1/26/21 H W 25-22 2/23/21 H L 18-55 2/4/22 A L 22-38 3/1/22 H L 23-29 2/3/23 H L 19-20 2/17/23 A L 32-35 1/31/24 A L 20-31 2/19/24 H L 20-23 1/24/25 H L 21-25 2/14/25 A L 18-34 1/23/26 A L 22-38 2/20/26 H L 21-35 2/14/28 A L 13-34 1/31/27 H L 33-40 2/22/27 A L 23-32 2/21/29 H W 36-20 2/16/29 A L 24-27 3/12/29 N W 34-17 2/11/30 A W 35-14 2/15/30 H W 37-36 1/31/31 H W 30-18 2/14/31 A W 34-23 1/30/32 A L 20-37 2/13/32 H W 24-18 1/30/32 A L 20-37 2/13/32 H W 24-18 1/31/33 H W 36-32 2/11/33 A W 31-24 2/15/30 H W 37-36 1/31/31 H W 30-18 2/14/31 A W 34-23 1/30/32 A L 20-37 2/13/32 H W 24-18 1/31/33 H W 36-32 2/11/33 A W 31-24 2/15/35 H W 33-27 2/13/34 A L 20-37 2/13/34 A L 32-37 3/4/37 N L 30-34 2/12/38 A L 20-24 2/6/36 (07) A W 36-34 2/21/36 H L 28-30 2/12/37 A L 32-37 3/4/37 N L 30-34 2/12/38 A L 20-24 2/6/36 (07) A W 36-34 2/21/36 H L 28-30 2/12/37 A L 32-37 3/4/37 N L 30-34 2/12/38 A L 20-24 2/6/36 (07) A W 36-34 2/21/36 H L 23-39 2/10/40 A W 50-44 2/21/36 H L 33-37 2/24/39 H W 41-38 2/10/44 H L 33-37 2/24/39 H W 36-32 2/11/37 A L 33-37 2/24/39 H W 36-34 2/25/38 H W 39-33 2/10/40 A W 50-44 2/21/36 H L 23-39 2/26/43 H W 31-39 2/26/44 N W 41-40 2/26/44				
■ 3/12/60 N L 59-74 ■ 3/15/63 N W 81-76 NEWBERRY Duke leads 1-0 1923 W 40-33 NORTH CAROLINA Duke trails 114-141 1/24/20 H L 25-36 3/1/20 A W 19-18 1/26/21 H W 25-22 2/23/21 H L 12-44 3/5/21 N L 18-55 2/4/22 A L 22-38 3/7/22 H L 23-29 2/3/23 H L 19-20 2/11/23 A L 32-35 1/31/24 A L 20-31 2/19/24 H L 20-23 1/24/25 H L 21-25 2/14/25 A L 18-34 1/23/26 A L 22-38 2/20/26 H L 21-44 1/31/27 H L 33-40 2/22/27 A L 21-35 2/4/28 A L 14-27 2/11/28 H L 23-32 2/21/29 H W 36-20 2/16/29 A L 24-27 3/2/29 H W 36-20 2/16/29 A L 24-27 3/2/29 H W 36-32 2/14/31 A W 34-17 2/11/30 A W 35-14 2/15/30 H W 37-36 1/31/31 H W 30-18 2/14/31 A W 34-23 1/30/32 A L 20-37 2/13/32 H W 24-18 1/31/33 H W 36-32 2/11/33 A W 31-24 2/15/35 H L 21-25 2/16/36 (07) A W 36-34 2/21/36 H L 21-25 2/16/35 A L 20-37 2/13/34 A L 21-25 2/16/35 A L 20-37 2/13/32 H W 24-18 1/31/33 H W 36-32 2/11/33 A W 31-24 2/15/35 H L 32-37 2/13/34 A L 21-25 2/16/35 A L 20-37 3/2/24/39 H W 41-38 2/10/40 A W 50-44 2/25/34 H L 33-37 2/24/39 H W 41-38 2/10/40 A W 50-44 2/25/34 H U 33-37 2/24/39 H W 41-40 2/26/43 A W 51-39 2/26/44 N W 41-40 2/26/44 N W 41-40 2/26/44 N W 44-27 1/20/45 A W 50-41 2/14/45 H L 38-50				
NEWBERRY Duke leads 1-0 1923				
Duke leads 1-0				
NORTH CAROLINA Duke trails 114-141 1/24/20	NEWBERRY			
NORTH CAROLINA Duke trails 114-141 1/24/20				
Duke trails 114-141	1923		W	40-33
1/24/20				
3/1/20 A W 19-18 1/26/21 H W 25-22 2/23/21 H L 12-44 3/5/21 N L 18-55 2/4/22 A L 22-38 3/7/22 H L 23-29 2/3/23 H L 19-20 2/17/23 A L 32-35 1/31/24 A L 20-31 2/19/24 H L 20-23 1/24/25 H L 21-25 2/14/25 A L 18-34 1/23/26 A L 22-38 2/20/26 H L 21-44 1/31/27 H L 33-40 1/23/26 A L 22-38 2/20/26 H L 21-44 1/31/27 H L 33-40 2/22/27 A L 21-35 2/4/28 A L 14-27 2/11/28 H L 23-32 2/2/29 H W 36-20 2/16/29 A L 24-27 3/2/29 H W 36-10 2/15/30 H W 37-36 1/31/31 H W 30-18 2/14/31 A W 34-23 1/30/32 A L 20-37 2/13/32 H W 24-18 1/31/33 H W 36-32 2/11/33 A W 31-24 2/3/34 A L 21-25 2/16/35 H L 20-37 2/13/34 A L 21-25 2/16/35 H L 20-37 2/13/34 A L 21-25 2/16/35 H L 20-37 2/13/37 H L 33-30 3/2/34 A L 21-25 2/16/35 H L 20-37 2/13/37 A L 35-31 3/2/37 A L 35-31 3/2/37 A L 35-31 2/2/37 A L 35-31 2/2/37 A L 35-31 2/2/37 A L 36-34 2/2/37 A				25-26
1/26/21				
2/23/21				
3/5/21 N L 18-55 2/4/22 A L 22-38 3/7/22 H L 23-29 2/3/23 H L 19-20 2/17/23 A L 32-35 1/31/24 A L 20-31 2/19/24 H L 20-23 1/24/25 H L 21-25 2/14/25 A L 18-34 1/23/26 A L 22-38 2/20/26 H L 21-44 1/31/27 H L 33-40 2/22/27 A L 21-35 2/4/28 A L 14-27 2/11/28 H L 23-32 2/21/29 H W 36-20 2/16/29 A L 24-27 3/2/29 N W 34-17 2/11/30 A W 35-14 2/15/30 H W 37-36 1/31/31 H W 30-18 2/14/31 A W 34-23 1/30/32 A L 20-37 2/13/32 H W 24-18 1/31/33 H W 36-32 2/11/33 A W 31-24 2/3/34 A L 21-25 2/16/35 H W 24-18 1/31/33 H W 36-32 2/11/33 A W 31-24 2/3/34 A L 21-25 2/16/35 H W 24-18 1/31/33 H W 36-32 2/11/33 A W 31-24 2/3/34 A L 21-25 2/16/35 H W 33-27 2/16/35 H W 33-27 2/16/35 H W 33-27 2/16/35 H W 33-27 2/16/35 H W 33-37 2/12/37 A L 32-37 3/4/37 N L 30-34 2/12/37 A L 32-37 3/4/37 N L 30-34 2/12/37 A L 32-37 3/4/37 N L 30-34 2/12/38 A L 24-34 2/2/5/38 H W 39-33 2/10/39 A L 32-37 3/4/37 N L 30-34 2/12/38 A L 32-37 3/4/39 H W 41-38 2/10/40 N L 23-39 2/17/41 A L 33-51 2/20/41 H W 35-33 2/27/41 N W 38-37 2/17/42 (0T) H W 41-40 2/10/44 H L 30-39 2/26/43 N W 51-39 2/26/44 N W 44-27 1/12/0/45 H L 38-50				
2/4/22 A L 22-38 3/7/22 H L 23-29 2/3/23 H L 19-20 2/17/23 A L 32-35 1/31/24 A L 20-31 2/19/24 H L 20-23 1/24/25 H L 21-25 2/14/25 A L 18-34 1/23/26 A L 22-38 2/20/26 H L 21-44 1/31/27 H L 33-40 2/22/27 A L 21-35 2/4/28 A L 14-27 2/11/28 H L 23-32 2/2/29 H W 36-20 2/16/29 A L 24-27 3/2/29 N W 34-17 2/1/30 A W 35-14 2/15/30 H W 37-36 1/3/31 H				
2/3/23 H L 19-20 2/17/23 A L 32-35 1/31/24 A L 20-31 2/19/24 H L 20-23 1/24/25 H L 21-25 2/14/25 A L 18-34 1/23/26 A L 22-38 2/20/26 H L 21-44 1/31/27 H L 33-40 2/22/27 A L 21-35 2/4/28 A L 14-27 2/11/28 H L 23-32 2/2/29 H W 36-20 2/16/29 A L 24-27 3/2/29 N W 35-14 2/15/30 H W 37-36 1/31/31 H W 30-18 2/14/31 A W 35-14 2/15/30 H W 37-36 1/31/31 H	2/4/22		L	
2/17/23 A L 32-35 1/31/24 A L 20-31 2/19/24 H L 20-31 1/24/25 H L 21-25 2/12/25 A L 18-34 1/23/26 A L 22-38 2/20/26 H L 21-44 1/31/27 H L 33-40 2/2/27 A L 21-35 2/14/28 A L 21-32 2/12/29 H W 36-20 2/16/29 A L 24-27 3/2/29 N W 35-14 2/15/30 H W 37-36 1/31/31 H W 30-18 2/14/31 A W 34-23 1/30/32 A L 20-37 2/13/32 H W 36-32 2/11/33 A W 31-24 2/3/34 A				
1/31/24 A L 20-31 2/19/24 H L 20-23 1/24/25 H L 21-25 2/14/25 A L 18-34 1/23/26 A L 22-38 2/20/26 H L 21-44 1/31/27 H L 33-40 2/22/27 A L 21-35 2/4/28 A L 21-35 2/4/28 H L 23-32 2/12/29 H W 36-20 2/16/29 A L 24-27 3/2/29 N W 34-17 2/11/30 A W 35-14 2/15/30 H W 37-36 1/31/31 H W 30-18 2/14/31 A W 34-23 1/30/32 A L 20-37 2/13/32 H W 24-18 1/31/33 H W 36-32 2/11/33 A W 31-24 2/15/36 H L 25-30 3/2/34 N W 21-18 2/3/34 A L 21-25 2/16/35 H W 33-27 2/16/35 H W 33-37 2/12/37 A L 36-34 2/12/37 A L 32-37 3/4/37 N L 30-34 2/12/37 A L 32-37 3/4/37 N L 30-34 2/12/38 A L 24-34 2/25/38 H W 39-33 2/10/39 A L 32-37 3/4/37 N L 30-34 2/12/38 A L 24-34 2/25/38 H W 39-33 2/10/39 A L 32-37 3/4/40 N L 33-37 2/24/40 H L 37-31 3/2/140 N L 33-37 2/24/40 H L 37-31 3/2/140 N L 33-37 2/2/4/40 H L 33-37				
2/19/24 H L 20-23 1/24/25 H L 21-25 2/14/25 A L 18-34 1/23/26 A L 22-38 2/20/26 H L 21-44 1/31/27 H L 33-40 2/22/27 A L 21-35 2/4/28 A L 14-27 2/11/28 H L 23-32 2/2/29 H W 36-20 2/16/29 A L 24-27 3/2/29 N W 34-17 2/13/30 A W 35-14 2/15/30 H W 37-36 1/31/31 H W 34-23 1/30/32 A L 20-37 2/13/32 H W 24-18 1/31/33 H W 34-23 1/31/33 H W 34-22 2/16/34 A				
1/24/25 H L 21-25 2/14/25 A L 18-34 1/23/26 A L 22-38 2/20/26 H L 21-44 1/31/27 H L 33-40 2/22/27 A L 21-35 2/4/28 A L 14-27 2/11/28 H L 23-32 2/2/29 H W 36-20 2/16/29 A L 24-27 3/2/29 N W 34-17 2/1/30 A W 35-14 2/15/30 H W 37-36 1/31/31 H W 30-18 2/14/31 A W 34-23 1/30/32 A L 20-37 2/13/32 H W 24-18 1/31/33 H W 36-32 2/11/33 A W 31-24 2/3/34 A L 21-25 2/16/35 A L 21-25 2/16/35 A L 20-24 2/6/36 (07) A W 36-34 2/21/36 H L 28-30 2/12/37 A L 35-41 2/25/37 H L 32-37 3/4/37 N L 30-34 2/21/38 A L 20-37 2/13/39 A L 32-37 3/4/37 N L 30-34 2/21/36 H L 28-30 2/12/37 A L 35-41 2/25/37 H L 32-37 3/4/37 N L 30-34 2/21/38 A L 24-34 2/21/38 A L 24-34 2/21/39 H W 41-38 2/21/39 A L 32-37 3/4/37 N L 30-34 2/21/38 A L 24-34 2/21/39 H W 31-38 2/10/40 A W 50-44 2/22/40 H L 27-31 3/2/40 N L 23-39 2/7/41 A L 33-51 2/20/41 H W 35-33 2/27/41 N W 38-37 2/7/42 A W 52-40 2/27/42 (07) H W 41-40 2/26/43 A W 51-39 2/26/43 H W 33-37 2/7/44 A W 41-40 2/10/44 H L 30-39 2/26/44 N W 41-40 2/10/44 H L 30-39 2/26/44 N W 41-27 1/20/45 A W 50-41 2/14/45 H L 38-50				
2/14/25 A L 18·34 1/23/26 A L 22·38 2/20/26 H L 21·44 1/31/27 H L 33·40 2/22/27 A L 21·35 2/4/28 A L 14·27 2/11/28 H L 23·32 2/2/29 H W 36·20 2/16/29 A L 24·27 3/2/29 N W 34·17 2/1/30 A W 35·14 2/15/30 H W 37·36 1/31/31 H W 34·23 2/13/31 H W 34·23 1/30/32 A L 20·37 2/13/32 H W 24·18 1/31/33 H W 34·23 1/13/33 H W 36·32 2/11/33 A W 31·24 2/3/34 A				
1/23/26 A L 22-38 2/20/26 H L 21-44 1/31/27 H L 33-40 2/22/27 A L 21-35 2/4/28 A L 14-27 2/11/28 H L 23-32 2/2/29 H W 36-20 2/16/29 A L 24-27 3/2/29 N W 34-17 2/1/30 A W 35-14 2/15/30 H W 37-36 1/31/31 H W 30-18 2/14/31 A W 34-23 1/30/32 A L 20-37 2/13/32 H W 24-18 1/31/32 H W 36-32 2/11/33 A W 31-24 2/3/34 A L 21-25 2/16/34 H L 25-30 3/2/34 N W 21-18 2/5/35 H W 33-27 2/16/35 A L 20-24 2/6/36 (07) A W 36-34 2/21/36 H L 28-30 2/12/37 A L 35-41 2/25/37 H L 32-37 3/4/37 N L 30-34 2/12/38 A L 24-34 2/22/38 H W 39-33 2/10/39 A L 32-37 3/4/37 N L 30-34 2/12/38 A L 24-34 2/25/38 H W 39-33 2/10/39 A L 32-37 2/24/39 H W 41-38 2/10/39 A L 32-37 2/24/39 H W 41-38 2/10/39 A L 32-37 2/24/39 H W 39-33 2/10/39 A L 32-37 2/24/39 H W 39-33 2/10/39 A L 32-37 2/24/39 H W 41-38 2/10/40 N L 23-39 2/17/41 A L 33-51 2/20/41 H W 35-33 2/17/42 A W 50-44 2/22/40 H L 37-31 3/2/40 N L 23-39 2/17/41 A L 33-51 2/20/41 H W 35-33 2/17/42 A W 50-44 2/27/42 (07) H W 41-40 2/16/43 A W 51-39 2/26/43 H W 43-24 1/18/44 H L 33-37 2/5/44 A W 41-40 2/10/44 H L 30-39 2/26/44 N W 44-27 1/20/45 A W 50-41 2/14/45 H L 38-50				
2/20/26 H L 21-44 1/31/27 H L 33-40 2/22/27 A L 21-35 2/4/28 A L 14-27 2/11/28 H L 23-32 2/12/29 H W 36-20 2/16/29 A L 24-27 3/2/29 N W 34-17 2/1/30 A W 35-14 2/15/30 H W 37-36 1/31/31 H W 30-18 2/14/31 A W 34-23 1/30/32 A L 20-37 2/13/32 H W 24-18 1/31/33 H W 36-32 2/11/33 A W 31-24 2/3/34 A L 21-25 2/16/34 H L 25-30 3/2/34 N W 21-18 2/5/35 H				
2/22/27 A L 21-35 2/4/28 A L 14-27 2/11/28 H L 23-32 2/2/29 H W 36-20 2/16/29 A L 24-27 3/2/29 N W 34-17 2/13/30 A W 35-14 2/15/30 H W 37-36 1/31/31 H W 30-18 2/14/31 A W 34-23 1/30/32 A L 20-37 2/13/32 H W 24-18 1/31/33 H W 36-32 2/11/33 A W 31-24 2/3/34 A L 21-25 3/2/34 N W 21-18 2/5/35 H W 33-27 2/16/35 A L 20-24 2/6/36 (07) A W 36-34 2/2/37 A			L	21-44
2/4/28 A L 14-27 2/11/28 H L 23-32 2/2/29 H W 36-20 2/16/29 A L 24-27 3/2/29 N W 35-14 2/15/30 A W 35-14 2/15/30 H W 37-36 1/31/31 H W 34-23 1/30/32 A L 20-37 2/13/32 H W 24-18 1/31/33 H W 36-32 2/11/33 A W 31-24 2/3/34 A L 21-23 3/2/34 H L 25-30 3/2/34 H L 25-30 3/2/34 H L 25-30 3/2/34 N 21-18 2/5/35 H W 36-34 2/16/35 A L 20-24 2/6/36 (07) A W	1/31/27	Н	L	33-40
Z/11/28 H L 23-32 2/2/29 H W 36-20 2/16/29 A L 24-27 3/2/29 N W 35-14 2/1/30 A W 35-14 2/15/30 H W 37-36 1/31/31 H W 30-18 2/14/31 A W 34-23 1/30/32 A L 20-37 2/13/32 H W 24-18 1/31/33 H W 36-32 2/11/33 A W 31-24 2/3/34 A L 21-25 2/16/34 H L 25-30 3/2/34 N W 21-18 2/5/35 H W 33-27 2/16/35 A L 20-24 2/6/36 (0T) A W 36-34 2/21/36 H L 28-30 2/12/37 A <td>2/22/27</td> <td>Α</td> <td>L</td> <td>21-35</td>	2/22/27	Α	L	21-35
2/2/29 H W 36-20 2/16/29 A L 24-27 3/2/29 N W 34-17 2/15/30 H W 37-36 1/31/31 H W 30-18 2/14/31 A W 34-23 1/30/32 A L 20-37 2/13/32 H W 24-18 1/31/33 H W 36-32 2/11/33 A W 31-24 2/3/34 A L 21-25 2/16/34 H L 25-30 3/2/34 N W 21-18 2/5/35 H W 33-27 2/16/35 A L 20-24 2/6/35 H W 36-34 2/12/37 A L 36-34 2/12/37 A L 32-37 2/12/37 A L 32-37 3/4/37 N				
2/16/29 A L 24-27 3/2/29 N W 34-17 2/1/30 A W 35-14 2/15/30 H W 37-36 1/31/31 H W 34-23 1/30/32 A L 20-37 2/13/32 H W 24-18 1/31/33 H W 36-32 2/11/33 A W 31-24 2/3/34 A L 21-25 2/16/34 H L 25-30 3/2/34 N W 21-18 2/5/35 H W 33-27 2/16/35 A L 20-24 2/6/36 (07) A W 36-34 2/12/37 A L 32-37 3/4/37 N L 30-34 2/12/38 A L 24-34 2/25/38 H W 39-33 2/10/39 A <td></td> <td></td> <td></td> <td></td>				
3/2/29 N W 34-17 2/1/30 A W 35-14 2/15/30 H W 37-36 1/31/31 H W 30-18 2/14/31 A W 34-23 1/30/32 A L 20-37 2/13/32 H W 24-18 1/31/33 H W 36-32 2/11/33 A W 31-24 2/33/34 A L 21-25 2/16/34 H L 25-30 3/2/34 N W 21-18 2/5/35 H W 33-27 2/16/35 A L 20-24 2/6/36 (07) A W 36-34 2/2/2/36 H L 28-30 2/12/37 A L 35-41 2/25/37 H L 32-37 3/4/37 N L 30-34 2/12/38 A L 24-34 2/12/38 H W 39-33 2/10/39 A L 32-37 2/24/39 H W 41-38 2/10/40 A W 50-44 2/22/40 H L 27-31 3/2/40 N L 23-39 2/17/41 A L 33-51 2/20/41 H W 35-33 2/27/41 N W 38-37 2/17/42 A W 52-40 2/27/42 (07) H W 41-40 2/26/43 A W 51-39 2/26/43 H W 39-32 2/26/43 H W 39-33 2/27/41 N W 38-37 2/17/42 A W 52-40 2/27/42 (07) H W 41-40 2/16/43 A W 51-39 2/26/43 H W 43-24 1/18/44 H L 33-37 2/26/44 N W 44-27 1/20/45 A W 50-41 2/16/44 N W 44-27 1/20/45 A W 50-41 2/16/45 H L 38-50				
Z/1/30 A W 35-14 2/15/30 H W 37-36 1/31/31 H W 30-18 2/14/31 A W 34-23 1/30/32 A L 20-37 2/13/32 H W 24-18 1/31/33 H W 36-32 2/11/33 A W 31-24 2/3/34 A L 21-25 3/2/34 H L 25-30 3/2/34 N W 21-18 2/5/35 H W 33-27 2/16/35 A L 20-24 2/6/36 OT A W 36-34 2/21/36 H L 28-30 2/12/37 A L 35-41 2/25/37 H L 36-34 2/12/36 H L 28-30 2/12/37 N L 30-34 2/12/38				
2/15/30 H W 37-36 1/31/31 H W 30-18 2/14/31 A W 34-23 1/30/32 A L 20-37 2/13/32 H W 24-18 1/31/33 H W 36-32 2/11/33 A W 31-24 2/3/34 A L 21-25 2/16/34 H L 25-30 3/2/34 N W 21-18 2/5/35 H W 33-27 2/16/35 A L 20-24 2/6/36 (0T) A W 36-34 2/21/36 H L 28-30 2/12/37 A L 32-37 2/2/37 H L 32-37 3/4/37 N L 30-34 2/12/38 A L 24-34 2/25/38 H W 39-33 2/10/39 A <td></td> <td></td> <td></td> <td></td>				
1/31/31				
1/30/32	1/31/31	Н	W	30-18
2/13/32 H W 24·18 1/31/33 H W 36·32 2/11/33 A W 31·24 2/3/34 A L 21·25 3/2/34 N W 21·18 2/5/35 H W 33·27 2/16/35 A L 20·24 2/16/35 A L 20·24 2/6/36 (07) A W 36·34 2/21/36 H L 28·30 2/12/37 A L 35·41 2/25/37 H L 30·34 2/12/38 A L 24·34 2/12/38 A L 24·34 2/10/39 A L 32·37 2/24/39 H W 50·44 2/22/40 H L 23·39 2/10/40 A W 50·44 2/20/41 H W 35·31 2/21/41 N<		Α	W	34-23
1/31/33 H W 36-32 2/11/33 A W 31-24 2/3/34 A L 21-25 2/16/34 H L 25-30 3/2/34 N W 21-18 2/5/35 H W 33-27 2/16/35 A L 20-24 2/6/36 (0T) A W 36-34 2/21/36 H L 28-30 2/12/37 A L 35-41 2/25/37 H L 32-37 3/4/37 N L 30-34 2/12/38 A L 24-34 2/12/38 A L 24-34 2/12/38 A L 24-34 2/12/38 A L 32-37 3/4/37 N L 30-34 2/12/38 A L 23-37 2/24/39 H W 39-33 2/10/39 A L 32-37 2/24/39 H W 41-38 2/10/40 A W 50-44 2/22/40 H L 27-31 3/2/40 N L 23-39 2/7/41 A L 33-51 2/20/41 H W 35-33 2/17/41 A L 33-51 2/20/41 H W 35-33 2/27/41 N W 38-37 2/7/42 A W 52-40 2/27/42 A W 52-40 2/2/1/42 A W 52-40 2/2/1/42 A W 51-39 2/26/43 A W 51-39 2/26/43 H W 43-24 1/18/44 H L 30-39 2/26/44 N W 44-27 1/20/45 A W 50-41 2/10/45 A W 50-41 2/14/45 H L 38-50				
2/11/33 A W 31-24 2/3/34 A L 21-25 2/16/34 H L 25-30 3/2/34 N W 21-18 2/5/35 H W 33-27 2/16/35 A L 20-24 2/16/36 A L 20-24 2/16/36 H L 28-30 2/12/36 H L 28-30 2/12/37 A L 35-41 2/12/37 H L 32-37 2/12/38 A L 24-34 2/25/38 H W 39-33 2/10/39 A L 32-37 2/24/39 H W 41-38 2/10/40 A W 50-44 2/22/40 H L 27-31 3/2/40 N L 23-39 2/17/41 A L 33-51 2/20/41 H				
2/3/34 A L 21-25 2/16/34 H L 25-30 3/2/34 N W 21-18 2/5/35 H W 33-27 2/16/35 A L 20-24 2/6/36 (0T) A W 36-34 2/21/36 H L 28-30 2/12/37 A L 32-37 2/12/37 H L 32-37 3/4/37 N L 30-34 2/12/38 A L 24-34 2/25/38 H W 39-33 2/10/39 A L 32-37 2/24/39 H W 41-38 2/10/40 A W 50-44 2/22/40 H L 27-31 3/2/40 N L 23-39 2/17/41 A L 33-51 2/20/41 H W 35-33 2/21/42 (0T) <td< td=""><td></td><td></td><td></td><td></td></td<>				
2/16/34 H L 25-30 3/2/34 N W 21-18 2/5/35 H W 33-27 2/16/35 A L 20-24 2/6/36 (07) A W 36-34 2/12/37 A L 38-34 2/12/37 A L 32-37 3/4/37 N L 30-34 2/12/38 A L 24-34 2/25/38 H W 39-33 2/10/39 A L 32-37 2/24/39 H W 41-38 2/10/40 A W 50-44 2/22/40 H L 27-31 3/2/40 N L 23-39 2/17/41 A L 33-51 2/20/41 H W 35-33 2/21/42 OT H W 35-33 2/21/43 A W 51-39 2/26/43<				
3/2/34 N W 21-18 2/5/35 H W 33-27 2/16/35 A L 20-24 2/6/36 (OT) A W 36-34 2/2/36 H L 28-30 2/12/37 A L 35-41 2/25/37 H L 32-37 3/4/37 N L 30-34 2/12/38 A L 24-34 2/12/38 H W 39-33 2/10/39 A L 32-37 2/24/39 H W 41-38 2/10/40 A W 50-44 2/22/40 H L 27-31 3/2/40 N L 23-39 2/7/41 A L 33-51 2/20/41 H W 35-33 2/27/41 N W 38-37 2/7/42 A W 55-40 2/27/42 (OT) H W 41-40 2/26/43 A W 51-39 2/26/43 H W 43-24 1/18/44 H L 33-37 2/5/44 A W 41-40 2/10/44 H L 30-39 2/26/44 N W 44-27 1/20/45 A W 50-41 2/10/45 H L 38-50				
2/5/35 H W 33-27 2/16/35 A L 20-24 2/6/36 (0T) A W 36-34 2/12/36 H L 28-30 2/12/37 A L 35-41 2/25/37 H L 32-37 3/4/37 N L 30-34 2/12/38 A L 24-34 2/25/38 H W 39-33 2/10/39 A L 32-37 2/24/39 H W 41-38 2/10/40 A W 50-44 2/22/40 H L 27-31 3/2/40 N L 23-39 2/17/41 A L 33-51 2/20/41 H W 35-33 2/17/41 N 38-37 2/17/42 A W 52-40 2/21/42 OT) H W 41-40 2/6/43 A				
2/16/35 A L 20-24 2/6/36 (0T) A W 36-34 2/12/36 H L 28-30 2/12/37 A L 35-41 2/25/37 H L 30-34 2/12/38 A L 24-34 2/25/38 H W 39-33 2/10/39 A L 32-37 2/24/39 H W 41-38 2/10/40 A W 50-44 2/22/40 H L 27-31 3/2/40 N L 23-39 2/7/41 A L 33-51 2/20/41 H W 35-33 2/17/41 A L 33-31 2/17/42 A W 52-40 2/21/42 OT H W 41-40 2/6/43 A W 51-39 2/26/43 H W 43-24 1/18/44				
2/6/36 (OT) A W 36·34 2/21/36 H L 28·30 2/12/37 A L 35·41 2/25/37 H L 32·37 3/4/37 N L 30·34 2/12/38 A L 24·34 2/25/38 H W 39·33 2/10/39 A L 32·37 2/24/39 H W 41·38 2/10/40 A W 50·44 2/22/40 H L 27·31 3/2/40 N L 23·39 2/17/41 A L 33·51 2/20/41 H W 35·33 2/17/41 A L 33·51 2/20/41 H W 35·33 2/17/42 A W 52·40 2/21/42 O H W 41·40 2/6/43 A W 51·39 2/26/43<				
2/21/36				
2/25/37		Н	L	28-30
3/4/37 N L 30·34 2/12/38 A L 24·34 2/25/38 H W 39·33 2/10/39 A L 32·37 2/24/39 H W 41·38 2/10/40 A W 50·44 2/22/40 H L 27·31 3/2/40 N L 23·39 2/77/41 A L 33·51 2/20/41 H W 35·33 2/277/41 N W 38·37 2/77/42 A W 52·40 2/27/42 A W 52·40 2/27/42 A W 51·39 2/26/43 A W 51·39 2/26/43 H W 43·24 1/18/44 H L 33·37 2/5/44 A W 41·40 2/10/44 H L 30·39 2/26/44 N W 44·27 1/20/45 A W 50·41 2/14/45 H L 38·50				
2/12/38 A L 24·34 2/25/38 H W 39·33 2/10/39 A L 32·37 2/24/39 H W 41·38 2/10/40 A W 50·44 2/22/40 H L 27·31 3/2/40 N L 23·39 2/7/41 A L 33·51 2/20/41 H W 35·33 2/7/42 A W 52·40 2/27/42 A W 52·40 2/26/43 A W 51·39 2/26/43 H W 43·24 1/18/44 H L 30·39 2/26/44 N W 41·40 2/10/44 H L 30·39 2/26/44 N W 44·27 1/20/45 A W 50·41 2/14/45 H L 38·50				
Z/25/38 H W 39·33 2/10/39 A L 32·37 2/24/39 H W 41·38 2/10/40 A W 50·44 2/22/40 H L 23·39 2/17/41 A L 33·51 2/20/41 H W 35·33 2/27/42 A W 52·40 2/27/42 A W 52·40 2/27/42 O H W 41·40 2/6/43 A W 51·39 2/26/43 H W 43·24 1/18/44 H L 33·37 2/5/44 A W 41·40 2/10/44 H L 30·39 2/26/44 N W 44·27 1/20/45 A W 50·41 2/14/45 H L 38·50				
2/10/39				
2/24/39 H W 41·38 2/10/40 A W 50·44 2/22/40 H L 27·31 3/2/40 N L 23·39 2/7/141 A L 33·51 2/20/41 H W 35·33 2/27/41 N W 38·37 2/7/42 A W 52·40 2/27/42(07) H W 41·40 2/26/43 A W 51·39 2/26/43 H W 43·24 1/18/44 H L 33·37 2/5/44 A W 41·40 2/10/44 H L 30·39 2/26/44 N W 44·27 1/20/45 A W 50·41 2/14/45 H L 38·50				
2/10/40				
2/22/40				
3/2/40 N L 23·39 2/7/41 A L 33·51 2/20/41 H W 35·33 2/27/42 A W 52·40 2/27/42 A W 52·40 2/6/43 A W 51·39 2/26/43 H W 43·24 1/18/44 H L 33·37 2/5/44 A W 41·40 2/10/44 H L 30·39 2/26/44 N W 44·27 1/20/45 A W 50·41 2/14/45 H L 38·50				
2/7/41				
2/27/41 N W 38-37 2/7/42 A W 52-40 2/27/42 (0T) H W 41-40 2/6/43 A W 51-39 2/26/43 H W 43-24 1/18/44 H L 33-37 2/5/44 A W 41-40 2/10/44 H L 30-39 2/26/44 N W 44-27 1/20/45 A W 50-41 2/14/45 H L 38-50				
2/7/42	2/20/41	Н	W	
2/27/42 (OT) H W 41-40 2/6/43 A W 51·39 2/26/43 H W 43·24 1/18/44 H L 33·37 2/5/44 A W 41·40 2/10/44 H L 30·39 2/26/44 N W 44·27 1/20/45 A W 50·41 2/14/45 H L 38·50				
2/6/43				
2/26/43 H W 43-24 1/18/44 H L 33-37 2/5/44 A W 41-40 2/10/44 H L 30-39 2/26/44 N W 44-27 1/20/45 A W 50-41 2/14/45 H L 38-50				
1/18/44 H L 33-37 2/5/44 A W 41-40 2/10/44 H L 30-39 2/26/44 N W 44-27 1/20/45 A W 50-41 2/14/45 H L 38-50				
2/5/44 A W 41-40 2/10/44 H L 30-39 2/26/44 N W 44-27 1/20/45 A W 50-41 2/14/45 H L 38-50				
2/10/44 H L 30·39 2/26/44 N W 44·27 1/20/45 A W 50·41 2/14/45 H L 38·50				
2/26/44 N W 44-27 1/20/45 A W 50-41 2/14/45 H L 38-50				
1/20/45 A W 50-41 2/14/45 H L 38-50				
2/14/45 H L 38-50				
2/24/4E N I 20 40	2/14/45		L	38-50
	2/24/45	N	L	38-49

1/9/46 (OT)	Α	W	51-46
2/16/46	Н	L	44-54
2/11/47	A	L	28-49
<u>2/28/47</u> 2/7/48	H A	L	47-57 42-48
2/27/48	Н	W	56-45
2/5/49	Α	L	34-64
2/25/49 12/29/49	H N	<u>L</u> L	40-64 52-59
2/17/50	A	Ĺ	55-58
2/24/50	Н	L	46-64
12/29/50	N	W	71-63
2/2/51 2/23/51	A H	L W	68-71 84-72
12/5/51	H	W	77-59
2/1/52	Α	W	73-66
2/29/52	H	W	94-64
2/6/53 2/27/53	A H	W	95-89 83-58
2/4/54	H	W	63-47
2/20/54	Α	W	67-63
12/29/54	N	L	52-65
2/4/55 2/25/55	A H	W	91-68 96-74
12/30/55	N	-"	64-74
2/4/56	Н	W	64-59
2/24/56	Α	L	65-73
12/28/56	N	L	71-87
<u>2/9/57</u> 3/1/57	A H	L	73-75 72-86
12/27/57	N	Ĺ	62-76
2/8/58	Α	W	91-75
2/28/58	Н	W	59-46
2/6/59 2/28/59	H A	L L	80-89 62-72
▲ 3/6/59	N	L	71-74
12/29/59	N	L	53-75
2/13/60	Α	L	58-84
2/27/60	H N	L W	50-75
<u>▲ 3/4/60</u> 12/31/60	N	L	71-69 71-76
2/4/61	Н	W	81-77
2/25/61 (OT)	Α	L	66-69
2/3/62	H	W	79-57
2/24/62 2/2/63	A	W	82-74 77-69
2/23/63	Н	W	106-93
1/11/64	Н	W	84-64
2/29/64	A	W	104-69
▲ 3/6/64 1/9/65	N H	W L	65-49 62-65
2/27/65	A	Ĺ	66-71
1/8/66	Α	W	88-77
2/26/66	H	W	77-63
▲ 3/4/66 1/7/67	N H	W	21-20 56-59
3/4/67	A	Ĺ	79-92
▲ 3/11/67	N	L	73-83
1/6/68	A	L	72-75
3/2/68 (30T) 1/4/69	H A	W L	87-86 70-94
3/1/69	Н	W	87-81
▲ 3/8/69	N	L	74-85
1/10/70	A	L	78-86
2/28/70	H N	W L	91-83 81-83
12/19/70 1/9/71	A	L	74-79
3/6/71	Н	W	92-83
• 3/25/71	N	L	67-73
1/22/72	H	W	76-74
3/4/72 ▲ 3/10/72	A N	L L	69-93 48-63
12/15/72	N	Ĺ	86-91
1/20/73	Α	L	71-82
3/3/73	Н	L	70-72
1/5/74 1/19/74	N H	L L	75-84 71-73
3/2/74 (OT)	A	L	92-96
1/3/75 (07)	N	W	99-96
2/12/75	A	L	70-78
3/1/75	Н	L	70-74
1/2/76	M	- 1	7/1-77
1/3/76 1/17/76	N H	L L	74-77 87-89
1/3/76 1/17/76 2/28/76	N H A	L L	74-77 87-89 71-91

	1/15/77	А	L	68-77
	2/26/77	Н	L	71-84
	12/2/77	N	L W	66-79 92-84
	1/14/78 2/25/78	H A	L	83-87
	12/2/78	N	W	78-68
	1/13/79	Α	L	68-74
_	2/24/79	H	W	47-40
_	3/3/79 12/1/79	N N	W	63-71 86-74
	1/12/80	H	L	67-82
	2/23/80	A	Ĺ	71-96
▲	2/29/80	N	W	75-61
	12/5/80	N	L	76-78
_	1/17/81 2/28/81 (<i>OT</i>)	A H	W	65-80 66-65
	1/16/82		L	63-73
	2/27/82	A	Ĺ	66-84
	1/22/83	Α	L	82-103
	3/5/83	H	_L	81-105
	1/21/84 3/3/84 (20T)	H A	<u>L</u> L	73-78 83-96
_	3/10/84	N	W	77-75
	1/19/85	Α	W	93-77
	3/2/85	Н	L	68-78
	1/18/86	A	L	92-95
	3/2/86 1/10/87	H	W L	82-74 77-85
	2/26/87	A	L	71-77
	1/21/88	A	W	70-69
	3/6/88	Н	W	96-81
▲	3/13/88	N	W	65-61
_	1/18/89 3/5/89	H A	W	71-91 88-86
_	3/12/89	N	L	74-77
_	1/17/90	A	Ĺ	60-79
	3/4/90	Н	L	75-87
	1/19/91	H	W	74-60
_	3/3/91 3/10/91	A N	W L	83-77 74-96
-	2/5/92	A	L	73-75
	3/8/92	Н	W	89-77
▲	3/15/92	N	W	94-74
	2/3/93	H	W	81-67
	3/7/93 2/3/94	A A	<u>L</u> L	69-83 78-89
	3/5/94	H	L	77-87
	2/2/95 (20T)	Н	Ĺ	100-102
	3/4/95	Α	L	86-99
	1/31/96	A	L	72-73
_	3/3/96 1/29/97	H H	L W	78-84 80-73
	3/2/97	A	- Ľ	85-91
	2/5/98	Α	L	73-97
	2/28/98	Н	W	77-75
A	3/8/98 1/27/99	N H	L W	68-83 89-77
	2/27/99	A	W	81-61
<u> </u>	3/7/99	N	W	96-73
	2/3/00 (OT)	Α	W	90-86
	3/4/00	H	W	90-76
	2/1/01 3/4/01	H A	L W	83-85 95-81
_	3/11/01	N	W	79-53
	1/31/02	Α	W	87-58
	3/3/02	Н	W	93-68
_	3/8/02	N	W	60-48
	2/5/03 3/9/03	H A	W L	83-74 79-82
<u> </u>	3/15/03	N	W	75-63
_	2/5/04 (OT)	A	W	83-81
_	3/6/04	Н	W	70-65
	2/9/05	Н	W	71-70
	3/6/05 2/7/06	A A	L W	73-75 87-83
	3/4/06	H	L	76-83
	2/7/07	Н	L	73-79
_	3/4/07	A	L	72-86
	2/6/08	A	W	89-78
	3/8/08 2/11/09	H	<u>L</u> L	68-76 87-101
	3/8/09	A	L	71-79
	2/10/10	Α	W	64-54
	3/6/10	Н	W	82-50

2/9/11	Н	W	79-7
3/5/11	Α	L	67-8
▲ 3/13/11	N	W	75-5
2/8/12	Α	W	85-8
3/3/12	Н	L	70-8
2/13/13	Н	W	73-6
3/9/13	Α	W	69-5
2/20/14	Α	L	66-7
3/8/14	Н	W	93-8
2/18/15 (OT)	Н	W	92-9
3/7/15	Α	W	84-7
2/17/16	Α	W	74-7
3/5/16	Н	L	72-7
2/9/17	Н	W	86-7
3/4/17	Α	L	83-9
▲ 3/10/17	N	W	93-8
2/8/18	Α	L	78-8
3/3/18	Н	W	74-6
3/9/18	N	L	69-7
2/20/19	Н	L	72-8
3/9/19	Α	L	70-7
▲ 3/15/19	N	W	74-7
2/8/20 (OT)	Α	W	98-9
3/7/20	Н	W	89-7
2/6/21	Н	L	87-9
3/6/21	Α	L	73-9
t Cameron Indoor:	Duke I	eads 46-	38
t Dean E. Smith Cei	nter: Di	uke trails	16-20
ACC Tournament:	Duke I	eads 14-9)
ongest Duke win str	eak: 8 (2/23/51-2/	(20/54)
ongest UNC win stre	ak: 16 (2/23/21-2/	(11/28)
liggest Duke win: 10)4-69 (2/29/64)	
liggest Duke loss: 1	9-55 (3,	/5/1921)	
Ouke under Mike Kra	zyzews	ki: 49-46	

NORTH CAROLINA A&I					
Н	W	79-69			
Н	W	99-56			
Α	W	101-66			
Н	W	88-53			
Н	W	101-60			
Н	W	108-73			
Н	W	93-51			
N	W	91-57			
	H H A H H	H W H W H W H W H W H W			

NORTH CAROLINA ASHEVILLE Duke leads 2-0					
12/17/08	Н	W	99-56		
11/18/13	Н	W	91-55		

NORTH CAROLINA CENTRAL						
Duke leads 1-0						
11/9/07	Н	W	121-56			

NORTH CAROLINA GREENSBORO Duke leads 10-0 11/29/95 71-57 1/15/97 W 87-49 12/3/97 Н W 93-37 12/30/98 Н W 104-58 11/27/04 12/31/05 98-44 102-69 75-48 96-62 11/16/06 Н W 11/13/09 12/29/10 H W Α W 108-62 12/19/11

MEDIA GUIDE

1913 1914 1914 (0T) 1915 2/23/16 2/26/16 1917 1917 1918 1918 1918 1918 1918 1918		STATE W L W W W W W W W U L W W L L W W W W	31-28 13-26 22-18 32-14 35-21 33-25 46-27 28-17 31-24 25-27 32-24 14-16 2-0 35-26 18-28 22-19 28-22 25-24 33-11 34-27 23-19 23-28 32-27 31-20 35-23 32-15 22-29 27-28 24-32 22-36 23-29 32-29 27-37 26-40 32-22 35-43 35-31 33-26 19-24 23-26 28-18 25-21
2/9/12 2/9/12 2/24/12 1913 1913 1913 1914 1914 (0T) 1915 1915 2/23/16 2/26/16 1917 1917 1917 1918 1918 1918 1918 2/4/19 2/11/19 1920 1920 1920 1921 1921 1/21/22 3/1/22 1923 1923 1924 1924 1/17/25 1926 1/30/26 1927 1928 2/20/28 1929 1929 1929 1930 1930 1931 1931 1931 1931 1931 193	A A H H H A A A H H H A A A H H H A A A A H H H A A A A H H H A A A A H H H A A A A H H A A A A A H H A A A A A H H A A A A A H H A A A A A H H A A A A A H H A A A A A A H H A A A A A A A A H H A	L W W W W L L L W W W W L L L L W W W W	13-26 22-18 32-14 35-21 33-25 34-62-7 28-17 31-24 25-27 32-24 14-16 2-0 35-26 18-28 10-15 18-28 22-19 28-22 25-24 33-11 34-27 23-19 23-28 32-27 31-20 35-23 32-15 22-29 27-28 24-32 22-36 23-29 27-37 26-40 32-22 35-43 35-31 33-26 19-24 23-26 28-18
2/24/12 1913 1913 1914 1914 (07) 1915 1915 1915 2/23/16 2/26/16 1917 1917 1918 1918 1918 1918 1918 1918	H H H H A A A H H H A A A H H H H H H H	L W W W W L L L W W W W L L L L W W W W	13-26 22-18 32-14 35-21 33-25 34-62-7 28-17 31-24 25-27 32-24 14-16 2-0 35-26 18-28 10-15 18-28 22-19 28-22 25-24 33-11 34-27 23-19 23-28 32-27 31-20 35-23 32-15 22-29 27-28 24-32 22-36 23-29 27-37 26-40 32-22 35-43 35-31 33-26 19-24 23-26 28-18
1913 1913 1913 1913 1914 1914 (0T) 1915 1915 1915 2/23/16 2/26/16 1917 1917 1918 1918 1918 1918 1918 1918	H H H H A A A H H H A A A H H H H H H H	W W W W L L W W W W L L L L W W W W L L L L L W	22-18 32-14 35-21 33-25 46-27 28-17 31-24 25-27 32-24 14-16 2-0 35-26 18-28 10-15 18-28 22-19 28-22 25-24 33-11 34-27 23-19 23-28 32-27 31-20 35-23 32-15 22-29 27-37 26-40 32-22 35-43 35-31 33-26 19-24 23-26 28-18
1913 1914 1914 (0T) 1915 2/23/16 2/26/16 1917 1917 1918 1918 1918 1918 1918 1918	H H H H A A A H H H A A A H H H H H H H	W W W W L L L L W W L L L L W W L L L L	32-14 35-21 33-25 46-27 28-17 31-24 25-27 32-24 14-16 2-0 35-26 18-28 10-15 18-28 22-19 28-22 25-24 33-11 34-27 23-19 23-28 32-27 31-20 35-23 32-15 22-29 27-38 24-32 22-36 23-29 27-37 26-40 32-22 35-43 35-31 33-26 19-24 23-26 28-18
1914 (0T) 1915 1915 1915 1915 2/23/16 2/26/16 1917 1917 1917 1918 1918 1918 1918 1918	H H H A A A H H H H H H H H H H H H H H	W W W U L L L W W W W W L L L L L W W W W	33-25 46-27 28-17 31-24 14-16 2-0 35-26 18-28 10-15 18-28 22-19 28-22 25-24 33-11 34-27 23-19 23-28 32-25 35-23 32-15 22-29 27-28 24-32 22-36 23-29 27-37 26-40 35-31 33-26 19-24 23-26 28-18
1915 1915 1915 2/23/16 2/26/16 1917 1917 1917 1918 1918 1918 1918 2/4/19 2/11/19 1920 1920 1921 1921 1/21/22 3/1/22 1923 1923 1924 1924 1/17/25 1926 1/30/26 1927 1928 2/20/28 1929 1929 1929 1929 1929 1929 1929 19	A A A H H A A A H H H A A A A H H H A	W W W L L L L L W W W W W L L L L L W	46-27 28-17 31-24 25-27 31-24 14-16 2-0 35-26 18-28 10-15 18-28 22-19 28-22 25-24 33-11 34-27 23-19 23-28 32-27 31-20 35-23 32-15 22-29 27-28 24-32 22-36 23-29 32-29 27-37 26-40 32-22 35-43 35-31 33-26 19-24 23-26 28-18
1915 2/23/16 2/25/16 1917 1917 1918 1918 1918 1918 1918 1919 1920 1920 1920 1921 1921 1921 1921	A A H H A A A H H H H H H H H H H H H H	W W L L W W W W L L L L W W L L L L W W L L L L W	28-17 31-24 25-27 32-24 14-16 2-0 35-26 18-28 10-15 18-28 22-19 28-22 25-24 33-11 34-27 23-19 35-23 32-15 22-29 27-28 24-32 22-36 23-29 32-29 27-37 26-40 32-22 35-43 35-31 33-26 19-24 23-26 28-18
2/23/16 2/26/16 1917 1917 1918 1918 1918 1918 1918 1918	A A H H A A A H H H H H H H H H H H H H	W L L L L W W W W L L L L W W L L L L W	31-24 25-27 32-24 14-16 2-0 35-26 18-28 10-15 18-28 22-19 28-22 25-24 33-11 34-27 23-19 23-28 32-27 31-20 35-23 32-15 22-29 27-28 24-32 22-36 23-29 32-27 33-29 32-27 33-37 24-32 23-36 23-37 33
2/26/16 1917 1917 1917 1918 1918 1918 1918 1918	A A H H A A A H H H H H H H H H H H H H		25-27 32-24 14-16 2-0 35-26 18-28 10-15 18-28 22-19 28-22 25-24 33-11 34-27 23-19 23-28 32-27 31-20 35-23 32-15 22-29 27-37 22-36 23-29 27-37 26-40 32-22 35-43 35-31 33-26 19-24 23-26 28-18
1917 1917 1917 1918 1918 1918 1918 1918	H H A H A H H	L W W U L L L L W W W W W L L L L L W W W W	32-24 14-16 2-0 35-26 18-28 10-15 18-28 22-19 28-22 25-24 33-11 34-27 23-19 23-28 32-27 31-20 35-23 32-15 22-29 27-28 24-32 22-36 23-29 27-37 26-40 32-22 35-43 35-31 33-26 19-24 23-26 28-18
1917 1918 1918 1918 1918 1918 2/4/19 2/11/19 1920 1920 1921 1921 1/21/22 3/1/22 1923 1923 1924 1924 1924 1/17/25 1926 1/30/26 1927 1927 1928 2/20/28 1929 1929 1929 1929 1929 1929 1929 19	H H A H A H H	W W L L W W W W L L L L W W W L L L L W	2-0 35-26 18-28 10-15 18-28 22-19 28-22 25-24 33-11 34-27 23-19 23-28 32-27 31-20 35-23 32-15 22-29 27-28 24-32 22-36 23-29 32-29 32-29 32-29 32-29 32-29 32-29 32-36 32
1918 1918 1918 1918 1918 1918 1918 1918	H H A H A H H	W L L W W W W L L L L W W L L L W W W W	35-26 18-28 10-15 18-28 22-19 28-22 25-24 33-11 34-27 23-19 33-23 32-15 22-29 27-28 24-32 22-36 23-29 32-29 27-37 26-40 32-22 35-43 35-31 33-26 19-24 23-26 28-18
1918 1918 1918 2/4/19 2/11/19 1920 1920 1921 1921 1921 1/21/22 3/1/22 1923 1924 1924 1924 1/17/25 1926 1/30/26 1927 1928 2/20/28 1929 1930 1930 1931 1931 1931 1931 1/23/32 2/16/32 1/21/33 2/14/33 1/17/34 2/24/34 1/15/35 2/23/35 1/25/36 1/25/36 1/25/36 1/25/36 1/23/37 2/20/37 (07) 2/2/38 2/19/38 3/3/38 1/31/39 2/10/39 3/1/39 2/1/40 2/19/40	H H A H A H H		18-28 10-15 18-28 22-19 28-22 25-24 33-11 34-27 23-19 23-28 32-27 31-20 35-23 32-15 22-29 27-28 24-32 22-36 23-29 32-27 32-29 32-29 32-29 32-29 32-30 32-31 33-31 33-31 33-31 33-36 19-24 23-26 28-18
1918 2/4/19 2/11/19 1920 1920 1921 1921 1921 1/21/22 3/1/22 1923 1924 1924 1/17/25 1926 1/30/26 1/30/26 1927 1927 1928 2/20/28 1929 1929 1930 1930 1931 1931 1931 1/23/32 2/16/32 1/21/33 2/14/33 2/14/33 1/17/34 2/24/34 1/15/35 2/23/35 1/25/36 2/25/36 1/23/37 2/20/37 (07) 2/2/38 2/19/38 3/3/38 1/31/39 2/10/39 3/1/39 2/1/40 2/19/40	H H A H A H H		10-15 18-28 22-19 28-22 25-24 33-11 34-27 23-19 23-28 32-27 31-20 35-23 32-15 22-29 27-28 24-32 22-36 23-29 27-37 35-31 33-26 19-24 23-26 28-18
2/4/19 2/11/19 1920 1920 1920 1921 1921 1/21/22 3/1/22 1923 1923 1924 1924 1/17/25 1926 1/30/26 1927 1927 1928 2/20/28 1929 1929 1929 1930 1930 1931 1931 1/23/32 2/16/32 1/21/33 2/14/33 1/17/34 2/24/34 1/15/35 2/23/35 1/25/36 2/25/36 2/25/36 2/25/36 1/23/37 2/20/37 (0T) 2/2/38 2/19/38 3/3/38 1/31/39 2/1/40 2/19/40	H H A H A H H	L W W W W W W W W U L L L L L L W L W W W W	18-28 22-19 28-22 25-24 33-11 34-27 23-19 23-28 32-27 31-20 35-23 32-15 22-29 27-28 24-32 22-36 23-29 32-29 32-29 32-29 32-29 33-35-31 33-26 19-24 23-26 28-18
1920 1920 1921 1921 1921 1921 1921 1/21/22 3/1/22 1923 1924 1924 1/17/25 1926 1/30/26 1927 1927 1927 1928 2/20/28 1929 1929 1929 1929 1930 1930 1931 1/23/32 2/16/32 1/21/33 2/14/33 1/17/34 2/24/34 1/15/35 2/23/35 1/25/36 1/23/37 2/20/37 (07) 2/2/38 2/19/38 3/3/38 1/31/39 2/10/39 3/1/39 2/1/40 2/19/40	H A H A A H H	W W W W W W L L L L W W L L L W W L L W	28-22 25-24 33-11 34-27 23-19 23-28 32-27 31-20 35-23 32-15 22-29 27-28 24-32 22-36 23-29 32-29 32-29 32-29 32-37 32-43 35-31 33-26 19-24 23-26 28-18
1920 1921 1921 1921 1921 1/21/22 3/1/22 1923 1924 1924 1924 1/17/25 1926 1/30/26 1927 1928 2/20/28 1929 1929 1929 1929 1930 1930 1930 1931 1/23/32 2/16/32 1/21/33 2/14/33 1/17/34 2/24/34 1/15/35 2/23/35 1/25/36 2/25/36 1/23/37 2/20/37 (0T) 2/2/38 2/19/38 3/3/38 1/31/39 2/10/39 3/1/39 2/1/40 2/19/40	A H A A H H	W W W W W L L L L W L L L W W L L W	25-24 33-11 34-27 23-19 23-28 32-27 31-20 35-23 32-15 22-29 27-28 24-32 22-36 23-29 32-29 32-27 32-27 32-37 26-40 32-32 35-31 33-36 19-24 23-26 28-18
1921 1921 1921 1/21/22 3/1/22 3/1/22 1923 1924 1924 1924 1/17/25 1926 1/30/26 1927 1927 1928 2/20/28 1929 1929 1930 1930 1931 1931 1/23/32 2/16/32 1/21/33 2/14/33 1/17/34 2/24/34 1/15/35 2/23/35 1/25/36 1/25/36 1/25/36 1/23/37 2/20/37 (0T) 2/2/38 2/19/38 3/3/38 1/31/39 2/1/40 2/19/40	H A A H H A	W W W W W L L L L W W L L L W W L L W	33-11 34-27 23-19 23-28 32-27 31-20 35-23 32-15 22-29 27-28 24-32 22-36 23-29 32-29 27-37 26-40 32-22 35-43 35-31 33-26 19-26 28-18
1921 1/21/22 3/1/22 1923 1923 1924 1924 1924 1/17/25 1926 1/30/26 1927 1927 1928 2/20/28 1929 1929 1930 1930 1931 1931 1931 1/23/32 2/16/32 1/21/33 2/14/33 1/17/34 2/24/34 1/15/35 2/23/35 1/25/36 2/25/36 1/23/37 2/20/37 (0T) 2/2/38 2/19/38 3/3/38 1/31/39 2/10/39 3/1/39 2/1/40 2/19/40	A A H H	W W L L L L L L W W W W W W W W W W W W	34-27 23-19 23-28 32-27 31-20 35-23 32-15 22-29 27-28 24-32 22-36 23-29 27-37 26-40 32-22 35-43 35-31 33-26 19-24 23-26 28-18
1/21/22 3/1/22 1923 1923 1924 1924 1924 1/17/25 1926 1/30/26 1927 1928 2/20/28 1929 1929 1929 1930 1930 1931 1/23/32 2/16/32 1/21/33 2/14/33 1/17/34 2/24/34 1/15/35 2/23/35 1/25/36 2/25/36 2/25/36 1/23/37 2/20/37 (0T) 2/2/38 2/19/38 3/3/38 1/31/39 2/10/39 3/1/39 2/1/40 2/19/40	H A N	W L W W W L L L W W L L W W W W W W W W	23-19 23-28 32-27 31-20 35-23 32-15 22-29 27-28 24-32 22-36 23-29 32-29 32-29 32-29 32-29 35-43 35-31 33-26 19-24 23-26 28-18
3/1/22 1923 1924 1924 1924 1924 1/17/25 1926 1/30/26 1927 1928 2/20/28 1929 1929 1929 1929 1930 1930 1931 1/23/32 2/16/32 1/21/33 2/14/33 1/17/34 2/24/34 1/15/35 2/25/36 2/25/36 2/25/36 2/25/36 1/23/37 2/20/37 (0T) 2/2/38 2/19/38 3/3/38 1/31/39 2/10/39 3/1/39 2/1/40 2/19/40	H A	W W W U L L L L L W U U W W W W W W W W	23-28 32-27 31-20 35-23 32-15 22-29 27-28 24-32 22-36 23-29 32-29 32-29 32-29 32-23 35-43 35-31 33-26 19-24
1923 1924 1924 1924 1924 1/17/25 1926 1/30/26 1927 1928 2/20/28 1929 1929 1929 1930 1930 1931 1931 1/23/32 2/16/32 1/16/32 1/17/34 2/24/34 1/15/35 2/25/36 1/25/36 2/25/36 1/23/37 2/20/37 (0T) 2/2/38 3/3/38 1/31/39 2/20/39 3/1/39 2/1/40 2/19/40	H A N	W W W L L W W L L W W W W W W W	32-27 31-20 35-23 32-15 22-29 27-28 24-32 22-36 23-29 32-29 32-29 32-29 32-29 32-37 32-21 35-43 35-31 33-26 19-24 23-26 28-18
1924 1924 1924 1/17/25 1926 1/30/26 1927 1927 1928 2/20/28 1929 1929 1930 1930 1931 1931 1/23/32 2/16/32 1/21/33 2/14/33 1/17/34 2/24/34 1/15/35 2/23/35 1/25/36 2/25/36 1/25/36 1/23/37 2/20/37 (0T) 2/2/38 3/3/38 1/31/39 2/10/39 3/1/39 2/19/40	A N	W W L L W W L L W W W W W W W	35-23 32-15 22-29 27-28 24-32 22-36 23-29 32-29 27-37 26-40 32-22 35-43 35-31 33-26 19-24 23-26 28-18
1924 1/17/25 1926 1/30/26 1927 1927 1928 2/20/28 1929 1929 1929 1930 1930 1931 1931 1/23/32 2/16/32 1/21/33 2/14/33 1/17/34 2/24/34 1/15/35 2/23/35 1/25/36 2/25/36 1/23/37 2/20/37 (0T) 2/2/38 2/19/38 3/3/38 1/31/39 2/1/40 2/19/40	A N	W L L L W L L W L W U U W W W W W	32·15 22·29 27·28 24·32 22·36 23·29 32·29 27·37 26·40 32·22 35·43 35·31 33·26 19·24 23·26 28·18
1/17/25 1926 1/30/26 1927 1928 2/20/28 1929 1929 1929 1929 1930 1930 1931 1/23/32 2/16/32 1/21/33 2/14/33 1/17/34 2/24/34 1/15/35 2/25/36 2/25/36 2/25/36 1/23/37 2/20/37 (0T) 2/2/38 2/19/38 3/3/38 1/31/39 2/20/39 3/1/39 2/1/40 2/19/40	N H	L L L W L U W U U W W W W W W W	22-29 27-28 24-32 22-36 23-29 32-29 27-37 26-40 32-22 35-31 35-31 33-26 19-24 23-26 28-18
1926 1/30/26 1927 1927 1928 2/20/28 1929 1929 1929 1930 1931 1931 1/23/32 2/16/32 1/17/34 2/24/34 1/15/35 2/23/35 1/25/36 2/25/36 1/23/37 2/20/37 (0T) 2/2/38 3/3/38 1/31/39 2/20/39 3/1/39 2/1/40 2/19/40	N H	L L L W L L W L W U U W W W W W	27-28 24-32 22-36 23-29 32-29 27-37 26-40 32-22 35-33 35-31 33-26 19-24 23-26 28-18
1/30/26 1927 1927 1928 2/20/28 1929 1929 1929 1930 1931 1931 1/23/32 2/16/32 1/21/33 2/14/33 1/17/34 2/24/34 1/15/35 2/23/35 1/25/36 1/23/37 2/20/37 (0T) 2/2/38 2/19/38 3/3/38 1/31/39 2/10/39 2/1/40 2/19/40	Н	L L W L W L W U U W W W W W	24-32 22-36 23-29 32-29 27-37 26-40 32-22 35-43 35-31 33-26 19-24 23-26 28-18
1927 1928 2/20/28 1929 1929 1929 1930 1930 1931 1931 1931 1/23/32 2/16/32 1/21/33 2/14/33 2/14/33 1/17/34 2/24/34 1/15/35 2/23/35 1/25/36 2/25/36 2/25/36 2/25/36 1/23/37 2/20/37 (0T) 2/2/38 3/3/38 1/31/39 2/20/39 3/1/39 2/1/40 2/19/40	Н	L W L W L W W W W W W W	23-29 32-29 27-37 26-40 32-22 35-43 35-31 33-26 19-24 23-26 28-18
1928 2/20/28 1929 1929 1930 1930 1931 1931 1931 1/23/32 2/16/32 1/21/33 2/14/33 1/17/34 2/24/34 1/15/35 2/23/35 1/25/36 2/25/36 2/25/36 2/25/36 1/23/37 2/20/37 (0T) 2/2/38 2/19/38 3/3/38 1/31/39 2/20/39 3/1/39 2/1/40 2/19/40	Н	W L W W L W W W W W	32-29 27-37 26-40 32-22 35-43 35-31 33-26 19-24 23-26 28-18
2/20/28 1929 1929 1929 1930 1930 1931 1931 1/23/32 2/16/32 1/17/34 2/24/34 1/15/35 2/23/35 1/25/36 2/25/36 1/23/37 2/20/37 (0T) 2/2/38 3/3/38 1/31/39 2/20/39 3/1/39 2/19/40	Н	L W L W W W W W W W	27-37 26-40 32-22 35-43 35-31 33-26 19-24 23-26 28-18
1929 1929 1929 1930 1930 1931 1931 1/23/32 2/16/32 1/21/33 2/14/33 1/17/34 2/24/34 1/15/35 2/23/35 1/25/36 1/23/37 2/20/37 (0T) 2/2/38 3/3/38 1/31/39 2/20/39 3/1/39 2/19/40	Н	L W L W W L L W	26-40 32-22 35-43 35-31 33-26 19-24 23-26 28-18
1929 1929 1930 1930 1931 1931 1/23/32 2/16/32 1/21/33 2/14/33 1/17/34 2/24/34 1/15/35 2/23/35 1/25/36 1/23/37 2/20/37 (0T) 2/2/38 3/3/38 1/31/39 2/20/39 3/1/39 2/1/40	Н	W L W W L L W W	32-22 35-43 35-31 33-26 19-24 23-26 28-18
1929 1930 1930 1931 1931 1931 1/23/32 2/16/32 1/21/33 2/14/33 1/17/34 2/24/34 1/15/35 2/23/35 1/25/36 2/25/36 2/25/36 2/25/36 1/23/37 2/20/37 (0T) 2/2/38 2/19/38 3/3/38 1/31/39 2/20/39 3/1/39 2/1/40 2/19/40	Н	L W W L L W	35-43 35-31 33-26 19-24 23-26 28-18
1930 1930 1931 1931 1/23/32 2/16/32 1/21/33 2/14/33 1/17/34 2/24/34 1/15/35 2/23/35 1/25/36 2/25/36 2/25/36 2/25/36 2/25/36 1/23/37 2/20/37 (0T) 2/2/38 2/19/38 3/3/38 1/31/39 2/20/39 3/1/39 2/1/40 2/19/40		W L L W W	35-31 33-26 19-24 23-26 28-18
1931 1931 1/23/32 2/16/32 1/21/33 2/14/33 1/17/34 2/24/34 1/15/35 2/23/35 1/25/36 2/25		L U W W	19-24 23-26 28-18
1931 1/23/32 2/16/32 1/21/33 2/14/33 1/17/34 2/24/34 1/15/35 2/23/35 1/25/36 2/25/36 1/23/37 2/20/37 (0T) 2/2/38 2/19/38 3/3/38 1/31/39 2/20/39 3/1/39 2/1/40 2/19/40		W W W	23-26 28-18
1/23/32 2/16/32 1/21/33 2/14/33 1/17/34 2/24/34 1/15/35 2/23/35 1/25/36 1/23/37 2/20/37 (0T) 2/2/38 2/19/38 3/3/38 1/31/39 2/20/39 3/1/39 2/1/40		W W	28-18
2/16/32 1/21/33 2/14/33 1/17/34 2/24/34 1/15/35 2/23/35 1/25/36 2/25/36 2/25/36 2/25/36 2/25/36 2/25/36 1/23/37 2/20/37 (0T) 2/2/38 2/19/38 3/3/38 1/31/39 2/20/39 3/1/39 2/1/40 2/19/40		W	
1/21/33 2/14/33 1/17/34 2/24/34 1/15/35 2/23/35 1/25/36 2/25/36 1/23/37 2/20/37 (0T) 2/2/38 2/19/38 3/3/38 1/31/39 2/20/39 3/1/39 2/1/40 2/19/40		W	
1/17/34 2/24/34 1/15/35 2/23/35 1/25/36 2/25/36 1/23/37 2/20/37 (0T) 2/2/38 2/19/38 3/3/38 1/31/39 2/20/39 3/1/39 2/1/40 2/19/40	Α	L	36-29
2/24/34 1/15/35 2/23/35 1/25/36 2/25/36 2/25/36 1/23/37 2/20/37 (0T) 2/2/38 2/19/38 3/3/38 1/31/39 2/20/39 3/1/39 2/1/40 2/19/40	Н		28-40
1/15/35 2/23/35 1/25/36 2/25/36 1/23/37 2/20/37 (0T) 2/2/38 2/19/38 3/3/38 1/31/39 2/20/39 3/1/39 2/1/40 2/19/40	A	W	33-29
2/23/35 1/25/36 2/25/36 1/23/37 2/20/37 (0T) 2/2/38 2/19/38 3/3/38 1/31/39 2/20/39 3/1/39 2/1/40 2/19/40	H A	W L	41-34 25-28
1/25/36 2/25/36 1/23/37 2/20/37 (0T) 2/2/38 2/19/38 3/3/38 1/31/39 2/20/39 3/1/39 2/1/40 2/19/40	H H	W	35-28
2/25/36 1/23/37 2/20/37 (0T) 2/2/38 2/19/38 3/3/38 1/31/39 2/20/39 3/1/39 2/1/40 2/19/40	A	L	33-36
2/20/37 (0T) 2/2/38 2/19/38 3/3/38 1/31/39 2/20/39 3/1/39 2/1/40 2/19/40	Н	L	29-32
2/2/38 2/19/38 3/3/38 1/31/39 2/20/39 3/1/39 2/1/40 2/19/40	Α	L	27-30
2/19/38 3/3/38 1/31/39 2/20/39 3/1/39 2/1/40 2/19/40	H	W	36-33
3/3/38 1/31/39 2/20/39 3/1/39 2/1/40 2/19/40	A	W	40-28
1/31/39 2/20/39 3/1/39 2/1/40 2/19/40	H N	L W	45-49 44-33
2/20/39 3/1/39 2/1/40 2/19/40	H	W	43-37
2/1/40 2/19/40	Α	W	29-26
2/19/40	N	L	39-40
	A	W	57-27
1/30/41	H	W	46-37 38-39
2/17/41	H A	L W	44-37
	<u>п</u> Н	W	40-28
	A	W	53-48
3/7/42	N	W	45-34
	Н	W	60-47
	A	W	53-32
	A H	W	60-36 53-32
	н_ N	W	40-32
		W	48-38
	Н	W	47-40
	H A	W	46-34
	A A		56-33
	A A H	W	4400
	A A H	W	44-38
	A H N	W	60-53
	A A H	W	
3/6/48	A H N H	W W L	60-53 57-83

	3 DA	N	ET.	BALL					
	1/15/49	Н	L	52-53		12/6/80	N	L	60-74
	2/11/49	Α	L	44-47		1/21/81	Α	W	56-47
	1/7/50	Н	W	58-55	_	2/19/81	Н	L	51-52
	2/14/50	Α	L	50-68	_	1/20/82	Н	W	49-48
	3/4/50	Н	L	47-67	_	2/16/82	Α	L	56-72
	1/6/51 (OT)	Н	L	71-77	_	1/26/83	Α	L	79-94
	2/10/51	Α	L	65-75	_	2/23/83	Н	L	79-96
	3/3/51	N	L	63-67	_	1/26/84	Н	L	76-79
	1/5/52 (20T)	Н	L	70-72	_	2/23/84 (OT)	Α	W	73-70
	2/12/52	Α	W	71-58	_	1/23/85	Α	L	71-89
	3/8/52	N	L	68-77	_	2/20/85	Н	L	66-70
	1/10/53	Н	L	64-82	_	1/11/86	Н	W	74-64
	2/14/53	Α	W	84-82	_	2/15/86	Α	W	72-70
	1/9/54	Н	W	87-85	_	1/21/87	Α	L	74-87
	2/9/54	Α	W	90-89	_	2/19/87	Н	W	66-50
A	3/5/54	N	L	75-79	4	3/6/87 (OT)	N	L	64-71
	1/8/55	Н	L	91-96	_	2/6/88	Н	L	74-77
	2/15/55	Α	L	78-84	_	2/24/88	Α	L	78-89
	3/5/55	N	L	77-87	4	3/12/88	N	W	73-71
	1/7/56	Н	W	68-58	_	1/26/89	Α	L	73-88
	2/14/56	Α	L	81-90		2/23/89	Н	W	86-65
	3/2/56	N	L	79-91	_	1/24/90 <i>(OT)</i>	Н	W	85-82
	12/29/56	N	L	80-102		2/21/90	Α	L	71-76
	1/5/57	Н	W	92-85		1/23/91	Α	L	89-95
	2/12/57	Α	L	72-79		2/20/91	Н	W	72-65
	1/11/58 <i>(20T)</i>	Н	W	76-75	4	3/9/91	N	W	93-72
	2/11/58	Α	W	65-48	_	1/15/92	Н	W	110-75
	1/10/59	Н	L	60-67		2/16/92	Α	W	71-63
	2/10/59	Α	L	72-80	_	1/21/93	Н	W	92-56
	1/9/60	Н	W	47-34	_	2/21/93	Α	W	91-82
	2/9/60	Α	L	53-63	_	1/20/94	Α	W	92-65
	1/7/61	Н	W	81-67		2/20/94	Н	W	85-58
	2/7/61	Α	L	59-61		1/18/95	Н	L	60-77
	1/6/62	Н	L	60-61		2/18/95	Α	L	79-84
	2/6/62	Α	L	55-71	4	3/9/95	N	W	83-70
	1/5/63	Н	W	78-52		1/18/96	Α	W	71-70
	2/9/63	Α	W	56-55		2/17/96 (OT)	Н	W	79-76
A	3/1/63	N	W	82-65		1/21/97	Α	W	70-55
	1/4/64	Н	W	91-70		2/8/97	Н	W	80-51
	2/5/64	Α	W	66-48	4	3/7/97	N	L	60-66
	3/5/64	N	W	75-44		1/7/98	Н	W	64-50
	2/3/65	Α	W	84-74		2/8/98	Α	W	65-49
	2/9/65 (OT)	Н	W	78-67		12/5/98	Н	W	89-69
	3/6/65	N	L	85-91		1/30/99	Α	W	80-61
	1/29/66	Н	W	84-77	4	3/6/99	N	W	83-68
	2/10/66	Α	W	78-74		1/19/00 <i>(OT)</i>	Н	W	92-88
Δ	3/5/66	N	W	71-66		2/19/00	Α	W	71-66
	1/28/67	Н	W	99-60		1/10/01	Α	W	84-78
	2/8/67	Α	W	69-65	_	2/11/01	Н	W	101-75
	1/27/68	Н	W	82-76	4	3/9/01	N	W	76-61
	2/28/68	Α	W	71-61	_	1/13/02	Α	W	76-57
	3/8/68	N	L	10-12	_	2/14/02	Н	W	108-71
	1/25/69	Н	L	74-77	4	3/10/02	N	W	91-61
	2/26/69	Α	L	73-88		1/22/03	Α	L	71-80
	1/24/70	Н	L	76-77		2/22/03	Н	W	79-68
	2/25/70	Α	W	71-69	4	3/16/03	N	W	84-77
	1/13/71	Н	L	89-93		1/15/04	Н	W	76-57
	2/24/71	Α	W	82-78		2/15/04	Α	L	74-78
	3/11/71	N	L	61-68		1/13/05	Α	W	86-74
	12/17/71	N	L	62-67	4	3/12/05	N	W	76-69
	1/12/72	Α	L	58-85		1/18/06	Н	W	81-68
	2/23/72 (OT)	Н	W	74-73		1/20/07	Α	W	79-56
	3/9/72	N	W	73-60	4	3/8/07 (0T)	N	L	80-85
	1/10/73	Α	L	87-94	_	1/31/08	Н	W	92-72
	2/21/73	Н	L	50-74		3/1/08	Α	W	87-86
	2/4/74	Н	L	78-92		1/20/09	Н	W	73-56
	2/4/14			87-113		1/20/10	Α	L	74-88
	2/20/74	Α	L			1/19/11	Α.	W	
		A H	L	71-95		1/12/11	Α	VV	92-78
	2/20/74			71-95 78-92		2/5/11	Н	W	92-78 76-52
	2/20/74 1/27/75	Н	L		-				
	2/20/74 1/27/75 2/19/75	H A	L L	78-92	-	2/5/11	Н	W	76-52
	2/20/74 1/27/75 2/19/75 1/2/76	H A N	L L L	78-92 95-104	-	2/5/11 2/16/12	H H	W	76-52 78-73
	2/20/74 1/27/75 2/19/75 1/2/76 1/24/76	H A N A	L L L	78-92 95-104 101-106	-	2/5/11 2/16/12 1/12/13	H H A	W W L	76-52 78-73 76-84
	2/20/74 1/27/75 2/19/75 1/2/76 1/24/76 2/18/76	H A N A	L L L L	78-92 95-104 101-106 95-96		2/5/11 2/16/12 1/12/13 2/7/13	H H A	W W L W	76-52 78-73 76-84 98-85
	2/20/74 1/27/75 2/19/75 1/2/76 1/24/76 2/18/76 11/27/76	H A N A H	L L L L	78-92 95-104 101-106 95-96 84-82		2/5/11 2/16/12 1/12/13 2/7/13 1/18/14	H H A H	W W L W	76-52 78-73 76-84 98-85 95-60
	2/20/74 1/27/75 2/19/75 1/2/76 1/24/76 2/18/76 11/27/76 1/22/77	H A N A H N	L L L L W	78-92 95-104 101-106 95-96 84-82 78-79		2/5/11 2/16/12 1/12/13 2/7/13 1/18/14	H H A H H	W W L W W	76-52 78-73 76-84 98-85 95-60 75-67
	2/20/74 1/27/75 2/19/75 1/2/76 1/24/76 2/18/76 11/27/76 1/22/77 2/16/77	H A N A H N H	L L L W L	78-92 95-104 101-106 95-96 84-82 78-79 74-92		2/5/11 2/16/12 1/12/13 2/7/13 1/18/14 \(\) 3/15/14 1/11/15	H H A H H N	W W L W W L	76-52 78-73 76-84 98-85 95-60 75-67 75-87
	2/20/74 1/27/75 2/19/75 1/2/76 1/24/76 2/18/76 11/27/76 1/22/77 2/16/77 1/7/78	H A N A H N H A	L L L L W L L	78-92 95-104 101-106 95-96 84-82 78-79 74-92 50-74		2/5/11 2/16/12 1/12/13 2/7/13 1/18/14 3/15/14 1/11/15	H H A H H N A	W W L W W W W	76-52 78-73 76-84 98-85 95-60 75-67 75-87 77-53
	2/20/74 1/27/75 2/19/75 1/2/76 1/24/76 2/18/76 11/27/76 1/22/77 2/16/77 1/7/78 2/15/78	H A N A H N H A A	L L L L W L L L	78-92 95-104 101-106 95-96 84-82 78-79 74-92 50-74 76-64	4	2/5/11 2/16/12 1/12/13 2/7/13 1/18/14 \(\) 3/15/14 1/11/15 \(\) 3/12/15 1/23/16	H H A H H N A	W W L W W W W W U W	76-52 78-73 76-84 98-85 95-60 75-67 75-87 77-53 88-78
	2/20/74 1/27/75 2/19/75 1/2/76 1/24/76 2/18/76 11/27/76 11/27/77 2/16/77 1/7/78 2/15/78	H A N A H N H A A H	L L L W L L L W	78-92 95-104 101-106 95-96 84-82 78-79 74-92 50-74 76-64 65-63	4	2/5/11 2/16/12 1/12/13 2/7/13 1/18/14 \(\) 3/15/14 1/11/15 \(\) 3/12/15 1/23/16 2/6/16	H H A H H N A N A	W W L W W W W W L	76-52 78-73 76-84 98-85 95-60 75-67 75-87 77-53 88-78 88-80
	2/20/74 1/27/75 2/19/75 1/2/76 1/24/76 2/18/76 1/22/77 1/24/76 1/22/77 2/16/77 1/7/78 1/2/177 1/7/78 1/2/178	H A N A H N H A A H	L L L W L L L W W W W	78-92 95-104 101-106 95-96 84-82 78-79 74-92 50-74 76-64 65-63 75-69	4	2/5/11 2/16/12 1/12/13 2/7/13 1/18/14 \(\) 3/15/14 1/11/15 \(\) 3/12/15 1/23/16 2/6/16 \(\) 3/9/16	H H A H H N A N A	W W L W W W W W U W W W W W	76-52 78-73 76-84 98-85 95-60 75-67 75-87 77-53 88-78 88-80 92-89
	2/20/74 1/27/75 2/19/75 1/24/76 1/24/76 1/24/76 1/22/77 2/16/77 1/7/78 2/15/78 1/21/79 2/14/79 3/2/79	H A N A H N H A A H N A	L L L W L L L W W W W	78-92 95-104 101-106 95-96 84-82 78-79 74-92 50-74 76-64 65-63 75-69 66-48 62-59	4	2/5/11 2/16/12 1/12/13 2/7/13 1/18/14 \(\begin{array}{c} \lambda/15/14 \(\begin{array}{c} \lambda/15/15 \(\delta/23/16 \delta/23/17 \delta/23/17 \delta/6/18	H H A H N A N A H N A H N A	W W L W W W W L W W U L	76-52 78-73 76-84 98-85 95-60 75-67 77-53 88-78 88-80 92-89 82-84 85-96
	2/20/74 1/27/75 2/19/75 1/24/76 1/24/76 1/24/76 11/27/76 11/27/76 1/22/77 2/16/77 1/7/78 2/15/78 1/21/79 2/14/79	H A N A A H N N A A H N N A A H N N	L L L W L L U W W W W W	78-92 95-104 101-106 95-96 84-82 78-79 74-92 50-74 76-64 65-63 75-69 66-48	4	2/5/11 2/16/12 1/12/13 2/7/13 1/18/14 3/15/14 1/11/15 3/12/15 1/23/16 2/6/16 1/23/17	H H A H N A N A H N A	W W L W W W W L W W L L L L	76-52 78-73 76-84 98-85 95-60 75-67 75-87 77-53 88-78 88-80 92-89 82-84

12/6/80	N	L	60-74
1/21/81	Α	W	56-47
2/19/81	Н	L	51-52
1/20/82	H	W	49-48
2/16/82 1/26/83	A	<u>L</u> L	56-72 79-94
2/23/83	Н	Ĺ	79-96
1/26/84	Н	L	76-79
2/23/84 (OT)	Α	W	73-70
1/23/85	A	L	71-89
2/20/85 1/11/86	H	L W	66-70 74-64
2/15/86	A	W	72-70
1/21/87	A	L	74-87
2/19/87	Н	W	66-50
▲ 3/6/87 (OT)	N	L	64-71
2/6/88	H	<u>L</u> L	74-77
2/24/88 ▲ 3/12/88	A N	W	78-89 73-71
1/26/89	A	- L	73-88
2/23/89	Н	W	86-65
1/24/90 (OT)	Н	W	85-82
2/21/90	A	L	71-76
2/20/91	A H	L W	89-95 72-65
<u>2/20/91</u> ▲ 3/9/91	N	W	93-72
1/15/92	Н	W	110-75
2/16/92	Α	W	71-63
1/21/93	Н	W	92-56
2/21/93	A	W	91-82
1/20/94 2/20/94	A H	W	92-65 85-58
1/18/95	H	Ľ	60-77
2/18/95	Α	L	79-84
▲ 3/9/95	N	W	83-70
1/18/96	A	W	71-70
2/17/96 (OT)	H A	W	79-76
1/21/97 2/8/97	H	W	70-55 80-51
▲ 3/7/97	N	L	60-66
1/7/98	Н	W	64-50
2/8/98	Α	W	65-49
12/5/98	H	W	89-69
1/30/99 A 3/6/99	A N	W	80-61 83-68
1/19/00 (OT)	H	W	92-88
2/19/00	Α	W	71-66
1/10/01	Α	W	84-78
2/11/01	H	W	101-75
▲ 3/9/01 1/13/02	N A	W	76-61 76-57
2/14/02	Н	W	108-71
▲ 3/10/02	N	W	91-61
1/22/03	Α	L	71-80
2/22/03	Н	W	79-68
▲ 3/16/03	N	W	84-77
2/15/04 2/15/04	H A	W L	76-57 74-78
1/13/05	A	W	86-74
▲ 3/12/05	N	W	76-69
1/18/06	Н	W	81-68
1/20/07	A	W	79-56
▲ 3/8/07 (OT)	N H	L W	80-85
<u>1/31/08</u> 3/1/08	A	W	92-72 87-86
1/20/09	H	W	73-56
1/20/10	Α	L	74-88
1/19/11	Α	W	92-78
2/5/11	H	W	76-52
2/16/12 1/12/13	H A	W L	78-73 76-84
2/7/13	H	W	98-85
1/18/14	Н	W	95-60
▲ 3/15/14	N	W	75-67
1/11/15	Α	L	75-87
▲ 3/12/15	N	W	77-53
1/23/16 2/6/16	A H	W	88-78 88-80
<u>2/0/10</u> ▲ 3/9/16	N	W	92-89
1/23/17	Н	Ĺ	82-84
1/6/18	Α	L	85-96
2/16/19	H	W	94-78
<u>2/19/20</u> 3/2/20	A H	L W	66-88 88-69
JILILU	-01	**	00 07

	2/13/21	Α	W	69-5
	ameron Indoor:			26
	NC Arena: Duke I)
	CC Tournament:			
-	iest Duke win st iest NCSU win str			
-	est NCSU WIN Sti est Duke Win: 99			L/10/10)
	est Duke Will. 9: est Duke loss: 3:			
	e under Mike Krz			
	RTH CAROLI			CTON
Duk	e leads 2-0			
	2/8/82 (OT)	H	W	67-5
	3/17/16	N	W	93-8
	RTHEASTER	N		
	e leads 4-0 12/7/92	Н	W	103-7
	11/27/93	H	W	86-7
	11/26/94	Н	W	93-70
	12/30/95	Α	W	87-5
	RTH DAKOTA		TE	
	e leads 1-0	NI .	1M	05.6
•	3/22/19	N	W	85-6
	RTHWESTER e leads 7-0	RN		
_	12/29/70	N	W	93-8
	12/19/84	A	W	76-5
	12/30/85	Н	W	78-5
	12/30/86	Н	W	106-5
	12/3/87	Α	W	79-5
	12/3/88	Н	W	86-6
	12/2/89	Α	W	103-7
NO	TRE DAME			
	e leads 27-8			
	2/20/65	N	W	101-8
	12/31/65	N	W	95-7:
	2/25/67 2/10/68	N N	W	77-6! 73-6
	2/10/66 2/17/73	H	W	86-7
	2/9/74	A	L	68-8
	3/25/78	N	W	90-8
	2/16/85	N	W	81-6
	2/16/86	Н	W	75-7
	2/15/87 (OT)	Α	L	66-70
	2/7/88	Н	W	70-6
	2/5/89	A	W	102-80
	2/4/90	Н	W	88-7
	11/23/90	N	W	85-7
	2/2/91	A	W	90-7
	2/1/92 2/6/93	H A	W	100-7
	2/6/93 1/26/94	H	W	67-50 74-71
	1/26/94 1/24/95	A	W	87-7
	11/26/98	N	W	111-8
	3/16/02	N	W	84-7
	1/4/14	A	L.	77-7
	1/28/15	A	L	73-7
	2/7/15	Н	W	90-60
	3/13/15	N	L	64-7
	1/16/16	Н	L	91-9
	3/10/16 (OT)	N	L	79-8
	1/30/17	Α	W	84-7
	3/11/17	N	W	75-6
	1/29/18	Н	W	88-6
	3/8/18	N	W	88-70
	1/28/19	A	W	83-6
	2/15/20	H	W	94-60
	171167711	A	W	75-6
	12/16/20		L	89-9
	2/9/21	H		
4t Ca	2/9/21 ameron Indoor:	Duke le		
4t Ca	2/9/21 ameron Indoor: urcell Pavilion: L	Duke le Ouke le	ads 7-4	
At Ca At Pi	2/9/21 ameron Indoor: urcell Pavilion: L CC Tournament:	Duke le Tied 2-	ads 7-4 2	
At Ca At Pi In Al	2/9/21 ameron Indoor: urcell Pavilion: D CC Tournament: nest Duke win st	Duke le Duke le Tied 2-i reak: 11	ads 7-4 2 (2/16/8	5-3/16/12)
At Ca At Pi In Al	2/9/21 ameron Indoor: urcell Pavilion: L CC Tournament: uest Duke win streat ND win strea	Duke le Duke le Tied 2- reak: 11 k: 3 (3/	ads 7-4 2 (2/16/85 (31/15-3/1	5-3/16/12)
At Ca At Pi In Al Long Long	2/9/21 ameron Indoor: urcell Pavilion: D CC Tournament: nest Duke win st	Duke le Duke le Tied 2-, reak: 11 k: 3 (3/ 1-60 (2	ads 7-4 2 (2/16/85 (31/15-3/1 (/15/20)	5-3/16/12)

				MED	IA	Gl	JIDE
2/13/21	Α	W	69-53	OHIO STATE			
Cameron Indoor:			?6	Duke leads 4-3			
PNC Arena: Duke				12/6/63	N	W	76-75
ACC Tournament:				12/30/64 (20T)	A	W	94-89
igest Duke win st igest NCSU win st				12/29/66	N	L	82-83
gest Nusu wiii st gest Duke win: 9			2/10/10)	12/29/78 (<i>OT</i>) 12/3/02	N N	W	84-90 91-76
gest Duke Will. 3 gest Duke loss: 3				11/29/11	A	L	63-85
ke under Mike Kr.				11/28/12	Ĥ	W	73-68
)RTH CAROLI ke leads 2-0	INA W	ILMIN	GTON	OHIO UNIVERS Duke leads 1-0	ITY		
2/8/82 (OT)	Н	W	67-57	12/7/83	Н	W	82-63
3/17/16	N	W	93-85	01/1 4110144			
RTHEASTER	M			OKLAHOMA			
ke leads 4-0	VIV.			Duke leads 4-0 2/22/86	Н	W	93-84
12/7/92	Н	W	103-72	12/22/90	A	W	90-85
11/27/93	Н	W	86-72	1/4/93 (0T)	Н	W	88-84
11/26/94	Н	W	93-70	12/18/04	N	W	78-67
12/30/95	Α	W	87-56				
ORTH DAKOT	A CTA	TE		OKLAHOMA CIT	ГҮ		
ke leads 1-0	A SIA	NIE.		Duke leads 1-0	N	W	97-81
3/22/19	N	W	85-62	• 3/14/68	IN	VV	91-01
			00 02	OKLAHOMA ST	ATE		
ORTHWESTER	ΚN			Series tied 1-1			
ke leads 7-0 12/29/70	NI.	1A/	02.07	12/19/39	A	L	41-51
12/29/10	N A	W	93-87 76-55	3/15/98	N	W	79-73
12/30/85	Ĥ	W	78-55	OLD DOMINION	ı		
12/30/86	Н.	W	106-55	Duke leads 2-0	'		
12/3/87	Α	W	79-57	3/15/86	N	W	89-61
12/3/88	Н	W	86-62	11/23/95	N	W	75-55
12/2/89	Α	W	103-77				
TDE DAME				OREGON			
OTRE DAME				Series tied 1-1	N.	147	00.71
ke leads 27-8 2/20/65	N	W	101-88	11/27/10 3/24/16	N N	W L	98-71 68-82
12/31/65	N	W	95-73	3/24/16	IN	L	00-02
2/25/67	N	W	77-65	OREGON STATE			
2/10/68	N	W	73-67	Duke leads 2-0			
2/17/73	Н	W	86-74	12/28/53	N	W	71-61
2/9/74	A	L	68-87	3/23/63	N	W	85-63
3/25/78	N	W	90-86	DA OLELO			
2/16/85 2/16/86	N H	W	81-69 75-74	PACIFIC Duke leads 2-0			
2/15/87 (OT)	A	L	66-70	12/29/83	N	W	68-66
2/7/88	H	W	70-61	11/27/03	N	W	82-69
2/5/89	Α	W	102-80	,,,=:			
2/4/90	Н	W	88-76	PENNSYLVANI <i>A</i>	١		
11/23/90	N	W	85-77	Duke leads 10-6			
2/2/91	A	W	90-77	1940	A	L	35-49
2/1/92 2/6/93	H A	W	100-71 67-50	2/13/43 3/8/50	A	L	48-49
1/26/94	H	W	74-72	1/3/51	A A	L L	50-68 76-85
1/24/95	A	W	87-74	1/2/52	Ĥ	W	62-52
11/26/98	N	W	111-82	12/30/52	N	L	80-97
3/16/02	N	W	84-77	12/16/55	Α	W	98-80
1/4/14	A	L	77-79	12/19/58	A	W	66-57
1/28/15	A	L	73-77	12/7/71 (07)	H	L	49-50
2/7/15 3/13/15	H N	W L	90-60 64-74	3/17/78	N	W	84-80
1/16/16	H	L	91-95	12/11/79 3/8/80	A N	W	70-57 52-42
3/10/16 (OT)	N	L	79-84	12/22/80	H	W	88-82
1/30/17	A	W	84-74	12/7/05	H	W	72-59
3/11/17	N	W	75-69	12/31/09	Н	W	114-55
1/29/18	Н	W	88-66	1/1/12	Н	W	85-55
3/8/18	N	W	88-70				
1/28/19	A	W	83-61	PENN STATE			
2/15/20	H	W	94-60	Duke leads 9-1	NI.	_	40.51
12/16/20 2/9/21	A H	L	75-65 89-93	12/28/49	N	L	48-51
בןאןבו Cameron Indoor:			07 73	12/9/60	N H	W	69-46 95-55
Purcell Pavilion: I				11/30/63	H	W	92-62
ACC Tournament:				1/5/65	H	W	121-88
gest Duke win st			i-3/16/12)	1/3/66	Н	W	83-58
gest ND win stre			0/16)	1/3/67	Н	W	89-84
gest Duke win: 9				1/3/70	Н	W	93-43
gest Duke loss: 6				12/30/70	N	W	67-56
ce Joining the Al ke under Mike Kr			1	11/19/16	N	W	78-68
ve anaen wike ku	z yzewsi	n/. 2U"/		1			

								- / /	
PEPPERDINE				PURDUE				2/24/02	
Duke leads 1-0				Duke trails 3-4				3/2/03	
3/15/85	N	W	75-62	12/28/72	N	L	77-82	12/6/03	
				3/15/80	N	L	60-68	2/26/05	
PITTSBURGH				3/20/81	A	L	69-81	12/21/05	
					N	W		2/25/07	
Duke leads 13-8				3/26/94			69-60		_
12/17/38	Н	L	37-51	11/29/03	N	L	68-78	2/23/08	_
2/3/41	Н	L	32-46	12/2/08	Α	W	76-60	2/19/09	
12/20/54	Α	W	90-68	3/26/10	N	W	70-57	12/5/09	
12/20/55	Α	W	92-54					1/30/11	
				DADEODD				1/28/12	
2/5/57	Н	W	90-72	RADFORD					_
12/21/57 (20T)	Α	L	84-87	Duke leads 2-0				1/25/15	
1/31/59	Н	W	75-66	3/13/98	N	W	99-63	2/3/18	
1/12/74	Α	L	46-62	11/21/09	Н	W	104-67	2/2/19	
12/27/74	N	W	89-75						
				DANDOLDILM	A CON			ST. JOSEPH'S	
2/10/79	Н	L	69-71	RANDOLPH-M	ACUN				
1/26/80	Α	W	78-69	Duke leads 2-0				Duke leads 10-	U
12/20/07 (OT)	N	L	64-65	1931		W	48-18	3/11/60	
1/27/14	Α	W	80-65	12/12/36	Α	W	40-25	3/16/63	
1/19/15	Н	W	79-65					3/11/66	
2/28/16		-"L	62-76	RHODE ISLAN	n			2/14/76	
	A				U				-
2/4/17	Н	W	72-64	Duke leads 5-0				2/12/77	
1/10/18	Α	W	87-52	3/12/78	N	W	63-62	12/29/77	
1/20/18	Н	W	81-54	3/24/88	N	W	73-72	12/1/84	
1/22/19	A	W	79-64	11/16/09	H	W	82-79	1/13/86	
								1/7/87	_
1/28/20	H	W	79-67	11/20/16	N	W	75-65		
1/19/21	Α	L	73-79	3/17/18	N	W	87-62	11/20/96	_
At Cameron Indoor:	Duke I	eads 6-2							
At Petersen Events C	enter:	Duke lea	ads 3-2	RICE				ST. LOUIS	
In ACC Tournament:				Duke leads 1-0				Duke leads 4-0)
		10/4/47	1/20/201	12/30/76	N	W	07.77	11/26/84	_
Longest Duke win st				12/30/10	IN	VV	87-77		_
Longest Pitt win stre	ak: 2 (1	2/17/38-2	2/3/41)					1/8/86	
Biggest Duke win: 92	2-54 (1	2/20/55)		RICHMOND				1/14/88	
Biggest Duke loss: 4	6-62 (1	/12/74)		Duke leads 8-2				12/11/10	
Since Joining the AC				1923		W	30-22		
-				2/7/25	Α			ST. PETER'S	
Duke under Mike Krz	yzews	KI: 7-3			А	L	25-35		
				1926		L	30-42	Duke trails 0-2	
PORTLAND				2/11/36	Α	W	31-27	3/18/68	
Duke leads 3-0				12/11/36	Α	W	38-35	12/27/71	
12/19/00	N	W	97-64	1/11/38	Н	W	32-24		
	Н	W			H	W		SAN DIEGO ST	г
11/25/01			104-62	12/30/71			54-52		
12/14/03	Н	W	84-43	1/24/73	Α	W	70-66	Duke leads 3-0	'
				12/11/76	Н	W	65-63	12/29/01	
PORTLAND STA	ΙTΕ			3/16/90	N	W	81-46	3/22/15	
Duke leads 2-0								11/19/18	
12/30/97	Н	W	89-39	RIDER					
		W		Duke leads 1-0				SAMFORD	
11/23/17	N	VV	99-81			147	FF 20		
				12/18/41	Н	W	55-29	Duke leads 1-0	_
PRESBYTERIAN	1							2/9/24	
Duke leads 3-0				ROANOKE					
11/10/08	Н	W	80-49	Series tied 1-1				SAN FRANCIS	(
11/12/11	Н	W	96-55	1914	Н	W	42-15	Series tied 1-1	
					- 11				
11/14/14	Н	W	113-44	1915		L	19-31	12/9/72	
								1/26/93	
PRINCETON				ROBERT MORE	RIS				
Duke leads 19-1				Duke leads 1-0				SAN JOSE STA	۸
1/14/36	Α	W	40-26	3/20/15	N	W	85-56	Duke leads 1-0	
				- 3/20/13	- 11	- "	03 30		
1/4/39	Н	W	46-33	DUTOESO				12/31/06	_
1/6/40	Н	W	36-27	RUTGERS					
12/31/52	N	W	74-59	Duke leads 3-0				SANTA CLARA	
3/8/60	N	W	84-60	1/27/81	Α	W	53-51	Duke leads 3-0	١
12/28/62	H	W	85-74	1/6/82	Н	W	80-61	12/26/70	
								12/8/72	
12/19/67	Н	W	85-79	12/12/92	N	W	88-79		_
12/7/68	N	W	81-62					12/29/12	
12/1/70	N	W	79-75	ST. BONAVENT	URE				
1/26/74	Α	W	73-65	Duke trails 0-1				SETON HALL	
	N	W	66-57	• 3/27/71 (OT)	N	L	88-92	Duke leads 7-1	
12/21/74				<u>→ 3/21/11(U1)</u>	IV	L	00-37		_
1/25/75	Н	W	90-73					12/26/57	
12/5/79	Н	W	81-45	SAINT FRANCI	S (PA	.)		2/23/61	
12/12/81	Α	L	55-72	Duke leads 1-0				2/27/71	
11/14/00	Н	W	87-50	12/5/17	Н	W	124-67	4/1/89	
				14 5) 11	- 11	"	ILT UI	3/26/92	
12/17/03	Н	W	69-51	CT ICHING					_
1/5/05	Н	W	59-46	ST. JOHN'S				11/19/01	_
11/19/07	N	W	83-61	Duke leads 17-7				3/20/04	
11/14/10	Н	W	97-60	2/4/38	Α	L	28-44	11/16/05	
12/18/18	H	W	101-50	12/30/78	N	Ĺ	66-69		
14/10/10	- 11	YY	101 30					CIENIA	
				3/11/79	N	L	78-80	SIENA	
				11/29/85	N	W	71-70	Duke leads 1-0	
PROVIDENCE									
								11/13/15	
Series tied 1-1	M	\M	Q2.70	3/18/90	N	W	76-72	11/13/15	_
Series tied 1-1 12/22/79	N	W	82-78	■ 3/18/90 ■ 3/24/91	N N	W	76-72 78-61	11/13/15	
Series tied 1-1	N N	W	82-78 87-98	■ 3/18/90 ■ 3/24/91 12/5/91	N N N	W W W	76-72 78-61 91-81	11/13/15	
Series tied 1-1 12/22/79				■ 3/18/90 ■ 3/24/91	N N	W	76-72 78-61	11/13/15	_
Series tied 1-1 12/22/79				■ 3/18/90 ■ 3/24/91 12/5/91	N N N	W W W	76-72 78-61 91-81	11/13/15	

11/19/18 N W 90-64 SAMFORD Duke leads 1-0 2/9/24 W 38-16 SAN FRANCISCO Series tied 1-1 12/9/72 N L 68-72 1/26/93 H W 117-73 SAN JOSE STATE Duke leads 1-0 12/31/06 H W 70-51 SANTA CLARA Duke leads 3-0 12/26/70 H W 86-80 12/8/72 N W 69-65 12/29/12 H W 90-77 SETON HALL Duke leads 7-1 12/26/57 N W 69-62 2/23/61 A W 112-78 2/27/71 A W 89-61 1/18/89 N L 78-95 3/26/92 N W 81-69 11/19/05 H W 90-62 11/16/05 H W 93-40	11/19/18 N W 90-6 SAMFORD Duke leads 1-0 2/9/24 W 38-1 SAN FRANCISCO Series tied 1-1 12/9/72 N L 68-7 1/26/93 H W 117-7 SAN JOSE STATE Duke leads 1-0 12/31/06 H W 70-9 SANTA CLARA Duke leads 3-0 12/26/70 H W 86-8 12/8/72 N W 69-6 12/26/70 H W 90-7 SETON HALL Duke leads 7-1 12/26/57 N W 69-6 2/23/61 A W 112-7 2/27/71 A W 89-6 1/1/89 N L 78-9 ■ 3/26/92 N W 81-6 11/19/01 N W 80-7 ■ 3/20/04 N W 90-6 11/16/05 H W 93-4 SIENA	11/19/18 N W 90-64 MFORD ke leads 1-0 2/9/24 W 38-16 N FRANCISCO ries tied 1-1 12/9/72 N L 68-72 1/26/93 H W 117-73 N JOSE STATE ke leads 1-0 12/31/06 H W 70-51 NTA CLARA ke leads 3-0 12/26/70 H W 86-80 12/8/72 N W 69-65 12/29/12 H W 90-77 TON HALL ke leads 7-1 12/26/57 N W 69-62 2/23/61 A W 112-78 1/26/57 N W 89-61 4/1/89 N L 78-95 3/26/92 N W 81-69 11/19/01 N W 80-79 3/20/04 N W 90-62 11/16/05 H W 93-40	11/19/18 N W 90-6 SAMFORD Duke leads 1-0 2/9/24 W 38-1 SAN FRANCISCO Series tied 1-1 12/9/72 N L 68-7 1/26/93 H W 117-7 SAN JOSE STATE Duke leads 1-0 12/31/06 H W 70-1 SANTA CLARA Duke leads 3-0 12/26/70 H W 86-8 12/8/72 N W 69-6 12/29/12 H W 90-7 SETON HALL Duke leads 7-1 12/26/57 N W 69-6 12/27/71 A W 89-1 2/23/61 A W 112-7 2/23/61 A W 112-7 2/23/61 A W 112-7 2/27/71 A W 89-1 11/19/01 N W 80-7 11/19/01 N W 90-6 11/19/01 N W 90-6 11/19/01 H W 93-4	11/19/18	11/19/18 N W 90-64 SAMFORD Duke leads 1-0 2/9/24 W 38-16 SAN FRANCISCO Series tied 1-1 12/9/72 N L 68-72 1/26/93 H W 117-73 SAN JOSE STATE Duke leads 1-0 12/31/06 H W 70-51 SANTA CLARA Duke leads 3-0 12/26/70 H W 86-80 12/28/72 N W 69-65 12/29/12 H W 90-77 SETON HALL Duke leads 7-1 12/26/57 N W 69-62 2/23/61 A W 112-78 2/27/71 A W 89-61 ■ 4/1/89 N L 78-95 ■ 3/26/92 N W 81-69 11/19/01 N W 80-79 ■ 3/20/04 N W 90-62	11/19/18 N W 90-64 AMFORD Juke leads 1-0 2/9/24 W 38-16 AN FRANCISCO Leries tied 1-1 12/9/72 N L 68-72 1/26/93 H W 117-73 AN JOSE STATE Juke leads 1-0 12/31/06 H W 70-5 ANTA CLARA Juke leads 3-0 12/26/70 H W 86-80 12/28/72 N W 69-65 12/29/12 H W 90-77 AFTON HALL Juke leads 7-1 12/26/57 N W 69-62 2/23/61 A W 112-78 2/27/71 A W 89-6 1/18/99 N L 78-95 1/19/01 N W 80-75 1/19/01 N W 80-75 1/19/01 N W 80-75	11/19/18 N W 90-64 AMFORD Juke leads 1-0 2/9/24 W 38-16 AN FRANCISCO eries tied 1-1 12/9/72 N L 68-72 1/26/93 H W 117-73 AN JOSE STATE Juke leads 1-0 12/31/06 H W 70-51 ANTA CLARA Juke leads 3-0 12/26/70 H W 86-80 12/28/72 N W 69-65 12/29/12 H W 90-77 ETON HALL Juke leads 7-1 12/26/57 N W 69-62 2/23/61 A W 112-78 2/27/71 A W 89-61 1/19/91 N W 80-79 1/19/91 N W 80-79 1/19/91 N W 80-79 1/19/91 N W 80-79	11/19/18 N W 90-64 SAMFORD Duke leads 1-0 2/9/24 W 38-16 SAN FRANCISCO Series tied 1-1 12/9/12 N L 68-72 1/26/93 H W 117-73 SAN JOSE STATE Duke leads 1-0 12/31/06 H W 70-51 SANTA CLARA Duke leads 3-0 12/26/70 H W 86-80 12/8/72 N W 69-65 12/29/12 H W 90-77 SETON HALL Duke leads 7-1 12/26/57 N W 69-62 2/23/61 A W 112-78 2/27/71 A W 89-61 4/1/89 N L 78-95 13/26/92 N W 81-69 11/19/01 N W 80-79 11/19/01 N W 80-79	11/19/18 N W 90-64 SAMFORD Duke leads 1-0 2/9/24 W 38-16 SAN FRANCISCO Series tied 1-1 12/9/72 N L 68-72 1/26/93 H W 117-73 SAN JOSE STATE Duke leads 1-0 12/31/06 H W 70-51 SANTA CLARA Duke leads 3-0 12/26/70 H W 86-80 12/28/72 N W 69-65 12/29/12 H W 90-77 SETON HALL Duke leads 7-1 12/26/57 N W 69-62 2/23/61 A W 112-78 2/27/71 A W 89-61 ■ 4/1/89 N L 78-95 13/26/92 N W 81-69 11/19/01 N W 80-79 ■ 3/20/04 N W 90-62	11/19/18 N W 90-64 SAMFORD Duke leads 1-0 2/9/24 W 38-16 SAN FRANCISCO Series tied 1-1 12/9/72 N L 68-72 1/26/93 H W 117-73 SAN JOSE STATE Duke leads 1-0 12/31/06 H W 70-51 SANTA CLARA Duke leads 3-0 12/26/70 H W 86-80 12/8/72 N W 69-65 12/29/12 H W 90-77 SETON HALL Duke leads 7-1 12/26/57 N W 69-62 2/23/61 A W 112-78 2/27/71 A W 89-61 4/1/89 N L 78-95 1/9/01 N W 80-79	11/19/18 N W 90-64 SAMFORD Duke leads 1-0 2/9/24 W 38-16 SAN FRANCISCO Series tied 1-1 12/9/72 N L 68-72 1/26/93 H W 117-73 SAN JOSE STATE Duke leads 1-0 12/31/06 H W 70-51 SANTA CLARA Duke leads 3-0 12/26/70 H W 86-80 12/8/72 N W 69-65 12/29/12 H W 90-77 SETON HALL Duke leads 7-1 12/26/57 N W 69-62 2/23/61 A W 112-78 2/27/71 A W 89-61 14//89 N L 78-95 3/26/92 N W 81-69	11/19/18 N W 90-64 SAMFORD Duke leads 1-0 2/9/24 W 38-16 SAN FRANCISCO Series tied 1-1 12/9/72 N L 68-72 1/26/93 H W 117-73 SAN JOSE STATE Duke leads 1-0 12/31/06 H W 70-51 SANTA CLARA Duke leads 3-0 12/26/70 H W 86-80 12/8/72 N W 69-65 12/29/12 H W 90-77 SETON HALL Duke leads 7-1 12/26/57 N W 69-62 2/23/61 A W 112-78 2/21/71 A W 89-61
11/19/18 N W 90-64 SAMFORD Duke leads 1-0 2/9/24 W 38-16 SAN FRANCISCO Series tied 1-1 12/9/72 N L 68-72 1/26/93 H W 117-73 SAN JOSE STATE Duke leads 1-0 12/31/06 H W 70-51 SANTA CLARA Duke leads 3-0 12/26/70 H W 86-80 12/8/72 N W 69-65 12/29/12 H W 90-77 SETON HALL Duke leads 7-1 12/26/57 N W 69-62 2/23/61 A W 112-78 2/27/71 A W 89-61 1/18/89 N L 78-95 3/26/92 N W 81-69 11/19/05 H W 90-62 11/16/05 H W 93-40	11/19/18 N W 90-6 SAMFORD Duke leads 1-0 2/9/24 W 38-1 SAN FRANCISCO Series tied 1-1 12/9/72 N L 68-7 1/26/93 H W 117-7 SAN JOSE STATE Duke leads 1-0 12/31/06 H W 70-9 SANTA CLARA Duke leads 3-0 12/26/70 H W 86-8 12/8/72 N W 69-6 12/26/70 H W 90-7 SETON HALL Duke leads 7-1 12/26/57 N W 69-6 2/23/61 A W 112-7 2/27/71 A W 89-6 1/1/89 N L 78-9 ■ 3/26/92 N W 81-6 11/19/01 N W 80-7 ■ 3/20/04 N W 90-6 11/16/05 H W 93-4 SIENA	11/19/18 N W 90-64 MFORD ke leads 1-0 2/9/24 W 38-16 N FRANCISCO ries tied 1-1 12/9/72 N L 68-72 1/26/93 H W 117-73 N JOSE STATE ke leads 1-0 12/31/06 H W 70-51 NTA CLARA ke leads 3-0 12/26/70 H W 86-80 12/8/72 N W 69-65 12/29/12 H W 90-77 TON HALL ke leads 7-1 12/26/57 N W 69-62 2/23/61 A W 112-78 1/26/57 N W 89-61 4/1/89 N L 78-95 3/26/92 N W 81-69 11/19/01 N W 80-79 3/20/04 N W 90-62 11/16/05 H W 93-40	11/19/18 N W 90-6 SAMFORD Duke leads 1-0 2/9/24 W 38-1 SAN FRANCISCO Series tied 1-1 12/9/72 N L 68-7 1/26/93 H W 117-7 SAN JOSE STATE Duke leads 1-0 12/31/06 H W 70-1 SANTA CLARA Duke leads 3-0 12/26/70 H W 86-8 12/8/72 N W 69-6 12/29/12 H W 90-7 SETON HALL Duke leads 7-1 12/26/57 N W 69-6 12/27/71 A W 89-1 2/23/61 A W 112-7 2/23/61 A W 112-7 2/23/61 A W 112-7 2/27/71 A W 89-1 11/19/01 N W 80-7 11/19/01 N W 90-6 11/19/01 N W 90-6 11/19/01 H W 93-4	11/19/18	11/19/18 N W 90-64 SAMFORD Duke leads 1-0 2/9/24 W 38-16 SAN FRANCISCO Series tied 1-1 12/9/72 N L 68-72 1/26/93 H W 117-73 SAN JOSE STATE Duke leads 1-0 12/31/06 H W 70-51 SANTA CLARA Duke leads 3-0 12/26/70 H W 86-80 12/28/72 N W 69-65 12/29/12 H W 90-77 SETON HALL Duke leads 7-1 12/26/57 N W 69-62 2/23/61 A W 112-78 2/27/71 A W 89-61 ■ 4/1/89 N L 78-95 ■ 3/26/92 N W 81-69 11/19/01 N W 80-79 ■ 3/20/04 N W 90-62	11/19/18 N W 90-64 AMFORD Juke leads 1-0 2/9/24 W 38-16 AN FRANCISCO Leries tied 1-1 12/9/72 N L 68-72 1/26/93 H W 117-73 AN JOSE STATE Juke leads 1-0 12/31/06 H W 70-5 ANTA CLARA Juke leads 3-0 12/26/70 H W 86-80 12/28/72 N W 69-65 12/29/12 H W 90-77 AFTON HALL Juke leads 7-1 12/26/57 N W 69-62 2/23/61 A W 112-78 2/27/71 A W 89-6 1/18/99 N L 78-95 1/19/01 N W 80-75 1/19/01 N W 80-75 1/19/01 N W 80-75	11/19/18 N W 90-64 AMFORD Juke leads 1-0 2/9/24 W 38-16 AN FRANCISCO eries tied 1-1 12/9/72 N L 68-72 1/26/93 H W 117-73 AN JOSE STATE Juke leads 1-0 12/31/06 H W 70-51 ANTA CLARA Juke leads 3-0 12/26/70 H W 86-80 12/28/72 N W 69-65 12/29/12 H W 90-77 ETON HALL Juke leads 7-1 12/26/57 N W 69-62 2/23/61 A W 112-78 2/27/71 A W 89-61 1/19/91 N W 80-79 1/19/91 N W 80-79 1/19/91 N W 80-79 1/19/91 N W 80-79	11/19/18 N W 90-64 SAMFORD Duke leads 1-0 2/9/24 W 38-16 SAN FRANCISCO Series tied 1-1 12/9/12 N L 68-72 1/26/93 H W 117-73 SAN JOSE STATE Duke leads 1-0 12/31/06 H W 70-51 SANTA CLARA Duke leads 3-0 12/26/70 H W 86-80 12/8/72 N W 69-65 12/29/12 H W 90-77 SETON HALL Duke leads 7-1 12/26/57 N W 69-62 2/23/61 A W 112-78 2/27/71 A W 89-61 4/1/89 N L 78-95 13/26/92 N W 81-69 11/19/01 N W 80-79 11/19/01 N W 80-79	11/19/18 N W 90-64 SAMFORD Duke leads 1-0 2/9/24 W 38-16 SAN FRANCISCO Series tied 1-1 12/9/72 N L 68-72 1/26/93 H W 117-73 SAN JOSE STATE Duke leads 1-0 12/31/06 H W 70-51 SANTA CLARA Duke leads 3-0 12/26/70 H W 86-80 12/28/72 N W 69-65 12/29/12 H W 90-77 SETON HALL Duke leads 7-1 12/26/57 N W 69-62 2/23/61 A W 112-78 2/27/71 A W 89-61 ■ 4/1/89 N L 78-95 13/26/92 N W 81-69 11/19/01 N W 80-79 ■ 3/20/04 N W 90-62	11/19/18 N W 90-64 SAMFORD Duke leads 1-0 2/9/24 W 38-16 SAN FRANCISCO Series tied 1-1 12/9/72 N L 68-72 1/26/93 H W 117-73 SAN JOSE STATE Duke leads 1-0 12/31/06 H W 70-51 SANTA CLARA Duke leads 3-0 12/26/70 H W 86-80 12/8/72 N W 69-65 12/29/12 H W 90-77 SETON HALL Duke leads 7-1 12/26/57 N W 69-62 2/23/61 A W 112-78 2/27/71 A W 89-61 4/1/89 N L 78-95 1/9/01 N W 80-79	11/19/18 N W 90-64 SAMFORD Duke leads 1-0 2/9/24 W 38-16 SAN FRANCISCO Series tied 1-1 12/9/72 N L 68-72 1/26/93 H W 117-73 SAN JOSE STATE Duke leads 1-0 12/31/06 H W 70-51 SANTA CLARA Duke leads 3-0 12/26/70 H W 86-80 12/8/72 N W 69-65 12/29/12 H W 90-77 SETON HALL Duke leads 7-1 12/26/57 N W 69-62 2/23/61 A W 112-78 2/27/71 A W 89-61 14//89 N L 78-95 3/26/92 N W 81-69	11/19/18 N W 90-64 SAMFORD Duke leads 1-0 2/9/24 W 38-16 SAN FRANCISCO Series tied 1-1 12/9/72 N L 68-72 1/26/93 H W 117-73 SAN JOSE STATE Duke leads 1-0 12/31/06 H W 70-51 SANTA CLARA Duke leads 3-0 12/26/70 H W 86-80 12/8/72 N W 69-65 12/29/12 H W 90-77 SETON HALL Duke leads 7-1 12/26/57 N W 69-62 2/23/61 A W 112-78 2/21/71 A W 89-61
■ 3/22/15 N W 68-49 11/19/18 N W 90-64 SAMFORD Duke leads 1-0 2/9/24 W 38-16 SAN FRANCISCO Series tied 1-1 12/9/72 N L 68-72 1/26/93 H W 117-73 SAN JOSE STATE Duke leads 1-0 12/31/06 H W 70-51 SANTA CLARA Duke leads 3-0 12/26/70 H W 86-80 12/8/72 N W 69-65 12/29/12 H W 90-77 SETON HALL Duke leads 7-1 12/26/57 N W 69-62 2/23/61 A W 112-78 2/27/71 A W 89-61 ■ 4/1/89 N L 78-95 ■ 3/26/92 N W 81-69 11/19/01 N W 80-79 ■ 3/20/04 N W 90-62 11/16/05 H W 93-40	■ 3/22/15 N W 68-4 11/19/18 N W 90-6 11/19/18 N W 90-6 SAMFORD Duke leads 1-0 2/9/24 W 38-1 SAN FRANCISCO Series tied 1-1 12/9/72 N L 68-7 1/26/93 H W 117-7 SAN JOSE STATE Duke leads 1-0 12/31/06 H W 70-9 SANTA CLARA Duke leads 3-0 12/26/70 H W 86-8 12/8/72 N W 69-6 12/29/12 H W 90-7 SETON HALL Duke leads 7-1 12/26/57 N W 69-6 2/23/61 A W 112-7 2/27/71 A W 89-9 12/27/71 A W 89-9 13/26/92 N W 81-6 11/19/01 N W 80-7 ■ 3/20/04 N W 90-6 11/16/05 H W 93-4 SIENA	3/22/15 N W 68-49 11/19/18 N W 90-64 MFORD ke leads 1-0 2/9/24 W 38-16 N FRANCISCO rices tied 1-1 12/9/72 N L 68-72 11/26/93 H W 117-73 N JOSE STATE ke leads 1-0 12/31/06 H W 70-51 NTA CLARA ke leads 3-0 12/26/70 H W 86-80 12/26/70 H W 90-77 TON HALL ke leads 7-1 12/26/57 N W 69-65 12/29/12 H W 90-77 TON HALL ke leads 7-1 12/26/57 N W 69-62 12/27/71 A W 89-61 4/1/89 N L 78-95 3/26/92 N W 81-69 11/19/01 N W 80-79 3/20/04 N W 90-62 11/16/05 H W 93-40	■ 3/22/15 N W 68-4 11/19/18 N W 90-6 SAMFORD Duke leads 1-0 2/9/24 W 38-1 SAN FRANCISCO Series tied 1-1 12/9/72 N L 68-7 1/26/93 H W 117-7 SAN JOSE STATE Duke leads 1-0 12/31/06 H W 70-1 SANTA CLARA Duke leads 3-0 12/26/70 H W 86-8 12/8/72 N W 69-6 12/8/72 N W 90-7 SETON HALL Duke leads 7-1 12/26/71 A W 112-7 2/23/61 A W 112-7 2/27/71 A W 89-9 ■ 3/26/92 N W 81-6 11/19/01 N W 90-6 11/16/05 H W 93-4	3/22/15 N W 68-49 11/19/18 N W 90-64 MFORD ke leads 1-0 2/9/24 W 38-16 N FRANCISCO rices tied 1-1 12/9/72 N L 68-72 1/26/93 H W 117-73 N JOSE STATE ke leads 1-0 12/31/06 H W 70-51 NTA CLARA ke leads 3-0 12/26/70 H W 86-80 12/26/70 H W 90-77 TON HALL ke leads 7-1 12/29/12 H W 90-77 TON HALL ke leads 7-1 12/26/57 N W 69-62 2/23/61 A W 112-78 2/21/71 A W 89-61 4/1/89 N L 78-95 3/26/92 N W 81-69 11/19/01 N W 80-79 3/20/04 N W 90-62 11/16/05 H W 93-40	■ 3/22/15 N W 68-49 11/19/18 N W 90-64 SAMFORD Duke leads 1-0 2/9/24 W 38-16 SAN FRANCISCO Series tied 1-1 12/9/72 N L 68-72 1/26/93 H W 117-73 SAN JOSE STATE Duke leads 1-0 12/31/06 H W 70-51 SANTA CLARA Duke leads 3-0 12/26/70 H W 86-80 12/8/72 N W 69-65 12/29/12 H W 90-77 SETON HALL Duke leads 7-1 12/26/57 N W 69-62 2/23/61 A W 112-78 2/27/71 A W 89-61 ■ 4/1/89 N L 78-95 ■ 3/26/92 N W 81-69 11/19/01 N W 80-79 ■ 3/20/04 N W 90-62	■ 3/22/15 N W 68-49 11/19/18 N W 90-64 11/19/18 N W 90-64 11/19/18 N W 90-64 13AMFORD 12/9/24 W 38-16 12/9/24 W 38-16 12/9/72 N L 68-72 11/26/93 H W 117-73 13AN JOSE STATE 12/8/72 N W 70-5 12/31/06 H W 70-5 12/31/06 H W 70-5 12/26/70 H W 86-80 12/26/70 H W 90-77 12/26/71 H W 90-77 12/26/57 N W 69-65 12/29/12 H W 90-77 12/26/57 N W 69-62 12/23/61 A W 112-78 12/26/57 N W 69-62 12/27/71 A W 89-6 11/19/01 N W 80-75	■ 3/22/15 N W 68-49 11/19/18 N W 90-64 AMFORD Luke leads 1-0 2/9/24 W 38-16 AN FRANCISCO Land the leads 1-1 12/9/72 N L 68-72 1/26/93 H W 117-73 AN JOSE STATE Luke leads 1-0 12/31/06 H W 70-51 ANTA CLARA Luke leads 3-0 12/26/70 H W 86-80 12/28/72 N W 69-65 12/29/12 H W 90-77 ETON HALL Luke leads 7-1 12/26/57 N W 69-62 2/23/61 A W 112-78 2/27/71 A W 89-61 ■ 4/1/89 N L 78-95 ■ 3/26/92 N W 81-69 11/19/01 N W 80-79 ■ 3/20/04 N W 90-62	■ 3/22/15 N W 68-49 11/19/18 N W 90-64 SAMFORD Duke leads 1-0 2/9/24 W 38-16 SAN FRANCISCO Series tied 1-1 12/9/72 N L 68-72 1/26/93 H W 117-73 SAN JOSE STATE Duke leads 1-0 12/31/06 H W 70-51 SANTA CLARA Duke leads 3-0 12/26/70 H W 86-80 12/28/72 N W 69-65 12/29/12 H W 90-77 SETON HALL Duke leads 7-1 12/26/57 N W 69-62 2/23/61 A W 112-78 2/27/71 A W 89-61 ■ 4/1/89 N L 78-95 ■ 3/26/92 N W 81-69 11/19/01 N W 80-79 ■ 3/20/04 N W 90-62	■ 3/22/15 N W 68-49 11/19/18 N W 90-64 SAMFORD Duke leads 1-0 2/9/24 W 38-16 SAN FRANCISCO Series tied 1-1 12/9/72 N L 68-72 1/26/93 H W 117-73 SAN JOSE STATE Duke leads 1-0 12/31/06 H W 70-51 SANTA CLARA Duke leads 3-0 12/26/70 H W 86-80 12/8/72 N W 69-65 12/29/12 H W 90-77 SETON HALL Duke leads 7-1 12/26/57 N W 69-62 2/23/61 A W 112-78 2/27/71 A W 89-61 ■ 4/1/89 N L 78-95 13/26/92 N W 81-69 11/19/01 N W 80-79 ■ 3/26/92 N W 81-69 11/19/01 N W 80-79	■ 3/22/15 N W 68-49 11/19/18 N W 90-64 SAMFORD Duke leads 1-0 2/9/24 W 38-16 SAN FRANCISCO Series tied 1-1 12/9/72 N L 68-72 1/26/93 H W 117-73 SAN JOSE STATE Duke leads 1-0 12/31/06 H W 70-51 SANTA CLARA Duke leads 3-0 12/26/70 H W 86-80 12/8/72 N W 69-65 12/29/12 H W 90-77 SETON HALL Duke leads 7-1 12/26/57 N W 69-62 2/23/61 A W 112-78 2/27/71 A W 89-61 2/27/71 A W 89-61 4/1/89 N L 78-95 ■ 3/26/92 N W 81-69 11/19/01 N W 80-79	■ 3/22/15 N W 68-49 11/19/18 N W 90-64 SAMFORD Duke leads 1-0 2/9/24 W 38-16 SAN FRANCISCO Series tied 1-1 12/9/72 N L 68-72 1/26/93 H W 117-73 SAN JOSE STATE Duke leads 1-0 12/31/06 H W 70-51 SANTA CLARA Duke leads 3-0 12/26/70 H W 86-80 12/8/72 N W 69-65 12/29/12 H W 90-77 SETON HALL Duke leads 7-1 12/26/57 N W 69-62 2/23/61 A W 112-78 2/27/71 A W 89-61 ■ 4/1/89 N L 78-95 ■ 3/26/92 N W 81-69	■ 3/22/15 N W 68-49 11/19/18 N W 90-64 SAMFORD Duke leads 1-0 2/9/24 W 38-16 SAN FRANCISCO Series tied 1-1 12/9/72 N L 68-72 1/26/93 H W 117-73 SAN JOSE STATE Duke leads 1-0 12/31/06 H W 70-51 SANTA CLARA Duke leads 3-0 12/26/70 H W 86-80 12/28/72 N W 69-65 12/29/12 H W 90-77 SETON HALL Duke leads 7-1 12/26/57 N W 69-62 2/23/61 A W 112-78 2/27/71 A W 89-61
■ 3/22/15 N W 68-49 11/19/18 N W 90-64 SAMFORD Duke leads 1-0 2/9/24 W 38-16 SAN FRANCISCO Series tied 1-1 12/9/72 N L 68-72 1/26/93 H W 117-73 SAN JOSE STATE Duke leads 1-0 12/31/06 H W 70-51 SANTA CLARA Duke leads 3-0 12/26/70 H W 86-80 12/8/72 N W 69-65 12/29/12 H W 90-77 SETON HALL Duke leads 7-1 12/26/57 N W 69-62 2/23/61 A W 112-78 2/27/71 A W 89-61 ■ 4/1/89 N L 78-95 ■ 3/26/92 N W 81-69 11/19/01 N W 80-79 ■ 3/20/04 N W 90-62 11/16/05 H W 93-40	■ 3/22/15 N W 68-4 11/19/18 N W 90-6 11/19/18 N W 90-6 SAMFORD Duke leads 1-0 2/9/24 W 38-1 SAN FRANCISCO Series tied 1-1 12/9/72 N L 68-7 1/26/93 H W 117-7 SAN JOSE STATE Duke leads 1-0 12/31/06 H W 70-9 SANTA CLARA Duke leads 3-0 12/26/70 H W 86-8 12/8/72 N W 69-6 12/29/12 H W 90-7 SETON HALL Duke leads 7-1 12/26/57 N W 69-6 2/23/61 A W 112-7 2/27/71 A W 89-9 12/27/71 A W 89-9 13/26/92 N W 81-6 11/19/01 N W 80-7 ■ 3/20/04 N W 90-6 11/16/05 H W 93-4 SIENA	3/22/15 N W 68-49 11/19/18 N W 90-64 MFORD ke leads 1-0 2/9/24 W 38-16 N FRANCISCO rices tied 1-1 12/9/72 N L 68-72 11/26/93 H W 117-73 N JOSE STATE ke leads 1-0 12/31/06 H W 70-51 NTA CLARA ke leads 3-0 12/26/70 H W 86-80 12/26/70 H W 90-77 TON HALL ke leads 7-1 12/26/57 N W 69-65 12/29/12 H W 90-77 TON HALL ke leads 7-1 12/26/57 N W 69-62 12/27/71 A W 89-61 4/1/89 N L 78-95 3/26/92 N W 81-69 11/19/01 N W 80-79 3/20/04 N W 90-62 11/16/05 H W 93-40	■ 3/22/15 N W 68-4 11/19/18 N W 90-6 SAMFORD Duke leads 1-0 2/9/24 W 38-1 SAN FRANCISCO Series tied 1-1 12/9/72 N L 68-7 1/26/93 H W 117-7 SAN JOSE STATE Duke leads 1-0 12/31/06 H W 70-1 SANTA CLARA Duke leads 3-0 12/26/70 H W 86-8 12/8/72 N W 69-6 12/8/72 N W 90-7 SETON HALL Duke leads 7-1 12/26/71 A W 112-7 2/23/61 A W 112-7 2/27/71 A W 89-9 ■ 3/26/92 N W 81-6 11/19/01 N W 90-6 11/16/05 H W 93-4	3/22/15 N W 68-49 11/19/18 N W 90-64 MFORD ke leads 1-0 2/9/24 W 38-16 N FRANCISCO rices tied 1-1 12/9/72 N L 68-72 1/26/93 H W 117-73 N JOSE STATE ke leads 1-0 12/31/06 H W 70-51 NTA CLARA ke leads 3-0 12/26/70 H W 86-80 12/26/70 H W 90-77 TON HALL ke leads 7-1 12/29/12 H W 90-77 TON HALL ke leads 7-1 12/26/57 N W 69-62 2/23/61 A W 112-78 2/21/71 A W 89-61 4/1/89 N L 78-95 3/26/92 N W 81-69 11/19/01 N W 80-79 3/20/04 N W 90-62 11/16/05 H W 93-40	■ 3/22/15 N W 68-49 11/19/18 N W 90-64 SAMFORD Duke leads 1-0 2/9/24 W 38-16 SAN FRANCISCO Series tied 1-1 12/9/72 N L 68-72 1/26/93 H W 117-73 SAN JOSE STATE Duke leads 1-0 12/31/06 H W 70-51 SANTA CLARA Duke leads 3-0 12/26/70 H W 86-80 12/8/72 N W 69-65 12/29/12 H W 90-77 SETON HALL Duke leads 7-1 12/26/57 N W 69-62 2/23/61 A W 112-78 2/27/71 A W 89-61 ■ 4/1/89 N L 78-95 ■ 3/26/92 N W 81-69 11/19/01 N W 80-79 ■ 3/20/04 N W 90-62	■ 3/22/15 N W 68-49 11/19/18 N W 90-64 11/19/18 N W 90-64 11/19/18 N W 90-64 13AMFORD 12/9/24 W 38-16 12/9/24 W 38-16 12/9/72 N L 68-72 11/26/93 H W 117-73 13AN JOSE STATE 12/8/72 N W 70-5 12/31/06 H W 70-5 12/31/06 H W 70-5 12/26/70 H W 86-80 12/26/70 H W 90-77 12/26/71 H W 90-77 12/26/57 N W 69-65 12/29/12 H W 90-77 12/26/57 N W 69-62 12/23/61 A W 112-78 12/26/57 N W 69-62 12/27/71 A W 89-6 11/19/01 N W 80-75	■ 3/22/15 N W 68-49 11/19/18 N W 90-64 AMFORD Luke leads 1-0 2/9/24 W 38-16 AN FRANCISCO Land the leads 1-1 12/9/72 N L 68-72 1/26/93 H W 117-73 AN JOSE STATE Luke leads 1-0 12/31/06 H W 70-51 ANTA CLARA Luke leads 3-0 12/26/70 H W 86-80 12/28/72 N W 69-65 12/29/12 H W 90-77 ETON HALL Luke leads 7-1 12/26/57 N W 69-62 2/23/61 A W 112-78 2/27/71 A W 89-61 ■ 4/1/89 N L 78-95 ■ 3/26/92 N W 81-69 11/19/01 N W 80-79 ■ 3/20/04 N W 90-62	■ 3/22/15 N W 68-49 11/19/18 N W 90-64 SAMFORD Duke leads 1-0 2/9/24 W 38-16 SAN FRANCISCO Series tied 1-1 12/9/72 N L 68-72 1/26/93 H W 117-73 SAN JOSE STATE Duke leads 1-0 12/31/06 H W 70-51 SANTA CLARA Duke leads 3-0 12/26/70 H W 86-80 12/28/72 N W 69-65 12/29/12 H W 90-77 SETON HALL Duke leads 7-1 12/26/57 N W 69-62 2/23/61 A W 112-78 2/27/71 A W 89-61 ■ 4/1/89 N L 78-95 ■ 3/26/92 N W 81-69 11/19/01 N W 80-79 ■ 3/20/04 N W 90-62	■ 3/22/15 N W 68-49 11/19/18 N W 90-64 SAMFORD Duke leads 1-0 2/9/24 W 38-16 SAN FRANCISCO Series tied 1-1 12/9/72 N L 68-72 1/26/93 H W 117-73 SAN JOSE STATE Duke leads 1-0 12/31/06 H W 70-51 SANTA CLARA Duke leads 3-0 12/26/70 H W 86-80 12/8/72 N W 69-65 12/29/12 H W 90-77 SETON HALL Duke leads 7-1 12/26/57 N W 69-62 2/23/61 A W 112-78 2/27/71 A W 89-61 ■ 4/1/89 N L 78-95 13/26/92 N W 81-69 11/19/01 N W 80-79 ■ 3/26/92 N W 81-69 11/19/01 N W 80-79	■ 3/22/15 N W 68-49 11/19/18 N W 90-64 SAMFORD Duke leads 1-0 2/9/24 W 38-16 SAN FRANCISCO Series tied 1-1 12/9/72 N L 68-72 1/26/93 H W 117-73 SAN JOSE STATE Duke leads 1-0 12/31/06 H W 70-51 SANTA CLARA Duke leads 3-0 12/26/70 H W 86-80 12/8/72 N W 69-65 12/29/12 H W 90-77 SETON HALL Duke leads 7-1 12/26/57 N W 69-62 2/23/61 A W 112-78 2/27/71 A W 89-61 2/27/71 A W 89-61 4/1/89 N L 78-95 ■ 3/26/92 N W 81-69 11/19/01 N W 80-79	■ 3/22/15 N W 68-49 11/19/18 N W 90-64 SAMFORD Duke leads 1-0 2/9/24 W 38-16 SAN FRANCISCO Series tied 1-1 12/9/72 N L 68-72 1/26/93 H W 117-73 SAN JOSE STATE Duke leads 1-0 12/31/06 H W 70-51 SANTA CLARA Duke leads 3-0 12/26/70 H W 86-80 12/8/72 N W 69-65 12/29/12 H W 90-77 SETON HALL Duke leads 7-1 12/26/57 N W 69-62 2/23/61 A W 112-78 2/27/71 A W 89-61 ■ 4/1/89 N L 78-95 ■ 3/26/92 N W 81-69	■ 3/22/15 N W 68-49 11/19/18 N W 90-64 SAMFORD Duke leads 1-0 2/9/24 W 38-16 SAN FRANCISCO Series tied 1-1 12/9/72 N L 68-72 1/26/93 H W 117-73 SAN JOSE STATE Duke leads 1-0 12/31/06 H W 70-51 SANTA CLARA Duke leads 3-0 12/26/70 H W 86-80 12/28/72 N W 69-65 12/29/12 H W 90-77 SETON HALL Duke leads 7-1 12/26/57 N W 69-62 2/23/61 A W 112-78 2/27/71 A W 89-61
11/19/18 N W 90-64 SAMFORD Duke leads 1-0 2/9/24 W 38-16 SAN FRANCISCO Series tied 1-1 12/9/72 N L 68-72 1/26/93 H W 117-73 SAN JOSE STATE Duke leads 1-0 12/31/06 H W 70-51 SANTA CLARA Duke leads 3-0 12/26/70 H W 86-80 12/8/72 N W 69-65 12/29/12 H W 90-77 SETON HALL Duke leads 7-1 12/26/57 N W 69-62 2/23/61 A W 112-78 2/27/71 A W 89-61 1/18/89 N L 78-95 3/26/92 N W 81-69 11/19/05 H W 90-62 11/16/05 H W 93-40	11/19/18 N W 90-6 SAMFORD Duke leads 1-0 2/9/24 W 38-1 SAN FRANCISCO Series tied 1-1 12/9/72 N L 68-7 1/26/93 H W 117-7 SAN JOSE STATE Duke leads 1-0 12/31/06 H W 70-9 SANTA CLARA Duke leads 3-0 12/26/70 H W 86-8 12/8/72 N W 69-6 12/26/70 H W 90-7 SETON HALL Duke leads 7-1 12/26/57 N W 69-6 2/23/61 A W 112-7 2/27/71 A W 89-6 1/1/89 N L 78-9 ■ 3/26/92 N W 81-6 11/19/01 N W 80-7 ■ 3/20/04 N W 90-6 11/16/05 H W 93-4 SIENA	11/19/18 N W 90-64 MFORD ke leads 1-0 2/9/24 W 38-16 N FRANCISCO ries tied 1-1 12/9/72 N L 68-72 1/26/93 H W 117-73 N JOSE STATE ke leads 1-0 12/31/06 H W 70-51 NTA CLARA ke leads 3-0 12/26/70 H W 86-80 12/8/72 N W 69-65 12/29/12 H W 90-77 TON HALL ke leads 7-1 12/26/57 N W 69-62 2/23/61 A W 112-78 1/26/57 N W 89-61 4/1/89 N L 78-95 3/26/92 N W 81-69 11/19/01 N W 80-79 3/20/04 N W 90-62 11/16/05 H W 93-40	11/19/18 N W 90-6 SAMFORD Duke leads 1-0 2/9/24 W 38-1 SAN FRANCISCO Series tied 1-1 12/9/72 N L 68-7 1/26/93 H W 117-7 SAN JOSE STATE Duke leads 1-0 12/31/06 H W 70-1 SANTA CLARA Duke leads 3-0 12/26/70 H W 86-8 12/8/72 N W 69-6 12/29/12 H W 90-7 SETON HALL Duke leads 7-1 12/26/57 N W 69-6 12/27/71 A W 89-1 2/23/61 A W 112-7 2/23/61 A W 112-7 2/23/61 A W 112-7 2/27/71 A W 89-1 11/19/01 N W 80-7 11/19/01 N W 90-6 11/19/01 N W 90-6 11/19/01 H W 93-4	11/19/18	11/19/18 N W 90-64 SAMFORD Duke leads 1-0 2/9/24 W 38-16 SAN FRANCISCO Series tied 1-1 12/9/72 N L 68-72 1/26/93 H W 117-73 SAN JOSE STATE Duke leads 1-0 12/31/06 H W 70-51 SANTA CLARA Duke leads 3-0 12/26/70 H W 86-80 12/28/72 N W 69-65 12/29/12 H W 90-77 SETON HALL Duke leads 7-1 12/26/57 N W 69-62 2/23/61 A W 112-78 2/27/71 A W 89-61 ■ 4/1/89 N L 78-95 ■ 3/26/92 N W 81-69 11/19/01 N W 80-79 ■ 3/20/04 N W 90-62	11/19/18 N W 90-64 AMFORD Juke leads 1-0 2/9/24 W 38-16 AN FRANCISCO Leries tied 1-1 12/9/72 N L 68-72 1/26/93 H W 117-73 AN JOSE STATE Juke leads 1-0 12/31/06 H W 70-5 ANTA CLARA Juke leads 3-0 12/26/70 H W 86-80 12/28/72 N W 69-65 12/29/12 H W 90-77 AFTON HALL Juke leads 7-1 12/26/57 N W 69-62 2/23/61 A W 112-78 2/27/71 A W 89-6 1/18/99 N L 78-95 1/19/01 N W 80-75 1/19/01 N W 80-75 1/19/01 N W 80-75	11/19/18 N W 90-64 AMFORD Juke leads 1-0 2/9/24 W 38-16 AN FRANCISCO eries tied 1-1 12/9/72 N L 68-72 1/26/93 H W 117-73 AN JOSE STATE Juke leads 1-0 12/31/06 H W 70-51 ANTA CLARA Juke leads 3-0 12/26/70 H W 86-80 12/28/72 N W 69-65 12/29/12 H W 90-77 ETON HALL Juke leads 7-1 12/26/57 N W 69-62 2/23/61 A W 112-78 2/27/71 A W 89-61 1/19/91 N W 80-79 1/19/91 N W 80-79 1/19/91 N W 80-79 1/19/91 N W 80-79	11/19/18 N W 90-64 SAMFORD Duke leads 1-0 2/9/24 W 38-16 SAN FRANCISCO Series tied 1-1 12/9/12 N L 68-72 1/26/93 H W 117-73 SAN JOSE STATE Duke leads 1-0 12/31/06 H W 70-51 SANTA CLARA Duke leads 3-0 12/26/70 H W 86-80 12/8/72 N W 69-65 12/29/12 H W 90-77 SETON HALL Duke leads 7-1 12/26/57 N W 69-62 2/23/61 A W 112-78 2/27/71 A W 89-61 4/1/89 N L 78-95 13/26/92 N W 81-69 11/19/01 N W 80-79 11/19/01 N W 80-79	11/19/18 N W 90-64 SAMFORD Duke leads 1-0 2/9/24 W 38-16 SAN FRANCISCO Series tied 1-1 12/9/72 N L 68-72 1/26/93 H W 117-73 SAN JOSE STATE Duke leads 1-0 12/31/06 H W 70-51 SANTA CLARA Duke leads 3-0 12/26/70 H W 86-80 12/28/72 N W 69-65 12/29/12 H W 90-77 SETON HALL Duke leads 7-1 12/26/57 N W 69-62 2/23/61 A W 112-78 2/27/71 A W 89-61 ■ 4/1/89 N L 78-95 13/26/92 N W 81-69 11/19/01 N W 80-79 ■ 3/20/04 N W 90-62	11/19/18 N W 90-64 SAMFORD Duke leads 1-0 2/9/24 W 38-16 SAN FRANCISCO Series tied 1-1 12/9/72 N L 68-72 1/26/93 H W 117-73 SAN JOSE STATE Duke leads 1-0 12/31/06 H W 70-51 SANTA CLARA Duke leads 3-0 12/26/70 H W 86-80 12/8/72 N W 69-65 12/29/12 H W 90-77 SETON HALL Duke leads 7-1 12/26/57 N W 69-62 2/23/61 A W 112-78 2/27/71 A W 89-61 4/1/89 N L 78-95 1/9/01 N W 80-79	11/19/18 N W 90-64 SAMFORD Duke leads 1-0 2/9/24 W 38-16 SAN FRANCISCO Series tied 1-1 12/9/72 N L 68-72 1/26/93 H W 117-73 SAN JOSE STATE Duke leads 1-0 12/31/06 H W 70-51 SANTA CLARA Duke leads 3-0 12/26/70 H W 86-80 12/8/72 N W 69-65 12/29/12 H W 90-77 SETON HALL Duke leads 7-1 12/26/57 N W 69-62 2/23/61 A W 112-78 2/27/71 A W 89-61 14//89 N L 78-95 3/26/92 N W 81-69	11/19/18 N W 90-64 SAMFORD Duke leads 1-0 2/9/24 W 38-16 SAN FRANCISCO Series tied 1-1 12/9/72 N L 68-72 1/26/93 H W 117-73 SAN JOSE STATE Duke leads 1-0 12/31/06 H W 70-51 SANTA CLARA Duke leads 3-0 12/26/70 H W 86-80 12/8/72 N W 69-65 12/29/12 H W 90-77 SETON HALL Duke leads 7-1 12/26/57 N W 69-62 2/23/61 A W 112-78 2/21/71 A W 89-61
11/19/18 N W 90-64 SAMFORD Duke leads 1-0 2/9/24 W 38-16 SAN FRANCISCO Series tied 1-1 12/9/72 N L 68-72 1/26/93 H W 117-73 SAN JOSE STATE Duke leads 1-0 12/31/06 H W 70-51 SANTA CLARA Duke leads 3-0 12/26/70 H W 86-80 12/8/72 N W 69-65 12/29/12 H W 90-77 SETON HALL Duke leads 7-1 12/26/57 N W 69-62 2/23/61 A W 112-78 2/27/71 A W 89-61 1/18/89 N L 78-95 3/26/92 N W 81-69 11/19/05 H W 90-62 11/16/05 H W 93-40	11/19/18 N W 90-6 SAMFORD Duke leads 1-0 2/9/24 W 38-1 SAN FRANCISCO Series tied 1-1 12/9/72 N L 68-7 1/26/93 H W 117-7 SAN JOSE STATE Duke leads 1-0 12/31/06 H W 70-9 SANTA CLARA Duke leads 3-0 12/26/70 H W 86-8 12/8/72 N W 69-6 12/26/70 H W 90-7 SETON HALL Duke leads 7-1 12/26/57 N W 69-6 2/23/61 A W 112-7 2/27/71 A W 89-6 1/1/89 N L 78-9 ■ 3/26/92 N W 81-6 11/19/01 N W 80-7 ■ 3/20/04 N W 90-6 11/16/05 H W 93-4 SIENA	11/19/18 N W 90-64 MFORD ke leads 1-0 2/9/24 W 38-16 N FRANCISCO ries tied 1-1 12/9/72 N L 68-72 1/26/93 H W 117-73 N JOSE STATE ke leads 1-0 12/31/06 H W 70-51 NTA CLARA ke leads 3-0 12/26/70 H W 86-80 12/8/72 N W 69-65 12/29/12 H W 90-77 TON HALL ke leads 7-1 12/26/57 N W 69-62 2/23/61 A W 112-78 1/26/57 N W 89-61 4/1/89 N L 78-95 3/26/92 N W 81-69 11/19/01 N W 80-79 3/20/04 N W 90-62 11/16/05 H W 93-40	11/19/18 N W 90-6 SAMFORD Duke leads 1-0 2/9/24 W 38-1 SAN FRANCISCO Series tied 1-1 12/9/72 N L 68-7 1/26/93 H W 117-7 SAN JOSE STATE Duke leads 1-0 12/31/06 H W 70-1 SANTA CLARA Duke leads 3-0 12/26/70 H W 86-8 12/8/72 N W 69-6 12/29/12 H W 90-7 SETON HALL Duke leads 7-1 12/26/57 N W 69-6 12/27/71 A W 89-1 2/23/61 A W 112-7 2/23/61 A W 112-7 2/23/61 A W 112-7 2/27/71 A W 89-1 11/19/01 N W 80-7 11/19/01 N W 90-6 11/19/01 N W 90-6 11/19/01 H W 93-4	11/19/18	11/19/18 N W 90-64 SAMFORD Duke leads 1-0 2/9/24 W 38-16 SAN FRANCISCO Series tied 1-1 12/9/72 N L 68-72 1/26/93 H W 117-73 SAN JOSE STATE Duke leads 1-0 12/31/06 H W 70-51 SANTA CLARA Duke leads 3-0 12/26/70 H W 86-80 12/28/72 N W 69-65 12/29/12 H W 90-77 SETON HALL Duke leads 7-1 12/26/57 N W 69-62 2/23/61 A W 112-78 2/27/71 A W 89-61 ■ 4/1/89 N L 78-95 ■ 3/26/92 N W 81-69 11/19/01 N W 80-79 ■ 3/20/04 N W 90-62	11/19/18 N W 90-64 AMFORD Juke leads 1-0 2/9/24 W 38-16 AN FRANCISCO Leries tied 1-1 12/9/72 N L 68-72 1/26/93 H W 117-73 AN JOSE STATE Juke leads 1-0 12/31/06 H W 70-5 ANTA CLARA Juke leads 3-0 12/26/70 H W 86-80 12/28/72 N W 69-65 12/29/12 H W 90-77 AFTON HALL Juke leads 7-1 12/26/57 N W 69-62 2/23/61 A W 112-78 2/27/71 A W 89-6 1/18/99 N L 78-95 1/19/01 N W 80-75 1/19/01 N W 80-75 1/19/01 N W 80-75	11/19/18 N W 90-64 AMFORD Juke leads 1-0 2/9/24 W 38-16 AN FRANCISCO eries tied 1-1 12/9/72 N L 68-72 1/26/93 H W 117-73 AN JOSE STATE Juke leads 1-0 12/31/06 H W 70-51 ANTA CLARA Juke leads 3-0 12/26/70 H W 86-80 12/28/72 N W 69-65 12/29/12 H W 90-77 ETON HALL Juke leads 7-1 12/26/57 N W 69-62 2/23/61 A W 112-78 2/27/71 A W 89-61 1/19/91 N W 80-79 1/19/91 N W 80-79 1/19/91 N W 80-79 1/19/91 N W 80-79	11/19/18 N W 90-64 SAMFORD Duke leads 1-0 2/9/24 W 38-16 SAN FRANCISCO Series tied 1-1 12/9/12 N L 68-72 1/26/93 H W 117-73 SAN JOSE STATE Duke leads 1-0 12/31/06 H W 70-51 SANTA CLARA Duke leads 3-0 12/26/70 H W 86-80 12/8/72 N W 69-65 12/29/12 H W 90-77 SETON HALL Duke leads 7-1 12/26/57 N W 69-62 2/23/61 A W 112-78 2/27/71 A W 89-61 4/1/89 N L 78-95 13/26/92 N W 81-69 11/19/01 N W 80-79 11/19/01 N W 80-79	11/19/18 N W 90-64 SAMFORD Duke leads 1-0 2/9/24 W 38-16 SAN FRANCISCO Series tied 1-1 12/9/72 N L 68-72 1/26/93 H W 117-73 SAN JOSE STATE Duke leads 1-0 12/31/06 H W 70-51 SANTA CLARA Duke leads 3-0 12/26/70 H W 86-80 12/28/72 N W 69-65 12/29/12 H W 90-77 SETON HALL Duke leads 7-1 12/26/57 N W 69-62 2/23/61 A W 112-78 2/27/71 A W 89-61 ■ 4/1/89 N L 78-95 13/26/92 N W 81-69 11/19/01 N W 80-79 ■ 3/20/04 N W 90-62	11/19/18 N W 90-64 SAMFORD Duke leads 1-0 2/9/24 W 38-16 SAN FRANCISCO Series tied 1-1 12/9/72 N L 68-72 1/26/93 H W 117-73 SAN JOSE STATE Duke leads 1-0 12/31/06 H W 70-51 SANTA CLARA Duke leads 3-0 12/26/70 H W 86-80 12/8/72 N W 69-65 12/29/12 H W 90-77 SETON HALL Duke leads 7-1 12/26/57 N W 69-62 2/23/61 A W 112-78 2/27/71 A W 89-61 4/1/89 N L 78-95 1/9/01 N W 80-79	11/19/18 N W 90-64 SAMFORD Duke leads 1-0 2/9/24 W 38-16 SAN FRANCISCO Series tied 1-1 12/9/72 N L 68-72 1/26/93 H W 117-73 SAN JOSE STATE Duke leads 1-0 12/31/06 H W 70-51 SANTA CLARA Duke leads 3-0 12/26/70 H W 86-80 12/8/72 N W 69-65 12/29/12 H W 90-77 SETON HALL Duke leads 7-1 12/26/57 N W 69-62 2/23/61 A W 112-78 2/27/71 A W 89-61 14//89 N L 78-95 3/26/92 N W 81-69	11/19/18 N W 90-64 SAMFORD Duke leads 1-0 2/9/24 W 38-16 SAN FRANCISCO Series tied 1-1 12/9/72 N L 68-72 1/26/93 H W 117-73 SAN JOSE STATE Duke leads 1-0 12/31/06 H W 70-51 SANTA CLARA Duke leads 3-0 12/26/70 H W 86-80 12/8/72 N W 69-65 12/29/12 H W 90-77 SETON HALL Duke leads 7-1 12/26/57 N W 69-62 2/23/61 A W 112-78 2/21/71 A W 89-61
SAMFORD Duke leads 1-0 2/9/24 W 38-16 SAN FRANCISCO Series tied 1-1 12/9/72 N L 68-72 1/26/93 H W 117-73 SAN JOSE STATE Duke leads 1-0 12/31/06 H W 70-51 SANTA CLARA Duke leads 3-0 12/26/70 H W 86-80 12/8/72 N W 69-65 12/29/12 H W 90-77 SETON HALL Duke leads 7-1 12/26/57 N W 69-62 2/23/61 A W 112-78 2/27/71 A W 89-61 4/1/89 N L 78-95 3/26/92 N W 81-69 11/19/01 N W 90-72 11/16/05 H W 93-40	SAMFORD Duke leads 1-0 2/9/24 W 38-1 SAN FRANCISCO Series tied 1-1 12/9/72 N L 68-7 1/26/93 H W 117-7 SAN JOSE STATE Duke leads 1-0 12/31/06 H W 70-1 SANTA CLARA Duke leads 3-0 12/26/70 H W 69-6 12/29/12 H W 90-7 SETON HALL Duke leads 7-1 12/26/57 N W 69-6 2/23/61 A W 112-7 2/23/61 A W 12-7 2/23/6	MFORD ke leads 1-0 2/9/24 W 38-16 N FRANCISCO ries tied 1-1 12/9/72 N L 68-72 1/26/93 H W 117-73 N JOSE STATE ke leads 1-0 12/31/06 H W 70-51 NTA CLARA ke leads 3-0 12/26/70 H W 86-80 12/28/72 N W 69-65 12/29/12 H W 90-77 TON HALL ke leads 7-1 12/26/57 N W 69-62 2/23/61 A W 112-78 2/27/71 A W 89-61 4/1/89 N L 78-95 3/26/92 N W 81-69 11/19/01 N W 80-79 3/20/04 N W 90-62 11/16/05 H W 93-40	SAMFORD Duke leads 1-0 2/9/24 W 38-1 SAN FRANCISCO Series tied 1-1 12/9/72 N L 68-7 1/26/93 H W 117-7 SAN JOSE STATE Duke leads 1-0 12/31/06 H W 70-1 SANTA CLARA Duke leads 3-0 12/26/70 H W 86-8 12/8/72 N W 69-6 12/29/12 H W 90-7 SETON HALL Duke leads 7-1 12/26/57 N W 69-6 2/23/61 A W 112-7 2/27/71 A W 89-1 4/1/89 N L 78-5 11/19/01 N W 80-7 11/19/01 N W 90-6 11/19/01 H W 90-6	MFORD ke leads 1-0 2/9/24 W 38-16 N FRANCISCO ries tied 1-1 12/9/72 N L 68-72 1/26/93 H W 117-73 N JOSE STATE ke leads 1-0 12/31/06 H W 70-51 NTA CLARA ke leads 3-0 12/26/70 H W 86-80 12/8/72 N W 69-65 12/29/12 H W 90-77 TON HALL ke leads 7-1 12/26/57 N W 69-62 2/23/61 A W 112-78 2/27/71 A W 89-61 4/1/89 N L 78-95 3/26/92 N W 81-69 11/19/01 N W 80-79 3/20/04 N W 90-62 11/16/05 H W 93-40	SAMFORD Duke leads 1-0 2/9/24 W 38-16 SAN FRANCISCO Series tied 1-1 12/9/72 N L 68-72 1/26/93 H W 117-73 SAN JOSE STATE Duke leads 1-0 12/31/06 H W 70-51 SANTA CLARA Duke leads 3-0 12/26/70 H W 86-80 12/8/72 N W 69-65 12/29/12 H W 90-77 SETON HALL Duke leads 7-1 12/26/57 N W 69-62 2/23/61 A W 112-78 2/27/71 A W 89-61 ■ 4/1/89 N L 78-95 ■ 3/26/92 N W 81-69 11/19/01 N W 80-79 ■ 3/20/04 N W 90-62	SAMFORD 2/9/24 W 38-16 SAN FRANCISCO 12/9/72 N L 68-72 1/26/93 H W 117-73 SAN JOSE STATE 12/31/06 H W 70-5 SANTA CLARA 12/26/70 H W 86-80 12/26/70 H W 90-77 12/29/12 H W 90-77 SETON HALL 12/26/57 N W 69-65 12/23/61 A W 112-78 2/27/71 A W 89-6 1/89 N L 78-95 1/9/90 N W 81-69 1/1/9/01 N W 80-75 1/9/01 N W 80-75 1/9/01 N W 80-75	AMFORD 2/9/24 W 38-16 AN FRANCISCO eries tied 1-1 12/9/72 N L 68-72 1/26/93 H W 117-73 AN JOSE STATE Tuke leads 1-0 12/31/06 H W 70-51 ANTA CLARA Tuke leads 3-0 12/26/70 H W 86-80 12/28/72 N W 69-65 12/29/12 H W 90-77 ETON HALL Tuke leads 7-1 12/26/57 N W 69-62 2/23/61 A W 112-78 2/27/71 A W 89-61 1/4/1/89 N L 78-95 1/4/1/89 N L 78-95 1/1/9/01 N W 80-79 1/1/9/01 N W 80-79 1/1/9/01 N W 80-79	SAMFORD 2/9/24 W 38-16 SAN FRANCISCO Series tied 1-1 12/9/72 N L 68-72 1/26/93 H W 117-73 SAN JOSE STATE Duke leads 1-0 12/31/06 H W 70-51 SANTA CLARA Duke leads 3-0 12/26/70 H W 86-80 12/26/70 H W 90-77 SETON HALL Duke leads 7-1 12/29/12 H W 90-77 SETON HALL 3/26/97 N W 69-62 2/23/61 A W 112-78 2/27/71 A W 89-61 4/1/89 N L 78-95 13/26/92 N W 81-69 11/19/01 N W 80-79 11/19/01 N W 80-79	SAMFORD Duke leads 1-0 2/9/24 W 38-16 SAN FRANCISCO Series tied 1-1 12/9/72 N L 68-72 1/26/93 H W 117-73 SAN JOSE STATE Duke leads 1-0 12/31/06 H W 70-51 SANTA CLARA Duke leads 3-0 12/26/70 H W 86-80 12/8/72 N W 69-65 12/29/12 H W 90-77 SETON HALL Duke leads 7-1 12/26/57 N W 69-62 2/23/61 A W 112-78 2/27/71 A W 89-61 4/1/89 N L 78-95 3/26/92 N W 81-69 1/1/9/01 N W 80-79 1/1/9/01 N W 80-79	SAMFORD Duke leads 1-0 2/9/24 W 38-16 SAN FRANCISCO Series tied 1-1 12/9/72 N L 68-72 1/26/93 H W 117-73 SAN JOSE STATE Duke leads 1-0 12/31/06 H W 70-51 SANTA CLARA Duke leads 3-0 12/26/70 H W 86-80 12/8/72 N W 69-65 12/29/12 H W 90-77 SETON HALL Duke leads 7-1 12/26/57 N W 69-62 2/23/61 A W 112-78 2/27/71 A W 89-61 4/1/89 N L 78-95 3/26/92 N W 81-69 11/19/01 N W 80-79	SAMFORD Duke leads 1-0 2/9/24 W 38-16 SAN FRANCISCO Series tied 1-1 12/9/72 N L 68-72 1/26/93 H W 117-73 SAN JOSE STATE Duke leads 1-0 12/31/06 H W 70-51 SANTA CLARA Duke leads 3-0 12/26/70 H W 86-80 12/8/72 N W 69-65 12/29/12 H W 90-77 SETON HALL Duke leads 7-1 12/26/57 N W 69-62 2/23/61 A W 112-78 2/27/71 A W 89-61 1 4/1/89 N L 78-95 3/26/92 N W 81-69	SAMFORD Duke leads 1-0 2/9/24 W 38-16 SAN FRANCISCO Series tied 1-1 12/9/72 N L 68-72 1/26/93 H W 117-73 SAN JOSE STATE Duke leads 1-0 12/31/06 H W 70-51 SANTA CLARA Duke leads 3-0 12/26/70 H W 86-80 12/8/72 N W 69-65 12/29/12 H W 90-77 SETON HALL Duke leads 7-1 12/26/57 N W 69-62 2/23/61 A W 112-78 2/27/71 A W 89-61
SAMFORD Duke leads 1-0 2/9/24 W 38-16 SAN FRANCISCO Series tied 1-1 12/9/72 N L 68-72 1/26/93 H W 117-73 SAN JOSE STATE Duke leads 1-0 12/31/06 H W 70-51 SANTA CLARA Duke leads 3-0 12/26/70 H W 86-80 12/8/72 N W 69-65 12/29/12 H W 90-77 SETON HALL Duke leads 7-1 12/26/57 N W 69-62 2/23/61 A W 112-78 2/27/71 A W 89-61 4/1/89 N L 78-95 3/26/92 N W 81-69 11/19/01 N W 90-72 11/16/05 H W 93-40	SAMFORD Duke leads 1-0 2/9/24 W 38-1 SAN FRANCISCO Series tied 1-1 12/9/72 N L 68-7 1/26/93 H W 117-7 SAN JOSE STATE Duke leads 1-0 12/31/06 H W 70-1 SANTA CLARA Duke leads 3-0 12/26/70 H W 69-6 12/29/12 H W 90-7 SETON HALL Duke leads 7-1 12/26/57 N W 69-6 2/23/61 A W 112-7 2/23/61 A W 12-7 2/23/6	MFORD ke leads 1-0 2/9/24 W 38-16 N FRANCISCO ries tied 1-1 12/9/72 N L 68-72 1/26/93 H W 117-73 N JOSE STATE ke leads 1-0 12/31/06 H W 70-51 NTA CLARA ke leads 3-0 12/26/70 H W 86-80 12/28/72 N W 69-65 12/29/12 H W 90-77 TON HALL ke leads 7-1 12/26/57 N W 69-62 2/23/61 A W 112-78 2/27/71 A W 89-61 4/1/89 N L 78-95 3/26/92 N W 81-69 11/19/01 N W 80-79 3/20/04 N W 90-62 11/16/05 H W 93-40	SAMFORD Duke leads 1-0 2/9/24 W 38-1 SAN FRANCISCO Series tied 1-1 12/9/72 N L 68-7 1/26/93 H W 117-7 SAN JOSE STATE Duke leads 1-0 12/31/06 H W 70-1 SANTA CLARA Duke leads 3-0 12/26/70 H W 86-8 12/8/72 N W 69-6 12/29/12 H W 90-7 SETON HALL Duke leads 7-1 12/26/57 N W 69-6 2/23/61 A W 112-7 2/27/71 A W 89-1 4/1/89 N L 78-5 11/19/01 N W 80-7 11/19/01 N W 90-6 11/19/01 H W 90-6	MFORD ke leads 1-0 2/9/24 W 38-16 N FRANCISCO ries tied 1-1 12/9/72 N L 68-72 1/26/93 H W 117-73 N JOSE STATE ke leads 1-0 12/31/06 H W 70-51 NTA CLARA ke leads 3-0 12/26/70 H W 86-80 12/8/72 N W 69-65 12/29/12 H W 90-77 TON HALL ke leads 7-1 12/26/57 N W 69-62 2/23/61 A W 112-78 2/27/71 A W 89-61 4/1/89 N L 78-95 3/26/92 N W 81-69 11/19/01 N W 80-79 3/20/04 N W 90-62 11/16/05 H W 93-40	SAMFORD Duke leads 1-0 2/9/24 W 38-16 SAN FRANCISCO Series tied 1-1 12/9/72 N L 68-72 1/26/93 H W 117-73 SAN JOSE STATE Duke leads 1-0 12/31/06 H W 70-51 SANTA CLARA Duke leads 3-0 12/26/70 H W 86-80 12/8/72 N W 69-65 12/29/12 H W 90-77 SETON HALL Duke leads 7-1 12/26/57 N W 69-62 2/23/61 A W 112-78 2/27/71 A W 89-61 ■ 4/1/89 N L 78-95 ■ 3/26/92 N W 81-69 11/19/01 N W 80-79 ■ 3/20/04 N W 90-62	SAMFORD 2/9/24 W 38-16 SAN FRANCISCO 12/9/72 N L 68-72 1/26/93 H W 117-73 SAN JOSE STATE 12/31/06 H W 70-5 SANTA CLARA 12/26/70 H W 86-80 12/26/70 H W 90-77 12/29/12 H W 90-77 SETON HALL 12/26/57 N W 69-65 12/23/61 A W 112-78 2/27/71 A W 89-6 1/89 N L 78-95 1/9/90 N W 81-69 1/1/9/01 N W 80-75 1/9/01 N W 80-75 1/9/01 N W 80-75	AMFORD 2/9/24 W 38-16 AN FRANCISCO eries tied 1-1 12/9/72 N L 68-72 1/26/93 H W 117-73 AN JOSE STATE Tuke leads 1-0 12/31/06 H W 70-51 ANTA CLARA Tuke leads 3-0 12/26/70 H W 86-80 12/28/72 N W 69-65 12/29/12 H W 90-77 ETON HALL Tuke leads 7-1 12/26/57 N W 69-62 2/23/61 A W 112-78 2/27/71 A W 89-61 1/4/1/89 N L 78-95 1/4/1/89 N L 78-95 1/1/9/01 N W 80-79 1/1/9/01 N W 80-79 1/1/9/01 N W 80-79	SAMFORD 2/9/24 W 38-16 SAN FRANCISCO Series tied 1-1 12/9/72 N L 68-72 1/26/93 H W 117-73 SAN JOSE STATE Duke leads 1-0 12/31/06 H W 70-51 SANTA CLARA Duke leads 3-0 12/26/70 H W 86-80 12/26/70 H W 90-77 SETON HALL Duke leads 7-1 12/29/12 H W 90-77 SETON HALL 3/26/97 N W 69-62 2/23/61 A W 112-78 2/27/71 A W 89-61 4/1/89 N L 78-95 13/26/92 N W 81-69 11/19/01 N W 80-79 11/19/01 N W 80-79	SAMFORD Duke leads 1-0 2/9/24 W 38-16 SAN FRANCISCO Series tied 1-1 12/9/72 N L 68-72 1/26/93 H W 117-73 SAN JOSE STATE Duke leads 1-0 12/31/06 H W 70-51 SANTA CLARA Duke leads 3-0 12/26/70 H W 86-80 12/8/72 N W 69-65 12/29/12 H W 90-77 SETON HALL Duke leads 7-1 12/26/57 N W 69-62 2/23/61 A W 112-78 2/27/71 A W 89-61 4/1/89 N L 78-95 3/26/92 N W 81-69 1/1/9/01 N W 80-79 1/1/9/01 N W 80-79	SAMFORD Duke leads 1-0 2/9/24 W 38-16 SAN FRANCISCO Series tied 1-1 12/9/72 N L 68-72 1/26/93 H W 117-73 SAN JOSE STATE Duke leads 1-0 12/31/06 H W 70-51 SANTA CLARA Duke leads 3-0 12/26/70 H W 86-80 12/8/72 N W 69-65 12/29/12 H W 90-77 SETON HALL Duke leads 7-1 12/26/57 N W 69-62 2/23/61 A W 112-78 2/27/71 A W 89-61 4/1/89 N L 78-95 3/26/92 N W 81-69 11/19/01 N W 80-79	SAMFORD Duke leads 1-0 2/9/24 W 38-16 SAN FRANCISCO Series tied 1-1 12/9/72 N L 68-72 1/26/93 H W 117-73 SAN JOSE STATE Duke leads 1-0 12/31/06 H W 70-51 SANTA CLARA Duke leads 3-0 12/26/70 H W 86-80 12/8/72 N W 69-65 12/29/12 H W 90-77 SETON HALL Duke leads 7-1 12/26/57 N W 69-62 2/23/61 A W 112-78 2/27/71 A W 89-61 1 4/1/89 N L 78-95 3/26/92 N W 81-69	SAMFORD Duke leads 1-0 2/9/24 W 38-16 SAN FRANCISCO Series tied 1-1 12/9/72 N L 68-72 1/26/93 H W 117-73 SAN JOSE STATE Duke leads 1-0 12/31/06 H W 70-51 SANTA CLARA Duke leads 3-0 12/26/70 H W 86-80 12/8/72 N W 69-65 12/29/12 H W 90-77 SETON HALL Duke leads 7-1 12/26/57 N W 69-62 2/23/61 A W 112-78 2/27/71 A W 89-61
SAMFORD Duke leads 1-0 2/9/24 W 38-16 SAN FRANCISCO Series tied 1-1 12/9/72 N L 68-72 1/26/93 H W 117-73 SAN JOSE STATE Duke leads 1-0 12/31/06 H W 70-51 SANTA CLARA Duke leads 3-0 12/26/70 H W 86-80 12/8/72 N W 69-65 12/29/12 H W 90-77 SETON HALL Duke leads 7-1 12/26/57 N W 69-62 2/23/61 A W 112-78 2/27/71 A W 89-61 4/1/89 N L 78-95 3/26/92 N W 81-69 11/19/01 N W 90-72 11/16/05 H W 93-40	SAMFORD Duke leads 1-0 2/9/24 W 38-1 SAN FRANCISCO Series tied 1-1 12/9/72 N L 68-7 1/26/93 H W 117-7 SAN JOSE STATE Duke leads 1-0 12/31/06 H W 70-1 SANTA CLARA Duke leads 3-0 12/26/70 H W 69-6 12/29/12 H W 90-7 SETON HALL Duke leads 7-1 12/26/57 N W 69-6 2/23/61 A W 112-7 2/23/61 A W 12-7 2/23/6	MFORD ke leads 1-0 2/9/24 W 38-16 N FRANCISCO ries tied 1-1 12/9/72 N L 68-72 1/26/93 H W 117-73 N JOSE STATE ke leads 1-0 12/31/06 H W 70-51 NTA CLARA ke leads 3-0 12/26/70 H W 86-80 12/28/72 N W 69-65 12/29/12 H W 90-77 TON HALL ke leads 7-1 12/26/57 N W 69-62 2/23/61 A W 112-78 2/27/71 A W 89-61 4/1/89 N L 78-95 3/26/92 N W 81-69 11/19/01 N W 80-79 3/20/04 N W 90-62 11/16/05 H W 93-40	SAMFORD Duke leads 1-0 2/9/24 W 38-1 SAN FRANCISCO Series tied 1-1 12/9/72 N L 68-7 1/26/93 H W 117-7 SAN JOSE STATE Duke leads 1-0 12/31/06 H W 70-1 SANTA CLARA Duke leads 3-0 12/26/70 H W 86-8 12/8/72 N W 69-6 12/29/12 H W 90-7 SETON HALL Duke leads 7-1 12/26/57 N W 69-6 2/23/61 A W 112-7 2/27/71 A W 89-1 4/1/89 N L 78-5 11/19/01 N W 80-7 11/19/01 N W 90-6 11/19/01 H W 90-6	MFORD ke leads 1-0 2/9/24 W 38-16 N FRANCISCO ries tied 1-1 12/9/72 N L 68-72 1/26/93 H W 117-73 N JOSE STATE ke leads 1-0 12/31/06 H W 70-51 NTA CLARA ke leads 3-0 12/26/70 H W 86-80 12/8/72 N W 69-65 12/29/12 H W 90-77 TON HALL ke leads 7-1 12/26/57 N W 69-62 2/23/61 A W 112-78 2/27/71 A W 89-61 4/1/89 N L 78-95 3/26/92 N W 81-69 11/19/01 N W 80-79 3/20/04 N W 90-62 11/16/05 H W 93-40	SAMFORD Duke leads 1-0 2/9/24 W 38-16 SAN FRANCISCO Series tied 1-1 12/9/72 N L 68-72 1/26/93 H W 117-73 SAN JOSE STATE Duke leads 1-0 12/31/06 H W 70-51 SANTA CLARA Duke leads 3-0 12/26/70 H W 86-80 12/8/72 N W 69-65 12/29/12 H W 90-77 SETON HALL Duke leads 7-1 12/26/57 N W 69-62 2/23/61 A W 112-78 2/27/71 A W 89-61 ■ 4/1/89 N L 78-95 ■ 3/26/92 N W 81-69 11/19/01 N W 80-79 ■ 3/20/04 N W 90-62	SAMFORD 2/9/24 W 38-16 SAN FRANCISCO 12/9/72 N L 68-72 1/26/93 H W 117-73 SAN JOSE STATE 12/31/06 H W 70-5 SANTA CLARA 12/26/70 H W 86-80 12/26/70 H W 90-77 12/29/12 H W 90-77 SETON HALL 12/26/57 N W 69-65 12/23/61 A W 112-78 2/27/71 A W 89-6 1/89 N L 78-95 1/9/90 N W 81-69 1/1/9/01 N W 80-75 1/9/01 N W 80-75 1/9/01 N W 80-75	AMFORD 2/9/24 W 38-16 AN FRANCISCO eries tied 1-1 12/9/72 N L 68-72 1/26/93 H W 117-73 AN JOSE STATE Tuke leads 1-0 12/31/06 H W 70-51 ANTA CLARA Tuke leads 3-0 12/26/70 H W 86-80 12/28/72 N W 69-65 12/29/12 H W 90-77 ETON HALL Tuke leads 7-1 12/26/57 N W 69-62 2/23/61 A W 112-78 2/27/71 A W 89-61 1/4/1/89 N L 78-95 1/4/1/89 N L 78-95 1/1/9/01 N W 80-79 1/1/9/01 N W 80-79 1/1/9/01 N W 80-79	SAMFORD 2/9/24 W 38-16 SAN FRANCISCO Series tied 1-1 12/9/72 N L 68-72 1/26/93 H W 117-73 SAN JOSE STATE Duke leads 1-0 12/31/06 H W 70-51 SANTA CLARA Duke leads 3-0 12/26/70 H W 86-80 12/26/70 H W 90-77 SETON HALL Duke leads 7-1 12/29/12 H W 90-77 SETON HALL 3/26/97 N W 69-62 2/23/61 A W 112-78 2/27/71 A W 89-61 4/1/89 N L 78-95 13/26/92 N W 81-69 11/19/01 N W 80-79 11/19/01 N W 80-79	SAMFORD Duke leads 1-0 2/9/24 W 38-16 SAN FRANCISCO Series tied 1-1 12/9/72 N L 68-72 1/26/93 H W 117-73 SAN JOSE STATE Duke leads 1-0 12/31/06 H W 70-51 SANTA CLARA Duke leads 3-0 12/26/70 H W 86-80 12/8/72 N W 69-65 12/29/12 H W 90-77 SETON HALL Duke leads 7-1 12/26/57 N W 69-62 2/23/61 A W 112-78 2/27/71 A W 89-61 4/1/89 N L 78-95 3/26/92 N W 81-69 1/1/9/01 N W 80-79 1/1/9/01 N W 80-79	SAMFORD Duke leads 1-0 2/9/24 W 38-16 SAN FRANCISCO Series tied 1-1 12/9/72 N L 68-72 1/26/93 H W 117-73 SAN JOSE STATE Duke leads 1-0 12/31/06 H W 70-51 SANTA CLARA Duke leads 3-0 12/26/70 H W 86-80 12/8/72 N W 69-65 12/29/12 H W 90-77 SETON HALL Duke leads 7-1 12/26/57 N W 69-62 2/23/61 A W 112-78 2/27/71 A W 89-61 4/1/89 N L 78-95 3/26/92 N W 81-69 11/19/01 N W 80-79	SAMFORD Duke leads 1-0 2/9/24 W 38-16 SAN FRANCISCO Series tied 1-1 12/9/72 N L 68-72 1/26/93 H W 117-73 SAN JOSE STATE Duke leads 1-0 12/31/06 H W 70-51 SANTA CLARA Duke leads 3-0 12/26/70 H W 86-80 12/8/72 N W 69-65 12/29/12 H W 90-77 SETON HALL Duke leads 7-1 12/26/57 N W 69-62 2/23/61 A W 112-78 2/27/71 A W 89-61 1 4/1/89 N L 78-95 3/26/92 N W 81-69	SAMFORD Duke leads 1-0 2/9/24 W 38-16 SAN FRANCISCO Series tied 1-1 12/9/72 N L 68-72 1/26/93 H W 117-73 SAN JOSE STATE Duke leads 1-0 12/31/06 H W 70-51 SANTA CLARA Duke leads 3-0 12/26/70 H W 86-80 12/8/72 N W 69-65 12/29/12 H W 90-77 SETON HALL Duke leads 7-1 12/26/57 N W 69-62 2/23/61 A W 112-78 2/27/71 A W 89-61
SAMFORD Duke leads 1-0 2/9/24 W 38-16 SAN FRANCISCO Series tied 1-1 12/9/72 N L 68-72 1/26/93 H W 117-73 SAN JOSE STATE Duke leads 1-0 12/31/06 H W 70-51 SANTA CLARA Duke leads 3-0 12/26/70 H W 86-80 12/8/72 N W 69-65 12/29/12 H W 90-77 SETON HALL Duke leads 7-1 12/26/57 N W 69-62 2/23/61 A W 112-78 2/27/71 A W 89-61 4/1/89 N L 78-95 3/26/92 N W 81-69 11/19/01 N W 90-72 11/16/05 H W 93-40	SAMFORD Duke leads 1-0 2/9/24 W 38-1 SAN FRANCISCO Series tied 1-1 12/9/72 N L 68-7 1/26/93 H W 117-7 SAN JOSE STATE Duke leads 1-0 12/31/06 H W 70-1 SANTA CLARA Duke leads 3-0 12/26/70 H W 69-6 12/29/12 H W 90-7 SETON HALL Duke leads 7-1 12/26/57 N W 69-6 2/23/61 A W 112-7 2/23/61 A W 12-7 2/23/6	MFORD ke leads 1-0 2/9/24 W 38-16 N FRANCISCO ries tied 1-1 12/9/72 N L 68-72 1/26/93 H W 117-73 N JOSE STATE ke leads 1-0 12/31/06 H W 70-51 NTA CLARA ke leads 3-0 12/26/70 H W 86-80 12/28/72 N W 69-65 12/29/12 H W 90-77 TON HALL ke leads 7-1 12/26/57 N W 69-62 2/23/61 A W 112-78 2/27/71 A W 89-61 4/1/89 N L 78-95 3/26/92 N W 81-69 11/19/01 N W 80-79 3/20/04 N W 90-62 11/16/05 H W 93-40	SAMFORD Duke leads 1-0 2/9/24 W 38-1 SAN FRANCISCO Series tied 1-1 12/9/72 N L 68-7 1/26/93 H W 117-7 SAN JOSE STATE Duke leads 1-0 12/31/06 H W 70-1 SANTA CLARA Duke leads 3-0 12/26/70 H W 86-8 12/8/72 N W 69-6 12/29/12 H W 90-7 SETON HALL Duke leads 7-1 12/26/57 N W 69-6 2/23/61 A W 112-7 2/27/71 A W 89-1 4/1/89 N L 78-5 11/19/01 N W 80-7 11/19/01 N W 90-6 11/19/01 H W 90-6	MFORD ke leads 1-0 2/9/24 W 38-16 N FRANCISCO ries tied 1-1 12/9/72 N L 68-72 1/26/93 H W 117-73 N JOSE STATE ke leads 1-0 12/31/06 H W 70-51 NTA CLARA ke leads 3-0 12/26/70 H W 86-80 12/8/72 N W 69-65 12/29/12 H W 90-77 TON HALL ke leads 7-1 12/26/57 N W 69-62 2/23/61 A W 112-78 2/27/71 A W 89-61 4/1/89 N L 78-95 3/26/92 N W 81-69 11/19/01 N W 80-79 3/20/04 N W 90-62 11/16/05 H W 93-40	SAMFORD Duke leads 1-0 2/9/24 W 38-16 SAN FRANCISCO Series tied 1-1 12/9/72 N L 68-72 1/26/93 H W 117-73 SAN JOSE STATE Duke leads 1-0 12/31/06 H W 70-51 SANTA CLARA Duke leads 3-0 12/26/70 H W 86-80 12/8/72 N W 69-65 12/29/12 H W 90-77 SETON HALL Duke leads 7-1 12/26/57 N W 69-62 2/23/61 A W 112-78 2/27/71 A W 89-61 ■ 4/1/89 N L 78-95 ■ 3/26/92 N W 81-69 11/19/01 N W 80-79 ■ 3/20/04 N W 90-62	SAMFORD 2/9/24 W 38-16 SAN FRANCISCO 12/9/72 N L 68-72 1/26/93 H W 117-73 SAN JOSE STATE 12/31/06 H W 70-5 SANTA CLARA 12/26/70 H W 86-80 12/26/70 H W 90-77 12/29/12 H W 90-77 SETON HALL 12/26/57 N W 69-65 12/23/61 A W 112-78 2/27/71 A W 89-6 1/89 N L 78-95 1/9/90 N W 81-69 1/1/9/01 N W 80-75 1/9/01 N W 80-75 1/9/01 N W 80-75	AMFORD 2/9/24 W 38-16 AN FRANCISCO eries tied 1-1 12/9/72 N L 68-72 1/26/93 H W 117-73 AN JOSE STATE Tuke leads 1-0 12/31/06 H W 70-51 ANTA CLARA Tuke leads 3-0 12/26/70 H W 86-80 12/28/72 N W 69-65 12/29/12 H W 90-77 ETON HALL Tuke leads 7-1 12/26/57 N W 69-62 2/23/61 A W 112-78 2/27/71 A W 89-61 1/4/1/89 N L 78-95 1/4/1/89 N L 78-95 1/1/9/01 N W 80-79 1/1/9/01 N W 80-79 1/1/9/01 N W 80-79	SAMFORD 2/9/24 W 38-16 SAN FRANCISCO Series tied 1-1 12/9/72 N L 68-72 1/26/93 H W 117-73 SAN JOSE STATE Duke leads 1-0 12/31/06 H W 70-51 SANTA CLARA Duke leads 3-0 12/26/70 H W 86-80 12/26/70 H W 90-77 SETON HALL Duke leads 7-1 12/29/12 H W 90-77 SETON HALL 3/26/97 N W 69-62 2/23/61 A W 112-78 2/27/71 A W 89-61 4/1/89 N L 78-95 13/26/92 N W 81-69 11/19/01 N W 80-79 11/19/01 N W 80-79	SAMFORD Duke leads 1-0 2/9/24 W 38-16 SAN FRANCISCO Series tied 1-1 12/9/72 N L 68-72 1/26/93 H W 117-73 SAN JOSE STATE Duke leads 1-0 12/31/06 H W 70-51 SANTA CLARA Duke leads 3-0 12/26/70 H W 86-80 12/8/72 N W 69-65 12/29/12 H W 90-77 SETON HALL Duke leads 7-1 12/26/57 N W 69-62 2/23/61 A W 112-78 2/27/71 A W 89-61 4/1/89 N L 78-95 3/26/92 N W 81-69 1/1/9/01 N W 80-79 1/1/9/01 N W 80-79	SAMFORD Duke leads 1-0 2/9/24 W 38-16 SAN FRANCISCO Series tied 1-1 12/9/72 N L 68-72 1/26/93 H W 117-73 SAN JOSE STATE Duke leads 1-0 12/31/06 H W 70-51 SANTA CLARA Duke leads 3-0 12/26/70 H W 86-80 12/8/72 N W 69-65 12/29/12 H W 90-77 SETON HALL Duke leads 7-1 12/26/57 N W 69-62 2/23/61 A W 112-78 2/27/71 A W 89-61 4/1/89 N L 78-95 3/26/92 N W 81-69 11/19/01 N W 80-79	SAMFORD Duke leads 1-0 2/9/24 W 38-16 SAN FRANCISCO Series tied 1-1 12/9/72 N L 68-72 1/26/93 H W 117-73 SAN JOSE STATE Duke leads 1-0 12/31/06 H W 70-51 SANTA CLARA Duke leads 3-0 12/26/70 H W 86-80 12/8/72 N W 69-65 12/29/12 H W 90-77 SETON HALL Duke leads 7-1 12/26/57 N W 69-62 2/23/61 A W 112-78 2/27/71 A W 89-61 1 4/1/89 N L 78-95 3/26/92 N W 81-69	SAMFORD Duke leads 1-0 2/9/24 W 38-16 SAN FRANCISCO Series tied 1-1 12/9/72 N L 68-72 1/26/93 H W 117-73 SAN JOSE STATE Duke leads 1-0 12/31/06 H W 70-51 SANTA CLARA Duke leads 3-0 12/26/70 H W 86-80 12/8/72 N W 69-65 12/29/12 H W 90-77 SETON HALL Duke leads 7-1 12/26/57 N W 69-62 2/23/61 A W 112-78 2/27/71 A W 89-61
SAMFORD Duke leads 1-0 2/9/24 W 38-16 SAN FRANCISCO Series tied 1-1 12/9/72 N L 68-72 1/26/93 H W 117-73 SAN JOSE STATE Duke leads 1-0 12/31/06 H W 70-51 SANTA CLARA Duke leads 3-0 12/26/70 H W 86-80 12/8/72 N W 69-65 12/29/12 H W 90-77 SETON HALL Duke leads 7-1 12/26/57 N W 69-62 2/23/61 A W 112-78 2/27/71 A W 89-61 4/1/89 N L 78-95 3/26/92 N W 81-69 11/19/01 N W 90-72 11/16/05 H W 93-40	SAMFORD Duke leads 1-0 2/9/24 W 38-1 SAN FRANCISCO Series tied 1-1 12/9/72 N L 68-7 1/26/93 H W 117-7 SAN JOSE STATE Duke leads 1-0 12/31/06 H W 70-1 SANTA CLARA Duke leads 3-0 12/26/70 H W 69-6 12/29/12 H W 90-7 SETON HALL Duke leads 7-1 12/26/57 N W 69-6 2/23/61 A W 112-7 2/23/61 A W 12-7 2/23/6	MFORD ke leads 1-0 2/9/24 W 38-16 N FRANCISCO ries tied 1-1 12/9/72 N L 68-72 1/26/93 H W 117-73 N JOSE STATE ke leads 1-0 12/31/06 H W 70-51 NTA CLARA ke leads 3-0 12/26/70 H W 86-80 12/28/72 N W 69-65 12/29/12 H W 90-77 TON HALL ke leads 7-1 12/26/57 N W 69-62 2/23/61 A W 112-78 2/27/71 A W 89-61 4/1/89 N L 78-95 3/26/92 N W 81-69 11/19/01 N W 80-79 3/20/04 N W 90-62 11/16/05 H W 93-40	SAMFORD Duke leads 1-0 2/9/24 W 38-1 SAN FRANCISCO Series tied 1-1 12/9/72 N L 68-7 1/26/93 H W 117-7 SAN JOSE STATE Duke leads 1-0 12/31/06 H W 70-1 SANTA CLARA Duke leads 3-0 12/26/70 H W 86-8 12/8/72 N W 69-6 12/29/12 H W 90-7 SETON HALL Duke leads 7-1 12/26/57 N W 69-6 2/23/61 A W 112-7 2/27/71 A W 89-1 4/1/89 N L 78-5 11/19/01 N W 80-7 11/19/01 N W 90-6 11/19/01 H W 90-6	MFORD ke leads 1-0 2/9/24 W 38-16 N FRANCISCO ries tied 1-1 12/9/72 N L 68-72 1/26/93 H W 117-73 N JOSE STATE ke leads 1-0 12/31/06 H W 70-51 NTA CLARA ke leads 3-0 12/26/70 H W 86-80 12/8/72 N W 69-65 12/29/12 H W 90-77 TON HALL ke leads 7-1 12/26/57 N W 69-62 2/23/61 A W 112-78 2/27/71 A W 89-61 4/1/89 N L 78-95 3/26/92 N W 81-69 11/19/01 N W 80-79 3/20/04 N W 90-62 11/16/05 H W 93-40	SAMFORD Duke leads 1-0 2/9/24 W 38-16 SAN FRANCISCO Series tied 1-1 12/9/72 N L 68-72 1/26/93 H W 117-73 SAN JOSE STATE Duke leads 1-0 12/31/06 H W 70-51 SANTA CLARA Duke leads 3-0 12/26/70 H W 86-80 12/8/72 N W 69-65 12/29/12 H W 90-77 SETON HALL Duke leads 7-1 12/26/57 N W 69-62 2/23/61 A W 112-78 2/27/71 A W 89-61 ■ 4/1/89 N L 78-95 ■ 3/26/92 N W 81-69 11/19/01 N W 80-79 ■ 3/20/04 N W 90-62	SAMFORD 2/9/24 W 38-16 SAN FRANCISCO 12/9/72 N L 68-72 1/26/93 H W 117-73 SAN JOSE STATE 12/31/06 H W 70-5 SANTA CLARA 12/26/70 H W 86-80 12/26/70 H W 90-77 12/29/12 H W 90-77 SETON HALL 12/26/57 N W 69-65 12/23/61 A W 112-78 2/27/71 A W 89-6 1/89 N L 78-95 1/9/90 N W 81-69 1/1/9/01 N W 80-75 1/9/01 N W 80-75 1/9/01 N W 80-75	AMFORD 2/9/24 W 38-16 AN FRANCISCO eries tied 1-1 12/9/72 N L 68-72 1/26/93 H W 117-73 AN JOSE STATE Tuke leads 1-0 12/31/06 H W 70-51 ANTA CLARA Tuke leads 3-0 12/26/70 H W 86-80 12/28/72 N W 69-65 12/29/12 H W 90-77 ETON HALL Tuke leads 7-1 12/26/57 N W 69-62 2/23/61 A W 112-78 2/27/71 A W 89-61 1/4/1/89 N L 78-95 1/4/1/89 N L 78-95 1/1/9/01 N W 80-79 1/1/9/01 N W 80-79 1/1/9/01 N W 80-79	SAMFORD 2/9/24 W 38-16 SAN FRANCISCO Series tied 1-1 12/9/72 N L 68-72 1/26/93 H W 117-73 SAN JOSE STATE Duke leads 1-0 12/31/06 H W 70-51 SANTA CLARA Duke leads 3-0 12/26/70 H W 86-80 12/26/70 H W 90-77 SETON HALL Duke leads 7-1 12/29/12 H W 90-77 SETON HALL 3/26/97 N W 69-62 2/23/61 A W 112-78 2/27/71 A W 89-61 4/1/89 N L 78-95 13/26/92 N W 81-69 11/19/01 N W 80-79 11/19/01 N W 80-79	SAMFORD Duke leads 1-0 2/9/24 W 38-16 SAN FRANCISCO Series tied 1-1 12/9/72 N L 68-72 1/26/93 H W 117-73 SAN JOSE STATE Duke leads 1-0 12/31/06 H W 70-51 SANTA CLARA Duke leads 3-0 12/26/70 H W 86-80 12/8/72 N W 69-65 12/29/12 H W 90-77 SETON HALL Duke leads 7-1 12/26/57 N W 69-62 2/23/61 A W 112-78 2/27/71 A W 89-61 4/1/89 N L 78-95 3/26/92 N W 81-69 1/1/9/01 N W 80-79 1/1/9/01 N W 80-79	SAMFORD Duke leads 1-0 2/9/24 W 38-16 SAN FRANCISCO Series tied 1-1 12/9/72 N L 68-72 1/26/93 H W 117-73 SAN JOSE STATE Duke leads 1-0 12/31/06 H W 70-51 SANTA CLARA Duke leads 3-0 12/26/70 H W 86-80 12/8/72 N W 69-65 12/29/12 H W 90-77 SETON HALL Duke leads 7-1 12/26/57 N W 69-62 2/23/61 A W 112-78 2/27/71 A W 89-61 4/1/89 N L 78-95 3/26/92 N W 81-69 11/19/01 N W 80-79	SAMFORD Duke leads 1-0 2/9/24 W 38-16 SAN FRANCISCO Series tied 1-1 12/9/72 N L 68-72 1/26/93 H W 117-73 SAN JOSE STATE Duke leads 1-0 12/31/06 H W 70-51 SANTA CLARA Duke leads 3-0 12/26/70 H W 86-80 12/8/72 N W 69-65 12/29/12 H W 90-77 SETON HALL Duke leads 7-1 12/26/57 N W 69-62 2/23/61 A W 112-78 2/27/71 A W 89-61 1 4/1/89 N L 78-95 3/26/92 N W 81-69	SAMFORD Duke leads 1-0 2/9/24 W 38-16 SAN FRANCISCO Series tied 1-1 12/9/72 N L 68-72 1/26/93 H W 117-73 SAN JOSE STATE Duke leads 1-0 12/31/06 H W 70-51 SANTA CLARA Duke leads 3-0 12/26/70 H W 86-80 12/8/72 N W 69-65 12/29/12 H W 90-77 SETON HALL Duke leads 7-1 12/26/57 N W 69-62 2/23/61 A W 112-78 2/27/71 A W 89-61
SAMFORD Duke leads 1-0 2/9/24 W 38-16 SAN FRANCISCO Series tied 1-1 12/9/72 N L 68-72 1/26/93 H W 117-73 SAN JOSE STATE Duke leads 1-0 12/31/06 H W 70-51 SANTA CLARA Duke leads 3-0 12/26/70 H W 86-80 12/8/72 N W 69-65 12/29/12 H W 90-77 SETON HALL Duke leads 7-1 12/26/57 N W 69-62 2/23/61 A W 112-78 2/27/71 A W 89-61 4/1/89 N L 78-95 3/26/92 N W 81-69 11/19/01 N W 90-72 11/16/05 H W 93-40	SAMFORD Duke leads 1-0 2/9/24 W 38-1 SAN FRANCISCO Series tied 1-1 12/9/72 N L 68-7 1/26/93 H W 117-7 SAN JOSE STATE Duke leads 1-0 12/31/06 H W 70-1 SANTA CLARA Duke leads 3-0 12/26/70 H W 69-6 12/29/12 H W 90-7 SETON HALL Duke leads 7-1 12/26/57 N W 69-6 2/23/61 A W 112-7 2/23/61 A W 12-7 2/23/6	MFORD ke leads 1-0 2/9/24 W 38-16 N FRANCISCO ries tied 1-1 12/9/72 N L 68-72 1/26/93 H W 117-73 N JOSE STATE ke leads 1-0 12/31/06 H W 70-51 NTA CLARA ke leads 3-0 12/26/70 H W 86-80 12/28/72 N W 69-65 12/29/12 H W 90-77 TON HALL ke leads 7-1 12/26/57 N W 69-62 2/23/61 A W 112-78 2/27/71 A W 89-61 4/1/89 N L 78-95 3/26/92 N W 81-69 11/19/01 N W 80-79 3/20/04 N W 90-62 11/16/05 H W 93-40	SAMFORD Duke leads 1-0 2/9/24 W 38-1 SAN FRANCISCO Series tied 1-1 12/9/72 N L 68-7 1/26/93 H W 117-7 SAN JOSE STATE Duke leads 1-0 12/31/06 H W 70-1 SANTA CLARA Duke leads 3-0 12/26/70 H W 86-8 12/8/72 N W 69-6 12/29/12 H W 90-7 SETON HALL Duke leads 7-1 12/26/57 N W 69-6 2/23/61 A W 112-7 2/27/71 A W 89-1 4/1/89 N L 78-5 11/19/01 N W 80-7 11/19/01 N W 90-6 11/19/01 H W 90-6	MFORD ke leads 1-0 2/9/24 W 38-16 N FRANCISCO ries tied 1-1 12/9/72 N L 68-72 1/26/93 H W 117-73 N JOSE STATE ke leads 1-0 12/31/06 H W 70-51 NTA CLARA ke leads 3-0 12/26/70 H W 86-80 12/8/72 N W 69-65 12/29/12 H W 90-77 TON HALL ke leads 7-1 12/26/57 N W 69-62 2/23/61 A W 112-78 2/27/71 A W 89-61 4/1/89 N L 78-95 3/26/92 N W 81-69 11/19/01 N W 80-79 3/20/04 N W 90-62 11/16/05 H W 93-40	SAMFORD Duke leads 1-0 2/9/24 W 38-16 SAN FRANCISCO Series tied 1-1 12/9/72 N L 68-72 1/26/93 H W 117-73 SAN JOSE STATE Duke leads 1-0 12/31/06 H W 70-51 SANTA CLARA Duke leads 3-0 12/26/70 H W 86-80 12/8/72 N W 69-65 12/29/12 H W 90-77 SETON HALL Duke leads 7-1 12/26/57 N W 69-62 2/23/61 A W 112-78 2/27/71 A W 89-61 ■ 4/1/89 N L 78-95 ■ 3/26/92 N W 81-69 11/19/01 N W 80-79 ■ 3/20/04 N W 90-62	SAMFORD 2/9/24 W 38-16 SAN FRANCISCO 12/9/72 N L 68-72 1/26/93 H W 117-73 SAN JOSE STATE 12/31/06 H W 70-5 SANTA CLARA 12/26/70 H W 86-80 12/26/70 H W 90-77 12/29/12 H W 90-77 SETON HALL 12/26/57 N W 69-65 12/23/61 A W 112-78 2/27/71 A W 89-6 1/89 N L 78-95 1/9/90 N W 81-65 1/1/9/01 N W 80-75 1/9/01 N W 80-75 1/9/01 N W 80-75	AMFORD 2/9/24 W 38-16 AN FRANCISCO eries tied 1-1 12/9/72 N L 68-72 1/26/93 H W 117-73 AN JOSE STATE Tuke leads 1-0 12/31/06 H W 70-51 ANTA CLARA Tuke leads 3-0 12/26/70 H W 86-80 12/28/72 N W 69-65 12/29/12 H W 90-77 ETON HALL Tuke leads 7-1 12/26/57 N W 69-62 2/23/61 A W 112-78 2/27/71 A W 89-61 1 4/1/89 N L 78-95 1 3/26/92 N W 81-69 1 1/19/01 N W 80-79 1 3/20/04 N W 90-62	SAMFORD 2/9/24 W 38-16 SAN FRANCISCO Series tied 1-1 12/9/72 N L 68-72 1/26/93 H W 117-73 SAN JOSE STATE Duke leads 1-0 12/31/06 H W 70-51 SANTA CLARA Duke leads 3-0 12/26/70 H W 86-80 12/26/70 H W 90-77 SETON HALL Duke leads 7-1 12/29/12 H W 90-77 SETON HALL 3/26/97 N W 69-62 2/23/61 A W 112-78 2/27/71 A W 89-61 4/1/89 N L 78-95 13/26/92 N W 81-69 11/19/01 N W 80-79 11/19/01 N W 80-79	SAMFORD Duke leads 1-0 2/9/24 W 38-16 SAN FRANCISCO Series tied 1-1 12/9/72 N L 68-72 1/26/93 H W 117-73 SAN JOSE STATE Duke leads 1-0 12/31/06 H W 70-51 SANTA CLARA Duke leads 3-0 12/26/70 H W 86-80 12/8/72 N W 69-65 12/29/12 H W 90-77 SETON HALL Duke leads 7-1 12/26/57 N W 69-62 2/23/61 A W 112-78 2/27/71 A W 89-61 4/1/89 N L 78-95 3/26/92 N W 81-69 1/1/9/01 N W 80-79 1/1/9/01 N W 80-79	SAMFORD Duke leads 1-0 2/9/24 W 38-16 SAN FRANCISCO Series tied 1-1 12/9/72 N L 68-72 1/26/93 H W 117-73 SAN JOSE STATE Duke leads 1-0 12/31/06 H W 70-51 SANTA CLARA Duke leads 3-0 12/26/70 H W 86-80 12/8/72 N W 69-65 12/29/12 H W 90-77 SETON HALL Duke leads 7-1 12/26/57 N W 69-62 2/23/61 A W 112-78 2/27/71 A W 89-61 4/1/89 N L 78-95 3/26/92 N W 81-69 11/19/01 N W 80-79	SAMFORD Duke leads 1-0 2/9/24 W 38-16 SAN FRANCISCO Series tied 1-1 12/9/72 N L 68-72 1/26/93 H W 117-73 SAN JOSE STATE Duke leads 1-0 12/31/06 H W 70-51 SANTA CLARA Duke leads 3-0 12/26/70 H W 86-80 12/8/72 N W 69-65 12/29/12 H W 90-77 SETON HALL Duke leads 7-1 12/26/57 N W 69-62 2/23/61 A W 112-78 2/27/71 A W 89-61 1 4/1/89 N L 78-95 3/26/92 N W 81-69	SAMFORD Duke leads 1-0 2/9/24 W 38-16 SAN FRANCISCO Series tied 1-1 12/9/72 N L 68-72 1/26/93 H W 117-73 SAN JOSE STATE Duke leads 1-0 12/31/06 H W 70-51 SANTA CLARA Duke leads 3-0 12/26/70 H W 86-80 12/8/72 N W 69-65 12/29/12 H W 90-77 SETON HALL Duke leads 7-1 12/26/57 N W 69-62 2/23/61 A W 112-78 2/27/71 A W 89-61
SAMFORD Duke leads 1-0 2/9/24 W 38-16 SAN FRANCISCO Series tied 1-1 12/9/72 N L 68-72 1/26/93 H W 117-73 SAN JOSE STATE Duke leads 1-0 12/31/06 H W 70-51 SANTA CLARA Duke leads 3-0 12/26/70 H W 86-80 12/8/72 N W 69-65 12/29/12 H W 90-77 SETON HALL Duke leads 7-1 12/26/57 N W 69-62 2/23/61 A W 112-78 2/27/71 A W 89-61 4/1/89 N L 78-95 3/26/92 N W 81-69 11/19/01 N W 90-72 11/16/05 H W 93-40	SAMFORD Duke leads 1-0 2/9/24 W 38-1 SAN FRANCISCO Series tied 1-1 12/9/72 N L 68-7 1/26/93 H W 117-7 SAN JOSE STATE Duke leads 1-0 12/31/06 H W 70-1 SANTA CLARA Duke leads 3-0 12/26/70 H W 69-6 12/29/12 H W 90-7 SETON HALL Duke leads 7-1 12/26/57 N W 69-6 2/23/61 A W 112-7 2/23/61 A W 12-7 2/23/6	MFORD ke leads 1-0 2/9/24 W 38-16 N FRANCISCO ries tied 1-1 12/9/72 N L 68-72 1/26/93 H W 117-73 N JOSE STATE ke leads 1-0 12/31/06 H W 70-51 NTA CLARA ke leads 3-0 12/26/70 H W 86-80 12/28/72 N W 69-65 12/29/12 H W 90-77 TON HALL ke leads 7-1 12/26/57 N W 69-62 2/23/61 A W 112-78 2/27/71 A W 89-61 4/1/89 N L 78-95 3/26/92 N W 81-69 11/19/01 N W 80-79 3/20/04 N W 90-62 11/16/05 H W 93-40	SAMFORD Duke leads 1-0 2/9/24 W 38-1 SAN FRANCISCO Series tied 1-1 12/9/72 N L 68-7 1/26/93 H W 117-7 SAN JOSE STATE Duke leads 1-0 12/31/06 H W 70-1 SANTA CLARA Duke leads 3-0 12/26/70 H W 86-8 12/8/72 N W 69-6 12/29/12 H W 90-7 SETON HALL Duke leads 7-1 12/26/57 N W 69-6 2/23/61 A W 112-7 2/27/71 A W 89-1 4/1/89 N L 78-5 11/19/01 N W 80-7 11/19/01 N W 90-6 11/19/01 H W 90-6	MFORD ke leads 1-0 2/9/24 W 38-16 N FRANCISCO ries tied 1-1 12/9/72 N L 68-72 1/26/93 H W 117-73 N JOSE STATE ke leads 1-0 12/31/06 H W 70-51 NTA CLARA ke leads 3-0 12/26/70 H W 86-80 12/8/72 N W 69-65 12/29/12 H W 90-77 TON HALL ke leads 7-1 12/26/57 N W 69-62 2/23/61 A W 112-78 2/27/71 A W 89-61 4/1/89 N L 78-95 3/26/92 N W 81-69 11/19/01 N W 80-79 3/20/04 N W 90-62 11/16/05 H W 93-40	SAMFORD Duke leads 1-0 2/9/24 W 38-16 SAN FRANCISCO Series tied 1-1 12/9/72 N L 68-72 1/26/93 H W 117-73 SAN JOSE STATE Duke leads 1-0 12/31/06 H W 70-51 SANTA CLARA Duke leads 3-0 12/26/70 H W 86-80 12/8/72 N W 69-65 12/29/12 H W 90-77 SETON HALL Duke leads 7-1 12/26/57 N W 69-62 2/23/61 A W 112-78 2/27/71 A W 89-61 ■ 4/1/89 N L 78-95 ■ 3/26/92 N W 81-69 11/19/01 N W 80-79 ■ 3/20/04 N W 90-62	SAMFORD 2/9/24 W 38-16 SAN FRANCISCO 12/9/72 N L 68-72 1/26/93 H W 117-73 SAN JOSE STATE 12/31/06 H W 70-5 SANTA CLARA 12/26/70 H W 86-80 12/26/70 H W 90-77 12/29/12 H W 90-77 SETON HALL 12/26/57 N W 69-65 12/23/61 A W 112-78 2/27/71 A W 89-6 1/89 N L 78-95 1/9/90 N W 81-65 1/1/9/01 N W 80-75 1/9/01 N W 80-75 1/9/01 N W 80-75	AMFORD 2/9/24 W 38-16 AN FRANCISCO eries tied 1-1 12/9/72 N L 68-72 1/26/93 H W 117-73 AN JOSE STATE Tuke leads 1-0 12/31/06 H W 70-51 ANTA CLARA Tuke leads 3-0 12/26/70 H W 86-80 12/28/72 N W 69-65 12/29/12 H W 90-77 ETON HALL Tuke leads 7-1 12/26/57 N W 69-62 2/23/61 A W 112-78 2/27/71 A W 89-61 1 4/1/89 N L 78-95 1 3/26/92 N W 81-69 1 1/19/01 N W 80-79 1 3/20/04 N W 90-62	SAMFORD 2/9/24 W 38-16 SAN FRANCISCO Series tied 1-1 12/9/72 N L 68-72 1/26/93 H W 117-73 SAN JOSE STATE Duke leads 1-0 12/31/06 H W 70-51 SANTA CLARA Duke leads 3-0 12/26/70 H W 86-80 12/26/70 H W 90-77 SETON HALL Duke leads 7-1 12/29/12 H W 90-77 SETON HALL 3/26/97 N W 69-62 2/23/61 A W 112-78 2/27/71 A W 89-61 4/1/89 N L 78-95 13/26/92 N W 81-69 11/19/01 N W 80-79 11/19/01 N W 80-79	SAMFORD Duke leads 1-0 2/9/24 W 38-16 SAN FRANCISCO Series tied 1-1 12/9/72 N L 68-72 1/26/93 H W 117-73 SAN JOSE STATE Duke leads 1-0 12/31/06 H W 70-51 SANTA CLARA Duke leads 3-0 12/26/70 H W 86-80 12/8/72 N W 69-65 12/29/12 H W 90-77 SETON HALL Duke leads 7-1 12/26/57 N W 69-62 2/23/61 A W 112-78 2/27/71 A W 89-61 4/1/89 N L 78-95 3/26/92 N W 81-69 1/1/9/01 N W 80-79 1/1/9/01 N W 80-79	SAMFORD Duke leads 1-0 2/9/24 W 38-16 SAN FRANCISCO Series tied 1-1 12/9/72 N L 68-72 1/26/93 H W 117-73 SAN JOSE STATE Duke leads 1-0 12/31/06 H W 70-51 SANTA CLARA Duke leads 3-0 12/26/70 H W 86-80 12/8/72 N W 69-65 12/29/12 H W 90-77 SETON HALL Duke leads 7-1 12/26/57 N W 69-62 2/23/61 A W 112-78 2/27/71 A W 89-61 4/1/89 N L 78-95 3/26/92 N W 81-69 11/19/01 N W 80-79	SAMFORD Duke leads 1-0 2/9/24 W 38-16 SAN FRANCISCO Series tied 1-1 12/9/72 N L 68-72 1/26/93 H W 117-73 SAN JOSE STATE Duke leads 1-0 12/31/06 H W 70-51 SANTA CLARA Duke leads 3-0 12/26/70 H W 86-80 12/8/72 N W 69-65 12/29/12 H W 90-77 SETON HALL Duke leads 7-1 12/26/57 N W 69-62 2/23/61 A W 112-78 2/27/71 A W 89-61 1 4/1/89 N L 78-95 3/26/92 N W 81-69	SAMFORD Duke leads 1-0 2/9/24 W 38-16 SAN FRANCISCO Series tied 1-1 12/9/72 N L 68-72 1/26/93 H W 117-73 SAN JOSE STATE Duke leads 1-0 12/31/06 H W 70-51 SANTA CLARA Duke leads 3-0 12/26/70 H W 86-80 12/8/72 N W 69-65 12/29/12 H W 90-77 SETON HALL Duke leads 7-1 12/26/57 N W 69-62 2/23/61 A W 112-78 2/27/71 A W 89-61
SAMFORD Duke leads 1-0 2/9/24 W 38-16 SAN FRANCISCO Series tied 1-1 12/9/72 N L 68-72 1/26/93 H W 117-73 SAN JOSE STATE Duke leads 1-0 12/31/06 H W 70-51 SANTA CLARA Duke leads 3-0 12/26/70 H W 86-80 12/8/72 N W 69-65 12/29/12 H W 90-77 SETON HALL Duke leads 7-1 12/26/57 N W 69-62 2/23/61 A W 112-78 2/27/71 A W 89-61 4/1/89 N L 78-95 3/26/92 N W 81-69 11/19/01 N W 90-72 11/16/05 H W 93-40	SAMFORD Duke leads 1-0 2/9/24 W 38-1 SAN FRANCISCO Series tied 1-1 12/9/72 N L 68-7 1/26/93 H W 117-7 SAN JOSE STATE Duke leads 1-0 12/31/06 H W 70-1 SANTA CLARA Duke leads 3-0 12/26/70 H W 69-6 12/29/12 H W 90-7 SETON HALL Duke leads 7-1 12/26/57 N W 69-6 2/23/61 A W 112-7 2/23/61 A W 12-7 2/23/6	MFORD ke leads 1-0 2/9/24 W 38-16 N FRANCISCO ries tied 1-1 12/9/72 N L 68-72 1/26/93 H W 117-73 N JOSE STATE ke leads 1-0 12/31/06 H W 70-51 NTA CLARA ke leads 3-0 12/26/70 H W 86-80 12/28/72 N W 69-65 12/29/12 H W 90-77 TON HALL ke leads 7-1 12/26/57 N W 69-62 2/23/61 A W 112-78 2/27/71 A W 89-61 4/1/89 N L 78-95 3/26/92 N W 81-69 11/19/01 N W 80-79 3/20/04 N W 90-62 11/16/05 H W 93-40	SAMFORD Duke leads 1-0 2/9/24 W 38-1 SAN FRANCISCO Series tied 1-1 12/9/72 N L 68-7 1/26/93 H W 117-7 SAN JOSE STATE Duke leads 1-0 12/31/06 H W 70-1 SANTA CLARA Duke leads 3-0 12/26/70 H W 86-8 12/8/72 N W 69-6 12/29/12 H W 90-7 SETON HALL Duke leads 7-1 12/26/57 N W 69-6 2/23/61 A W 112-7 2/27/71 A W 89-1 4/1/89 N L 78-9 3/26/92 N W 81-6 11/19/01 N W 90-6 11/19/01 N W 90-6 11/19/01 H W 93-4	MFORD ke leads 1-0 2/9/24 W 38-16 N FRANCISCO ries tied 1-1 12/9/72 N L 68-72 1/26/93 H W 117-73 N JOSE STATE ke leads 1-0 12/31/06 H W 70-51 NTA CLARA ke leads 3-0 12/26/70 H W 86-80 12/8/72 N W 69-65 12/29/12 H W 90-77 TON HALL ke leads 7-1 12/26/57 N W 69-62 2/23/61 A W 112-78 2/27/71 A W 89-61 4/1/89 N L 78-95 3/26/92 N W 81-69 11/19/01 N W 80-79 3/20/04 N W 90-62 11/16/05 H W 93-40	SAMFORD Duke leads 1-0 2/9/24 W 38-16 SAN FRANCISCO Series tied 1-1 12/9/72 N L 68-72 1/26/93 H W 117-73 SAN JOSE STATE Duke leads 1-0 12/31/06 H W 70-51 SANTA CLARA Duke leads 3-0 12/26/70 H W 86-80 12/8/72 N W 69-65 12/29/12 H W 90-77 SETON HALL Duke leads 7-1 12/26/57 N W 69-62 2/23/61 A W 112-78 2/27/71 A W 89-61 ■ 4/1/89 N L 78-95 ■ 3/26/92 N W 81-69 11/19/01 N W 80-79 ■ 3/20/04 N W 90-62	SAMFORD 2/9/24 W 38-16 SAN FRANCISCO 12/9/72 N L 68-72 1/26/93 H W 117-73 SAN JOSE STATE 12/31/06 H W 70-5 SANTA CLARA 12/26/70 H W 86-80 12/26/70 H W 90-77 12/29/12 H W 90-77 SETON HALL 12/26/57 N W 69-65 12/23/61 A W 112-78 2/27/71 A W 89-6 1/89 N L 78-95 1/9/90 N W 81-65 1/1/9/01 N W 80-75 1/9/01 N W 80-75 1/9/01 N W 80-75	AMFORD 2/9/24 W 38-16 AN FRANCISCO eries tied 1-1 12/9/72 N L 68-72 1/26/93 H W 117-73 AN JOSE STATE Tuke leads 1-0 12/31/06 H W 70-51 ANTA CLARA Tuke leads 3-0 12/26/70 H W 86-80 12/28/72 N W 69-65 12/29/12 H W 90-77 ETON HALL Tuke leads 7-1 12/26/57 N W 69-62 2/23/61 A W 112-78 2/27/71 A W 89-61 1 4/1/89 N L 78-95 1 3/26/92 N W 81-69 1 1/19/01 N W 80-79 1 3/20/04 N W 90-62	SAMFORD 2/9/24 W 38-16 SAN FRANCISCO Series tied 1-1 12/9/72 N L 68-72 1/26/93 H W 117-73 SAN JOSE STATE Duke leads 1-0 12/31/06 H W 70-51 SANTA CLARA Duke leads 3-0 12/26/70 H W 86-80 12/26/70 H W 90-77 SETON HALL Duke leads 7-1 12/29/12 H W 90-77 SETON HALL 3/26/97 N W 69-62 2/23/61 A W 112-78 2/27/71 A W 89-61 4/1/89 N L 78-95 13/26/92 N W 81-69 11/19/01 N W 80-79 11/19/01 N W 80-79	SAMFORD Duke leads 1-0 2/9/24 W 38-16 SAN FRANCISCO Series tied 1-1 12/9/72 N L 68-72 1/26/93 H W 117-73 SAN JOSE STATE Duke leads 1-0 12/31/06 H W 70-51 SANTA CLARA Duke leads 3-0 12/26/70 H W 86-80 12/8/72 N W 69-65 12/29/12 H W 90-77 SETON HALL Duke leads 7-1 12/26/57 N W 69-62 2/23/61 A W 112-78 2/27/71 A W 89-61 4/1/89 N L 78-95 3/26/92 N W 81-69 11/19/01 N W 80-79 1/19/01 N W 80-79	SAMFORD Duke leads 1-0 2/9/24 W 38-16 SAN FRANCISCO Series tied 1-1 12/9/72 N L 68-72 1/26/93 H W 117-73 SAN JOSE STATE Duke leads 1-0 12/31/06 H W 70-51 SANTA CLARA Duke leads 3-0 12/26/70 H W 86-80 12/8/72 N W 69-65 12/29/12 H W 90-77 SETON HALL Duke leads 7-1 12/26/57 N W 69-62 2/23/61 A W 112-78 2/27/71 A W 89-61 4/1/89 N L 78-95 3/26/92 N W 81-69 11/19/01 N W 80-79	SAMFORD Duke leads 1-0 2/9/24 W 38-16 SAN FRANCISCO Series tied 1-1 12/9/72 N L 68-72 1/26/93 H W 117-73 SAN JOSE STATE Duke leads 1-0 12/31/06 H W 70-51 SANTA CLARA Duke leads 3-0 12/26/70 H W 86-80 12/8/72 N W 69-65 12/29/12 H W 90-77 SETON HALL Duke leads 7-1 12/26/57 N W 69-62 2/23/61 A W 112-78 2/27/71 A W 89-61 1 4/1/89 N L 78-95 3/26/92 N W 81-69	SAMFORD Duke leads 1-0 2/9/24 W 38-16 SAN FRANCISCO Series tied 1-1 12/9/72 N L 68-72 1/26/93 H W 117-73 SAN JOSE STATE Duke leads 1-0 12/31/06 H W 70-51 SANTA CLARA Duke leads 3-0 12/26/70 H W 86-80 12/8/72 N W 69-65 12/29/12 H W 90-77 SETON HALL Duke leads 7-1 12/26/57 N W 69-62 2/23/61 A W 112-78 2/27/71 A W 89-61
Duke leads 1-0 2/9/24 W 38-16 SAN FRANCISCO Series tied 1-1 12/9/72 N L 68-72 1/26/93 H W 117-73 SAN JOSE STATE Duke leads 1-0 12/31/06 H W 70-51 SANTA CLARA Duke leads 3-0 12/26/70 H W 86-80 12/28/172 N W 69-65 12/29/12 H W 90-77 SETON HALL Duke leads 7-1 12/26/57 N W 69-62 2/23/61 A W 112-78 2/27/71 A W 89-61 ■ 4/1/89 N L 78-95 ■ 3/26/92 N W 81-69 11/19/01 N W 80-79 ■ 3/20/04 N W 90-62 11/16/05 H W 93-40	Duke leads 1-0 2/9/24 W 38-1 SAN FRANCISCO Series tied 1-1 12/9/72 N L 68-7 1/26/93 H W 117-7 SAN JOSE STATE Duke leads 1-0 12/31/06 H W 70-1 SANTA CLARA Duke leads 3-0 12/26/70 H W 86-8 12/8/72 N W 69-6 12/29/12 H W 90-7 SETON HALL Duke leads 7-1 12/26/57 N W 69-6 2/23/61 A W 112-7 2/27/71 A W 89-4 4/1/89 N L 78-9 ■ 3/26/92 N W 81-6 11/19/01 N W 80-7 ■ 3/20/04 N W 90-6 11/16/05 H W 93-4 SIENA	Re leads 1-0 2/9/24	Duke leads 1-0 2/9/24 W 38-1 SAN FRANCISCO Series tied 1-1 12/9/72 N L 68-7 1/26/93 H W 117-7 SAN JOSE STATE Duke leads 1-0 12/31/06 H W 70-1 SANTA CLARA Duke leads 3-0 12/26/70 H W 69-6 12/29/12 N W 69-6 12/29/12 H W 90-7 SETON HALL Duke leads 7-1 12/26/57 N W 69-6 12/23/61 A W 112-7 2/23/61 A W 112-7 2/23/61 A W 12-7 2/23/61 A W 12-7 3/26/92 N W 81-6 11/19/01 N W 80-7 11/19/01 N W 90-6 11/16/05 H W 93-4	Re leads 1-0 2/9/24	Duke leads 1-0 2/9/24 W 38-16 SAN FRANCISCO Series tied 1-1 12/9/72 N L 68-72 1/26/93 H W 117-73 SAN JOSE STATE Duke leads 1-0 12/31/06 H W 70-51 SANTA CLARA Duke leads 3-0 12/26/70 H W 86-80 12/8/72 N W 69-65 12/29/12 H W 90-77 SETON HALL Duke leads 7-1 12/26/57 N W 69-62 2/23/61 A W 112-78 2/27/11 A W 89-61 ■ 4/1/89 N L 78-95 ■ 3/26/92 N W 81-69 11/19/01 N W 80-79 ■ 3/20/04 N W 90-62	SAN FRANCISCO 12/9/24	Sample S	Duke leads 1-0 2/9/24 W 38-16 SAN FRANCISCO Geries tied 1-1 12/9/72 N L 68-72 1/26/93 H W 117-73 SAN JOSE STATE Duke leads 1-0 12/31/06 H W 70-51 SANTA CLARA Duke leads 3-0 12/26/70 H W 86-80 12/8/72 N W 69-65 12/29/12 H W 90-77 SETON HALL Duke leads 7-1 12/26/57 N W 69-62 2/23/61 A W 112-78 2/27/71 A W 89-61 ■ 4/1/89 N L 78-95 ■ 3/26/92 N W 81-69 11/19/01 N W 80-79 ■ 3/20/04 N W 90-62	Duke leads 1-0 2/9/24 W 38-16 SAN FRANCISCO Series tied 1-1 12/9/72 N L 68-72 1/26/93 H W 117-73 SAN JOSE STATE Duke leads 1-0 12/31/06 H W 70-51 SANTA CLARA Duke leads 3-0 12/26/70 H W 86-80 12/8/72 N W 69-65 12/29/12 H W 90-77 SETON HALL Duke leads 7-1 12/26/57 N W 69-62 2/23/61 A W 112-78 2/27/71 A W 89-61 4/17/89 N L 78-95 4/27/701 N W 80-79 3/26/92 N W 81-69 11/19/01 N W 80-79 3/20/04 N W 90-62	Duke leads 1-0 2/9/24 W 38-16 SAN FRANCISCO Series tied 1-1 12/9/72 N L 68-72 1/26/93 H W 117-73 SAN JOSE STATE Duke leads 1-0 12/31/06 H W 70-51 SANTA CLARA Duke leads 3-0 12/26/70 H W 86-80 12/8/72 N W 69-65 12/29/12 H W 90-77 SETON HALL Duke leads 7-1 12/26/57 N W 69-62 2/23/61 A W 112-78 2/27/71 A W 89-61 4/1/89 N L 78-95 4/1/89 N L 78-95 11/19/01 N W 80-79	Duke leads 1-0 2/9/24 W 38-16 SAN FRANCISCO Series tied 1-1 12/9/72 N L 68-72 1/26/93 H W 117-73 SAN JOSE STATE Duke leads 1-0 12/31/06 H W 70-51 SANTA CLARA Duke leads 3-0 12/26/70 H W 86-80 12/8/72 N W 69-65 12/29/12 H W 90-77 SETON HALL Duke leads 7-1 12/26/57 N W 69-62 2/23/61 A W 112-78 2/27/71 A W 89-61 14//89 N L 78-95 13/26/92 N W 81-69	Duke leads 1-0 2/9/24 W 38-16 SAN FRANCISCO Series tied 1-1 12/9/72 N L 68-72 1/26/93 H W 117-73 SAN JOSE STATE Duke leads 1-0 12/31/06 H W 70-51 SANTA CLARA Duke leads 3-0 12/26/70 H W 86-80 12/8/72 N W 69-65 12/29/12 H W 90-77 SETON HALL Duke leads 7-1 12/26/57 N W 69-62 2/23/61 A W 112-78 2/27/71 A W 89-61
Duke leads 1-0 2/9/24 W 38-16 SAN FRANCISCO Series tied 1-1 12/9/72 N L 68-72 1/26/93 H W 117-73 SAN JOSE STATE Duke leads 1-0 12/31/06 H W 70-51 SANTA CLARA Duke leads 3-0 12/26/70 H W 86-80 12/28/172 N W 69-65 12/29/12 H W 90-77 SETON HALL Duke leads 7-1 12/26/57 N W 69-62 2/23/61 A W 112-78 2/27/71 A W 89-61 ■ 4/1/89 N L 78-95 ■ 3/26/92 N W 81-69 11/19/01 N W 80-79 ■ 3/20/04 N W 90-62 11/16/05 H W 93-40	Duke leads 1-0 2/9/24 W 38-1 SAN FRANCISCO Series tied 1-1 12/9/72 N L 68-7 1/26/93 H W 117-7 SAN JOSE STATE Duke leads 1-0 12/31/06 H W 70-1 SANTA CLARA Duke leads 3-0 12/26/70 H W 86-8 12/8/72 N W 69-6 12/29/12 H W 90-7 SETON HALL Duke leads 7-1 12/26/57 N W 69-6 2/23/61 A W 112-7 2/27/71 A W 89-4 4/1/89 N L 78-9 ■ 3/26/92 N W 81-6 11/19/01 N W 80-7 ■ 3/20/04 N W 90-6 11/16/05 H W 93-4 SIENA	Re leads 1-0 2/9/24	Duke leads 1-0 2/9/24 W 38-1 SAN FRANCISCO Series tied 1-1 12/9/72 N L 68-7 1/26/93 H W 117-7 SAN JOSE STATE Duke leads 1-0 12/31/06 H W 70-1 SANTA CLARA Duke leads 3-0 12/26/70 H W 69-6 12/29/12 N W 69-6 12/29/12 H W 90-7 SETON HALL Duke leads 7-1 12/26/57 N W 69-6 12/23/61 A W 112-7 2/23/61 A W 112-7 2/23/61 A W 12-7 2/23/61 A W 12-7 3/26/92 N W 81-6 11/19/01 N W 80-7 11/19/01 N W 90-6 11/16/05 H W 93-4	Re leads 1-0 2/9/24	Duke leads 1-0 2/9/24 W 38-16 SAN FRANCISCO Series tied 1-1 12/9/72 N L 68-72 1/26/93 H W 117-73 SAN JOSE STATE Duke leads 1-0 12/31/06 H W 70-51 SANTA CLARA Duke leads 3-0 12/26/70 H W 86-80 12/8/72 N W 69-65 12/29/12 H W 90-77 SETON HALL Duke leads 7-1 12/26/57 N W 69-62 2/23/61 A W 112-78 2/27/11 A W 89-61 ■ 4/1/89 N L 78-95 ■ 3/26/92 N W 81-69 11/19/01 N W 80-79 ■ 3/20/04 N W 90-62	SAN FRANCISCO 12/9/24	Sample S	Duke leads 1-0 2/9/24 W 38-16 SAN FRANCISCO Geries tied 1-1 12/9/72 N L 68-72 1/26/93 H W 117-73 SAN JOSE STATE Duke leads 1-0 12/31/06 H W 70-51 SANTA CLARA Duke leads 3-0 12/26/70 H W 86-80 12/8/72 N W 69-65 12/29/12 H W 90-77 SETON HALL Duke leads 7-1 12/26/57 N W 69-62 2/23/61 A W 112-78 2/27/71 A W 89-61 ■ 4/1/89 N L 78-95 ■ 3/26/92 N W 81-69 11/19/01 N W 80-79 ■ 3/20/04 N W 90-62	Duke leads 1-0 2/9/24 W 38-16 SAN FRANCISCO Series tied 1-1 12/9/72 N L 68-72 1/26/93 H W 117-73 SAN JOSE STATE Duke leads 1-0 12/31/06 H W 70-51 SANTA CLARA Duke leads 3-0 12/26/70 H W 86-80 12/8/72 N W 69-65 12/29/12 H W 90-77 SETON HALL Duke leads 7-1 12/26/57 N W 69-62 2/23/61 A W 112-78 2/27/71 A W 89-61 4/17/89 N L 78-95 4/27/701 N W 80-79 3/26/92 N W 81-69 11/19/01 N W 80-79 3/20/04 N W 90-62	Duke leads 1-0 2/9/24 W 38-16 SAN FRANCISCO Series tied 1-1 12/9/72 N L 68-72 1/26/93 H W 117-73 SAN JOSE STATE Duke leads 1-0 12/31/06 H W 70-51 SANTA CLARA Duke leads 3-0 12/26/70 H W 86-80 12/8/72 N W 69-65 12/29/12 H W 90-77 SETON HALL Duke leads 7-1 12/26/57 N W 69-62 2/23/61 A W 112-78 2/27/71 A W 89-61 4/1/89 N L 78-95 4/1/89 N L 78-95 11/19/01 N W 80-79	Duke leads 1-0 2/9/24 W 38-16 SAN FRANCISCO Series tied 1-1 12/9/72 N L 68-72 1/26/93 H W 117-73 SAN JOSE STATE Duke leads 1-0 12/31/06 H W 70-51 SANTA CLARA Duke leads 3-0 12/26/70 H W 86-80 12/8/72 N W 69-65 12/29/12 H W 90-77 SETON HALL Duke leads 7-1 12/26/57 N W 69-62 2/23/61 A W 112-78 2/27/71 A W 89-61 14//89 N L 78-95 13/26/92 N W 81-69	Duke leads 1-0 2/9/24 W 38-16 SAN FRANCISCO Series tied 1-1 12/9/72 N L 68-72 1/26/93 H W 117-73 SAN JOSE STATE Duke leads 1-0 12/31/06 H W 70-51 SANTA CLARA Duke leads 3-0 12/26/70 H W 86-80 12/8/72 N W 69-65 12/29/12 H W 90-77 SETON HALL Duke leads 7-1 12/26/57 N W 69-62 2/23/61 A W 112-78 2/27/71 A W 89-61
Duke leads 1-0 2/9/24 W 38-16 SAN FRANCISCO Series tied 1-1 12/9/72 N L 68-72 1/26/93 H W 117-73 SAN JOSE STATE Duke leads 1-0 12/31/06 H W 70-51 SANTA CLARA Duke leads 3-0 12/26/70 H W 86-80 12/28/172 N W 69-65 12/29/12 H W 90-77 SETON HALL Duke leads 7-1 12/26/57 N W 69-62 2/23/61 A W 112-78 2/27/71 A W 89-61 ■ 4/1/89 N L 78-95 ■ 3/26/92 N W 81-69 11/19/01 N W 80-79 ■ 3/20/04 N W 90-62 11/16/05 H W 93-40	Duke leads 1-0 2/9/24 W 38-1 SAN FRANCISCO Series tied 1-1 12/9/72 N L 68-7 1/26/93 H W 117-7 SAN JOSE STATE Duke leads 1-0 12/31/06 H W 70-1 SANTA CLARA Duke leads 3-0 12/26/70 H W 86-8 12/8/72 N W 69-6 12/29/12 H W 90-7 SETON HALL Duke leads 7-1 12/26/57 N W 69-6 2/23/61 A W 112-7 2/27/71 A W 89-4 4/1/89 N L 78-9 ■ 3/26/92 N W 81-6 11/19/01 N W 80-7 ■ 3/20/04 N W 90-6 11/16/05 H W 93-4 SIENA	Re leads 1-0 2/9/24	Duke leads 1-0 2/9/24 W 38-1 SAN FRANCISCO Series tied 1-1 12/9/72 N L 68-7 1/26/93 H W 117-7 SAN JOSE STATE Duke leads 1-0 12/31/06 H W 70-1 SANTA CLARA Duke leads 3-0 12/26/70 H W 69-6 12/29/12 N W 69-6 12/29/12 H W 90-7 SETON HALL Duke leads 7-1 12/26/57 N W 69-6 12/23/61 A W 112-7 2/23/61 A W 112-7 2/23/61 A W 12-7 2/23/61 A W 12-7 3/26/92 N W 81-6 11/19/01 N W 80-7 11/19/01 N W 90-6 11/16/05 H W 93-4	Re leads 1-0 2/9/24	Duke leads 1-0 2/9/24 W 38-16 SAN FRANCISCO Series tied 1-1 12/9/72 N L 68-72 1/26/93 H W 117-73 SAN JOSE STATE Duke leads 1-0 12/31/06 H W 70-51 SANTA CLARA Duke leads 3-0 12/26/70 H W 86-80 12/8/72 N W 69-65 12/29/12 H W 90-77 SETON HALL Duke leads 7-1 12/26/57 N W 69-62 2/23/61 A W 112-78 2/27/11 A W 89-61 ■ 4/1/89 N L 78-95 ■ 3/26/92 N W 81-69 11/19/01 N W 80-79 ■ 3/20/04 N W 90-62	SAN FRANCISCO 12/9/24	Sample S	Duke leads 1-0 2/9/24 W 38-16 SAN FRANCISCO Geries tied 1-1 12/9/72 N L 68-72 1/26/93 H W 117-73 SAN JOSE STATE Duke leads 1-0 12/31/06 H W 70-51 SANTA CLARA Duke leads 3-0 12/26/70 H W 86-80 12/8/72 N W 69-65 12/29/12 H W 90-77 SETON HALL Duke leads 7-1 12/26/57 N W 69-62 2/23/61 A W 112-78 2/27/71 A W 89-61 ■ 4/1/89 N L 78-95 ■ 3/26/92 N W 81-69 11/19/01 N W 80-79 ■ 3/20/04 N W 90-62	Duke leads 1-0 2/9/24 W 38-16 SAN FRANCISCO Series tied 1-1 12/9/72 N L 68-72 1/26/93 H W 117-73 SAN JOSE STATE Duke leads 1-0 12/31/06 H W 70-51 SANTA CLARA Duke leads 3-0 12/26/70 H W 86-80 12/8/72 N W 69-65 12/29/12 H W 90-77 SETON HALL Duke leads 7-1 12/26/57 N W 69-62 2/23/61 A W 112-78 2/27/71 A W 89-61 4/17/89 N L 78-95 4/27/701 N W 80-79 3/26/92 N W 81-69 11/19/01 N W 80-79 3/20/04 N W 90-62	Duke leads 1-0 2/9/24 W 38-16 SAN FRANCISCO Series tied 1-1 12/9/72 N L 68-72 1/26/93 H W 117-73 SAN JOSE STATE Duke leads 1-0 12/31/06 H W 70-51 SANTA CLARA Duke leads 3-0 12/26/70 H W 86-80 12/8/72 N W 69-65 12/29/12 H W 90-77 SETON HALL Duke leads 7-1 12/26/57 N W 69-62 2/23/61 A W 112-78 2/27/71 A W 89-61 4/1/89 N L 78-95 4/1/89 N L 78-95 11/19/01 N W 80-79	Duke leads 1-0 2/9/24 W 38-16 SAN FRANCISCO Series tied 1-1 12/9/72 N L 68-72 1/26/93 H W 117-73 SAN JOSE STATE Duke leads 1-0 12/31/06 H W 70-51 SANTA CLARA Duke leads 3-0 12/26/70 H W 86-80 12/8/72 N W 69-65 12/29/12 H W 90-77 SETON HALL Duke leads 7-1 12/26/57 N W 69-62 2/23/61 A W 112-78 2/27/71 A W 89-61 14//89 N L 78-95 13/26/92 N W 81-69	Duke leads 1-0 2/9/24 W 38-16 SAN FRANCISCO Series tied 1-1 12/9/72 N L 68-72 1/26/93 H W 117-73 SAN JOSE STATE Duke leads 1-0 12/31/06 H W 70-51 SANTA CLARA Duke leads 3-0 12/26/70 H W 86-80 12/8/72 N W 69-65 12/29/12 H W 90-77 SETON HALL Duke leads 7-1 12/26/57 N W 69-62 2/23/61 A W 112-78 2/27/71 A W 89-61
Duke leads 1-0 2/9/24 W 38-16 SAN FRANCISCO Series tied 1-1 12/9/72 N L 68-72 1/26/93 H W 117-73 SAN JOSE STATE Duke leads 1-0 12/31/06 H W 70-51 SANTA CLARA Duke leads 3-0 12/26/70 H W 86-80 12/28/172 N W 69-65 12/29/12 H W 90-77 SETON HALL Duke leads 7-1 12/26/57 N W 69-62 2/23/61 A W 112-78 2/27/71 A W 89-61 4 4/1/89 N L 78-95 3/26/92 N W 81-69 11/19/01 N W 80-79 3/20/04 N W 90-62 11/16/05 H W 93-40	Duke leads 1-0 2/9/24 W 38-1 SAN FRANCISCO Series tied 1-1 12/9/72 N L 68-7 1/26/93 H W 117-7 SAN JOSE STATE Duke leads 1-0 12/31/06 H W 70-1 SANTA CLARA Duke leads 3-0 12/26/70 H W 86-8 12/8/72 N W 69-6 12/29/12 H W 90-7 SETON HALL Duke leads 7-1 12/26/57 N W 69-6 2/23/61 A W 112-7 2/27/71 A W 89-4 4/1/89 N L 78-9 ■ 3/26/92 N W 81-6 11/19/01 N W 80-7 ■ 3/20/04 N W 90-6 11/16/05 H W 93-4 SIENA	Re leads 1-0 2/9/24	Duke leads 1-0 2/9/24 W 38-1 SAN FRANCISCO Series tied 1-1 12/9/72 N L 68-7 1/26/93 H W 117-7 SAN JOSE STATE Duke leads 1-0 12/31/06 H W 70-1 SANTA CLARA Duke leads 3-0 12/26/70 H W 69-6 12/29/12 N W 69-6 12/29/12 H W 90-7 SETON HALL Duke leads 7-1 12/26/57 N W 69-6 12/23/61 A W 112-7 2/23/61 A W 112-7 2/23/61 A W 12-7 2/23/61 A W 12-7 3/26/92 N W 81-6 11/19/01 N W 80-7 11/19/01 N W 90-6 11/16/05 H W 93-4	Re leads 1-0 2/9/24	Duke leads 1-0 2/9/24 W 38-16 SAN FRANCISCO Series tied 1-1 12/9/72 N L 68-72 1/26/93 H W 117-73 SAN JOSE STATE Duke leads 1-0 12/31/06 H W 70-51 SANTA CLARA Duke leads 3-0 12/26/70 H W 86-80 12/8/72 N W 69-65 12/29/12 H W 90-77 SETON HALL Duke leads 7-1 12/26/57 N W 69-62 2/23/61 A W 112-78 2/27/11 A W 89-61 ■ 4/1/89 N L 78-95 ■ 3/26/92 N W 81-69 11/19/01 N W 80-79 ■ 3/20/04 N W 90-62	SAN FRANCISCO	Sample S	Duke leads 1-0 2/9/24 W 38-16 SAN FRANCISCO Geries tied 1-1 12/9/72 N L 68-72 1/26/93 H W 117-73 SAN JOSE STATE Duke leads 1-0 12/31/06 H W 70-51 SANTA CLARA Duke leads 3-0 12/26/70 H W 86-80 12/8/72 N W 69-65 12/29/12 H W 90-77 SETON HALL Duke leads 7-1 12/26/57 N W 69-62 2/23/61 A W 112-78 2/27/71 A W 89-61 ■ 4/1/89 N L 78-95 ■ 3/26/92 N W 81-69 11/19/01 N W 80-79 ■ 3/20/04 N W 90-62	Duke leads 1-0 2/9/24 W 38-16 SAN FRANCISCO Series tied 1-1 12/9/72 N L 68-72 1/26/93 H W 117-73 SAN JOSE STATE Duke leads 1-0 12/31/06 H W 70-51 SANTA CLARA Duke leads 3-0 12/26/70 H W 86-80 12/8/72 N W 69-65 12/29/12 H W 90-77 SETON HALL Duke leads 7-1 12/26/57 N W 69-62 2/23/61 A W 112-78 2/27/71 A W 89-61 4/17/89 N L 78-95 4/27/701 N W 80-79 3/26/92 N W 81-69 11/19/01 N W 80-79 3/20/04 N W 90-62	Duke leads 1-0 2/9/24 W 38-16 SAN FRANCISCO Series tied 1-1 12/9/72 N L 68-72 1/26/93 H W 117-73 SAN JOSE STATE Duke leads 1-0 12/31/06 H W 70-51 SANTA CLARA Duke leads 3-0 12/26/70 H W 86-80 12/8/72 N W 69-65 12/29/12 H W 90-77 SETON HALL Duke leads 7-1 12/26/57 N W 69-62 2/23/61 A W 112-78 2/27/71 A W 89-61 4/1/89 N L 78-95 4/1/89 N L 78-95 11/19/01 N W 80-79	Duke leads 1-0 2/9/24 W 38-16 SAN FRANCISCO Series tied 1-1 12/9/72 N L 68-72 1/26/93 H W 117-73 SAN JOSE STATE Duke leads 1-0 12/31/06 H W 70-51 SANTA CLARA Duke leads 3-0 12/26/70 H W 86-80 12/8/72 N W 69-65 12/29/12 H W 90-77 SETON HALL Duke leads 7-1 12/26/57 N W 69-62 2/23/61 A W 112-78 2/27/71 A W 89-61 14//89 N L 78-95 13/26/92 N W 81-69	Duke leads 1-0 2/9/24 W 38-16 SAN FRANCISCO Series tied 1-1 12/9/72 N L 68-72 1/26/93 H W 117-73 SAN JOSE STATE Duke leads 1-0 12/31/06 H W 70-51 SANTA CLARA Duke leads 3-0 12/26/70 H W 86-80 12/8/72 N W 69-65 12/29/12 H W 90-77 SETON HALL Duke leads 7-1 12/26/57 N W 69-62 2/23/61 A W 112-78 2/27/71 A W 89-61
Duke leads 1-0 2/9/24 W 38-16 SAN FRANCISCO Series tied 1-1 12/9/72 N L 68-72 1/26/93 H W 117-73 SAN JOSE STATE Duke leads 1-0 12/31/06 H W 70-51 SANTA CLARA Duke leads 3-0 12/26/70 H W 86-80 12/28/172 N W 69-65 12/29/12 H W 90-77 SETON HALL Duke leads 7-1 12/26/57 N W 69-62 2/23/61 A W 112-78 2/27/71 A W 89-61 4 4/1/89 N L 78-95 3/26/92 N W 81-69 11/19/01 N W 80-79 3/20/04 N W 90-62 11/16/05 H W 93-40	Duke leads 1-0 2/9/24 W 38-1 SAN FRANCISCO Series tied 1-1 12/9/72 N L 68-7 1/26/93 H W 117-7 SAN JOSE STATE Duke leads 1-0 12/31/06 H W 70-1 SANTA CLARA Duke leads 3-0 12/26/70 H W 86-8 12/8/72 N W 69-6 12/29/12 H W 90-7 SETON HALL Duke leads 7-1 12/26/57 N W 69-6 2/23/61 A W 112-7 2/27/71 A W 89-4 4/1/89 N L 78-9 ■ 3/26/92 N W 81-6 11/19/01 N W 80-7 ■ 3/20/04 N W 90-6 11/16/05 H W 93-4 SIENA	Re leads 1-0 2/9/24	Duke leads 1-0 2/9/24 W 38-1 SAN FRANCISCO Series tied 1-1 12/9/72 N L 68-7 1/26/93 H W 117-7 SAN JOSE STATE Duke leads 1-0 12/31/06 H W 70-1 SANTA CLARA Duke leads 3-0 12/26/70 H W 69-6 12/29/12 N W 69-6 12/29/12 H W 90-7 SETON HALL Duke leads 7-1 12/26/57 N W 69-6 12/23/61 A W 112-7 2/23/61 A W 112-7 2/23/61 A W 12-7 2/23/61 A W 12-7 3/26/92 N W 81-6 11/19/01 N W 80-7 11/19/01 N W 90-6 11/16/05 H W 93-4	Re leads 1-0 2/9/24	Duke leads 1-0 2/9/24 W 38-16 SAN FRANCISCO Series tied 1-1 12/9/72 N L 68-72 1/26/93 H W 117-73 SAN JOSE STATE Duke leads 1-0 12/31/06 H W 70-51 SANTA CLARA Duke leads 3-0 12/26/70 H W 86-80 12/8/72 N W 69-65 12/29/12 H W 90-77 SETON HALL Duke leads 7-1 12/26/57 N W 69-62 2/23/61 A W 112-78 2/27/11 A W 89-61 ■ 4/1/89 N L 78-95 ■ 3/26/92 N W 81-69 11/19/01 N W 80-79 ■ 3/20/04 N W 90-62	SAN FRANCISCO	Sample S	Duke leads 1-0 2/9/24 W 38-16 SAN FRANCISCO Series tied 1-1 12/9/72 N L 68-72 1/26/93 H W 117-73 SAN JOSE STATE Duke leads 1-0 12/31/06 H W 70-51 SANTA CLARA Duke leads 3-0 12/26/70 H W 86-80 12/8/72 N W 69-65 12/29/12 H W 90-77 SETON HALL Duke leads 7-1 12/26/57 N W 69-62 2/23/61 A W 112-78 2/27/71 A W 89-61 ■ 4/1/89 N L 78-95 ■ 3/26/92 N W 81-69 11/19/01 N W 80-79 ■ 3/20/04 N W 90-62	Duke leads 1-0 2/9/24 W 38-16 SAN FRANCISCO Series tied 1-1 12/9/72 N L 68-72 1/26/93 H W 117-73 SAN JOSE STATE Duke leads 1-0 12/31/06 H W 70-51 SANTA CLARA Duke leads 3-0 12/26/70 H W 86-80 12/8/72 N W 69-65 12/29/12 H W 90-77 SETON HALL Duke leads 7-1 12/26/57 N W 69-62 2/23/61 A W 112-78 2/27/71 A W 89-61 4/17/89 N L 78-95 4/27/701 N W 80-79 3/26/92 N W 81-69 11/19/01 N W 80-79 3/20/04 N W 90-62	Duke leads 1-0 2/9/24 W 38-16 SAN FRANCISCO Series tied 1-1 12/9/72 N L 68-72 1/26/93 H W 117-73 SAN JOSE STATE Duke leads 1-0 12/31/06 H W 70-51 SANTA CLARA Duke leads 3-0 12/26/70 H W 86-80 12/8/72 N W 69-65 12/29/12 H W 90-77 SETON HALL Duke leads 7-1 12/26/57 N W 69-62 2/23/61 A W 112-78 2/27/71 A W 89-61 4/1/89 N L 78-95 4/1/89 N L 78-95 11/19/01 N W 80-79	Duke leads 1-0 2/9/24 W 38-16 SAN FRANCISCO Series tied 1-1 12/9/72 N L 68-72 1/26/93 H W 117-73 SAN JOSE STATE Duke leads 1-0 12/31/06 H W 70-51 SANTA CLARA Duke leads 3-0 12/26/70 H W 86-80 12/8/72 N W 69-65 12/29/12 H W 90-77 SETON HALL Duke leads 7-1 12/26/57 N W 69-62 2/23/61 A W 112-78 2/27/71 A W 89-61 14//89 N L 78-95 13/26/92 N W 81-69	Duke leads 1-0 2/9/24 W 38-16 SAN FRANCISCO Series tied 1-1 12/9/72 N L 68-72 1/26/93 H W 117-73 SAN JOSE STATE Duke leads 1-0 12/31/06 H W 70-51 SANTA CLARA Duke leads 3-0 12/26/70 H W 86-80 12/8/72 N W 69-65 12/29/12 H W 90-77 SETON HALL Duke leads 7-1 12/26/57 N W 69-62 2/23/61 A W 112-78 2/27/71 A W 89-61
Duke leads 1-0 2/9/24 W 38-16 SAN FRANCISCO Series tied 1-1 12/9/72 N L 68-72 1/26/93 H W 117-73 SAN JOSE STATE Duke leads 1-0 12/31/06 H W 70-51 SANTA CLARA Duke leads 3-0 12/26/70 H W 86-80 12/28/172 N W 69-65 12/29/12 H W 90-77 SETON HALL Duke leads 7-1 12/26/57 N W 69-62 2/23/61 A W 112-78 2/27/71 A W 89-61 4 4/1/89 N L 78-95 3/26/92 N W 81-69 11/19/01 N W 80-79 3/20/04 N W 90-62 11/16/05 H W 93-40	Duke leads 1-0 2/9/24 W 38-1 SAN FRANCISCO Series tied 1-1 12/9/72 N L 68-7 1/26/93 H W 117-7 SAN JOSE STATE Duke leads 1-0 12/31/06 H W 70-1 SANTA CLARA Duke leads 3-0 12/26/70 H W 86-8 12/8/72 N W 69-6 12/29/12 H W 90-7 SETON HALL Duke leads 7-1 12/26/57 N W 69-6 2/23/61 A W 112-7 2/27/71 A W 89-4 4/1/89 N L 78-9 ■ 3/26/92 N W 81-6 11/19/01 N W 80-7 ■ 3/20/04 N W 90-6 11/16/05 H W 93-4 SIENA	Re leads 1-0 2/9/24	Duke leads 1-0 2/9/24 W 38-1 SAN FRANCISCO Series tied 1-1 12/9/72 N L 68-7 1/26/93 H W 117-7 SAN JOSE STATE Duke leads 1-0 12/31/06 H W 70-1 SANTA CLARA Duke leads 3-0 12/26/70 H W 69-6 12/29/12 N W 69-6 12/29/12 H W 90-7 SETON HALL Duke leads 7-1 12/26/57 N W 69-6 12/23/61 A W 112-7 2/23/61 A W 112-7 2/23/61 A W 12-7 2/23/61 A W 12-7 3/26/92 N W 81-6 11/19/01 N W 80-7 11/19/01 N W 90-6 11/16/05 H W 93-4	Re leads 1-0 2/9/24	Duke leads 1-0 2/9/24 W 38-16 SAN FRANCISCO Series tied 1-1 12/9/72 N L 68-72 1/26/93 H W 117-73 SAN JOSE STATE Duke leads 1-0 12/31/06 H W 70-51 SANTA CLARA Duke leads 3-0 12/26/70 H W 86-80 12/8/72 N W 69-65 12/29/12 H W 90-77 SETON HALL Duke leads 7-1 12/26/57 N W 69-62 2/23/61 A W 112-78 2/27/11 A W 89-61 ■ 4/1/89 N L 78-95 ■ 3/26/92 N W 81-69 11/19/01 N W 80-79 ■ 3/20/04 N W 90-62	SAN FRANCISCO	Sample S	Duke leads 1-0 2/9/24 W 38-16 SAN FRANCISCO Series tied 1-1 12/9/72 N L 68-72 1/26/93 H W 117-73 SAN JOSE STATE Duke leads 1-0 12/31/06 H W 70-51 SANTA CLARA Duke leads 3-0 12/26/70 H W 86-80 12/8/72 N W 69-65 12/29/12 H W 90-77 SETON HALL Duke leads 7-1 12/26/57 N W 69-62 2/23/61 A W 112-78 2/27/71 A W 89-61 ■ 4/1/89 N L 78-95 ■ 3/26/92 N W 81-69 11/19/01 N W 80-79 ■ 3/20/04 N W 90-62	Duke leads 1-0 2/9/24 W 38-16 SAN FRANCISCO Series tied 1-1 12/9/72 N L 68-72 1/26/93 H W 117-73 SAN JOSE STATE Duke leads 1-0 12/31/06 H W 70-51 SANTA CLARA Duke leads 3-0 12/26/70 H W 86-80 12/8/72 N W 69-65 12/29/12 H W 90-77 SETON HALL Duke leads 7-1 12/26/57 N W 69-62 2/23/61 A W 112-78 2/27/71 A W 89-61 4/17/89 N L 78-95 4/27/701 N W 80-79 3/26/92 N W 81-69 11/19/01 N W 80-79 3/20/04 N W 90-62	Duke leads 1-0 2/9/24 W 38-16 SAN FRANCISCO Series tied 1-1 12/9/72 N L 68-72 1/26/93 H W 117-73 SAN JOSE STATE Duke leads 1-0 12/31/06 H W 70-51 SANTA CLARA Duke leads 3-0 12/26/70 H W 86-80 12/8/72 N W 69-65 12/29/12 H W 90-77 SETON HALL Duke leads 7-1 12/26/57 N W 69-62 2/23/61 A W 112-78 2/27/71 A W 89-61 4/1/89 N L 78-95 4/1/89 N L 78-95 11/19/01 N W 80-79	Duke leads 1-0 2/9/24 W 38-16 SAN FRANCISCO Series tied 1-1 12/9/72 N L 68-72 1/26/93 H W 117-73 SAN JOSE STATE Duke leads 1-0 12/31/06 H W 70-51 SANTA CLARA Duke leads 3-0 12/26/70 H W 86-80 12/8/72 N W 69-65 12/29/12 H W 90-77 SETON HALL Duke leads 7-1 12/26/57 N W 69-62 2/23/61 A W 112-78 2/27/71 A W 89-61 14//89 N L 78-95 13/26/92 N W 81-69	Duke leads 1-0 2/9/24 W 38-16 SAN FRANCISCO Series tied 1-1 12/9/72 N L 68-72 1/26/93 H W 117-73 SAN JOSE STATE Duke leads 1-0 12/31/06 H W 70-51 SANTA CLARA Duke leads 3-0 12/26/70 H W 86-80 12/8/72 N W 69-65 12/29/12 H W 90-77 SETON HALL Duke leads 7-1 12/26/57 N W 69-62 2/23/61 A W 112-78 2/27/71 A W 89-61
Duke leads 1-0 2/9/24 W 38-16 SAN FRANCISCO Series tied 1-1 12/9/72 N L 68-72 1/26/93 H W 117-73 SAN JOSE STATE Duke leads 1-0 12/31/06 H W 70-51 SANTA CLARA Duke leads 3-0 12/26/70 H W 86-80 12/28/172 N W 69-65 12/29/12 H W 90-77 SETON HALL Duke leads 7-1 12/26/57 N W 69-62 2/23/61 A W 112-78 2/27/71 A W 89-61 4 4/1/89 N L 78-95 3/26/92 N W 81-69 11/19/01 N W 80-79 3/20/04 N W 90-62 11/16/05 H W 93-40	Duke leads 1-0 2/9/24 W 38-1 SAN FRANCISCO Series tied 1-1 12/9/72 N L 68-7 1/26/93 H W 117-7 SAN JOSE STATE Duke leads 1-0 12/31/06 H W 70-1 SANTA CLARA Duke leads 3-0 12/26/70 H W 86-8 12/8/72 N W 69-6 12/29/12 H W 90-7 SETON HALL Duke leads 7-1 12/26/57 N W 69-6 2/23/61 A W 112-7 2/27/71 A W 89-4 4/1/89 N L 78-9 ■ 3/26/92 N W 81-6 11/19/01 N W 80-7 ■ 3/20/04 N W 90-6 11/16/05 H W 93-4 SIENA	Re leads 1-0 2/9/24	Duke leads 1-0 2/9/24 W 38-1 SAN FRANCISCO Series tied 1-1 12/9/72 N L 68-7 1/26/93 H W 117-7 SAN JOSE STATE Duke leads 1-0 12/31/06 H W 70-1 SANTA CLARA Duke leads 3-0 12/26/70 H W 69-6 12/29/12 N W 69-6 12/29/12 H W 90-7 SETON HALL Duke leads 7-1 12/26/57 N W 69-6 12/23/61 A W 112-7 2/23/61 A W 112-7 2/23/61 A W 12-7 2/23/61 A W 12-7 3/26/92 N W 81-6 11/19/01 N W 80-7 11/19/01 N W 90-6 11/16/05 H W 93-4	Re leads 1-0 2/9/24	Duke leads 1-0 2/9/24 W 38-16 SAN FRANCISCO Series tied 1-1 12/9/72 N L 68-72 1/26/93 H W 117-73 SAN JOSE STATE Duke leads 1-0 12/31/06 H W 70-51 SANTA CLARA Duke leads 3-0 12/26/70 H W 86-80 12/8/72 N W 69-65 12/29/12 H W 90-77 SETON HALL Duke leads 7-1 12/26/57 N W 69-62 2/23/61 A W 112-78 2/27/11 A W 89-61 ■ 4/1/89 N L 78-95 ■ 3/26/92 N W 81-69 11/19/01 N W 80-79 ■ 3/20/04 N W 90-62	SAN FRANCISCO	Sample S	Duke leads 1-0 2/9/24 W 38-16 SAN FRANCISCO Series tied 1-1 12/9/72 N L 68-72 1/26/93 H W 117-73 SAN JOSE STATE Duke leads 1-0 12/31/06 H W 70-51 SANTA CLARA Duke leads 3-0 12/26/70 H W 86-80 12/8/72 N W 69-65 12/29/12 H W 90-77 SETON HALL Duke leads 7-1 12/26/57 N W 69-62 2/23/61 A W 112-78 2/27/71 A W 89-61 ■ 4/1/89 N L 78-95 ■ 3/26/92 N W 81-69 11/19/01 N W 80-79 ■ 3/20/04 N W 90-62	Duke leads 1-0 2/9/24 W 38-16 SAN FRANCISCO Series tied 1-1 12/9/72 N L 68-72 1/26/93 H W 117-73 SAN JOSE STATE Duke leads 1-0 12/31/06 H W 70-51 SANTA CLARA Duke leads 3-0 12/26/70 H W 86-80 12/8/72 N W 69-65 12/29/12 H W 90-77 SETON HALL Duke leads 7-1 12/26/57 N W 69-62 2/23/61 A W 112-78 2/27/71 A W 89-61 4/17/89 N L 78-95 4/27/701 N W 80-79 3/26/92 N W 81-69 11/19/01 N W 80-79 3/20/04 N W 90-62	Duke leads 1-0 2/9/24 W 38-16 SAN FRANCISCO Series tied 1-1 12/9/72 N L 68-72 1/26/93 H W 117-73 SAN JOSE STATE Duke leads 1-0 12/31/06 H W 70-51 SANTA CLARA Duke leads 3-0 12/26/70 H W 86-80 12/8/72 N W 69-65 12/29/12 H W 90-77 SETON HALL Duke leads 7-1 12/26/57 N W 69-62 2/23/61 A W 112-78 2/27/71 A W 89-61 4/1/89 N L 78-95 4/1/89 N L 78-95 11/19/01 N W 80-79	Duke leads 1-0 2/9/24 W 38-16 SAN FRANCISCO Series tied 1-1 12/9/72 N L 68-72 1/26/93 H W 117-73 SAN JOSE STATE Duke leads 1-0 12/31/06 H W 70-51 SANTA CLARA Duke leads 3-0 12/26/70 H W 86-80 12/8/72 N W 69-65 12/29/12 H W 90-77 SETON HALL Duke leads 7-1 12/26/57 N W 69-62 2/23/61 A W 112-78 2/27/71 A W 89-61 14//89 N L 78-95 13/26/92 N W 81-69	Duke leads 1-0 2/9/24 W 38-16 SAN FRANCISCO Series tied 1-1 12/9/72 N L 68-72 1/26/93 H W 117-73 SAN JOSE STATE Duke leads 1-0 12/31/06 H W 70-51 SANTA CLARA Duke leads 3-0 12/26/70 H W 86-80 12/8/72 N W 69-65 12/29/12 H W 90-77 SETON HALL Duke leads 7-1 12/26/57 N W 69-62 2/23/61 A W 112-78 2/27/71 A W 89-61
Duke leads 1-0 2/9/24 W 38-16 SAN FRANCISCO Series tied 1-1 12/9/72 N L 68-72 1/26/93 H W 117-73 SAN JOSE STATE Duke leads 1-0 12/31/06 H W 70-51 SANTA CLARA Duke leads 3-0 12/26/70 H W 86-80 12/28/172 N W 69-65 12/29/12 H W 90-77 SETON HALL Duke leads 7-1 12/26/57 N W 69-62 2/23/61 A W 112-78 2/27/71 A W 89-61 4 4/1/89 N L 78-95 3/26/92 N W 81-69 11/19/01 N W 80-79 3/20/04 N W 90-62 11/16/05 H W 93-40	Duke leads 1-0 2/9/24 W 38-1 SAN FRANCISCO Series tied 1-1 12/9/72 N L 68-7 1/26/93 H W 117-7 SAN JOSE STATE Duke leads 1-0 12/31/06 H W 70-1 SANTA CLARA Duke leads 3-0 12/26/70 H W 86-8 12/8/72 N W 69-6 12/29/12 H W 90-7 SETON HALL Duke leads 7-1 12/26/57 N W 69-6 2/23/61 A W 112-7 2/27/71 A W 89-4 4/1/89 N L 78-9 ■ 3/26/92 N W 81-6 11/19/01 N W 80-7 ■ 3/20/04 N W 90-6 11/16/05 H W 93-4 SIENA	Re leads 1-0 2/9/24	Duke leads 1-0 2/9/24 W 38-1 SAN FRANCISCO Series tied 1-1 12/9/72 N L 68-7 1/26/93 H W 117-7 SAN JOSE STATE Duke leads 1-0 12/31/06 H W 70-1 SANTA CLARA Duke leads 3-0 12/26/70 H W 69-6 12/29/12 N W 69-6 12/29/12 H W 90-7 SETON HALL Duke leads 7-1 12/26/57 N W 69-6 12/23/61 A W 112-7 2/23/61 A W 112-7 2/23/61 A W 12-7 2/23/61 A W 12-7 3/26/92 N W 81-6 11/19/01 N W 80-7 11/19/01 N W 90-6 11/16/05 H W 93-4	Re leads 1-0 2/9/24	Duke leads 1-0 2/9/24 W 38-16 SAN FRANCISCO Series tied 1-1 12/9/72 N L 68-72 1/26/93 H W 117-73 SAN JOSE STATE Duke leads 1-0 12/31/06 H W 70-51 SANTA CLARA Duke leads 3-0 12/26/70 H W 86-80 12/8/72 N W 69-65 12/29/12 H W 90-77 SETON HALL Duke leads 7-1 12/26/57 N W 69-62 2/23/61 A W 112-78 2/27/11 A W 89-61 ■ 4/1/89 N L 78-95 ■ 3/26/92 N W 81-69 11/19/01 N W 80-79 ■ 3/20/04 N W 90-62	SAN FRANCISCO	Sample S	Duke leads 1-0 2/9/24 W 38-16 SAN FRANCISCO Series tied 1-1 12/9/72 N L 68-72 1/26/93 H W 117-73 SAN JOSE STATE Duke leads 1-0 12/31/06 H W 70-51 SANTA CLARA Duke leads 3-0 12/26/70 H W 86-80 12/8/72 N W 69-65 12/29/12 H W 90-77 SETON HALL Duke leads 7-1 12/26/57 N W 69-62 2/23/61 A W 112-78 2/27/71 A W 89-61 ■ 4/1/89 N L 78-95 ■ 3/26/92 N W 81-69 11/19/01 N W 80-79 ■ 3/20/04 N W 90-62	Duke leads 1-0 2/9/24 W 38-16 SAN FRANCISCO Series tied 1-1 12/9/72 N L 68-72 1/26/93 H W 117-73 SAN JOSE STATE Duke leads 1-0 12/31/06 H W 70-51 SANTA CLARA Duke leads 3-0 12/26/70 H W 86-80 12/8/72 N W 69-65 12/29/12 H W 90-77 SETON HALL Duke leads 7-1 12/26/57 N W 69-62 2/23/61 A W 112-78 2/27/71 A W 89-61 4/17/89 N L 78-95 4/27/701 N W 80-79 3/26/92 N W 81-69 11/19/01 N W 80-79 3/20/04 N W 90-62	Duke leads 1-0 2/9/24 W 38-16 SAN FRANCISCO Series tied 1-1 12/9/72 N L 68-72 1/26/93 H W 117-73 SAN JOSE STATE Duke leads 1-0 12/31/06 H W 70-51 SANTA CLARA Duke leads 3-0 12/26/70 H W 86-80 12/8/72 N W 69-65 12/29/12 H W 90-77 SETON HALL Duke leads 7-1 12/26/57 N W 69-62 2/23/61 A W 112-78 2/27/71 A W 89-61 4/1/89 N L 78-95 4/1/89 N L 78-95 11/19/01 N W 80-79	Duke leads 1-0 2/9/24 W 38-16 SAN FRANCISCO Series tied 1-1 12/9/72 N L 68-72 1/26/93 H W 117-73 SAN JOSE STATE Duke leads 1-0 12/31/06 H W 70-51 SANTA CLARA Duke leads 3-0 12/26/70 H W 86-80 12/8/72 N W 69-65 12/29/12 H W 90-77 SETON HALL Duke leads 7-1 12/26/57 N W 69-62 2/23/61 A W 112-78 2/27/71 A W 89-61 14//89 N L 78-95 13/26/92 N W 81-69	Duke leads 1-0 2/9/24 W 38-16 SAN FRANCISCO Series tied 1-1 12/9/72 N L 68-72 1/26/93 H W 117-73 SAN JOSE STATE Duke leads 1-0 12/31/06 H W 70-51 SANTA CLARA Duke leads 3-0 12/26/70 H W 86-80 12/8/72 N W 69-65 12/29/12 H W 90-77 SETON HALL Duke leads 7-1 12/26/57 N W 69-62 2/23/61 A W 112-78 2/27/71 A W 89-61
Duke leads 1-0 2/9/24 W 38-16 SAN FRANCISCO Series tied 1-1 12/9/72 N L 68-72 1/26/93 H W 117-73 SAN JOSE STATE Duke leads 1-0 12/31/06 H W 70-51 SANTA CLARA Duke leads 3-0 12/26/70 H W 86-80 12/28/172 N W 69-65 12/29/12 H W 90-77 SETON HALL Duke leads 7-1 12/26/57 N W 69-62 2/23/61 A W 112-78 2/27/71 A W 89-61 4 4/1/89 N L 78-95 3/26/92 N W 81-69 11/19/01 N W 80-79 3/20/04 N W 90-62 11/16/05 H W 93-40	Duke leads 1-0 2/9/24 W 38-1 SAN FRANCISCO Series tied 1-1 12/9/72 N L 68-7 1/26/93 H W 117-7 SAN JOSE STATE Duke leads 1-0 12/31/06 H W 70-1 SANTA CLARA Duke leads 3-0 12/26/70 H W 86-8 12/8/72 N W 69-6 12/29/12 H W 90-7 SETON HALL Duke leads 7-1 12/26/57 N W 69-6 2/23/61 A W 112-7 2/27/71 A W 89-4 4/1/89 N L 78-9 ■ 3/26/92 N W 81-6 11/19/01 N W 80-7 ■ 3/20/04 N W 90-6 11/16/05 H W 93-4 SIENA	Re leads 1-0 2/9/24	Duke leads 1-0 2/9/24 W 38-1 SAN FRANCISCO Series tied 1-1 12/9/72 N L 68-7 1/26/93 H W 117-7 SAN JOSE STATE Duke leads 1-0 12/31/06 H W 70-1 SANTA CLARA Duke leads 3-0 12/26/70 H W 69-6 12/29/12 N W 69-6 12/29/12 H W 90-7 SETON HALL Duke leads 7-1 12/26/57 N W 69-6 12/23/61 A W 112-7 2/23/61 A W 112-7 2/23/61 A W 12-7 2/23/61 A W 12-7 3/26/92 N W 81-6 11/19/01 N W 80-7 11/19/01 N W 90-6 11/16/05 H W 93-4	Re leads 1-0 2/9/24	Duke leads 1-0 2/9/24 W 38-16 SAN FRANCISCO Series tied 1-1 12/9/72 N L 68-72 1/26/93 H W 117-73 SAN JOSE STATE Duke leads 1-0 12/31/06 H W 70-51 SANTA CLARA Duke leads 3-0 12/26/70 H W 86-80 12/8/72 N W 69-65 12/29/12 H W 90-77 SETON HALL Duke leads 7-1 12/26/57 N W 69-62 2/23/61 A W 112-78 2/27/11 A W 89-61 ■ 4/1/89 N L 78-95 ■ 3/26/92 N W 81-69 11/19/01 N W 80-79 ■ 3/20/04 N W 90-62	SAN FRANCISCO	Sample S	Duke leads 1-0 2/9/24 W 38-16 SAN FRANCISCO Series tied 1-1 12/9/72 N L 68-72 1/26/93 H W 117-73 SAN JOSE STATE Duke leads 1-0 12/31/06 H W 70-51 SANTA CLARA Duke leads 3-0 12/26/70 H W 86-80 12/8/72 N W 69-65 12/29/12 H W 90-77 SETON HALL Duke leads 7-1 12/26/57 N W 69-62 2/23/61 A W 112-78 2/27/71 A W 89-61 ■ 4/1/89 N L 78-95 ■ 3/26/92 N W 81-69 11/19/01 N W 80-79 ■ 3/20/04 N W 90-62	Duke leads 1-0 2/9/24 W 38-16 SAN FRANCISCO Series tied 1-1 12/9/72 N L 68-72 1/26/93 H W 117-73 SAN JOSE STATE Duke leads 1-0 12/31/06 H W 70-51 SANTA CLARA Duke leads 3-0 12/26/70 H W 86-80 12/8/72 N W 69-65 12/29/12 H W 90-77 SETON HALL Duke leads 7-1 12/26/57 N W 69-62 2/23/61 A W 112-78 2/27/71 A W 89-61 4/17/89 N L 78-95 4/27/701 N W 80-79 3/26/92 N W 81-69 11/19/01 N W 80-79 3/20/04 N W 90-62	Duke leads 1-0 2/9/24 W 38-16 SAN FRANCISCO Series tied 1-1 12/9/72 N L 68-72 1/26/93 H W 117-73 SAN JOSE STATE Duke leads 1-0 12/31/06 H W 70-51 SANTA CLARA Duke leads 3-0 12/26/70 H W 86-80 12/8/72 N W 69-65 12/29/12 H W 90-77 SETON HALL Duke leads 7-1 12/26/57 N W 69-62 2/23/61 A W 112-78 2/27/71 A W 89-61 4/1/89 N L 78-95 4/1/89 N L 78-95 11/19/01 N W 80-79	Duke leads 1-0 2/9/24 W 38-16 SAN FRANCISCO Series tied 1-1 12/9/72 N L 68-72 1/26/93 H W 117-73 SAN JOSE STATE Duke leads 1-0 12/31/06 H W 70-51 SANTA CLARA Duke leads 3-0 12/26/70 H W 86-80 12/8/72 N W 69-65 12/29/12 H W 90-77 SETON HALL Duke leads 7-1 12/26/57 N W 69-62 2/23/61 A W 112-78 2/27/71 A W 89-61 14//89 N L 78-95 13/26/92 N W 81-69	Duke leads 1-0 2/9/24 W 38-16 SAN FRANCISCO Series tied 1-1 12/9/72 N L 68-72 1/26/93 H W 117-73 SAN JOSE STATE Duke leads 1-0 12/31/06 H W 70-51 SANTA CLARA Duke leads 3-0 12/26/70 H W 86-80 12/8/72 N W 69-65 12/29/12 H W 90-77 SETON HALL Duke leads 7-1 12/26/57 N W 69-62 2/23/61 A W 112-78 2/27/71 A W 89-61
Duke leads 1-0 2/9/24 W 38-16 SAN FRANCISCO Series tied 1-1 12/9/72 N L 68-72 1/26/93 H W 117-73 SAN JOSE STATE Duke leads 1-0 12/31/06 H W 70-51 SANTA CLARA Duke leads 3-0 12/26/70 H W 86-80 12/28/172 N W 69-65 12/29/12 H W 90-77 SETON HALL Duke leads 7-1 12/26/57 N W 69-62 2/23/61 A W 112-78 2/27/71 A W 89-61 4 4/1/89 N L 78-95 3/26/92 N W 81-69 11/19/01 N W 80-79 3/20/04 N W 90-62 11/16/05 H W 93-40	Duke leads 1-0 2/9/24 W 38-1 SAN FRANCISCO Series tied 1-1 12/9/72 N L 68-7 1/26/93 H W 117-7 SAN JOSE STATE Duke leads 1-0 12/31/06 H W 70-1 SANTA CLARA Duke leads 3-0 12/26/70 H W 86-8 12/8/72 N W 69-6 12/29/12 H W 90-7 SETON HALL Duke leads 7-1 12/26/57 N W 69-6 2/23/61 A W 112-7 2/27/71 A W 89-4 4/1/89 N L 78-9 ■ 3/26/92 N W 81-6 11/19/01 N W 80-7 ■ 3/20/04 N W 90-6 11/16/05 H W 93-4 SIENA	Re leads 1-0 2/9/24	Duke leads 1-0 2/9/24 W 38-1 SAN FRANCISCO Series tied 1-1 12/9/72 N L 68-7 1/26/93 H W 117-7 SAN JOSE STATE Duke leads 1-0 12/31/06 H W 70-1 SANTA CLARA Duke leads 3-0 12/26/70 H W 69-6 12/29/12 N W 69-6 12/29/12 H W 90-7 SETON HALL Duke leads 7-1 12/26/57 N W 69-6 12/23/61 A W 112-7 2/23/61 A W 112-7 2/23/61 A W 12-7 2/23/61 A W 12-7 3/26/92 N W 81-6 11/19/01 N W 80-7 11/19/01 N W 90-6 11/16/05 H W 93-4	Re leads 1-0 2/9/24	Duke leads 1-0 2/9/24 W 38-16 SAN FRANCISCO Series tied 1-1 12/9/72 N L 68-72 1/26/93 H W 117-73 SAN JOSE STATE Duke leads 1-0 12/31/06 H W 70-51 SANTA CLARA Duke leads 3-0 12/26/70 H W 86-80 12/8/72 N W 69-65 12/29/12 H W 90-77 SETON HALL Duke leads 7-1 12/26/57 N W 69-62 2/23/61 A W 112-78 2/27/11 A W 89-61 ■ 4/1/89 N L 78-95 ■ 3/26/92 N W 81-69 11/19/01 N W 80-79 ■ 3/20/04 N W 90-62	SAN FRANCISCO	Sample S	Duke leads 1-0 2/9/24 W 38-16 SAN FRANCISCO Series tied 1-1 12/9/72 N L 68-72 1/26/93 H W 117-73 SAN JOSE STATE Duke leads 1-0 12/31/06 H W 70-51 SANTA CLARA Duke leads 3-0 12/26/70 H W 86-80 12/8/72 N W 69-65 12/29/12 H W 90-77 SETON HALL Duke leads 7-1 12/26/57 N W 69-62 2/23/61 A W 112-78 2/27/71 A W 89-61 ■ 4/1/89 N L 78-95 ■ 3/26/92 N W 81-69 11/19/01 N W 80-79 ■ 3/20/04 N W 90-62	Duke leads 1-0 2/9/24 W 38-16 SAN FRANCISCO Series tied 1-1 12/9/72 N L 68-72 1/26/93 H W 117-73 SAN JOSE STATE Duke leads 1-0 12/31/06 H W 70-51 SANTA CLARA Duke leads 3-0 12/26/70 H W 86-80 12/8/72 N W 69-65 12/29/12 H W 90-77 SETON HALL Duke leads 7-1 12/26/57 N W 69-62 2/23/61 A W 112-78 2/27/71 A W 89-61 4/17/89 N L 78-95 4/27/701 N W 80-79 3/26/92 N W 81-69 11/19/01 N W 80-79 3/20/04 N W 90-62	Duke leads 1-0 2/9/24 W 38-16 SAN FRANCISCO Series tied 1-1 12/9/72 N L 68-72 1/26/93 H W 117-73 SAN JOSE STATE Duke leads 1-0 12/31/06 H W 70-51 SANTA CLARA Duke leads 3-0 12/26/70 H W 86-80 12/8/72 N W 69-65 12/29/12 H W 90-77 SETON HALL Duke leads 7-1 12/26/57 N W 69-62 2/23/61 A W 112-78 2/27/71 A W 89-61 4/1/89 N L 78-95 4/1/89 N L 78-95 11/19/01 N W 80-79	Duke leads 1-0 2/9/24 W 38-16 SAN FRANCISCO Series tied 1-1 12/9/72 N L 68-72 1/26/93 H W 117-73 SAN JOSE STATE Duke leads 1-0 12/31/06 H W 70-51 SANTA CLARA Duke leads 3-0 12/26/70 H W 86-80 12/8/72 N W 69-65 12/29/12 H W 90-77 SETON HALL Duke leads 7-1 12/26/57 N W 69-62 2/23/61 A W 112-78 2/27/71 A W 89-61 14//89 N L 78-95 13/26/92 N W 81-69	Duke leads 1-0 2/9/24 W 38-16 SAN FRANCISCO Series tied 1-1 12/9/72 N L 68-72 1/26/93 H W 117-73 SAN JOSE STATE Duke leads 1-0 12/31/06 H W 70-51 SANTA CLARA Duke leads 3-0 12/26/70 H W 86-80 12/8/72 N W 69-65 12/29/12 H W 90-77 SETON HALL Duke leads 7-1 12/26/57 N W 69-62 2/23/61 A W 112-78 2/27/71 A W 89-61
Duke leads 1-0 2/9/24 W 38-16 SAN FRANCISCO Series tied 1-1 12/9/72 N L 68-72 1/26/93 H W 117-73 SAN JOSE STATE Duke leads 1-0 12/31/06 H W 70-51 SANTA CLARA Duke leads 3-0 12/26/70 H W 86-80 12/28/172 N W 69-65 12/29/12 H W 90-77 SETON HALL Duke leads 7-1 12/26/57 N W 69-62 2/23/61 A W 112-78 2/27/71 A W 89-61 4 4/1/89 N L 78-95 3/26/92 N W 81-69 11/19/01 N W 80-79 3/20/04 N W 90-62 11/16/05 H W 93-40	Duke leads 1-0 2/9/24 W 38-1 SAN FRANCISCO Series tied 1-1 12/9/72 N L 68-7 1/26/93 H W 117-7 SAN JOSE STATE Duke leads 1-0 12/31/06 H W 70-1 SANTA CLARA Duke leads 3-0 12/26/70 H W 86-8 12/8/72 N W 69-6 12/29/12 H W 90-7 SETON HALL Duke leads 7-1 12/26/57 N W 69-6 2/23/61 A W 112-7 2/27/71 A W 89-4 4/1/89 N L 78-9 ■ 3/26/92 N W 81-6 11/19/01 N W 80-7 ■ 3/20/04 N W 90-6 11/16/05 H W 93-4 SIENA	Re leads 1-0 2/9/24	Duke leads 1-0 2/9/24 W 38-1 SAN FRANCISCO Series tied 1-1 12/9/72 N L 68-7 1/26/93 H W 117-7 SAN JOSE STATE Duke leads 1-0 12/31/06 H W 70-1 SANTA CLARA Duke leads 3-0 12/26/70 H W 69-6 12/29/12 N W 69-6 12/29/12 H W 90-7 SETON HALL Duke leads 7-1 12/26/57 N W 69-6 12/23/61 A W 112-7 2/23/61 A W 112-7 2/23/61 A W 12-7 2/23/61 A W 12-7 3/26/92 N W 81-6 11/19/01 N W 80-7 11/19/01 N W 90-6 11/16/05 H W 93-4	Re leads 1-0 2/9/24	Duke leads 1-0 2/9/24 W 38-16 SAN FRANCISCO Series tied 1-1 12/9/72 N L 68-72 1/26/93 H W 117-73 SAN JOSE STATE Duke leads 1-0 12/31/06 H W 70-51 SANTA CLARA Duke leads 3-0 12/26/70 H W 86-80 12/8/72 N W 69-65 12/29/12 H W 90-77 SETON HALL Duke leads 7-1 12/26/57 N W 69-62 2/23/61 A W 112-78 2/27/11 A W 89-61 ■ 4/1/89 N L 78-95 ■ 3/26/92 N W 81-69 11/19/01 N W 80-79 ■ 3/20/04 N W 90-62	SAN FRANCISCO	Sample S	Duke leads 1-0 2/9/24 W 38-16 SAN FRANCISCO Series tied 1-1 12/9/72 N L 68-72 1/26/93 H W 117-73 SAN JOSE STATE Duke leads 1-0 12/31/06 H W 70-51 SANTA CLARA Duke leads 3-0 12/26/70 H W 86-80 12/8/72 N W 69-65 12/29/12 H W 90-77 SETON HALL Duke leads 7-1 12/26/57 N W 69-62 2/23/61 A W 112-78 2/27/71 A W 89-61 ■ 4/1/89 N L 78-95 ■ 3/26/92 N W 81-69 11/19/01 N W 80-79 ■ 3/20/04 N W 90-62	Duke leads 1-0 2/9/24 W 38-16 SAN FRANCISCO Series tied 1-1 12/9/72 N L 68-72 1/26/93 H W 117-73 SAN JOSE STATE Duke leads 1-0 12/31/06 H W 70-51 SANTA CLARA Duke leads 3-0 12/26/70 H W 86-80 12/8/72 N W 69-65 12/29/12 H W 90-77 SETON HALL Duke leads 7-1 12/26/57 N W 69-62 2/23/61 A W 112-78 2/27/71 A W 89-61 4/17/89 N L 78-95 4/27/701 N W 80-79 3/26/92 N W 81-69 11/19/01 N W 80-79 3/20/04 N W 90-62	Duke leads 1-0 2/9/24 W 38-16 SAN FRANCISCO Series tied 1-1 12/9/72 N L 68-72 1/26/93 H W 117-73 SAN JOSE STATE Duke leads 1-0 12/31/06 H W 70-51 SANTA CLARA Duke leads 3-0 12/26/70 H W 86-80 12/8/72 N W 69-65 12/29/12 H W 90-77 SETON HALL Duke leads 7-1 12/26/57 N W 69-62 2/23/61 A W 112-78 2/27/71 A W 89-61 4/1/89 N L 78-95 4/1/89 N L 78-95 11/19/01 N W 80-79	Duke leads 1-0 2/9/24 W 38-16 SAN FRANCISCO Series tied 1-1 12/9/72 N L 68-72 1/26/93 H W 117-73 SAN JOSE STATE Duke leads 1-0 12/31/06 H W 70-51 SANTA CLARA Duke leads 3-0 12/26/70 H W 86-80 12/8/72 N W 69-65 12/29/12 H W 90-77 SETON HALL Duke leads 7-1 12/26/57 N W 69-62 2/23/61 A W 112-78 2/27/71 A W 89-61 14//89 N L 78-95 13/26/92 N W 81-69	Duke leads 1-0 2/9/24 W 38-16 SAN FRANCISCO Series tied 1-1 12/9/72 N L 68-72 1/26/93 H W 117-73 SAN JOSE STATE Duke leads 1-0 12/31/06 H W 70-51 SANTA CLARA Duke leads 3-0 12/26/70 H W 86-80 12/8/72 N W 69-65 12/29/12 H W 90-77 SETON HALL Duke leads 7-1 12/26/57 N W 69-62 2/23/61 A W 112-78 2/27/71 A W 89-61
Duke leads 1-0 2/9/24 W 38-16 SAN FRANCISCO Series tied 1-1 12/9/72 N L 68-72 1/26/93 H W 117-73 SAN JOSE STATE Duke leads 1-0 12/31/06 H W 70-51 SANTA CLARA Duke leads 3-0 12/26/70 H W 86-80 12/28/172 N W 69-65 12/29/12 H W 90-77 SETON HALL Duke leads 7-1 12/26/57 N W 69-62 2/23/61 A W 112-78 2/27/71 A W 89-61 4 4/1/89 N L 78-95 3/26/92 N W 81-69 11/19/01 N W 80-79 3/20/04 N W 90-62 11/16/05 H W 93-40	Duke leads 1-0 2/9/24 W 38-1 SAN FRANCISCO Series tied 1-1 12/9/72 N L 68-7 1/26/93 H W 117-7 SAN JOSE STATE Duke leads 1-0 12/31/06 H W 70-1 SANTA CLARA Duke leads 3-0 12/26/70 H W 86-8 12/8/72 N W 69-6 12/29/12 H W 90-7 SETON HALL Duke leads 7-1 12/26/57 N W 69-6 2/23/61 A W 112-7 2/27/71 A W 89-4 4/1/89 N L 78-9 ■ 3/26/92 N W 81-6 11/19/01 N W 80-7 ■ 3/20/04 N W 90-6 11/16/05 H W 93-4 SIENA	Re leads 1-0 2/9/24	Duke leads 1-0 2/9/24 W 38-1 SAN FRANCISCO Series tied 1-1 12/9/72 N L 68-7 1/26/93 H W 117-7 SAN JOSE STATE Duke leads 1-0 12/31/06 H W 70-1 SANTA CLARA Duke leads 3-0 12/26/70 H W 69-6 12/29/12 N W 69-6 12/29/12 H W 90-7 SETON HALL Duke leads 7-1 12/26/57 N W 69-6 12/23/61 A W 112-7 2/23/61 A W 112-7 2/23/61 A W 12-7 2/23/61 A W 12-7 3/26/92 N W 81-6 11/19/01 N W 80-7 11/19/01 N W 90-6 11/16/05 H W 93-4	Re leads 1-0 2/9/24	Duke leads 1-0 2/9/24 W 38-16 SAN FRANCISCO Series tied 1-1 12/9/72 N L 68-72 1/26/93 H W 117-73 SAN JOSE STATE Duke leads 1-0 12/31/06 H W 70-51 SANTA CLARA Duke leads 3-0 12/26/70 H W 86-80 12/8/72 N W 69-65 12/29/12 H W 90-77 SETON HALL Duke leads 7-1 12/26/57 N W 69-62 2/23/61 A W 112-78 2/27/11 A W 89-61 ■ 4/1/89 N L 78-95 ■ 3/26/92 N W 81-69 11/19/01 N W 80-79 ■ 3/20/04 N W 90-62	SAN FRANCISCO	Sample S	Duke leads 1-0 2/9/24 W 38-16 SAN FRANCISCO Series tied 1-1 12/9/72 N L 68-72 1/26/93 H W 117-73 SAN JOSE STATE Duke leads 1-0 12/31/06 H W 70-51 SANTA CLARA Duke leads 3-0 12/26/70 H W 86-80 12/8/72 N W 69-65 12/29/12 H W 90-77 SETON HALL Duke leads 7-1 12/26/57 N W 69-62 2/23/61 A W 112-78 2/27/71 A W 89-61 ■ 4/1/89 N L 78-95 ■ 3/26/92 N W 81-69 11/19/01 N W 80-79 ■ 3/20/04 N W 90-62	Duke leads 1-0 2/9/24 W 38-16 SAN FRANCISCO Series tied 1-1 12/9/72 N L 68-72 1/26/93 H W 117-73 SAN JOSE STATE Duke leads 1-0 12/31/06 H W 70-51 SANTA CLARA Duke leads 3-0 12/26/70 H W 86-80 12/8/72 N W 69-65 12/29/12 H W 90-77 SETON HALL Duke leads 7-1 12/26/57 N W 69-62 2/23/61 A W 112-78 2/27/71 A W 89-61 4/17/89 N L 78-95 4/27/701 N W 80-79 3/26/92 N W 81-69 11/19/01 N W 80-79 3/20/04 N W 90-62	Duke leads 1-0 2/9/24 W 38-16 SAN FRANCISCO Series tied 1-1 12/9/72 N L 68-72 1/26/93 H W 117-73 SAN JOSE STATE Duke leads 1-0 12/31/06 H W 70-51 SANTA CLARA Duke leads 3-0 12/26/70 H W 86-80 12/8/72 N W 69-65 12/29/12 H W 90-77 SETON HALL Duke leads 7-1 12/26/57 N W 69-62 2/23/61 A W 112-78 2/27/71 A W 89-61 4/1/89 N L 78-95 4/1/89 N L 78-95 11/19/01 N W 80-79	Duke leads 1-0 2/9/24 W 38-16 SAN FRANCISCO Series tied 1-1 12/9/72 N L 68-72 1/26/93 H W 117-73 SAN JOSE STATE Duke leads 1-0 12/31/06 H W 70-51 SANTA CLARA Duke leads 3-0 12/26/70 H W 86-80 12/8/72 N W 69-65 12/29/12 H W 90-77 SETON HALL Duke leads 7-1 12/26/57 N W 69-62 2/23/61 A W 112-78 2/27/71 A W 89-61 14//89 N L 78-95 13/26/92 N W 81-69	Duke leads 1-0 2/9/24 W 38-16 SAN FRANCISCO Series tied 1-1 12/9/72 N L 68-72 1/26/93 H W 117-73 SAN JOSE STATE Duke leads 1-0 12/31/06 H W 70-51 SANTA CLARA Duke leads 3-0 12/26/70 H W 86-80 12/8/72 N W 69-65 12/29/12 H W 90-77 SETON HALL Duke leads 7-1 12/26/57 N W 69-62 2/23/61 A W 112-78 2/27/71 A W 89-61
Duke leads 1-0 2/9/24 W 38-16 SAN FRANCISCO Series tied 1-1 12/9/72 N L 68-72 1/26/93 H W 117-73 SAN JOSE STATE Duke leads 1-0 12/31/06 H W 70-51 SANTA CLARA Duke leads 3-0 12/26/70 H W 86-80 12/28/172 N W 69-65 12/29/12 H W 90-77 SETON HALL Duke leads 7-1 12/26/57 N W 69-62 2/23/61 A W 112-78 2/27/71 A W 89-61 4 4/1/89 N L 78-95 3/26/92 N W 81-69 11/19/01 N W 80-79 3/20/04 N W 90-62 11/16/05 H W 93-40	Duke leads 1-0 2/9/24 W 38-1 SAN FRANCISCO Series tied 1-1 12/9/72 N L 68-7 1/26/93 H W 117-7 SAN JOSE STATE Duke leads 1-0 12/31/06 H W 70-1 SANTA CLARA Duke leads 3-0 12/26/70 H W 86-8 12/8/72 N W 69-6 12/29/12 H W 90-7 SETON HALL Duke leads 7-1 12/26/57 N W 69-6 2/23/61 A W 112-7 2/27/71 A W 89-4 4/1/89 N L 78-9 ■ 3/26/92 N W 81-6 11/19/01 N W 80-7 ■ 3/20/04 N W 90-6 11/16/05 H W 93-4 SIENA	Re leads 1-0 2/9/24	Duke leads 1-0 2/9/24 W 38-1 SAN FRANCISCO Series tied 1-1 12/9/72 N L 68-7 1/26/93 H W 117-7 SAN JOSE STATE Duke leads 1-0 12/31/06 H W 70-1 SANTA CLARA Duke leads 3-0 12/26/70 H W 69-6 12/29/12 N W 69-6 12/29/12 H W 90-7 SETON HALL Duke leads 7-1 12/26/57 N W 69-6 12/23/61 A W 112-7 2/23/61 A W 112-7 2/23/61 A W 12-7 2/23/61 A W 12-7 3/26/92 N W 81-6 11/19/01 N W 80-7 11/19/01 N W 90-6 11/16/05 H W 93-4	Re leads 1-0 2/9/24	Duke leads 1-0 2/9/24 W 38-16 SAN FRANCISCO Series tied 1-1 12/9/72 N L 68-72 1/26/93 H W 117-73 SAN JOSE STATE Duke leads 1-0 12/31/06 H W 70-51 SANTA CLARA Duke leads 3-0 12/26/70 H W 86-80 12/8/72 N W 69-65 12/29/12 H W 90-77 SETON HALL Duke leads 7-1 12/26/57 N W 69-62 2/23/61 A W 112-78 2/27/11 A W 89-61 ■ 4/1/89 N L 78-95 ■ 3/26/92 N W 81-69 11/19/01 N W 80-79 ■ 3/20/04 N W 90-62	SAN FRANCISCO	Sample S	Duke leads 1-0 2/9/24 W 38-16 SAN FRANCISCO Series tied 1-1 12/9/72 N L 68-72 1/26/93 H W 117-73 SAN JOSE STATE Duke leads 1-0 12/31/06 H W 70-51 SANTA CLARA Duke leads 3-0 12/26/70 H W 86-80 12/8/72 N W 69-65 12/29/12 H W 90-77 SETON HALL Duke leads 7-1 12/26/57 N W 69-62 2/23/61 A W 112-78 2/27/71 A W 89-61 ■ 4/1/89 N L 78-95 ■ 3/26/92 N W 81-69 11/19/01 N W 80-79 ■ 3/20/04 N W 90-62	Duke leads 1-0 2/9/24 W 38-16 SAN FRANCISCO Series tied 1-1 12/9/72 N L 68-72 1/26/93 H W 117-73 SAN JOSE STATE Duke leads 1-0 12/31/06 H W 70-51 SANTA CLARA Duke leads 3-0 12/26/70 H W 86-80 12/8/72 N W 69-65 12/29/12 H W 90-77 SETON HALL Duke leads 7-1 12/26/57 N W 69-62 2/23/61 A W 112-78 2/27/71 A W 89-61 4/17/89 N L 78-95 4/27/701 N W 80-79 3/26/92 N W 81-69 11/19/01 N W 80-79 3/20/04 N W 90-62	Duke leads 1-0 2/9/24 W 38-16 SAN FRANCISCO Series tied 1-1 12/9/72 N L 68-72 1/26/93 H W 117-73 SAN JOSE STATE Duke leads 1-0 12/31/06 H W 70-51 SANTA CLARA Duke leads 3-0 12/26/70 H W 86-80 12/8/72 N W 69-65 12/29/12 H W 90-77 SETON HALL Duke leads 7-1 12/26/57 N W 69-62 2/23/61 A W 112-78 2/27/71 A W 89-61 4/1/89 N L 78-95 4/1/89 N L 78-95 11/19/01 N W 80-79	Duke leads 1-0 2/9/24 W 38-16 SAN FRANCISCO Series tied 1-1 12/9/72 N L 68-72 1/26/93 H W 117-73 SAN JOSE STATE Duke leads 1-0 12/31/06 H W 70-51 SANTA CLARA Duke leads 3-0 12/26/70 H W 86-80 12/8/72 N W 69-65 12/29/12 H W 90-77 SETON HALL Duke leads 7-1 12/26/57 N W 69-62 2/23/61 A W 112-78 2/27/71 A W 89-61 14//89 N L 78-95 13/26/92 N W 81-69	Duke leads 1-0 2/9/24 W 38-16 SAN FRANCISCO Series tied 1-1 12/9/72 N L 68-72 1/26/93 H W 117-73 SAN JOSE STATE Duke leads 1-0 12/31/06 H W 70-51 SANTA CLARA Duke leads 3-0 12/26/70 H W 86-80 12/8/72 N W 69-65 12/29/12 H W 90-77 SETON HALL Duke leads 7-1 12/26/57 N W 69-62 2/23/61 A W 112-78 2/27/71 A W 89-61
Duke leads 1-0 2/9/24 W 38-16 SAN FRANCISCO Series tied 1-1 12/9/72 N L 68-72 1/26/93 H W 117-73 SAN JOSE STATE Duke leads 1-0 12/31/06 H W 70-51 SANTA CLARA Duke leads 3-0 12/26/70 H W 86-80 12/28/172 N W 69-65 12/29/12 H W 90-77 SETON HALL Duke leads 7-1 12/26/57 N W 69-62 2/23/61 A W 112-78 2/27/71 A W 89-61 4 4/1/89 N L 78-95 3/26/92 N W 81-69 11/19/01 N W 80-79 3/20/04 N W 90-62 11/16/05 H W 93-40	Duke leads 1-0 2/9/24 W 38-1 SAN FRANCISCO Series tied 1-1 12/9/72 N L 68-7 1/26/93 H W 117-7 SAN JOSE STATE Duke leads 1-0 12/31/06 H W 70-1 SANTA CLARA Duke leads 3-0 12/26/70 H W 86-8 12/8/72 N W 69-6 12/29/12 H W 90-7 SETON HALL Duke leads 7-1 12/26/57 N W 69-6 2/23/61 A W 112-7 2/27/71 A W 89-4 4/1/89 N L 78-9 ■ 3/26/92 N W 81-6 11/19/01 N W 80-7 ■ 3/20/04 N W 90-6 11/16/05 H W 93-4 SIENA	Re leads 1-0 2/9/24	Duke leads 1-0 2/9/24 W 38-1 SAN FRANCISCO Series tied 1-1 12/9/72 N L 68-7 1/26/93 H W 117-7 SAN JOSE STATE Duke leads 1-0 12/31/06 H W 70-1 SANTA CLARA Duke leads 3-0 12/26/70 H W 69-6 12/29/12 N W 69-6 12/29/12 H W 90-7 SETON HALL Duke leads 7-1 12/26/57 N W 69-6 12/23/61 A W 112-7 2/23/61 A W 112-7 2/23/61 A W 12-7 2/23/61 A W 12-7 3/26/92 N W 81-6 11/19/01 N W 80-7 11/19/01 N W 90-6 11/16/05 H W 93-4	Re leads 1-0 2/9/24	Duke leads 1-0 2/9/24 W 38-16 SAN FRANCISCO Series tied 1-1 12/9/72 N L 68-72 1/26/93 H W 117-73 SAN JOSE STATE Duke leads 1-0 12/31/06 H W 70-51 SANTA CLARA Duke leads 3-0 12/26/70 H W 86-80 12/8/72 N W 69-65 12/29/12 H W 90-77 SETON HALL Duke leads 7-1 12/26/57 N W 69-62 2/23/61 A W 112-78 2/27/11 A W 89-61 ■ 4/1/89 N L 78-95 ■ 3/26/92 N W 81-69 11/19/01 N W 80-79 ■ 3/20/04 N W 90-62	SAN FRANCISCO	Sample S	Duke leads 1-0 2/9/24 W 38-16 SAN FRANCISCO Series tied 1-1 12/9/72 N L 68-72 1/26/93 H W 117-73 SAN JOSE STATE Duke leads 1-0 12/31/06 H W 70-51 SANTA CLARA Duke leads 3-0 12/26/70 H W 86-80 12/8/72 N W 69-65 12/29/12 H W 90-77 SETON HALL Duke leads 7-1 12/26/57 N W 69-62 2/23/61 A W 112-78 2/27/71 A W 89-61 ■ 4/1/89 N L 78-95 ■ 3/26/92 N W 81-69 11/19/01 N W 80-79 ■ 3/20/04 N W 90-62	Duke leads 1-0 2/9/24 W 38-16 SAN FRANCISCO Series tied 1-1 12/9/72 N L 68-72 1/26/93 H W 117-73 SAN JOSE STATE Duke leads 1-0 12/31/06 H W 70-51 SANTA CLARA Duke leads 3-0 12/26/70 H W 86-80 12/8/72 N W 69-65 12/29/12 H W 90-77 SETON HALL Duke leads 7-1 12/26/57 N W 69-62 2/23/61 A W 112-78 2/27/71 A W 89-61 4/17/89 N L 78-95 4/27/701 N W 80-79 3/26/92 N W 81-69 11/19/01 N W 80-79 3/20/04 N W 90-62	Duke leads 1-0 2/9/24 W 38-16 SAN FRANCISCO Series tied 1-1 12/9/72 N L 68-72 1/26/93 H W 117-73 SAN JOSE STATE Duke leads 1-0 12/31/06 H W 70-51 SANTA CLARA Duke leads 3-0 12/26/70 H W 86-80 12/8/72 N W 69-65 12/29/12 H W 90-77 SETON HALL Duke leads 7-1 12/26/57 N W 69-62 2/23/61 A W 112-78 2/27/71 A W 89-61 4/1/89 N L 78-95 4/1/89 N L 78-95 11/19/01 N W 80-79	Duke leads 1-0 2/9/24 W 38-16 SAN FRANCISCO Series tied 1-1 12/9/72 N L 68-72 1/26/93 H W 117-73 SAN JOSE STATE Duke leads 1-0 12/31/06 H W 70-51 SANTA CLARA Duke leads 3-0 12/26/70 H W 86-80 12/8/72 N W 69-65 12/29/12 H W 90-77 SETON HALL Duke leads 7-1 12/26/57 N W 69-62 2/23/61 A W 112-78 2/27/71 A W 89-61 14//89 N L 78-95 13/26/92 N W 81-69	Duke leads 1-0 2/9/24 W 38-16 SAN FRANCISCO Series tied 1-1 12/9/72 N L 68-72 1/26/93 H W 117-73 SAN JOSE STATE Duke leads 1-0 12/31/06 H W 70-51 SANTA CLARA Duke leads 3-0 12/26/70 H W 86-80 12/8/72 N W 69-65 12/29/12 H W 90-77 SETON HALL Duke leads 7-1 12/26/57 N W 69-62 2/23/61 A W 112-78 2/27/71 A W 89-61
2/9/24 W 38-16 SAN FRANCISCO Series tied 1-1 12/9/72 N L 68-72 1/26/93 H W 117-73 SAN JOSE STATE Duke leads 1-0 12/31/06 H W 70-51 SANTA CLARA Duke leads 3-0 12/26/70 H W 86-80 12/8/72 N W 69-65 12/29/12 H W 90-77 SETON HALL Duke leads 7-1 12/26/57 N W 69-62 2/23/61 A W 112-78 2/27/71 A W 89-61 ■ 4/1/89 N L 78-95 ■ 3/26/92 N W 81-69 11/19/01 N W 80-79 ■ 3/20/04 N W 90-62 11/16/05 H W 93-40	2/9/24 W 38-1 SAN FRANCISCO Series tied 1-1 12/9/72 N L 68-7 1/26/93 H W 117-7 SAN JOSE STATE Duke leads 1-0 12/31/06 H W 70-1 SANTA CLARA Duke leads 3-0 12/26/70 H W 86-8 12/8/72 N W 69-6 12/29/12 H W 90-7 SETON HALL Duke leads 7-1 12/26/57 N W 69-6 2/23/61 A W 112-7 2/27/71 A W 89-4 4/1/89 N L 78-9 3/26/92 N W 81-6 11/19/01 N W 80-7 3/20/04 N W 90-6 11/16/05 H W 93-4 SIENA	2/9/24 W 38-16 N FRANCISCO ries tied 1-1 12/9/72 N L 68-72 1/26/93 H W 117-73 N JOSE STATE ke leads 1-0 12/31/06 H W 70-51 NTA CLARA ke leads 3-0 12/26/70 H W 86-80 12/26/70 H W 90-77 TON HALL ke leads 7-1 12/26/57 N W 69-65 12/29/12 H W 90-77 TON HALL ke leads 7-1 12/26/57 N W 69-62 2/27/71 A W 89-61 4/1/89 N L 78-95 3/26/92 N W 81-69 11/19/01 N W 80-79 3/20/04 N W 90-62 11/16/05 H W 93-40	2/9/24 W 38-1 SAN FRANCISCO Series tied 1-1 12/9/72 N L 68-7 1/26/93 H W 117-7 SAN JOSE STATE Duke leads 1-0 12/31/06 H W 70-1 SANTA CLARA Duke leads 3-0 12/26/70 H W 69-6 12/29/12 N W 90-7 SETON HALL Duke leads 7-1 12/26/57 N W 69-6 12/29/13 A W 112-7 2/27/71 A W 89-1 4/1/89 N L 78-9 3/26/92 N W 81-6 11/19/01 N W 90-6 11/16/05 H W 93-4	2/9/24 W 38-16 N FRANCISCO ries tied 1-1 12/9/72 N L 68-72 1/26/93 H W 117-73 N JOSE STATE ke leads 1-0 12/31/06 H W 70-51 NTA CLARA ke leads 3-0 12/26/70 H W 86-80 12/26/70 H W 90-77 TON HALL ke leads 7-1 12/29/12 H W 90-77 TON HALL ke leads 7-1 12/26/57 N W 69-62 2/27/71 A W 89-61 4/1/89 N L 78-95 3/26/92 N W 81-69 11/19/01 N W 80-79 3/20/04 N W 90-62 11/16/05 H W 93-40	2/9/24 W 38-16 SAN FRANCISCO Series tied 1-1 12/9/72 N L 68-72 1/26/93 H W 117-73 SAN JOSE STATE Duke leads 1-0 12/31/06 H W 70-51 SANTA CLARA Duke leads 3-0 12/26/70 H W 86-80 12/8/72 N W 69-65 12/29/12 H W 90-77 SETON HALL Duke leads 7-1 12/26/57 N W 69-62 2/2/3/61 A W 112-78 2/27/71 A W 89-61 ■ 4/1/89 N L 78-95 ■ 3/26/92 N W 81-69 11/19/01 N W 80-79 ■ 3/20/04 N W 90-62	2/9/24 W 38-16 SAN FRANCISCO Geries tied 1-1 12/9/72 N L 68-72 1/26/93 H W 117-73 SAN JOSE STATE Fluke leads 1-0 12/31/06 H W 70-5 SANTA CLARA Fluke leads 3-0 12/26/70 H W 86-80 12/28/72 N W 69-65 12/29/12 H W 90-77 SETON HALL Fluke leads 7-1 12/26/57 N W 69-62 2/23/61 A W 112-78 2/27/71 A W 89-6 1/4/1/89 N L 78-95 1/8/92 N W 81-66 1/1/9/01 N W 80-75 1/1/9/01 N W 80-75 1/1/9/01 N W 80-62	2/9/24	2/9/24 W 38-16 SAN FRANCISCO Geries tied 1-1 12/9/72 N L 68-72 1/26/93 H W 117-73 SAN JOSE STATE Duke leads 1-0 12/31/06 H W 70-51 SANTA CLARA Duke leads 3-0 12/26/70 H W 86-80 12/8/72 N W 69-65 12/29/12 H W 90-77 SETON HALL Duke leads 7-1 12/26/57 N W 69-62 2/23/61 A W 112-78 2/27/71 A W 89-61 4/1/89 N L 78-95 13/26/92 N W 81-69 11/19/01 N W 80-79 11/19/01 N W 80-79	2/9/24 W 38-16 SAN FRANCISCO Series tied 1-1 12/9/72 N L 68-72 1/26/93 H W 117-73 SAN JOSE STATE Duke leads 1-0 12/31/06 H W 70-51 SANTA CLARA Duke leads 3-0 12/26/70 H W 86-80 12/8/72 N W 69-65 12/29/12 H W 90-77 SETON HALL Duke leads 7-1 12/26/57 N W 69-62 2/23/61 A W 112-78 2/27/71 A W 89-61 4/1/89 N L 78-95 13/26/92 N W 81-69 11/19/01 N W 80-79 3/26/92 N W 81-69 11/19/01 N W 80-79	2/9/24 W 38-16 SAN FRANCISCO Series tied 1-1 12/9/72 N L 68-72 1/26/93 H W 117-73 SAN JOSE STATE Duke leads 1-0 12/31/06 H W 70-51 SANTA CLARA Duke leads 3-0 12/26/70 H W 86-80 12/8/72 N W 69-65 12/29/12 H W 90-77 SETON HALL Duke leads 7-1 12/26/57 N W 69-62 2/23/61 A W 112-78 2/27/71 A W 89-61 4/1/89 N L 78-95 4/1/89 N L 78-95 11/19/01 N W 80-79	2/9/24 W 38-16 SAN FRANCISCO Series tied 1-1 12/9/72 N L 68-72 1/26/93 H W 117-73 SAN JOSE STATE Duke leads 1-0 12/31/06 H W 70-51 SANTA CLARA Duke leads 3-0 12/26/70 H W 86-80 12/8/72 N W 69-65 12/29/12 H W 90-77 SETON HALL Duke leads 7-1 12/26/57 N W 69-62 2/23/61 A W 112-78 2/27/71 A W 89-61 4/1/89 N L 78-95 3/26/92 N W 81-69	2/9/24
SAN FRANCISCO Series tied 1-1 12/9/T2 N L 68-72 1/26/93 H W 117-73 SAN JOSE STATE Duke leads 1-0 12/31/06 H W 70-51 SANTA CLARA Duke leads 3-0 12/26/70 H W 86-80 12/8/72 N W 69-65 12/29/12 H W 90-77 SETON HALL Duke leads 7-1 12/26/57 N W 69-62 2/23/61 A W 112-78 2/27/71 A W 89-61 4/1/89 N L 78-95 3/26/92 N W 81-69 11/1901 N W 80-79 3/20/04 N W 90-62 11/16/05 H W 93-40	SAN FRANCISCO Series tied 1-1 12/9/72 N L 68-7 1/26/93 H W 117-7 SAN JOSE STATE Duke leads 1-0 12/31/06 H W 70-9 SANTA CLARA Duke leads 3-0 12/26/70 H W 86-8 12/8/72 N W 69-6 12/29/12 H W 90-7 SETON HALL Duke leads 7-1 12/26/57 N W 69-6 2/23/61 A W 112-7 2/27/71 A W 89-6 4/1/89 N L 78-9 3/26/92 N W 81-6 11/19/01 N W 80-7 3/20/04 N W 90-6 11/16/05 H W 93-4 SIENA	N FRANCISCO ries tied 1-1 12/9/72 N L 68-72 1/26/93 H W 117-73 N JOSE STATE ke leads 1-0 12/31/06 H W 70-51 NTA CLARA ke leads 3-0 12/26/70 H W 86-80 12/8/72 N W 69-65 12/29/12 H W 90-77 TON HALL ke leads 7-1 12/26/57 N W 69-62 2/23/61 A W 112-78 1/2/6/92 N W 81-69 1/1/19/01 N W 80-79 3/20/04 N W 90-62 11/16/05 H W 93-40 ENA	SAN FRANCISCO Series tied 1-1 12/9/72 N L 68-7 1/26/93 H W 117-7 SAN JOSE STATE Duke leads 1-0 12/31/06 H W 70-1 SANTA CLARA Duke leads 3-0 12/26/70 H W 69-6 12/29/12 N W 69-6 12/29/12 H W 90-7 SETON HALL Duke leads 7-1 12/26/57 N W 69-6 2/23/61 A W 112-7 2/27/71 A W 89-1 4/1/89 N L 78-9 1/1/19/01 N W 80-7 11/19/01 N W 90-6 11/19/01 N W 90-6 11/16/05 H W 93-4	N FRANCISCO ries tied 1-1 12/9/72 N L 68-72 1/26/93 H W 117-73 N JOSE STATE ke leads 1-0 12/31/06 H W 70-51 NTA CLARA ke leads 3-0 12/26/70 H W 86-80 12/8/72 N W 69-65 12/29/12 H W 90-77 TON HALL ke leads 7-1 12/26/57 N W 69-62 2/23/61 A W 112-78 2/27/71 A W 89-61 4/1/89 N L 78-95 3/26/92 N W 81-69 11/19/01 N W 80-79 3/20/04 N W 90-62 11/16/05 H W 93-40	SAN FRANCISCO Series tied 1-1 12/9/72 N L 68-72 1/26/93 H W 117-73 SAN JOSE STATE Duke leads 1-0 12/31/06 H W 70-51 SANTA CLARA Duke leads 3-0 12/26/70 H W 86-80 12/8/72 N W 69-65 12/29/12 H W 90-77 SETON HALL Duke leads 7-1 12/26/57 N W 69-62 2/23/61 A W 112-78 2/27/71 A W 89-61 4/1/89 N L 78-95 3/26/92 N W 81-69 11/19/01 N W 80-79 3/20/04 N W 90-62	SAN FRANCISCO series tied 1-1 12/9/72 N L 68-72 1/26/93 H W 117-73 SAN JOSE STATE Juke leads 1-0 12/31/06 H W 70-5 SANTA CLARA Juke leads 3-0 12/26/70 H W 86-80 12/28/72 N W 69-65 12/29/12 H W 90-77 SETON HALL Juke leads 7-1 12/26/57 N W 69-62 2/23/61 A W 112-78 2/27/71 A W 89-6 1/2/71 A W 89-6 1/4/1/89 N L 78-95 1/1/9/01 N W 80-75 1/1/9/01 N W 80-65 1/1/9/01 N W 80-65 1/1/9/01 N W 80-65 1/1/9/01 N W 80-65	AN FRANCISCO eries tied 1-1 12/9/72 N L 68-72 1/26/93 H W 117-73 AN JOSE STATE tuke leads 1-0 12/31/06 H W 70-51 ANTA CLARA tuke leads 3-0 12/26/70 H W 86-80 12/8/72 N W 69-65 12/29/12 H W 90-77 ETON HALL tuke leads 7-1 12/26/57 N W 69-62 2/23/61 A W 112-78 2/27/71 A W 89-61 14/1/89 N L 78-95 14/1/89 N L 78-95 11/19/01 N W 80-79 11/19/01 N W 80-79 11/19/01 N W 80-79	SAN FRANCISCO Series tied 1-1 12/9/72 N L 68-72 1/26/93 H W 117-73 SAN JOSE STATE Duke leads 1-0 12/31/06 H W 70-51 SANTA CLARA Duke leads 3-0 12/26/70 H W 86-80 12/8/72 N W 69-65 12/29/12 H W 90-77 SETON HALL Duke leads 7-1 12/26/57 N W 69-62 2/23/61 A W 112-78 2/27/71 A W 89-61 4/1/89 N L 78-95 13/26/92 N W 81-69 11/19/01 N W 80-79 11/19/01 N W 80-79	SAN FRANCISCO Series tied 1-1 12/9/72 N L 68-72 1/26/93 H W 117-73 SAN JOSE STATE Duke leads 1-0 12/31/06 H W 70-51 SANTA CLARA Duke leads 3-0 12/26/70 H W 86-80 12/8/72 N W 69-65 12/29/12 H W 90-77 SETON HALL Duke leads 7-1 12/26/57 N W 69-62 2/23/61 A W 112-78 2/27/71 A W 89-61 ■ 4/1/89 N L 78-95 13/26/92 N W 81-69 11/19/01 N W 80-79 ■ 3/20/04 N W 90-62	SAN FRANCISCO Series tied 1-1 12/9/72 N L 68-72 1/26/93 H W 117-73 SAN JOSE STATE Duke leads 1-0 12/31/06 H W 70-51 SANTA CLARA Duke leads 3-0 12/26/70 H W 86-80 12/8/72 N W 69-65 12/29/12 H W 90-77 SETON HALL Duke leads 7-1 12/26/57 N W 69-62 2/23/61 A W 112-78 2/27/71 A W 89-61 4/1/89 N L 78-95 3/26/92 N W 81-69 11/19/01 N W 80-79	SAN FRANCISCO Series tied 1-1 12/9/72 N L 68-72 1/26/93 H W 117-73 SAN JOSE STATE Duke leads 1-0 12/31/06 H W 70-51 SANTA CLARA Duke leads 3-0 12/26/70 H W 86-80 12/26/70 H W 90-77 SETON HALL Duke leads 7-1 12/26/57 N W 69-62 2/23/61 A W 112-78 2/27/71 A W 89-61 4/1/89 N L 78-95 3/26/92 N W 81-69	SAN FRANCISCO Series tied 1-1 12/9/72 N L 68-72 1/26/93 H W 117-73 SAN JOSE STATE Duke leads 1-0 12/31/06 H W 70-51 SANTA CLARA Duke leads 3-0 12/26/70 H W 86-80 12/8/72 N W 69-65 12/29/12 H W 90-77 SETON HALL Duke leads 7-1 12/26/57 N W 69-62 2/23/61 A W 112-78 2/27/71 A W 89-61
SAN FRANCISCO Series tied 1-1 12/9/T2 N L 68-72 1/26/93 H W 117-73 SAN JOSE STATE Duke leads 1-0 12/31/06 H W 70-51 SANTA CLARA Duke leads 3-0 12/26/70 H W 86-80 12/8/72 N W 69-65 12/29/12 H W 90-77 SETON HALL Duke leads 7-1 12/26/57 N W 69-62 2/23/61 A W 112-78 2/27/71 A W 89-61 4/1/89 N L 78-95 3/26/92 N W 81-69 11/1901 N W 80-79 3/20/04 N W 90-62 11/16/05 H W 93-40	SAN FRANCISCO Series tied 1-1 12/9/72 N L 68-7 1/26/93 H W 117-7 SAN JOSE STATE Duke leads 1-0 12/31/06 H W 70-9 SANTA CLARA Duke leads 3-0 12/26/70 H W 86-8 12/8/72 N W 69-6 12/29/12 H W 90-7 SETON HALL Duke leads 7-1 12/26/57 N W 69-6 2/23/61 A W 112-7 2/27/71 A W 89-6 4/1/89 N L 78-9 3/26/92 N W 81-6 11/19/01 N W 80-7 3/20/04 N W 90-6 11/16/05 H W 93-4 SIENA	N FRANCISCO ries tied 1-1 12/9/72 N L 68-72 1/26/93 H W 117-73 N JOSE STATE ke leads 1-0 12/31/06 H W 70-51 NTA CLARA ke leads 3-0 12/26/70 H W 86-80 12/8/72 N W 69-65 12/29/12 H W 90-77 TON HALL ke leads 7-1 12/26/57 N W 69-62 2/23/61 A W 112-78 1/2/6/92 N W 81-69 1/1/19/01 N W 80-79 3/20/04 N W 90-62 11/16/05 H W 93-40 ENA	SAN FRANCISCO Series tied 1-1 12/9/72 N L 68-7 1/26/93 H W 117-7 SAN JOSE STATE Duke leads 1-0 12/31/06 H W 70-1 SANTA CLARA Duke leads 3-0 12/26/70 H W 69-6 12/29/12 N W 69-6 12/29/12 H W 90-7 SETON HALL Duke leads 7-1 12/26/57 N W 69-6 2/23/61 A W 112-7 2/27/71 A W 89-1 4/1/89 N L 78-9 1/1/19/01 N W 80-7 11/19/01 N W 90-6 11/19/01 N W 90-6 11/16/05 H W 93-4	N FRANCISCO ries tied 1-1 12/9/72 N L 68-72 1/26/93 H W 117-73 N JOSE STATE ke leads 1-0 12/31/06 H W 70-51 NTA CLARA ke leads 3-0 12/26/70 H W 86-80 12/8/72 N W 69-65 12/29/12 H W 90-77 TON HALL ke leads 7-1 12/26/57 N W 69-62 2/23/61 A W 112-78 2/27/71 A W 89-61 4/1/89 N L 78-95 3/26/92 N W 81-69 11/19/01 N W 80-79 3/20/04 N W 90-62 11/16/05 H W 93-40	SAN FRANCISCO Series tied 1-1 12/9/72 N L 68-72 1/26/93 H W 117-73 SAN JOSE STATE Duke leads 1-0 12/31/06 H W 70-51 SANTA CLARA Duke leads 3-0 12/26/70 H W 86-80 12/8/72 N W 69-65 12/29/12 H W 90-77 SETON HALL Duke leads 7-1 12/26/57 N W 69-62 2/23/61 A W 112-78 2/27/71 A W 89-61 4/1/89 N L 78-95 3/26/92 N W 81-69 11/19/01 N W 80-79 3/20/04 N W 90-62	SAN FRANCISCO series tied 1-1 12/9/72 N L 68-72 1/26/93 H W 117-73 SAN JOSE STATE Juke leads 1-0 12/31/06 H W 70-5 SANTA CLARA Juke leads 3-0 12/26/70 H W 86-80 12/28/72 N W 69-65 12/29/12 H W 90-77 SETON HALL Juke leads 7-1 12/26/57 N W 69-62 2/23/61 A W 112-78 2/27/71 A W 89-6 1/2/71 A W 89-6 1/4/1/89 N L 78-95 1/1/9/01 N W 80-75 1/1/9/01 N W 80-65 1/1/9/01 N W 80-65 1/1/9/01 N W 80-65 1/1/9/01 N W 80-65	AN FRANCISCO eries tied 1-1 12/9/72 N L 68-72 1/26/93 H W 117-73 AN JOSE STATE tuke leads 1-0 12/31/06 H W 70-51 ANTA CLARA tuke leads 3-0 12/26/70 H W 86-80 12/8/72 N W 69-65 12/29/12 H W 90-77 ETON HALL tuke leads 7-1 12/26/57 N W 69-62 2/23/61 A W 112-78 2/27/71 A W 89-61 14/1/89 N L 78-95 14/1/89 N L 78-95 11/19/01 N W 80-79 11/19/01 N W 80-79 11/19/01 N W 80-79	SAN FRANCISCO Series tied 1-1 12/9/72 N L 68-72 1/26/93 H W 117-73 SAN JOSE STATE Duke leads 1-0 12/31/06 H W 70-51 SANTA CLARA Duke leads 3-0 12/26/70 H W 86-80 12/8/72 N W 69-65 12/29/12 H W 90-77 SETON HALL Duke leads 7-1 12/26/57 N W 69-62 2/23/61 A W 112-78 2/27/71 A W 89-61 4/1/89 N L 78-95 13/26/92 N W 81-69 11/19/01 N W 80-79 11/19/01 N W 80-79	SAN FRANCISCO Series tied 1-1 12/9/72 N L 68-72 1/26/93 H W 117-73 SAN JOSE STATE Duke leads 1-0 12/31/06 H W 70-51 SANTA CLARA Duke leads 3-0 12/26/70 H W 86-80 12/8/72 N W 69-65 12/29/12 H W 90-77 SETON HALL Duke leads 7-1 12/26/57 N W 69-62 2/23/61 A W 112-78 2/27/71 A W 89-61 ■ 4/1/89 N L 78-95 13/26/92 N W 81-69 11/19/01 N W 80-79 ■ 3/20/04 N W 90-62	SAN FRANCISCO Series tied 1-1 12/9/72 N L 68-72 1/26/93 H W 117-73 SAN JOSE STATE Duke leads 1-0 12/31/06 H W 70-51 SANTA CLARA Duke leads 3-0 12/26/70 H W 86-80 12/8/72 N W 69-65 12/29/12 H W 90-77 SETON HALL Duke leads 7-1 12/26/57 N W 69-62 2/23/61 A W 112-78 2/27/71 A W 89-61 4/1/89 N L 78-95 3/26/92 N W 81-69 11/19/01 N W 80-79	SAN FRANCISCO Series tied 1-1 12/9/72 N L 68-72 1/26/93 H W 117-73 SAN JOSE STATE Duke leads 1-0 12/31/06 H W 70-51 SANTA CLARA Duke leads 3-0 12/26/70 H W 86-80 12/26/70 H W 90-77 SETON HALL Duke leads 7-1 12/26/57 N W 69-62 2/23/61 A W 112-78 2/27/71 A W 89-61 4/1/89 N L 78-95 3/26/92 N W 81-69	SAN FRANCISCO Series tied 1-1 12/9/72 N L 68-72 1/26/93 H W 117-73 SAN JOSE STATE Duke leads 1-0 12/31/06 H W 70-51 SANTA CLARA Duke leads 3-0 12/26/70 H W 86-80 12/8/72 N W 69-65 12/29/12 H W 90-77 SETON HALL Duke leads 7-1 12/26/57 N W 69-62 2/23/61 A W 112-78 2/27/71 A W 89-61
Series tied 1-1 12/9/72 N L 68-72 1/26/93 H W 117-73 SAN JOSE STATE Duke leads 1-0 12/31/06 H W 70-51 SANTA CLARA Duke leads 3-0 12/26/70 H W 90-75 12/29/12 H W 90-77 SETON HALL Duke leads 7-1 12/26/57 N W 69-62 2/23/61 A W 112-78 2/27/71 A W 89-61 4/1/89 N L 78-95 3/26/92 N W 81-69 11/19/01 N W 80-79 3/20/04 N W 90-62 11/16/05 H W 93-40	Series tied 1-1 12/9/72 N L 68-7 1/26/93 H W 117-7 SAN JOSE STATE Duke leads 1-0 12/31/06 H W 70-9 SANTA CLARA Duke leads 3-0 12/26/70 H W 69-6 12/29/12 H W 90-7 SETON HALL Duke leads 7-1 12/26/57 N W 69-6 2/23/61 A W 112-7 2/23/61 A W 12-7 2/27/71 A W 89-6 4/1/89 N L 78-9 3/26/92 N W 81-6 11/19/01 N W 80-7 3/20/04 N W 90-6 11/16/05 H W 93-4 SIENA	ries tied 1-1 12/9/72 N L 68-72 1/26/93 H W 117-73 N JOSE STATE ke leads 1-0 12/31/06 H W 70-51 NTA CLARA ke leads 3-0 12/26/70 H W 86-80 12/26/70 H W 90-77 TON HALL ke leads 7-1 12/26/57 N W 69-62 12/23/61 A W 112-78 2/27/71 A W 89-61 4/1/89 N L 78-95 3/26/92 N W 81-69 11/19/01 N W 80-79 3/20/04 N W 90-62 11/16/05 H W 93-40	Series tied 1-1 12/9/72 N L 68-7 1/26/93 H W 117-7 SAN JOSE STATE Duke leads 1-0 12/31/06 H W 70-9 SANTA CLARA Duke leads 3-0 12/26/70 H W 69-6 12/29/12 H W 90-7 SETON HALL Duke leads 7-1 12/26/57 N W 69-6 2/23/61 A W 112-7 2/27/71 A W 89-9 4/1/89 N L 78-9 1/1/19/01 N W 80-7 11/19/01 N W 80-7 11/19/01 N W 90-6 11/16/05 H W 93-4	ries tied 1-1 12/9/72 N L 68-72 1/26/93 H W 117-73 N JOSE STATE ke leads 1-0 12/31/06 H W 70-51 NTA CLARA ke leads 3-0 12/26/70 H W 86-80 12/8/72 N W 69-65 12/29/12 H W 90-77 TON HALL ke leads 7-1 12/26/57 N W 69-62 2/23/61 A W 112-78 2/27/71 A W 89-61 4/1/89 N L 78-95 3/26/92 N W 81-69 11/19/01 N W 80-79 3/20/04 N W 90-62 11/16/05 H W 93-40	Series tied 1-1 12/9/72 N L 68-72 1/26/93 H W 117-73 SAN JOSE STATE Duke leads 1-0 12/31/06 H W 70-51 SANTA CLARA Duke leads 3-0 12/26/70 H W 86-80 12/8/72 N W 69-65 12/29/12 H W 90-77 SETON HALL Duke leads 7-1 12/26/57 N W 69-62 2/23/61 A W 112-78 2/27/71 A W 89-61 ■ 4/1/89 N L 78-95 ■ 3/26/92 N W 81-69 11/19/01 N W 80-79 ■ 3/20/04 N W 90-62	12/26/72	eries tied 1-1 12/9/72 N L 68-72 1/26/93 H W 117-73 AN JOSE STATE Luke leads 1-0 12/31/06 H W 70-51 ANTA CLARA Luke leads 3-0 12/26/70 H W 86-80 12/28/72 N W 69-65 12/29/12 H W 90-77 ETON HALL Luke leads 7-1 12/26/57 N W 69-62 2/23/61 A W 112-78 2/27/71 A W 89-61 1 4/1/89 N L 78-95 1 3/26/92 N W 81-69 1 1/19/01 N W 80-79 1 3/20/04 N W 90-62	SAN JOSE STATE Duke leads 1-0 12/3/70	Series tied 1-1 12/9/72 N L 68-72 1/26/93 H W 117-73 SAN JOSE STATE Duke leads 1-0 12/31/06 H W 70-51 SANTA CLARA Duke leads 3-0 12/26/70 H W 86-80 12/8/72 N W 69-65 12/29/12 H W 90-77 SETON HALL Duke leads 7-1 12/26/57 N W 69-62 2/23/61 A W 112-78 2/27/71 A W 89-61 4/1/89 N L 78-95 3/26/92 N W 81-69 1/1/9/01 N W 80-79 1/19/01 N W 80-79 1/26/67 N W 90-62	Series tied 1-1 12/9/72 N L 68-72 1/26/93 H W 117-73 SAN JOSE STATE Duke leads 1-0 12/31/06 H W 70-51 SANTA CLARA Duke leads 3-0 12/26/70 H W 86-80 12/8/72 N W 69-65 12/29/12 H W 90-77 SETON HALL Duke leads 7-1 12/26/57 N W 69-62 2/23/61 A W 112-78 2/27/71 A W 89-61 4/1/89 N L 78-95 3/26/92 N W 81-69 11/19/01 N W 80-79	Series tied 1-1 12/9/72 N L 68-72 1/26/93 H W 117-73 SAN JOSE STATE Duke leads 1-0 12/31/06 H W 70-51 SANTA CLARA Duke leads 3-0 12/26/70 H W 86-80 12/8/72 N W 69-65 12/29/12 H W 90-77 SETON HALL Duke leads 7-1 12/26/57 N W 69-62 2/23/61 A W 112-78 2/27/71 A W 89-61 4/1/89 N L 78-95 3/26/92 N W 81-69	Series tied 1-1 12/9/72 N L 68-72 1/26/93 H W 117-73 SAN JOSE STATE Duke leads 1-0 12/31/06 H W 70-51 SANTA CLARA Duke leads 3-0 12/26/70 H W 86-80 12/8/72 N W 69-65 12/29/12 H W 90-77 SETON HALL Duke leads 7-1 12/26/57 N W 69-62 2/23/61 A W 112-78 2/27/71 A W 89-61
Series tied 1-1 12/9/72 N L 68-72 1/26/93 H W 117-73 SAN JOSE STATE Duke leads 1-0 12/31/06 H W 70-51 SANTA CLARA Duke leads 3-0 12/26/70 H W 90-75 12/29/12 H W 90-77 SETON HALL Duke leads 7-1 12/26/57 N W 69-62 2/23/61 A W 112-78 2/27/71 A W 89-61 4/1/89 N L 78-95 3/26/92 N W 81-69 11/19/01 N W 80-79 3/20/04 N W 90-62 11/16/05 H W 93-40	Series tied 1-1 12/9/72 N L 68-7 1/26/93 H W 117-7 SAN JOSE STATE Duke leads 1-0 12/31/06 H W 70-9 SANTA CLARA Duke leads 3-0 12/26/70 H W 69-6 12/29/12 H W 90-7 SETON HALL Duke leads 7-1 12/26/57 N W 69-6 2/23/61 A W 112-7 2/23/61 A W 12-7 2/27/71 A W 89-6 4/1/89 N L 78-9 3/26/92 N W 81-6 11/19/01 N W 80-7 3/20/04 N W 90-6 11/16/05 H W 93-4 SIENA	ries tied 1-1 12/9/72 N L 68-72 1/26/93 H W 117-73 N JOSE STATE ke leads 1-0 12/31/06 H W 70-51 NTA CLARA ke leads 3-0 12/26/70 H W 86-80 12/26/70 H W 90-77 TON HALL ke leads 7-1 12/26/57 N W 69-62 12/23/61 A W 112-78 2/27/71 A W 89-61 4/1/89 N L 78-95 3/26/92 N W 81-69 11/19/01 N W 80-79 3/20/04 N W 90-62 11/16/05 H W 93-40	Series tied 1-1 12/9/72 N L 68-7 1/26/93 H W 117-7 SAN JOSE STATE Duke leads 1-0 12/31/06 H W 70-9 SANTA CLARA Duke leads 3-0 12/26/70 H W 69-6 12/29/12 H W 90-7 SETON HALL Duke leads 7-1 12/26/57 N W 69-6 2/23/61 A W 112-7 2/27/71 A W 89-9 4/1/89 N L 78-9 1/1/19/01 N W 80-7 11/19/01 N W 80-7 11/19/01 N W 90-6 11/16/05 H W 93-4	ries tied 1-1 12/9/72 N L 68-72 1/26/93 H W 117-73 N JOSE STATE ke leads 1-0 12/31/06 H W 70-51 NTA CLARA ke leads 3-0 12/26/70 H W 86-80 12/8/72 N W 69-65 12/29/12 H W 90-77 TON HALL ke leads 7-1 12/26/57 N W 69-62 2/23/61 A W 112-78 2/27/71 A W 89-61 4/1/89 N L 78-95 3/26/92 N W 81-69 11/19/01 N W 80-79 3/20/04 N W 90-62 11/16/05 H W 93-40	Series tied 1-1 12/9/72 N L 68-72 1/26/93 H W 117-73 SAN JOSE STATE Duke leads 1-0 12/31/06 H W 70-51 SANTA CLARA Duke leads 3-0 12/26/70 H W 86-80 12/8/72 N W 69-65 12/29/12 H W 90-77 SETON HALL Duke leads 7-1 12/26/57 N W 69-62 2/23/61 A W 112-78 2/27/71 A W 89-61 ■ 4/1/89 N L 78-95 ■ 3/26/92 N W 81-69 11/19/01 N W 80-79 ■ 3/20/04 N W 90-62	12/26/72	eries tied 1-1 12/9/72 N L 68-72 1/26/93 H W 117-73 AN JOSE STATE Luke leads 1-0 12/31/06 H W 70-51 ANTA CLARA Luke leads 3-0 12/26/70 H W 86-80 12/28/72 N W 69-65 12/29/12 H W 90-77 ETON HALL Luke leads 7-1 12/26/57 N W 69-62 2/23/61 A W 112-78 2/27/71 A W 89-61 1 4/1/89 N L 78-95 1 3/26/92 N W 81-69 1 1/19/01 N W 80-79 1 3/20/04 N W 90-62	SAN JOSE STATE Duke leads 1-0 12/3/70	Series tied 1-1 12/9/72 N L 68-72 1/26/93 H W 117-73 SAN JOSE STATE Duke leads 1-0 12/31/06 H W 70-51 SANTA CLARA Duke leads 3-0 12/26/70 H W 86-80 12/8/72 N W 69-65 12/29/12 H W 90-77 SETON HALL Duke leads 7-1 12/26/57 N W 69-62 2/23/61 A W 112-78 2/27/71 A W 89-61 4/1/89 N L 78-95 3/26/92 N W 81-69 1/1/9/01 N W 80-79 1/19/01 N W 80-79 1/26/67 N W 90-62	Series tied 1-1 12/9/72 N L 68-72 1/26/93 H W 117-73 SAN JOSE STATE Duke leads 1-0 12/31/06 H W 70-51 SANTA CLARA Duke leads 3-0 12/26/70 H W 86-80 12/8/72 N W 69-65 12/29/12 H W 90-77 SETON HALL Duke leads 7-1 12/26/57 N W 69-62 2/23/61 A W 112-78 2/27/71 A W 89-61 4/1/89 N L 78-95 3/26/92 N W 81-69 11/19/01 N W 80-79	Series tied 1-1 12/9/72 N L 68-72 1/26/93 H W 117-73 SAN JOSE STATE Duke leads 1-0 12/31/06 H W 70-51 SANTA CLARA Duke leads 3-0 12/26/70 H W 86-80 12/8/72 N W 69-65 12/29/12 H W 90-77 SETON HALL Duke leads 7-1 12/26/57 N W 69-62 2/23/61 A W 112-78 2/27/71 A W 89-61 4/1/89 N L 78-95 3/26/92 N W 81-69	Series tied 1-1 12/9/72 N L 68-72 1/26/93 H W 117-73 SAN JOSE STATE Duke leads 1-0 12/31/06 H W 70-51 SANTA CLARA Duke leads 3-0 12/26/70 H W 86-80 12/8/72 N W 69-65 12/29/12 H W 90-77 SETON HALL Duke leads 7-1 12/26/57 N W 69-62 2/23/61 A W 112-78 2/27/71 A W 89-61
12/9/72 N L 68-72 1/26/93 H W 117-73 SAN JOSE STATE Duke leads 1-0 12/31/06 H W 70-51 SANTA CLARA Duke leads 3-0 12/26/70 H W 86-80 12/26/70 H W 90-77 SETON HALL Duke leads 7-1 12/26/57 N W 69-65 2/27/361 A W 112-78 2/27/71 A W 89-61 ■ 4/1/89 N L 78-95 ■ 3/26/92 N W 81-69 11/19/01 N W 80-79 ■ 3/20/04 N W 90-62 11/16/05 H W 93-40	12/9/72 N L 68-7 1/26/93 H W 117-7 SAN JOSE STATE Duke leads 1-0 12/31/06 H W 70-5 SANTA CLARA Duke leads 3-0 12/26/70 H W 86-8 12/8/72 N W 69-6 12/29/12 H W 90-7 SETON HALL Duke leads 7-1 12/26/57 N W 69-6 2/23/61 A W 112-7 2/27/71 A W 89-0 4/1/89 N L 78-9 ■ 3/26/92 N W 81-6 11/19/01 N W 80-7 ■ 3/20/04 N W 90-6 11/16/05 H W 93-4 SIENA	12/9/72 N L 68-72 1/26/93 H W 117-73 N JOSE STATE ke leads 1-0 12/31/06 H W 70-51 NTA CLARA ke leads 3-0 12/26/70 H W 86-80 12/28/72 N W 69-65 12/29/12 H W 90-77 TON HALL ke leads 7-1 12/26/57 N W 69-62 2/23/61 A W 112-78 2/27/71 A W 89-61 4/1/89 N L 78-95 3/26/92 N W 81-69 11/19/01 N W 80-79 3/20/04 N W 90-62 11/16/05 H W 93-40	12/9/72 N L 68-7 1/26/93 H W 117-7 SAN JOSE STATE Duke leads 1-0 12/31/06 H W 70-1 SANTA CLARA Duke leads 3-0 12/26/70 H W 69-6 12/29/12 H W 90-7 SETON HALL Duke leads 7-1 12/26/57 N W 69-6 2/23/61 A W 112-7 2/27/71 A W 89-1 4/1/89 N L 78-9 3/26/92 N W 81-6 11/19/01 N W 90-6 11/16/05 H W 93-4	12/9/72 N L 68-72 1/26/93 H W 117-73 N JOSE STATE ke leads 1-0 12/31/06 H W 70-51 NTA CLARA ke leads 3-0 12/26/70 H W 86-80 12/26/70 H W 99-77 TON HALL ke leads 7-1 12/26/57 N W 69-62 2/23/61 A W 112-78 2/27/71 A W 89-61 4/1/89 N L 78-95 3/26/92 N W 81-69 11/19/01 N W 80-79 3/20/04 N W 90-62 11/16/05 H W 93-40	12/9/72 N L 68-72 1/26/93 H W 117-73 SAN JOSE STATE Duke leads 1-0 12/31/06 H W 70-51 SANTA CLARA Duke leads 3-0 12/26/70 H W 86-80 12/8/72 N W 69-65 12/29/12 H W 90-77 SETON HALL Duke leads 7-1 12/26/57 N W 69-62 2/23/61 A W 112-78 2/27/11 A W 89-61 4/1/89 N L 78-95 12/29/2 N W 81-69 11/19/01 N W 80-79 11/19/01 N W 80-79	12/9/72 N L 68-72 1/26/93 H W 117-73 SAN JOSE STATE buke leads 1-0 12/31/06 H W 70-5 SANTA CLARA buke leads 3-0 12/26/70 H W 86-80 12/8/72 N W 69-65 12/29/12 H W 90-77 SETON HALL buke leads 7-1 12/26/57 N W 69-62 2/23/61 A W 112-78 2/27/71 A W 89-6 1/23/61 A W 112-78 2/27/71 A W 89-6 1/23/692 N W 81-65 11/19/01 N W 80-79 1/3/26/92 N W 81-65 11/19/01 N W 80-79	12/9/72 N L 68-72 1/26/93 H W 117-73 AN JOSE STATE tuke leads 1-0 12/31/06 H W 70-51 ANTA CLARA tuke leads 3-0 12/26/70 H W 86-80 12/8/72 N W 69-65 12/29/12 H W 90-77 ETON HALL tuke leads 7-1 12/26/57 N W 69-62 2/23/61 A W 112-78 2/27/71 A W 89-61 1/26/92 N W 81-69 11/19/01 N W 80-79 11/19/01 N W 80-79 11/19/01 N W 80-79	12/9/72 N L 68-72 1/26/93 H W 117-73 SAN JOSE STATE Duke leads 1-0 12/31/06 H W 70-51 SANTA CLARA Duke leads 3-0 12/26/70 H W 86-80 12/8/72 N W 69-65 12/29/12 H W 90-77 SETON HALL Duke leads 7-1 12/26/57 N W 69-62 2/23/61 A W 112-78 2/27/71 A W 89-61 ■ 4/1/89 N L 78-95 ■ 3/26/92 N W 81-69 11/19/01 N W 80-79 ■ 3/20/04 N W 90-62	12/9/72 N L 68-72 1/26/93 H W 117-73 SAN JOSE STATE Duke leads 1-0 12/31/06 H W 70-51 SANTA CLARA Duke leads 3-0 12/26/70 H W 86-80 12/8/72 N W 69-65 12/29/12 H W 90-77 SETON HALL Duke leads 7-1 12/26/57 N W 69-62 2/23/61 A W 112-78 2/27/71 A W 89-61 ■ 4/1/89 N L 78-95 3/26/92 N W 81-69 11/19/01 N W 80-79 ■ 3/20/04 N W 90-62	12/9/72 N L 68-72 1/26/93 H W 117-73 SAN JOSE STATE Duke leads 1-0 12/31/06 H W 70-51 SANTA CLARA Duke leads 3-0 12/26/70 H W 86-80 12/8/72 N W 69-65 12/29/12 H W 90-77 SETON HALL Duke leads 7-1 12/26/57 N W 69-62 2/23/61 A W 112-78 2/27/71 A W 89-61 4/1/89 N L 78-95 3/26/92 N W 81-69 11/19/01 N W 80-79	12/9/72 N L 68-72 1/26/93 H W 117-73 SAN JOSE STATE Duke leads 1-0 12/31/06 H W 70-51 SANTA CLARA Duke leads 3-0 12/26/70 H W 86-80 12/8/72 N W 69-65 12/29/12 H W 90-77 SETON HALL Duke leads 7-1 12/26/57 N W 69-62 2/23/61 A W 112-78 2/27/71 A W 89-61 2/27/71 A W 89-61 4/1/89 N L 78-95 3/26/92 N W 81-69	12/9/72 N L 68-72 1/26/93 H W 117-73 SAN JOSE STATE Duke leads 1-0 12/31/06 H W 70-51 SANTA CLARA Duke leads 3-0 12/26/70 H W 86-80 12/8/72 N W 69-65 12/29/12 H W 90-77 SETON HALL Duke leads 7-1 12/26/57 N W 69-62 2/23/61 A W 112-78 2/27/71 A W 89-61
12/9/72 N L 68-72 1/26/93 H W 117-73 SAN JOSE STATE Duke leads 1-0 12/31/06 H W 70-51 SANTA CLARA Duke leads 3-0 12/26/70 H W 86-80 12/26/70 H W 90-77 SETON HALL Duke leads 7-1 12/26/57 N W 69-65 2/27/361 A W 112-78 2/27/71 A W 89-61 ■ 4/1/89 N L 78-95 ■ 3/26/92 N W 81-69 11/19/01 N W 80-79 ■ 3/20/04 N W 90-62 11/16/05 H W 93-40	12/9/72 N L 68-7 1/26/93 H W 117-7 SAN JOSE STATE Duke leads 1-0 12/31/06 H W 70-5 SANTA CLARA Duke leads 3-0 12/26/70 H W 86-8 12/8/72 N W 69-6 12/29/12 H W 90-7 SETON HALL Duke leads 7-1 12/26/57 N W 69-6 2/23/61 A W 112-7 2/27/71 A W 89-0 4/1/89 N L 78-9 ■ 3/26/92 N W 81-6 11/19/01 N W 80-7 ■ 3/20/04 N W 90-6 11/16/05 H W 93-4 SIENA	12/9/72 N L 68-72 1/26/93 H W 117-73 N JOSE STATE ke leads 1-0 12/31/06 H W 70-51 NTA CLARA ke leads 3-0 12/26/70 H W 86-80 12/28/72 N W 69-65 12/29/12 H W 90-77 TON HALL ke leads 7-1 12/26/57 N W 69-62 2/23/61 A W 112-78 2/27/71 A W 89-61 4/1/89 N L 78-95 3/26/92 N W 81-69 11/19/01 N W 80-79 3/20/04 N W 90-62 11/16/05 H W 93-40	12/9/72 N L 68-7 1/26/93 H W 117-7 SAN JOSE STATE Duke leads 1-0 12/31/06 H W 70-1 SANTA CLARA Duke leads 3-0 12/26/70 H W 69-6 12/29/12 H W 90-7 SETON HALL Duke leads 7-1 12/26/57 N W 69-6 2/23/61 A W 112-7 2/27/71 A W 89-1 4/1/89 N L 78-9 3/26/92 N W 81-6 11/19/01 N W 90-6 11/16/05 H W 93-4	12/9/72 N L 68-72 1/26/93 H W 117-73 N JOSE STATE ke leads 1-0 12/31/06 H W 70-51 NTA CLARA ke leads 3-0 12/26/70 H W 86-80 12/26/70 H W 99-77 TON HALL ke leads 7-1 12/26/57 N W 69-62 2/23/61 A W 112-78 2/27/71 A W 89-61 4/1/89 N L 78-95 3/26/92 N W 81-69 11/19/01 N W 80-79 3/20/04 N W 90-62 11/16/05 H W 93-40	12/9/72 N L 68-72 1/26/93 H W 117-73 SAN JOSE STATE Duke leads 1-0 12/31/06 H W 70-51 SANTA CLARA Duke leads 3-0 12/26/70 H W 86-80 12/8/72 N W 69-65 12/29/12 H W 90-77 SETON HALL Duke leads 7-1 12/26/57 N W 69-62 2/23/61 A W 112-78 2/27/11 A W 89-61 4/1/89 N L 78-95 12/29/2 N W 81-69 11/19/01 N W 80-79 11/19/01 N W 80-79	12/9/72 N L 68-72 1/26/93 H W 117-73 SAN JOSE STATE buke leads 1-0 12/31/06 H W 70-5 SANTA CLARA buke leads 3-0 12/26/70 H W 86-80 12/8/72 N W 69-65 12/29/12 H W 90-77 SETON HALL buke leads 7-1 12/26/57 N W 69-62 2/23/61 A W 112-78 2/27/71 A W 89-6 1/23/61 A W 112-78 2/27/71 A W 89-6 1/23/692 N W 81-65 11/19/01 N W 80-79 1/3/26/92 N W 81-65 11/19/01 N W 80-79	12/9/72 N L 68-72 1/26/93 H W 117-73 AN JOSE STATE tuke leads 1-0 12/31/06 H W 70-51 ANTA CLARA tuke leads 3-0 12/26/70 H W 86-80 12/8/72 N W 69-65 12/29/12 H W 90-77 ETON HALL tuke leads 7-1 12/26/57 N W 69-62 2/23/61 A W 112-78 2/27/71 A W 89-61 1/26/92 N W 81-69 11/19/01 N W 80-79 11/19/01 N W 80-79 11/19/01 N W 80-79	12/9/72 N L 68-72 1/26/93 H W 117-73 SAN JOSE STATE Duke leads 1-0 12/31/06 H W 70-51 SANTA CLARA Duke leads 3-0 12/26/70 H W 86-80 12/8/72 N W 69-65 12/29/12 H W 90-77 SETON HALL Duke leads 7-1 12/26/57 N W 69-62 2/23/61 A W 112-78 2/27/71 A W 89-61 ■ 4/1/89 N L 78-95 ■ 3/26/92 N W 81-69 11/19/01 N W 80-79 ■ 3/20/04 N W 90-62	12/9/72 N L 68-72 1/26/93 H W 117-73 SAN JOSE STATE Duke leads 1-0 12/31/06 H W 70-51 SANTA CLARA Duke leads 3-0 12/26/70 H W 86-80 12/8/72 N W 69-65 12/29/12 H W 90-77 SETON HALL Duke leads 7-1 12/26/57 N W 69-62 2/23/61 A W 112-78 2/27/71 A W 89-61 ■ 4/1/89 N L 78-95 3/26/92 N W 81-69 11/19/01 N W 80-79 ■ 3/20/04 N W 90-62	12/9/72 N L 68-72 1/26/93 H W 117-73 SAN JOSE STATE Duke leads 1-0 12/31/06 H W 70-51 SANTA CLARA Duke leads 3-0 12/26/70 H W 86-80 12/8/72 N W 69-65 12/29/12 H W 90-77 SETON HALL Duke leads 7-1 12/26/57 N W 69-62 2/23/61 A W 112-78 2/27/71 A W 89-61 4/1/89 N L 78-95 3/26/92 N W 81-69 11/19/01 N W 80-79	12/9/72 N L 68-72 1/26/93 H W 117-73 SAN JOSE STATE Duke leads 1-0 12/31/06 H W 70-51 SANTA CLARA Duke leads 3-0 12/26/70 H W 86-80 12/8/72 N W 69-65 12/29/12 H W 90-77 SETON HALL Duke leads 7-1 12/26/57 N W 69-62 2/23/61 A W 112-78 2/27/71 A W 89-61 2/27/71 A W 89-61 4/1/89 N L 78-95 3/26/92 N W 81-69	12/9/72 N L 68-72 1/26/93 H W 117-73 SAN JOSE STATE Duke leads 1-0 12/31/06 H W 70-51 SANTA CLARA Duke leads 3-0 12/26/70 H W 86-80 12/8/72 N W 69-65 12/29/12 H W 90-77 SETON HALL Duke leads 7-1 12/26/57 N W 69-62 2/23/61 A W 112-78 2/27/71 A W 89-61
1/26/93 H W 117-73 SAN JOSE STATE Duke leads 1-0 12/31/06 H W 70-51 SANTA CLARA Duke leads 3-0 12/26/70 H W 86-80 12/8/72 N W 69-65 12/29/12 H W 90-77 SETON HALL Duke leads 7-1 12/26/57 N W 69-62 2/23/61 A W 112-78 2/27/71 A W 89-61 4/1/89 N L 78-95 3/26/92 N W 81-69 11/9/01 N W 80-79 3/20/04 N W 90-62 11/16/05 H W 93-40	1/26/93 H W 117-7 SAN JOSE STATE Duke leads 1-0 12/31/06 H W 70-9 SANTA CLARA Duke leads 3-0 12/26/70 H W 86-8 12/8/72 N W 69-6 12/29/12 H W 90-7 SETON HALL Duke leads 7-1 12/26/57 N W 69-6 2/23/61 A W 112-7 2/27/71 A W 89-9 4/1/89 N L 78-9 3/26/92 N W 81-6 11/19/01 N W 80-7 11/19/01 N W 80-7 3/20/04 N W 90-6 11/16/05 H W 93-4	1/26/93 H W 117-73 N JOSE STATE ke leads 1-0 12/31/06 H W 70-51 NTA CLARA ke leads 3-0 12/26/70 H W 86-80 12/26/70 H W 90-77 TON HALL ke leads 7-1 12/26/57 N W 69-62 2/23/61 A W 112-78 2/23/61 A W 12-78 2/23/61 A W 89-61 4/1/89 N L 78-95 3/26/92 N W 81-69 11/9/01 N W 80-79 3/20/04 N W 90-62 11/16/05 H W 93-40	1/26/93 H W 117-1 SAN JOSE STATE Duke leads 1-0 12/31/06 H W 70-1 SANTA CLARA Duke leads 3-0 12/26/70 H W 86-8 12/8/72 N W 69-6 12/29/12 H W 90-7 SETON HALL Duke leads 7-1 12/26/57 N W 69-6 2/23/61 A W 112-7 2/23/61 A W 12-7 2/27/71 A W 89-1 4/1/89 N L 78-9 3/26/92 N W 81-6 11/19/01 N W 90-6 11/16/05 H W 93-4	1/26/93 H W 117-73 N JOSE STATE ke leads 1-0 12/31/06 H W 70-51 NTA CLARA ke leads 3-0 12/26/70 H W 86-80 12/28/72 N W 69-65 12/29/12 H W 90-77 TON HALL ke leads 7-1 12/26/57 N W 69-62 2/23/61 A W 112-78 2/27/71 A W 89-61 4/1/89 N L 78-95 3/26/92 N W 81-69 11/19/01 N W 80-79 3/20/04 N W 90-62 11/16/05 H W 93-40	1/26/93 H W 117-73 SAN JOSE STATE Duke leads 1-0 12/31/06 H W 70-51 SANTA CLARA Duke leads 3-0 12/26/70 H W 86-80 12/8/72 N W 69-65 12/29/12 H W 90-77 SETON HALL Duke leads 7-1 12/26/57 N W 69-62 2/23/61 A W 112-78 2/27/71 A W 89-61 4/1/89 N L 78-95 1/26/92 N W 81-69 1/1/9/01 N W 80-79 3/20/04 N W 90-62	1/26/93 H W 117-73 SAN JOSE STATE buke leads 1-0 12/31/06 H W 70-5 SANTA CLARA buke leads 3-0 12/26/70 H W 86-80 12/26/70 H W 90-77 SETON HALL buke leads 7-1 12/26/57 N W 69-62 2/23/61 A W 112-78 2/27/71 A W 89-6 1/41/89 N L 78-95 1/19/01 N W 80-79 1/19/01 N W 80-79 1/19/01 N W 90-62	1/26/93 H W 117-73 AN JOSE STATE tuke leads 1-0 12/31/06 H W 70-51 ANTA CLARA tuke leads 3-0 12/26/70 H W 86-80 12/29/12 N W 69-65 12/29/12 H W 90-77 AETON HALL tuke leads 7-1 12/26/57 N W 69-62 2/23/61 A W 112-78 2/27/71 A W 89-61 1/41/89 N L 78-95 1/19/01 N W 80-79 1/19/01 N W 80-79 1/20/04 N W 90-62	1/26/93 H W 117-73 SAN JOSE STATE Duke leads 1-0 12/31/06 H W 70-51 SANTA CLARA Duke leads 3-0 12/26/70 H W 86-80 12/8/72 N W 69-65 12/29/12 H W 90-77 SETON HALL Duke leads 7-1 12/26/57 N W 69-62 2/23/61 A W 112-78 2/27/71 A W 89-61 4/1/89 N L 78-95 1/19/01 N W 81-69 1/19/01 N W 80-79 1/19/01 N W 80-69 1/20/04 N W 90-62	1/26/93 H W 117-73 SAN JOSE STATE Duke leads 1-0 12/31/06 H W 70-51 SANTA CLARA Duke leads 3-0 12/26/70 H W 86-80 12/8/72 N W 69-65 12/29/12 H W 90-77 SETON HALL Duke leads 7-1 12/26/57 N W 69-62 2/23/61 A W 112-78 2/27/71 A W 89-61 ■ 4/1/89 N L 78-95 ■ 3/26/92 N W 81-69 11/19/01 N W 80-79 ■ 3/20/04 N W 90-62	1/26/93 H W 117-73 SAN JOSE STATE Duke leads 1-0 12/31/06 H W 70-51 SANTA CLARA Duke leads 3-0 12/26/70 H W 86-80 12/8/72 N W 69-65 12/29/12 H W 90-77 SETON HALL Duke leads 7-1 12/26/57 N W 69-62 2/23/61 A W 112-78 2/27/71 A W 89-61 4/1/89 N L 78-95 3/26/92 N W 81-69 11/19/01 N W 80-79	1/26/93 H W 117-73 SAN JOSE STATE Duke leads 1-0 12/31/06 H W 70-51 SANTA CLARA Duke leads 3-0 12/26/70 H W 86-80 12/8/72 N W 69-65 12/29/12 H W 90-77 SETON HALL Duke leads 7-1 12/26/57 N W 69-62 2/23/61 A W 112-78 2/27/71 A W 89-61 4/1/89 N L 78-95 3/26/92 N W 81-69	1/26/93 H W 117-73 SAN JOSE STATE Duke leads 1-0 12/31/06 H W 70-51 SANTA CLARA Duke leads 3-0 12/26/70 H W 86-80 12/8/72 N W 69-65 12/29/12 H W 90-77 SETON HALL Duke leads 7-1 12/26/57 N W 69-62 2/23/61 A W 112-78 2/27/71 A W 89-61
SAN JOSE STATE Duke leads 1-0 12/31/06 H W 70-51 SANTA CLARA Duke leads 3-0 12/26/70 H W 86-80 12/8/72 N W 69-65 12/29/12 H W 90-77 SETON HALL Duke leads 7-1 12/26/57 N W 69-62 2/23/61 A W 112-78 2/27/71 A W 89-61 4/1/89 N L 78-95 3/26/92 N W 81-69 11/19/01 N W 80-79 3/20/04 N W 90-62 11/16/05 H W 93-40	SAN JOSE STATE Duke leads 1-0 12/31/06 H W 70-9 SANTA CLARA Duke leads 3-0 12/26/70 H W 86-8 12/8/72 N W 69-6 12/29/12 H W 90-7 SETON HALL Duke leads 7-1 12/26/57 N W 69-6 2/23/61 A W 112-7 2/27/71 A W 89-6 4/1/89 N L 78-9 3/26/92 N W 81-6 11/19/01 N W 80-7 3/20/04 N W 90-6 11/16/05 H W 93-4 SIENA	N JOSE STATE ke leads 1-0 12/31/06 H W 70-51 NTA CLARA ke leads 3-0 12/26/70 H W 86-80 12/8/72 N W 69-65 12/29/12 H W 90-77 TON HALL ke leads 7-1 12/26/57 N W 69-62 2/23/61 A W 112-78 2/27/71 A W 89-61 4/1/89 N L 78-95 3/26/92 N W 81-69 11/19/01 N W 80-79 3/20/04 N W 90-62 11/16/05 H W 93-40	SAN JOSE STATE Duke leads 1-0 12/31/06 H W 70-1 SANTA CLARA Duke leads 3-0 12/26/70 H W 69-6 12/29/12 N W 69-6 12/29/12 H W 90-7 SETON HALL Duke leads 7-1 12/26/57 N W 69-6 2/23/61 A W 112-1 2/27/71 A W 89-1 4/1/89 N L 78-9 11/19/01 N W 80-7 11/19/01 N W 80-7 3/20/04 N W 90-6 11/16/05 H W 93-4	N JOSE STATE ke leads 1-0 12/31/06 H W 70-51 NTA CLARA ke leads 3-0 12/26/70 H W 86-80 12/8/72 N W 69-65 12/29/12 H W 90-77 TON HALL ke leads 7-1 12/26/57 N W 69-62 2/23/61 A W 112-78 2/27/71 A W 89-61 4/1/89 N L 78-95 3/26/92 N W 81-69 11/19/01 N W 80-79 3/20/04 N W 90-62 11/16/05 H W 93-40	SAN JOSE STATE Duke leads 1-0 12/31/06 H W 70-51 SANTA CLARA Duke leads 3-0 12/26/70 H W 86-80 12/8/72 N W 69-65 12/29/12 H W 90-77 SETON HALL Duke leads 7-1 12/26/57 N W 69-62 2/23/61 A W 112-78 2/27/71 A W 89-61 4/1/89 N L 78-95 4/1/89 N W 81-69 11/19/01 N W 80-79 11/19/01 N W 80-79	SAN JOSE STATE Juke leads 1-0 12/31/06 H W 70-5 SANTA CLARA Juke leads 3-0 12/26/70 H W 86-80 12/8/72 N W 69-65 12/29/12 H W 90-77 SETON HALL Juke leads 7-1 12/26/57 N W 69-62 2/23/61 A W 112-78 2/27/71 A W 89-6 1/4/1/89 N L 78-95 1/1/9/01 N W 80-75 1/1/9/01 N W 80-75 1/3/26/92 N W 81-66 1/1/9/01 N W 80-75	AN JOSE STATE Luke leads 1-0 12/31/06 H W 70-51 ANTA CLARA Luke leads 3-0 12/26/70 H W 86-80 12/28/72 N W 69-65 12/29/12 H W 90-77 ETON HALL Luke leads 7-1 12/26/57 N W 69-62 2/23/61 A W 112-78 2/27/71 A W 89-61 1.4/1/89 N L 78-95 1.3/26/92 N W 81-69 1.1/19/01 N W 80-79 1.3/20/04 N W 90-62	SAN JOSE STATE Duke leads 1-0 12/31/06 H W 70-51 SANTA CLARA Duke leads 3-0 12/26/70 H W 86-80 12/8/72 N W 69-65 12/29/12 H W 90-77 SETON HALL Duke leads 7-1 12/26/57 N W 69-62 2/23/61 A W 112-78 2/27/71 A W 89-61 4/1/89 N L 78-95 3/26/92 N W 81-69 11/19/01 N W 80-79 11/19/01 N W 80-79	SAN JOSE STATE Duke leads 1-0 12/31/06	SAN JOSE STATE Duke leads 1-0 12/31/06	SAN JOSE STATE Duke leads 1-0 12/31/06	SAN JOSE STATE Duke leads 1-0 12/31/06 H W 70-51 SANTA CLARA Duke leads 3-0 12/26/70 H W 86-80 12/8/72 N W 69-65 12/29/12 H W 90-77 SETON HALL Duke leads 7-1 12/26/57 N W 69-62 2/23/61 A W 112-78 2/27/71 A W 89-61
Duke leads 1-0 12/31/06 H W 70-51 SANTA CLARA Duke leads 3-0 12/26/70 H W 86-80 12/8/72 N W 69-65 12/29/12 H W 90-77 SETON HALL Duke leads 7-1 12/26/57 N W 69-62 2/23/61 A W 112-78 2/27/71 A W 89-61 ■ 4/1/89 N L 78-95 ■ 3/26/92 N W 81-69 11/1900 N W 90-62 11/16/05 H W 93-40	Duke leads 1-0 12/31/06 H W 70-1 SANTA CLARA Duke leads 3-0 12/26/70 H W 69-6 12/29/12 N W 69-6 12/29/12 H W 90-7 SETON HALL Duke leads 7-1 12/26/57 N W 69-6 2/23/61 A W 112-7 2/27/71 A W 89-6 4/1/89 N L 78-9 3/26/92 N W 81-6 11/19/01 N W 80-7 3/20/04 N W 90-6 11/16/05 H W 93-4	ke leads 1-0 12/31/06 H W 70-51 NTA CLARA ke leads 3-0 12/26/70 H W 86-80 12/8/72 N W 69-65 12/29/12 H W 90-77 TON HALL ke leads 7-1 12/26/57 N W 69-62 2/23/61 A W 112-78 2/27/71 A W 89-61 4/1/89 N L 78-95 3/26/92 N W 81-69 11/19/01 N W 80-79 3/20/04 N W 90-62 11/16/05 H W 93-40	Duke leads 1-0 12/31/06 H W 70-1 SANTA CLARA Duke leads 3-0 12/26/70 H W 69-6 12/8/72 N W 69-6 12/29/12 H W 90-7 SETON HALL Duke leads 7-1 12/26/57 N W 69-6 2/23/61 A W 112-7 2/27/71 A W 89-1 3/26/92 N W 81-6 11/19/01 N 80-7 3/20/04 N W 90-6 11/16/05 H W 93-4	ke leads 1-0 12/31/06 H W 70-51 NTA CLARA ke leads 3-0 12/26/70 H W 86-80 12/8/72 N W 69-65 12/29/12 H W 90-77 TON HALL ke leads 7-1 12/26/57 N W 69-62 2/23/61 A W 112-78 2/27/71 A W 89-61 4/1/89 N L 78-95 3/26/92 N W 81-69 11/19/01 N W 80-79 3/20/04 N W 90-62 11/16/05 H W 93-40	Duke leads 1-0 12/31/06 H W 70-51 SANTA CLARA Duke leads 3-0 12/26/70 H W 86-80 12/8/72 N W 69-65 12/29/12 H W 90-77 SETON HALL Duke leads 7-1 12/26/57 N W 69-62 2/23/61 A W 112-78 2/27/71 A W 89-61 ■ 4/1/89 N L 78-95 ■ 3/26/92 N W 81-69 11/19/01 N W 80-79 ■ 3/20/04 N W 90-62	12/23 /06	12/23 /06	Duke leads 1-0 12/31/06 H W 70-51 SANTA CLARA Duke leads 3-0 12/26/70 H W 86-80 12/8/72 N W 69-65 12/29/12 H W 90-77 SETON HALL Duke leads 7-1 12/26/57 N W 69-62 2/23/61 A W 112-78 2/27/71 A W 89-61 4/1/89 N L 78-95 13/26/92 N W 81-69 11/19/01 N W 80-79 3/26/92 N W 80-79 11/19/01 N W 80-79	Duke leads 1-0 12/31/06 H W 70-51 SANTA CLARA Duke leads 3-0 12/26/70 H W 86-80 12/8/72 N W 69-65 12/29/12 H W 90-77 SETON HALL Duke leads 7-1 12/26/57 N W 69-62 2/23/61 A W 112-78 2/27/71 A W 89-61 4/1/89 N L 78-95 3/26/92 N W 81-69 11/19/01 N W 80-79 3/20/04 N W 90-62	Duke leads 1-0 12/31/06 H W 70-51 SANTA CLARA Duke leads 3-0 12/26/70 H W 86-80 12/8/72 N W 69-65 12/29/12 H W 90-77 SETON HALL Duke leads 7-1 12/26/57 N W 69-62 2/23/61 A W 112-78 2/27/71 A W 89-61 4/1/89 N L 78-95 3/26/92 N W 81-69 11/19/01 N W 80-79	Duke leads 1-0 12/31/06 H W 70-51 SANTA CLARA Duke leads 3-0 12/26/70 H W 86-80 12/8/72 N W 69-65 12/29/12 H W 90-77 SETON HALL Duke leads 7-1 12/26/57 N W 69-62 2/23/61 A W 112-78 2/27/71 A W 89-61 ■ 4/1/89 N L 78-95 ■ 3/26/92 N W 81-69	Duke leads 1-0 12/31/06 H W 70-51 SANTA CLARA Duke leads 3-0 12/26/70 H W 86-80 12/8/72 N W 69-65 12/29/12 H W 90-77 SETON HALL Duke leads 7-1 12/26/57 N W 69-62 2/23/61 A W 112-78 2/27/71 A W 89-61
Duke leads 1-0 12/31/06 H W 70-51 SANTA CLARA Duke leads 3-0 12/26/70 H W 86-80 12/8/72 N W 69-65 12/29/12 H W 90-77 SETON HALL Duke leads 7-1 12/26/57 N W 69-62 2/23/61 A W 112-78 2/27/71 A W 89-61 ■ 4/1/89 N L 78-95 ■ 3/26/92 N W 81-69 11/1900 N W 90-62 11/16/05 H W 93-40	Duke leads 1-0 12/31/06 H W 70-1 SANTA CLARA Duke leads 3-0 12/26/70 H W 69-6 12/29/12 N W 69-6 12/29/12 H W 90-7 SETON HALL Duke leads 7-1 12/26/57 N W 69-6 2/23/61 A W 112-7 2/27/71 A W 89-6 4/1/89 N L 78-9 3/26/92 N W 81-6 11/19/01 N W 80-7 3/20/04 N W 90-6 11/16/05 H W 93-4	ke leads 1-0 12/31/06 H W 70-51 NTA CLARA ke leads 3-0 12/26/70 H W 86-80 12/8/72 N W 69-65 12/29/12 H W 90-77 TON HALL ke leads 7-1 12/26/57 N W 69-62 2/23/61 A W 112-78 2/27/71 A W 89-61 4/1/89 N L 78-95 3/26/92 N W 81-69 11/19/01 N W 80-79 3/20/04 N W 90-62 11/16/05 H W 93-40	Duke leads 1-0 12/31/06 H W 70-1 SANTA CLARA Duke leads 3-0 12/26/70 H W 69-6 12/8/72 N W 69-6 12/29/12 H W 90-7 SETON HALL Duke leads 7-1 12/26/57 N W 69-6 2/23/61 A W 112-7 2/27/71 A W 89-1 3/26/92 N W 81-6 11/19/01 N 80-7 3/20/04 N W 90-6 11/16/05 H W 93-4	ke leads 1-0 12/31/06 H W 70-51 NTA CLARA ke leads 3-0 12/26/70 H W 86-80 12/8/72 N W 69-65 12/29/12 H W 90-77 TON HALL ke leads 7-1 12/26/57 N W 69-62 2/23/61 A W 112-78 2/27/71 A W 89-61 4/1/89 N L 78-95 3/26/92 N W 81-69 11/19/01 N W 80-79 3/20/04 N W 90-62 11/16/05 H W 93-40	Duke leads 1-0 12/31/06 H W 70-51 SANTA CLARA Duke leads 3-0 12/26/70 H W 86-80 12/8/72 N W 69-65 12/29/12 H W 90-77 SETON HALL Duke leads 7-1 12/26/57 N W 69-62 2/23/61 A W 112-78 2/27/71 A W 89-61 ■ 4/1/89 N L 78-95 ■ 3/26/92 N W 81-69 11/19/01 N W 80-79 ■ 3/20/04 N W 90-62	12/23 /06	12/23 /06	Duke leads 1-0 12/31/06 H W 70-51 SANTA CLARA Duke leads 3-0 12/26/70 H W 86-80 12/8/72 N W 69-65 12/29/12 H W 90-77 SETON HALL Duke leads 7-1 12/26/57 N W 69-62 2/23/61 A W 112-78 2/27/71 A W 89-61 4/1/89 N L 78-95 13/26/92 N W 81-69 11/19/01 N W 80-79 3/26/92 N W 80-79 11/19/01 N W 80-79	Duke leads 1-0 12/31/06 H W 70-51 SANTA CLARA Duke leads 3-0 12/26/70 H W 86-80 12/8/72 N W 69-65 12/29/12 H W 90-77 SETON HALL Duke leads 7-1 12/26/57 N W 69-62 2/23/61 A W 112-78 2/27/71 A W 89-61 4/1/89 N L 78-95 3/26/92 N W 81-69 11/19/01 N W 80-79 3/20/04 N W 90-62	Duke leads 1-0 12/31/06 H W 70-51 SANTA CLARA Duke leads 3-0 12/26/70 H W 86-80 12/8/72 N W 69-65 12/29/12 H W 90-77 SETON HALL Duke leads 7-1 12/26/57 N W 69-62 2/23/61 A W 112-78 2/27/71 A W 89-61 4/1/89 N L 78-95 3/26/92 N W 81-69 11/19/01 N W 80-79	Duke leads 1-0 12/31/06 H W 70-51 SANTA CLARA Duke leads 3-0 12/26/70 H W 86-80 12/8/72 N W 69-65 12/29/12 H W 90-77 SETON HALL Duke leads 7-1 12/26/57 N W 69-62 2/23/61 A W 112-78 2/27/71 A W 89-61 ■ 4/1/89 N L 78-95 ■ 3/26/92 N W 81-69	Duke leads 1-0 12/31/06 H W 70-51 SANTA CLARA Duke leads 3-0 12/26/70 H W 86-80 12/8/72 N W 69-65 12/29/12 H W 90-77 SETON HALL Duke leads 7-1 12/26/57 N W 69-62 2/23/61 A W 112-78 2/27/71 A W 89-61
Duke leads 1-0 12/31/06 H W 70-51 SANTA CLARA Duke leads 3-0 12/26/70 H W 86-80 12/8/72 N W 69-65 12/29/12 H W 90-77 SETON HALL Duke leads 7-1 12/26/57 N W 69-62 2/23/61 A W 112-78 2/27/71 A W 89-61 ■ 4/1/89 N L 78-95 ■ 3/26/92 N W 81-69 11/1900 N W 90-62 11/16/05 H W 93-40	Duke leads 1-0 12/31/06 H W 70-1 SANTA CLARA Duke leads 3-0 12/26/70 H W 69-6 12/29/12 N W 69-6 12/29/12 H W 90-7 SETON HALL Duke leads 7-1 12/26/57 N W 69-6 2/23/61 A W 112-7 2/27/71 A W 89-6 4/1/89 N L 78-9 3/26/92 N W 81-6 11/19/01 N W 80-7 3/20/04 N W 90-6 11/16/05 H W 93-4	ke leads 1-0 12/31/06 H W 70-51 NTA CLARA ke leads 3-0 12/26/70 H W 86-80 12/8/72 N W 69-65 12/29/12 H W 90-77 TON HALL ke leads 7-1 12/26/57 N W 69-62 2/23/61 A W 112-78 2/27/71 A W 89-61 4/1/89 N L 78-95 3/26/92 N W 81-69 11/19/01 N W 80-79 3/20/04 N W 90-62 11/16/05 H W 93-40	Duke leads 1-0 12/31/06 H W 70-1 SANTA CLARA Duke leads 3-0 12/26/70 H W 69-6 12/8/72 N W 69-6 12/29/12 H W 90-7 SETON HALL Duke leads 7-1 12/26/57 N W 69-6 2/23/61 A W 112-7 2/27/71 A W 89-1 3/26/92 N W 81-6 11/19/01 N 80-7 3/20/04 N W 90-6 11/16/05 H W 93-4	ke leads 1-0 12/31/06 H W 70-51 NTA CLARA ke leads 3-0 12/26/70 H W 86-80 12/8/72 N W 69-65 12/29/12 H W 90-77 TON HALL ke leads 7-1 12/26/57 N W 69-62 2/23/61 A W 112-78 2/27/71 A W 89-61 4/1/89 N L 78-95 3/26/92 N W 81-69 11/19/01 N W 80-79 3/20/04 N W 90-62 11/16/05 H W 93-40	Duke leads 1-0 12/31/06 H W 70-51 SANTA CLARA Duke leads 3-0 12/26/70 H W 86-80 12/8/72 N W 69-65 12/29/12 H W 90-77 SETON HALL Duke leads 7-1 12/26/57 N W 69-62 2/23/61 A W 112-78 2/27/71 A W 89-61 ■ 4/1/89 N L 78-95 ■ 3/26/92 N W 81-69 11/19/01 N W 80-79 ■ 3/20/04 N W 90-62	12/23 /06	12/23 /06	Duke leads 1-0 12/31/06 H W 70-51 SANTA CLARA Duke leads 3-0 12/26/70 H W 86-80 12/8/72 N W 69-65 12/29/12 H W 90-77 SETON HALL Duke leads 7-1 12/26/57 N W 69-62 2/23/61 A W 112-78 2/27/71 A W 89-61 4/1/89 N L 78-95 13/26/92 N W 81-69 11/19/01 N W 80-79 3/26/92 N W 80-79 11/19/01 N W 80-79	Duke leads 1-0 12/31/06 H W 70-51 SANTA CLARA Duke leads 3-0 12/26/70 H W 86-80 12/8/72 N W 69-65 12/29/12 H W 90-77 SETON HALL Duke leads 7-1 12/26/57 N W 69-62 2/23/61 A W 112-78 2/27/71 A W 89-61 4/1/89 N L 78-95 3/26/92 N W 81-69 11/19/01 N W 80-79 3/20/04 N W 90-62	Duke leads 1-0 12/31/06 H W 70-51 SANTA CLARA Duke leads 3-0 12/26/70 H W 86-80 12/8/72 N W 69-65 12/29/12 H W 90-77 SETON HALL Duke leads 7-1 12/26/57 N W 69-62 2/23/61 A W 112-78 2/27/71 A W 89-61 4/1/89 N L 78-95 3/26/92 N W 81-69 11/19/01 N W 80-79	Duke leads 1-0 12/31/06 H W 70-51 SANTA CLARA Duke leads 3-0 12/26/70 H W 86-80 12/8/72 N W 69-65 12/29/12 H W 90-77 SETON HALL Duke leads 7-1 12/26/57 N W 69-62 2/23/61 A W 112-78 2/27/71 A W 89-61 ■ 4/1/89 N L 78-95 ■ 3/26/92 N W 81-69	Duke leads 1-0 12/31/06 H W 70-51 SANTA CLARA Duke leads 3-0 12/26/70 H W 86-80 12/8/72 N W 69-65 12/29/12 H W 90-77 SETON HALL Duke leads 7-1 12/26/57 N W 69-62 2/23/61 A W 112-78 2/27/71 A W 89-61
12/31/06 H W 70-51 SANTA CLARA Duke leads 3-0 12/26/70 H W 86-80 12/8/72 N W 69-65 12/29/12 H W 90-77 SETON HALL Duke leads 7-1 12/26/57 N W 69-62 2/23/61 A W 112-78 2/27/71 A W 89-61 4/1/89 N L 78-95 3/26/92 N W 81-69 11/19/01 N W 80-79 3/20/04 N W 90-62 11/16/05 H W 93-40	12/31/06 H W 70-9 SANTA CLARA Duke leads 3-0 12/26/70 H W 86-8 12/8/72 N W 69-6 12/29/12 H W 90-7 SETON HALL Duke leads 7-1 12/26/57 N W 69-6 2/23/61 A W 112-7 2/27/71 A W 89-6 4/1/89 N L 78-9 3/26/92 N W 81-6 11/19/01 N W 80-7 11/19/01 N W 90-6 11/16/05 H W 93-4 SIENA	12/31/06 H W 70-51 NTA CLARA ke leads 3-0 12/26/70 H W 86-80 12/8/72 N W 69-65 12/29/12 H W 90-77 TON HALL ke leads 7-1 12/26/57 N W 69-62 2/23/61 A W 112-78 2/27/71 A W 89-61 4/1/89 N L 78-95 3/26/92 N W 81-69 11/19/01 N W 80-79 3/20/04 N W 90-62 11/16/05 H W 93-40	12/31/06 H W 70-1 SANTA CLARA Duke leads 3-0 12/26/70 H W 69-6 12/29/12 H W 90-7 SETON HALL Duke leads 7-1 12/26/57 N W 69-6 2/23/61 A W 112-7 2/27/71 A W 89-1 4/1/89 N L 78-9 3/26/92 N W 81-6 11/19/01 N W 90-6 11/16/05 H W 93-4	12/31/06 H W 70-51 NTA CLARA ke leads 3-0 12/26/70 H W 86-80 12/8/72 N W 69-65 12/29/12 H W 90-77 TON HALL ke leads 7-1 12/26/57 N W 69-62 2/23/61 A W 112-78 2/27/71 A W 89-61 4/1/89 N L 78-95 3/26/92 N W 81-69 11/19/01 N W 80-79 3/20/04 N W 90-62 11/16/05 H W 93-40	12/31/06 H W 70-51 SANTA CLARA Duke leads 3-0 12/26/70 H W 86-80 12/8/72 N W 69-65 12/29/12 H W 90-77 SETON HALL Duke leads 7-1 12/26/57 N W 69-62 2/23/61 A W 112-78 2/27/71 A W 89-61 ■ 4/1/89 N L 78-95 ■ 3/26/92 N W 81-69 11/19/01 N W 80-79 ■ 3/20/04 N W 90-62	12/31/06 H W 70-5 SANTA CLARA buke leads 3-0 12/26/70 H W 86-80 12/29/12 N W 69-65 12/29/12 H W 90-77 SETON HALL buke leads 7-1 12/26/57 N W 69-62 2/23/61 A W 112-78 2/21/71 A W 89-61 4/1/89 N L 78-95 11/19/01 N W 80-75 11/19/01 N W 80-75 3/26/92 N W 81-65 11/19/01 N W 90-62	12/31/06 H W 70-51 ANTA CLARA Juke leads 3-0 12/26/70 H W 86-80 12/29/12 N W 69-65 12/29/12 H W 90-77 ETON HALL Juke leads 7-1 12/26/57 N W 69-62 2/23/61 A W 112-78 2/27/71 A W 89-61 1 4/1/89 N L 78-95 1 3/26/92 N W 81-69 1 1/19/01 N W 80-79 1 3/20/04 N W 90-62	12/31/06 H W 70-51 SANTA CLARA Duke leads 3-0 12/26/70 H W 86-80 12/8/72 N W 69-65 12/29/12 H W 90-77 SETON HALL Duke leads 7-1 12/26/57 N W 69-62 2/23/61 A W 112-78 2/27/71 A W 89-61 4/1/89 N L 78-95 11/19/01 N W 80-79 11/19/01 N W 80-79 3/26/92 N W 81-69 11/19/01 N W 80-79	12/31/06 H W 70-51 SANTA CLARA Duke leads 3-0 12/26/70 H W 86-80 12/8/72 N W 69-65 12/29/12 H W 90-77 SETON HALL Duke leads 7-1 12/26/57 N W 69-62 2/23/61 A W 112-78 2/27/71 A W 89-61 4/1/89 N L 78-95 3/26/92 N W 81-69 11/19/01 N W 80-79 13/20/04 N W 90-62	12/31/06 H W 70-51 SANTA CLARA Duke leads 3-0 12/26/70 H W 86-80 12/8/72 N W 69-65 12/29/12 H W 90-77 SETON HALL Duke leads 7-1 12/26/57 N W 69-62 2/23/61 A W 112-78 2/27/71 A W 89-61 4/1/89 N L 78-95 3/26/92 N W 81-69 11/19/01 N W 80-79	12/31/06 H W 70-51 SANTA CLARA Duke leads 3-0 12/26/70 H W 86-80 12/89/72 N W 69-65 12/29/12 H W 90-77 SETON HALL Duke leads 7-1 12/26/57 N W 69-62 2/23/61 A W 112-78 2/27/71 A W 89-61 ■ 4/1/89 N L 78-95 ■ 3/26/92 N W 81-69	12/31/06 H W 70-51 SANTA CLARA Duke leads 3-0 12/26/70 H W 86-80 12/8/72 N W 69-65 12/29/12 H W 90-77 SETON HALL Duke leads 7-1 12/26/57 N W 69-62 2/23/61 A W 112-78 2/27/71 A W 89-61
12/31/06 H W 70-51 SANTA CLARA Duke leads 3-0 12/26/70 H W 86-80 12/8/72 N W 69-65 12/29/12 H W 90-77 SETON HALL Duke leads 7-1 12/26/57 N W 69-62 2/23/61 A W 112-78 2/27/71 A W 89-61 4/1/89 N L 78-95 3/26/92 N W 81-69 11/19/01 N W 80-79 3/20/04 N W 90-62 11/16/05 H W 93-40	12/31/06 H W 70-9 SANTA CLARA Duke leads 3-0 12/26/70 H W 86-8 12/8/72 N W 69-6 12/29/12 H W 90-7 SETON HALL Duke leads 7-1 12/26/57 N W 69-6 2/23/61 A W 112-7 2/27/71 A W 89-6 4/1/89 N L 78-9 3/26/92 N W 81-6 11/19/01 N W 80-7 ■ 3/20/04 N W 90-6 11/16/05 H W 93-4 SIENA	12/31/06 H W 70-51 NTA CLARA ke leads 3-0 12/26/70 H W 86-80 12/8/72 N W 69-65 12/29/12 H W 90-77 TON HALL ke leads 7-1 12/26/57 N W 69-62 2/23/61 A W 112-78 2/27/71 A W 89-61 4/1/89 N L 78-95 3/26/92 N W 81-69 11/19/01 N W 80-79 3/20/04 N W 90-62 11/16/05 H W 93-40	12/31/06 H W 70-1 SANTA CLARA Duke leads 3-0 12/26/70 H W 69-6 12/29/12 H W 90-7 SETON HALL Duke leads 7-1 12/26/57 N W 69-6 2/23/61 A W 112-7 2/27/71 A W 89-1 4/1/89 N L 78-9 3/26/92 N W 81-6 11/19/01 N W 90-6 11/16/05 H W 93-4	12/31/06 H W 70-51 NTA CLARA ke leads 3-0 12/26/70 H W 86-80 12/8/72 N W 69-65 12/29/12 H W 90-77 TON HALL ke leads 7-1 12/26/57 N W 69-62 2/23/61 A W 112-78 2/27/71 A W 89-61 4/1/89 N L 78-95 3/26/92 N W 81-69 11/19/01 N W 80-79 3/20/04 N W 90-62 11/16/05 H W 93-40	12/31/06 H W 70-51 SANTA CLARA Duke leads 3-0 12/26/70 H W 86-80 12/8/72 N W 69-65 12/29/12 H W 90-77 SETON HALL Duke leads 7-1 12/26/57 N W 69-62 2/23/61 A W 112-78 2/27/71 A W 89-61 ■ 4/1/89 N L 78-95 ■ 3/26/92 N W 81-69 11/19/01 N W 80-79 ■ 3/20/04 N W 90-62	12/31/06 H W 70-5 SANTA CLARA buke leads 3-0 12/26/70 H W 86-80 12/29/12 N W 69-65 12/29/12 H W 90-77 SETON HALL buke leads 7-1 12/26/57 N W 69-62 2/23/61 A W 112-78 2/21/71 A W 89-61 4/1/89 N L 78-95 11/19/01 N W 80-75 11/19/01 N W 80-75 3/26/92 N W 81-65 11/19/01 N W 90-62	12/31/06 H W 70-51 ANTA CLARA Juke leads 3-0 12/26/70 H W 86-80 12/29/12 N W 69-65 12/29/12 H W 90-77 ETON HALL Juke leads 7-1 12/26/57 N W 69-62 2/23/61 A W 112-78 2/27/71 A W 89-61 1 4/1/89 N L 78-95 1 3/26/92 N W 81-69 1 1/19/01 N W 80-79 1 3/20/04 N W 90-62	12/31/06 H W 70-51 SANTA CLARA Duke leads 3-0 12/26/70 H W 86-80 12/8/72 N W 69-65 12/29/12 H W 90-77 SETON HALL Duke leads 7-1 12/26/57 N W 69-62 2/23/61 A W 112-78 2/27/71 A W 89-61 4/1/89 N L 78-95 11/19/01 N W 80-79 11/19/01 N W 80-79 3/26/92 N W 81-69 11/19/01 N W 80-79	12/31/06 H W 70-51 SANTA CLARA Duke leads 3-0 12/26/70 H W 86-80 12/8/72 N W 69-65 12/29/12 H W 90-77 SETON HALL Duke leads 7-1 12/26/57 N W 69-62 2/23/61 A W 112-78 2/27/71 A W 89-61 4/1/89 N L 78-95 3/26/92 N W 81-69 11/19/01 N W 80-79 13/20/04 N W 90-62	12/31/06 H W 70-51 SANTA CLARA Duke leads 3-0 12/26/70 H W 86-80 12/8/72 N W 69-65 12/29/12 H W 90-77 SETON HALL Duke leads 7-1 12/26/57 N W 69-62 2/23/61 A W 112-78 2/27/71 A W 89-61 4/1/89 N L 78-95 3/26/92 N W 81-69 11/19/01 N W 80-79	12/31/06 H W 70-51 SANTA CLARA Duke leads 3-0 12/26/70 H W 86-80 12/89/72 N W 69-65 12/29/12 H W 90-77 SETON HALL Duke leads 7-1 12/26/57 N W 69-62 2/23/61 A W 112-78 2/27/71 A W 89-61 ■ 4/1/89 N L 78-95 ■ 3/26/92 N W 81-69	12/31/06 H W 70-51 SANTA CLARA Duke leads 3-0 12/26/70 H W 86-80 12/8/72 N W 69-65 12/29/12 H W 90-77 SETON HALL Duke leads 7-1 12/26/57 N W 69-62 2/23/61 A W 112-78 2/27/71 A W 89-61
SANTA CLARA Duke leads 3-0 12/26/70 H W 86-80 12/8/72 N W 69-65 12/29/12 H W 90-77 SETON HALL Duke leads 7-1 12/26/57 N W 69-62 2/23/61 A W 112-78 2/27/71 A W 89-61 4/1/89 N L 78-95 3/26/92 N W 81-69 11/19/01 N W 80-79 3/20/04 N W 90-62 11/16/05 H W 93-40	SANTA CLARA Duke leads 3-0 12/26/70 H W 69-6 12/89/12 N W 69-6 12/29/12 H W 90-7 SETON HALL Duke leads 7-1 12/26/57 N W 69-6 2/23/61 A W 112-7 2/27/71 A W 89-6 4/1/89 N L 78-9 3/26/92 N W 81-6 11/19/01 N W 80-7 3/20/04 N W 90-6 11/16/05 H W 93-4 SIENA	NTA CLARA ke leads 3-0 12/26/70 H W 86-80 12/8/72 N W 69-65 12/29/12 H W 90-77 TON HALL ke leads 7-1 12/26/57 N W 69-62 2/23/61 A W 112-78 2/27/71 A W 89-61 4/1/89 N L 78-95 3/26/92 N W 81-69 11/19/01 N W 80-79 3/20/04 N W 90-62 11/16/05 H W 93-40	SANTA CLARA Duke leads 3-0 12/26/70	NTA CLARA ke leads 3-0 12/26/70	SANTA CLARA Duke leads 3-0 12/26/70 H W 86-80 12/8/72 N W 69-65 12/29/12 H W 90-77 SETON HALL Duke leads 7-1 12/26/57 N W 69-62 2/23/61 A W 112-78 2/27/1 A W 89-61 4/1/89 N L 78-95 3/26/92 N W 81-69 11/19/01 N W 80-79 3/20/04 N W 90-62	SANTA CLARA Juke leads 3-0 12/26/70 H W 86-80 12/8/72 N W 69-65 12/29/12 H W 90-77 SETON HALL Juke leads 7-1 12/26/57 N W 69-62 2/23/61 A W 112-78 2/27/71 A W 89-6 4/1/89 N L 78-95 1/26/92 N W 81-66 11/19/01 N W 80-79 3/20/04 N W 90-62	ANTA CLARA uke leads 3-0 12/26/70 H W 86-80 12/8/72 N W 69-65 12/29/12 H W 90-77 ETON HALL uke leads 7-1 12/26/57 N W 69-62 2/23/61 A W 112-78 2/27/71 A W 89-61 4/1/89 N L 78-95 3/26/92 N W 81-69 11/19/01 N W 80-79 1/20/04 N W 90-62	SANTA CLARA Duke leads 3-0 12/26/70 H W 86-80 12/8/72 N W 69-65 12/29/12 H W 90-77 SETON HALL Duke leads 7-1 12/26/57 N W 69-62 2/23/61 A W 112-78 2/27/71 A W 89-61 4/1/89 N L 78-95 3/26/92 N W 81-69 11/19/01 N W 80-79 3/20/04 N W 90-62	SANTA CLARA Duke leads 3-0 12/26/70 H W 86-80 12/8/72 N W 69-65 12/29/12 H W 90-77 SETON HALL Duke leads 7-1 12/26/57 N W 69-62 2/23/61 A W 112-78 2/27/1 A W 89-61 4/1/89 N L 78-95 3/26/92 N W 81-69 11/19/01 N W 80-79 3/20/04 N W 90-62	SANTA CLARA Duke leads 3-0 12/26/70	SANTA CLARA Duke leads 3-0 12/26/70	SANTA CLARA Duke leads 3-0 12/26/70
SANTA CLARA Duke leads 3-0 12/26/70 H W 86-80 12/8/72 N W 69-65 12/29/12 H W 90-77 SETON HALL Duke leads 7-1 12/26/57 N W 69-62 2/23/61 A W 112-78 2/27/71 A W 89-61 4/1/89 N L 78-95 3/26/92 N W 81-69 11/19/01 N W 80-79 3/20/04 N W 90-62 11/16/05 H W 93-40	SANTA CLARA Duke leads 3-0 12/26/70 H W 69-6 12/89/12 N W 69-6 12/29/12 H W 90-7 SETON HALL Duke leads 7-1 12/26/57 N W 69-6 2/23/61 A W 112-7 2/27/71 A W 89-6 4/1/89 N L 78-9 3/26/92 N W 81-6 11/19/01 N W 80-7 3/20/04 N W 90-6 11/16/05 H W 93-4 SIENA	NTA CLARA ke leads 3-0 12/26/70 H W 86-80 12/8/72 N W 69-65 12/29/12 H W 90-77 TON HALL ke leads 7-1 12/26/57 N W 69-62 2/23/61 A W 112-78 2/27/71 A W 89-61 4/1/89 N L 78-95 3/26/92 N W 81-69 11/19/01 N W 80-79 3/20/04 N W 90-62 11/16/05 H W 93-40	SANTA CLARA Duke leads 3-0 12/26/70	NTA CLARA ke leads 3-0 12/26/70	SANTA CLARA Duke leads 3-0 12/26/70 H W 86-80 12/8/72 N W 69-65 12/29/12 H W 90-77 SETON HALL Duke leads 7-1 12/26/57 N W 69-62 2/23/61 A W 112-78 2/27/1 A W 89-61 4/1/89 N L 78-95 3/26/92 N W 81-69 11/19/01 N W 80-79 3/20/04 N W 90-62	SANTA CLARA Juke leads 3-0 12/26/70 H W 86-80 12/8/72 N W 69-65 12/29/12 H W 90-77 SETON HALL Juke leads 7-1 12/26/57 N W 69-62 2/23/61 A W 112-78 2/27/71 A W 89-6 4/1/89 N L 78-95 1/26/92 N W 81-66 11/19/01 N W 80-79 3/20/04 N W 90-62	ANTA CLARA uke leads 3-0 12/26/70 H W 86-80 12/8/72 N W 69-65 12/29/12 H W 90-77 ETON HALL uke leads 7-1 12/26/57 N W 69-62 2/23/61 A W 112-78 2/27/71 A W 89-61 4/1/89 N L 78-95 3/26/92 N W 81-69 11/19/01 N W 80-79 1/20/04 N W 90-62	SANTA CLARA Duke leads 3-0 12/26/70 H W 86-80 12/8/72 N W 69-65 12/29/12 H W 90-77 SETON HALL Duke leads 7-1 12/26/57 N W 69-62 2/23/61 A W 112-78 2/27/71 A W 89-61 4/1/89 N L 78-95 3/26/92 N W 81-69 11/19/01 N W 80-79 3/20/04 N W 90-62	SANTA CLARA Duke leads 3-0 12/26/70 H W 86-80 12/8/72 N W 69-65 12/29/12 H W 90-77 SETON HALL Duke leads 7-1 12/26/57 N W 69-62 2/23/61 A W 112-78 2/27/1 A W 89-61 4/1/89 N L 78-95 3/26/92 N W 81-69 11/19/01 N W 80-79 3/20/04 N W 90-62	SANTA CLARA Duke leads 3-0 12/26/70 H W 86-80 12/8/72 N W 69-65 12/29/12 H W 90-77 SETON HALL Duke leads 7-1 12/26/57 N W 69-62 2/23/61 A W 112-78 2/27/71 A W 89-61 4/1/89 N L 78-95 3/26/92 N W 81-69 11/19/01 N W 80-79	SANTA CLARA Duke leads 3-0 12/26/70	SANTA CLARA Duke leads 3-0 12/26/70
Duke leads 3-0 12/26/70 H W 86-80 12/8/72 N W 69-65 12/29/12 H W 90-77 SETON HALL Duke leads 7-1 12/26/57 N W 69-62 2/23/61 A W 112-78 2/27/71 A W 89-61 4/1/89 N L 78-95 3/26/92 N W 81-69 11/19/01 N W 80-79 3/20/04 N W 90-62 11/16/05 H W 93-40	Duke leads 3-0 12/26/70 H W 86-8 12/8/72 N W 69-6 12/29/12 H W 90-7 SETON HALL Duke leads 7-1 12/26/57 N W 69-6 2/23/61 A W 112-7 2/27/71 A W 89-6 4/1/89 N L 78-9 3/26/92 N W 81-6 11/19/01 N W 80-7 3/3/20/04 N W 90-6 11/16/05 H W 93-4	ke leads 3-0 12/26/70 H W 86-80 12/8/72 N W 69-65 12/29/12 H W 90-77 TON HALL ke leads 7-1 12/26/57 N W 69-62 2/23/61 A W 112-78 2/27/71 A W 89-61 4/1/89 N L 78-95 3/26/92 N W 81-69 11/19/01 N W 80-79 3/20/04 N W 90-62 11/16/05 H W 93-40	Duke leads 3-0 12/26/70 H W 86-8 12/8/72 N W 69-6 12/29/12 H W 90-7 SETON HALL Duke leads 7-1 12/26/57 N W 69-6 2/23/61 A W 112-7 2/27/71 A W 89-1 4/1/89 N L 78-5 3/26/92 N W 81-6 11/19/01 N W 80-7 3/20/04 N W 90-6 11/16/05 H W 93-4	ke leads 3-0 12/26/70 H W 86-80 12/8/72 N W 69-65 12/29/12 H W 90-77 TON HALL ke leads 7-1 12/26/57 N W 69-62 2/23/61 A W 112-78 2/27/71 A W 89-61 4/1/89 N L 78-95 3/26/92 N W 81-69 11/19/01 N W 80-79 3/20/04 N W 90-62 11/16/05 H W 93-40	Duke leads 3-0 12/26/70 H W 86-80 12/8/72 N W 69-65 12/29/12 H W 90-77 SETON HALL Duke leads 7-1 12/26/57 N W 69-62 2/23/61 A W 112-78 2/27/71 A W 89-61 ■ 4/1/89 N L 78-95 11/19/01 N W 81-79 ■ 3/20/04 N W 90-62	12/26/70	uke leads 3-0 12/26/70 H W 86-80 12/8/72 N W 69-65 12/29/12 H W 90-77 ETON HALL uke leads 7-1 12/26/57 N W 69-62 2/23/61 A W 112-78 2/27/71 A W 89-61 4/1/89 N L 78-95 1/1/9/01 N W 80-79 1/2/04 N W 90-62	Duke leads 3-0 12/26/70 H W 86-80 12/8/72 N W 69-65 12/29/12 H W 90-77 SETON HALL Duke leads 7-1 12/26/57 N W 69-62 2/23/61 A W 112-78 2/27/71 A W 89-61 4/1/89 N L 78-95 3/26/92 N W 81-69 11/19/01 N W 80-79 3/20/04 N W 90-62	Duke leads 3-0 12/26/70 H W 86-80 12/8/72 N W 69-65 12/29/12 H W 90-77 SETON HALL Duke leads 7-1 12/26/57 N W 69-62 2/23/61 A W 112-78 2/27/71 A W 89-61 4/1/89 N L 78-95 13/26/92 N W 81-69 11/19/01 N W 80-79 3/20/04 N W 90-62	Duke leads 3-0 12/26/70 H W 86-80 12/8/72 N W 69-65 12/29/12 H W 90-77 SETON HALL Duke leads 7-1 12/26/57 N W 69-62 2/23/61 A W 112-78 2/27/1 A W 89-61 4/1/89 N L 78-95 ■ 3/26/92 N W 81-69 11/19/01 N W 80-79	Duke leads 3-0 12/26/70 H W 86-80 12/8/72 N W 69-65 12/29/12 H W 90-77 SETON HALL Duke leads 7-1 12/26/57 N W 69-62 2/23/61 A W 112-78 2/27/71 A W 89-61 ■ 4/1/89 N L 78-95 ■ 3/26/92 N W 81-69	Duke leads 3-0 12/26/70 H W 86-80 12/8/72 N W 69-65 12/29/12 H W 90-77 SETON HALL Duke leads 7-1 12/26/57 N W 69-62 2/23/61 A W 112-78 2/27/71 A W 89-61
Duke leads 3-0 12/26/70 H W 86-80 12/8/72 N W 69-65 12/29/12 H W 90-77 SETON HALL Duke leads 7-1 12/26/57 N W 69-62 2/23/61 A W 112-78 2/27/71 A W 89-61 4/1/89 N L 78-95 3/26/92 N W 81-69 11/19/01 N W 80-79 3/20/04 N W 90-62 11/16/05 H W 93-40	Duke leads 3-0 12/26/70 H W 86-8 12/8/72 N W 69-6 12/29/12 H W 90-7 SETON HALL Duke leads 7-1 12/26/57 N W 69-6 2/23/61 A W 112-7 2/27/71 A W 89-6 4/1/89 N L 78-9 3/26/92 N W 81-6 11/19/01 N W 80-7 3/3/20/04 N W 90-6 11/16/05 H W 93-4	ke leads 3-0 12/26/70 H W 86-80 12/8/72 N W 69-65 12/29/12 H W 90-77 TON HALL ke leads 7-1 12/26/57 N W 69-62 2/23/61 A W 112-78 2/27/71 A W 89-61 4/1/89 N L 78-95 3/26/92 N W 81-69 11/19/01 N W 80-79 3/20/04 N W 90-62 11/16/05 H W 93-40	Duke leads 3-0 12/26/70 H W 86-8 12/8/72 N W 69-6 12/29/12 H W 90-7 SETON HALL Duke leads 7-1 12/26/57 N W 69-6 2/23/61 A W 112-7 2/27/71 A W 89-1 4/1/89 N L 78-5 3/26/92 N W 81-6 11/19/01 N W 80-7 3/20/04 N W 90-6 11/16/05 H W 93-4	ke leads 3-0 12/26/70 H W 86-80 12/8/72 N W 69-65 12/29/12 H W 90-77 TON HALL ke leads 7-1 12/26/57 N W 69-62 2/23/61 A W 112-78 2/27/71 A W 89-61 4/1/89 N L 78-95 3/26/92 N W 81-69 11/19/01 N W 80-79 3/20/04 N W 90-62 11/16/05 H W 93-40	Duke leads 3-0 12/26/70 H W 86-80 12/8/72 N W 69-65 12/29/12 H W 90-77 SETON HALL Duke leads 7-1 12/26/57 N W 69-62 2/23/61 A W 112-78 2/27/71 A W 89-61 ■ 4/1/89 N L 78-95 11/19/01 N W 81-79 ■ 3/20/04 N W 90-62	12/26/70	uke leads 3-0 12/26/70 H W 86-80 12/8/72 N W 69-65 12/29/12 H W 90-77 ETON HALL uke leads 7-1 12/26/57 N W 69-62 2/23/61 A W 112-78 2/27/71 A W 89-61 4/1/89 N L 78-95 1/1/9/01 N W 80-79 1/2/04 N W 90-62	Duke leads 3-0 12/26/70 H W 86-80 12/8/72 N W 69-65 12/29/12 H W 90-77 SETON HALL Duke leads 7-1 12/26/57 N W 69-62 2/23/61 A W 112-78 2/27/71 A W 89-61 4/1/89 N L 78-95 3/26/92 N W 81-69 11/19/01 N W 80-79 3/20/04 N W 90-62	Duke leads 3-0 12/26/70 H W 86-80 12/8/72 N W 69-65 12/29/12 H W 90-77 SETON HALL Duke leads 7-1 12/26/57 N W 69-62 2/23/61 A W 112-78 2/27/71 A W 89-61 4/1/89 N L 78-95 13/26/92 N W 81-69 11/19/01 N W 80-79 3/20/04 N W 90-62	Duke leads 3-0 12/26/70 H W 86-80 12/8/72 N W 69-65 12/29/12 H W 90-77 SETON HALL Duke leads 7-1 12/26/57 N W 69-62 2/23/61 A W 112-78 2/27/1 A W 89-61 4/1/89 N L 78-95 ■ 3/26/92 N W 81-69 11/19/01 N W 80-79	Duke leads 3-0 12/26/70 H W 86-80 12/8/72 N W 69-65 12/29/12 H W 90-77 SETON HALL Duke leads 7-1 12/26/57 N W 69-62 2/23/61 A W 112-78 2/27/71 A W 89-61 ■ 4/1/89 N L 78-95 ■ 3/26/92 N W 81-69	Duke leads 3-0 12/26/70 H W 86-80 12/8/72 N W 69-65 12/29/12 H W 90-77 SETON HALL Duke leads 7-1 12/26/57 N W 69-62 2/23/61 A W 112-78 2/27/71 A W 89-61
Duke leads 3-0 12/26/70 H W 86-80 12/8/72 N W 69-65 12/29/12 H W 90-77 SETON HALL Duke leads 7-1 12/26/57 N W 69-62 2/23/61 A W 112-78 2/27/71 A W 89-61 4/1/89 N L 78-95 3/26/92 N W 81-69 11/19/01 N W 80-79 3/20/04 N W 90-62 11/16/05 H W 93-40	Duke leads 3-0 12/26/70 H W 86-8 12/8/72 N W 69-6 12/29/12 H W 90-7 SETON HALL Duke leads 7-1 12/26/57 N W 69-6 2/23/61 A W 112-7 2/27/71 A W 89-6 4/1/89 N L 78-9 3/26/92 N W 81-6 11/19/01 N W 80-7 3/3/20/04 N W 90-6 11/16/05 H W 93-4	ke leads 3-0 12/26/70 H W 86-80 12/8/72 N W 69-65 12/29/12 H W 90-77 TON HALL ke leads 7-1 12/26/57 N W 69-62 2/23/61 A W 112-78 2/27/71 A W 89-61 4/1/89 N L 78-95 3/26/92 N W 81-69 11/19/01 N W 80-79 3/20/04 N W 90-62 11/16/05 H W 93-40	Duke leads 3-0 12/26/70 H W 86-8 12/8/72 N W 69-6 12/29/12 H W 90-7 SETON HALL Duke leads 7-1 12/26/57 N W 69-6 2/23/61 A W 112-7 2/27/71 A W 89-1 4/1/89 N L 78-5 3/26/92 N W 81-6 11/19/01 N W 80-7 3/20/04 N W 90-6 11/16/05 H W 93-4	ke leads 3-0 12/26/70 H W 86-80 12/8/72 N W 69-65 12/29/12 H W 90-77 TON HALL ke leads 7-1 12/26/57 N W 69-62 2/23/61 A W 112-78 2/27/71 A W 89-61 4/1/89 N L 78-95 3/26/92 N W 81-69 11/19/01 N W 80-79 3/20/04 N W 90-62 11/16/05 H W 93-40	Duke leads 3-0 12/26/70 H W 86-80 12/8/72 N W 69-65 12/29/12 H W 90-77 SETON HALL Duke leads 7-1 12/26/57 N W 69-62 2/23/61 A W 112-78 2/27/71 A W 89-61 ■ 4/1/89 N L 78-95 11/19/01 N W 81-79 ■ 3/20/04 N W 90-62	12/26/70	uke leads 3-0 12/26/70 H W 86-80 12/8/72 N W 69-65 12/29/12 H W 90-77 ETON HALL uke leads 7-1 12/26/57 N W 69-62 2/23/61 A W 112-78 2/27/71 A W 89-61 4/1/89 N L 78-95 1/1/9/01 N W 80-79 1/2/04 N W 90-62	Duke leads 3-0 12/26/70 H W 86-80 12/8/72 N W 69-65 12/29/12 H W 90-77 SETON HALL Duke leads 7-1 12/26/57 N W 69-62 2/23/61 A W 112-78 2/27/71 A W 89-61 4/1/89 N L 78-95 3/26/92 N W 81-69 11/19/01 N W 80-79 3/20/04 N W 90-62	Duke leads 3-0 12/26/70 H W 86-80 12/8/72 N W 69-65 12/29/12 H W 90-77 SETON HALL Duke leads 7-1 12/26/57 N W 69-62 2/23/61 A W 112-78 2/27/71 A W 89-61 4/1/89 N L 78-95 13/26/92 N W 81-69 11/19/01 N W 80-79 3/20/04 N W 90-62	Duke leads 3-0 12/26/70 H W 86-80 12/8/72 N W 69-65 12/29/12 H W 90-77 SETON HALL Duke leads 7-1 12/26/57 N W 69-62 2/23/61 A W 112-78 2/27/1 A W 89-61 4/1/89 N L 78-95 ■ 3/26/92 N W 81-69 11/19/01 N W 80-79	Duke leads 3-0 12/26/70 H W 86-80 12/8/72 N W 69-65 12/29/12 H W 90-77 SETON HALL Duke leads 7-1 12/26/57 N W 69-62 2/23/61 A W 112-78 2/27/71 A W 89-61 ■ 4/1/89 N L 78-95 ■ 3/26/92 N W 81-69	Duke leads 3-0 12/26/70 H W 86-80 12/8/72 N W 69-65 12/29/12 H W 90-77 SETON HALL Duke leads 7-1 12/26/57 N W 69-62 2/23/61 A W 112-78 2/27/71 A W 89-61
12/26/70 H W 86-80 12/8/72 N W 69-65 12/29/12 H W 90-77 SETON HALL Duke leads 7-1 12/26/57 N W 69-62 2/23/61 A W 112-78 2/27/71 A W 89-61 4/1/89 N L 78-95 3/26/92 N W 81-69 11/19/01 N W 80-79 3/20/04 N W 90-62 11/16/05 H W 93-40	12/26/70 H W 86-8 12/8/72 N W 69-6 12/29/12 H W 90-7 SETON HALL Duke leads 7-1 12/26/57 N W 69-6 2/23/61 A W 112-7 2/27/71 A W 89-1 ■ 4/1/89 N L 78-9 ■ 3/26/92 N W 81-6 11/19/01 N W 80-7 ■ 3/20/04 N W 90-6 11/16/05 H W 93-4	12/26/70 H W 86-80 12/8/72 N W 69-65 12/29/12 H W 90-77 TON HALL ke leads 7-1 12/26/57 N W 69-62 2/23/61 A W 112-78 2/27/71 A W 89-61 4/1/89 N L 78-95 3/26/92 N W 81-69 11/19/01 N W 80-79 3/20/04 N W 90-62 11/16/05 H W 93-40	12/26/70 H W 86-8 12/8/72 N W 69-6 12/29/12 H W 90-7 SETON HALL Duke leads 7-1 12/26/57 N W 69-6 2/23/61 A W 112-7 2/27/71 A W 89-1 4/1/89 N L 78-9 3/26/92 N W 81-6 11/19/01 N W 80-7 3/20/04 N W 90-6 11/16/05 H W 93-4	12/26/70 H W 86-80 12/8/72 N W 69-65 12/29/12 H W 90-77 TON HALL ke leads 7-1 12/26/57 N W 69-62 2/23/61 A W 112-78 2/27/71 A W 89-61 4/1/89 N L 78-95 3/26/92 N W 81-69 11/19/01 N W 80-79 3/20/04 N W 90-62 11/16/05 H W 93-40	12/26/70 H W 86-80 12/8/72 N W 69-65 12/29/12 H W 90-77 SETON HALL Duke leads 7-1 12/26/57 N W 69-62 2/23/61 A W 112-78 2/27/71 A W 89-61 ■ 4/1/89 N L 78-95 ■ 3/26/92 N W 81-69 11/19/01 N W 80-79 ■ 3/20/04 N W 90-62	12/26/70 H W 86-80 12/8/72 N W 69-65 12/29/12 H W 90-77 SETON HALL LUKe leads 7-1 12/26/57 N W 69-62 2/23/61 A W 112-78 2/27/71 A W 89-6 14/1/89 N L 78-95 11/19/01 N W 80-75 11/19/01 N W 80-75	12/26/70 H W 86-80 12/8/72 N W 69-65 12/29/12 H W 90-77 ETON HALL tuke leads 7-1 12/26/57 N W 69-62 2/23/61 A W 112-78 2/27/71 A W 89-61 4/1/89 N L 78-95 13/26/92 N W 81-69 11/19/01 N W 80-79 13/20/04 N W 90-62	12/26/70 H W 86-80 12/8/72 N W 69-65 12/29/12 H W 90-77 SETON HALL Duke leads 7-1 12/26/57 N W 69-62 2/23/61 A W 112-78 2/27/71 A W 89-61 4/1/89 N L 78-95 13/26/92 N W 81-69 11/19/01 N W 80-79 11/19/01 N W 80-79	12/26/70 H W 86-80 12/8/72 N W 69-65 12/29/12 H W 90-77 SETON HALL Duke leads 7-1 12/26/57 N W 69-62 2/23/61 A W 112-78 2/27/71 A W 89-61 4/1/89 N L 78-95 13/26/92 N W 81-69 11/19/01 N W 80-79 13/20/04 N W 90-62	12/26/70 H W 86-80 12/8/72 N W 69-65 12/29/12 H W 90-77 SETON HALL Duke leads 7-1 12/26/57 N W 69-62 2/23/61 A W 112-78 2/27/71 A W 89-61 4/1/89 N L 78-95 3/26/92 N W 81-69 11/19/01 N W 80-79	12/26/70 H W 86-80 12/8/72 N W 69-65 12/29/12 H W 90-77 SETON HALL Duke leads 7-1 12/26/57 N W 69-62 2/23/61 A W 112-78 2/27/71 A W 89-61 4/1/89 N L 78-95 3/26/92 N W 81-69	12/26/70 H W 86-80 12/8/72 N W 69-65 12/29/12 H W 90-77 SETON HALL Duke leads 7-1 12/26/57 N W 69-62 2/23/61 A W 112-78 2/27/71 A W 89-61
12/26/70 H W 86-80 12/8/72 N W 69-65 12/29/12 H W 90-77 SETON HALL Duke leads 7-1 12/26/57 N W 69-62 2/23/61 A W 112-78 2/27/71 A W 89-61 4/1/89 N L 78-95 3/26/92 N W 81-69 11/19/01 N W 80-79 3/20/04 N W 90-62 11/16/05 H W 93-40	12/26/70 H W 86-8 12/8/72 N W 69-6 12/29/12 H W 90-7 SETON HALL Duke leads 7-1 12/26/57 N W 69-6 2/23/61 A W 112-7 2/27/71 A W 89-1 ■ 4/1/89 N L 78-9 ■ 3/26/92 N W 81-6 11/19/01 N W 80-7 ■ 3/20/04 N W 90-6 11/16/05 H W 93-4	12/26/70 H W 86-80 12/8/72 N W 69-65 12/29/12 H W 90-77 TON HALL ke leads 7-1 12/26/57 N W 69-62 2/23/61 A W 112-78 2/27/71 A W 89-61 4/1/89 N L 78-95 3/26/92 N W 81-69 11/19/01 N W 80-79 3/20/04 N W 90-62 11/16/05 H W 93-40	12/26/70 H W 86-8 12/8/72 N W 69-6 12/29/12 H W 90-7 SETON HALL Duke leads 7-1 12/26/57 N W 69-6 2/23/61 A W 112-7 2/27/71 A W 89-1 4/1/89 N L 78-9 3/26/92 N W 81-6 11/19/01 N W 80-7 3/20/04 N W 90-6 11/16/05 H W 93-4	12/26/70 H W 86-80 12/8/72 N W 69-65 12/29/12 H W 90-77 TON HALL ke leads 7-1 12/26/57 N W 69-62 2/23/61 A W 112-78 2/27/71 A W 89-61 4/1/89 N L 78-95 3/26/92 N W 81-69 11/19/01 N W 80-79 3/20/04 N W 90-62 11/16/05 H W 93-40	12/26/70 H W 86-80 12/8/72 N W 69-65 12/29/12 H W 90-77 SETON HALL Duke leads 7-1 12/26/57 N W 69-62 2/23/61 A W 112-78 2/27/71 A W 89-61 ■ 4/1/89 N L 78-95 ■ 3/26/92 N W 81-69 11/19/01 N W 80-79 ■ 3/20/04 N W 90-62	12/26/70 H W 86-80 12/8/72 N W 69-65 12/29/12 H W 90-77 SETON HALL LUKe leads 7-1 12/26/57 N W 69-62 2/23/61 A W 112-78 2/27/71 A W 89-6 14/1/89 N L 78-95 11/19/01 N W 80-75 11/19/01 N W 80-75	12/26/70 H W 86-80 12/8/72 N W 69-65 12/29/12 H W 90-77 ETON HALL tuke leads 7-1 12/26/57 N W 69-62 2/23/61 A W 112-78 2/27/71 A W 89-61 4/1/89 N L 78-95 13/26/92 N W 81-69 11/19/01 N W 80-79 13/20/04 N W 90-62	12/26/70 H W 86-80 12/8/72 N W 69-65 12/29/12 H W 90-77 SETON HALL Duke leads 7-1 12/26/57 N W 69-62 2/23/61 A W 112-78 2/27/71 A W 89-61 4/1/89 N L 78-95 13/26/92 N W 81-69 11/19/01 N W 80-79 11/19/01 N W 80-79	12/26/70 H W 86-80 12/8/72 N W 69-65 12/29/12 H W 90-77 SETON HALL Duke leads 7-1 12/26/57 N W 69-62 2/23/61 A W 112-78 2/27/71 A W 89-61 4/1/89 N L 78-95 13/26/92 N W 81-69 11/19/01 N W 80-79 13/20/04 N W 90-62	12/26/70 H W 86-80 12/8/72 N W 69-65 12/29/12 H W 90-77 SETON HALL Duke leads 7-1 12/26/57 N W 69-62 2/23/61 A W 112-78 2/27/71 A W 89-61 4/1/89 N L 78-95 3/26/92 N W 81-69 11/19/01 N W 80-79	12/26/70 H W 86-80 12/8/72 N W 69-65 12/29/12 H W 90-77 SETON HALL Duke leads 7-1 12/26/57 N W 69-62 2/23/61 A W 112-78 2/27/71 A W 89-61 4/1/89 N L 78-95 3/26/92 N W 81-69	12/26/70 H W 86-80 12/8/72 N W 69-65 12/29/12 H W 90-77 SETON HALL Duke leads 7-1 12/26/57 N W 69-62 2/23/61 A W 112-78 2/27/71 A W 89-61
12/8/72 N W 69-65 12/29/12 H W 90-77 SETON HALL Duke leads 7-1 12/26/57 N W 69-62 2/23/61 A W 112-78 2/27/71 A W 89-61 ■ 4/1/89 N L 78-95 ■ 3/26/92 N W 81-69 11/19/01 N W 80-79 ■ 3/20/04 N W 90-62 11/16/05 H W 93-40	12/8/72 N W 69-6 12/29/12 H W 90-7 SETON HALL Duke leads 7-1 12/26/57 N W 69-6 2/23/61 A W 112-7 2/27/71 A W 89-4 ■ 4/1/89 N L 78-9 ■ 3/26/92 N W 81-6 11/19/01 N W 80-7 ■ 3/20/04 N W 90-6 11/16/05 H W 93-4 SIENA	12/8/72 N W 69-65 12/29/12 H W 90-77 TON HALL ke leads 7-1 12/26/57 N W 69-62 2/23/61 A W 112-78 2/27/71 A W 89-61 4/1/89 N L 78-95 3/26/92 N W 81-69 11/19/01 N W 80-79 3/20/04 N W 90-62 11/16/05 H W 93-40	12/8/72 N W 69-6 12/29/12 H W 90-7 SETON HALL Duke leads 7-1 12/26/57 N W 69-6 2/23/61 A W 112-7 2/27/71 A W 89-1 4/1/89 N L 78-9 3/26/92 N W 81-6 11/19/01 N W 80-7 11/19/01 N W 90-6 11/16/05 H W 93-4	12/8/72 N W 69-65 12/29/12 H W 90-77 TON HALL ke leads 7-1 12/26/57 N W 69-62 2/23/61 A W 112-78 2/27/71 A W 89-61 4/1/89 N L 78-95 3/26/92 N W 81-69 11/19/01 N W 80-79 3/20/04 N W 90-62 11/16/05 H W 93-40	12/8/72 N W 69-65 12/29/12 H W 90-77 SETON HALL Duke leads 7-1 12/26/57 N W 69-62 2/23/61 A W 112-78 2/27/71 A W 89-61 ■ 4/1/89 N L 78-95 ■ 3/26/92 N W 81-69 11/19/01 N W 80-79 ■ 3/20/04 N W 90-62	12/8/72 N W 69-65 12/29/12 H W 90-77 SETON HALL LUKe leads 7-1 12/26/57 N W 69-62 2/23/61 A W 112-78 2/27/71 A W 89-61 4/1/89 N L 78-95 13/26/92 N W 81-69 11/19/01 N W 80-73 3/20/04 N W 90-62	12/8/72 N W 69-65 12/29/12 H W 90-77 IETON HALL IUKe leads 7-1 12/26/57 N W 69-62 2/23/61 A W 112-78 2/27/71 A W 89-61 14/1/89 N L 78-95 13/26/92 N W 81-69 11/19/01 N W 80-79 13/20/04 N W 90-62	12/8/72 N W 69-65 12/29/12 H W 90-77 SETON HALL Duke leads 7-1 12/26/57 N W 69-62 2/23/61 A W 112-78 2/27/71 A W 89-61 ■ 4/1/89 N L 78-95 ■ 3/26/92 N W 81-69 11/19/01 N W 80-79 ■ 3/20/04 N W 90-62	12/8/72 N W 69-65 12/29/12 H W 90-77 SETON HALL Duke leads 7-1 12/26/57 N W 69-62 2/23/61 A W 112-78 2/27/71 A W 89-61 4/1/89 N L 78-95 3/26/92 N W 81-69 11/19/01 N W 80-79 3/20/04 N W 90-62	12/8/72 N W 69-65 12/29/12 H W 90-77 SETON HALL Duke leads 7-1 12/26/57 N W 69-62 2/23/61 A W 112-78 2/27/71 A W 89-61 ■ 4//89 N L 78-95 ■ 3/26/92 N W 81-69 11/19/01 N W 80-79	12/8/72 N W 69-65 12/29/12 H W 90-77 SETON HALL Duke leads 7-1 12/26/57 N W 69-62 2/23/61 A W 112-78 2/27/71 A W 89-61 ■ 4/1/89 N L 78-95 ■ 3/26/92 N W 81-69	12/8/72 N W 69-65 12/29/12 H W 90-77 SETON HALL Duke leads 7-1 12/26/57 N W 69-62 2/23/61 A W 112-78 2/27/71 A W 89-61
12/8/72 N W 69-65 12/29/12 H W 90-77 SETON HALL Duke leads 7-1 12/26/57 N W 69-62 2/23/61 A W 112-78 2/27/71 A W 89-61 ■ 4/1/89 N L 78-95 ■ 3/26/92 N W 81-69 11/19/01 N W 80-79 ■ 3/20/04 N W 90-62 11/16/05 H W 93-40	12/8/72 N W 69-6 12/29/12 H W 90-7 SETON HALL Duke leads 7-1 12/26/57 N W 69-6 2/23/61 A W 112-7 2/27/71 A W 89-4 ■ 4/1/89 N L 78-9 ■ 3/26/92 N W 81-6 11/19/01 N W 80-7 ■ 3/20/04 N W 90-6 11/16/05 H W 93-4 SIENA	12/8/72 N W 69-65 12/29/12 H W 90-77 TON HALL ke leads 7-1 12/26/57 N W 69-62 2/23/61 A W 112-78 2/27/71 A W 89-61 4/1/89 N L 78-95 3/26/92 N W 81-69 11/19/01 N W 80-79 3/20/04 N W 90-62 11/16/05 H W 93-40	12/8/72 N W 69-6 12/29/12 H W 90-7 SETON HALL Duke leads 7-1 12/26/57 N W 69-6 2/23/61 A W 112-7 2/27/71 A W 89-1 4/1/89 N L 78-9 3/26/92 N W 81-6 11/19/01 N W 80-7 11/19/01 N W 90-6 11/16/05 H W 93-4	12/8/72 N W 69-65 12/29/12 H W 90-77 TON HALL ke leads 7-1 12/26/57 N W 69-62 2/23/61 A W 112-78 2/27/71 A W 89-61 4/1/89 N L 78-95 3/26/92 N W 81-69 11/19/01 N W 80-79 3/20/04 N W 90-62 11/16/05 H W 93-40	12/8/72 N W 69-65 12/29/12 H W 90-77 SETON HALL Duke leads 7-1 12/26/57 N W 69-62 2/23/61 A W 112-78 2/27/71 A W 89-61 ■ 4/1/89 N L 78-95 ■ 3/26/92 N W 81-69 11/19/01 N W 80-79 ■ 3/20/04 N W 90-62	12/8/72 N W 69-65 12/29/12 H W 90-77 SETON HALL LUKe leads 7-1 12/26/57 N W 69-62 2/23/61 A W 112-78 2/27/71 A W 89-61 4/1/89 N L 78-95 13/26/92 N W 81-69 11/19/01 N W 80-73 3/20/04 N W 90-62	12/8/72 N W 69-65 12/29/12 H W 90-77 IETON HALL IUKe leads 7-1 12/26/57 N W 69-62 2/23/61 A W 112-78 2/27/71 A W 89-61 14/1/89 N L 78-95 13/26/92 N W 81-69 11/19/01 N W 80-79 13/20/04 N W 90-62	12/8/72 N W 69-65 12/29/12 H W 90-77 SETON HALL Duke leads 7-1 12/26/57 N W 69-62 2/23/61 A W 112-78 2/27/71 A W 89-61 ■ 4/1/89 N L 78-95 ■ 3/26/92 N W 81-69 11/19/01 N W 80-79 ■ 3/20/04 N W 90-62	12/8/72 N W 69-65 12/29/12 H W 90-77 SETON HALL Duke leads 7-1 12/26/57 N W 69-62 2/23/61 A W 112-78 2/27/71 A W 89-61 4/1/89 N L 78-95 3/26/92 N W 81-69 11/19/01 N W 80-79 3/20/04 N W 90-62	12/8/72 N W 69-65 12/29/12 H W 90-77 SETON HALL Duke leads 7-1 12/26/57 N W 69-62 2/23/61 A W 112-78 2/27/71 A W 89-61 ■ 4//89 N L 78-95 ■ 3/26/92 N W 81-69 11/19/01 N W 80-79	12/8/72 N W 69-65 12/29/12 H W 90-77 SETON HALL Duke leads 7-1 12/26/57 N W 69-62 2/23/61 A W 112-78 2/27/71 A W 89-61 ■ 4/1/89 N L 78-95 ■ 3/26/92 N W 81-69	12/8/72 N W 69-65 12/29/12 H W 90-77 SETON HALL Duke leads 7-1 12/26/57 N W 69-62 2/23/61 A W 112-78 2/27/71 A W 89-61
12/29/12 H W 90-77 SETON HALL Duke leads 7-1 12/26/57 N W 69-62 2/23/61 A W 112-78 2/27/71 A W 89-61 ■ 4/1/89 N L 78-95 ■ 3/26/92 N W 81-69 11/19/01 N W 80-79 ■ 3/20/04 N W 90-62 11/16/05 H W 93-40	12/29/12 H W 90-7 SETON HALL Duke leads 7-1 12/26/57 N W 69-6 2/23/61 A W 112-7 2/27/71 A W 89-0 ■ 4/1/89 N L 78-9 ■ 3/26/92 N W 81-6 11/19/01 N W 80-7 ■ 3/20/04 N W 90-6 11/16/05 H W 93-4 SIENA	12/29/12 H W 90-77 TON HALL ke leads 7-1 12/26/57 N W 69-62 2/23/61 A W 112-78 2/27/71 A W 89-61 4/1/89 N L 78-95 3/26/92 N W 81-69 11/19/01 N W 80-79 3/20/04 N W 90-62 11/16/05 H W 93-40	12/29/12 H W 90-7 SETON HALL Duke leads 7-1 12/26/57 N W 69-6 2/23/61 A W 112-7 2/27/71 A W 89-1 4/1/89 N L 78-5 3/26/92 N W 81-6 11/19/01 N W 80-7 3/20/04 N W 90-6 11/16/05 H W 93-4	12/29/12 H W 90-77 TON HALL ke leads 7-1 12/26/57 N W 69-62 2/23/61 A W 112-78 2/27/71 A W 89-61 4/1/89 N L 78-95 3/26/92 N W 81-69 11/19/01 N W 80-79 3/20/04 N W 90-62 11/16/05 H W 93-40	12/29/12 H W 90-77 SETON HALL Duke leads 7-1 12/26/57 N W 69-62 2/23/61 A W 112-78 2/27/71 A W 89-61 4/1/89 N L 78-95 3/26/92 N W 81-69 11/19/01 N W 80-79 3/20/04 N W 90-62	12/29/12 H W 90-77 SETON HALL Luke leads 7-1 12/26/57 N W 69-62 2/23/61 A W 112-78 2/27/711 A W 89-61 4/1/189 N L 78-95 3/26/92 N W 81-65 11/19/01 N W 80-79 3/20/04 N W 90-62	12/29/12 H W 90-77 IETON HALL tuke leads 7-1 12/26/57 N W 69-62 2/23/61 A W 112-78 2/27/71 A W 89-61 4/1/189 N L 78-95 3/26/92 N W 81-69 11/19/01 N W 80-79 3/20/04 N W 90-62	12/29/12 H W 90-77 SETON HALL Duke leads 7-1 12/26/57 N W 69-62 2/23/61 A W 112-78 2/27/711 A W 89-61 4/1/89 N L 78-95 3/26/92 N W 81-69 11/19/01 N W 80-79 3/20/04 N W 90-62	12/29/12 H W 90-77 SETON HALL Duke leads 7-1 12/26/57 N W 69-62 2/23/61 A W 112-78 2/27/71 A W 89-61 4/1/89 N L 78-95 3/26/92 N W 81-69 11/19/01 N W 80-79 3/20/04 N W 90-62	12/29/12 H W 90-77 SETON HALL Duke leads 7-1 12/26/57 N W 69-62 2/23/61 A W 112-78 2/27/71 A W 89-61 ■ 4//89 N L 78-95 ■ 3/26/92 N W 81-69 11/19/01 N W 80-79	12/29/12 H W 90-77 SETON HALL Duke leads 7-1 12/26/57 N W 69-62 2/23/61 A W 112-78 2/27/71 A W 89-61 ■ 4/1/89 N L 78-95 ■ 3/26/92 N W 81-69	12/29/12 H W 90-77 SETON HALL Duke leads 7-1 12/26/57 N W 69-62 2/23/61 A W 112-78 2/27/71 A W 89-61
12/29/12 H W 90-77 SETON HALL Duke leads 7-1 12/26/57 N W 69-62 2/23/61 A W 112-78 2/27/71 A W 89-61 ■ 4/1/89 N L 78-95 ■ 3/26/92 N W 81-69 11/19/01 N W 80-79 ■ 3/20/04 N W 90-62 11/16/05 H W 93-40	12/29/12 H W 90-7 SETON HALL Duke leads 7-1 12/26/57 N W 69-6 2/23/61 A W 112-7 2/27/71 A W 89-0 ■ 4/1/89 N L 78-9 ■ 3/26/92 N W 81-6 11/19/01 N W 80-7 ■ 3/20/04 N W 90-6 11/16/05 H W 93-4 SIENA	12/29/12 H W 90-77 TON HALL ke leads 7-1 12/26/57 N W 69-62 2/23/61 A W 112-78 2/27/71 A W 89-61 4/1/89 N L 78-95 3/26/92 N W 81-69 11/19/01 N W 80-79 3/20/04 N W 90-62 11/16/05 H W 93-40	12/29/12 H W 90-7 SETON HALL Duke leads 7-1 12/26/57 N W 69-6 2/23/61 A W 112-7 2/27/71 A W 89-1 4/1/89 N L 78-5 3/26/92 N W 81-6 11/19/01 N W 80-7 3/20/04 N W 90-6 11/16/05 H W 93-4	12/29/12 H W 90-77 TON HALL ke leads 7-1 12/26/57 N W 69-62 2/23/61 A W 112-78 2/27/71 A W 89-61 4/1/89 N L 78-95 3/26/92 N W 81-69 11/19/01 N W 80-79 3/20/04 N W 90-62 11/16/05 H W 93-40	12/29/12 H W 90-77 SETON HALL Duke leads 7-1 12/26/57 N W 69-62 2/23/61 A W 112-78 2/27/71 A W 89-61 4/1/89 N L 78-95 3/26/92 N W 81-69 11/19/01 N W 80-79 3/20/04 N W 90-62	12/29/12 H W 90-77 SETON HALL Luke leads 7-1 12/26/57 N W 69-62 2/23/61 A W 112-78 2/27/711 A W 89-61 4/1/189 N L 78-95 3/26/92 N W 81-65 11/19/01 N W 80-79 3/20/04 N W 90-62	12/29/12 H W 90-77 IETON HALL tuke leads 7-1 12/26/57 N W 69-62 2/23/61 A W 112-78 2/27/71 A W 89-61 4/1/189 N L 78-95 3/26/92 N W 81-69 11/19/01 N W 80-79 3/20/04 N W 90-62	12/29/12 H W 90-77 SETON HALL Duke leads 7-1 12/26/57 N W 69-62 2/23/61 A W 112-78 2/27/711 A W 89-61 4/1/89 N L 78-95 3/26/92 N W 81-69 11/19/01 N W 80-79 3/20/04 N W 90-62	12/29/12 H W 90-77 SETON HALL Duke leads 7-1 12/26/57 N W 69-62 2/23/61 A W 112-78 2/27/71 A W 89-61 4/1/89 N L 78-95 3/26/92 N W 81-69 11/19/01 N W 80-79 3/20/04 N W 90-62	12/29/12 H W 90-77 SETON HALL Duke leads 7-1 12/26/57 N W 69-62 2/23/61 A W 112-78 2/27/71 A W 89-61 ■ 4//89 N L 78-95 ■ 3/26/92 N W 81-69 11/19/01 N W 80-79	12/29/12 H W 90-77 SETON HALL Duke leads 7-1 12/26/57 N W 69-62 2/23/61 A W 112-78 2/27/71 A W 89-61 ■ 4/1/89 N L 78-95 ■ 3/26/92 N W 81-69	12/29/12 H W 90-77 SETON HALL Duke leads 7-1 12/26/57 N W 69-62 2/23/61 A W 112-78 2/27/71 A W 89-61
SETON HALL Duke leads 7-1 12/26/57 N W 69-62 2/23/61 A W 112-78 2/27/71 A W 89-61 4/1/89 N L 78-95 3/26/92 N W 81-69 11/19/01 N W 80-79 3/20/04 N W 90-62 11/16/05 H W 93-40	SETON HALL Duke leads 7-1 12/26/57 N W 69-6 2/23/61 A W 112-7 2/27/71 A W 89-0 4/1/89 N L 78-9 3/26/92 N W 81-6 11/19/01 N W 80-7 3/20/04 N W 90-6 11/16/05 H W 93-4	TON HALL ke leads 7-1 12/26/57 N W 69-62 2/23/61 A W 112-78 2/27/71 A W 89-61 4/1/89 N L 78-95 3/26/92 N W 81-69 11/19/01 N W 80-79 3/20/04 N W 90-62 11/16/05 H W 93-40	SETON HALL Duke leads 7-1 12/26/57 N W 69-6 2/23/61 A W 112-7 2/27/71 A W 89-1 4/1/89 N L 78-9 3/26/92 N W 81-6 11/19/01 N W 80-7 3/20/04 N W 90-6 11/16/05 H W 93-4	TON HALL ke leads 7-1 12/26/57 N W 69-62 2/23/61 A W 112-78 2/27/71 A W 89-61 4/1/89 N L 78-95 3/26/92 N W 81-69 11/19/01 N W 80-79 3/20/04 N W 90-62 11/16/05 H W 93-40	SETON HALL Duke leads 7-1 12/26/57 N W 69-62 2/23/61 A W 112-78 2/27/71 A W 89-61 4/1/89 N L 78-95 3/26/92 N W 81-69 11/19/01 N W 80-79 3/20/04 N W 90-62	EFTON HALL luke leads 7-1 12/26/57 N W 69-62 2/23/61 A W 112-78 2/27/711 A W 89-61 4/1/89 N L 78-95 3/26/92 N W 81-65 11/19/01 N W 80-79 3/20/04 N W 90-62	ETON HALL 12/26/57 N W 69-62 2/23/61 A W 112-78 2/27/71 A W 89-61 4/1/89 N L 78-95 3/26/92 N W 81-69 11/19/01 N W 80-79 3/20/04 N W 90-62	SETON HALL Duke leads 7-1 12/26/57 N W 69-62 2/23/61 A W 112-78 2/27/71 A W 89-61 4/1/89 N L 78-95 3/26/92 N W 81-69 11/19/01 N W 80-79 3/20/04 N W 90-62	SETON HALL Duke leads 7-1 12/26/57 N W 69-62 2/23/61 A W 112-78 2/27/71 A W 89-61 4/1/89 N L 78-95 3/26/92 N W 81-69 11/19/01 N W 80-79 3/20/04 N W 90-62	SETON HALL Duke leads 7-1 12/26/57 N W 69-62 2/23/61 A W 112-78 2/27/71 A W 89-61 4/1/89 N L 78-95 3/26/92 N W 81-69 11/19/01 N W 80-79	SETON HALL Duke leads 7-1 12/26/57 N W 69-62 2/23/61 A W 112-78 2/27/71 A W 89-61 ■ 4/1/89 N L 78-95 ■ 3/26/92 N W 81-69	SETON HALL Duke leads 7-1 12/26/57 N W 69-62 2/23/61 A W 112-78 2/27/71 A W 89-61
SETON HALL Duke leads 7-1 12/26/57 N W 69-62 2/23/61 A W 112-78 2/27/71 A W 89-61 4/1/89 N L 78-95 3/26/92 N W 81-69 11/19/01 N W 80-79 3/20/04 N W 90-62 11/16/05 H W 93-40	SETON HALL Duke leads 7-1 12/26/57 N W 69-6 2/23/61 A W 112-7 2/27/71 A W 89-0 4/1/89 N L 78-9 3/26/92 N W 81-6 11/19/01 N W 80-7 3/20/04 N W 90-6 11/16/05 H W 93-4	TON HALL ke leads 7-1 12/26/57 N W 69-62 2/23/61 A W 112-78 2/27/71 A W 89-61 4/1/89 N L 78-95 3/26/92 N W 81-69 11/19/01 N W 80-79 3/20/04 N W 90-62 11/16/05 H W 93-40	SETON HALL Duke leads 7-1 12/26/57 N W 69-6 2/23/61 A W 112-7 2/27/71 A W 89-1 4/1/89 N L 78-9 3/26/92 N W 81-6 11/19/01 N W 80-7 3/20/04 N W 90-6 11/16/05 H W 93-4	TON HALL ke leads 7-1 12/26/57 N W 69-62 2/23/61 A W 112-78 2/27/71 A W 89-61 4/1/89 N L 78-95 3/26/92 N W 81-69 11/19/01 N W 80-79 3/20/04 N W 90-62 11/16/05 H W 93-40	SETON HALL Duke leads 7-1 12/26/57 N W 69-62 2/23/61 A W 112-78 2/27/71 A W 89-61 4/1/89 N L 78-95 3/26/92 N W 81-69 11/19/01 N W 80-79 3/20/04 N W 90-62	EFTON HALL luke leads 7-1 12/26/57 N W 69-62 2/23/61 A W 112-78 2/27/711 A W 89-61 4/1/89 N L 78-95 3/26/92 N W 81-65 11/19/01 N W 80-79 3/20/04 N W 90-62	ETON HALL 12/26/57 N W 69-62 2/23/61 A W 112-78 2/27/71 A W 89-61 4/1/89 N L 78-95 3/26/92 N W 81-69 11/19/01 N W 80-79 3/20/04 N W 90-62	SETON HALL Duke leads 7-1 12/26/57 N W 69-62 2/23/61 A W 112-78 2/27/71 A W 89-61 4/1/89 N L 78-95 3/26/92 N W 81-69 11/19/01 N W 80-79 3/20/04 N W 90-62	SETON HALL Duke leads 7-1 12/26/57 N W 69-62 2/23/61 A W 112-78 2/27/71 A W 89-61 4/1/89 N L 78-95 3/26/92 N W 81-69 11/19/01 N W 80-79 3/20/04 N W 90-62	SETON HALL Duke leads 7-1 12/26/57 N W 69-62 2/23/61 A W 112-78 2/27/71 A W 89-61 4/1/89 N L 78-95 3/26/92 N W 81-69 11/19/01 N W 80-79	SETON HALL Duke leads 7-1 12/26/57 N W 69-62 2/23/61 A W 112-78 2/27/71 A W 89-61 ■ 4/1/89 N L 78-95 ■ 3/26/92 N W 81-69	SETON HALL Duke leads 7-1 12/26/57 N W 69-62 2/23/61 A W 112-78 2/27/71 A W 89-61
Duke leads 7-1 12/26/57 N W 69-62 2/23/61 A W 112-78 2/27/71 A W 89-61 ■ 4/1/89 N L 78-95 ■ 3/26/92 N W 81-69 11/19/01 N W 80-79 ■ 3/20/04 N W 90-62 11/16/05 H W 93-40	Duke leads 7-1 12/26/57 N W 69-6 2/23/61 A W 112-7 2/27/71 A W 89-0 ■ 4/1/89 N L 78-9 ■ 3/26/92 N W 81-6 11/19/01 N W 80-7 ■ 3/20/04 N W 90-6 11/16/05 H W 93-4	ke leads 7-1 12/26/57 N W 69-62 2/23/61 A W 112-78 2/27/71 A W 89-61 4/1/89 N L 78-95 3/26/92 N W 81-69 11/19/01 N W 80-79 3/20/04 N W 90-62 11/16/05 H W 93-40	Duke leads 7-1 12/26/57 N W 69-6 2/23/61 A W 112-7 2/27/71 A W 89-1 4/1/89 N L 78-5 3/26/92 N W 81-6 11/19/01 N W 80-7 3/20/04 N W 90-6 11/16/05 H W 93-4	ke leads 7-1 N W 69-62 2/23/61 A W 112-78 2/27/71 A W 89-61 4/1/89 N L 78-95 3/26/92 N W 81-69 11/19/01 N W 80-79 3/20/04 N W 90-62 11/16/05 H W 93-40	Duke leads 7-1 12/26/57 N W 69-62 2/23/61 A W 112-78 2/27/11 A W 89-61 4/1/89 N L 78-95 3/26/92 N W 81-69 11/19/01 N W 80-79 3/20/04 N W 90-62	buke leads 7-1 12/26/57 N W 69-62 2/23/61 A W 112-76 2/27/71 A W 89-6 ■ 4/1/89 N L 78-95 ■ 3/26/92 N W 81-65 11/19/01 N W 80-79 ■ 3/20/04 N W 90-62	uke leads 7-1 12/26/57 N W 69-62 2/23/61 A W 112-78 2/27/71 A W 89-61 ■ 4/1/89 N L 78-95 ■ 3/26/92 N W 81-69 11/19/01 N W 80-79 ■ 3/20/04 N W 90-62	Duke leads 7-1 12/26/57 N W 69-62 2/23/61 A W 112-78 2/27/71 A W 89-61 ■ 4/1/89 N L 78-95 ■ 3/26/92 N W 81-69 11/19/01 N W 80-79 ■ 3/20/04 N W 90-62	Duke leads 7-1 12/26/57 N W 69-62 2/23/61 A W 112-78 2/27/71 A W 89-61 ■ 4/1/89 N L 78-95 3/26/92 N W 81-69 11/19/01 N W 80-79 ■ 3/20/04 N W 90-62	Duke leads 7-1 12/26/57 N W 69-62 2/23/61 A W 112-78 2/27/71 A W 89-61 4/1/89 N L 78-95 3/26/92 N W 81-69 11/19/01 N W 80-79	Duke leads 7-1 12/26/57 N W 69-62 2/23/61 A W 112-78 2/27/71 A W 89-61 ■ 4/1/89 N L 78-95 ■ 3/26/92 N W 81-69	Duke leads 7-1 12/26/57 N W 69-62 2/23/61 A W 112-78 2/27/71 A W 89-61
Duke leads 7-1 12/26/57 N W 69-62 2/23/61 A W 112-78 2/27/71 A W 89-61 ■ 4/1/89 N L 78-95 ■ 3/26/92 N W 81-69 11/19/01 N W 80-79 ■ 3/20/04 N W 90-62 11/16/05 H W 93-40	Duke leads 7-1 12/26/57 N W 69-6 2/23/61 A W 112-7 2/27/71 A W 89-0 ■ 4/1/89 N L 78-9 ■ 3/26/92 N W 81-6 11/19/01 N W 80-7 ■ 3/20/04 N W 90-6 11/16/05 H W 93-4	ke leads 7-1 12/26/57 N W 69-62 2/23/61 A W 112-78 2/27/71 A W 89-61 4/1/89 N L 78-95 3/26/92 N W 81-69 11/19/01 N W 80-79 3/20/04 N W 90-62 11/16/05 H W 93-40	Duke leads 7-1 12/26/57 N W 69-6 2/23/61 A W 112-7 2/27/71 A W 89-1 4/1/89 N L 78-5 3/26/92 N W 81-6 11/19/01 N W 80-7 3/20/04 N W 90-6 11/16/05 H W 93-4	ke leads 7-1 N W 69-62 2/23/61 A W 112-78 2/27/71 A W 89-61 4/1/89 N L 78-95 3/26/92 N W 81-69 11/19/01 N W 80-79 3/20/04 N W 90-62 11/16/05 H W 93-40	Duke leads 7-1 12/26/57 N W 69-62 2/23/61 A W 112-78 2/27/11 A W 89-61 4/1/89 N L 78-95 3/26/92 N W 81-69 11/19/01 N W 80-79 3/20/04 N W 90-62	buke leads 7-1 12/26/57 N W 69-62 2/23/61 A W 112-76 2/27/71 A W 89-6 ■ 4/1/89 N L 78-95 ■ 3/26/92 N W 81-65 11/19/01 N W 80-79 ■ 3/20/04 N W 90-62	uke leads 7-1 12/26/57 N W 69-62 2/23/61 A W 112-78 2/27/71 A W 89-61 ■ 4/1/89 N L 78-95 ■ 3/26/92 N W 81-69 11/19/01 N W 80-79 ■ 3/20/04 N W 90-62	Duke leads 7-1 12/26/57 N W 69-62 2/23/61 A W 112-78 2/27/71 A W 89-61 ■ 4/1/89 N L 78-95 ■ 3/26/92 N W 81-69 11/19/01 N W 80-79 ■ 3/20/04 N W 90-62	Duke leads 7-1 12/26/57 N W 69-62 2/23/61 A W 112-78 2/27/71 A W 89-61 ■ 4/1/89 N L 78-95 3/26/92 N W 81-69 11/19/01 N W 80-79 ■ 3/20/04 N W 90-62	Duke leads 7-1 12/26/57 N W 69-62 2/23/61 A W 112-78 2/27/71 A W 89-61 4/1/89 N L 78-95 3/26/92 N W 81-69 11/19/01 N W 80-79	Duke leads 7-1 12/26/57 N W 69-62 2/23/61 A W 112-78 2/27/71 A W 89-61 ■ 4/1/89 N L 78-95 ■ 3/26/92 N W 81-69	Duke leads 7-1 12/26/57 N W 69-62 2/23/61 A W 112-78 2/27/71 A W 89-61
Duke leads 7-1 12/26/57 N W 69-62 2/23/61 A W 112-78 2/27/71 A W 89-61 ■ 4/1/89 N L 78-95 ■ 3/26/92 N W 81-69 11/19/01 N W 80-79 ■ 3/20/04 N W 90-62 11/16/05 H W 93-40	Duke leads 7-1 12/26/57 N W 69-6 2/23/61 A W 112-7 2/27/71 A W 89-0 ■ 4/1/89 N L 78-9 ■ 3/26/92 N W 81-6 11/19/01 N W 80-7 ■ 3/20/04 N W 90-6 11/16/05 H W 93-4	ke leads 7-1 12/26/57 N W 69-62 2/23/61 A W 112-78 2/27/71 A W 89-61 4/1/89 N L 78-95 3/26/92 N W 81-69 11/19/01 N W 80-79 3/20/04 N W 90-62 11/16/05 H W 93-40	Duke leads 7-1 12/26/57 N W 69-6 2/23/61 A W 112-7 2/27/71 A W 89-1 4/1/89 N L 78-5 3/26/92 N W 81-6 11/19/01 N W 80-7 3/20/04 N W 90-6 11/16/05 H W 93-4	ke leads 7-1 N W 69-62 2/23/61 A W 112-78 2/27/71 A W 89-61 4/1/89 N L 78-95 3/26/92 N W 81-69 11/19/01 N W 80-79 3/20/04 N W 90-62 11/16/05 H W 93-40	Duke leads 7-1 12/26/57 N W 69-62 2/23/61 A W 112-78 2/27/11 A W 89-61 4/1/89 N L 78-95 3/26/92 N W 81-69 11/19/01 N W 80-79 3/20/04 N W 90-62	buke leads 7-1 12/26/57 N W 69-62 2/23/61 A W 112-76 2/27/71 A W 89-6 ■ 4/1/89 N L 78-95 ■ 3/26/92 N W 81-65 11/19/01 N W 80-79 ■ 3/20/04 N W 90-62	uke leads 7-1 12/26/57 N W 69-62 2/23/61 A W 112-78 2/27/71 A W 89-61 ■ 4/1/89 N L 78-95 ■ 3/26/92 N W 81-69 11/19/01 N W 80-79 ■ 3/20/04 N W 90-62	Duke leads 7-1 12/26/57 N W 69-62 2/23/61 A W 112-78 2/27/71 A W 89-61 ■ 4/1/89 N L 78-95 ■ 3/26/92 N W 81-69 11/19/01 N W 80-79 ■ 3/20/04 N W 90-62	Duke leads 7-1 12/26/57 N W 69-62 2/23/61 A W 112-78 2/27/71 A W 89-61 ■ 4/1/89 N L 78-95 3/26/92 N W 81-69 11/19/01 N W 80-79 ■ 3/20/04 N W 90-62	Duke leads 7-1 12/26/57 N W 69-62 2/23/61 A W 112-78 2/27/71 A W 89-61 4/1/89 N L 78-95 3/26/92 N W 81-69 11/19/01 N W 80-79	Duke leads 7-1 12/26/57 N W 69-62 2/23/61 A W 112-78 2/27/71 A W 89-61 ■ 4/1/89 N L 78-95 ■ 3/26/92 N W 81-69	Duke leads 7-1 12/26/57 N W 69-62 2/23/61 A W 112-78 2/27/71 A W 89-61
Duke leads 7-1 12/26/57 N W 69-62 2/23/61 A W 112-78 2/27/71 A W 89-61 ■ 4/1/89 N L 78-95 ■ 3/26/92 N W 81-69 11/19/01 N W 80-79 ■ 3/20/04 N W 90-62 11/16/05 H W 93-40	Duke leads 7-1 12/26/57 N W 69-6 2/23/61 A W 112-7 2/27/71 A W 89-0 ■ 4/1/89 N L 78-9 ■ 3/26/92 N W 81-6 11/19/01 N W 80-7 ■ 3/20/04 N W 90-6 11/16/05 H W 93-4	ke leads 7-1 12/26/57 N W 69-62 2/23/61 A W 112-78 2/27/71 A W 89-61 4/1/89 N L 78-95 3/26/92 N W 81-69 11/19/01 N W 80-79 3/20/04 N W 90-62 11/16/05 H W 93-40	Duke leads 7-1 12/26/57 N W 69-6 2/23/61 A W 112-7 2/27/71 A W 89-1 4/1/89 N L 78-5 3/26/92 N W 81-6 11/19/01 N W 80-7 3/20/04 N W 90-6 11/16/05 H W 93-4	ke leads 7-1 N W 69-62 2/23/61 A W 112-78 2/27/71 A W 89-61 4/1/89 N L 78-95 3/26/92 N W 81-69 11/19/01 N W 80-79 3/20/04 N W 90-62 11/16/05 H W 93-40	Duke leads 7-1 12/26/57 N W 69-62 2/23/61 A W 112-78 2/27/11 A W 89-61 4/1/89 N L 78-95 3/26/92 N W 81-69 11/19/01 N W 80-79 3/20/04 N W 90-62	buke leads 7-1 12/26/57 N W 69-62 2/23/61 A W 112-76 2/27/71 A W 89-6 ■ 4/1/89 N L 78-95 ■ 3/26/92 N W 81-65 11/19/01 N W 80-79 ■ 3/20/04 N W 90-62	uke leads 7-1 12/26/57 N W 69-62 2/23/61 A W 112-78 2/27/71 A W 89-61 ■ 4/1/89 N L 78-95 ■ 3/26/92 N W 81-69 11/19/01 N W 80-79 ■ 3/20/04 N W 90-62	Duke leads 7-1 12/26/57 N W 69-62 2/23/61 A W 112-78 2/27/71 A W 89-61 ■ 4/1/89 N L 78-95 ■ 3/26/92 N W 81-69 11/19/01 N W 80-79 ■ 3/20/04 N W 90-62	Duke leads 7-1 12/26/57 N W 69-62 2/23/61 A W 112-78 2/27/71 A W 89-61 ■ 4/1/89 N L 78-95 3/26/92 N W 81-69 11/19/01 N W 80-79 ■ 3/20/04 N W 90-62	Duke leads 7-1 12/26/57 N W 69-62 2/23/61 A W 112-78 2/27/71 A W 89-61 4/1/89 N L 78-95 3/26/92 N W 81-69 11/19/01 N W 80-79	Duke leads 7-1 12/26/57 N W 69-62 2/23/61 A W 112-78 2/27/71 A W 89-61 ■ 4/1/89 N L 78-95 ■ 3/26/92 N W 81-69	Duke leads 7-1 12/26/57 N W 69-62 2/23/61 A W 112-78 2/27/71 A W 89-61
Duke leads 7-1 12/26/57 N W 69-62 2/23/61 A W 112-78 2/27/71 A W 89-61 ■ 4/1/89 N L 78-95 ■ 3/26/92 N W 81-69 11/19/01 N W 80-79 ■ 3/20/04 N W 90-62 11/16/05 H W 93-40	Duke leads 7-1 12/26/57 N W 69-6 2/23/61 A W 112-7 2/27/71 A W 89-0 ■ 4/1/89 N L 78-9 ■ 3/26/92 N W 81-6 11/19/01 N W 80-7 ■ 3/20/04 N W 90-6 11/16/05 H W 93-4	ke leads 7-1 12/26/57 N W 69-62 2/23/61 A W 112-78 2/27/71 A W 89-61 4/1/89 N L 78-95 3/26/92 N W 81-69 11/19/01 N W 80-79 3/20/04 N W 90-62 11/16/05 H W 93-40	Duke leads 7-1 12/26/57 N W 69-6 2/23/61 A W 112-7 2/27/71 A W 89-1 4/1/89 N L 78-5 3/26/92 N W 81-6 11/19/01 N W 80-7 3/20/04 N W 90-6 11/16/05 H W 93-4	ke leads 7-1 N W 69-62 2/23/61 A W 112-78 2/27/71 A W 89-61 4/1/89 N L 78-95 3/26/92 N W 81-69 11/19/01 N W 80-79 3/20/04 N W 90-62 11/16/05 H W 93-40	Duke leads 7-1 12/26/57 N W 69-62 2/23/61 A W 112-78 2/27/11 A W 89-61 4/1/89 N L 78-95 3/26/92 N W 81-69 11/19/01 N W 80-79 3/20/04 N W 90-62	buke leads 7-1 12/26/57 N W 69-62 2/23/61 A W 112-76 2/27/71 A W 89-6 ■ 4/1/89 N L 78-95 ■ 3/26/92 N W 81-65 11/19/01 N W 80-79 ■ 3/20/04 N W 90-62	uke leads 7-1 12/26/57 N W 69-62 2/23/61 A W 112-78 2/27/71 A W 89-61 ■ 4/1/89 N L 78-95 ■ 3/26/92 N W 81-69 11/19/01 N W 80-79 ■ 3/20/04 N W 90-62	Duke leads 7-1 12/26/57 N W 69-62 2/23/61 A W 112-78 2/27/71 A W 89-61 ■ 4/1/89 N L 78-95 ■ 3/26/92 N W 81-69 11/19/01 N W 80-79 ■ 3/20/04 N W 90-62	Duke leads 7-1 12/26/57 N W 69-62 2/23/61 A W 112-78 2/27/71 A W 89-61 ■ 4/1/89 N L 78-95 3/26/92 N W 81-69 11/19/01 N W 80-79 ■ 3/20/04 N W 90-62	Duke leads 7-1 12/26/57 N W 69-62 2/23/61 A W 112-78 2/27/71 A W 89-61 4/1/89 N L 78-95 3/26/92 N W 81-69 11/19/01 N W 80-79	Duke leads 7-1 12/26/57 N W 69-62 2/23/61 A W 112-78 2/27/71 A W 89-61 ■ 4/1/89 N L 78-95 ■ 3/26/92 N W 81-69	Duke leads 7-1 12/26/57 N W 69-62 2/23/61 A W 112-78 2/27/71 A W 89-61
12/26/57 N W 69-62 2/23/61 A W 112-78 2/27/71 A W 89-61 4/1/89 N L 78-95 3/26/92 N W 81-69 11/19/01 N W 80-79 3/20/04 N W 90-62 11/16/05 H W 93-40	12/26/57 N W 69-6 2/23/61 A W 112-7 2/27/71 A W 89-6 ■ 4/1/89 N L 78-9 ■ 3/26/92 N W 81-6 11/19/01 N W 80-7 ■ 3/20/04 N W 90-6 11/16/05 H W 93-4 SIENA	12/26/57 N W 69-62 2/23/61 A W 112-78 2/27/71 A W 89-61 4/1/89 N L 78-95 3/26/92 N W 81-69 11/19/01 N W 80-79 3/20/04 N W 90-62 11/16/05 H W 93-40	12/26/57 N W 69-6 2/23/61 A W 112-7 2/27/71 A W 89-1 4/1/89 N L 78-5 3/26/92 N W 81-6 11/19/01 N W 80-7 3/20/04 N W 90-6 11/16/05 H W 93-4	12/26/57 N W 69-62 2/23/61 A W 112-78 2/27/71 A W 89-61 4/1/89 N L 78-95 3/26/92 N W 81-69 11/19/01 N W 80-79 3/20/04 N W 90-62 11/16/05 H W 93-40	12/26/57 N W 69-62 2/23/61 A W 112-78 2/27/71 A W 89-61 ■ 4/1/89 N L 78-95 ■ 3/26/92 N W 81-69 11/19/01 N W 80-79 ■ 3/20/04 N W 90-62	12/26/57 N W 69-62 2/23/61 A W 112-78 2/27/71 A W 89-6 4/1/89 N L 78-95 3/26/92 N W 81-69 11/19/01 N W 80-73 3/20/04 N W 90-62	12/26/57 N W 69-62 2/23/61 A W 112-78 2/27/71 A W 89-61 1 4/1/89 N L 78-95 1 3/26/92 N W 81-69 11/19/01 N W 80-79 1 3/20/04 N W 90-62	12/26/57 N W 69-62 2/23/61 A W 112-78 2/27/71 A W 89-61 4/1/89 N L 78-95 3/26/92 N W 81-69 11/19/01 N W 80-79	12/26/57 N W 69-62 2/23/61 A W 112-78 2/27/71 A W 89-61 4/1/89 N L 78-95 3/26/92 N W 81-69 11/19/01 N W 80-79 3/20/04 N W 90-62	12/26/57 N W 69-62 2/23/61 A W 112-78 2/27/71 A W 89-61 ■ 4/1/89 N L 78-95 ■ 3/26/92 N W 81-69 11/19/01 N W 80-79	12/26/57 N W 69-62 2/23/61 A W 112-78 2/27/71 A W 89-61 ■ 4/1/89 N L 78-95 ■ 3/26/92 N W 81-69	12/26/57 N W 69-62 2/23/61 A W 112-78 2/27/71 A W 89-61
12/26/57 N W 69-62 2/23/61 A W 112-78 2/27/71 A W 89-61 4/1/89 N L 78-95 3/26/92 N W 81-69 11/19/01 N W 80-79 3/20/04 N W 90-62 11/16/05 H W 93-40	12/26/57 N W 69-6 2/23/61 A W 112-7 2/27/71 A W 89-6 ■ 4/1/89 N L 78-9 ■ 3/26/92 N W 81-6 11/19/01 N W 80-7 ■ 3/20/04 N W 90-6 11/16/05 H W 93-4 SIENA	12/26/57 N W 69-62 2/23/61 A W 112-78 2/27/71 A W 89-61 4/1/89 N L 78-95 3/26/92 N W 81-69 11/19/01 N W 80-79 3/20/04 N W 90-62 11/16/05 H W 93-40	12/26/57 N W 69-6 2/23/61 A W 112-7 2/27/71 A W 89-1 4/1/89 N L 78-5 3/26/92 N W 81-6 11/19/01 N W 80-7 3/20/04 N W 90-6 11/16/05 H W 93-4	12/26/57 N W 69-62 2/23/61 A W 112-78 2/27/71 A W 89-61 4/1/89 N L 78-95 3/26/92 N W 81-69 11/19/01 N W 80-79 3/20/04 N W 90-62 11/16/05 H W 93-40	12/26/57 N W 69-62 2/23/61 A W 112-78 2/27/71 A W 89-61 ■ 4/1/89 N L 78-95 ■ 3/26/92 N W 81-69 11/19/01 N W 80-79 ■ 3/20/04 N W 90-62	12/26/57 N W 69-62 2/23/61 A W 112-78 2/27/71 A W 89-6 4/1/89 N L 78-95 3/26/92 N W 81-69 11/19/01 N W 80-73 3/20/04 N W 90-62	12/26/57 N W 69-62 2/23/61 A W 112-78 2/27/71 A W 89-61 1 4/1/89 N L 78-95 1 3/26/92 N W 81-69 11/19/01 N W 80-79 1 3/20/04 N W 90-62	12/26/57 N W 69-62 2/23/61 A W 112-78 2/27/71 A W 89-61 4/1/89 N L 78-95 3/26/92 N W 81-69 11/19/01 N W 80-79	12/26/57 N W 69-62 2/23/61 A W 112-78 2/27/71 A W 89-61 4/1/89 N L 78-95 3/26/92 N W 81-69 11/19/01 N W 80-79 3/20/04 N W 90-62	12/26/57 N W 69-62 2/23/61 A W 112-78 2/27/71 A W 89-61 ■ 4/1/89 N L 78-95 ■ 3/26/92 N W 81-69 11/19/01 N W 80-79	12/26/57 N W 69-62 2/23/61 A W 112-78 2/27/71 A W 89-61 ■ 4/1/89 N L 78-95 ■ 3/26/92 N W 81-69	12/26/57 N W 69-62 2/23/61 A W 112-78 2/27/71 A W 89-61
12/26/57 N W 69-62 2/23/61 A W 112-78 2/27/71 A W 89-61 4/1/89 N L 78-95 3/26/92 N W 81-69 11/19/01 N W 80-79 3/20/04 N W 90-62 11/16/05 H W 93-40	12/26/57 N W 69-6 2/23/61 A W 112-7 2/27/71 A W 89-6 ■ 4/1/89 N L 78-9 ■ 3/26/92 N W 81-6 11/19/01 N W 80-7 ■ 3/20/04 N W 90-6 11/16/05 H W 93-4 SIENA	12/26/57 N W 69-62 2/23/61 A W 112-78 2/27/71 A W 89-61 4/1/89 N L 78-95 3/26/92 N W 81-69 11/19/01 N W 80-79 3/20/04 N W 90-62 11/16/05 H W 93-40	12/26/57 N W 69-6 2/23/61 A W 112-7 2/27/71 A W 89-1 4/1/89 N L 78-5 3/26/92 N W 81-6 11/19/01 N W 80-7 3/20/04 N W 90-6 11/16/05 H W 93-4	12/26/57 N W 69-62 2/23/61 A W 112-78 2/27/71 A W 89-61 4/1/89 N L 78-95 3/26/92 N W 81-69 11/19/01 N W 80-79 3/20/04 N W 90-62 11/16/05 H W 93-40	12/26/57 N W 69-62 2/23/61 A W 112-78 2/27/71 A W 89-61 ■ 4/1/89 N L 78-95 ■ 3/26/92 N W 81-69 11/19/01 N W 80-79 ■ 3/20/04 N W 90-62	12/26/57 N W 69-62 2/23/61 A W 112-78 2/27/71 A W 89-6 4/1/89 N L 78-95 3/26/92 N W 81-69 11/19/01 N W 80-73 3/20/04 N W 90-62	12/26/57 N W 69-62 2/23/61 A W 112-78 2/27/71 A W 89-61 1 4/1/89 N L 78-95 1 3/26/92 N W 81-69 11/19/01 N W 80-79 1 3/20/04 N W 90-62	12/26/57 N W 69-62 2/23/61 A W 112-78 2/27/71 A W 89-61 4/1/89 N L 78-95 3/26/92 N W 81-69 11/19/01 N W 80-79	12/26/57 N W 69-62 2/23/61 A W 112-78 2/27/71 A W 89-61 4/1/89 N L 78-95 3/26/92 N W 81-69 11/19/01 N W 80-79 3/20/04 N W 90-62	12/26/57 N W 69-62 2/23/61 A W 112-78 2/27/71 A W 89-61 ■ 4/1/89 N L 78-95 ■ 3/26/92 N W 81-69 11/19/01 N W 80-79	12/26/57 N W 69-62 2/23/61 A W 112-78 2/27/71 A W 89-61 ■ 4/1/89 N L 78-95 ■ 3/26/92 N W 81-69	12/26/57 N W 69-62 2/23/61 A W 112-78 2/27/71 A W 89-61
2/23/61 A W 112-78 2/27/71 A W 89-61 4/1/89 N L 78-95 3/26/92 N W 81-69 11/19/01 N W 80-79 3/20/04 N W 90-62 11/16/05 H W 93-40	2/23/61 A W 112-7 2/27/71 A W 89-6 ■ 4/1/89 N L 78-9 ■ 3/26/92 N W 81-6 11/19/01 N W 80-7 ■ 3/20/04 N W 90-6 11/16/05 H W 93-4 SIENA	2/23/61 A W 112-78 2/27/71 A W 89-61 4/1/89 N L 78-95 3/26/92 N W 81-69 11/19/01 N W 80-79 3/20/04 N W 90-62 11/16/05 H W 93-40	2/23/61 A W 112-7 2/27/71 A W 89-1 ■ 4/1/89 N L 78-9 ■ 3/26/92 N W 81-6 11/19/01 N W 80-7 ■ 3/20/04 N W 90-6 11/16/05 H W 93-4	2/23/61 A W 112-78 2/27/71 A W 89-61 4/1/89 N L 78-95 3/26/92 N W 81-69 11/19/01 N W 80-79 3/20/04 N W 90-62 11/16/05 H W 93-40	2/23/61 A W 112-78 2/27/71 A W 89-61 ■ 4/1/89 N L 78-95 ■ 3/26/92 N W 81-69 11/19/01 N W 80-79 ■ 3/20/04 N W 90-62	2/23/61 A W 112-78 2/27/71 A W 89-6 ■ 4/1/89 N L 78-95 ■ 3/26/92 N W 81-69 11/19/01 N W 80-79 ■ 3/20/04 N W 90-62	2/23/61 A W 112-78 2/27/71 A W 89-61 ■ 4/1/89 N L 78-95 ■ 3/26/92 N W 81-69 11/19/01 N W 80-79 ■ 3/20/04 N W 90-62	2/23/61 A W 112-78 2/27/71 A W 89-61 4/1/89 N L 78-95 3/26/92 N W 81-69 11/19/01 N W 80-79 3/20/04 N W 90-62	2/23/61 A W 112-78 2/27/71 A W 89-61 4/1/89 N L 78-95 3/26/92 N W 81-69 11/19/01 N W 80-79 3/20/04 N W 90-62	2/23/61 A W 112-78 2/27/71 A W 89-61 ■ 4/1/89 N L 78-95 ■ 3/26/92 N W 81-69 11/19/01 N W 80-79	2/23/61 A W 112-78 2/27/71 A W 89-61 ■ 4/1/89 N L 78-95 ■ 3/26/92 N W 81-69	2/23/61 A W 112-78 2/27/71 A W 89-61
2/23/61 A W 112-78 2/27/71 A W 89-61 4/1/89 N L 78-95 3/26/92 N W 81-69 11/19/01 N W 80-79 3/20/04 N W 90-62 11/16/05 H W 93-40	2/23/61 A W 112-7 2/27/71 A W 89-6 ■ 4/1/89 N L 78-9 ■ 3/26/92 N W 81-6 11/19/01 N W 80-7 ■ 3/20/04 N W 90-6 11/16/05 H W 93-4 SIENA	2/23/61 A W 112-78 2/27/71 A W 89-61 4/1/89 N L 78-95 3/26/92 N W 81-69 11/19/01 N W 80-79 3/20/04 N W 90-62 11/16/05 H W 93-40	2/23/61 A W 112-7 2/27/71 A W 89-1 ■ 4/1/89 N L 78-9 ■ 3/26/92 N W 81-6 11/19/01 N W 80-7 ■ 3/20/04 N W 90-6 11/16/05 H W 93-4	2/23/61 A W 112-78 2/27/71 A W 89-61 4/1/89 N L 78-95 3/26/92 N W 81-69 11/19/01 N W 80-79 3/20/04 N W 90-62 11/16/05 H W 93-40	2/23/61 A W 112-78 2/27/71 A W 89-61 ■ 4/1/89 N L 78-95 ■ 3/26/92 N W 81-69 11/19/01 N W 80-79 ■ 3/20/04 N W 90-62	2/23/61 A W 112-78 2/27/71 A W 89-6 ■ 4/1/89 N L 78-95 ■ 3/26/92 N W 81-69 11/19/01 N W 80-79 ■ 3/20/04 N W 90-62	2/23/61 A W 112-78 2/27/71 A W 89-61 ■ 4/1/89 N L 78-95 ■ 3/26/92 N W 81-69 11/19/01 N W 80-79 ■ 3/20/04 N W 90-62	2/23/61 A W 112-78 2/27/71 A W 89-61 4/1/89 N L 78-95 3/26/92 N W 81-69 11/19/01 N W 80-79 3/20/04 N W 90-62	2/23/61 A W 112-78 2/27/71 A W 89-61 4/1/89 N L 78-95 3/26/92 N W 81-69 11/19/01 N W 80-79 3/20/04 N W 90-62	2/23/61 A W 112-78 2/27/71 A W 89-61 ■ 4/1/89 N L 78-95 ■ 3/26/92 N W 81-69 11/19/01 N W 80-79	2/23/61 A W 112-78 2/27/71 A W 89-61 ■ 4/1/89 N L 78-95 ■ 3/26/92 N W 81-69	2/23/61 A W 112-78 2/27/71 A W 89-61
2/27/71 A W 89-61 ■ 4/1/89 N L 78-95 ■ 3/26/92 N W 81-69 11/19/01 N W 80-79 ■ 3/20/04 N W 90-62 11/16/05 H W 93-40	2/27/71 A W 89-t ■ 4/1/89 N L 78-9 ■ 3/26/92 N W 81-6 11/19/01 N W 80-7 ■ 3/20/04 N W 90-6 11/16/05 H W 93-4 SIENA	2/27/71 A W 89-61 4/1/89 N L 78-95 3/26/92 N W 81-69 11/19/01 N W 80-79 3/20/04 N W 90-62 11/16/05 H W 93-40	2/27/71 A W 89-1 ■ 4/1/89 N L 78-5 ■ 3/26/92 N W 81-6 11/19/01 N W 80-7 ■ 3/20/04 N W 90-6 11/16/05 H W 93-4	2/27/71 A W 89-61 4/1/89 N L 78-95 3/26/92 N W 81-69 11/19/01 N W 80-79 3/20/04 N W 90-62 11/16/05 H W 93-40	2/27/71 A W 89-61 ■ 4/1/89 N L 78-95 ■ 3/26/92 N W 81-69 11/19/01 N W 80-79 ■ 3/20/04 N W 90-62	2/27/71 A W 89-6 4/1/89 N L 78-95 3/26/92 N W 81-69 11/19/01 N W 80-79 3/20/04 N W 90-62	2/27/71 A W 89-61 ■ 4/1/89 N L 78-95 ■ 3/26/92 N W 81-69 11/19/01 N W 80-79 ■ 3/20/04 N W 90-62	2/27/71 A W 89-61 4/1/89 N L 78-95 3/26/92 N W 81-69 11/19/01 N W 80-79 3/20/04 N W 90-62	2/27/71 A W 89-61 4/1/89 N L 78-95 3/26/92 N W 81-69 11/19/01 N W 80-79 3/20/04 N W 90-62	2/27/71 A W 89-61 ■ 4/1/89 N L 78-95 ■ 3/26/92 N W 81-69 11/19/01 N W 80-79	2/27/71 A W 89-61 ■ 4/1/89 N L 78-95 ■ 3/26/92 N W 81-69	2/27/71 A W 89-61
2/27/71 A W 89-61 ■ 4/1/89 N L 78-95 ■ 3/26/92 N W 81-69 11/19/01 N W 80-79 ■ 3/20/04 N W 90-62 11/16/05 H W 93-40	2/27/71 A W 89-t ■ 4/1/89 N L 78-9 ■ 3/26/92 N W 81-6 11/19/01 N W 80-7 ■ 3/20/04 N W 90-6 11/16/05 H W 93-4 SIENA	2/27/71 A W 89-61 4/1/89 N L 78-95 3/26/92 N W 81-69 11/19/01 N W 80-79 3/20/04 N W 90-62 11/16/05 H W 93-40	2/27/71 A W 89-1 ■ 4/1/89 N L 78-5 ■ 3/26/92 N W 81-6 11/19/01 N W 80-7 ■ 3/20/04 N W 90-6 11/16/05 H W 93-4	2/27/71 A W 89-61 4/1/89 N L 78-95 3/26/92 N W 81-69 11/19/01 N W 80-79 3/20/04 N W 90-62 11/16/05 H W 93-40	2/27/71 A W 89-61 ■ 4/1/89 N L 78-95 ■ 3/26/92 N W 81-69 11/19/01 N W 80-79 ■ 3/20/04 N W 90-62	2/27/71 A W 89-6 4/1/89 N L 78-95 3/26/92 N W 81-69 11/19/01 N W 80-79 3/20/04 N W 90-62	2/27/71 A W 89-61 ■ 4/1/89 N L 78-95 ■ 3/26/92 N W 81-69 11/19/01 N W 80-79 ■ 3/20/04 N W 90-62	2/27/71 A W 89-61 4/1/89 N L 78-95 3/26/92 N W 81-69 11/19/01 N W 80-79 3/20/04 N W 90-62	2/27/71 A W 89-61 4/1/89 N L 78-95 3/26/92 N W 81-69 11/19/01 N W 80-79 3/20/04 N W 90-62	2/27/71 A W 89-61 ■ 4/1/89 N L 78-95 ■ 3/26/92 N W 81-69 11/19/01 N W 80-79	2/27/71 A W 89-61 ■ 4/1/89 N L 78-95 ■ 3/26/92 N W 81-69	2/27/71 A W 89-61
2/27/71 A W 89-61 ■ 4/1/89 N L 78-95 ■ 3/26/92 N W 81-69 11/19/01 N W 80-79 ■ 3/20/04 N W 90-62 11/16/05 H W 93-40	2/27/71 A W 89-t ■ 4/1/89 N L 78-9 ■ 3/26/92 N W 81-6 11/19/01 N W 80-7 ■ 3/20/04 N W 90-6 11/16/05 H W 93-4 SIENA	2/27/71 A W 89-61 4/1/89 N L 78-95 3/26/92 N W 81-69 11/19/01 N W 80-79 3/20/04 N W 90-62 11/16/05 H W 93-40	2/27/71 A W 89-1 ■ 4/1/89 N L 78-5 ■ 3/26/92 N W 81-6 11/19/01 N W 80-7 ■ 3/20/04 N W 90-6 11/16/05 H W 93-4	2/27/71 A W 89-61 4/1/89 N L 78-95 3/26/92 N W 81-69 11/19/01 N W 80-79 3/20/04 N W 90-62 11/16/05 H W 93-40	2/27/71 A W 89-61 ■ 4/1/89 N L 78-95 ■ 3/26/92 N W 81-69 11/19/01 N W 80-79 ■ 3/20/04 N W 90-62	2/27/71 A W 89-6 4/1/89 N L 78-95 3/26/92 N W 81-69 11/19/01 N W 80-79 3/20/04 N W 90-62	2/27/71 A W 89-61 ■ 4/1/89 N L 78-95 ■ 3/26/92 N W 81-69 11/19/01 N W 80-79 ■ 3/20/04 N W 90-62	2/27/71 A W 89-61 4/1/89 N L 78-95 3/26/92 N W 81-69 11/19/01 N W 80-79 3/20/04 N W 90-62	2/27/71 A W 89-61 4/1/89 N L 78-95 3/26/92 N W 81-69 11/19/01 N W 80-79 3/20/04 N W 90-62	2/27/71 A W 89-61 ■ 4/1/89 N L 78-95 ■ 3/26/92 N W 81-69 11/19/01 N W 80-79	2/27/71 A W 89-61 ■ 4/1/89 N L 78-95 ■ 3/26/92 N W 81-69	2/27/71 A W 89-61
■ 4/1/89 N L 78-95 ■ 3/26/92 N W 81-69 11/19/01 N W 80-79 ■ 3/20/04 N W 90-62 11/16/05 H W 93-40	■ 4/1/89 N L 78-9 ■ 3/26/92 N W 81-6 11/19/01 N W 80-7 ■ 3/20/04 N W 90-6 11/16/05 H W 93-4 SIENA	4/1/89 N L 78-95 3/26/92 N W 81-69 11/19/01 N W 80-79 3/20/04 N W 90-62 11/16/05 H W 93-40	■ 4/1/89 N L 78-9 ■ 3/26/92 N W 81-6 11/19/01 N W 80-7 ■ 3/20/04 N W 90-6 11/16/05 H W 93-4	4/1/89 N L 78-95 3/26/92 N W 81-69 11/19/01 N W 80-79 3/20/04 N W 90-62 11/16/05 H W 93-40	■ 4/1/89 N L 78-95 ■ 3/26/92 N W 81-69 11/19/01 N W 80-79 ■ 3/20/04 N W 90-62	■ 4/1/89 N L 78-95 ■ 3/26/92 N W 81-69 11/19/01 N W 80-79 ■ 3/20/04 N W 90-62	1 4/1/89 N L 78-95 1 3/26/92 N W 81-69 11/19/01 N W 80-79 1 3/20/04 N W 90-62	■ 4/1/89 N L 78-95 ■ 3/26/92 N W 81-69 11/19/01 N W 80-79 ■ 3/20/04 N W 90-62	■ 4/1/89 N L 78-95 ■ 3/26/92 N W 81-69 11/19/01 N W 80-79 ■ 3/20/04 N W 90-62	■ 4/1/89 N L 78-95 ■ 3/26/92 N W 81-69 11/19/01 N W 80-79	■ 4/1/89 N L 78-95 ■ 3/26/92 N W 81-69	
■ 4/1/89 N L 78-95 ■ 3/26/92 N W 81-69 11/19/01 N W 80-79 ■ 3/20/04 N W 90-62 11/16/05 H W 93-40	■ 4/1/89 N L 78-9 ■ 3/26/92 N W 81-6 11/19/01 N W 80-7 ■ 3/20/04 N W 90-6 11/16/05 H W 93-4 SIENA	4/1/89 N L 78-95 3/26/92 N W 81-69 11/19/01 N W 80-79 3/20/04 N W 90-62 11/16/05 H W 93-40	■ 4/1/89 N L 78-9 ■ 3/26/92 N W 81-6 11/19/01 N W 80-7 ■ 3/20/04 N W 90-6 11/16/05 H W 93-4	4/1/89 N L 78-95 3/26/92 N W 81-69 11/19/01 N W 80-79 3/20/04 N W 90-62 11/16/05 H W 93-40	■ 4/1/89 N L 78-95 ■ 3/26/92 N W 81-69 11/19/01 N W 80-79 ■ 3/20/04 N W 90-62	■ 4/1/89 N L 78-95 ■ 3/26/92 N W 81-69 11/19/01 N W 80-79 ■ 3/20/04 N W 90-62	1 4/1/89 N L 78-95 1 3/26/92 N W 81-69 11/19/01 N W 80-79 1 3/20/04 N W 90-62	■ 4/1/89 N L 78-95 ■ 3/26/92 N W 81-69 11/19/01 N W 80-79 ■ 3/20/04 N W 90-62	■ 4/1/89 N L 78-95 ■ 3/26/92 N W 81-69 11/19/01 N W 80-79 ■ 3/20/04 N W 90-62	■ 4/1/89 N L 78-95 ■ 3/26/92 N W 81-69 11/19/01 N W 80-79	■ 4/1/89 N L 78-95 ■ 3/26/92 N W 81-69	
■ 3/26/92 N W 81-69 11/19/01 N W 80-79 ■ 3/20/04 N W 90-62 11/16/05 H W 93-40	■ 3/26/92 N W 81-6 11/19/01 N W 80-7 ■ 3/20/04 N W 90-6 11/16/05 H W 93-4 SIENA	3/26/92 N W 81-69 11/19/01 N W 80-79 3/20/04 N W 90-62 11/16/05 H W 93-40	■ 3/26/92 N W 81-6 11/19/01 N W 80-7 ■ 3/20/04 N W 90-6 11/16/05 H W 93-4	3/26/92 N W 81-69 11/19/01 N W 80-79 3/20/04 N W 90-62 11/16/05 H W 93-40	■ 3/26/92 N W 81-69 11/19/01 N W 80-79 ■ 3/20/04 N W 90-62	■ 3/26/92 N W 81-69 11/19/01 N W 80-79 ■ 3/20/04 N W 90-62	■ 3/26/92 N W 81-69 11/19/01 N W 80-79 ■ 3/20/04 N W 90-62	■ 3/26/92 N W 81-69 11/19/01 N W 80-79 ■ 3/20/04 N W 90-62	■ 3/26/92 N W 81-69 11/19/01 N W 80-79 ■ 3/20/04 N W 90-62	■ 3/26/92 N W 81-69 11/19/01 N W 80-79	■ 3/26/92 N W 81-69	■ 4/1/89 N L 78-95
■ 3/26/92 N W 81-69 11/19/01 N W 80-79 ■ 3/20/04 N W 90-62 11/16/05 H W 93-40	■ 3/26/92 N W 81-6 11/19/01 N W 80-7 ■ 3/20/04 N W 90-6 11/16/05 H W 93-4 SIENA	3/26/92 N W 81-69 11/19/01 N W 80-79 3/20/04 N W 90-62 11/16/05 H W 93-40	■ 3/26/92 N W 81-6 11/19/01 N W 80-7 ■ 3/20/04 N W 90-6 11/16/05 H W 93-4	3/26/92 N W 81-69 11/19/01 N W 80-79 3/20/04 N W 90-62 11/16/05 H W 93-40	■ 3/26/92 N W 81-69 11/19/01 N W 80-79 ■ 3/20/04 N W 90-62	■ 3/26/92 N W 81-69 11/19/01 N W 80-79 ■ 3/20/04 N W 90-62	■ 3/26/92 N W 81-69 11/19/01 N W 80-79 ■ 3/20/04 N W 90-62	■ 3/26/92 N W 81-69 11/19/01 N W 80-79 ■ 3/20/04 N W 90-62	■ 3/26/92 N W 81-69 11/19/01 N W 80-79 ■ 3/20/04 N W 90-62	■ 3/26/92 N W 81-69 11/19/01 N W 80-79	■ 3/26/92 N W 81-69	L 10 7J
11/19/01 N W 80-79 ■ 3/20/04 N W 90-62 11/16/05 H W 93-40	11/19/01 N W 80-7 ■ 3/20/04 N W 90-6 11/16/05 H W 93-4 SIENA	11/19/01 N W 80-79 3/20/04 N W 90-62 11/16/05 H W 93-40 ENA	11/19/01 N W 80-7 ■ 3/20/04 N W 90-6 11/16/05 H W 93-4	11/19/01 N W 80-79 3/20/04 N W 90-62 11/16/05 H W 93-40	11/19/01 N W 80-79 ■ 3/20/04 N W 90-62	11/19/01 N W 80-79 ■ 3/20/04 N W 90-62	11/19/01 N W 80-79 ■ 3/20/04 N W 90-62	11/19/01 N W 80-79 ■ 3/20/04 N W 90-62	11/19/01 N W 80-79 ■ 3/20/04 N W 90-62	11/19/01 N W 80-79		
11/19/01 N W 80-79 ■ 3/20/04 N W 90-62 11/16/05 H W 93-40	11/19/01 N W 80-7 ■ 3/20/04 N W 90-6 11/16/05 H W 93-4 SIENA	11/19/01 N W 80-79 3/20/04 N W 90-62 11/16/05 H W 93-40 ENA	11/19/01 N W 80-7 ■ 3/20/04 N W 90-6 11/16/05 H W 93-4	11/19/01 N W 80-79 3/20/04 N W 90-62 11/16/05 H W 93-40	11/19/01 N W 80-79 ■ 3/20/04 N W 90-62	11/19/01 N W 80-79 ■ 3/20/04 N W 90-62	11/19/01 N W 80-79 ■ 3/20/04 N W 90-62	11/19/01 N W 80-79 ■ 3/20/04 N W 90-62	11/19/01 N W 80-79 ■ 3/20/04 N W 90-62	11/19/01 N W 80-79		■ 3/26/92 N N N 01-70
■ 3/20/04 N W 90-62 11/16/05 H W 93-40	■ 3/20/04 N W 90-6 11/16/05 H W 93-4 SIENA	3/20/04 N W 90-62 11/16/05 H W 93-40 ENA	■ 3/20/04 N W 90-6 11/16/05 H W 93-4	3/20/04 N W 90-62 11/16/05 H W 93-40	■ 3/20/04 N W 90-62	■ 3/20/04 N W 90-62	■ 3/20/04 N W 90-62	■ 3/20/04 N W 90-62	■ 3/20/04 N W 90-62		11/10/01 11 111 00 70	—
■ 3/20/04 N W 90-62 11/16/05 H W 93-40	■ 3/20/04 N W 90-6 11/16/05 H W 93-4 SIENA	3/20/04 N W 90-62 11/16/05 H W 93-40 ENA	■ 3/20/04 N W 90-6 11/16/05 H W 93-4	3/20/04 N W 90-62 11/16/05 H W 93-40	■ 3/20/04 N W 90-62	■ 3/20/04 N W 90-62	■ 3/20/04 N W 90-62	■ 3/20/04 N W 90-62	■ 3/20/04 N W 90-62		11/19/UI N W X()-79	
11/16/05 H W 93-40	11/16/05 H W 93-4 SIENA	11/16/05 H W 93-40 ENA	11/16/05 H W 93-4	11/16/05 H W 93-40						■ 3/20/04 N M 00-53	11/12/01 IN W 00-19	
11/16/05 H W 93-40	11/16/05 H W 93-4 SIENA	11/16/05 H W 93-40 ENA	11/16/05 H W 93-4	11/16/05 H W 93-40						■ J/CU/U4 IN NV 9H-N/		11/19/01 N W 80-79
	SIENA	ENA			11/16/05 H W 93-40	11/16/05 H W 93-40	11/16/05 H W 93-40	11/1/ IDE III III 00 40			■ 3/20/04 N W Q0-42	11/19/01 N W 80-79
	SIENA	ENA			,	,		11/10/U5 H W 93-40	11/16/05 H W 93-40			11/19/01 N W 80-79 ■ 3/20/04 N W 90-62
			SIFNA	FNΔ				.,.5,55 11 11 75 70		11/16/05 H W 93-40		11/19/01 N W 80-79 ■ 3/20/04 N W 90-62
			SIFNA	FNΔ					.,.5,50	11/16/05 H W 93-40		11/19/01 N W 80-79 ■ 3/20/04 N W 90-62
CIENIA			ALC DVA		CIENA	IENA			.,.5,00	11/16/05 H W 93-40		11/19/01 N W 80-79 ■ 3/20/04 N W 90-62
SIENA			VIEITI	-IIIA	SIENA	IL NA	ITALA	NIFMA			11/16/05 H W 93-40	11/19/01 N W 80-79 ■ 3/20/04 N W 90-62 11/16/05 H W 93-40
	Duko loade 1-0	NO TOORS I=()				· · · · · · · · · · · · · · · · · ·	IENA	SIENA			11/16/05 H W 93-40	11/19/01 N W 80-79 ■ 3/20/04 N W 90-62 11/16/05 H W 93-40
Duke leads I-O	DUKE IEAUS I-U	ke leads I-U	DUKE leads I-O	ke leads I-U	13-15-15-15-15 A				SIENA	SIENA	11/16/05 H W 93-40	11/19/01 N W 80-79 ■ 3/20/04 N W 90-62 11/16/05 H W 93-40 SIENA
					Duke leads 1-0				SIENA	SIENA	11/16/05 H W 93-40	11/19/01 N W 80-79 ■ 3/20/04 N W 90-62 11/16/05 H W 93-40 SIENA
			DUNG IGGUS I-O	ve iegaz i_n	Duko loade 1-0				SIENA	SIENA	11/16/05 H W 93-40 SIENA	11/19/01 N W 80-79 ■ 3/20/04 N W 90-62 11/16/05 H W 93-40 SIENA
11/13/15 H W 92-74					Duke leads 1-0				SIENA	SIENA	11/16/05 H W 93-40	11/19/01 N W 80-79 ■ 3/20/04 N W 90-62 11/16/05 H W 93-40 SIENA
11/13/15 H W 02-74	11/13/16 II W 00 7		44 440 445			Ouke leads 1-0	uke leads 1-0	Duke leads 1-0	SIENA Duke leads 1-0	SIENA Duke leads 1-0	11/16/05 H W 93-40 SIENA Duke leads 1-0	11/19/01 N W 80-79 ■ 3/20/04 N W 90-62 11/16/05 H W 93-40 SIENA Duke leads 1-0
					Juke leads 1-0				SIENA	SIENA	11/16/05 H W 93-40 SIENA	11/19/01 N W 80-79 3/20/04 N W 90-62 11/16/05 H W 93-40 SIENA
Duke leads 1-0	Duke leads 1-0						IFNA	CIFNA		· ·	11/16/05 H W 93-4	11/19/01 N W 80-7 ■ 3/20/04 N W 90-6 11/16/05 H W 93-4
					ike leads 1-0				ENA	ENA	11/16/05 H W 93-40 ENA	11/19/01 N W 80-79 3/20/04 N W 90-62 11/16/05 H W 93-40 ENA
■ 3/26/92 N W 81-69 11/19/01 N W 80-79 ■ 3/20/04 N W 90-62 11/16/05 H W 93-40	■ 3/26/92 N W 81-6 11/19/01 N W 80-7 ■ 3/20/04 N W 90-6 11/16/05 H W 93-4 SIENA	3/26/92 N W 81-69 11/19/01 N W 80-79 3/20/04 N W 90-62 11/16/05 H W 93-40	■ 3/26/92 N W 81-6 11/19/01 N W 80-7 ■ 3/20/04 N W 90-6 11/16/05 H W 93-4	3/26/92 N W 81-69 11/19/01 N W 80-79 3/20/04 N W 90-62 11/16/05 H W 93-40	■ 3/26/92 N W 81-69 11/19/01 N W 80-79 ■ 3/20/04 N W 90-62	■ 3/26/92 N W 81-69 11/19/01 N W 80-79 ■ 3/20/04 N W 90-62	■ 3/26/92 N W 81-69 11/19/01 N W 80-79 ■ 3/20/04 N W 90-62	■ 3/26/92 N W 81-69 11/19/01 N W 80-79 ■ 3/20/04 N W 90-62	■ 3/26/92 N W 81-69 11/19/01 N W 80-79 ■ 3/20/04 N W 90-62	■ 3/26/92 N W 81-69 11/19/01 N W 80-79	■ 3/26/92 N W 81-69	■ 4/1/89 N L /8-95
■ 4/1/89 N L 78-95 ■ 3/26/92 N W 81-69 11/19/01 N W 80-79 ■ 3/20/04 N W 90-62 11/16/05 H W 93-40	■ 4/1/89 N L 78-9 ■ 3/26/92 N W 81-6 11/19/01 N W 80-7 ■ 3/20/04 N W 90-6 11/16/05 H W 93-4 SIENA	4/1/89 N L 78-95 3/26/92 N W 81-69 11/19/01 N W 80-79 3/20/04 N W 90-62 11/16/05 H W 93-40	■ 4/1/89 N L 78-9 ■ 3/26/92 N W 81-6 11/19/01 N W 80-7 ■ 3/20/04 N W 90-6 11/16/05 H W 93-4	4/1/89 N L 78-95 3/26/92 N W 81-69 11/19/01 N W 80-79 3/20/04 N W 90-62 11/16/05 H W 93-40	■ 4/1/89 N L 78-95 ■ 3/26/92 N W 81-69 11/19/01 N W 80-79 ■ 3/20/04 N W 90-62	■ 4/1/89 N L 78-95 ■ 3/26/92 N W 81-69 11/19/01 N W 80-79 ■ 3/20/04 N W 90-62	1 4/1/89 N L 78-95 1 3/26/92 N W 81-69 11/19/01 N W 80-79 1 3/20/04 N W 90-62	■ 4/1/89 N L 78-95 ■ 3/26/92 N W 81-69 11/19/01 N W 80-79 ■ 3/20/04 N W 90-62	■ 4/1/89 N L 78-95 ■ 3/26/92 N W 81-69 11/19/01 N W 80-79 ■ 3/20/04 N W 90-62	■ 4/1/89 N L 78-95 ■ 3/26/92 N W 81-69 11/19/01 N W 80-79	■ 4/1/89 N L 78-95 ■ 3/26/92 N W 81-69	
2/27/71 A W 89-61 ■ 4/1/89 N L 78-95 ■ 3/26/92 N W 81-69 11/19/01 N W 80-79 ■ 3/20/04 N W 90-62 11/16/05 H W 93-40	2/27/71 A W 89-t ■ 4/1/89 N L 78-9 ■ 3/26/92 N W 81-6 11/19/01 N W 80-7 ■ 3/20/04 N W 90-6 11/16/05 H W 93-4 SIENA	2/27/71 A W 89-61 4/1/89 N L 78-95 3/26/92 N W 81-69 11/19/01 N W 80-79 3/20/04 N W 90-62 11/16/05 H W 93-40	2/27/71 A W 89-1 ■ 4/1/89 N L 78-5 ■ 3/26/92 N W 81-6 11/19/01 N W 80-7 ■ 3/20/04 N W 90-6 11/16/05 H W 93-4	2/27/71 A W 89-61 4/1/89 N L 78-95 3/26/92 N W 81-69 11/19/01 N W 80-79 3/20/04 N W 90-62 11/16/05 H W 93-40	2/27/71 A W 89-61 ■ 4/1/89 N L 78-95 ■ 3/26/92 N W 81-69 11/19/01 N W 80-79 ■ 3/20/04 N W 90-62	2/27/71 A W 89-6 4/1/89 N L 78-95 3/26/92 N W 81-69 11/19/01 N W 80-79 3/20/04 N W 90-62	2/27/71 A W 89-61 ■ 4/1/89 N L 78-95 ■ 3/26/92 N W 81-69 11/19/01 N W 80-79 ■ 3/20/04 N W 90-62	2/27/71 A W 89-61 4/1/89 N L 78-95 3/26/92 N W 81-69 11/19/01 N W 80-79 3/20/04 N W 90-62	2/27/71 A W 89-61 4/1/89 N L 78-95 3/26/92 N W 81-69 11/19/01 N W 80-79 3/20/04 N W 90-62	2/27/71 A W 89-61 ■ 4/1/89 N L 78-95 ■ 3/26/92 N W 81-69 11/19/01 N W 80-79	2/27/71 A W 89-61 ■ 4/1/89 N L 78-95 ■ 3/26/92 N W 81-69	2/27/71 A W 89-61
12/26/57 N W 69-62 2/23/61 A W 112-78 2/27/71 A W 89-61 4/1/89 N L 78-95 3/26/92 N W 81-69 11/19/01 N W 80-79 3/20/04 N W 90-62 11/16/05 H W 93-40	12/26/57 N W 69-6 2/23/61 A W 112-7 2/27/71 A W 89-6 ■ 4/1/89 N L 78-9 ■ 3/26/92 N W 81-6 11/19/01 N W 80-7 ■ 3/20/04 N W 90-6 11/16/05 H W 93-4 SIENA	12/26/57 N W 69-62 2/23/61 A W 112-78 2/27/71 A W 89-61 4/1/89 N L 78-95 3/26/92 N W 81-69 11/19/01 N W 80-79 3/20/04 N W 90-62 11/16/05 H W 93-40	12/26/57 N W 69-6 2/23/61 A W 112-7 2/27/71 A W 89-1 4/1/89 N L 78-5 3/26/92 N W 81-6 11/19/01 N W 80-7 3/20/04 N W 90-6 11/16/05 H W 93-4	12/26/57 N W 69-62 2/23/61 A W 112-78 2/27/71 A W 89-61 4/1/89 N L 78-95 3/26/92 N W 81-69 11/19/01 N W 80-79 3/20/04 N W 90-62 11/16/05 H W 93-40	12/26/57 N W 69-62 2/23/61 A W 112-78 2/27/71 A W 89-61 ■ 4/1/89 N L 78-95 ■ 3/26/92 N W 81-69 11/19/01 N W 80-79 ■ 3/20/04 N W 90-62	12/26/57 N W 69-62 2/23/61 A W 112-78 2/27/71 A W 89-6 4/1/89 N L 78-95 3/26/92 N W 81-69 11/19/01 N W 80-73 3/20/04 N W 90-62	12/26/57 N W 69-62 2/23/61 A W 112-78 2/27/71 A W 89-61 1 4/1/89 N L 78-95 1 3/26/92 N W 81-69 11/19/01 N W 80-79 1 3/20/04 N W 90-62	12/26/57 N W 69-62 2/23/61 A W 112-78 2/27/71 A W 89-61 4/1/89 N L 78-95 3/26/92 N W 81-69 11/19/01 N W 80-79	12/26/57 N W 69-62 2/23/61 A W 112-78 2/27/71 A W 89-61 4/1/89 N L 78-95 3/26/92 N W 81-69 11/19/01 N W 80-79 3/20/04 N W 90-62	12/26/57 N W 69-62 2/23/61 A W 112-78 2/27/71 A W 89-61 ■ 4/1/89 N L 78-95 ■ 3/26/92 N W 81-69 11/19/01 N W 80-79	12/26/57 N W 69-62 2/23/61 A W 112-78 2/27/71 A W 89-61 ■ 4/1/89 N L 78-95 ■ 3/26/92 N W 81-69	12/26/57 N W 69-62 2/23/61 A W 112-78 2/27/71 A W 89-61
Duke leads 7-1 12/26/57 N W 69-62 2/23/61 A W 112-78 2/27/71 A W 89-61 ■ 4/1/89 N L 78-95 ■ 3/26/92 N W 81-69 11/19/01 N W 80-79 ■ 3/20/04 N W 90-62 11/16/05 H W 93-40	Duke leads 7-1 12/26/57 N W 69-6 2/23/61 A W 112-7 2/27/71 A W 89-0 ■ 4/1/89 N L 78-9 ■ 3/26/92 N W 81-6 11/19/01 N W 80-7 ■ 3/20/04 N W 90-6 11/16/05 H W 93-4	ke leads 7-1 12/26/57 N W 69-62 2/23/61 A W 112-78 2/27/71 A W 89-61 4/1/89 N L 78-95 3/26/92 N W 81-69 11/19/01 N W 80-79 3/20/04 N W 90-62 11/16/05 H W 93-40	Duke leads 7-1 12/26/57 N W 69-6 2/23/61 A W 112-7 2/27/71 A W 89-1 4/1/89 N L 78-5 3/26/92 N W 81-6 11/19/01 N W 80-7 3/20/04 N W 90-6 11/16/05 H W 93-4	ke leads 7-1 N W 69-62 2/23/61 A W 112-78 2/27/71 A W 89-61 4/1/89 N L 78-95 3/26/92 N W 81-69 11/19/01 N W 80-79 3/20/04 N W 90-62 11/16/05 H W 93-40	Duke leads 7-1 12/26/57 N W 69-62 2/23/61 A W 112-78 2/27/11 A W 89-61 4/1/89 N L 78-95 3/26/92 N W 81-69 11/19/01 N W 80-79 3/20/04 N W 90-62	buke leads 7-1 12/26/57 N W 69-62 2/23/61 A W 112-76 2/27/71 A W 89-6 ■ 4/1/89 N L 78-95 ■ 3/26/92 N W 81-65 11/19/01 N W 80-79 ■ 3/20/04 N W 90-62	uke leads 7-1 12/26/57 N W 69-62 2/23/61 A W 112-78 2/27/71 A W 89-61 ■ 4/1/89 N L 78-95 ■ 3/26/92 N W 81-69 11/19/01 N W 80-79 ■ 3/20/04 N W 90-62	Duke leads 7-1 12/26/57 N W 69-62 2/23/61 A W 112-78 2/27/71 A W 89-61 ■ 4/1/89 N L 78-95 ■ 3/26/92 N W 81-69 11/19/01 N W 80-79 ■ 3/20/04 N W 90-62	Duke leads 7-1 12/26/57 N W 69-62 2/23/61 A W 112-78 2/27/71 A W 89-61 ■ 4/1/89 N L 78-95 3/26/92 N W 81-69 11/19/01 N W 80-79 ■ 3/20/04 N W 90-62	Duke leads 7-1 12/26/57 N W 69-62 2/23/61 A W 112-78 2/27/71 A W 89-61 4/1/89 N L 78-95 3/26/92 N W 81-69 11/19/01 N W 80-79	Duke leads 7-1 12/26/57 N W 69-62 2/23/61 A W 112-78 2/27/71 A W 89-61 ■ 4/1/89 N L 78-95 ■ 3/26/92 N W 81-69	Duke leads 7-1 12/26/57 N W 69-62 2/23/61 A W 112-78 2/27/71 A W 89-61
SETON HALL Duke leads 7-1 12/26/57 N W 69-62 2/23/61 A W 112-78 2/27/71 A W 89-61 4/1/89 N L 78-95 3/26/92 N W 81-69 11/19/01 N W 80-79 3/20/04 N W 90-62 11/16/05 H W 93-40	SETON HALL Duke leads 7-1 12/26/57 N W 69-6 2/23/61 A W 112-7 2/27/71 A W 89-0 4/1/89 N L 78-9 3/26/92 N W 81-6 11/19/01 N W 80-7 3/20/04 N W 90-6 11/16/05 H W 93-4	TON HALL ke leads 7-1 12/26/57 N W 69-62 2/23/61 A W 112-78 2/27/71 A W 89-61 4/1/89 N L 78-95 3/26/92 N W 81-69 11/19/01 N W 80-79 3/20/04 N W 90-62 11/16/05 H W 93-40	SETON HALL Duke leads 7-1 12/26/57 N W 69-6 2/23/61 A W 112-7 2/27/71 A W 89-1 4/1/89 N L 78-9 3/26/92 N W 81-6 11/19/01 N W 80-7 3/20/04 N W 90-6 11/16/05 H W 93-4	TON HALL ke leads 7-1 12/26/57 N W 69-62 2/23/61 A W 112-78 2/27/71 A W 89-61 4/1/89 N L 78-95 3/26/92 N W 81-69 11/19/01 N W 80-79 3/20/04 N W 90-62 11/16/05 H W 93-40	SETON HALL Duke leads 7-1 12/26/57 N W 69-62 2/23/61 A W 112-78 2/27/71 A W 89-61 4/1/89 N L 78-95 3/26/92 N W 81-69 11/19/01 N W 80-79 3/20/04 N W 90-62	EFTON HALL luke leads 7-1 12/26/57 N W 69-62 2/23/61 A W 112-78 2/27/711 A W 89-61 4/1/89 N L 78-95 3/26/92 N W 81-65 11/19/01 N W 80-79 3/20/04 N W 90-62	ETON HALL 12/26/57 N W 69-62 2/23/61 A W 112-78 2/27/71 A W 89-61 4/1/89 N L 78-95 3/26/92 N W 81-69 11/19/01 N W 80-79 3/20/04 N W 90-62	SETON HALL Duke leads 7-1 12/26/57 N W 69-62 2/23/61 A W 112-78 2/27/71 A W 89-61 4/1/89 N L 78-95 3/26/92 N W 81-69 11/19/01 N W 80-79 3/20/04 N W 90-62	SETON HALL Duke leads 7-1 12/26/57 N W 69-62 2/23/61 A W 112-78 2/27/71 A W 89-61 4/1/89 N L 78-95 3/26/92 N W 81-69 11/19/01 N W 80-79 3/20/04 N W 90-62	SETON HALL Duke leads 7-1 12/26/57 N W 69-62 2/23/61 A W 112-78 2/27/71 A W 89-61 4/1/89 N L 78-95 3/26/92 N W 81-69 11/19/01 N W 80-79	SETON HALL Duke leads 7-1 12/26/57 N W 69-62 2/23/61 A W 112-78 2/27/71 A W 89-61 ■ 4/1/89 N L 78-95 ■ 3/26/92 N W 81-69	SETON HALL Duke leads 7-1 12/26/57 N W 69-62 2/23/61 A W 112-78 2/27/71 A W 89-61
12/26/70 H W 86-80 12/8/72 N W 69-65 12/29/12 H W 90-77 SETON HALL Duke leads 7-1 12/26/57 N W 69-62 2/23/61 A W 112-78 2/27/71 A W 89-61 4/1/89 N L 78-95 3/26/92 N W 81-69 11/19/01 N W 80-79 3/20/04 N W 90-62 11/16/05 H W 93-40	12/26/70 H W 86-8 12/8/72 N W 69-6 12/29/12 H W 90-7 SETON HALL Duke leads 7-1 12/26/57 N W 69-6 2/23/61 A W 112-7 2/27/71 A W 89-1 ■ 4/1/89 N L 78-9 ■ 3/26/92 N W 81-6 11/19/01 N W 80-7 ■ 3/20/04 N W 90-6 11/16/05 H W 93-4	12/26/70 H W 86-80 12/8/72 N W 69-65 12/29/12 H W 90-77 TON HALL ke leads 7-1 12/26/57 N W 69-62 2/23/61 A W 112-78 2/27/71 A W 89-61 4/1/89 N L 78-95 3/26/92 N W 81-69 11/19/01 N W 80-79 3/20/04 N W 90-62 11/16/05 H W 93-40	12/26/70 H W 86-8 12/8/72 N W 69-6 12/29/12 H W 90-7 SETON HALL Duke leads 7-1 12/26/57 N W 69-6 2/23/61 A W 112-7 2/27/71 A W 89-1 4/1/89 N L 78-9 3/26/92 N W 81-6 11/19/01 N W 80-7 3/20/04 N W 90-6 11/16/05 H W 93-4	12/26/70 H W 86-80 12/8/72 N W 69-65 12/29/12 H W 90-77 TON HALL ke leads 7-1 12/26/57 N W 69-62 2/23/61 A W 112-78 2/27/71 A W 89-61 4/1/89 N L 78-95 3/26/92 N W 81-69 11/19/01 N W 80-79 3/20/04 N W 90-62 11/16/05 H W 93-40	12/26/70 H W 86-80 12/8/72 N W 69-65 12/29/12 H W 90-77 SETON HALL Duke leads 7-1 12/26/57 N W 69-62 2/23/61 A W 112-78 2/27/71 A W 89-61 ■ 4/1/89 N L 78-95 ■ 3/26/92 N W 81-69 11/19/01 N W 80-79 ■ 3/20/04 N W 90-62	12/26/70 H W 86-80 12/8/72 N W 69-65 12/29/12 H W 90-77 SETON HALL LUKe leads 7-1 12/26/57 N W 69-62 2/23/61 A W 112-78 2/27/71 A W 89-6 14/1/89 N L 78-95 11/19/01 N W 80-75 11/19/01 N W 80-75	12/26/70 H W 86-80 12/8/72 N W 69-65 12/29/12 H W 90-77 ETON HALL tuke leads 7-1 12/26/57 N W 69-62 2/23/61 A W 112-78 2/27/71 A W 89-61 4/1/89 N L 78-95 13/26/92 N W 81-69 11/19/01 N W 80-79 13/20/04 N W 90-62	12/26/70 H W 86-80 12/8/72 N W 69-65 12/29/12 H W 90-77 SETON HALL Duke leads 7-1 12/26/57 N W 69-62 2/23/61 A W 112-78 2/27/71 A W 89-61 4/1/89 N L 78-95 13/26/92 N W 81-69 11/19/01 N W 80-79 11/19/01 N W 80-79	12/26/70 H W 86-80 12/8/72 N W 69-65 12/29/12 H W 90-77 SETON HALL Duke leads 7-1 12/26/57 N W 69-62 2/23/61 A W 112-78 2/27/71 A W 89-61 4/1/89 N L 78-95 13/26/92 N W 81-69 11/19/01 N W 80-79 13/20/04 N W 90-62	12/26/70 H W 86-80 12/8/72 N W 69-65 12/29/12 H W 90-77 SETON HALL Duke leads 7-1 12/26/57 N W 69-62 2/23/61 A W 112-78 2/27/71 A W 89-61 4/1/89 N L 78-95 3/26/92 N W 81-69 11/19/01 N W 80-79	12/26/70 H W 86-80 12/8/72 N W 69-65 12/29/12 H W 90-77 SETON HALL Duke leads 7-1 12/26/57 N W 69-62 2/23/61 A W 112-78 2/27/71 A W 89-61 4/1/89 N L 78-95 3/26/92 N W 81-69	12/26/70 H W 86-80 12/8/72 N W 69-65 12/29/12 H W 90-77 SETON HALL Duke leads 7-1 12/26/57 N W 69-62 2/23/61 A W 112-78 2/27/71 A W 89-61
Duke leads 3-0 12/26/70 H W 86-80 12/8/72 N W 69-65 12/29/12 H W 90-77 SETON HALL Duke leads 7-1 12/26/57 N W 69-62 2/23/61 A W 112-78 2/27/71 A W 89-61 4/1/89 N L 78-95 3/26/92 N W 81-69 11/19/01 N W 80-79 3/20/04 N W 90-62 11/16/05 H W 93-40	Duke leads 3-0 12/26/70 H W 86-8 12/8/72 N W 69-6 12/29/12 H W 90-7 SETON HALL Duke leads 7-1 12/26/57 N W 69-6 2/23/61 A W 112-7 2/27/71 A W 89-6 4/1/89 N L 78-9 3/26/92 N W 81-6 11/19/01 N W 80-7 3/3/20/04 N W 90-6 11/16/05 H W 93-4	ke leads 3-0 12/26/70 H W 86-80 12/8/72 N W 69-65 12/29/12 H W 90-77 TON HALL ke leads 7-1 12/26/57 N W 69-62 2/23/61 A W 112-78 2/27/71 A W 89-61 4/1/89 N L 78-95 3/26/92 N W 81-69 11/19/01 N W 80-79 3/20/04 N W 90-62 11/16/05 H W 93-40	Duke leads 3-0 12/26/70 H W 86-8 12/8/72 N W 69-6 12/29/12 H W 90-7 SETON HALL Duke leads 7-1 12/26/57 N W 69-6 2/23/61 A W 112-7 2/27/71 A W 89-1 2/27/71 A W 89-6 W 81-6 11/19/01 N W 80-7 11/19/01 N W 90-6 11/16/05 H W 93-4	ke leads 3-0 12/26/70 H W 86-80 12/8/72 N W 69-65 12/29/12 H W 90-77 TON HALL ke leads 7-1 12/26/57 N W 69-62 2/23/61 A W 112-78 2/27/71 A W 89-61 4/1/89 N L 78-95 3/26/92 N W 81-69 11/19/01 N W 80-79 3/20/04 N W 90-62 11/16/05 H W 93-40	Duke leads 3-0 12/26/70 H W 86-80 12/8/72 N W 69-65 12/29/12 H W 90-77 SETON HALL Duke leads 7-1 12/26/57 N W 69-62 2/23/61 A W 112-78 2/27/71 A W 89-61 ■ 4/1/89 N L 78-95 11/19/01 N W 81-79 ■ 3/20/04 N W 90-62	12/26/70	12/26/70	Duke leads 3-0 12/26/70 H W 86-80 12/8/72 N W 69-65 12/29/12 H W 90-77 SETON HALL Duke leads 7-1 12/26/57 N W 69-62 2/23/61 A W 112-78 2/27/71 A W 89-61 4/1/89 N L 78-95 3/26/92 N W 81-69 11/19/01 N W 80-79 3/20/04 N W 90-62	Duke leads 3-0 12/26/70 H W 86-80 12/8/72 N W 69-65 12/29/12 H W 90-77 SETON HALL Duke leads 7-1 12/26/57 N W 69-62 2/23/61 A W 112-78 2/27/71 A W 89-61 4/1/89 N L 78-95 13/26/92 N W 81-69 11/19/01 N W 80-79 3/20/04 N W 90-62	Duke leads 3-0 12/26/70 H W 86-80 12/8/72 N W 69-65 12/29/12 H W 90-77 SETON HALL Duke leads 7-1 12/26/57 N W 69-62 2/23/61 A W 112-78 2/27/1 A W 89-61 4/1/89 N L 78-95 ■ 3/26/92 N W 81-69 11/19/01 N W 80-79	Duke leads 3-0 12/26/70 H W 86-80 12/8/72 N W 69-65 12/29/12 H W 90-77 SETON HALL Duke leads 7-1 12/26/57 N W 69-62 2/23/61 A W 112-78 2/27/71 A W 89-61 ■ 4/1/89 N L 78-95 ■ 3/26/92 N W 81-69	Duke leads 3-0 12/26/70 H W 86-80 12/8/72 N W 69-65 12/29/12 H W 90-77 SETON HALL Duke leads 7-1 12/26/57 N W 69-62 2/23/61 A W 112-78 2/27/71 A W 89-61
SANTA CLARA Duke leads 3-0 12/26/70 H W 86-80 12/8/72 N W 69-65 12/29/12 H W 90-77 SETON HALL Duke leads 7-1 12/26/57 N W 69-62 2/23/61 A W 112-78 2/27/71 A W 89-61 4/1/89 N L 78-95 3/26/92 N W 81-69 11/19/01 N W 80-79 3/20/04 N W 90-62 11/16/05 H W 93-40	SANTA CLARA Duke leads 3-0 12/26/70 H W 69-6 12/89/12 N W 69-6 12/29/12 H W 90-7 SETON HALL Duke leads 7-1 12/26/57 N W 69-6 2/23/61 A W 112-7 2/27/71 A W 89-6 4/1/89 N L 78-9 3/26/92 N W 81-6 11/19/01 N W 80-7 3/20/04 N W 90-6 11/16/05 H W 93-4 SIENA	NTA CLARA ke leads 3-0 12/26/70 H W 86-80 12/8/72 N W 69-65 12/29/12 H W 90-77 TON HALL ke leads 7-1 12/26/57 N W 69-62 2/23/61 A W 112-78 2/27/71 A W 89-61 4/1/89 N L 78-95 3/26/92 N W 81-69 11/19/01 N W 80-79 3/20/04 N W 90-62 11/16/05 H W 93-40	SANTA CLARA Duke leads 3-0 12/26/70	NTA CLARA ke leads 3-0 12/26/70	SANTA CLARA Duke leads 3-0 12/26/70 H W 86-80 12/8/72 N W 69-65 12/29/12 H W 90-77 SETON HALL Duke leads 7-1 12/26/57 N W 69-62 2/23/61 A W 112-78 2/27/1 A W 89-61 4/1/89 N L 78-95 3/26/92 N W 81-69 11/19/01 N W 80-79 3/20/04 N W 90-62	SANTA CLARA Juke leads 3-0 12/26/70 H W 86-80 12/8/72 N W 69-65 12/29/12 H W 90-77 SETON HALL Juke leads 7-1 12/26/57 N W 69-62 2/23/61 A W 112-78 2/27/71 A W 89-6 4/1/89 N L 78-95 1/26/92 N W 81-66 11/19/01 N W 80-79 3/20/04 N W 90-62	ANTA CLARA uke leads 3-0 12/26/70 H W 86-80 12/8/72 N W 69-65 12/29/12 H W 90-77 ETON HALL uke leads 7-1 12/26/57 N W 69-62 2/23/61 A W 112-78 2/27/71 A W 89-61 4/1/89 N L 78-95 3/26/92 N W 81-69 11/19/01 N W 80-79 1/20/04 N W 90-62	SANTA CLARA Duke leads 3-0 12/26/70 H W 86-80 12/8/72 N W 69-65 12/29/12 H W 90-77 SETON HALL Duke leads 7-1 12/26/57 N W 69-62 2/23/61 A W 112-78 2/27/71 A W 89-61 4/1/89 N L 78-95 3/26/92 N W 81-69 11/19/01 N W 80-79 3/20/04 N W 90-62	SANTA CLARA Duke leads 3-0 12/26/70 H W 86-80 12/8/72 N W 69-65 12/29/12 H W 90-77 SETON HALL Duke leads 7-1 12/26/57 N W 69-62 2/23/61 A W 112-78 2/27/1 A W 89-61 4/1/89 N L 78-95 3/26/92 N W 81-69 11/19/01 N W 80-79 3/20/04 N W 90-62	SANTA CLARA Duke leads 3-0 12/26/70 H W 86-80 12/8/72 N W 69-65 12/29/12 H W 90-77 SETON HALL Duke leads 7-1 12/26/57 N W 69-62 2/23/61 A W 112-78 2/27/71 A W 89-61 4/1/89 N L 78-95 3/26/92 N W 81-69 11/19/01 N W 80-79	SANTA CLARA Duke leads 3-0 12/26/70	SANTA CLARA Duke leads 3-0 12/26/70
12/31/06 H W 70-51 SANTA CLARA Duke leads 3-0 12/26/70 H W 86-80 12/8/72 N W 69-65 12/29/12 H W 90-77 SETON HALL Duke leads 7-1 12/26/57 N W 69-62 2/23/61 A W 112-78 2/27/71 A W 89-61 4/1/89 N L 78-95 3/26/92 N W 81-69 11/19/01 N W 80-79 3/20/04 N W 90-62 11/16/05 H W 93-40	12/31/06 H W 70-9 SANTA CLARA Duke leads 3-0 12/26/70 H W 86-8 12/8/72 N W 69-6 12/29/12 H W 90-7 SETON HALL Duke leads 7-1 12/26/57 N W 69-6 2/23/61 A W 112-7 2/27/71 A W 89-6 4/1/89 N L 78-9 3/26/92 N W 81-6 11/19/01 N W 80-7 ■ 3/20/04 N W 90-6 11/16/05 H W 93-4 SIENA	12/31/06 H W 70-51 NTA CLARA ke leads 3-0 12/26/70 H W 86-80 12/8/72 N W 69-65 12/29/12 H W 90-77 TON HALL ke leads 7-1 12/26/57 N W 69-62 2/23/61 A W 112-78 2/27/71 A W 89-61 4/1/89 N L 78-95 3/26/92 N W 81-69 11/19/01 N W 80-79 3/20/04 N W 90-62 11/16/05 H W 93-40	12/31/06 H W 70-1 SANTA CLARA Duke leads 3-0 12/26/70 H W 86-8 12/8/72 N W 69-6 12/29/12 H W 90-7 SETON HALL Duke leads 7-1 12/26/57 N W 69-6 2/23/61 A W 112-7 2/27/71 A W 89-1 4/1/89 N L 78-9 3/26/92 N W 81-6 11/19/01 N W 90-6 11/19/01 H W 93-4	12/31/06 H W 70-51 NTA CLARA ke leads 3-0 12/26/70 H W 86-80 12/8/72 N W 69-65 12/29/12 H W 90-77 TON HALL ke leads 7-1 12/26/57 N W 69-62 2/23/61 A W 112-78 2/27/71 A W 89-61 4/1/89 N L 78-95 3/26/92 N W 81-69 11/19/01 N W 80-79 3/20/04 N W 90-62 11/16/05 H W 93-40	12/31/06 H W 70-51 SANTA CLARA Duke leads 3-0 12/26/70 H W 86-80 12/8/72 N W 69-65 12/29/12 H W 90-77 SETON HALL Duke leads 7-1 12/26/57 N W 69-62 2/23/61 A W 112-78 2/27/71 A W 89-61 ■ 4/1/89 N L 78-95 ■ 3/26/92 N W 81-69 11/19/01 N W 80-79 ■ 3/20/04 N W 90-62	12/31/06 H W 70-5 SANTA CLARA buke leads 3-0 12/26/70 H W 86-80 12/29/12 N W 69-65 12/29/12 H W 90-77 SETON HALL buke leads 7-1 12/26/57 N W 69-62 2/23/61 A W 112-78 2/21/71 A W 89-61 1/18/89 N L 78-95 1/19/01 N W 80-75 1/19/01 N W 80-75 3/26/92 N W 81-65 1/19/01 N W 90-62	12/31/06 H W 70-51 ANTA CLARA Juke leads 3-0 12/26/70 H W 86-80 12/29/12 N W 69-65 12/29/12 H W 90-77 ETON HALL Juke leads 7-1 12/26/57 N W 69-62 2/23/61 A W 112-78 2/27/71 A W 89-61 1 4/1/89 N L 78-95 1 3/26/92 N W 81-69 1 1/19/01 N W 80-79 1 3/20/04 N W 90-62	12/31/06 H W 70-51 SANTA CLARA Duke leads 3-0 12/26/70 H W 86-80 12/8/72 N W 69-65 12/29/12 H W 90-77 SETON HALL Duke leads 7-1 12/26/57 N W 69-62 2/23/61 A W 112-78 2/27/71 A W 89-61 4/1/89 N L 78-95 11/19/01 N W 80-79 11/19/01 N W 80-79 3/26/92 N W 81-69 11/19/01 N W 80-79	12/31/06 H W 70-51 SANTA CLARA Duke leads 3-0 12/26/70 H W 86-80 12/8/72 N W 69-65 12/29/12 H W 90-77 SETON HALL Duke leads 7-1 12/26/57 N W 69-62 2/23/61 A W 112-78 2/27/71 A W 89-61 4/1/89 N L 78-95 3/26/92 N W 81-69 11/19/01 N W 80-79 13/20/04 N W 90-62	12/31/06 H W 70-51 SANTA CLARA Duke leads 3-0 12/26/70 H W 86-80 12/8/72 N W 69-65 12/29/12 H W 90-77 SETON HALL Duke leads 7-1 12/26/57 N W 69-62 2/23/61 A W 112-78 2/27/71 A W 89-61 4/1/89 N L 78-95 3/26/92 N W 81-69 11/19/01 N W 80-79	12/31/06 H W 70-51 SANTA CLARA Duke leads 3-0 12/26/70 H W 86-80 12/89/72 N W 69-65 12/29/12 H W 90-77 SETON HALL Duke leads 7-1 12/26/57 N W 69-62 2/23/61 A W 112-78 2/27/71 A W 89-61 ■ 4/1/89 N L 78-95 ■ 3/26/92 N W 81-69	12/31/06 H W 70-51 SANTA CLARA Duke leads 3-0 12/26/70 H W 86-80 12/8/72 N W 69-65 12/29/12 H W 90-77 SETON HALL Duke leads 7-1 12/26/57 N W 69-62 2/23/61 A W 112-78 2/27/71 A W 89-61
Duke leads 1-0 12/31/06 H W 70-51 SANTA CLARA Duke leads 3-0 12/26/70 H W 86-80 12/8/72 N W 69-65 12/29/12 H W 90-77 SETON HALL Duke leads 7-1 12/26/57 N W 69-62 2/23/61 A W 112-78 2/27/71 A W 89-61 ■ 4/1/89 N L 78-95 ■ 3/26/92 N W 81-69 11/1900 N W 90-62 11/16/05 H W 93-40	Duke leads 1-0 12/31/06 H W 70-1 SANTA CLARA Duke leads 3-0 12/26/70 H W 69-6 12/29/12 N W 69-6 12/29/12 H W 90-7 SETON HALL Duke leads 7-1 12/26/57 N W 69-6 2/23/61 A W 112-7 2/27/71 A W 89-6 4/1/89 N L 78-9 3/26/92 N W 81-6 11/19/01 N W 80-7 3/20/04 N W 90-6 11/16/05 H W 93-4	ke leads 1-0 12/31/06 H W 70-51 NTA CLARA ke leads 3-0 12/26/70 H W 86-80 12/8/72 N W 69-65 12/29/12 H W 90-77 TON HALL ke leads 7-1 12/26/57 N W 69-62 2/23/61 A W 112-78 2/27/71 A W 89-61 4/1/89 N L 78-95 3/26/92 N W 81-69 11/19/01 N W 80-79 3/20/04 N W 90-62 11/16/05 H W 93-40	Duke leads 1-0 12/31/06 H W 70-1 SANTA CLARA Duke leads 3-0 12/26/70 H W 86-8 12/8/72 N W 69-6 12/29/12 H W 90-7 SETON HALL Duke leads 7-1 12/26/57 N W 69-6 2/23/61 A W 112-7 2/23/61 A W 112-7 2/27/71 A W 89-1 ■ 4/1/89 N L 78-5 ■ 11/19/01 N 80-7 ■ 3/20/04 N W 90-6 11/16/05 H W 93-4	ke leads 1-0 12/31/06 H W 70-51 NTA CLARA ke leads 3-0 12/26/70 H W 86-80 12/8/72 N W 69-65 12/29/12 H W 90-77 TON HALL ke leads 7-1 12/26/57 N W 69-62 2/23/61 A W 112-78 2/27/71 A W 89-61 4/1/89 N L 78-95 3/26/92 N W 81-69 11/19/01 N W 80-79 3/20/04 N W 90-62 11/16/05 H W 93-40	Duke leads 1-0 12/31/06 H W 70-51 SANTA CLARA Duke leads 3-0 12/26/70 H W 86-80 12/8/72 N W 69-65 12/29/12 H W 90-77 SETON HALL Duke leads 7-1 12/26/57 N W 69-62 2/23/61 A W 112-78 2/27/71 A W 89-61 ■ 4/1/89 N L 78-95 ■ 3/26/92 N W 81-69 11/19/01 N W 80-79 ■ 3/20/04 N W 90-62	12/23 /06	12/23 /06	Duke leads 1-0 12/31/06 H W 70-51 SANTA CLARA Duke leads 3-0 12/26/70 H W 86-80 12/8/72 N W 69-65 12/29/12 H W 90-77 SETON HALL Duke leads 7-1 12/26/57 N W 69-62 2/23/61 A W 112-78 2/27/71 A W 89-61 4/1/89 N L 78-95 13/26/92 N W 81-69 11/19/01 N W 80-79 3/26/92 N W 80-79 11/19/01 N W 80-79	Duke leads 1-0 12/31/06 H W 70-51 SANTA CLARA Duke leads 3-0 12/26/70 H W 86-80 12/8/72 N W 69-65 12/29/12 H W 90-77 SETON HALL Duke leads 7-1 12/26/57 N W 69-62 2/23/61 A W 112-78 2/27/71 A W 89-61 4/1/89 N L 78-95 3/26/92 N W 81-69 11/19/01 N W 80-79 3/20/04 N W 90-62	Duke leads 1-0 12/31/06 H W 70-51 SANTA CLARA Duke leads 3-0 12/26/70 H W 86-80 12/8/72 N W 69-65 12/29/12 H W 90-77 SETON HALL Duke leads 7-1 12/26/57 N W 69-62 2/23/61 A W 112-78 2/27/71 A W 89-61 4/1/89 N L 78-95 3/26/92 N W 81-69 11/19/01 N W 80-79	Duke leads 1-0 12/31/06 H W 70-51 SANTA CLARA Duke leads 3-0 12/26/70 H W 86-80 12/8/72 N W 69-65 12/29/12 H W 90-77 SETON HALL Duke leads 7-1 12/26/57 N W 69-62 2/23/61 A W 112-78 2/27/71 A W 89-61 ■ 4/1/89 N L 78-95 ■ 3/26/92 N W 81-69	Duke leads 1-0 12/31/06 H W 70-51 SANTA CLARA Duke leads 3-0 12/26/70 H W 86-80 12/8/72 N W 69-65 12/29/12 H W 90-77 SETON HALL Duke leads 7-1 12/26/57 N W 69-62 2/23/61 A W 112-78 2/27/71 A W 89-61
1/26/93 H W 117-73 SAN JOSE STATE Duke leads 1-0 12/31/06 H W 70-51 SANTA CLARA Duke leads 3-0 12/26/70 H W 86-80 12/8/72 N W 69-65 12/29/12 H W 90-77 SETON HALL Duke leads 7-1 12/26/57 N W 69-62 2/23/61 A W 112-78 2/27/71 A W 89-61 4/1/89 N L 78-95 3/26/92 N W 81-69 11/9/01 N W 80-79 3/20/04 N W 90-62 11/16/05 H W 93-40	1/26/93 H W 117-7 SAN JOSE STATE Duke leads 1-0 12/31/06 H W 70-9 SANTA CLARA Duke leads 3-0 12/26/70 H W 86-8 12/8/72 N W 69-6 12/29/12 H W 90-7 SETON HALL Duke leads 7-1 12/26/57 N W 69-6 2/23/61 A W 112-7 2/27/71 A W 89-9 4/1/89 N L 78-9 3/26/92 N W 81-6 11/19/01 N W 80-7 11/19/01 N W 80-7 3/20/04 N W 90-6 11/16/05 H W 93-4	1/26/93 H W 117-73 N JOSE STATE ke leads 1-0 12/31/06 H W 70-51 NTA CLARA ke leads 3-0 12/26/70 H W 86-80 12/26/70 H W 90-77 TON HALL ke leads 7-1 12/26/57 N W 69-62 2/23/61 A W 112-78 2/23/61 A W 12-78 2/23/61 A W 89-61 4/1/89 N L 78-95 3/26/92 N W 81-69 11/9/01 N W 80-79 3/20/04 N W 90-62 11/16/05 H W 93-40	1/26/93 H W 117-1 SAN JOSE STATE Duke leads 1-0 12/31/06 H W 70-1 SANTA CLARA Duke leads 3-0 12/26/70 H W 86-8 12/8/72 N W 69-6 12/29/12 H W 90-7 SETON HALL Duke leads 7-1 12/26/57 N W 69-6 2/23/61 A W 112-7 2/23/61 A W 12-7 2/23/61 A W 12-7 3/26/92 N W 81-6 11/19/01 N W 80-7 ■ 3/26/94 N W 90-6 11/16/05 H W 93-4	1/26/93 H W 117-73 N JOSE STATE ke leads 1-0 12/31/06 H W 70-51 NTA CLARA ke leads 3-0 12/26/70 H W 86-80 12/28/72 N W 69-65 12/29/12 H W 90-77 TON HALL ke leads 7-1 12/26/57 N W 69-62 2/23/61 A W 112-78 2/27/71 A W 89-61 4/1/89 N L 78-95 3/26/92 N W 81-69 11/19/01 N W 80-79 3/20/04 N W 90-62 11/16/05 H W 93-40	1/26/93 H W 117-73 SAN JOSE STATE Duke leads 1-0 12/31/06 H W 70-51 SANTA CLARA Duke leads 3-0 12/26/70 H W 86-80 12/8/72 N W 69-65 12/29/12 H W 90-77 SETON HALL Duke leads 7-1 12/26/57 N W 69-62 2/23/61 A W 112-78 2/27/71 A W 89-61 4/1/89 N L 78-95 1/26/92 N W 81-69 1/1/9/01 N W 80-79 3/20/04 N W 90-62	1/26/93 H W 117-73 SAN JOSE STATE buke leads 1-0 12/31/06 H W 70-5 SANTA CLARA buke leads 3-0 12/26/70 H W 86-80 12/26/70 H W 90-77 SETON HALL buke leads 7-1 12/26/57 N W 69-62 2/23/61 A W 112-78 2/27/71 A W 89-6 1/41/89 N L 78-95 1/19/01 N W 80-79 1/19/01 N W 80-79 1/19/01 N W 90-62	1/26/93 H W 117-73 AN JOSE STATE tuke leads 1-0 12/31/06 H W 70-51 ANTA CLARA tuke leads 3-0 12/26/70 H W 86-80 12/29/12 N W 69-65 12/29/12 H W 90-77 AETON HALL tuke leads 7-1 12/26/57 N W 69-62 2/23/61 A W 112-78 2/27/71 A W 89-61 1/41/89 N L 78-95 1/19/01 N W 80-79 1/19/01 N W 80-79 1/20/04 N W 90-62	1/26/93 H W 117-73 SAN JOSE STATE Duke leads 1-0 12/31/06 H W 70-51 SANTA CLARA Duke leads 3-0 12/26/70 H W 86-80 12/8/72 N W 69-65 12/29/12 H W 90-77 SETON HALL Duke leads 7-1 12/26/57 N W 69-62 2/23/61 A W 112-78 2/27/71 A W 89-61 4/1/89 N L 78-95 1/19/01 N W 81-69 1/19/01 N W 80-79 1/19/01 N W 80-69 1/20/04 N W 90-62	1/26/93 H W 117-73 SAN JOSE STATE Duke leads 1-0 12/31/06 H W 70-51 SANTA CLARA Duke leads 3-0 12/26/70 H W 86-80 12/8/72 N W 69-65 12/29/12 H W 90-77 SETON HALL Duke leads 7-1 12/26/57 N W 69-62 2/23/61 A W 112-78 2/27/71 A W 89-61 ■ 4/1/89 N L 78-95 ■ 3/26/92 N W 81-69 11/19/01 N W 80-79 ■ 3/20/04 N W 90-62	1/26/93 H W 117-73 SAN JOSE STATE Duke leads 1-0 12/31/06 H W 70-51 SANTA CLARA Duke leads 3-0 12/26/70 H W 86-80 12/8/72 N W 69-65 12/29/12 H W 90-77 SETON HALL Duke leads 7-1 12/26/57 N W 69-62 2/23/61 A W 112-78 2/27/71 A W 89-61 4/1/89 N L 78-95 3/26/92 N W 81-69 11/19/01 N W 80-79	1/26/93 H W 117-73 SAN JOSE STATE Duke leads 1-0 12/31/06 H W 70-51 SANTA CLARA Duke leads 3-0 12/26/70 H W 86-80 12/8/72 N W 69-65 12/29/12 H W 90-77 SETON HALL Duke leads 7-1 12/26/57 N W 69-62 2/23/61 A W 112-78 2/27/71 A W 89-61 4/1/89 N L 78-95 3/26/92 N W 81-69	1/26/93 H W 117-73 SAN JOSE STATE Duke leads 1-0 12/31/06 H W 70-51 SANTA CLARA Duke leads 3-0 12/26/70 H W 86-80 12/8/72 N W 69-65 12/29/12 H W 90-77 SETON HALL Duke leads 7-1 12/26/57 N W 69-62 2/23/61 A W 112-78 2/27/71 A W 89-61
12/9/72 N L 68-72 1/26/93 H W 117-73 SAN JOSE STATE Duke leads 1-0 12/31/06 H W 70-51 SANTA CLARA Duke leads 3-0 12/26/70 H W 86-80 12/26/70 H W 90-77 SETON HALL Duke leads 7-1 12/26/57 N W 69-65 2/27/361 A W 112-78 2/27/71 A W 89-61 ■ 4/1/89 N L 78-95 ■ 3/26/92 N W 81-69 11/19/01 N W 80-79 ■ 3/20/04 N W 90-62 11/16/05 H W 93-40	12/9/72 N L 68-7 1/26/93 H W 117-7 SAN JOSE STATE Duke leads 1-0 12/31/06 H W 70-5 SANTA CLARA Duke leads 3-0 12/26/70 H W 86-8 12/8/72 N W 69-6 12/29/12 H W 90-7 SETON HALL Duke leads 7-1 12/26/57 N W 69-6 2/23/61 A W 112-7 2/27/71 A W 89-0 4/1/89 N L 78-9 ■ 3/26/92 N W 81-6 11/19/01 N W 80-7 ■ 3/20/04 N W 90-6 11/16/05 H W 93-4 SIENA	12/9/72 N L 68-72 1/26/93 H W 117-73 N JOSE STATE ke leads 1-0 12/31/06 H W 70-51 NTA CLARA ke leads 3-0 12/26/70 H W 86-80 12/28/72 N W 69-65 12/29/12 H W 90-77 TON HALL ke leads 7-1 12/26/57 N W 69-62 2/23/61 A W 112-78 2/27/71 A W 89-61 4/1/89 N L 78-95 3/26/92 N W 81-69 11/19/01 N W 80-79 3/20/04 N W 90-62 11/16/05 H W 93-40	12/9/72 N L 68-7 1/26/93 H W 117-7 SAN JOSE STATE Duke leads 1-0 12/31/06 H W 70-1 SANTA CLARA Duke leads 3-0 12/26/70 H W 69-6 12/29/12 N W 69-6 12/29/12 H W 90-7 SETON HALL Duke leads 7-1 12/26/57 N W 69-6 2/23/61 A W 112-7 2/23/61 A W 112-7 2/27/71 A W 89-1 ■ 4/1/89 N L 78-9 ■ 3/26/92 N W 81-6 11/19/01 N W 80-7 ■ 3/20/04 N W 90-6 11/16/05 H W 93-4	12/9/72 N L 68-72 1/26/93 H W 117-73 N JOSE STATE ke leads 1-0 12/31/06 H W 70-51 NTA CLARA ke leads 3-0 12/26/70 H W 86-80 12/26/70 H W 99-77 TON HALL ke leads 7-1 12/26/57 N W 69-62 2/23/61 A W 112-78 2/27/71 A W 89-61 4/1/89 N L 78-95 3/26/92 N W 81-69 11/19/01 N W 80-79 3/20/04 N W 90-62 11/16/05 H W 93-40	12/9/72 N L 68-72 1/26/93 H W 117-73 SAN JOSE STATE Duke leads 1-0 12/31/06 H W 70-51 SANTA CLARA Duke leads 3-0 12/26/70 H W 86-80 12/8/72 N W 69-65 12/29/12 H W 90-77 SETON HALL Duke leads 7-1 12/26/57 N W 69-62 2/23/61 A W 112-78 2/27/11 A W 89-61 4/1/89 N L 78-95 12/29/2 N W 81-69 11/19/01 N W 80-79 11/19/01 N W 80-79	12/9/72 N L 68-72 1/26/93 H W 117-73 SAN JOSE STATE buke leads 1-0 12/31/06 H W 70-5 SANTA CLARA buke leads 3-0 12/26/70 H W 86-80 12/8/72 N W 69-65 12/29/12 H W 90-77 SETON HALL buke leads 7-1 12/26/57 N W 69-62 2/23/61 A W 112-78 2/27/71 A W 89-6 1/23/61 A W 112-78 2/27/71 A W 89-6 1/23/692 N W 81-65 11/19/01 N W 80-79 1/3/26/92 N W 81-65 11/19/01 N W 80-79	12/9/72 N L 68-72 1/26/93 H W 117-73 AN JOSE STATE tuke leads 1-0 12/31/06 H W 70-51 ANTA CLARA tuke leads 3-0 12/26/70 H W 86-80 12/8/72 N W 69-65 12/29/12 H W 90-77 ETON HALL tuke leads 7-1 12/26/57 N W 69-62 2/23/61 A W 112-78 2/27/71 A W 89-61 1/26/92 N W 81-69 11/19/01 N W 80-79 11/19/01 N W 80-79	12/9/72 N L 68-72 1/26/93 H W 117-73 SAN JOSE STATE Duke leads 1-0 12/31/06 H W 70-51 SANTA CLARA Duke leads 3-0 12/26/70 H W 86-80 12/8/72 N W 69-65 12/29/12 H W 90-77 SETON HALL Duke leads 7-1 12/26/57 N W 69-62 2/23/61 A W 112-78 2/27/71 A W 89-61 ■ 4/1/89 N L 78-95 ■ 3/26/92 N W 81-69 11/19/01 N W 80-79 ■ 3/20/04 N W 90-62	12/9/72 N L 68-72 1/26/93 H W 117-73 SAN JOSE STATE Duke leads 1-0 12/31/06 H W 70-51 SANTA CLARA Duke leads 3-0 12/26/70 H W 86-80 12/8/72 N W 69-65 12/29/12 H W 90-77 SETON HALL Duke leads 7-1 12/26/57 N W 69-62 2/23/61 A W 112-78 2/27/71 A W 89-61 ■ 4/1/89 N L 78-95 3/26/92 N W 81-69 11/19/01 N W 80-79 ■ 3/20/04 N W 90-62	12/9/72 N L 68-72 1/26/93 H W 117-73 SAN JOSE STATE Duke leads 1-0 12/31/06 H W 70-51 SANTA CLARA Duke leads 3-0 12/26/70 H W 86-80 12/8/72 N W 69-65 12/29/12 H W 90-77 SETON HALL Duke leads 7-1 12/26/57 N W 69-62 2/23/61 A W 112-78 2/27/71 A W 89-61 4/1/89 N L 78-95 3/26/92 N W 81-69 11/19/01 N W 80-79	12/9/72 N L 68-72 1/26/93 H W 117-73 SAN JOSE STATE Duke leads 1-0 12/31/06 H W 70-51 SANTA CLARA Duke leads 3-0 12/26/70 H W 86-80 12/8/72 N W 69-65 12/29/12 H W 90-77 SETON HALL Duke leads 7-1 12/26/57 N W 69-62 2/23/61 A W 112-78 2/27/71 A W 89-61 2/27/71 A W 89-61 4/1/89 N L 78-95 3/26/92 N W 81-69	12/9/72 N L 68-72 1/26/93 H W 117-73 SAN JOSE STATE Duke leads 1-0 12/31/06 H W 70-51 SANTA CLARA Duke leads 3-0 12/26/70 H W 86-80 12/8/72 N W 69-65 12/29/12 H W 90-77 SETON HALL Duke leads 7-1 12/26/57 N W 69-62 2/23/61 A W 112-78 2/27/71 A W 89-61
Series tied 1-1 12/9/72 N L 68-72 1/26/93 H W 117-73 SAN JOSE STATE Duke leads 1-0 12/31/06 H W 70-51 SANTA CLARA Duke leads 3-0 12/26/70 H W 90-75 12/29/12 H W 90-77 SETON HALL Duke leads 7-1 12/26/57 N W 69-62 2/23/61 A W 112-78 2/27/71 A W 89-61 4/1/89 N L 78-95 3/26/92 N W 81-69 11/19/01 N W 80-79 3/20/04 N W 90-62 11/16/05 H W 93-40	Series tied 1-1 12/9/72 N L 68-7 1/26/93 H W 117-7 SAN JOSE STATE Duke leads 1-0 12/31/06 H W 70-9 SANTA CLARA Duke leads 3-0 12/26/70 H W 69-6 12/29/12 H W 90-7 SETON HALL Duke leads 7-1 12/26/57 N W 69-6 2/23/61 A W 112-7 2/23/61 A W 12-7 2/27/71 A W 89-6 4/1/89 N L 78-9 3/26/92 N W 81-6 11/19/01 N W 80-7 3/20/04 N W 90-6 11/16/05 H W 93-4 SIENA	ries tied 1-1 12/9/72 N L 68-72 1/26/93 H W 117-73 N JOSE STATE ke leads 1-0 12/31/06 H W 70-51 NTA CLARA ke leads 3-0 12/26/70 H W 86-80 12/26/70 H W 90-77 TON HALL ke leads 7-1 12/26/57 N W 69-62 12/23/61 A W 112-78 2/27/71 A W 89-61 4/1/89 N L 78-95 3/26/92 N W 81-69 11/19/01 N W 80-79 3/20/04 N W 90-62 11/16/05 H W 93-40	Series tied 1-1 12/9/T2 N L 68-7 1/26/93 H W 117-7 SAN JOSE STATE Duke leads 1-0 12/31/06 H W 70-9 SANTA CLARA Duke leads 3-0 12/26/70 H W 86-8 12/8/T2 N W 69-6 12/29/12 H W 90-7 SETON HALL Duke leads 7-1 12/26/57 N W 69-6 2/23/61 A W 112-7 2/27/71 A W 89-1 4/1/89 N L 78-9 ■ 4/1/89 N L 78-9 ■ 1/26/92 N W 81-6 11/19/01 N W 80-7 ■ 3/20/04 N W 90-6 11/16/05 H W 93-4	ries tied 1-1 12/9/72 N L 68-72 1/26/93 H W 117-73 N JOSE STATE ke leads 1-0 12/31/06 H W 70-51 NTA CLARA ke leads 3-0 12/26/70 H W 86-80 12/8/72 N W 69-65 12/29/12 H W 90-77 TON HALL ke leads 7-1 12/26/57 N W 69-62 2/23/61 A W 112-78 2/27/71 A W 89-61 4/1/89 N L 78-95 3/26/92 N W 81-69 11/19/01 N W 80-79 3/20/04 N W 90-62 11/16/05 H W 93-40	Series tied 1-1 12/9/72 N L 68-72 1/26/93 H W 117-73 SAN JOSE STATE Duke leads 1-0 12/31/06 H W 70-51 SANTA CLARA Duke leads 3-0 12/26/70 H W 86-80 12/8/72 N W 69-65 12/29/12 H W 90-77 SETON HALL Duke leads 7-1 12/26/57 N W 69-62 2/23/61 A W 112-78 2/27/71 A W 89-61 ■ 4/1/89 N L 78-95 ■ 3/26/92 N W 81-69 11/19/01 N W 80-79 ■ 3/20/04 N W 90-62	12/26/72	eries tied 1-1 12/9/72 N L 68-72 1/26/93 H W 117-73 AN JOSE STATE Luke leads 1-0 12/31/06 H W 70-51 ANTA CLARA Luke leads 3-0 12/26/70 H W 86-80 12/28/72 N W 69-65 12/29/12 H W 90-77 ETON HALL Luke leads 7-1 12/26/57 N W 69-62 2/23/61 A W 112-78 2/27/71 A W 89-61 1 4/1/89 N L 78-95 1 3/26/92 N W 81-69 1 1/19/01 N W 80-79 1 3/20/04 N W 90-62	SAN JOSE STATE Duke leads 1-0 12/3/70	Series tied 1-1 12/9/72 N L 68-72 1/26/93 H W 117-73 SAN JOSE STATE Duke leads 1-0 12/31/06 H W 70-51 SANTA CLARA Duke leads 3-0 12/26/70 H W 86-80 12/8/72 N W 69-65 12/29/12 H W 90-77 SETON HALL Duke leads 7-1 12/26/57 N W 69-62 2/23/61 A W 112-78 2/27/71 A W 89-61 4/1/89 N L 78-95 3/26/92 N W 81-69 1/1/9/01 N W 80-79 1/19/01 N W 80-79 1/26/67 N W 90-62	Series tied 1-1 12/9/72 N L 68-72 1/26/93 H W 117-73 SAN JOSE STATE Duke leads 1-0 12/31/06 H W 70-51 SANTA CLARA Duke leads 3-0 12/26/70 H W 86-80 12/8/72 N W 69-65 12/29/12 H W 90-77 SETON HALL Duke leads 7-1 12/26/57 N W 69-62 2/23/61 A W 112-78 2/27/71 A W 89-61 4/1/89 N L 78-95 3/26/92 N W 81-69 11/19/01 N W 80-79	Series tied 1-1 12/9/72 N L 68-72 1/26/93 H W 117-73 SAN JOSE STATE Duke leads 1-0 12/31/06 H W 70-51 SANTA CLARA Duke leads 3-0 12/26/70 H W 86-80 12/8/72 N W 69-65 12/29/12 H W 90-77 SETON HALL Duke leads 7-1 12/26/57 N W 69-62 2/23/61 A W 112-78 2/27/71 A W 89-61 4/1/89 N L 78-95 3/26/92 N W 81-69	Series tied 1-1 12/9/72 N L 68-72 1/26/93 H W 117-73 SAN JOSE STATE Duke leads 1-0 12/31/06 H W 70-51 SANTA CLARA Duke leads 3-0 12/26/70 H W 86-80 12/8/72 N W 69-65 12/29/12 H W 90-77 SETON HALL Duke leads 7-1 12/26/57 N W 69-62 2/23/61 A W 112-78 2/27/71 A W 89-61
Series tied 1-1 12/9/72 N L 68-72 1/26/93 H W 117-73 SAN JOSE STATE Duke leads 1-0 12/31/06 H W 70-51 SANTA CLARA Duke leads 3-0 12/26/70 H W 90-75 12/29/12 H W 90-77 SETON HALL Duke leads 7-1 12/26/57 N W 69-62 2/23/61 A W 112-78 2/27/71 A W 89-61 4/1/89 N L 78-95 3/26/92 N W 81-69 11/19/01 N W 80-79 3/20/04 N W 90-62 11/16/05 H W 93-40	Series tied 1-1 12/9/72 N L 68-7 1/26/93 H W 117-7 SAN JOSE STATE Duke leads 1-0 12/31/06 H W 70-9 SANTA CLARA Duke leads 3-0 12/26/70 H W 69-6 12/29/12 H W 90-7 SETON HALL Duke leads 7-1 12/26/57 N W 69-6 2/23/61 A W 112-7 2/23/61 A W 12-7 2/27/71 A W 89-6 4/1/89 N L 78-9 3/26/92 N W 81-6 11/19/01 N W 80-7 3/20/04 N W 90-6 11/16/05 H W 93-4 SIENA	ries tied 1-1 12/9/72 N L 68-72 1/26/93 H W 117-73 N JOSE STATE ke leads 1-0 12/31/06 H W 70-51 NTA CLARA ke leads 3-0 12/26/70 H W 86-80 12/26/70 H W 90-77 TON HALL ke leads 7-1 12/26/57 N W 69-62 12/23/61 A W 112-78 2/27/71 A W 89-61 4/1/89 N L 78-95 3/26/92 N W 81-69 11/19/01 N W 80-79 3/20/04 N W 90-62 11/16/05 H W 93-40	Series tied 1-1 12/9/72 N L 68-7 1/26/93 H W 117-7 SAN JOSE STATE Duke leads 1-0 12/31/06 H W 70-9 SANTA CLARA Duke leads 3-0 12/26/70 H W 86-8 12/8/72 N W 69-6 12/29/12 H W 90-7 SETON HALL Duke leads 7-1 12/26/57 N W 69-6 2/23/61 A W 112-7 2/23/61 A W 12-7 2/27/71 A W 89-1 4/1/89 N L 78-9 3/26/92 N W 81-6 11/19/01 N W 80-7 3/20/04 N W 90-6 11/16/05 H W 93-4	ries tied 1-1 12/9/72 N L 68-72 1/26/93 H W 117-73 N JOSE STATE ke leads 1-0 12/31/06 H W 70-51 NTA CLARA ke leads 3-0 12/26/70 H W 86-80 12/8/72 N W 69-65 12/29/12 H W 90-77 TON HALL ke leads 7-1 12/26/57 N W 69-62 2/23/61 A W 112-78 2/27/71 A W 89-61 4/1/89 N L 78-95 3/26/92 N W 81-69 11/19/01 N W 80-79 3/20/04 N W 90-62 11/16/05 H W 93-40	Series tied 1-1 12/9/72 N L 68-72 1/26/93 H W 117-73 SAN JOSE STATE Duke leads 1-0 12/31/06 H W 70-51 SANTA CLARA Duke leads 3-0 12/26/70 H W 86-80 12/8/72 N W 69-65 12/29/12 H W 90-77 SETON HALL Duke leads 7-1 12/26/57 N W 69-62 2/23/61 A W 112-78 2/27/71 A W 89-61 ■ 4/1/89 N L 78-95 ■ 3/26/92 N W 81-69 11/19/01 N W 80-79 ■ 3/20/04 N W 90-62	12/26/72	eries tied 1-1 12/9/72 N L 68-72 1/26/93 H W 117-73 AN JOSE STATE Luke leads 1-0 12/31/06 H W 70-51 ANTA CLARA Luke leads 3-0 12/26/70 H W 86-80 12/28/72 N W 69-65 12/29/12 H W 90-77 ETON HALL Luke leads 7-1 12/26/57 N W 69-62 2/23/61 A W 112-78 2/27/71 A W 89-61 1 4/1/89 N L 78-95 1 3/26/92 N W 81-69 1 1/19/01 N W 80-79 1 3/20/04 N W 90-62	SAN JOSE STATE Duke leads 1-0 12/3/70	Series tied 1-1 12/9/72 N L 68-72 1/26/93 H W 117-73 SAN JOSE STATE Duke leads 1-0 12/31/06 H W 70-51 SANTA CLARA Duke leads 3-0 12/26/70 H W 86-80 12/8/72 N W 69-65 12/29/12 H W 90-77 SETON HALL Duke leads 7-1 12/26/57 N W 69-62 2/23/61 A W 112-78 2/27/71 A W 89-61 4/1/89 N L 78-95 3/26/92 N W 81-69 1/1/9/01 N W 80-79 1/19/01 N W 80-79 1/26/67 N W 90-62	Series tied 1-1 12/9/72 N L 68-72 1/26/93 H W 117-73 SAN JOSE STATE Duke leads 1-0 12/31/06 H W 70-51 SANTA CLARA Duke leads 3-0 12/26/70 H W 86-80 12/8/72 N W 69-65 12/29/12 H W 90-77 SETON HALL Duke leads 7-1 12/26/57 N W 69-62 2/23/61 A W 112-78 2/27/71 A W 89-61 4/1/89 N L 78-95 3/26/92 N W 81-69 11/19/01 N W 80-79	Series tied 1-1 12/9/72 N L 68-72 1/26/93 H W 117-73 SAN JOSE STATE Duke leads 1-0 12/31/06 H W 70-51 SANTA CLARA Duke leads 3-0 12/26/70 H W 86-80 12/8/72 N W 69-65 12/29/12 H W 90-77 SETON HALL Duke leads 7-1 12/26/57 N W 69-62 2/23/61 A W 112-78 2/27/71 A W 89-61 4/1/89 N L 78-95 3/26/92 N W 81-69	Series tied 1-1 12/9/72 N L 68-72 1/26/93 H W 117-73 SAN JOSE STATE Duke leads 1-0 12/31/06 H W 70-51 SANTA CLARA Duke leads 3-0 12/26/70 H W 86-80 12/8/72 N W 69-65 12/29/12 H W 90-77 SETON HALL Duke leads 7-1 12/26/57 N W 69-62 2/23/61 A W 112-78 2/27/71 A W 89-61
2/9/24 W 38-16 SAN FRANCISCO Series tied 1-1 12/9/72 N L 68-72 1/26/93 H W 117-73 SAN JOSE STATE Duke leads 1-0 12/31/06 H W 70-51 SANTA CLARA Duke leads 3-0 12/26/70 H W 86-80 12/8/72 N W 69-65 12/29/12 H W 90-77 SETON HALL Duke leads 7-1 12/26/57 N W 69-62 2/23/61 A W 112-78 2/27/71 A W 89-61 ■ 4/1/89 N L 78-95 ■ 3/26/92 N W 81-69 11/19/01 N W 80-79 ■ 3/20/04 N W 90-62 11/16/05 H W 93-40	2/9/24 W 38-1 SAN FRANCISCO Series tied 1-1 12/9/72 N L 68-7 1/26/93 H W 117-7 SAN JOSE STATE Duke leads 1-0 12/31/06 H W 70-1 SANTA CLARA Duke leads 3-0 12/26/70 H W 86-8 12/8/72 N W 69-6 12/29/12 H W 90-7 SETON HALL Duke leads 7-1 12/26/57 N W 69-6 2/23/61 A W 112-7 2/27/71 A W 89-4 4/1/89 N L 78-9 3/26/92 N W 81-6 11/19/01 N W 80-7 3/20/04 N W 90-6 11/16/05 H W 93-4 SIENA	2/9/24 W 38-16 N FRANCISCO ries tied 1-1 12/9/72 N L 68-72 1/26/93 H W 117-73 N JOSE STATE ke leads 1-0 12/31/06 H W 70-51 NTA CLARA ke leads 3-0 12/26/70 H W 86-80 12/26/70 H W 90-77 TON HALL ke leads 7-1 12/26/57 N W 69-65 12/29/12 H W 90-77 TON HALL ke leads 7-1 12/26/57 N W 69-62 2/27/71 A W 89-61 4/1/89 N L 78-95 3/26/92 N W 81-69 11/19/01 N W 80-79 3/20/04 N W 90-62 11/16/05 H W 93-40	2/9/24 W 38-1 SAN FRANCISCO Series tied 1-1 12/9/72 N L 68-7 1/26/93 H W 117-7 SAN JOSE STATE Duke leads 1-0 12/31/06 H W 70-1 SANTA CLARA Duke leads 3-0 12/26/70 H W 86-8 12/8/72 N W 69-6 12/29/12 H W 90-7 SETON HALL Duke leads 7-1 12/26/57 N W 69-6 2/27/71 A W 89-1 2/27/71 A W 89-1 4/1/89 N L 78-9 3/26/92 N W 81-6 11/19/01 N W 90-6 11/19/01 N W 90-6 11/16/05 H W 93-4	2/9/24 W 38-16 N FRANCISCO ries tied 1-1 12/9/72 N L 68-72 1/26/93 H W 117-73 N JOSE STATE ke leads 1-0 12/31/06 H W 70-51 NTA CLARA ke leads 3-0 12/26/70 H W 86-80 12/26/70 H W 90-77 TON HALL ke leads 7-1 12/29/12 H W 90-77 TON HALL ke leads 7-1 12/26/57 N W 69-62 2/27/71 A W 89-61 4/1/89 N L 78-95 3/26/92 N W 81-69 11/19/01 N W 80-79 3/20/04 N W 90-62 11/16/05 H W 93-40	2/9/24 W 38-16 SAN FRANCISCO Series tied 1-1 12/9/72 N L 68-72 1/26/93 H W 117-73 SAN JOSE STATE Duke leads 1-0 12/31/06 H W 70-51 SANTA CLARA Duke leads 3-0 12/26/70 H W 86-80 12/8/72 N W 69-65 12/29/12 H W 90-77 SETON HALL Duke leads 7-1 12/26/57 N W 69-62 2/2/3/61 A W 112-78 2/27/71 A W 89-61 ■ 4/1/89 N L 78-95 ■ 3/26/92 N W 81-69 11/19/01 N W 80-79 ■ 3/20/04 N W 90-62	2/9/24 W 38-16 SAN FRANCISCO Geries tied 1-1 12/9/72 N L 68-72 1/26/93 H W 117-73 SAN JOSE STATE Fluke leads 1-0 12/31/06 H W 70-5 SANTA CLARA Fluke leads 3-0 12/26/70 H W 86-80 12/28/72 N W 69-65 12/29/12 H W 90-77 SETON HALL Fluke leads 7-1 12/26/57 N W 69-62 2/23/61 A W 112-78 2/27/71 A W 89-6 1/4/1/89 N L 78-95 1/8/92 N W 81-66 1/1/9/01 N W 80-75 1/1/9/01 N W 80-75 1/1/9/01 N W 80-62	2/9/24	2/9/24 W 38-16 SAN FRANCISCO Geries tied 1-1 12/9/72 N L 68-72 1/26/93 H W 117-73 SAN JOSE STATE Duke leads 1-0 12/31/06 H W 70-51 SANTA CLARA Duke leads 3-0 12/26/70 H W 86-80 12/8/72 N W 69-65 12/29/12 H W 90-77 SETON HALL Duke leads 7-1 12/26/57 N W 69-62 2/23/61 A W 112-78 2/27/71 A W 89-61 4/1/89 N L 78-95 13/26/92 N W 81-69 11/19/01 N W 80-79 11/19/01 N W 80-79	2/9/24 W 38-16 SAN FRANCISCO Series tied 1-1 12/9/72 N L 68-72 1/26/93 H W 117-73 SAN JOSE STATE Duke leads 1-0 12/31/06 H W 70-51 SANTA CLARA Duke leads 3-0 12/26/70 H W 86-80 12/8/72 N W 69-65 12/29/12 H W 90-77 SETON HALL Duke leads 7-1 12/26/57 N W 69-62 2/23/61 A W 112-78 2/27/71 A W 89-61 4/1/89 N L 78-95 13/26/92 N W 81-69 11/19/01 N W 80-79 3/26/92 N W 81-69 11/19/01 N W 80-79	2/9/24 W 38-16 SAN FRANCISCO Series tied 1-1 12/9/72 N L 68-72 1/26/93 H W 117-73 SAN JOSE STATE Duke leads 1-0 12/31/06 H W 70-51 SANTA CLARA Duke leads 3-0 12/26/70 H W 86-80 12/8/72 N W 69-65 12/29/12 H W 90-77 SETON HALL Duke leads 7-1 12/26/57 N W 69-62 2/23/61 A W 112-78 2/27/71 A W 89-61 4/1/89 N L 78-95 4/1/89 N L 78-95 11/19/01 N W 80-79	2/9/24 W 38-16 SAN FRANCISCO Series tied 1-1 12/9/72 N L 68-72 1/26/93 H W 117-73 SAN JOSE STATE Duke leads 1-0 12/31/06 H W 70-51 SANTA CLARA Duke leads 3-0 12/26/70 H W 86-80 12/8/72 N W 69-65 12/29/12 H W 90-77 SETON HALL Duke leads 7-1 12/26/57 N W 69-62 2/23/61 A W 112-78 2/27/71 A W 89-61 4/1/89 N L 78-95 3/26/92 N W 81-69	2/9/24
Duke leads 1-0 2/9/24 W 38-16 SAN FRANCISCO Series tied 1-1 12/9/72 N L 68-72 1/26/93 H W 117-73 SAN JOSE STATE Duke leads 1-0 12/31/06 H W 70-51 SANTA CLARA Duke leads 3-0 12/26/70 H W 86-80 12/28/172 N W 69-65 12/29/12 H W 90-77 SETON HALL Duke leads 7-1 12/26/57 N W 69-62 2/23/61 A W 112-78 2/27/71 A W 89-61 4 4/1/89 N L 78-95 3/26/92 N W 81-69 11/19/01 N W 80-79 3/20/04 N W 90-62 11/16/05 H W 93-40	Duke leads 1-0 2/9/24 W 38-1 SAN FRANCISCO Series tied 1-1 12/9/72 N L 68-7 1/26/93 H W 117-7 SAN JOSE STATE Duke leads 1-0 12/31/06 H W 70-1 SANTA CLARA Duke leads 3-0 12/26/70 H W 86-8 12/8/72 N W 69-6 12/29/12 H W 90-7 SETON HALL Duke leads 7-1 12/26/57 N W 69-6 2/23/61 A W 112-7 2/27/71 A W 89-4 4/1/89 N L 78-9 ■ 3/26/92 N W 81-6 11/19/01 N W 80-7 ■ 3/20/04 N W 90-6 11/16/05 H W 93-4 SIENA	Re leads 1-0 2/9/24	Duke leads 1-0 2/9/24 W 38-1 SAN FRANCISCO Series tied 1-1 12/9/72 N L 68-7 1/26/93 H W 117-7 SAN JOSE STATE Duke leads 1-0 12/31/06 H W 70-1 SANTA CLARA Duke leads 3-0 12/26/70 H W 69-6 12/29/12 H W 90-7 SETON HALL Duke leads 7-1 12/26/57 N W 69-6 2/23/61 A W 112-7 2/23/61 A W 112-7 2/23/61 A W 12-7 2/23/61 A W 12-7 3/26/92 N W 81-6 11/19/01 N W 80-7 ■ 3/26/92 N W 81-6 11/19/01 N W 90-6 11/16/05 H W 93-4	Re leads 1-0 2/9/24	Duke leads 1-0 2/9/24 W 38-16 SAN FRANCISCO Series tied 1-1 12/9/72 N L 68-72 1/26/93 H W 117-73 SAN JOSE STATE Duke leads 1-0 12/31/06 H W 70-51 SANTA CLARA Duke leads 3-0 12/26/70 H W 86-80 12/8/72 N W 69-65 12/29/12 H W 90-77 SETON HALL Duke leads 7-1 12/26/57 N W 69-62 2/23/61 A W 112-78 2/27/11 A W 89-61 ■ 4/1/89 N L 78-95 ■ 3/26/92 N W 81-69 11/19/01 N W 80-79 ■ 3/20/04 N W 90-62	SAN FRANCISCO	Sample S	Duke leads 1-0 2/9/24 W 38-16 SAN FRANCISCO Series tied 1-1 12/9/72 N L 68-72 1/26/93 H W 117-73 SAN JOSE STATE Duke leads 1-0 12/31/06 H W 70-51 SANTA CLARA Duke leads 3-0 12/26/70 H W 86-80 12/8/72 N W 69-65 12/29/12 H W 90-77 SETON HALL Duke leads 7-1 12/26/57 N W 69-62 2/23/61 A W 112-78 2/27/71 A W 89-61 ■ 4/1/89 N L 78-95 ■ 3/26/92 N W 81-69 11/19/01 N W 80-79 ■ 3/20/04 N W 90-62	Duke leads 1-0 2/9/24 W 38-16 SAN FRANCISCO Series tied 1-1 12/9/72 N L 68-72 1/26/93 H W 117-73 SAN JOSE STATE Duke leads 1-0 12/31/06 H W 70-51 SANTA CLARA Duke leads 3-0 12/26/70 H W 86-80 12/8/72 N W 69-65 12/29/12 H W 90-77 SETON HALL Duke leads 7-1 12/26/57 N W 69-62 2/23/61 A W 112-78 2/27/71 A W 89-61 4/17/89 N L 78-95 4/27/701 N W 80-79 3/26/92 N W 81-69 11/19/01 N W 80-79 3/20/04 N W 90-62	Duke leads 1-0 2/9/24 W 38-16 SAN FRANCISCO Series tied 1-1 12/9/72 N L 68-72 1/26/93 H W 117-73 SAN JOSE STATE Duke leads 1-0 12/31/06 H W 70-51 SANTA CLARA Duke leads 3-0 12/26/70 H W 86-80 12/8/72 N W 69-65 12/29/12 H W 90-77 SETON HALL Duke leads 7-1 12/26/57 N W 69-62 2/23/61 A W 112-78 2/27/71 A W 89-61 4/1/89 N L 78-95 4/1/89 N L 78-95 11/19/01 N W 80-79	Duke leads 1-0 2/9/24 W 38-16 SAN FRANCISCO Series tied 1-1 12/9/72 N L 68-72 1/26/93 H W 117-73 SAN JOSE STATE Duke leads 1-0 12/31/06 H W 70-51 SANTA CLARA Duke leads 3-0 12/26/70 H W 86-80 12/8/72 N W 69-65 12/29/12 H W 90-77 SETON HALL Duke leads 7-1 12/26/57 N W 69-62 2/23/61 A W 112-78 2/27/71 A W 89-61 14//89 N L 78-95 13/26/92 N W 81-69	Duke leads 1-0 2/9/24 W 38-16 SAN FRANCISCO Series tied 1-1 12/9/72 N L 68-72 1/26/93 H W 117-73 SAN JOSE STATE Duke leads 1-0 12/31/06 H W 70-51 SANTA CLARA Duke leads 3-0 12/26/70 H W 86-80 12/8/72 N W 69-65 12/29/12 H W 90-77 SETON HALL Duke leads 7-1 12/26/57 N W 69-62 2/23/61 A W 112-78 2/27/71 A W 89-61
Duke leads 1-0 2/9/24 W 38-16 SAN FRANCISCO Series tied 1-1 12/9/72 N L 68-72 1/26/93 H W 117-73 SAN JOSE STATE Duke leads 1-0 12/31/06 H W 70-51 SANTA CLARA Duke leads 3-0 12/26/70 H W 86-80 12/28/172 N W 69-65 12/29/12 H W 90-77 SETON HALL Duke leads 7-1 12/26/57 N W 69-62 2/23/61 A W 112-78 2/27/71 A W 89-61 4 4/1/89 N L 78-95 3/26/92 N W 81-69 11/19/01 N W 80-79 3/20/04 N W 90-62 11/16/05 H W 93-40	Duke leads 1-0 2/9/24 W 38-1 SAN FRANCISCO Series tied 1-1 12/9/72 N L 68-7 1/26/93 H W 117-7 SAN JOSE STATE Duke leads 1-0 12/31/06 H W 70-1 SANTA CLARA Duke leads 3-0 12/26/70 H W 86-8 12/8/72 N W 69-6 12/29/12 H W 90-7 SETON HALL Duke leads 7-1 12/26/57 N W 69-6 2/23/61 A W 112-7 2/27/71 A W 89-4 4/1/89 N L 78-9 ■ 3/26/92 N W 81-6 11/19/01 N W 80-7 ■ 3/20/04 N W 90-6 11/16/05 H W 93-4 SIENA	Re leads 1-0 2/9/24	Duke leads 1-0 2/9/24 W 38-1 SAN FRANCISCO Series tied 1-1 12/9/72 N L 68-7 1/26/93 H W 117-7 SAN JOSE STATE Duke leads 1-0 12/31/06 H W 70-1 SANTA CLARA Duke leads 3-0 12/26/70 H W 69-6 12/29/12 H W 90-7 SETON HALL Duke leads 7-1 12/26/57 N W 69-6 2/23/61 A W 112-7 2/23/61 A W 112-7 2/23/61 A W 12-7 1/2/69/2 N W 81-6 11/19/01 N W 80-7 11/19/01 N W 80-7 11/16/05 H W 93-4	Re leads 1-0 2/9/24	Duke leads 1-0 2/9/24 W 38-16 SAN FRANCISCO Series tied 1-1 12/9/72 N L 68-72 1/26/93 H W 117-73 SAN JOSE STATE Duke leads 1-0 12/31/06 H W 70-51 SANTA CLARA Duke leads 3-0 12/26/70 H W 86-80 12/8/72 N W 69-65 12/29/12 H W 90-77 SETON HALL Duke leads 7-1 12/26/57 N W 69-62 2/23/61 A W 112-78 2/27/11 A W 89-61 ■ 4/1/89 N L 78-95 ■ 3/26/92 N W 81-69 11/19/01 N W 80-79 ■ 3/20/04 N W 90-62	SAN FRANCISCO	Sample S	Duke leads 1-0 2/9/24 W 38-16 SAN FRANCISCO Series tied 1-1 12/9/72 N L 68-72 1/26/93 H W 117-73 SAN JOSE STATE Duke leads 1-0 12/31/06 H W 70-51 SANTA CLARA Duke leads 3-0 12/26/70 H W 86-80 12/8/72 N W 69-65 12/29/12 H W 90-77 SETON HALL Duke leads 7-1 12/26/57 N W 69-62 2/23/61 A W 112-78 2/27/71 A W 89-61 ■ 4/1/89 N L 78-95 ■ 3/26/92 N W 81-69 11/19/01 N W 80-79 ■ 3/20/04 N W 90-62	Duke leads 1-0 2/9/24 W 38-16 SAN FRANCISCO Series tied 1-1 12/9/72 N L 68-72 1/26/93 H W 117-73 SAN JOSE STATE Duke leads 1-0 12/31/06 H W 70-51 SANTA CLARA Duke leads 3-0 12/26/70 H W 86-80 12/8/72 N W 69-65 12/29/12 H W 90-77 SETON HALL Duke leads 7-1 12/26/57 N W 69-62 2/23/61 A W 112-78 2/27/71 A W 89-61 4/17/89 N L 78-95 4/27/701 N W 80-79 3/26/92 N W 81-69 11/19/01 N W 80-79 3/20/04 N W 90-62	Duke leads 1-0 2/9/24 W 38-16 SAN FRANCISCO Series tied 1-1 12/9/72 N L 68-72 1/26/93 H W 117-73 SAN JOSE STATE Duke leads 1-0 12/31/06 H W 70-51 SANTA CLARA Duke leads 3-0 12/26/70 H W 86-80 12/8/72 N W 69-65 12/29/12 H W 90-77 SETON HALL Duke leads 7-1 12/26/57 N W 69-62 2/23/61 A W 112-78 2/27/71 A W 89-61 4/1/89 N L 78-95 4/1/89 N L 78-95 11/19/01 N W 80-79	Duke leads 1-0 2/9/24 W 38-16 SAN FRANCISCO Series tied 1-1 12/9/72 N L 68-72 1/26/93 H W 117-73 SAN JOSE STATE Duke leads 1-0 12/31/06 H W 70-51 SANTA CLARA Duke leads 3-0 12/26/70 H W 86-80 12/8/72 N W 69-65 12/29/12 H W 90-77 SETON HALL Duke leads 7-1 12/26/57 N W 69-62 2/23/61 A W 112-78 2/27/71 A W 89-61 14//89 N L 78-95 13/26/92 N W 81-69	Duke leads 1-0 2/9/24 W 38-16 SAN FRANCISCO Series tied 1-1 12/9/72 N L 68-72 1/26/93 H W 117-73 SAN JOSE STATE Duke leads 1-0 12/31/06 H W 70-51 SANTA CLARA Duke leads 3-0 12/26/70 H W 86-80 12/8/72 N W 69-65 12/29/12 H W 90-77 SETON HALL Duke leads 7-1 12/26/57 N W 69-62 2/23/61 A W 112-78 2/27/71 A W 89-61
SAMFORD Duke leads 1-0 2/9/24 W 38-16 SAN FRANCISCO Series tied 1-1 12/9/72 N L 68-72 1/26/93 H W 117-73 SAN JOSE STATE Duke leads 1-0 12/31/06 H W 70-51 SANTA CLARA Duke leads 3-0 12/26/70 H W 86-80 12/8/72 N W 69-65 12/29/12 H W 90-77 SETON HALL Duke leads 7-1 12/26/57 N W 69-62 2/23/61 A W 112-78 2/27/71 A W 89-61 4/1/89 N L 78-95 3/26/92 N W 81-69 11/19/01 N W 90-72 11/16/05 H W 93-40	SAMFORD Duke leads 1-0 2/9/24 W 38-1 SAN FRANCISCO Series tied 1-1 12/9/72 N L 68-7 1/26/93 H W 117-7 SAN JOSE STATE Duke leads 1-0 12/31/06 H W 70-1 SANTA CLARA Duke leads 3-0 12/26/70 H W 69-6 12/29/12 H W 90-7 SETON HALL Duke leads 7-1 12/26/57 N W 69-6 2/23/61 A W 112-7 2/23/61 A W 12-7 2/23/6	MFORD ke leads 1-0 2/9/24 W 38-16 N FRANCISCO ries tied 1-1 12/9/72 N L 68-72 1/26/93 H W 117-73 N JOSE STATE ke leads 1-0 12/31/06 H W 70-51 NTA CLARA ke leads 3-0 12/26/70 H W 86-80 12/28/72 N W 69-65 12/29/12 H W 90-77 TON HALL ke leads 7-1 12/26/57 N W 69-62 2/23/61 A W 112-78 2/27/71 A W 89-61 4/1/89 N L 78-95 3/26/92 N W 81-69 11/19/01 N W 80-79 3/20/04 N W 90-62 11/16/05 H W 93-40	SAMFORD Duke leads 1-0 2/9/24 W 38-1 SAN FRANCISCO Series tied 1-1 12/9/72 N L 68-7 1/26/93 H W 117-7 SAN JOSE STATE Duke leads 1-0 12/31/06 H W 70-1 SANTA CLARA Duke leads 3-0 12/26/70 H W 86-8 12/8/72 N W 69-6 12/29/12 H W 90-7 SETON HALL Duke leads 7-1 12/26/57 N W 69-6 2/23/61 A W 112-7 2/23/61 A W 112-7 2/23/61 A W 112-7 12/26/92 N W 81-6 11/19/01 N W 80-7 11/19/01 N W 80-7 11/19/01 N W 90-6 11/19/01 H W 93-4	MFORD ke leads 1-0 2/9/24 W 38-16 N FRANCISCO ries tied 1-1 12/9/72 N L 68-72 1/26/93 H W 117-73 N JOSE STATE ke leads 1-0 12/31/06 H W 70-51 NTA CLARA ke leads 3-0 12/26/70 H W 86-80 12/8/72 N W 69-65 12/29/12 H W 90-77 TON HALL ke leads 7-1 12/26/57 N W 69-62 2/23/61 A W 112-78 2/27/71 A W 89-61 4/1/89 N L 78-95 3/26/92 N W 81-69 11/19/01 N W 80-79 3/20/04 N W 90-62 11/16/05 H W 93-40	SAMFORD Duke leads 1-0 2/9/24 W 38-16 SAN FRANCISCO Series tied 1-1 12/9/72 N L 68-72 1/26/93 H W 117-73 SAN JOSE STATE Duke leads 1-0 12/31/06 H W 70-51 SANTA CLARA Duke leads 3-0 12/26/70 H W 86-80 12/8/72 N W 69-65 12/29/12 H W 90-77 SETON HALL Duke leads 7-1 12/26/57 N W 69-62 2/23/61 A W 112-78 2/27/71 A W 89-61 ■ 4/1/89 N L 78-95 ■ 3/26/92 N W 81-69 11/19/01 N W 80-79 ■ 3/20/04 N W 90-62	SAMFORD 2/9/24 W 38-16 SAN FRANCISCO 12/9/72 N L 68-72 1/26/93 H W 117-73 SAN JOSE STATE 12/31/06 H W 70-5 SANTA CLARA 12/26/70 H W 86-80 12/26/70 H W 90-77 12/29/12 H W 90-77 SETON HALL 12/26/57 N W 69-65 12/23/61 A W 112-78 2/27/71 A W 89-6 1/89 N L 78-95 1/9/90 N W 81-65 1/1/9/01 N W 80-75 1/9/01 N W 80-75 1/9/01 N W 80-75	AMFORD 2/9/24 W 38-16 AN FRANCISCO eries tied 1-1 12/9/72 N L 68-72 1/26/93 H W 117-73 AN JOSE STATE Tuke leads 1-0 12/31/06 H W 70-51 ANTA CLARA Tuke leads 3-0 12/26/70 H W 86-80 12/28/72 N W 69-65 12/29/12 H W 90-77 ETON HALL Tuke leads 7-1 12/26/57 N W 69-62 2/23/61 A W 112-78 2/27/71 A W 89-61 1 4/1/89 N L 78-95 1 3/26/92 N W 81-69 1 1/19/01 N W 80-79 1 3/20/04 N W 90-62	SAMFORD 2/9/24 W 38-16 SAN FRANCISCO Series tied 1-1 12/9/72 N L 68-72 1/26/93 H W 117-73 SAN JOSE STATE Duke leads 1-0 12/31/06 H W 70-51 SANTA CLARA Duke leads 3-0 12/26/70 H W 86-80 12/26/70 H W 90-77 SETON HALL Duke leads 7-1 12/29/12 H W 90-77 SETON HALL 3/26/97 N W 69-62 2/23/61 A W 112-78 2/27/71 A W 89-61 4/1/89 N L 78-95 13/26/92 N W 81-69 11/19/01 N W 80-79 11/19/01 N W 80-79	SAMFORD Duke leads 1-0 2/9/24 W 38-16 SAN FRANCISCO Series tied 1-1 12/9/72 N L 68-72 1/26/93 H W 117-73 SAN JOSE STATE Duke leads 1-0 12/31/06 H W 70-51 SANTA CLARA Duke leads 3-0 12/26/70 H W 86-80 12/8/72 N W 69-65 12/29/12 H W 90-77 SETON HALL Duke leads 7-1 12/26/57 N W 69-62 2/23/61 A W 112-78 2/27/71 A W 89-61 4/1/89 N L 78-95 3/26/92 N W 81-69 11/19/01 N W 80-79 1/19/01 N W 80-79	SAMFORD Duke leads 1-0 2/9/24 W 38-16 SAN FRANCISCO Series tied 1-1 12/9/72 N L 68-72 1/26/93 H W 117-73 SAN JOSE STATE Duke leads 1-0 12/31/06 H W 70-51 SANTA CLARA Duke leads 3-0 12/26/70 H W 86-80 12/8/72 N W 69-65 12/29/12 H W 90-77 SETON HALL Duke leads 7-1 12/26/57 N W 69-62 2/23/61 A W 112-78 2/27/71 A W 89-61 4/1/89 N L 78-95 3/26/92 N W 81-69 11/19/01 N W 80-79	SAMFORD Duke leads 1-0 2/9/24 W 38-16 SAN FRANCISCO Series tied 1-1 12/9/72 N L 68-72 1/26/93 H W 117-73 SAN JOSE STATE Duke leads 1-0 12/31/06 H W 70-51 SANTA CLARA Duke leads 3-0 12/26/70 H W 86-80 12/8/72 N W 69-65 12/29/12 H W 90-77 SETON HALL Duke leads 7-1 12/26/57 N W 69-62 2/23/61 A W 112-78 2/27/71 A W 89-61 1 4/1/89 N L 78-95 3/26/92 N W 81-69	SAMFORD Duke leads 1-0 2/9/24 W 38-16 SAN FRANCISCO Series tied 1-1 12/9/72 N L 68-72 1/26/93 H W 117-73 SAN JOSE STATE Duke leads 1-0 12/31/06 H W 70-51 SANTA CLARA Duke leads 3-0 12/26/70 H W 86-80 12/8/72 N W 69-65 12/29/12 H W 90-77 SETON HALL Duke leads 7-1 12/26/57 N W 69-62 2/23/61 A W 112-78 2/27/71 A W 89-61
SAMFORD Duke leads 1-0 2/9/24 W 38-16 SAN FRANCISCO Series tied 1-1 12/9/72 N L 68-72 1/26/93 H W 117-73 SAN JOSE STATE Duke leads 1-0 12/31/06 H W 70-51 SANTA CLARA Duke leads 3-0 12/26/70 H W 86-80 12/8/72 N W 69-65 12/29/12 H W 90-77 SETON HALL Duke leads 7-1 12/26/57 N W 69-62 2/23/61 A W 112-78 2/27/71 A W 89-61 4/1/89 N L 78-95 3/26/92 N W 81-69 11/19/01 N W 90-72 11/16/05 H W 93-40	SAMFORD Duke leads 1-0 2/9/24 W 38-1 SAN FRANCISCO Series tied 1-1 12/9/72 N L 68-7 1/26/93 H W 117-7 SAN JOSE STATE Duke leads 1-0 12/31/06 H W 70-1 SANTA CLARA Duke leads 3-0 12/26/70 H W 69-6 12/29/12 H W 90-7 SETON HALL Duke leads 7-1 12/26/57 N W 69-6 2/23/61 A W 112-7 2/23/61 A W 112-7 2/23/61 A W 12-7 2/23/61 A W 12-7 2/23/61 A W 12-7 2/23/61 A W 12-7 1/1/89 N L 78-9 3/26/92 N W 81-6 11/19/01 N W 80-7 11/19/01 N W 80-7 3/26/04 N W 90-6 11/16/05 H W 93-4	MFORD ke leads 1-0 2/9/24 W 38-16 N FRANCISCO ries tied 1-1 12/9/72 N L 68-72 1/26/93 H W 117-73 N JOSE STATE ke leads 1-0 12/31/06 H W 70-51 NTA CLARA ke leads 3-0 12/26/70 H W 86-80 12/28/72 N W 69-65 12/29/12 H W 90-77 TON HALL ke leads 7-1 12/26/57 N W 69-62 2/23/61 A W 112-78 2/27/71 A W 89-61 4/1/89 N L 78-95 3/26/92 N W 81-69 11/19/01 N W 80-79 3/20/04 N W 90-62 11/16/05 H W 93-40	SAMFORD Duke leads 1-0 2/9/24 W 38-1 SAN FRANCISCO Series tied 1-1 12/9/72 N L 68-7 1/26/93 H W 117-7 SAN JOSE STATE Duke leads 1-0 12/31/06 H W 70-1 SANTA CLARA Duke leads 3-0 12/26/70 H W 86-8 12/8/72 N W 69-6 12/29/12 H W 90-7 SETON HALL Duke leads 7-1 12/26/57 N W 69-6 2/23/61 A W 112-7 2/23/61 A W 112-7 2/23/61 A W 112-7 12/26/92 N W 81-6 11/19/01 N W 80-7 11/19/01 N W 80-7 11/19/01 N W 90-6 11/19/01 H W 93-4	MFORD ke leads 1-0 2/9/24 W 38-16 N FRANCISCO ries tied 1-1 12/9/72 N L 68-72 1/26/93 H W 117-73 N JOSE STATE ke leads 1-0 12/31/06 H W 70-51 NTA CLARA ke leads 3-0 12/26/70 H W 86-80 12/8/72 N W 69-65 12/29/12 H W 90-77 TON HALL ke leads 7-1 12/26/57 N W 69-62 2/23/61 A W 112-78 2/27/71 A W 89-61 4/1/89 N L 78-95 3/26/92 N W 81-69 11/19/01 N W 80-79 3/20/04 N W 90-62 11/16/05 H W 93-40	SAMFORD Duke leads 1-0 2/9/24 W 38-16 SAN FRANCISCO Series tied 1-1 12/9/72 N L 68-72 1/26/93 H W 117-73 SAN JOSE STATE Duke leads 1-0 12/31/06 H W 70-51 SANTA CLARA Duke leads 3-0 12/26/70 H W 86-80 12/8/72 N W 69-65 12/29/12 H W 90-77 SETON HALL Duke leads 7-1 12/26/57 N W 69-62 2/23/61 A W 112-78 2/27/71 A W 89-61 ■ 4/1/89 N L 78-95 ■ 3/26/92 N W 81-69 11/19/01 N W 80-79 ■ 3/20/04 N W 90-62	SAMFORD 2/9/24 W 38-16 SAN FRANCISCO 12/9/72 N L 68-72 1/26/93 H W 117-73 SAN JOSE STATE 12/31/06 H W 70-5 SANTA CLARA 12/26/70 H W 86-80 12/26/70 H W 90-77 12/29/12 H W 90-77 SETON HALL 12/26/57 N W 69-65 12/23/61 A W 112-78 2/27/71 A W 89-6 1/89 N L 78-95 1/9/90 N W 81-65 1/1/9/01 N W 80-75 1/9/01 N W 80-75 1/9/01 N W 80-75	AMFORD 2/9/24 W 38-16 AN FRANCISCO eries tied 1-1 12/9/72 N L 68-72 1/26/93 H W 117-73 AN JOSE STATE Tuke leads 1-0 12/31/06 H W 70-51 ANTA CLARA Tuke leads 3-0 12/26/70 H W 86-80 12/28/72 N W 69-65 12/29/12 H W 90-77 ETON HALL Tuke leads 7-1 12/26/57 N W 69-62 2/23/61 A W 112-78 2/27/71 A W 89-61 1 4/1/89 N L 78-95 1 3/26/92 N W 81-69 1 1/19/01 N W 80-79 1 3/20/04 N W 90-62	SAMFORD 2/9/24 W 38-16 SAN FRANCISCO Series tied 1-1 12/9/72 N L 68-72 1/26/93 H W 117-73 SAN JOSE STATE Duke leads 1-0 12/31/06 H W 70-51 SANTA CLARA Duke leads 3-0 12/26/70 H W 86-80 12/26/70 H W 90-77 SETON HALL Duke leads 7-1 12/29/12 H W 90-77 SETON HALL 3/26/97 N W 69-62 2/23/61 A W 112-78 2/27/71 A W 89-61 4/1/89 N L 78-95 13/26/92 N W 81-69 11/19/01 N W 80-79 11/19/01 N W 80-79	SAMFORD Duke leads 1-0 2/9/24 W 38-16 SAN FRANCISCO Series tied 1-1 12/9/72 N L 68-72 1/26/93 H W 117-73 SAN JOSE STATE Duke leads 1-0 12/31/06 H W 70-51 SANTA CLARA Duke leads 3-0 12/26/70 H W 86-80 12/8/72 N W 69-65 12/29/12 H W 90-77 SETON HALL Duke leads 7-1 12/26/57 N W 69-62 2/23/61 A W 112-78 2/27/71 A W 89-61 4/1/89 N L 78-95 3/26/92 N W 81-69 11/19/01 N W 80-79 1/19/01 N W 80-79	SAMFORD Duke leads 1-0 2/9/24 W 38-16 SAN FRANCISCO Series tied 1-1 12/9/72 N L 68-72 1/26/93 H W 117-73 SAN JOSE STATE Duke leads 1-0 12/31/06 H W 70-51 SANTA CLARA Duke leads 3-0 12/26/70 H W 86-80 12/8/72 N W 69-65 12/29/12 H W 90-77 SETON HALL Duke leads 7-1 12/26/57 N W 69-62 2/23/61 A W 112-78 2/27/71 A W 89-61 4/1/89 N L 78-95 3/26/92 N W 81-69 11/19/01 N W 80-79	SAMFORD Duke leads 1-0 2/9/24 W 38-16 SAN FRANCISCO Series tied 1-1 12/9/72 N L 68-72 1/26/93 H W 117-73 SAN JOSE STATE Duke leads 1-0 12/31/06 H W 70-51 SANTA CLARA Duke leads 3-0 12/26/70 H W 86-80 12/8/72 N W 69-65 12/29/12 H W 90-77 SETON HALL Duke leads 7-1 12/26/57 N W 69-62 2/23/61 A W 112-78 2/27/71 A W 89-61 1 4/1/89 N L 78-95 3/26/92 N W 81-69	SAMFORD Duke leads 1-0 2/9/24 W 38-16 SAN FRANCISCO Series tied 1-1 12/9/72 N L 68-72 1/26/93 H W 117-73 SAN JOSE STATE Duke leads 1-0 12/31/06 H W 70-51 SANTA CLARA Duke leads 3-0 12/26/70 H W 86-80 12/8/72 N W 69-65 12/29/12 H W 90-77 SETON HALL Duke leads 7-1 12/26/57 N W 69-62 2/23/61 A W 112-78 2/27/71 A W 89-61
11/19/18 N W 90-64 SAMFORD Duke leads 1-0 2/9/24 W 38-16 SAN FRANCISCO Series tied 1-1 12/9/72 N L 68-72 1/26/93 H W 117-73 SAN JOSE STATE Duke leads 1-0 12/31/06 H W 70-51 SANTA CLARA Duke leads 3-0 12/26/70 H W 86-80 12/8/72 N W 69-65 12/29/12 H W 90-77 SETON HALL Duke leads 7-1 12/26/57 N W 69-62 2/23/61 A W 112-78 2/27/71 A W 89-61 1/1/89 N L 78-95 3/26/92 N W 81-69 11/19/05 H W 90-62 11/16/05 H W 93-40	11/19/18 N W 90-6 SAMFORD Duke leads 1-0 2/9/24 W 38-1 SAN FRANCISCO Series tied 1-1 12/9/72 N L 68-7 1/26/93 H W 117-7 SAN JOSE STATE Duke leads 1-0 12/31/06 H W 70-9 SANTA CLARA Duke leads 3-0 12/26/70 H W 86-8 12/8/72 N W 69-6 12/26/70 H W 90-7 SETON HALL Duke leads 7-1 12/26/57 N W 69-6 2/23/61 A W 112-7 2/27/71 A W 89-6 1/1/89 N L 78-9 ■ 3/26/92 N W 81-6 11/19/01 N W 80-7 ■ 3/20/04 N W 90-6 11/16/05 H W 93-4 SIENA	11/19/18 N W 90-64 MFORD ke leads 1-0 2/9/24 W 38-16 N FRANCISCO ries tied 1-1 12/9/72 N L 68-72 1/26/93 H W 117-73 N JOSE STATE ke leads 1-0 12/31/06 H W 70-51 NTA CLARA ke leads 3-0 12/26/70 H W 86-80 12/8/72 N W 69-65 12/29/12 H W 90-77 TON HALL ke leads 7-1 12/26/57 N W 69-62 2/23/61 A W 112-78 1/26/57 N W 89-61 4/1/89 N L 78-95 3/26/92 N W 81-69 11/19/01 N W 80-79 3/20/04 N W 90-62 11/16/05 H W 93-40	11/19/18 N W 90-6 SAMFORD Duke leads 1-0 2/9/24 W 38-1 SAN FRANCISCO Series tied 1-1 12/9/72 N L 68-7 1/26/93 H W 117-7 SAN JOSE STATE Duke leads 1-0 12/31/06 H W 70-1 SANTA CLARA Duke leads 3-0 12/26/70 H W 86-8 12/8/72 N W 69-6 12/29/12 H W 90-7 SETON HALL Duke leads 7-1 12/26/57 N W 69-6 12/29/12 H W 90-7 SETON HALL Duke leads 7-1 12/26/92 N W 81-6 11/19/01 N W 80-7 11/19/01 N W 90-6 11/19/01 N W 90-6 11/16/05 H W 93-4	11/19/18	11/19/18 N W 90-64 SAMFORD Duke leads 1-0 2/9/24 W 38-16 SAN FRANCISCO Series tied 1-1 12/9/72 N L 68-72 1/26/93 H W 117-73 SAN JOSE STATE Duke leads 1-0 12/31/06 H W 70-51 SANTA CLARA Duke leads 3-0 12/26/70 H W 86-80 12/28/72 N W 69-65 12/29/12 H W 90-77 SETON HALL Duke leads 7-1 12/26/57 N W 69-62 2/23/61 A W 112-78 2/27/71 A W 89-61 ■ 4/1/89 N L 78-95 ■ 3/26/92 N W 81-69 11/19/01 N W 80-79 ■ 3/20/04 N W 90-62	11/19/18 N W 90-64 AMFORD Juke leads 1-0 2/9/24 W 38-16 AN FRANCISCO Leries tied 1-1 12/9/72 N L 68-72 1/26/93 H W 117-73 AN JOSE STATE Juke leads 1-0 12/31/06 H W 70-5 ANTA CLARA Juke leads 3-0 12/26/70 H W 86-80 12/28/72 N W 69-65 12/29/12 H W 90-77 AFTON HALL Juke leads 7-1 12/26/57 N W 69-62 2/23/61 A W 112-78 2/27/71 A W 89-6 1/18/99 N L 78-95 1/19/01 N W 80-75 1/19/01 N W 80-75 1/19/01 N W 80-75	11/19/18 N W 90-64 AMFORD Juke leads 1-0 2/9/24 W 38-16 AN FRANCISCO eries tied 1-1 12/9/72 N L 68-72 1/26/93 H W 117-73 AN JOSE STATE Juke leads 1-0 12/31/06 H W 70-51 ANTA CLARA Juke leads 3-0 12/26/70 H W 86-80 12/28/72 N W 69-65 12/29/12 H W 90-77 ETON HALL Juke leads 7-1 12/26/57 N W 69-62 2/23/61 A W 112-78 2/27/71 A W 89-61 1/19/91 N W 80-79 1/19/91 N W 80-79 1/19/91 N W 80-79 1/19/91 N W 80-79	11/19/18 N W 90-64 SAMFORD Duke leads 1-0 2/9/24 W 38-16 SAN FRANCISCO Series tied 1-1 12/9/12 N L 68-72 1/26/93 H W 117-73 SAN JOSE STATE Duke leads 1-0 12/31/06 H W 70-51 SANTA CLARA Duke leads 3-0 12/26/70 H W 86-80 12/8/72 N W 69-65 12/29/12 H W 90-77 SETON HALL Duke leads 7-1 12/26/57 N W 69-62 2/23/61 A W 112-78 2/27/71 A W 89-61 4/1/89 N L 78-95 13/26/92 N W 81-69 11/19/01 N W 80-79 11/19/01 N W 80-79	11/19/18 N W 90-64 SAMFORD Duke leads 1-0 2/9/24 W 38-16 SAN FRANCISCO Series tied 1-1 12/9/72 N L 68-72 1/26/93 H W 117-73 SAN JOSE STATE Duke leads 1-0 12/31/06 H W 70-51 SANTA CLARA Duke leads 3-0 12/26/70 H W 86-80 12/28/72 N W 69-65 12/29/12 H W 90-77 SETON HALL Duke leads 7-1 12/26/57 N W 69-62 2/23/61 A W 112-78 2/27/71 A W 89-61 ■ 4/1/89 N L 78-95 13/26/92 N W 81-69 11/19/01 N W 80-79 ■ 3/20/04 N W 90-62	11/19/18 N W 90-64 SAMFORD Duke leads 1-0 2/9/24 W 38-16 SAN FRANCISCO Series tied 1-1 12/9/72 N L 68-72 1/26/93 H W 117-73 SAN JOSE STATE Duke leads 1-0 12/31/06 H W 70-51 SANTA CLARA Duke leads 3-0 12/26/70 H W 86-80 12/8/72 N W 69-65 12/29/12 H W 90-77 SETON HALL Duke leads 7-1 12/26/57 N W 69-62 2/23/61 A W 112-78 2/27/71 A W 89-61 4/1/89 N L 78-95 1/9/01 N W 80-79	11/19/18 N W 90-64 SAMFORD Duke leads 1-0 2/9/24 W 38-16 SAN FRANCISCO Series tied 1-1 12/9/72 N L 68-72 1/26/93 H W 117-73 SAN JOSE STATE Duke leads 1-0 12/31/06 H W 70-51 SANTA CLARA Duke leads 3-0 12/26/70 H W 86-80 12/8/72 N W 69-65 12/29/12 H W 90-77 SETON HALL Duke leads 7-1 12/26/57 N W 69-62 2/23/61 A W 112-78 2/27/71 A W 89-61 14//89 N L 78-95 3/26/92 N W 81-69	11/19/18 N W 90-64 SAMFORD Duke leads 1-0 2/9/24 W 38-16 SAN FRANCISCO Series tied 1-1 12/9/72 N L 68-72 1/26/93 H W 117-73 SAN JOSE STATE Duke leads 1-0 12/31/06 H W 70-51 SANTA CLARA Duke leads 3-0 12/26/70 H W 86-80 12/8/72 N W 69-65 12/29/12 H W 90-77 SETON HALL Duke leads 7-1 12/26/57 N W 69-62 2/23/61 A W 112-78 2/21/71 A W 89-61
11/19/18 N W 90-64 SAMFORD Duke leads 1-0 2/9/24 W 38-16 SAN FRANCISCO Series tied 1-1 12/9/72 N L 68-72 1/26/93 H W 117-73 SAN JOSE STATE Duke leads 1-0 12/31/06 H W 70-51 SANTA CLARA Duke leads 3-0 12/26/70 H W 86-80 12/8/72 N W 69-65 12/29/12 H W 90-77 SETON HALL Duke leads 7-1 12/26/57 N W 69-62 2/23/61 A W 112-78 2/27/71 A W 89-61 1/1/89 N L 78-95 3/26/92 N W 81-69 11/19/05 H W 90-62 11/16/05 H W 93-40	11/19/18 N W 90-6 SAMFORD Duke leads 1-0 2/9/24 W 38-1 SAN FRANCISCO Series tied 1-1 12/9/72 N L 68-7 1/26/93 H W 117-7 SAN JOSE STATE Duke leads 1-0 12/31/06 H W 70-9 SANTA CLARA Duke leads 3-0 12/26/70 H W 86-8 12/8/72 N W 69-6 12/26/70 H W 90-7 SETON HALL Duke leads 7-1 12/26/57 N W 69-6 2/23/61 A W 112-7 2/27/71 A W 89-6 1/1/89 N L 78-9 ■ 3/26/92 N W 81-6 11/19/01 N W 80-7 ■ 3/20/04 N W 90-6 11/16/05 H W 93-4 SIENA	11/19/18 N W 90-64 MFORD ke leads 1-0 2/9/24 W 38-16 N FRANCISCO ries tied 1-1 12/9/72 N L 68-72 1/26/93 H W 117-73 N JOSE STATE ke leads 1-0 12/31/06 H W 70-51 NTA CLARA ke leads 3-0 12/26/70 H W 86-80 12/8/72 N W 69-65 12/29/12 H W 90-77 TON HALL ke leads 7-1 12/26/57 N W 69-62 2/23/61 A W 112-78 1/26/57 N W 89-61 4/1/89 N L 78-95 3/26/92 N W 81-69 11/19/01 N W 80-79 3/20/04 N W 90-62 11/16/05 H W 93-40	11/19/18 N W 90-6 SAMFORD Duke leads 1-0 2/9/24 W 38-1 SAN FRANCISCO Series tied 1-1 12/9/72 N L 68-7 1/26/93 H W 117-7 SAN JOSE STATE Duke leads 1-0 12/31/06 H W 70-1 SANTA CLARA Duke leads 3-0 12/26/70 H W 86-8 12/26/70 H W 90-7 SETON HALL Duke leads 7-1 12/26/57 N W 69-6 12/29/12 H W 90-7 SETON HALL Duke leads 7-1 12/26/97 N W 69-6 12/27/71 A W 89-1 4/1/89 N L 78-5 1/26/92 N W 81-6 11/19/01 N W 90-6 11/19/01 N W 90-6 11/19/01 H W 90-6 11/19/01 H W 90-6 11/16/05 H W 93-4	11/19/18	11/19/18 N W 90-64 SAMFORD Duke leads 1-0 2/9/24 W 38-16 SAN FRANCISCO Series tied 1-1 12/9/72 N L 68-72 1/26/93 H W 117-73 SAN JOSE STATE Duke leads 1-0 12/31/06 H W 70-51 SANTA CLARA Duke leads 3-0 12/26/70 H W 86-80 12/28/72 N W 69-65 12/29/12 H W 90-77 SETON HALL Duke leads 7-1 12/26/57 N W 69-62 2/23/61 A W 112-78 2/27/71 A W 89-61 ■ 4/1/89 N L 78-95 ■ 3/26/92 N W 81-69 11/19/01 N W 80-79 ■ 3/20/04 N W 90-62	11/19/18 N W 90-64 AMFORD Juke leads 1-0 2/9/24 W 38-16 AN FRANCISCO Leries tied 1-1 12/9/72 N L 68-72 1/26/93 H W 117-73 AN JOSE STATE Juke leads 1-0 12/31/06 H W 70-5 ANTA CLARA Juke leads 3-0 12/26/70 H W 86-80 12/28/72 N W 69-65 12/29/12 H W 90-77 AFTON HALL Juke leads 7-1 12/26/57 N W 69-62 2/23/61 A W 112-78 2/27/71 A W 89-6 1/18/99 N L 78-95 1/19/01 N W 80-75 1/19/01 N W 80-75 1/19/01 N W 80-75	11/19/18 N W 90-64 AMFORD Juke leads 1-0 2/9/24 W 38-16 AN FRANCISCO eries tied 1-1 12/9/72 N L 68-72 1/26/93 H W 117-73 AN JOSE STATE Juke leads 1-0 12/31/06 H W 70-51 ANTA CLARA Juke leads 3-0 12/26/70 H W 86-80 12/28/72 N W 69-65 12/29/12 H W 90-77 ETON HALL Juke leads 7-1 12/26/57 N W 69-62 2/23/61 A W 112-78 2/27/71 A W 89-61 1/19/91 N W 80-79 1/19/91 N W 80-79 1/19/91 N W 80-79 1/19/91 N W 80-79	11/19/18 N W 90-64 SAMFORD Duke leads 1-0 2/9/24 W 38-16 SAN FRANCISCO Series tied 1-1 12/9/12 N L 68-72 1/26/93 H W 117-73 SAN JOSE STATE Duke leads 1-0 12/31/06 H W 70-51 SANTA CLARA Duke leads 3-0 12/26/70 H W 86-80 12/8/72 N W 69-65 12/29/12 H W 90-77 SETON HALL Duke leads 7-1 12/26/57 N W 69-62 2/23/61 A W 112-78 2/27/71 A W 89-61 4/1/89 N L 78-95 13/26/92 N W 81-69 11/19/01 N W 80-79 11/19/01 N W 80-79	11/19/18 N W 90-64 SAMFORD Duke leads 1-0 2/9/24 W 38-16 SAN FRANCISCO Series tied 1-1 12/9/72 N L 68-72 1/26/93 H W 117-73 SAN JOSE STATE Duke leads 1-0 12/31/06 H W 70-51 SANTA CLARA Duke leads 3-0 12/26/70 H W 86-80 12/28/72 N W 69-65 12/29/12 H W 90-77 SETON HALL Duke leads 7-1 12/26/57 N W 69-62 2/23/61 A W 112-78 2/27/71 A W 89-61 ■ 4/1/89 N L 78-95 13/26/92 N W 81-69 11/19/01 N W 80-79 ■ 3/20/04 N W 90-62	11/19/18 N W 90-64 SAMFORD Duke leads 1-0 2/9/24 W 38-16 SAN FRANCISCO Series tied 1-1 12/9/72 N L 68-72 1/26/93 H W 117-73 SAN JOSE STATE Duke leads 1-0 12/31/06 H W 70-51 SANTA CLARA Duke leads 3-0 12/26/70 H W 86-80 12/8/72 N W 69-65 12/29/12 H W 90-77 SETON HALL Duke leads 7-1 12/26/57 N W 69-62 2/23/61 A W 112-78 2/27/71 A W 89-61 4/1/89 N L 78-95 1/9/01 N W 80-79	11/19/18 N W 90-64 SAMFORD Duke leads 1-0 2/9/24 W 38-16 SAN FRANCISCO Series tied 1-1 12/9/72 N L 68-72 1/26/93 H W 117-73 SAN JOSE STATE Duke leads 1-0 12/31/06 H W 70-51 SANTA CLARA Duke leads 3-0 12/26/70 H W 86-80 12/8/72 N W 69-65 12/29/12 H W 90-77 SETON HALL Duke leads 7-1 12/26/57 N W 69-62 2/23/61 A W 112-78 2/27/71 A W 89-61 14//89 N L 78-95 3/26/92 N W 81-69	11/19/18 N W 90-64 SAMFORD Duke leads 1-0 2/9/24 W 38-16 SAN FRANCISCO Series tied 1-1 12/9/72 N L 68-72 1/26/93 H W 117-73 SAN JOSE STATE Duke leads 1-0 12/31/06 H W 70-51 SANTA CLARA Duke leads 3-0 12/26/70 H W 86-80 12/8/72 N W 69-65 12/29/12 H W 90-77 SETON HALL Duke leads 7-1 12/26/57 N W 69-62 2/23/61 A W 112-78 2/21/71 A W 89-61
■ 3/22/15 N W 68-49 11/19/18 N W 90-64 SAMFORD Duke leads 1-0 2/9/24 W 38-16 SAN FRANCISCO Series tied 1-1 12/9/72 N L 68-72 1/26/93 H W 117-73 SAN JOSE STATE Duke leads 1-0 12/31/06 H W 70-51 SANTA CLARA Duke leads 3-0 12/26/70 H W 86-80 12/8/72 N W 69-65 12/29/12 H W 90-77 SETON HALL Duke leads 7-1 12/26/57 N W 69-62 2/23/61 A W 112-78 2/27/71 A W 89-61 ■ 4/1/89 N L 78-95 ■ 3/26/92 N W 81-69 11/19/01 N W 80-79 ■ 3/20/04 N W 90-62 11/16/05 H W 93-40	■ 3/22/15 N W 68-4 11/19/18 N W 90-6 11/19/18 N W 90-6 SAMFORD Duke leads 1-0 2/9/24 W 38-1 SAN FRANCISCO Series tied 1-1 12/9/72 N L 68-7 1/26/93 H W 117-7 SAN JOSE STATE Duke leads 1-0 12/31/06 H W 70-9 SANTA CLARA Duke leads 3-0 12/26/70 H W 86-8 12/8/72 N W 69-6 12/29/12 H W 90-7 SETON HALL Duke leads 7-1 12/26/57 N W 69-6 2/23/61 A W 112-7 2/27/71 A W 89-9 12/27/71 A W 89-9 13/26/92 N W 81-6 11/19/01 N W 80-7 ■ 3/20/04 N W 90-6 11/16/05 H W 93-4 SIENA	3/22/15 N W 68-49 11/19/18 N W 90-64 MFORD ke leads 1-0 2/9/24 W 38-16 N FRANCISCO rices tied 1-1 12/9/72 N L 68-72 11/26/93 H W 117-73 N JOSE STATE ke leads 1-0 12/31/06 H W 70-51 NTA CLARA ke leads 3-0 12/26/70 H W 86-80 12/26/70 H W 90-77 TON HALL ke leads 7-1 12/26/57 N W 69-65 12/29/12 H W 90-77 TON HALL ke leads 7-1 12/26/57 N W 69-62 12/27/71 A W 89-61 4/1/89 N L 78-95 3/26/92 N W 81-69 11/19/01 N W 80-79 3/20/04 N W 90-62 11/16/05 H W 93-40	■ 3/22/15 N W 68-4 11/19/18 N W 90-6 SAMFORD Duke leads 1-0 2/9/24 W 38-1 SAN FRANCISCO Series tied 1-1 12/9/72 N L 68-7 1/26/93 H W 117-7 SAN JOSE STATE Duke leads 1-0 12/31/06 H W 70-1 SANTA CLARA Duke leads 3-0 12/26/70 H W 86-8 12/8/72 N W 90-7 12/29/12 H W 90-7 SETON HALL Duke leads 7-1 12/26/57 N W 69-6 2/23/61 A W 112-7 2/23/61 A W 12-7 3/26/92 N W 81-6 11/19/01 N W 80-7 ■ 3/26/92 N W 81-6 11/19/01 N W 90-6 11/16/05 H W 93-4	3/22/15 N W 68-49 11/19/18 N W 90-64 MFORD ke leads 1-0 2/9/24 W 38-16 N FRANCISCO rices tied 1-1 12/9/72 N L 68-72 1/26/93 H W 117-73 N JOSE STATE ke leads 1-0 12/31/06 H W 70-51 NTA CLARA ke leads 3-0 12/26/70 H W 86-80 12/26/70 H W 90-77 TON HALL ke leads 7-1 12/29/12 H W 90-77 TON HALL ke leads 7-1 12/26/57 N W 69-62 2/23/61 A W 112-78 2/21/71 A W 89-61 4/1/89 N L 78-95 3/26/92 N W 81-69 11/19/01 N W 80-79 3/20/04 N W 90-62 11/16/05 H W 93-40	■ 3/22/15 N W 68-49 11/19/18 N W 90-64 SAMFORD Duke leads 1-0 2/9/24 W 38-16 SAN FRANCISCO Series tied 1-1 12/9/72 N L 68-72 1/26/93 H W 117-73 SAN JOSE STATE Duke leads 1-0 12/31/06 H W 70-51 SANTA CLARA Duke leads 3-0 12/26/70 H W 86-80 12/8/72 N W 69-65 12/29/12 H W 90-77 SETON HALL Duke leads 7-1 12/26/57 N W 69-62 2/23/61 A W 112-78 2/27/71 A W 89-61 ■ 4/1/89 N L 78-95 ■ 3/26/92 N W 81-69 11/19/01 N W 80-79 ■ 3/20/04 N W 90-62	■ 3/22/15 N W 68-49 11/19/18 N W 90-64 11/19/18 N W 90-64 11/19/18 N W 90-64 13AMFORD 12/9/24 W 38-16 12/9/24 W 38-16 12/9/72 N L 68-72 11/26/93 H W 117-73 13AN JOSE STATE 12/8/72 N W 70-5 12/31/06 H W 70-5 12/31/06 H W 70-5 12/26/70 H W 86-80 12/26/70 H W 90-77 12/26/71 H W 90-77 12/26/57 N W 69-65 12/29/12 H W 90-77 12/26/57 N W 69-62 12/23/61 A W 112-78 12/26/57 N W 69-62 12/27/71 A W 89-6 11/19/01 N W 80-75	■ 3/22/15 N W 68-49 11/19/18 N W 90-64 AMFORD Luke leads 1-0 2/9/24 W 38-16 AN FRANCISCO Land the leads 1-1 12/9/72 N L 68-72 1/26/93 H W 117-73 AN JOSE STATE Luke leads 1-0 12/31/06 H W 70-51 ANTA CLARA Luke leads 3-0 12/26/70 H W 86-80 12/28/72 N W 69-65 12/29/12 H W 90-77 ETON HALL Luke leads 7-1 12/26/57 N W 69-62 2/23/61 A W 112-78 2/27/71 A W 89-61 ■ 4/1/89 N L 78-95 ■ 3/26/92 N W 81-69 11/19/01 N W 80-79 ■ 3/20/04 N W 90-62	■ 3/22/15 N W 68-49 11/19/18 N W 90-64 SAMFORD Duke leads 1-0 2/9/24 W 38-16 SAN FRANCISCO Series tied 1-1 12/9/72 N L 68-72 1/26/93 H W 117-73 SAN JOSE STATE Duke leads 1-0 12/31/06 H W 70-51 SANTA CLARA Duke leads 3-0 12/26/70 H W 86-80 12/28/72 N W 69-65 12/29/12 H W 90-77 SETON HALL Duke leads 7-1 12/26/57 N W 69-62 2/23/61 A W 112-78 2/27/71 A W 89-61 ■ 4/1/89 N L 78-95 ■ 3/26/92 N W 81-69 11/19/01 N W 80-79 ■ 3/20/04 N W 90-62	■ 3/22/15 N W 68-49 11/19/18 N W 90-64 SAMFORD Duke leads 1-0 2/9/24 W 38-16 SAN FRANCISCO Series tied 1-1 12/9/72 N L 68-72 1/26/93 H W 117-73 SAN JOSE STATE Duke leads 1-0 12/31/06 H W 70-51 SANTA CLARA Duke leads 3-0 12/26/70 H W 86-80 12/8/72 N W 69-65 12/29/12 H W 90-77 SETON HALL Duke leads 7-1 12/26/57 N W 69-62 2/23/61 A W 112-78 2/27/71 A W 89-61 ■ 4/1/89 N L 78-95 13/26/92 N W 81-69 11/19/01 N W 80-79 ■ 3/26/92 N W 81-69 11/19/01 N W 80-79	■ 3/22/15 N W 68-49 11/19/18 N W 90-64 SAMFORD Duke leads 1-0 2/9/24 W 38-16 SAN FRANCISCO Series tied 1-1 12/9/72 N L 68-72 1/26/93 H W 117-73 SAN JOSE STATE Duke leads 1-0 12/31/06 H W 70-51 SANTA CLARA Duke leads 3-0 12/26/70 H W 86-80 12/8/72 N W 69-65 12/29/12 H W 90-77 SETON HALL Duke leads 7-1 12/26/57 N W 69-62 2/23/61 A W 112-78 2/27/71 A W 89-61 2/27/71 A W 89-61 4/1/89 N L 78-95 ■ 3/26/92 N W 81-69 11/19/01 N W 80-79	■ 3/22/15 N W 68-49 11/19/18 N W 90-64 SAMFORD Duke leads 1-0 2/9/24 W 38-16 SAN FRANCISCO Series tied 1-1 12/9/72 N L 68-72 1/26/93 H W 117-73 SAN JOSE STATE Duke leads 1-0 12/31/06 H W 70-51 SANTA CLARA Duke leads 3-0 12/26/70 H W 86-80 12/8/72 N W 69-65 12/29/12 H W 90-77 SETON HALL Duke leads 7-1 12/26/57 N W 69-62 2/23/61 A W 112-78 2/27/71 A W 89-61 ■ 4/1/89 N L 78-95 ■ 3/26/92 N W 81-69	■ 3/22/15 N W 68-49 11/19/18 N W 90-64 SAMFORD Duke leads 1-0 2/9/24 W 38-16 SAN FRANCISCO Series tied 1-1 12/9/72 N L 68-72 1/26/93 H W 117-73 SAN JOSE STATE Duke leads 1-0 12/31/06 H W 70-51 SANTA CLARA Duke leads 3-0 12/26/70 H W 86-80 12/28/72 N W 69-65 12/29/12 H W 90-77 SETON HALL Duke leads 7-1 12/26/57 N W 69-62 2/23/61 A W 112-78 2/27/71 A W 89-61
■ 3/22/15 N W 68-49 11/19/18 N W 90-64 SAMFORD Duke leads 1-0 2/9/24 W 38-16 SAN FRANCISCO Series tied 1-1 12/9/72 N L 68-72 1/26/93 H W 117-73 SAN JOSE STATE Duke leads 1-0 12/31/06 H W 70-51 SANTA CLARA Duke leads 3-0 12/26/70 H W 86-80 12/8/72 N W 69-65 12/29/12 H W 90-77 SETON HALL Duke leads 7-1 12/26/57 N W 69-62 2/23/61 A W 112-78 2/27/71 A W 89-61 ■ 4/1/89 N L 78-95 ■ 3/26/92 N W 81-69 11/19/01 N W 80-79 ■ 3/20/04 N W 90-62 11/16/05 H W 93-40	■ 3/22/15 N W 68-4 11/19/18 N W 90-6 11/19/18 N W 90-6 SAMFORD Duke leads 1-0 2/9/24 W 38-1 SAN FRANCISCO Series tied 1-1 12/9/72 N L 68-7 1/26/93 H W 117-7 SAN JOSE STATE Duke leads 1-0 12/31/06 H W 70-9 SANTA CLARA Duke leads 3-0 12/26/70 H W 86-8 12/8/72 N W 69-6 12/29/12 H W 90-7 SETON HALL Duke leads 7-1 12/26/57 N W 69-6 2/23/61 A W 112-7 2/27/71 A W 89-9 12/27/71 A W 89-9 13/26/92 N W 81-6 11/19/01 N W 80-7 ■ 3/20/04 N W 90-6 11/16/05 H W 93-4 SIENA	3/22/15 N W 68-49 11/19/18 N W 90-64 MFORD ke leads 1-0 2/9/24 W 38-16 N FRANCISCO rices tied 1-1 12/9/72 N L 68-72 11/26/93 H W 117-73 N JOSE STATE ke leads 1-0 12/31/06 H W 70-51 NTA CLARA ke leads 3-0 12/26/70 H W 86-80 12/26/70 H W 90-77 TON HALL ke leads 7-1 12/26/57 N W 69-65 12/29/12 H W 90-77 TON HALL ke leads 7-1 12/26/57 N W 69-62 12/27/71 A W 89-61 4/1/89 N L 78-95 3/26/92 N W 81-69 11/19/01 N W 80-79 3/20/04 N W 90-62 11/16/05 H W 93-40	■ 3/22/15 N W 68-4 11/19/18 N W 90-6 SAMFORD Duke leads 1-0 2/9/24 W 38-1 SAN FRANCISCO Series tied 1-1 12/9/72 N L 68-7 1/26/93 H W 117-7 SAN JOSE STATE Duke leads 1-0 12/31/06 H W 70-1 SANTA CLARA Duke leads 3-0 12/26/70 H W 86-8 12/8/72 N W 90-7 12/29/12 H W 90-7 SETON HALL Duke leads 7-1 12/26/57 N W 69-6 2/23/61 A W 112-7 2/23/61 A W 12-7 3/26/92 N W 81-6 11/19/01 N W 80-7 ■ 3/26/92 N W 81-6 11/19/01 N W 90-6 11/16/05 H W 93-4	3/22/15 N W 68-49 11/19/18 N W 90-64 MFORD ke leads 1-0 2/9/24 W 38-16 N FRANCISCO rices tied 1-1 12/9/72 N L 68-72 1/26/93 H W 117-73 N JOSE STATE ke leads 1-0 12/31/06 H W 70-51 NTA CLARA ke leads 3-0 12/26/70 H W 86-80 12/26/70 H W 90-77 TON HALL ke leads 7-1 12/29/12 H W 90-77 TON HALL ke leads 7-1 12/26/57 N W 69-62 2/23/61 A W 112-78 2/21/71 A W 89-61 4/1/89 N L 78-95 3/26/92 N W 81-69 11/19/01 N W 80-79 3/20/04 N W 90-62 11/16/05 H W 93-40	■ 3/22/15 N W 68-49 11/19/18 N W 90-64 SAMFORD Duke leads 1-0 2/9/24 W 38-16 SAN FRANCISCO Series tied 1-1 12/9/72 N L 68-72 1/26/93 H W 117-73 SAN JOSE STATE Duke leads 1-0 12/31/06 H W 70-51 SANTA CLARA Duke leads 3-0 12/26/70 H W 86-80 12/8/72 N W 69-65 12/29/12 H W 90-77 SETON HALL Duke leads 7-1 12/26/57 N W 69-62 2/23/61 A W 112-78 2/27/71 A W 89-61 ■ 4/1/89 N L 78-95 ■ 3/26/92 N W 81-69 11/19/01 N W 80-79 ■ 3/20/04 N W 90-62	■ 3/22/15 N W 68-49 11/19/18 N W 90-64 11/19/18 N W 90-64 11/19/18 N W 90-64 13AMFORD 12/9/24 W 38-16 12/9/24 W 38-16 12/9/72 N L 68-72 11/26/93 H W 117-73 13AN JOSE STATE 12/8/72 N W 70-5 12/31/06 H W 70-5 12/31/06 H W 70-5 12/26/70 H W 86-80 12/26/70 H W 90-77 12/26/71 H W 90-77 12/26/57 N W 69-65 12/29/12 H W 90-77 12/26/57 N W 69-62 12/23/61 A W 112-78 12/26/57 N W 69-62 12/27/71 A W 89-6 11/19/01 N W 80-75	■ 3/22/15 N W 68-49 11/19/18 N W 90-64 AMFORD Luke leads 1-0 2/9/24 W 38-16 AN FRANCISCO Land the leads 1-1 12/9/72 N L 68-72 1/26/93 H W 117-73 AN JOSE STATE Luke leads 1-0 12/31/06 H W 70-51 ANTA CLARA Luke leads 3-0 12/26/70 H W 86-80 12/28/72 N W 69-65 12/29/12 H W 90-77 ETON HALL Luke leads 7-1 12/26/57 N W 69-62 2/23/61 A W 112-78 2/27/71 A W 89-61 ■ 4/1/89 N L 78-95 ■ 3/26/92 N W 81-69 11/19/01 N W 80-79 ■ 3/20/04 N W 90-62	■ 3/22/15 N W 68-49 11/19/18 N W 90-64 SAMFORD Duke leads 1-0 2/9/24 W 38-16 SAN FRANCISCO Series tied 1-1 12/9/72 N L 68-72 1/26/93 H W 117-73 SAN JOSE STATE Duke leads 1-0 12/31/06 H W 70-51 SANTA CLARA Duke leads 3-0 12/26/70 H W 86-80 12/28/72 N W 69-65 12/29/12 H W 90-77 SETON HALL Duke leads 7-1 12/26/57 N W 69-62 2/23/61 A W 112-78 2/27/71 A W 89-61 ■ 4/1/89 N L 78-95 ■ 3/26/92 N W 81-69 11/19/01 N W 80-79 ■ 3/20/04 N W 90-62	■ 3/22/15 N W 68-49 11/19/18 N W 90-64 SAMFORD Duke leads 1-0 2/9/24 W 38-16 SAN FRANCISCO Series tied 1-1 12/9/72 N L 68-72 1/26/93 H W 117-73 SAN JOSE STATE Duke leads 1-0 12/31/06 H W 70-51 SANTA CLARA Duke leads 3-0 12/26/70 H W 86-80 12/8/72 N W 69-65 12/29/12 H W 90-77 SETON HALL Duke leads 7-1 12/26/57 N W 69-62 2/23/61 A W 112-78 2/27/71 A W 89-61 ■ 4/1/89 N L 78-95 13/26/92 N W 81-69 11/19/01 N W 80-79 ■ 3/26/92 N W 81-69 11/19/01 N W 80-79	■ 3/22/15 N W 68-49 11/19/18 N W 90-64 SAMFORD Duke leads 1-0 2/9/24 W 38-16 SAN FRANCISCO Series tied 1-1 12/9/72 N L 68-72 1/26/93 H W 117-73 SAN JOSE STATE Duke leads 1-0 12/31/06 H W 70-51 SANTA CLARA Duke leads 3-0 12/26/70 H W 86-80 12/8/72 N W 69-65 12/29/12 H W 90-77 SETON HALL Duke leads 7-1 12/26/57 N W 69-62 2/23/61 A W 112-78 2/27/71 A W 89-61 2/27/71 A W 89-61 4/1/89 N L 78-95 ■ 3/26/92 N W 81-69 11/19/01 N W 80-79	■ 3/22/15 N W 68-49 11/19/18 N W 90-64 SAMFORD Duke leads 1-0 2/9/24 W 38-16 SAN FRANCISCO Series tied 1-1 12/9/72 N L 68-72 1/26/93 H W 117-73 SAN JOSE STATE Duke leads 1-0 12/31/06 H W 70-51 SANTA CLARA Duke leads 3-0 12/26/70 H W 86-80 12/8/72 N W 69-65 12/29/12 H W 90-77 SETON HALL Duke leads 7-1 12/26/57 N W 69-62 2/23/61 A W 112-78 2/27/71 A W 89-61 ■ 4/1/89 N L 78-95 ■ 3/26/92 N W 81-69	■ 3/22/15 N W 68-49 11/19/18 N W 90-64 SAMFORD Duke leads 1-0 2/9/24 W 38-16 SAN FRANCISCO Series tied 1-1 12/9/72 N L 68-72 1/26/93 H W 117-73 SAN JOSE STATE Duke leads 1-0 12/31/06 H W 70-51 SANTA CLARA Duke leads 3-0 12/26/70 H W 86-80 12/28/72 N W 69-65 12/29/12 H W 90-77 SETON HALL Duke leads 7-1 12/26/57 N W 69-62 2/23/61 A W 112-78 2/27/71 A W 89-61
12/29/01 H W 92-79 ■ 3/22/15 N W 68-49 11/19/18 N W 90-64 SAMFORD Duke leads 1-0 2/9/24 W 38-16 SAN FRANCISCO Series tied 1-1 12/9/72 N L 68-72 1/26/93 H W 117-73 SAN JOSE STATE Duke leads 1-0 12/31/06 H W 70-51 SANTA CLARA Duke leads 3-0 12/26/70 H W 86-80 12/28/72 N W 69-65 12/29/12 H W 90-77 SETON HALL Duke leads 7-1 12/26/57 N W 69-62 2/23/61 A W 112-78 2/27/71 A W 89-61 ■ 4/1/89 N L 78-95 ■ 3/26/92 N W 81-69 11/19/01 N W 90-62 11/16/05 H W 93-40	12/29/01 H W 92-7 ■ 3/22/15 N W 68-4 11/19/18 N W 90-6 SAMFORD Duke leads 1-0 2/9/24 W 38-1 SAN FRANCISCO Series tied 1-1 12/9/72 N L 68-7 1/26/93 H W 117-7 SAN JOSE STATE Duke leads 1-0 12/31/06 H W 70-9 SANTA CLARA Duke leads 3-0 12/26/70 H W 86-8 12/8/72 N W 69-6 12/29/12 H W 90-7 SETON HALL Duke leads 7-1 12/26/57 N W 69-6 2/27/71 A W 89-9 1/2/27/71 A W 89-9 1/2/27/71 A W 89-9 1/2/27/71 A W 89-9 1/2/27/71 N W 69-6 1/1/9/01 N W 80-7 1/1/9/01 N W 80-7 1/1/9/01 N W 80-7 1/1/16/05 H W 93-4	12/29/01 H W 92-79 3/22/15 N W 68-49 11/19/18 N W 90-64 MFORD ke leads 1-0 2/9/24 W 38-16 N FRANCISCO ries tied 1-1 12/9/72 N L 68-72 1/26/93 H W 117-73 N JOSE STATE ke leads 1-0 12/31/06 H W 70-51 NTA CLARA ke leads 3-0 12/26/70 H W 86-80 12/28/72 N W 69-65 12/29/12 H W 90-77 TON HALL ke leads 7-1 12/26/57 N W 69-65 12/27/71 A W 89-61 4/1/89 N L 78-95 3/26/92 N W 81-69 11/19/01 N W 80-79 3/20/04 N W 90-62 11/16/05 H W 93-40	12/29/01 H W 92-7 ■ 3/22/15 N W 68-4 11/19/18 N W 90-6 SAMFORD Duke leads 1-0 2/9/24 W 38-7 SAN FRANCISCO Series tied 1-1 12/9/72 N L 68-7 1/26/93 H W 117-7 SAN JOSE STATE Duke leads 1-0 12/31/06 H W 70-6 SANTA CLARA Duke leads 3-0 12/26/70 H W 86-8 12/8/72 N W 69-6 12/29/12 H W 90-7 SETON HALL Duke leads 7-1 12/26/57 N W 69-6 2/23/61 A W 112-7 2/23/61 A W 12-7 2/23/61 A W 12-7 2/23/61 A W 12-7 2/27/71 A W 89-1 ■ 4/1/89 N L 78-9 ■ 3/26/92 N W 81-6 11/19/01 N W 90-6 11/19/01 N W 90-6 11/19/01 H W 93-4	12/29/01 H W 92-79 3/22/15 N W 68-49 11/19/18 N W 90-64 MFORD ke leads 1-0 2/9/24 W 38-16 N FRANCISCO ries tied 1-1 12/9/72 N L 68-72 1/26/93 H W 117-73 N JOSE STATE ke leads 1-0 12/31/06 H W 70-51 NTA CLARA ke leads 3-0 12/26/70 H W 86-80 12/28/72 N W 69-65 12/29/12 H W 90-77 TON HALL ke leads 7-1 12/26/57 N W 69-62 2/23/61 A W 112-78 2/27/71 A W 89-61 4/1/89 N L 78-95 3/26/92 N W 81-69 11/19/01 N W 80-79 3/20/04 N W 90-62 11/16/05 H W 93-40	12/29/01 H W 92-79 ■ 3/22/15 N W 68-49 11/19/18 N W 90-64 SAMFORD Duke leads 1-0 2/9/24 W 38-16 SAN FRANCISCO Series tied 1-1 12/9/72 N L 68-72 1/26/93 H W 117-73 SAN JOSE STATE Duke leads 1-0 12/31/06 H W 70-51 SANTA CLARA Duke leads 3-0 12/26/70 H W 86-80 12/8/72 N W 69-65 12/29/12 H W 90-77 SETON HALL Duke leads 7-1 12/26/57 N W 69-65 2/2/3/61 A W 112-78 2/27/71 A W 89-61 ■ 4/1/89 N L 78-95 ■ 3/26/92 N W 81-69 11/19/01 N W 80-79 ■ 3/20/04 N W 90-62	12/29/01 H W 92-79 ■ 3/22/15 N W 68-49 11/19/18 N W 90-64 SAMFORD Juke leads 1-0 2/9/24 W 38-16 SAN FRANCISCO Juke leads 1-1 12/9/72 N L 68-72 11/26/93 H W 117-73 SAN JOSE STATE Juke leads 1-0 12/31/06 H W 70-5 SANTA CLARA Juke leads 3-0 12/26/70 H W 86-80 12/28/72 N W 69-65 12/29/12 H W 90-77 SETON HALL Juke leads 7-1 12/26/57 N W 69-65 2/23/61 A W 112-78 2/27/71 A W 89-6 11/19/01 N W 80-75	12/29/01 H W 92-79 ■ 3/22/15 N W 68-49 11/19/18 N W 90-64 AMFORD Luke leads 1-0 2/9/24 W 38-16 AN FRANCISCO Leries tied 1-1 12/9/72 N L 68-72 1/26/93 H W 117-73 AN JOSE STATE Luke leads 1-0 12/31/06 H W 70-51 ANTA CLARA Luke leads 3-0 12/26/70 H W 86-80 12/26/70 H W 90-77 LETON HALL Luke leads 7-1 12/26/57 N W 69-65 12/23/61 A W 112-78 2/27/71 A W 89-61 ■ 4/1/89 N L 78-95 ■ 3/26/92 N W 81-69 11/19/01 N W 80-79 ■ 3/20/04 N W 90-62	12/29/01 H W 92-79 ■ 3/22/15 N W 68-49 11/19/18 N W 90-64 SAMFORD Duke leads 1-0 2/9/24 W 38-16 SAN FRANCISCO Geries tied 1-1 12/9/72 N L 68-72 1/26/93 H W 117-73 SAN JOSE STATE Duke leads 1-0 12/31/06 H W 70-51 SANTA CLARA Duke leads 3-0 12/26/70 H W 86-80 12/28/72 N W 69-65 12/29/12 H W 90-77 SETON HALL Duke leads 7-1 12/26/57 N W 69-62 2/23/61 A W 112-78 2/27/71 A W 89-61 ■ 4/1/89 N L 78-95 ■ 3/26/92 N W 81-69 11/19/01 N W 80-79 ■ 3/26/92 N W 80-69 11/19/01 N W 80-79	12/29/01 H W 92-79 3/22/15 N W 68-49 11/19/18 N W 90-64 SAMFORD Duke leads 1-0 2/9/24 W 38-16 SAN FRANCISCO Series tied 1-1 12/9/72 N L 68-72 1/26/93 H W 117-73 SAN JOSE STATE Duke leads 1-0 12/31/06 H W 70-51 SANTA CLARA Duke leads 3-0 12/26/70 H W 86-80 12/8/72 N W 69-65 12/29/12 H W 90-77 SETON HALL Duke leads 7-1 12/26/57 N W 69-62 2/23/61 A W 112-78 2/27/71 A W 89-61 ■ 4/189 N L 78-95 13/26/92 N W 81-69 11/19/01 N W 80-79 ■ 3/26/92 N W 81-69 11/19/01 N W 80-79	12/29/01 H W 92-79 3/22/15 N W 68-49 11/19/18 N W 90-64 SAMFORD Duke leads 1-0 2/9/24 W 38-16 SAN FRANCISCO Series tied 1-1 12/9/72 N L 68-72 1/26/93 H W 117-73 SAN JOSE STATE Duke leads 1-0 12/31/06 H W 70-51 SANTA CLARA Duke leads 3-0 12/26/70 H W 86-80 12/8/72 N W 69-65 12/29/12 H W 90-77 SETON HALL Duke leads 7-1 12/26/57 N W 69-62 2/23/61 A W 112-78 2/27/71 A W 89-61 4/1/89 N L 78-95 3/26/92 N W 81-69 11/19/01 N W 80-79	12/29/01 H W 92-79 3/22/15 N W 68-49 11/19/18 N W 90-64 SAMFORD Duke leads 1-0 2/9/24 W 38-16 SAN FRANCISCO Series tied 1-1 12/9/72 N L 68-72 1/26/93 H W 117-73 SAN JOSE STATE Duke leads 1-0 12/31/06 H W 70-51 SANTA CLARA Duke leads 3-0 12/26/70 H W 86-80 12/8/72 N W 69-65 12/29/12 H W 90-77 SETON HALL Duke leads 7-1 12/26/57 N W 69-62 2/23/61 A W 112-78 2/27/71 A W 89-61 4/1/89 N L 78-95 3/26/92 N W 81-69	12/29/01 H W 92-79 3/22/15 N W 68-49 11/19/18 N W 90-64 SAMFORD Duke leads 1-0 2/9/24 W 38-16 SAN FRANCISCO Series tied 1-1 12/9/72 N L 68-72 1/26/93 H W 117-73 SAN JOSE STATE Duke leads 1-0 12/31/06 H W 70-51 SANTA CLARA Duke leads 3-0 12/26/70 H W 86-80 12/8/72 N W 69-65 12/29/12 H W 90-77 SETON HALL Duke leads 7-1 12/26/57 N W 69-62 2/23/61 A W 112-78 2/27/71 A W 89-61
12/29/01 H W 92-79 ■ 3/22/15 N W 68-49 11/19/18 N W 90-64 SAMFORD Duke leads 1-0 2/9/24 W 38-16 SAN FRANCISCO Series tied 1-1 12/9/72 N L 68-72 1/26/93 H W 117-73 SAN JOSE STATE Duke leads 1-0 12/31/06 H W 70-51 SANTA CLARA Duke leads 3-0 12/26/70 H W 86-80 12/28/72 N W 69-65 12/29/12 H W 90-77 SETON HALL Duke leads 7-1 12/26/57 N W 69-62 2/23/61 A W 112-78 2/27/71 A W 89-61 ■ 4/1/89 N L 78-95 ■ 3/26/92 N W 81-69 11/19/01 N W 90-62 11/16/05 H W 93-40	12/29/01 H W 92-7 ■ 3/22/15 N W 68-4 11/19/18 N W 90-6 SAMFORD Duke leads 1-0 2/9/24 W 38-1 SAN FRANCISCO Series tied 1-1 12/9/72 N L 68-7 1/26/93 H W 117-7 SAN JOSE STATE Duke leads 1-0 12/31/06 H W 70-9 SANTA CLARA Duke leads 3-0 12/26/70 H W 86-8 12/8/72 N W 69-6 12/29/12 H W 90-7 SETON HALL Duke leads 7-1 12/26/57 N W 69-6 2/27/71 A W 89-9 1/2/27/71 A W 89-9 1/2/27/71 A W 89-9 1/2/27/71 A W 89-9 1/2/27/71 N W 69-6 1/1/9/01 N W 80-7 1/1/9/01 N W 80-7 1/1/9/01 N W 80-7 1/1/16/05 H W 93-4	12/29/01 H W 92-79 3/22/15 N W 68-49 11/19/18 N W 90-64 MFORD ke leads 1-0 2/9/24 W 38-16 N FRANCISCO ries tied 1-1 12/9/72 N L 68-72 1/26/93 H W 117-73 N JOSE STATE ke leads 1-0 12/31/06 H W 70-51 NTA CLARA ke leads 3-0 12/26/70 H W 86-80 12/28/72 N W 69-65 12/29/12 H W 90-77 TON HALL ke leads 7-1 12/26/57 N W 69-65 12/27/71 A W 89-61 4/1/89 N L 78-95 3/26/92 N W 81-69 11/19/01 N W 80-79 3/20/04 N W 90-62 11/16/05 H W 93-40	12/29/01 H W 92-1 ■ 3/22/15 N W 68-4 11/19/18 N W 90-6 SAMFORD Duke leads 1-0 2/9/24 W 38-1 SAN FRANCISCO Series tied 1-1 12/9/72 N L 68-7 11/26/93 H W 117-7 SAN JOSE STATE Duke leads 1-0 12/31/06 H W 70-1 SANTA CLARA Duke leads 3-0 12/26/70 H W 69-6 12/29/12 H W 90-7 SETON HALL Duke leads 7-1 12/26/57 N W 69-6 12/29/12 H W 90-7 SETON HALL Duke leads 7-1 12/26/57 N W 69-6 12/27/71 A W 89-1 ■ 4/1/89 N L 78-9 ■ 3/26/92 N W 81-6 11/19/01 N W 90-6 11/19/01 H W 90-6 11/16/05 H W 90-6	12/29/01 H W 92-79 3/22/15 N W 68-49 11/19/18 N W 90-64 MFORD ke leads 1-0 2/9/24 W 38-16 N FRANCISCO ries tied 1-1 12/9/72 N L 68-72 1/26/93 H W 117-73 N JOSE STATE ke leads 1-0 12/31/06 H W 70-51 NTA CLARA ke leads 3-0 12/26/70 H W 86-80 12/28/72 N W 69-65 12/29/12 H W 90-77 TON HALL ke leads 7-1 12/26/57 N W 69-62 2/23/61 A W 112-78 2/27/71 A W 89-61 4/1/89 N L 78-95 3/26/92 N W 81-69 11/19/01 N W 80-79 3/20/04 N W 90-62 11/16/05 H W 93-40	12/29/01 H W 92-79 ■ 3/22/15 N W 68-49 11/19/18 N W 90-64 SAMFORD Duke leads 1-0 2/9/24 W 38-16 SAN FRANCISCO Series tied 1-1 12/9/72 N L 68-72 1/26/93 H W 117-73 SAN JOSE STATE Duke leads 1-0 12/31/06 H W 70-51 SANTA CLARA Duke leads 3-0 12/26/70 H W 86-80 12/8/72 N W 69-65 12/29/12 H W 90-77 SETON HALL Duke leads 7-1 12/26/57 N W 69-65 2/2/3/61 A W 112-78 2/27/71 A W 89-61 ■ 4/1/89 N L 78-95 ■ 3/26/92 N W 81-69 11/19/01 N W 80-79 ■ 3/20/04 N W 90-62	12/29/01 H W 92-79 ■ 3/22/15 N W 68-49 11/19/18 N W 90-64 SAMFORD Juke leads 1-0 2/9/24 W 38-16 SAN FRANCISCO Juke leads 1-1 12/9/72 N L 68-72 11/26/93 H W 117-73 SAN JOSE STATE Juke leads 1-0 12/31/06 H W 70-5 SANTA CLARA Juke leads 3-0 12/26/70 H W 86-80 12/28/72 N W 69-65 12/29/12 H W 90-77 SETON HALL Juke leads 7-1 12/26/57 N W 69-65 2/23/61 A W 112-78 2/27/71 A W 89-6 11/19/01 N W 80-75	12/29/01 H W 92-79 ■ 3/22/15 N W 68-49 11/19/18 N W 90-64 AMFORD Luke leads 1-0 2/9/24 W 38-16 AN FRANCISCO Leries tied 1-1 12/9/72 N L 68-72 1/26/93 H W 117-73 AN JOSE STATE Luke leads 1-0 12/31/06 H W 70-51 ANTA CLARA Luke leads 3-0 12/26/70 H W 86-80 12/26/70 H W 90-77 LETON HALL Luke leads 7-1 12/26/57 N W 69-65 12/23/61 A W 112-78 2/27/71 A W 89-61 ■ 4/1/89 N L 78-95 ■ 3/26/92 N W 81-69 11/19/01 N W 80-79 ■ 3/20/04 N W 90-62	12/29/01 H W 92-79 ■ 3/22/15 N W 68-49 11/19/18 N W 90-64 SAMFORD Duke leads 1-0 2/9/24 W 38-16 SAN FRANCISCO Geries tied 1-1 12/9/72 N L 68-72 1/26/93 H W 117-73 SAN JOSE STATE Duke leads 1-0 12/31/06 H W 70-51 SANTA CLARA Duke leads 3-0 12/26/70 H W 86-80 12/28/72 N W 69-65 12/29/12 H W 90-77 SETON HALL Duke leads 7-1 12/26/57 N W 69-62 2/23/61 A W 112-78 2/27/71 A W 89-61 ■ 4/1/89 N L 78-95 ■ 3/26/92 N W 81-69 11/19/01 N W 80-79 ■ 3/26/92 N W 80-69 11/19/01 N W 80-79	12/29/01 H W 92-79 3/22/15 N W 68-49 11/19/18 N W 90-64 SAMFORD Duke leads 1-0 2/9/24 W 38-16 SAN FRANCISCO Series tied 1-1 12/9/72 N L 68-72 1/26/93 H W 117-73 SAN JOSE STATE Duke leads 1-0 12/31/06 H W 70-51 SANTA CLARA Duke leads 3-0 12/26/70 H W 86-80 12/8/72 N W 69-65 12/29/12 H W 90-77 SETON HALL Duke leads 7-1 12/26/57 N W 69-62 2/23/61 A W 112-78 2/27/71 A W 89-61 ■ 4/189 N L 78-95 13/26/92 N W 81-69 11/19/01 N W 80-79 ■ 3/26/92 N W 81-69 11/19/01 N W 80-79	12/29/01 H W 92-79 3/22/15 N W 68-49 11/19/18 N W 90-64 SAMFORD Duke leads 1-0 2/9/24 W 38-16 SAN FRANCISCO Series tied 1-1 12/9/72 N L 68-72 1/26/93 H W 117-73 SAN JOSE STATE Duke leads 1-0 12/31/06 H W 70-51 SANTA CLARA Duke leads 3-0 12/26/70 H W 86-80 12/8/72 N W 69-65 12/29/12 H W 90-77 SETON HALL Duke leads 7-1 12/26/57 N W 69-62 2/23/61 A W 112-78 2/27/71 A W 89-61 4/1/89 N L 78-95 3/26/92 N W 81-69 11/19/01 N W 80-79	12/29/01 H W 92-79 3/22/15 N W 68-49 11/19/18 N W 90-64 SAMFORD Duke leads 1-0 2/9/24 W 38-16 SAN FRANCISCO Series tied 1-1 12/9/72 N L 68-72 1/26/93 H W 117-73 SAN JOSE STATE Duke leads 1-0 12/31/06 H W 70-51 SANTA CLARA Duke leads 3-0 12/26/70 H W 86-80 12/8/72 N W 69-65 12/29/12 H W 90-77 SETON HALL Duke leads 7-1 12/26/57 N W 69-62 2/23/61 A W 112-78 2/27/71 A W 89-61 4/1/89 N L 78-95 3/26/92 N W 81-69	12/29/01 H W 92-79 3/22/15 N W 68-49 11/19/18 N W 90-64 SAMFORD Duke leads 1-0 2/9/24 W 38-16 SAN FRANCISCO Series tied 1-1 12/9/72 N L 68-72 1/26/93 H W 117-73 SAN JOSE STATE Duke leads 1-0 12/31/06 H W 70-51 SANTA CLARA Duke leads 3-0 12/26/70 H W 86-80 12/8/72 N W 69-65 12/29/12 H W 90-77 SETON HALL Duke leads 7-1 12/26/57 N W 69-62 2/23/61 A W 112-78 2/27/71 A W 89-61
Duke leads 3-0 12/29/01	Duke leads 3-0 12/29/01 H W 92-7 3/22/15 N W 68-4 11/19/18 N W 90-6 SAMFORD Duke leads 1-0 2/9/24 W 38-1 SAN FRANCISCO Series tied 1-1 12/9/72 N L 68-7 1/26/93 H W 117-7 SAN JOSE STATE Duke leads 1-0 12/31/06 H W 70-9 SANTA CLARA Duke leads 3-0 12/26/70 H W 86-8 12/8/72 N W 69-6 12/29/12 H W 90-7 SETON HALL Duke leads 7-1 12/26/57 N W 69-6 2/23/61 A W 112-7 2/27/71 A W 89-9 3/26/92 N W 81-6 11/19/01 N W 80-7 3/20/04 N W 90-6 11/16/05 H W 93-4 SIENA	ke leads 3-0 12/29/01 H W 92-79 3/22/15 N W 68-49 11/19/18 N W 90-64 MFORD ke leads 1-0 2/9/24 W 38-16 N FRANCISCO ries tied 1-1 12/9/72 N L 68-72 1/26/93 H W 117-73 N JOSE STATE ke leads 1-0 12/31/06 H W 70-51 NTA CLARA ke leads 3-0 12/26/70 H W 86-80 12/28/72 N W 69-65 12/29/12 H W 90-77 TON HALL ke leads 7-1 12/26/57 N W 69-65 12/27/71 A W 89-61 4/1/89 N L 78-95 3/26/92 N W 81-69 11/19/01 N W 80-79 3/20/04 N W 90-62 11/16/05 H W 93-40	Duke leads 3-0 12/29/01 H W 92-7 3/22/15 N W 68-4 11/19/18 N W 90-6 SAMFORD Duke leads 1-0 2/9/24 W 38-1 12/9/72 N L 68-7 1/26/93 H W 117-7 SAN JOSE STATE Duke leads 1-0 12/31/06 H W 70-1 SANTA CLARA Duke leads 3-0 12/26/70 H W 86-8 12/8/72 N W 69-6 12/29/12 H W 90-7 SETON HALL Duke leads 7-1 12/26/57 N W 69-6 2/23/61 A W 112-7 2/23/61 A W 112-7 2/23/61 A W 12-7 3/20/92 N W 81-6 11/19/01 N W 80-7 3/20/04 N W 90-6 11/16/05 H W 93-4	ke leads 3-0 12/29/01 H W 92-79 3/22/15 N W 68-49 11/19/18 N W 90-64 MFORD ke leads 1-0 2/9/24 W 38-16 N FRANCISCO ries tied 1-1 12/9/72 N L 68-72 1/26/93 H W 117-73 N JOSE STATE ke leads 1-0 12/31/06 H W 70-51 NTA CLARA ke leads 3-0 12/26/70 H W 86-80 12/26/70 H W 90-77 TON HALL ke leads 7-1 12/29/12 H W 90-77 TON HALL ke leads 7-1 12/26/57 N W 69-62 2/23/61 A W 112-78 2/27/71 A W 89-61 4/1/89 N L 78-95 3/26/92 N W 81-69 11/19/01 N W 80-79 3/20/04 N W 90-62 11/16/05 H W 93-40	Duke leads 3-0 12/29/01 H W 92-79 3/22/15 N W 68-49 11/19/18 N W 90-64 SAMFORD Duke leads 1-0 2/9/24 W 38-16 SAN FRANCISCO Series tied 1-1 12/9/72 N L 68-72 1/26/93 H W 117-73 SAN JOSE STATE Duke leads 1-0 12/31/06 H W 70-51 SANTA CLARA Duke leads 3-0 12/28/72 N W 69-65 12/29/12 H W 90-77 SETON HALL Duke leads 7-1 12/26/57 N W 69-65 2/23/61 A W 112-78 2/27/71 A W 89-61 4/1/89 N L 78-95 13/26/92 N W 81-69 11/19/01 N W 80-79 3/26/92 N W 81-69 11/19/01 N W 80-69 11/19/01 N W 80-69	Puke leads 3-0 12/29/01	uke leads 3-0 12/29/01	Duke leads 3-0 12/29/01	Duke leads 3-0 12/29/01 H W 92-79 3/22/15 N W 68-49 11/19/18 N W 90-64 SAMFORD Duke leads 1-0 2/9/24 W 38-16 SAN FRANCISCO Series tied 1-1 12/9/72 N L 68-72 1/26/93 H W 117-73 SAN JOSE STATE Duke leads 1-0 12/31/06 H W 70-51 SANTA CLARA Duke leads 3-0 12/26/70 H W 86-80 12/28/72 N W 69-65 12/29/12 H W 90-77 SETON HALL Duke leads 7-1 12/26/57 N W 69-62 2/23/61 A W 112-78 2/27/71 A W 89-61 4/1/89 N L 78-95 3/26/92 N W 81-69 1/1/9/01 N W 80-79 3/20/04 N W 90-62	Duke leads 3-0 12/29/01 H W 92-79 3/22/15 N W 68-49 11/19/18 N W 90-64 SAMFORD Duke leads 1-0 2/9/24 W 38-16 SAN FRANCISCO Series tied 1-1 12/9/72 N L 68-72 1/26/93 H W 117-73 SAN JOSE STATE Duke leads 1-0 12/31/06 H W 70-51 SANTA CLARA Duke leads 3-0 12/26/70 H W 86-80 12/28/72 N W 69-65 12/29/12 H W 90-77 SETON HALL Duke leads 7-1 12/26/57 N W 69-62 2/23/61 A W 112-78 2/27/11 A W 89-61 4/1/89 N L 78-95 ■ 3/26/92 N W 81-69 11/19/01 N W 80-79	Duke leads 3-0 12/29/01 H W 92-79 3/22/15 N W 68-49 11/19/18 N W 90-64 SAMFORD Duke leads 1-0 2/9/24 W 38-16 SAN FRANCISCO Series tied 1-1 12/9/72 N L 68-72 1/26/93 H W 117-73 SAN JOSE STATE Duke leads 1-0 12/31/06 H W 70-51 SANTA CLARA Duke leads 3-0 12/26/70 H W 86-80 12/8/72 N W 69-65 12/29/12 H W 90-77 SETON HALL Duke leads 7-1 12/26/57 N W 69-65 2/23/61 A W 112-78 2/27/71 A W 89-61 ■ 4/1/89 N L 78-95 ■ 3/26/92 N W 81-69	Duke leads 3-0 12/29/01 H W 92-79 3/22/15 N W 68-49 11/19/18 N W 90-64 SAMFORD Duke leads 1-0 2/9/24 W 38-16 SAN FRANCISCO Series tied 1-1 12/9/72 N L 68-72 1/26/93 H W 117-73 SAN JOSE STATE Duke leads 1-0 12/31/06 H W 70-51 SANTA CLARA Duke leads 3-0 12/26/70 H W 86-80 12/8/72 N W 69-65 12/29/12 H W 90-77 SETON HALL Duke leads 7-1 12/26/57 N W 69-62 2/23/61 A W 112-78 2/21/711 A W 89-61
Duke leads 3-0 12/29/01	Duke leads 3-0 12/29/01 H W 92-7 3/22/15 N W 68-4 11/19/18 N W 90-6 SAMFORD Duke leads 1-0 2/9/24 W 38-1 SAN FRANCISCO Series tied 1-1 12/9/72 N L 68-7 1/26/93 H W 117-7 SAN JOSE STATE Duke leads 1-0 12/31/06 H W 70-9 SANTA CLARA Duke leads 3-0 12/26/70 H W 86-8 12/8/72 N W 69-6 12/29/12 H W 90-7 SETON HALL Duke leads 7-1 12/26/57 N W 69-6 2/23/61 A W 112-7 2/27/71 A W 89-9 3/26/92 N W 81-6 11/19/01 N W 80-7 3/20/04 N W 90-6 11/16/05 H W 93-4 SIENA	ke leads 3-0 12/29/01 H W 92-79 3/22/15 N W 68-49 11/19/18 N W 90-64 MFORD ke leads 1-0 2/9/24 W 38-16 N FRANCISCO ries tied 1-1 12/9/72 N L 68-72 1/26/93 H W 117-73 N JOSE STATE ke leads 1-0 12/31/06 H W 70-51 NTA CLARA ke leads 3-0 12/26/70 H W 86-80 12/28/72 N W 69-65 12/29/12 H W 90-77 TON HALL ke leads 7-1 12/26/57 N W 69-65 12/27/71 A W 89-61 4/1/89 N L 78-95 3/26/92 N W 81-69 11/19/01 N W 80-79 3/20/04 N W 90-62 11/16/05 H W 93-40	Duke leads 3-0 12/29/01 H W 92-7 3/22/15 N W 68-4 11/19/18 N W 90-6 SAMFORD Duke leads 1-0 2/9/24 W 38-1 12/9/72 N L 68-7 1/26/93 H W 117-7 SAN JOSE STATE Duke leads 1-0 12/31/06 H W 70-1 SANTA CLARA Duke leads 3-0 12/26/70 H W 86-8 12/8/72 N W 69-6 12/29/12 H W 90-7 SETON HALL Duke leads 7-1 12/26/57 N W 69-6 2/23/61 A W 112-7 2/23/61 A W 112-7 2/23/61 A W 12-7 3/20/92 N W 81-6 11/19/01 N W 80-7 3/20/04 N W 90-6 11/16/05 H W 93-4	ke leads 3-0 12/29/01 H W 92-79 3/22/15 N W 68-49 11/19/18 N W 90-64 MFORD ke leads 1-0 2/9/24 W 38-16 N FRANCISCO ries tied 1-1 12/9/72 N L 68-72 1/26/93 H W 117-73 N JOSE STATE ke leads 1-0 12/31/06 H W 70-51 NTA CLARA ke leads 3-0 12/26/70 H W 86-80 12/26/70 H W 90-77 TON HALL ke leads 7-1 12/29/12 H W 90-77 TON HALL ke leads 7-1 12/26/57 N W 69-62 2/23/61 A W 112-78 2/27/71 A W 89-61 4/1/89 N L 78-95 3/26/92 N W 81-69 11/19/01 N W 80-79 3/20/04 N W 90-62 11/16/05 H W 93-40	Duke leads 3-0 12/29/01 H W 92-79 3/22/15 N W 68-49 11/19/18 N W 90-64 SAMFORD Duke leads 1-0 2/9/24 W 38-16 SAN FRANCISCO Series tied 1-1 12/9/72 N L 68-72 1/26/93 H W 117-73 SAN JOSE STATE Duke leads 1-0 12/31/06 H W 70-51 SANTA CLARA Duke leads 3-0 12/28/72 N W 69-65 12/29/12 H W 90-77 SETON HALL Duke leads 7-1 12/26/57 N W 69-65 2/23/61 A W 112-78 2/27/71 A W 89-61 4/1/89 N L 78-95 13/26/92 N W 81-69 11/19/01 N W 80-79 3/26/92 N W 81-69 11/19/01 N W 80-69 11/19/01 N W 80-69	Puke leads 3-0 12/29/01	uke leads 3-0 12/29/01	Duke leads 3-0 12/29/01	Duke leads 3-0 12/29/01 H W 92-79 3/22/15 N W 68-49 11/19/18 N W 90-64 SAMFORD Duke leads 1-0 2/9/24 W 38-16 SAN FRANCISCO Series tied 1-1 12/9/72 N L 68-72 1/26/93 H W 117-73 SAN JOSE STATE Duke leads 1-0 12/31/06 H W 70-51 SANTA CLARA Duke leads 3-0 12/26/70 H W 86-80 12/28/72 N W 69-65 12/29/12 H W 90-77 SETON HALL Duke leads 7-1 12/26/57 N W 69-62 2/23/61 A W 112-78 2/27/71 A W 89-61 4/1/89 N L 78-95 3/26/92 N W 81-69 1/1/9/01 N W 80-79 3/20/04 N W 90-62	Duke leads 3-0 12/29/01 H W 92-79 3/22/15 N W 68-49 11/19/18 N W 90-64 SAMFORD Duke leads 1-0 2/9/24 W 38-16 SAN FRANCISCO Series tied 1-1 12/9/72 N L 68-72 1/26/93 H W 117-73 SAN JOSE STATE Duke leads 1-0 12/31/06 H W 70-51 SANTA CLARA Duke leads 3-0 12/26/70 H W 86-80 12/28/72 N W 69-65 12/29/12 H W 90-77 SETON HALL Duke leads 7-1 12/26/57 N W 69-62 2/23/61 A W 112-78 2/27/11 A W 89-61 4/1/89 N L 78-95 ■ 3/26/92 N W 81-69 11/19/01 N W 80-79	Duke leads 3-0 12/29/01 H W 92-79 3/22/15 N W 68-49 11/19/18 N W 90-64 SAMFORD Duke leads 1-0 2/9/24 W 38-16 SAN FRANCISCO Series tied 1-1 12/9/72 N L 68-72 1/26/93 H W 117-73 SAN JOSE STATE Duke leads 1-0 12/31/06 H W 70-51 SANTA CLARA Duke leads 3-0 12/26/70 H W 86-80 12/8/72 N W 69-65 12/29/12 H W 90-77 SETON HALL Duke leads 7-1 12/26/57 N W 69-65 2/23/61 A W 112-78 2/27/71 A W 89-61 ■ 4/1/89 N L 78-95 ■ 3/26/92 N W 81-69	Duke leads 3-0 12/29/01 H W 92-79 3/22/15 N W 68-49 11/19/18 N W 90-64 SAMFORD Duke leads 1-0 2/9/24 W 38-16 SAN FRANCISCO Series tied 1-1 12/9/72 N L 68-72 1/26/93 H W 117-73 SAN JOSE STATE Duke leads 1-0 12/31/06 H W 70-51 SANTA CLARA Duke leads 3-0 12/26/70 H W 86-80 12/8/72 N W 69-65 12/29/12 H W 90-77 SETON HALL Duke leads 7-1 12/26/57 N W 69-62 2/23/61 A W 112-78 2/21/711 A W 89-61
SAN DIEGO STATE Duke leads 3-0 12/29/01	SAN DIEGO STATE Duke leads 3-0 12/29/01	N DIEGO STATE ke leads 3-0 12/2/9/01	SAN DIEGO STATE Duke leads 3-0 12/29/01	N DIEGO STATE ke leads 3-0 12/2/9/01	SAN DIEGO STATE Duke leads 3-0 12/29/01	SAN DIEGO STATE Pulke leads 3-0 12/29/01	AN DIEGO STATE uke leads 3-0 12/29/01 H W 92-79 13/22/15 N W 68-49 11/19/18 N W 90-64 AMFORD uke leads 1-0 2/9/24 W 38-16 AN FRANCISCO eries tied 1-1 12/9/72 N L 68-72 1/26/93 H W 117-73 AN JOSE STATE uke leads 1-0 12/31/06 H W 70-51 ANTA CLARA uke leads 3-0 12/26/70 H W 86-80 12/28/72 N W 69-65 12/29/12 H W 90-77 ETON HALL uke leads 7-1 12/26/57 N W 69-62 2/23/61 A W 112-78 2/21/71 A W 89-61 1/19/01 N W 80-79	SAN DIEGO STATE Duke leads 3-0 12/29/01	SAN DIEGO STATE Duke leads 3-0 12/29/01	SAN DIEGO STATE Duke leads 3-0 12/29/01	SAN DIEGO STATE Duke leads 3-0 1/2/29/01	SAN DIEGO STATE Duke leads 3-0 12/29/01 H W 92-79 3/22/15 N W 68-49 11/19/18 N W 90-64 SAMFORD Duke leads 1-0 2/9/24 W 38-16 SAN FRANCISCO Series tied 1-1 12/9/72 N L 68-72 1/26/93 H W 117-73 SAN JOSE STATE Duke leads 1-0 12/31/06 H W 70-51 SANTA CLARA Duke leads 3-0 12/26/70 H W 86-80 12/8/72 N W 69-65 12/29/12 H W 90-77 SETON HALL Duke leads 7-1 12/26/57 N W 69-62 2/23/61 A W 112-78 2/27/71 A W 89-61
SAN DIEGO STATE Duke leads 3-0 12/29/01	SAN DIEGO STATE Duke leads 3-0 12/29/01	N DIEGO STATE ke leads 3-0 12/2/9/01	SAN DIEGO STATE Duke leads 3-0 12/29/01	N DIEGO STATE ke leads 3-0 12/2/9/01	SAN DIEGO STATE Duke leads 3-0 12/29/01	SAN DIEGO STATE Pulke leads 3-0 12/29/01	AN DIEGO STATE uke leads 3-0 12/29/01 H W 92-79 13/22/15 N W 68-49 11/19/18 N W 90-64 AMFORD uke leads 1-0 2/9/24 W 38-16 AN FRANCISCO eries tied 1-1 12/9/72 N L 68-72 1/26/93 H W 117-73 AN JOSE STATE uke leads 1-0 12/31/06 H W 70-51 ANTA CLARA uke leads 3-0 12/26/70 H W 86-80 12/28/72 N W 69-65 12/29/12 H W 90-77 ETON HALL uke leads 7-1 12/26/57 N W 69-62 2/23/61 A W 112-78 2/21/71 A W 89-61 1/19/01 N W 80-79	SAN DIEGO STATE Duke leads 3-0 12/29/01	SAN DIEGO STATE Duke leads 3-0 12/29/01	SAN DIEGO STATE Duke leads 3-0 12/29/01	SAN DIEGO STATE Duke leads 3-0 1/2/29/01	SAN DIEGO STATE Duke leads 3-0 12/29/01 H W 92-79 3/22/15 N W 68-49 11/19/18 N W 90-64 SAMFORD Duke leads 1-0 2/9/24 W 38-16 SAN FRANCISCO Series tied 1-1 12/9/72 N L 68-72 1/26/93 H W 117-73 SAN JOSE STATE Duke leads 1-0 12/31/06 H W 70-51 SANTA CLARA Duke leads 3-0 12/26/70 H W 86-80 12/8/72 N W 69-65 12/29/12 H W 90-77 SETON HALL Duke leads 7-1 12/26/57 N W 69-62 2/23/61 A W 112-78 2/27/71 A W 89-61
SAN DIEGO STATE Duke leads 3-0 12/29/01	SAN DIEGO STATE Duke leads 3-0 12/29/01	N DIEGO STATE ke leads 3-0 12/2/9/01	SAN DIEGO STATE Duke leads 3-0 12/29/01	N DIEGO STATE ke leads 3-0 12/2/9/01	SAN DIEGO STATE Duke leads 3-0 12/29/01	SAN DIEGO STATE Pulke leads 3-0 12/29/01	AN DIEGO STATE uke leads 3-0 12/29/01 H W 92-79 13/22/15 N W 68-49 11/19/18 N W 90-64 AMFORD uke leads 1-0 2/9/24 W 38-16 AN FRANCISCO eries tied 1-1 12/9/72 N L 68-72 1/26/93 H W 117-73 AN JOSE STATE uke leads 1-0 12/31/06 H W 70-51 ANTA CLARA uke leads 3-0 12/26/70 H W 86-80 12/28/72 N W 69-65 12/29/12 H W 90-77 ETON HALL uke leads 7-1 12/26/57 N W 69-62 2/23/61 A W 112-78 2/21/71 A W 89-61 1/19/01 N W 80-79	SAN DIEGO STATE Duke leads 3-0 12/29/01	SAN DIEGO STATE Duke leads 3-0 12/29/01	SAN DIEGO STATE Duke leads 3-0 12/29/01	SAN DIEGO STATE Duke leads 3-0 1/2/29/01	SAN DIEGO STATE Duke leads 3-0 12/29/01 H W 92-79 3/22/15 N W 68-49 11/19/18 N W 90-64 SAMFORD Duke leads 1-0 2/9/24 W 38-16 SAN FRANCISCO Series tied 1-1 12/9/72 N L 68-72 1/26/93 H W 117-73 SAN JOSE STATE Duke leads 1-0 12/31/06 H W 70-51 SANTA CLARA Duke leads 3-0 12/26/70 H W 86-80 12/8/72 N W 69-65 12/29/12 H W 90-77 SETON HALL Duke leads 7-1 12/26/57 N W 69-62 2/23/61 A W 112-78 2/27/71 A W 89-61
SAN DIEGO STATE Duke leads 3-0 12/29/01	SAN DIEGO STATE Duke leads 3-0 12/29/01	N DIEGO STATE ke leads 3-0 12/2/9/01	SAN DIEGO STATE Duke leads 3-0 12/29/01	N DIEGO STATE ke leads 3-0 12/2/9/01	SAN DIEGO STATE Duke leads 3-0 12/29/01	SAN DIEGO STATE Pulke leads 3-0 12/29/01	AN DIEGO STATE uke leads 3-0 12/29/01 H W 92-79 13/22/15 N W 68-49 11/19/18 N W 90-64 AMFORD uke leads 1-0 2/9/24 W 38-16 AN FRANCISCO eries tied 1-1 12/9/72 N L 68-72 1/26/93 H W 117-73 AN JOSE STATE uke leads 1-0 12/31/06 H W 70-51 ANTA CLARA uke leads 3-0 12/26/70 H W 86-80 12/28/72 N W 69-65 12/29/12 H W 90-77 ETON HALL uke leads 7-1 12/26/57 N W 69-62 2/23/61 A W 112-78 2/21/71 A W 89-61 1/19/01 N W 80-79	SAN DIEGO STATE Duke leads 3-0 12/29/01	SAN DIEGO STATE Duke leads 3-0 12/29/01	SAN DIEGO STATE Duke leads 3-0 12/29/01	SAN DIEGO STATE Duke leads 3-0 1/2/29/01	SAN DIEGO STATE Duke leads 3-0 12/29/01 H W 92-79 3/22/15 N W 68-49 11/19/18 N W 90-64 SAMFORD Duke leads 1-0 2/9/24 W 38-16 SAN FRANCISCO Series tied 1-1 12/9/72 N L 68-72 1/26/93 H W 117-73 SAN JOSE STATE Duke leads 1-0 12/31/06 H W 70-51 SANTA CLARA Duke leads 3-0 12/26/70 H W 86-80 12/8/72 N W 69-65 12/29/12 H W 90-77 SETON HALL Duke leads 7-1 12/26/57 N W 69-62 2/23/61 A W 112-78 2/27/71 A W 89-61
SAN DIEGO STATE Duke leads 3-0 12/29/01	SAN DIEGO STATE Duke leads 3-0 12/29/01	N DIEGO STATE ke leads 3-0 12/2/9/01	SAN DIEGO STATE Duke leads 3-0 12/29/01	N DIEGO STATE ke leads 3-0 12/2/9/01	SAN DIEGO STATE Duke leads 3-0 12/29/01	SAN DIEGO STATE Pulke leads 3-0 12/29/01	AN DIEGO STATE uke leads 3-0 12/29/01 H W 92-79 13/22/15 N W 68-49 11/19/18 N W 90-64 AMFORD uke leads 1-0 2/9/24 W 38-16 AN FRANCISCO eries tied 1-1 12/9/72 N L 68-72 1/26/93 H W 117-73 AN JOSE STATE uke leads 1-0 12/31/06 H W 70-51 ANTA CLARA uke leads 3-0 12/26/70 H W 86-80 12/28/72 N W 69-65 12/29/12 H W 90-77 ETON HALL uke leads 7-1 12/26/57 N W 69-62 2/23/61 A W 112-78 2/21/71 A W 89-61 1/19/01 N W 80-79	SAN DIEGO STATE Duke leads 3-0 12/29/01	SAN DIEGO STATE Duke leads 3-0 12/29/01	SAN DIEGO STATE Duke leads 3-0 12/29/01	SAN DIEGO STATE Duke leads 3-0 1/2/29/01	SAN DIEGO STATE Duke leads 3-0 12/29/01 H W 92-79 3/22/15 N W 68-49 11/19/18 N W 90-64 SAMFORD Duke leads 1-0 2/9/24 W 38-16 SAN FRANCISCO Series tied 1-1 12/9/72 N L 68-72 1/26/93 H W 117-73 SAN JOSE STATE Duke leads 1-0 12/31/06 H W 70-51 SANTA CLARA Duke leads 3-0 12/26/70 H W 86-80 12/8/72 N W 69-65 12/29/12 H W 90-77 SETON HALL Duke leads 7-1 12/26/57 N W 69-62 2/23/61 A W 112-78 2/27/71 A W 89-61
Duke leads 3-0 12/29/01	SAN DIEGO STATE Duke leads 3-0 12/29/01	N DIEGO STATE ke leads 3-0 12/2/9/01	SAN DIEGO STATE Duke leads 3-0 12/29/01	N DIEGO STATE ke leads 3-0 12/2/9/01	SAN DIEGO STATE Duke leads 3-0 12/29/01	SAN DIEGO STATE Pulke leads 3-0 12/29/01	AN DIEGO STATE uke leads 3-0 12/29/01 H W 92-79 13/22/15 N W 68-49 11/19/18 N W 90-64 AMFORD uke leads 1-0 2/9/24 W 38-16 AN FRANCISCO eries tied 1-1 12/9/72 N L 68-72 1/26/93 H W 117-73 AN JOSE STATE uke leads 1-0 12/31/06 H W 70-51 ANTA CLARA uke leads 3-0 12/26/70 H W 86-80 12/28/72 N W 69-65 12/29/12 H W 90-77 ETON HALL uke leads 7-1 12/26/57 N W 69-62 2/23/61 A W 112-78 2/21/71 A W 89-61 1/19/01 N W 80-79	SAN DIEGO STATE Duke leads 3-0 12/29/01	SAN DIEGO STATE Duke leads 3-0 12/29/01	SAN DIEGO STATE Duke leads 3-0 12/29/01	SAN DIEGO STATE Duke leads 3-0 1/2/29/01	SAN DIEGO STATE Duke leads 3-0 12/29/01 H W 92-79 3/22/15 N W 68-49 11/19/18 N W 90-64 SAMFORD Duke leads 1-0 2/9/24 W 38-16 SAN FRANCISCO Series tied 1-1 12/9/72 N L 68-72 1/26/93 H W 117-73 SAN JOSE STATE Duke leads 1-0 12/31/06 H W 70-51 SANTA CLARA Duke leads 3-0 12/26/70 H W 86-80 12/8/72 N W 69-65 12/29/12 H W 90-77 SETON HALL Duke leads 7-1 12/26/57 N W 69-62 2/23/61 A W 112-78 2/27/71 A W 89-61
SAN DIEGO STATE Duke leads 3-0 12/29/01	SAN DIEGO STATE Duke leads 3-0 12/29/01	N DIEGO STATE ke leads 3-0 12/2/9/01	SAN DIEGO STATE Duke leads 3-0 12/29/01	N DIEGO STATE ke leads 3-0 12/2/9/01	SAN DIEGO STATE Duke leads 3-0 12/29/01	SAN DIEGO STATE Pulke leads 3-0 12/29/01	AN DIEGO STATE uke leads 3-0 12/29/01 H W 92-79 13/22/15 N W 68-49 11/19/18 N W 90-64 AMFORD uke leads 1-0 2/9/24 W 38-16 AN FRANCISCO eries tied 1-1 12/9/72 N L 68-72 1/26/93 H W 117-73 AN JOSE STATE uke leads 1-0 12/31/06 H W 70-51 ANTA CLARA uke leads 3-0 12/26/70 H W 86-80 12/28/72 N W 69-65 12/29/12 H W 90-77 ETON HALL uke leads 7-1 12/26/57 N W 69-62 2/23/61 A W 112-78 2/21/71 A W 89-61 1/19/01 N W 80-79	SAN DIEGO STATE Duke leads 3-0 12/29/01	SAN DIEGO STATE Duke leads 3-0 12/29/01	SAN DIEGO STATE Duke leads 3-0 12/29/01	SAN DIEGO STATE Duke leads 3-0 1/2/29/01	SAN DIEGO STATE Duke leads 3-0 12/29/01 H W 92-79 3/22/15 N W 68-49 11/19/18 N W 90-64 SAMFORD Duke leads 1-0 2/9/24 W 38-16 SAN FRANCISCO Series tied 1-1 12/9/72 N L 68-72 1/26/93 H W 117-73 SAN JOSE STATE Duke leads 1-0 12/31/06 H W 70-51 SANTA CLARA Duke leads 3-0 12/26/70 H W 86-80 12/8/72 N W 69-65 12/29/12 H W 90-77 SETON HALL Duke leads 7-1 12/26/57 N W 69-62 2/23/61 A W 112-78 2/27/71 A W 89-61
12/27/71 N L 74-77 SAN DIEGO STATE Duke leads 3-0 12/29/01 H W 92-79 3/22/15 N W 68-49 11/19/18 N W 90-64 SAMFORD Duke leads 1-0 2/9/24 W 38-16 SAN FRANCISCO Series tied 1-1 12/9/72 N L 68-72 1/26/93 H W 117-73 SAN JOSE STATE Duke leads 1-0 12/31/06 H W 70-51 SANTA CLARA Duke leads 3-0 12/26/70 H W 86-80 12/8/72 N W 69-65 12/29/12 H W 90-77 SETON HALL Duke leads 7-1 12/26/57 N W 69-62 2/23/61 A W 112-78 2/27/71 A W 89-61 ■ 4/1/89 N L 78-95 ■ 3/26/92 N W 81-69 11/19/01 N W 80-79 ■ 3/20/04 N W 90-62 11/16/05 H W 93-40	12/27/71 N L 74-7 SAN DIEGO STATE Duke leads 3-0 12/29/01 H W 92-7 3/22/15 N W 68-4 11/19/18 N W 90-6 SAMFORD Duke leads 1-0 2/9/24 W 38-1 SAN FRANCISCO Series tied 1-1 12/9/72 N L 68-7 1/26/93 H W 117-7 SAN JOSE STATE Duke leads 1-0 12/31/06 H W 70-9 SANTA CLARA Duke leads 3-0 12/26/70 H W 86-8 12/8/72 N W 69-6 12/29/12 H W 90-7 SETON HALL Duke leads 7-1 12/26/57 N W 69-6 2/23/61 A W 112-7 2/27/71 A W 89-9 3/26/92 N W 81-6 11/19/01 N W 80-7 3/20/04 N W 90-6 11/16/05 H W 93-4 SIENA	12/27/71 N L 74-77 N DIEGO STATE ke leads 3-0 12/29/01 H W 92-79 3/22/15 N W 68-49 11/19/18 N W 90-64 MFORD ke leads 1-0 2/9/24 W 38-16 N FRANCISCO ries tied 1-1 12/9/72 N L 68-72 11/26/93 H W 117-73 N JOSE STATE ke leads 1-0 12/31/06 H W 70-51 NTA CLARA ke leads 3-0 12/26/70 H W 86-80 12/26/70 H W 90-62 12/29/12 H W 90-77 TON HALL ke leads 7-1 12/26/57 N W 69-65 2/23/61 A W 112-78 2/23/61 A W 112-78 2/23/61 A W 12-78 3/26/92 N W 81-69 11/19/01 N W 80-79 3/20/04 N W 90-62 11/16/05 H W 93-40	12/27/71 N L 74-7 SAN DIEGO STATE Duke leads 3-0 12/29/01 H W 92-7 3/22/15 N W 68-4 11/19/18 N W 90-6 SAMFORD Duke leads 1-0 2/9/24 W 38-7 SAN FRANCISCO Series tied 1-1 12/9/72 N L 68-7 1/26/93 H W 117-7 SAN JOSE STATE Duke leads 1-0 12/31/06 H W 70-1 SANTA CLARA Duke leads 3-0 12/26/70 H W 86-8 12/8/72 N W 69-6 12/29/12 H W 90-7 SETON HALL Duke leads 7-1 12/26/57 N W 69-6 2/23/61 A W 112-7 2/23/61 A W 12-7 3/26/92 N W 81-6 11/19/01 N W 80-7 3/26/04 N W 90-6 11/19/01 H W 93-4	12/27/71 N L 74-77 N DIEGO STATE ke leads 3-0 12/29/01 H W 92-79 3/22/15 N W 68-49 11/19/18 N W 90-64 MFORD ke leads 1-0 2/9/24 W 38-16 N FRANCISCO ries tied 1-1 12/9/72 N L 68-72 1/26/93 H W 117-73 N JOSE STATE ke leads 1-0 12/31/06 H W 70-51 NTA CLARA ke leads 3-0 12/26/70 H W 86-80 12/26/70 H W 90-77 TON HALL ke leads 7-1 12/29/12 H W 90-77 TON HALL ke leads 7-1 12/26/57 N W 69-65 2/27/71 A W 89-61 4/1/89 N L 78-95 3/26/92 N W 81-69 11/19/01 N W 80-79 3/20/04 N W 90-62 11/16/05 H W 93-40	12/27/71 N L 74-77 SAN DIEGO STATE Duke leads 3-0 12/29/01 H W 92-79 3/22/15 N W 68-49 11/19/18 N W 90-64 SAMFORD Duke leads 1-0 2/9/24 W 38-16 SAN FRANCISCO Series tied 1-1 12/9/72 N L 68-72 1/26/93 H W 117-73 SAN JOSE STATE Duke leads 1-0 12/31/06 H W 70-51 SANTA CLARA Duke leads 3-0 12/26/70 H W 86-80 12/28/72 N W 69-65 12/29/12 H W 90-77 SETON HALL Duke leads 7-1 12/26/57 N W 69-65 2/23/61 A W 112-78 2/27/71 A W 89-61 4/1/89 N L 78-95 3/26/92 N W 81-69 1/1/9/01 N W 80-79 3/26/92 N W 81-69 1/1/9/01 N W 80-79 3/26/92 N W 81-69 1/1/9/01 N W 80-79	12/27/71 N L 74-77 SAN DIEGO STATE buke leads 3-0 12/29/01 H W 92-75 3/22/15 N W 68-45 11/19/18 N W 90-64 SAMFORD buke leads 1-0 2/9/24 W 38-16 SAN FRANCISCO eries tied 1-1 12/9/72 N L 68-72 1/26/93 H W 117-73 SAN JOSE STATE buke leads 1-0 12/31/06 H W 70-5 SANTA CLARA buke leads 3-0 12/26/70 H W 86-80 12/28/72 N W 69-65 12/29/12 H W 90-77 SETON HALL buke leads 7-1 12/26/57 N W 69-65 2/23/61 A W 112-78 2/27/71 A W 89-6 1/1/901 N W 80-75 1/1/19/01 N W 80-75	12/27/71 N L 74-77 AN DIEGO STATE IAW lee leads 3-0 12/29/01 H W 92-79 ■ 3/22/15 N W 68-89 11/19/18 N W 90-64 AMFORD IAW lee leads 1-0 2/9/24 W 38-16 IAN FRANCISCO eries tied 1-1 12/9/72 N L 68-72 1/26/93 H W 117-73 IAN JOSE STATE IAW lee leads 1-0 12/31/06 H W 70-51 IANTA CLARA IAW lee leads 3-0 12/26/70 H W 86-80 12/28/72 N W 69-65 12/29/12 H W 90-77 IETON HALL IAW lee leads 7-1 12/26/57 N W 69-62 2/23/61 A W 112-78 2/27/71 A W 89-61 ■ 4/1/89 N L 78-95 ■ 3/26/92 N W 81-69 11/19/01 N W 80-79 ■ 3/20/04 N W 90-62	12/27/71 N L 74-77 SAN DIEGO STATE Duke leads 3-0 12/29/01 H W 92-79 3/22/15 N W 68-89 11/19/18 N W 90-64 SAMFORD Duke leads 1-0 2/9/24 W 38-16 SAN FRANCISCO Series tied 1-1 12/9/72 N L 68-72 1/26/93 H W 117-73 SAN JOSE STATE Duke leads 1-0 12/31/06 H W 70-51 SANTA CLARA Duke leads 3-0 12/26/70 H W 86-80 12/28/72 N W 69-65 12/29/12 H W 90-77 SETON HALL Duke leads 7-1 12/26/57 N W 69-62 2/23/61 A W 112-78 2/21/711 A W 89-61 4/1/89 N L 78-95 13/26/92 N W 81-69 11/19/01 N W 80-79 11/19/01 N W 80-79 13/20/92 N W 81-69 11/19/01 N W 80-79 1/19/01 N W 80-79 1/19/01 N W 80-79	12/27/71 N L 74-77 SAN DIEGO STATE Duke leads 3-0 12/29/01 H W 92-79 3/22/15 N W 68-49 11/19/18 N W 90-64 SAMFORD Duke leads 1-0 2/9/24 W 38-16 SAN FRANCISCO Series tied 1-1 12/9/72 N L 68-72 1/26/93 H W 117-73 SAN JOSE STATE Duke leads 1-0 12/31/06 H W 70-51 SANTA CLARA Duke leads 3-0 12/26/70 H W 86-80 12/28/72 N W 69-65 12/29/12 H W 90-77 SETON HALL Duke leads 7-1 12/26/57 N W 69-62 2/23/61 A W 112-78 2/27/71 A W 89-61 4/1/89 N L 78-95 13/26/92 N W 81-69 11/19/01 N W 80-79 3/20/04 N W 90-62	12/27/71 N L 74-77 SAN DIEGO STATE Duke leads 3-0 12/29/01 H W 92-79 3/22/15 N W 68-49 11/19/18 N W 90-64 SAMFORD Duke leads 1-0 2/9/24 W 38-16 SAN FRANCISCO Series tied 1-1 12/9/72 N L 68-72 1/26/93 H W 117-73 SAN JOSE STATE Duke leads 1-0 12/31/06 H W 70-51 SANTA CLARA Duke leads 3-0 12/26/70 H W 86-80 12/8/72 N W 69-65 12/29/12 H W 90-77 SETON HALL Duke leads 7-1 12/26/57 N W 69-62 2/23/61 A W 112-78 2/27/71 A W 89-61 4/1/89 N L 78-95 3/26/92 N W 81-69 11/19/01 N W 80-79	12/27/71 N L 74-77 SAN DIEGO STATE Duke leads 3-0 12/29/01 H W 92-79 3/22/15 N W 68-49 11/19/18 N W 90-64 SAMFORD Duke leads 1-0 2/9/24 W 38-16 SAN FRANCISCO Series tied 1-1 12/9/72 N L 68-72 1/26/93 H W 117-73 SAN JOSE STATE Duke leads 1-0 12/31/06 H W 70-51 SANTA CLARA Duke leads 3-0 12/26/70 H W 86-80 12/28/72 N W 69-65 12/29/12 H W 90-77 SETON HALL Duke leads 7-1 12/26/57 N W 69-62 2/23/61 A W 112-78 2/27/711 A W 89-61 4/1/89 N L 78-95 3/26/92 N W 81-69	12/27/71 N L 74-77 SAN DIEGO STATE Duke leads 3-0 12/29/01 H W 92-79 3/22/15 N W 68-49 11/19/18 N W 90-64 SAMFORD Duke leads 1-0 2/9/24 W 38-16 SAN FRANCISCO Series tied 1-1 12/9/72 N L 68-72 1/26/93 H W 117-73 SAN JOSE STATE Duke leads 1-0 12/31/06 H W 70-51 SANTA CLARA Duke leads 3-0 12/26/70 H W 86-80 12/28/72 N W 69-65 12/29/12 H W 90-77 SETON HALL Duke leads 7-1 12/26/57 N W 69-62 2/23/61 A W 112-78 2/21/71 A W 89-61
12/27/71 N L 74-77 SAN DIEGO STATE Duke leads 3-0 12/29/01 H W 92-79 3/22/15 N W 68-49 11/19/18 N W 90-64 SAMFORD Duke leads 1-0 2/9/24 W 38-16 SAN FRANCISCO Series tied 1-1 12/9/72 N L 68-72 1/26/93 H W 117-73 SAN JOSE STATE Duke leads 1-0 12/31/06 H W 70-51 SANTA CLARA Duke leads 3-0 12/26/70 H W 86-80 12/8/72 N W 69-65 12/29/12 H W 90-77 SETON HALL Duke leads 7-1 12/26/57 N W 69-62 2/23/61 A W 112-78 2/27/71 A W 89-61 ■ 4/1/89 N L 78-95 ■ 3/26/92 N W 81-69 11/19/01 N W 80-79 ■ 3/20/04 N W 90-62 11/16/05 H W 93-40	12/27/71 N L 74-7 SAN DIEGO STATE Duke leads 3-0 12/29/01 H W 92-7 3/22/15 N W 68-4 11/19/18 N W 90-6 SAMFORD Duke leads 1-0 2/9/24 W 38-1 SAN FRANCISCO Series tied 1-1 12/9/72 N L 68-7 1/26/93 H W 117-7 SAN JOSE STATE Duke leads 1-0 12/31/06 H W 70-9 SANTA CLARA Duke leads 3-0 12/26/70 H W 86-8 12/8/72 N W 69-6 12/29/12 H W 90-7 SETON HALL Duke leads 7-1 12/26/57 N W 69-6 2/23/61 A W 112-7 2/27/71 A W 89-9 3/26/92 N W 81-6 11/19/01 N W 80-7 3/20/04 N W 90-6 11/16/05 H W 93-4 SIENA	12/27/71 N L 74-77 N DIEGO STATE ke leads 3-0 12/29/01 H W 92-79 3/22/15 N W 68-49 11/19/18 N W 90-64 MFORD ke leads 1-0 2/9/24 W 38-16 N FRANCISCO ries tied 1-1 12/9/72 N L 68-72 11/26/93 H W 117-73 N JOSE STATE ke leads 1-0 12/31/06 H W 70-51 NTA CLARA ke leads 3-0 12/26/70 H W 86-80 12/26/70 H W 90-62 12/29/12 H W 90-77 TON HALL ke leads 7-1 12/26/57 N W 69-65 2/23/61 A W 112-78 2/23/61 A W 112-78 2/23/61 A W 12-78 3/26/92 N W 81-69 11/19/01 N W 80-79 3/20/04 N W 90-62 11/16/05 H W 93-40	12/27/71 N L 74-7 SAN DIEGO STATE Duke leads 3-0 12/29/01 H W 92-7 3/22/15 N W 68-4 11/19/18 N W 90-6 SAMFORD Duke leads 1-0 2/9/24 W 38-7 SAN FRANCISCO Series tied 1-1 12/9/72 N L 68-7 1/26/93 H W 117-7 SAN JOSE STATE Duke leads 1-0 12/31/06 H W 70-1 SANTA CLARA Duke leads 3-0 12/26/70 H W 86-8 12/8/72 N W 69-6 12/29/12 H W 90-7 SETON HALL Duke leads 7-1 12/26/57 N W 69-6 2/23/61 A W 112-7 2/23/61 A W 12-7 3/26/92 N W 81-6 11/19/01 N W 80-7 3/26/04 N W 90-6 11/19/01 H W 93-4	12/27/71 N L 74-77 N DIEGO STATE ke leads 3-0 12/29/01 H W 92-79 3/22/15 N W 68-49 11/19/18 N W 90-64 MFORD ke leads 1-0 2/9/24 W 38-16 N FRANCISCO ries tied 1-1 12/9/72 N L 68-72 1/26/93 H W 117-73 N JOSE STATE ke leads 1-0 12/31/06 H W 70-51 NTA CLARA ke leads 3-0 12/26/70 H W 86-80 12/26/70 H W 90-77 TON HALL ke leads 7-1 12/29/12 H W 90-77 TON HALL ke leads 7-1 12/26/57 N W 69-65 2/27/71 A W 89-61 4/1/89 N L 78-95 3/26/92 N W 81-69 11/19/01 N W 80-79 3/20/04 N W 90-62 11/16/05 H W 93-40	12/27/71 N L 74-77 SAN DIEGO STATE Duke leads 3-0 12/29/01 H W 92-79 3/22/15 N W 68-49 11/19/18 N W 90-64 SAMFORD Duke leads 1-0 2/9/24 W 38-16 SAN FRANCISCO Series tied 1-1 12/9/72 N L 68-72 1/26/93 H W 117-73 SAN JOSE STATE Duke leads 1-0 12/31/06 H W 70-51 SANTA CLARA Duke leads 3-0 12/26/70 H W 86-80 12/28/72 N W 69-65 12/29/12 H W 90-77 SETON HALL Duke leads 7-1 12/26/57 N W 69-65 2/23/61 A W 112-78 2/27/71 A W 89-61 4/1/89 N L 78-95 3/26/92 N W 81-69 1/1/9/01 N W 80-79 3/26/92 N W 81-69 1/1/9/01 N W 80-79 3/26/92 N W 81-69 1/1/9/01 N W 80-79	12/27/71 N L 74-77 SAN DIEGO STATE buke leads 3-0 12/29/01 H W 92-75 3/22/15 N W 68-45 11/19/18 N W 90-64 SAMFORD buke leads 1-0 2/9/24 W 38-16 SAN FRANCISCO eries tied 1-1 12/9/72 N L 68-72 1/26/93 H W 117-73 SAN JOSE STATE buke leads 1-0 12/31/06 H W 70-5 SANTA CLARA buke leads 3-0 12/26/70 H W 86-80 12/28/72 N W 69-65 12/29/12 H W 90-77 SETON HALL buke leads 7-1 12/26/57 N W 69-65 2/23/61 A W 112-78 2/27/71 A W 89-6 1/1/901 N W 80-75 1/1/19/01 N W 80-75	12/27/71 N L 74-77 AN DIEGO STATE IAW lee leads 3-0 12/29/01 H W 92-79 ■ 3/22/15 N W 68-89 11/19/18 N W 90-64 AMFORD IAW lee leads 1-0 2/9/24 W 38-16 IAN FRANCISCO eries tied 1-1 12/9/72 N L 68-72 1/26/93 H W 117-73 IAN JOSE STATE IAW lee leads 1-0 12/31/06 H W 70-51 IANTA CLARA IAW lee leads 3-0 12/26/70 H W 86-80 12/28/72 N W 69-65 12/29/12 H W 90-77 IETON HALL IAW lee leads 7-1 12/26/57 N W 69-62 2/23/61 A W 112-78 2/27/71 A W 89-61 ■ 4/1/89 N L 78-95 ■ 3/26/92 N W 81-69 11/19/01 N W 80-79 ■ 3/20/04 N W 90-62	12/27/71 N L 74-77 SAN DIEGO STATE Duke leads 3-0 12/29/01 H W 92-79 3/22/15 N W 68-89 11/19/18 N W 90-64 SAMFORD Duke leads 1-0 2/9/24 W 38-16 SAN FRANCISCO Series tied 1-1 12/9/72 N L 68-72 1/26/93 H W 117-73 SAN JOSE STATE Duke leads 1-0 12/31/06 H W 70-51 SANTA CLARA Duke leads 3-0 12/26/70 H W 86-80 12/28/72 N W 69-65 12/29/12 H W 90-77 SETON HALL Duke leads 7-1 12/26/57 N W 69-62 2/23/61 A W 112-78 2/21/711 A W 89-61 4/1/89 N L 78-95 13/26/92 N W 81-69 11/19/01 N W 80-79 11/19/01 N W 80-79 3/26/92 N W 81-69 11/19/01 N W 80-79 3/26/92 N W 81-69 11/19/01 N W 80-79	12/27/71 N L 74-77 SAN DIEGO STATE Duke leads 3-0 12/29/01 H W 92-79 3/22/15 N W 68-49 11/19/18 N W 90-64 SAMFORD Duke leads 1-0 2/9/24 W 38-16 SAN FRANCISCO Series tied 1-1 12/9/72 N L 68-72 1/26/93 H W 117-73 SAN JOSE STATE Duke leads 1-0 12/31/06 H W 70-51 SANTA CLARA Duke leads 3-0 12/26/70 H W 86-80 12/28/72 N W 69-65 12/29/12 H W 90-77 SETON HALL Duke leads 7-1 12/26/57 N W 69-62 2/23/61 A W 112-78 2/27/71 A W 89-61 4/1/89 N L 78-95 13/26/92 N W 81-69 11/19/01 N W 80-79 3/20/04 N W 90-62	12/27/71 N L 74-77 SAN DIEGO STATE Duke leads 3-0 12/29/01 H W 92-79 3/22/15 N W 68-49 11/19/18 N W 90-64 SAMFORD Duke leads 1-0 2/9/24 W 38-16 SAN FRANCISCO Series tied 1-1 12/9/72 N L 68-72 1/26/93 H W 117-73 SAN JOSE STATE Duke leads 1-0 12/31/06 H W 70-51 SANTA CLARA Duke leads 3-0 12/26/70 H W 86-80 12/8/72 N W 69-65 12/29/12 H W 90-77 SETON HALL Duke leads 7-1 12/26/57 N W 69-62 2/23/61 A W 112-78 2/27/71 A W 89-61 4/1/89 N L 78-95 3/26/92 N W 81-69 11/19/01 N W 80-79	12/27/71 N L 74-77 SAN DIEGO STATE Duke leads 3-0 12/29/01 H W 92-79 3/22/15 N W 68-49 11/19/18 N W 90-64 SAMFORD Duke leads 1-0 2/9/24 W 38-16 SAN FRANCISCO Series tied 1-1 12/9/72 N L 68-72 1/26/93 H W 117-73 SAN JOSE STATE Duke leads 1-0 12/31/06 H W 70-51 SANTA CLARA Duke leads 3-0 12/26/70 H W 86-80 12/28/72 N W 69-65 12/29/12 H W 90-77 SETON HALL Duke leads 7-1 12/26/57 N W 69-62 2/23/61 A W 112-78 2/27/711 A W 89-61 4/1/89 N L 78-95 3/26/92 N W 81-69	12/27/71 N L 74-77 SAN DIEGO STATE Duke leads 3-0 12/29/01 H W 92-79 3/22/15 N W 68-49 11/19/18 N W 90-64 SAMFORD Duke leads 1-0 2/9/24 W 38-16 SAN FRANCISCO Series tied 1-1 12/9/72 N L 68-72 1/26/93 H W 117-73 SAN JOSE STATE Duke leads 1-0 12/31/06 H W 70-51 SANTA CLARA Duke leads 3-0 12/26/70 H W 86-80 12/28/72 N W 69-65 12/29/12 H W 90-77 SETON HALL Duke leads 7-1 12/26/57 N W 69-62 2/23/61 A W 112-78 2/21/71 A W 89-61
12/27/71 N L 74-77 SAN DIEGO STATE Duke leads 3-0 12/29/01 H W 92-79 3/22/15 N W 68-49 11/19/18 N W 90-64 SAMFORD Duke leads 1-0 2/9/24 W 38-16 SAN FRANCISCO Series tied 1-1 12/9/72 N L 68-72 1/26/93 H W 117-73 SAN JOSE STATE Duke leads 1-0 12/31/06 H W 70-51 SANTA CLARA Duke leads 3-0 12/26/70 H W 86-80 12/8/72 N W 69-65 12/29/12 H W 90-77 SETON HALL Duke leads 7-1 12/26/57 N W 69-62 2/23/61 A W 112-78 2/27/71 A W 89-61 ■ 4/1/89 N L 78-95 ■ 3/26/92 N W 81-69 11/19/01 N W 80-79 ■ 3/20/04 N W 90-62 11/16/05 H W 93-40	12/27/71 N L 74-7 SAN DIEGO STATE Duke leads 3-0 12/29/01 H W 92-7 3/22/15 N W 68-4 11/19/18 N W 90-6 SAMFORD Duke leads 1-0 2/9/24 W 38-1 SAN FRANCISCO Series tied 1-1 12/9/72 N L 68-7 1/26/93 H W 117-7 SAN JOSE STATE Duke leads 1-0 12/31/06 H W 70-9 SANTA CLARA Duke leads 3-0 12/26/70 H W 86-8 12/8/72 N W 69-6 12/29/12 H W 90-7 SETON HALL Duke leads 7-1 12/26/57 N W 69-6 2/23/61 A W 112-7 2/27/71 A W 89-9 3/26/92 N W 81-6 11/19/01 N W 80-7 3/20/04 N W 90-6 11/16/05 H W 93-4 SIENA	12/27/71 N L 74-77 N DIEGO STATE ke leads 3-0 12/29/01 H W 92-79 3/22/15 N W 68-49 11/19/18 N W 90-64 MFORD ke leads 1-0 2/9/24 W 38-16 N FRANCISCO ries tied 1-1 12/9/72 N L 68-72 11/26/93 H W 117-73 N JOSE STATE ke leads 1-0 12/31/06 H W 70-51 NTA CLARA ke leads 3-0 12/26/70 H W 86-80 12/26/70 H W 90-62 12/29/12 H W 90-77 TON HALL ke leads 7-1 12/26/57 N W 69-65 2/23/61 A W 112-78 2/23/61 A W 112-78 2/23/61 A W 12-78 3/26/92 N W 81-69 11/19/01 N W 80-79 3/20/04 N W 90-62 11/16/05 H W 93-40	12/27/71 N L 74-7 SAN DIEGO STATE Duke leads 3-0 12/29/01 H W 92-7 3/22/15 N W 68-4 11/19/18 N W 90-6 SAMFORD Duke leads 1-0 2/9/24 W 38-7 SAN FRANCISCO Series tied 1-1 12/9/72 N L 68-7 1/26/93 H W 117-7 SAN JOSE STATE Duke leads 1-0 12/31/06 H W 70-1 SANTA CLARA Duke leads 3-0 12/26/70 H W 86-8 12/8/72 N W 69-6 12/29/12 H W 90-7 SETON HALL Duke leads 7-1 12/26/57 N W 69-6 2/23/61 A W 112-7 2/23/61 A W 12-7 3/26/92 N W 81-6 11/19/01 N W 80-7 3/26/04 N W 90-6 11/19/01 H W 93-4	12/27/71 N L 74-77 N DIEGO STATE ke leads 3-0 12/29/01 H W 92-79 3/22/15 N W 68-49 11/19/18 N W 90-64 MFORD ke leads 1-0 2/9/24 W 38-16 N FRANCISCO ries tied 1-1 12/9/72 N L 68-72 1/26/93 H W 117-73 N JOSE STATE ke leads 1-0 12/31/06 H W 70-51 NTA CLARA ke leads 3-0 12/26/70 H W 86-80 12/26/70 H W 90-77 TON HALL ke leads 7-1 12/29/12 H W 90-77 TON HALL ke leads 7-1 12/26/57 N W 69-65 2/27/71 A W 89-61 4/1/89 N L 78-95 3/26/92 N W 81-69 11/19/01 N W 80-79 3/20/04 N W 90-62 11/16/05 H W 93-40	12/27/71 N L 74-77 SAN DIEGO STATE Duke leads 3-0 12/29/01 H W 92-79 3/22/15 N W 68-49 11/19/18 N W 90-64 SAMFORD Duke leads 1-0 2/9/24 W 38-16 SAN FRANCISCO Series tied 1-1 12/9/72 N L 68-72 1/26/93 H W 117-73 SAN JOSE STATE Duke leads 1-0 12/31/06 H W 70-51 SANTA CLARA Duke leads 3-0 12/26/70 H W 86-80 12/28/72 N W 69-65 12/29/12 H W 90-77 SETON HALL Duke leads 7-1 12/26/57 N W 69-65 2/23/61 A W 112-78 2/27/71 A W 89-61 4/1/89 N L 78-95 3/26/92 N W 81-69 1/1/9/01 N W 80-79 3/26/92 N W 81-69 1/1/9/01 N W 80-79 3/26/92 N W 81-69 1/1/9/01 N W 80-79	12/27/71 N L 74-77 SAN DIEGO STATE buke leads 3-0 12/29/01 H W 92-75 3/22/15 N W 68-45 11/19/18 N W 90-64 SAMFORD buke leads 1-0 2/9/24 W 38-16 SAN FRANCISCO eries tied 1-1 12/9/72 N L 68-72 1/26/93 H W 117-73 SAN JOSE STATE buke leads 1-0 12/31/06 H W 70-5 SANTA CLARA buke leads 3-0 12/26/70 H W 86-80 12/28/72 N W 69-65 12/29/12 H W 90-77 SETON HALL buke leads 7-1 12/26/57 N W 69-65 2/23/61 A W 112-78 2/27/71 A W 89-6 1/1/901 N W 80-75 1/1/19/01 N W 80-75	12/27/71 N L 74-77 AN DIEGO STATE IAW lee leads 3-0 12/29/01 H W 92-79 ■ 3/22/15 N W 68-89 11/19/18 N W 90-64 AMFORD IAW lee leads 1-0 2/9/24 W 38-16 IAN FRANCISCO eries tied 1-1 12/9/72 N L 68-72 1/26/93 H W 117-73 IAN JOSE STATE IAW lee leads 1-0 12/31/06 H W 70-51 IANTA CLARA IAW lee leads 3-0 12/26/70 H W 86-80 12/28/72 N W 69-65 12/29/12 H W 90-77 IETON HALL IAW lee leads 7-1 12/26/57 N W 69-62 2/23/61 A W 112-78 2/27/71 A W 89-61 ■ 4/1/89 N L 78-95 ■ 3/26/92 N W 81-69 11/19/01 N W 80-79 ■ 3/20/04 N W 90-62	12/27/71 N L 74-77 SAN DIEGO STATE Duke leads 3-0 12/29/01 H W 92-79 3/22/15 N W 68-89 11/19/18 N W 90-64 SAMFORD Duke leads 1-0 2/9/24 W 38-16 SAN FRANCISCO Series tied 1-1 12/9/72 N L 68-72 1/26/93 H W 117-73 SAN JOSE STATE Duke leads 1-0 12/31/06 H W 70-51 SANTA CLARA Duke leads 3-0 12/26/70 H W 86-80 12/28/72 N W 69-65 12/29/12 H W 90-77 SETON HALL Duke leads 7-1 12/26/57 N W 69-62 2/23/61 A W 112-78 2/21/711 A W 89-61 4/1/89 N L 78-95 13/26/92 N W 81-69 11/19/01 N W 80-79 11/19/01 N W 80-79 3/26/92 N W 81-69 11/19/01 N W 80-79 3/26/92 N W 81-69 11/19/01 N W 80-79	12/27/71 N L 74-77 SAN DIEGO STATE Duke leads 3-0 12/29/01 H W 92-79 3/22/15 N W 68-49 11/19/18 N W 90-64 SAMFORD Duke leads 1-0 2/9/24 W 38-16 SAN FRANCISCO Series tied 1-1 12/9/72 N L 68-72 1/26/93 H W 117-73 SAN JOSE STATE Duke leads 1-0 12/31/06 H W 70-51 SANTA CLARA Duke leads 3-0 12/26/70 H W 86-80 12/28/72 N W 69-65 12/29/12 H W 90-77 SETON HALL Duke leads 7-1 12/26/57 N W 69-62 2/23/61 A W 112-78 2/27/71 A W 89-61 4/1/89 N L 78-95 13/26/92 N W 81-69 11/19/01 N W 80-79 3/20/04 N W 90-62	12/27/71 N L 74-77 SAN DIEGO STATE Duke leads 3-0 12/29/01 H W 92-79 3/22/15 N W 68-49 11/19/18 N W 90-64 SAMFORD Duke leads 1-0 2/9/24 W 38-16 SAN FRANCISCO Series tied 1-1 12/9/72 N L 68-72 1/26/93 H W 117-73 SAN JOSE STATE Duke leads 1-0 12/31/06 H W 70-51 SANTA CLARA Duke leads 3-0 12/26/70 H W 86-80 12/8/72 N W 69-65 12/29/12 H W 90-77 SETON HALL Duke leads 7-1 12/26/57 N W 69-62 2/23/61 A W 112-78 2/27/71 A W 89-61 4/1/89 N L 78-95 3/26/92 N W 81-69 11/19/01 N W 80-79	12/27/71 N L 74-77 SAN DIEGO STATE Duke leads 3-0 12/29/01 H W 92-79 3/22/15 N W 68-49 11/19/18 N W 90-64 SAMFORD Duke leads 1-0 2/9/24 W 38-16 SAN FRANCISCO Series tied 1-1 12/9/72 N L 68-72 1/26/93 H W 117-73 SAN JOSE STATE Duke leads 1-0 12/31/06 H W 70-51 SANTA CLARA Duke leads 3-0 12/26/70 H W 86-80 12/28/72 N W 69-65 12/29/12 H W 90-77 SETON HALL Duke leads 7-1 12/26/57 N W 69-62 2/23/61 A W 112-78 2/27/711 A W 89-61 4/1/89 N L 78-95 3/26/92 N W 81-69	12/27/71 N L 74-77 SAN DIEGO STATE Duke leads 3-0 12/29/01 H W 92-79 3/22/15 N W 68-49 11/19/18 N W 90-64 SAMFORD Duke leads 1-0 2/9/24 W 38-16 SAN FRANCISCO Series tied 1-1 12/9/72 N L 68-72 1/26/93 H W 117-73 SAN JOSE STATE Duke leads 1-0 12/31/06 H W 70-51 SANTA CLARA Duke leads 3-0 12/26/70 H W 86-80 12/8/72 N W 69-65 12/29/12 H W 90-77 SETON HALL Duke leads 7-1 12/26/57 N W 69-62 2/23/61 A W 112-78 2/21/71 A W 89-61
12/27/71 N L 74-77 SAN DIEGO STATE Duke leads 3-0 12/29/01 H W 92-79 3/22/15 N W 68-49 11/19/18 N W 90-64 SAMFORD Duke leads 1-0 2/9/24 W 38-16 SAN FRANCISCO Series tied 1-1 12/9/72 N L 68-72 1/26/93 H W 117-73 SAN JOSE STATE Duke leads 1-0 12/31/06 H W 70-51 SANTA CLARA Duke leads 3-0 12/26/70 H W 86-80 12/8/72 N W 69-65 12/29/12 H W 90-77 SETON HALL Duke leads 7-1 12/26/57 N W 69-62 2/23/61 A W 112-78 2/27/71 A W 89-61 ■ 4/1/89 N L 78-95 ■ 3/26/92 N W 81-69 11/19/01 N W 80-79 ■ 3/20/04 N W 90-62 11/16/05 H W 93-40	12/27/71 N L 74-7 SAN DIEGO STATE Duke leads 3-0 12/29/01 H W 92-7 3/22/15 N W 68-4 11/19/18 N W 90-6 SAMFORD Duke leads 1-0 2/9/24 W 38-1 SAN FRANCISCO Series tied 1-1 12/9/72 N L 68-7 1/26/93 H W 117-7 SAN JOSE STATE Duke leads 1-0 12/31/06 H W 70-9 SANTA CLARA Duke leads 3-0 12/26/70 H W 86-8 12/8/72 N W 69-6 12/29/12 H W 90-7 SETON HALL Duke leads 7-1 12/26/57 N W 69-6 2/23/61 A W 112-7 2/27/71 A W 89-9 3/26/92 N W 81-6 11/19/01 N W 80-7 3/20/04 N W 90-6 11/16/05 H W 93-4 SIENA	12/27/71 N L 74-77 N DIEGO STATE ke leads 3-0 12/29/01 H W 92-79 3/22/15 N W 68-49 11/19/18 N W 90-64 MFORD ke leads 1-0 2/9/24 W 38-16 N FRANCISCO ries tied 1-1 12/9/72 N L 68-72 11/26/93 H W 117-73 N JOSE STATE ke leads 1-0 12/31/06 H W 70-51 NTA CLARA ke leads 3-0 12/26/70 H W 86-80 12/26/70 H W 90-62 12/29/12 H W 90-77 TON HALL ke leads 7-1 12/26/57 N W 69-65 2/23/61 A W 112-78 2/23/61 A W 112-78 2/23/61 A W 12-78 3/26/92 N W 81-69 11/19/01 N W 80-79 3/20/04 N W 90-62 11/16/05 H W 93-40	12/27/71 N L 74-7 SAN DIEGO STATE Duke leads 3-0 12/29/01 H W 92-7 3/22/15 N W 68-4 11/19/18 N W 90-6 SAMFORD Duke leads 1-0 2/9/24 W 38-7 SAN FRANCISCO Series tied 1-1 12/9/72 N L 68-7 1/26/93 H W 117-7 SAN JOSE STATE Duke leads 1-0 12/31/06 H W 70-1 SANTA CLARA Duke leads 3-0 12/26/70 H W 86-8 12/8/72 N W 69-6 12/29/12 H W 90-7 SETON HALL Duke leads 7-1 12/26/57 N W 69-6 2/23/61 A W 112-7 2/23/61 A W 12-7 3/26/92 N W 81-6 11/19/01 N W 80-7 3/26/04 N W 90-6 11/19/01 H W 93-4	12/27/71 N L 74-77 N DIEGO STATE ke leads 3-0 12/29/01 H W 92-79 3/22/15 N W 68-49 11/19/18 N W 90-64 MFORD ke leads 1-0 2/9/24 W 38-16 N FRANCISCO ries tied 1-1 12/9/72 N L 68-72 1/26/93 H W 117-73 N JOSE STATE ke leads 1-0 12/31/06 H W 70-51 NTA CLARA ke leads 3-0 12/26/70 H W 86-80 12/26/70 H W 90-77 TON HALL ke leads 7-1 12/29/12 H W 90-77 TON HALL ke leads 7-1 12/26/57 N W 69-65 2/27/71 A W 89-61 4/1/89 N L 78-95 3/26/92 N W 81-69 11/19/01 N W 80-79 3/20/04 N W 90-62 11/16/05 H W 93-40	12/27/71 N L 74-77 SAN DIEGO STATE Duke leads 3-0 12/29/01 H W 92-79 3/22/15 N W 68-49 11/19/18 N W 90-64 SAMFORD Duke leads 1-0 2/9/24 W 38-16 SAN FRANCISCO Series tied 1-1 12/9/72 N L 68-72 1/26/93 H W 117-73 SAN JOSE STATE Duke leads 1-0 12/31/06 H W 70-51 SANTA CLARA Duke leads 3-0 12/26/70 H W 86-80 12/28/72 N W 69-65 12/29/12 H W 90-77 SETON HALL Duke leads 7-1 12/26/57 N W 69-65 2/23/61 A W 112-78 2/27/71 A W 89-61 4/1/89 N L 78-95 3/26/92 N W 81-69 1/1/9/01 N W 80-79 3/26/92 N W 81-69 1/1/9/01 N W 80-79 3/26/92 N W 81-69 1/1/9/01 N W 80-79	12/27/71 N L 74-77 SAN DIEGO STATE buke leads 3-0 12/29/01 H W 92-75 3/22/15 N W 68-45 11/19/18 N W 90-64 SAMFORD buke leads 1-0 2/9/24 W 38-16 SAN FRANCISCO eries tied 1-1 12/9/72 N L 68-72 1/26/93 H W 117-73 SAN JOSE STATE buke leads 1-0 12/31/06 H W 70-5 SANTA CLARA buke leads 3-0 12/26/70 H W 86-80 12/28/72 N W 69-65 12/29/12 H W 90-77 SETON HALL buke leads 7-1 12/26/57 N W 69-65 2/23/61 A W 112-78 2/27/71 A W 89-6 1/1/901 N W 80-75 1/1/19/01 N W 80-75	12/27/71 N L 74-77 AN DIEGO STATE IAW lee leads 3-0 12/29/01 H W 92-79 ■ 3/22/15 N W 68-89 11/19/18 N W 90-64 AMFORD IAW lee leads 1-0 2/9/24 W 38-16 IAN FRANCISCO eries tied 1-1 12/9/72 N L 68-72 1/26/93 H W 117-73 IAN JOSE STATE IAW lee leads 1-0 12/31/06 H W 70-51 IANTA CLARA IAW lee leads 3-0 12/26/70 H W 86-80 12/28/72 N W 69-65 12/29/12 H W 90-77 IETON HALL IAW lee leads 7-1 12/26/57 N W 69-62 2/23/61 A W 112-78 2/27/71 A W 89-61 ■ 4/1/89 N L 78-95 ■ 3/26/92 N W 81-69 11/19/01 N W 80-79 ■ 3/20/04 N W 90-62	12/27/71 N L 74-77 SAN DIEGO STATE Duke leads 3-0 12/29/01 H W 92-79 3/22/15 N W 68-89 11/19/18 N W 90-64 SAMFORD Duke leads 1-0 2/9/24 W 38-16 SAN FRANCISCO Series tied 1-1 12/9/72 N L 68-72 1/26/93 H W 117-73 SAN JOSE STATE Duke leads 1-0 12/31/06 H W 70-51 SANTA CLARA Duke leads 3-0 12/26/70 H W 86-80 12/28/72 N W 69-65 12/29/12 H W 90-77 SETON HALL Duke leads 7-1 12/26/57 N W 69-62 2/23/61 A W 112-78 2/21/711 A W 89-61 4/1/89 N L 78-95 13/26/92 N W 81-69 11/19/01 N W 80-79 11/19/01 N W 80-79 3/26/92 N W 81-69 11/19/01 N W 80-79 3/26/92 N W 81-69 11/19/01 N W 80-79	12/27/71 N L 74-77 SAN DIEGO STATE Duke leads 3-0 12/29/01 H W 92-79 3/22/15 N W 68-49 11/19/18 N W 90-64 SAMFORD Duke leads 1-0 2/9/24 W 38-16 SAN FRANCISCO Series tied 1-1 12/9/72 N L 68-72 1/26/93 H W 117-73 SAN JOSE STATE Duke leads 1-0 12/31/06 H W 70-51 SANTA CLARA Duke leads 3-0 12/26/70 H W 86-80 12/28/72 N W 69-65 12/29/12 H W 90-77 SETON HALL Duke leads 7-1 12/26/57 N W 69-62 2/23/61 A W 112-78 2/27/71 A W 89-61 4/1/89 N L 78-95 13/26/92 N W 81-69 11/19/01 N W 80-79 3/20/04 N W 90-62	12/27/71 N L 74-77 SAN DIEGO STATE Duke leads 3-0 12/29/01 H W 92-79 3/22/15 N W 68-49 11/19/18 N W 90-64 SAMFORD Duke leads 1-0 2/9/24 W 38-16 SAN FRANCISCO Series tied 1-1 12/9/72 N L 68-72 1/26/93 H W 117-73 SAN JOSE STATE Duke leads 1-0 12/31/06 H W 70-51 SANTA CLARA Duke leads 3-0 12/26/70 H W 86-80 12/8/72 N W 69-65 12/29/12 H W 90-77 SETON HALL Duke leads 7-1 12/26/57 N W 69-62 2/23/61 A W 112-78 2/27/71 A W 89-61 4/1/89 N L 78-95 3/26/92 N W 81-69 11/19/01 N W 80-79	12/27/71 N L 74-77 SAN DIEGO STATE Duke leads 3-0 12/29/01 H W 92-79 3/22/15 N W 68-49 11/19/18 N W 90-64 SAMFORD Duke leads 1-0 2/9/24 W 38-16 SAN FRANCISCO Series tied 1-1 12/9/72 N L 68-72 1/26/93 H W 117-73 SAN JOSE STATE Duke leads 1-0 12/31/06 H W 70-51 SANTA CLARA Duke leads 3-0 12/26/70 H W 86-80 12/28/72 N W 69-65 12/29/12 H W 90-77 SETON HALL Duke leads 7-1 12/26/57 N W 69-62 2/23/61 A W 112-78 2/27/711 A W 89-61 4/1/89 N L 78-95 3/26/92 N W 81-69	12/27/71 N L 74-77 SAN DIEGO STATE Duke leads 3-0 12/29/01 H W 92-79 3/22/15 N W 68-49 11/19/18 N W 90-64 SAMFORD Duke leads 1-0 2/9/24 W 38-16 SAN FRANCISCO Series tied 1-1 12/9/72 N L 68-72 1/26/93 H W 117-73 SAN JOSE STATE Duke leads 1-0 12/31/06 H W 70-51 SANTA CLARA Duke leads 3-0 12/26/70 H W 86-80 12/8/72 N W 69-65 12/29/12 H W 90-77 SETON HALL Duke leads 7-1 12/26/57 N W 69-62 2/23/61 A W 112-78 2/21/71 A W 89-61
12/27/71 N L 74-77 SAN DIEGO STATE Duke leads 3-0 12/29/01 H W 92-79 3/22/15 N W 68-49 11/19/18 N W 90-64 SAMFORD Duke leads 1-0 2/9/24 W 38-16 SAN FRANCISCO Series tied 1-1 12/9/72 N L 68-72 1/26/93 H W 117-73 SAN JOSE STATE Duke leads 1-0 12/31/06 H W 70-51 SANTA CLARA Duke leads 3-0 12/26/70 H W 86-80 12/8/72 N W 69-65 12/29/12 H W 90-77 SETON HALL Duke leads 7-1 12/26/57 N W 69-62 2/23/61 A W 112-78 2/27/71 A W 89-61 ■ 4/1/89 N L 78-95 ■ 3/26/92 N W 81-69 11/19/01 N W 80-79 ■ 3/20/04 N W 90-62 11/16/05 H W 93-40	12/27/71 N L 74-7 SAN DIEGO STATE Duke leads 3-0 12/29/01 H W 92-7 3/22/15 N W 68-4 11/19/18 N W 90-6 SAMFORD Duke leads 1-0 2/9/24 W 38-1 SAN FRANCISCO Series tied 1-1 12/9/72 N L 68-7 1/26/93 H W 117-7 SAN JOSE STATE Duke leads 1-0 12/31/06 H W 70-9 SANTA CLARA Duke leads 3-0 12/26/70 H W 86-8 12/8/72 N W 69-6 12/29/12 H W 90-7 SETON HALL Duke leads 7-1 12/26/57 N W 69-6 2/23/61 A W 112-7 2/27/71 A W 89-9 3/26/92 N W 81-6 11/19/01 N W 80-7 3/20/04 N W 90-6 11/16/05 H W 93-4 SIENA	12/27/71 N L 74-77 N DIEGO STATE ke leads 3-0 12/29/01 H W 92-79 3/22/15 N W 68-49 11/19/18 N W 90-64 MFORD ke leads 1-0 2/9/24 W 38-16 N FRANCISCO ries tied 1-1 12/9/72 N L 68-72 11/26/93 H W 117-73 N JOSE STATE ke leads 1-0 12/31/06 H W 70-51 NTA CLARA ke leads 3-0 12/26/70 H W 86-80 12/26/70 H W 90-62 12/29/12 H W 90-77 TON HALL ke leads 7-1 12/26/57 N W 69-65 2/23/61 A W 112-78 2/23/61 A W 112-78 2/23/61 A W 12-78 3/26/92 N W 81-69 11/19/01 N W 80-79 3/20/04 N W 90-62 11/16/05 H W 93-40	12/27/71 N L 74-7 SAN DIEGO STATE Duke leads 3-0 12/29/01 H W 92-7 ■ 3/22/15 N W 68-4 11/19/18 N W 90-6 SAMFORD Duke leads 1-0 2/9/24 W 38-7 SAN FRANCISCO Series tied 1-1 12/9/72 N L 68-7 1/26/93 H W 117-7 SAN JOSE STATE Duke leads 1-0 12/31/06 H W 70-1 SANTA CLARA Duke leads 3-0 12/26/70 H W 86-8 12/8/72 N W 69-6 12/29/12 H W 90-7 SETON HALL Duke leads 7-1 12/26/57 N W 69-6 12/27/71 A W 89-9 ■ 3/26/92 N W 81-6 11/19/01 N W 90-6 11/19/01 N W 90-6 11/16/05 H W 93-4	12/27/71 N L 74-77 N DIEGO STATE ke leads 3-0 12/29/01 H W 92-79 3/22/15 N W 68-49 11/19/18 N W 90-64 MFORD ke leads 1-0 2/9/24 W 38-16 N FRANCISCO ries tied 1-1 12/9/72 N L 68-72 1/26/93 H W 117-73 N JOSE STATE ke leads 1-0 12/31/06 H W 70-51 NTA CLARA ke leads 3-0 12/26/70 H W 86-80 12/26/70 H W 90-77 TON HALL ke leads 7-1 12/29/12 H W 90-77 TON HALL ke leads 7-1 12/26/57 N W 69-65 2/27/71 A W 89-61 4/1/89 N L 78-95 3/26/92 N W 81-69 11/19/01 N W 80-79 3/20/04 N W 90-62 11/16/05 H W 93-40	12/27/71 N L 74-77 SAN DIEGO STATE Duke leads 3-0 12/29/01 H W 92-79 3/22/15 N W 68-49 11/19/18 N W 90-64 SAMFORD Duke leads 1-0 2/9/24 W 38-16 SAN FRANCISCO Series tied 1-1 12/9/72 N L 68-72 1/26/93 H W 117-73 SAN JOSE STATE Duke leads 1-0 12/31/06 H W 70-51 SANTA CLARA Duke leads 3-0 12/26/70 H W 86-80 12/28/72 N W 69-65 12/29/12 H W 90-77 SETON HALL Duke leads 7-1 12/26/57 N W 69-65 2/23/61 A W 112-78 2/27/71 A W 89-61 4/1/89 N L 78-95 3/26/92 N W 81-69 1/1/9/01 N W 80-79 3/26/92 N W 81-69 1/1/9/01 N W 80-79 3/26/92 N W 81-69 1/1/9/01 N W 80-79	12/27/71 N L 74-77 SAN DIEGO STATE buke leads 3-0 12/29/01 H W 92-75 3/22/15 N W 68-45 11/19/18 N W 90-64 SAMFORD buke leads 1-0 2/9/24 W 38-16 SAN FRANCISCO eries tied 1-1 12/9/72 N L 68-72 1/26/93 H W 117-73 SAN JOSE STATE buke leads 1-0 12/31/06 H W 70-5 SANTA CLARA buke leads 3-0 12/26/70 H W 86-80 12/28/72 N W 69-65 12/29/12 H W 90-77 SETON HALL buke leads 7-1 12/26/57 N W 69-65 2/23/61 A W 112-78 2/27/71 A W 89-6 1/1/901 N W 80-75 1/1/19/01 N W 80-75	12/27/71 N L 74-77 AN DIEGO STATE IAW lee leads 3-0 12/29/01 H W 92-79 ■ 3/22/15 N W 68-89 11/19/18 N W 90-64 AMFORD IAW lee leads 1-0 2/9/24 W 38-16 IAN FRANCISCO eries tied 1-1 12/9/72 N L 68-72 1/26/93 H W 117-73 IAN JOSE STATE IAW lee leads 1-0 12/31/06 H W 70-51 IANTA CLARA IAW lee leads 3-0 12/26/70 H W 86-80 12/28/72 N W 69-65 12/29/12 H W 90-77 IETON HALL IAW lee leads 7-1 12/26/57 N W 69-62 2/23/61 A W 112-78 2/27/71 A W 89-61 ■ 4/1/89 N L 78-95 ■ 3/26/92 N W 81-69 11/19/01 N W 80-79 ■ 3/20/04 N W 90-62	12/27/71 N L 74-77 SAN DIEGO STATE Duke leads 3-0 12/29/01 H W 92-79 3/22/15 N W 68-89 11/19/18 N W 90-64 SAMFORD Duke leads 1-0 2/9/24 W 38-16 SAN FRANCISCO Series tied 1-1 12/9/72 N L 68-72 1/26/93 H W 117-73 SAN JOSE STATE Duke leads 1-0 12/31/06 H W 70-51 SANTA CLARA Duke leads 3-0 12/26/70 H W 86-80 12/28/72 N W 69-65 12/29/12 H W 90-77 SETON HALL Duke leads 7-1 12/26/57 N W 69-62 2/23/61 A W 112-78 2/21/711 A W 89-61 4/1/89 N L 78-95 13/26/92 N W 81-69 11/19/01 N W 80-79 11/19/01 N W 80-79 3/26/92 N W 81-69 11/19/01 N W 80-79 3/26/92 N W 81-69 11/19/01 N W 80-79	12/27/71 N L 74-77 SAN DIEGO STATE Duke leads 3-0 12/29/01 H W 92-79 3/22/15 N W 68-49 11/19/18 N W 90-64 SAMFORD Duke leads 1-0 2/9/24 W 38-16 SAN FRANCISCO Series tied 1-1 12/9/72 N L 68-72 1/26/93 H W 117-73 SAN JOSE STATE Duke leads 1-0 12/31/06 H W 70-51 SANTA CLARA Duke leads 3-0 12/26/70 H W 86-80 12/28/72 N W 69-65 12/29/12 H W 90-77 SETON HALL Duke leads 7-1 12/26/57 N W 69-62 2/23/61 A W 112-78 2/27/71 A W 89-61 4/1/89 N L 78-95 13/26/92 N W 81-69 11/19/01 N W 80-79 3/20/04 N W 90-62	12/27/71 N L 74-77 SAN DIEGO STATE Duke leads 3-0 12/29/01 H W 92-79 3/22/15 N W 68-49 11/19/18 N W 90-64 SAMFORD Duke leads 1-0 2/9/24 W 38-16 SAN FRANCISCO Series tied 1-1 12/9/72 N L 68-72 1/26/93 H W 117-73 SAN JOSE STATE Duke leads 1-0 12/31/06 H W 70-51 SANTA CLARA Duke leads 3-0 12/26/70 H W 86-80 12/8/72 N W 69-65 12/29/12 H W 90-77 SETON HALL Duke leads 7-1 12/26/57 N W 69-62 2/23/61 A W 112-78 2/27/71 A W 89-61 4/1/89 N L 78-95 3/26/92 N W 81-69 11/19/01 N W 80-79	12/27/71 N L 74-77 SAN DIEGO STATE Duke leads 3-0 12/29/01 H W 92-79 3/22/15 N W 68-49 11/19/18 N W 90-64 SAMFORD Duke leads 1-0 2/9/24 W 38-16 SAN FRANCISCO Series tied 1-1 12/9/72 N L 68-72 1/26/93 H W 117-73 SAN JOSE STATE Duke leads 1-0 12/31/06 H W 70-51 SANTA CLARA Duke leads 3-0 12/26/70 H W 86-80 12/28/72 N W 69-65 12/29/12 H W 90-77 SETON HALL Duke leads 7-1 12/26/57 N W 69-62 2/23/61 A W 112-78 2/27/711 A W 89-61 4/1/89 N L 78-95 3/26/92 N W 81-69	12/27/71 N L 74-77 SAN DIEGO STATE Duke leads 3-0 12/29/01 H W 92-79 3/22/15 N W 68-49 11/19/18 N W 90-64 SAMFORD Duke leads 1-0 2/9/24 W 38-16 SAN FRANCISCO Series tied 1-1 12/9/72 N L 68-72 1/26/93 H W 117-73 SAN JOSE STATE Duke leads 1-0 12/31/06 H W 70-51 SANTA CLARA Duke leads 3-0 12/26/70 H W 86-80 12/8/72 N W 69-65 12/29/12 H W 90-77 SETON HALL Duke leads 7-1 12/26/57 N W 69-62 2/23/61 A W 112-78 2/21/71 A W 89-61
■ 3/18/68 N L 71-100 12/27/71 N L 74-77 SAN DIEGO STATE Duke leads 3-0 12/29/01 H W 92-79 ■ 3/22/15 N W 68-49 11/19/18 N W 90-64 SAMFORD Duke leads 1-0 2/9/24 W 38-16 SAN FRANCISCO Series tied 1-1 12/9/72 N L 68-72 1/26/93 H W 117-73 SAN JOSE STATE Duke leads 1-0 12/31/06 H W 70-51 SANTA CLARA Duke leads 3-0 12/26/70 H W 86-80 12/28/72 N W 69-65 12/29/12 H W 90-77 SETON HALL Duke leads 7-1 12/26/57 N W 69-62 2/23/61 A W 112-78 2/27/71 A W 89-61 ■ 4/1/89 N L 78-95 ■ 3/26/92 N W 81-69 11/16/05 H W 90-62 11/16/05 H W 93-40	■ 3/18/68 N L 71-10 12/27/71 N L 74-7 SAN DIEGO STATE Duke leads 3-0 12/29/01 H W 92-7 ■ 3/22/15 N W 68-4 11/19/18 N W 90-6 SAMFORD Duke leads 1-0 2/9/24 W 38-1 SAN FRANCISCO Series tied 1-1 12/9/72 N L 68-7 1/26/93 H W 117-7 SAN JOSE STATE Duke leads 1-0 12/31/06 H W 70-1 SANTA CLARA Duke leads 3-0 12/26/70 H W 86-8 12/8/72 N W 69-6 12/29/12 H W 90-7 SETON HALL Duke leads 7-1 12/26/57 N W 69-6 2/23/61 A W 112-7 2/27/71 A W 89-6 1/1/18/9 N L 78-9 ■ 3/26/92 N W 81-6 11/19/01 N W 80-7 ■ 3/20/04 N W 90-6 11/16/05 H W 93-4 SIENA	3/18/68 N L 71-100 12/27/71 N L 74-77 N DIEGO STATE ke leads 3-0 12/29/01 H W 92-79 3/22/15 N W 68-49 11/19/18 N W 90-64 MFORD ke leads 1-0 2/9/24 W 38-16 N FRANCISCO rises tied 1-1 12/9/72 N L 68-72 1/26/93 H W 117-73 N JOSE STATE ke leads 1-0 12/31/06 H W 70-51 NTA CLARA ke leads 3-0 12/26/70 H W 86-80 12/26/70 H W 90-65 12/29/12 H W 90-77 TON HALL ke leads 7-1 12/26/57 N W 69-62 2/23/61 A W 112-78 2/27/71 A W 89-61 4/1/89 N L 78-95 3/26/92 N W 81-69 11/19/01 N W 80-79 3/20/04 N W 90-62 11/16/05 H W 93-40 ENA	■ 3/18/68 N L 71-10 12/27/71 N L 74-7 SAN DIEGO STATE Duke leads 3-0 12/29/01 H W 92-7 ■ 3/22/15 N W 68-4 11/19/18 N W 90-6 SAMFORD Duke leads 1-0 2/9/24 W 38-1 SAN FRANCISCO Series tied 1-1 12/9/72 N L 68-7 1/26/93 H W 117-7 SAN JOSE STATE Duke leads 1-0 12/31/06 H W 70-1 SANTA CLARA Duke leads 3-0 12/26/70 H W 86-8 12/8/72 N W 69-6 12/8/72 N W 69-6 12/29/12 H W 90-7 SETON HALL Duke leads 7-1 12/26/57 N W 69-6 2/23/61 A W 112-7 2/23/61 A W 112-7 2/23/61 A W 112-7 2/23/61 A W 112-7 3/26/92 N W 81-6 11/19/01 N W 80-7 ■ 3/26/92 N W 81-6 11/19/01 N W 90-6 11/19/01 N W 90-6 11/16/05 H W 93-4	3/18/68 N L 71-100 12/27/71 N L 74-77 N DIEGO STATE ke leads 3-0 12/29/01 H W 92-79 3/22/15 N W 68-49 11/19/18 N W 90-64 MFORD ke leads 1-0 2/9/24 W 38-16 N FRANCISCO ries tied 1-1 12/9/72 N L 68-72 1/26/93 H W 117-73 N JOSE STATE ke leads 1-0 12/31/06 H W 70-51 NTA CLARA ke leads 3-0 12/26/70 H W 86-80 12/28/72 N W 69-65 12/29/12 H W 90-77 TON HALL ke leads 7-1 12/26/57 N W 69-62 2/23/61 A W 112-78 2/27/71 A W 89-61 4/1/89 N L 78-95 3/26/92 N W 81-69 11/19/01 N W 80-79 3/20/04 N W 90-62 11/16/05 H W 93-40	■ 3/18/68 N L 71-100 12/27/71 N L 74-77 SAN DIEGO STATE Duke leads 3-0 12/29/01 H W 92-79 ■ 3/22/15 N W 68-49 11/19/18 N W 90-64 SAMFORD Duke leads 1-0 2/9/24 W 38-16 SAN FRANCISCO Series tied 1-1 12/9/72 N L 68-72 11/26/93 H W 117-73 SAN JOSE STATE Duke leads 1-0 12/31/06 H W 70-51 SANTA CLARA Duke leads 3-0 12/26/70 H W 86-80 12/8/72 N W 69-65 12/29/12 H W 90-77 SETON HALL Duke leads 7-1 12/26/57 N W 69-65 2/2/3/61 A W 112-78 2/27/71 A W 89-61 ■ 4/1/89 N L 78-95 ■ 3/26/92 N W 81-69 ■ 3/26/92 N W 81-69 ■ 3/26/92 N W 80-79 ■ 3/20/04 N W 90-62	■ 3/18/68 N L 71-100 12/27/71 N L 74-77 SAN DIEGO STATE Duke leads 3-0 12/29/01 H W 92-75 ■ 3/22/15 N W 68-49 11/19/18 N W 90-64 SAN FRANCISCO eries tied 1-1 12/9/72 N L 68-72 11/26/93 H W 117-73 SAN JOSE STATE Duke leads 1-0 12/31/06 H W 70-5 SANTA CLARA Duke leads 3-0 12/26/70 H W 86-80 12/28/72 N W 69-65 12/29/12 H W 90-77 SETON HALL Duke leads 7-1 12/26/57 N W 69-62 2/23/61 A W 112-78 2/27/71 A W 89-6 ■ 4/1/89 N L 78-95 ■ 3/26/92 N W 81-65 11/19/01 N W 80-75 ■ 3/20/04 N W 90-62	■ 3/18/68 N L 71-100 12/27/71 N L 74-77 AN DIEGO STATE Luke leads 3-0 12/29/01 H W 92-79 13/22/15 N W 68-49 11/19/18 N W 90-64 AMFORD Luke leads 1-0 2/9/24 W 38-16 AN FRANCISCO eries tied 1-1 12/9/72 N L 68-72 11/26/93 H W 117-73 AN JOSE STATE Luke leads 1-0 12/31/06 H W 70-51 ANTA CLARA Luke leads 3-0 12/26/70 H W 86-80 12/26/70 H W 90-77 ETON HALL Luke leads 7-1 12/26/57 N W 69-62 2/23/61 A W 112-78 2/27/71 A W 89-61 1/2/89 N L 78-95 1/2/17/10 N W 80-79 1/2/19/01 N W 80-79 1/2/19/01 N W 80-79 1/2/19/01 N W 80-79 1/2/19/01 N W 80-79 1/2/004 N W 90-62	■ 3/18/68 N L 71-100 12/27/71 N L 74-77 SAN DIEGO STATE Duke leads 3-0 12/29/01 H W 92-79 ■ 3/22/15 N W 68-49 11/19/18 N W 90-64 SAN FRANCISCO Series tied 1-1 12/972 N L 68-72 11/26/93 H W 117-73 SAN JOSE STATE Duke leads 1-0 12/31/06 H W 70-51 SANTA CLARA Duke leads 3-0 12/26/70 H W 86-80 12/28/72 N W 69-65 12/29/12 H W 90-77 SETON HALL Duke leads 7-1 12/26/57 N W 69-62 2/23/61 A W 112-78 2/21/71 A W 89-61 ■ 4/1/89 N L 78-95 ■ 3/26/92 N W 81-69 11/19/01 N W 80-79 ■ 3/26/92 N W 81-69 ■ 1/19/01 N W 80-79 ■ 3/26/92 N W 80-79 ■ 3/26/92 N W 81-69 11/19/01 N W 80-79 ■ 3/26/92 N W 80-79 ■ 3/20/04 N W 90-62	■ 3/18/68 N L 71-100 12/27/71 N L 74-77 SAN DIEGO STATE Duke leads 3-0 12/29/01 H W 92-79 ■ 3/22/15 N W 68-49 11/19/18 N W 90-64 SAMFORD Duke leads 1-0 2/9/24 W 38-16 SAN FRANCISCO Series tied 1-1 12/9/72 N L 68-72 1/26/93 H W 117-73 SAN JOSE STATE Duke leads 1-0 12/31/06 H W 70-51 SANTA CLARA Duke leads 3-0 12/26/70 H W 86-80 12/8/72 N W 69-65 12/29/12 H W 90-77 SETON HALL Duke leads 7-1 12/26/57 N W 69-62 2/23/61 A W 112-78 2/27/71 A W 89-61 ■ 4/1/89 N L 78-95 13/26/92 N W 81-69 11/19/01 N W 80-79 ■ 3/26/92 N W 81-69 11/19/01 N W 80-79 ■ 3/20/04 N W 90-62	■ 3/18/68 N L 71-100 12/27/71 N L 74-77 SAN DIEGO STATE Duke leads 3-0 12/29/01 H W 92-79 ■ 3/22/15 N W 68-49 11/19/18 N W 90-64 SAMFORD Duke leads 1-0 2/9/24 W 38-16 SAN FRANCISCO Series tied 1-1 12/9/72 N L 68-72 1/26/93 H W 117-73 SAN JOSE STATE Duke leads 1-0 12/31/06 H W 70-51 SANTA CLARA Duke leads 3-0 12/26/70 H W 86-80 12/8/72 N W 69-65 12/29/12 H W 90-77 SETON HALL Duke leads 7-1 12/26/57 N W 69-62 2/23/61 A W 112-78 2/27/71 A W 89-61 ■ 4/1/89 N L 78-95 ■ 3/26/92 N W 81-69 11/19/01 N W 80-79	■ 3/18/68 N L 71-100 12/27/71 N L 74-77 SAN DIEGO STATE Duke leads 3-0 12/29/01 H W 92-79 ■ 3/22/15 N W 68-49 11/19/18 N W 90-64 SAMFORD Duke leads 1-0 2/9/24 W 38-16 SAN FRANCISCO Series tied 1-1 12/9/72 N L 68-72 1/26/93 H W 117-73 SAN JOSE STATE Duke leads 1-0 12/31/06 H W 70-51 SANTA CLARA Duke leads 3-0 12/26/70 H W 86-80 12/8/72 N W 69-65 12/29/12 H W 90-77 SETON HALL Duke leads 7-1 12/26/57 N W 69-62 2/23/61 A W 112-78 2/27/71 A W 89-61 ■ 4//89 N L 78-95 ■ 3/26/92 N W 81-69	■ 3/18/68 N L 71-100 12/27/71 N L 74-77 SAN DIEGO STATE Duke leads 3-0 12/29/01 H W 92-79 ■ 3/22/15 N W 68-49 11/19/18 N W 90-64 SAMFORD Duke leads 1-0 2/9/24 W 38-16 SAN FRANCISCO Series tied 1-1 12/9/72 N L 68-72 1/26/93 H W 117-73 SAN JOSE STATE Duke leads 1-0 12/31/06 H W 70-51 SANTA CLARA Duke leads 3-0 12/26/70 H W 86-80 12/8/72 N W 69-65 12/29/12 H W 90-77 SETON HALL Duke leads 7-1 12/26/57 N W 69-62 2/23/61 A W 112-78 2/27/71 A W 89-61
■ 3/18/68 N L 71-100 12/27/71 N L 74-77 SAN DIEGO STATE Duke leads 3-0 12/29/01 H W 92-79 ■ 3/22/15 N W 68-49 11/19/18 N W 90-64 SAMFORD Duke leads 1-0 2/9/24 W 38-16 SAN FRANCISCO Series tied 1-1 12/9/72 N L 68-72 1/26/93 H W 117-73 SAN JOSE STATE Duke leads 1-0 12/31/06 H W 70-51 SANTA CLARA Duke leads 3-0 12/26/70 H W 86-80 12/28/72 N W 69-65 12/29/12 H W 90-77 SETON HALL Duke leads 7-1 12/26/57 N W 69-62 2/23/61 A W 112-78 2/27/71 A W 89-61 ■ 4/1/89 N L 78-95 ■ 3/26/92 N W 81-69 11/16/05 H W 90-62 11/16/05 H W 93-40	■ 3/18/68 N L 71-10 12/27/71 N L 74-7 SAN DIEGO STATE Duke leads 3-0 12/29/01 H W 92-7 ■ 3/22/15 N W 68-4 11/19/18 N W 90-6 SAMFORD Duke leads 1-0 2/9/24 W 38-1 SAN FRANCISCO Series tied 1-1 12/9/72 N L 68-7 1/26/93 H W 117-7 SAN JOSE STATE Duke leads 1-0 12/31/06 H W 70-1 SANTA CLARA Duke leads 3-0 12/26/70 H W 86-8 12/8/72 N W 69-6 12/29/12 H W 90-7 SETON HALL Duke leads 7-1 12/26/57 N W 69-6 2/23/61 A W 112-7 2/27/71 A W 89-6 1/1/18/9 N L 78-9 ■ 3/26/92 N W 81-6 11/19/01 N W 80-7 ■ 3/20/04 N W 90-6 11/16/05 H W 93-4 SIENA	3/18/68 N L 71-100 12/27/71 N L 74-77 N DIEGO STATE ke leads 3-0 12/29/01 H W 92-79 3/22/15 N W 68-49 11/19/18 N W 90-64 MFORD ke leads 1-0 2/9/24 W 38-16 N FRANCISCO rises tied 1-1 12/9/72 N L 68-72 1/26/93 H W 117-73 N JOSE STATE ke leads 1-0 12/31/06 H W 70-51 NTA CLARA ke leads 3-0 12/26/70 H W 86-80 12/26/70 H W 90-65 12/29/12 H W 90-77 TON HALL ke leads 7-1 12/26/57 N W 69-62 2/23/61 A W 112-78 2/27/71 A W 89-61 4/1/89 N L 78-95 3/26/92 N W 81-69 11/19/01 N W 80-79 3/20/04 N W 90-62 11/16/05 H W 93-40 ENA	12/27/71 N L 74-7 SAN DIEGO STATE Duke leads 3-0 12/29/01 H W 92-7 3/22/15 N W 68-4 11/19/18 N W 90-6 SAMFORD Duke leads 1-0 2/9/24 W 38-7 SAN FRANCISCO Series tied 1-1 12/9/72 N L 68-7 1/26/93 H W 117-7 SAN JOSE STATE Duke leads 1-0 12/31/06 H W 70-1 SANTA CLARA Duke leads 3-0 12/26/70 H W 86-8 12/8/72 N W 69-6 12/29/12 H W 90-7 SETON HALL Duke leads 7-1 12/26/57 N W 69-6 2/23/61 A W 112-7 2/23/61 A W 12-7 3/26/92 N W 81-6 11/19/01 N W 80-7 3/26/04 N W 90-6 11/19/01 H W 93-4	3/18/68 N L 71-100 12/27/71 N L 74-77 N DIEGO STATE ke leads 3-0 12/29/01 H W 92-79 3/22/15 N W 68-49 11/19/18 N W 90-64 MFORD ke leads 1-0 2/9/24 W 38-16 N FRANCISCO ries tied 1-1 12/9/72 N L 68-72 1/26/93 H W 117-73 N JOSE STATE ke leads 1-0 12/31/06 H W 70-51 NTA CLARA ke leads 3-0 12/26/70 H W 86-80 12/28/72 N W 69-65 12/29/12 H W 90-77 TON HALL ke leads 7-1 12/26/57 N W 69-62 2/23/61 A W 112-78 2/27/71 A W 89-61 4/1/89 N L 78-95 3/26/92 N W 81-69 11/19/01 N W 80-79 3/20/04 N W 90-62 11/16/05 H W 93-40	■ 3/18/68 N L 71-100 12/27/71 N L 74-77 SAN DIEGO STATE Duke leads 3-0 12/29/01 H W 92-79 ■ 3/22/15 N W 68-49 11/19/18 N W 90-64 SAMFORD Duke leads 1-0 2/9/24 W 38-16 SAN FRANCISCO Series tied 1-1 12/9/72 N L 68-72 11/26/93 H W 117-73 SAN JOSE STATE Duke leads 1-0 12/31/06 H W 70-51 SANTA CLARA Duke leads 3-0 12/26/70 H W 86-80 12/8/72 N W 69-65 12/29/12 H W 90-77 SETON HALL Duke leads 7-1 12/26/57 N W 69-65 2/2/3/61 A W 112-78 2/27/71 A W 89-61 ■ 4/1/89 N L 78-95 ■ 3/26/92 N W 81-69 ■ 3/26/92 N W 81-69 ■ 3/26/92 N W 80-79 ■ 3/20/04 N W 90-62	■ 3/18/68 N L 71-100 12/27/71 N L 74-77 SAN DIEGO STATE Duke leads 3-0 12/29/01 H W 92-75 ■ 3/22/15 N W 68-49 11/19/18 N W 90-64 SAN FRANCISCO eries tied 1-1 12/9/72 N L 68-72 11/26/93 H W 117-73 SAN JOSE STATE Duke leads 1-0 12/31/06 H W 70-5 SANTA CLARA Duke leads 3-0 12/26/70 H W 86-80 12/28/72 N W 69-65 12/29/12 H W 90-77 SETON HALL Duke leads 7-1 12/26/57 N W 69-62 2/23/61 A W 112-78 2/27/71 A W 89-6 ■ 4/1/89 N L 78-95 ■ 3/26/92 N W 81-65 11/19/01 N W 80-75 ■ 3/20/04 N W 90-62	■ 3/18/68 N L 71-100 12/27/71 N L 74-77 AN DIEGO STATE Luke leads 3-0 12/29/01 H W 92-79 13/22/15 N W 68-49 11/19/18 N W 90-64 AMFORD Luke leads 1-0 2/9/24 W 38-16 AN FRANCISCO eries tied 1-1 12/9/72 N L 68-72 11/26/93 H W 117-73 AN JOSE STATE Luke leads 1-0 12/31/06 H W 70-51 ANTA CLARA Luke leads 3-0 12/26/70 H W 86-80 12/26/70 H W 90-77 ETON HALL Luke leads 7-1 12/26/57 N W 69-62 2/23/61 A W 112-78 2/27/71 A W 89-61 1/2/89 N L 78-95 1/2/17/10 N W 80-79 1/2/19/01 N W 80-79 1/2/19/01 N W 80-79 1/2/19/01 N W 80-79 1/2/19/01 N W 80-79 1/2/004 N W 90-62	■ 3/18/68 N L 71-100 12/27/71 N L 74-77 SAN DIEGO STATE Duke leads 3-0 12/29/01 H W 92-79 ■ 3/22/15 N W 68-49 11/19/18 N W 90-64 SAN FRANCISCO Series tied 1-1 12/972 N L 68-72 11/26/93 H W 117-73 SAN JOSE STATE Duke leads 1-0 12/31/06 H W 70-51 SANTA CLARA Duke leads 3-0 12/26/70 H W 86-80 12/28/72 N W 69-65 12/29/12 H W 90-77 SETON HALL Duke leads 7-1 12/26/57 N W 69-62 2/23/61 A W 112-78 2/21/71 A W 89-61 ■ 4/1/89 N L 78-95 ■ 3/26/92 N W 81-69 11/19/01 N W 80-79 ■ 3/26/92 N W 81-69 ■ 1/19/01 N W 80-79 ■ 3/26/92 N W 80-79 ■ 3/26/92 N W 81-69 11/19/01 N W 80-79 ■ 3/26/92 N W 80-79 ■ 3/20/04 N W 90-62	■ 3/18/68 N L 71-100 12/27/71 N L 74-77 SAN DIEGO STATE Duke leads 3-0 12/29/01 H W 92-79 ■ 3/22/15 N W 68-49 11/19/18 N W 90-64 SAMFORD Duke leads 1-0 2/9/24 W 38-16 SAN FRANCISCO Series tied 1-1 12/9/72 N L 68-72 1/26/93 H W 117-73 SAN JOSE STATE Duke leads 1-0 12/31/06 H W 70-51 SANTA CLARA Duke leads 3-0 12/26/70 H W 86-80 12/8/72 N W 69-65 12/29/12 H W 90-77 SETON HALL Duke leads 7-1 12/26/57 N W 69-62 2/23/61 A W 112-78 2/27/71 A W 89-61 ■ 4/1/89 N L 78-95 13/26/92 N W 81-69 11/19/01 N W 80-79 ■ 3/26/92 N W 81-69 11/19/01 N W 80-79 ■ 3/20/04 N W 90-62	■ 3/18/68 N L 71-100 12/27/71 N L 74-77 SAN DIEGO STATE Duke leads 3-0 12/29/01 H W 92-79 ■ 3/22/15 N W 68-49 11/19/18 N W 90-64 SAMFORD Duke leads 1-0 2/9/24 W 38-16 SAN FRANCISCO Series tied 1-1 12/9/72 N L 68-72 1/26/93 H W 117-73 SAN JOSE STATE Duke leads 1-0 12/31/06 H W 70-51 SANTA CLARA Duke leads 3-0 12/26/70 H W 86-80 12/8/72 N W 69-65 12/29/12 H W 90-77 SETON HALL Duke leads 7-1 12/26/57 N W 69-62 2/23/61 A W 112-78 2/27/71 A W 89-61 ■ 4/1/89 N L 78-95 ■ 3/26/92 N W 81-69 11/19/01 N W 80-79	■ 3/18/68 N L 71-100 12/27/71 N L 74-77 SAN DIEGO STATE Duke leads 3-0 12/29/01 H W 92-79 ■ 3/22/15 N W 68-49 11/19/18 N W 90-64 SAMFORD Duke leads 1-0 2/9/24 W 38-16 SAN FRANCISCO Series tied 1-1 12/9/72 N L 68-72 1/26/93 H W 117-73 SAN JOSE STATE Duke leads 1-0 12/31/06 H W 70-51 SANTA CLARA Duke leads 3-0 12/26/70 H W 86-80 12/8/72 N W 69-65 12/29/12 H W 90-77 SETON HALL Duke leads 7-1 12/26/57 N W 69-62 2/23/61 A W 112-78 2/27/71 A W 89-61 ■ 4//89 N L 78-95 ■ 3/26/92 N W 81-69	■ 3/18/68 N L 71-100 12/27/71 N L 74-77 SAN DIEGO STATE Duke leads 3-0 12/29/01 H W 92-79 ■ 3/22/15 N W 68-49 11/19/18 N W 90-64 SAMFORD Duke leads 1-0 2/9/24 W 38-16 SAN FRANCISCO Series tied 1-1 12/9/72 N L 68-72 1/26/93 H W 117-73 SAN JOSE STATE Duke leads 1-0 12/31/06 H W 70-51 SANTA CLARA Duke leads 3-0 12/26/70 H W 86-80 12/8/72 N W 69-65 12/29/12 H W 90-77 SETON HALL Duke leads 7-1 12/26/57 N W 69-62 2/23/61 A W 112-78 2/27/71 A W 89-61

	LINA		
Duke leads 57-			
1914	Н	W	46-13
1/13/21	Н	W	40-12
1/13/22	Н	W	41-25
1924		L	19-36
1924		W	43-24
1926 1/12/28		W	36-22 39-32
1929		W	45-35
1929		W	44-39
1930		W	33-26
1931		W	44-16
2/18/33	Α	L	23-46
2/26/33	N	L	21-33
2/20/34	Н	L	23-28
12/17/34	Α	L	23-24
2/21/35	Н	W	37-34
12/17/36	Α	W	45-35
1/7/37	Н	W	52-24
12/15/37	Α	L	26-32
1/12/38	Н	W	42-34
3/1/41	N.	W	53-30
2/4/44	H	W	46-40
1/2/46	A	W	52-36
1/23/46	H N	W	55-33 54-56
3/6/47		W	63-48
3/3/48 12/20/49	N A	L	
1/17/50	A H	W	44-54 79-60
3/2/50	N	W	53-41
1/11/51	H	W	60-58
1/30/51	A		62-82
2/23/52	A	W	96-82
1/7/53	A	W	76-67
2/21/53	H	W	98-68
1/4/54	Α	W	89-69
2/23/54	Н	W	89-55
12/10/54	Н	W	95-55
1/12/55	Α	W	82-64
▲ 3/3/55	N	W	83-67
12/9/55	Н	W	82-68
1/10/56	Α	W	63-52
12/5/56	N	W	104-76
2/23/57	Н	W	94-81
▲ 3/7/57	N	L	81-84
12/17/57	A	L	51-62
2/3/58	H	W	61-49
12/15/58	H	W	68-61
2/3/59	Α_	W	80-72
12/12/59	A	W	72-70
1/30/60	H	W	79-65
▲ 3/3/60	N	W	82-69
12/12/60	H	W	107-79
1/31/61	A	W	107-94
▲ 3/3/61 12/13/61	N A	W	92-75 76-69
1/30/62	H	W	89-73
12/4/62	H	W	95-63
1/29/63	A	W	88-70
12/16/63	Ā	W	77-70
1/30/64	Н	W	80-67
12/12/64	Н.	W	111-72
2/17/65	A	W	87-59
▲ 3/4/65	N	W	62-60
12/6/65	A	L	71-73
2/14/66	Н	W	41-38
▲ 3/10/67	N	W	69-66
1/30/68	Α	L	80-83
2/24/68	Н	L	50-56
2/1/69	Α	L	57-64
2/8/69	Н	L	72-82
▲ 3/7/69	N	W	68-59
1/31/70	Н	L	55-67
2/14/70	Α	L	65-82
12/12/70	Α	L	78-98
2/1/71	Н	W	82-71
11/20/01	N	W	81-56
	N	L	81-88

SOUTH CAROLI	NΔ	TATF	
Duke leads 7-0	iin S	· · AIL	
■ 3/16/89	N	W	90-6
12/6/93	Н	W	97-6
1/2/95	Н	W	107-6
12/4/95	Н	W	84-6
1/2/97	Н	W	104-5
12/1/97	Н	W	98-4
11/21/98	Н	W	120-5
SOUTH DAKOTA	١		
Duke leads 1-0			
12/2/17	Н	W	96-8
SOUTH FLORID	A		
Duke leads 3-0		147	05.0
1/11/75	H	W	95-8
12/2/80	A	W	83-7
12/5/83	Н	W	95-6
SOUTHERN			
Duke leads 2-0 ■ 3/16/06	N	W	70-5
11/17/17	H	W	78-6
SOUTHERN CA	LIF0	RNIA	
Duke leads 4-2			
12/29/52	N	L	69-8
12/10/77 (OT)	A	L	81-8
12/13/78	Н	W	79-6
12/29/84	N	W	75-7
11/27/99	N	W	81-6
■ 3/24/01	N	W	79-6
SOUTHERN ILL	INOI	S	
Duke leads 3-1 ■ 3/13/67	N	L	63-7
2/8/68	N	W	78-5
■ 3/18/93	N	W	105-7
11/20/08	N	W	83-5
SMU Duke leads 3-1			
12/8/77	A	W	91-6
11/27/78	H	W	86-8
12/28/83	N N	L	
		W	76-78 94-79
■ 3/19/88	N	VV	94-1
STANFORD			
Duke trails 1-2	N1	1	70.0
11/11/99 <i>(OT)</i>	N N	L	79-8
	IVI	L	83-8
12/21/00		W	
12/21/00 11/22/14	N	W	10-5
12/21/00 11/22/14 STEPHEN F. AU Duke trails 0-1	N STIN		
12/21/00 11/22/14 STEPHEN F. AU	N		
12/21/00 11/22/14 STEPHEN F. AU Duke trails 0-1 11/26/19 (0T) STETSON	N STIN		
12/21/00 11/22/14 STEPHEN F. AU Duke trails 0-1 11/26/19 (0T) STETSON Duke leads 10-2	N STIN	L	83-8
12/21/00 11/22/14 STEPHEN F. AU Duke trails 0-1 11/26/19 (0T) STETSON Duke leads 10-2 1917	N STIN H	L	83-8
12/21/00 11/22/14 STEPHEN F. AU Duke trails 0-1 11/26/19 (0T) STETSON Duke leads 10-2 1917 11/29/80	N STIN H	L W	83-8 37-4 67-4
12/21/00 11/22/14 STEPHEN F. AU Duke trails 0-1 11/26/19 (0T) STETSON Duke leads 10-2 1917 11/29/80 2/10/82	N STIN H	L W L	37-4 67-4' 81-8
12/21/00 11/22/14 STEPHEN F. AU Duke trails 0-1 11/26/19 (0T) STETSON Duke leads 10-2 1917 11/29/80 2/10/82 2/16/83	N STIN H	L W L	37-4: 67-4: 81-8: 89-8:
12/21/00 11/22/14 STEPHEN F. AU Duke trails 0-1 11/26/19 (0T) STETSON Duke leads 10-2 1917 11/29/80 2/10/82 2/16/83 2/15/84	N STIN H A H A	L W L W	37-4 67-4' 81-8i 89-8i 80-6'
12/21/00 11/22/14 STEPHEN F. AU Duke trails 0-1 11/26/19 (07) STETSON Duke leads 10-2 19/7 11/29/80 2/10/82 2/16/83 2/15/84 2/13/85	N STIN H A A H A A H	L W L W	37-4 67-4 81-8 89-8 80-6 94-5
12/21/00 11/22/14 STEPHEN F. AU Duke trails 0-1 11/26/19 (0T) STETSON Duke leads 10-2 1917 11/29/80 2/10/82 2/16/83 2/15/84 2/13/85 2/11/86	N STIN H A A H A A A A	L W L W W	37-4 67-4 81-8 89-8 80-6 94-5 85-6
12/21/00 11/22/14 STEPHEN F. AU Duke trails 0-1 11/26/19 (0T) STETSON Duke leads 10-2 1917 11/29/80 2/10/82 2/16/83 2/15/84 2/13/85 2/11/86 2/2/87	H H A H A H H A H H	L W L W W	37-4 67-4 81-8 89-8 80-6 94-5 85-6 62-5
12/21/00 11/22/14 STEPHEN F. AU Duke trails 0-1 11/26/19 (0T) STETSON Duke leads 10-2 1917 11/29/80 2/10/82 2/16/83 2/15/84 2/13/85 2/11/86 2/2/87 1/25/88	H H A H A H A H	L W L W W W	37-4 67-4 81-8 89-8 80-6 94-5 85-6 62-5 81-7
12/21/00 11/22/14 STEPHEN F. AU Duke trails 0-1 11/26/19 (0T) STETSON Duke leads 10-2 1917 11/29/80 2/10/82 2/16/83 2/15/84 2/13/85 2/11/86 2/2/87 1/25/88 12/5/88	H H A H A H H A H H	L W L W W	37-4 67-4 81-8 89-8 80-6 94-5 85-6 62-5
12/21/00 11/22/14 STEPHEN F. AU Duke trails 0-1 11/26/19 (OT) STETSON Duke leads 10-2 1917 11/29/80 2/10/82 2/16/83 2/15/84 2/13/85 2/11/86 2/2/87 1/25/88 12/5/88 2/12/90	H H A H A H A H A A H A A H A A H A A H A A H A A H A A H A A A H A A A H A	L W L W W W W	37-4 67-4 81-8 89-86 94-5 85-6 62-5 81-7 90-6 102-6
12/21/00 11/22/14 STEPHEN F. AU Duke trails 0-1 11/26/19 (0T) STETSON Duke leads 10-2 1917 11/29/80 2/10/82 2/16/83 2/15/84 2/13/85 2/11/86 2/2/87 1/25/88 12/5/88	H H A H A H A H A H A H A H A H A H A H	L W L W W W	37-4 67-4 81-8 89-8 80-6 94-5 85-6 62-5 81-7 90-6

91-59

2/18/01

MEDIA GUIDE

3/12/66	N	W	91-8
12/28/71	N	L	72-7
12/6/89	N	L	76-78
3/20/98	N	W	80-6
2/1/14 (OT)	Α	L	89-9
2/22/14	Н	W	66-60
2/14/15	Α	W	80-7
2/28/15	Н	W	73-5
1/18/16	Н	L	62-6
2/22/17	Α	L	75-78
2/24/18	Н	W	60-4
3/23/18	N	W	69-6
1/14/19 (OT)	Н	L	91-9
2/23/19	Α	W	75-6
▲ 3/14/19	N	W	84-7
2/1/20	Α	W	97-88
2/22/21	Н	W	85-7

In ACC Tournament: Duke leads 1-0 Longest Duke win streak: 4 (2/23/19-present) Longest Syracuse win streak: 2 (12/28/71-12/6/89; 1/18/16-2/22/17)

Biggest Duke win: 73-54 (3/20/98) Biggest Duke loss: 91-95 (1/14/19) Since Joining the ACC (2013-14): Duke leads 9-4 Duke under Mike Krzyzewski: 10-5

TEMPLE

I LIMIT LL			
Duke leads 20-1	0		
1931		L	27-44
1/3/42	Α	L	41-57
1/17/43	Α	W	45-44
2/10/45	Α	W	51-46
2/9/46	Α	L	38-64
1/11/47	Α	W	59-56
1/10/48	Α	L	54-58
1/8/49	Н	L	45-59
1/14/50	Α	L	49-59
12/1/51	Н	W	85-48
1/12/52	Α	W	86-65
12/20/52	Α	L	64-67
1/5/55	Н	W	81-64
2/17/68	Н	W	92-57
1/28/69	Α	L	69-73
3/26/88	N	W	63-53
2/27/94	Н	W	59-47
1/25/96	Α	L	58-59
3/21/99	N	W	85-64
11/24/00	N	W	63-61
12/2/00	Α	W	93-68
12/5/01	Н	W	82-57
1/8/05	Н	W	82-74
2/25/06	Α	W	74-66
1/2/07	Н	W	73-55
1/9/08	Α	W	74-64
2/23/11	Н	W	78-61
1/4/12	Α	L	73-78

11/21/14 TENNESSEE

12/8/12

1931 L 25	-25 -36 -32 -35
	-32
-1-1	
2/8/32 (OT) A L 31	-35
1/5/42 H W 37	
12/19/42 A L 33	-51
1/4/47 A L 47	-53
1/3/48 H L 58	-62
12/13/52 A W 89	-82
12/5/54 H W 101	-61
1/25/64 (20T) N W 67	-65
• 3/22/71 N W 78	-64
12/3/75 H L 80	-86
12/7/76 A W 81	-78
12/29/80 N L 69	-90
11/21/11 N W 77	-67

W

N W 90-67

74-54

TEN	NESSEE-MARTIN	
Duke	leads 1-0	

TERRITORE MARKETING					
Duke leads 1-0					
11/20/04	Н	W	88-46		

TENNESSEE ST	ATE		
Duke leads 1-0		147	45.5
12/19/16	Н	W	65-5
TEXAS			
Duke leads 5-0			
11/22/00	N	W	95-6
12/20/03	N	W	89-
12/10/05	N	W	97-6
3/21/09	N	W	74-6
11/24/17 (OT)	N	W	85-7
TEXAS A&M			
Duke leads 1-0			
■ 3/12/87	N	W	58-
TEXAS SOUTHI Duke leads 1-0	LKN		
■ 3/18/94	N	W	82-7
TEXAS TECH			
Duke leads 1-0		147	(0.5
12/20/18	N	W	69-5
THE CITADEL			
Duke leads 9-0			
12/14/38	Н	W	49-3
1/16/40	Н	W	51-4
2/29/40	N	W	40-3
3/5/43	N	W	56-3
2/7/50	Н	W	65-3
11/26/88	Н	W	93-5
1/3/90	Н	W	108-6
1/16/91	Α	W	83-5
12/1/93	Н	W	78-6
TOLEDO			
Duke leads 2-0			
12/12/04	Н	W	82-5
12/29/14	Н	W	86-6
TROY Duke leads 1-0			
■ 3/17/17	N	W	87-6
_ 9/11/11	.,	.,	01 (
TULANE			
Duke leads 2-1		107	
12/30/50	N	W	74-7
1/7/76	A	L	82-9
1/6/79	N	W	74-6
TULSA			
Duke leads 3-0			
11/27/96	N	W	72-6
3/14/99	N	W	97-5
2/25/10	Н	W	70-5
UCLA			
Duke leads 10-6			
12/22/53	N	L	67-7
3 /21/64	N	L	83-9
12/10/65	Н	W	82-6
12/11/65	N	W	94-7
12/9/66	Α	L	54-8
12/10/66	Λ	- 1	97-10

Ouke leads 10-	6		
12/22/53	N	L	67-72
3/21/64	N	L	83-98
12/10/65	Н	W	82-66
12/11/65	N	W	94-75
12/9/66	Α	L	54-88
12/10/66	Α	L	87-107
3/22/90	N	W	90-81
3/1/92	Α	W	75-65
2/28/93	Н	W	78-67
2/26/95	Α	L	77-100
2/25/96	Н	W	85-66
2/23/97	Α	L	69-73
2/22/98	Н	W	120-84
3/22/01	N	W	76-63
11/30/02	N	W	84-73
12/19/13	N	W	80-63

UNLV Series tied 2-2			
12/27/72	Α	L	83-89
4/2/90	N	L	73-103
3/30/91	N	W	79-77
12/10/16	N	W	94-45

UTAH			
Duke leads 3-2			
12/28/59	N	W	63-52
3/19/66	N	W	79-77
• 3/14/70	N	L	75-78
3/27/15	N	W	63-57
12/19/15 (OT)	N	Ĺ	75-77
UTAU CTATE			
UTAH STATE			
Duke leads 1-0			
11/29/15	Н	W	85-52
UTAH VALLEY			
Duke leads 1-0			
11/11/17	Н	W	99-69
11/11/17	П	VV	77-07
VALPARAISO			
Duke leads 3-0			
2/26/04	Н	W	97-63
12/4/04	N	W	93-61
12/18/05	H	W	104-77
12/10/03		**	10 7 11
VANDERBILT			
Duke leads 10-5			
1931		W	50-44
2/26/32	N	W	44-32
12/1/53	Н	W	94-88
12/7/54	Α	L	66-71
12/11/62	Н	W	90-70
12/11/63 (OT)	Α	L	92-97
12/13/66	Α	W	97-89
12/16/67	Α	L	75-76
12/9/80 (OT)	Α	W	72-69
11/28/81 (20T)	Н	L	75-76
12/11/82	Α	Ĺ	65-74
11/26/83	Н	W	78-74
12/4/85	Α	W	84-74
12/6/86	Н	W	78-66
11/22/96	Н	W	86-57

12/11/03 (01)	н	L	7L 71
12/13/66	Α	W	97-89
12/16/67	Α	L	75-76
12/9/80 (OT)	Α	W	72-69
11/28/81 (20T)	Н	L	75-76
12/11/82	Α	L	65-74
11/26/83	Н	W	78-74
12/4/85	Α	W	84-74
12/6/86	Н	W	78-66
11/22/96	Н	W	86-57
VERMONT Duke leads 3-0			
12/30/75	Н	W	94-77
12/28/79	Н	W	92-67
11/24/13	Н	W	91-90

VILLANOVA Duke leads 7-4			
1931		L	21-22
3/8/55	N	L	73-74
12/17/55	Α	W	86-76
12/14/57	Н	W	60-53
12/20/58	Α	L	67-74
3/13/64	N	W	87-73
3/19/78	N	W	90-72
12/14/96	Α	W	87-79
12/10/97	Н	W	94-66
11/17/00	Н	W	98-85
3/26/09	N	L	54-77

VIRGINIA	
Duke leads	122-52
1911	

uke leads 122	2-52		
1911	Н	L	18-24
1913	Α	L	12-33
2/10/14	N	L	21-51
1915	N	L	24-51
1915	Α	L	18-52
2/11/16	Α	L	31-34
1917	Α	W	37-34
1918	Α	W	32-25
2/24/19	Α	L	16-47
1920	Α	L	20-28
2/17/21	Α	L	15-34
2/25/21	Н	W	24-22
1923	Α	L	25-28
1923	Н	W	37-24
1927	Н	L	24-34
1927	Α	W	36-26
1928	Α	L	34-44
1929	Α	L	23-35
1930	Α	W	65-32
1931	Α	W	43-31
2/24/33	N	W	38-24
1/20/34	Н	W	26-17

	1/14/35	Н	W	30-20
	2/28/35	N	W	39-32
	1/11/36	Н	W	45-29
	2/10/36	Α	W	44-28
	12/17/44	A	W	56-44
_	12/15/45	N	W	48-38
_	12/14/46	N	W	47-34
_				
_	12/13/47	A	L	39-49
_	2/19/48	H	W	57-48
	12/11/48	A	W	47-37
_	12/10/49	N	W	82-61
_	12/9/50	N	W	77-57
_	1/2/54	Н	W	86-64
_	3/4/54	N	W	96-68
_	1/15/55	Н	W	109-89
	2/22/55	Α	W	105-92
▲	3/4/55 (OT)	N	W	90-77
	2/9/56	Н	W	74-59
_	2/21/56	Α	W	92-58
	2/19/57	Α	L	81-90
	2/27/57	Н	W	81-66
	1/30/58	Н	W	88-71
	2/25/58 (30T)	Α	L	68-70
	1/15/59	Α	L	67-86
	2/20/59	Н	W	71-63
	2/16/60	Н	W	78-66
_	2/22/60	Α	W	79-63
	1/11/61 (OT)	Α	W	92-90
	2/20/61	Н	W	77-66
•	3/2/61	N	W	89-54
_	2/10/62	Н	W	101-75
	2/19/62	A	W	97-71
	1/2/63	Ĥ	W	82-65
_	2/13/63	A	W	79-74
_	2/28/63	N	W	89-70
-	12/19/63	Н	W	84-73
_	2/10/64	A	W	80-59
_	12/19/64	A	W	104-91
_	- : :	H	W	
_	2/11/65 12/18/65		W	136-72
		A		75-72
_	2/12/66	<u>H</u>	W	81-55
_	12/16/66	Н	W	98-82
_	2/1/67	A	W	100-77
_	3/9/67	N	W	99-78
_	12/13/67	H	W	103-61
_	2/1/68	Α	W	90-78
_	12/11/68	A	L	75-81
_	2/17/69	Н	W	100-81
_	3/6/69	N	W	99-86
_	12/6/69	Н	W	57-45
_	2/23/70	Α	L	57-61
_	12/5/70	Α	L	70-75
_	2/20/71	Н	W	101-69
	12/4/71	Н	L	77-86
	2/19/72	Α	W	86-76
	1/3/73 (OT)	Α	L	74-80
	2/13/73	Н	W	90-66
▲	3/8/73	N	L	55-59
	12/8/73	Α	L	82-104
	2/13/74	Н	W	88-78
	1/18/75	Α	L	56-60
	2/1/75 (OT)	Н	L	85-92
	12/6/75	Н	W	81-79
	2/11/76	Α	L	90-94
	1/17/77 (OT)	Α	W	82-74
	2/9/77	Н	W	65-49
_	1/25/78	Α	L	73-74
	2/8/78	Н	W	100-75
			W	0477
	1/24/79	Α		84-66
	1/24/79 2/6/79	Н	W	64-63
	2/6/79	Н	W	64-63
	2/6/79 1/23/80	H H	W L	64-63 84-90
	2/6/79 1/23/80 2/6/80	H H A	W L L	64-63 84-90 69-73
	2/6/79 1/23/80 2/6/80 12/12/80	H H A	W L L	64-63 84-90 69-73 79-91
	2/6/79 1/23/80 2/6/80 12/12/80 1/31/81	H A H A	W L L L	64-63 84-90 69-73 79-91 47-68
	2/6/79 1/23/80 2/6/80 12/12/80 1/31/81 12/9/81	H A H A	W L L L L	64-63 84-90 69-73 79-91 47-68 83-92
	2/6/79 1/23/80 2/6/80 12/12/80 1/31/81 12/9/81 1/30/82	H A H A A	W L L L L	64-63 84-90 69-73 79-91 47-68 83-92 65-77
	2/6/79 1/23/80 2/6/80 12/12/80 1/31/81 12/9/81 1/30/82 12/8/82	H A H A A H	W L L L L L L	64-63 84-90 69-73 79-91 47-68 83-92 65-77 91-104
	2/6/79 1/23/80 2/6/80 12/12/80 1/31/81 12/9/81 1/30/82 12/8/82 2/5/83	H A H A A H H	W L L L L L L L L	64-63 84-90 69-73 79-91 47-68 83-92 65-77 91-104 84-105
	2/6/79 1/23/80 2/6/80 12/12/80 1/31/81 12/9/81 1/30/82 12/8/82 2/5/83 3/11/83	H A A A A H H A	W L L L L L L L L L L L L L L L L L L L	64-63 84-90 69-73 79-91 47-68 83-92 65-77 91-104 84-105 66-109
	2/6/79 1/23/80 2/6/80 12/12/80 1/31/81 12/9/81 1/30/82 12/8/82 2/5/83 3/11/83	H A A A A H A N	W L L L L L L L W	64-63 84-90 69-73 79-91 47-68 83-92 65-77 91-104 84-105 66-109 78-72
	2/6/79 1/23/80 2/6/80 12/12/80 1/31/81 12/9/81 1/30/82 12/8/82 2/5/83 3/11/83 1/7/84 2/4/84	H H A A A H H A A H H H A A H H H A N H	W L L L L L L L W W	64-63 84-90 69-73 79-91 47-68 83-92 65-77 91-104 84-105 66-109 78-72 67-64
	2/6/79 1/23/80 2/6/80 12/12/80 12/12/80 1/31/81 1/30/82 12/8/82 2/5/83 3/11/83 1/7/84 12/8/84	H A A A H A A H H A A N A H H H	W L L L L L L L L W W W	64-63 84-90 69-73 79-91 47-68 83-92 65-77 91-104 84-105 66-109 78-72 67-64 78-65

2/6/86	Α	W	77-65
▲ 3/8/86	N	W	75-70
1/3/87	A	W	70-63
2/4/87 1/9/88	H A	W	75-61 77-59
2/17/88	Н	W	73-54
▲ 3/11/88	N	W	60-48
1/7/89	Α	W	84-76
2/8/89	Н	W	85-66
▲ 3/11/89	N	W	69-58
1/6/90 2/8/90	H A	W L	76-68 69-72
1/5/91	A	L	64-81
2/7/91	Н	W	86-74
1/2/92	Α	W	68-62
2/26/92	Н	W	76-67
1/17/93	Н	L	69-77
2/18/93	A	L	55-58
1/15/94 2/16/94	A	W	66-58
<u>2/10/94</u> ▲ 3/12/94	H N	L	84-54 61-66
1/14/95 (207)	Н	Ĺ	88-91
2/15/95	A	Ĺ	58-64
1/13/96	Α	L	66-77
2/14/96	Н	W	79-69
1/18/97	Н	W	78-59
2/11/97	A	W	62-61
12/6/97	H A	W	103-59 72-65
1/24/98 A 3/5/98	N N	W	63-41
1/10/99	Н	W	115-69
2/11/99	A	W	100-54
▲ 3/4/99	N	W	104-67
1/5/00 <i>(OT)</i>	Α	W	109-100
2/5/00	Н	W	106-86
1/13/01	H	W	103-61
2/14/01 1/27/02	A H	L W	89-91 94-81
2/28/02	A	L	84-87
1/15/03	H	W	104-93
2/15/03	Α	W	78-59
▲ 3/14/03	N	W	83-76
1/11/04	Α	W	93-71
2/11/04	Н	W	93-75
▲ 3/12/04 1/16/05	N H	W	84-74 80-66
<u>1/10/05</u> ▲ 3/11/05	N N	W	76-64
1/28/06	H	W	82-63
2/1/07 (OT)	Α	L	66-68
1/13/08	Н	W	87-65
3/5/08	Α	W	86-70
2/1/09	Н	W	79-54
2/28/10	A	W	67-49
▲ 3/12/10 1/15/11	N H	W	57-46 76-60
2/16/11	A	W	56-41
1/12/12	Н	W	61-58
2/28/13	A	L	68-73
1/13/14	Н	W	69-65
▲ 3/16/14	N	L	63-72
1/31/15	A	W	69-63
2/13/16	H	W	63-62
2/15/17 1/27/18	A H	W L	65-55
1/19/19	H	W	63-65 72-20
2/9/19	A	W	81-71
2/29/20	A	L	50-52
2/20/21	Н	W	66-65
At Cameron Indoor: I			
At John Paul Jones A			
In ACC Tournament: I			
Longest Duke win str Longest UVa win stre			
Biggest Duke win: 115			J/11/UJ)
- ggood bune mille lle	/ (1)	. 4////	

Biggest Duke win: 115-69 (1/10/99) Biggest Duke loss: 66-109 (3/11/83) Duke under Mike Krzyzewski: 58-20

VIRGINIA COMMONWEALTH Duke leads 2-1

νυ	Duke leaus 2 1					
	3/15/07	N	L	77-79		
	11/23/12	N	W	67-58		
	11/20/15	N	W	79-71		

2021-22 DUKE MEN'S BASKETBALI

VIRGINIA MIL Duke leads 19-		INST	ITUTE
1911		W	52-17
1913	Α	L	10-28
1915		L	15-33
2/10/16	Α	L	20-34
1917		W	31-29
1917		W	42-24
1918		L	26-51
2/26/19	Α	L	19-32
2/28/20	Α	L	13-46
1921	Α	L	
1927		W	22-19
2/5/32	Α	W	41-26
2/19/32	Н	W	45-25
1/28/33	Н	W	41-20
2/3/33	Α	W	31-15
1/18/34	Н	W	41-20
2/6/34	Α	W	45-32
3/1/34	N	W	35-14
2/1/35	Н	L	27-32
2/9/35	Α	W	28-27
2/17/37 (OT)	Α	L	31-32
1/13/40	Α	W	28-25
1/12/42	Α	W	52-47
1/9/43	Н	W	45-43
3/4/43	N	W	57-41
12/15/50	Α	W	86-66
12/15/51	Н	W	102-45
1/13/53	Н	W	78-55

VIRGINIA TECH

Duke leads 50-11			
2/16/12		W	37-32
1913	Н	W	23-16
1915		L	19-29
1921	Α	L	
1923		W	34-33
1927		W	31-18
2/7/28	Α	W	34-31
1929		W	44-27
2/4/33	Α	L	31-35
2/7/34	Α	W	45-15
1/26/35	Н	W	32-25
2/7/35	Α	W	27-19
1/30/36	Н	W	40-20
1/17/39	Н	W	47-35
2/24/42	Н	W	67-50
1/23/43	Н	W	78-70
3/1/46	N	W	44-38
2/6/47	Н	W	52-40
1/24/48	Н	W	52-45
1/11/49	Α	L	46-56
1/22/49	Н	W	65-52
3/1/51	N	W	64-61
1/6/54	Н	W	82-45
2/13/54	Α	W	107-53
12/1/64	N	W	98-63
12/1/65	N	W	112-79
12/2/66	N	L	71-85
12/1/67	N	W	74-66
11/30/68	N	W	87-76
12/1/69 (20T)	N	W	66-63
12/15/70	Н	W	104-75
1/5/72	N	W	83-73
1/19/76	N	W	79-72
1/2/78	N	W	86-79
1/30/05	Н	W	100-65
2/17/05	Α	L	65-67
12/4/05	Н	W	77-75
1/26/06	Α	W	80-67
1/6/07 (OT)	Н	L	67-69
1/24/08	Α	W	81-64
1/4/09	Н	W	69-44
2/28/09	Α	W	72-65
2/21/10	Н	W	67-55
0/0//44			

2/26/11

2/2/12

2/21/13

3/5/13

2/25/14

2/25/12 (OT)

Ν

H W

N

H W

W

W

W

W

▲ 3/12/11

▲ 3/9/12

60-64

77-63

75-60

70-65

60-56

88-56

85-57

66-48

1/27/40

2/15/40

H W

W

50-44

44-35

-11-			
2/25/15 (OT)	A	W	91-86
1/9/16	H	W	82-58
12/31/16	Α	L	75-89
2/14/18	H	W	74-52
2/26/18	A	L	63-64
2/26/19	A	L	72-77
3/29/19	N	W	75-73
12/6/19	A	W	77-63
2/22/20	H	W	88-64
1/12/21 At Cameron Indoor:	A Duke le	L eads 17-1	67-74
At Cassell Coliseum: n ACC Tournament: ongest Duke win st ongest VT win strea Biggest Duke win: 10 Biggest Duke loss: 71 kince Joining the AC	Duke le reak: 10 k: 2 (19 07-53 (2 -85 (12) C - 200	eads 2-0 0 (2/7/34 15-21; 2/20 2/13/54) (2/66); 75 4-05: Dui	6/18-2/26/19) -89 (12/31/16)
WAGNER Duke trails 0-1 1/5/83	ryzewsi	ki: 20-7 L	77-84
1/3/03			11 04
WAKE FOREST			
Ouke leads 176-7	9		
3/2/06	Н	L	10-24
3/16/06	Α	L	5-15
1907		L	6-8
1907		L	5-22
1908		L	11-20
1908		L	11-20
1909		W	22-14
1909		L	5-30
1910	Н	L W	18-26
1913 1913	A	W	25-10
2/12/14	A	L	16-15 23-31
1914	H	W	28-14
1915		W	28-27
1915		L	12-23
1916	Н	Ĺ	26-28
2/25/16	A	L	28-40
1917		W	39-20
1/24/19	Н	W	41-20
1921	Α	W	27-20
1/25/22	Н	W	31-10
1/31/22	Α	L	22-24
1923		L	18-30
1923		W	36-26
1/25/24	Н	W	26-22
1924		W	26-24
1/31/25	A	L	18-43
2/24/25	Н	W	28-25
1926		L	24-27
1926 1927		L L	18-33 14-41
1927		L	27-36
1928		W	45-17
2/14/28		W	37-34
1929		W	43-34
1929		W	35-21
1930		W	49-22
1930		W	37-30
1931		W	44-27
1931		W	25-22
1/8/32	Н	W	23-16
2/11/32	H	W	32-25
1/10/33	H	W	33-24
1/17/33	A	W	34-16
1/6/34	H	W	38-29
2/10/34	A	W	37-21
1/7/35	H	W	47-30
2/18/35	A	W	37-21
1/10/36	H	W	37-19
2/18/36	A	W	42-27
	Н	W	30-28
1937			
2/6/37	A	L	30-34
2/6/37 1/7/38	Н	W	38-33
2/6/37 1/7/38 2/21/38	H A	W	38-33 41-40
2/6/37 1/7/38 2/21/38 1/7/39	H A A	W W W	38-33 41-40 52-41
2/6/37 1/7/38 2/21/38	H A	W	38-33 41-40

1/8/41	Н	L	35-38
2/13/41 (OT)	Α	W	42-41
1/24/42	Н	W	60-39
2/19/42 3/6/42	A N	W	58-51 54-45
1/26/43	H	W	63-41
2/15/43	H	W	59-40
1/13/45	Н	W	60-35
2/3/45	N	W	75-39
1/12/46	A	W	43-38
2/5/46	H	W	32-29
3/2/46 1/15/47	N H	W	49-30 65-32
2/25/47	A	W	57-37
2/10/48	H	W	47-45
2/24/48	Α	W	49-48
1/27/49	Α	L	50-52
2/19/49	Н	W	61-51
12/30/49	N	W	54-52
1/28/50 2/21/50	H A	W L	65-55 54-72
1/27/51	Н	L	56-65
2/19/51	A	W	69-64
12/28/51	N	W	79-74
1/26/52	Н	W	90-69
2/21/52	A	W	87-62
12/6/52	H	L	86-91
2/12/53 (OT) 12/29/53	A N	W	101-99 83-66
1/12/54	A	L	89-96
2/26/54	Н	W	90-81
2/9/55	Α	W	75-73
2/19/55	Н	W	84-65
12/31/55	N	W	64-52
1/4/56	A	L_	71-84
2/11/56 1/29/57	H A	L L	77-80 59-77
2/16/57	H	W	75-64
12/28/57 (OT)	N	W	79-75
2/1/58	Α	W	70-56
2/15/58	Н	W	71-59
▲ 3/6/58	N	W	51-44
1/5/59	A	W	58-57
2/17/59 ▲ 3/5/59	H N	W	85-78 78-71
2/3/60	A	L	63-80
2/20/60	Н	Ĺ	64-83
▲ 3/5/60	N	W	63-59
2/9/61	Н	W	100-90
2/14/61	Α	L	89-103
▲ 3/4/61	N	L	81-96
12/30/61 1/27/62	N H	W	75-73 82-68
2/15/62	A	L	79-97
12/29/62	N	W	113-87
2/6/63	Α	W	97-66
2/16/63	Н	W	73-60
▲ 3/2/63	N	W	68-57
2/18/64 2/25/64	A	L	71-72
<u>2/25/64</u> ▲ 3/7/64	H N	W	98-83 80-59
1/2/65	N	W	91-86
1/16/65	Н	W	105-77
2/13/65	Α	W	93-80
▲ 3/5/65	N	W	101-81
1/1/66	N	W	92-76
1/15/66	Н	W	101-81
2/22/66 (OT)	Α	L	98-99
2/22/66 (OT) A 3/3/66			98-99 103-73
2/22/66 (OT)	A N	L W	98-99
2/22/66 (OT) 3/3/66 12/30/66 2/21/67 2/28/67	A N N H A	L W W W	98-99 103-73 78-73 97-84 113-71
2/22/66 (0T) ▲ 3/3/66 12/30/66 2/21/67 2/28/67 12/30/67	A N N H A	L W W W	98-99 103-73 78-73 97-84 113-71 103-76
2/22/66 (0T) 3/3/66 12/30/66 2/21/67 2/28/67 12/30/67 2/14/68	A N N H A N	L W W W W	98-99 103-73 78-73 97-84 113-71 103-76 105-65
2/22/66 (0T) ▲ 3/3/66 12/30/66 2/21/67 2/28/67 12/30/67 2/14/68 2/22/68	A N N H A N H	L W W W W W	98-99 103-73 78-73 97-84 113-71 103-76 105-65 50-41
2/22/66 (0T) ▲ 3/3/66 12/30/66 2/21/67 2/28/67 12/30/67 2/14/68 2/22/68 12/20/68	A N N H A N H A	L W W W W	98-99 103-73 78-73 97-84 113-71 103-76 105-65 50-41 78-106
2/22/66 (0T) ▲ 3/3/66 12/30/66 2/21/67 2/28/67 12/30/67 2/14/68 2/22/68	A N N H A N H	L W W W W W	98-99 103-73 78-73 97-84 113-71 103-76 105-65 50-41
2/22/66 (0T) ▲ 3/3/66 12/30/66 12/30/67 2/28/67 12/30/67 2/14/68 2/22/68 12/20/68 1/8/69 2/12/69 12/23/69	A N N H A N H A N N	L W W W W W W L W	98-99 103-73 78-73 97-84 113-71 103-76 105-65 50-41 78-106 85-81
2/22/66 (0T) ▲ 3/3/66 12/30/66 12/30/67 2/28/67 12/30/67 2/14/68 2/22/68 12/20/68 1/8/69 2/12/69 1/7/70 (0T)	A N N H A N H A N H A N H H H H H	L W W W W W W L W W	98-99 103-73 78-73 97-84 113-71 103-76 105-65 50-41 78-106 85-81 122-93 98-90 78-72
2/22/66 (0T) ▲ 3/3/66 12/30/66 2/21/67 2/28/67 12/30/67 2/14/68 2/22/68 12/20/68 1/8/69 2/12/69 1/7/70 (0T) 2/11/70	A N N H A N H A N H A N H A A N A H A A H N H A	L W W W W W W W W W W W W W W W W W W	98-99 103-73 78-73 97-84 113-71 103-76 105-65 50-41 78-106 85-81 122-93 98-90 78-72 67-65
2/22/66 (0T) ▲ 3/3/66 12/30/66 2/21/67 2/28/67 12/30/67 2/14/68 2/22/68 12/20/68 1/8/69 2/12/69 12/23/69 1/7/70 (0T) 2/11/70 ▲ 3/5/70	A N N H A N H A N H A N N N N N N N N N	L W W W W W W W W W U L W W W W L	98-99 103-73 78-73 97-84 113-71 103-76 105-65 50-41 78-106 85-81 122-93 98-90 78-72 67-65 73-81
2/22/66 (0T) ▲ 3/3/66 12/30/66 2/21/67 2/28/67 12/30/67 2/14/68 2/22/68 12/20/68 1/8/69 2/12/69 1/7/70 (0T) 2/11/70	A N N H A N H A N H A N H A A N A H A A H N H A	L W W W W W W W W W W W W W W W W W W	98-99 103-73 78-73 97-84 113-71 103-76 105-65 50-41 78-106 85-81 122-93 98-90 78-72 67-65

2/10/71	Н	W	83-78
12/18/71	N	W	70-58
1/26/72	Н	W	77-66
2/9/72	Α	L	57-62
12/16/72	N	W	80-67
1/6/73	Α	Ĺ	80-83
2/7/73	Н	W	84-71
	N	L	61-64
1/4/74		L	01-04
1/23/74	Н	L	71-90
		L	
2/6/74	Α	L	67-74
1/4/75	N	L	71-75
		L	
1/22/75	Α		109-122
2/5/75	Н	W	75-68
1/21/76 (OT)	Н	W	97-93
2/4/76	Α	L	87-89
11/26/76	N	L	80-81
1/19/77	Α	L	73-85
2/2/77	Н	L	80-89
12/3/77	N	W	97-84
1/18/78	Н	W	81-72
2/2/78	Α	L	60-79
▲ 3/4/78	N	W	85-77
	Н	W	81-69
1/18/79			
1/31/79	Α	W	75-60
▲ 3/1/79		W	
	N		58-56
11/30/79	N	W	72-70
1/16/80	Н	W	67-66
1/30/80	Α	W	82-61
1/14/81	Н	L	73-76
2/14/81	Α	L	52-58
1/13/82	Α	L	48-58
2/13/82		L	71-86
7 . 7	Н		
▲ 3/5/82	N	L	53-88
1/19/83	Н	L	84-88
2/19/83	Α	L	104-110
1/18/84	Α	L	66-97
2/18/84 (OT)	Н	W	79-77
1/17/85 (OT)	Н	L	89-91
1/30/85 (OT)	Α	W	76-70
1/16/86	Н	W	92-63
		W	
2/1/86	Α	VV	68-58
▲ 3/7/86	N	W	68-60
1/17/07	ш	\A/	
1/17/87	Н	W	69-49
	H A	W	
1/31/87 (OT)	Α	W	69-49 62-60
1/31/87 (OT) 1/23/88	A A	W	69-49
1/31/87 (OT)	Α	W	69-49 62-60
1/31/87 (OT) 1/23/88 2/11/88	A A H	W W	69-49 62-60 103-70 98-67
1/31/87 (OT) 1/23/88 2/11/88 12/21/88	A A H H	W W W	69-49 62-60 103-70 98-67 94-88
1/31/87 (OT) 1/23/88 2/11/88	A A H	W W	69-49 62-60 103-70 98-67
1/31/87 (OT) 1/23/88 2/11/88 12/21/88 1/21/89	A A H H	W W W W	69-49 62-60 103-70 98-67 94-88 71-75
1/31/87 (07) 1/23/88 2/11/88 12/21/88 1/21/89 3/10/89	A A H H A	W W W L W	69-49 62-60 103-70 98-67 94-88 71-75 88-64
1/31/87 (OT) 1/23/88 2/11/88 12/21/88 1/21/89	A A H H	W W W W	69-49 62-60 103-70 98-67 94-88 71-75
1/31/87 (07) 1/23/88 2/11/88 12/21/88 1/21/89 3/10/89 1/20/90	A A H H A N	W W W L W	69-49 62-60 103-70 98-67 94-88 71-75 88-64 97-69
1/31/87 (0T) 1/23/88 2/11/88 12/21/88 1/21/89 ▲ 3/10/89 1/20/90 2/18/90	A H H A N A	W W W W L W	69-49 62-60 103-70 98-67 94-88 71-75 88-64 97-69 71-56
1/31/87 (07) 1/23/88 2/11/88 12/21/88 1/21/89 3/10/89 1/20/90	A H H A N A	W W W L W	69-49 62-60 103-70 98-67 94-88 71-75 88-64 97-69 71-56
1/31/87 (0T) 1/23/88 2/11/88 12/21/88 12/21/89 ▲ 3/10/89 1/20/90 2/18/90 1/14/91	A A H H A N A H H	W W W W L W W	69-49 62-60 103-70 98-67 94-88 71-75 88-64 97-69 71-56 89-67
1/31/87 (0T) 1/23/88 2/11/88 12/21/88 12/21/89 ▲ 3/10/89 1/20/90 2/18/90 1/14/91 2/16/91	A H H A N A	W W W W L W	69-49 62-60 103-70 98-67 94-88 71-75 88-64 97-69 71-56 89-67 77-86
1/31/87 (0T) 1/23/88 2/11/88 12/21/88 12/21/89 ▲ 3/10/89 1/20/90 2/18/90 1/14/91 2/16/91	A A H H A N A H H	W W W W L W W W	69-49 62-60 103-70 98-67 94-88 71-75 88-64 97-69 71-56 89-67 77-86
1/31/87 (0T) 1/23/88 2/11/88 2/11/88 12/21/89 ▲ 3/10/89 1/20/90 2/18/90 1/14/91 2/16/91 1/25/92	A A H H A N A H H H H	W W W W L W W W	69-49 62-60 103-70 98-67 94-88 71-75 88-64 97-69 71-56 89-67 77-86 84-68
1/31/87 (0T) 1/23/88 2/11/88 2/11/88 12/21/89 ▲ 3/10/89 1/20/90 2/18/90 1/14/91 2/16/91 1/25/92 2/23/92	A A H H A N A H H	W W W W L W W W	69-49 62-60 103-70 98-67 94-88 71-75 88-64 97-69 71-56 89-67 77-86
1/31/87 (0T) 1/23/88 2/11/88 2/11/88 12/21/89 ▲ 3/10/89 1/20/90 2/18/90 1/14/91 2/16/91 1/25/92 2/23/92	A A H H A N A H H H A A H A A A A A A A	W W W W L W W W W U U W W U U U U U U U	69-49 62-60 103-70 98-67 94-88 71-75 88-64 97-69 71-56 89-67 77-86 84-68 68-72
1/31/87 (0T) 1/23/88 2/11/88 2/11/88 1/21/89 ▲ 3/10/89 1/20/90 2/18/90 1/14/91 2/16/91 1/25/92 2/23/92 1/13/93	A A H H A N A H H A A A A A	W W W W U W W W W W W W W U U W W W W W	69-49 62-60 103-70 98-67 94-88 71-75 88-64 97-69 71-56 89-67 77-86 84-68 68-72 86-59
1/31/87 (0T) 1/23/88 2/11/88 2/11/88 12/21/89 ▲ 3/10/89 1/20/90 2/18/90 1/14/91 2/16/91 1/25/92 2/23/92	A A H H A N A H H H A A H A A A A A A A	W W W W L W W W W U U W W U U U U U U U	69-49 62-60 103-70 98-67 94-88 71-75 88-64 97-69 71-56 89-67 77-86 84-68 68-72
1/31/87 (0T) 1/23/88 2/11/88 12/21/88 1/21/89 ▲ 3/10/89 1/20/90 2/18/90 1/14/91 2/16/91 1/25/92 2/23/92 1/13/93 2/13/93	A H H A N H H H A H H A H H H H A	W W W U W W W W U W W U U W U U U U U U	69-49 62-60 103-70 98-67 94-88 71-75 88-64 97-69 71-56 89-67 77-86 84-68 68-72 86-59 86-98
1/31/87 (0T) 1/23/88 2/11/88 12/21/88 12/21/89 ▲ 3/10/89 1/20/90 2/18/90 1/14/91 2/16/91 1/25/92 2/23/92 1/13/93 1/13/94	A A H H A N A H H A H H A H H H A H H H H	W W W U W W W W W U U W U L U U L	69-49 62-60 103-70 98-67 94-88 71-75 88-64 97-69 71-56 89-67 77-86 84-68 68-72 86-59 86-98
1/31/87 (0T) 1/23/88 2/11/88 12/21/88 1/21/89 ▲ 3/10/89 1/20/90 2/18/90 1/14/91 2/16/91 1/25/92 2/23/92 1/13/93 2/13/93	A H H A N H H H A H H A H H H H A	W W W U W W W W U W W U U W U U U U U U	69-49 62-60 103-70 98-67 94-88 71-75 88-64 97-69 71-56 89-67 77-86 84-68 68-72 86-59 86-98
1/31/87 (0T) 1/23/88 2/11/88 12/21/88 12/21/89 ▲ 3/10/89 1/20/90 2/18/90 1/14/91 2/16/91 1/25/92 2/23/92 1/13/93 1/13/94 2/13/94	A A H H A A A H H A A	W W W U W W W W U W U U U U U U U U U U	69-49 62-60 103-70 98-67 94-88 71-75 88-64 97-69 71-56 89-67 77-86 84-68 68-72 86-59 86-89 68-69
1/31/87 (0T) 1/23/88 2/11/88 2/11/88 12/21/89 ▲ 3/10/89 1/20/90 2/18/90 2/18/90 1/14/91 2/16/91 1/25/92 2/23/92 1/13/93 2/13/93 1/13/94 2/13/94 1/11/95	A A H H A A A H H A A A A A A A A A A A	W W W W W W W U L W W L L L L L	69-49 62-60 103-70 98-67 94-88 71-75 88-64 97-69 71-56 89-67 77-86 84-68 68-72 86-59 86-98 68-69 68-98
1/31/87 (0T) 1/23/88 2/11/88 12/21/88 12/21/89 ▲ 3/10/89 1/20/90 2/18/90 1/14/91 2/16/91 1/25/92 2/23/92 1/13/93 1/13/94 2/13/94	A A H H A A A H H A A	W W W U W W W W U W U U U U U U U U U U	69-49 62-60 103-70 98-67 94-88 71-75 88-64 97-69 71-56 89-67 77-86 84-68 68-72 86-59 86-89 68-69
1/31/87 (0T) 1/23/88 2/11/88 2/11/88 1/2/1/89 ▲ 3/10/89 1/20/90 2/18/90 1/14/91 2/16/91 1/25/92 2/23/92 1/13/93 2/13/93 1/13/94 2/13/94 1/11/95 2/11/95	A A H H A A A H H H A A H H	W W W W W W L L W W L L L L L L L	69-49 62-60 103-70 98-67 94-88 71-75 88-64 97-69 71-56 89-67 77-86 84-68 68-72 86-59 86-98 68-69 69-69 64-74 61-62
1/31/87 (0T) 1/23/88 2/11/88 1/21/89 ▲ 3/10/89 1/20/90 2/18/90 1/14/91 2/16/91 1/25/92 2/23/92 1/13/93 2/13/93 1/13/94 2/11/95 ▲ 3/10/95	A A H H A A A H H N N	W W W W W W W L L W W L L L L L L L L	69-49 62-60 103-70 98-67 94-88 71-75 88-64 97-69 71-56 89-67 77-86 68-72 86-59 86-98 68-69 69-74 61-62 70-87
1/31/87 (0T) 1/23/88 2/11/88 2/11/88 1/2/1/89 ▲ 3/10/89 1/20/90 2/18/90 1/14/91 2/16/91 1/25/92 2/23/92 1/13/93 2/13/93 1/13/94 2/13/94 1/11/95 2/11/95	A A H H A A A H H H A A H H	W W W W W W L L W W L L L L L L L	69-49 62-60 103-70 98-67 94-88 71-75 88-64 97-69 71-56 89-67 77-86 84-68 68-72 86-59 86-98 68-69 69-69 64-74 61-62
1/31/87 (0T) 1/23/88 2/11/88 12/21/88 12/21/89 ▲ 3/10/89 1/20/90 2/18/90 1/14/91 2/16/91 1/25/92 2/23/92 1/13/93 2/13/93 1/13/94 2/13/94 1/11/95 2/11/95 ▲ 3/10/95 1/10/96	A A H H A A A H H N N H	W W W W W W W L W W L L L L L L L L L	69-49 62-60 103-70 98-67 94-88 71-75 88-64 97-69 71-56 89-67 77-86 84-68 68-72 86-59 86-98 68-69 69-74 61-62 70-87
1/31/87 (0T) 1/23/88 2/11/88 12/21/88 12/21/89 ▲ 3/10/89 1/20/90 2/18/90 1/14/91 2/16/91 1/25/92 2/23/92 1/13/93 2/13/93 1/13/94 2/13/94 1/11/95 2/11/95 1/10/96 2/11/96	A A H H A A A H H A A A H H A A A H H A A A A H H A A A A H H A A A A A B A A B A A B A A B A A B A B A A B A	W W W W W W W L L W L L L L L L L L L	69-49 62-60 103-70 98-67 94-88 71-75 88-64 97-69 71-56 89-67 77-86 84-68 86-87 86-59 86-98 68-69 69-78 64-74 61-62 70-87 54-57
1/31/87 (0T) 1/23/88 2/11/88 12/21/88 12/21/89 ▲ 3/10/89 1/20/90 2/18/90 1/14/91 2/16/91 1/25/92 2/23/92 1/13/93 2/13/93 1/13/94 2/13/94 1/11/95 2/11/95 1/10/96 2/11/96	A A H H A A A H H N N H	W W W W W W W L W W L L L L L L L L L	69-49 62-60 103-70 98-67 94-88 71-75 88-64 97-69 71-56 89-67 77-86 84-68 86-87 86-59 86-98 68-69 69-78 64-74 61-62 70-87 54-57
1/31/87 (0T) 1/23/88 2/11/88 12/21/88 12/21/89 ▲ 3/10/89 1/20/90 2/18/90 1/14/91 2/16/91 1/25/92 2/23/92 1/13/93 1/13/94 2/13/94 1/11/95 ▲ 3/10/96 2/11/96 1/11/97	A A H H A A A H H A A A H H H A A H H H A A H H H A A A H H H H A A A A H H H H A A A A H H H H A	W W W W W W W L L W L L L L L L L L L L	69-49 62-60 103-70 98-67 94-88 71-75 88-64 97-69 71-56 89-67 77-86 84-68 68-72 86-59 86-89 68-69 69-78 64-74 61-62 70-87 70-87 65-79 69-81
1/31/87 (0T) 1/23/88 2/11/88 12/21/88 12/21/89 ▲ 3/10/89 1/20/90 2/18/90 1/14/91 2/16/91 1/25/92 2/23/92 1/13/93 2/13/93 1/13/94 2/13/94 1/11/95 2/11/95 1/10/96 2/11/96	A A H H A A A H H A A A H H A A A H H A A A A H H A A A A H H A A A A A B A A B A A B A A B A A B A B A A B A	W W W L W W L L L L L L L L W W	69-49 62-60 103-70 98-67 94-88 71-75 88-64 97-69 71-56 89-67 77-86 84-68 86-87 86-59 86-98 68-69 69-78 64-74 61-62 70-87 54-57
1/31/87 (0T) 1/23/88 2/11/88 2/11/88 1/21/89 ▲ 3/10/89 1/20/90 2/18/90 1/14/91 2/16/91 1/25/92 2/23/92 1/13/93 2/13/93 1/13/94 2/13/94 1/11/95 2/11/95 ▲ 3/10/95 1/10/96 2/11/96 1/11/97 2/5/97	A A H H A A A H H A A H H A A H H A A A H H A A A H H A A A A H H A	W W W L W W L L L L L L L L W W	69-49 62-60 103-70 98-67 94-88 71-75 88-64 97-69 71-56 89-67 77-86 84-68 68-72 86-59 86-98 68-69 64-74 61-62 70-87 54-57 65-79 69-81 73-68
1/31/87 (0T) 1/23/88 2/11/88 2/11/88 1/21/89 ▲ 3/10/89 1/20/90 2/18/90 1/14/91 2/16/91 1/25/92 2/23/92 1/13/93 2/13/93 1/13/94 2/13/94 1/11/95 2/11/95 ▲ 3/10/95 1/10/96 2/11/96 1/11/97 2/5/97 1/14/98	A A H H A A A H H A A A H H A A A A A A	W W W L W W L L L L L L L L W W W	69-49 62-60 103-70 98-67 94-88 71-75 88-64 97-69 71-56 89-67 77-86 84-68 68-72 86-59 86-98 68-67 69-78 64-74 61-62 70-87 54-57 65-79 69-81 73-68
1/31/87 (0T) 1/23/88 2/11/88 2/11/88 1/21/89 ▲ 3/10/89 1/20/90 2/18/90 1/14/91 2/16/91 1/25/92 2/23/92 1/13/93 2/13/93 1/13/94 2/13/94 1/11/95 2/11/95 ▲ 3/10/95 1/10/96 2/11/96 1/11/97 2/5/97	A A H H A A A H H A A H H A A H H A A A H H A A A H H A A A A H H A	W W W L W W L L L L L L L L W W	69-49 62-60 103-70 98-67 94-88 71-75 88-64 97-69 71-56 89-67 77-86 84-68 68-72 86-59 86-98 68-69 64-74 61-62 70-87 54-57 65-79 69-81 73-68
1/31/87 (0T) 1/23/88 2/11/88 1/21/89 ▲ 3/10/89 1/20/90 2/18/90 1/14/91 2/16/91 1/25/92 2/23/92 1/13/93 2/13/93 1/13/94 2/13/94 1/11/95 2/11/96 2/11/96 1/11/97 2/5/97 1/14/98 2/14/98	A A H H A A A H H A A A H H A A A H H A A A H H A A A A H H A A A A H H A A A A H H A A A A H H A	W W W W W W W L L W W L L L L L L L L W	69-49 62-60 103-70 98-67 94-88 71-75 88-64 97-69 71-56 89-67 77-86 84-68 68-72 86-59 86-98 68-69 69-78 64-74 61-62 70-87 54-57 65-79 69-81 73-68 88-52 78-47
1/31/87 (0T) 1/23/88 2/11/88 12/21/88 12/21/89	A A H H A A A H H A A A H H A A A H H A A A A H H A A A A H H A A A A A H A	W W W W W W L L W W L L L L L L L W	69-49 62-60 103-70 98-67 94-88 71-75 88-64 97-69 71-56 89-67 77-86 84-68 68-72 86-59 86-98 68-69 69-78 64-74 61-62 70-87 54-57 65-79 69-81 73-68 88-52 78-47
1/31/87 (0T) 1/23/88 2/11/88 1/21/89 ▲ 3/10/89 1/20/90 2/18/90 1/14/91 2/16/91 1/25/92 2/23/92 1/13/93 2/13/93 1/13/94 2/13/94 1/11/95 2/11/96 2/11/96 1/11/97 2/5/97 1/14/98 2/14/98	A A H H A A A H H A A A H H A A A H H A A A H H A A A A H H A A A A H H A A A A H H A A A A H H A	W W W W W W W L L W W L L L L L L L L W	69-49 62-60 103-70 98-67 94-88 71-75 88-64 97-69 71-56 89-67 77-86 84-68 68-72 86-59 86-98 68-69 69-78 64-74 61-62 70-87 54-57 65-79 69-81 73-68 88-52 78-47
1/31/87 (0T) 1/23/88 2/11/88 12/21/88 12/21/89 ▲ 3/10/89 1/20/90 2/18/90 1/14/91 2/16/91 1/25/92 2/23/92 1/13/93 2/13/93 1/13/94 2/13/94 1/11/95 2/11/95 1/10/96 2/11/96 1/11/97 2/5/97 1/14/98 2/13/99 2/13/99	A A H H A A H H A A A H H H A A A H H H A A A H H H A A A A H H H H H H H H H H H H H	W W W W W L W L L L L L L L W W W W W W	69-49 62-60 103-70 98-67 94-88 71-75 88-64 97-69 71-56 84-68 68-72 86-59 86-98 64-74 61-62 70-87 75-87 65-79 69-81 73-68 88-52 78-47 78-47
1/31/87 (0T) 1/23/88 2/11/88 2/11/88 1/21/89 ▲ 3/10/89 1/20/90 2/18/90 1/14/91 2/16/91 1/25/92 2/23/92 1/13/93 2/13/93 1/13/94 2/13/94 1/11/95 2/11/95 ▲ 3/10/95 2/11/96 1/11/97 2/5/97 1/14/98 1/13/99 2/13/99 1/22/00	A A H H A A A H H A A A H H A A A H H A A A A H H A	W W W W W L L L L L L L L L L W W W W W	69-49 62-60 103-70 98-67 94-88 71-75 88-64 97-69 71-56 84-68 68-72 86-59 86-98 68-79 69-78 64-74 61-62 70-87 54-57 65-79 69-81 73-68 88-52 78-47 102-71 75-61
1/31/87 (0T) 1/23/88 2/11/88 12/21/88 12/21/89 ▲ 3/10/89 1/20/90 2/18/90 1/14/91 2/16/91 1/25/92 2/23/92 1/13/93 2/13/93 1/13/94 2/13/94 1/11/95 2/11/95 1/10/96 2/11/96 1/11/97 2/5/97 1/14/98 2/13/99 2/13/99	A A H H A A A H H A A A H H A A A H H H A A A A H H A A A A H H A	W W W W W L W L L L L L L L W W W W W W	69-49 62-60 103-70 98-67 94-88 71-75 88-64 97-69 71-56 84-68 68-72 86-59 86-98 64-74 61-62 70-87 75-87 65-79 69-81 73-68 88-52 78-47 78-47
1/31/87 (0T) 1/23/88 2/11/88 2/11/88 1/21/89 ▲ 3/10/89 1/20/90 2/18/90 1/14/91 2/16/91 1/25/92 2/23/92 1/13/93 2/13/93 2/13/94 2/13/94 1/11/95 2/11/95 ▲ 3/10/95 1/10/96 1/11/97 2/5/97 1/14/98 2/14/98 1/13/99 2/13/99 1/22/00 2/22/00	A A H H A A A H H A A A H H A A A H H A A A H H A A A A H H A	W W W W L L L L L L L L W W W W W W W W	69-49 62-60 103-70 98-67 94-88 71-75 88-64 97-69 71-56 89-67 77-86 84-68 68-72 86-59 86-98 68-69 64-74 61-62 70-87 54-57 65-79 69-81 73-68 88-52 78-47 82-72 102-71 75-61
1/31/87 (0T) 1/23/88 2/11/88 1/21/89 ▲ 3/10/89 1/20/90 2/18/90 1/14/91 1/25/92 2/23/92 1/13/93 2/13/93 1/13/94 2/13/94 1/11/95 2/11/95 ▲ 3/10/95 1/10/96 2/11/96 1/11/97 2/5/97 1/14/98 1/13/99 1/22/00 ▲ 3/11/00	A A H H A A A H H A A A H H A A A H H N N	W W W W L L L L L L L L W W W W W W W W	69-49 62-60 103-70 98-67 94-88 71-75 88-64 97-69 71-56 89-67 77-86 84-68 68-72 86-59 86-98 68-69 69-78 64-74 61-62 70-87 54-57 65-79 69-81 73-68 88-52 78-47 82-72 102-71 175-61 96-78 82-73
1/31/87 (0T) 1/23/88 2/11/88 2/11/88 1/21/89 ▲ 3/10/89 1/20/90 2/18/90 1/14/91 2/16/91 1/25/92 2/23/92 1/13/93 2/13/93 2/13/94 2/13/94 1/11/95 2/11/95 ▲ 3/10/95 1/10/96 1/11/97 2/5/97 1/14/98 2/14/98 1/13/99 2/13/99 1/22/00 2/22/00	A A H H A A A H H A A A H H A A A H H A A A H H A A A A H H A	W W W W L L L L L L L L W W W W W W W W	69-49 62-60 103-70 98-67 94-88 71-75 88-64 97-69 71-56 89-67 77-86 84-68 68-72 86-59 86-98 68-69 64-74 61-62 70-87 54-57 65-79 69-81 73-68 88-52 78-47 82-72 102-71 75-61
1/31/87 (0T) 1/23/88 2/11/88 12/11/89 ▲ 3/10/89 1/20/90 2/18/90 1/14/91 1/25/92 2/23/92 1/13/93 2/13/93 1/13/94 2/13/94 1/11/95 2/11/96 2/11/96 2/11/96 1/11/97 2/5/97 1/14/98 1/13/99 1/13/99 1/13/99 1/13/99 1/13/99 1/13/99 1/13/99 1/13/99 1/13/99 1/13/99 1/13/99 1/13/99 1/13/99 1/13/99 1/13/99 1/13/99 1/13/99 1/12/00 1/14/98	A A H H A A A H H A A A H H A A A H H H A A A H H H A A A A H H A A A A H H A A A A H H A A A A H H A A A A H H A A A A H H A A A A A H H A	W W W W W W W W W W W W W W W W W W W	69-49 62-60 103-70 98-67 94-88 71-75 88-64 97-69 71-56 89-67 77-86 84-68 68-72 86-59 86-98 68-69 69-78 64-74 61-62 70-87 54-57 65-79 69-81 73-68 88-52 78-47 82-72 102-71 75-61 96-78 82-73
1/31/87 (0T) 1/23/88 2/11/88 12/21/88 12/21/89 3/10/89 1/20/90 2/18/90 1/14/91 1/25/92 2/23/92 1/13/93 2/13/93 1/13/94 2/13/94 1/11/95 2/11/95 3/10/95 1/10/96 2/11/96 1/11/97 1/14/98 2/14/98 1/13/99 1/22/00 3/11/00 1/24/01 2/24/01	A A H H A A A H H A A A H H A A A H H A A A H H A A A H H A A A H H A A A A H H A A A A H H A A A A H H A	W W W W W W W W W W W W W W W W W W W	69-49 62-60 103-70 98-67 94-88 71-75 88-64 97-69 71-56 84-68 68-72 86-59 86-98 64-74 61-62 70-87 73-68 88-52 78-47 82-72 102-71 75-61 96-78 82-73 82-73 82-73 82-78
1/31/87 (0T) 1/23/88 2/11/88 12/11/89 ▲ 3/10/89 1/20/90 2/18/90 1/14/91 1/25/92 2/23/92 1/13/93 2/13/93 1/13/94 2/13/94 1/11/95 2/11/96 2/11/96 2/11/96 1/11/97 2/5/97 1/14/98 1/13/99 1/13/99 1/13/99 1/13/99 1/13/99 1/13/99 1/13/99 1/13/99 1/13/99 1/13/99 1/13/99 1/13/99 1/13/99 1/13/99 1/13/99 1/13/99 1/13/99 1/12/00 1/14/98	A A H H A A A H H A A A H H A A A H H H A A A H H H A A A A H H A A A A H H A A A A H H A A A A H H A A A A H H A A A A H H A A A A A H H A	W W W W W W W W W W W W W W W W W W W	69-49 62-60 103-70 98-67 94-88 71-75 88-64 97-69 71-56 84-68 68-72 86-59 86-98 64-74 61-62 70-87 73-68 88-52 78-47 82-72 102-71 75-61 96-78 82-73 82-73 82-73 82-78
1/31/87 (0T) 1/23/88 2/11/88 2/11/88 1/21/89 ▲ 3/10/89 1/20/90 2/18/90 1/14/91 2/16/91 1/25/92 2/23/92 1/13/93 2/13/93 1/13/94 2/13/94 1/11/95 2/11/95 1/10/96 2/11/96 1/11/97 2/5/97 1/14/98 1/13/99 2/13/99 1/22/00 2/22/00 ▲ 3/11/00 1/24/01 2/24/01 1/19/02	A A H H A A A H H A A H H A A H H A A H H H A A H H H A A H H H A A A H H H A A A H H A A A H H A A A H H A A A H H A A A H H H A A A H H A A A H H A A A H H A A A H H A A A H H A A A H H A A A H H A A A H H A A A H H A A A H H A A A H H A A A H H A A A H H A A A H H A A A H H A A A H H A A A H H A A A H H A A A H H H A A A H H A A A H H A A A H H A A A H H A A A A H H A A A A H H A	W W W W W W W W W W W W W W W W W W W	69-49 62-60 103-70 98-67 94-88 71-75 88-64 97-69 71-56 89-67 77-86 84-68 68-72 86-59 86-98 64-74 61-62 70-87 73-68 88-52 78-67 73-68 88-52 78-77 102-71 75-61 96-78 82-73 85-62 82-80 103-80
1/31/87 (0T) 1/23/88 2/11/88 2/11/88 1/21/89 ▲ 3/10/89 1/20/90 2/18/90 1/14/91 2/16/91 1/25/92 2/23/92 1/13/93 2/13/93 1/13/94 2/13/94 1/11/95 2/11/95 ▲ 3/10/95 1/10/96 2/11/96 1/11/97 2/5/97 1/14/98 2/14/98 1/13/99 1/23/99 1/22/00 2/22/00 ▲ 3/11/00 1/24/01 2/24/01 1/19/02 2/21/02	A A H H A A A H H A A A H H A A A H H A A A H H A A A H H A A A H H A A A A H H A A A A H H A A A A H H A A A A H H A A A A H H A A A A H H A A A A H H A A A A H H A A A A H H A A A A A H H A A A A A H H A A A A A H H A A A A A H H A A A A A H H A A A A H H A A A A A H H A A A A A H H A A A A A H H A A A A A H H A A A A A H H A A A A A H H A A A A A A H H A	W W W W W W W W W W W W W W W W W W W	69-49 62-60 103-70 98-67 94-88 71-75 88-64 97-69 71-56 84-68 68-72 86-59 86-98 68-69 68-69 68-69 68-72 73-86 88-52 78-47 82-72 102-71 75-61 96-78 82-73 85-62 82-80 103-80
1/31/87 (0T) 1/23/88 2/11/88 2/11/88 1/21/89 ▲ 3/10/89 1/20/90 2/18/90 1/14/91 2/16/91 1/25/92 2/23/92 1/13/93 2/13/93 1/13/94 2/13/94 1/11/95 2/11/95 1/10/96 2/11/96 1/11/97 2/5/97 1/14/98 1/13/99 2/13/99 1/22/00 2/22/00 ▲ 3/11/00 1/24/01 2/24/01 1/19/02	A A H H A A A H H A A H H A A H H A A H H H A A H H H A A H H H A A A H H H A A A H H A A A H H A A A H H A A A H H A A A H H H A A A H H A A A H H A A A H H A A A H H A A A H H A A A H H A A A H H A A A H H A A A H H A A A H H A A A H H A A A H H A A A H H A A A H H A A A H H A A A H H A A A H H A A A H H A A A H H H A A A H H A A A H H A A A H H A A A H H A A A A H H A A A A H H A	W W W W W W W W W W W W W W W W W W W	69-49 62-60 103-70 98-67 94-88 71-75 88-64 97-69 71-56 89-67 77-86 84-68 68-72 86-59 86-98 64-74 61-62 70-87 73-68 88-52 78-67 73-68 88-52 78-77 102-71 75-61 96-78 82-73 85-62 82-80 103-80
1/31/87 (0T) 1/23/88 2/11/88 2/11/88 1/21/89 ▲ 3/10/89 1/20/90 2/18/90 1/14/91 2/16/91 1/25/92 2/23/92 1/13/93 2/13/93 1/13/94 2/13/94 2/13/94 1/11/95 1/10/96 2/11/95 1/10/96 1/11/97 2/5/97 1/14/98 2/14/98 1/13/99 2/13/99 1/22/00 2/22/00 ▲ 3/11/00 1/24/01 1/19/02 2/21/02 ▲ 3/9/02	A A H H A A A H H A A A H H A A A H H A A A H H A A A A H H A A A A H H A A A A H H A A A A H H A A A A B A A A B A B	W W W W W W W W W W W W W W W W W W W	69-49 62-60 103-70 98-67 94-88 71-75 88-64 97-69 71-56 89-67 77-86 84-68 68-72 86-59 86-98 68-69 68-72 61-62 70-87 54-57 65-79 69-81 73-68 88-52 78-47 82-72 102-71 175-61 96-78 82-73 85-62 82-80 103-80 90-61 79-64
1/31/87 (0T) 1/23/88 2/11/88 2/11/88 1/21/89 ▲ 3/10/89 1/20/90 2/18/90 1/14/91 2/16/91 1/25/92 2/23/92 1/13/93 2/13/93 1/13/94 2/13/94 1/11/95 2/11/95 ▲ 3/10/95 1/10/96 2/11/96 1/11/97 2/5/97 1/14/98 2/14/98 1/13/99 1/23/99 1/22/00 2/22/00 ▲ 3/11/00 1/24/01 2/24/01 1/19/02 2/21/02	A A H H A A A H H A A A H H A A A H H A A A H H A A A H H A A A H H A A A A H H A A A A H H A A A A H H A A A A H H A A A A H H A A A A H H A A A A H H A A A A H H A A A A H H A A A A A H H A A A A A H H A A A A A H H A A A A A H H A A A A A H H A A A A H H A A A A A H H A A A A A H H A A A A A H H A A A A A H H A A A A A H H A A A A A H H A A A A A A H H A	W W W W W W W W W W W W W W W W W W W	69-49 62-60 103-70 98-67 94-88 71-75 88-64 97-69 71-56 84-68 68-72 86-59 86-98 68-69 68-69 68-69 68-72 73-86 88-52 78-47 82-72 102-71 75-61 96-78 82-73 85-62 82-80 103-80
1/31/87 (0T) 1/23/88 2/11/88 1/21/89 ▲ 3/10/89 1/20/90 2/18/90 1/14/91 1/25/92 2/23/92 1/13/93 2/13/93 1/13/94 1/11/95 2/11/95 ▲ 3/10/95 1/10/96 2/11/96 2/11/96 2/11/98 1/13/99 1/13/99 1/13/99 1/13/99 1/13/99 2/13/99 1/13/99 1/13/99 1/13/99 1/13/99 1/13/99 1/13/99 1/13/99 1/13/99 1/22/00 2/22/00 ▲ 3/11/00 1/24/01 2/24/01 1/19/02 2/21/02	A A H H A A A H H A A A H H A A A H H A A A H H A A A H H A A A H H A A A H H A A A B H A A B H A A B B B B	W W W W W W W W W W W W W W W W W W W	69-49 62-60 103-70 98-67 94-88 71-75 88-64 97-69 71-56 89-67 77-86 84-68 68-72 86-59 86-98 68-69 69-78 75-65 70-87 54-57 65-79 82-72 102-71 175-61 96-78 82-73 85-62 82-80 103-80 90-61 79-64 74-55
1/31/87 (0T) 1/23/88 2/11/88 12/21/88 12/21/89 3/10/89 1/20/90 2/18/90 1/14/91 1/25/92 2/23/92 1/13/93 2/13/93 1/13/94 1/11/95 2/11/96 2/11/96 2/11/96 1/11/97 2/5/97 1/14/98 2/14/98 1/13/99 2/13/99 1/22/00 2/22/00 3/11/00 1/24/01 2/24/01 1/19/02 2/21/02 3/9/02 1/12/03 2/13/03 (20T)	A A H H A A A A H H A A A A H H A A A A H H A A A A H H A A A A H H A A A A A H H A A A A A H H A A A A A H H A A A A A H H A A A A A H H A A A A A H H A A A A A H H A A A A A H H A A A A A H H A A A A A H H A A A A A H H A A A A A H H A A A A A H H A A A A A H H A A A A A H H A A A A A H H A	W W W W W W W W W W W W W W W W W L L W	69-49 62-60 103-70 98-67 94-88 71-75 88-64 97-69 71-56 89-67 77-86 84-68 68-72 86-59 86-98 68-69 69-78 64-74 61-62 70-87 54-57 65-79 69-81 73-68 88-52 78-47 82-72 102-71 75-61 96-78 82-73 85-62 82-80 103-80 90-61 79-64 74-55 80-94
1/31/87 (0T) 1/23/88 2/11/88 2/11/88 1/21/89 ▲ 3/10/89 1/20/90 2/18/90 1/14/91 2/16/91 1/25/92 2/23/92 1/13/93 2/13/93 1/13/94 2/13/94 1/11/95 2/11/95 ▲ 3/10/95 2/11/96 1/11/97 2/5/97 1/14/98 2/14/98 1/13/99 2/13/93 1/13/99 2/13/93 1/13/99 2/13/93 1/13/99 2/13/93 1/13/99 2/13/93 1/13/99 1/22/00 2/22/00 ▲ 3/11/00 1/24/01 2/24/01 1/19/02 2/21/02 1/12/03 2/13/03 (20T) 1/17/04	A A H H A A A H H A A A H H A A A H H A A A A H H A A A H H A A A H H A A A H H A A A H H A A A H H A A A A H H A A A A H H A A A A H H A A A A H H A A A A A A H H A A A A A A H H A	W W W W W W W W W W W W W W W W W W W	69-49 62-60 103-70 98-67 94-88 71-75 88-64 97-69 71-56 89-67 77-86 84-68 68-72 86-59 86-98 64-74 61-62 70-87 73-68 88-52 78-47 102-71 75-61 96-78 82-73 85-62 82-80 103-80 90-61 79-64 74-55 80-94 84-72
1/31/87 (0T) 1/23/88 2/11/88 2/11/88 1/21/89 ▲ 3/10/89 1/20/90 2/18/90 1/14/91 2/16/91 1/25/92 2/23/92 1/13/93 2/13/93 1/13/94 2/13/94 1/11/95 2/11/95 ▲ 3/10/95 2/11/96 1/11/97 2/5/97 1/14/98 2/14/98 1/13/99 2/13/93 1/13/99 2/13/93 1/13/99 2/13/93 1/13/99 2/13/93 1/13/99 2/13/93 1/13/99 1/22/00 2/22/00 ▲ 3/11/00 1/24/01 2/24/01 1/19/02 2/21/02 1/12/03 2/13/03 (20T) 1/17/04	A A H H A A A H H A A A H H A A A H H A A A A H H A A A H H A A A H H A A A H H A A A H H A A A H H A A A A H H A A A A H H A A A A H H A A A A H H A A A A A A H H A A A A A A H H A	W W W W W W W W W W W W W W W W W L L W	69-49 62-60 103-70 98-67 94-88 71-75 88-64 97-69 71-56 89-67 77-86 84-68 68-72 86-59 86-98 64-74 61-62 70-87 73-68 88-52 78-47 102-71 75-61 96-78 82-73 85-62 82-80 103-80 90-61 79-64 74-55 80-94 84-72
1/31/87 (0T) 1/23/88 2/11/88 2/11/88 1/21/89 ▲ 3/10/89 1/20/90 2/18/90 1/14/91 1/25/92 2/23/92 1/13/93 2/13/93 1/13/94 2/13/94 1/11/95 2/11/95 1/10/96 2/11/96 1/11/97 2/5/97 1/14/98 2/14/98 1/13/99 1/22/00 2/22/00 ▲ 3/11/00 1/24/01 1/24/01 2/24/01 1/19/02 2/21/02 ▲ 3/9/02 1/17/04 2/18/04	A A H H A A A H H A A A H H A A A H H A A A H H A A A H H A A A H H A A A H H A A A H H A A A A H H A A A A H H A A A A H A A A H A A A A H A A A A A H A	W W W W W W W W W W W W W W W W W W W	69-49 62-60 103-70 98-67 94-88 71-75 88-64 97-69 71-56 84-68 68-72 86-59 86-98 68-69 69-78 64-74 61-62 70-87 73-68 88-52 78-67 73-68 88-52 78-47 102-71 75-61 96-78 82-73 85-62 82-80 103-80 90-61 79-64 74-55 80-94 84-72 84-90
1/31/87 (0T) 1/23/88 2/11/88 2/11/88 1/21/89 ▲ 3/10/89 1/20/90 2/18/90 1/14/91 2/16/91 1/25/92 2/23/92 1/13/93 2/13/93 1/13/93 2/13/94 2/13/94 1/11/95 2/11/95 ▲ 3/10/95 1/10/96 1/11/97 2/5/97 1/14/98 2/14/98 1/13/99 2/13/99 1/22/00 2/22/00 ▲ 3/11/00 1/24/01 1/19/02 2/21/02 ▲ 3/9/02 1/12/03 2/13/03 (20T) 1/17/04 2/18/04 2/18/04	A A H H A A A H H A A A H H A A A H H A A A H H A A A H H A A A H H A A A H H A A A H H A A A A H H A A A A H A	W W W W W W W W W W W W W W W W W W W	69-49 62-60 103-70 98-67 94-88 71-75 88-64 97-69 71-56 89-67 77-86 84-68 68-72 86-59 86-98 68-69 68-72 64-74 61-62 70-87 73-65-79 69-81 73-68 88-52 78-47 82-72 102-71 75-61 96-78 82-73 85-62 82-80 103-80 90-61 79-64 74-55 80-94 84-72 84-90
1/31/87 (0T) 1/23/88 2/11/88 2/11/88 1/21/89 ▲ 3/10/89 1/20/90 2/18/90 1/14/91 1/25/92 2/23/92 1/13/93 2/13/93 1/13/94 2/13/94 1/11/95 2/11/95 1/10/96 2/11/96 1/11/97 2/5/97 1/14/98 2/14/98 1/13/99 1/22/00 2/22/00 ▲ 3/11/00 1/24/01 1/24/01 2/24/01 1/19/02 2/21/02 ▲ 3/9/02 1/17/04 2/18/04	A A H H A A A H H A A A H H A A A H H A A A H H A A A H H A A A H H A A A H H A A A H H A A A A H H A A A A H H A A A A H A A A H A A A A H A A A A A H A	W W W W W W W W W W W W W W W W W W W	69-49 62-60 103-70 98-67 94-88 71-75 88-64 97-69 71-56 84-68 68-72 86-59 86-98 68-69 69-78 64-74 61-62 70-87 73-68 88-52 78-67 73-68 88-52 78-47 102-71 75-61 96-78 82-73 85-62 82-80 103-80 90-61 79-64 74-55 80-94 84-72 84-90

'S BAS	ΛI		МЦ
1/8/06	Α	W	82-64
2/14/06	Н	W	93-70
▲ 3/11/06	N	W	78-66
1/18/07	Н	W	62-40
2/17/08	Α	L	73-86
1/28/09	Α	L	68-70
2/22/09	Н	W	101-91
1/17/10	Н	W	90-70
1/22/11	Α	W	83-59
1/19/12	Н	W	91-73
2/28/12	Α	W	79-71
1/5/13	Н	W	80-62
1/30/13	Α	W	75-70
2/4/14	Н	W	83-63
3/5/14	A	Ĺ	72-82
1/7/15	Α	W	73-65
3/4/15	Н	W	94-51
1/6/16	A	W	91-75
3/1/16	Н	W	79-71
1/28/17	Α	W	85-83
2/18/17	Н	W	99-94
1/13/18	Н	W	89-71
1/23/18	Α	W	84-70
1/8/19	A	W	87-65
3/5/19	Н	W	71-70
1/11/20	Н	W	90-59
2/25/20 (20T)	Α	Ĺ	101-113
1/9/21	Н	W	79-68
2/17/21	Α	W	84-60
At LJVM Coliseum: Du	ıke le	ads 18-12	
At LJVM Coliseum: Du In ACC Tournament: L Longest Duke win str Longest WF win strea Biggest Duke win: 113 Biggest Duke Ioss: 53	ike lea Duke li eak: 1! ik: 9 (2 i-71 (2)	ads 18-12 eads 14-4 9 (1924-3 2/13/93-1/ /28/67) 3/5/82)	‡ 7)
At LJVM Coliseum: Du In ACC Tournament: L Longest Duke win str Longest WF win strea Biggest Duke win: 13 Biggest Duke loss: 53 Duke under Mike Krzy WASHINGTON Duke leads 5-1	ike lea Duke li eak: 1! k: 9 (2 -71 (2) !-88 (3 //zews	ads 18-12 eads 14-4 9 (1924-3. 2/13/93-1/ (28/67) 8/5/82) ki: 57-25	! 7) (11/97)
At LJVM Coliseum: Du In ACC Tournament: L Longest Duke win str Longest WF win strea Biggest Duke win: 113 Biggest Duke loss: 53 Duke under Mike Krzy WASHINGTON Duke leads 5-1 12/4/76	ike lea Duke li eak: 1! ik: 9 (2 -71 (2) -88 (3 /zews	ads 18-12 eads 14-4 9 (1924-3. 2/13/93-1/ (28/67) 3/5/82) ki: 57-25	1 77) (11/97) 83-81
At LJVM Coliseum: Du In ACC Tournament: Le Longest Duke win str Longest WF win strea Biggest Duke win: 113 Biggest Duke loss: 53 Duke under Mike Krz WASHINGTON Duke leads 5-1 12/4/76 3/18/84	Ike lea Duke li Peak: 1! Prof. (2/ Prof. (2/ P	ads 18-12 eads 14-4 9 (1924-3, 2/13/93-1, (28/67) 3/5/82) ki: 57-25 W L	83-81 78-80
At LJVM Coliseum: Du In ACC Tournament: L Longest Duke win str Longest WF win strea Biggest Duke win: 113 Biggest Duke loss: 53 Duke under Mike Krz WASHINGTON Duke leads 5-1 12/4/76 3/18/84 1/12/85	uke lea Duke lo eak: 1! k: 9 (2 -7-1 (2) -1-88 (3 //zews.	ads 18-12 eads 14-4 9 (1924-3: 2/13/93-1/ (28/67) 8/5/82) ki: 57-25 W L W	83-81 78-80 71-59
At LJVM Coliseum: Du In ACC Tournament: L Longest Duke win stra Longest WF win stra Biggest Duke win: 113 Biggest Duke loss: 53 Duke under Mike Krzy WASHINGTON Duke leads 5-1 12/4/76 3/18/84 1/12/85 1/3/89	uke lea Duke lo eak: 1! -7-71 (2) -1-88 (3 -7-88	ads 18-12 eads 14-4 9 (1924-3. 2/13/93-1/ (28/67) 8/5/82) ki: 57-25 W L W	83-81 78-80 71-59 87-61
At LJVM Coliseum: Du In ACC Tournament: L Longest Duke win str Longest WF win stre Biggest Duke win: 113 Biggest Duke loss: 53 Duke under Mike Krzj WASHINGTON Duke leads 5-1 12/4/76 1/12/85 1/3/89 12/23/89	H N H	ads 18-12 eads 14-4 9 (1924-3. 2/13/93-1/ (28/67) 3/5/82) ki: 57-25 W L W W	83-81 78-80 71-59 87-61 74-64
At LJVM Coliseum: Du In ACC Tournament: Le Longest Duke win str Longest WF win strea Biggest Duke win: 113 Biggest Duke loss: 53 Duke under Mike Krz WASHINGTON Duke leads 5-1 12/4/76 3/18/84 1/12/85 1/3/89 12/23/89 12/10/11 WASHINGTON C	H N N N	ads 18-12 eads 14-4 9 (1924-3. 2/13/93-1/ (28/67) 8/5/82) W L W W W	83-81 78-80 71-59 87-61
At LJVM Coliseum: Du In ACC Tournament: Le Longest Duke win str Longest WF win strea Biggest Duke win: 113 Biggest Duke loss: 53 Duke under Mike Krz WASHINGTON Duke leads 5-1 12/4/76 3/18/84 1/12/85 1/3/89 12/23/89 12/10/11 WASHINGTON C	H N N N	ads 18-12 eads 14-4 9 (1924-3. 2/13/93-1/ (28/67) 8/5/82) W L W W W	83-81 78-80 71-59 87-61 74-64
At LJVM Coliseum: Du In ACC Tournament: Le Longest Duke win str Longest WF win strea Biggest Duke win: 113 Biggest Duke wins: 13 Biggest Duke loss: 53 Duke under Mike Krzy WASHINGTON Duke leads 5-1 12/4/76 3/18/89 12/23/89 12/10/11 WASHINGTON C Duke leads 1-0 11/29/77 WASHINGTON &	H N H N N H H N H H N H H N H H N H H N H H N H H N H H N H H N H H N H H N H H N H H N H H N H H N H H N H H N H N H N H N H N H N H N H N H N H N H N H N H N H N H N H N H N H N H N N H N H N N H N N H N N H N N H N N H N N H N N H N	ads 18-12 eads 14-4 0 (1924-3: 14-4 0 (1924-3: 15-82) 0 (1924-3: 1	83-81 78-80 71-59 87-61 74-64 86-80
At LJVM Coliseum: Du In ACC Tournament: Le Longest Duke win str Longest WF win strea Biggest Duke loss: 53 Duke under Mike Krzy WASHINGTON Duke leads 5-1 12/4/76 3/18/84 1/12/85 1/3/89 12/23/89 12/10/11 WASHINGTON C Duke leads 1-0 11/29/77 WASHINGTON & Duke leads 25-17	H N H N LEE	mds 18-12 eads 18-12 eads 14-4 0 (1924-3) (19	83-81 78-80 71-59 87-61 74-64 86-80
■ 3/18/84 1/12/85 1/3/89 12/23/89 12/10/11 WASHINGTON C Duke leads 1-0 11/29/77 WASHINGTON & Duke leads 25-17 1913	H N H N N H H N H H N H H N H H N H H N H H N H H N H H N H H N H H N H H N H H N H H N H H N H H N H H N H H N H N H N H N H N H N H N H N H N H N H N H N H N H N H N H N H N H N H N N H N H N N H N N H N N H N N H N N H N N H N N H N	mads 18-12 eads 14-4 9 (1924-3 14-4 9 (1924-3 15-8 16-8 16-8 16-8 16-8 16-8 16-8 16-8 16	83-81 78-80 71-59 87-61 74-64 86-80
At LJVM Coliseum: Du In ACC Tournament: Le Longest Duke win str Longest WF win strea Biggest Duke loss: 53 Duke under Mike Krzy WASHINGTON Duke leads 5-1 12/4/76 3/18/84 1/12/85 1/3/89 12/23/89 12/10/11 WASHINGTON C Duke leads 1-0 11/29/77 WASHINGTON & Duke leads 25-17	H N H N LEE	mds 18-12 eads 18-12 eads 14-4 0 (1924-3) (19	83-81 78-80 71-59 87-61 74-64 86-80

1917 18-20 1918 24-16 2/25/19 17-38 2/24/20 12-30 1921 Α 1927 20-31 2/8/28 53-41 1930 29-33 Н 1930 W 30-29 2/4/32 30-27 2/18/32 Н 12-21 2/2/33 31-15 2/25/33 N 41-32 W 1/30/34 Н W 41-37 2/5/34 41-27 3/3/34 29-30 2/2/35 31-27 Н 2/8/35 33-30 3/3/35 N 27-31 2/26/36 27-43 2/8/37 37-35 2/16/37 31-37 2/14/38 48-39 1/9/39 Н 41-46 2/16/39 35-36 2/17/40 Н 28-27

Α

Н

28-30

45-33

2/11/41

2/15/41

2021-22 DUKE MEN'S BASKETBALL

2/10/42	Α	W	63-34
2/14/42	Н	W	68-38
3/5/42	N	W	59-41
2/9/43	Α	W	71-44
2/4/47	Н	W	71-57
12/19/47	Α	W	72-39
1/6/49	Α	W	58-45
12/17/49 (OT)	Α	W	81-67
12/16/50	Α	W	97-69
2/14/51	Н	W	94-68
12/9/52	Α	W	91-80

WEST VIRGINIA

WEST VIICOIN			
Duke leads 18-7			
1/13/51	Н	W	77-73
12/22/51	Α	L	74-95
3/7/52	N	W	90-88
2/3/53	Н	W	91-86
12/19/53	Α	W	67-64
12/27/54	N	W	92-79
2/5/55	Н	W	115-75
12/15/56	N	L	82-83
12/27/56	N	W	73-67
1/27/58	Н	W	72-68
12/12/58	Α	L	63-101
12/10/60	N	W	66-64
12/18/61	Α	W	69-65
1/26/63	Н	W	111-71
12/7/63	N	W	86-81
2/6/65	Н	W	109-89
2/7/66	Α	L	90-94
2/4/67	N	W	91-75
2/12/69	Α	L	88-90
2/7/70	N	W	82-70
1/31/76	Н	W	86-77
1/29/77	Α	L	65-70
3/18/89	N	W	70-63
3/22/08	N	L	67-73
4/3/10	N	W	78-57

WESTERN CAROLINA

Duke	leads	3-0

12/30/93	Н	W	87-67
12/20/95	Н	W	107-67
12/30/96	Н	W	104-54

WESTERN KENTUCKY

Duke leads 4-0			
12/30/68	N	W	73-72
12/26/73	N	W	75-69
12/27/75	N	W	111-90
11/25/78	Α	W	78-53

WESTERN MICHIGAN

Duke leads 1-0 110-70 12/30/11 H W

WILLIAM & MARY

Duke leads 28-3			
1/11/12		W	52-16
2/5/25	Α	L	15-23
2/11/25	Н	W	21-16
1/9/32 (OT)	Н	W	28-20
2/28/41	N	W	57-42
2/24/44	N	W	68-25
2/23/45	N	W	59-22
2/3/47	Н	W	69-45
2/5/48	Α	W	45-36
3/3/50	N	W	60-50
1/15/51	Α	L	57-74
2/6/51	Н	W	61-54
3/2/51	N	W	71-69
2/7/52	Н	W	68-62
2/19/53 (OT)	Α	L	82-85
12/12/53	Н	W	109-44
12/13/69	Н	W	84-77
2/12/72	Н	W	87-69
12/2/72	Н	W	98-74
12/3/73	Α	W	93-79
2/2/83	Н	W	73-71
11/30/83	Α	W	70-68
11/28/84	Н	W	92-60
11/26/85	Α	W	84-61
1/5/87	Н	W	82-46
1/4/88	Н	W	101-70
1/11/89	Н	W	100-38
1/22/90	Α	W	109-76
12/30/91	Н	W	97-61
1/2/00	Н	W	96-55
11/23/16	Н	W	88-67

WINTHROP

Duke leads 2-0			
3/14/02	N	W	84-37
11/29/19	Н	W	83-70

WISCONSIN

Duke leads 3-	I		
11/27/07	Н	W	82-58
12/2/09	Α	L	69-73
12/3/14	Α	W	80-70

N W

68-63

4/6/15 WOFFORD

Duke leads 7-0			
1913	Α	W	47-12
1914	Α	W	50-15
1931		W	43-24
1/4/35	Н	W	40-33
1/6/36	Н	W	36-28
12/31/14	Н	W	84-55
12/19/19	Н	W	86-57

WYOMING

Duke leads 2-0			
12/29/55	N	W	71-54
12/29/60	N	W	86-59

XAVIER Duke leads 4-0

	3/14/87	N	W	65-60
	12/4/93	Н	W	82-60
	3/28/04	N	W	66-63
	12/20/08	N	W	82-64
YA	LE			
Du	ke leads 6-0			

YALL			
Duke leads 6-0			
1/3/36	Н	W	52-17
12/30/59	N	W	56-53
12/29/73	Н	W	105-80
11/25/15	Н	W	80-61
3/19/16	N	W	71-64
12/8/18	Н	W	91-58

Duke vs. Division es

	11715
AMERICA EAST	W-L 2-0
Albany Binghamton	1-0
Hartford	1-0
Maine	1-0
Mass. Lowell	
MdBaltimore County	
New Hampshire	1-0
NJIT	
Stony Brook	
Vermont	3-0
Totals	9-0
AMERICAN	W-L
Central Florida	1-0
Cincinnati	2-1
East Carolina	21-0
Houston	1.0
Memphis SMU	1-0 3-1
South Florida	3-0
Temple	20-10
Tulane	2-1
Tulsa	3-0
Wichita State	
Totals	56-13
ASUN	W-L
Bellarmine	1-0
Central Arkansas	1-0
Eastern Kentucky	1-0
Florida Gulf Coast	1-0
Jacksonville	
Jacksonville State	
Kennesaw State	1-0
Liberty Lipscomb	1-0
North Alabama	
North Florida	
Stetson	10-2
Totals	15-2
ATLANTIC 10	W-L
Davidson	90-17
Dayton	5-1
Duquesne	5-1
Fordham	
George Mason	3-0
George Washington	15-12
La Salle Massachusetts	4-0 1-0
Rhode Island	5-0
Richmond	8-2
Saint Louis	4-0
St. Bonaventure	0-1
St. Joseph's	10-0
VCU	2-1
Totals	152-35
BIG 12	W-L
Baylor	1-0
Iowa State	1-0
Kansas	8-5
Kansas State	1-0
Oklahoma State	4-0
Oklahoma State TCU	1-0
Texas	5-0
Texas Tech	1-0
West Virginia	18-7
Totals	40-12
BIG EAST	W-L
Butler	3-0
Connecticut	6-4
Creighton	1-0
DePaul	4-0
Georgetown	9-7
Marquette	6-2
Providence Seton Hall	1-1 7-1
	17-7
St. John S	
	7-4
St. John's Villanova Xavier Totals	7-4 4-0 59-22

ın I Confei	renc
BIG SKY	W-L
Eastern Washington	
Idaho	
Idaho State	
Montana Montana State	1-0
North Dakota	
Northern Arizona	
Northern Colorado	
Portland State	2-0
Sacramento State	
Southern Utah	
Weber State Totals	3-0
BIG SOUTH	W-L
Campbell	2-0
Charleston Southern	
Gardner-Webb	2-0
Hampton	1-0
High Point	3-0
Longwood	
North Carolina A&T	8-0
Presbyterian Radford	3-0 2-0
UNC Asheville	2-0
USC Upstate	2-0
Winthrop	2-0
Totals	25-0
BIG TEN	W-L
Illinois	5-3
Indiana	7-3
lowa Maruland	7-1 114-63
Maryland Michigan	22-8
Michigan State	13-4
Minnesota	2-1
Nebraska	
Northwestern	7-0
Ohio State	4-3
Penn State	9-1
Purdue	3-4
Rutgers	3-0
Wisconsin Totals	3-1 199-92
BIG WEST	W-L
Cal Poly	
CSU Bakersfield	
Cal State Fullerton	
Cal State Northridge	
Hawai'i	1-0
Long Beach State	3-0
UC Davis	
UC Irvine	
oc miverside	
IIC San Diego	
UC San Diego UC Santa Barbara	
	4-0
Totals COLONIAL	
Totals COLONIAL Charleston	W-L
UC San Diego UC Santa Barbara Totals COLONIAL Charleston Delaware Drexel	W-L 2-0
Totals COLONIAL Charleston Delaware Drexel	W-L 2-0 1-0
Totals COLONIAL Charleston Delaware	W-L 2-0 1-0
Totals COLONIAL Charleston Delaware Drexel Elon Hofstra	W-L 2-0 1-0
COLONIAL Charleston Delaware Drexel Elon Hofstra James Madison Northeastern	W-L 2-0 1-0 20-5
Totals COLONIAL Charleston Delaware Drexel Elon Hofstra James Madison Northeastern Towson	W-L 2-0 1-0 20-5 4-0
Totals COLONIAL Charleston Delaware Drexel Elon Hofstra James Madison Northeastern	2-0 20-0 20-5

5	
CONFERENCE USA	W-L
Alabama-Birmingham	3-0
Charlotte	6-1
Florida Atlantic	1-0
Florida International	
Louisiana Tech	
Marshall	
Middle Tennessee	
North Texas	
Old Dominion	2-0
Rice Southern Mississippi	1-0
Southern Mississippi Texas San Antonio	
UTEP	
Western Kentucky	4-0
Totals	17-1
iotais	
HORIZON	W-L
Cleveland State	
Detroit	2-0
Illinois-Chicago	1-0
IPFW	
IUPUI	
Northern Kentucky	
Oakland	-
Robert Morris	1-0
Wisconsin-Green Bay	
Wisconsin-Milwaukee	-
Wright State	
Youngstown State Totals	4-0
101013	70
IVY LEAGUE	W-L
Brown	4-1
Columbia	2-1
Cornell	5-0
Dartmouth	
Harvard	10-0
Pennsylvania	10-6
Princeton	19-1
Yale Totals	6-0 56-9
IUIdis	30-9
METRO ATLANTIC	W-L
Canisius	4-1
Fairfield	4-0
lona	1-0
Manhattan	
Marist	1-0
Monmouth	2-0
Niagara	
Quinnipiac	
Rider	1-0
Siena St. Potor's	1-0
St. Peter's Totals	0-2 14-3
iotais	14 3
MID-AMERICAN	W-L
Akron	-
Ball State	1-0
Bowling Green	
Buffalo Control Michigan	1-0
Central Michigan	1-0
Eastern Michigan	2-1
Kent State Miami (Ohio)	2-0 1-0
Northern Illinois	170
Ohio	1-0
Toledo	2-0
Western Michigan	1-0
Totals	12-1

MEAC	W-L
Coppin State	1-0
Delaware State	1-(
Howard MdEastern Shore	
Morgan State	-
Norfolk State	-
North Carolina Central	1-0
South Carolina State	7-(
Totals	10-0
MISSOURI VALLEY	W-L
Bradley	2-
Drake Evansville	1-0
Illinois State	1-(
Indiana State	-
Loyola-Chicago	1-
Missouri State	1-0
Northern Iowa Southern Illinois	3-
Valparaiso	3-0
Totals	12-3
MOUNTAIN WEST	wı
MOUNTAIN WEST Air Force	W-L 1-(
Boise State	-
Colorado State	3-0
Fresno State	1-0
Nevada New Mayica	-
New Mexico San Diego State	3-0
San Jose State	1-0
UNLV	2-2
Utah State	1-0
Wyoming Totals	2-0 14-2
iotuis	
NORTHEAST	W-L
Bryant Connecticut State	1-(
Central Connecticut State Farleigh Dickinson	-
Long Island	0-
Merrimack	-
Mount St. Mary's Sacred Heart	
St. Francis (N.Y.)	-
St. Francis (Pa.)	1-0
Wagner	0-
Totals	3-2
OHIO VALLEY	W-L
Austin Peay	-
Belmont	2-0
Eastern Illinois Morehead State	
Murray State	1-0
SIU-Edwardsville	-
Southeast Missouri State	-
Tennessee State Tennessee Tech	1-(
Tennessee-Martin	1-0
Totals	5-0
D10.12	
PAC-12 Arizona	W-L 4-5
Arizona State	1-(
California	2-2
Colorado	1-
Oregon Oregon State	1- 2-(
Oregon State Southern California	4-2
Stanford	1-2
UCLA	10-6
Utah Washington	3-2 5-
Washington State	J-
Totals	34-22

PATRIOT	W-L
American	
Army West Point	11-3
Boston University	6-0
Bucknell	3-0 2-1
Colgate Holy Cross	2-0
Lafayette	1-0
Lehigh	4-
Loyola (Md.)	2-0
Navy	28-13
Totals	59-18
SOUTHEASTERN	W-L
Alabama	8-3
Arkansas	1-2
Auburn	4-0
Florida Georgia	14-4 2-3
Kentucky	10-12
LSU	5-2
Mississippi	
Mississippi State	1-2
Missouri	2-0
South Carolina Tennessee	57-20 8-7
Texas A&M	1-0
Vanderbilt	10-5
	123-60
COLUMNICAL	
SOUTHERN	W-L
Chattanooga The Citadel	9-0
East Tennessee State	0-1
Furman	8-
Mercer	3-2
Samford	
UNC Greensboro	10-0
VMI Western Carolina	19-9 3-0
Wofford	7-0
Totals	59-13
SOUTHLAND	W-L
Houston Baptist Incarnate Word	
McNeese State	
New Orleans	1-0
Nicholls State	
Northwestern State	-
Southeastern Louisiana	
Texas A&M-Corpus Christi Totals	1-0
iotais	1.0
SUMMIT	W-L
Denver	
Nebraska-Omaha	
North Dakota North Dakota State	1-0
Oral Roberts	1-0
South Dakota	1-0
South Dakota State	
St. Thomas	
UMKC	-
Western Illinois Totals	2-0
iotais	2-0
SUN BELT	W-L
Appalachian State	8-1
Arkansas-Little Rock	
Arkansas State	1-0
Coastal Carolina Georgia Southern	1-0 3-0
Georgia State	2-0
Louisiana-Lafayette	1-0

DATRIAT	W I
PATRIOT	W-L
American	11-3
Army West Point Boston University	
Bucknell	3-0
Colgate	2-1
Holy Cross	
Lafayette	1-0
Lehigh	4-1
Loyola (Md.)	2-0
Navy	
Totals	59-18
COLITHEACTEDN	W-L
SOUTHEASTERN	8-3
Alabama Arkansas	
Auburn	4-0
Florida	14-4
Georgia	
Kentucky	
LSU	5-2
Mississippi	
Mississippi State	
Missouri	2-0
South Carolina	
Tennessee Texas A&M	8-7 1-0
Vanderbilt	
Totals	123-60
101013	123 00
SOUTHERN	W-L
Chattanooga	
The Citadel	9-0
East Tennessee State	
Furman	8-1
Mercer	3-2
Samford UNC Greensboro	10-0
AMI OMC GLEGIIZDOLO	19-9
Western Carolina	
Wofford	7-0
Totals	59-13
SOUTHLAND	W-L
Houston Baptist Incarnate Word	
McNeese State	
New Orleans	1-0
Nicholls State	
Northwestern State	
Southeastern Louisiana	
Texas A&M-Corpus Christ	
Totals	1-0
SUMMIT	W-L
	W-L
Nebraska-Omaha	
North Dakota	
North Dakota State	1-0
Oral Roberts	
South Dakota	
South Dakota State	
St. Thomas	
UMKC Western Illinois	
Totals	2-0
101013	- 0
SUN BELT	W-L
Appalachian State	8-1
Arkansas-Little Rock	
Arkansas State	
Coastal Carolina	1-0
Georgia Southern	
Georgia State	2-0
Louisiana-Lafayette	1-0
Louisiana-Monroe South Alabama	1-0
Texas Arlington	
Texas State	
TCAUS STUTE	

1-0 17-1

Troy Totals

01114.0	
SWAC	W-L
Alabama A&M	1.0
Alabama State Alcorn State	1-0
Arkansas-Pine Bluff	1-0
Bethune-Cookman	1-0
Florida A&M	1-0
Grambling State	
Jackson State	
Mississippi Valley State	1-0
Prairie View A&M	
Southern	2-0
Texas Southern	1-0
Totals	7-0
WEST COAST	W-L
Brigham Young	1-1
Gonzaga	3-1
Loyola Marymount	
Pacific	2-0
Pepperdine	1-0
Portland	3-0
St. Mary's (Calif.)	
San Diego	
San Francisco	1-1
Santa Clara	3-0
Totals	14-3
WESTERN ATHLETIC	W-L
Abilene Christian	W L
Cal Baptist	
Chicago State	
Dixie State	
Grand Canyon	1-0
Lamar	2-0
New Mexico State	1-0
Sam Houston State	
Seattle	
Stephen F. Austin	0-1
Tarleton State	
Texas Rio Grande Valley	
Utah Valley	1-0
Totals	5-1

Duke Dominance

Duke has dominated college basketball since the 1997-98 season (24-year span). Among Duke's incredible accomplishments from the 1997-98 through the 2021-22 seasons were the 2001, 2010 & 2015 NCAA Championships, five Final Four appearances, four consecutive ACC regular season championships from 1998-2001, 12 ACC Tournament titles, including an unprecedented five consecutive ACC Tournament titles from 1999-2003, six times ranked number one in the final AP poll and a national-high 697 victories, an average of 29.0 per season. The following is a look at Duke compared with several prominent programs during this 24-year period, sorted by number of victories.

Team	Overall Victories	20-Win Seasons	30-Win Seasons	Regular Season Conference Titles	Conference Tourney Titles	NCAA Titles	National Players of the Year	Final AP No. 1 Ranking	Final Fours	Consensus First Team All-Americas	Academic All-Americas	Top 10 Final RPI	NBA Lotto Picks	NCAA Tourney Wins
Duke	697	23 ²	12	7 T26	12 ²	3 T2	8	6⁺ [′]	5 T3	13#	8 T3	18	23	61
Kansas	694	24	12	18	10	1	3	3	5	8	3	16	16	53
Gonzaga	682	24	7	22	17	0	1	1	2	5	7	6	6	39
Kentucky	642	22	7	13	11	2	2	3	5	5	1	16	20	53
North Carolina	618	19	8	10	4	3	2	2	7	6	7	14	14	50
Michigan State	610	20	5	10	6	1	2	0	8	3	4	7	3	52
Florida	577	20	3	7	4	2	0	1	4	0	7	7	6	41
Arizona	572	20	6	9	4	0	0	0	1	4	0	9	12	33
Connecticut	566	17	7	6	6	4	1	0	5	4	2	8	11	42
Villanova	561	17	5	8	4	2	1	1	3	4	2	8	2	30
Wisconsin	557	18	4	5	3	0	1	0	3	2	0	3	2	34
Cincinnati	555	18	3	9	5	0	1	0	0	3	0	5	2	14
Xavier	553	19	1	9	4	0	1	0	0	1	1	3	0	21
Utah State	549	18	2	9	8	0	0	0	0	0	1	0	0	1
Creighton	544	21	0	5	8	0	1	0	0	3	4	0	1	7
Butler	541	19	2	9	6	0	0	0	2	0	10	1	1	22
Maryland	539	16	1	3	1	1	0	0	2	1	0	3	4	25
Murray State	535	14	2	13	9	0	0	0	0	1	0	0	1	3
BYU	530	19	2	6	1	0	1	0	0	1	2	2	2	4
UCLA	529	16	4	4	3	0	0	0	4	3	0	4	7	34
Memphis	529	17	4	8	6	0	0	0	0	1	0	4	4	11
Texas	525	17	2	3	1	0	2	0	1	4	1	5	9	19
VCU	524	14	0	5	5	0	0	0	1	0	0	0	0	9
Wichita State	516	14	4	6	2	0	0	0	1	0	0	2	0	12
Illinois	515	17	1	5	3	0	1	1	1	1	0	3	2	19
Oregon	515	15	2	5	5	0	0	0	1	1	1	3	2	21
Kent State	513	17	1	9	6	0	0	0	0	0	0	0	0	4
Oklahoma	511	16	2	1	3	0	2	0	2	3	2	4	3	23
Dayton	509	17	0	6	1	0	1	0	0	1	0	1	1	6
Pittsburgh	506	14	2	4	2	0	0	0	0	1	0	4	1	16
Stanford	506	13	3	4	1	0	0	1	1	2	5	3	3	16
Purdue	501	14	1	3	1	0	1	0	0	2	4	3	0	23
Vermont	499	17	0	11	7	0	0	0	0	0	0	0	0	2
San Diego State	499	16	3	8	6	0	0	0	0	0	0	3	0	6
Notre Dame	497	16	1	1	1	0	0	0	0	3	4	3	0	13
Oklahoma State	497	17	1	1	2	0	0	0	1	1	0	3	2	14
Tennessee	497	13	2	6	0	0	0	0	0	1	0	5	1	17
Marquette	491	14	0	2	0	0	0	0	1	2	0	2	1	13
Saint Marys	491	14	1	3	3	0	0	0	0	0	3	0	0	4
Davidson	489	14	0	12	1	0	0	0	0	1	1	0	1	3
West Virginia	487	13	1	0	1	0	0	0	1	0	7	1	1	20
Virginia	487	11	4	6	2	1	0	1	1	1	0	5	1	14
Syracuse	484	15	3	4	0	1	0	0	3	2	2	4	6	31
UNLV	480	13	1	2	4	0	0	0	0	0	0	0	4	3
Western Kentucky	480	16	0	7	7	0	0	0	0	0	1	0	0	4
New Mexico State	480	16	1	8	10	0	0	0	0	0	3	0	0	0
Charleston	479	15	0	0	0	0	0	0	0	0	5	0	0	0
Valparaiso	476	12	1	11	7	0	0	0	0	0	2	0	0	2
Utah	476	13	1	7	3	0	1	0	1	2	4	1	4	12
Alabama	476	11	0	4	1	0	0	0	0	0	i	2	3	8
Chart above sorted	by the top 50	teams in n	umber of vic	tories; remaining ACC		above:		-		-			-	
NC State	462	14	0	0	0	0	0	0	0	0	0	0	2	10
Miami	458	12	0	2	1	0	0	0	0	0	1	2	1	8
Florida State	442	11	0	11	1	0	0	0	0	0	11	1	5	12
Louisville	434	14	3	1	11	0	0	1	1	1	3	5	2	13
Clemson	427	9	0	0	0	0	0	0	0	0	0	0	0	3
Wake Forest	396	7	0	1	0	0	0	0	0	2	2	11	2	6
Georgia Tech	395	6	0	0	11	0	0	0	1	0	1	1	3	7
Virginia Tech	391	8	0	0	0	0	0	0	0	0	0	0	0	3
Boston College	379	8	0	3	1	0	0	0	0	0	0	1	1	6

Bold - Category leader; Duke's rank in each category is listed, if not leading.

Notes

+ Duke finished No. 1 in the final AP poll in four consecutive seasons from 1999-2002, becoming the first college program in history to accomplish that feat.

Duke is the only program in college basketball history to have freshman teammates earn consensus first-team All-America honors in the same season with Zion Williamson and RJ Barrett in 2019.

DUKE



O • WENDELL MOORE JR.
F | 6-5 | 213 | Jr. | Captain
Charlotte, N.C.
Cox Mill HS



1 • TREVOR KEELS G | 6-4 | 221 | Fr. Clinton, Md. St. Paul VI HS (Va.)



2 • JAYLEN BLAKES G | 6-1 | 208 | Fr. Somerset, N.J. Blair Academy



3 • JEREMY ROACH G | 6-1 | 172 | So. Leesburg, Va. St. Paul VI HS



5 • PAOLO BANCHERO F | 6-10 | 250 | Fr. Seattle, Wash. O'Dea HS



12 • THEO JOHN
F | 6-9 | 242 | Gr.
Minneapolis, Minn.
Champlin Park HS / Marquette Univ.



13 • JOEY BAKER
F | 6-6 | 206 | Sr. | Captain
Fayetteville, N.C.
Trinity Christian School



15 • MARK WILLIAMS C | 7-0 | 242 | So. Virginia Beach, Va. IMG Academy (Fla.)



21 • AJ GRIFFIN F | 6-6 | 222 | Fr. White Plains, N.Y. Archbishop Stepinac HS



30 • MICHAEL SAVARINO G | 6-0 | 182 | Jr. Durham, N.C. Durham Academy



34 • BATES JONES
F | 6-8 | 222 | Jr.
Charlotte, N.C.
Charlotte Latin HS / Davidson Univ.



45 • KEENAN WORTHINGTON F | 6-9 | 224 | Jr. Chapel Hill, N.C. Blair Academy (N.J.)



52 • STANLEY BORDEN
C | 7-0 | 240 | Fr.
Istanbul, Turkey
Istanbul Int'l Community School



55 • SPENCER HUBBARD G | 5-8 | 160 | So. Los Angeles, Calif. Harvard Westlake HS



MIKE KRZYZEWSKI Head Coach Army West Point '69 42nd Season at Duke 47th Season Overall



JON SCHEYER Associate Head Coach Duke '10 9th Season at Duke



CHRIS CARRAWELL Associate Head Coach Duke '00 4th Season at Duke



NOLAN SMITH Assistant Coach Duke '11 7th Season at Duke

2021-22

SCHEDULE

II.

DATE	OPPONENT	LOCATION	TIME	TV
OCT 15	COUNTDOWN TO CRAZINESS	DURHAM, N.C. (CAMERON INDOOR STADIUM)	7 PM	ACCNX
OCT 30	WINSTON-SALEM STATE EXHIB	DURHAM, N.C. (CAMERON INDOOR STADIUM)	1:30 PM	ACCNX
NOV 9	KENTUCKY ¹	NEW YORK, N.Y. (MADISON SQUARE GARDEN)	9 PM	ESPN
NOV 12	ARMY WEST POINT ²	DURHAM, N.C. (CAMERON INDOOR STADIUM)	7 PM	ACCN
NOV 13	CAMPBELL ²	DURHAM, N.C. (CAMERON INDOOR STADIUM)	8 PM	ACCNX
NOV 16	GARDNER-WEBB	DURHAM, N.C. (CAMERON INDOOR STADIUM)	7 PM	RSN
NOV 19	LAFAYETTE	DURHAM, N.C. (CAMERON INDOOR STADIUM)	8 PM	ACCN
NOV 22	THE CITADEL	DURHAM, N.C. (CAMERON INDOOR STADIUM)	9 PM	ACCN
NOV 26	GONZAGA ³	LAS VEGAS, NEV. (T-MOBILE ARENA)	10:30 PM	ESPN
NOV 30	OHIO STATE 4	COLUMBUS, OHIO (VALUE CITY ARENA)	9:30 PM	ESPN
DEC 14	SOUTH CAROLINA STATE	DURHAM, N.C. (CAMERON INDOOR STADIUM)	8 PM	ACCN
DEC 16	APPALACHIAN STATE	DURHAM, N.C. (CAMERON INDOOR STADIUM)	7 PM	ESPN2
DEC 18	CLEVELAND STATE	DURHAM, N.C. (CAMERON INDOOR STADIUM)	4 PM	ACCN
DEC 22	VIRGINIA TECH*	DURHAM, N.C. (CAMERON INDOOR STADIUM)	9 PM	ESPN2
DEC 29	CLEMSON*	CLEMSON, S.C. (LITTLEJOHN COLISEUM)	7 PM	ACCN
JAN 1	NOTRE DAME*	SOUTH BEND, IND. (PURCELL PAVILION)	6 PM	ACCN
JAN 4	GEORGIA TECH*	DURHAM, N.C. (CAMERON INDOOR STADIUM)	9 PM	ACCN
JAN 8	MIAMI*	DURHAM, N.C. (CAMERON INDOOR STADIUM)	8 PM	ACCN
JAN 12	WAKE FOREST*	WINSTON-SALEM, N.C. (LJVM COLISEUM)	7 PM	ACCN
JAN 15	NC STATE*	DURHAM, N.C. (CAMERON INDOOR STADIUM)	TBD	ESPN2/U
JAN 18	FLORIDA STATE*	TALLAHASSEE, FLA. (TUCKER CENTER)	9 PM	ESPN
JAN 22	SYRACUSE*	DURHAM, N.C. (CAMERON INDOOR STADIUM)	12 PM	ESPN/2
JAN 25	CLEMSON*	DURHAM, N.C. (CAMERON INDOOR STADIUM)	7 PM	ESPN/2
JAN 29	LOUISVILLE*	LOUISVILLE, KY. (KFC YUM! CENTER)	12 PM	ESPN/2
FEB 5	NORTH CAROLINA*	CHAPEL HILL, N.C. (SMITH CENTER)	6 PM	ESPN
FEB 7	VIRGINIA*	DURHAM, N.C. (CAMERON INDOOR STADIUM)	7 PM	ESPN
FEB 12	BOSTON COLLEGE*	CHESTNUT HILL, MASS. (CONTE FORUM)	5 PM	ACCN
FEB 15	WAKE FOREST*	DURHAM, N.C. (CAMERON INDOOR STADIUM)	7 PM	ESPN/2
FEB 19	FLORIDA STATE*	DURHAM, N.C. (CAMERON INDOOR STADIUM)	6 PM	ESPN
FEB 23	VIRGINIA*	CHARLOTTESVILLE, VA. (JOHN PAUL JONES ARENA)	7 PM	ESPN
FEB 26	SYRACUSE*	SYRACUSE, N.Y. (CARRIER DOME)	6 PM	ESPN
MAR 1	PITTSBURGH*	PITTSBURGH, PA. (PETERSEN EVENTS CENTER)	8 PM	ACCN
MAR 5	NORTH CAROLINA*	DURHAM, N.C. (CAMERON INDOOR STADIUM)	6 PM	ESPN
MAR 8	ACC TOURNAMENT	BROOKLYN, N.Y. (BARCLAYS CENTER)	TBD	TBD

HOME | AWAY | * - ACC GAME | ALL TIMES EASTERN AND SUBJECT TO CHANGE

1 - STATE FARM CHAMPIONS CLASSIC | 2 - DUKE VETERANS DAY WEEKEND SHOWCASE PRESENTED BY AMERITAS

3 - CONTINENTAL TIRE CHALLENGE | 4 - BIG TEN/ACC CHALLENGE

