

1

Rank, Most Players to Play in NCAA Final Four

In North Carolina's 18 Final Four appearances, 154 Tar Heel players have played in at least one Final Four game, more than any school in the nation.

3

Of NBA's 50 Greatest Players

In the late 1990s, the NBA selected its All-Time 50 Greatest Players. Former Tar Heels Billy Cunningham, Michael Jordan and James Worthy were named to the team. Carolina, Houston and LSU were the only schools to have three players listed.

4

Final Four MOPs

Wayne Ellington scored 19 points, 17 in the decisive opening half, to lead UNC past Michigan State and earn Most Outstanding Player honors at the 2009 Final Four. Ellington is the fourth Tar Heel to win the award, along with James Worthy in 1982 (28 points vs. Georgetown), Donald Williams in 1993 (25 points in the semifinals vs. Kansas and 25 points vs. Michigan in the championship) and Sean May in 2005 (26 points and 10 rebounds vs. Illinois in championship). Ellington set the Final Four record for highest three-point percentage in the Final Four. Ellington made 8 of 10 three-pointers (.800) and broke Donald Williams' record (10 of 14, .714) set in 1993.

6

National Championships

Carolina has won six national championships, including five NCAA Tournament titles and the 1924 Helms Foundation national championship.

The Tar Heels won the NCAA Tournament in 1957, 1982, 1993, 2005 and 2009.

7-0

In No. 1 vs. No. 2 Games

Carolina has played in seven games involving the top two ranked teams in the country in the Associated Press poll and the Tar Heels are 7-0 in those games (4-0 as No. 1 and 3-0 as No. 2).

A list of those games:

March 23, 1957 – No. 1 UNC 54, No. 2 Kansas 53
Dec. 26, 1981 – No. 1 UNC 82, No. 2 Kentucky 69
Jan. 9, 1982 – No. 1 UNC 65, No. 2 Virginia 60
Feb. 4, 1986 – No. 1 UNC 78, No. 2 Ga. Tech 77
Feb. 3, 1994 – No. 2 UNC 89, No. 1 Duke 78
Feb. 5, 1998 – No. 2 UNC 97, No. 1 Duke 73

Apr. 4, 2005 – No. 2 UNC 75, No. 1 Illinois 70

9

ACC Rookies of the Year

Nine Carolina players have been named ACC Rookie of the Year, including Sam Perkins (1981), Michael Jordan (1982), J.R. Reid (1987), Ed Cota (1997), Joseph Forte (2000), Marvin Williams (2005), Tyler Hansbrough (2006), Brandan Wright (2007) and Harrison Barnes (2011).

Twenty-eight Tar Heels have started their first game, the most recent being Marcus Paige in 2012-13.

9

Naismith Hall of Famers

Nine Tar Heel coaches and players are members of the Naismith Basketball Hall of Fame, including 2009 inductee Michael Jordan and Carolina head coach Roy Williams, who was inducted in 2007.

Larry Brown, Ben Carnevale (coach), Billy Cunningham (player/coach), Jordan, Robert McAdoo, Frank McGuire (coach), Dean Smith (coach), Williams (coach) and James Worthy are Carolina's Hall of Fame members. In addition, UNC women's basketball coach Sylvia Hatchell was inducted in 2013, making Carolina the only school in the nation with both its current basketball coaches in the Naismith Hall of Fame.

9

First-Team Academic All-Americas

Tar Heel players have earned first-team Academic All-America honors nine times, most recently by Tyler Zeller in 2011 and 2012. Zeller also earned Academic All-America of the Year honors in '12. The list of 12 includes Billy Cunningham, Charles Scott, Dennis Wuycik, Tommy LaGarde, Eric Montross and Zeller, all of whose jerseys hang in the Smith Center rafters for their exploits on the court.

10

National Coaches of the Year

Carolina head coaches have won national coach of the year honors 10 times, including Frank McGuire (1957), Dean Smith (1977, 1979, 1982 and 1993), Bill Guthridge (1998), Matt Doherty (2001) and Roy Williams (2005, 2006 and 2009).

11

National Players of the Year

Eleven Tar Heels have won National Player of the Year honors, including consensus winners Phil Ford (1978), Michael Jordan (1984), Antawn Jamison (1998) and Tyler Hansbrough (2008). Other winners include Jack Cobb (1926), George Glamack (1940 and 1941), Lennie Rosenbluth (1957), James Worthy (1982), Kenny Smith (1987), Jerry Stackhouse (1995) and Sean May (2005). Jordan, named by eight organizations as a junior, also was The Sporting News' pick as a sophomore in 1983.

12

ACC 50th Anniversary Team

The Tar Heels placed 12 players on the ACC 50th Anniversary Team, more than any other school. Carolina's honorees included Lennie Rosenbluth, Billy Cunningham, Larry Miller, Charles Scott, Bobby Jones, Walter Davis, Phil Ford, James Worthy, Sam Perkins, Michael Jordan, Brad Daugherty and Antawn Jamison.

CAROLINA BASKETBALL BY THE NUMBERS



The 2005 Tar Heels are one of five UNC teams to win the NCAA championship.

14

NCAA Tournament No. 1 Seeds

Carolina has been a number one seed in the NCAA Tournament 14 times, more than any school in NCAA history (Duke is second with 12). UNC's 14 No. 1 seeds came in 1979, 1982, 1984, 1987, 1991, 1993, 1994, 1997, 1998, 2005, 2007, 2008, 2009 and 2012.

Carolina has won NCAA titles as a No. 1 seed in 1982, 1993, 2005 and 2009 and also reached the Final Four as a top seed in 1991, 1997, 1998 and 2008.

Carolina has been a No. 1 seed five times in 10 years under Roy Williams (2005, 2007, 2008, 2009 and 2012) and 11 times in the last 23 seasons. Williams has earned 10 No. 1 seeds in 25 seasons as a head coach, second-most in NCAA history.

14

ACC Players of the Year

Thirteen Tar Heels have been named ACC Player of the Year 14 times, including Larry Miller, who won the award in 1967 and 1968. Other Tar Heel recipients include Lennie Rosenbluth (1957), Pete Brennan (1958), Lee Shaffer (1960), Billy Cunningham (1965), Mitch Kupchak (1976), Phil Ford (1978), Michael Jordan (1984), Antawn Jamison (1998), Joseph Forte (2001), Tyler Hansbrough (2008), Ty Lawson (2009) and Tyler Zeller (2012).

17

ACC All-Freshman Players

Marcus Paige was an ACC All-Freshman Team selection in 2012-13. He is the 17th Tar Heel named to the squad since its inception in 1992-93.

17

ACC Championships

Carolina has won 17 Atlantic Coast Conference Tournament championships and played in the championship game a record 32 times.

Dean Smith won 13 Tournament titles, tying Duke's Mike Krzyzewski for most in history. Smith's teams were 58-23 and played in the championship game 21 times. Roy Williams has won ACC Tournament titles in 2007 and 2008.

18

Final Fours

Carolina has played in 18 Final Fours, more than any school in the nation. The Tar Heels played in the Final Four in 1946, 1957, 1967, 1968, 1969, 1972, 1977, 1981, 1982, 1991, 1993, 1995, 1997, 1998, 2000, 2005, 2008 and 2009. The Tar Heels won the NCAA title in 1957, 1982, 1993, 2005 and 2009.

Carolina is the only school to play in the Final Four in seven consecutive decades (1940s through 2000s).

Rusty Clark (1967-69), Bill Bunting (1967-69) and Ed Cota (1997-98, 2000) started in three different Final Fours. Carolina holds the NCAA record for most players who have played in a Final Four with 155.

19

Seasons Ranked No. 1

Carolina has been ranked No. 1 in the nation in the Associated Press poll in 19 different seasons since the AP began its rankings in 1948-49. Those seasons include 1957, 1958, 1959, 1978, 1982, 1983, 1984, 1986, 1987, 1988, 1993, 1994, 1995, 1998, 2001, 2007, 2008, 2009 and 2012.

The Tar Heels have been No. 1 in 108 AP polls. Carolina is third nationally in weeks ranked No. 1 in the country.

Carolina has been ranked in the Top 10 in 627 polls. That is the second-highest figure in NCAA basketball history. Carolina has appeared in the AP poll 809 times, more than any other school in history.

Carolina is the only school in the country with 12 wins over the No. 1-ranked team in the AP poll, including most recently a victory at Duke in 2006.



Roy Williams is one of nine UNC men's basketball players and coaches of the Naismith Basketball Hall of Fame.

29

Regular Season ACC Titles

The Tar Heels went 14-2 in ACC play in 2012, winning their 29th regular-season Atlantic Coast Conference championship. UNC has won 19 regular-season championships outright, shared 10 others and won 17 ACC Tournament titles.

Carolina's 29 regular-season titles are nine more than Duke and three more than the other 13 ACC teams combined.

<u>37</u>

First-Team All-Americas

Thirty-seven Tar Heels have earned first-team All-America honors, most recently Kendall Marshall and Tyler Zeller in 2012. Tyler Hansbrough was the first player in ACC history to earn first-team All-America honors in each of his four seasons (2006-07-08-09).

Jack Cobb (1924-26), Phil Ford (1976-78), Mike O'Koren (1978-80) and Sam Perkins (1982-84) earned first-team All-America honors on three occasions. Hansbrough, Ford, O'Koren, Perkins, NC State's David Thompson and Virginia's Ralph Sampson are the only players in ACC history to earn first-team All-America honors at least three times.

Sixteen Tar Heels have earned consensus first-team All-America honors a total of 25 times, which is second in NCAA history. They include Cartwright Carmichael (1923 and 1924), Jack Cobb (1924, 1925 and 1926), George Glamack (1940 and 1941), Lennie Rosenbluth (1957), Larry Miller (1968), Robert McAdoo (1972), Phil Ford (1977 and 1978), James Worthy (1982), Michael Jordan (1983 and 1984), Sam Perkins (1983 and 1984), Kenny Smith (1987), J.R. Reid (1988), Jerry Stackhouse (1995), Antawn Jamison (1998), Joseph Forte (2001) and Tyler Hansbrough (2007, 2008 and 2009).


CAROLINA BASKETBALL BY THE NUMBERS



Vince Carter is one of 45 UNC first-round NBA Draft picks and one of the 96 percent of Dean Smith's lettermen to graduate.



The NCAA champion Tar Heels went 32-0 in 1957.



James Worthy, Michael Jordan and Walter Davis were NBA firstround picks and All-Stars.

Tournament Berths

The Tar Heels are second in history in NCAA Tournament appearances with 44.

The Tar Heels established an all-time record with 27 consecutive trips to the Tournament from 1975-2001.

UNC has the third-best win percentage (.722) in Tournament history.

NBA Championship Rings

Former UNC players have won 44 NBA championship rings, more than any school in the Atlantic Coast Conference by a wide margin.

Mitch Kupchak has won 10 NBA championship rings and Michael Jordan has won six. They are among 14 former Tar Heels who have gone on to win NBA championship rings as players or coaches (most recently Bob McAdoo in 2013).

First-Round NBA Draft Picks

Carolina has had 45 players taken in the first round of the NBA Draft and 106 players selected overall. The Tar Heels have had 26 players drafted in the first round in the last 25 years, including Harrison Barnes, Kendall Marshall, John Henson and Tyler Zeller in 2012

Carolina has had 34 firstround draft picks since 1980 and 21 top-10 picks since 1966 both of which are more than any school in the country.

In 2005, Marvin Williams (2nd), Raymond Felton (5th), Sean May (13th) and Rashad McCants (14th) made UNC the first school to have four players taken in the NBA Draft Lottery. Carolina duplicated the feat in 2012.

UNC's James Worthy and Brad Daugherty were selected No. 1 overall in the draft. The Los Angeles Lakers selected Worthy in 1982; the Cleveland Cavaliers took Daugherty No. 1 in 1986.

Michael Jordan was the third player selected in the 1984 Draft behind Hakeem Olajuwon (Houston) and Sam Bowie (Portland).

Smith Center Jerseys

The jerseys of 49 former Carolina players hang in honor in the Smith Center rafters in Chapel Hill.

That total includes retired jerseys of Jack Cobb, Lennie Rosenbluth (No. 10), Phil Ford (No. 12), George Glamack (No. 20), Michael Jordan (No. 23), Antawn Jamison (No. 33), Tyler Hansbrough (No. 50) and James Worthy (No. 52).

GoHeels.com ◆ Page 3 ◆ @UNC_Basketball

All-ACC Academic Choices

Fifty-three Tar Heel players have earned spots on the All-ACC Academic Team, second-most in conference history. Marcus Paige made the team in

1,000-Point Scorers

Carolina has had 68 players score 1,000 points, more than any other school in the nation.

Tar Heels Tyler Hansbrough (2,872), Phil Ford (2,290), Sam Perkins (2,145), Lennie Rosenbluth (2,045), Al Wood (2,015) and Charles Scott (2,007) each netted at least 2,000 points.

First-Team All-ACC Players

With Harrison Barnes, John Henson and Tyler Zeller in 2012, Carolina has placed 72 players on the All-ACC first team, the most in league history.

Tyler Hansbrough was a unanimous selection in 2005-06, 2006-07, 2007-08 and 2008-09. He is the only player to earn first-team All-ACC honors four times.

In addition to Hansbrough, six Tar Heels earned first-team honors three times - Lennie Rosenbluth (1956-58), York Larese (1959-61), Billy Cunningham (1963-65), Charles Scott (1968-70), Phil Ford (1976-78), Sam Perkins (1982-84) and Antawn Jamison (1996-98).

NCAA Tournament Wins

Carolina has won 109 games in the NCAA Tournament, second-most in the history of the event.

151

NCAA Tournament Games

UNC is second in NCAA Tournament history in tournament games played with 151, six fewer than Kentucky's 157.

Over 600 **ACC Victories**

The Tar Heels have won 620 regular-season ACC games, more than any other school in conference history.

Over 2,000 Overall Victories

The Tar Heels have won 2,090 basketball games, the third-most in NCAA history behind Kentucky and Kansas. Carolina is second in NCAA history in winning percentage at .737.

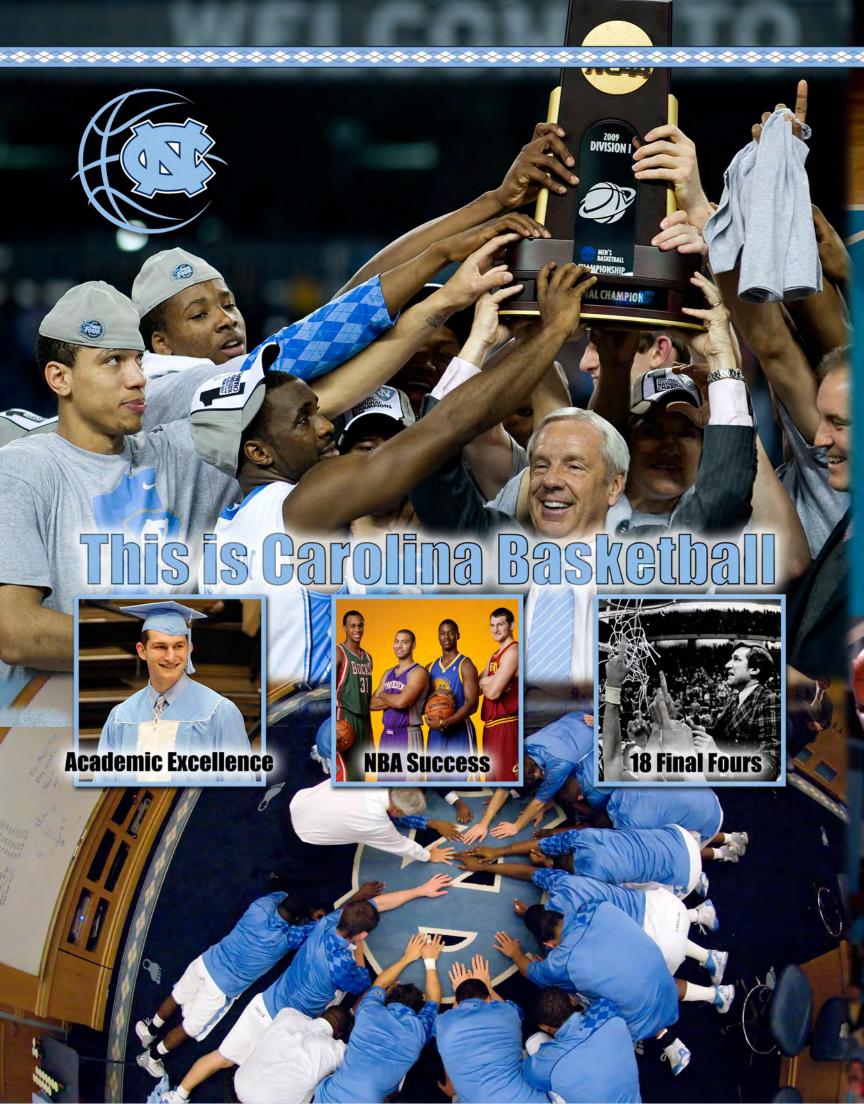




TABLE OF CONTENTS

2013-14 SEASON	
Carolina Basketball by the Numbers	1-3
This is Carolina Basketball	4-5
Table of Contents	6
2013-14 Schedule	7
2013-14 Roster	8
PLAYERS	
Leslie McDonald	9-12
James Manor	13
Wade Moody	13
Denzel Robinson	13
Luke Davis	14-15
P.J. Hairston	16-18
Desmond Hubert	19-20
James Michael McAdoo	21-24
Jackson Simmons	25-26
Joel James	27-28
Brice Johnson	29-30
Marcus Paige	31-33
J.P. Tokoto	34-35
Nate Britt	36-37
Isaiah Hicks	38-39
Kennedy Meeks	40-41
COACHES & STAFF	
Roy Williams	42-53
Steve Robinson	54
C.B. McGrath	55
Hubert Davis	56
Brad Frederick	57
Issue Cobastian Friellants David Hebreroom	

THIS IS CAROLINA	
Academic Excellence	60-61
Carolina: The First State University	62-63
The Rams Club	64-65
Carolina Family	66-67
The Carolina Way	68-69
Why Carolina?	70-71
Fan Support	72-73
Chancellor Carol Folt	74
Athletic Director Bubba Cunningham	74
Carolina in the Community	75
National Exposure	76-77
Sports Illustrated Covers	78
Former Tar Heels in Broadcasting	79
Basketball Office Complex	80-81
Smith Center Home Court Advantage	82-83
Top-Notch Facilities	84-85
The Dean E. Smith Center	86
Smith Center Records	87
Late Night With Roy	88
Carolina Basketball Museum	89

Jonas Sahratian, Eric Hoots, Doug Halverson

Jenn Townsend, Support Staff

58

HISTORY	
Hall of Famers	90-91
National Players of the Year	92-93
Retired Jerseys	94-97
Jerseys in the Rafters	98-101
Carolina Basketball Timeline	102-109
Dean Smith	110-111
NCAA Tournament Success	112-113
18 Final Fours	114-115
1957 NCAA Champions	116-117
1982 NCAA Champions	118-119
1993 NCAA Champions	120-121
2005 NCAA Champions	122-123
2009 NCAA Champions	124-125
NCAA Tournament History	126-128
NCAA Tournament Results	129-131
NCAA Tournament Team Records	132
NCAA Tournament Individual Records	133
ACC Tournament History	134-137
Fantastic Finishes	138-141
NBA Legacy	142-143
Tar Heels in the NBA	144-145
Harrison Barnes	146
Reggie Bullock	147
Vince Carter	148
Ed Davis	149
Wayne Ellington	150
Raymond Felton	151
Danny Green	152
Tyler Hansbrough	153
Brendan Haywood	154
John Henson	155
Antawn Jamison	156
Ty Lawson	157
Kendall Marshall	158
Marvin Williams	159
Brandan Wright	160
Tyler Zeller	161
NBA Draft Powerhouse	162-163
NBA Award Winners	164-165
All-time NBA/Pro Roster Michael Jordan	166-167
IVIICHAEI JORGAN	168
RECORD BOOK	


KEGGKE BOOK	
Team Records: Season	169
Team Records: Single Game	170-171
Scoring Records	172-175
Field Goal Records	176
Three-Point Field Goal Records	177
Free Throw Records	178
Rebounding Records	179
Assist Records	180
Steal Records	181
Blocked Shot Records	182
Miscellaneous Records	183
Top Single-Game Performances	184
Yearly Statistical Leaders	185-186
Annual UNC Team Statistics	187

Annual Opponent Team Statistics	188
Award Winners	189-193
Stats for 1,000-Point Scorers	194
Frank McGuire	195
Bill Guthridge	195
All-Time Coaching Records	195
All-Time Roster	196-197
Year-by-Year Records	198-199
Scores in the Roy Williams Era	200-201
AP Poll History	202-203

2012-13 SEASON REVIEW

2012-13 Statistics & Results	204
2012-13 Team Game-by-Game Statistics	205
2012-13 Highs & Lows	206
2012-13 Miscellaneous Statistics	207

Media Information



The 2013-14 University of North Carolina men's basketball yearbook was published by the UNC Athletic Communications office.

Copies may be purchased by sending a check for \$10 to: UNC Athletic Communications, P.O. Box 3760, Chapel Hill, N.C., 27515.



Edited & Designed by: Matt Bowers

Written by: Steve Kirschner
Editorial Assistance: Joe Amati (NBA Entertainment),
Rick Brewer, Cobey Culton, Sean Dwyer, Laura Fellwock,
Ana Garrigo, Dana Gelin, Eric Hoots, Gary Johnson (NCAA),
Adam Lucas, Terry Kermit Roberts, Stephen Thompson and
Lena Welch. A special thank you to Ron Smith, who provided updates, stats and stories on the pre-ACC era that have provided valuable analysis and perspective on the early years

of Tar Heel Basketball.

Photography: Head shots by Jeffrey Camarati. Action photos as noted. Photos of NBA players are courtesy of NBA Entertainment and NBA teams unless otherwise noted.

Entertainment and NBA teams unless otherwise noted.

Covers: Designed by Dana Gelin
Cover Photos: FRONT: Jim Bounds (Williams posed),
Jeffrey Camarati (Hansbrough, Williams crystal trophy, May),
J.D. Lyon Jr. (Williams Hall of Fame), Bob Donnan (Green),
Getty Images (Williams 2009, arm raised), NBA Entertainment
(Barnes), Wire Image (Felton), Peyton Williams (McDonald);
INSIDE FRONT: Camarati (Paige), Williams (McAdoo,
Hairston); INSIDE BACK: Grant Halverson (James, Simmons,
Tokoto), Bounds (Davis), Lyon (Johnson), Robert Crawford
(Huhert): BACK: NBA Entertainment and NBA teams

(Hubert); BACK: NBA Entertainment and NBA teams

Printing: University Directories of Chapel Hill, N.C. Special thanks to Meredith Rutala.





2013-14 SCHEDULE

DAY	DATE	OPPONENT/EVENT	SITE	TIME	TV
Fri.	Nov. 1	UNC Pembroke (exhibition)	Chapel Hill	7:30 p.m.	GoHeels TV
Fri.	Nov. 8	Oakland	Chapel Hill	9 p.m.	RSN
	1.7				
		Tipoff Tournament			
<u>Fri.</u>	Nov. 15	Holy Cross	Chapel Hill	8 p.m.	ESPNU
Sun.		Belmont	Chapel Hill	4 p.m.	ESPNU
Sat.	Nov. 23	vs. Richmond (Mohegan Sun)	Uncasville, Conn.	Noon	ESPN3
Sun.	Nov. 24	vs. Fairfield or Louisville (Mohegan Sun)	Uncasville, Conn.	1 or 3:30 p.m.	ESPN/ESPN3
Sun.	Dec. 1	at UAB (Bartow Arena)	Birmingham, Ala.	6 p.m.	FoxSports1
ACC	Big Ten (Challenge Presented by DICK'S Sporting	Goods		
	Dec. 4	at Michigan State (Breslin Center)	East Lansing, Mich.	9 p.m.	ESPN
		,	Ç,	•	
Sat.	Dec. 7	UNCG	Chapel Hill	7 p.m.	ESPNU
Sat.	Dec. 14	Kentucky	Chapel Hill	5:15 p.m.	ESPN
Wed.	Dec. 18	Texas	Chapel Hill	7 p.m.	ESPN2
Sat.	Dec. 21	Davidson	Chapel Hill	5 p.m.	ESPNU
Fri.	Dec. 27	Northern Kentucky	Chapel Hill	7 p.m.	ESPNU
Tue.	Dec. 31	UNC Wilmington	Chapel Hill	5 p.m.	ESPNU
Sun.	Jan. 5	at Wake Forest (LJVM Coliseum)	Winston-Salem, N.C.	8 p.m.	ESPNU
Wed.	Jan. 8	Miami	Chapel Hill	9 p.m.	ESPN2
Sat.	Jan. 11	at Syracuse (Carrier Dome)	Syracuse, N.Y.	Noon	ESPN
Sat.	Jan. 18	Boston College	Chapel Hill	Noon	ESPN or ESPN2
Mon.	Jan. 20	at Virginia (John Paul Jones Arena)	Charlottesville, Va.	7 p.m.	ESPN
Sun.	Jan. 26	Clemson	Chapel Hill	6 p.m.	ESPNU
Wed.	Jan. 29	at Georgia Tech (McCamish Pavilion)	Atlanta, Ga.	7 p.m.	ESPN2
Sat.	Feb. 1	NC State	Chapel Hill	2 p.m.	ESPN or ESPN2
Tue.	Feb. 4	Maryland	Chapel Hill	8 p.m.	ACC Network
Sat.	Feb. 8	at Notre Dame (Purcell Pavilion)	South Bend, Ind.	Noon	ACC Network
Wed.	Feb. 12	Duke	Chapel Hill	9 p.m.	ESPN and ACCN
Sat.	Feb. 15	Pittsburgh	Chapel Hill	1 p.m.	CBS
Mon.	Feb. 17	at Florida State (Donald L. Tucker Center)	Tallahassee, Fla.	7 p.m.	ESPN
Sat.	Feb. 22	Wake Forest	Chapel Hill	Noon	ACC Network
Wed.	Feb. 26	at NC State (RBC Center)	Raleigh, N.C.	8 p.m.	ACC Network
Sat.	March 1	at Virginia Tech (Cassell Coliseum)	Blacksburg, Va.	2:30 p.m.	ACC Network
	March 3	Notre Dame	Chapel Hill	7 p.m.	ESPN
Sat.	March 8	at Duke (Cameron Indoor Stadium)	Durham, N.C.	9 p.m.	ESPN

2017	Atlantic	Juant Julier Clice Tournament (Diechsbord Julieum, Diechsbord, 14101)	all k
Wed.	March 12	seed 12 vs. seed 13, 10 vs. 15, 11 vs. 14 (times TBA, ESPN Networks/ACC Network)	
Thu.	March 13	8 vs. 9 (Noon), 5 vs. 12/13 (2:30 p.m), 7 vs. 10/15 (7 p.m.) and 6 vs. 11/14 (9:30 p.m.)	*
		(ESPN networks/ACC Network)	
Fri.	March 14	Quarterfinals (Noon, 2:30, 7 and 9:30 p.m., ESPN Networks/ACC Network)	20 ACC 14
Sat.	March 15	Semifinals (1 and 3:30 p.m., ESPN/ACC Network)	TOURNAMEN
Sun.	March 16	Championship (1 p.m., ESPN/ACC Network)	GREEKERORD, N



2014 NCAA Tournament Sites

First Round: March 18-19, Dayton, Ohio; Second & Third Rounds: March 20-22, Buffalo, N.Y.; Milwaukee, Wis.; Orlando, Fla.; Spokane, Wash.; March 21-23, Raleigh, N.C.; San Antonio, Texas; San Diego, Calif; St. Louis, Mo.; Regionals: March 27-29, Memphis, Tenn. (South); Anaheim, Calif. (West); March 28-30, Indianapolis, Ind. (Midwest); New York, N.Y. (East); Final Four: April 5-7, Arlington, Texas



- All times Eastern
- All conference games carried on an ESPN network will also be available on WatchESPN. All conference games carried on the ACC Network or a regional sports network will also be available on ESPN3. RSN includes Fox Sports South, Fox Sports Carolinas, Fox Sports Florida, Sun Sports, Fox Sports Indiana, Comcast Sports Net Mid-Atlantic, New England Sports Network, YES Network, Madison Square Garden Network and Root Sports (Pa.)



The University of North Carolina and Nike extended their agreement for 10 more years beginning in July 2008. The agreement provides each varsity team with shoes, apparel, equipment bags and other products. It also provides \$2 million to the Chancellor's Academic Enhancement Fund for faculty support. The Tar Heel men's basketball team wears the Jumpman line, named after UNC's Michael Jordan.

2013-14 ROSTER

ALPI	HABETICAL						
No.	Player	Yr.	Pos.	Ht.	Wt.	Hometown	High School(s)
0	Nate Britt	Fr.	G	5-11	165	Upper Marlboro, Md.	Oak Hill Academy (Va.)/
							Gonzaga College HS (Washington, D.C.)
4	Luke Davis	Jr.	G	6-0	175	Raleigh, N.C.	Ravenscroft (Raleigh)
15	P.J. Hairston	Jr.	G	6-6	220	Greensboro, N.C.	Hargrave Military Academy (Chatham, Va.)/
							Dudley (Greensboro)
22	Isaiah Hicks	Fr.	F	6-8	220	Oxford, N.C.	J.F. Webb
14	Desmond Hubert	Jr.	F	6-10	225	Cream Ridge, N.J.	New Egypt
42	Joel James	So.	F	6-10	280	West Palm Beach, Fla.	Dwyer (Palm Beach Gardens)
11	Brice Johnson	So.	F	6-9	210	Orangeburg, S.C.	Edisto (Cordova)
30	James Manor	Sr.	F	6-6	220	Carrboro, N.C.	Chapel Hill
43	James Michael McAdoo	Jr.	F	6-9	230	Norfolk, Va.	Norfolk Christian
2	Leslie McDonald	Sr.	G	6-5	215	Memphis, Tenn.	Briarcrest Christian (Memphis)
3	Kennedy Meeks	Fr.	F	6-9	290	Charlotte, N.C.	West Charlotte
55	Wade Moody	Sr.	G	6-0	175	Mt. Airy, N.C.	Mt. Airy
5	Marcus Paige	So.	G	6-1	175	Marion, Iowa	Linn-Mar (Marion)
34	Denzel Robinson	Sr.	F	6-4	220	Chapel Hill, N.C.	Chapel Hill
21	Jackson Simmons	Jr.	F	6-7	225	Webster, N.C.	Smoky Mountain (Sylva)
13	J.P. Tokoto	So.	F	6-5	200	Menomonee Falls, Wis.	Menomonee Falls
_	ERICAL		_				
No.	Player	Yr.	Pos.	Ht.	Wt.	Hometown	High School(s)
_		Yr. Fr.	Pos.	Ht. 5-11	Wt . 165	Hometown Upper Marlboro, Md.	Oak Hill Academy (Va.)/
No. 0	Player Nate Britt	Fr.	G	5-11	165	Upper Marlboro, Md.	Oak Hill Academy (Va.)/ Gonzaga College HS (Washington, D.C.)
No. 0	Player Nate Britt Leslie McDonald	Fr. Sr.	G	5-11 6-5	165 215	Upper Marlboro, Md. Memphis, Tenn.	Oak Hill Academy (Va.)/ Gonzaga College HS (Washington, D.C.) Briarcrest Christian (Memphis)
No. 0 2 3	Player Nate Britt Leslie McDonald Kennedy Meeks	Fr. Sr. Fr.	G G F	5-11 6-5 6-9	165 215 290	Upper Marlboro, Md. Memphis, Tenn. Charlotte, N.C.	Oak Hill Academy (Va.)/ Gonzaga College HS (Washington, D.C.) Briarcrest Christian (Memphis) West Charlotte
No. 0 2 3 4	Player Nate Britt Leslie McDonald Kennedy Meeks Luke Davis	Fr. Sr. Fr. Jr.	G G F G	5-11 6-5 6-9 6-0	165 215 290 175	Upper Marlboro, Md. Memphis, Tenn. Charlotte, N.C. Raleigh, N.C.	Oak Hill Academy (Va.)/ Gonzaga College HS (Washington, D.C.) Briarcrest Christian (Memphis) West Charlotte Ravenscroft (Raleigh)
No. 0 2 3 4 5	Player Nate Britt Leslie McDonald Kennedy Meeks Luke Davis Marcus Paige	Fr. Sr. Fr. Jr. So.	G G F G	5-11 6-5 6-9 6-0 6-1	165 215 290 175 175	Upper Marlboro, Md. Memphis, Tenn. Charlotte, N.C. Raleigh, N.C. Marion, Iowa	Oak Hill Academy (Va.)/ Gonzaga College HS (Washington, D.C.) Briarcrest Christian (Memphis) West Charlotte Ravenscroft (Raleigh) Linn-Mar (Marion)
No. 0 2 3 4 5 11	Player Nate Britt Leslie McDonald Kennedy Meeks Luke Davis Marcus Paige Brice Johnson	Fr. Sr. Fr. Jr. So. So.	G F G G	5-11 6-5 6-9 6-0 6-1 6-9	165 215 290 175 175 210	Upper Marlboro, Md. Memphis, Tenn. Charlotte, N.C. Raleigh, N.C. Marion, Iowa Orangeburg, S.C.	Oak Hill Academy (Va.)/ Gonzaga College HS (Washington, D.C.) Briarcrest Christian (Memphis) West Charlotte Ravenscroft (Raleigh) Linn-Mar (Marion) Edisto (Cordova)
No. 0 2 3 4 5 11 13	Player Nate Britt Leslie McDonald Kennedy Meeks Luke Davis Marcus Paige Brice Johnson J.P. Tokoto	Fr. Sr. Fr. Jr. So. So. So.	G F G G F	5-11 6-5 6-9 6-0 6-1 6-9 6-5	165 215 290 175 175 210 200	Upper Marlboro, Md. Memphis, Tenn. Charlotte, N.C. Raleigh, N.C. Marion, Iowa Orangeburg, S.C. Menomonee Falls, Wis.	Oak Hill Academy (Va.)/ Gonzaga College HS (Washington, D.C.) Briarcrest Christian (Memphis) West Charlotte Ravenscroft (Raleigh) Linn-Mar (Marion) Edisto (Cordova) Menomonee Falls
No. 0 2 3 4 5 11 13 14	Player Nate Britt Leslie McDonald Kennedy Meeks Luke Davis Marcus Paige Brice Johnson J.P. Tokoto Desmond Hubert	Fr. Sr. Fr. Jr. So. So. So. Jr.	G F G G F F	5-11 6-5 6-9 6-0 6-1 6-9 6-5 6-10	165 215 290 175 175 210 200 225	Upper Marlboro, Md. Memphis, Tenn. Charlotte, N.C. Raleigh, N.C. Marion, Iowa Orangeburg, S.C. Menomonee Falls, Wis. Cream Ridge, N.J.	Oak Hill Academy (Va.)/ Gonzaga College HS (Washington, D.C.) Briarcrest Christian (Memphis) West Charlotte Ravenscroft (Raleigh) Linn-Mar (Marion) Edisto (Cordova) Menomonee Falls New Egypt
No. 0 2 3 4 5 11 13	Player Nate Britt Leslie McDonald Kennedy Meeks Luke Davis Marcus Paige Brice Johnson J.P. Tokoto	Fr. Sr. Fr. Jr. So. So. So.	G F G G F	5-11 6-5 6-9 6-0 6-1 6-9 6-5	165 215 290 175 175 210 200	Upper Marlboro, Md. Memphis, Tenn. Charlotte, N.C. Raleigh, N.C. Marion, Iowa Orangeburg, S.C. Menomonee Falls, Wis.	Oak Hill Academy (Va.)/ Gonzaga College HS (Washington, D.C.) Briarcrest Christian (Memphis) West Charlotte Ravenscroft (Raleigh) Linn-Mar (Marion) Edisto (Cordova) Menomonee Falls New Egypt Hargrave Military Academy (Chatham, Va.)/
No. 0 2 3 4 5 11 13 14 15	Player Nate Britt Leslie McDonald Kennedy Meeks Luke Davis Marcus Paige Brice Johnson J.P. Tokoto Desmond Hubert P.J. Hairston	Fr. Sr. Fr. Jr. So. So. Jr. Jr.	G F G G F F F	5-11 6-5 6-9 6-0 6-1 6-9 6-5 6-10 6-6	165 215 290 175 175 210 200 225 220	Upper Marlboro, Md. Memphis, Tenn. Charlotte, N.C. Raleigh, N.C. Marion, Iowa Orangeburg, S.C. Menomonee Falls, Wis. Cream Ridge, N.J. Greensboro, N.C.	Oak Hill Academy (Va.)/ Gonzaga College HS (Washington, D.C.) Briarcrest Christian (Memphis) West Charlotte Ravenscroft (Raleigh) Linn-Mar (Marion) Edisto (Cordova) Menomonee Falls New Egypt Hargrave Military Academy (Chatham, Va.)/ Dudley (Greensboro)
No. 0 2 3 4 5 11 13 14 15 21	Player Nate Britt Leslie McDonald Kennedy Meeks Luke Davis Marcus Paige Brice Johnson J.P. Tokoto Desmond Hubert P.J. Hairston Jackson Simmons	Fr. Sr. Fr. Jr. So. So. Jr. Jr. Jr.	G F G G F F F	5-11 6-5 6-9 6-0 6-1 6-9 6-5 6-10 6-6	215 290 175 175 210 200 225 220	Upper Marlboro, Md. Memphis, Tenn. Charlotte, N.C. Raleigh, N.C. Marion, Iowa Orangeburg, S.C. Menomonee Falls, Wis. Cream Ridge, N.J. Greensboro, N.C.	Oak Hill Academy (Va.)/ Gonzaga College HS (Washington, D.C.) Briarcrest Christian (Memphis) West Charlotte Ravenscroft (Raleigh) Linn-Mar (Marion) Edisto (Cordova) Menomonee Falls New Egypt Hargrave Military Academy (Chatham, Va.)/ Dudley (Greensboro) Smoky Mountain (Sylva)
No. 0 2 3 4 5 11 13 14 15 21 22	Player Nate Britt Leslie McDonald Kennedy Meeks Luke Davis Marcus Paige Brice Johnson J.P. Tokoto Desmond Hubert P.J. Hairston Jackson Simmons Isaiah Hicks	Fr. Sr. Fr. Jr. So. So. Jr. Jr. Jr. Fr.	G F G F F F	5-11 6-5 6-9 6-0 6-1 6-9 6-5 6-10 6-6	165 215 290 175 175 210 200 225 220 225 220	Upper Marlboro, Md. Memphis, Tenn. Charlotte, N.C. Raleigh, N.C. Marion, Iowa Orangeburg, S.C. Menomonee Falls, Wis. Cream Ridge, N.J. Greensboro, N.C. Webster, N.C. Oxford, N.C.	Oak Hill Academy (Va.)/ Gonzaga College HS (Washington, D.C.) Briarcrest Christian (Memphis) West Charlotte Ravenscroft (Raleigh) Linn-Mar (Marion) Edisto (Cordova) Menomonee Falls New Egypt Hargrave Military Academy (Chatham, Va.)/ Dudley (Greensboro) Smoky Mountain (Sylva) J.F. Webb
No. 0 2 3 4 5 11 13 14 15 21 22 30	Player Nate Britt Leslie McDonald Kennedy Meeks Luke Davis Marcus Paige Brice Johnson J.P. Tokoto Desmond Hubert P.J. Hairston Jackson Simmons Isaiah Hicks James Manor	Fr. Sr. Fr. Jr. So. So. Jr. Jr. Jr. Fr. Sr.	G F G G F F F F	5-11 6-5 6-9 6-0 6-1 6-9 6-5 6-10 6-6 6-7 6-8 6-6	215 290 175 175 210 200 225 220 225 220 220	Upper Marlboro, Md. Memphis, Tenn. Charlotte, N.C. Raleigh, N.C. Marion, Iowa Orangeburg, S.C. Menomonee Falls, Wis. Cream Ridge, N.J. Greensboro, N.C. Webster, N.C. Oxford, N.C. Carrboro, N.C.	Oak Hill Academy (Va.)/ Gonzaga College HS (Washington, D.C.) Briarcrest Christian (Memphis) West Charlotte Ravenscroft (Raleigh) Linn-Mar (Marion) Edisto (Cordova) Menomonee Falls New Egypt Hargrave Military Academy (Chatham, Va.)/ Dudley (Greensboro) Smoky Mountain (Sylva) J.F. Webb Chapel Hill
No. 0 2 3 4 5 11 13 14 15 21 22 30 34	Player Nate Britt Leslie McDonald Kennedy Meeks Luke Davis Marcus Paige Brice Johnson J.P. Tokoto Desmond Hubert P.J. Hairston Jackson Simmons Isaiah Hicks James Manor Denzel Robinson	Fr. Sr. Fr. Jr. So. So. Jr. Jr. Fr. Sr. Sr.	G F G F F F F	5-11 6-5 6-9 6-0 6-1 6-9 6-5 6-10 6-6 6-7 6-8 6-6 6-4	215 290 175 175 210 200 225 220 225 220 220 220	Upper Marlboro, Md. Memphis, Tenn. Charlotte, N.C. Raleigh, N.C. Marion, Iowa Orangeburg, S.C. Menomonee Falls, Wis. Cream Ridge, N.J. Greensboro, N.C. Webster, N.C. Oxford, N.C. Carrboro, N.C. Chapel Hill, N.C.	Oak Hill Academy (Va.)/ Gonzaga College HS (Washington, D.C.) Briarcrest Christian (Memphis) West Charlotte Ravenscroft (Raleigh) Linn-Mar (Marion) Edisto (Cordova) Menomonee Falls New Egypt Hargrave Military Academy (Chatham, Va.)/ Dudley (Greensboro) Smoky Mountain (Sylva) J.F. Webb Chapel Hill Chapel Hill
No. 0 2 3 4 5 11 13 14 15 21 22 30 34 42	Player Nate Britt Leslie McDonald Kennedy Meeks Luke Davis Marcus Paige Brice Johnson J.P. Tokoto Desmond Hubert P.J. Hairston Jackson Simmons Isaiah Hicks James Manor Denzel Robinson Joel James	Fr. Sr. Fr. Jr. So. So. Jr. Jr. Fr. Sr. Sr. So.	G F G F F F F	5-11 6-5 6-9 6-0 6-1 6-9 6-5 6-10 6-6 6-7 6-8 6-6 6-4 6-10	215 290 175 175 210 200 225 220 220 220 280	Upper Marlboro, Md. Memphis, Tenn. Charlotte, N.C. Raleigh, N.C. Marion, Iowa Orangeburg, S.C. Menomonee Falls, Wis. Cream Ridge, N.J. Greensboro, N.C. Webster, N.C. Oxford, N.C. Carrboro, N.C. Chapel Hill, N.C. West Palm Beach, Fla.	Oak Hill Academy (Va.)/ Gonzaga College HS (Washington, D.C.) Briarcrest Christian (Memphis) West Charlotte Ravenscroft (Raleigh) Linn-Mar (Marion) Edisto (Cordova) Menomonee Falls New Egypt Hargrave Military Academy (Chatham, Va.)/ Dudley (Greensboro) Smoky Mountain (Sylva) J.F. Webb Chapel Hill Chapel Hill Dwyer (Palm Beach Gardens)
No. 0 2 3 4 5 11 13 14 15 21 22 30 34	Player Nate Britt Leslie McDonald Kennedy Meeks Luke Davis Marcus Paige Brice Johnson J.P. Tokoto Desmond Hubert P.J. Hairston Jackson Simmons Isaiah Hicks James Manor Denzel Robinson	Fr. Sr. Fr. Jr. So. So. Jr. Jr. Fr. Sr. Sr.	G F G F F F F	5-11 6-5 6-9 6-0 6-1 6-9 6-5 6-10 6-6 6-7 6-8 6-6 6-4	215 290 175 175 210 200 225 220 225 220 220 220	Upper Marlboro, Md. Memphis, Tenn. Charlotte, N.C. Raleigh, N.C. Marion, Iowa Orangeburg, S.C. Menomonee Falls, Wis. Cream Ridge, N.J. Greensboro, N.C. Webster, N.C. Oxford, N.C. Carrboro, N.C. Chapel Hill, N.C.	Oak Hill Academy (Va.)/ Gonzaga College HS (Washington, D.C.) Briarcrest Christian (Memphis) West Charlotte Ravenscroft (Raleigh) Linn-Mar (Marion) Edisto (Cordova) Menomonee Falls New Egypt Hargrave Military Academy (Chatham, Va.)/ Dudley (Greensboro) Smoky Mountain (Sylva) J.F. Webb Chapel Hill Chapel Hill

Head Coach: Roy Williams (11th year at UNC, 26th as head coach)
Assistant Coaches: Steve Robinson, C.B. McGrath, Hubert Davis

Director of Operations: Brad Frederick

Director of Strength and Conditioning: Jonas Sahratian

Assistant to the Athletic Director & Director of Player Development: Eric Hoots

Head Athletics Trainer: Doug Halverson

PRONUNCIATION GUIDE

Isaiah Hicks	I-ZAY-uh
Desmond Hubert	DEZ-mund
Joel James	joe-ELL
James Manor	Manner
Denzel Robinson	den-ZELL
Jonas Sahratian	suh-RAY-shun
J.P. Tokoto	TOE-kuh-toe

CAROLINA BASKETBALL 2013-14 QUICK FACTS

GENERA	L INFORMATION
Location	Chapel Hill, N.C.
Founded	1789
Enrollment	18,430 (undergraduate)
Nickname	Tar Heels
School Colors	Carolina Blue & White
Conference	Atlantic Coast
Chancellor	Carol Folt
Athletic Director	Bubba Cunningham
Arena	Dean E. Smith Center (21,750)
2012-13 Record	25-11 (NCAA Third Round)
2012-13 ACC Record	12-6 (third place)
	STAFF
Head Coach	Roy Williams
Record at Carolina	282-79 (10 seasons)
Record Overall	700-180 (25 seasons)

Assistant Coaches	
Steve Robinson, C.B. McGr	ath, Hubert Davis
Director of Basketball Operations	Brad Frederick
Strength & Conditioning Coordina	ntor
	Jonas Sahratian
Assistant to the Athletic Director	Eric Hoots
Head Athletic Trainer	Doug Halverson

	STAKTERS RE	IUKN	ING (3)			
No.	Player	Ht.	Wt.	CI.	Pos.		
5	Marcus Paige	6-1	175	So.	G		
15	P.J. Hairston	6-6	220	Jr.	G		
43	James Michael McAdoo	6-9	230	Jr.	F		

	STARTERS	LOST	(2)		
	Player	Ht.	Wt.	CI.	Pos.
1	Dexter Strickland	6-3	180	Sr.	G
35	Reggie Bullock	6-7	205	Jr.	G

_ O 1	OTHER LETTERWINNERS RETURNING (10)												
No.	Player	Ht.	Wt.	CI.	Pos.								
2	Leslie McDonald	6-5	215	Sr.	G								
4	Luke Davis	6-0	175	Jr.	G								
11	Brice Johnson	6-9	210	So.	F								
13	J.P. Tokoto	6-5	200	So.	F								
14	Desmond Hubert	6-10	225	Jr.	F								
21	Jackson Simmons	6-7	225	Jr.	F								
30	James Manor	6-6	220	Sr.	F								
34	Denzel Robinson	6-4	220	Sr.	F								
42	Joel James	6-10	280	So.	F								
55	Wade Moody	6-0	175	Sr.	G								
	-												
	NEWCO	MERS	(3)										
Na	Diarram	LIA	10/4	CI	Doo								

	NEWCO	MERS	(3)		
No.	Player	Ht.	Wt.	CI.	Pos.
0	Nate Britt	5-11	164	Fr.	G
3	Kennedy Meeks	6-9	290	Fr.	F
22	Isaiah Hicks	6-8	220	Fr.	F



LESLIE McDONALD



CAREER

Has played in 100 games and scored 581 points • Sat out the 2011-12 season due to an injured right knee • Has made 104 three-pointers • Scored in double figures 19 times • Career highs include 24 points against UAB on Dec. 1, 2012, and six three-pointers against Mississippi State on Nov. 19, 2012 • Made multiple threes in 24 games, including three or more 13 times • Made first career start against UAB.

JUNIOR SEASON (2012-13)

Sixth on the team in scoring at 7.2 points per game • Shot 35.9 percent from three-point range (42 of 117) • Made a three-pointer in 19 of the 30 games in which he played • Scored in double figures seven times • Was 29 for 97 from the floor in his last 16 games • Had 36 assists and 20 turnovers (had six more turnovers than assists in his first two seasons) • Made 42 of his 71 baskets from three-point range.

2013 ACC Tournament

Averaged 7.3 points • Made his 100th career three-pointer in quarterfinal against Florida State • Sank a career-high six free throws (in six attempts) in semifinal win over Maryland • Hit a key three-pointer against Maryland that gave UNC a six-point lead with 8:33 to play.

2012-13 Regular Season

Had two assists, hit two key free throws and played solid defense in the win over NC State • Played his finest two-way game of the ACC schedule at Georgia Tech as he scored 15 points and played strong defense – made 4 of 6 three-pointers, accounting for four of UNC's six makes from beyond the arc •

Had nine first-half points in Atlanta • The 15 points were the most he scored since he had 24 against UAB on Dec. 1st.

Returned to the lineup against Virginia Tech on Feb. 2nd after missing the previous six games • Had three assists and played well defensively, guarding Erick Green, the nation's top scorer, on 19 half-court possessions and allowing only one field goal.


Scored a career-high 24 points, had a career-high five assists and was UNC's top defender in win over UAB • Scored 18 of his 24 points in the second half against the Blazers • Went 5 for 8 from three-point range, the third time in his career he made at least five from beyond the arc • Played 26 minutes against UAB, most since he played 28 against the College of Charleston in 2010 • Scored 21 points, connecting on 6 of 9 from three-point range, against Mississippi State in Maui • Added 17 against Chaminade • Went 10 for 19 from behind the arc in Maui • Season opener against Gardner-Webb was his first action in a Carolina uniform since the 2011 NCAA East Regional final against Kentucky • Hit a three-pointer in decisive second-half run at Long Beach.

2011-12 SEASON


Did not play due to injury • Suffered a torn anterior cruciate ligament in his right knee while playing in a summer league game in July 2011.

SOPHOMORE SEASON (2010-11)

Carolina's fifth-leading scorer overall, the second-leading threepoint shooter and top scorer off the bench at 7.0 points a game • Scored in double figures 10 times, including five ACC regular-season and Tournament games • Second on the team with 51 three-pointers made • Made two or more three-pointers in 12 games and four or more four times (Hofstra, Long Beach State, Rutgers and Saint Francis) • Made 4 for 20 from three-point range in the last six games • Did not play against Clemson on Jan. 18th because of a back contusion and a small pneumothorax • Suffered the injury in the second half at Georgia Tech on Jan. 16 when he simulta-



LESLIE McDONALD





neously fell on the ball and was kneed in the back.

Three-pointer with 3:46 to play against Marquette finally put the game out of reach • Scored all five of UNC's bench points and played well defensively in the win over Washington • Made one of the defensive plays of the season when he defended Clemson's Demontez Stitt on the final play of regulation in Carolina's win in the ACC semifinal • Played a huge role in Carolina's comeback win over Miami in the ACC quarterfinals - scored all 11 of his points in the second half • Hit three three-pointers, two of which jump started the Tar Heel rally from 19 points down.

2010-11 Regular Season

Helped UNC build a 51-39 halftime lead over Duke as he scored nine first-half points on 3 of 3 shooting from the floor and 2 of 2 free throws • Scored in double figures for the second straight game (first time in ACC play) with 10 key points in the win at Florida State • Hit three three-pointers against the Noles, including backto-back hoops less than a minute apart that gave UNC a 49-44 lead midway through the second half • Scored an ACC season-high 15 points against Maryland - went 6 for 10 from the floor including 3 for 5 from three-point range • The six field goals were as many as he made in his previous four games • Helped keep UNC close early in the first half at NC State with five points on a pair of baskets • Scored all 13 of his points against Wake Forest in the first half, helping Carolina to a 41-28 lead at the break • Also grabbed a career-high seven rebounds (five on the offensive glass) and made a career-best 5 of 6 from the free throw line against the Deacs.

Led UNC with 14 points on 4 of 7 three-point shooting in the win in Madison Square Garden over Rutgers • Scored 14 points on 5 of 10 shooting against William and Mary, hitting a pair of first-half three-pointers that broke open a sluggish game and gave Carolina a 19-point lead • Won his first defensive player of the game award as a Tar Heel in the win against William and Mary • Hit his first five three-pointers in the first half

en route to a career-high 17 points against Long Beach • Also had a career-best three assists against Long Beach • Tied his previous scoring high with 16 points in the win over Hofstra when he made 4 of 6 three-pointers • Went 3 for 3 from the floor including a pair of three-pointers against College of Charleston • Hit a key basket against Kentucky midway through the second half after the Wildcats built a 57-51 lead, UNC's largest deficit of the second half.

FRESHMAN SEASON (2009-10)

Scored seven key first-half points in win at Mississippi State. helping UNC to a 36-33 halftime advantage • Hit a clutch threepointer in the NIT over William and Mary • Trailing 59-55, he hit a three to pull the Tar Heels within a point • Was CBS's player of the game in the win at Wake Forest as he scored a season-high 16 points • Had season highs for points, field goals, field goal attempts, threepointers made, three-point field goal attempts and minutes in Winston-Salem • Was his second game scoring in double figures, first in ACC play, and the first time as a Tar Heel he led the team in scoring • Made 6 of 14 from the floor (2 of 5 3FG) • Scored nine points in the first half helping Carolina to a 32-28 lead at the break • Hit a three-pointer with 12:27 to play, moments after the Deacs had taken their one and only lead of the second half on a three by Al-Faroug Aminu • Later, Wake cut UNC's lead from 11 to three, but McDonald scored on a driving layup with 51 seconds to play to give UNC a 73-68 lead • Then he sealed the win by taking a charge.

Went 4 for 4 from the line and netted seven points against FSU • Scored five of his seven points in the second half in the home win over NC State • Three-pointer from the corner gave UNC a 53-45 lead, then added a pair of free throws to up the lead to 10 for the first time • Was more points than he had scored in his previous five ACC games combined • Sprained his right ankle in the loss at the College of Charleston, but played 11 minutes in ACC opener against Virginia Tech • Played a season-

LESLIE McDONALD



high 28 minutes and scored in double figures for the time at the College of Charleston • Had 11 points, four rebounds and two blocks against the Cougars • Scored nine points against Albany and added three offensive boards and two assists • Had seven points, six rebounds and two steals in win over North Carolina Central • Played well defensively in the win over Michigan State.

PREP

Played for Coach John Harrington at Briarcrest Christian High School in Eads, Tenn. • Two-time Tennessee Division 2 AA Mr. Basketball • All-time leading scorer in Memphis private school history with 2,353 points • Also set the school career mark with 875 rebounds • Started 129 of 133 games at Briarcrest • Averaged 20.7 points, 6.5 rebounds and 2.3 assists as a senior • Averaged 21.5 points as a junior • Led Briarcrest to the

state title in 2008 • Scored a single-game best 37 points as a sophomore • Won Gatorade Player of the Year honors in Tennessee in 2008 • Also earned prep Academic All-America honors • Member of the drama and art clubs • Played for Team USA in Nike Hoop Summit in Oregon • Also earned fourth-team All-America honors from Parade magazine • Played for the USA U18 National Team in the 2008 FIBA Americas Championships.

PERSONAL

Born Leslie Vernard McDonald on Feb. 4, 1991, in Memphis, Tenn. • Son of Leslie Sr. and Wanda McDonald • Majoring in communication studies.

11 .5	-6	19/200	102 mg					455		No.	
2009-10	FG	3FG	FT	REB	PF	PTS	Α	то	В	s	MP
FIU	1-4	0-1	0-0	0-1-1	0	2	1	0	1	0	8
NC Central	3-5	1-3	0-0	0-6-6	3	7	1	1	0	2	11
Valparaiso	0-1	0-0	0-4	0-0-0	0	0	1	2	0	0	8
vs. Ohio State				DNP			_		_	_	
vs. Syracuse	0-2	0-2	0-0	0-1-1	0	0	0	0	0	0	4_
Gardner-Webb	0-0	0-0	1-2	0-0-0 DNP	0	1	1	0	0	0	4
Nevada Michigan State	0-2	0-0	0-0	0-0-0	0	0	0	0	0	0	- 5
at Kentucky	0-2	0-0	0-0	0-0-0	1	0	0	1	0	0	2
Presbyterian	3-6	0-1	1-1	0-1-1	0	7	2	- i	1	1	12
vs. Texas	1-3	0-1	0-0	1-1-2	0	2	0	0	0	0	3
Marshall	0-1	0-1	0-0	1-0-1	0	0	1	0	0	0	3
Rutgers	0-0	0-0	0-0	0-1-1	3	0	1	0	1	0	8
Albany	4-10	0-1	1-1	3-0-3	2	9	2	0	0	1	17
at C of Charleston	4-9	0-1	3-4	2-2-4	2	11	1	2	2	0	28
Virginia Tech	1-4	0-2	0-0	0-0-0	3	2	0	0	0	0	11
at Clemson	4-7	0-1	1-2	1-3-4	0	9	0	0	0	0	13
Georgia Tech	2-6	2-4	2-2	1-2-3	1	8	1	1	0	0	14
Wake Forest	1-6	1-4	0-0	0-2-2	1	3	2	0	0	0	14
at NC State	0-1	0-0	0-0	0-1-1	0	0	1	0	0	0	5
Virginia at Virginia Tech	1-2 0-0	1-1 0-0	0-0	0-0-0	0	<u>3</u>	0	0	0	0	8 1
at Maryland	1-4	0-0	0-0	0-1-1	0	2	1	0	0	0	8
Duke	0-0	0-0	0-0	0-0-0	1	0	0	0	0	0	2
NC State	2-4	1-3	2-2	1-1-2	0	7	1	0	0	0	13
at Georgia Tech	1-7	0-2	1-2	2-2-4	1	3	0	3	0	1	21
at Boston College	0-1	0-0	0-0	0-1-1	1	0	0	0	0	0	5
Florida State	1-3	1-1	4-4	0-2-2	3	7	0	0	0	2	16
at Wake Forest	6-14	2-5	2-4	2-2-4	1	16	1	0	0	0	23
Miami	0-7	0-4	0-0	1-1-2	0	0	1	1	0	0	13
at Duke				P – straine							
vs. Ga. Tech (ACC)	1-4	0-2	0-0	0-0-0	0	2	0	1	0	0	8
William & Mary (NIT)	1-3	1-2	0-0	0-1-1	1	3	1	0	0	1	12
at Mississippi State	3-8	0-2	1-1	0-0-0	4	7	1	1	0	0	10
at UAB vs. Rhode Island	0-4 1-6	0-3	0-0	0-0-0	0	0	1	1	0	0	11
vs. Rhode Island vs. Dayton	1-6 0-2	1-3 0-1	0-0	2-1-3 0-0-0	1	<u>3</u>	0	<u>2</u>	0	0	<u>19</u>
va. Dayluli	0-2	0-1	0-0	0-0-0	1	U	U	'	U	U	Ð
2010-11	FG	3FG	FT	REB	PF	PTS	Α	то	В	s	MP
Lipscomb	3-5	1-2	0-1	0-1-1	3	7	0	1	0	0	17
vs. Hofstra	5-9	4-6	2-2	0-1-1	3	16	0	3	0	1	15
vs. Minnesota	0-4	0-3	0-0	1-0-1	0	0	1	1	0	0	13
vs. Vanderbilt	2-7	0-3	1-2	1-0-1	3	5	0	2	0	1	16
UNC Asheville	2-5	0-2	0-0	0-1-1	4	4	0	0	0	1	10
Coll. Charleston	3-3	2-2	1-2	0-0-0	0	9	0	0	0	0	15
at Illinois	2-3	1-1	0-0	0-2-2	1	5	0	1	0	1	15
Kentucky	1-4	0-3	1-2	0-0-0	2	3	0	0	0	0	12
at Evansville	1-4	0-2	3-4	0-1-1	2	5	2	0	0	1	12
Long Beach	6-8	5-6	0-0	0-2-2	2	17	3	0	0	1	16
vs. Texas	0-4	0-2	0-0	0-0-0	2	0	0	1	0	0	10
William & Mary	5-10	2-5	2-2	1-1-2	0	14	1	0	1	1	15
vs. Rutgers	5-9 4-7	4-7 4-6	0-0	2-2-4 0-3-3	1	14 12	0	0	0	0	16 17
Saint Francis	3-7	1-3	0-0	0-3-3	1	7	1	1	0	0	17
at Virginia Virginia Tech	1-6	1-6	0-0	1-1-2	2	3	0	0	0	0	14
at Georgia Tech	2-10	2-5	4-4	1-2-3	2	10	0	0	0	0	18
Clemson	2-10			contusion,				- 0	- 0	- 0	
at Miami	2-8	2-6	0-0	2-1-3	1	6	1	1	0	0	12
NC State	1-5	1-3	0-0	1-0-1	0	3	2	1	0	0	14
at Boston College	4-9	1-4	0-0	0-0-0	1	9	1	0	0	0	15
Florida State	1-5	1-4	0-0	1-0-1	3	3	0	2	0	0	7
at Duke	3-7	1-5	1-1	0-2-2	2	8	0	2	0	0	16
at Clemson	0-3	0-2	1-2	1-2-3	2	1	0	0	0	2	22
Wake Forest	3-9	2-6	5-6	5-2-7	1	13	2	2	0	1	16
Boston College	1-5	1-3	0-0	0-0-0	1_	3	0	0	0	2	14
at NC State	2-4	1-2	0-0	0-1-1	1	5	0	2	0	_1_	12
Maryland	6-10 3-7	3-5	0-0	2-2-4	2	15	0	2	0	1	20
at Florida State Duke	3-7	3-5 1-1	1-2 2-2	1-1-2 2-3-5	3	10 9	1	0	0		
vs. Miami (ACC)	4-7	3-4	0-0	0-2-2	2	11	1	2	0	0	15 22
vs. Clemson	2-6	1-3	0-0	0-2-2	4	5	0	0	0	1	16
vs. Duke	1-6	1-4	3-4	1-3-4	3	6	1	3	0	3	24
vs. LIU (NCAA)	0-7	0-5	2-2	0-4-4	3	2	2	1	1	0	21
vs. Washington	2-5	1-3	0-0	2-1-3	1	5	1	0	0	0	16
vs. Marquette	2-8	1-3	0-0	2-2-4	1	5	0	1	0	0	21
vs. Kentucky	1-4	0-2	0-0	1-0-1	3	2	0	1	0	0	17
· ·											
2012-13	FG	3FG	FT	REB	PF	PTS	Α	то	В	S	MP
Gardner-Webb	2-6	0-1	0-0	1-0-1	1	4	0	1	0	1	
Florida Atlantic	2-6	1-2	0-2	2-0-2	1	5	2	1	1	2	14
at Long Beach vs. Miss. State	1-3 7-12	1-3 6-9	0-0 1-2	1-2-3 2-2-4	2	21	2	3	0	0	15 19
vs. Nilss. State	1-12	1-2	0-0	1-0-1	3	3	2	1	0	0	15
vs. Chaminade	6-12	3-8	2-2	1-0-1	1	17	0	0	0	1	18
at Indiana	1-5	0-1	0-0	0-2-2	2	2	0	1	0	0	22
UAB*	7-11	5-8	5-6	0-3-3	2	24	5	-	0	0	26
E Tennessee St	5-12	4-8	0-0	3-2-5	1	14	3	2	1	1	16
East Carolina	3-9	0-3	1-1	0-2-2	1	7	1	1	0	1	22
at Texas	1-7	0-1	0-0	1-2-3	2	2	0	0	0	0	18
McNeese State	3-9	3-7	2-3	0-1-1	3	11	3	0	0	2	21
UNLV	2-4	1-2	0-0	0-1-1	3	5	0	0	0	1	18
at Virginia	0-3	0-3	0-0	0-0-0	2	0	0	2	0	1	15
Miami, at Fla. State, Ma			DN	P – knee							
Georgia Tech, at NC St		0.5	4.4	DNP			_				-05
Virginia Tech	1-7	0-5	4-4	0-2-2	1	6	3	1	0	0	25
Wake Forest	2-6	2-4	0-0	0-1-1	2	10	2	<u>0</u>	0	0	15
at Miami at Duke	4-8 1-6	0-3	0-0 0-0	0-1-1 2-2-4	0	10	0	1 1	0	0	16 20
Virginia	3-7	1-4	0-0	1-0-1	0	7	2	0	0	0	18
at Georgia Tech	5-8	4-6	1-2	0-2-2	0	15	2	2	1	0	17
NC State	0-2	0-1	2-2	0-1-1	2	2	2	0	0	1	19
at Clemson	2-8	2-7	0-0	1-2-3	1	6	1	0	0	1	15
Fla. State	0-3	0-1	3-4	0-3-3	2	3	0	2	0	0	20
at Maryland	3-7	1-4	0-0	1-1-2	2	7	0	0	0	1	15
Duke	2-8	0-3	0-0	3-0-3	1	4	0	0	0	0	14
vs. FSU (ACC)	2-9	2-6	2-2	0-1-1	1	8	0	0	0	1	20
vs. Maryland	1-7	1-5	6-6	0-3-3	0	9	0	0	0	0	21
vs. Miami	2-3	1-2	0-0	0-2-2	1	5	0	0	0	0	14
vs. Villanova (NCAA)	1-5	1-3	1-2	1-1-2	2	4	1	0	0	0	14
vs. Kansas	1-3	0-1	1-1	0-2-2	1	3	1	0	0	1	17
10. 14.1040											

JAMES MANOR • WADE MOODY • DENZEL ROBINSON



#30 JAMES MANOR
Sr. • F • 6-6 • 220
Carrboro, N.C.
(Chapel Hill)

Played in 12 games as a junior last year • Scored four points and grabbed three rebounds, two off the offensive glass • A walk-on who joined the varsity team in October 2012 • A two-year veteran of the UNC junior varsity program • Played JV ball as a freshman and sophomore • A high school teammate of fellow Tar Heel senior Denzel Robinson.

PREP

Played four years of varsity basketball at Chapel Hill High School as a power forward • Named all-conference for the Carolina 6 Conference and all-district for district 6 as a senior • Also played two years of varsity lacrosse • Team captain of the basketball squad • Member of the National Honor Society.

PERSONAL

James William Manor is the son of Jim and Linda Manor • Born on January 6, 1992, in Carrboro, N.C. • Majoring in business administration.

Manor's Career Statistics

 Year
 G
 Min
 FG
 3FG
 Reb
 A
 BI
 St. Pts
 Avg

 2012-13
 12
 17
 2-11
 0-4
 3
 0
 0
 1
 4
 0.3





#55 WADE MOODY
Sr. • G • 6-0 • 175
Mt. Airy, N.C.
(Mt. Airy)

A walk-on who joined the varsity team in October 2012 • Saw action in 13 games last season, recording five points • Switched to uniform No. 55 from No. 3 last year • A veteran of the UNC junior varsity program • Played JV ball as a sophomore.

PREP

Played three years of varsity basketball at Mount Airy High School and twice earned all-conference honors under Coach Kevin Spain-hour • Averaged 12 points and four assists per game for his career, including 20 ppg as a senior • Led Mount Airy to two conference champion-ships • Also played a year of varsity baseball • Member of the National Honor Society and the Vocational Honor Society • Also involved in Young Life • Senior class president.

PERSONAL

Robert Wade Moody is the son of Bob and Kathy Moody • Born on September 6, 1991, in Mount Airy, N.C. • Majoring in management and society.

Moody's Career Statistics

 Year
 G
 Min
 FG
 3FG
 Reb
 A
 BI
 St.
 Pts
 Avg

 2012-13
 13
 18
 2-7
 1-3
 1
 2
 0
 1
 5
 0.4



Jeffrey Camarati



#34 DENZEL ROBINSON
Sr. • F • 6-4 • 220
Chapel Hill, N.C.
(Chapel Hill)

Darel Rolin

Saw action in 12 games last year, scoring two points in 17 minutes • Also grabbed four rebounds • A walk-on who joined the varsity team in October 2012 • A two-year veteran of the UNC junior varsity program • Played JV ball as a freshman and sophomore • A prep teammate of Tar Heel classmate James Manor.

PREP

Played four years of varsity basketball at Chapel Hill High School for Paul Kieckbusch and Tod Morgan • Averaged 10.4 points, 6.8 rebounds and 2.3 assists per game as a senior • Two-time all-conference choice • Named third-team all-district as a junior • Academic all-conference.

PERSONAL

Denzel Amir Robinson is the son of Steve and Lisa Robinson • His father is a longtime assistant to Roy Williams and former head coach at Tulsa and Florida State • His older brother played baseball at UNC and Brevard College • His younger sister plays volleyball and runs track at Lenoir-Rhyne University • Born on March 20, 1991, in Lawrence, Kan. • Majoring in communication studies.


Robinson's Career Statistics

 Year
 G
 Min
 FG
 3FG
 Reb
 A
 BI
 St.
 Pts
 Avg

 2012-13
 12
 17
 1-2
 0-0
 4
 0
 0
 0
 2
 0.2



Robert Crawford



LUKE DAVIS



A valuable backup point guard • One of the hardest workers on the team • Transferred to UNC from Gardner-Webb after playing for the Bulldogs in 2010-11 • Sat out the 2011-12 season as a redshirt at Carolina.

SOPHOMORE SEASON 2012-13

Played in 20 games • Had 24 assists and seven turnovers • Sat out the 2011-12 season as a transfer from Gardner-Webb • Returned to active status against his former school in UNC's season opener • Scored his first basket as a Tar Heel on a three-pointer against Florida Atlantic • Had five points and seven assists in the win over Chaminade • The seven assists were the most by a Tar Heel in the team's first seven games • Played a season-high 14 minutes and was Carolina's top defender against the

Silver Swords • Had five assists and no turnovers against ETSU.

AT GARDNER-WEBB

Named to the Big South Conference All-Freshman Team • Was third in the league in assists • Started 30 of the 32 games in which he played for Gardner-Webb and played a team-high 32.3 minutes per game • Averaged 7.2 points, had 135 assists and 95 turnovers • Made 41 of 126 (.325) from threepoint range and 46 of 62 (.742) from the free throw line • Scored in double figures six times with a high of 17 against Liberty • Had a season-high 10 assists against Radford • Had more assists than turnovers in 18 games, including 10 of the last 13 games • Set a freshman record for assists at Gardner-Webb with 135.


PREP

Played for Coach Kevin Billerman at Ravenscroft High School • Earned first-team all-state honors • Led Ravenscroft to the state finals in 2009 • Teammate of Duke forward Ryan Kelly • Also attended Broughton High School.

PERSONAL

Luke Dickson Davis is the son of Pete and Debbie Davis • His brother plays football at NC State • Born on April 9, 1991, in Raleigh • Double-majoring in sociology and communication studies.

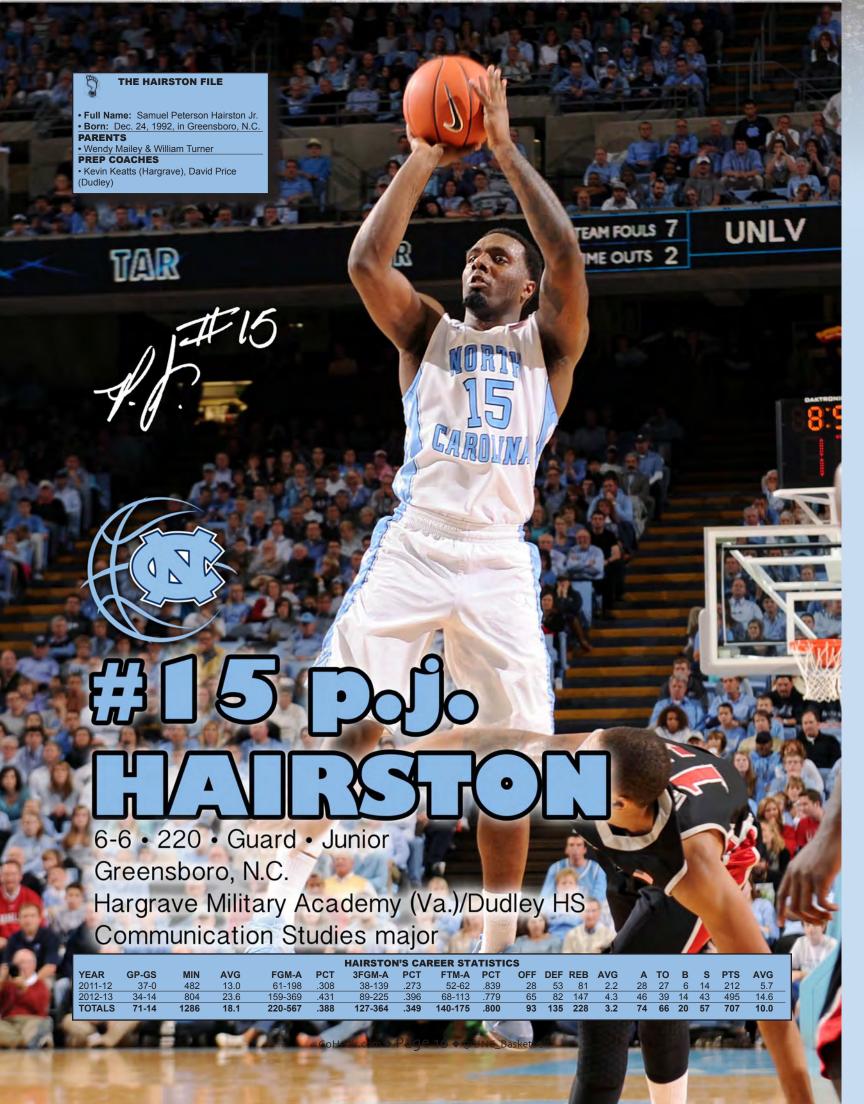




2012-13	FG	3FG	FT	REB		PTS		то	В	s	MP
Gardner-Webb	0-0	0-0	0-0	0-0-0	1	0	1	0	0	0	3
Florida Atlantic	1-1	1-1	0-0	0-0-0	0	3	1	0	0	0	6
at Long Beach	0-0	0-0	0-0	0-1-1	0	0	0	0	0	0	1
vs. Miss. State	0-0	0-0	0-0	0-0-0	1	0	3	0	0	0	9
vs. Butler	0-0	0-0	0-0	0-0-0	0	0	0	0	0	1	4
vs. Chaminade	1-1	1-1	2-2	0-1-1	1	5	7	1	0	0	14
at Indiana	0-0	0-0	0-0	0-0-0	0	0	0	0	0	1	3
UAB	0-0	0-0	0-0	0-0-0	2	0	3	2	0	0	10
E Tennessee St	0-0	0-0	0-0	0-0-0	0	0	5	0	0	1	10
East Carolina	0-0	0-0	0-0	0-0-0	1	0	0	0	0	0	2
at Texas				DNP							
McNeese State	0-0	0-0	0-0	0-0-0	0	0	0	0	0	0	2
UNLV				DNP							
at Virginia				DNP							
Miami				DNP							
at Fla. State				NP – ank							
Maryland			DI	NP – ank	le						
Georgia Tech				DNP							
at NC State	0-0	0-0	0-0	0-0-0	0	0	2	3	0	0	6
at Boston College				DNP							
Virginia Tech				DNP							
Wake Forest	0-0	0-0	0-0	0-1-1	0	0	1	0	0	0	3
at Miami	0-0	0-0	0-0	0-0-0	0	0	0	0	0	0	2
at Duke				DNP							
Virginia				DNP							
at Georgia Tech				DNP							
NC State	0-0	0-0	0-0	0-0-0	0	0	0	1	0	0	2
at Clemson				DNP							
Fla. State	0-0	0-0	0-0	0-0-0	0	0	0	0	0	0	1
at Maryland				DNP							
Duke	0-0	0-0	0-0	0-0-0	0	0	0	0	0	0	1
vs. FSU (ACC)	0-0	0-0	0-0	0-0-0	0	0	1	0	0	0	1
vs. Maryland				DNP							
vs. Miami				DNP							
vs. Villanova (NCAA)	0-0	0-0	0-0	0-1-1	0	0	0	0	0	0	1
vs. Kansas	0-0	0-0	0-0	0-0-0	0	0	0	0	0	0	1

Davis's UNC Highs (Entering the 2013-14 Season)

Points: 5 vs. Chaminade (11/21/12); Field Goals: 1 vs. Florida Atlantic (11/11/12), Chaminade (11/21/12); Three-Pointers: 1 vs. Florida Atlantic (11/11/12), Chaminade (11/21/12); Free Throws: 2 vs. Chaminade (11/21/12); Rebounds: 1 twice; Assists: 7 vs. Chaminade (11/21/12); Turnovers: 3 at NC State (1/26/13); Steals: 1 vs. Butler (11/20/12), at Indiana (11/27/12)



P.J. HAIRSTON



CAREER

Averaging 10.0 points in 71 games • Has made 127 three-pointers • Improved his three-point percentage by 12.3 points from his freshman to sophomore seasons • Shooting 80 percent from the free throw line • Has made a three-pointer in 33 consecutive games, the longest active streak among ACC players and the fourth-longest in UNC history (Shammond Williams, Hubert Davis and Rashad McCants each made one in 34 consecutive games).

SOPHOMORE SEASON (2012-13)

Led Carolina in scoring with 14.6 points per game and was third in rebounding with 4.3 per game • Also third in offensive rebounds (65) • Made five or more threepointers five times (three times in last five games) • Made 21 threes in the last five games • Led Carolina with 89 three-pointers, the second-most in a season by a Tar Heel • Made multiple threes in 25 of his last 32 games • Led UNC with eight 20-point games (four in the last seven games) • Scored in double figures 27 times, including his last 18 • Averaged 12.1 points in the first 10 ACC games and a team-leading 18.2 points in the last 13 games • Second on the team in free throw percentage (.779) • Was third in the ACC in three-pointers, fifth in three-point percentage, eighth in free throw percentage and 10th in scoring.

2013 NCAA Tournament

Averaged a team-high 19.0 points and 7.0 rebounds in the two games • Topped all scorers with 23 points on 7 of 11 shooting against Villanova • Led UNC with

15 points and a career-high nine rebounds against Kansas.

2013 ACC Tournament

A first-team All-Tournament selection • Averaged 20.7 points, shot 19 for 38 from the floor (.500) and 13 for 27 (.481) from three-point range • Tied his careerhigh with six three-pointers and scored 28 points in championship game vs. Miami • The 28 points are the most by a Tar Heel in an ACC championship game since Charles Scott had 40 in 1969 • The six three-pointers tied UNC's record for three-pointers in an ACC Tournament game • Led all scorers with 21 against Florida State • Suffered a tear in his left hand with 4:13 to play that led to eight stitches between his middle and ring fingers • Had 13 points against Maryland, playing a careerhigh 36 minutes despite wearing a bandage on his left hand due to the laceration he suffered against FSU.

2012-13 Regular Season


Earned ACC Co-Player of the Week honors for his play against Duke and Virginia • Scored a career-high 29 points, hit a careerhigh six three-pointers, grabbed seven rebounds and was UNC's defensive player of the game in win over Virginia • Made his second career start at Duke and responded by tying his career highs in points (23) and rebounds (8) • Scored 14 points and had three assists in 12 minutes at Boston College, but suffered a concussion with 4:04 to play in the half and was unable to play the rest of the game or the next game.

Scored a then-career-high 23 points in 77-72 win at Florida State on 9 of 14 shooting from the floor • Made his first career start against No. 20 UNLV and had 15 points.

FRESHMAN SEASON (2011-12)

Carolina's eighth-leading scorer at 5.7 points per game • Earned all-tournament honors at the Las Vegas Invitational • Did not play on Feb. 11 against Virginia due to a sore left foot.

Scored 13 points vs. Florida State in the ACC Tournament championship game, his top output in ACC play • Scored in double



P.J. HAIRSTON

figures in seven games • Shot 38 of 139 from three-point range • Third on the team in threes • Hit multiple three-pointers in nine games • Was 12 for 70 from three in his last 21 games • Was 52 for 62 (.839) from the free throw line • Led the Tar Heels in free throw percentage.

2011-12 Game Highlights

Scored all 13 of his points in the second half of the ACC Tournament championship game vs. Florida State • Scored nine points against Maryland in the quarterfinals, his highest scoring output in 16 games • Suffered a sprained left wrist and bone contusion early in the second half of the Wisconsin game when he attempted to draw a charge and braced himself with his left hand • Played with his left wrist taped at Kentucky and scored 11 points.

Tied for team scoring honors with 15 points in the loss to UNLV • Made 9 of 14 shots from the floor (8 of 13 from 3FG) in the two games in Las Vegas • Scored a season-high 19 points and was

5 for 8 from three-point range against South Carolina.

PREP

Third-team Parade All-America in 2011 playing for Coach Kevin Keatts at Hargrave Military Academy in Chatham, Va. • Attended Dudley High School in Greensboro for three years and played for Coach David Price • Averaged 25.6 points, 9.2 rebounds and 4.7 assists at Hargrave in 2011 • Played in the McDonald's All-America Game (15 points) in Chicago and the Jordan Brand Classic in Charlotte • Set single-game scoring record at Dudley as a junior with 53 points against Southern Durham • A regular on the Dean's List.

PERSONAL

Samuel Peterson Hairston Jr. is the son of Wendy Mailey and William Turner • Born on Dec. 24, 1992, in Greensboro • Majoring in communication studies.

P.J. HAIRSTON 2012-13 SEASON IN REVIEW

by Adam Lucas, GoHeels.com

Season in a sentence: P.J. Hairston might have been Carolina's best offensive player during his sophomore season in Chapel Hill.

Season highlights: With a late surge, Hairston overtook James Michael McAdoo for the team's overall scoring lead (14.6 for Hairston to 14.4 for his fellow sophomore). He started his sophomore campaign relatively slowly, but then poured in 18 points on 7-for-11 shooting against Mississippi State in Maui. His most complete early-season performance came in a start against UNLV, when he scored 15 points, had four steals and drew a pair of charges. Hairston's next explosion came at Florida State, when he scored a then-career high 23 points. In early February, Hairston was in the starting lineup at Duke, where he scored 23 points, then fired in 29 the next time out against Virginia.

Against the ACC: It wasn't just your imagination that Hairston was more consistent once he moved into the starting lineup. His overall field-goal percentage, three-point field goal percentage, rebounding and steals (little-noticed fact: he went from less than one steal per game coming off the bench to nearly two steals per game as a starter) all improved over Carolina's final 13 games of the season, when he was a starter.

Postseason: Hairston was a first-team All-ACC Tournament pick after averaging 20.7 points in Carolina's three games. He sandwiched terrific 21-point and 28-point outings against FSU and Miami around a relatively average (by his standards) 13-point showing against Maryland in a game where he was still showing the effects of suffering a nasty cut late in the game against the Seminoles. Hairston had a team-high 23 points against Villanova in the NCAA opener. He shot 6-of-17 against Kansas but did have a career-high nine rebounds against the Jayhawks.

Areas of improvement: Hairston showed a dramatic evolution as a sophomore, becoming a more complete player. He led the team in free throw attempts by a wide margin when he was in the starting lineup (he shot 57 free throws, while James Michael McAdoo was second with 47). Hairston isn't yet a completely instinctive ballhandler, but he did have a positive assist/turnover ratio (46:39) as a sophomore. He has the strength and frame to be an even more ferocious defender.

2011-12	FG	3FG	FT	REB	PF	PTS	Δ	то	В	s	MP
vs. Michigan State	1-1	1-1	0-0	0-3-3	1	3	0	0	0	ō	9
at UNC Asheville	2-3	1-2	0-0	1-0-1	3	5	0	2	0	0	11
Miss. Valley State	3-9	2-7	0-0	0-2-2	2	8	2	0	0	0	14
Tennessee State	2-8	2-6	2-2	0-3-3 1-1-2	3	8	3	0	0	0	13
vs. South Carolina vs. UNLV	5-8 4-6	5-8 3-5	4-6 4-4	0-0-0	1 3	19 15	0	0	<u>0</u> 1	1	15 14
Wisconsin	0-4	0-2	0-0	0-1-1	2	0	0	1	1	0	9
at Kentucky	3-4	3-4	2-2	0-0-0	1	11	0	1	0	0	14
Evansville	1-5	1-4	2-2	0-2-2	0	5	1	1	0	0	9
Long Beach State	0-3	0-3	2-2	0-1-1	2	2	1	0	0	0	9
Appalachian State Nicholls	0-2 3-11	0-2 1-5	10-12 6-8	1-2-3 3-1-4	<u>4</u> 0	10 13	2	0	0	1	13
Texas	1-2	0-1	3-4	2-0-2	1	5	0	1	0	-	13
Elon	2-11	1-5	0-0	3-3-6	2	5	1	4	0	1	19
Monmouth	6-11	4-9	0-0	1-3-4	1	16	1	0	0	0	18
Boston College	2-5	2-5	0-0	0-1-1	3	6	0	1	0	0	12
Miami at Florida State	1-6 0-8	1-5 0-7	0-0 2-2	0-1-1	1	2	<u>1</u>	1 2	<u>0</u>	<u>1</u>	15 15
at Virginia Tech	1-2	1-2	3-3	2-1-3	0	6	1	0	0	0	15
NC State	3-8	0-5	0-0	1-3-4	1	6	0	3	1	2	19
Georgia Tech	2-6	2-4	2-2	1-1-2	0	8	2	1	1	2	17
at Wake Forest	0-3	0-3	0-0	1-2-3	4	0	0	0	0	0	14
at Maryland Duke	1-5 0-3	0-2 0-2	0-0	1-3-4 1-1-2	2	0	<u>2</u>	0	0	<u>1</u>	15 10
Virginia	0-3	0-2		NP – sor				U	U	U	10
at Miami	1-3	0-2	2-2	2-2-4	1	4	1	1	0	1	8
Clemson	0-3	0-2	0-0	0-2-2	1	0	0	1	0	0	6
at NC State	1-5	1-3	0-0	0-0-0	1	3	0	1	0	0	6
at Virginia	2-4	1-3	0-0	1-4-5	1	5	0	0	1	0	11
Maryland at Duke	0-5 1-3	0-4 0-1	0-0 0-0	0-1-1 1-3-4	1 2	0 2	_ <u>1</u> 1	0	0	1	10 15
vs. Maryland (ACC)	3-6	1-3	2-3	1-1-2	0	9	-	-	0	0	15
vs. NC State	1-5	0-2	0-0	0-0-0	2	2	0	<u></u>	0	0	13
vs. Florida State	3-9	3-7	4-4	1-0-1	2	13	1	0	0	0	18
vs. Vermont (NCAA)		1-6	0-0	0-0-0	0	7	0	0	0	1	15
vs, Creighton	1-3	1-3	1-2	1-3-4	0	4	0	0	0	0	16
vs. Ohio	1-4 1-5	0-2 0-2	0-0 1-2	1-0-1	2	2	2	2	0	<u>1</u>	<u>8</u> 15
vs. Kansas	1-5	0-2	1-2	1-2-3	1	3	2	1	U	U	13
2012-13	FG	3FG	FT	REB	PF	PTS	Α	то	В	s	MP
2012-13 Gardner-Webb	FG 1-6	3FG 0-5	FT 0-0	REB 1-0-1	PF 0	PTS 2	A	TO 3	B	S	MP 14
2012-13 Gardner-Webb Florida Atlantic	FG 1-6 2-8	3FG 0-5 1-2	FT 0-0 1-2	REB 1-0-1 3-5-8	PF 0 2	PTS 2 6	A 1	TO 3	B 0	S 1	MP 14 17
2012-13 Gardner-Webb Florida Atlantic at Long Beach	FG 1-6 2-8 4-12	3FG 0-5 1-2 3-7	FT 0-0 1-2 3-4	REB 1-0-1 3-5-8 3-1-4	PF 0 2 0	PTS 2 6 14	A 1 2 1	TO 3 1 0	B 0 1 0	\$ 1 1	MP 14 17 13
2012-13 Gardner-Webb Florida Atlantic	FG 1-6 2-8	3FG 0-5 1-2	FT 0-0 1-2	REB 1-0-1 3-5-8	PF 0 2	PTS 2 6	A 1	TO 3	B 0	S 1	MP 14 17
2012-13 Gardner-Webb Florida Atlantic at Long Beach vs. Miss. State vs. Butler vs. Chaminade	FG 1-6 2-8 4-12 7-11	3FG 0-5 1-2 3-7 4-7 2-8 2-5	FT 0-0 1-2 3-4 0-0 5-6 2-2	REB 1-0-1 3-5-8 3-1-4 1-3-4 2-5-7 0-1-1	PF 0 2 0 1 2 2 2	PTS 2 6 14 18 15 10	A 1 2 1	TO 3 1 0 0	B 0 1 0 3	\$ 1 1 1	MP 14 17 13 15
2012-13 Gardner-Webb Florida Atlantic at Long Beach vs. Miss. State vs. Butler vs. Chaminade at Indiana	FG 1-6 2-8 4-12 7-11 4-13 3-7	3FG 0-5 1-2 3-7 4-7 2-8 2-5	FT 0-0 1-2 3-4 0-0 5-6 2-2 DNP - Sp	REB 1-0-1 3-5-8 3-1-4 1-3-4 2-5-7 0-1-1 prained le	PF 0 2 0 1 2 2 eft kn	PTS 2 6 14 18 15 10 ee	1 2 1 1 0 4	TO 3 1 0 0 0	B 0 1 0 3 0	\$ 1 1 1 0 3	MP 14 17 13 15 21 14
2012-13 Gardner-Webb Florida Atlantic at Long Beach vs. Miss. State vs. Butler vs. Chaminade at Indiana UAB	FG 1-6 2-8 4-12 7-11 4-13 3-7	3FG 0-5 1-2 3-7 4-7 2-8 2-5	FT 0-0 1-2 3-4 0-0 5-6 2-2 DNP - sp 4-4	REB 1-0-1 3-5-8 3-1-4 1-3-4 2-5-7 0-1-1 prained le	PF 0 2 0 1 2 2 eft kn	PTS 2 6 14 18 15 10 ee 16	A 1 2 1 1 0 4	TO 3 1 0 0 0 1	B 0 1 0 3 0 0	\$ 1 1 1 1 0 3 3 0	MP 14 17 13 15 21 14
2012-13 Gardner-Webb Florida Atlantic at Long Beach vs. Miss. State vs. Butler vs. Chaminade at Indiana UAB E Tennessee St	FG 1-6 2-8 4-12 7-11 4-13 3-7 5-11 2-9	3FG 0-5 1-2 3-7 4-7 2-8 2-5 [2-7 2-6	FT 0-0 1-2 3-4 0-0 5-6 2-2 DNP - sp 4-4 0-0	REB 1-0-1 3-5-8 3-1-4 1-3-4 2-5-7 0-1-1 prained le 1-1-2 0-3-3	PF 0 2 0 1 2 2 eft kn 2	PTS 2 6 14 18 15 10 ee 16 6	A 1 2 1 1 0 4	TO 3 1 0 0 0 1	B 0 1 0 3 0 0	\$ 1 1 1 1 0 3 3 0 2	MP 14 17 13 15 21 14 23
2012-13 Gardner-Webb Florida Atlantic at Long Beach vs. Miss. State vs. Butler vs. Chaminade at Indiana UAB	FG 1-6 2-8 4-12 7-11 4-13 3-7	3FG 0-5 1-2 3-7 4-7 2-8 2-5	FT 0-0 1-2 3-4 0-0 5-6 2-2 DNP - sp 4-4	REB 1-0-1 3-5-8 3-1-4 1-3-4 2-5-7 0-1-1 prained le	PF 0 2 0 1 2 2 eft kn	PTS 2 6 14 18 15 10 ee 16	A 1 2 1 1 0 4	TO 3 1 0 0 0 1	B 0 1 0 3 0 0	\$ 1 1 1 1 0 3 3 0	MP 14 17 13 15 21 14
2012-13 Gardner-Webb Florida Atlantic at Long Beach vs. Miss. State vs. Butler vs. Chaminade at Indiana UAB E Tennessee St East Carolina at Texas McNeese State	FG 1-6 2-8 4-12 7-11 4-13 3-7 5-11 2-9 6-10 2-12 5-11	3FG 0-5 1-2 3-7 4-7 2-8 2-5 [2-7 2-6 2-4 1-7 3-8	FT 0-0 1-2 3-4 0-0 5-6 2-2 DNP - sp 4-4 0-0 4-4 4-4 7-8	REB 1-0-1 3-5-8 3-1-4 1-3-4 2-5-7 0-1-1 prained le 1-1-2 0-3-3 3-3-6 4-2-6 4-4-8	PF 0 2 0 1 2 2 eft kn 2 1 3 2 0	PTS 2 6 14 18 15 10 ee 16 6 18	A 1 2 1 1 0 4 3 1 0 1 2	TO 3 1 0 0 0 1 1 3 1 2 2 1	B 0 1 0 3 0 0 0 1 0 0	\$ 1 1 1 0 3 3 0 2 1 0 0 0	MP 14 17 13 15 21 14 23 19 20 22 16
2012-13 Gardner-Webb Florida Atlantic at Long Beach vs. Miss. State vs. Butler vs. Chaminade at Indiana UAB E Tennessee St East Carolina at Texas McNeese State UNLV*	FG 1-6 2-8 4-12 7-11 4-13 3-7 5-11 2-9 6-10 2-12 5-11 5-10	3FG 0-5 1-2 3-7 4-7 2-8 2-5 [2-7 2-6 2-4 1-7 3-8 2-5	FT 0-0 1-2 3-4 0-0 5-6 2-2 DNP - sp 4-4 0-0 4-4 4-4 7-8 3-4	REB 1-0-1 3-5-8 3-1-4 1-3-4 2-5-7 0-1-1 prained le 1-1-2 0-3-3 3-3-6 4-2-6 4-4-8 2-2-4	PF 0 2 0 1 2 2 eft kn 2 1 3 2 0 3	PTS 2 6 14 18 15 10 eee 16 6 18 9 20 15	A 1 2 1 1 0 4 3 1 0 1 2 1 1 2 1 1 1 1 1 1 1 1 1 1 1 1 1	TO 3 1 0 0 1 1 2 2 1 0 0	B 0 1 0 3 0 0 0 1 0 0	\$ 1 1 1 0 3 3 0 2 1 0 0 4	MP 14 17 13 15 21 14 23 19 20 22 16 32
2012-13 Gardner-Webb Florida Atlantic at Long Beach vs. Miss. State vs. Butler vs. Chaminade at Indiana UAB E Tennessee St East Carolina at Texas McNeese State UNLV* at Virginia	FG 1-6 2-8 4-12 7-11 4-13 3-7 5-11 2-9 6-10 2-12 5-11 5-10 3-9	3FG 0-5 1-2 3-7 4-7 2-8 2-5 [2-7 2-6 2-4 1-7 3-8 2-5 1-5	FT 0-0 1-2 3-4 0-0 5-6 2-2 DNP - si 4-4 0-0 4-4 4-4 4-4 1-3	REB 1-0-1 3-5-8 3-1-4 1-3-4 2-5-7 0-1-1 prained le 1-1-2 0-3-3 3-3-6 4-2-6 4-4-8 2-2-4 1-4-5	PF 0 2 0 1 2 2 2 efft knn 2 2 0 0 3 4	PTS 2 6 14 18 15 10 ee 16 6 18 9 20 15 8	A 1 2 1 1 0 4 3 1 0 1 2 1 2 1 2 1 2 1 2 1 2 1 2 1 2 1 2	TO 3 1 0 0 0 1 1 2 2 1 0 0 1 1	B 0 1 0 3 0 0 0 1 0 0 0 1 0 0	\$ 1 1 1 0 3 0 2 1 0 0 4 0	MP 14 17 13 15 21 14 23 19 20 22 16 32 22
2012-13 Gardner-Webb Florida Atlantic at Long Beach vs. Miss. State vs. Butler vs. Chaminade at Indiana UAB E Tennessee St East Carolina at Texas McNeese State UNLV* at Virginia Miami	FG 1-6 2-8 4-12 7-11 4-13 3-7 5-11 2-9 6-10 2-12 5-11 5-10 3-9 2-7	3FG 0-5 1-2 3-7 4-7 2-8 2-5 [2-7 2-6 2-4 1-7 3-8 2-5 1-5 1-4	FT 0-0 1-2 3-4 0-0 5-6 2-2 DNP - si 4-4 0-0 4-4 4-4 7-8 3-4 1-3 0-0	REB 1-0-1 3-5-8 3-1-4 1-3-4 2-5-7 0-1-1 prained le 1-1-2 0-3-3 3-3-6 4-2-6 4-4-8 2-2-4 1-4-5 1-1-2-3	PF 0 2 0 1 2 2 efft knn 2 1 3 2 0 3 4 1 1	PTS 2 6 14 18 15 10 ee 16 6 18 9 20 15 8 5	A 1 2 1 1 0 4 3 1 0 1 2 1 2 2 2	TO 3 1 0 0 0 1 1 2 2 1 0 1 2	B 0 1 0 3 0 0 0 1 0 0 1 0 0 1 0	\$ 1 1 1 0 3 3 0 2 1 0 0 4 0 2 2	MP 14 17 13 15 21 14 23 19 20 22 16 32 22 26
2012-13 Gardner-Webb Florida Atlantic at Long Beach vs. Miss. State vs. Butler vs. Chaminade at Indiana UAB E Tennessee St East Carolina at Texas McNeese State UNLV* at Virginia Miami at Fla. State	FG 1-6 2-8 4-12 7-11 4-13 3-7 5-11 2-9 6-10 2-12 5-11 5-10 3-9 2-7 9-14	3FG 0-5 1-2 3-7 4-7 2-8 2-5 [2-7 2-6 2-4 1-7 3-8 2-5 1-5 1-4	FT 0-0 1-2 3-4 0-0 5-6 2-2 DNP - s 4-4 0-0 4-4 4-4 1-3 0-0 1-2	REB 1-0-1 3-5-8 3-1-4 1-3-4 2-5-7 0-1-1 1 oralined lei 1-1-2 0-3-3 3-3-6 4-2-6 4-4-8 2-2-4 1-4-5 1-2-3	PF 0 2 0 1 2 2 2 1 1 3 2 0 3 3 4 1 1 1	PTS 2 6 14 18 15 10 ee 16 6 8 9 20 15 8 5 23	A 1 2 1 1 0 4 3 1 0 1 2 1 2 2 1 1 2 1	TO 3 1 0 0 0 1 1 2 2 1 0 1 2 1	B 0 1 0 3 0 0 0 1 0 0 0 1 0 0	\$ 1 1 1 0 3 0 2 1 0 0 4 0	MP 14 17 13 15 21 14 23 19 20 22 16 32 22 26 28
2012-13 Gardner-Webb Florida Atlantic at Long Beach vs. Miss. State vs. Butler vs. Chaminade at Indiana UAB E Tennessee St East Carolina at Texas McNeese State UNLV* at Virginia Miami	FG 1-6 2-8 4-12 7-11 4-13 3-7 5-11 2-9 6-10 2-12 5-11 5-10 3-9 2-7	3FG 0-5 1-2 3-7 4-7 2-8 2-5 [2-7 2-6 2-4 1-7 3-8 2-5 1-5 1-4 4-9 1-5 3-6	FT 0-0 1-2 3-4 0-0 5-6 2-2 DNP - si 4-4 0-0 4-4 4-4 7-8 3-4 1-3 0-0	REB 1-0-1 3-5-8 3-1-4 1-3-4 2-5-7 0-1-1 prained le 1-1-2 0-3-3 3-3-6 4-2-6 4-4-8 2-2-4 1-4-5 1-2-3 1-3-4 2-2-4 0-2-2-4	PF 0 2 0 1 2 2 efft knn 2 1 3 2 0 3 4 1 1	PTS 2 6 14 18 15 10 ee 16 6 18 9 20 15 8 5	A 1 2 1 1 0 4 3 1 0 1 2 1 2 2 2	3 1 0 0 0 1 3 1 2 2 1 0 1 2 1 2 1 2 1 2 1 2 1 2 1 2 1	B 0 1 0 3 0 0 0 1 0 0 1 0 0 1 0 0	\$ 1 1 1 0 3 3 0 2 1 0 0 4 0 2 0 0	MP 14 17 13 15 21 14 23 19 20 22 16 32 22 26
2012-13 Gardner-Webb Florida Atlantic at Long Beach vs. Miss. State vs. Butler vs. Chaminade at Indiana UAB E Tennessee St East Carolina at Texas McNeese State UNLV* at Virginia Miami at Fla. State Maryland Georgia Tech at NC State	FG 1-6 2-8 4-12 7-11 4-13 3-7 5-11 2-9 6-10 2-12 5-11 5-10 3-9 2-7 9-14 1-8 5-11 6-10	3FG 0-5 1-2 3-7 4-7 2-8 2-5 2-7 2-6 2-4 1-7 3-8 2-5 1-5 1-4 4-9 1-5 3-6 5-8	FT 0-0 1-2 3-4 0-0 5-6 2-2 s) NP - 3 4-4 0-0 4-4 4-4 7-8 3-4 1-3 0-0 1-2 0-0 2-2 2-2 2-2	REB 1-0-1 3-5-8 3-1-4 1-3-4 2-5-7 0-1-1 prained le 1-1-2 0-3-3 3-3-6 4-2-6 4-4-8 2-2-4 1-4-5 1-2-3 1-3-4 2-2-4 0-2-2 0-1-1	PF 0 2 0 1 1 2 2 2 1 1 3 2 0 3 3 4 1 1 2 2 3 0 0	PTS 2 6 14 18 15 10 ee 16 6 8 9 20 15 8 5 23 3 15 19	A 1 2 1 1 0 4 3 1 0 1 2 2 1 2 2 1 3 1 1 1 1 1 1 1 1 1 1 1 1	3 1 0 0 0 1 3 1 2 2 1 0 1 2 1 2 3 3 1 2 3 3 1 3 1 3 1 3 1 3 3 3 3	B 0 1 0 3 0 0 0 1 0 0 1 0 0 1 0 0 0 0 0 0	\$ 1 1 1 0 3 3 0 2 1 0 0 0 0 0 0 0 1 1	MP 14 17 13 15 21 14 23 19 20 22 26 32 26 28 25 17 17
2012-13 Gardner-Webb Florida Atlantic at Long Beach vs. Miss. State vs. Butler vs. Chaminade at Indiana UAB E Tennessee St East Carolina at Texas McNeese State UNLV* at Virginia Miami at Fla. State Maryland Georgia Tech at NC State at Boston College	FG 1-6 2-8 4-12 7-11 4-13 3-7 5-11 2-9 6-10 2-12 5-11 5-10 3-9 2-7 9-14 1-8 5-11	3FG 0-5 1-2 3-7 4-7 2-8 2-5 [2-7 2-6 2-4 1-7 3-8 2-5 1-5 1-4 4-9 1-5 3-6	FT 0-0 1-2 3-4 0-0 5-6 2-2 2 2-3	REB 1-0-1 3-5-8 3-1-4 1-3-4 2-5-7 0-1-1 prained le 1-1-2 0-3-3 3-3-6 4-2-6 4-4-8 2-2-4 1-4-5 1-2-3 1-3-4 2-2-4 0-2-2 0-1-1	PF 0 2 0 1 1 2 2 2 1 1 3 3 2 2 0 1 1 1 1 2 2 3 0 0 0 0 0 0	PTS 2 6 14 18 15 10 eee 16 6 8 5 23 3 15 19 14	A 1 2 1 1 0 4 3 1 0 1 2 1 2 2 1 2 2 1 3 1 3 1 1 2 2 1 1 2 2 1 1 1 2 1 2	3 1 0 0 0 1 3 1 2 2 1 0 1 2 1 2 1 2 1 2 1 2 1 2 1 2 1	B 0 1 0 0 0 1 0 0 0 1 1 0 0 0 0 0 0 0 0	\$ 1 1 1 1 0 0 3 0 0 0 0 0 0 0 0 0 0 0 0 0	MP 14 17 13 15 21 14 23 19 20 22 16 32 22 26 28 25 17
2012-13 Gardner-Webb Florida Atlantic at Long Beach vs. Miss. State vs. Butler vs. Chaminade at Indiana UAB E Tennessee St East Carolina at Texas McNeese State UNLV* at Virginia Miami at Fla. State Maryland Georgia Tech at Boston College Virginia Tech	FG 1-6 2-8 4-12 7-11 4-13 3-7 5-11 2-9 6-10 2-12 5-11 5-10 1-8 5-11 6-10 4-5	3FG 0-5 1-2 3-7 4-7 2-8 2-5 [2-7 2-6 2-4 1-7 3-8 2-5 1-5 1-4 4-9 1-5 3-6 5-8	FT 0-0 1-2 3-4 0-0 5-6 2-2 DNP - sp 4-4 0-0 4-4 7-8 3-4 1-3 0-0 1-2 0-0 2-2 2-3	REB 1-0-1 3-5-8 3-1-4 1-3-4 2-5-7 0-1-1 1 oralined lei 1-1-2 0-3-3 3-3-6 4-2-6 4-4-8 2-2-4 1-4-5 1-2-3 1-3-4 0-2-2 0-1-1 0-0-0 NP - con	PF 0 2 2 0 1 1 2 2 2 2 1 1 3 3 2 2 0 1 1 1 1 2 2 3 0 0 0 1 1 1 1 2 2 1 1 1 1 1 1 1 1 1 1 1	PTS 2 6 14 18 15 10 eee 16 6 6 18 9 20 15 8 8 5 23 3 15 19 14 4 sision	A 1 2 1 1 0 4 3 1 0 1 2 2 1 2 2 1 3 1 1 3 1 1 3 1 1 3 1 1 3 1 1 3 1 1 1 1 3 1 1 1 3 1 1 3 1 1 1 1 3 1	TO 3 1 0 0 1 1 2 1 1 2 1 1 2 1 3 2 1 3 0	B 0 1 0 3 0 0 0 1 0 0 1 0 0 0 1 0 0 0 0 0	\$ 1 1 1 0 3 3 0 2 1 0 0 0 4 0 0 0 0 1 1 1	MP 14 17 13 15 21 14 23 19 20 22 16 32 22 26 28 25 17 17 12
2012-13 Gardner-Webb Florida Atlantic at Long Beach vs. Miss. State vs. Butler vs. Chaminade at Indiana UAB E Tennessee St East Carolina at Texas McNeese State UNLV* at Virginia Miami at Fla. State Maryland Georgia Tech at NC State at Boston College Virginia Tech Wake Forest	FG 1-6 1-6 2-8 4-12 7-11 4-13 3-7 5-11 2-9 6-10 3-9 2-7 5-11 5-10 3-9 1-8 5-11 6-10 4-5	3FG 0-5 1-2 3-7 4-7 2-8 2-5 [2-7 2-6 2-4 1-7 3-8 2-5 1-5 1-4 4-9 1-5 3-6 5-8 4-4	FT 0-0 1-2 3-4 0-0 5-6 2-2 DNP - sp 4-4 0-0 4-4 4-4 1-3 0-0 1-2 0-0 2-2 2-3 DD 3-6	REB 1-0-1 3-5-8 3-1-4 1-3-4 2-5-7 0-1-1 0-3-3 3-3-6 4-2-6 4-4-8 2-2-4 1-4-5 1-2-3 1-3-4 2-2-4 0-2-2 0-1-1 0-0-0 0NP - con	PF 0 2 2 0 1 1 2 2 2 2 1 1 3 2 2 0 0 3 3 4 1 1 1 2 2 3 3 0 0 0 0 0 0 0 0 0 0 0 0 0 0 0 0	PTS 2 6 14 18 15 10 eee 16 6 6 18 9 20 15 8 5 23 3 15 19 14 4 sision 11	A 1 2 1 1 0 4 3 1 1 0 1 2 1 2 2 1 3 1 1 3 1 1 3 1 1 3 1 1 3 1 1 3 1 1 3 1 1 3 1 1 3 1 3 1 1 3 1 1 3 1 3 1 1 3 1 1 3 1 3 1 3 1 3 1 3 1 3 1 3 1 3 1 3 1 3 1 3 1 3 1 1 3 3 1 3 3 1 3 3 1 3	3 1 0 0 1 3 1 2 2 1 0 1 2 1 3 2 2 1 3 0 0 0 0 0 0 1 0 0 0 0 0 0 0 0 0 0 0	B 0 1 0 0 0 0 1 0 0 0 1 0 0 0 0 0 0 0 0	\$ 1 1 1 1 0 3 3 0 2 2 1 1 0 0 0 0 1 1 1 0 0	14 17 13 15 21 14 23 19 20 22 21 16 32 22 26 28 25 17 17 17
2012-13 Gardner-Webb Florida Atlantic at Long Beach vs. Miss. State vs. Butler vs. Chaminade at Indiana UAB E Tennessee St East Carolina at Texas McNeese State UNLV* at Virginia Miami at Fla. State Maryland Georgia Tech at Boston College Virginia Tech	FG 1-6 2-8 4-12 7-11 4-13 3-7 5-11 2-9 6-10 2-12 5-11 5-10 1-8 5-11 6-10 4-5	3FG 0-5 1-2 3-7 4-7 2-8 2-5 [2-7 2-6 2-4 1-7 3-8 2-5 1-5 1-4 4-9 1-5 3-6 5-8	FT 0-0 1-2 3-4 0-0 5-6 2-2 DNP - sp 4-4 0-0 4-4 7-8 3-4 1-3 0-0 1-2 0-0 2-2 2-3	REB 1-0-1 3-5-8 3-1-4 1-3-4 2-5-7 0-1-1 1 oralined lei 1-1-2 0-3-3 3-3-6 4-2-6 4-4-8 2-2-4 1-4-5 1-2-3 1-3-4 0-2-2 0-1-1 0-0-0 NP - con	PF 0 2 2 0 1 1 2 2 2 2 1 1 3 3 2 2 0 1 1 1 1 2 2 3 0 0 0 1 1 1 1 2 2 1 1 1 1 1 1 1 1 1 1 1	PTS 2 6 14 18 15 10 eee 16 6 6 18 9 20 15 8 8 5 23 3 15 19 14 4 sision	A 1 2 1 1 0 4 3 1 0 1 2 2 1 2 2 1 3 1 1 3 1 1 3 1 1 3 1 1 3 1 1 3 1 1 1 1 3 1 1 1 3 1 1 3 1 1 1 1 3 1	TO 3 1 0 0 1 1 2 1 1 2 1 1 2 1 3 2 1 3 0	B 0 1 0 3 0 0 0 1 0 0 1 0 0 0 1 0 0 0 0 0	\$ 1 1 1 0 3 3 0 2 1 0 0 0 4 0 0 0 0 1 1 1	MP 14 17 13 15 21 14 23 19 20 22 16 32 22 26 28 25 17 17 12
2012-13 Gardner-Webb Florida Atlantic at Long Beach vs. Miss. State vs. Butler vs. Chaminade at Indiana UAB E Tennessee St East Carolina at Texas McNeese State UNLV* at Virginia Miami at Fla. State Maryland Georgia Tech at NC State at Boston College Virginia Tech Wake Forest at Miami at Duke* Virginia*	FG 1-6 1-6 2-8 4-12 7-11 4-13 3-7 5-11 2-9 6-10 5-10 3-9 2-7 2-7 5-11 6-10 4-5 3-4 4-11 8-18 8-18	3FG 0-5 1-2 3-7 4-7 2-8 2-5 [2-7 2-6 2-4 1-7 3-8 2-5 1-5 1-4 4-9 1-5 3-6 5-8 4-4 1-7	FT 0-0 1-2 3-4 0-0 5-6 2-2 2-3 D 2-2 2-3 5-6 0-0 6-8 7-8	REB 1-0-1 3-5-8 3-1-4 1-3-4 2-5-7 0-1-1 1 oralined lei 1-1-2 0-3-3 3-3-6 4-2-6 4-4-8 2-2-4 1-4-5 1-2-3 1-3-4 2-2-4 0-2-2 0-1-1 0-0-1 0-1-1 7-1-8 2-5-7	PF 0 2 0 1 2 2 2 2 2 3 3 3	PTS 2 6 14 18 15 10 eee 15 5 23 3 15 19 14 15 11 12 23 29	A 1 2 1 1 0 4 3 1 0 1 2 1 2 2 1 3 1 1 3 1 3 0 0 0 0 0 0 0 0 0 0 0 0 0	3 1 0 0 0 1 1 2 2 1 0 1 2 2 1 3 2 3 0 0 0 0 0 0 0 0 0 0 0 0 0 0 0 0 0	B 0 1 0 3 0 0 0 1 0 0 0 1 0 0 0 0 0 0 0 0	\$ 1 1 1 1 0 0 0 1 1 1 1 1 1 1 1 1 1 1 1	MP 14 17 13 15 21 14 23 19 20 22 16 32 22 26 28 25 17 17 17 12 19 34 29
2012-13 Gardner-Webb Florida Atlantic at Long Beach vs. Miss. State vs. Butler vs. Chaminade at Indiana UAB E Tennessee St East Carolina at Texas McNeese State UNLV* at Virginia Miami at Fla. State Maryland Georgia Tech at NC State at Boston College Virginia Tech Wake Forest at Miami at Duke* Virginia* at Georgia Tech*	FG 1-6 1-6 2-8 4-12 7-11 4-13 3-7 5-11 2-9 6-10 3-9 2-7 5-11 5-10 4-5 5-11 6-10 4-5 3-4 4-11 8-18 8-18 4-15	3FG 0-5 1-2 3-7 4-7 2-8 2-5 2-7 2-6 2-4 1-7 3-8 2-5 1-5 1-5 3-6 5-8 4-4 2-3 3-8 1-7 6-12	FT 0-0 1-2 3-4 0-0 5-6 2-5 0NP - sp 4-4 0-0 4-4 4-4 1-3 0-0 1-2 2-2 2-3 D 3-6 0-0 6-8 7-8	REB 1-0-1 3-5-8 3-1-4 1-3-4 2-5-7 0-1-1 prained le le 1-1-2 0-3-3 3-3-6 4-2-6 4-4-8 2-2-4 1-4-5 1-2-3 1-3-4 2-2-4 0-2-2 0-1-1 0-0-0 0-1-1 0-1-1 7-1-8 2-5-7 4-1-5	PF 0 2 0 1 2 2 2 2 1 1 3 3 2 0 0 0 0 0 0 0 0 0 0 0 0 0 0 0 0 0	PTS 2 6 6 14 18 15 10 10 eee 16 6 6 18 8 5 23 3 15 19 19 11 11 12 29 10	A 1 2 1 1 0 4 3 1 1 2 2 1 1 2 2 1 1 3 3 1 1 3 0 0 0 0 0 0 0 0 0 0 0 0 0	3 1 0 0 0 1 1 2 2 1 0 1 2 2 1 3 2 3 0 0 0 0 0 1 1 2 0 0 0 0 0 0 0 0 0 0 0 0	B 0 1 0 0 0 1 1 0 0 0 0 0 1 1 2 0 0 0 0 0	\$ 1 1 1 1 0 3 3 0 2 1 0 0 0 0 1 1 1 1 3 3 0 0 0 0 0 0 0 0 0	MP 14 17 13 15 21 14 23 19 20 22 16 32 22 26 28 25 17 17 12 19 34 29 31
2012-13 Gardner-Webb Florida Atlantic at Long Beach vs. Miss. State vs. Butler vs. Chaminade at Indiana UAB E Tennessee St East Carolina at Texas McNeese State UNLV* at Virginia Miami at Fla. State Maryland Georgia Tech at NC State at Boston College Virginia Tech Wake Forest at Miami at Duke* Virginia* at Georgia Tech* NC State*	FG 1-6 2-8 4-12 7-11 4-13 3-7 5-11 2-9 6-10 2-12 5-11 5-10 3-9 2-7 9-14 4-15 4-5 4-15 4-8	3FG 0-5 1-2 3-7 4-7 2-8 2-5 2-7 2-6 2-4 1-7 3-8 2-5 1-5 1-4 4-9 1-5 3-6 5-8 4-4	FT 0-0 1-2 3-4 0-0 5-6 2-2 DNP - sp 4-4 0-0 4-4 4-4 1-3 0-0 1-2 2-2 2-3 3-6 0-0 6-8 7-8 1-1 2-3	REB 1-0-1 3-5-8 3-1-4 1-3-4 2-5-7 0-1-1 0-7 0-1-1 0-3-3 3-3-6 4-2-6 4-4-6 4-4-8 2-2-4 1-4-5 1-2-3 1-3-4 2-2-2 0-1-1 0-0-0 0-1-1 7-1-8 2-5-7 4-1-5 0-4-4	PF 0 2 2 0 1 1 2 2 2 2 1 1 3 3 2 2 2 2 3 3 3 2 2 2	PTS 2 6 14 18 15 10 ee e 16 6 6 18 8 5 23 3 15 19 14 11 23 29 10 12	A 1 2 1 1 0 4 3 1 1 2 2 1 1 1 2 2 1 1 3 3 0 0 0 0 0 0 0 0 0 0 0 0 0 0 0 0	3 1 0 0 1 3 1 2 2 1 1 2 2 1 3 3 2 2 3 0 0 0 0 0 0 0 0 0 0 0 0 0 0 0	B 0 1 0 0 0 1 1 0 0 0 0 0 1 1 2 0 0 0 1 1	\$ 1 1 1 0 3 3 0 0 0 0 0 0 0 1 1 1 1 3 3 2 0 0 0 0 0 0 0 0 0 0 0 0 0 0 0 0 0	MP
2012-13 Gardner-Webb Florida Atlantic at Long Beach vs. Miss. State vs. Butler vs. Chaminade at Indiana UAB E Tennessee St East Carolina at Texas McNeese State UNLV* at Virginia Miami at Fla. State Maryland Georgia Tech at NC State at Boston College Virginia Tech Wake Forest at Miami at Duke* Virginia* at Georgia Tech* NC State* at Clemson*	FG 1-6 2-8 4-12 7-11 4-13 3-7 5-11 2-9 6-10 3-9 2-7 9-14 1-8 1-8 5-11 6-10 4-5 3-4 4-11 8-18 8-14 4-15 3-11	3FG 0-5 1-2 3-7 4-7 2-8 2-5 2-6 2-4 1-7 3-8 2-5 1-5 1-4 4-9 1-5 3-6 5-8 4-4 2-3 3-8 1-7 6-12 1-7 2-4 3-9	FT 0-0 1-2 3-4 0-0 5-6 2-2 2-2 2-3 0-0 4-4 4-4 7-8 3-4 1-3 0-0 1-2 2-2 2-3 0-0 3-6 0-0 6-8 7-8 1-1 2-3 2-3	REB 1-0-1 3-5-8 3-1-4 1-3-4 2-5-7 0-1-1 prained le 1-1-2 0-3-3 3-3-6 4-2-6 4-4-8 2-2-4 1-4-5 1-2-3 1-3-4 2-2-4 0-2-2 0-1-1 0-0-0 0-1-1 7-1-8 2-5-7 4-1-5 0-4-4 1-4-5	PF 0 2 2 0 1 2 2 2 2 1 1 1 1 2 2 3 3 3 2 2 2 2 2 2	PTS 2 6 14 18 15 10 10 10 11 11 11 23 29 11	A 1 2 1 1 0 4 3 1 0 1 2 2 1 1 3 1 1 3 1 1 3 1 3 1 1 3 1 3 1	TO 3 1 0 0 0 1 1 2 1 1 2 2 1 3 3 0 0 2 2 3 0 0 0 0 1 1	B 0 1 0 3 0 0 0 1 0 0 0 1 0 0 0 0 0 0 0 0	\$ 1 1 1 1 0 3 3 0 2 1 0 0 0 0 1 1 1 3 2 2 2	MP
2012-13 Gardner-Webb Florida Atlantic at Long Beach vs. Miss. State vs. Butler vs. Chaminade at Indiana UAB E Tennessee St East Carolina at Texas McNeese State UNLV* at Virginia Miami at Fla. State Maryland Georgia Tech at NC State at Boston College Virginia Tech Wake Forest at Miami at Duke* Virginia* at Georgia Tech* NC State* at Georgia Tech* NC State* at Georgia Tech* NC State* at Clemson* Fla. State*	FG 1-6 2-8 4-12 7-11 4-13 3-7 5-11 2-9 6-10 2-12 5-11 5-10 3-9 2-7 9-14 4-15 4-5 4-15 4-8	3FG 0-5 1-2 3-7 4-7 2-8 2-5 2-7 2-6 2-4 1-7 3-8 2-5 1-5 1-4 4-9 1-5 3-6 5-8 4-4	FT 0-0 1-2 3-4 0-0 5-6 2-2 s	REB 1-0-1 3-5-8 3-1-4 1-3-4 2-5-7 0-1-1 0-7 0-1-1 0-3-3 3-3-6 4-2-6 4-4-6 4-4-8 2-2-4 1-4-5 1-2-3 1-3-4 2-2-2 0-1-1 0-0-0 0-1-1 7-1-8 2-5-7 4-1-5 0-4-4	PF 0 2 2 2 2 2 2 2 2 2 2 2 2 2 2 2 2 2 2	PTS 2 6 14 18 15 10 ee e 16 6 6 18 8 5 23 3 15 19 14 11 23 29 10 12	A 1 2 1 1 0 4 3 1 1 2 2 1 1 1 2 2 1 1 3 3 0 0 0 0 0 0 0 0 0 0 0 0 0 0 0 0	3 1 0 0 1 3 1 2 2 1 1 2 2 1 3 3 2 2 3 0 0 0 0 0 0 0 0 0 0 0 0 0 0 0	B 0 1 0 0 0 1 1 0 0 0 0 0 1 1 2 0 0 0 1 1	\$ 1 1 1 1 0 0 3 0 0 0 0 0 0 0 1 1 1 3 0 0 0 1 1 1 3 2 2 1 1	MP
2012-13 Gardner-Webb Florida Atlantic at Long Beach vs. Miss. State vs. Butler vs. Chaminade at Indiana UAB E Tennessee St East Carolina at Texas McNeese State UNLV* at Virginia Miami at Fla. State Maryland Georgia Tech at NC State at Boston College Virginia Tech Wake Forest at Miami at Duke* Virginia* at Georgia Tech* NC State* at Clemson*	FG 1-6 1-6 2-8 4-12 7-11 4-13 3-7 5-11 2-9 6-10 3-9 2-7 5-11 5-10 4-5 3-4 4-11 8-18 8-14 4-15 4-8 3-11 6-11 6-11 6-11 6-11 6-11 6-11 6-11	3FG 0-5 1-2 3-7 4-7 2-8 2-5 2-7 2-6 2-4 1-7 3-8 2-5 1-5 1-4 4-9 1-5 3-6 5-8 4-4 2-3 3-8 1-7 6-12 1-7 2-4 1-7	FT 0-0 1-2 3-4 0-0 5-6 2-2 2-2 2-3 0-0 4-4 4-4 7-8 3-4 1-3 0-0 1-2 2-2 2-3 0-0 3-6 0-0 6-8 7-8 1-1 2-3 2-3	REB 1-0-1 3-5-8 3-1-4 1-3-4 2-5-7 0-1-1 0-7 0-3-3 3-3-6 4-2-6 4-4-8 2-2-4 1-4-5 1-2-3 1-3-4 0-2-2 0-1-1 0-0-0 0-1NP - con 1-0-1 0-1-1 7-1-8 2-5-7 4-1-5 0-4-4 1-4-5 2-2-4 3-5-8 5-1-6	PF 0 2 2 0 1 2 2 2 2 1 1 1 1 2 2 3 3 3 2 2 2 2 2 2	PTS 2 6 14 18 15 10 eee 15 5 8 5 19 14 15 10 11 11 23 29 10 12 11 16	A 1 2 1 1 0 4 3 1 0 1 2 2 1 3 1 1 3 3 0 0 2 0 0 0 0 0 0 0 0 0 0 0 0 0 0 0	TO 3 1 0 0 0 1 1 2 2 3 3 0 0 0 2 3 3 0 0 0 1 0 0 0 1 0 0 0 0 0 0 0 0 0 0	B 0 1 0 3 0 0 0 1 0 0 0 1 0 0 0 0 0 0 0 0	\$ 1 1 1 1 0 3 3 0 2 1 0 0 0 0 1 1 1 3 2 2 2	MP
2012-13 Gardner-Webb Florida Atlantic at Long Beach vs. Miss. State vs. Butler vs. Chaminade at Indiana UAB E Tennessee St East Carolina at Texas McNeese State UNLV* at Virginia Miami at Fla. State Maryland Georgia Tech at NC State at Boston College Virginia Tech Wake Forest at Miami at Duke* Virginia* at Georgia Tech* NC State* at Clemson* Fla. State* at Maryland* Duke* vs. FSU (ACC)*	FG 1-6 2-8 4-12 7-11 4-13 3-7 5-11 2-9 6-10 2-12 5-11 5-10 3-9 2-7 9-14 4-11 8-18 8-14 4-11 7-15 4-8 3-11 7-15 7-11	3FG 0-5 1-2 3-7 4-7 2-8 2-5 2-6 2-4 1-7 3-8 2-5 1-5 1-4 4-9 1-5 3-6 5-8 4-4 4-9 1-5 3-6 5-8 4-4 1-7 6-12 1-7 2-4 3-9 1-7 6-12 1-7 1-7 1-7 1-7 1-7 1-7 1-7 1-7	FT 0-0 1-2 3-4 0-0 5-6 2-2 DNP - s 4-4 0-0 4-4 4-4 1-3 0-0 1-2 2-2 2-3 0-0 6-8 7-8 1-1 2-3 2-3 0-0 6-9 5-5 2-2	REB 1-0-1 3-5-8 3-1-4 1-3-4 2-5-7 0-1-1 orained le le 1-1-2 0-3-3 3-3-6 4-2-6 4-4-8 2-2-4 1-4-5 1-2-3 1-3-4 2-2-2 0-1-1 0-0-0 NPP - com 1-0-1 7-1-8 2-5-7 4-1-5 0-4-4 1-4-5 2-2-4 1-4-5 2-2-4 1-4-5 0-2-2 0-1-1 0-1-1 7-1-8 2-5-7 4-1-5 0-4-4 1-4-5 2-2-4 3-5-8 5-1-6 2-2-4	PF 0 2 0 1 1 2 2 1 1 3 3 2 1 1 1 1 2 2 3 3 3 2 2 2 2	PTS 2 6 14 18 15 10 10 10 11 11 11 11 11 11 11 11 11 11	A 1 2 1 1 0 4 3 1 1 2 2 1 3 1 1 3 3 0 2 1 1 1 1 1 1 1 1 1 1 1 1 1 1 1 1 1 1	TO 3 1 0 0 0 1 1 2 2 3 3 0 0 0 0 1 1 0 0 1 1 1 1 1	B 0 1 0 0 0 0 1 0 0 0 0 1 1 0 0 0 0 0 0	\$ 1 1 1 1 0 0 0 4 0 0 0 0 1 1 1 3 2 2 1 3 3 2 2	MP
2012-13 Gardner-Webb Florida Atlantic at Long Beach vs. Miss. State vs. Butler vs. Chaminade at Indiana UAB E Tennessee St East Carolina at Texas McNeese State UNLV* at Virginia Miami at Fla. State Maryland Georgia Tech at NC State at Boston College Virginia Tech Wake Forest at Miami at Duke* Virginia* at Georgia Tech* NC State* at Clemson* Fla. State* at Maryland* Duke* vs. FSU (ACC)* vs. Maryland*	FG 1-6 2-8 4-12 7-11 4-13 3-7 5-11 2-9 6-10 3-9 2-7 9-14 4-11 8-18 8-14 4-11 8-18 4-8 3-11 6-11 7-15 4-12 3-10	3FG 0-5 1-2 3-7 4-7 2-8 2-5 2-6 2-4 1-7 3-8 2-5 1-5 1-4 4-9 1-5 3-6 5-8 4-4 2-3 3-8 1-7 6-12 1-7 3-8 1-7 6-12 1-7 1-7 1-6 1-7 1-7 1-5 1-5 1-6 1-7 1-7 1-5 1-5 1-5 1-7 1-7 1-7 1-7 1-7 1-7 1-7 1-7	FT 0-0 1-2 3-4 0-0 5-6 2-2 5-8 4-4 0-0 4-4 4-4 7-8 3-4 1-3 0-0 1-2 2-2 2-3 D 0-0 6-8 7-8 1-1 2-3 2-3 0-0 6-9 5-5 2-2 5-8	REB 1-0-1 3-5-8 3-1-4 1-3-4 2-5-7 0-1-1 prained le 1-1-2 0-3-3 3-3-6 4-2-6 4-4-8 2-2-4 1-4-5 1-2-3 1-3-4 2-2-4 0-2-2 0-1-1 0-0-0 INP - con 1-0-1 7-1-8 2-5-7 4-1-5 0-4-4 1-4-5 2-2-4 3-5-8 5-1-6 2-2-4 2-2-4	PF 0 2 2 0 1 1 2 2 2 1 1 3 3 3 2 2 2 2 2 2 2 2 2 3 3 2 2 2 2	PTS 2 6 14 18 15 10 10 10 15 15 10 10 11 11 11 12 3 11 11 16 22 14 13 13 15 13 15 11 11 11 16 12 11 11 11 11 11 11 11 11 11 11 11 11	A 1 2 1 1 0 4 3 1 1 0 1 2 2 2 2 1 1 3 3 0 0 0 0 0 0 0 0 0 0 0 0 0 0 0 0	TO 3 1 0 0 0 1 1 2 2 1 1 3 3 0 0 0 2 2 3 0 0 0 1 1 1 1 1 0 0	B 0 1 0 0 0 0 1 1 0 0 0 0 1 1 0 0 0 0 0	\$ 1 1 1 1 0 0 0 0 0 0 0 0 1 1 1 3 2 2 1 1 3 3 2 2 0 0 0 0 0 0 0 0 0 0 0 0 0 0 0 0	MP
2012-13 Gardner-Webb Florida Atlantic at Long Beach vs. Miss. State vs. Butler vs. Chaminade at Indiana UAB E Tennessee St East Carolina at Texas McNeese State UNLV* at Virginia Miami at Fla. State Maryland Georgia Tech at NC State at Boston College Virginia Tech Wake Forest at Miami at Duke* Virginia* at Georgia Tech* NC State at Miami at Clemson* Fla. State* at Clemson* Fla. State* at Maryland* vs. Miami*	FG 1-6 1-6 2-8 4-12 7-11 4-13 3-7 5-11 2-9 6-10 5-10 3-9 2-7 9-14 1-8 5-11 6-10 4-5 3-4 4-11 7-15 4-8 3-11 7-15 4-12 7-11 9-17	3FG 0-5 1-2 3-7 4-7 2-8 2-5 [2-7 2-6 2-4 1-7 3-8 2-5 1-5 1-4 4-9 1-5 3-6 5-8 1-7 6-12 1-7 2-4 3-9 4-6 2-7 1-6 5-8 6-13	FT 0-0 1-2 3-4 0-0 5-6 2-2 DNP - sp 4-4 0-0 4-4 7-8 3-4 1-3 0-0 2-2 2-2 3-6 0-0 6-8 7-8 1-1 2-3 0-0 6-9 5-5 2-2 5-8 4-5	REB 1-0-1 3-5-8 3-1-4 1-3-4 2-5-7 0-1-1 orained le 1-1-2 0-3-3 3-3-6 4-2-6 4-4-8 2-2-4 1-4-5 1-2-3 1-3-4 2-2-4 0-2-2 0-1-1 0-1-0 0-1-1 7-1-8 2-5-7 4-1-5 0-4-4 1-4-5 2-2-4 3-5-8 5-1-6 2-2-4 2-1-3	PF 0 2 2 0 1 1 2 2 2 1 1 3 3 2 2 2 2 2 2 2 2 4 4	PTS 2 6 6 14 18 15 5 10 0 eee 16 6 6 8 8 5 5 23 3 15 19 14 4 15 10 12 2 14 11 16 22 14 21 13 28	A 1 2 1 1 0 4 3 1 1 0 1 2 2 1 1 2 2 2 2 1 1 1 1 1 1 1 1	TO 3 1 0 0 0 1 3 1 1 2 1 0 0 1 3 1 1 2 2 1 0 0 0 1 1 1 1 1 0 3	B 0 1 0 0 0 0 1 1 0 0 0 0 1 1 0 0 0 0 0	\$ 1 1 1 1 0 0 3 0 0 0 0 1 1 1 3 2 2 1 1 3 3 2 2 0 2	MP
2012-13 Gardner-Webb Florida Atlantic at Long Beach vs. Miss. State vs. Butler vs. Chaminade at Indiana UAB E Tennessee St East Carolina at Texas McNeese State UNLV* at Virginia Miami at Fla. State Maryland Georgia Tech at NC State at Boston College Virginia Tech Wake Forest at Miami at Duke* Virginia* at Georgia Tech* NC State* at Clemson* Fla. State* at Maryland* Duke* vs. FSU (ACC)* vs. Maryland*	FG 1-6 1-6 2-8 4-12 7-11 4-13 3-7 5-11 2-9 6-10 5-10 3-9 2-7 9-14 1-8 5-11 6-10 4-5 3-4 4-11 7-15 4-8 3-11 7-15 4-12 7-11 9-17	3FG 0-5 1-2 3-7 4-7 2-8 2-5 2-6 2-4 1-7 3-8 2-5 1-5 1-4 4-9 1-5 3-6 5-8 4-4 2-3 3-8 1-7 6-12 1-7 3-8 1-7 6-12 1-7 1-7 1-6 1-7 1-7 1-5 1-5 1-6 1-7 1-7 1-5 1-5 1-5 1-7 1-7 1-7 1-7 1-7 1-7 1-7 1-7	FT 0-0 1-2 3-4 0-0 5-6 2-2 5-8 4-4 0-0 4-4 4-4 7-8 3-4 1-3 0-0 1-2 2-2 2-3 D 0-0 6-8 7-8 1-1 2-3 2-3 0-0 6-9 5-5 2-2 5-8	REB 1-0-1 3-5-8 3-1-4 1-3-4 2-5-7 0-1-1 prained le 1-1-2 0-3-3 3-3-6 4-2-6 4-4-8 2-2-4 1-4-5 1-2-3 1-3-4 2-2-4 0-2-2 0-1-1 0-0-0 INP - con 1-0-1 7-1-8 2-5-7 4-1-5 0-4-4 1-4-5 2-2-4 3-5-8 5-1-6 2-2-4 2-2-4	PF 0 2 2 0 1 1 2 2 2 1 1 3 3 3 2 2 2 2 2 2 2 2 2 3 3 2 2 2 2	PTS 2 6 14 18 15 10 10 10 15 15 10 10 11 11 11 12 3 11 11 16 22 14 13 13 15 13 15 11 11 11 16 12 11 11 11 11 11 11 11 11 11 11 11 11	A 1 2 1 1 0 4 3 1 1 0 1 2 2 2 2 1 1 3 3 0 0 0 0 0 0 0 0 0 0 0 0 0 0 0 0	TO 3 1 0 0 0 1 1 2 2 1 1 3 3 0 0 0 2 2 3 0 0 0 1 1 1 1 1 0 0	B 0 1 0 0 0 0 1 1 0 0 0 0 1 1 0 0 0 0 0	\$ 1 1 1 1 0 0 0 0 0 0 0 0 1 1 1 3 2 2 1 1 3 3 2 2 0 0 0 0 0 0 0 0 0 0 0 0 0 0 0 0	MP

Hairston's Career Highs (Entering the 2013-14 Season)

Points: 29 vs. Virginia (2/16/13); Field Goals: 9 at Florida State (1/12/13), vs. Miami (3/17/13); Three-Pointers: 6 vs. Virginia (2/16/13), vs. Miami (3/17/13); Free Throws: 10 vs. Appalachian State (12/17/11); Rebounds: 9 vs. Kansas (3/24/13); Assists: 4 vs. Chaminade (11/21/12); Turnovers: 4 vs. Elon (12/29/11); Blocks: 3 vs. Mississippi State (11/19/12); Steals: 4 vs. Chaminade (11/21/12), UNLV (12/29/12)





#14 desmond

HUBERT

6-10 • 225 • Forward • Junior Cream Ridge, N.J. (New Egypt HS)
Sociology major

liams

						HUBERT	'S CAR	EER STAT	FISTIC	S									
YEAR	GP-GS	MIN	AVG	FGM-A	PCT	3FGM-A	PCT	FTM-A	PCT	OFF	DEF	REB	AVG	Α	TO	В	S	PTS	AVG
2011-12	25-0	123	4.9	8-18	.444	0-0	_	1-13	.077	21	16	37	1.5	6	8	7	3	17	0.7
2012-13	36-18	338	9.4	19-35	.543	0-0	_	3-14	.214	26	34	60	1.7	4	13	30	8	41	1.1
TOTALS	61-18	461	7.6	27-53	.509	0-0		4-27	.148	47	50	97	1.6	10	21	37	11	58	1.0

DESMOND HUBERT



Saw more action and started 18 games after the departure of John Henson, Tyler Zeller and Harrison Barnes (the entire starting UNC frontline in 2011-12) to the NBA · Carolina's most experienced big man aside from classmate James Michael McAdoo.

SOPHOMORE SEASON (2012-13)

Started 18 of the first 23 games then came off the bench primarily for defensive purposes in the last 13 games • Played well down the stretch despite the limited minutes • Made 19 of 35 shots from the floor (.543) • Led the team in blocked shots with 30 • Won the Brendan Haywood Award as the team's top shot blocker • Carolina's top defender against Mississippi State, ECU, Virginia, Maryland, Georgia Tech, Boston College and Clemson • Second on the team with seven defensive player of the game honors.

2012-13 Regular Season

Had two blocks in 12 minutes at Maryland • Was his longest stint in seven games because of foul trouble by James Michael McAdoo and Hubert's active post defense • Blocked two shots in four minutes in win over NC State • Had a steal and two deflections in a short stint in win over Virginia • Blocked a career-high five shots and had six rebounds (personal best in any ACC game) in a career-high 22 minutes in the 79-63 win over Georgia Tech • Had two blocks and two steals in win over Maryland, helping limit the Terps to just 52 points • Had four points in the win at Florida State, tying his career ACC scoring high • Played his best game as a Tar Heel in win over No.

20 UNLV as he had three points, three rebounds and a career-high three blocks in 20 minutes, his longest stint as a Tar Heel • Helped set an early tone for Carolina by blocking two shots in the opening minute • Scored six points against Mississippi State.

FRESHMAN SEASON (2011-12)

Played in 25 games as a freshman in 2011-12 • Rebounded and defended well • Scored 17 points, grabbed 37 rebounds and blocked seven shots • Scored a season-high four points against Clemson • Grabbed eight rebounds against Evansville.

PREP

Played for Coach Jay Corby at New Egypt High School in New Jersey • Averaged 16 points, nine rebounds and six blocks per game · Led New Egypt to a schoolrecord 24 wins and a berth in the Central Jersey Group 1 Section championship game • Team captain • Played in the Capital Classic All-Star Game • Moved to Cream Ridge, N. J. from Winter Park, Fla. in 2006 • Averaged 16.2 points, 10.8 rebounds and 9.1 blocks as a junior • Totaled over 1,500 points, 1,000 rebounds and 750 blocks in his career.

PERSONAL

Desmond Jackson Hubert was born July 15, 1992, in Willingboro, N.J. • Majoring in sociology.




23			7.50 M. D.	10000000000000000000000000000000000000	SIF	ASU	V. 67	A			E 47
2011-12	FG	3FG	FT	REB	PF	PTS	Α	TO	В	S	MP
vs. Michigan State	0-0	0-0	0-0	0-0-0	0	0	0	0	0	0	1
at UNC Asheville	0-0	0-0	0-0	0-0-0	0	0	0	0	0	0	2
	0-0				_		1			0	
Miss. Valley State		0-0	0-0	2-1-3	1	1		0	0		8
Tennessee State	1-1	0-0	0-0	2-2-4	0	2	1	0	0	_1_	5
vs. South Carolina	0-0	0-0	0-0	0-0-0	0	0	0	0	0	0	1_
vs. UNLV	0-0	0-0	1-2	1-0-1	0	1	0	0	0	0	1_
Wisconsin				DNP							
at Kentucky				DNP							
Evansville	1-2	0-0	0-2	3-5-8	3	2	0	1	2	0	13
Long Beach State				DNP							
Appalachian State	1-1	0-0	0-1	1-0-1	0	2	0	2	2	0	8
Nicholls	1-2	0-0	0-2	0-2-2	0	2	1	0	2	0	9
Texas	0-1	0-0	0-0	0-0-0	0	0	0	0	0	0	1
							_			_	
Elon	1-1	0-0	0-2	1-2-3	2	2	0	1	0	0	10
Monmouth	0-0	0-0	0-0	1-1-2	1	1	0	0	0	0	4
Boston College	0-0	0-0	0-0	0-1-1	0	0	0	0	0	0	1
Miami	0-0	0-0	0-0	0-0-0	1	0	0	2	0	0	5
at Florida State				DNP							
at Virginia Tech				DNP							
NC State	0-1	0-0	0-2	3-2-5	1	0	0	1	0	0	13
Georgia Tech	1-2	0-0	0-0	1-0-1	2	2	1	0	0	0	4
at Wake Forest	0-1	0-0	0-0	0-0-0	0	0	0	0	0	0	1
at Maryland	• .			DNP			_				<u> </u>
Duke	0-0	0-0	0-0	0-0-0	0	0	1	0	0	0	0+
	0-0	0-0	0-0	DNP	- 0	- 0				- 0	
Virginia											
at Miami				DNP			_		_	_	
Clemson	2-2	0-0	0-0	2-0-2	0	4	0	0	1	1	7
at NC State				DNP							
at Virginia				DNP							
Maryland	0-2	0-0	0-0	1-0-1	1	0	0	0	0	0	6
at Duke				DNP							
Maryland (ACC)	0-0	0-0	0-2	1-0-1	4	0	0	0	0	1	6
NC State	0-0	0-0	0-0	1-0-1	0	0	0	0	0	0	5
Florida State	0-0	0-0	0-0	0-0-0	0	0	0	0	0	0	3
Vermont (NCAA)	0-1	0-0	0-0	0-0-0	2	0	0	0	0	0	9
Creighton	0-0	0-0	0-0	1-0-1	0	0	0	1	0	0	1
Ohio	0-0	0-0	0-0	DNP		0					<u> </u>
Kansas				DNP							
Kansas	50	250		DNP	D E	DTO		то.	_	•	мъ
Kansas 2012-13	FG	3FG	FT	DNP REB		PTS		то	В	s	MP
Kansas 2012-13 Gardner-Webb*	0-2	0-0	0-2	DNP REB 2-2-4	3	0	0	2	1	0	13
Kansas 2012-13 Gardner-Webb* Florida Atlantic*	0-2 0-0	0-0	0-2 0-2	DNP REB 2-2-4 2-1-3	3 0	0	0	2	1	0	13 14
Kansas 2012-13 Gardner-Webb* Florida Atlantic* at Long Beach*	0-2 0-0 0-1	0-0 0-0 0-0	0-2 0-2 0-0	DNP REB 2-2-4 2-1-3 2-1-3	3	0 0	0 1 0	2 0	2 2	0 0 1	13 14 11
Kansas 2012-13 Gardner-Webb* Florida Atlantic*	0-2 0-0	0-0 0-0 0-0 0-0	0-2 0-2	DNP REB 2-2-4 2-1-3	3 0	0	0	2	1	0	13 14
Kansas 2012-13 Gardner-Webb* Florida Atlantic* at Long Beach*	0-2 0-0 0-1	0-0 0-0 0-0	0-2 0-2 0-0	DNP REB 2-2-4 2-1-3 2-1-3	3 0 0	0 0	0 1 0	2 0	2 2	0 0 1	13 14 11
Kansas 2012-13 Gardner-Webb* Florida Atlantic* at Long Beach* vs. Miss. State* vs. Butler*	0-2 0-0 0-1 3-3	0-0 0-0 0-0 0-0	0-2 0-2 0-0 0-1	DNP REB 2-2-4 2-1-3 2-1-3 1-1-2	3 0 0 1	0 0 0 6	0 1 0	2 2 0 0	1 2 2	0 0 1 0	13 14 11 17 5
Kansas 2012-13 Gardner-Webb* Florida Atlantic* at Long Beach* vs. Miss. State* vs. Butler* vs. Chaminade	0-2 0-0 0-1 3-3 0-1 0-0	0-0 0-0 0-0 0-0 0-0 0-0	0-2 0-2 0-0 0-1 0-0 0-2	DNP REB 2-2-4 2-1-3 2-1-3 1-1-2 0-0-0 1-1-2	3 0 0 1 0	0 0 0 6 0	0 1 0 0 0	2 0 0 0	1 2 2 2 0 1	0 0 1 0 0	13 14 11 17 5 6
Kansas 2012-13 Gardner-Webb* Florida Atlantic* at Long Beach* vs. Miss. State* vs. Butler* vs. Chaminade at Indiana*	0-2 0-0 0-1 3-3 0-1 0-0	0-0 0-0 0-0 0-0 0-0 0-0 0-0	0-2 0-2 0-0 0-1 0-0 0-2 0-0	DNP REB 2-2-4 2-1-3 2-1-3 1-1-2 0-0-0 1-1-2 0-0-0	3 0 0 1 0 0	0 0 0 6 0 0	0 1 0 0 0 0	2 0 0 0 0	1 2 2 2 0 1	0 0 1 0 0 0	13 14 11 17 5 6
Kansas 2012-13 Gardner-Webb* Florida Atlantic* at Long Beach* vs. Miss. State* vs. Butler* vs. Chaminade at Indiana* UAB	0-2 0-0 0-1 3-3 0-1 0-0 0-0 1-1	0-0 0-0 0-0 0-0 0-0 0-0 0-0 0-0	0-2 0-2 0-0 0-1 0-0 0-2 0-0 0-0	DNP REB 2-2-4 2-1-3 2-1-3 1-1-2 0-0-0 1-1-2 0-0-0 0-2-2	3 0 0 1 0 0 0	0 0 0 6 0 0 0	0 1 0 0 0 0 1	2 0 0 0 0 0	1 2 2 2 0 1 1 0	0 0 1 0 0 0 0	13 14 11 17 5 6 7
Kansas 2012-13 Gardner-Webb* Florida Atlantic* at Long Beach* vs. Miss. State* vs. Butler* vs. Chaminade at Indiana* UAB E Tennessee St	0-2 0-0 0-1 3-3 0-1 0-0 0-0 1-1 1-2	0-0 0-0 0-0 0-0 0-0 0-0 0-0 0-0	0-2 0-0 0-1 0-0 0-2 0-0 0-0 0-0	DNP REB 2-2-4 2-1-3 2-1-3 1-1-2 0-0-0 1-1-2 0-0-0 0-2-2 0-2-2	3 0 0 1 0 0 0 0	0 0 0 6 0 0 0 2 2	0 0 0 0 0 1 0	2 0 0 0 0 0 0	1 2 2 2 0 1 1 0 0	0 0 1 0 0 0 0	13 14 11 17 5 6 7 7
Kansas 2012-13 Gardner-Webb* Florida Atlantic* at Long Beach* vs. Miss. State* vs. Butler* vs. Chaminade at Indiana* UAB E Tennessee St East Carolina	0-2 0-0 0-1 3-3 0-1 0-0 0-0 1-1 1-2 0-0	0-0 0-0 0-0 0-0 0-0 0-0 0-0 0-0 0-0	0-2 0-0 0-1 0-0 0-2 0-0 0-0 0-0 0-0	DNP REB 2-2-4 2-1-3 2-1-3 1-1-2 0-0-0 1-11-2 0-0-0 0-2-2 0-2-2 0-0-0	3 0 0 1 0 0 0 0 1	0 0 0 6 0 0 0 2 2	0 0 0 0 0 1 0 0	2 0 0 0 0 0 0 0	1 2 2 0 1 1 0 0	0 0 1 0 0 0 0 0	13 14 11 17 5 6 7 7 11 8
Kansas 2012-13 Gardner-Webb* Florida Atlantic* at Long Beach* vs. Miss. State* vs. Butler* vs. Chaminade at Indiana* UAB E Tennessee St East Carolina at Texas	0-2 0-0 0-1 3-3 0-1 0-0 0-0 1-1 1-2 0-0 0-1	0-0 0-0 0-0 0-0 0-0 0-0 0-0 0-0 0-0 0-0	0-2 0-2 0-0 0-1 0-0 0-2 0-0 0-0 0-0 0-0	PNP REB 2-2-4 2-1-3 2-1-3 1-1-2 0-0-0 1-1-2 0-0-0 0-2-2 0-2-2 0-0-0 1-0-1	3 0 0 1 0 0 0 0 0 1 0	0 0 0 6 0 0 0 2 2 2	0 1 0 0 0 0 1 0 0 0	2 0 0 0 0 0 0 0 0	1 2 2 0 1 1 0 0 0	0 0 1 0 0 0 0 0 0	13 14 11 17 5 6 7 7 11 8
Kansas 2012-13 Gardner-Webb* Florida Atlantic* at Long Beach* vs. Miss. State* vs. Butler* vs. Chaminade at Indiana* UAB E Tennessee St East Carolina at Texas McNeese State*	0-2 0-0 0-1 3-3 0-1 0-0 0-0 1-1 1-2 0-0 0-1 1-1	0-0 0-0 0-0 0-0 0-0 0-0 0-0 0-0 0-0 0-0	0-2 0-2 0-0 0-1 0-0 0-2 0-0 0-0 0-0 0-0 0-0	PNP REB 2-2-4 2-1-3 1-1-2 0-0-0 1-1-2 0-0-0 0-2-2 0-2-2 0-0-0 1-0-1 2-3-5	3 0 0 1 0 0 0 0 1 0 1 0	0 0 0 6 0 0 0 2 2 2 0	0 1 0 0 0 0 1 0 0 0 0	2 0 0 0 0 0 0 0 0 1 4	1 2 2 0 1 1 0 0 0	0 0 1 0 0 0 0 0 0	13 14 11 17 5 6 7 7 11 8 8
Kansas 2012-13 Gardner-Webb* Florida Atlantic* at Long Beach* vs. Miss. State* vs. Butler* vs. Chaminade at Indiana* UAB E Tennessee St East Carolina at Texas McNeese State* UNLV*	0-2 0-0 0-1 3-3 0-1 0-0 0-0 1-1 1-2 0-0 0-1 1-1 1-1	0-0 0-0 0-0 0-0 0-0 0-0 0-0 0-0 0-0 0-0	0-2 0-2 0-0 0-1 0-0 0-2 0-0 0-0 0-0 0-0 0-0 1-2	DNP REB 2-2-4 2-1-3 1-1-2 0-0-0 1-1-2 0-0-0 0-2-2 0-2-2 0-0-0 1-0-1 2-3-5 0-3-3	3 0 0 1 0 0 0 0 0 1 0 1 2	0 0 0 6 0 0 0 2 2 2 0 0	0 1 0 0 0 0 0 0 0 0 0 0 0	2 0 0 0 0 0 0 0 0 0 1 4	1 2 2 2 0 1 1 0 0 0 0 0 0	0 0 1 0 0 0 0 0 0 0 0	13 14 11 17 5 6 7 7 11 8 8 10 20
Kansas 2012-13 Gardner-Webb* Florida Atlantic* at Long Beach* vs. Miss. State* vs. Butler* vs. Chaminade at Indiana* UAB E Tennessee St East Carolina at Texas McNeese State* UNLV* at Virginia*	0-2 0-0 0-1 3-3 0-1 0-0 0-0 1-1 1-2 0-0 0-1 1-1 1-1 1-2	0-0 0-0 0-0 0-0 0-0 0-0 0-0 0-0 0-0 0-0	0-2 0-2 0-0 0-1 0-0 0-2 0-0 0-0 0-0 0-0 0-0 1-2	DNP REB 2-2-4 2-1-3 2-1-3 1-1-2 0-0-0 1-1-2 0-0-0 0-2-2 0-2-2 0-0-0 1-0-1 2-3-5 0-3-3 0-2-2	3 0 0 1 0 0 0 0 1 0 1 2 0 2	0 0 0 0 0 0 0 2 2 0 0 0 2 3 3 3	0 0 0 0 0 0 0 0 0 0 0	2 0 0 0 0 0 0 0 0 1 4 1	1 2 2 2 0 1 1 0 0 0 0 0 0 3	0 0 1 0 0 0 0 0 0 0 0	13 14 11 17 5 6 7 7 11 8 8 10 20
Kansas 2012-13 Gardner-Webb* Florida Atlantic* at Long Beach* vs. Miss. State* vs. Butler* vs. Chaminade at Indiana* UAB E Tennessee St East Carolina at Texas McNeese State* UNLV*	0-2 0-0 0-1 3-3 0-1 0-0 0-0 1-1 1-2 0-0 0-1 1-1 1-1	0-0 0-0 0-0 0-0 0-0 0-0 0-0 0-0 0-0 0-0	0-2 0-2 0-0 0-1 0-0 0-2 0-0 0-0 0-0 0-0 0-0 1-2	DNP REB 2-2-4 2-1-3 1-1-2 0-0-0 1-1-2 0-0-0 0-2-2 0-2-2 0-0-0 1-0-1 2-3-5 0-3-3	3 0 0 1 0 0 0 0 0 1 0 1 2	0 0 0 6 0 0 0 2 2 2 0 0	0 1 0 0 0 0 0 0 0 0 0 0 0	2 0 0 0 0 0 0 0 0 0 1 4	1 2 2 2 0 1 1 0 0 0 0 0 0	0 0 1 0 0 0 0 0 0 0 0	13 14 11 17 5 6 7 7 11 8 8 10 20
Kansas 2012-13 Gardner-Webb* Florida Atlantic* at Long Beach* vs. Miss. State* vs. Butler* vs. Chaminade at Indiana* UAB E Tennessee St East Carolina at Texas McNeese State* UNLV* at Virginia*	0-2 0-0 0-1 3-3 0-1 0-0 0-0 1-1 1-2 0-0 0-1 1-1 1-1 1-2	0-0 0-0 0-0 0-0 0-0 0-0 0-0 0-0 0-0 0-0	0-2 0-2 0-0 0-1 0-0 0-2 0-0 0-0 0-0 0-0 0-0 1-2	DNP REB 2-2-4 2-1-3 2-1-3 1-1-2 0-0-0 1-1-2 0-0-0 0-2-2 0-2-2 0-0-0 1-0-1 2-3-5 0-3-3 0-2-2	3 0 0 1 0 0 0 0 1 0 1 2 0 2	0 0 0 0 0 0 0 2 2 0 0 0 2 3 3 3	0 0 0 0 0 0 0 0 0 0 0	2 0 0 0 0 0 0 0 0 1 4 1	1 2 2 2 0 1 1 0 0 0 0 0 0 3	0 0 1 0 0 0 0 0 0 0 0	13 14 11 17 5 6 7 7 11 8 8 10 20
Kansas 2012-13 Gardner-Webb* Florida Atlantic* at Long Beach* vs. Miss. State* vs. Butler* vs. Chaminade at Indiana* UAB E Tennessee St East Carolina at Texas McNeese State* UNLV* at Virginia* Miami*	0-2 0-0 0-1 3-3 0-1 0-0 0-0 1-1 1-2 0-0 0-1 1-1 1-1 1-2 0-1	0-0 0-0 0-0 0-0 0-0 0-0 0-0 0-0	0-2 0-2 0-0 0-1 0-0 0-2 0-0 0-0 0-0 0-0 0-0 1-2 1-2	DNP REB 2-2-4 2-1-3 2-1-3 1-1-2 0-0-0 1-1-2 0-0-0 0-2-2 0-2-2 0-0-0 1-0-1 2-3-5 0-3-3 0-2-2 2-0-2	3 0 0 1 0 0 0 0 1 0 1 2 0 2	0 0 0 0 0 0 0 2 2 0 0 2 3 3	0 1 0 0 0 0 1 1 0 0 0 0 0 0 0 0 0 0 0 0	2 0 0 0 0 0 0 0 0 0 1 4 1 0	1 2 2 2 0 1 1 0 0 0 0 0 0 0	0 0 1 0 0 0 0 0 0 0 0 0 0	13 14 11 17 5 6 7 7 11 8 8 10 20 19
Kansas 2012-13 Gardner-Webb* Florida Atlantic* at Long Beach* vs. Miss. State* vs. Enaminade at Indiana* UAB E Tennessee St East Carolina at Texas McNeese State* UNLV* at Virginia* Miami* at Fla. State* Maryland*	0-2 0-0 0-1 3-3 0-1 0-0 0-0 1-1 1-2 0-0 0-1 1-1 1-2 0-1 2-2 0-1	0-0 0-0 0-0 0-0 0-0 0-0 0-0 0-0 0-0 0-0	0-2 0-2 0-0 0-1 0-0 0-2 0-0 0-0 0-0 0-0 1-2 1-2 1-2	DNP REB 2-2-4 2-1-3 2-1-3 1-1-2 0-0-0 0-2-2 0-2-2 0-0-0 1-0-1 2-3-5 0-3-3 0-2-2 2-0-2 0-1-1 1-1-2	3 0 0 1 0 0 0 0 0 1 1 2 0 0 2	0 0 0 0 0 0 0 2 2 0 0 0 2 2 3 3 1	0 1 0 0 0 0 0 0 0 0 0 0 0 0 0 0 0 0 0 0	2 0 0 0 0 0 0 0 0 0 0 0 0 0 0 0 0 0 0 0	1 2 2 2 0 1 1 0 0 0 0 0 0 0 1 0 0 0 1 0 0 0 0	0 0 1 0 0 0 0 0 0 0 0 0 0 0 0	13 14 11 17 5 6 7 7 11 8 10 20 19 12 12
Kansas 2012-13 Gardner-Webb* Florida Atlantic* at Long Beach* vs. Miss. State* vs. Butler* vs. Chaminade at Indiana* UAB E Tennessee St East Carolina at Texas McNeese State* UNLV* at Virginia* Miami* at Fla. State* Maryland* Georgia Tech*	0-2 0-0 0-1 3-3 0-1 0-0 0-0 1-1 1-2 0-0 0-1 1-1 1-2 0-1 2-2 0-1 0-3	0-0 0-0 0-0 0-0 0-0 0-0 0-0 0-0 0-0 0-0	0-2 0-2 0-0 0-1 0-0 0-2 0-0 0-0 0-0 0-0 1-2 1-2 1-2 0-0 0-0 0-0	DNP REB 2-2-4 2-1-3 2-1-3 1-1-2 0-0-0 1-1-2 0-0-0 0-2-2 0-2-2 0-0-0 1-0-1 1-2-3-5 0-3-3 0-2-2 2-0-2 0-1-1 1-1-2 1-5-6	3 0 0 1 0 0 0 0 0 1 0 0 2 0 2 0 2 0 0 2 0 0 0 0	0 0 0 0 0 0 0 2 2 0 0 0 2 3 3 1 4	0 1 0 0 0 0 0 0 0 0 0 0 0 0 0 0 0 0 0 0	2 0 0 0 0 0 0 0 0 0 0 0 0 0 0 0 0 0 0 0	1 2 2 2 0 1 1 0 0 0 0 0 0 0 0 0	0 0 1 0 0 0 0 0 0 0 0 0 0 0 0 0 0 0 0 0	13 14 11 17 5 6 7 7 11 8 8 10 20 19 12
Kansas 2012-13 Gardner-Webb* Florida Atlantic* at Long Beach* vs. Miss. State* vs. Butler* vs. Chaminade at Indiana* UAB E Tennessee St East Carolina at Texas McNeese State* UNLV* at Virginia* Miami* at Fla. State* Maryland* Georgia Tech* at NC State*	0-2 0-0 0-1 3-3 0-1 0-0 0-0 1-1 1-2 0-0 0-1 1-1 1-1 1-2 0-1 2-2 0-1 0-3 0-0	0-0 0-0 0-0 0-0 0-0 0-0 0-0 0-0 0-0 0-0	0-2 0-2 0-0 0-1 0-0 0-2 0-0 0-0 0-0 0-0 1-2 1-2 1-2 0-0 0-0 0-0	DNP REB 2-2-4 2-1-3 1-1-2 0-0-0 1-1-2 0-2-2 0-2-2 0-0-0 1-0-1 2-3-5 0-3-3 0-2-2 2-0-2 0-1-1 1-1-2 1-5-6 0-0-0	3 0 0 0 0 0 0 0 1 1 0 0 2 0 0 2 0 0 2 0 0 0 0	0 0 0 0 0 0 0 2 2 0 0 0 2 3 3 3 1 4 0 0	0 0 0 0 0 0 0 0 0 0 0 0 0 0 0 0 0 0 0	2 0 0 0 0 0 0 0 0 0 0 0 0 0 0 0 0 0 0 0	1 2 2 2 0 1 1 0 0 0 0 0 0 0 0 1 0 0 1 0 1	0 0 1 0 0 0 0 0 0 0 0 0 0 0 0 0 0 0 0 0	13 14 11 17 5 6 7 7 11 8 8 10 20 19 12 12 14 22 10
Kansas 2012-13 Gardner-Webb* Florida Atlantic* at Long Beach* vs. Miss. State* vs. Butler* vs. Chaminade at Indiana* UAB E Tennessee St East Carolina at Texas McNeese State* UNILV* at Virginia* Miami* at Fla. State* Maryland* Georgia Tech* at NC State* at Boston College*	0-2 0-0 0-1 3-3 0-1 0-0 0-0 1-1 1-2 0-0 0-1 1-1 1-2 0-1 2-2 0-1 0-3 0-0 0-2	0-0 0-0 0-0 0-0 0-0 0-0 0-0 0-0	0-2 0-2 0-0 0-1 0-0 0-2 0-0 0-0 0-0 0-0 1-2 1-2 1-2 0-0 0-0 0-0	DNP REB 2-2-4 2-1-3 2-1-3 1-1-2 0-0-0 1-1-2 0-0-0 1-0-1 2-3-5 0-3-3 0-2-2 2-0-2 0-1-1 1-1-2 1-5-6 0-0-0 1-1-2	3 0 0 0 0 0 0 0 1 0 0 0 1 2 0 0 2 0 0 0 0	0 0 0 0 0 0 0 2 2 0 0 0 2 2 3 3 1 4 0 0	0 0 0 0 0 0 0 0 0 0 0 0 0 0 0 0 0 0 0	2 0 0 0 0 0 0 0 0 0 0 0 0 0 0 0 0 0 0 0	1 2 2 2 0 1 1 0 0 0 0 0 0 0 0 1 0 0 0 1 0	0 0 1 0 0 0 0 0 0 0 0 0 0 0 0 0 0 0 0 0	13 14 11 17 5 6 7 7 11 8 8 10 20 19 12 12 14 22 10 13
Kansas 2012-13 Gardner-Webb* Florida Atlantic* at Long Beach* vs. Miss. State* vs. Butler* vs. Chaminade at Indiana* UAB E Tennessee St East Carolina at Texas McNeese State* UNLV* at Virginia* Miami* at Fla. State* Maryland* Georgia Tech* at NC State* at Boston College* Virginia Tech*	0-2 0-0 0-1 3-3 0-1 0-0 0-0 1-1 1-2 0-0 0-1 1-1 1-2 0-1 0-1 0-1 0-1 0-1 1-1 1-2 1-2 1-1 1-1 1-2 1-2 1	0-0 0-0 0-0 0-0 0-0 0-0 0-0 0-0	0-2 0-2 0-0 0-1 0-0 0-2 0-0 0-0 0-0 0-0 1-2 1-2 1-2 0-0 0-0 0-0 0-0	DNP REB 2-2-4 2-1-3 2-1-3 1-1-2 0-0-0 0-2-2 0-2-2 0-0-0 1-0-1 2-3-5 0-3-3 0-2-2 2-0-2 1-1-1 1-1-2 1-5-6 0-0-0 1-1-2 2-1-3	3 0 0 0 0 0 0 0 0 0 1 2 0 0 0 2 2 3 0 0 0 0 0 0 0 0 0 0 0 0 0	0 0 0 0 0 0 0 0 2 2 0 0 0 2 3 3 3 1 4 0 0	0 0 0 0 0 0 0 0 0 0 0 0 0 0 0 0 0 0 0	2 0 0 0 0 0 0 0 0 0 0 0 0 0 0 0 0 0 0 0	1 2 2 2 0 1 1 0 0 0 0 0 0 3 0 1 0 0 0 1 0 0 1 0 0 1 0 0 1 0 0 1 0 0 1	0 0 0 0 0 0 0 0 0 0 0 0 0 0 0 0 0 0 0	13 14 11 17 5 6 7 7 11 8 8 10 20 19 12 12 14 22 10 13
Kansas 2012-13 Gardner-Webb* Florida Atlantic* at Long Beach* vs. Miss. State* vs. Chaminade at Indiana* UAB E Tennessee St East Carolina at Texas McNeese State* UNLV* at Virginia* Miami* at Fla. State* Maryland* Georgia Tech* at NC State* Unginia Tech* Wake Forest*	0-2 0-0 0-1 3-3 0-1 0-0 0-0 1-1 1-2 0-1 1-1 1-2 0-1 2-2 0-1 0-3 0-0 0-1 1-1 1-1 1-1 1-1 1-1 1-1	0-0 0-0 0-0 0-0 0-0 0-0 0-0 0-0	0-2 0-2 0-0 0-1 0-0 0-0 0-0 0-0 0-0 1-2 1-2 1-2 1-2 1-2 0-0 0-0 0-0 0-0	DNP REB 2-2-4 2-1-3 2-1-3 1-1-2 0-0-0 1-1-2 0-2-2 0-2-2 0-0-0 1-0-1 2-3-5 0-3-3 0-2-2 2-0-2 0-1-1 1-1-2 1-5-6 0-0-0 1-1-2 2-1-3 1-1-2	3 0 0 0 0 0 0 0 0 1 2 0 0 2 2 2 3 0 0 0 0 0 0 0 0 0 0 0 0 0	0 0 0 0 0 0 0 0 2 2 2 0 0 2 2 3 3 1 4 0 0 0 0 0 0 0 0 0 0 0 0 0 0 0 0 0 0	0 0 0 0 0 0 0 0 0 0 0 0 0 0 0 0 0 0 0	2 0 0 0 0 0 0 0 0 0 0 0 0 0 0 0 0 0 0 0	1 2 2 2 0 1 1 0 0 0 0 0 0 0 1 0 0 0 0 1 0 0 1 0 0 1 0	0 0 0 0 0 0 0 0 0 0 0 0 0 0 0 0 0 0 0	13 14 11 17 5 6 7 7 7 7 11 18 8 10 20 19 12 12 14 22 10 13 14
Kansas 2012-13 Gardner-Webb* Florida Atlantic* at Long Beach* vs. Miss. State* vs. Butler* vs. Chaminade at Indiana* UAB E Tennessee St East Carolina at Texas McNeese State* UNLV* at Virginia* Miami* at Fla. State* Maryland* Georgia Tech* at NC State* at Boston College* Virginia Tech* Wake Forest* at Miami*	0-2 0-0 0-1 3-3 0-1 0-0 0-0 0-0 1-1 1-2 0-0 1-1 1-1 1-2 0-1 2-2 0-1 0-3 0-0 1-1 1-1 1-2 1-2 1-1 1-1 1-2 1-1 1-1	0-0 0-0 0-0 0-0 0-0 0-0 0-0 0-0	0-2 0-2 0-0 0-1 0-0 0-2 0-0 0-0 0-0 0-0 0-0 1-2 1-2 1-2 1-2 1-0-0 0-0 0-0 0-0 0-0 0-0 0-0 0-0 0-0 0	DNP REB 2-2-4 2-1-3 2-1-3 1-1-2 0-0-0 1-1-2 0-0-0 0-2-2 0-2-2 0-0-0 1-0-1 1-1-2 2-3-5 0-3-3 0-2-2 2-0-2 0-1-1 1-1-2 1-5-6 0-0-0 1-1-2 2-1-5-1 1-1-2 1-0-1	3 0 0 0 0 0 0 0 0 1 1 2 0 0 2 2 3 0 0 0 1 0 0 0 0 0 0 0 0 0 0 0 0 0 0 0	0 0 0 0 0 0 0 0 2 2 2 0 0 2 2 3 3 3 1 4 0 0 0 0 0 0 0 0 0 0 0 0 0 0 0 0 0 0	0 0 0 0 0 0 0 0 0 0 0 0 0 0 0 0 0 0 0	2 0 0 0 0 0 0 0 0 0 0 0 0 0 0 0 0 0 0 0	1 2 2 0 1 1 0 0 0 0 0 0 0 0 1 0 0 0 1 0 1	0 0 0 0 0 0 0 0 0 0 0 0 0 0 0 0 0 0 0	13 14 11 17 5 6 7 7 7 11 8 8 10 20 12 12 14 22 10 13 14 11 11
Kansas 2012-13 Gardner-Webb* Florida Atlantic* at Long Beach* vs. Miss. State* vs. Butler* vs. Chaminade at Indiana* UAB E Tennessee St East Carolina at Texas McNeese State* UNLV* at Virginia* Miami* at Fla. State* Maryland* Georgia Tech* at NC State* at Boston College* Virginia Tech* Wake Forest* at Miami* at Ilandiana*	0-2 0-0 0-1 3-3 0-1 0-0 0-0 1-1 1-2 0-1 1-1 1-2 0-1 0-3 0-0 1-2 1-2 1-2 1-2 1-2 1-2 1-2 1-2	0-0 0-0 0-0 0-0 0-0 0-0 0-0 0-0 0-0 0-0	0-2 0-2 0-0 0-1 0-0 0-2 0-0 0-0 0-0 0-0 1-2 1-2 1-2 0-0 0-0 0-0 0-0 0-0 0-0	DNP REB 2-2-4 2-1-3 1-1-2 0-0-0 1-1-2 0-0-0 0-2-2 0-2-2 0-0-0 1-0-1 2-3-5 0-3-3 0-2-2 2-0-2 1-1-1 1-1-2 1-5-6 0-0-0 1-1-2 2-1-3 1-1-2 1-0-0	3 0 0 0 0 0 0 0 1 1 2 0 0 2 2 3 0 0 0 0 1 1 0 0 0 0 0 0 0 0 0 0 0 0 0	0 0 0 0 0 0 0 0 0 2 2 2 0 0 0 2 2 1 4 0 0 0 0 0 0 0 0 0 0 0 0 0 0 0 0 0 0	0 0 0 0 0 0 0 0 0 0 0 0 0 0 0 0 0 0 0	2 0 0 0 0 0 0 0 0 0 1 4 1 0 0 0 0 0 0 0 0	1 2 2 2 0 1 1 0 0 0 0 0 0 0 0 1 0 0 1 0 0 1 0 0 1 0 0 1 0	0 0 0 0 0 0 0 0 0 0 0 0 0 0 0 0 0 0 0	13 14 11 17 5 6 7 7 11 8 8 10 20 19 12 14 22 10 13 14 11 11 12 11
Kansas 2012-13 Gardner-Webb* Florida Atlantic* at Long Beach* vs. Miss. State* vs. Butler* vs. Chaminade at Indiana* UAB E Tennessee St East Carolina at Texas McNeese State* UNLV* at Virginia* Miami* at Fla. State* Maryland* Georgia Tech* at NC State* at Boston College* Virginia Tech* Wake Forest* at Miami* at I Miami* at Miami*	0-2 0-0 0-1 3-3 0-1 0-0 0-0 1-1 1-2 0-0 1-1 1-1 1-2 0-1 0-1 0-0 1-1 1-1 1-2 1-1 1-1 1-2 1-1 1-1	0-0 0-0 0-0 0-0 0-0 0-0 0-0 0-0 0-0 0-0	0-2 0-2 0-0 0-1 0-0 0-0 0-0 0-0 0-0 0-0	DNP REB 2-2-4 2-1-3 1-1-2 0-0-0 1-1-2 0-2-2 0-2-2 0-0-0 1-0-1 2-3-5 0-3-3 0-2-2 2-0-2 0-1-1 1-1-2 1-5-6 0-0-0 1-1-2 1-1-2 1-0-1 0-0-0 0-0-0	3 0 0 0 0 0 0 0 0 1 1 0 0 2 2 0 0 0 0 0 0	0 0 0 0 0 0 0 0 0 2 2 2 0 0 2 2 3 3 3 1 4 0 0 0 0 0 0 0 0 0 0 0 0 0 0 0 0 0 0	0 1 0 0 0 0 0 0 0 0 0 0 0 0 0 0 0 0 0 0	2 0 0 0 0 0 0 0 0 0 0 0 0 0 0 0 0 0 0 0	1 2 2 2 0 1 1 0 0 0 0 0 0 0 2 5 1 0 0 1 0 0 0 0 0 0 0 0 0 0 0 0 0 0 0	0 0 0 0 0 0 0 0 0 0 0 0 0 0 0 0 0 0 0	13 14 11 17 5 6 7 7 7 11 8 8 10 20 19 12 14 22 10 13 14 11 12 11 12
Kansas 2012-13 Gardner-Webb* Florida Atlantic* at Long Beach* vs. Miss. State* vs. Butler* vs. Chaminade at Indiana* UAB E Tennessee St East Carolina at Texas McNeese State* UNLV* at Virginia* Miami* at Fla. State* Maryland* Georgia Tech* at NC State* ut NC State* Virginia Tech* at Miami* at Miami* at Duke Virginia at Georgia Tech	0-2 0-0 0-1 3-3 0-1 0-0 0-0 1-1 1-2 0-0 0-1 1-1 1-2 0-1 2-2 0-1 2-2 1-2 1-2 1-2 1-2 0-0 0-0 0-0 0-1 1-1 1-2 0-1 1-2 0-1 1-2 0-1 1-2 0-1 1-2 0-1 1-2 0-1 1-2 0-1 1-2 0-1 1-2 0-1 1-2 0-1 1-2 0-1 1-2 0-1 1-2 1-2 1-2 1-2 1-2 1-2 1-2 1	0-0 0-0 0-0 0-0 0-0 0-0 0-0 0-0 0-0 0-0	0-2 0-2 0-0 0-1 0-0 0-2 0-0 0-0 0-0 0-0 0-0 0-0 0-0 0-0	DNP REB 2-2-4 2-1-3 2-1-3 1-1-2 0-0-0 0-2-2 0-2-2 0-0-0 1-0-1 2-3-5 0-3-3 0-2-2 2-0-2 1-5-6 0-0-0 1-1-2 1-1-2 1-5-6 0-0-0 1-1-2 1-1-2 0-0-0 0-0-0 0-0-0	3 0 0 0 0 0 0 0 0 1 1 2 2 0 0 0 2 2 3 0 0 0 0 0 0 0 0 0 0 0 0	0 0 0 0 0 0 0 0 0 2 2 2 3 3 1 1 4 0 0 0 0 0 0 0 0 0 0 0 0 0 0 0 0 0	0 1 0 0 0 0 0 0 0 0 0 0 0 0 0 0 0 0 0 0	2 0 0 0 0 0 0 0 0 0 0 0 0 0 0 0 0 0 0 0	1 2 2 2 0 0 1 1 0 0 0 0 0 0 0 1 0 0 0 0	0 0 0 0 0 0 0 0 0 0 0 0 0 0 0 0 0 0 0	13 14 11 17 5 6 7 7 11 8 8 10 20 19 12 12 14 22 10 13 14 11 11 12 14
Kansas 2012-13 Gardner-Webb* Florida Atlantic* at Long Beach* vs. Miss. State* vs. Enaminade at Indiana* UAB E Tennessee St East Carolina at Texas McNeese State* UNLV* at Virginia* Miami* at Fla. State* Maryland* Georgia Tech* at NC State* at Boston College* Virginia Tech* wake Forest* at Miami* at Duke Virginia at Georgia Tech NC State	0-2 0-0 0-1 3-3 0-1 0-0 0-0 1-1 1-2 0-0 0-1 1-1 1-2 0-1 0-3 0-0 0-1 1-1 0-3 0-0 0-1 1-1 0-1 0-2 1-2 1-2 1-2 1-2 1-2 1-2 1-2 1	0-0 0-0 0-0 0-0 0-0 0-0 0-0 0-0	0-2 0-2 0-0 0-1 0-0 0-0 0-0 0-0 0-0 0-0 1-2 1-2 1-2 1-2 1-2 0-0 0-0 0-0 0-0 0-0 0-0 0-0 0-0 0-0 0	DNP REB 2-2-4 2-1-3 2-1-3 1-1-2 0-0-0 1-1-2 0-0-0 0-2-2 0-2-2 0-0-0 1-0-1 1-1-2 1-5-6 0-0-0 1-1-2 1-5-6 0-0-0 1-1-2 1-1-2 1-0-1 0-0-0 0-0-0 0-0-0	3 0 0 0 1 0 0 0 0 1 1 2 0 0 2 2 0 0 0 0 0	0 0 0 0 0 0 0 0 2 2 3 3 3 1 4 4 0 0 0 0 0 0 0 0 0 0 0 0 0 0 0 0 0	0 0 0 0 0 0 0 0 0 0 0 0 0 0 0 0 0 0 0	2 0 0 0 0 0 0 0 0 0 0 0 0 0 0 0 0 0 0 0	1 2 2 2 0 1 1 0 0 0 0 0 0 0 1 1 0 0 0 0	0 0 0 0 0 0 0 0 0 0 0 0 0 0 0 0 0 0 0	13 14 11 17 5 6 7 7 7 7 11 8 8 8 10 20 19 12 12 14 22 10 13 14 11 11 12 1 1 1 1 1 1 1 1 1 1 1 1 1 1
Kansas 2012-13 Gardner-Webb* Florida Atlantic* at Long Beach* vs. Miss. State* vs. Butler* vs. Chaminade at Indiana* UAB E Tennessee St East Carolina at Texas McNeese State* UNLV* at Virginia* Miami* at Fla. State* Maryland* Georgia Tech* at NC State* ut NC State* Virginia Tech* at Miami* at Miami* at Duke Virginia at Georgia Tech	0-2 0-0 0-1 3-3 0-1 0-0 0-0 1-1 1-2 0-0 0-1 1-1 1-2 0-1 2-2 0-1 2-2 1-2 1-2 1-2 1-2 0-0 0-0 0-0 0-1 1-1 1-2 0-1 1-2 0-1 1-2 0-1 1-2 0-1 1-2 0-1 1-2 0-1 1-2 0-1 1-2 0-1 1-2 0-1 1-2 0-1 1-2 0-1 1-2 0-1 1-2 1-2 1-2 1-2 1-2 1-2 1-2 1	0-0 0-0 0-0 0-0 0-0 0-0 0-0 0-0 0-0 0-0	0-2 0-2 0-0 0-1 0-0 0-2 0-0 0-0 0-0 0-0 0-0 0-0 0-0 0-0	DNP REB 2-2-4 2-1-3 2-1-3 1-1-2 0-0-0 0-2-2 0-2-2 0-0-0 1-0-1 2-3-5 0-3-3 0-2-2 2-0-2 1-5-6 0-0-0 1-1-2 1-1-2 1-5-6 0-0-0 1-1-2 1-1-2 0-0-0 0-0-0 0-0-0	3 0 0 0 1 0 0 0 0 1 1 2 0 2 2 0 0 0 0 0 0	0 0 0 0 0 0 0 0 2 2 2 0 0 0 2 2 3 3 3 1 4 4 0 0 0 0 0 0 0 0 0 0 0 0 0 0 0 0 0	0 1 0 0 0 0 0 0 0 0 0 0 0 0 0 0 0 0 0 0	2 0 0 0 0 0 0 0 0 0 0 0 0 0 0 0 0 0 0 0	1 2 2 2 0 0 1 1 0 0 0 0 0 0 0 1 0 0 0 0	0 0 0 0 0 0 0 0 0 0 0 0 0 0 0 0 0 0 0	13 14 11 17 5 6 7 7 7 11 8 8 10 20 19 12 12 14 22 10 13 14 11 12 1 1 1 1 1 1 1 1 1 1 1 1 1 1 1
Kansas 2012-13 Gardner-Webb* Florida Atlantic* at Long Beach* vs. Miss. State* vs. Enaminade at Indiana* UAB E Tennessee St East Carolina at Texas McNeese State* UNLV* at Virginia* Miami* at Fla. State* Maryland* Georgia Tech* at NC State* at Boston College* Virginia Tech* wake Forest* at Miami* at Duke Virginia at Georgia Tech NC State	0-2 0-0 0-1 3-3 0-1 0-0 0-0 1-1 1-2 0-0 0-1 1-1 1-2 0-1 0-3 0-0 0-1 1-1 0-3 0-0 0-1 1-1 0-1 0-2 1-2 1-2 1-2 1-2 1-2 1-2 1-2 1	0-0 0-0 0-0 0-0 0-0 0-0 0-0 0-0	0-2 0-2 0-0 0-1 0-0 0-0 0-0 0-0 0-0 0-0 1-2 1-2 1-2 1-2 1-2 0-0 0-0 0-0 0-0 0-0 0-0 0-0 0-0 0-0 0	DNP REB 2-2-4 2-1-3 2-1-3 1-1-2 0-0-0 1-1-2 0-0-0 0-2-2 0-2-2 0-0-0 1-0-1 1-1-2 1-5-6 0-0-0 1-1-2 1-5-6 0-0-0 1-1-2 1-1-2 1-0-1 0-0-0 0-0-0 0-0-0	3 0 0 0 1 0 0 0 0 1 1 2 0 0 2 2 0 0 0 0 0	0 0 0 0 0 0 0 0 2 2 2 0 0 0 2 2 2 3 3 3 3	0 0 0 0 0 0 0 0 0 0 0 0 0 0 0 0 0 0 0	2 0 0 0 0 0 0 0 0 0 0 0 0 0 0 0 0 0 0 0	1 2 2 2 0 1 1 0 0 0 0 0 0 0 1 1 0 0 0 0	0 0 0 0 0 0 0 0 0 0 0 0 0 0 0 0 0 0 0	13 14 11 17 5 6 7 7 7 7 11 8 8 8 10 20 19 12 12 14 22 10 13 14 11 11 12 1 1 1 1 1 1 1 1 1 1 1 1 1 1
Kansas 2012-13 Gardner-Webb* Florida Atlantic* at Long Beach* vs. Miss. State* vs. Butler* vs. Chaminade at Indiana* UAB E Tennessee St East Carolina at Texas McNeese State* UNLV* at Virginia* Miami* at Fla. State* Maryland* Georgia Tech* at NC State* at Boston College* Virginia Tech* at Miami* at Duke Virginia at Georgia Tech NC State at Georgia Tech Nake Forest* at Miami* at Duke Virginia at Georgia Tech NC State at Georgia Tech NC State at Georgia Tech NC State at Georgia Tech	0-2 0-0 0-1 3-3 0-1 0-0 0-0 1-1 1-2 0-0 1-1 1-1 1-2 0-1 2-2 0-1 0-3 0-0 0-0 0-0 0-0 0-0 0-0 0-0	0-0 0-0 0-0 0-0 0-0 0-0 0-0 0-0	0-2 0-2 0-0 0-1 0-0 0-0 0-0 0-0 0-0 0-0 0-0 0-0	DNP REB 2-2-4 2-1-3 2-1-3 1-1-2 0-0-0 1-1-2 0-0-0 0-2-2 0-2-2 0-0-0 1-0-1 1-1-2 1-5-6 0-0-0 1-1-2 2-1-5-6 0-0-0 1-1-2 2-1-2 1-0-1 0-0-0 0-0-0 0-3-3	3 0 0 0 1 0 0 0 0 1 1 2 0 2 2 0 0 0 0 0 0	0 0 0 0 0 0 0 0 2 2 2 0 0 0 2 2 3 3 3 1 4 4 0 0 0 0 0 0 0 0 0 0 0 0 0 0 0 0 0	0 0 0 0 0 0 0 0 0 0 0 0 0 0 0 0 0 0 0	2 0 0 0 0 0 0 0 0 0 0 0 0 0 0 0 0 0 0 0	1 2 2 2 0 1 1 0 0 0 0 0 0 0 1 0 0 0 0 1 1 0	0 0 0 0 0 0 0 0 0 0 0 0 0 0 0 0 0 0 0	13 14 11 17 5 6 7 7 7 11 8 8 10 20 19 12 12 14 22 10 13 14 11 12 1 1 1 1 1 1 1 1 1 1 1 1 1 1 1
Kansas 2012-13 Gardner-Webb* Florida Atlantic* at Long Beach* vs. Miss. State* vs. Butler* vs. Chaminade at Indiana* UAB E Tennessee St East Carolina at Texas McNeese State* UNLV* at Virginia* Miami* at Fla. State* Maryland* Georgia Tech* at NC State* at Moston College* Virginia Tech* ut Miami* at Georgia Tech* at Miami* at Georgia Tech* of Miami* at Georgia Tech of State at Clemson Fla. State at Maryland	0-2 0-0 0-1 3-3 3-3 0-1 0-0 0-0 1-1 1-2 0-1 1-2 0-1 1-2 0-1 2-2 0-1 2-2 1-2 1-2 1-2 1-2 1-2 1-2 1	0-0 0-0 0-0 0-0 0-0 0-0 0-0 0-0 0-0 0-0	0-2 0-2 0-0 0-1 0-0 0-2 0-0 0-0 0-0 0-0 0-0 0-0 0-0 0-0	DNP REB 2-2-4 2-1-3 2-1-3 1-1-2 0-0-0 1-1-2 0-0-0 1-0-1 2-3-5 0-3-3 0-2-2 0-1-1 1-1-2 1-5-6 0-0-0 1-1-2 1-5-6 0-0-0 0-3-3 1-1-2 1-0-1 0-0-0 0-0-0 0-0-0 0-3-3 1-1-2 0-0-0	3 0 0 0 1 0 0 0 0 0 1 1 2 2 0 0 2 2 3 0 0 0 0 0 0 0 0 0 0 0 0 0	0 0 0 0 0 0 0 0 0 2 2 2 2 3 3 1 4 0 0 0 0 0 0 2 2 2 2 2 0 0 0 0 0 0 0 0	0 0 0 0 0 0 0 0 0 0 0 0 0 0 0 0 0 0 0	2 0 0 0 0 0 0 0 0 0 0 0 0 0 0 0 0 0 0 0	1 2 2 0 1 1 0 0 0 0 0 0 0 0 0 0 0 0 0 1 0	0 0 0 0 0 0 0 0 0 0 0 0 0 0 0 0 0 0 0	13 14 11 17 5 6 7 7 11 8 8 10 20 19 12 12 14 22 14 21 10 13 14 11 12 14 4 4 4 7 7 3 12
Kansas 2012-13 Gardner-Webb* Florida Atlantic* at Long Beach* vs. Miss. State* vs. Butler* vs. Chaminade at Indiana* UAB E Tennessee St East Carolina at Texas McNeese State* UNLV* at Virginia* Miami* at Fla. State* Maryland* Georgia Tech* at NC State* at Miami* at Duke Virginia at Georgia Tech NC State at Georgia Tech NC State at Clemson Fla. State at Maryland Duke	0-2 0-0 0-1 3-3 3-3 0-1 0-0 0-1 1-1 1-2 0-1 1-1 1-2 0-1 2-2 0-1 1-2 1-2 1-1 0-0 0-0 0-0 1-1 1-2 0-1 1-2 0-1 0-1 1-2 0-1 1-2 0-1 1-2 0-1 1-2 0-1 1-2 0-1 1-2 0-1 1-2 0-1 1-2 0-1 1-2 0-1 1-2 0-1 1-2 0-1 1-2 1-2 1-2 1-2 1-2 1-2 1-2 1	0-0 0-0 0-0 0-0 0-0 0-0 0-0 0-0 0-0 0-0	0-2 0-2 0-0 0-1 0-0 0-0 0-0 0-0 0-0 0-0 0-0 0-0	DNP REB 2-2-4 2-1-3 2-1-3 1-1-2 0-0-0 1-1-2 0-0-2 0-2-2 0-0-0 1-0-1 2-3-5 0-3-3 0-2-2 2-0-2 0-1-1 1-1-2 1-5-6 0-0-0 1-1-2 1-1-2 1-0-1 0-0-0 0-0-0 0-3-3 1-1-2 0-0-0 0-1-0 0-1-0 0-1-0 0-1-0 0-1-1 0-1-0 0-1-1 0-1-0 0-1-1 0-1-0 0-1-1 0-1-1 0-1-1 0-1-1 0-1 0	3 0 0 0 0 0 0 0 0 1 1 2 2 0 0 2 2 2 2 0 0 0 0	0 0 0 0 0 0 0 0 0 2 2 3 3 3 1 1 4 4 0 0 0 0 0 0 0 0 0 0 0 0 0 0 0 0	0 0 0 0 0 0 0 0 0 0 0 0 0 0 0 0 0 0 0	2 0 0 0 0 0 0 0 0 0 0 0 0 0 0 0 0 0 0 0	1 2 2 2 0 1 1 0 0 0 0 0 0 0 0 1 0 0 0 1 0	0 0 0 0 0 0 0 0 0 0 0 0 0 0 0 0 0 0 0	13 14 11 17 5 6 7 7 7 11 18 8 10 20 19 12 12 14 22 10 13 14 11 12 1 1 1 1 1 1 1 1 1 1 1 1 1 1 1
Kansas 2012-13 Gardner-Webb* Florida Atlantic* at Long Beach* vs. Miss. State* vs. Butler* vs. Chaminade at Indiana* UAB E Tennessee St East Carolina at Texas McNeese State* UNLV* at Virginia* Miami* at Fla. State* Maryland* Georgia Tech* at NC State* at Boston College* Virginia Tech* virginia Tech* virginia Tech* at Miami* at Duke Virginia at Georgia Tech NC State at Clemson Fla. State at Clemson Fla. State at Maryland Duke vs. FSU (ACC)	0-2 0-0 0-1 3-3 0-0 0-0 1-1 1-2 0-0 0-1 1-1 1-2 1-2 0-1 0-3 0-0 1-1 1-2 1-2 1-1 0-0 0-1 1-1 1-2 1-2 1-1 0-0 0-1 1-1 1-2 1-2 1-2 1-2 1-1 1-2 1-2	0-0 0-0 0-0 0-0 0-0 0-0 0-0 0-0 0-0 0-0	0-2 0-2 0-0 0-1 0-0 0-0 0-0 0-0 0-0 0-0 1-2 1-2 1-2 1-2 1-2 0-0 0-0 0-0 0-0 0-0 0-0 0-0 0-0 0-0 0	DNP REB 2-2-4 2-1-3 2-1-3 1-1-2 0-0-0 1-1-2 0-2-2 0-2-2 0-2-2 0-0-0 1-0-1 1-1-2 1-5-6 0-0-0 1-1-2 1-5-6 0-0-0 1-1-2 1-0-1 0-0-0 0-0-0 0-3-3 1-1-2 0-0-0 0-0-0 0-3-3 1-1-2 0-0-1 0-1-1	3 0 0 0 0 0 0 1 1 2 0 0 2 2 3 0 0 0 0 0 0 0 0 0 0 0 0 0 0	0 0 0 0 0 0 0 0 2 2 3 3 3 1 4 4 0 0 0 0 0 0 0 0 0 0 0 0 0 0 0 0 0	0 0 0 0 0 0 0 0 0 0 0 0 0 0 0 0 0 0 0	2 0 0 0 0 0 0 0 0 0 0 0 0 0 0 0 0 0 0 0	1 2 2 0 1 1 0 0 0 0 0 0 1 0 0 0 1 0 0 0 0	0 0 0 0 0 0 0 0 0 0 0 0 0 0 0 0 0 0 0	13 14 11 17 5 6 7 7 7 11 18 8 8 10 20 19 12 12 14 22 10 13 14 11 11 12 1 1 1 1 1 1 1 1 1 1 1 1 1 1
Kansas 2012-13 Gardner-Webb* Florida Atlantic* at Long Beach* vs. Miss. State* vs. Butler* vs. Chaminade at Indiana* UAB E Tennessee St East Carolina at Texas McNeese State* UNLV* at Virginia* Miami* at Fla. State* at Roston College* Virginia Tech* at NC State* at Boston College* Virginia Tech* at Miami* at Duke Virginia at Georgia Tech at Miami* at Duke Virginia at Georgia Tech to State* at Miami* at Duke Virginia at Georgia Tech nC State at Clemson Fla. State at Clemson Fla. State at Clemson Fla. State at Maryland Duke vs. FSU (ACC) vs. Maryland	0-2 0-0 0-1 3-3 3-3 0-1 0-0 0-0 0-1 1-1 1-1 1-2 2-2 0-1 2-2 1-2 1-2 1-2 1-1 0-0 0-0 0-0 1-1-1 1-1 1-1 1	0-0 0-0 0-0 0-0 0-0 0-0 0-0 0-0 0-0 0-0	0-2 0-2 0-0 0-1 0-0 0-2 0-0 0-0 0-0 0-0 0-0 1-2 1-2 1-2 1-2 1-2 1-2 0-0 0-0 0-0 0-0 0-0 0-0 0-0 0-0 0-0 0	DNP REB 2-2-4 2-1-3 2-1-3 1-1-2 0-0-0 1-1-2 0-0-0 0-2-2 0-2-2 0-0-0 1-0-1 1-1-2 1-5-6 0-0-0 1-1-2 2-1-3 1-1-2 1-0-1 0-0-0 0-0-0 0-3-3 1-1-2 0-0-0 0-3-3 1-1-2 0-1-1 2-0-2	3 0 0 0 0 0 0 1 1 2 0 0 2 2 3 0 0 0 0 0 0 0 0 0 0 0 0 0 0	0 0 0 0 0 0 0 2 2 2 0 0 0 2 2 2 0 0 0 0	0 0 0 0 0 0 0 0 0 0 0 0 0 0 0 0 0 0 0	2 0 0 0 0 0 0 0 0 0 0 0 0 0 0 0 0 0 0 0	1 2 2 0 1 1 0 0 0 0 0 0 0 0 0 0 0 0 1 0	0 0 0 0 0 0 0 0 0 0 0 0 0 0 0 0 0 0 0	13 14 11 17 5 6 7 7 7 11 18 8 8 10 20 19 12 12 12 14 11 11 11 11 4 4 7 7 3 12 13 14 15 16 17 17 17 18 18 18 18 18 18 18 18 18 18 18 18 18
Kansas 2012-13 Gardner-Webb* Florida Atlantic* at Long Beach* vs. Miss. State* vs. Butler* vs. Chaminade at Indiana* UAB E Tennessee St East Carolina at Texas McNeese State* UNLV* at Virginia* Miami* at Fla. State* Maryland* Georgia Tech* at NC State* at Moston College* Virginia Tech* at Miami* at Georgia Tech* at Miami at Georgia Tech* of Miami at Georgia Tech NC State at Miami at Georgia Tech NC State at Luke Virginia at Georgia Tech NC State at Clemson Fla. State at Maryland Duke vs. FSU (ACC) vs. Maryland vs. Miami	0-2 0-0 0-1 3-3 3-3 0-1 0-0 0-0 1-1 1-1 1-1 1-2 2-2 0-1 1-2 1-2 1-2 1-2 1-2 1-2 1-1 1-1	0-0 0-0 0-0 0-0 0-0 0-0 0-0 0-0 0-0 0-0	0-2 0-2 0-0 0-1 0-0 0-0 0-0 0-0 0-0 0-0 0-0 1-2 1-2 1-2 0-0 0-0 0-0 0-0 0-0 0-0 0-0 0-0 0-0 0	DNP REB 2-2-4 2-1-3 1-1-2 0-0-0 1-1-2 0-0-0 0-2-2 0-2-2 0-0-0 1-0-1 2-3-5 0-3-3 0-2-2 2-0-2 0-1-1 1-1-2 1-5-6 0-0-0 1-1-2 1-5-6 0-0-0 0-0-0 0-0-0 0-0-0 0-0-0 0-0-0 0-0-0 0-0-0 0-0-0 0-0-0 0-1-2 2-1-3 1-1-2 0-0-0 0-1-3 0-1-1 2-0-2 0-0-0	3 0 0 0 0 0 0 0 1 1 2 2 0 0 0 0 0 0 0 0 0	0 0 0 0 0 0 0 0 2 2 2 0 0 0 2 2 2 0 0 0 0 2 2 2 0	0 0 0 0 0 0 0 0 0 0 0 0 0 0 0 0 0 0 0	2 0 0 0 0 0 0 0 0 0 0 0 0 0 0 0 0 0 0 0	1 2 2 2 0 0 0 0 0 0 0 0 0 0 0 0 0 0 1 1 0	0 0 0 0 0 0 0 0 0 0 0 0 0 0 0 0 0 0 0	13 14 11 17 5 6 7 7 7 11 18 8 8 10 20 12 12 12 14 12 11 11 12 11 11 12 11 11 12 13 14 14 17 17 17 18 18 18 19 19 19 19 19 19 19 19 19 19 19 19 19
Kansas 2012-13 Gardner-Webb* Florida Atlantic* at Long Beach* vs. Miss. State* vs. Butler* vs. Chaminade at Indiana* UAB E Tennessee St East Carolina at Texas McNeese State* UNLV* at Virginia* Miami* at Fla. State* at Roston College* Virginia Tech* at NC State* at Boston College* Virginia Tech* at Miami* at Duke Virginia at Georgia Tech at Miami* at Duke Virginia at Georgia Tech to State* at Miami* at Duke Virginia at Georgia Tech nC State at Clemson Fla. State at Clemson Fla. State at Clemson Fla. State at Maryland Duke vs. FSU (ACC) vs. Maryland	0-2 0-0 0-1 3-3 3-3 0-1 0-0 0-0 0-1 1-1 1-1 1-2 2-2 0-1 2-2 1-2 1-2 1-2 1-1 0-0 0-0 0-0 1-1-1 1-1 1-1 1	0-0 0-0 0-0 0-0 0-0 0-0 0-0 0-0 0-0 0-0	0-2 0-2 0-0 0-1 0-0 0-2 0-0 0-0 0-0 0-0 0-0 1-2 1-2 1-2 1-2 1-2 1-2 0-0 0-0 0-0 0-0 0-0 0-0 0-0 0-0 0-0 0	DNP REB 2-2-4 2-1-3 2-1-3 1-1-2 0-0-0 1-1-2 0-0-0 0-2-2 0-2-2 0-0-0 1-0-1 1-1-2 1-5-6 0-0-0 1-1-2 2-1-3 1-1-2 1-0-1 0-0-0 0-0-0 0-3-3 1-1-2 0-0-0 0-3-3 1-1-2 0-1-1 2-0-2	3 0 0 0 0 0 0 1 1 2 0 0 2 2 3 0 0 0 0 0 0 0 0 0 0 0 0 0 0	0 0 0 0 0 0 0 2 2 2 0 0 0 2 2 2 0 0 0 0	0 0 0 0 0 0 0 0 0 0 0 0 0 0 0 0 0 0 0	2 0 0 0 0 0 0 0 0 0 0 0 0 0 0 0 0 0 0 0	1 2 2 0 1 1 0 0 0 0 0 0 0 0 0 0 0 0 1 0	0 0 0 0 0 0 0 0 0 0 0 0 0 0 0 0 0 0 0	13 14 11 17 5 6 7 7 7 11 18 8 8 10 20 19 12 12 12 14 11 11 11 11 4 4 7 7 3 12 13 14 15 16 17 17 17 18 18 18 18 18 18 18 18 18 18 18 18 18

Hubert's Career Highs (Entering the 2013-14 Season)

Points: 6 vs. Mississippi State (11/19/12); Field Goals: 3 vs. Mississippi State (11/19/12); Free Throws: 1 several times; Rebounds: 8 vs. Evansville (12/6/11) Assists: 1 several times: Turnovers: 4 vs. McNeese State (12/22/12): Blocks: 5 vs. Georgia Tech (1/23/13); Steals: 2 vs. Maryland (1/19/13)



JAMES MICHAEL McADOO



CAREER

Has averaged 10.1 points and 5.5 rebounds in 74 games • Scored 748 points with 38 games in double figures and has 410 rebounds • Posted nine double-doubles, all in 2012-13 • Shooting 44.1 percent from the floor and 59.9 from the free throw line • Career highs include 26 points and 14 rebounds against Gardner-Webb on 11/9/12, and six steals at Texas on 12/19/12.

SOPHOMORE SEASON (2012-13)

Second-team All-ACC (selected by both the media and coaches) and USBWA All-District selection · Second-team all-district by the NABC • Led the Tar Heels in rebounding (7.3) and steals (54) and was second in scoring at 14.4 ppg • Led UNC in scoring until the final game of the season • Was fourth in the ACC in steals, ninth in rebounding, ninth in offensive rebounds and 12th in scoring • Scored 20 or more points five times • Had nine double-doubles • Led UNC in trips to the free throw line (100 for 173) • Scored in double figures in a team-high 32 games • Grabbed nine or more rebounds in 14 games • Won defensive player of the game honors six times, third most on the team • Averaged a team-high 15.8 points in Carolina's 25 wins and 11.3 points in the 11 losses • Shot 50 percent or better from the floor in 13 games • Turned the ball over a team-high 96 times with three or more 17 times.

2013 NCAA Tournament

Averaged 14.0 points and 5.0 rebounds • Made 11 of 31 shots from the floor (.355) • Scored 17 points and had four rebounds, two assists, two steals and five turnovers in the win over Villanova

• Scored 10 first-half points as UNC raced out to an early 20-point advantage • Was 5 for 19 from the floor and had 11 points and four steals against Kansas.

2013 ACC Tournament

Averaged 12.3 points and 5.3 rebounds • Was 16 for 33 from the floor and 5 of 9 from the line • Battled foul trouble for the second straight game, but had 13 points and eight rebounds in win over Maryland in the semifinals • Scored 12 points (10 in the first half) in a season-low 14 minutes against Florida State in the quarterfinals • Fouled out for just the third time all year.

2012-13 Regular Season

Scored 17 of his game-high 21 points in the first half in home win over Florida State • Rebounded from three straight games in single figures with a 22-point, 11-rebound, four-steal performance at Georgia Tech • Game-high 22 points and 10 rebounds in win over Virginia Tech • Led Carolina with 17 points and grabbed 10 rebounds at Boston College • Had 13 points and 11 rebounds at NC State, but was in foul trouble after picking up two fouls in the first 1:57 • Had his first ACC double-double with 19 points and 11 rebounds in home win over Maryland.

Led all scorers with 19 points and made a career-high nine free throws against East Carolina • Had 15 points and a game-high 12 rebounds against UAB • Scored 12 of his game-high 18 points in the second half in the win at Long Beach.

FRESHMAN SEASON (2011-12)

Averaged 6.1 points and 3.9 rebounds • Scored in double figures six times with a season-high 17 against Vermont and 15 versus Kansas in the NCAA Tournament • Went 34 for 65 from the floor in the last nine games • Had at least four rebounds in 21 games, including eight of the last 10 • Made his first two collegiate starts in the ACC Tournament • Averaged 10.6 points and 4.9 rebounds in the last seven games.



JAMES MICHAEL McADOO





2012 NCAA Tournament

Made 18 of 32 from the floor (.563) in UNC's four games • Led Carolina in scoring with 15 points in 19 minutes against Kansas • Another active game against Creighton as he had nine points, four boards, three blocks and two steals • Started against Vermont for the third consecutive game and had a season-high 17 points, six rebounds and four steals.

2012 ACC Tournament

extended Played minutes and made two starts after John Henson suffered a Tournamentending injury in the first half of the quarterfinal • Played a seasonhigh 29 minutes in relief against Maryland and produced 14 points and eight rebounds – his top ACC output in both categories • Made his first start in the semifinal against NC State and scored nine points • Also started in the championship game vs. Florida State and had four points, eight rebounds and a season-high four steals • Averaged 9.0 points and 6.0 rebounds in in the three games.

2011-12 Regular Season

Played his finest game in conference action in the home win against Virginia as he had nine points, seven rebounds, two steals and an assist in 18 minutes
• Scored nine points and grabbed 10 rebounds in the first five ACC games, then had nine points and six boards in the Jan. 29 win over Georgia Tech.

Posted a season-high 14 points and added seven rebounds against Nicholls • Scored in double figures for the first time with 10 points and grabbed a season-high five rebounds against Mississippi Valley State.

PREP

The 2009 USA Basketball Male Athlete of the Year, the youngest player ever to receive that award (other Tar Heels to win the honor include Sean May in 2005, Michael Jordan in 1983, 1984 and 1992 and Sam Perkins in 1984) • Averaged 16.8 points, 8.6 rebounds and 2.0 blocks to help Team USA win the gold medal at the 2009 FIBA Americas U16 Champion-

he won another gold medal after averaging 14.5 points, 7.9 rebounds and 1.9 blocks at the 2010 FIBA U17 World Championship in Germany • Attended Norfolk (Va.) Christian High School, where he played for Coach Michael Allen · Led Norfolk Christian to consecutive state championships and earned Gatorade Player of the Year honors in Virginia in 2010 and 2011 • Averaged 21.6 points and 8.1 rebounds as a senior and 22.5 points and 9.9 rebounds as a junior • First-team USA Today and thirdteam Parade All-America • Earned co-Most Valuable Player honors at both the McDonald's All-America Game (17 points) and the Jordan Brand Classic (26 points, 14 rebounds) • Also played in the Nike Hoop Summit • Scored a careerhigh 52 points against Peninsula Catholic • Played football (wide receiver/free safety) as a freshman • Honor roll student all four years • Went on a mission trip to Jamaica in 2008 and to Nicaragua in 2010 • Member of the National Honor Society.

Born James Michael Ray McAdoo on Jan. 4, 1993, in Norfolk, Va.

• Son of Ronnie and Janet McAdoo

• Both parents played professional basketball overseas • His father is a member of Old Dominion University's Hall of Fame and played professionally in France, Spain and Japan • His sister played basketball at UNC Charlotte • Ronnie McAdoo is a second cousin of former UNC All-America and Naismith Hall of Famer Robert McAdoo • Majoring in history.

JAMES MICHAEL McADOO



JAMES MICHAEL McADOO 2012-13 SEASON IN REVIEW

by Adam Lucas, GoHeels.com

Season in a sentence: The expectations—and potential—for McAdoo are perhaps best crystallized by the fact that he had a second-team All-ACC season...while everyone wanted him to do more.

Season highlights: McAdoo led the team in rebounding by a fairly wide margin, as you would expect from the team's primary post threat. He also held the team scoring lead for much of the season before being edged by P.J. Hairston at the wire. McAdoo was terrific in the season opener against Gardner-Webb, when he had a career-high 26 points and a career-high 14 rebounds. He had three straight double-doubles in the middle of the ACC season against NC State, Boston College and Virginia Tech. He was big with 22 points, 11 rebounds and four steals in the win at Georgia Tech, and had 21 points at home against Florida State, as he was 10-of-15 from the field.

McAdoo isn't typically thought of as a defensive player—other than his trademark midcourt steal-and-dunks-but he won the team's defensive player of the game award six times, third-most on the roster.

Against the ACC: Both McAdoo's per-40 scoring (18.5) and rebounding (9.2) dipped just slightly against the league from his overall per-40 averages. His field goal and free throw percentages were down against ACC opponents, but his turnovers per game were also down.

Postseason: Foul trouble was an issue in the ACC quarterfinals against FSU and the semifinals against Maryland. In sporadic duty against the Seminoles, McAdoo still managed to shoot 6-for-9 and contribute 12 points. He added 13 points and eight rebounds against the Terps.

McAdoo struggled from the field (35.5 percent) in the NCAA Tournament, but he averaged 14 points and five rebounds per game in the Tar Heels' twogame NCAA stay.

Areas of improvement: This might seem like an odd combination, but McAdoo needs to slow down a little...while also being more decisive. His rebounding could be more consistent, but you have to remember that he was usually outsized and playing out of position. Free throw shooting, which went down from his freshman year, should get better, especially for a player who has shown the ability to knock down jumpers with some regularity.

2011-12	FG	3FG	FT	REB	PFF	PTS	Α	то	В	S	MP
vs. Michigan State	2-4	0-0	0-0	0-3-3	4	4	0	2	1	0	17
at UNC Asheville	3-4	0-0	0-1	0-4-4	0	6	0	1	0	0	9
Miss. Valley State	3-7	0-0	4-6	4-1-5	1	10	1	2	0	3	16
Tennessee State	3-4	0-0	1-2	1-3-4	0	7	0	1	0	1	12
vs. South Carolina	3-6	0-0	0-2	0-1-1	2	6	0	0	1	0	19
vs. UNLV	1-4	0-0	4-7	1-3-4	4	6	2	0	0	3	18
Wisconsin	1-3	0-0	0-0	3-1-4	1	2	0	1	0	0	7
at Kentucky	1-3	0-0	0-2	0-4-4	3	2	0	0	0	0	15
Evansville	2-7	0-0	6-9	1-4-5	1	10	0	2	0	2	16
Long Beach State	0-3	0-0	0-0	2-1-3	0	0	0	0	0	1	10
Appalachian State	3-4	0-0	0-2	0-3-3	1	6	0	0	1	1	14
Nicholls	5-9	0-0	4-6	4-3-7	2	14	0	1	1	1	17
Texas	2-5	0-0	4-4	0-0-0	0	8	0	2	0	1	13
Elon	3-8	0-0	2-3	1-2-3	1	8	1	1	0	0	17
Monmouth	1-6	0-0	4-4	3-6-9	1	6	1	3	1	0	17
Boston College	1-5	0-0	1-2	3-4-7	0	3	0	1	0	0	11
Miami	1-2	0-0	0-1	1-0-1	2	2	0	0	0	1	12
at Florida State	0-1	0-0	0-0	0-0-0	1	0	0	0	0	0	10
at Virginia Tech	1-2	0-0	0-0	0-1-1	0	2	0	1	0	0	10
NC State	1-4	0-0	0-0	1-0-1	3	2	1	0	0	0	9
Georgia Tech	4-9	0-0	1-1	1-5-6	2	9	0	2	0	0	17
at Wake Forest	0-3	0-0	3-4	1-2-3	1	3	0	0	2	0	15
at Maryland	2-4	0-0	0-0	2-2-4	0	4	0	0	0	0	15
Duke	3-6	0-0	0-0	1-2-3	4	6	0	0	0	0	12
Virginia	3-9	0-0	3-6	1-6-7	0	9	1	0	0	2	18
at Miami	0-1	0-0	4-6	0-3-3	2	4	1	0	0	1	15
Clemson	1-3	0-0	0-0	0-3-3	1	2	0	0	1	0	11
at NC State	1-4	0-0	0-1	0-2-2	0	0	0	1	0	1	16
at Virginia	0-1	0-0	3-4	1-3-4	1	3	0	0	0	0	12
Maryland	2-4	0-0	0-0	2-3-5	2	4	0	0	0	0	12
at Duke	3-5	0-0	0-0	3-1-4	3	6	0	1	0	0	21
vs. Maryland (ACC)	5-8	0-0	4-6	3-5-8	0	14	1	0	0	1	29
vs. NC State*	4-6	0-0	1-2	1-1-2	4	9	0	2	0	1	27
vs. Florida State*	2-10	0-0	0-0	4-4-8	1	4	0	0	1	4	28
vs. Vermont (NCAA)*	6-14	0-0	5-6	5-1-6	0	17	1	2	0	4	23
vs. Creighton	4-8	0-0	1-1	2-2-4	1	9	0	0	3	2	24
vs. Ohio	2-2	0-0	2-3	0-2-2	0	6	1	3	0	1	11
vs. Kansas	6-8	0-0	3-3	1-3-4	1	15	0	0	1	2	19

2012-13	FG	3FG	FT	REB	PF	PTS	^	то	В	s	MP
Gardner-Webb*	10-20	0-0	6-11	8-6-14	1	26	2	4	1	1	31
Florida Atlantic*	8-17	0-0	3-4	2-9-11	3	19	0	3	0	2	29
at Long Beach*	8-17	0-0	2-3	5-4-9	1	18	0	4	0	0	33
vs. Miss. State*	4-8	0-0	2-3	0-4-4	_ <u></u>	10	4	4	0	2	23
vs. Butler*	5-11	0-0	0-0	2-3-5	4	10	1	7	0	3	31
vs. Chaminade*	8-12	0-0	2-3	4-6-10	-	18	0	1	0	2	22
at Indiana*	4-15	0-0	2-6	4-5-9	0	10	0	- †	1	0	30
UAB*	7-9	0-0	1-1	4-8-12	2	15	2	6	0	1	28
E Tennessee St*	4-8	0-0	1-2	1-1-2	1	9	2	0	0	2	23
East Carolina*	5-14	0-0	9-10	0-7-7	-	19	0	1	0	0	32
at Texas*	4-11	0-0	6-10	3-6-9	5	14	2	5	0	6	32
McNeese State*	5-11	0-0	2-6	2-5-7	1	12	3	1	1	1	24
UNLV*	5-13	0-0	3-5	3-6-9	3	13	3	3	0	0	34
at Virginia*	4-9	0-0	2-4	0-7-7	2	10	0	4	0	1	30
Miami*	5-14	0-0	4-5	2-4-6	3	14	0	1	0	1	32
at Fla. State*	5-11	0-0	4-7	3-5-8	4	14	2	2	0	0	35
Maryland*	8-16	0-1	3-7	5-6-11	2	19	1	4	2	2	34
Georgia Tech*	5-13	0-1	4-10	4-5-9	3	14	1	1	1	1	26
at NC State*	5-10	0-0	3-4	2-9-11	5	13	0	1	0	1	25
at Boston College*	7-20	0-0	3-6	3-7-10	2	17	3	1	0	1	34
Virginia Tech*	8-12	0-0	6-9	3-7-10	2	22	1	5	0	2	38
Wake Forest*	7-12	0-0	6-11	2-3-5	1	20	2	1	0	4	24
at Miami*	3-12	0-0	0-0	0-3-3	2	6	0	3	1	0	26
at Duke*	4-12	0-0	1-5	4-4-8	3	9	1	2	0	2	34
Virginia*	4-10	0-0	1-4	2-8-10	3	9	1	3	1	1	30
at Georgia Tech*	9-19	0-0	4-6	4-7-11	1	22	2	2	0	4	35
NC State*	7-17	0-0	0-2	3-4-7	4	14	1	6	1	2	36
at Clemson*	5-13	0-0	1-2	1-3-4	1	11	3	3	2	1	29
Fla. State*	10-15	0-0	1-1	2-2-4	1	21	0	3	1	1	30
at Maryland*	3-11	0-0	4-5	1-1-2	3	10	1	2	1	1	30
Duke*	6-14	0-0	3-4	1-2-3	1	15	0	0	0	2	34
vs. FSU (ACC)*	6-9	0-0	0-0	1-2-3	5	12	1	1	0	0	14
vs. Maryland (ACC		0-0	5-9	0-8-8	4	13	0	2	0	1	29
vs. Miami (ACC)*	6-12	0-0	0-0	2-3-5	3	12	0	2	0	0	32
vs. Villanova (NCAA		0-0	5-7	2-2-4	2	17	2	5	0	2	35
vs. Kansas*	5-19	0-0	1-2	4-2-6	3	11	0	2	1	4	32

McAdoo's Career Highs (Entering the 2013-14 Season)

Points: 26 vs. Gardner-Webb (11/9/12); Field Goals: 10 vs. Gardner-Webb (11/9/12); Free Throws: 9 vs. East Carolina (12/15/12); Offensive Rebounds: 8 vs. Gardner-Webb (11/9/12); Rebounds: 14 vs. Gardner-Webb (11/9/12); Assists: 4 vs. Mississippi State (11/19/12); Turnovers: 7 vs. Butler (11/20/12); Blocks: 3 vs. Creighton (3/18/12); Steals: 6 at Texas (12/19/12)



JACKSON SIMMONS



Showed consistent improvement throughout his sophomore season, earning playing time at some key moments late in the year.

SOPHOMORE SEASON (2012-13)

Played in 32 games • Scored 18 points through UNC's first 15 games, then had 36 points in the next eight games • Made 21 of his last 27 field goal attempts • Finished the year 25 for 38 from the floor (.658).

Played 11 minutes and had three rebounds in the NCAA Tournament win over Villanova • Matched his career scoring high with eight points in a career-high 21 minutes in the win at Boston College • Celebrated his 20th birthday with a win at Florida State • Scored a career-high eight points and added four offensive rebounds, including the go-ahead and game-winning points.

FRESHMAN SEASON (2011-12)

Played in 23 games as a freshman • Scored 15 points and pulled down 17 rebounds • Scored a season-high four points against Maryland and grabbed a season-high four rebounds vs. Nicholls.

PREP

The 2011 Western North Carolina Player of the Year by the Asheville Citizen-Times • AP all-state selection • Played for Coach Jimmy Cleaveland • Set the N.C. prep record for career rebounds with 1,554 and was the leading scorer in Smoky Mountain HS history with 1,916 points • Averaged 25.4 points and 16.9 rebounds per game as a senior • Two-year team captain • Earned MVP honors with 19 points and 15 rebounds in the North Carolina East-West All-Star Game • Also played in the Jordan Brand Classic.

PERSONAL

Son of Si and Cindi Simmons, both of whom teach at Smoky Mountain HS • Both parents played basketball at Western Carolina University and Cindi is a member of the WCU Athletic Hall of Fame • Jackson had a grade point average of 4.2 in the National Honor Society

- A member of the show choir that won three national championships
- Majoring in exercise and sport science with a concentration in sport administration.




2011-12 Game vs. Michigan State	FG	3FG	FT	REB DNP	PF	PTS	Α	то	В	s	MP
at UNC Asheville	0-0	0-0	0-0	0-1-1	0	0	0	0	0	0	2
Miss. Valley State	1-1	0-0	0-0	0-0-0	0	2	1	0	0	0	3
Tennessee State	1-1	0-0	0-0	0-0-0	0	2	0	0	0	0	3
vs. South Carolina	0-0	0-0	0-0	1-0-1	0	0	0	1	0	0	1
vs. UNLV Wisconsin	0-1	0-0	0-0	0-0-0 DNP	0	0	0	0	0	0	0+
at Kentucky				DNP							
Evansville	1-2	0-0	0-0	1-2-3	0	2	0	0	0	0	5
Long Beach State		- 0 0		DNP							
Appalachian State	0-0	0-0	0-0	0-0-0	0	0	0	0	0	0	1
Nicholls	1-3	0-0	1-2	2-2-4	0	3	0	1	1	0	3
Texas	0-0	0-0	0-2	1-0-1	0	0	0	0	0	0	1
Elon	0-1	0-0	0-0	0-1-1	0	0	0	0	0	0	3
Monmouth Boston College	0-1	0-0 0-0	0-0 0-0	0-0-0	0	0	0	0	0	0	1
Miami	0-0	0-0	0-0	0-1-1	0	0	0	0	0	0	1
at Florida State	0-1	0-0	0-0	0-0-0	1	0	0	0	0	0	3
at Virginia Tech	0-0	0-0	0-0	0-0-0	0	0	0	0	0	0	1
NC State	0-0	0-0	0-0	0-1-1	0	0	0	0	0	1	1
Georgia Tech	0-0	0-0	0-0	0-0-0	0	0	0	0	0	0	1_
at Wake Forest	0-0	0-0	0-0	0-0-0	0	0	0	0	0	0	2
at Maryland				DNP DNP							
Duke Virginia				DNP							
at Miami				DNP							
Clemson	0-1	0-0	0-0	0-1-1	0	0	0	0	0	0	1
at NC State				DNP							
at Virginia				DNP							
Maryland	2-3	0-0	0-0	1-1-2	0	4	0	0	0	0	2
at Duke	0.4			DNP			_		_	_	
Maryland (ACC) NC State	0-1	0-0	0-0	0-1-1 DNP	0	0	0	0	0	0	1
Florida State				DNP							
Vermont (NCAA)	1-1	0-0	0-0	0-0-0	0	2	0	0	0	0	3
Creighton	0-0	0-0	0-0	0-0-0	0	0	0	0	0	0	1
Ohio				DNP							
Kansas				DNP							
2012-13	FG	3FG	FT	REB	PF	PTS	Α	то	В	s	MP
2012-13 Gardner-Webb	FG 1-3	3FG 0-0	FT 0-0	REB 2-2-4	PF 1	PTS 2	A	TO	B	S	MP 7
	1-3 0-0			2-2-4 0-1-1					0		7
Gardner-Webb Florida Atlantic at Long Beach	1-3 0-0 0-0	0-0 0-0 0-0	0-0 0-0 0-0	2-2-4 0-1-1 0-0-0	1 0 0	0	1 0 0	0 0	0	0	7 6 1
Gardner-Webb Florida Atlantic at Long Beach vs. Miss. State	1-3 0-0 0-0 1-1	0-0 0-0 0-0 0-0	0-0 0-0 0-0 0-0	2-2-4 0-1-1 0-0-0 0-2-2	1 0 0	2 0 0 2	1 0 0	0 0 0	0 0 0	0 0 0	7 6 1 6
Gardner-Webb Florida Atlantic at Long Beach vs. Miss. State vs. Butler	1-3 0-0 0-0 1-1 0-0	0-0 0-0 0-0 0-0 0-0	0-0 0-0 0-0 0-0 0-0	2-2-4 0-1-1 0-0-0 0-2-2 0-1-1	1 0 0 0	0 0 2 0	1 0 0 1	0 0 0 0	0 0 0 0	0 0 0 0	7 6 1 6 4
Gardner-Webb Florida Atlantic at Long Beach vs. Miss. State vs. Butler vs. Chaminade	1-3 0-0 0-0 1-1 0-0 2-2	0-0 0-0 0-0 0-0 0-0 0-0	0-0 0-0 0-0 0-0 0-0 0-0	2-2-4 0-1-1 0-0-0 0-2-2 0-1-1 0-1-1	1 0 0 0 1	2 0 0 2 0 4	1 0 0 1 0	0 0 0 0 0	0 0 0 0 0	0 0 0 0 0	7 6 1 6 4 7
Gardner-Webb Florida Atlantic at Long Beach vs. Miss. State vs. Butler vs. Chaminade at Indiana	1-3 0-0 0-0 1-1 0-0 2-2 0-1	0-0 0-0 0-0 0-0 0-0 0-0 0-0	0-0 0-0 0-0 0-0 0-0 0-0 0-0	2-2-4 0-1-1 0-0-0 0-2-2 0-1-1 0-1-1 1-2-3	1 0 0 0 1 0	2 0 0 2 0 4	1 0 0 1 0 0	0 0 0 0 0 0	0 0 0 0 0 0	0 0 0 0 0 2	7 6 1 6 4 7 9
Gardner-Webb Florida Atlantic at Long Beach vs. Miss. State vs. Butler vs. Chaminade	1-3 0-0 0-0 1-1 0-0 2-2	0-0 0-0 0-0 0-0 0-0 0-0	0-0 0-0 0-0 0-0 0-0 0-0	2-2-4 0-1-1 0-0-0 0-2-2 0-1-1 0-1-1	1 0 0 0 1	2 0 0 2 0 4	1 0 0 1 0	0 0 0 0 0	0 0 0 0 0	0 0 0 0 0	7 6 1 6 4 7
Gardner-Webb Florida Atlantic at Long Beach vs. Miss. State vs. Butler vs. Chaminade at Indiana UAB	1-3 0-0 0-0 1-1 0-0 2-2 0-1 0-1	0-0 0-0 0-0 0-0 0-0 0-0 0-0 0-0	0-0 0-0 0-0 0-0 0-0 0-0 0-0 0-0 2-2	2-2-4 0-1-1 0-0-0 0-2-2 0-1-1 0-1-1 1-2-3 1-1-2	1 0 0 0 1 0 1	2 0 0 2 0 4 0 2	1 0 0 1 0 0 0	0 0 0 0 0 0 0	0 0 0 0 0 0 1 1	0 0 0 0 0 2 0	7 6 1 6 4 7 9
Gardner-Webb Florida Atlantic at Long Beach vs. Miss. State vs. Butler vs. Chaminade at Indiana UAB E Tennessee St East Carolina at Texas	1-3 0-0 0-0 1-1 0-0 2-2 0-1 0-1 0-3 0-0	0-0 0-0 0-0 0-0 0-0 0-0 0-0 0-0 0-0	0-0 0-0 0-0 0-0 0-0 0-0 0-0 2-2 2-2 0-0	2-2-4 0-1-1 0-0-0 0-2-2 0-1-1 0-1-1 1-2-3 1-1-2 2-0-2 0-0-0 DNP	1 0 0 0 1 0 1 1 0	2 0 0 2 0 4 0 2 2 2	1 0 0 1 0 0 0 0	0 0 0 0 0 0 1 0 0	0 0 0 0 0 0 1 1 0	0 0 0 0 0 2 0 0 0	7 6 1 6 4 7 9 5 4 0+
Gardner-Webb Florida Atlantic at Long Beach vs. Miss. State vs. Butler vs. Chaminade at Indiana UAB E Tennessee St East Carolina at Texas McNeese State	1-3 0-0 0-0 1-1 0-0 2-2 0-1 0-1 0-3	0-0 0-0 0-0 0-0 0-0 0-0 0-0 0-0	0-0 0-0 0-0 0-0 0-0 0-0 0-0 2-2 2-2	2-2-4 0-1-1 0-0-0 0-2-2 0-1-1 1-2-3 1-1-2 2-0-2 0-0-0 DNP 4-1-5	1 0 0 0 1 0 1 1 1	2 0 0 2 0 4 0 2 2	1 0 0 1 0 0 0	0 0 0 0 0 0 1	0 0 0 0 0 0 1 1	0 0 0 0 0 2 0 0	7 6 1 6 4 7 9 5 4
Gardner-Webb Florida Atlantic at Long Beach vs. Miss. State vs. Butler vs. Chaminade at Indiana UAB E Tennessee St East Carolina at Texas McNeese State UNLV	1-3 0-0 0-0 1-1 0-0 2-2 0-1 0-1 0-3 0-0	0-0 0-0 0-0 0-0 0-0 0-0 0-0 0-0 0-0	0-0 0-0 0-0 0-0 0-0 0-0 0-0 2-2 2-2 0-0	2-2-4 0-1-1 0-0-0 0-2-2 0-1-1 1-2-3 1-1-2 2-0-2 0-0-0 DNP 4-1-5 DNP	1 0 0 0 1 0 1 1 0	2 0 0 2 0 4 0 2 2 2	1 0 0 1 0 0 0 0	0 0 0 0 0 0 1 0 0	0 0 0 0 0 0 1 1 0	0 0 0 0 0 2 0 0 0	7 6 1 6 4 7 9 5 4 0+
Gardner-Webb Florida Atlantic at Long Beach vs. Miss. State vs. Butler vs. Chaminade at Indiana UAB E Tennessee St East Carolina at Texas McNeese State UNLV at Virginia	1-3 0-0 0-0 1-1 0-0 2-2 0-1 0-1 0-3 0-0	0-0 0-0 0-0 0-0 0-0 0-0 0-0 0-0 0-0 0-0	0-0 0-0 0-0 0-0 0-0 0-0 0-0 2-2 2-2 0-0	2-2-4 0-1-1 0-0-0 0-2-2 0-1-1 1-2-3 1-1-2 2-0-2 0-0-0 DNP 4-1-5 DNP	1 0 0 0 1 0 1 1 0 0	2 0 0 2 0 4 0 2 2 2 0	1 0 0 1 0 0 0 0 0	0 0 0 0 0 0 1 0 0	0 0 0 0 0 0 1 1 0 0	0 0 0 0 0 2 0 0 0 0	7 6 1 6 4 7 9 5 4 0+
Gardner-Webb Florida Atlantic at Long Beach vs. Miss. State vs. Butler vs. Chaminade at Indiana UAB E Tennessee St East Carolina at Texas McNeese State UNLV at Virginia Miami	1-3 0-0 0-0 1-1 0-0 2-2 0-1 0-3 0-0 2-3	0-0 0-0 0-0 0-0 0-0 0-0 0-0 0-0 0-0 0-0	0-0 0-0 0-0 0-0 0-0 0-0 0-0 2-2 2-2 0-0	2-2-4 0-1-1 0-0-0 0-2-2 0-1-1 1-2-3 1-1-2 2-0-2 0-0-0 DNP 4-1-5 DNP DNP	1 0 0 0 1 0 1 1 0 0	2 0 0 2 0 4 0 2 2 0	1 0 0 1 0 0 0 0 0	0 0 0 0 0 0 0 1 0 0 0	0 0 0 0 0 0 0 1 1 0 0	0 0 0 0 0 2 0 0 0 0	7 6 1 6 4 7 9 5 4 0+
Gardner-Webb Florida Atlantic at Long Beach vs. Miss. State vs. Butler vs. Chaminade at Indiana UAB E Tennessee St East Carolina at Texas McNeese State UNLV at Virginia Miami at Fla. State	1-3 0-0 0-0 1-1 0-0 2-2 0-1 0-3 0-0 2-3	0-0 0-0 0-0 0-0 0-0 0-0 0-0 0-0 0-0 0-0	0-0 0-0 0-0 0-0 0-0 0-0 0-0 2-2 2-2 0-0	2-2-4 0-1-1 0-0-0 0-2-2 0-1-1 1-2-3 1-1-2 2-0-2 0-0-0 DNP 4-1-5 DNP 0-1-1 4-0-4	1 0 0 0 1 0 1 1 0 0	2 0 0 2 0 4 0 2 2 0 4	1 0 0 1 0 0 0 0 0 0	0 0 0 0 0 0 0 0 0 0 0 0	0 0 0 0 0 0 0 1 1 0 0	0 0 0 0 0 0 0 0 0 0	7 6 1 6 4 7 9 5 4 0+
Gardner-Webb Florida Atlantic at Long Beach vs. Miss. State vs. Butler vs. Chaminade at Indiana UAB E Tennessee St East Carolina at Texas McNeese State UNLV at Virginia Miami	1-3 0-0 0-0 1-1 0-0 2-2 0-1 0-3 0-0 2-3	0-0 0-0 0-0 0-0 0-0 0-0 0-0 0-0 0-0 0-0	0-0 0-0 0-0 0-0 0-0 0-0 0-0 2-2 2-2 0-0 0-0	2-2-4 0-1-1 0-0-0 0-2-2 0-1-1 1-2-3 1-1-2 2-0-2 0-0-0 DNP 4-1-5 DNP DNP	1 0 0 0 1 0 1 1 0 0	2 0 0 2 0 4 0 2 2 0	1 0 0 1 0 0 0 0 0	0 0 0 0 0 0 0 1 0 0 0	0 0 0 0 0 0 0 1 1 0 0	0 0 0 0 0 2 0 0 0 0	7 6 1 6 4 7 9 5 4 0+
Gardner-Webb Florida Atlantic at Long Beach vs. Miss. State vs. Butler vs. Chaminade at Indiana UAB E Tennessee St East Carolina at Texas McNeese State UNLV at Virginia Miami at Fla. State Maryland Georgia Tech at NC State	1-3 0-0 0-0 1-1 0-0 2-2 0-1 0-3 0-0 2-3 1-1 3-3 0-0 2-2 2-2	0-0 0-0 0-0 0-0 0-0 0-0 0-0 0-0 0-0 0-0	0-0 0-0 0-0 0-0 0-0 0-0 0-0 2-2 2-2 0-0 0-0	2-2-4 0-1-1 0-0-0 0-2-2 0-1-1 1-2-3 1-1-2 2-0-2 0-0-0 DNP 4-1-5 DNP 0-1-1 4-0-4 0-0-0 1-0-1	1 0 0 0 1 1 0 0 1 1 0 0 0	2 0 0 2 0 4 0 2 2 2 0 4 4 0 2 2 8 0 6 4 4 6 6 6 6 6 6 6 7	1 0 0 0 0 0 0 0 0 0 0	0 0 0 0 0 0 0 0 0 0 0 0 0	0 0 0 0 0 0 0 1 1 0 0 0	0 0 0 0 0 0 0 0 0 0 0	7 6 1 6 4 7 9 5 4 0+ 6 3 15 7 8
Gardner-Webb Florida Atlantic at Long Beach vs. Miss. State vs. Butler vs. Chaminade at Indiana UAB E Tennessee St East Carolina at Texas McNeese State UNLV at Virginia Miami at Fla. State Maryland Georgia Tech at NC State at Boston College	1-3 0-0 0-0 1-1 0-0 2-2 0-1 0-3 0-0 2-3 1-1 3-3 0-0 2-2 2-2 4-5	0-0 0-0 0-0 0-0 0-0 0-0 0-0 0-0 0-0 0-0	0-0 0-0 0-0 0-0 0-0 0-0 0-0 2-2 2-2 0-0 0-0	2-2-4 0-1-1 0-0-0 0-2-2 0-1-1 1-2-3 1-1-2 2-0-2 0-0-0 DNP 4-1-5 DNP 0-1-1 4-0-4 0-0-0 1-0-1 1-1-1-2	1 0 0 0 1 1 0 0 0 1 1 0 0 0 0	2 0 0 2 0 4 0 2 2 2 0 4 4 0 2 2 2 0 6 4 8 8 9 9 9 9 9 9 9 9 9 9 9 9 9 9 9 9 9	1 0 0 0 0 0 0 0 0 0 0	0 0 0 0 0 0 0 0 0 0 0 0 0 0 0 0 0 0 0	0 0 0 0 0 0 1 1 0 0 0	0 0 0 0 0 0 0 0 0 0 0 0 0 0 0 0 0 0 0	7 6 1 6 4 7 9 5 4 0+ 6 8 15 7 8 15 21
Gardner-Webb Florida Atlantic at Long Beach vs. Miss. State vs. Butler vs. Chaminade at Indiana UAB E Tennessee St East Carolina at Texas McNeese State UNLV at Virginia Miami at Fla. State Maryland Georgia Tech at NC State at Boston College Virginia Tech	1-3 0-0 0-0 1-1 0-0 2-2 0-1 0-1 0-3 0-0 2-3 1-1 3-3 0-0 2-2 2-2 4-5 1-2	0-0 0-0 0-0 0-0 0-0 0-0 0-0 0-0 0-0 0-0	0-0 0-0 0-0 0-0 0-0 0-0 0-0 2-2 2-2 0-0 0-0	2-2-4 0-1-1 0-0-0 0-2-2 0-1-1 1-2-3 1-1-2 2-0-2 0-0-0 DNP 4-1-5 DNP DNP 0-1-1 4-0-4 0-0-0 1-0-1 1-1-2 3-1-4 1-2-3	1 0 0 0 1 1 0 0 0 1 1 0 0 0 0 0 0 0 0 0	2 0 0 2 0 4 0 2 2 0 4 4 0 2 2 8 0 6 4 8 8 9 9 9 9 9 9 9 9 9 9 9 9 9 9 9 9 9	1 0 0 0 0 0 0 0 0 0 0 0 0 0 0 0 0 0 0 0	0 0 0 0 0 0 0 0 0 0 0 0 0 0 0 0 0 0 0	0 0 0 0 0 0 1 1 0 0 0	0 0 0 0 0 0 0 0 0 0 0 0 0 0 0 0 0 0 0	7 6 1 6 4 7 9 5 4 0+ 6 3 15 7 8 15 21 18
Gardner-Webb Florida Atlantic at Long Beach vs. Miss. State vs. Butler vs. Chaminade at Indiana UAB E Tennessee St East Carolina at Texas McNeese State UNLV at Virginia Miami at Fla. State Maryland Georgia Tech at NC State at Boston College Virginia Tech Wake Forest	1-3 0-0 0-0 1-1 0-0 2-2 0-1 0-1 0-3 0-0 2-3 1-1 3-3 0-0 2-2 2-2 4-5 1-2 2-3	0-0 0-0 0-0 0-0 0-0 0-0 0-0 0-0 0-0 0-0	0-0 0-0 0-0 0-0 0-0 0-0 0-0 2-2 2-2	2-2-4 0-1-1 0-0-0 0-2-2 0-1-1 1-2-3 1-1-2 0-0-0 DNP 4-1-5 DNP DNP 0-1-1 4-0-4 0-0-0 1-0-1 1-1-2 3-1-4 1-2-3 2-1-3	1 0 0 0 1 1 1 0 0 0 0 0 0 0 0 0 0 0 0 0	2 0 0 2 0 4 0 2 2 0 4 4 0 2 2 8 0 6 4 4 8 9 6 9 6 9 6 9 6 9 8	1 0 0 0 0 0 0 0 0 0 0 0 0 0 0 0 0 0 0 0	0 0 0 0 0 0 0 0 0 0 0 0 0 0 0 0 0 0 0	0 0 0 0 0 0 1 1 0 0 0 0 1 1 0 0 0 0 0 0	0 0 0 0 0 0 0 0 0 0 0 0 0 0 0 0 0 0 0	7 6 1 6 4 7 9 5 4 0+ 6 3 15 7 8 8 15 21 18
Gardner-Webb Florida Atlantic at Long Beach vs. Miss. State vs. Butler vs. Chaminade at Indiana UAB E Tennessee St East Carolina at Texas McNeese State UNLV at Virginia Miami at Fla. State Maryland Georgia Tech at NC State at Boston College Virginia Tech Wake Forest at Miami	1-3 0-0 0-0 1-1 0-0 0-2 2-2 0-1 0-1 0-3 0-0 2-3 2-3 0-0 2-2 2-2 2-2 4-5 1-2 2-3	0-0 0-0 0-0 0-0 0-0 0-0 0-0 0-0	0-0 0-0 0-0 0-0 0-0 0-0 0-0 2-2 2-2	2-2-4 0-1-1 0-0-0 0-2-2 0-1-1 1-2-3 1-1-2 2-0-2 0-0-0 DNP 4-1-5 DNP DNP 0-1-1 4-0-4 0-0-0 1-1-2 3-1-4 1-2-3 2-3-5	1 0 0 0 1 1 1 0 0 0 0 0 0 0 0 0 0 0 0 0	2 0 0 2 0 4 4 0 2 2 0 0 4 4 4 0 6 6 6 6 6 6 6 6 7 8 8 8 8 8 8 8 8 8 8 8	1 0 0 0 0 0 0 0 0 0 0 0 0 0 0 0 0 0 0 0	0 0 0 0 0 0 0 0 0 0 0 0 0 0 0 0 0 0 0	0 0 0 0 0 0 1 1 0 0 0 0 1 0 0 0 0 0 0 0	0 0 0 0 0 0 0 0 0 0 0 0 0 0 0 0 0 0 0	7 6 1 6 4 7 9 5 4 0+ 6 3 15 7 8 15 21 18 13
Gardner-Webb Florida Atlantic at Long Beach vs. Miss. State vs. Butler vs. Chaminade at Indiana UAB E Tennessee St East Carolina at Texas McNeese State UNLV at Virginia Miami at Fla. State Maryland Georgia Tech at NC State at Boston College Virginia Tech Wake Forest	1-3 0-0 0-0 1-1 1-1 0-0 2-2 0-1 0-3 0-0 2-3 1-1 3-3 0-0 1-1 2-2 2-2 4-5 1-2 2-2 2-2 0-1 0-0 0-0 0-0 0-0 0-0 0-0 0-0	0-0 0-0 0-0 0-0 0-0 0-0 0-0 0-0	0-0 0-0 0-0 0-0 0-0 0-0 0-0 0-0	2-2-4 0-1-1 0-0-0 0-2-2 0-1-1 1-2-3 1-1-2 0-0-0 DNP 4-1-5 DNP DNP 0-1-1 4-0-4 0-0-0 1-0-1 1-1-2 3-1-4 1-2-3 2-1-3	1 0 0 0 1 1 1 0 0 0 0 0 0 0 0 0 0 0 0 0	2 0 0 2 0 4 0 2 2 0 4 4 0 2 2 8 0 6 4 4 8 9 6 9 6 9 6 9 6 9 8	1 0 0 0 0 0 0 0 0 0 0 0 0 0 0 0 0 0 0 0	0 0 0 0 0 0 0 0 0 0 0 0 0 0 0 0 0 0 0	0 0 0 0 0 0 1 1 0 0 0 0 1 1 0 0 0 0 0 0	0 0 0 0 0 0 0 0 0 0 0 0 0 0 0 0 0 0 0	7 6 1 6 4 7 9 5 4 0+ 6 3 15 7 8 15 21 18 13 13
Gardner-Webb Florida Atlantic at Long Beach vs. Miss. State vs. Butler vs. Chaminade at Indiana UAB E Tennessee St East Carolina at Texas McNeese State UNLV at Virginia Miami at Fla. State Maryland Georgia Tech at NC State at Boston College Virginia Tech Wake Forest at Miami at Imami at Miami at Duke	1-3 0-0 0-0 1-1 0-0 0-2 2-2 0-1 0-1 0-3 0-0 2-3 2-3 0-0 2-2 2-2 2-2 4-5 1-2 2-3	0-0 0-0 0-0 0-0 0-0 0-0 0-0 0-0	0-0 0-0 0-0 0-0 0-0 0-0 0-0 2-2 2-2	2-2-4 0-1-1 0-0-0 0-2-2 0-1-1 1-2-3 1-1-2 2-0-2 0-0-0 DNP 4-1-5 DNP 0-1-1 4-0-4 0-0-0 1-0-1 1-1-2 3-1-4 1-2-3 2-1-3 2-3-5 0-0-0	1 0 0 0 1 1 0 0 1 1 0 0 0 0 0 1 1 0	2 0 0 2 2 4 0 2 2 2 0 4 4 0 0 4 8 8 8 2 4 4 0 6 6 6 6 6 6 6 6 6 7 8 8 8 8 8 8 8 8 8 8	1 0 0 0 0 0 0 0 0 0 0 0 0 0 0 0 0 0 0 0	0 0 0 0 0 0 0 0 0 0 0 0 0 0 0 0 0 0 0	0 0 0 0 0 0 0 1 1 0 0 0 0 0 0 0 0 0 0 0	0 0 0 0 0 0 0 0 0 0 0 0 0 0 0 0 0 0 0	7 6 1 6 4 7 9 5 4 0+ 6 3 15 7 8 15 21 18 13
Gardner-Webb Florida Atlantic at Long Beach vs. Miss. State vs. Butler vs. Chaminade at Indiana UAB E Tennessee St East Carolina at Texas McNeese State UNLV at Virginia Miami at Fla. State Maryland Georgia Tech at NC State at Boston College Virginia Tech Wake Forest at Miami at Duke Virginia at Georgia Tech NC State	1-3 0-0 0-0 0-0 1-1 1-1 0-0 2-2 0-1 0-3 0-0 2-3 1-1 3-3 0-0 2-2 2-2 4-5 1-2 2-3 2-2 0-0 0-0 0-0	0-0 0-0 0-0 0-0 0-0 0-0 0-0 0-0	0-0 0-0 0-0 0-0 0-0 0-0 0-0 2-2 2-2	2-2-4 0-1-1 0-0-0 0-2-2 0-1-1 1-2-3 1-1-2 2-0-2 0-0-0 DNP 0-1-1 4-0-4 0-0-0 1-0-1 1-1-2 3-1-4 1-2-3 2-1-3 2-3-5 0-0-0 0-1-1 0-1-1 0-1-1 0-1-1	1 0 0 0 1 1 0 0 0 1 1 1 0 0 0 0 2 1 1 2 2 2 1 1 1 1	2 0 0 2 0 4 0 2 2 0 0 4 4 0 0 2 2 0 0 0 6 6 6 6 6 6 6 6 7 0 0 0 0 0 0 0 0	1 0 0 0 0 0 0 0 0 0 0 0 0 0 0 0 0 0 0 0	0 0 0 0 0 0 0 0 0 0 0 0 0 0 0 0 0 0 0	0 0 0 0 0 0 1 1 0 0 0 1 0 0 0 0 0 0 0 0	0 0 0 0 0 0 0 0 0 0 0 0 0 0 0 0 0 0 0	7 6 1 6 4 7 9 5 4 0+ 6 3 15 7 8 15 21 11 13 13 4 8 7
Gardner-Webb Florida Atlantic at Long Beach vs. Miss. State vs. Butler vs. Chaminade at Indiana UAB E Tennessee St East Carolina at Texas McNeese State UNLV at Virginia Miami at Fla. State Maryland Georgia Tech at NC State at Boston College Virginia Tech Wake Forest at Miami at Duke Virginia at Georgia Tech NC State at Georgia Tech NC State at Georgia Tech	1-3 0-0 0-0 1-1 1-1 0-0 2-2 0-1 0-3 0-0 2-3 1-1 3-3 0-0 2-2 2-2 4-5 1-2 2-2 2-2 0-0 0-0 0-0 0-0 0-0 0	0-0 0-0 0-0 0-0 0-0 0-0 0-0 0-0 0-0 0-0	0-0 0-0 0-0 0-0 0-0 0-0 0-0 0-0	2-2-4 0-1-1 0-0-0 0-2-2 0-1-1 1-2-3 1-1-2 2-0-2 0-0-0 DNP 0-1-1 4-0-4 0-0-0 1-0-1 1-1-2 3-1-4 1-2-3 2-1-3 2-3-5 0-0-0 0-1-1 0-1-1 0-0-0 0-1-1 0-0-0 0-1-1 0-0-0 0-0-0 0-0-0	1 0 0 0 1 1 1 0 0 0 0 0 0 0 1 1 1 0	2 0 0 2 4 0 2 2 2 0 4 4 0 0 4 4 0 0 0 6 6 6 6 6 6 0 0 0 0	1 0 0 0 0 0 0 0 0 0 0 0 0 0 0 0 0 0 0 0	0 0 0 0 0 0 0 0 0 0 0 0 0 0 0 0 0 0 0	0 0 0 0 0 0 1 1 0 0 0 0 0 1 1 0 0 0 0 0	0 0 0 0 0 0 0 0 0 0 0 0 0 0 0 0 0 0 0	7 6 1 6 4 7 9 5 4 0+ 6 6 3 15 7 8 15 21 18 13 13 4 8 7 7
Gardner-Webb Florida Atlantic at Long Beach vs. Miss. State vs. Butler vs. Chaminade at Indiana UAB E Tennessee St East Carolina at Texas McNeese State UNLV at Virginia Miami at Fla. State Maryland Georgia Tech at NC State at Boston College Virginia Tech Wake Forest at Miami at Duke Virginia at Georgia Tech NC State at Clemson Fla. State	1-3 0-0 0-0 0-0 1-1 1-1 0-0 2-2 0-1 0-3 0-0 2-3 1-1 3-3 0-0 2-2 2-2 4-5 1-2 2-3 2-2 0-0 0-0 0-0	0-0 0-0 0-0 0-0 0-0 0-0 0-0 0-0	0-0 0-0 0-0 0-0 0-0 0-0 0-0 2-2 2-2	2-2-4 0-1-1 0-0-0 0-2-2 0-1-1 1-2-3 1-1-2 2-0-2 0-0-0 DNP 4-1-5 DNP 0-1-1 4-0-4 0-0-0 1-0-1 1-1-2 3-1-4 1-2-3 2-1-3 2-1-3 2-1-3 2-1-1 0-0-0 0-1-1 0-1-1 0-1-1 0-1-1	1 0 0 0 1 1 0 0 0 1 1 1 0 0 0 0 2 1 1 2 2 2 1 1 1 1	2 0 0 2 0 4 0 2 2 0 0 4 4 0 0 2 2 0 0 0 6 6 6 6 6 6 6 6 7 0 0 0 0 0 0 0 0	1 0 0 0 0 0 0 0 0 0 0 0 0 0 0 0 0 0 0 0	0 0 0 0 0 0 0 0 0 0 0 0 0 0 0 0 0 0 0	0 0 0 0 0 0 1 1 0 0 0 1 0 0 0 0 0 0 0 0	0 0 0 0 0 0 0 0 0 0 0 0 0 0 0 0 0 0 0	7 6 1 6 4 7 9 5 4 0+ 6 3 15 7 8 15 21 11 13 13 4 8 7
Gardner-Webb Florida Atlantic at Long Beach vs. Miss. State vs. Butler vs. Chaminade at Indiana UAB E Tennessee St East Carolina at Texas McNeese State UNLV at Virginia Miami at Fla. State Maryland Georgia Tech at NC State at Boston College Virginia Tech Wake Forest at Miami at Duke Virginia at Georgia Tech NC State at Clemson Fla. State at Maryland	1-3 0-0 0-0 1-1 1-1 0-0 2-2 0-1 0-3 0-0 2-3 1-1 3-3 0-0 2-2 2-2 4-5 1-2 2-3 2-2 0-0 0-0 0-0 0-0 0-0 0-0 0-0	0-0 0-0 0-0 0-0 0-0 0-0 0-0 0-0 0-0 0-0	0-0 0-0 0-0 0-0 0-0 0-0 0-0 0-0	2-2-4 0-1-1 0-0-0 0-2-2 0-1-1 1-2-3 1-1-2 2-0-0 DNP 4-1-5 DNP DNP 0-1-1 4-0-4 0-0-0 1-0-1 1-1-2 3-1-4 1-2-3 2-1-3 2-3-5 0-0-0 0-1-1 0-1-1 0-1-1 DNP	1 0 0 0 1 1 1 0 0 0 0 0 0 0 0 1 1 1 0	2 0 0 2 2 0 4 0 2 2 2 2 3 8 0 0 6 4 4 0 0 0 0 0 0 0 0 0 0 0 0 0 0 0	1 0 0 0 0 0 0 0 0 0 0 0 0 0 0 0 0 0 0 0	0 0 0 0 0 0 0 0 0 0 0 0 0 0 0 0 0 0 0	0 0 0 0 0 0 1 1 0 0 0 1 0 0 0 0 1 0	0 0 0 0 0 0 0 0 0 0 0 0 0 0 0 0 0 0 0	7 6 1 6 4 7 9 5 4 0+ 6 8 15 7 8 15 21 18 13 13 4 4 7 7 8 15 15 15 15 15 15 15 15 15 15 15 15 15
Gardner-Webb Florida Atlantic at Long Beach vs. Miss. State vs. Butler vs. Chaminade at Indiana UAB E Tennessee St East Carolina at Texas McNeese State UNLV at Virginia Miami at Fla. State Maryland Georgia Tech at NC State at Boston College Virginia Tech Wake Forest at Miami at Duke Virginia at Georgia Tech NC State at Georgia Tech State At Miami At Ouke State At Georgia Tech NC State At Clemson Fla. State At Maryland Duke	1-3 0-0 0-0 0-0 1-1 0-0 2-2 0-1 0-3 0-0 2-3 2-3 2-2 4-5 1-2 2-2 0-0 0-0 0-0 0-0 0-0	0-0 0-0 0-0 0-0 0-0 0-0 0-0 0-0 0-0 0-0	0-0 0-0 0-0 0-0 0-0 0-0 0-0 2-2 2-2	2-2-4 0-1-1 0-0-0 0-2-2 0-1-1 1-2-3 1-1-2 2-0-2 0-0-0 DNP 4-1-5 DNP 0-1-1 4-0-4 0-0-0 1-0-1 1-1-2 3-1-4 1-2-3 2-1-3 2-3-5 0-0-0 0-1-1 0-1-1 0-0-0 0-0-0 1-1-2 DNP	1 0 0 0 1 1 0 0 0 0 0 0 0 2 2 1 1 1 0 0 0 0	2 0 0 2 0 4 0 2 2 0 0 4 4 0 0 2 2 0 0 0 0	1 0 0 0 0 0 0 0 0 0 0 0 0 0 0 0 0 0 0 0	0 0 0 0 0 0 0 0 0 0 0 0 0 0 0 0 0 0 0	0 0 0 0 0 0 1 1 0 0 0 1 0 0 0 0 1 0	0 0 0 0 0 0 0 0 0 0 0 0 0 0 0 0 0 0 0	7 6 1 6 4 7 9 5 4 0+ 6 8 15 7 8 15 21 18 13 13 4 8 7 7 6 6
Gardner-Webb Florida Atlantic at Long Beach vs. Miss. State vs. Butler vs. Chaminade at Indiana UAB E Tennessee St East Carolina at Texas McNeese State UNILV at Virginia Miami at Fla. State Maryland Georgia Tech at NC State at Boston College Virginia Tech Wake Forest at Miami at Duke Virginia at Georgia Tech NC State at Georgia Tech Nami st Duke Virginia at Clemson Fla. State at Clemson Fla. State at Maryland Duke vs. FSU (ACC)	1-3 0-0 0-0 1-1 1-1 0-0 2-2 0-1 0-3 0-0 2-3 2-3 1-1 3-3 0-0 2-2 2-2 4-5 1-2 2-2 2-2 2-2 0-0 0-0 0-0 0-0 0	0-0 0-0 0-0 0-0 0-0 0-0 0-0 0-0 0-0 0-0	0-0 0-0 0-0 0-0 0-0 0-0 0-0 0-0	2-2-4 0-1-1 0-0-0 0-2-2 0-1-1 1-2-3 1-1-2 2-0-2 0-0-0 DNP 4-1-5 DNP 0-1-1 4-0-4 0-0-0 1-0-1 1-1-2 3-1-4 1-2-3 2-3-5 0-0-0 0-1-1 0-1-1 0-1-1 0-1-2 DNP 0-1-2 DNP	1 0 0 0 1 1 0 0 0 0 0 0 0 2 2 2 2 1 1 1 0 0 0 0	2 0 0 2 2 0 4 0 2 2 2 0 0 4 4 0 0 2 2 2 0 0 0 6 6 6 6 0 0 0 0 0 0 0 0	1 0 0 0 0 0 0 0 0 0 0 0 0 0 0 0 0 0 0 0	0 0 0 0 0 0 0 0 0 0 0 0 0 0 0 0 0 0 0	0 0 0 0 0 0 0 1 1 0 0 0 0 0 0 0 0 0 0 0	0 0 0 0 0 0 0 0 0 0 0 0 0 0 0 0 0 0 0	7 6 1 6 4 7 9 5 4 0+ 6 8 15 7 8 15 21 18 13 13 4 8 7 7 6
Gardner-Webb Florida Atlantic at Long Beach vs. Miss. State vs. Butler vs. Chaminade at Indiana UAB E Tennessee St East Carolina at Texas McNeese State UNLV at Virginia Miami at Fla. State Maryland Georgia Tech at NC State at Boston College Virginia Tech Wake Forest at Miami at Duke Virginia at Georgia Tech The College Virginia at Georgia Tech State at Maryland The College Virginia at Georgia Tech NC State at Clemson Fla. State at Clemson Fla. State at Maryland Duke vs. FSU (ACC) vs. Maryland (ACC)	1-3 0-0 0-0 1-1 1-1 0-0 2-2 0-1 0-3 0-0 2-3 1-1 3-3 0-0 2-2 2-2 2-2 4-5 1-2 2-3 2-2 2-3 1-1 1-1 1-1 1-1 1-1 1-1 1-1 1	0-0 0-0 0-0 0-0 0-0 0-0 0-0 0-0 0-0 0-0	0-0 0-0 0-0 0-0 0-0 0-0 0-0 2-2 2-2	2-2-4 0-1-1 0-0-0 0-2-2 0-1-1 1-2-3 1-1-2 2-0-2 0-0-0 DNP 4-1-5 DNP 0-1-1 4-0-4 0-0-0 1-1-2 3-1-4 1-2-3 2-1-3 2-1-3 1-1-2 3-1-4 1-2-3 2-1-3 0-0-0 0-1-1 0-1-1 0-1-1 0-1-0 0-0-0 1-1-2 DNP 0-0-0 1-1-2 DNP	1 0 0 0 1 1 0 0 0 0 0 0 0 2 2 1 1 1 0 0 0 0	2 0 0 2 0 4 0 2 2 0 0 4 4 0 0 2 2 0 0 0 0	1 0 0 0 0 0 0 0 0 0 0 0 0 0 0 0 0 0 0 0	0 0 0 0 0 0 0 0 0 0 0 0 0 0 0 0 0 0 0	0 0 0 0 0 0 1 1 0 0 0 1 0 0 0 0 1 0	0 0 0 0 0 0 0 0 0 0 0 0 0 0 0 0 0 0 0	7 6 1 6 4 7 9 5 4 0+ 6 8 15 7 8 15 21 18 13 13 4 8 7 7 6 6
Gardner-Webb Florida Atlantic at Long Beach vs. Miss. State vs. Butler vs. Chaminade at Indiana UAB E Tennessee St East Carolina at Texas McNeese State UNILV at Virginia Miami at Fla. State Maryland Georgia Tech at NC State at Boston College Virginia Tech Wake Forest at Miami at Duke Virginia at Georgia Tech NC State at Georgia Tech Nami st Duke Virginia at Clemson Fla. State at Clemson Fla. State at Maryland Duke vs. FSU (ACC)	1-3 0-0 0-0 1-1 1-1 0-0 2-2 0-1 0-1 3-3 0-0 2-2 2-3 1-1 3-3 0-0 2-2 2-2 4-5 1-2 2-2 2-3 1-1 0-0 0-0 0-0 0-0 0-0 0-0 0-0	0-0 0-0 0-0 0-0 0-0 0-0 0-0 0-0 0-0 0-0	0-0 0-0 0-0 0-0 0-0 0-0 0-0 0-0	2-2-4 0-1-1 0-0-0 0-2-2 0-1-1 1-2-3 1-1-2 2-0-2 0-0-0 DNP 4-1-5 DNP 0-1-1 4-0-4 0-0-0 1-0-1 1-1-2 3-1-4 1-2-3 2-3-5 0-0-0 0-1-1 0-1-1 0-1-1 0-1-2 DNP 0-1-2 DNP	1 0 0 0 1 1 0 0 0 0 0 0 0 0 2 2 1 1 1 0 0 0 0	2 0 0 4 0 2 2 0 4 4 0 2 2 0 0 4 4 0 0 0 6 6 6 6 7 0 0 0 0 0 0 0 0 0 0 0 0	1 0 0 0 0 0 0 0 0 0 0 0 0 0 0 0 0 0 0 0	0 0 0 0 0 0 0 0 0 0 0 0 0 0 0 0 0 0 0	0 0 0 0 0 0 0 1 1 0 0 0 0 0 0 0 0 0 0 0	0 0 0 0 0 0 0 0 0 0 0 0 0 0 0 0 0 0 0	7 6 1 6 4 7 9 5 4 0+ 6 8 15 7 8 15 21 18 13 4 8 7 4 7 6 6
Gardner-Webb Florida Atlantic at Long Beach vs. Miss. State vs. Butler vs. Chaminade at Indiana UAB E Tennessee St East Carolina at Texas McNeese State UNLV at Virginia Miami at Fla. State Maryland Georgia Tech at NC State at Boston College Virginia Tech Wake Forest at Miami at Duke Virginia at Georgia Tech nc State at Miami at Duke Virginia at Georgia Tech NC State at Clemson Fla. State at Maryland Duke vs. FSU (ACC) vs. Maryland (ACC) vs. Miami (ACC)	1-3 0-0 0-0 1-1 1-1 0-0 2-2 0-1 0-1 3-3 0-0 2-2 2-3 1-1 3-3 0-0 2-2 2-2 4-5 1-2 2-2 2-3 1-1 0-0 0-0 0-0 0-0 0-0 0-0 0-0	0-0 0-0 0-0 0-0 0-0 0-0 0-0 0-0 0-0 0-0	0-0 0-0 0-0 0-0 0-0 0-0 0-0 0-0	2-2-4 0-1-1 0-0-0 0-2-2 0-1-1 1-2-3 1-1-2 2-0-2 0-0-0 DNP 4-1-5 DNP 0-1-1 4-0-4 0-0-0 1-0-1 1-1-2 3-1-4 1-2-3 2-1-3 2-3-5 0-0-0 0-1-1 0-1-1 0-1-1 0-1-2 DNP 0-0-0 1-1-2 DNP	1 0 0 0 1 1 0 0 0 0 1 1 1 0 0 0 0 0 0 0	2 0 0 2 2 4 0 0 2 2 2 2 8 0 0 6 6 4 4 0 0 0 0 0 0 0 0 0 0 0 0 0 0	1 0 0 0 0 0 0 0 0 0 0 0 0 0 0 0 0 0 0 0	0 0 0 0 0 0 0 0 0 0 0 0 0 0 0 0 0 0 0	0 0 0 0 0 0 0 1 1 0 0 0 0 0 0 0 0 0 0 0	0 0 0 0 0 0 0 0 0 0 0 0 0 0 0 0 0 0 0	7 6 1 6 4 7 9 5 4 0+ 6 8 15 21 18 13 4 8 7 4 7 6

Simmons' Career Highs (Entering the 2013-14 Season)

Points: 8 at Florida State (1/12/13), at Boston College (1/29/13); Field Goals: 4 at Boston College (1/29/13); Free Throws: 2 several times; Rebounds: 5 vs. McNeese State (12/22/12); Assists: 2 at Miami (2/9/13); Blocks: 1 several times Steals: 2 vs. Chaminade (11/21/12)



JOEL JAMES



A big, physical forward who continues to develop his skills despite getting a late start on the hardwood • Did not play organized basketball until his sophomore year of high school • Switched to uniform No. 42 in the summer of 2013 • Shed 60 pounds during his senior year of high school as he improved on the court.

FRESHMAN SEASON (2012-13)

Played in 30 games and made three starts • Averaged 2.3 points and 2.4 rebounds • Made 30 of 58 shots from the floor (.517) • Grabbed five or more rebounds in six games • Scored 24 points in ACC regular-season play • Didn't dress out for three games due to a concussion he suffered against Wake Forest on Feb. 5th.

Scored six points and had four rebounds and two steals in college debut against Gardner-Webb •

Season high 11 points and eight boards against Florida Atlantic · Grabbed a season high nine rebounds in road win at Long Beach • Made his first of three starts against UAB on Dec. 1st • Scored four points in win over Maryland, making two field goals for the first time since Dec. 8th • Had four points and blocked two shots in home win over Georgia Tech • Scored eight points at NC State, his highest scoring output since he had 11 in the second game of the season • Pulled down an ACC-high five rebounds against Wake Forest.

PREP

Played for coach Fred Ross at William T. Dwyer High School in Palm Beach Gardens, Fla. • Averaged 15 points, 12.5 rebounds and 2.3 blocked shots per game and shot 63 percent from the floor as a senior • Played in the All-American Championship post-season all-star game in New Orleans • Attended the U.S. U-18 national team training camp in Colorado Springs in June 2012 • Won a state championship as a junior • Did not play organized basketball until his sophomore year.

PERSONAL

Joel Njonjo James is the son of Cassandra Brown • Born on Jan. 22, 1994, in West Palm Beach, Fla. • Majoring in history.

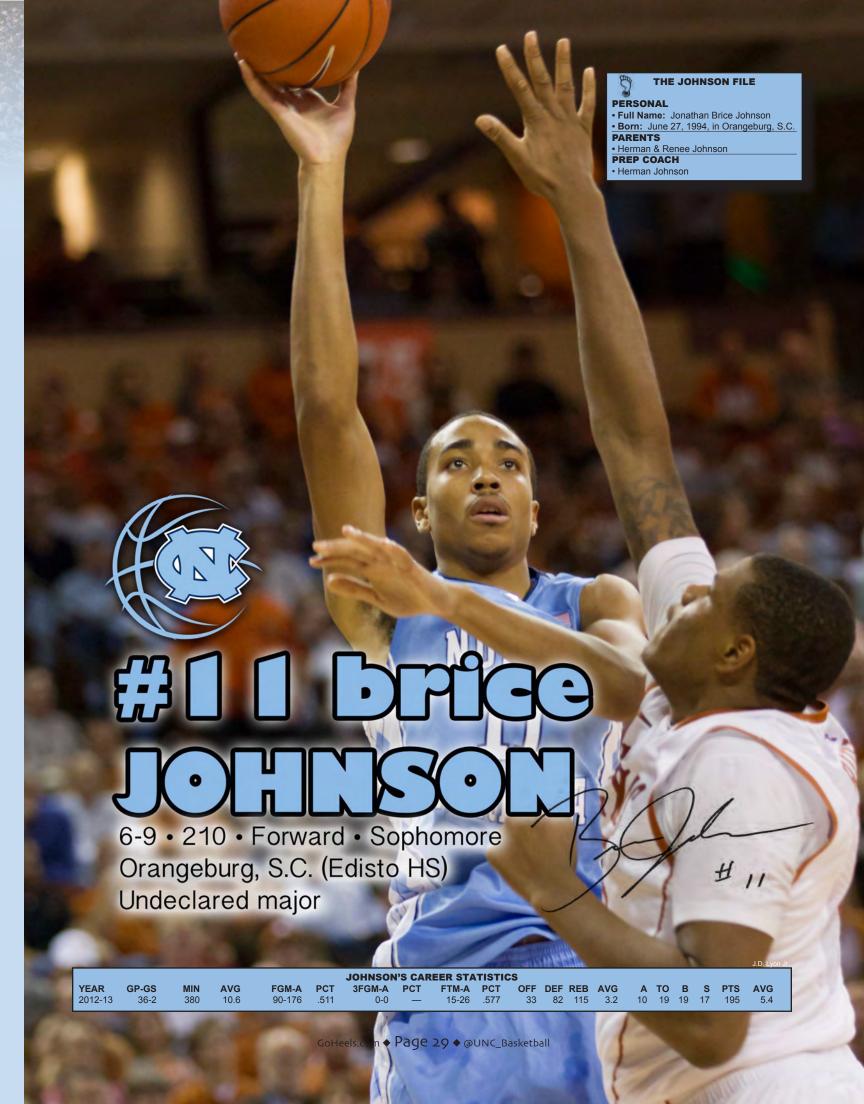




2012-13	FG	3FG	FT	REB	PF	PTS	Α	то	В	s	MP
Gardner-Webb	3-3	0-0	0-0	2-2-4	4	6	0	4	0	2	28
Florida Atlantic	4-5	0-0	3-6	4-4-8	2	11	1	2	0	1	18
at Long Beach	1-4	0-0	1-2	4-5-9	3	3	1	0	2	0	22
vs. Miss. State	1-3	0-0	0-0	2-5-7	3	2	0	0	2	1	19
vs. Butler	1-1	0-0	0-0	0-1-1	0	2	0	1	0	0	11
vs. Chaminade	1-1	0-0	2-2	2-4-6	2	4	0	1	1	1	17
at Indiana	1-4	0-0	0-1	0-2-2	1	2	0	1	0	0	16
UAB*	1-3	0-0	0-0	2-1-3	0	2	1	1	1	0	12
E Tennessee St*	2-3	0-0	1-1	0-2-2	2	5	1	1	1	1	20
East Carolina	1-4	0-0	0-0	0-1-1	0	2	0	0	0	0	8
at Texas*	0-0	0-0	0-0	1-0-1	0	0	0	4	1	0	7
McNeese State	1-1	0-0	2-2	2-3-5	2	4	0	0	0	0	10
UNLV	0-1	0-0	0-0	0-0-0	2	0	0	2	0	0	3
at Virginia	0-1	0-0	0-2	0-4-4	1	0	0	2	0	0	9
Miami	1-1	0-0	0-0	0-1-1	0	2	0	0	0	0	4
at Fla. State	0-1	0-0	0-0	0-1-1	3	0	0	0	0	0	4
Maryland	2-5	0-0	0-0	1-0-1	1	4	0	0	0	0	_11_
Georgia Tech	2-3	0-0	0-0	1-0-1	0	4	1	0	2	1	10
at NC State	4-5	0-0	0-0	1-1-2	1	8	0	0	0	0	12
at Boston College	0-0	0-0	0-0	0-0-0	0	0	0	0	0	0	2
Virginia Tech	0-1	0-0	0-0	1-2-3	0	0	0	0	0	0	6
Wake Forest	1-3	0-0	0-0	1-4-5	2	2	0	2	0	1	15
at Miami	0-1	0-0	0-0	0-0-0	2	0	0	2	0	0	9
at Duke				NP – con							
Virginia				NP – con							
at Georgia Tech			DI	NP – con	cuss	ion					
NC State				DNP							
at Clemson	0-0	0-0	0-0	0-0-0	0	0	0	1	0	0	<u>2</u> 4
Fla. State	1-1	0-0	0-0	0-0-0	1	2	0	0	0	0	4
at Maryland				DNP							
Duke	1-1	0-0	0-0	1-1-2	2	2	0	0	0	0	4
vs. FSU (ACC)	0-0	0-0	0-0	0-0-0	1	0	0	0	0	0	2
vs. Maryland	1-1	0-0	0-0	1-1-2	0	2	0	0	0	0	4
vs. Miami	0-0	0-0	0-0	1-0-1	0	0	0	0	0	0	5
vs. Villanova (NCAA				DNP							
vs. Kansas	0-0	0-0	0-0	0-0-0	0	0	0	0	0	0	1

James' Career Highs (Entering the 2013-14 Season)

Points: 11 vs. Florida Atlantic (11/11//12); Field Goals: 4 vs. Florida Atlantic (11/11/12); Free Throws: 3 vs. Florida Atlantic (11/11/12); Offensive Rebounds: 4 vs. Florida Atlantic (11/11/12), at Long Beach (11/16/12); Rebounds: 9 at Long Beach State (11/16/12); Assists: 1 several times; Turnovers: 4 vs. Gardner-Webb (11/9/12), at Texas (12/19/12); Blocks: 2 several times; Steals: 2 vs. Gardner-Webb (11/9/12)



BRICE JOHNSON



Sophomore forward who showed athleticism and scoring ability last season • Has worked hard in the weight room to bulk up, adding nearly 20 pounds since enrolling at Carolina.

FRESHMAN SEASON (2012-13)

Played in all 36 games • One of four players to appear in all 36 games • Averaged 5.4 points • Was the fourth-leading rebounder on the team with 3.2 per game • Scored in double figures nine times, but not in the last 21 games • Converted

a team-high 51.1 percent from the floor, earning him the Brad Daugherty Award • Was second on the team with 19 blocked shots • Averaged 4.1 points and 2.6 boards in ACC regular season play.

Played effectively in win over Virginia with six points and four rebounds and a steal in 11 minutes
• Scored in double figures in one ACC game (10 against Miami at home).

Made 6 of 8 shots for 12 points and added three offensive rebounds and three steals in win over UNLV • Had 12 points, eight rebounds and two assists against East Tennessee State • Scored eight of his 10 points in the first half at Indiana • Season-high 16 points on 7 of 8 shooting from the floor in his first start against Chaminade • Scored eight of his 10 points at Long Beach in the first half, also grabbing a season-high eight rebounds • Netted 12 points in 12 minutes against Florida Atlantic.

PREP

Won Gatorade South Carolina Boys Basketball Player of the Year honors as a junior and senior • Parade All-America • Averaged 25.4 points, 14.3 rebounds, 8.3 blocks and three assists per game as a senior • Led Edisto to a 15-5 record and the second round of the Class 2-A Tournament • Averaged 23 points, 15 rebounds and five blocks in 2011 • Played for his dad at Edisto High School in Cordova, S.C. • Played in the Jordan Brand Classic • Two-time state champion in the high jump • Also played one year as a wide receiver • Member of the National Honor Society and Fellowship of Christian Athletes.

PERSONAL

Born Jonathan Brice Johnson on June 27, 1994, in Orangeburg, S.C. • Son of Herman and Renee Johnson • Has yet to declare a major.



		2012-13	FG	3FG	FT	REB	PF	PTS	Α	TO	В	S	MP
		Gardner-Webb	3-6	0-0	0-0	1-4-5	0	6	1	0	0	0	12
		Florida Atlantic	5-9	0-0	2-3	3-1-4	3	12	1	1	0	0	12
		at Long Beach	5-8	0-0	0-0	2-6-8	2	10	0	0	1	1	13
		vs. Miss. State	1-6	0-0	0-0	2-6-8	1	2	0	0	2	0	14
41		vs. Butler	3-3	0-0	0-0	0-1-1	2	6	0	1	0	1	12
		vs. Chaminade*	7-8	0-0	2-3	1-3-4	0	16	0	1	2	2	19
		at Indiana	5-7	0-0	0-0	0-2-2	2	10	0	2	1	0	16
		UAB	5-7	0-0	1-2	1-5-6	1	11	0	2	2	0	14
Ä		E Tennessee St	6-8	0-0	0-0	0-8-8	2	12	2	1	0	1	15
		East Carolina*	2-4	0-0	1-2	0-4-4	3	5	0	0	1	0	15
M		at Texas	2-3	0-0	0-0	0-2-2	1	4	0	0	0	0	6
А			5-10	0-0	0-0	3-4-7	1	10	0	0	1	1	14
		UNLV	6-8	0-0	0-2	3-1-4	3	12	0	2	0	3	15
		at Virginia	1-2	0-0	0-0	1-1-2	1	2	1	1	1	1	10
		Miami	5-8	0-0	0-1	2-1-3	2	10	1	1	1	1	18
		at Fla. State	2-5	0-0	0-0	0-1-1	3	4	0	2	0	0	11
		Maryland	1-6	0-0	0-0	1-1-2	1	2	0	0	1	0	8
		Georgia Tech	1-5	0-0	2-2	0-5-5	0	4	2	0	1	0	13
		at NC State	3-8	0-0	0-0	3-1-4	2	6	0	0	1	0	10
		at Boston College	3-4	0-0	0-0	1-2-3	3	6	0	1	1	0	11_
		Virginia Tech	2-5	0-0	1-1	2-4-6	1	5	1	0	0	0	11
1		Wake Forest	3-6	0-0	0-0	0-4-4	3	6	0	0	0	0	14
1		at Miami	3-8	0-0	2-2	2-1-3	2	8	0	0	0	1	13
		at Duke	0-2	0-0	0-0	0-1-1	0	0	0	1	0	0	4
		Virginia	3-4	0-0	0-0	1-3-4	1	6	0	0	0	1	11
Æ		at Georgia Tech	1-2	0-0	0-0	0-2-2	2	2	1	0	0	0	7
4		NC State	2-4	0-0	0-0	0-1-1	2	4	0	0	1	0	7
		at Clemson	0-2	0-0	2-4	0-0-0	1	2	0	0	0	0	8
		Fla. State	1-2	0-0	0-0	0-1-1	1	2	0	0	1	0	8
		at Maryland	1-3	0-0	2-2	2-1-3	0	4	0	0	0	1	7
10		Duke	0-2	0-0	0-2	2-0-2	2	0	0	1	0	0	8
А		vs. FSU (ACC)	0-2	0-0	0-0	0-2-2	2	0	0	0	1	1	8
		vs. Maryland	1-3	0-0	0-0	0-1-1	3	2	0	1	0	2	4
l į		vs. Miami	0-1	0-0	0-0	0-0-0	1	0	0	0	0	0	2
-		vs. Villanova (NCAA)	1-2	0-0	0-0	0-1-1	0	2	0	1	0	0	4
		vs. Kansas	1-3	0-0	0-0	0-1-1	2	2	0	0	0	0	6



Points: 16 vs. Chaminade (11/21/12); Field Goals: 7 vs. Chaminade (11/21/12); Free Throws: 2 vs. Florida Atlantic (11/11/12), Chaminade (11/21/12); Offensive Rebounds: 3 several times; Rebounds: 8 at Long Beach (11/16/12), vs. Missispipi State (11/19/12); Assists: 2 vs. East Tennessee State (12/8/12), vs. Georgia Tech (1/23/13); Turnovers: 2 several times; Blocks: 2 on three occasions; Steals: 3 vs. UNLV (12/29/12)





MARCUS PAIGE



Returning starter at point guard · Earned ACC All-Freshman and Freshman All-America honors last season • Also a top scholar-athlete who earned a spot on the All-ACC Academic Team as a freshman • Is left-handed.

FRESHMAN SEASON (2012-13)

Named to the ACC's All-Academic team and both the coaches' and media All-Freshman teams . Named to the Kyle Macy Freshman All-America team • Won the team's scholar-athlete award and the George Lynch Award as UNC's best defender • Averaged 8.2 points and 4.6 assists • Fourthleading UNC scorer • Started 34 games at the point • Had 161 assists and 86 turnovers • Third in the ACC in assists per game and sixth in assist-error ratio and steals • More assists than turnovers in 25 games, including 16 of the last 20 • Made 20 of 45 (.444) threepointers in the last 12 games after making 12 of 43 in the first 11 ACC games (.279) • Averaged 10.4 points in the last 12 games.

Connected on multiple threes in 14 games with a high of four against Virginia Tech • Was 51 for 61 from the free throw line for a team-high percentage of .836 • Led the team with eight defensive player-ofthe-game honors • Second on the team with 48 steals • Led all ACC freshmen in assists • Scored in double figures 11 times • Seasonhigh 19 points against Virginia Tech and 10 assists against Florida State in the ACC Tournament.

2013 NCAA Tournament

Made a season-high five steals against Kansas . Scored nine of his 14 points against Villanova in the second half, including seven straight UNC points from the 3:20 to 1:36 mark.

2013 ACC Tournament

Earned second-team A11-Tournament honors • Averaged 11.3 points and 5.7 assists, made 12 of 20 from the floor (60 percent) and 5 of 11 from three-point range (.455) • Scored 17 points and had five assists in championship game vs. Miami • Scored all eight of his points in semifinal against Maryland in the second half, including five in the final 2:50 • Set a personal best with 10 assists and scored nine points against Florida State • Won UNC's defensive player of the game honors for the fourth time in as many games.

2012-13 Regular Season

three three-pointers, including a key shot late in the game, and was UNC's defensive player of the game in the win at Maryland • Outstanding in win over NC State, scoring 14 points (all in the second half) with eight assists, no turnovers and three steals • Made three three-pointers and totaled 17 points in win over Virginia • Scored a season-high 19 points, handed out five assists and tied his season-high with five rebounds in the overtime win over Virginia Tech • Made a seasonhigh four three-pointers, the fourth of which came with 3:00 to play in overtime and gave Carolina a 62-58 lead, its first two possession lead • Scored eight of UNC's 17 points in overtime as he out-scored the Hokies, 8-5, in the extra period • Handed out six assists with just one turnover at Boston College and hit a key three-pointer late in the game • Had six assists and no turnovers in home win over Maryland • Carolina's top defensive player in the win at Florida State and added eight points, four assists and two steals • Hit a pair of first-half threes at FSU, then made two key plays late in the 77-72 win • With UNC leading 75-72, he stole the ball from Terrance Shannon after Shannon had swiped the ball from UNC and went in for a layup with 55 seconds to play • He later hit both ends of a one-and-one with 11 seconds to play to provide the final points of the game.

Became the eighth freshman





MARCUS PAIGE

MARCUS PAIGE 2012-13 SEASON IN REVIEW

by Adam Lucas, GoHeels.com

Season in a sentence: Marcus Paige showed progress as the season advanced, leading to optimism about a breakout sophomore year.

Season highlights: Paige was a member of both the coaches' and media All-Freshman teams, honors he paired with a selection to the ACC All-Academic team. After being challenged by Roy Williams midway through the year, Paige also made significant strides with his defense, and eventually earned the George Lynch award as the team's best defender. The Iowa native began to find his shooting stroke at midseason, playing particularly well against Virginia Tech and in the second meeting vs. both Virginia and NC State.

Against the ACC: Watching Paige last year, you got the sense that he was improving as the year progressed. The numbers support that theory. His per-40 numbers went to 10.1 points and 6.1 assists against ACC competition. He also showed improvement the second time he faced an opponent. In the ACC opener against Virginia, he had just two points and two assists to go with two turnovers. Later, at home against the Cavaliers, he tallied 17 points and three assists. He had four assists in the first meeting with Florida State, then more than doubled his output to nine assists the second time. But the most dramatic improvement came in the above-mentioned game against NC State.

Another positive indicator on Paige's potential: his assist-turnover ratio was actually better in a dozen games against NCAA Tournament teams (2:1) than it was overall.

Postseason: Paige played well in the ACC Tournament, particularly in the semifinals against Maryland. He was solid in his two NCAA Tournament games, scoring 14 points against Villanova and nine against Kansas. However, the nine points against the Jayhawks did come on just 3-of-10 shooting, and he had more turnovers (four) than assists (three) in that game.

Areas of improvement: Paige needed to add weight, and he has, going from 157 pounds last year to 175 in the 2013-14 preseason.

One of the next steps in Paige's progress will be controlling a game on the road the same way that he does at home. His shooting and assist/turnover numbers both were much better at home than on the road in 2012-13.

point guard to start his first game at Carolina (Phil Ford, Kenny Smith, Ed Cota, Adam Boone, Raymond Felton, Quentin Thomas and Bobby Frasor).

PREP

Played for coach Chris Robertson at Linn-Mar High School in his hometown of Marion, Iowa • Parade All-America • Played in the McDonald's All-Star Game (had seven assists) • Invited to play in the Jordan Brand Classic and Nike Hoop Summit but was unable to play due to a stress fracture in his left foot • Averaged 28.1 points as a senior, leading a young team to a 20-6 record and the semifinals of the state tournament • Set the school's career scoring record • Scored a personal-best 49 points against CR Kennedy in the state playoffs • Also had a 46-point game against CR Prairie • As a junior, he averaged 17.7 points and led Linn-Mar to an undefeated season and the 2011 4-A state championship • Earned both allstate and state tournament honors in three different seasons • Member of the honor roll in all four years • Graduated with better than a 4.0 grade point average.

PERSONAL

Marcus Taylor Paige is the son of Ellis & Sherryl Paige • His sister is a senior on the basketball team at the University of Wisconsin • Born on Sept. 11, 1993, in Cedar Rapids, Iowa • Has yet to declare a major.



2012-13	FG	3FG	FT	REB	PF	PTS	Α	то	В	s	MP
Gardner-Webb*	3-9	0-2	0-0	1-2-3	0	6	0	4	0	2	28
Florida Atlantic*	1-8	0-4	0-0	0-4-4	0	2	6	3	0	0	25
at Long Beach*	6-10	3-6	0-0	0-2-2	2	15	4	5	0	2	29
vs. Miss. State*	1-7	0-3	0-0	0-2-2	0	2	3	3	0	2	19
vs. Butler*	5-10	2-5	1-1	0-1-1	2	13	5	2	0	1	27
vs. Chaminade*	2-4	2-4	0-0	0-1-1	2	6	2	2	0	1	16
at Indiana*	5-11	1-2	0-0	1-2-3	3	11	3	2	0	1	29
UAB	DNP – strained left shoulder										
E Tennessee St*	1-5	1-5	0-0	0-3-3	2	3	7	2	0	1	21
East Carolina*	2-6	1-2	1-2	0-2-2	2	6	4	2	0	1	25
at Texas*	2-8	1-6	2-2	0-0-0	5	7	5	3	0	1	28
McNeese State*	2-2	2-2	0-0	0-0-0	2	6	9	0	0	1	25
UNLV*	3-9	0-2	6-8	1-3-4	3	12	4	2	0	1	34
at Virginia*	1-7	0-3	0-0	0-3-3	2	2	2	2	0	0	28
Miami*	4-7	2-3	0-0	0-5-5	4	10	5	3	0	0	33
at Fla. State*	2-9	2-4	2-2	0-3-3	0	8	4	5	0	2	28
Maryland*	1-7	0-4	0-0	0-3-3	0	2	6	0	0	1	32
Georgia Tech*	1-6	1-2	0-0	0-4-4	0	3	6	3	0	1	27
at NC State*	2-11	1-5	2-2	0-2-2	2	7	4	3	1	0	29
at Boston College*	2-6	1-3	3-3	1-3-4	1	8	6	1	0	0	32
Virginia Tech*	6-14	4-10	3-4	1-4-5	3	19	5	2	0	1	39
Wake Forest*	3-6	1-3	0-1	0-6-6	0	7	4	4	0	0	25
at Miami*	1-9	0-5	0-0	0-3-3	2	2	4	0	0	2	31
at Duke*	2-9	0-1	0-0	2-3-5	3	4	1	1	1	2	30
Virginia*	4-9	3-5	6-6	1-3-4	0	17	3	2	0	2	30
at Georgia Tech*	0-4	0-3	8-8	0-1-1	0	8	5	2	0	4	30
NC State*	4-10	2-4	4-5	0-3-3	1	14	8	0	0	3	31
at Clemson*	4-6	2-3	0-0	0-1-1	3	10	4	2	0	0	32
Fla. State*	2-5	1-1	1-2	0-3-3	1	6	9	3	0	2	34
at Maryland*	3-7	3-7	0-0	0-3-3	2	9	3	8	1	2	33
Duke	1-6	0-1	2-2	0-1-1	1	4	6	5	2	0	32
vs. FSU (ACC)*	3-8	1-4	2-3	0-3-3	2	9	10	1	0	1	31
vs. Maryland*	3-3	1-1	1-2	0-1-1	4	8	2	1	0	1	25
vs. Miami*	6-9	3-6	2-2	0-2-2	3	17	5	1	0	2	36
vs. Villanova (NCAA		2-4	4-4	0-3-3	2	14	4	3	0	3	32
vs. Kansas*	3-10	2-6	1-2	0-1-1	2	9	3	4	0	5	35

Paige's Career Highs (Entering the 2013-14 Season)

Points: 19 vs. Virginia Tech (2/3/13); Field Goals: 6 at Long Beach (11/16/12), vs. Virginia Tech (2/3/13), vs. Miami (3/17/13); Three-Pointers: 4 vs. Virginia Tech (2/3/13); Free Throws: 8 at Georgia Tech (2/19/13); Rebounds: 6 vs. Wake Forest (2/5/13); Assists: 10 vs. Florida State (3/15/13); Turnovers: 8 at Maryland (3/6/13); Blocks: 2 vs. Duke (3/9/13); Steals: 5 vs. Kansas (3/24/13)



J.P. TOKOTO



Athletic wing who could see increased minutes as a sophomore
• Last name is pronounced TOE-kuh-toe.


FRESHMAN SEASON (2012-13)

Averaged 2.6 points and 1.7 rebounds • Matched his season high with 10 points and set a season high with three assists at NC State • Scored eight points and had four rebounds and two assists in home win over Georgia Tech.

Had a pair of assists and a steal in win over UNLV • Played a seasonhigh 19 minutes at Texas and had a season-high six rebounds • Scored a season-high 10 points and pulled down five rebounds against East Carolina • Scored a then-season-high nine points and had four rebounds and two steals in the win over East Tennessee State • Made his college debut against Gardner-Webb and scored six points.

PREP

Played for coach Dan Leffel at Menomonee Falls High School • Three-time first-team all-state selection • Two-time team captain • Averaged 24.6 points, 11.5 rebounds, 3.5 assists and 2.6 steals as a senior • Set a dozen school records, including career scoring (mark that had been held for the previous 19 seasons), rebounding and steals • Career stats included 1,737 points and 1,014 rebounds • Set the school's single-game record with 48 points against Catholic Memorial • Averaged 21.2 points, 13.2 rebounds, 3.2 steals and 2.1 assists as a junior and earned Greater Metro Conference Player of the Year honors • Won the 2012 American Family Insurance Slam Dunk contest in New Orleans.



Born Jean-Pierre Tokoto on September 15, 1993, in Rockford, Ill. • His parents are Trevor and Laurence Trimble • Played soccer until age 13, when he first began to play basketball • His grandfather, J.P. Tokoto, played for Cameroon's national soccer team • Undeclared major.


Peyton Willian



							_		_	_	
2012-13	FG	3FG	FT	REB		PTS		TO	В	S	MP
Gardner-Webb	3-4	0-0	0-2	1-1-2	0	6	0	1	0	0	10
Florida Atlantic	1-3	0-0	0-0	2-1-3	2	2	2	_1_	0	0	8
at Long Beach	1-2	0-0	0-0	0-1-1	0	2	0	1	0	0	7
vs. Miss. State	2-6	0-2	0-0	3-0-3	0	4	0	1	0	0	10
vs. Butler	1-1	0-0	0-0	0-3-3	2	2	1	1	0	0	10
vs. Chaminade	1-3	1-2	1-2	1-3-4	2	4	2	2	1	0	15
at Indiana	2-7	0-2	1-2	1-1-2	0	5	0	0	0	2	13
UAB	1-3	0-1	0-0	0-0-0	0	2	0	0	0	1	5
E Tennessee St	4-5	0-0	1-2	3-1-4	1	9	1	1_	0	2	12
East Carolina	5-5	0-0	0-1	2-3-5	1	10	1	1	1	0	10
at Texas	1-1	0-0	2-6	1-5-6	1	4	0	1_	2	0	19
McNeese State	1-2	0-0	1-3	1-2-3	1	3	2	1	0	0	14
UNLV	1-1	0-0	1-2	1-1-2	1	3	2	1	0	1	11
at Virginia	0-2	0-0	1-2	1-0-1	1	1	0	0	0	0	7
Miami	2-4	0-0	0-0	1-2-3	1	4	1	0	0	4	12
at Fla. State	0-1	0-0	0-0	1-0-1	0	0	2	0	0	1	8
Maryland	1-1	0-0	0-0	1-1-2	1	2	2	1	0	2	9
Georgia Tech	4-9	0-1	0-0	2-2-4	2	8	2	4	0	1	18
at NC State	5-7	0-2	0-0	1-1-2	1	10	3	2	0	0	17
at Boston College	1-2	0-0	1-2	0-1-1	2	3	2	0	0	0	13
Virginia Tech	0-1	0-1	0-0	0-0-0	1	0	0	2	0	1	6
Wake Forest	1-2	0-0	0-0	0-0-0	2	2	0	4	0	0	11
at Miami	1-1	0-0	0-0	0-0-0	0	2	0	0	0	0	7
at Duke	0-1	0-0	1-2	0-0-0	1	1	1	1	0	0	3
Virginia	0-0	0-0	0-0	0-0-0	0	0	1	0	0	0	3 3 9
at Georgia Tech	0-0	0-0	0-0	0-1-1	2	0	0	0	0	0	9
NC State	0-0	0-0	0-0	1-1-2	0	0	0	1	0	0	4
at Clemson	0-0	0-0	0-0	0-0-0	0	0	0	0	0	0	4
Fla. State			DI	NP – bru	ised	wrist					
at Maryland	0-0	0-0	0-0	0-0-0	0	0	0	0	0	0	3
Duke	0-0	0-0	0-0	0-1-1	1	0	0	0	0	0	7
vs. FSU (ACC)	0-2	0-0	0-0	2-0-2	0	0	0	2	0	0	4
vs. Maryland	0-2	0-0	0-0	0-0-0	0	0	0	0	0	1	2
vs. Miami	0-0	0-0	0-0	0-0-0	0	0	0	0	0	0	2
vs. Villanova (NCAA)	0-0	0-0	0-0	0-0-0	0	0	1	1	1	0	4
vs. Kansas	1-4	0-0	0-0	1-0-1	1	2	0	-	0	1	- 5
vo. Ranoao		0 0	0 0	101	'	_	0		U		٠

Tokoto's Career Highs (Entering the 2013-14 Season)

Points: 10 vs. East Carolina (12/15/12), at NC State (1/26/13); Field Goals: 5 vs. East Carolina (12/15/12), at NC State (1/26/13); Three-Pointers: 1 vs. Chaminade (11/21/12); Free Throws: 2 at Texas (12/19/12); Offensive Rebounds: 3 vs. Mississippi State (11/19/12), East Tennessee State (12/8/12); Rebounds: 6 at Texas (12/19/12); Assists: 3 at NC State (1/26/13); Turnovers: 4 vs. Georgia Tech (1/23/13), Wake Forest (2/5/13); Blocks: 2 at Texas (12/19/12); Steals: 4 vs. Miami (1/10/13)



NATE BRITT




Freshman point guard who should help back up and push returning starter Marcus Paige this season.

Smith • Missed two months of his senior season due to a torn meniscus in his right knee • Had surgery on Dec. 26, 2012, and returned to action in early February • Averaged 6.7 points and 5.0 assists in 25 games for Oak Hill • Played three seasons at Gonzaga College High School in Washington, D.C., where he played for coach Steve Turner • Washington Post first-team all-Met as a sophomore and second-team as a junior • Played for the U-18 USA team in 2012 and competed in Brazil • Was the Gatorade Player of the Year in Washington, D.C., in 2011 • Also played three years of soccer and football.


PERSONAL

Born Nathaniel C. Britt II on Jan. 13, 1994, in Washington, D.C. • Son of Nathaniel and Melody









ISAIAH HICKS




A McDonald's prep All-America choice who should contribute inside for Carolina • The reigning North Carolina prep player of the year.

PREP

Associated Press Player of the Year in North Carolina in 2013 • Earned Parade and McDonald's All-America honors Valuable Player of the state playoffs after leading Webb to title • Played for coach Leo Brunelli · Scored 34 points, grabbed a championship game-record 30 rebounds and blocked seven shots in 3-A title game victory over Statesville • Also played in Carolinas All-Star Basketball Classic • Played three seasons at Webb and his sophomore year at Body of Christ in Raleigh • Scored 30 or more points seven times as a senior • Averaged 22.9 points, 12.9 rebounds and 5.6 blocks last year · Played one year of football and competed in track and field for a season.

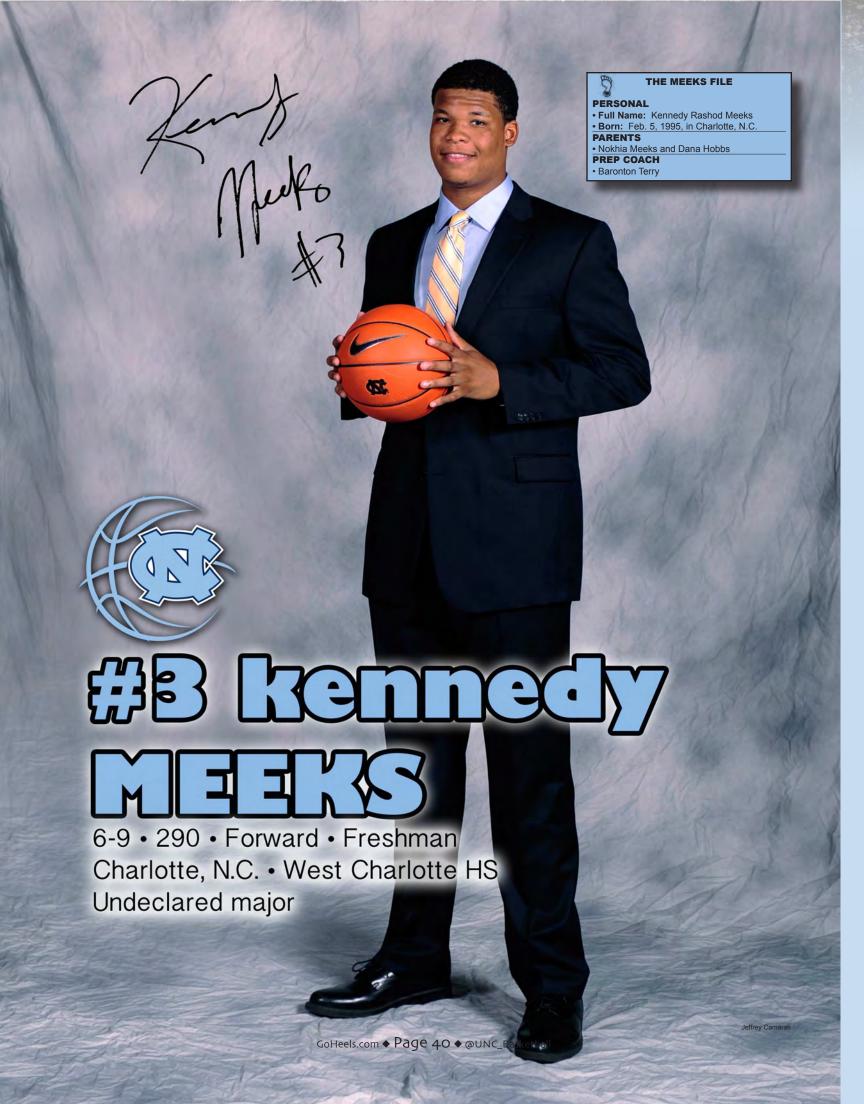
PERSONAL

Born Isaiah Dwayne Hicks on July 24, 1994, in Oxford, N.C. • Son of Thomas and Regina Hicks • Has yet to declare a major.









KENNEDY MEEKS



A McDonald's All-America forward who hopes to help solidify the Tar Heel front line.

PREP


Attended West Charlotte High School, where he played for coach Baronton Terry • A McDonald's All-America • Also played in the Jordan Brand Classic and the Nike Global Challenge • Three-time allstate selection • Helped lead West Charlotte to a 78-13 record over the last three seasons • Won the state title in 2011, earning MVP honors after grabbing 19 rebounds in the championship game • Averaged 19 points, 16 rebounds and three blocks as a senior • Scored 20 or more points seven times • Grabbed 20 or more rebounds four times • Had three games as a senior with 20 plus points and rebounds • Also lettered in tennis for three seasons at West Charlotte • Honor student in each of his last three years.

PERSONAL

Born Kennedy Rashod Meeks on Feb. 5, 1995, in Charlotte • Son of Nokhia Meeks and Dana Hobbs • Has yet to declare a major.











"He's the best coach I've ever had.

He runs a pro system and he does a

great job of getting the most out of

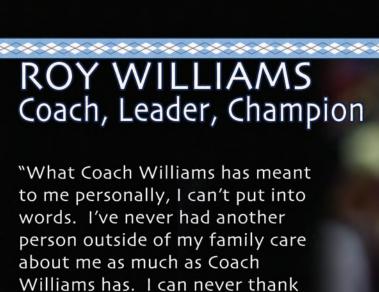
his players within a team concept."

- Kendall Marshall,
2012 NBA Draft Lottery pick

• Roy Williams is one of only four active coaches to win multiple NCAA championships.







done for me."

– Marvin Williams

No.2 pick in the 2005 NBA Draft

him enough for the things he's




"What makes Coach Williams one of the great coaches isn't just his extraordinary record, but his dedication to his players. He's just as serious about making these guys into men and into leaders as he is into make them champions."



- Roy Williams was inducted into the Naismith Basketball Hall of Fame in 2007.
- Williams is one of only two coaches in NCAA history to win 30 or more games at least 10 times.
- Thirty-four former Williams-coached players have played in the NBA and 25 were first-round draft picks.









North Carolina's second round win over Villanova in the 2013 NCAA Tournament marked the 700th collegiate head coaching victory for Roy Williams, making him just the 21st to reach that plateau in Division I men's basketball history.

It also was the 282nd win as UNC's head coach, the most wins in any 10-year span in the history of Carolina Basketball.

Only one other coach – Adolph Rupp – has won 700 games with a higher winning percentage than Williams. Rupp's teams won 82.2 percent of their games, while Williams has led Kansas and UNC to wins at a rate of 79.5 percent.

That is the highest winning percentage among active coaches with at least 15 years experience, is second among all Division I active coaches and sixth-best all-time.

Williams enters his 11th season as the head coach of the Tar Heels and 26th as a college head coach. A member of the Naismith Basketball and College Basketball Halls of Fame, Williams has led Carolina to national championships in 2005 and 2009, another Final Four in 2008, Elite Eights in 2007, 2011 and 2012, five NCAA Tournament No. 1 seeds, seven Associated Press Top 10 final rankings, six ACC regular-season titles, two ACC Tournament crowns, five 30-win seasons and developed 14 first-

round NBA Draft picks.

ESPN, Sports Illustrated, Sporting News and Fox Sports named him the Coach of the Decade for 2000-2009 as he led Kansas and Carolina to 33 NCAA Tournament wins in that span, eight more than any other coach.

The Asheville, N.C., native and 1972 UNC graduate has compiled a record of 700-180.

In 2009, the Tar Heels beat Michigan State to capture UNC's fifth NCAA Tournament title. Four years earlier, in just his second season back at his alma mater, Carolina beat top-ranked Illinois to win UNC's third national title. Williams is one of 14 coaches to win multiple national championships, an illustrious group that includes only two other ACC coaches – Dean Smith and Mike Krzyzewski.

The Sporting News surveyed a panel of 50 former ACC standout players in 2010 asking them which current ACC coach they would want to play for other than their alma mater's – Williams received 19 votes. No other coach received more than 8.5 votes.

Danny Green, who did not start for UNC until his senior season, set the NBA Finals record for three-pointers made in 2013 as a member of the San Antonio Spurs. Green says the winning cultures of the Tar Heels and the Spurs are similar.

"It starts with the coaches


- Coach Williams and Coach
Pop (Gregg Popovich) are very
professional in the way they carry

themselves," says Green, who averaged 13.1 points for the 2009 national championship team and played in more wins (123) than any Tar Heel in history. "They recruit not just great players, but great people. They want people who have the mentality of wanting to win and compete and not just be about the individual. Coach Williams gets kids who will buy into the message of winning, being a team and doing things the right way without worrying about individual accolades."

Carolina is 282-79 (.781) in his 10 seasons. He has set UNC coaching records for most wins for one year (36 in 2007-08), two years (70 in 2008-09), three years (101 from 2007-09), four years

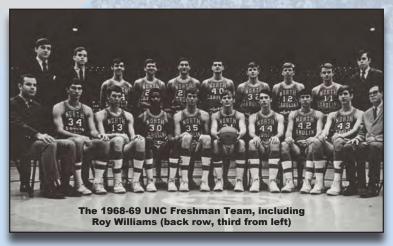
(124 from 2006-09), five years (157 from 2005-09), six years (176 from 2004-09) and seven years (206 from 2005-12), tied the most in any eight-year span (225, tied with 1991-98) and the most in any 10 years.

At Carolina, Williams has coached two National Players of the Year (Sean May in 2005, Tyler Hansbrough in 2008), three Bob Cousy Award winners as the best point guard in the country (Raymond Felton in 2005, Ty Lawson in 2009, Kendall Marshall in 2012), three ACC Players of the



	ROY WILLI	AMS BY THE NU	IMBERS			
HIGHEST WINNING PERCENTAGE, ALL-TIME (minimum 10 seasons as a Division I head coach)						
.826	Clair Bee	Rider, Long Island	412-87 (21 yrs)			
.822	Adolph Rupp	Kentucky	876-190 (41 yrs)			
.804	John Wooden	Indiana State, UCLA	664-162 (29 yrs)			
.801	Mark Few	Gonzaga	374-93 (14 yrs)			
.797	John Kresse	College of Charleston	560-143 (23 yrs)			
.795	Roy Williams	North Carolina	700-180 (25 yrs)			
	HIGHEST WINNING	G PERCENTAGE, ACT	TIVE COACHES			
	(minimum 10 se	easons as a Division I h	ead coach)			
.801	Mark Few	Gonzaga	374-93 (14 yrs)			
.795	Roy Williams	North Carolina	700-180 (25 yrs)			
.772	Thad Matta	Ohio State	352-104 (13 yrs)			
.763	Mike Krzyzewski	Duke	957-297 (38 yrs)			
.762	John Calipari	Kentucky	526-164 (21 yrs)			
700	Roy Williams	R 25 SEASONS AS A Kansas, North Caroli	ina			
647	Jerry Tarkanian	Long Beach State, UN	ILV			
600	Jim Boeheim	Syracuse				
590	Bob Huggins	Walsh, Akron, Cincinn	ati, Kansas State			
587	Denny Crum	Louisville				
		ST 30-WIN SEASONS				
13	Mike Krzyzewski	Duke				
10	Roy Williams	Kansas, North Caroli	ina			
8	Jim Calhoun	Connecticut				
7 7 7	John Calipari	Massachusetts, Memp				
7	Rick Pitino	Boston U, Providence				
7	Bill Self	Oral Roberts, Tulsa, II	linois, Kansas			
		VINS, ACTIVE COACH	HES			
957	Mike Krzyzewski	Duke (1st all-time)				
920	Jim Boeheim	Syracuse (2nd)				
723	Bob Huggins	West Virginia (19th)				
700	Roy Williams	North Carolina (21st)				
674	Bo Ryan	Wisconsin (23rd)				
(source	: NCAA)					





Year (Hansbrough in 2008, Lawson in 2009, Tyler Zeller in 2012), two ACC Athletes of the Year (May in 2005, Hansbrough in 2008), four ACC Rookies of the Year (Marvin Williams in 2005, Hansbrough in 2006, Brandan Wright in 2007, Harrison Barnes in 2011), two Final Four MOPs (May in 2005, Wayne Ellington in 2009) and 17 NBA Draft picks.

Hansbrough set the all-time ACC scoring mark and became the first player in league history to earn first-team All-America and first-team All-ACC honors in each of his four seasons. He also became Carolina's all-time leading rebounder and set the NCAA record for free throws made.

The Tar Heels have set new standards for exemplary point guard play under Williams, who has coached three of the finest floor leaders in ACC history in Felton, Lawson and Marshall. Felton led the Tar Heels to the 2005 NCAA title; Lawson won a national championship in 2009 and set the ACC single-season record for highest assist-error ratio; and Marshall led UNC to back-toback regular-season league titles, set ACC records for most assists, highest assist average and most double-figure assist games in a season and posted the highest career assist-error ratio in ACC history. No other school has won more than one Cousy Award.

"He's the best coach I've ever had," says Marshall, whose 351 assists in 2011-12 were the fourthmost in NCAA history. "He runs a pro system and he does a great job of getting the most out of his players within a team concept."

Williams is one of the most

successful coaches in NCAA Tournament history. His teams are 62-21 in 23 seasons and he has the fourth-highest winning percentage (.747) among coaches with at least 30 games. His teams have reached the Sweet 16 15 times, the Elite Eight 11 times and the Final Four on seven occasions.

Carolina is 28-7 in the NCAA Tournament under Williams, a winning percentage of .800 that is the second-highest all-time for any coach with at least 25 NCAA Tournament games at one school. He has led Kansas and UNC to 10 No. 1 seeds (five at each school), the second-most in NCAA history. In fact, only four schools have been a No. 1 seed as often as Williams.

Williams has a 53-28 record in ACC road games, a winning percentage of .654 that is the second-best in ACC history. The Tar Heels have posted winning records on the road in seven of his 10 seasons, including 8-0 in 2007-08, 7-1 in 2005-06 and 2011-12 and 6-2 in three other seasons.

His Hall of Fame coaching ledger includes:

- 700 wins, placing him 21st all-
- 418 wins at Kansas and 282 at Carolina, the second-most at each school behind Phog Allen and Smith, respectively
- a record of 975-241 in 35 seasons as a collegiate head coach and assistant coach
- seven Final Fours, tied for the fourth-most in history behind Wooden, Smith and Krzyzewski
- Ten 30-win seasons, the second-most in history, and 19 seasons with 25 or more wins
- 23 seasons with 20 or more wins, including every year except



ROY	WILLIAMS' N	CAA TOURNAME	NT RANKINGS				
l		NCAA CHAMPIONSHII					
10	John Wooden	UCLA (1964-65-67-68-					
4	Adolph Rupp	Kentucky (1948-49-51-					
4	Mike Krzyzewski						
3	Bob Knight Indiana (1976-81-87)						
3 2	Jim Calhoun Connecticut (1999-2004-2011)						
2	Roy Williams (UNC 2005-09), Dean Smith (UNC, 1982-93), Denny						
l	Crum (Louisville, 1980-86), Billy Donovan (Florida, 2006-07), Henry Iba (Oklahoma A&M, 1945-46), Ed Jucker (Cincinnati, 1961-62),						
l	Branch McCracken (Indiana, 1940-53), Rick Pitino (Kentucky 1996,						
	Louisville 2013) and Phil Woolpert (San Francisco, 1955-56)						
	Louisvillo Lo To) and	ar illi vvoolpoit (oairi raile	1000, 1000 00)				
	MOST NCAA	FINAL FOUR APPEAR	RANCES				
12	John Wooden – UC						
11	Dean Smith - North						
11	Mike Krzyzewski –	Duke					
7	Roy Williams – Ka	nsas, North Carolina					
7	Rick Pitino – Provid	ence, Kentucky, Louisville					
6	Adolph Rupp – Ken	tucky					
6	Denny Crum – Loui	sville					
6	Tom Izzo – Michiga						
		FOURNAMENT APPEA					
30	Jim Boeheim	Syracuse	1977-active				
29	Mike Krzyzewski	Duke	1981-active				
28	Bob Knight	Indiana, Texas Tech	1973-2007				
27	Dean Smith	North Carolina	1961-1997				
27	Lute Olson	Iowa, Arizona	1979-2007				
25	Eddie Sutton	four teams	1974-2005				
23	Roy Williams	Kansas, North Carolina					
23	Denny Crum	Louisville	1972-2000				
	CT CONCECUTIVE	NCAA TOURNAMENT	ADDEADANCES				
23	Dean Smith	North Carolina	1975-97				
20	Roy Williams	Kansas, North Carolina					
18	Mike Krzyzewski	Duke	1996-active				
17	Rick Barnes	Clemson, Texas	1996-2012				
16	Tom Izzo	Michigan State	1998-active				
'`	10111 1220	Wildingan State	1000 40410				
	MOST NC	AA TOURNAMENT GA	MES				
107	Mike Krzyzewski	Duke	1981-active				
92	Dean Smith	North Carolina	1961-97				
83	Roy Williams	Kansas, North Carolina	1988-active				
82	Jim Boeheim	Syracuse	1976-active				
73	Lute Olson	Iowa, Arizona	1979-2007				
	MOST NO	CAA TOURNAMENT W	INS				
82	Mike Krzyzewski –						
65	Dean Smith - North	Carolina					
62	Roy Williams – Ka	nsas, North Carolina					
52	Jim Boeheim – Syra	acuse					
49	Jim Calhoun – Nort	heastern, Connecticut					
н		URNAMENT WINNING	PERCENTAGE				
		minimum 30 games)					
.825	John Wooden	UCLA	47-10				
.766	Mike Krzyzewski	Duke	82-25				
.750	Rick Pitino	four teams	48-16				
.747	Roy Williams	Kansas/UNC	62-21				
.738	Billy Donovan	Florida	31-11				

when he won 19 in his first seasons at both Kansas and Carolina

- three consecutive 30-win seasons from 2007-09, the first time Carolina accomplished that
- 62 NCAA Tournament wins, third-most all-time behind Krzyzewski (82) and Smith (65)
- 83 NCAA Tournament games, third most in history
- 20 consecutive NCAA Tournament appearances, the second-longest streak in NCAA history behind Smith's 23
- 20 consecutive seasons with a win in the NCAA Tournament, the only coach to accomplish that, and 23 NCAA Tournaments with at least one win
- seven-time National Coach of the Year (1990, 1991, 1992, 1997, 2005, 2006 and 2009), nine-time conference Coach of the Year (1990, 1992, 1995, 1996, 1997, 2002, 2003, 2006 and 2011)
- recipient of the 2003 John Wooden Legends of Coaching Award
- one of four coaches (with Frank McGuire, Larry Brown and Rick Pitino) to lead two schools to the national championship game, and the only coach to lead two schools to two appearances in the finals (Kansas in 1991 and 2003; Carolina in 2005 and 2009)
- six ACC regular-season championships in 10 seasons, tied for the third most in ACC history (Smith won 17 in 36 years, Krzyzewski 12 in 33 and McGuire six in 24)
- 15 conference regular-season championships and 19 times finishing either first or second in the conference standings
- reaching 100, 200, 300, 400, 500, 600 and 700 wins in fewer seasons than any coach in history
- winning more games than any coach after eight, nine, 10, 11, 12, 13, 14, 15, 16, 17, 18, 19, 20, 21, 22, 23, 24 and 25 seasons
- 117-45 record in ACC regular-season games, a winning percentage of .722 that is the second-best in ACC history
- 165 wins in his first 200 games at an ACC school, more than any coach in history
- 345-35 record at home, a winning percentage of .908
- his teams have been ranked No. 1 in the nation in 11 seasons and at least No. 2 in the country in

16 seasons

- the Associated Press has ranked the Tar Heels in the Top 25 in 156 of 192 polls, including 110 Top 10 rankings, 84 times in the Top 5 and 27 weeks as the No. 1 team in the country
- coaching four National Players of the Year, 15 first-team All-Americas, nine conference player or athletes of the year, three Bob Cousy Award winners, 28 first-team all-conference players, 37 academic all-conference selections, two Academic All-Americas of the Year and 25 NBA first-round draft picks.

Williams wants his teams to push the pace, take care of the basketball and get high percentage, open shots. His UNC teams have averaged 82.5 points with the Tar Heels reaching 100 or more points 46 times. His teams have averaged at least 80 points 19 times. Carolina has ranked in the top four nationally in scoring in six of his 10 seasons and either first or second in the ACC in points per game in all but two seasons.

Overall his teams have finished in the top 10 nationally in scoring 11 times, in scoring margin 16 times, in field goal percentage 12 times, in win-loss percentage 11 times and in field goal defense four times. Also, his squads have finished in the top seven nationally in assists per game in nine of the last 12 years and in the top eight nationally in rebounding margin in 11 of the last 17 years.

Dan Wetzel, national columnist for Yahoo! Sports, wrote in April 2009: "There isn't a more perfect union in college basketball than Roy and Carolina; the ideal combination of style and substance, recruiting might and coaching acumen, of championships won and won and, most certainly, won again."

In February 2009, Forbes named Williams the best basketball coach in the country, choosing him by analyzing win-loss percentages, NCAA Tournament appearances, Final Fours, national championships and recruiting.

Forbes wrote: "A top-notch recruiter and motivator, Williams coaches with an unflappable cool, a trait reflected in his players' calm on the court."

Williams' ability to relate

to players and their families, both in the recruiting process and throughout their careers, is something his players speak of when they account for his success.

On March 8, 2009, Senior Day at Carolina, an emotional Hansbrough thanked Williams for living up to a promise Williams made during his recruitment that the coach would always be honest with him.

"He always tells you the straight-up truth about what you need to hear, not just what you want to hear," says Hansbrough. "That helped me not only as a player but also as a person."

Williams is one of nine Tar Heels to be enshrined in the Naismith Basketball Hall of Fame, joining a group that includes Dean Smith, Michael Jordan, Larry Brown, Billy Cunningham, James Worthy and Bob McAdoo. Twenty-three of his former players from Carolina and Kansas joined him in Springfield, Mass., for the

induction ceremony in 2007.

"What Coach Smith began with the Carolina family, Coach Williams continues to grow," says Worthy. "The family and camaraderie and success and just the same as when I played here. The whole family is a fraternity, and it continues to grow."

Last season, the Tar Heels replaced four starters and first round draft picks off teams that won 28 of its previous 32 ACC regular-season games, yet still won 25 games and reached the ACC Tournament finals and NCAA Tournament third round.

In 2011, he was named ACC Coach of the Year after a 14-2 league mark, a record the Tar Heels would duplicate a year later.

The 2009 Tar Heels put on a stunning display in the NCAA Tournament, winning six games by an average of 20.2 points, the

highest margin in 13 years. UNC became the first national champion to win all six games by a dozen or more points.

In 2008, Williams led the Tar Heels to a school-record 36 wins, ACC regular-season and Tournament titles and a berth in the Final Four with a win over Louisville in the regional final. Hansbrough won every major National Player of the Year award. He became the fourth to play for Williams – along with Jayhawks Drew Gooden and Nick Collison and UNC's Sean May – to win National Player of the Year honors since 2002.

In 2006, Carolina faced the loss of its top seven scorers, which was unprecedented in ACC history. Sports Illustrated predicted Carolina would miss the NCAA Tournament and the Tar Heels were picked by the media to finish sixth in the ACC. However, Williams earned National and ACC Coach of the Year honors by leading the



The Williams Family — Court, Scott, Aiden and Katie (front); Roy, Kimberly and Wanda (back)

youngest team in Carolina history to a second-place ACC finish, a win at top-ranked Duke and a No. 3 seed in the NCAA Tournament.

The 2005 national championship capped a season in which the Tar Heels went 33-4, including a 14-2

mark in the ACC. Carolina led the nation in scoring average, scoring margin and assists and became the third team in history to lead the nation in scoring and win the NCAA championship.

Williams became the UNC

			ROY	WIL	LIAN	ıs,	YEAR-E	SY-YEAR AS A	HEAD COACH		
		Ove		_	Big			Big 8/12	NCAA	AP	Coaches
Year	School	W	L	Pct.	W	L	Finish	Tournament	Tournament	Poll	Poll
1988-89	Kansas	19	12	.613	6	8	6th	0-1, 1st Round		NR	NR
1989-90	Kansas	30	5	.857	11	3	T-2nd	1-1, Semifinals	2nd Round	5	5
1990-91	Kansas	27	8	.771	10	4	T-1st	1-1, Semifinals	Final Four, 2nd	12	12
1991-92	Kansas	27	5	.844	11	3	1st	3-0, Champions	2nd Round	2	2
1992-93	Kansas	29	7	.806	11	3	1st	1-1, Semifinals	Final Four, T-3rd	9	8
1993-94	Kansas	27	8	.771	9	5	3rd	1-1, Semifinals	Sweet 16	13	12
1994-95	Kansas	25	6	.808.	11	3	1st	1-1, Semifinals	Sweet 16	5	10
1995-96	Kansas	29	5	.853	12	2	1st	2-1, Finals	Final Eight	4	5
1996-97	Kansas	34	2	.944	15	1	1st	3-0, Champions	Sweet 16	1	5
1997-98	Kansas	35	4	.897	15	1	1st	3-0, Champions	2nd Round	2	8
1998-99	Kansas	23	10	.697	11	5	T-2nd	3-0, Champions	2nd Round	22	23
1999-00	Kansas	24	10	.706	11	5	5th	1-1, Semifinals	2nd Round	NR	NR
2000-01	Kansas	26	7	.788	12	4	T-2nd	1-1, Semifinals	Sweet 16	12	7
2001-02	Kansas	33	4	.892	16	0	1st	2-1, Finals	Final Four, T-3rd	2	2
2002-03	Kansas	30	8	.789	14	2	1st	1-1, Semifinals	Final Four, 2nd	6	2
15 years	Kansas	418	101	.805	175	49	9 1sts	24-11, 4 titles	34-14	9 Top 10s	10 Top 10s
										7 Top 5s	6 Top 5s
		Ove			ACC			ACC	NCAA	AP	0
		Ove	rall		ACC	,		ACC	NCAA	AP	Coaches
Year	School	W	L	Pct.	W	L	Finish	Tournament	Tournament	Poll	Poll
Year 2003-04	School UNC			Pct. .633			Finish 5th				
I		W	L		W	L		Tournament	Tournament	Poll	Poll
2003-04	UNC	W 19	L 11	.633	W 8	L 8	5th	Tournament 0-1, Quarterfinals	Tournament 1-1, 2nd Round	Poll 18	Poll 22
2003-04 2004-05	UNC	W 19 33	L 11	.633 .892	W 8 14	L 8	5th 1st	Tournament 0-1, Quarterfinals 1-1, Semifinals	Tournament 1-1, 2nd Round 6-0, Champions	Poll 18 2	Poll 22
2003-04 2004-05 2005-06	UNC UNC UNC	W 19 33 23	L 11 4 8	.633 .892 .742	W 8 14 12	8 2 4	5th 1st 2nd	Tournament 0-1, Quarterfinals 1-1, Semifinals 1-1, Semifinals	Tournament 1-1, 2nd Round 6-0, Champions 1-1, 2nd Round	Poll 18 2 10	Poll 22 1 14
2003-04 2004-05 2005-06 2006-07	UNC UNC UNC UNC	W 19 33 23 31	L 11 4 8 7	.633 .892 .742 .816	8 14 12 11	8 2 4 5	5th 1st 2nd T-1st	Tournament 0-1, Quarterfinals 1-1, Semifinals 1-1, Semifinals 3-0, Champions	Tournament 1-1, 2nd Round 6-0, Champions 1-1, 2nd Round 3-1, Final Eight	Poll 18 2 10 4	Poll 22 1 1 14 T-5
2003-04 2004-05 2005-06 2006-07 2007-08	UNC UNC UNC UNC UNC	W 19 33 23 31 36	L 11 4 8 7 3	.633 .892 .742 .816 .923	W 8 14 12 11 14	8 2 4 5	5th 1st 2nd T-1st 1st	Tournament 0-1, Quarterfinals 1-1, Semifinals 1-1, Semifinals 3-0, Champions 3-0, Champions	Tournament 1-1, 2nd Round 6-0, Champions 1-1, 2nd Round 3-1, Final Eight 4-1, Final Four, T-3rd	Poll 18 2 10 4 1	Poll 22 1 14 T-5 3
2003-04 2004-05 2005-06 2006-07 2007-08 2008-09	UNC UNC UNC UNC UNC UNC	W 19 33 23 31 36 34	L 11 4 8 7 3	.633 .892 .742 .816 .923 .895	W 8 14 12 11 14 13	8 2 4 5 2 3	5th 1st 2nd T-1st 1st 1st	Tournament 0-1, Quarterfinals 1-1, Semifinals 1-1, Semifinals 3-0, Champions 3-0, Champions 1-1, Semifinals	Tournament 1-1, 2nd Round 6-0, Champions 1-1, 2nd Round 3-1, Final Eight 4-1, Final Four, T-3rd 6-0, Champions	Poll 18 2 10 4 1 2	Poll 22 1 1 14 T-5 3 1
2003-04 2004-05 2005-06 2006-07 2007-08 2008-09 2009-10	UNC UNC UNC UNC UNC UNC UNC UNC	W 19 33 23 31 36 34 20	L 11 4 8 7 3 4	.633 .892 .742 .816 .923 .895	W 8 14 12 11 14 13 5	8 2 4 5 2 3	5th 1st 2nd T-1st 1st 1st T-9th	Tournament 0-1, Quarterfinals 1-1, Semifinals 1-1, Semifinals 3-0, Champions 3-0, Champions 1-1, Semifinals 0-1, First Round	Tournament 1-1, 2nd Round 6-0, Champions 1-1, 2nd Round 3-1, Final Eight 4-1, Final Four, T-3rd 6-0, Champions (4-1, NIT finalists) 3-1, Final Eight	Poll 18 2 10 4 1 2 NR	Poll 22 1 1 14 T-5 3 1 1 NR
2003-04 2004-05 2005-06 2006-07 2007-08 2008-09 2009-10 2010-11	UNC UNC UNC UNC UNC UNC UNC UNC UNC	W 19 33 23 31 36 34 20 29	L 11 4 8 7 3 4 17	.633 .892 .742 .816 .923 .895 .541	W 8 14 12 11 14 13 5 14	L 8 2 4 5 2 3 11	5th 1st 2nd T-1st 1st 1st T-9th 1st	Tournament 0-1, Quarterfinals 1-1, Semifinals 1-1, Semifinals 3-0, Champions 3-0, Champions 1-1, Semifinals 0-1, First Round 2-1, Finals	Tournament 1-1, 2nd Round 6-0, Champions 1-1, 2nd Round 3-1, Final Eight 4-1, Final Four, T-3rd 6-0, Champions (4-1, NIT finalists)	Poll 18 2 10 4 1 2 NR 7	Poll 22 1 1 14 T-5 3 1 1 NR 8
2003-04 2004-05 2005-06 2006-07 2007-08 2008-09 2009-10 2010-11 2011-12	UNC	W 19 33 23 31 36 34 20 29	L 11 4 8 7 3 4 17 8 6	.633 .892 .742 .816 .923 .895 .541 .784	W 8 14 12 11 14 13 5 14 14 12	L 8 2 4 5 2 3 11 2 2 6	5th 1st 2nd T-1st 1st 1st T-9th 1st 1st	Tournament 0-1, Quarterfinals 1-1, Semifinals 1-1, Semifinals 3-0, Champions 3-0, Champions 1-1, Semifinals 0-1, First Round 2-1, Finals 2-1, Finals	Tournament 1-1, 2nd Round 6-0, Champions 1-1, 2nd Round 3-1, Final Eight 4-1, Final Four, T-3rd 6-0, Champions (4-1, NIT finalists) 3-1, Final Eight 3-1, Final Eight	Poll 18 2 10 4 1 2 NR 7 4	Poll 22 1 1 14 T-5 3 1 NR 8 6
2003-04 2004-05 2005-06 2006-07 2007-08 2008-09 2009-10 2010-11 2011-12 2012-13	UNC	W 19 33 23 31 36 34 20 29 32	L 11 4 8 7 3 4 17 8 6	.633 .892 .742 .816 .923 .895 .541 .784 .842	W 8 14 12 11 14 13 5 14 14 12	L 8 2 4 5 2 3 11 2 2 6	5th 1st 2nd T-1st 1st 1st 1st 1st 1st T-9th 1st 1st 3rd	Tournament 0-1, Quarterfinals 1-1, Semifinals 1-1, Semifinals 3-0, Champions 3-0, Champions 1-1, Semifinals 0-1, First Round 2-1, Finals 2-1, Finals 2-1, Finals	Tournament 1-1, 2nd Round 6-0, Champions 1-1, 2nd Round 3-1, Final Eight 4-1, Final Four, T-3rd 6-0, Champions (4-1, NIT finalists) 3-1, Final Eight 3-1, Final Eight 1-1, 3rd Round	Poll 18 2 10 4 1 2 NR 7 4 NR	Poll 22 1 1 14 T-5 3 1 NR 8 6 NR
2003-04 2004-05 2005-06 2006-07 2007-08 2008-09 2009-10 2010-11 2011-12 2012-13	UNC	W 19 33 23 31 36 34 20 29 32	L 11 4 8 7 3 4 17 8 6 11 79	.633 .892 .742 .816 .923 .895 .541 .784 .842	W 8 14 12 11 14 13 5 14 14 12 117	L 8 2 4 5 2 3 11 2 2 6	5th 1st 2nd T-1st 1st 1st T-9th 1st 1st 3rd 6 1sts	Tournament 0-1, Quarterfinals 1-1, Semifinals 1-1, Semifinals 3-0, Champions 3-0, Champions 1-1, Semifinals 0-1, First Round 2-1, Finals 2-1, Finals 2-1, Finals	Tournament 1-1, 2nd Round 6-0, Champions 1-1, 2nd Round 3-1, Final Eight 4-1, Final Four, T-3rd 6-0, Champions (4-1, NIT finalists) 3-1, Final Eight 3-1, Final Eight 1-1, 3rd Round	Poll 18 2 10 4 1 2 NR 7 4 NR 7 Top 10s	Poll 22 1 1 14 T-5 3 1 NR 8 6 NR 6 Top 10s
2003-04 2004-05 2005-06 2006-07 2007-08 2008-09 2009-10 2010-11 2011-12 2012-13 10 years	UNC	W 19 33 23 31 36 34 20 29 32 25 282	L 11 4 8 7 3 4 17 8 6 11 79	.633 .892 .742 .816 .923 .895 .541 .784 .842	W 8 14 12 11 14 13 5 14 14 12 117	L 8 2 4 5 2 3 11 2 2 6 45	5th 1st 2nd T-1st 1st 1st T-9th 1st 1st 3rd 6 1sts	Tournament 0-1, Quarterfinals 1-1, Semifinals 1-1, Semifinals 3-0, Champions 3-0, Champions 1-1, Semifinals 0-1, First Round 2-1, Finals 2-1, Finals 2-1, Finals 15-8, 2 titles	Tournament 1-1, 2nd Round 6-0, Champions 1-1, 2nd Round 3-1, Final Eight 4-1, Final Four, T-3rd 6-0, Champions (4-1, NIT finalists) 3-1, Final Eight 3-1, Final Eight 1-1, 3rd Round 28-7, 2 titles	Poll 18 2 10 4 1 2 NR 7 4 NR 7 Top 10s 5 Top 5s	Poll 22 1 1 14 T-5 3 1 NR 8 6 NR 6 Top 10s 4 Top 5s
2003-04 2004-05 2005-06 2006-07 2007-08 2008-09 2009-10 2010-11 2011-12 2012-13 10 years Head Coa Totals	UNC	W 19 33 23 31 36 34 20 29 32 25 282 Over	L 11 4 8 7 3 4 17 8 6 11 79	.633 .892 .742 .816 .923 .895 .541 .784 .842 .694 .781	W 8 14 12 11 14 13 5 14 14 12 117	2 4 5 2 3 11 2 6 45	5th 1st 2nd T-1st 1st 1st 1st 1st 1st 3rd 6 1sts	Tournament 0-1, Quarterfinals 1-1, Semifinals 1-1, Semifinals 3-0, Champions 3-0, Champions 1-1, Semifinals 0-1, First Round 2-1, Finals 2-1, Finals 2-1, Finals 15-8, 2 titles Conference	Tournament 1-1, 2nd Round 6-0, Champions 1-1, 2nd Round 3-1, Final Eight 4-1, Final Four, T-3rd 6-0, Champions (4-1, NIT finalists) 3-1, Final Eight 3-1, Final Eight 1-1, 3rd Round 28-7, 2 titles NCAA Tournament	Poll 18 2 10 4 1 2 NR 7 4 NR 7 Top 10s 5 Top 5s AP Poll	Poll 22 1 1 14 T-5 3 1 NR 8 6 NR 6 Top 10s 4 Top 5s Coaches Poll
2003-04 2004-05 2005-06 2006-07 2007-08 2008-09 2009-10 2010-11 2011-12 2012-13 10 years	UNC	W 19 33 23 31 36 34 20 29 32 25 282 Over	L 11 4 8 7 3 4 17 8 6 11 79	.633 .892 .742 .816 .923 .895 .541 .784 .842 .694 .781	W 8 14 12 11 14 13 5 14 14 12 117 Con W	2 4 5 2 3 11 2 6 45	5th 1st 2nd T-1st 1st 1st T-9th 1st 1st 3rd 6 1sts ace Finish	Tournament 0-1, Quarterfinals 1-1, Semifinals 1-1, Semifinals 3-0, Champions 3-0, Champions 1-1, Semifinals 0-1, First Round 2-1, Finals 2-1, Finals 2-1, Finals 15-8, 2 titles Conference Tournament 39-19	Tournament 1-1, 2nd Round 6-0, Champions 1-1, 2nd Round 3-1, Final Eight 4-1, Final Four, T-3rd 6-0, Champions (4-1, NIT finalists) 3-1, Final Eight 3-1, Final Eight 1-1, 3rd Round 28-7, 2 titles NCAA Tournament 62-21 (.747)	Poll 18 2 10 4 1 2 NR 7 4 NR 7 Top 10s 5 Top 5s AP Poll 16 Top 10s	Poll 22 1 1 14 T-5 3 3 1 NR 8 6 NR 6 Top 10s 4 Top 5s Coaches Poll 16 Top 10s
2003-04 2004-05 2005-06 2006-07 2007-08 2008-09 2009-10 2010-11 2011-12 2012-13 10 years	UNC	W 19 33 23 31 36 34 20 29 32 25 282 Over	L 11 4 8 7 3 4 17 8 6 11 79	.633 .892 .742 .816 .923 .895 .541 .784 .842 .694 .781	W 8 14 12 11 14 13 5 14 14 12 117 Con W	2 4 5 2 3 11 2 6 45	5th 1st 2nd T-1st 1st 1st T-9th 1st 1st 3rd 6 1sts ace Finish	Tournament 0-1, Quarterfinals 1-1, Semifinals 1-1, Semifinals 3-0, Champions 3-0, Champions 1-1, Semifinals 0-1, First Round 2-1, Finals 2-1, Finals 2-1, Finals 15-8, 2 titles Conference Tournament 39-19 6 titles	Tournament 1-1, 2nd Round 6-0, Champions 1-1, 2nd Round 3-1, Final Eight 4-1, Final Four, T-3rd 6-0, Champions 3-1, Final Eight 3-1, Final Eight 3-1, Final Eight 1-1, 3rd Round 28-7, 2 titles NCAA Tournament 62-21 (.747) 2 NCAA titles	Poll 18 2 10 4 1 2 NR 7 4 NR 7 Top 10s 5 Top 5s AP Poll	Poll 22 1 1 14 T-5 3 1 NR 8 6 NR 6 Top 10s 4 Top 5s Coaches Poll
2003-04 2004-05 2005-06 2006-07 2007-08 2008-09 2009-10 2010-11 2011-12 2012-13 10 years Head Coa Totals	UNC	W 19 33 23 31 36 34 20 29 32 25 282 Over	L 11 4 8 7 3 4 17 8 6 11 79	.633 .892 .742 .816 .923 .895 .541 .784 .842 .694 .781	W 8 14 12 11 14 13 5 14 14 12 117 Con W	2 4 5 2 3 11 2 6 45	5th 1st 2nd T-1st 1st 1st T-9th 1st 1st 3rd 6 1sts ace Finish	Tournament 0-1, Quarterfinals 1-1, Semifinals 1-1, Semifinals 3-0, Champions 3-0, Champions 1-1, Semifinals 0-1, First Round 2-1, Finals 2-1, Finals 2-1, Finals 15-8, 2 titles Conference Tournament 39-19	Tournament 1-1, 2nd Round 6-0, Champions 1-1, 2nd Round 3-1, Final Eight 4-1, Final Four, T-3rd 6-0, Champions (4-1, NIT finalists) 3-1, Final Eight 3-1, Final Eight 1-1, 3rd Round 28-7, 2 titles NCAA Tournament 62-21 (.747)	Poll 18 2 10 4 1 2 NR 7 4 NR 7 Top 10s 5 Top 5s AP Poll 16 Top 10s	Poll 22 1 1 14 T-5 3 3 1 NR 8 6 NR 6 Top 10s 4 Top 5s Coaches Poll 16 Top 10s

* A . T	The Barton	一旦传统 人名英格兰					
	WILLIAM	S IN THE RECORD BOOK					
NCAA CHAMPIONSHIPS, UNC COACHES							
2	Roy Williams	2005, 2009					
2	Dean Smith	1982, 1993					
1	Frank McGuire	1957					
		NAL FOURS, UNC COACHES					
11	Dean Smith	1967, 1968, 1969, 1972, 1977, 1981,					
		1982, 1991, 1993, 1995, 1997					
3	Roy Williams	2005, 2008, 2009					
_2	Bill Guthridge	1998, 2000					
1	Ben Carnevale	1946					
1	Frank McGuire	1957					
	MOS	T WINE LINE COACHES					
879	Dean Smith	T WINS, UNC COACHES 1961-97					
282	Roy Williams	2003-active					
164	Frank McGuire	1952-61					
100	Tom Scott	1947-52					
85	Bill Lange	1940-44					
00	Dill Larige	10-10					
	MOST ACC REGI	JLAR-SEASON WINS, UNC COACHES					
364	Dean Smith	1961-97					
117	Roy Williams	2003-active					
84	Frank McGuire	1953-61					
32	Bill Guthridge	1997-2000					
23	Matt Doherty	2000-03					
	•						
W	ILLIAMS' MOST W	INS AGAINST OPPONENT (ALL YEARS)					
35	Kansas State	35-4					
33	Colorado	33-2					
_25	NC State	25-2					
_25	Nebraska	25-8					
25	Iowa State	25-11					
		WINS AGAINST OPPONENT (AT UNC)					
20	NC State	20-2					
15	Clemson	15-2					
15	Florida State	15-5					
_13	Virginia	13-4					
	14: :						
12	Miami	12-4					
12 12	Miami Maryland	12-4 12-5					

head coach on April 14, 2003, 10 days after leading Kansas to the NCAA championship game against Syracuse.

Williams was an assistant coach at Carolina from 1978-88. Working for Dean Smith, he helped coach such standouts as Mike O'Koren, Al Wood, James Worthy, Sam Perkins, Matt Doherty, Michael Jordan, Brad Daugherty, Kenny Smith, Joe Wolf, Steve Hale, Jeff Lebo, J.R. Reid and Scott Williams.

Carolina won the NCAA title in 1982, finished second in 1981 and won or shared six ACC regular-season titles and three ACC Tournament championships.

Kansas hired Williams on July 8, 1988, replacing another UNC Hall of Famer, Larry Brown. Williams coached a number of the finest Kansas players in history, including Mark Randall, Adonis Jordan, Rex Walters, Greg Ostertag, Scot Pollard, Jacque Vaughn, Raef LaFrentz, Paul Pierce, Drew Gooden, Nick Collison and Kirk Hinrich.

The Jayhawks averaged 27.9 wins per season with a high of 35 in 1997-98. He also won 30 in 1989-90, 34 in 1996-97, 33 in 2001-02 and 30 in 2002-03. The Jayhawks reached the Sweet 16 nine times and the Final Eight on five occasions.

In seven years of Big 12 Conference play, his teams went


94-18, capturing the regular-season title in 1997, 1998, 2002 and 2003 and the postseason tournament crown in 1997, 1998 and 1999. In 2001-02, KU became the first Big 12 team to go 16-0 in league play. From 1995-98, Kansas was a combined 123-17 – an average of 30.8 wins per season.

His teams have dominated at home, posting a record of 345-35 (.908). He led the Jayhawks to a 201-17 record (92.2) in Allen Fieldhouse, at one point winning 62 consecutive games. The Tar Heels are 141-18 at the Smith Center and 1-0 at Carmichael Arena under Williams and set the school record for consecutive home wins with 31.

Williams has coached players to 28 first-team all-conference honors, including 11 UNC selections. The 2012 season marked the first time in UNC history and only second time in ACC history that three players (Zeller, John Henson and Barnes) made the first team. Eight players – five Jayhawks, plus Hansbrough, Lawson and Zeller – have won conference player of the year honors.

Zeller and Marshall each earned first-team All-America honors in 2012, the 14th and 15th first-team All-America seasons by Williams' players.

Gooden (2002), Collison (2003), May (2005) and Hansbrough



Roy Williams & the NBA						
(player, last year under Williams)						
Rick Calloway, 1990						
Kevin Pritchard, 1990						
Mark Randall, 1991						
Adonis Jordan, 1993						
Rex Walters, 1993						
Darrin Hancock, 1994						
Greg Ostertag, 1995						
Scot Pollard, 1997						
Jacque Vaughn, 1997						
Raef LaFrentz, 1998						
*Paul Pierce, 1998						
Ryan Robertson, 1999						
Eric Chenowith, 2001						
Drew Gooden, 2002						
*Nick Collison, 2003						
*Kirk Hinrich, 2003						
Wayne Simien, 2003						
*Marvin Williams, 2005						
*Raymond Felton, 2005						
Sean May, 2005						
Rashad McCants, 2005						
Jawad Williams, 2005						
David Noel, 2006						
*Brandan Wright, 2007						
*Tyler Hansbrough, 2009						
*Ty Lawson, 2009						
*Wayne Ellington, 2009						
*Danny Green, 2009						
*Ed Davis, 2010						
*Harrison Barnes, 2012						
*Kendall Marshall, 2012						
*John Henson, 2012						
*Tyler Zeller, 2012						
*Reggie Bullock, 2013						
(*indicates active NBA player entering						
2013-14 season)						
Dov Williams?						

Roy Williams' First-Round NBA Draft Picks

Mark Randall, 1991
Rex Walters, 1993
Greg Ostertag, 1995
Scot Pollard, 1997
Jacque Vaughn, 1997
Raef LaFrentz, 1998
Paul Pierce, 1998
Drew Gooden, 2002
Kirk Hinrich, 2003
Nick Collison, 2003
Marvin Williams, 2005
Raymond Felton, 2005
Sean May, 2005
Rashad McCants, 2005
Wayne Simien, 2005
Brandan Wright, 2007
Tyler Hansbrough, 2009
Ty Lawson, 2009
Wayne Ellington, 2009
Ed Davis, 2010
Harrison Barnes, 2012
Kendall Marshall, 2012
John Henson, 2012
Tyler Zeller, 2012
Reggie Bullock, 2013

(2008) won National Player of the Year honors and LaFrentz (1997 and 1998), Pierce (1998), Gooden (2002), Collison (2003) and Hansbrough (2007, 2008 and 2009) have earned consensus firstteam All-America honors.

NBA teams have selected 25 of his players in the first round, including Reggie Bullock, whom the Clippers selected in 2013. Barnes, Marshall, Henson and

- ✓ Inducted into the Naismith Hall of Fame in September 2007
- ✓ Reached 700 wins in fewer seasons than any coach in history
- ✓ No. 1 in the country in win percentage among active coaches with 20 years of head coaching experience (.795)
 - ✓ Sixth all-time in win percentage
- ✓ One of 14 coaches all-time (five active) to win multiple NCAA championships
- ✓ Fourth all-time in Final Four appearances with seven, including five in the last 12 years
 - ✓ Third all-time in NCAA Tournament wins with 62
- ✓ Only coach to win an NCAA Tournament game in 20 consecutive seasons (an NCAA record)
- ✓ Third among active coaches in NCAA Tournament win percentage (.747)
- \checkmark One of four coaches in history to lead two schools to the NCAA championship game
- $\ensuremath{\checkmark}$ One of three coaches in history to lead two different teams to multiple Final Fours
- ✓ His teams have been a No. 1 seed in the NCAA
 Tournament 10 times
 - ✓ Won regular-season conference titles 15 times
 - ✓ Has posted 10 30-win seasons, second-most in history
- ✓ Has won 20 or more games 23 times (and 19 or more in all 25 years)
- \checkmark Averaged 80 points or more per game 19 times in 25 years

- ✓ Unbeaten home record eight times
- ✓ Second-winningest coach in UNC and Kansas history
- ✓ Has won more games than any coach after eight, nine, 10, 11, 12, 13, 14, 15, 16, 17, 18, 19, 20, 21, 22, 23, 24 and 25 seasons as a head coach
- ✓ One of three UNC coaches (with Frank McGuire and Dean Smith) to win an NCAA title
- \checkmark 34-year record as assistant and head coach 946 wins, 233 losses
- ✓ Served as a 2004 United States Olympic Team assistant coach
- ✓ National Coach of the Year in 1990, 1991, 1992, 1997, 2005, 2006 and 2009
 - ✓ Conference Coach of the Year nine times
- ✓ Received the John Wooden Legends of Coaching Award from the Los Angeles Athletic Club in 2003
- ✓ Home record (at Allen Fieldhouse and Dean E. Smith Center) of 345-35, a win rate of 90.8 percent
- ✓ Teams have been ranked No. 1 in the nation in 11 seasons and at least No. 2 in the country in 16 of 25 seasons
- ✓ Has coached four National Players of the Year, 13 first-team All-Americas, nine conference player or athletes of the year, 27 first-team all-conference players and 36 academic all-conference selections
 - ✓ Has coached 25 first-round NBA Draft picks

Zeller were all first-round picks in 2012, the second time that four Tar Heels went in the first round in the same draft. In 2005, UNC became the first program to have four players chosen in the NBA Lottery when Marvin Williams, Felton, May and Rashad McCants were selected.

Williams emphasizes academic and personal development. May, the 2005 Final Four MVP, entered the NBA Draft after his junior year but later earned his degree. Marvin Williams, who went to the NBA in 2005 after just one season, has taken summer classes in Chapel Hill each year since.

"What he has meant to me personally, I can't put into words," Marvin Williams said. "I've never had another person outside my family care about me as much as Coach Williams has. I can never thank him enough for the things he has done for me."

Four of his players have earned first-team Academic All-America honors – Jayhawks Vaughn (twice), Jerod Haase and Ryan Robertson at Kansas and Carolina's Tyler Zeller (twice) – and 37 have earned academic all-conference honors, including Zeller, a four-time recipient. Zeller became the first Tar Heel to be named the Academic All-America of the Year, became the school's first two-time, first-team Academic All-America

and was twice named the ACC's top scholar-athlete. Vaughn also was the Academic All-America of the Year, making Williams the only coach in the last 25 years to have two different players win that award.

Williams grew up in the Biltmore neighborhood of south Asheville. He attended Roberson High, where he played for Coach Buddy Baldwin. He played on Carolina's freshman team in 1968-69 and earned a bachelor's degree in education in 1972 and a master's degree in teaching in 1973.

He began his coaching career in 1973 at Owen High School in Swannanoa, N.C., and was inducted into Owen's Hall of Fame in 2010. He coached for USA Basketball teams in the 1991 World University Games, the 1992 U.S. Olympic Development Team, a U-22 tournament in Argentina in 1993 and the 2004 Olympics in Greece.

Several of his staff and players have gone on to head coaching positions, including Matt Doherty, Neil Dougherty, Jerry Green, Steve Robinson, Kevin Stallings, Mark Turgeon, Rex Walters, Wes Miller and Haase.

Williams was born on August 1, 1950. He and his wife, Wanda, a 1972 Carolina graduate, have a son, Scott, and a daughter, Kimberly. Scott earned a business degree

from UNC and played point guard for the Tar Heels in 1997-98 and 1998-99. Scott and his wife, Katie (Wolford), live in Charlotte, with their sons, Aiden and Court. Katie is a 2001 Carolina graduate and former cheerleader. She earned a doctorate in physical therapy from Boston University. Kimberly, who also lives in Charlotte, is a 2002 Carolina graduate with a degree in English and was a member of the UNC dance team in 2000 and 2001.

The Williams family has contributed more than \$400,000 to the Carolina Covenant, an initiative at UNC that allows low-income students to attend the University debt free. Roy and Wanda serve as honorary chairs of a \$10 million campaign to endow the program. Coach Williams hosts an annual Coaches vs. Cancer breakfast that has raised more than \$1.4 million and directs the autographed basketball program that has contributed more than \$1 million to local charities. In August 2012, Williams was honored by the American Cancer Society for his efforts in the fight against cancer. In 2013, Williams spoke to the United States Congress to advocate for cancer research funding.



"He puts a lot on your plate. He forces you to grow up early, especially in the basketball world. He puts a lot on you, from calling the plays to running the team. He puts a lot of responsibility on you, and I think that, at the end of the day, makes you a better player."

Denver Nuggets point guard Ty Lawson

"He's the best coach I've ever had. He runs a pro system and he does a great job of getting the most out of his players within a team concept."

- Kendall Marshall, Phoenix Suns

"What Coach Williams has meant to me personally, I can't put into words. I've never had another person outside of my family care about me as much as he has. I can never thank him enough for the things he's done for me."

- Marvin Williams, Utah Jazz

"What makes Coach Williams one of the great coaches isn't just his extraordinary record, but his dedication to his players. He's just as serious about making these guys into men and into leaders as he is into making them champions."

- President Barack Obama

Against Ranked Teams (AP poll): 121-92

"His willingness to understand the athlete and get the best out of the athlete is what makes Roy a Hall of Famer — his patience, his knowledge for the game, his effort and diligence to understand the game and understand the player and how they can co-exist. To me, that's a Hall of Fame-type guy, someone who makes adjustments according to the personnel rather than forcing his way of thinking on a team or a player. That's not Coach Williams."

— Former Tar Heel & Hall of Famer Michael Jordan (UNC '86)

"Williams recruits to his very up-tempo style of play and uses the depth he recruits."

- ESPN.com

"I have never seen one player or one person or one coach who has outcompeted Roy Williams."

— Jay Bilas, ESPN

"The amazing thing about Coach Williams is the person everyone sees on TV all the time is really the same guy we see every day. There's nothing fake about him. He is the embodiment of hard work, a guy who never quits, is humble yet confident, is willing to give back to the game, and who teaches us every day the values of education and his players growing as people and players. He's the best there is."

— Marcus Ginyard (UNC '10)

"Williams is building a new monument to Carolina, which now sets the standard for every other program in the country."

- Dick Weiss, New York Daily News

"There isn't a more perfect union in college basketball than Roy Williams and Carolina; the ideal combination of style and substance, recruiting might and coaching acumen, of championships won and won and, most certainly, won again."

- Dan Wetzel, Yahoo! Sports

"Roy has done a phenomenal job of sustaining this program to the highest level. He has a commitment to excellence, attention to detail and the ability to recruit some outstanding student-athletes."

John Kuester (UNC '77), longtime NBA coach

"I love honesty, and Coach Williams is going to give you that every time you talk to him about any subject. He is absolutely what he was when he came in my house to recruit me. I got lucky for someone to come into my house who is a great person, a great man and is still the same person today."

— Deon Thompson (UNC '10)

"Roy is as good as it gets in a person. There's nothing deceptive about him. He is what he is — a wonderful person and a great coach. If you watch his teams, you know they've been coached. If you go to his practices, you know why his teams are successful. His players play the right way. They're team-oriented. They play a fun way offensively. They're aggressive. He changes defenses. He's just a wonderful coach."

Hall of Famer Jerry West, longtime NBA executive

"Coach means so much to me. He's been not only a coach but a positive role model and a father figure."

- Wayne Simien (Kansas '05)

NA/i-ra	Data	ROY WILLIAMS' M	
Win	Date	Score, Opponent	Note
1	11/25/88	94-81, Alaska-Anchorage	First win as college head coach
75	3/23/91	93-81, Arkansas	Advances to first Final Four
76	3/30/91	79-73, North Carolina	Advances to national championship game
100	3/13/92	84-66, Colorado	100th win (in 129 games)
102	3/15/92	66-57, Oklahoma State	First Big 8 Tournament championship
132	3/27/93	83-77, Indiana	Beats No. 1 Hoosiers to reach second Final Four
200	1/28/96	88-73, Nebraska	Eighth-fastest ever to 200 wins
285	11/21/98	91-67, Fort Hays State	Last of KU-record 62 straight home wins
300	2/20/99	60-50, Oklahoma	Tied for third-fastest to 300 behind Bee, Rupp
304	3/7/99	53-47, Oklahoma State	Third straight Big 12 Tournament title
388	3/24/02	104-86, Oregon	Returns Kansas to Final Four
400	1/15/03	98-70, Wyoming	Fourth fastest to 400 wins
417	3/29/03	78-75, Arizona	Earns second straight trip to Final Four
418	4/5/03	94-61, Marquette	Last win at Kansas, advances to national title game
419	11/22/03	90-64, Old Dominion	First win as head coach at North Carolina
463	3/6/05	75-73, Duke	Clinches first outright ACC regular-season title
468	3/27/05	88-82, Wisconsin	First Final Four as UNC head coach
470	4/4/05	75-70, Illinois	Beats No. 1-ranked Illinois for NCAA championship
500	12/9/06	94-69, High Point	Fastest to 500 wins
521	3/11/07	89-80, NC State	First ACC Tournament title
560	3/29/08	83-73, Louisville	Wins NCAA East Regional
583	2/15/09	69-65, Miami	Passes McGuire as UNC's 2nd-winningest coach
590	3/21/09	84-70, LSU	First UNC coach to win 30 in three straight seasons
592	3/29/09	72-60, Oklahoma	Advances to fifth Final Four in eight years
594	4/6/09	89-72, Michigan State	Wins second NCAA championship
600	11/29/09	80-73, Nevada	Fastest to 600 wins in NCAA history
618	11/28/10	74-69, College of Charleston	200th win at UNC
700	3/22/13	78-71, Villanova	Third fastest to 700 behind Rupp and Tarkanian
UNC Re	Record: 700-1 ecord: 282-78 Record: 345-35		Against No. 1-Ranked Teams: 6-6 In Conference Tournament: 39-19 In NCAA Tournament: 62-21

In Overtime: 18-15



THE ROBINSON FILE

- Named one of the nation's top 25 recruiters four times. Named the fourth-best assistant in the nation in 2010 and one of the ACC's top five assistants in 2012.
- Duties at UNC include recruiting, scouting and bench coaching
- Has seven years of head coaching experience, including two at Tulsa (1995-97) and five at Florida State (1997-2002)
- Born: October 29, 1957
- Education: Radford, 1981; Radford, 1985 (Master's)
- Playing experience: Ferrum JC (1976-78); Radford (1978-80)
- Previous head coaching experience: Tulsa (1995-97), Florida State (1997-2002)
- Previous assistant coaching experience: Radford (1983-86); Cornell (1986-88), Kansas (1988-95; 2002-03), North Carolina (2004-present)
- Family: Wife Lisa; Has two sons, Tarron and Denzel, and two daughters, Shauna and Kiaya

Steve Kobinson



Steve

Assistant Coach
11th season at Carolina



The Robinson Family — Shauna, Lisa & Kiaya (front); Denzel, Steve & Tarron (back) A former head coach and repeatedly recognized as one of the nation's top assistants, Steve Robinson is in his 11th year at Carolina and his 19th as a member of Roy Williams' staff.

Williams' top assistant on the bench, Robinson has been named one of the top 25 recruiters in college basketball four times since coming to Carolina. In 2010, FoxSports.com named him the fourth-best high-major assistant coach in all of college basketball.

His primary responsibilities include scouting, recruiting and bench coaching. He helped recruit future NBA Draft Lottery picks Harrison Barnes, John Henson, Ed Davis, Marvin Williams, Brandan Wright and Paul Pierce to Carolina and Kansas. Robinson works directly with the Tar Heel perimeter players, helping to mentor Cousy Award-winning point guards Raymond Felton, Ty Lawson and Kendall Marshall.

Robinson was head coach at Tulsa for two years and at Florida State for five years. As head coach at Florida State, he led the Seminoles to the second round of the 1998 NCAA Tournament. Robinson was head coach at Tulsa in 1995-96 and 1996-97. He led the Golden Hurricane to a 46-18 record and back-to-back appearances in the NCAA Tournament.


Robinson was an assistant at Kansas from 1988-95 and in 2002-03. Before joining Williams in 1988, Robinson spent two years as an assistant coach at Cornell and three seasons at his alma mater, Radford.

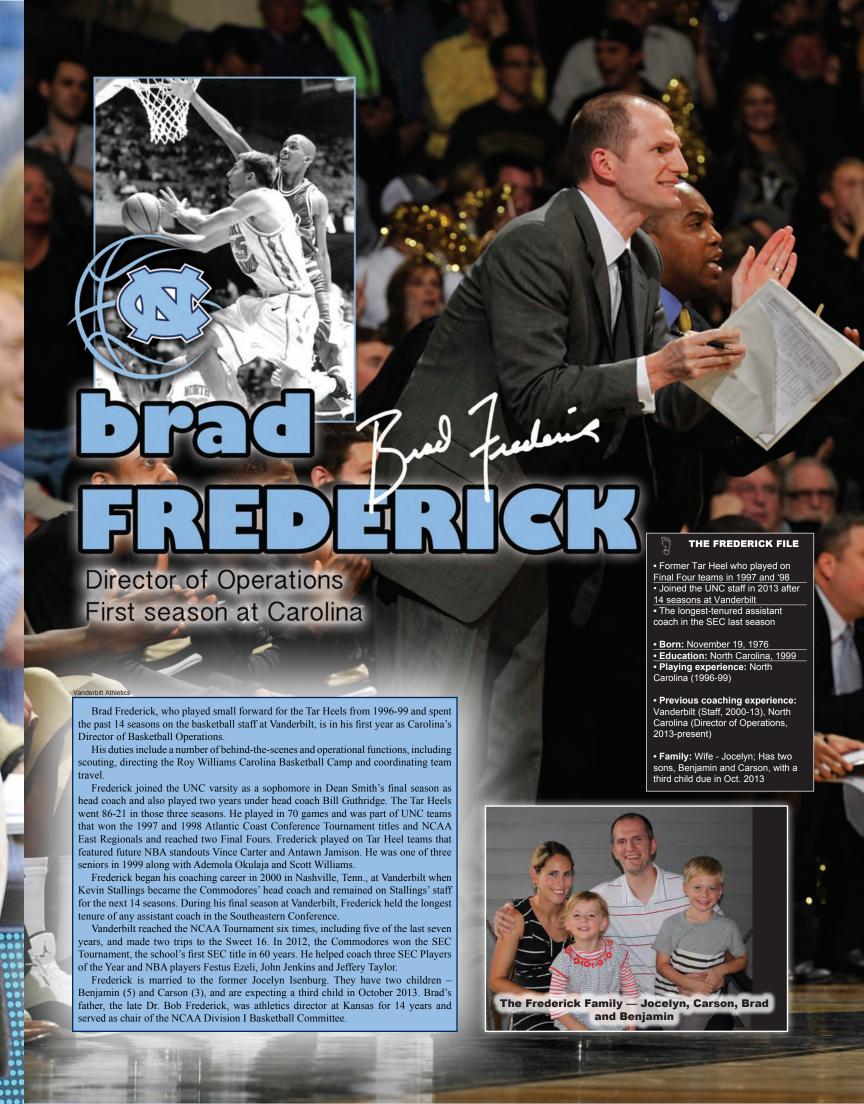
A native of Roanoke, Va., Robinson graduated from William Fleming High School, and attended Ferrum Junior College, where he played basketball for two seasons. He was team captain in 1980 and 1981. While at Radford, he earned his bachelor's degree in health and physical education in 1981 and his master's degree in counseling in 1985.

He is a member of both the Ferrum Junior College and Radford University Halls of Fame.

Robinson was born Oct. 29, 1957. He and his wife, Lisa, have four children – daughters Shauna and Kiaya and sons Tarron and Denzel.







BASKETBALL STAFF

JONAS SAHRATIAN Strength & Conditioning Coordinator



One of the top strength & conditioning coordinators in college basketball, Jonas Sahratian enters his 10th season with the Tar Heel men's basketball program. He also served in the same capacity at the University of Kansas for five seasons.

Sahratian (whose name is pronounced suh-RAY-shun) plans and coordinates strength and conditioning for men's basketball while also working with the diving team. He has been a part of three Final Fours and two NCAA championships at Carolina, in addition to two other Final Fours at Kansas.

He worked with Carolina head coach Rov Williams at Kansas from January 1999 to April 2003. He also coordinated strength and conditioning for the volleyball, swimming and diving teams at Kansas and assisted with football from 1999-2001.

A native of Detroit, Mich., Sahratian graduated from Western Michigan University in 1997 with a bachelor of science degree in exercise science. In 2000 he received his master's in exercise physiology from Kansas.

In addition to working with Kansas athletics, Sahratian interned for two years at the Chicago Bulls/Vermeil's Sports and Fitness in Deerfield, Ill. He worked in Chicago during the Bulls' championship seasons in 1996-97 and 1997-98.

He is a certified strength and conditioning specialist through the National Strength and Conditioning Association and a certified club coach through USA Weightlifting.

Sahratian and his wife, Grechen, have a daughter, Natalie, born in March 2010.



The Sahratian Family — Jonas, Natalie and Grechen

ERIC HOOTS

Assistant to the Athletic Director & Director of Player Development



Eric Hoots is in his 10th year on staff for the UNC men's basketball program. In his new role as Assistant to the Athletic Director for Men's Basketball and Director of Player Development, he is responsible for a wide variety of tasks essential

to the program's success.

Hoots serves as the program's in-office academic coordinator. As the contact with the Student Academic Support office, he is responsible for keeping up with the players' academic progress. Hoots is also responsible for the team's equipment needs, including managing the budget, ordering apparel and serving as a liaison between the Nike and the basketball staff.

Hoots is the primary contact for former Tar Heel players playing professionally in the NBA and abroad. He assists with oncampus recruiting and also functions as video coordinator, responsible for handling all the team's video needs.

A 2004 North Carolina graduate majoring in Communications, Hoots was a three-year Tar Heel varsity manager. Hoots served as head manager as a senior in Roy Williams' first season as the head coach in Chapel Hill. While working under Williams, Hoots earned his Master's in Sport Administration from Virginia Commonwealth in 2010.

Hoots, a Newton, N.C. native, married Amy Howe in 2009. Amy writes for the CAROLINA digital magazine and stays home with their two sons, Brady, born in 2011, and Jackson, born May of 2013.



The Hoots Family — Eric, Brady, Amy and Jackson

DOUG HALVERSON Head Athletic Trainer



Doug Halverson joined UNC's Sports Medicine staff in 2005 and is in his first season as the head athletic trainer for the men's basketball and JV basketball program.

He joined the men's basketball staff in 2013

after spending eight years working as a staff athletic trainer for the football (2007-13), women's lacrosse (2005-13), field hockey (2005-07), and men's and women's golf (2006-07) programs.

Halverson returned to UNC after working at Georgia State University, where his primary responsibility was coverage of the women's basketball team and supervising graduate athletic trainers in coverage of spring sports.

Halverson is a 2002 graduate of UNC, where he earned a B.A. in Exercise and Sport Science with a specialization in Athletic Training. While serving as a student athletic trainer from 1999-2002, he worked with the women's soccer, volleyball, and track and field teams.

Following his undergraduate Halverson continued his education at UNC. where he served as a graduate assistant athletic trainer, working mainly with the Tar Heel football and men's and women's tennis programs. He received a M.A. in Exercise and Sports Science - Athletic Training in 2004.

He has been an NATABOC Certified Athletic Trainer (ATC) since 2002 and has been an NSCA Certified Strength and Conditioning Specialist (CSCS) since 2005.

Halverson is a native of Winston-Salem and lives in Chapel Hill with his fiancee, Emily Kiser.



Doug Halverson with his fiancee, **Emily Kiser.**

BASKETBALL STAFF



Sean Dwyer Head Manager



Richie LaGrotta Manager



Mary Ellen Weylandt

Manager



Elizabeth Goodwin

Manager



Forrest Reynolds
Manager



Caleb Royster
Manager



Kaye Chase Office Staff



Cynthia Friend Office Staff



Nadia Lynch Office Staff



Dr. Mario Ciocca *Director of Sports Medicine*



Dr. Tom Brickner Team Physician



Dr. Alex Creighton Team Orthopaedist



Angie Bitting Smith Center Director



Curt Brossman
Smith Center
Operations Assistant



Angie King Smith Center Operations Assistant



Randy Young Smith Center Maintenance Director



Shane Parrish Equipment Manager



Ronnie Sykes Smith Center Security

JENN TOWNSEND Academic Advisor



Jenn Townsend is in her fifth season as an academic advisor at Carolina, currently working with the men's basketball and men's soccer teams.

Townsend previously spent three years at the University of Minnesota,

where she was an academic counselor for the men's and women's basketball and softball squads.

Prior to her stint with the Golden Gophers, she worked for nearly four years at Indiana University, where she was an academic advisor for the men's and women's basketball, men's and women's soccer, baseball and field hockey teams. She also spent one year as a high school social studies teacher in Ann Arbor, Mich.

A 1998 graduate of the University of Pittsburgh, Townsend earned an M.A. from the University of Michigan in 2000. She is a native of Saginaw, Mich.



2013-14 Smith Center Maintenance Staff (left to right):
David Thomas, Steve McClannan, Kip Holsonback, Jamie Groce, Randy Young, Jonathan Guthrie, Chad
Wade, Michael Copeland, Billy Modlin (Not Pictured: Justin Matthews)

ACADEMIC EXCELLENCE

• The Academic Support Program assists Tar Heel student-athletes in exploring their interests and abilities, enjoying a broad educational experience and reaching their academic goals.

 An emphasis is placed on freshmen transitioning from high school to college through a variety of academic programs such as academic counseling, individual tutoring, group review sessions and supplemental instruction.

James Michael McAdoo, a junior history major, in front of the Loudermilk Center for Excellence, which houses the Academic Support Program for Student-Athletes







The UNC team travels with an academic counselor, staying focused on academics even on road trips

Tyler Zeller

- 2012 Academic All-America of the Year
- Two-time first-team Academic All-America
- Two-time winner of ACC's Skip Prosser Award (given to the conference's top men's basketball student-athlete)
- 2012 ACC Honorary Postgraduate Scholarship winner

The Carolina men's basketball team has been honored in six of the last eight years for having an Academic Progress Rate among the top 10 percent nationally. The Tar Heels scored a perfect 1,000 APR in in their NCAA championship season in 2008-09.



"I absolutely believe that what I learned as a Carolina basketball player is transferable to the business world. When I became CEO, we did a lot of leadership training. In that training I talked a good deal about the values of the Carolina program, and about what I learned and how I apply it to business. The discipline, values, teamwork and a lot of the organization can easily be applied to the business world from the culture that Coach Smith created and is still in practice at Carolina today."

> – Bill Harrison (UNC '64), former CEO of JP Morgan/Chase

ACADEMIC AND ON-COURT NATIONAL CHAMPION

The website "Inside Higher Ed" filled out a 2009 NCAA Tournament bracket based on the NCAA's APR ratings, and Carolina was declared champion.



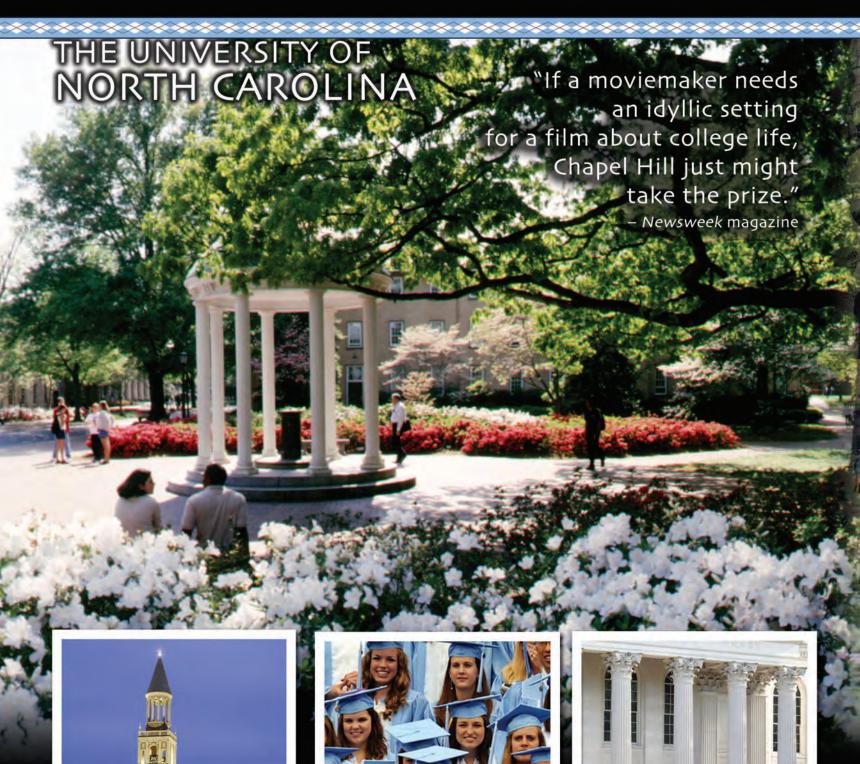


As a freshman, Harrison Barnes delivered the CREED address at the annual Leadership Academy banquet, representing all first-year student-athletes.



Celebrating 10 years
of Developing
World-Class Leaders
for a Lifetime
of Service and Success

As the nation's premier leadership development program in collegiate athletics, the *Richard A. Baddour*Carolina Leadership Academy develops, challenges and supports student-athletes, coaches and staff in their continual quest to become world class leaders in athletics, academics and life.










First and Finest

The oldest public university, in an oustanding college town



"I like to believe I am an example of what the UNC system is all about – taking small-town kids and giving them worldly exposure so that they can contribute in their communities and wherever opportunities lead them."


commo an un commo

– John Skipper President of ESPN, UNC Graduate

- Carolina's vibrant people and programs attest to the University's long-standing place among leaders in higher education since it was chartered in 1789 and opened its doors for students in 1795 as the nation's first public university. Situated in the beautiful college town of Chapel Hill, N.C., UNC has earned a reputation as one of the best universities in the world. Carolina prides itself on a strong, diverse student body, academic opportunities not found anywhere else, and a value unmatched by any public university in the nation.
- UNC's educational offerings include 78 bachelor's, 112 master's, 68 doctorate and seven professional degree programs through 14 schools and the College of Arts and Sciences.

For much more on the University of North Carolina and all it has to offer, go to unc.edu.

GoHeels.com ◆ Page 63 ◆ @UNC_Basketball



THE RAMS CLUB













On December 7, 1938, a group of UNC supporters took a step that forever changed the face of Carolina Athletics.

The incorporation of The Educational Foundation (a.k.a. The Rams Club) has resulted in hundreds of millions of dollars in scholarship support to thousands of Carolina student-athletes; financial assistance only made possible through the commitment from tens of thousands of Rams Club members over the past 75 years.

While the generosity and longevity of The Rams Club has been remarkable, these have only been THE FIRST 75 YEARS of supporting Carolina's student-athletes. As we recognize this milestone over the course of this next year, we'll celebrate the tremendous accomplishments made possible with member supportandlookforwardtotheachievementsthatareyettocome.

OUR MISSION

The Educational Foundation, Inc., was chartered December 7,1938, to provide assistance to the University of North Carolina at Chapel Hill for the following: to offer financial aid to worthy young men and women seeking an education at the University of North Carolina at Chapel Hill, and to support University programs by providing services and funds for the construction of facilities or purchase of equipment.



More than \$175M in Scholarship support provided since 1938.



Over 17,000 Scholarships provided since 1938.





Members of The Rams Club enjoy many great benefits - the most rewarding benefit being your commitment to provide opportunities for worthy young men and women to represent Carolina. Members also receive ticket priority over the general public for football, men's and women's basketball and baseball as well as exclusive access to the latest Carolina news and special events. For more information on how you can help secure the future success of Carolina Athletics and enjoy the benefits of being a Rams Club member, visit RamsClub.com.


As we remember the incredible on-field and off-field achievements of Carolina student-athletes since 1938, it's important we also continue to realize that we're not done. There will be another four-time All American, another Olympian, another revolutionary doctor, another innovative businessman, another amazing mother – with your continued support, we can all look forward to seeing who they will be. After all, these really have only been THE FIRST 75.

CAROLINA FAMILY Once a Tar Heel, always a Tar Heel



"What's unique is the unity and the bond established in the short time you are at the University. It's a family atmosphere. You find yourself taking care of family members. It's hard for people outside of that to understand, but as long as people within understand it's something we cherish, no matter what happens to us or where we go. You will always cherish that relationship from the University of North Carolina."

- Michael Jordan








"I feel like we have a different type of bond. That Carolina basketball family is like no other."

- Kendall Marshall





"Carolina gets in your blood.

You see all the former guys coming back, and you want to be a part of that. It just seems like something you're supposed to do as a Carolina guy, and no matter how long you stay in school, you always look forward to coming back. In the NBA, Carolina guys look after each other. We're part of each others' lives."

- Vince Carter (UNC '01), Eight-time NBA All-Star



oluth, UNC





MILL



"I spent the best years of my life here being around the student body and my teammates. The experiences we shared together are things you can't easily forget. I'll always be a Tar Heel, no matter where I play in the NBA."

- Kendall Marshall 🖭

TARHELLS



PLAY HARD PLAY SMART PLAY TOGETHER



THE CAROLINA WAY



WHY CAROLINA?

- 6 national championships
- 18 NCAA Final Fours
- 11 National Players of the Year
- 37 first-team All-Americas
- 17 ACC Tournament titles
- 29 ACC regular-season crowns
- 14 ACC Players of the Year
- 9 Naismith Hall of Famers
- 44 NBA championship rings
- No. 3 all-time in NCAA wins
- 45 NBA first-round draft picks



"Simply put, North Carolina has everything you want in a basketball program: tradition, historical success, current success, an enormous and passionate fan base, quality facilities, complete national recruiting reach and a Hall of Fame coach who already has won a national title at the school."

- ESPN.com

"Playing basketball for Carolina is like playing baseball for the Yankees or playing in the NBA for the Celtics or the Lakers. It's right there with those programs in terms of their importance and the way that they sustain greatness over a long period of time."

 Mitch Kupchak (UNC '76), L.A. Lakers General Manager



Left to right: Tyler Zeller, NCAA Champion in 2009; Eric Montross, NCAA Champion in 1993; and Sean May, NCAA Champion in 1995



In ranking Carolina the best coaching job in all of college hoops, ESPN.com wrote, "Why is UNC the best job in the country? UNC has the obvious things recruits want: great facilities, a chance at the pros, big-time exposure, a chance to play in the best rivalry in the country, a gorgeous campus — you name it. ... More than anything, though, it's the 'family' — the scores of current and former pro stars who still come to Chapel Hill to play in alumni games and watch the young guns take on Duke. More specifically, perhaps, it's Michael Jordan. ... If UNC has an edge over the rest, it comes from the Tar Heels brand, a brand built by [Dean] Smith and sustained by [Roy] Williams and long since ensured in relevance by the greatest basket-ball player who ever lived."

- ESPN.com, June 7, 2012







UNC ATHLETICS ADMINISTRATION



CAROL FOLT CHANCELLOR

Carol L. Folt took office as Carolina's 11th chancellor and first woman leader on July 1, 2013.

An internationally recognized environmental scientist and award-winning teacher, Folt served as interim president of Dartmouth College during 2012-2013. She also was Dartmouth Professor of Biological Sciences at the prestigious Ivy League

institution.

At Carolina, Folt's initial focus is on what students take away from their experience. "We're going to make sure that our students don't simply learn what we know, but they learn how to create what will be," she says. "We want Carolina graduates to be the leaders in creating new industries for the future."

An Akron, Ohio, native, Folt is a proud product of public higher education. Her parents were the first in their families to attend college.

She worked her way through the University of California at Santa Barbara as a waitress, earning a bachelor's degree in aquatic biology in 1976 and a master's degree in biology two years later. She received her doctorate in ecology in 1982 from the University of California at Davis and did postdoctoral work at the W.K. Kellogg Biological Station of Michigan State University.

After joining the Dartmouth faculty in 1983, Folt rose steadily through the academic and administrative ranks. She was named associate director of Dartmouth's Toxic Metals Research Program in 1998, and two years later became associate director of the Center for Environmental Health Sciences. In 2001, she was appointed dean of graduate studies and associate dean of the faculty for interdisciplinary programs. She was promoted to dean of the faculty in 2004, tapped as acting provost in 2009, and named provost in 2010.

As interim president, Folt helped identify opportunities for greater collaboration across schools to enhance academic quality and competitiveness, oversaw growth in global partnerships, and augmented support for faculty, student and community entrepreneurship and technological innovation. She spearheaded a year-long focus on the arts, co-education and the future of higher education. As provost, she led the first strategic planning process, engaging hundreds of faculty, staff and students. Following the economic downturn, she co-led efforts to resolve a \$100-million budget gap.

Folt is married to David Peart, a fellow professor of biological sciences at Dartmouth. They have two adult children, Noah and Tessa.



Dan Sear

BUBBA CUNNINGHAM ATHLETIC DIRECTOR



Lawrence R. (Bubba) Cunningham is in his second full year and third year overall as Carolina's director of athletics. One of Cunningham's first accomplishments at UNC was the development of a strategic plan that adopted the mission statement – "We Educate and Inspire Through Athletics" – and identified Responsibility, Innovation, Service and

Excellence (RISE) as the department's core values.

Last year, Carolina finished eighth in the NACDA Director's Cup on the strength of national championships in women's soccer and women's lacrosse. The Tar Heels also had Top 10 finishes in field hockey (second), baseball (third), men's lacrosse (fifth), men's soccer (fifth) and women's tennis (fifth). The women's tennis team captured the ITA national indoor title and six other programs finished in the Top 25. Larry Fedora, one of two UNC head coaches hired by Cunningham, led the football team to share of first place in the Coastal Division.

UNC's women's program captured the 2013 Capital One Cup, which is awarded to the nation's best Division I athletics program.

A record 329 Tar Heel student-athletes made the ACC Honor Roll, which requires a cumulative GPA of at least 3.0.

Cunningham is in his 11th year as a Division I director of athletics, including six years at Tulsa and three years at Ball State. From 1988-2002, Cunningham worked at his alma mater, the University of Notre Dame.

He earned his bachelor's and master's degrees in business administration, in 1984 and 1988, respectively, and was a member of the Irish golf team in 1982-83.

Cunningham served on the NCAA Division I Men's and Women's Golf Committees and is a member of NACDA's Executive Committee.

Raised in Naples, Fla., Cunningham and his wife, Tina, have four children: Matthew, Michael, John and Sarah.

CAROLINA ATHLETICS ADMIN	ISTRATION
Chancellor	Carol Folt
Director of Athletics	Bubba Cunningham
Faculty Athletics Representative	Lissa Broome
Exec. Assoc. AD	Larry Gallo
Sr. Assoc. AD/SWA	Dr. Beth Miller
Sr. Assoc. AD/Business & Finance	Martina Ballen
Sr. Assoc. AD/Chief of Staff & Tickets	Karlton Creech
Sr. Assoc. AD/Men's Basketball Operations	Clint Gwaltney
Sr. Assoc. AD/Compliance & Student Service	
Sr. Assoc. AD/Communications	Steve Kirschner
Sr. Assoc. AD/Facilities	Willie Scroggs
Sr. Assoc. AD/Marketing & Operations	Rick Steinbacher
Assoc. AD/Football	Corey Holliday
Assoc. AD/Risk Management	Paul Pogge
Assoc. AD/Compliance	Marielle vanGelder
Asst. AD/Marketing & Promotions	Michael Beale
Asst. AD/Communications	Kevin Best
Asst. AD/Facility Planning & Mgt.	Mike Bunting
Asst. AD/Emerging Media	Ken Cleary
Asst. AD/Olympic Sports & FB Operations	Ellen Culler
Asst. AD/Student-Athlete Development	Cricket Lane
Asst. AD/Business & Finance	Mike Perkins
Asst. AD/Tickets	Tim Sabo
Director of Academic Support Program	Michelle Brown
Director of Sports Medicine	Dr. Mario Ciocca
Director of Compliance	<u>Lance Markos</u>
Exec. Director of Rams Club	John Montgomery



NATIONAL SPOTLIGHT



GameDay Mainstays

Once again, Carolina will be a part of a broadcast of ESPN's College GameDay during the 2013-14 season (at Duke), playing in games at a GameDay site for a record 11th time.



Upper Deck produced a set of Carolina basketball trading cards, making UNC the first basketball program to receive a school-exclusive set from the company.





No college basketball program receives more national exposure than Carolina.



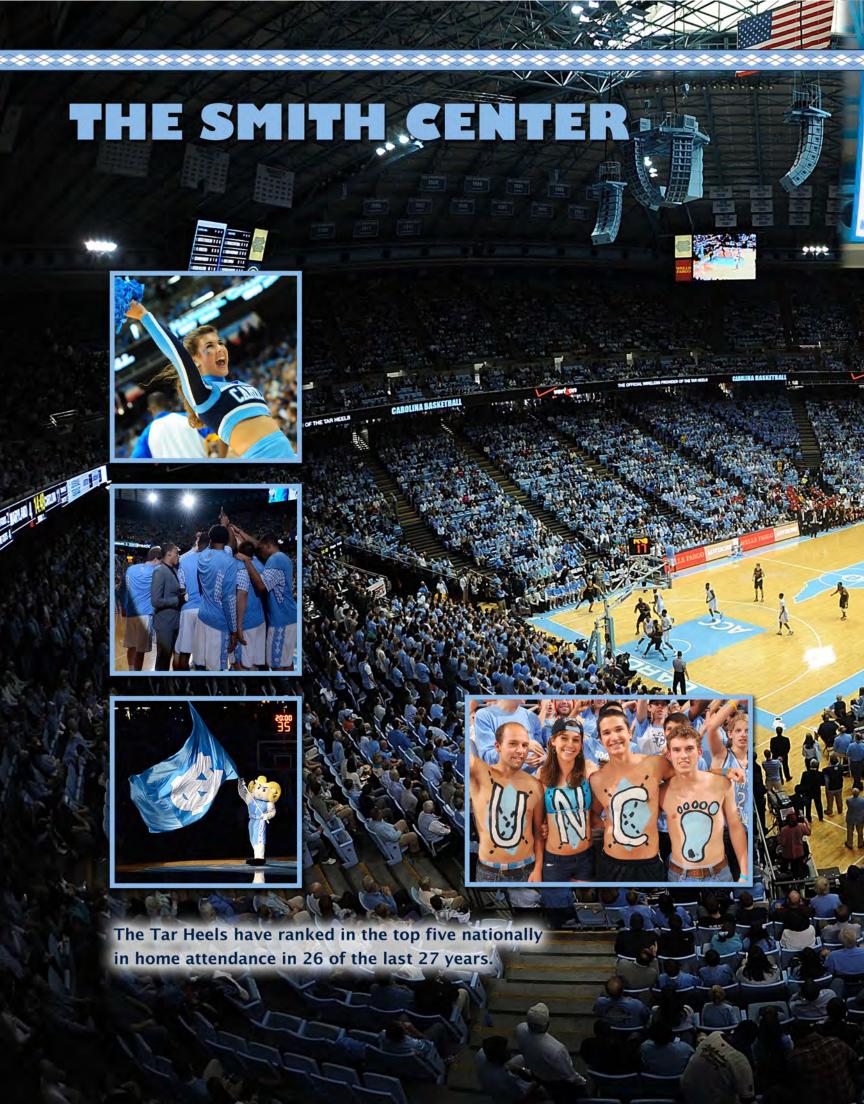
- Officially-licensed UNC merchandise is annually among the best-selling in the nation.
- The vast majority (over 80 percent in the last 10 seasons) of Carolina games are nationally televised, including at least 22 appearances this year.





















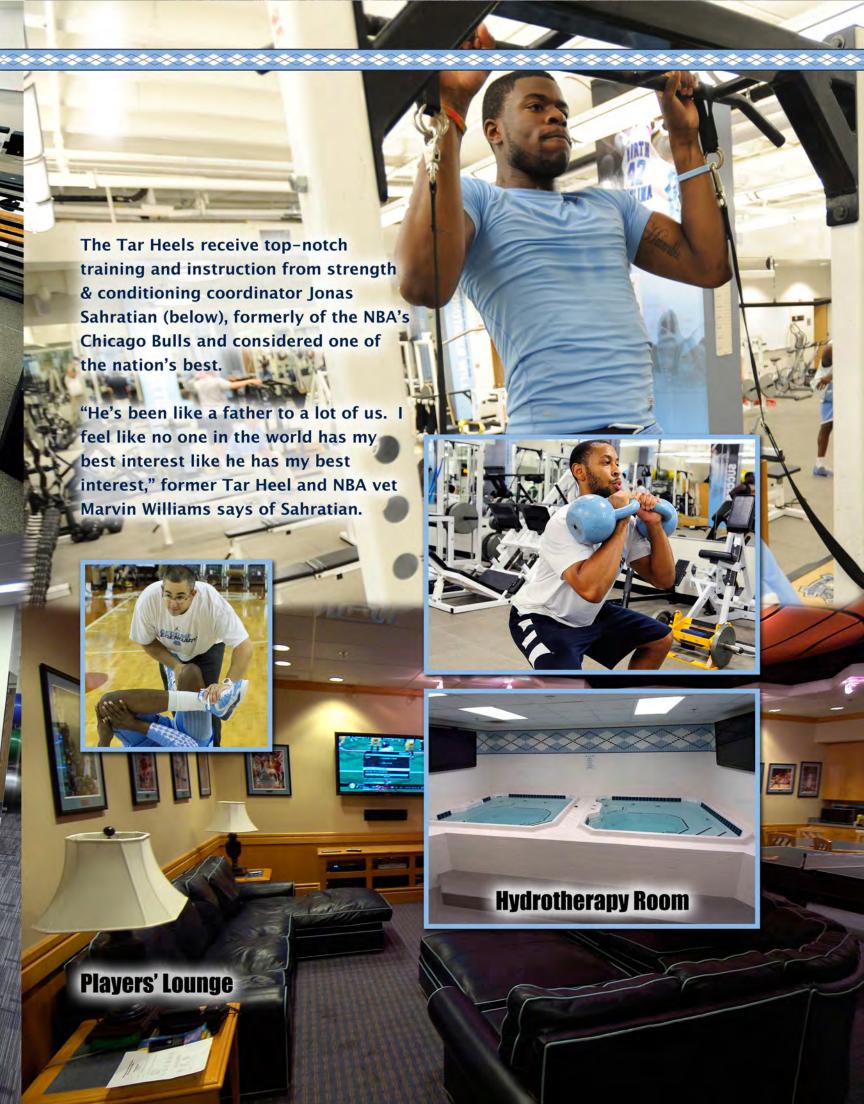






GAMEDAY EXCITEMENT





THE DEAN E. SMITH CENTER



The 2013-14 season is the 29th in which the Tar Heels will play in the Dean E. Smith Center. UNC has played 397 games in the Smith Center in front of a combined audience of over seven million fans. Carolina is 338-59 in the Smith Center, an impressive winning mark of 85.1 percent.

The Tar Heels have been in the top five in the national attendance leaders in 26 of the last 27 seasons.

The first game in the Smith Center featured No. 1 Carolina defeating No. 3 Duke, 95-92, in a battle of unbeaten teams on Jan. 18, 1986. The first Tar Heel basket was scored by Carolina center Warren Martin off a pass from Kenny Smith.

The Tar Heels have a 143-18 record (.888) in the Smith Center in Roy Williams' 10 years as head coach. Dean Smith led the Tar Heels to a 133-17 record (.887) in the building that bears his name.

RECENT RENOVATIONS

The Smith Center has undergone a number of improvements to keep it on the cutting edge of basketball arenas. The building added a new ribbon board surrounding the court for the 2012-13 season.

The men's basketball offices were completely renovated and expanded in 2010, while the team's varsity hallway also received a facelift.

The arena's lights and sound system were replaced and the training, weight and equipment rooms were expanded and renovated for 2009-10. A hydrotherapy room was added for the 2008-09 season.

In January 2008, the Carolina Basketball Museum opened in the new Williamson Athletics Center, adjacent to the Koury Natatorium. For photos and information about the museum, see GoHeels.com/Museum.

In 2006-07, the seats in the lower level and upper level ring were replaced. The playing floor was completely refinished and refurbished for the 2007-08 campaign.

Four high-resolution video boards were installed for the 2005-06 season. The boards measure 17.8 feet x 23.6 feet.

CAROLINA IN THE SMITH CENTER

	Overall	ACC
Year	Record	Record
1985-86	6-1	5-1
1986–87	13-0	7-0
1987–88	9-2	6-1
1988–89	12-2	6-1
1989–90	11-2	5-2
1990–91	11-2	5-2
1991–92	13-2	6-2
1992-93	12-0	8-0
1993–94	14-1	7-1
1994–95	12-1	7-1
1995–96	9-3	5-3
1996–97	11-1	7-1
1997-98	12-1	7-1 6-2
1998-99	12-2	6-2
1999-00	7-5	5-3 7-1 3-5
2000-01	12-2	7-1
2001-02	6-9	3-5
2002-03	13-5	5-3
2003-04	12-2	6-2
2004-05	15-0	8-0
2005-06	13-4	5-3
2006-07	16-1	7-1 6-2
2007-08	14-2	6-2
2008-09	14-1	7-1
2009-10	13-5	3-5
2010-11	15-0	8-0
2011-12	17-1	7-1
2012-13	14-2	7-2
Totals	338-59 (.851)	163-47 (.776)

opponents is 175-12 (.936) ✓ All-time Smith Center attendance is 7 956 088

At the same time, two 50-foot ribbon boards were added to the fascia around the upper level and a 40-foot video board was added to the front of the scorer's table.

In 2000-01, a standing-room-only section reserved for students opened on the baseline closest to the Carolina bench. The Rams Club funded a \$150,000 renovation that allowed approximately 400 students to move courtside.

In May 1980, the Department of Athletics, in conjunction with the Educational Foundation, embarked on a mission to raise millions of dollars from private donations to construct an arena. The real inspiration for the fundraising effort came from the campaign chairman, the late Hargrove "Skipper"

Six years, 2,362 donors and over \$34 million later, the premiere basketball arena in America became a reality. Dedicated in September 1986 as the Dean Edwards Smith Center, the 300,000-square-foot structure stands on seven and one-half acres of the University's south campus. Over 20,000 cubic yards of rock were removed to make room for the 340-foot-wide,

380-foot-long and 140-foot-high building.



SMITH CENTER RECORDS

Note: The "vs." designation means the record was established by UNC; the "by" designation means the record was established by an opposing team or a team competing in an NCAA Tournament game at the Dean E. Smith Center.

MOST POINTS

129 vs. VMI, Dec. 17, 1994

MOST POINTS IN A HALF

77 vs. VMI, Dec. 17, 1994 (1st half)

FEWEST POINTS IN A HALF

13 by NC State, Jan. 12, 2008 (1st half)

FEWEST POINTS IN A HALF BY UNC

18 vs. Wake Forest, Jan. 27, 1996 (1st half)

FEWEST COMBINED POINTS IN A HALF

39 - Jan. 26, 1997 vs. Clemson (UNC 23, Clemson 16, first half)

LARGEST HALFTIME LEAD

47 vs. Florida Atlantic, Dec. 19, 2006 (65-18)

LARGEST MARGIN OF VICTORY BY UNC

68 vs. The Citadel, Feb. 18, 1991 (118-50) 68 vs. UNC Asheville, Nov. 30, 2008 (116-48)

MOST POINTS IN A LOSS BY UNC

114 vs. Wake Forest, Dec. 20, 2003 (114-119) (3OT)

LARGEST MARGIN OF DEFEAT FOR UNC

29 vs. Duke, Jan. 31, 2002 (58-87)

MOST OPPONENT POINTS

119 by Wake Forest, Dec. 20, 2003 (3OT)

FEWEST POINTS BY UNC

48 vs. Boston College, Feb. 19, 2011

FEWEST OPPONENT POINTS

39 by Clemson Feb 16 1995

MOST POINTS, BOTH TEAMS

233 vs. Wake Forest, Dec. 20, 2003 (114-119) (3OT)

FEWEST POINTS, BOTH TEAMS

92 vs. Princeton, Dec. 13, 1997 (50-42)

MOST FIELD GOALS

53 vs. VMI, Dec. 17, 1994

MOST FIELD GOAL ATTEMPTS

91 by VMI, Dec. 17, 1994

HIGHEST FIELD GOAL PERCENTAGE

754 vs. Old Dominion, Dec. 1, 1992

HIGHEST FIELD GOAL PCT. IN A HALF

.857 vs. Old Dominion, Dec. 1, 1992 (24 of 28, 2nd half)

MOST FREE THROWS MADE

41 vs. Clemson, Jan. 28, 1998

MOST FREE THROW ATTEMPTS

59 vs. Clemson, Jan. 28, 1998

MOST THREE-POINT **FIELD GOAL ATTEMPTS**

42 by Clemson, Jan. 15, 1994

MOST THREE-POINT FIELD GOALS MADE

17 vs. Florida State, Jan. 25, 1995

17 by Duke, March 2, 1997

HIGHEST THREE-POINT FIELD GOAL PERCENTAGE

(min. eight made)

.889 vs. Stetson, Dec. 3, 1986 (8 for 9)

MOST BLOCKED SHOTS

14 on three occasions, most recently vs. VMI, Dec. 17,

MOST REBOUNDS

72 vs. Nicholls, Dec. 19, 2011

MOST ASSISTS

37 vs. VMI, Dec. 17, 1994

MOST PERSONAL FOULS

41 by Clemson, Jan. 28, 1998

TEAM RECORDS: SEASON

HIGHEST SCORING AVERAGE

95.2 in 1986-87 (1,238 in 13 games)

HIGHEST AVERAGE VICTORY MARGIN

HIGHEST SCORING AVERAGE ALLOWED

83.2 in 1989-90 (1,082 in 13 games)

HIGHEST FIELD GOAL PERCENTAGE

.577 in 1985-86 (237 of 411)

HIGHEST THREE-POINT FIELD GOAL PERCENTAGE

.451 in 1986-87 (79 of 175)

HIGHEST FREE THROW PERCENTAGE

.754 in 2008-09 (343 of 455)

INDIVIDUAL RECORDS

MOST POINTS (GAME)

Tyler Hansbrough vs. Ga. Tech, Feb. 15, 2006

MOST POINTS (CAREER)

1,321 Tyler Hansbrough (2005-09) (21.3 per game in 62 games)

MOST POINTS (SEASON)

385 Tyler Hansbrough (2007-08)

HIGHEST SCORING AVERAGE (SEASON)

24.1 Tyler Hansbrough (2007-08) (385 in 16 games)

MOST GAMES SCORING IN DOUBLE FIGURES

Rashad McCants (2002-03)

Tyler Hansbrough (2005-06)

CONSECUTIVE GAMES SCORING IN DOUBLE FIGURES

Tyler Hansbrough, 2005-09 42

MOST FG MADE (GAME)

Antawn Jamison vs. Maryland, Feb. 14, 1998 Derrick Chievous (Missouri) vs. Rhode Island, March 17 1988

MOST FG MADE (SEASON)

128 Rashad McCants (2002-03)

HIGHEST FG PERCENTAGE (GAME)

1.000 Scott Williams vs. Virginia, Jan. 13, 1990 (12 of 12)

MOST THREE-POINT FG MADE (GAME)

on three occasions, most recently by Grayson Flittner (Gardner-Webb), Nov. 23, 2009



Sean May had 26 points and a Smith Centerrecord 24 rebounds vs. Duke on March 6,

MOST THREE-POINT FG MADE (SEASON)

Rashad McCants (2002-03)

MOST THREE-POINT FG ATTEMPTS (GAME)

18 Dennis Scott (Georgia Tech) vs. UNC, Jan. 28,

HIGHEST THREE-POINT FG PERCENTAGE (Game, min. 5 made) 1.000 Geoff Brower (Florida State) vs. UNC, Feb. 24,

1996 (5 of 5)

MOST FT MADE (GAME)

Tyler Zeller vs. Maryland, Feb. 29, 2011

MOST FT ATTEMPTS (GAME)

Tyler Zeller vs. Maryland, Feb. 29, 2011

BEST FT PERCENTAGE (GAME, MIN. 10 MADE)

1.000 six times, most recently by Tyler Hansbrough vs. Kent, Jan. 2, 2008 (11 of 11)

BEST FT PERCENTAGE (SEASON, MIN. 25 MADE)

.905 Jeff Lebo, 1988-89 (38 of 42)

MOST REBOUNDS (GAME) Sean May vs. Duke, Mar. 6, 2005

MOST ASSISTS (GAME)

Raymond Felton vs. George Mason, Dec. 7, 2003

MOST STEALS (GAME)

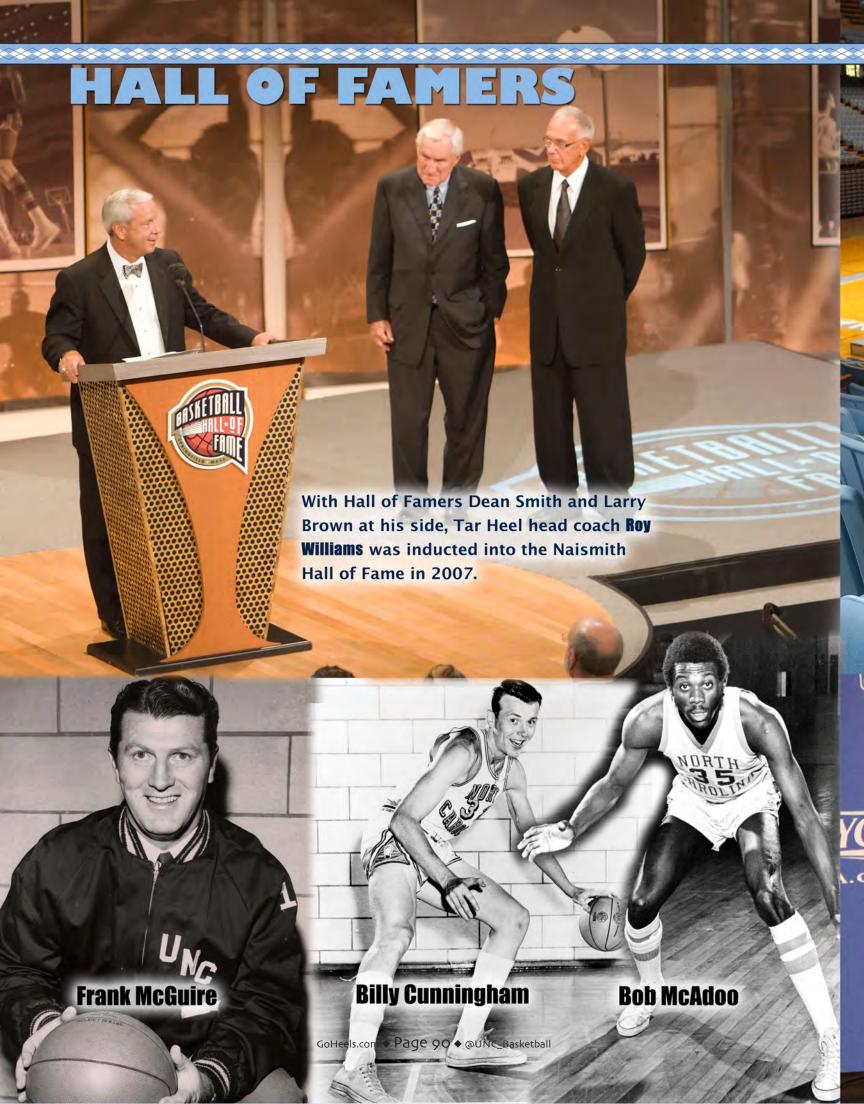
Derrick Phelps vs. Central Florida, Dec. 7, 1991 Tyler Hansbrough vs. UNC Asheville, Dec. 28, 2005


MOST BLOCKED SHOTS (GAME)

Brendan Haywood vs. Miami (Fla.), Dec. 4, 2000










NATIONAL PLAYERS OF THE YEAR

























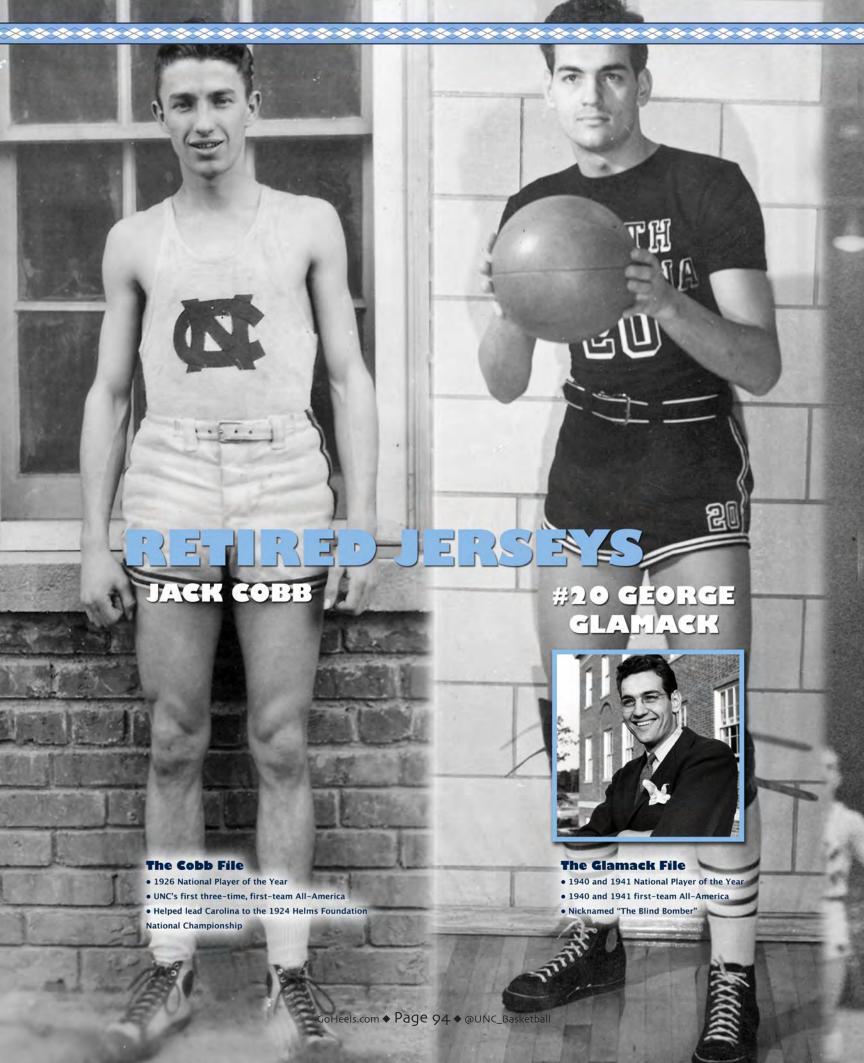


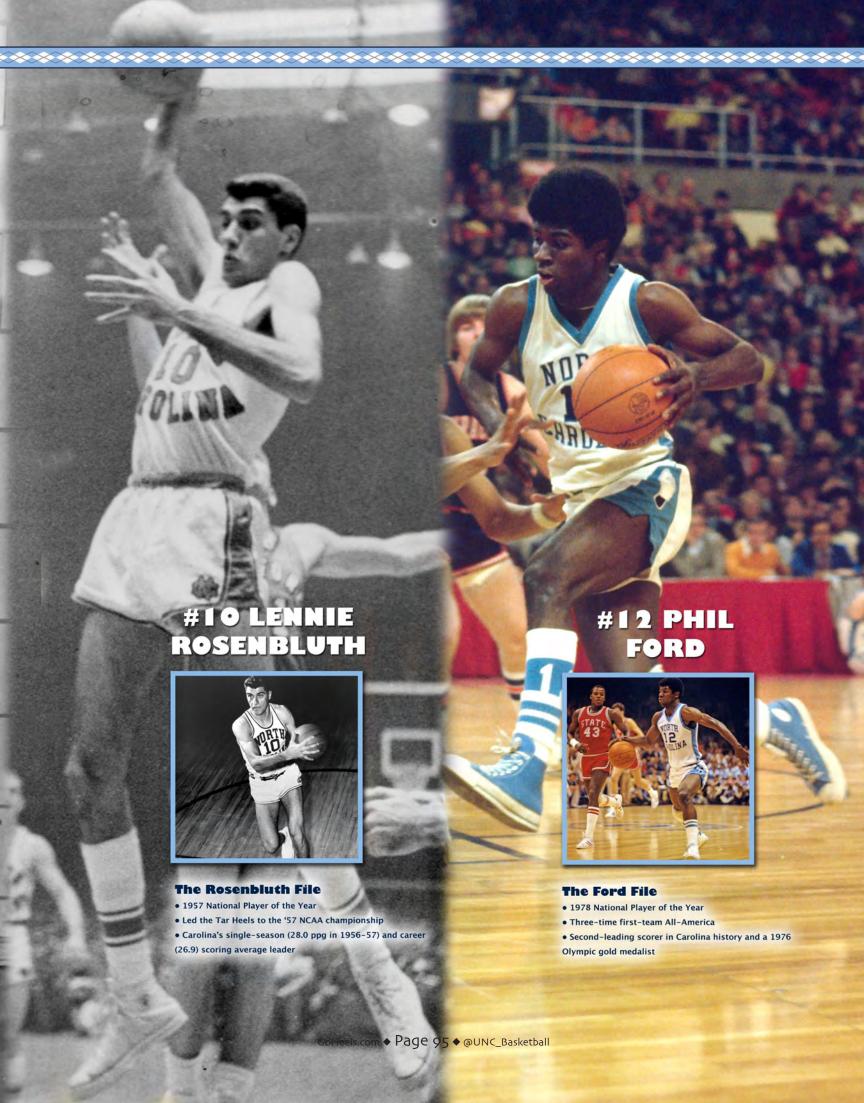
Bob Cousy Award (Nation's Best Point Guard) Raymond Felton (2005) Ty Lawson (2009) Kendall Marshall (2012)

ACC Players of the Year
Lennie Rosenbluth (1957) Mitch K
Pete Brennan (1958) Phil Fore Lee Shaffer (1960) Billy Cunningham (1965) Larry Miller (1967, 1968)

Mitch Kupchak (1976) Phil Ford (1978) Michael Jordan (1984) Antawn Jamison (1998) Joseph Forte (2001)


Tyler Hansbrough (2008) Ty Lawson (2009) Tyler Zeller (2012)





















George Glamack won National Player of the Year honors in 1940 and '41.

Jan. 27, 1911: Carolina defeats Virginia Christian, 42-21, in first game. Marvin "Philly" Ritch, considered the Father of Carolina Basketball is the team's first captain and leading scorer.

Feb. 22, 1913: Carolina plays the North Carolina College of Agricultural and Mechanic Arts (NC State) for the first time in any sport since 1906. The Tar Heels lost that first encounter, 26-18. The teams would not play again until the 1919 state championship.

Dec. 29, 1913: Meb Long, UNC's first great scorer, scored 23 points in a win over the Charlotte YMCA. Long became the first Tar Heel to score 20 points in a game. Two weeks earlier, Meb and Cyrus Long became the first brothers to play basketball for UNC.

Feb. 19, 1914: Ben Edwards plays for Guilford in a 38-13 Tar Heel victory. Earlier in the year, Edwards played in six games for Carolina, thus becoming the first and only player to play for and against the Tar Heels in the same season.

Feb. 20, 1915: Lynchburg YMCA wins 63-20, the most lopsided loss in UNC history.

Jan. 24, 1920: Billy Carmichael scored 16 points in a 36-25 win over Trinity in the first-ever basketball game between the two schools located eight miles apart. Carmichael led the team in scoring in 1919-20 (10.8 ppg) and was later the University's controller and acting president. Carmichael Auditorium is named in his honor.

Feb. 26, 1921: Cartwright Carmichael scored 15 points in a win over Virginia and sets UNC's single-season scoring record, surpassing Meb Long. Carmichael would finish the season with 286 points.

Feb. 28, 1922: Cartwright Carmichael and Monk McDonald lead UNC to a 40-26 win over Mercer for the Southern Conference Tournament title.

Feb. 29, 1924: En route to an undefeated season the Tar Heels play and beat Kentucky for the first time, a 41-20 win in the first round of the Southern Conference Tournament in Atlanta. Jack "Sprat" Cobb scored 17 points.

March 4, 1924: Jack Cobb's 15 points almost single-handedly outscores Alabama in a 26-16 win in the Southern Conference title game. UNC finishes 26-0 and the Helms Foundation later selects Carolina as national champions. Cobb leads all scorers with a single-season school record 353 points. Cobb, Cartwright Carmichael and Monk McDonald combine to average 28 of UNC's 36.9 points per game.

Jan. 24, 1925: John Purser scores 10 points to lead UNC to a 25-21 win at Duke's Memorial Gymnasium. It was the first game ever played between North Carolina and Duke as the school formerly known as Trinity changed its name less than four weeks prior to the game.

Feb. 12, 1925: Head cheerleader Vic Huggins introduces Rameses, the school's first ram mascot, at halftime of UNC's 28-27 loss to South Carolina.

Feb. 18, 1926: A 17-8 loss to NC State marks the fewest points in UNC history, but two weeks later, Carolina beats Mississippi State to win the Southern Conference Tournament.

Feb. 27, 1932: Virgil Weathers' basket with less than 30 seconds to play gives Carolina a 43-42 win over Adolph Rupp's top-seeded Kentucky in the second round of the Southern Conference Tournament. It would prove to be the final time the two schools played one another as members of the same conference.

1933-34: The first season in which Carolina wore numbers on its jerseys. Also, Dave Mc-

Cachren was captain, marking the first of four brothers from Charlotte (Jim 1936, Bill 1939 and George 1943) to captain the team.

Jan. 15, 1936: NYU beats the Tar Heels, 55-33, in Carolina's first game in Madison Square Garden.

March 7, 1936: Trailing 42-30 with less than 10 minutes to play, the Tar Heels go on a 20-3 run to defeat Washington & Lee 50-45 to win the Southern Conference Tournament. The game was called the greatest comeback in the history of Southern basketball. Andy Bershak, who won All-America honors in football, scored the go-ahead basket and led UNC with 15 points.

Feb. 10, 1941: Two-time All-America George Glamack scores a record 45 points in a 76-53 win over Clemson. Later that year, UNC loses to Pittsburgh and Dartmouth in first-ever NCAA Tournament appearance.

March 21, 1946: 57-49 win over NYU in Madison Square Garden is Carolina's first in the NCAA Tournament. Five days later, Oklahoma A&M beats UNC, 43-40, in NCAA championship game. "Hook" Dillon scores 16 for Tar Heels in title game, but Bob Kurland leads A&M with 23.

Dec. 3, 1951: 100-57 win over Furman marks the first of 169 games in which Carolina scores 100 or more points. The Tar Heels are 151-18 in those games.

Feb. 29, 1952: Duke's Dick Groat scores 48, Bernie Jernicki grabs 31 rebounds in a 94-64 Blue Devil win.

Dec. 1, 1952: Frank McGuire Era begins with 70-50 win over The Citadel. McGuire

(entering the 2013-14 season)							
No.	School	1st Season	Yrs.	Won	Lost	Tied	Pct.
1.	Kentucky	1903	110	2,111	661	1	.761
2.	Kansas	1899	115	2,101	812	0	.721
3.	North Carolina	1911	103	2,090	745	0	.737
4.	Duke	1906	108	2,001	840	0	.704
5.	Syracuse	1901	112	1,874	832	0	.693
ô.	Temple	1895	117	1,814	992	0	.646
7.	St. John's (NY)	1908	106	1,754	931	0	.653
8.	UCLA	1920	94	1,753	779	0	.692
9.	Notre Dame	1898	108	1,748	949	1	.648
10.	Indiana NCAA D	1901				0 ITAGE	.640
10.	NCAA D	IVISION I LEAD (enter	ERS IN A	LL-TIME WINN 013-14 seasoi	IING PERCEN	ITAGE	.640
10. No.	NCAA D	IVISION I LEAD (enter	ERS IN A ring the 2	LL-TIME WINN 013-14 season Won	IING PERCEN n) Lost	ITAGE Tied	Pct.
10. No. 1.	NCAA D School Kentucky	IVISION I LEAD (enter 1st Season 1903	ERS IN A ring the 2 Yrs. 110	LL-TIME WINN 013-14 season Won 2,111	NING PERCENT) Lost 661	Tied	Pct .
No. 1.	NCAA D School Kentucky North Carolina	IVISION I LEAD (enter 1st Season 1903 1911	Yrs. 110 103	LL-TIME WINN 013-14 season Won 2,111 2,090	NING PERCEN n) Lost 661 745	Tied	Pct. .761
No. 1. 2.	NCAA D School Kentucky	IVISION I LEAD (enter 1st Season 1903	ERS IN A ring the 2 Yrs. 110	LL-TIME WINN 013-14 season Won 2,111	NING PERCENT) Lost 661	Tied	Pct.
No. 1. 2. 3.	NCAA D School Kentucky North Carolina Kansas	IVISION I LEAD (enter 1st Season 1903 1911 1899	Yrs. 110 103 115	LL-TIME WINN 013-14 season Won 2,111 2,090 2,101	NING PERCENT) Lost 661 745 812	Tied 1 0 0	Pct. .761 .737
No. 1. 2. 3. 4.	NCAA D School Kentucky North Carolina Kansas UNLV	1903 1 LEAD (enter 1st Season 1903 1911 1899 1959	Yrs. 110 103 115 55	LL-TIME WINN 013-14 season Won 2,111 2,090 2,101 1,132	NING PERCEN 1) Lost 661 745 812 457	Tied 1 0 0 0	Pct. .761 .737 .721 .712
No. 1. 2. 3. 4. 5.	NCAA D School Kentucky North Carolina Kansas UNLV Duke	(enter 1st Season 1903 1911 1899 1959 1906	PERS IN A ring the 2 Yrs. 110 103 115 55 108	University	NING PERCEN 1) Lost 661 745 812 457 840	Tied 1 0 0 0 0	Pct. .761 .737 .721 .712 .704
No. 1. 2. 3. 4. 5. 6.	NCAA D School Kentucky North Carolina Kansas UNLV Duke Syracuse	1903 (enter 1st Season 1903 1911 1899 1959 1906 1901	ERS IN A ring the 2 Yrs. 110 103 115 55 108 112	UL-TIME WINN 013-14 season Won 2,111 2,090 2,101 1,132 2,001 1,874	Lost 661 745 812 457 840 832	Tied 1 0 0 0 0 0 0 0 0 0 0 0 0 0 0 0 0 0 0	Pct. .761 .737 .721
10.	NCAA D School Kentucky North Carolina Kansas UNLV Duke Syracuse UCLA	(enter 15t Season 1903 1911 1899 1959 1906 1901 1920	ERS IN All ring the 2 Yrs. 110 103 115 55 108 112 94	UL-TIME WINN 013-14 season Won 2,111 2,090 2,101 1,132 2,001 1,874 1,753	Lost 661 745 812 457 840 832 779	Tied 1 0 0 0 0 0 0 0 0 0 0 0 0 0 0 0 0 0 0	Pct761 .737 .721 .712 .704 .693

CAROLINA'S FINAL NATIONAL POLL RANKINGS

NATIO	NAL POLL R	ANKINGS
	Media Poll	Coaches Poll
Year	(Started 1949)	(Started 1951)
1955-56	13th	11th
1956-57	1st	1st
1957-58	13th	12th
1958-59	9th	6th
1959-60	Not Ranked	14th
1960-61	5th	6th
1966-67	4th	3rd
1967-68	4th	4th
1968-69	4th	2nd
1970-71	13th	13th
1971-72	2nd	2nd
1972-73	11th	12th
1973-74	12th	8th
1974-75	9th	10th
1975-76	8th	6th
1976-77	5th	3rd
1977-78	16th	10th
1978-79	9th	3rd
1979-80	15th	15th
1980-81	6th	6th
1981-82	1st	1st
1982-83	8th	8th
1983-84	1st	1st
1984-85	7th	7th
1985-86	8th	8th
1986-87	2nd	3rd
1987-88	7th	8th
1988-89	5th	4th
1990-91	4th	4th
1991-92	18th	12th
1992-93	4th	1st
1993-94	1st	9th
1994-95	4th	3rd
1995-96	25th	24th
1996-97	4th	4th
1997-98	1st	3rd
1998-99	13th	18th
1999-00	Not Ranked	11th
2000-01	6th	10th
2003-04	18th	22nd
2004-05	2nd	1st
2005-06	10th	14th
2006-07	4th	tied 5th
2007-08	1st	3rd
2008-09	2nd	1st
2010-11	7th	8th
2011-12	4th	6th
		· · · ·

would post a 164-58 record in nine seasons.

Dec. 12, 1953: 82-56 win over South Carolina is UNC's first ACC game and win.

Feb. 8, 1954: Virginia's Buzz Wilkinson scores 48 in 83-69 Wahoo win, most points ever vs. UNC in an ACC game.

March 4, 1954: UNC loses first-ever ACC Tournament game, 52-51, to eventual champion NC State.

Dec. 14, 1955: Lennie Rosenbluth scores 29 as 16th-ranked Carolina beats fifth-ranked Alabama, 99-77, in UNC's first game as ranked team in AP poll.

Jan. 14, 1956: Rosenbluth ties UNC record with 45 points in a 103-99 win at Clemson. The Bronx native goes 15 for 23 from the floor and 15 for 24 from the line.

Feb. 24, 1956: Rosenbluth has 31 points and 14 boards in 73-65 win over Duke that clinches UNC's first-ever ACC regular-season title. Tar Heels, 11-3 in ACC, get first ACC Tournament win (over Virginia in quarterfinal), but are upset by No. 20 Wake Forest in semifinals.

Dec. 4, 1956: Rosenbluth sets UNC scoring record with 47 in season-opening win over Furman. Rosenbluth makes 20 of 37 shots from the floor and adds 17 rebounds.

Dec. 29, 1956: Carolina beats Wake Forest, 63-55, to win Dixie Classic for first time, one of four UNC wins that year over the Deacons (by a combined 18 points).

Jan. 30, 1957: Tar Heels beat Western Carolina, 77-59, in UNC's first-ever game as the No. 1-ranked team in the nation (poll released Jan. 22).




March 23, 1957: Frank McGuire and the Tar Heels won the first NCAA title in ACC history in Kansas City.

Feb. 5-9, 1957: Rosenbluth scores eight of UNC's extra-session points in double-overtime win at Maryland followed by a 75-73 win over Duke as Tommy Kearns hits two free throws in the final minute to keep their unbeaten streak alive.

March 1, 1957: Rosenbluth scores 40 at Duke to cap perfect 14-0 ACC record. Rosenbluth, the National Player of the Year, sets UNC record averaging 28.0 points for the season.

March 7-9, 1957: Carolina wins first ACC Tournament title with wins over Clemson, Wake Forest, and South Caroli-



Jan. 13, 1964: Billy Cunningham has 40 points and 28 rebounds against Maryland, one of his 40 consecutive double-doubles.

na. Rosenbluth has 45 in first round over Tigers and hits three-point play to beat Deacs in semi-finals. The 45 points stand today as the ACC Tournament single-game record.

March 22, 1957: Pete Brennan sends national semifinal vs. Michigan State into second overtime with four seconds left and UNC wins, 74-70 in triple overtime. Rosenbluth (31) and Bob Cunningham (19) lead the Tar Heels.

March 23, 1957: No. 1 Carolina beats No. 2 Kansas, 54-53, in another triple overtime classic. Kearns jumps center against 7-0 All-America center Wilt Chamberlain. Rosenbluth scores 20, but fouls out in regulation. UNC center Joe Quigg hits the winning free throws with six seconds left in the third OT and Carolina caps perfect 32-0 season as national champions.

Dec. 21, 1957: Jerry West leads eighthranked West Virginia to 75-64 win over No. 1 Carolina in the finals of the Kentucky Invitational, ending UNC's 37-game win streak.

Jan. 14, 1959: Third-ranked UNC beats No. 1 NC State, 72-68, the first of an NCAA record 11 wins over No. 1 ranked teams.

Dec. 29, 1959: York Larese sets ACC record in 75-53 win over Duke by making 21 free throw attempts.

Dec. 2, 1961: Bryan McSweeney and Jim Hudock each score 20, and Larry Brown has 12 points and eight rebounds as Carolina beats Virginia, 80-46, in Dean Smith's first game as head coach.

Dec. 17, 1962: Yogi Poteet scores 17 and Billy Cunningham grabs 17 rebounds in Dean Smith's first of 13 wins against Kentucky (against only three losses), a 68-66 victory in Lexington.

Jan. 13, 1964: Cunning-ham scores 40 and has 28 rebounds in 97-88 win over Maryland, one of the Kangaroo Kid's 40 consecutive double-doubles.

Dec. 7, 1964: Bob Lewis and Cunningham score 23 and 22 points, respectively, and Carolina beats 11th-ranked Kentucky, 82-67, in Charlotte, Dean Smith's first win over a ranked opponent.

Dec. 4, 1965: UNC beats William and Mary, 82-68, in the first game played at Carmichael Auditorium.

Dec. 16, 1965: Lewis scores a UNC-record 49 points in 115-80 win over Florida State, a mark that stands today. Lewis goes 18 of 25 from the floor and 13 of 16 from the line. He averages 27.4 points that year, second-best ever by a Tar Heel.

March 4, 1966: Mike Lewis hits a free throw to break a 20-all tie and give second-ranked Duke a 21-20 win in the ACC semifinals. John Yokley and Duke's Steve Vacendak share gamescoring honors with six

points. Only a combined 36 field goal attempts were taken in a classic delay game. The Blue Devils led 7-5 at halftime.

March 11, 1967: Carolina had won the ACC regular-season title for the first time under Dean Smith, then beat Duke for the third time, 82-73, to win Smith's first ACC Tournament crown. MVP Larry Miller had 32 points and Lewis added 26.

March 17, 1967: Fourth-ranked Carolina beats No. 5 Princeton for Dean Smith's first NCAA Tournament win. Lewis earns regional MVP honors as UNC beats Boston College the next day to advance to the Final Four, where they lose to Dayton in the national semifinal.

Feb. 21, 1968: Rusty Clark sets UNC record with 30 rebounds in a win over Maryland.

March 2, 1968: Third-ranked UNC had already clinched its second straight ACC regularseason title, but lose in triple overtime at 10th-

FOUR-YEAR STARTERS (since 1972-73)

Player	Seasons
Walter Davis	1974-77
Phil Ford	1975-78
Mike O'Koren	1977-80
Sam Perkins	1981-84
Brad Daugherty	1983-86
Kenny Smith	1984-87
Jeff Lebo	1986-89
Ademola Okulaja	1996-99
Jason Capel	1999-2002
Kris Lang	1999-2002
Tyler Hansbrough	2006-09

FIRST-GAME STARTERS (since 1972-73)

The following Carolina players started their first game as freshmen:

their first game as fre	shmen:
Name	Season
Phil Ford	1974-75
Mike O'Koren	1976-77
James Worthy	1979-80
Michael Jordan	1981-82
Kenny Smith	1983-84
J.R. Reid	1986-87
Pete Chilcutt	1987-88
Rick Fox	1987-88
Vince Carter	1995-96
Antawn Jamison	1995-96
Ed Cota	1996-97
Brendan Haywood	1997-98
Jason Capel	1998-99
Kris Lang	1998-99
Joseph Forte	1999-00
Adam Boone	2000-01
Jawad Williams	2001-02
Raymond Felton	2002-03
Sean May	2002-03
Rashad McCants	2002-03
Quentin Thomas	2004-05
Bobby Frasor	2005-06
Marcus Ginyard	2005-06
Tyler Hansbrough	2005-06
Wayne Ellington	2006-07
Brandan Wright	2006-07
Tyler Zeller	2008-09
Harrison Barnes	2010-11
Marcus Paige	2012-13

ranked Duke, 87-86. Miller plays all 55 minutes and has 15 points and 15 rebounds.

March 9, 1968: Miller (21 points) earns his second ACC Tournament MVP in a row as Carolina beats NC State, 87-50, still the largest margin in ACC championship game history.

March 15-16, 1968: Fourth-ranked Tar Heels beat No. 3 St. Bonaventure and No. 8 Davidson behind regional MVP Clark to advance to Final Four. Clark has 22 points and 17 rebounds in regional final. Tar Heels beat Ohio State in Final Four, but fall to Lew Alcindor and UCLA, 78-55, for national title.

Feb. 26, 1969: Bill Bunting leads balanced effort with 14 points as Tar Heels beat South Carolina to wrap up third straight ACC regular-season title.

March 8, 1969: Charles Scott scores 40 points, 29 in the second half, as Carolina beats Duke, 85-74 in ACC title game. Duke leads by nine at the half, but Scott sets ACC championship game scoring record and wins MVP honors.

March 15, 1969: Scott hits the game-winning jumper at the buzzer to beat Lefty Driesell's Davidson Wild-


cats, 87-85, to win NCAA East Regional and advance to third consecutive Final Four. Carolina loses to Purdue behind Rick Mount's 36 points.

Jan. 17, 1970: Scott scores 43 in 91-90 loss to Wake Forest. Later that year, the ACC's leading scorer and co-Male Athlete of the Year scores 41 points in ACC Tournament loss to Virginia. Scott averages 27.1 points, the third-highest mark by a Tar Heel.

March 13, 1971: South Carolina beats UNC, 52-51, on a Tom Owens lay-up at the buzzer in the ACC championship game. Owens' basket followed a jump ball with just three seconds to play. Lee Dedmon shared MVP honors as a member of the second-place team.

March 27, 1971: Bill Chamberlain scores 34 points and has 10 rebounds as UNC beats Georgia Tech, 84-66, to win the NIT. The Tar Heels also beat Julius Erving and Massachusetts in the first round, Providence and Duke (in the semifinal), all in Madison Square Garden.

GoHeels.com ◆ Page 104 ◆ @UNC_Basketball



March 15, 1969: Charles Scott hits a gamewinning jump shot to beat Davidson and send Carolina to a third consecutive Final Four.



George Karl and the 1971 NIT champion Tar Heels returned to Chapel Hill for a 40th-year reunion in 2011.

Jan. 29, 1972: A 92-72 win over Maryland is Carolina's 1,000th victory. The Terps won the rematch in overtime, but Carolina won the rubber match, 73-59, to win the ACC Tournament. MVP Robert McAdoo averaged 15 points in the Tournament and Dennis Wuycik scored 24 in the championship game.

March 18, 1972: Second-ranked Carolina beats No. 3 Penn, 73-59, to advance to the Final Four. Wuycik (18), McAdoo (17) and George Karl (16) lead Carolina past the Quakers. McAdoo has 24 points and 15 rebounds in Final Four

ANNA W. 77 Transaction of the State of the S			
MILESTONE WINS IN CAROLINA BASKETBALL HISTORY			
Victory No.	Score	Opponent 07 4044	
1	42-21	Virginia Christian, Jan. 27, 1911	
100	29-23	at Duke, March 7, 1922	
200	45-14	Salisbury YMCA, Dec. 10, 1927	
300	24-23	at Virginia, Jan. 29, 1934	
400	42-38	at Asheboro McCrary Eagles, Dec. 30, 1939	
500	55-28	NC State in Southern Conf. Tournament, Feb. 22,1945	
600	64-42	South Carolina, Jan. 18, 1950	
700	63-55	Wake Forest in Dixie Classic, Dec. 29, 1956	
800	100-71	Virginia at Greensboro, N.C., Jan. 13, 1962	
900	82-54	Georgia Tech at Charlotte, N.C., Jan. 27, 1968	
1,000	92-72	Maryland, Jan. 29, 1972	
1,100	79-74	Georgia Tech at Charlotte, N.C., Feb. 6, 1976	
1,200	73-70 (OT)	Rutgers at Madison Square Garden, Feb. 14,1980	
1,300	64-51	St. John's at Madison Square Garden, Dec. 29, 1983	
1,400	96-80	Clemson, Feb. 21, 1987	
1,500	92-70	NC State, Feb. 7, 1991	
1,600	90-67	Pittsburgh, Nov. 29, 1994	
1,700	60-45	Virginia, Feb. 11, 1998	
1,800	68-65	Connecticut, Jan. 18, 2003	
1,900	77-61	Georgia Tech, Jan. 20, 2007	
2,000	69-62	Miami, March 2, 2010	
1st ACC win	82-56	South Carolina, Dec. 12, 1953	
1st ACC Tournament win	81-77	Virginia at Raleigh, N.C., March 1, 1956	
1st ACC Championship	95-75	South Carolina at Raleigh, N.C., March 9, 1957	
1st NCAA Tournament win	57-49	NYU at Madison Square Garden, March 21, 1946	
1st NCAA championship	54-53 (3 OT)	Kansas at Kansas City, Mo., March 23, 1957	
Dean Smith's 1st win	80-46	Virginia, Dec. 2, 1961	
Dean Smith's 877th win	73-56	Colorado at Winston-Salem, N.C., March 15, 1997	
Dean Smith's last win	97-74	Louisville at Syracuse, N,Y., March 23, 1997	
Bill Guthridge's 1st win	84-56	Middle Tennessee State, Nov. 14, 1997	
600th ACC win	68-53	Wake Forest, Jan. 31, 2012	
Roy Williams' 1st win	90-64	Old Dominion, Nov. 22, 2003	
Roy Williams' 1st NCAA title	75-70	Illinois at St. Louis, Mo., April 4, 2005	
Roy Williams' 2nd NCAA title	89-72	Michigan State at Detroit, Mich., April 6, 2009	
1st win in Carmichael Auditorium	82-68	William and Mary, Dec. 4, 1965	
Last win in Carmichael Auditorium	80-72	William and Mary, March 16, 2010	
1st win in Smith Center	95-92	Duke, Jan. 18, 1986	
100 11111111111111111111111111111111111	0	Dane, Jan. 10, 1000	

loss to Florida State, but fouled out with 13 minutes to play. McAdoo declares for the NBA after his junior year, his only year as a Tar Heel, and was selected No. 1 in the NBA Draft.

Jan. 19, 1974: All-America Bobby Jones steals the ball and drives the length of the floor for a game-winning lay-up as time expires in 73-71 win at Duke.

March 2, 1974: Freshman Walter Davis banks in a 35-footer at the buzzer to send the game to overtime, where the Tar Heels beat Duke, 96-92. Carolina trails the Blue Devils by eight points with 17 seconds to play in regulation, but UNC rallies behind Jones, who had four points and a steal.

March 6-8, 1975: Phil Ford becomes first freshman to win ACC Tournament MVP honors after leading Carolina to the title with 70-66 victory over defending NCAA champion NC State and David Thompson. Tar Heels beat Wake Forest, 101-100, in overtime in the quarterfinal after trailing by eight points with 50 seconds to play. Brad Hoffman sends the game into overtime with a 12-foot jumper with two seconds to go. Ford scores 29 and UNC needs overtime again to knock out Clemson in semis, then scores 24 in title game win over Norm Sloan's Wolfpack.

Feb. 14, 1976: Mitch Kupchak has 35 points and 21 rebounds and Davis has 26 points, 11 boards and six steals as Carolina works four overtimes to beat Tulane, 113-106, in the Loui-

siana Superdome. It is the longest game in Carolina history.

March 8, 1976: Wally Walker scores 21 points to lead sixth-seeded Virginia to 67-62 win over regular-season champion UNC in ACC championship game.

March 5, 1977: Ford scores 26 and freshman Mike O'Koren adds 21 as Carolina returns the favor from a year before, beating Virginia, 75-69, in the ACC final. Tournament MVP John Kuester handles the ball after Ford fouls out with 5:45 to play and goes 6 for 6 from the line. Ford scores 19 of his 26 in the first half.

March 17, 1977: Ford hyper-extends his right elbow, but scores 29 points, including the winning free throw with two seconds left in 79-77 win over Notre Dame (on St. Patrick's Day) in the NCAA East Regional semifinal.

March 19, 1977: Davis, playing with a broken finger on his shooting hand, scores 21 points as fifth-ranked UNC beats No. 13 Kentucky, 79-72, to reach the Final Four.

March 26, 1977: O'Koren scores 31 as Tar Heels edge No. 4 UNLV, 84-83, in national semifinal. Carolina loses a second-half lead and the championship two days later to Al McGuire's Marquette Warriors, 67-59.

Jan. 7, 1978: The Tar Heels set an NCAA field goal percentage record by making 16 of 17

shots from the floor in the second half. Carolina shoots 94.1 percent in second half of 76-61 victory over Virginia.

Feb. 25, 1978: Ford scores a career-high 34 points on 13 of 19 shooting from the floor in his final game at Carmichael Auditorium, an 87-83 win over Duke. Ford clinches third straight ACC regular-season title with two free throws with six seconds left.

Dec. 16, 1978: O'Koren's 18 points and six assists out-duels "Magic" Johnson's 18 points, six assists and eight turnovers in UNC's 70-69 win over No. 3 Michigan State. The Spartans went on to win the 1979 NCAA title.

Jan. 17, 1979: Dudley Bradley steals the ball from Clyde Austin and dunks home the game-winner with seconds to play in a 70-69 win over NC State in a game that stuns the Reynolds Coliseum crowd. Carolina led 40-19, but the Pack came back to take the lead before Bradley's heroics.

Feb. 24, 1979: Carolina holds the ball in the first half and fails to score as Duke leads, 7-0, at intermission. The Tar Heels wait 12:25 into the game before attempting a shot. Both teams score 40 in the second half and Duke wins, 47-40, in one of the most famous delay games ever played.

March 3, 1979: One week after the 47-40 game in Durham, No. 7 Carolina beats No. 5 Duke, 71-63, in ACC Tournament final. Bradley, the MVP, had 16 points, seven steals and four assists. O'Koren led with 18 points.

March 11, 1979: ACC champion Tar Heels, ranked No. 3 in the nation, are upset by Penn, 72-71, in Raleigh in the NCAA Tournament. Quaker forward Tony Price scores 25. Duke loses to St. John's the same day in what was dubbed "Black Sunday."

Jan. 12, 1980: Al Wood scores 20 and Dave Colescott adds 18 as 15th-ranked Tar Heels knock off No. 1 Duke at Cameron.

March 7, 1981: Carolina overcomes a 36-32 halftime deficit by shooting 63 percent in the second half and beats Maryland, 61-60, in the ACC championship game. James Worthy leads with 19. Jimmy Black's steal and lay-up give Carolina the lead for good. Perkins scores 22 in quarterfinal vs. NC State and 18 in semifinal vs. Wake Forest and becomes the second freshman to earn ACC Tournament MVP honors.

March 28, 1981: Senior forward Wood, who was the West Regional MVP after a 21-point, 17-rebound effort in Final 8 win over Kansas State, torches Virginia for 39 points in the Final Four. Wood sets a national semifinal scoring record by making 14 of 19 from the floor and 11 of 13 from the line. Perkins holds National Player of the Year Ralph Sampson to three field goals and 11 points.

March 30, 1981: Isiah Thomas has 23 points, five assists and four steals to lead Indiana past UNC, 63-50, in the NCAA championship game in Philadelphia. Wood leads Carolina with 18 points. The game tips off less than eight hours after an assassination attempt on President Ronald Reagan. The game is almost postponed due to the events in Washington, D.C.

Nov. 28, 1981: Michael Jordan scores 12 points in his debut with the top-ranked Tar Heels, a 74-67 win over Kansas.

Dec. 26, 1981: Worthy (26), Perkins (21) and Jordan (19) combine for 66 points as No. 1 Carolina beats No. 2 Kentucky, 82-69, in the N.J. Meadowlands. It's the only time the two schools that rank 1-2 in all-time victories will play as the top two ranked teams in the AP poll.

Jan. 9, 1982: In another 1 vs. 2 match-up, top-rated Carolina edges Virginia, 65-60, despite Sampson's 30 points and 19 rebounds. Worthy and Jordan combine for 33 points.

March 7, 1982: Leading 44-43 with 7:34 to play, Carolina spreads the floor and beats the Cavaliers, 47-45, for the ACC championship. Matt Doherty makes three of four free throws in the final 28 seconds to secure the win and the ACC title. Virginia shoots 67 percent from the floor, but only gets 33 field goal attempts. Worthy leads UNC with 16 points.

March 27, 1982: Perkins scores 25 points and grabs 10 rebounds and Jordan drops in 18 as UNC beats Houston, 68-63, in the Final Four semifinal in New Orleans. The Tar Heels shoot 59 percent from the floor.

March 29, 1982: Final Four MVP Worthy scores a game-high 28 points and Michael Jordan hits the game-winning shot with 17 seconds to play as Carolina beats Georgetown, 63-62, in one of the Final Four's greatest championship games. Worthy makes 13 of 17 shots from the floor and has three steals, including one at the end of the game that seals the victory. Jordan scores 16, and Georgetown's freshman center Patrick Ewing has 23 points and 11 rebounds. The win gives Dean Smith his first of two NCAA championships. The Tar Heels shot 61 percent in the second half (11 of 18).

Nov. 30, 1982: Defending NCAA champs drop their first two games against St. John's and Missouri but avoid an 0-3 start when Jordan comes up with a steal and a spinning, 24-foot jumper at the buzzer to send the Tulane game into overtime. Tar Heels prevail, 70-68 in triple OT

Jan. 15, 1983: Perkins scores 36 in Charlottesville and Tar Heels knock off second-ranked Virginia, 101-95.

Feb. 10, 1983: Top-ranked Carolina trails No. 3 Virginia by 16 points in the second half and by 10 with 4:12 to play, but pulls out an improbable 64-63 win, one of the most memo-

rable ever in Carmichael Auditorium. Jordan's offensive rebound basket pulls the Tar Heels to within a point, then Jordan strips Rick Carlisle of the ball and slams home the go-ahead basket.

Dec. 3, 1983: Second-ranked Carolina wins at Stanford, 88-75, to give Dean Smith his 500th victory.

Feb. 12, 1984: Joe Klein scores 20 as Eddie Sutton's Arkansas Razorbacks upset No. 1 Carolina, 66-65, in Pine Bluff, Ark. Jordan scores 21 in defeat.

March 3, 1984: Playing his final home game, Doherty hits a runner in the lane that ties the game at the end of regulation and the Tar Heels beat Duke in two overtimes, 96-83, to preserve a perfect 14-0 mark in the ACC. Jordan and Perkins, also playing in their Carmichael finales, score 25 apiece and Steve Hale has 13 assists.

March 22, 1984: Freshman guard Steve Alford scores 27 points to lead unranked Indiana to a 72-68 win over No. 1 Carolina in the NCAA second round in Atlanta. Perkins scores 26 in his final game as a Tar Heel and finishes his career first at UNC in rebounding and second in scoring. Jordan battles foul trouble and an injured finger, scoring 13 points in just 26 minutes before fouling out. The Hoosiers shoot 69 percent (11 for 16) in the second half and 65 percent for the game.

Dec. 27, 1985: Ranzino Smith and Kevin Madden both score 17 points to lead nine players in double figures as Carolina scores a school-record 129 points in 129-45 win over Manahattan in Miami.

Jan. 4, 1986: Brad Daugherty scores 28 points in 90-79 win over NC State in the final regular-season game played in Carmichael Auditorium. The Tar Heels conclude play there with a 169-20 record.

Jan. 18, 1986: Hale scores 28 and Daugherty adds 23 and 11 rebounds as No. 1 Carolina beats No. 3 Duke, 95-92, in first game played in the Smith Center.

Feb. 4, 1986: Daugherty's 22 points and Joe Wolf's 14 points and 13 rebounds lead No. 1 UNC past No. 2 Georgia Tech, 78-77, in overtime in Atlanta.


Feb. 20, 1986: Len Bias scores 35 points to lead Maryland to a 77-72 overtime win, UNC's first defeat in the Smith Center.

March 7, 1987: Joe Wolf scores 27 and Jeff Lebo nets 22 in 84-82, double-overtime win over Virginia in the ACC semifinals. The next day, sixth-seeded NC State goes 14 for 14 from the line and beats the top-seeded Tar Heels, 67-66, for the ACC title.

March 21, 1987: No. 2 ranked Carolina is upset by No. 10 Syracuse, 79-75, in the NCAA

TAR HEELS IN THE OLYMPIC	CGAMES
Player/Coach	Team
Larry Brown	1964
Charles Scott	1968
Bobby Jones	1972
Walter Davis	1976
Phil Ford	1976
Bill Guthridge (Assistant Coach)	1976
Mitch Kupchak	1976
Tommy LaGarde	1976
Dean Smith (Head Coach)	1976
Al Wood	1980
Michael Jordan	1984, 1992
Sam Perkins	1984
J.R. Reid	1988
Henrik Rodl (Germany)	1992
Vince Carter	2000
Larry Brown (Assistant Coach)	2000
Larry Brown (Head Coach)	2004
Roy Williams (Assistant Coach)	2004

Note: With the exception of Rodl, all other UNC players and coaches have represented the United States



March 29, 1982: Freshman Michael Jordan hits this game-winning jump shot to lift UNC to a 63-62 win over Georgetown in the 1982 NCAA championship game in New Orleans.

East Regional final. Rony Seikaly leads the Orange with 26 points. Kenny Smith has 25 points and seven assists in his final game as a Tar Heel.

Nov. 21, 1987: In a rematch of the previous year's regional final, Carolina beats No. 1 ranked Syracuse, 96-93, in overtime in the Hall of Fame Classic. Playing without a suspended J.R. Reid, the Tar Heels rally from an 11-point halftime deficit. Ranzino Smith (21), Lebo (20) and freshmen Rick Fox (15) and Pete Chilcutt (14) lead UNC.

March 19, 1988: Carolina shoots a school-record 79.0 percent from the floor (49 of 62) in 123-97 rout over Loyola Marymount in NCAA Tournament second round. Ranzino Smith makes 11 of 14 shots en route to 27 points. UNC has 36 assists on 49 baskets. Carolina has 26 turnovers, 20 more than Loyola, and wins by 26.

CAROLINA BASKETBALL TIMELINE

Nov. 18, 1988: Lebo sets school record with 17 assists in 111-84 win over Chattanooga in Preseason NIT.

Jan. 18, 1989: Playing without Lebo, who was injured in 106-83 loss at Virginia the previous game, UNC beats No. 1 and unbeaten Duke, 91-71, in Durham. Scott Williams scores 22 to lead the Tar Heels.

March 12, 1989: Steve Bucknall's three-point play with 1:46 left breaks a 66-all tie and Tournament MVP Reid leads with 14 points as UNC beats Duke, 77-74, in Atlanta to win Carolina's first ACC championship in seven years. The game is one of the most intense in ACC history. Carolina commits 26 turnovers, but holds Duke to 39 percent shooting, including 3 of 23 from three-point range.

Nov. 24, 1989: King Rice's bank shot at the buzzer beats James Madison, 80-79, in the first round of the Maui Invitational. Carolina rallies from a 79-70 deficit with less than a minute to play.

Dec. 27, 1989: Rice (22) and Fox (20) lead seven Tar Heels in double figures as UNC beats Kentucky, 121-110, in Louisville.

March 17, 1990: Fox banks in the gamewinner as time expires and eighth-seeded Carolina beats No. 1 ranked and top-seed Oklahoma, 79-77, in the NCAA second round.

Jan. 9, 1991: Hubert Davis scores 25 in a 105-73 win over Maryland, Dean Smith's 700th win. He is the first ACC coach to win 700 games.

Feb. 7, 1991: Carolina beats NC State, 92-70, in Chapel Hill. The night before, the same teams play in Raleigh, a 97-91 Wolfpack win. The Feb. 7 game, which is also Carolina's 1500th victory, is re-scheduled from Jan. 15, 1991, because of the outbreak of the Gulf War.

March 10, 1991: Tournament MVP Fox scores 25, Davis adds 17 and Rice has seven assists and no turnovers as Carolina routs Duke, 96-74, in ACC championship game. Duke had won both regular-season games.

March 24, 1991: NCAA East Regional MVP Fox and Davis each score 19 points as Carolina holds off Mark Macon and Temple, 75-72, to advance to the Final Four for the first time since 1982. Macon scores 31 and narrowly misses a long three-pointer at the buzzer that would have sent the game to overtime.

March 30, 1991: Davis leads all scorers with 25 points, but Carolina shoots 38 percent for the game (3 of 18 from three-point range) and falls to Kansas, 79-73, in Indianapolis in the Final Four. The Jayhawks are coached by former UNC assistant Roy Williams.

Feb. 2, 1992: Derrick Phelps sets UNC re-



Feb. 5, 1992: A bloodied Eric Montross and UNC beat No. 1-ranked Duke, 75-73.

cord for steals with nine in 86-76 win at Georgia Tech.

Feb. 5, 1992: In a game most remembered for blood streaming down the back of Eric Montross' head, UNC beats defending NCAA champion and No. 1 Duke, 75-73, causing the students to rush the floor for the first time ever at the Smith Center.

Feb. 8, 1992: Carolina trails Wake Forest by 22 points but rallies for an 80-78 win on Brian Reese's buzzer-beating jumper. The Deacons led by 11 with 6:17 to play, before a 10-0 run by UNC. Davis led the Tar Heels with 30.

Dec. 29, 1992: Jalen Rose's offensive rebound basket at the buzzer gives No. 6 Michigan a 79-78 win over No. 5 Carolina in the semifinals of the Rainbow Classic in Honolulu. The teams would meet again later that season.

Jan. 27, 1993: Florida State leads by 17 at halftime and 73-54 with less than nine minutes to play. Carolina reels off 15 straight points, however, and takes the lead for good on a George Lynch steal and dunk with just under two minutes to play. Donald Williams seals the win at the free throw line as UNC outscores the Seminoles, 28-4, over the last nine minutes.

March 28, 1993: Cincinnati's Nick Van Exel scores 21 first-half points and the Bearcats lead Carolina by as many as 15 in the first half. Then Derrick Phelps clamps down on Van Exel and East Regional MVP Lynch scores 21 and grabs 14 rebounds in 75-68 overtime win to send Carolina to the Final Four. Lynch had 22 against Arkansas in the regional semifinal. Williams had 22 and 20 in the two regional games.

April 5, 1993: Final Four MVP Williams score 25 points for the second Final Four game in a row, Montross scores 16 and Lynch posts his fourth straight double-double as Carolina avenges earlier loss to Michigan with 77-71 victory. The win gives Dean Smith his second NCAA championship. Williams hits 5 of 7 three-pointers in both Final Four games, including a 78-68 win over Roy Williams-led Kansas in the semifinal.

Feb. 3, 1994: Carolina prevails, 89-78, in the first-ever meeting against Duke in which the schools are ranked 1-2 in the country. Secondranked Tar Heels get 18 points, six assists and no turnovers from Phelps.

March 12, 1994: ACC Tournament classic as UNC erases five-point deficit late in regulation and beats Wake Forest 86-84 in overtime. Dante Calabria send the game to overtime and Jerry Stackhouse wins it. It is Dean Smith's 800th win.

March 20, 1994: No. 1 Carolina is knocked out of the NCAA Tournament in the second round, 75-72, by Boston College.

Feb. 2, 1995: Stackhouse (25), Rasheed Wallace (25) and Williams (24) combined for 74 points as Carolina beats Duke, 102-100, in double overtime. Blue Devil guard Jeff Capel sends the game into second overtime with a halfcourt three-pointer, but a Jeff McInnis steal and basket provides the winning margin for UNC.

March 11-12, 1995: Wallace scores 33 in overtime win over Maryland in ACC semifinals, then sprains an ankle late in the championship game against Wake Forest. The Deacons, led by 37 points from Randolph Childress, beat Carolina, 82-80, in overtime.


March 25, 1995: No. 4 Carolina beats No. 2 Kentucky, 74-61, in Birmingham to advance to Final Four. Regional MVP Stackhouse has 18 points, 12 rebounds, six assists, two steals and two blocks. UNC falls to Arkansas in the Final Four, in part due to a leg injury Stackhouse suffers 12 seconds into the national semifinal.

Jan. 8, 1997: Carolina leads Maryland in Chapel Hill by 22, but the Terps outscore UNC, 41-9, to win 85-75. UNC would begin ACC play 0-3 and avoids an 0-4 start by outscoring NC State 12-0 in the final two minutes of a 59-56 win on Jan. 15.

Feb. 12, 1997: Ed Cota's baseline floater with 4.5 seconds to play gives Carolina a 45-44 win at NC State. It is the fewest points ever by Carolina in a Dean Smith victory.

March 8-9, 1997: ACC Tournament MVP Shammond Williams scores 24 in semifinals vs. Wake Forest and 23 in championship vs. NC State as Carolina wins ACC Tournament for 13th and final time under Dean Smith.

CAROLINA BASKETBALL TIMELINE



Jan. 27, 1993: George Lynch dunks to give UNC the lead in a 19-point, second-half comeback win over Florida State.

March 15, 1997: Carolina beats Colorado, 73-56, in NCAA Tournament second round. The news of the day is Dean Smith's 877th, breaking Adolph Rupp's all-time record for coaches.

March 23, 1997: Shammond Williams scores 22 and Vince Carter adds 18 as Carolina beats Louisville, 97-74, to send Dean Smith to his 11th Final Four. Smith would coach his final game, a 66-58 loss to Arizona, six days later.

Oct. 9, 1997: Dean Smith retires after 36 years as head coach. Bill Guthridge, Smith's assistant for 30 years, is named head coach. Guthridge posts a 34-4 record, ACC title and Final Four berth and is named National Coach of the Year

Feb. 5, 1998: Antawn Jamison, the 1998 National Player of the Year, scores 35 points as No. 2 Carolina beats No. 1 Duke, 97-73.

Feb. 8, 1998: Shammond Williams scores 42 in 107-100 double overtime win at Georgia Tech.

Feb. 11, 1998: Carolina wins its 1700th game, a 60-45 victory at Virginia.

March 8, 1998: Jamison shakes off a leg injury and earns ACC Tournament MVP honors with 22 points and 18 rebounds. The Tar Heels score last 15 points in 83-68 win over top-ranked Duke in ACC Tournament championship. Carolina later advances to Final Four.

March 24-26, 2000: Wins over Tennessee and Tulsa send Guthridge to his second Final Four in three years as head coach. Freshman Forte scores 28 in 59-55 regional final win over Tulsa. Guthridge retires in June 2000 with a

three-year record of 80-28.

Nov. 10-11, 2000: Carolina beats Winthrop, 66-61, in Matt Doherty's first game as head coach. The next night, Forte drops 38 on Tulsa to set the Smith Center scoring record.

Dec. 4/17, 2000: Brendan Haywood and Jason Capel post triple-doubles in wins over Miami and Buffalo, respectively.

Feb. 1, 2001: Haywood hits two free throws with one second to play to give UNC an 85-83 win at Duke. Forte is sensational with 24 points, 16 rebounds, six assists and three steals.

Jan. 9, 2002: Maryland beats UNC, 112-79, the most points ever allowed by Carolina in a regulation game. The Tar Heels would finish the year 8-20, missing the NCAA Tournament for the first time since 1974.

Nov. 18, 2002: Rashad McCants scores 28 points in his freshman debut and starts with Raymond Felton and Sean May – the first time in history the Tar Heels start three freshmen – in 85-55 win over Penn State.

Nov. 27, 2002: McCants scores 25 as Tar Heels upset Roy Williams and No. 2 Kansas, 67-56, in Preseason NIT semifinals. UNC knocks off Stanford two nights later to win the title.

Feb. 8, 2003: Jawad Williams scores 20 in 61-60 win over Florida State, making UNC the first school with 500 ACC victories.

March 14, 2003: Three weeks after losing by 40 points at Maryland, Carolina upsets the Terps, 84-72, in ACC quarterfinals behind 25 points from Jawad Williams and 20 points, 10 assists from Felton.

Nov. 22, 2003: Carolina beats Old Dominion, 90-64, in Roy Williams' first game as head coach. Williams took over the program on April 14, 2003, two weeks after Doherty resigned. Doherty went 53-43 in three seasons.

Dec. 7, 2003: Felton sets a UNC record with 18 assists against George Mason.

Dec. 20, 2003: Wake Forest tops Carolina, 119-114 in triple overtime, in one of the ACC's most memorable regular-season games ever played.

Jan. 17, 2004: No. 9 Carolina beats No. 1 Connecticut, 86-83, as McCants scores 27, including UNC's final 10 points. His three-pointer with six seconds to play beats the Huskies, who later that year win the NCAA title.

March 6, 2005: Marvin Williams' three-point play with 17 seconds left gives Carolina a 75-73 win over Duke as the Tar Heels clinch first in the ACC regular-season standings outright for the first time since 1993. May has a game-high 26 points and 24 rebounds, the most

ever by a player in the Smith Center.

March 27, 2005: May earns Syracuse Regional MVP honors with 29 points and 12 rebounds in an 88-82 win over Wisconsin that sends Roy Williams to the Final Four for the first time as UNC's head coach. McCants hits a go-ahead three-pointer late and blocks a Badger three-point attempt to preserve the win.

April 2, 2005: Senior captain Jawad Williams scores 20 points and the Tar Heels hold Michigan State to 29 percent shooting from the floor in the second half in an 87-71 UNC win in the national semifinals.

April 4, 2005: Marvin Williams tips in the game-winner with 1:17 to play, Final Four MVP Sean May has a game-high 26 points and Raymond Felton makes key plays down the stretch as No. 2 Carolina beats No. 1 Illinois, 75-70, to win UNC's fourth NCAA title and the first for Coach Roy Williams. Felton hits a three to break a 65-all tie, then adds a steal and three clutch free throws in the final minute. The Illini went 12 for 40 from three-point range.

June 28, 2005: Carolina becomes the first school to have four lottery selections in one NBA Draft as Marvin Williams (2), Felton (5), May (13) and McCants (14) go in the first 14 picks.

Feb. 15, 2006: Tyler Hansbrough scores an ACC-freshman-record 40 points in an 82-75 win over Georgia Tech in the Smith Center.

March 4, 2006: Carolina beats No. 1 Duke 83-76 on Senior Night in Durham. The Tar Heels' four freshmen (Bobby Frasor, Marcus Ginyard, Danny Green and Hansbrough) outscored Duke's four seniors (including first-team



Feb. 2, 1995: Jerry Stackhouse scores 25 points in a 102-100, double-overtime win at Duke.

CAROLINA BASKETBALL TIMELINE

All-Americas J.J. Redick and Shelden Williams), 55-51.

Dec. 9, 2006: Hansbrough scores 24 and Carolina routs High Point, 94-69, to give Roy Williams his 500th win as a college head coach.

March 11, 2007: Brandan Wright becomes the fifth freshman to win ACC Tournament MVP honors after leading UNC to its first ACC title since 1998. Wright had 20 points in the semifinal and 16 in the championship against NC State.

March 16, 2008: Wayne Ellington scores 24 points as Carolina wins its 17th ACC Tournament with an 86-81 win over Clemson.

March 23, 2008: Tyler Hansbrough breaks Christian Laettner's ACC record for career free throws against Arkansas in the NCAA Tournament second round in Raleigh, N.C. Hansbrough set the UNC record on Feb. 3 at Florida State.

March 29, 2008: Tyler Hansbrough has 28 points and 13 rebounds and is named East Regional MVP as UNC beats Louisville to reach its 17th NCAA Final Four.

Dec. 18, 2008: Tyler Hansbrough scores with 7:42 to play in the first half against Evansville for his 2,292nd point, breaking Phil Ford's UNC scoring record.

Feb. 28, 2009: Tyler Hansbrough makes his 906th career free throw in UNC's win over Georgia Tech, breaking Dickie Hemric's (Wake Forest) NCAA record, set in 1955. Hansbrough finishes his career with 982 made free throws.

March 19, 2009: Tyler Hansbrough sinks a free throw in the first half of the NCAA Tournament first round win over Radford, giving him 2,770 points and breaking J.J. Redick's (Duke) ACC scoring mark. He passed Larry Bird in the national semifinal win over Villanova and finished with 2,872 points, 12th in NCAA history.

March 29, 2009: Ty Lawson, the 2009 Bob Cousy Award winner, scores 21 points and earns South Regional MVP honors as No. 1 seed UNC beats No. 2 seed Oklahoma, 72-60, in Memphis, Tenn., to send the Tar Heels to their record 18th Final Four.

April 6, 2009: Final Four MVP Wayne El lington scores 17 of his 19 points in the first half, Ty Lawson has a game-high 21 points and sets a Final Four record with eight steals, and Tyler Hansbrough scores 18 points to cap his brilliant career as the Tar Heels beat Michigan State, 89-72, in Detroit to win the national championship. Ellington sets a Final Four record by making 8 of 10 three-pointers in the two games. Carolina leads the Spartans, 55-34, at the half, setting championship game records for most points in a first half and largest lead at the break.

March 2, 2010: Marcus Ginyard registers his first career double-double with 12 points and 12 assists as Carolina beats Miami, 69-62, to become the second school in NCAA history to win its 2,000th game.

April 1, 2010: Forward Deon Thompson plays in his NCAA record-setting 152nd career game as the Tar Heels fall to Dayton, 79-68, in Madison Square Garden in the NIT championship game.

March 12, 2011: Harrison Barnes scores 40 points, an ACC Tournament record for freshman, to lead the Tar Heels to a 92-87 overtime win in the semifinals over Clemson. Carolina advanced to the title game despite trailing by 19 points in the second half in the quarterfinals against Miami and by 10 at halftime against the Tigers.

March 18, 2011: Tyler Zeller scores 32 points, John Henson has 28 points, 11 rebounds and six blocks and Harrison Barnes adds 24 points as UNC beats Long Island, 102-87, in the second round of the NCAA Tournament.

March 20, 2011: Freshman point guard Kendall Marshall hands out 14 assists as Carolina beats Washington, 86-83, to advance to the Sweet 16. The 14 assists are the most ever by a Tar Heel in the NCAA Tournament.

Nov. 11, 2011: Top-ranked Carolina beats Michigan State, 67-55, on the deck of the aircraft carrier USS Carl Vinson in San Diego, Calif. Harrison Barnes (1&0 leads all scorers in the game played in front of President Barack Obama and thousands of U.S. military personnel

March 3, 2012: Kendall Marshall's 20 points and 10 assists and double-doubles by Tyler Zeller and John Henson lead UNC to an 88-70 win at Duke to clinch Carolina's 29th ACC regular-season title.

Feb. 29 and March 9, 2012: Sophomore Kendall Marshall sets the UNC single-season assist record in the final home game of the season against Maryland, then breaks the ACC mark 10 days later in the ACC Tournament in Atlanta. Marshall finishes the season with 351 assists, fourth-most in NCAA history, and wins the Bob Cousy Award as the best point guard in the nation.

March 22, 2013: P.J. Hairston scores a game-high 23 points and Carolina defeats Villanova, 78-71, in the second round of the NCAA Tournament. It's the 23rd straight NCAA Tournament that a Roy Williams-coached team has won a game in the championship. The win is also the 700th of Williams's career.




Dec. 18, 2008: Tyler Hansbrough breaks Phil Ford's UNC career scoring record, eventually setting the ACC record.



April 6, 2009: Wayne Ellington wins Final Four MOP honors after scoring 19 points in the title-game victory over Michigan State.

DEAN SMITH



36 Seasons 879-254 (.776)

EDUCATIONB.A., Communications Kansas '53

✓ Smith retired with more wins (879) than any other coach in NCAA Division I history.

✓ In 36 years, Smith coached Carolina to 11 Final Fours, two national titles and 13 ACC Tournament Championships.

✓ More than 95 percent of Smith's lettermen graduated.

✓ From 1981 to 1989, Carolina was ranked in the final Top 10 of both the Associated Press and coaches' poll each year.

✓ Smith was named the second-best coach in college basketball history (behind John Wooden) by the NABC in 2000.

✓ Smith was inducted into the Naismith Memorial Basketball Hall of Fame in Springfield, Mass., in 1983. He was also inducted into the North Carolina Hall of Fame in 1981 In 2006 he was named to the inaugural class of the National Collegiate Basketball Hall of Fame (along with James Naismith, John Wooden, Oscar Robertson and Bill Russell). He was inducted into the FIBA Hall of Fame in 2007.

✓ Smith was voted ACC Coach of the Year eight times - in 1967, 1968, 1971, 1976, 1977, 1979, 1988 and 1993. When ESPN's award-winning SportsCentury program selected the greatest coaches of the 20th Century, it came as no surprise that Carolina basketball coach Dean Smith was among the top seven of all-time. Smith joined other legends Red Auerbach, Bear Bryant, George Halas, Vince Lombardi, John McGraw and John Wooden as the preeminent coaches in sports history.

Smith's tenure as Carolina's basketball coach from 1960-97 is a record of remarkable achievement and consistency. In 36 seasons at UNC, Smith's teams had a record of 879-254. His teams won more games than those of any other Division I men's basketball college coach in history, a record broken in 2007 by Bob Knight and surpassed again in 2011 by Mike Krzyzewski.

- Smith coached Carolina to the 1982 and 1993 NCAA championships and the 1971 NIT title.
- Under Smith, the Tar Heels won at least 20 games for 27 straight years and 30 of his final 31. No coach in history has ever produced that many consecutive 20-win seasons.
- Carolina was ranked in the final Top 10 of both the Associated Press and coaches' polls each year from 1981-89. That nine-year run is the second-longest streak of Top 10 finishes in history, exceeded only by UCLA's 13-year string from 1967 to 1979.
- The Tar Heels were ranked among the nation's final Top 15 teams in 28 of his last 31 seasons, missing only in 1970, 1990 and 1996, and were among the Top 10 on 23 occasions during that period. Smith's teams finished the season ranked No. 1 in at least one of the two major polls four times (1982, 1984, 1993 and 1994).
- Smith's teams were also the dominant force in the ACC. The Tar Heels under Smith had a record of 364-136 in ACC regularseason play, a winning percentage of .728.
- The Tar Heels finished at least third in the ACC regular-season standings for 33 successive seasons. In that span, Carolina finished first 17 times, second 11 times and third five times.
- Smith's teams finished in the ACC upper division all but one time. That was in 1964, when Carolina was fifth and had its only losing record in ACC regular-season play under Smith at 6-8.
 - Carolina won 13 ACC Tournaments under Smith.
 - His teams played in 11 Final Fours.
- Smith's teams made 23 consecutive appearances in the NCAA Tournament.
- In his last 31 years, Smith led the Tar Heels into the NCAA Tournament 27 times.
- Carolina reached the Sweet 16 of NCAA play each season from 1981-93. That 13-year streak is the second-longest in Tournament history to a 14-year stretch by UCLA from 1967 to 1980.

The awards and accolades continue to be given to Smith, even after he stepped down as Carolina's head coach on October 9, 1997. Smith was named Sportsman of the Year by Sports Illustrated and received the Arthur Ashe Award for Courage at the

ESPY Awards. He was inducted into the FIBA Hall of Fame in 2007. In November 2013, he will receive the Presidential Medal of Freedom, the highest civilian award in the U.S.

He received the Naismith Good Sportsmanship Award in 2011. Upon the announcement of that honor, Duke's Mike Krzyzewski said, "Dean set the standard for basketball - and not just college basketball - that everyone is still trying to reach. He demanded that his teams play as one. And what he got in return from all these guys who played for him was the intense loyalty that they feel toward him. And that's something I've admired since I started coaching. It's really one of the great things in all of sport: that intense lovalty the Tar Heel players have for Coach Smith."

In 2006, he was named to the inaugural class of the National Collegiate Basketball Hall of Fame (along with James Naismith, John Wooden, Oscar Robertson and Bill Russell).

Smith also became the first recipient of the Mentor Award for Lifetime Achievement, given by the University of North Carolina Committee on Teaching Awards for "a broader range of teaching beyond the classroom."

He's recognized throughout the sports world for his character, his innovations to the game and his ability to have established Carolina's program as one of the greatest in college basketball. Smith's players consistently produce on the floor, in the classroom and in life.

When Smith broke Rupp's record in 1997, his coaching peers had this to say:

John Wooden: "What's more impressive to me about Dean than the record is how good he is as a teacher of basketball. I've always said he's a better teacher of basketball than anyone else. I couldn't begin to teach players the things Dean has taught them. I've admired him because there's more to him than just wins."

Bob Knight: "Let me say some things that he won't say. He's going to say an awful lot about teams and that's the way it should be. But let me put it in perspective. His being able to do that and do it at a single institution, do it through all the years without ever having a problem with any kind of recruiting violation or probation, is a very singular accomplishment in college basketball. I think it's a great achievement, indicative of a guy who really knows how to coach and has decided from day one that things are going to be done the absolute right way. He's not going to tell you, but just take my word for it. That's a great, great accomplishment for a coach."

Roy Williams: "He has a basketball program, he doesn't have a team. And when you have a program, you're concerned about the kids' entire lives, their entire existence ... and what they're going to do after they leave you and what kind of effect you can have on them as they mature."

Perhaps his greatest form of praise on a worldwide level came when a group of his peers, including Hall of Fame coaches Henry Iba, Pete Newell and Auerbach, chose Smith to coach the U.S. Olympic basketball team in the 1976 Montreal Games. The Americans finished a controversial second to the Soviet Union at Munich in 1972. Smith was given the challenge of trying to develop a team to regain the gold medal against a group of improving international teams.

Smith molded a group of college all-stars into a cohesive unit during a few short weeks in that summer of 1976 and led them to the gold medal, sweeping through the Games undefeated and beating Yugoslavia in the championship game. Emphasizing a tough pressure defense and a fast-breaking, attacking style on offense, the Americans returned to the top of the international game.

Just as Smith used his talents to develop that 1976 all-star team

into an Olympic champion, he has prepared a host of players for successful careers in the NBA.


"UNC is a plus-four school," Orlando Magic Vice President of Basketball Operations-Player Personnel John Gabriel said about Smith's teams, "meaning that if I rate a player as the 10th-best player in the NBA Draft, being a Tar Heel automatically jumps him to number six. The plusfour rating is based upon the success of former Tar Heels in the NBA."

During his last 31 seasons, since Smith's Tar Heels won their first ACC title in 1967, the Tar Heels had a record of 813-207, winning 79.7 percent of their games.

In 23 of those 31 seasons, Carolina won either the ACC regular-season, tournament or both. Most schools are happy just to win 20 games in a season. At Carolina, it became a habit. No school in the country won more



DEAN SMITH



total games in that 31-year period than Carolina. UCLA was second with 751. The Tar Heels also had the most wins over his last 20 seasons with 539, and over his last 10 years with 268.

For Smith and his players, the word "class" applied to the team's exemplary sportsmanship on the court, to its excellent academic performance and to Smith's belief that basketball involves many complexities that must be learned over the course of time — that coaching and playing the game is a classroom situation in its own right.

Smith's teams have won championships at every level. There were NCAA titles in 1982 and 1993 and the NIT in 1971. His gold medal-winning team at the 1976 Summer Olympic Games makes Smith one of only three men in history to coach teams to an NCAA title, NIT championship and Olympic victory. The others are Pete Newell and Knight.

He was inducted into the Naismith Memorial Basketball Hall of Fame in Springfield, Mass., in 1983. He was also inducted into the North Carolina Sports Hall of Fame in 1981.

A key to Smith's success was his ability to change Carolina's style to fit his personnel. He favored an offense which used the fast break whenever possible and featured a quick passing attack, but he was also comfortable in a more disciplined style of play. He liked to play multiple defenses to confuse opponents. However, his preference was a pressure, man-to-man to speed up the action.

Among Smith's many innovations were the Four Corners offense, crediting the passer, the run-and-jump defense, the scramble defense out of man-to-man pressure, the point zone, team huddles at the foul line, double-teaming the screen-and-roll, the freelance passing game and multiple screens against zone defenses.

Born February 28, 1931, in Emporia, Kan., Dean Edwards Smith grew up as the son of public school teachers. He graduated from Topeka High School in 1949 and went to the University of Kansas on an academic scholarship. He played varsity basketball and baseball and freshman football for the Jayhawks. He was a member of Jayhawk basketball teams that won the NCAA title in 1952 and finished second in 1953.

Smith was an assistant coach at Kansas to Phog Allen and Dick Harp, then served in the U.S. Air Force as a lieutenant. While in the service, he played and coached basketball in Germany. Smith served for three years as an assistant basketball coach under Bob Spear, recognized by his peers as one of the outstanding coaches in the history of the game, and one year each as head baseball and head golf coach at the United States Air Force Academy. In 1958, the late Frank McGuire asked him to join his staff at Carolina as an assistant coach. Smith served as an assistant under McGuire for three years before McGuire resigned to become head coach of the NBA's Philadelphia Warriors in the summer of 1961. At that time, Carolina Chancellor William Aycock tapped the 30-year-old Smith to become UNC's head coach.

Smith shared his knowledge of the game with a talented group of assistants. Many of his assistants went on to head coaching jobs, including Larry Brown, Roy Williams, John Lotz, Kenny Rosemond, Eddie Fogler, Randy Wiel and Bill Guthridge.

Smith's talents do not lie solely in tutoring quality college coaches, as is evidenced by the number of outstanding players who have gone on to professional careers after their days in Chapel Hill. In Smith's 36-year tenure, more than 50 of

YEAR-BY-YEAR WITH DEAN SMITH	AT NORTH CAROLINA
------------------------------	--------------------------

	Overall			ACC Regular	ACC Tournament		nal Polls	Post-Season
Year	W-L	Pct.	W-L	Season Finish	Finish	Media	a Coaches	Finish
1961-62	8-9	.471	7-7	Tied 4th	Quarterfinalist			
1962-63	15-6	.714	10-4	3rd	Semifinalist			
1963-64	12-12	.500	6-8	5th	Semifinalist			
1964-65	15-9	.625	10-4	Tied 2nd	Quarterfinalist			
1965-66	16-11	.593	8-6	Tied 3rd	Semifinalist			
1966-67	26-6	.813	12-2	1st	Champion	4th	3rd	NCAA 4th Place
1967-68	28-4	.875	12-2	1st	Champion	4th	4th	NCAA Finalist
1968-69	27-5	.844	12-2	1st	Champion	4th	2nd	NCAA 4th Place
1969-70	18-9	.667	9-5	Tied 2nd	Quarterfinalist			NIT Final 16
1970-71	26-6	.813	11-3	1st	Finalist	13th	13th	NIT Champion
1971-72	26-5	.839	9-3	1st	Champion	2nd	2nd	NCAA 3rd Place
1972-73	25-8	.758	8-4	2nd	Quarterfinalist	11th	12th	NIT 3rd Place
1973-74	22-6	.786	9-3	Tied 2nd	Semifinalist	12th	8th	NIT Final 16
1974-75	23-8	.742	8-4	Tied 2nd	Champion	9th	10th	NCAA Final 16
1975-76	25-4	.862	11-1	1st	Finalist	8th	6th	NCAA Final 32
1976-77	28-5	.848	9-3	1st	Champion	5th	3rd	NCAA Finalist
1977-78	23-8	.742	9-3	1st	Semifinalist	16th	10th	NCAA Final 32
1978-79	23-6	.793	9-3	Tied 1st	Champion	9th	3rd	NCAA Final 32
1979-80	21-8	.724	9-5	Tied 2nd	Semifinalist	15th	15th	NCAA Final 32
1980-81	29-8	.784	10-4	2nd	Champion	6th	6th	NCAA Finalist
1981-82	32-2	.941	12-2	Tied 1st	Champion	1st	1st	NCAA Champion
1982-83	28-8	.778	12-2	Tied 1st	Semifinalist	8th	8th	NCAA Final 8
1983-84	28-3	.903	14-0	1st	Semifinalist	1st	1st	NCAA Final 16
1984-85	27-9	.750	9-5	Tied 1st	Finalist	7th	7th	NCAA Final 8
1985-86	28-6	.824	10-4	3rd	Quarterfinalist	8th	8th	NCAA Final 16
1986-87	32-4	.889	14-0	1st	Finalist	2nd	3rd	NCAA Final 8
1987-88	27-7	.794	11-3	1st	Finalist	7th	8th	NCAA Final 8
1988-89	29-8	.784	9-5	Tied 2nd	Champion	5th	4th	NCAA Final 16
1989-90	21-13	.618	8-6	Tied 3rd	Quarterfinalist			NCAA Final 16
1990-91	29-6	.829	10-4	2nd	Champion	4th	4th	NCAA Final 4
1991-92	23-10	.697	9-7	3rd	Finalist	18th	12th	NCAA Final 16
1992-93	34-4	.895	14-2	1st	Finalist	4th	1st	NCAA Champion
1993-94	28-7	.800	11-5	2nd	Champion	1st	9th	NCAA Final 32
1994-95	28-6	.823	12-4	Tied 1st	Finalist	4th	3rd	NCAA Final 4
1995-96	21-11	.656	10-6	3rd	Quarterfinalist	25th	24th	NCAA Final 32
1996-97	28-7	.800		Tied 2nd	Champion	4th	4th	NCAA Final 4
36 Years	879-254	.776	364-1	36	13 ACC titles			2 NCAA titles
			(.728)				11 Final Fours

his players went on to play pro basketball in the NBA or ABA and more played in other professional leagues both in the U.S. and overseas.

"Coach taught me the game, when to apply speed, how to use your quickness, when to use that first step, or how to apply certain skills in certain situations," says Jordan. "Dean Smith gave me the knowledge to score 37 points a game and that's something people don't understand."

Smith coached players who went on to become doctors, lawyers and businessmen. Better than 95 percent of his lettermen earned their degrees.

Michael Jordan: "The camaraderie that he has with his players goes a long way. He's taught a lot of us similar traits and we've accepted that and we've moved on as players and people. That's something we treasure more so than maybe our basketball experience — the things that we learned away from the game.

"He's like a second father to me. When I first left school I was unsure, nervous, scared, going into a situation I wasn't really comfortable with and I didn't know if I was ready for it. He calmed me down with a fatherly attitude, taking me under his wing and teaching me a lot of things about being an adult."

Phil Ford: "My first impression of Coach Smith was honesty. He didn't promise me playing time. In fact, he told me I might have to play on the junior varsity my first year. That kind of set me back. But my mom really liked that because she said, 'Phil, if he's not out here promising you that you will start, that means you go there and work hard and do the best that you can do, then he won't be out promising your job to another high school player.' And if you think about it, that made a lot of sense."


Smith was the winningest coach in the history of the NCAA Tournament with 65 victories (currently second). In 36 ACC Tournaments, he had a coaching record of 58-23, a winning percentage of .716.

Smith, who played for the legendary Phog Allen at Kansas in the early 1950s, and Knight are the only two men to both play on and coach an NCAA championship team. Smith was a member of the Jayhawk squad that won college basketball's top prize in 1952. He then coached the Tar Heels to national titles in 1982 and 1993.

After taking Carolina to the NCAA championship game in 1977, Smith was named National Coach of the Year by the NABC. He received similar honors from the U.S. Basketball Writers Association and Basketball Weekly in 1979 and from Medalist in 1982. He was named the Naismith National Coach of the Year in 1993 after leading the Tar Heels to the national crown.

In 1993, the Atlantic Coast Sportswriters Association named Smith the ACC Coach of the Year, an honor he received on seven previous occasions as well—1967, 1968, 1971, 1976, 1977, 1979 and 1988.










NATIONAL CHAMPIONS

1924 • 1957 • 1982 • 1993 • 2005 • 2009






• Carolina is one of only four schools and the only one in the ACC — that has won five or more NCAA championships.



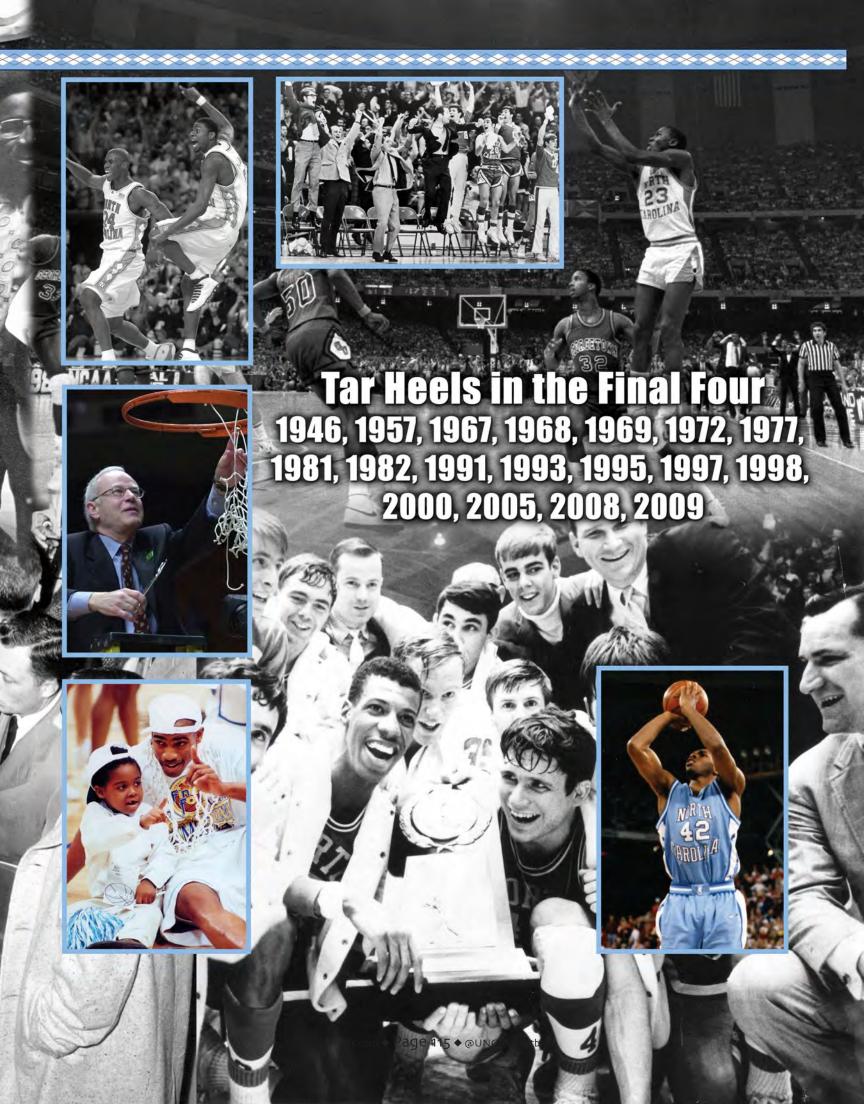




















1982 NEAA CHAMPIONS



GoHeels.com ♦ Page 118 ♦ @UNC_Basketball



1993 NEAA CHAMPIONS





Monogram Winners: Dante Calabria, Scott Cherry, Larry Davis, Ed Geth, George Lynch, Eric Montross, Derrick Phelps, Brian Reese, Henrik Rodl, Kevin Salvadori, Travis Stephenson, Pat Sullivan, Matt Wenstrom, Donald Williams

*indicates overtime period

D20 Butler (5/-) D22 Ohio State (5/-) Rainbow Classic D28 SW Louisiana a(5/-)

D29 Michigan (5/6)

D30 Hawaii (5/-)
J4 Cornell (5/-)
J7 NC State (6/
J9 Maryland (6/ NC State (6/-)

J9 Maryland (6/-) J13 Ga. Tech (5/8) J16 Clemson (5/-) J20 Virginia (3/17)

J27

F3 F6

Seton Hall (3/10) Florida St. (3/19)

Wake Forest (3/-)

Duke (6/5) NC State (6/-)

F9 Maryland (6-) F14 Ga. Tech (6/-) F17 Clemson (3/-) Virginia (3/23)

F21 Virginia (3/23) F23 Notre Dame (3/-) F27 Florida St. (3/6)
M3 Wake Forest (1/14)
M7 Duke (1/6)

ACC Tournament M12 Maryland (1/-)

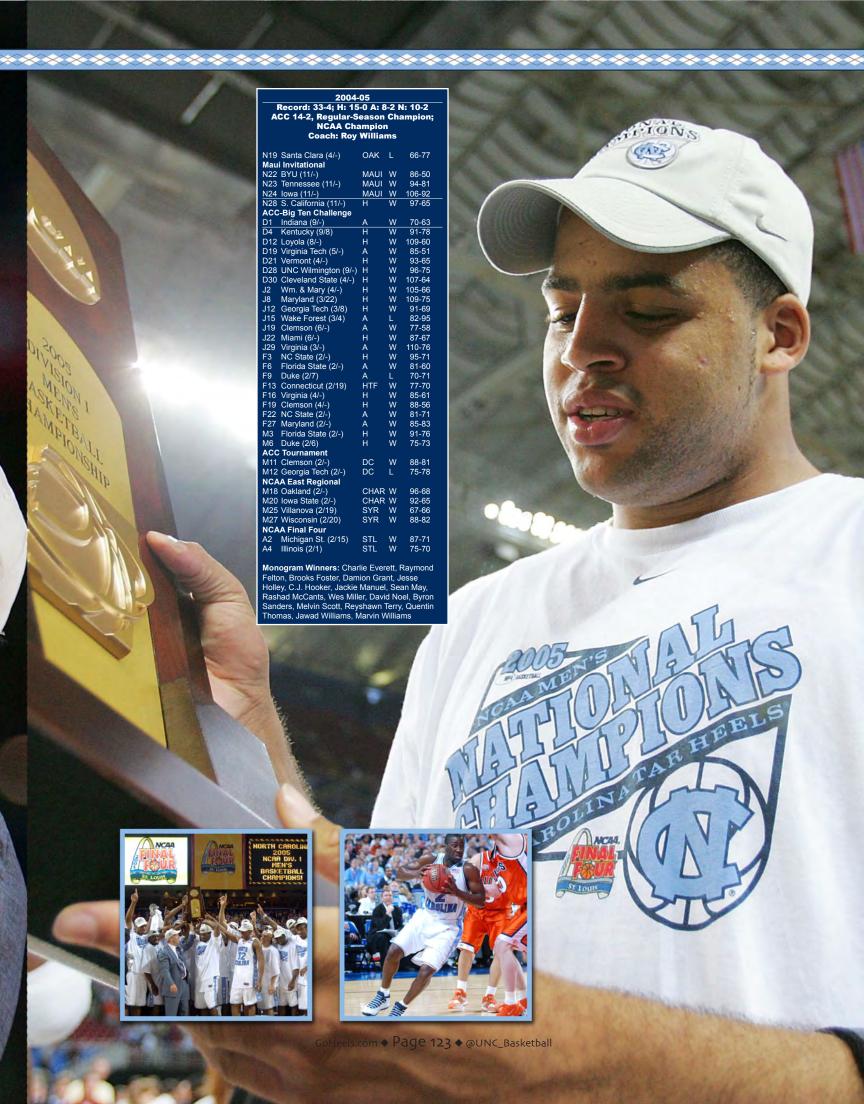
M13 Virginia (1/-) M13 Virginia (1/-) M14 Ga. Tech (1/-) NCAA East Regional M18 E. Carolina (4/-) M20 Rhode Island (4/-)

M26 Arkansas (4/12)

M28 Cincinnati (4/7)

NCAA Final Four A3 Kansas (4/9) A5 Michigan (4/3)













CAROLINA'S NCAA TOURNAMENT HISTORY

NOAA TOOKNAMENT KECOK	103	
ALL-TIME APPEARANCES		
Team	No.	
Kentucky	52	
North Carolina	44	
UCLA	43	
Kansas	42	
Louisville	39	
ALL-TIME CONSECUTIVE APPEARANCES		
I Team	No.	

NCAA TOURNAMENT PECOPDS

ALL TIME CONCLOCITE AT LANGINGE	
Team	No.
North Carolina, 1975-2001	27
Kansas, 1990-present	24
Duke, 1996-present	18
Indiana, 1986-2003	18
Kentucky, 1992-2008	17

ALL-TIME TOURNAMENT GAMES	
Team	No.
Kentucky	157
North Carolina	151
Kansas	136
Duke	132
UCLA	131

ALL-TIME TOURNAMENT WINS		
Team	No.	
Kentucky	111	
North Carolina	109	
Duke	99	
UCLA	95	
Kansas	95	

TOURNAMENT WINNING PERCENTAGE		
Team	Pct. (Record)	
Duke	.750 (99-33)	
UCLA	.725 (95-36)	
North Carolina	.722 (109-42)	
Florida	.714 (35-14)	
Kentucky	.707 (111-46)	



NCAA Tournament Appearances (44)

1941, 1946, 1957, 1959, 1967, 1968, 1969, 1972, 1975, 1976, 1977, 1978, 1979, 1980, 1981, 1982, 1983, 1984, 1985, 1986, 1987, 1988, 1989, 1990, 1991, 1992, 1993, 1994, 1995, 1996, 1997, 1998, 1999, 2000, 2001, 2004, 2005, 2006, 2007, 2008, 2009, 2011, 2012, 2013

NCAA Championships (5) 1957, 1982, 1993, 2005, 2009

NCAA Championship Game Appearances (9) 1946, 1957, 1968, 1977, 1981, 1982, 1993, 2005,

NCAA Final Four Appearances (18)


1946, 1957, 1967, 1968, 1969, 1972, 1977, 1981, 1982, 1991, 1993, 1995, 1997, 1998, 2000, 2005, 2008, 2009

NCAA Regional Final Appearances (26)

1941, 1946, 1957, 1967, 1968, 1969, 1972, 1977, 1981, 1982, 1983, 1985, 1987, 1988, 1991, 1993, 1995, 1997, 1998, 2000, 2005, 2007, 2008, 2009, 2011, 2012

NCAA Sweet 16 Appearances (31)

1946, 1957, 1967, 1968, 1969, 1972, 1975, 1977, 1981, 1982, 1983, 1984, 1985, 1986, 1987, 1988, 1989, 1990, 1991, 1992, 1993, 1995, 1997, 1998, 2000, 2005, 2007, 2008, 2009, 2011, 2012







DECADES OF EXCELLENCE



Jeffrey Camarati

FINAL FOURS	
North Carolina	18
UCLA	17
Duke	15
Kentucky	15
Kansas	14
NCAA CHAMPIONSHIPS	
UCLA	
0027	11
Kentucky	8
	8 5
Kentucky	8
Kentucky North Carolina Indiana Duke	8 5 5 4
Kentucky North Carolina Indiana	8 5 5 4
Kentucky North Carolina Indiana Duke	8 5 4 3 3
Kentucky North Carolina Indiana Duke Louisville Connecticut Kansas	8 5 4 3 3
Kentucky North Carolina Indiana Duke Louisville Connecticut	8 5 5 4 3 3 2
Kentucky North Carolina Indiana Duke Louisville Connecticut Kansas Cincinnati Michigan State	8 5 4 3 3 2 2
Kentucky North Carolina Indiana Duke Louisville Connecticut Kansas Cincinnati	8 5 5 4 3 3 2





Oklahoma State San Francisco Florida



The Tar Heels hoist the 1993 NCAA championship trophy.



Carolina reached its fourth Final Four in six years in 1972.

MOST NO. 1 SEEDS IN NCAA HISTORY

- Carolina has been a No. 1 seed 14 times, including five times under head coach Roy Williams.
- The Tar Heels have more No. 1 seeds (14) than any team in NCAA Tournament history (Duke is second with 12).
- UNC earned a No. 1 seed in 1979, 1982, 1984, 1987, 1991, 1993, 1994, 1997, 1998, 2005, 2007, 2008, 2009 and 2012.
- The Tar Heels advanced to the Final Four eight times as a top seed.
- The Tar Heels won the national championship as a No. 1 seed in 1982, 1993, 2005 and 2009, and also reached the Final Four as a No. 1 seed in 1991, 1997, 1998 and 2008.
- Roy Williams has led teams to No. 1 seeds 10 times in 25 years as a head coach, the second-most of any coach. Duke's Mike Krzyzewski is first with 12; Dean Smith is third with eight.
- Carolina has beaten a No. 1 seed seven times, tied for the third-most wins over No. 1 seeds in NCAA Tournament history.

CAROLINA'S NCAA TOURNAMENT HISTORY

CAROLI	NA VS. O	PPONENTS
Opponent	Record	Last Time
Air Force	1-0	2004
Alabama-Birmingham	1-0	1986
Alabama	2-1	1992
Arizona	0-2	1997
Arkansas	2-2	2008
Auburn	1-0	1985
Boston College	2-1	1994
California	1-0	1997
Canisius	1-0	1957
Charlotte	1-0	1998
Cincinnati	1-0	1993
Colorado	1-0	1997
Connecticut	1-0	1998
Creighton	1-0	2012
Dartmouth	0-1	1941
Davidson	2-0	1969
Dayton	0-1	1967
Drake	0-1	1969
Dusquene	1-0	1969
East Carolina	1-0	1993
Eastern Kentucky	1-0	2007
Eastern Michigan	1-0	1991
Fairfield	1-0	1997
Florida	0-1	2000
Florida State	0-1	1972
George Mason	0-1	2006
Georgetown	2-1	2007
Georgia	0-1	1983
Gonzaga	1-0	2009
Houston	1-1	1992
Illinois	1-0	2005
Indiana	0-2	1984
Iowa State	2-0	2005
James Madison	2-0	1983
Kansas	2-4	2013
Kansas State	1-0	1981
Kentucky	2-1	2011
Liberty	1-0	1994
Long Island	1-0	2011
LSU	1-0	2009
Louisville	3-1	2008
Loyola Marymount	1-0	1988
Marquette	1-1	2011
Miami (Ohio)	1-0	1992
Michigan	3-1	1993
Michigan State	5-0	2009
Middle Tennessee St	1-0	1985
Missouri	1-0	2000

Onnonont	Record	Time
Opponent Mount St. Mary's	1-0	2008
Murray State	2-0	2006
Navy	1-1	1998
New Mexico State	1-0	1975
New Orleans	1-0	1996
New York	1-0	1946
North Texas	1-0	1988
Northeastern	1-0	1991
Notre Dame	3-0	1987
Oakland	1-0	2005
Ohio	1-0	2012
Ohio State	3-1	1992
Oklahoma	2-0	2009
Oklahoma A&M	0-1	1946
Pennsylvania	2-1	1987
Penn State	0-1	2001
Pittsburgh	1-1	1981
Princeton	2-0	2001
Purdue	1-1	1977
Radford	1-0	2009
Rhode Island	1-0	1993
San Francisco	0-1	1978
South Carolina	1-0	1972
Southern	1-0	1989
St. Bonaventure	1-0	1968
SW Missouri St.	1-0	1990
Stanford	1-0	2000
Syracuse	1-2	1987
Temple	2-0	1991
Tennessee	1-0	2000
Texas	0-1	2000
Texas A&M	0-1	1980
Texas Tech	0-1	1996
Tulsa	1-0	2000
UCLA	1-0	1989
UNLV	1-1	1989
USC	1-0	2007
Utah	2-1	1998
Vermont	1-0	2012
Villanova	5-1	2012
Virginia	5-1 1-0	1981
Washington	1-0	2011
Washington State	1-0	2011
	0-1	1999
Weber State	1-0	
Wisconsin Yale	1-0	2005 1957
Total	1-0	



HOW UNC PERFORMS (by seed)			
Seed	W-L	Year(s)	
1	50-10	1979, 1982, 1984, 1987, 1991,	
		1993, 1994, 1997, 1998, 2005,	
		2007, 2008, 2009, 2012	
2	22-8	1981, 1983, 1985, 1988, 1989,	
		1995, 2001, 2011	
3	3-4	1980, 1986, 1999, 2006	
4	2-1	1992	
6	2-2	1996, 2004	
8	7-3	1990, 2000, 2013	

		S. SEEDS RNAMENT PLAY
Seed	W-L	Last Faced (opponent)
1	7-4	2013 (Kansas)
2 3 4 5 6 7 8 9	5-6	2012 (Kansas)
3	6-5	2009 (Villanova)
4	6-5	2011 (Kentucky)
5	6-1	2007 (USC)
6	5-1	2005 (Wisconsin)
7	5-1	2011 (Washington)
8	6-1	2012 (Creighton)
9	10-2	2013 (Villanova)
	4-0	1991 (Temple)
11	4-1	2011 (Marquette)
12	1-0	1991 (Eastern Michigan)
13	2-0	2012 (Ohio)
14	2-1	2006 (Murray State)
15	6-0	2011 (Long Island)
16	11-0	2012 (Vermont)

UNC'S WON-LOSS RECORD AT NCAA TOURNAMENT SITES

Site	Record	Last
Atlanta, Ga.	3-2	1989
Austin, Texas	4-0	2000
Birmingham, Ala.	5-1	2000
Charlotte, N.C.	11-0	2011
Cincinnati, Ohio	2-0	1992
College Park, Md.	6-0	1977
Dallas, Texas	0-1	1990
Dayton, Ohio	1-2	2006
Denton, Texas	0-1	1980
Denver, Colo.	1-1	2004
Detroit, Mich.	2-0	2009
East Rutherford, N.J.	6-2	2007
El Paso, Texas	1-0	1981
Greensboro, N.C.	7-0	2012
Hartford, Conn.	2-0	1998
Houston, Texas	0-1	1986
Indianapolis, Ind.	0-3	2000
Kansas City, Mo.	3-1	2013
Landover, Md.	1-1	1994
Lexington, Ky.	0-2	1992
Los Angeles, Calif.	2-2	1972
Louisville, Ky.	0-4	1969
Madison, Wis.	0-2	1941
Memphis, Tenn.	2-0	2009
Morgantown, W.Va.	2-0	1972
Newark, N.J.	1-1	2011
New Orleans, La.	5-1	2001
New York, N.Y.	3-2	1959
Ogden, Utah	2-0	1986
Philadelphia, Pa.	3-1	1981
Providence, R.I.	1-1	1975
Raleigh, N.C.	7-1	2008
Richmond, Va.	1-1	1996
St. Louis, Mo.	3-1	2012
Salt Lake City, Utah	4-0	1988
San Antonio, Texas	0-2	2008
Seattle, Wash.	1-3	1999
South Bend, Ind.	2-0	1985
Syracuse, N.Y.	7-1	2005
Tallahassee, Fla.	2-0	1995
Tempe, Ariz.	0-1	1978
Winston Salem, N.C.	6-0	2007
Total	109-42 (.722))



NCAA TOURNAMENT RESULTS

	DATE	ROUND	OPPONENT (Seeds)	W/L	SCORE	SITE	ARENA
<u>1ead (</u> 941	March 21	Lange (NCAA Tournament R East Semifinal	Pittsburgh	L	20-26	Madison, Wis.	Wisconsin Field House
941	March 22	East Consolation	Dartmouth	Ĺ	59-60	Madison, Wis.	Wisconsin Field House
lead (Coach: Ben	Carnevale (NCAA Tourname	ent Record at UNC - 2-1)				
946	March 21	East Semifinal	NYU	W	57-49	New York, N.Y.	Madison Square Garder
946	March 23	FF- East Final	Ohio State	W (ot)	60-57	New York, N.Y.	Madison Square Garder
946	March 26	FF- National Championship	Oklahoma A&M	L	40-43	New York, N.Y.	Madison Square Garder
lead (k McGuire (NCAA Tourname	ent record at UNC - 5-1)				
957	March 12	East First	Yale	W	90-74	New York, N.Y.	Madison Square Garder
957	March 15	East Semifinal	Canisius	W	87-75	Philadelphia, Pa.	Palestra
957	March 16	East Final	Syracuse	W	67-58	Philadelphia, Pa.	Palestra
957	March 22	FF- National Semifinal	Michigan State	W (3ot)		Kansas City, Mo.	Municipal Auditorium
957 959	March 23 March 10	FF- National Championship East First Round	Kansas Navy	W (3ot) L	63-76	Kansas City, Mo. New York, N.Y.	Municipal Auditorium Madison Square Garder
laad (Caashi Daa	o Smith (NCAA Taurnamant	Pagend of UNC CE 27\				
967	March 17	n Smith (NCAA Tournament East Semifinal	Princeton	W (ot)	78-70	College Park, Md.	Cole Field House
967	March 18	East Final	Boston College	W	96-80	College Park, Md.	Cole Field House
967	March 24	FF- National Semifinal	Dayton	Ĺ	62-76	Louisville, Ky.	Freedom Hall
967	March 25	FF- National Consolation	Houston	Ĺ	62-84	Louisville, Ky.	Freedom Hall
968	March 15	East Semifinal	St. Bonaventure	W	91-72	Raleigh, N.C.	Reynolds Coliseum
968	March 16	East Final	Davidson	W	70-66	Raleigh, N.C.	Reynolds Coliseum
968	March 22	FF- National Semifinal	Ohio State	W	80-66	Los Angeles, Calif.	Sports Arena
968	March 23	FF- National Championship	UCLA	L	55-78	Los Angeles, Calif.	Sports Arena
969	March 13	East Semifinal	Duquesne	W	79-78	College Park, Md.	Cole Field House
969	March 15	East Final	Davidson	W	87-85	College Park, Md.	Cole Field House
969	March 20	FF- National Semifinal	Purdue	L	65-92	Louisville, Ky.	Freedom Hall
969	March 22	FF- National Consolation	Drake	L	84-104	Louisville, Ky.	Freedom Hall
972	March 16	East Semifinal	South Carolina	W	92-69	Morgantown, W. Va.	WVU Coliseum
972	March 18	East Final	Penn	W	73-59	Morgantown, W. Va.	WVU Coliseum
972	March 23	FF- National Semifinal	Florida State	L	75-79	Los Angeles, Calif.	Sports Arena
972	March 25	FF- National Consolation	Louisville	W W	105-91 93-69	Los Angeles, Calif.	Sports Arena
975 975	March 15	East First East Semifinal	New Mexico State			Charlotte, N.C.	Charlotte Coliseum
975 975	March 20 March 22	East Consolation	Syracuse Boston College	L W	76-78 110-90	Providence, R.I. Providence, R.I.	Providence Civic Cente Providence Civic Cente
976	March 13	Mideast First	Alabama	L	64-79	Dayton, Ohio	Univ. of Dayton Arena
977	March 12	East First	Purdue	W	69-66	Raleigh, N.C.	Reynolds Coliseum
977	March 17	East Semifinal	Notre Dame	W	79-77	College Park, Md.	Cole Field House
977	March 19	East Final	Kentucky	W	79-72	College Park, Md.	Cole Field House
977	March 26	FF- National Semifinal	UNLV	W	84-83	Atlanta, Ga.	Omni
977	March 28	FF- National Championship	Marquette	L	59-67	Atlanta, Ga.	Omni
978	March 11	West Second	San Francisco	L	64-68	Tempe, Ariz.	Univ. Activities Center
979	March 11	East Second	Penn (1/9)	L	71-72	Raleigh, N.C.	Reynolds Coliseum
980	March 9	Midwest Second	Texas A&M (3/6)	L (2ot)		Denton, Texas	NTSU Coliseum
981	March 15	West Second	Pittsburgh (2/10)	W	74-57	El Paso, Texas	Special Events Center
981	March 19	West Semifinal	Utah (2/3)	W	61-56	Salt Lake City, Utah	Special Events Center
981	March 21	West Final	Kansas State (2/8)	W	82-68	Salt Lake City, Utah	Special Events Center
981	March 28	FF- National Semifinal	Virginia (2/1)	W	78-65	Philadelphia, Pa.	Spectrum
981	March 30	FF- National Championship	Indiana (2/3)	L	50-63	Philadelphia, Pa.	Spectrum Charletta Calingum
982	March 13	East Second	James Madison (1/9)	W	52-50	Charlotte, N.C.	Charlotte Coliseum
982 982	March 19	East Semifinal	Alabama (1/4) Villanova (1/3)	W	74-69 70-60	Raleigh, N.C. Raleigh, N.C.	Reynolds Coliseum Reynolds Coliseum
982 982	March 21 March 27	East Final FF- National Semifinal	Houston (1/6)	W W	68-63	New Orleans, La.	Superdome
962 982	March 29	FF- National Championship	Georgetown (1/1)	W	63-62	New Orleans, La.	Superdome
983	March 19	East Second	James Madison (2/10)	W	68-49	Greensboro, N.C.	Greensboro Coliseum
983	March 25	East Semifinal	Ohio State (2/3)	W	64-51	Syracuse, N.Y.	Carrier Dome
983	March 27	East Final	Georgia (2/4)	ï	77-82	Syracuse, N.Y.	Carrier Dome
984	March 17	East Second	Temple (1/8)	W	77-66	Charlotte, N.C.	Charlotte Coliseum
984	March 22	East Semifinal	Indiana (1/4)	L	68-72	Atlanta, Ga.	Omni
985	March 14	Southeast First	Middle Tennessee State (2	2/15) W	76-57	South Bend, Ind.	Joyce Athletic Center
985	March 16	Southeast Second	Notre Dame (2/7)	Ŵ	60-58	South Bend, Ind.	Joyce Athletic Center
985	March 22	Southeast Semifinal	Auburn (2/11)	W	62-56	Birmingham, Ala.	Jefferson Coliseum
985	March 24	Southeast Final	Villanova (2/8)	L	44-56	Birmingham, Ala.	Jefferson Coliseum
986	March 13	West First	Utah (3/14)	W	84-72	Ogden, Utah	Dee Events Center
986	March 15	West Second	Alabama-Birmingham (3/6		77-59	Ogden, Utah	Dee Events Center
986	March 20	West Semifinal	Louisville (3/2)	L	79-94	Houston, Texas	Summit
987	March 12	East First	Penn (1/16)	W	113-82	Charlotte, N.C.	Charlotte Coliseum
987	March 14	East Second	Michigan (1/9)	W	109-97	Charlotte, N.C.	Charlotte Coliseum
987	March 19	East Semifinal	Notre Dame (1/5)	W	74-68	East Rutherford, N.J.	Meadowlands
987	March 21	East Final	Syracuse (1/2)	L \\\	75-79	East Rutherford, N.J.	Meadowlands
988	March 17	West First	North Texas State (2/15)	W	83-65	Salt Lake City, Utah	Huntsman Center
988	March 19	West Second	Loyola Marymount (2/10)	W W	123-97	Salt Lake City, Utah	Huntsman Center
988 988	March 25 March 27	West Semifinal West Final	Michigan (2/3) Arizona (2/1)	W L	78-69 52-70	Seattle, Wash. Seattle, Wash.	Kingdome
		vvesi cilial	AUZUUA (Z/T)		3Z-/U	peame wasn	Kingdome




NCAA TOURNAMENT RESULTS


YEAR	DATE	ROUND	OPPONENT (Seeds)	W/L	SCORE	SITE	ARENA
1989	March 17	Southeast First	Southern (2/15)	W	93-79	Atlanta, Ga.	Omni
1989	March 19	Southeast Second	UCLA (2/7)	W	88-81	Atlanta, Ga.	Omni
1989	March 23	Southeast Semifinal	Michigan (2/3)	Let	87-92	Lexington, Ky.	Rupp Arena
1990	March 15	Midwest First	SW Missouri State (8/9)	W	83-70	Austin, Texas	Erwin Center
1990	March 17	Midwest Second	Oklahoma (8/1)	W	79-77	Austin, Texas	Erwin Center
1990	March 22	Midwest Semifinal	Arkansas (8/4)	L	73-96	Dallas, Texas	Reunion Arena
1991	March 15	East First	Northeastern (1/16)	W	101-66	Syracuse, N.Y.	Carrier Dome
1991	March 17	East Second	Villanova (1/9)	W	84-69	Syracuse, N.Y.	Carrier Dome
1991	March 22	East Semifinal	Eastern Michigan (1/12)	W	93-67	East Rutherford, N.J.	Meadowlands
1991	March 24	East Final	Temple (1/10)	W	75-72	East Rutherford, N.J.	Meadowlands
1991	March 30	FF- National Semifinal	Kansas (1/3)	L	73-79	Indianapolis, Ind.	Hoosier Dome
1992	March 19	Southeast First	Miami (Ohio) (4/13)	W	68-63	Cincinnati, Ohio	Riverfront Coliseum
1992	March 21	Southeast Second	Alabama (4/5)	W	64-55	Cincinnati, Ohio	Riverfront Coliseum
1992	March 27	Southeast Semifinal	Ohio State (4/1)	L	73-80	Lexington, Ky.	Rupp Arena
1993	March 18	East First	East Carolina (1/16)	W	85-65	Winston-Salem, N.C.	Joel Coliseum
1993	March 20	East Second	Rhode Island (1/8)	W	112-67	Winston-Salem, N.C.	Joel Coliseum
1993	March 26	East Semifinal	Arkansas (1/4)	W	80-74	East Rutherford, N.J.	Meadowlands
1993	March 28	East Final	Cincinnati (1/2)	W (ot)	75-68	East Rutherford, N.J.	Meadowlands
1993	April 3	FF- National Semifinal	Kansas (1/2)	Ŵ	78-68	New Orleans, La.	Superdome
1993	April 5	FF- National Championship	Michigan (1/1)	W	77-71	New Orleans, La.	Superdome
1994	March 18	East First	Liberty (1/16)	W	71-51	Landover, Md.	US Air Arena
1994	March 20	East Second	Boston College (1/9)	L	72-75	Landover, Md.	US Air Arena
1995	March 17	Southeast First	Murray State (2/15)	W	80-70	Tallahassee, Fla.	Leon County CC
1995	March 19	Southeast Second	Iowa State (2/7)	W	73-51	Tallahassee, Fla.	Leon County CC
1995	March 23	Southeast Semifinal	Georgetown (2/6)	W	74-64	Birmingham, Ala.	Jefferson Civic Center
1995	March 25	Southeast Final	Kentucky (2/1)	W	74-61	Birmingham, Ala.	Jefferson Civic Center
1995	April 1	FF- National Semifinal	Arkansas (2/2)	L	68-75	Seattle, Wash.	Kingdome
1996	March 15	East First	New Orleans (6/11)	W	83-62	Richmond, Va.	Richmond Coliseum
1996	March 17	East Second	Texas Tech (6/3)	L	73-92	Richmond, Va.	Richmond Coliseum
1997	March 13	East First	Fairfield (1/16)	W	82-74	Winston-Salem, N.C.	Joel Coliseum
1997	March 15	East Second	Colorado (1/9)	W	73-56	Winston-Salem, N.C.	Joel Coliseum
1997	March 21	East Semifinal	California (1/5)	W	63-57	Syracuse, N.Y.	Carrier Dome
1997	March 23	East Final	Louisville (1/6)	W	97-74	Syracuse, N.Y.	Carrier Dome
1997	March 29	FF- National Semifinal	Arizona (1/4)	L	58-66	Indianapolis, Ind.	RCA Dome
		Guthridge (NCAA Tournament		14/	00.50	Hantfand Camp	Hantford Civia Conta
1998	March 12	East First	Navy (1/16)	W	88-52	Hartford, Conn.	Hartford Civic Center
1998	March 14	East Second	UNC Charlotte (1/8)	W (ot)		Hartford, Conn.	Hartford Civic Center
1998	March 19	East Semifinal	Michigan State (1/4)	W	73-58	Greensboro, N.C.	Greensboro Coliseum
1998	March 21	East Final	Connecticut (1/2)	W	75-64	Greensboro, N.C.	Greensboro Coliseum
1998	March 28	FF- National Semifinal	Utah (1/2)	<u> </u>	59-66	San Antonio, Texas	Alamodome
1999	March 11	West First	Weber State (3/14)	L	74-76	Seattle, Wash.	Key Arena
2000	March 17	South First	Missouri (8/9)	W	84-70	Birmingham, Ala.	Jefferson Civic Center
2000	March 19	South Second	Stanford (8/1)	W	60-53	Birmingham, Ala.	Jefferson Civic Center
2000	March 24	South Semifinal	Tennessee (8/4)	W	74-69	Austin, Texas	Erwin Center
2000	March 26	South Final	Tulsa (8/7)	W	59-55	Austin, Texas	Erwin Center
2000	April 3	FF- National Semifinal	Florida (8/5)	L	59-71	Indianapolis, Ind.	RCA Dome



Dean Smith led the Tar Heels to three straight Final Fours in 1967-68-69.



Seniors Jimmy Black and Chris Brust celebrate the 1982 NCAA championship.



Rick Fox and the 1991 Tar Heels reached one of Dean Smith's 11 Final Fours.



Eric Montross goes up for a basket in the 1993 NCAA title game win over Michigan.

NCAA TOURNAMENT RESULTS

			ALCO STATE OF THE PARTY OF THE				MA TO A
	DATE	ROUND	OPPONENT (Seeds)	W/L	SCORE	SITE	ARENA
		Doherty (NCAA Tournament R		\			
2001	March 16	South First	Princeton (2/15)	W	70-48	New Orleans, La.	Superdome
2001	March 18	South Second	Penn State (2/7)	L	74-82	New Orleans, La.	Superdome
		Williams (NCAA Tournament R		10/	00.50	Dames Oala	Dani Cantan
2004	March 18	South First	Air Force (6/11)	W	63-52	Denver, Colo.	Pepsi Center
2004	March 20	South Second	Texas (6/3)	L	75-78	Denver, Colo.	Pepsi Center
2005	March 18	East First	Oakland (Mich.) (1/16)	W	96-68	Charlotte, N.C.	Charlotte Coliseum
2005	March 20	East Second	Iowa State (1/8)	W	92-65	Charlotte, N.C.	Charlotte Coliseum
2005	March 25	East Semifinal	Villanova (1/5)	W	67-66	Syracuse, N.Y.	Carrier Dome
2005	March 27	East Final	Wisconsin (1/6)	W	88-82	Syracuse, N.Y.	Carrier Dome
2005	April 2	FF- National Semifinal	Michigan State (1/5)	W	87-71	St. Louis, Mo.	Edward Jones Dome
2005	April 4	FF- National Championship	Illinois (1/1)	W	75-70	St. Louis, Mo.	Edward Jones Dome
2006	March 17	East First	Murray State (3/14)	W	69-65	Dayton, Ohio	Univ. of Dayton Arena
2006	March 19	East Second	George Mason (3/11)	L	60-65	Dayton, Ohio	Univ. of Dayton Arena
2007	March 15	East First	Eastern Kentucky (1/16)	W	86-65	Winston-Salem, N.C.	Joel Coliseum
2007	March 17	East Second	Michigan State (1/9)	W	81-67	Winston-Salem, N.C.	Joel Coliseum
2007	March 23	East Semifinal	Southern California (1/5)	W	74-64	East Rutherford, N.J.	Meadowlands
2007	March 25	East Final	Georgetown (1/2)	L (ot)	84-96	East Rutherford, N.J.	Meadowlands
2008	March 21	East First	Mount St. Mary's (1/16)	W	113-74	Raleigh, N.C.	RBC Center
2008	March 23	East Second	Arkansas (1/9)	W	108-77	Raleigh, N.C.	RBC Center
2008	March 27	East Semifinal	Washington State (1/4)	W	68-47	Charlotte, N.C.	Bobcats Arena
2008	March 29	East Final	Louisville (1/3)	W	83-73	Charlotte, N.C.	Bobcats Arena
2008	April 5	FF- National Semifinal	Kansas (1/1)	L	66-84	San Antonio, Texas	Alamaodome
2009	March 19	South First	Radford (1/16)	W	101-58	Greensboro, N.C.	Greensboro Coliseum
2009	March 21	South Second	LSU (1/8)	W	84-70	Greensboro, N.C.	Greensboro Coliseum
2009	March 27	South Semifinal	Gonzaga (1/4)	W	98-77	Memphis, Tenn.	FedExForum
2009	March 29	South Final	Oklahoma (1/2)	W	72-60	Memphis, Tenn.	FedExForum
2009	April 4	FF- National Semifinal	Villanova (1/3)	W	83-69	Detroit, Mich.	Ford Field
2009	April 6	FF-National Championship	Michigan State (1/2)	W	89-72	Detroit, Mich.	Ford Field
2011	March 18	East Second	Long Island University (2/15		102-87	Charlotte, N.C.	Time Warner Cable Arena
2011	March 20	East Third	Washington (2/7)	W	86-83	Charlotte, N.C.	Time Warner Cable Arena
2011	March 25	East Semifinal	Marquette (2/11)	W	81-63	Newark, N.J.	Prudential Center
2011	March 27	East Final	Kentucky (2/4)	L	69-76	Newark, N.J.	Prudential Center
2012	March 16	Midwest Second	Vermont (1/16)	W	77-58	Greensboro, N.C.	Greensboro Coliseum
2012	March 18	Midwest Third	Creighton (1/8)	W	87-73	Greensboro, N.C.	Greensboro Coliseum
2012	March 23	Midwest Semifinal	Ohio (1/13)	W (ot)		St. Louis, Mo.	Edward Jones Dome
2012	March 25	Midwest Final	Kansas (1/2)	L	67-80	St. Louis, Mo.	Edward Jones Dome
2013	March 22	South Second	Villanova (8/9)	W	78-71	Kansas City, Mo.	Sprint Center
2013	March 24	South Third	Kansas (8/1)	L	58-70	Kansas City, Mo.	Sprint Center

(UNC seed is listed first)



Ed Cota (left) and Joseph Forte led No. 8 seed Carolina on a run to the 2000 Final Four.



Tyler Hansbrough and UNC beat Louisville to reach their 17th Final Four in 2008.



Ed Davis and the 2009 Tar Heels won the NCAA title.



John Henson and the Tar Heels reached the 2011 and 2012 Elite Eights.

NCAA TOURNAMENT TEAM RECORDS

Most Points

123 vs. Loyola Marymount, 1988 West 2nd 113 vs. Mount St. Mary's, 2008 East 1st 113 vs. Pennsylvania, 1987 East 1st

Fewest Points

20 vs. Pittsburgh, 1941 East Semifinal 40 vs. Oklahoma A&M, 1946 NCAA Final

Most Points in a Half

65 vs. Loyola Marymount (1st), 1988 West 2nd 62 vs. Rhode Island (2nd), 1993 East 2nd

Fewest Points in a Half

8 vs. Pittsburgh (2nd half), 1941 East Semifinal 12 vs. Pittsburgh (1st half), 1941 East Semifinal

Largest Winning Margin45 vs. Rhode Island (112-67), 1993 East 2nd
43 vs. Radford (101-58), 2009 South 1st

Largest Margin in a Loss

27 vs. Purdue (65-92), 1969 NCAA Semifinal 23 vs. UCLA (55-78), 1968 NCAA Final 23 vs. Arkansas (73-96), 1990 Midwest Semifinal

Most Points, Both Teams Combined

220 – UNC 123, Loyola Marymount 97, 1988 West 2nd 206 – UNC 109, Michigan 97, 1987 East 2nd

Fewest Points, Both Teams Combined

46 - Pittsburgh 26, UNC 20, 1941 East Semifinal 83 - Oklahoma A&M 43, UNC 40, 1946 NCAA Final

Most Field Goals

49 vs. Loyola Marymount, 1988 West 2nd 44 vs. Arkansas, 2008 East 2nd 44 vs. Boston College, 1975 East 3rd Place

Fewest Field Goals 13 vs. Oklahoma A&M, 1946 NCAA Final 17 vs. Syracuse, 1957 East Final

Most Field Goals Attempted

91 vs. Ohio State, 1946 East Final 88 vs. Michigan State, 1957 NCAA Semifinal

Fewest Field Goals Attempted 38 vs. James Madison, 1983 East 2nd 38 vs. James Madison, 1982 East 2nd 38 vs. Kentucky, 1977 East Final

Highest Field Goal Percentage

79.0 vs. Loyola Marymount (49-62), 1988 West 67.7 vs. Arkansas (44-65), 2008 East 2nd

Lowest Field Goal Percentage 25.3 vs. Ohio State (23-91), 1946 East Final 28.2 vs. Houston (24-85), 1967 NCAA 3rd Place

Highest Field Goal Percentage in a Half (70 percent or higher)

790 vs. Loyola Marymount, 1st half (23-30), 1988 West 2nd

.781 vs. Loyola Marymount, 2nd half (25-32), 1988 West 2nd

Lowest Field Goal Percentage in a Half

.226 vs. Kansas, 2nd half (7 of 31), 2012 Midwest Final .244 vs. Houston, 1st half (10 of 41), 1967 NCAA 3rd

Most Three-Point Field Goals Made

12 vs. Oakland, 2005 Syracuse 1st 11 on three occasions, most recently vs. Villanova, 2013 South 3rd

Fewest Three-Point Field Goals Made

0 vs. Alabama, 1992 Southeast 2nd 1 vs. Liberty, 1994 East 1st

1 vs. Ohio State, 1992 Southeast Semifinal 1 vs. Notre Dame, 1987 East Semifinal

Most Three-Point Field Goal Attempts

30 vs. George Mason, 2006 East 2nd 28 vs. Texas, 2004 South 2nd

28 vs. Arkansas, 1995 NCAA Semifinal

Fewest Three-Point Field Goal Attempts

6 vs. Liberty, 1994 East 1st 6 vs. Alabama, 1992 Southeast 2nd 6 vs. SW Missouri State, 1990 Midwest 1st

Highest Three-Point FG Percentage (min. 7 attempts)

71.4 vs. Kansas (5-7), 1993 NCAA Semifinal 70.0 vs. Oklahoma (7-10), 1990 Midwest 2nd

Lowest Three-Point FG Percentage (min. 7 attempts) 11.8 vs. Kansas (2-17), 2012 Midwest Final

12.5 vs. Ohio State (1-8), 1992 Southeast Semifinal

Most Free Throws Made

33 on four occasions, most recently vs. Pennsylvania, 1987 East 1st

32 vs. Princeton, 1967 East Semifinal

Fewest Free Throws Made 2 vs. Utah, 1998 NCAA Semifinal

4 vs. George Mason, 2006 East 2nd

4 vs. Villanova, 1985 Southeast Final

4 vs. San Francisco, 1978 West 2nd

Most Free Throws Attempted

45 vs. Pennsylvania, 1987 East 1st 45 vs. Syracuse, 1957 East Final 44 vs. Louisville, 1972 NCAA 3rd Place

Fewest Free Throws Attempted

4 vs. George Mason, 2006 East 2nd 6 vs. San Francisco, 1978 West 2nd

Highest Free Throw Percentage

(min. 10 attempts) 93.8 vs. Oklahoma (15-16), 2009 South Final 91.7 vs. Kentucky (33-36), 1977 East Final

Lowest Free Throw Percentage (min. 10 attempts)

48.3 vs. Ohio State (14-29), 1946 East Final 52.2 vs. James Madison (12-23), 1982 East 2nd

Lowest Free Throw Percentage (min. 30 attempts)

59.5 vs. Villanova (22-37), 2009 NCAA Semifinal 59.5 vs. Iowa State (22-37), 1995 Southeast 2nd

Most Rebounds

64 vs. Princeton, 1967 East Semifinal 63 vs. Ohio, 2012 Midwest Semfinal

Fewest Rebounds

20 vs. James Madison, 1982 East 2nd 21 vs. Notre Dame, 1987 East Semifinal

Largest Rebound Margin

33 vs. Ohio (63-30), 2012 Midwest Semifinal 26 vs. Mount St. Mary's (48-22), 2008 East 1st

Most Personal Fouls

36 vs. Texas A&M, 1980 Midwest 2nd 27 on three occasions, most recently vs. Kansas, 1991 NCAA Semifinal

Fewest Pesonal Fouls

8 vs. Creighton, 2012 Midwest 3rd 9 vs. Washington, 2011 East 3rd

Most Assists

36 vs. Boston College, 1975 East 3rd Place 36 vs. Loyola Marymount, 1988 West 2nd 30 vs. Penn, 1987 East 1st

Fewest Assists

4 vs. Texas A&M, 1980 Midwest 2nd 7 vs. Kansas, 2008 NCAA Semifinal 7 vs. Dayton, 1967 NCAA Semifinal

36 vs. Drake, 1969 NCAA 3rd Place 30 vs. Louisville, 1972 NCAA 3rd Place



UNC's +33 rebound margin against Ohio in the 2012 Sweet 16 was the highest in Carolina's NCAA Tournament history.

Fewest Turnovers

2 vs. Fairfield, 1997 East 2nd 7 on six occasions, most recently vs. Marquette, 2011 East Semifinal

Most Blocked Shots

11 vs. Georgetown, 1995 Southeast Semifinal 10 on four occasions, most recently vs. Long Island, 2011

Fewest Blocked Shots

0 on five occasions, most recently vs. Michigan State, 2009 NCAA Final

Most Steals

16 vs. Alabama, 1976 Mideast 1st 15 vs. Kansas, 2013 South 3rd 15 vs. New Mexico State, 1975 East 1st

Fewest Steals

1 vs. Michigan State, 1998 East Semifinal 1 vs. Loyola Marymount, 1988 West 2nd

Most Overtimes Played 3 vs. Kansas, 1957 NCAA Final (UNC won, 54-53) 3 vs. Michigan State, 1957 NCAA Semifinal (UNC won, 74-70) 2 vs. Texas A&M, 1980 Midwest 2nd (Texas A&M won,

61-78)

Largest Halftime Lead

29 vs. Rhode Island, 1993 East 2nd (UNC led 50-21, won 112-67)

26 vs. Oakland, 2005 East 1st (UNC led 59-33, won 96-68)

Largest Halftime Deficit

19 vs. Houston, 1967 NCAA 3rd Place (Houston led 23-42, won 62-84)

17 vs. Kansas, 2008 NCAA Semifinal (KU led 27-44, won 66-84)

Largest Halftime Lead in a Carolina Loss

9 vs. Kansas, 2013 South 3rd (UNC led 30-21, Kansas won 58-70)

7 vs. George Mason, 2006 East 2nd (UNC led 27-20, GMU won 60-65)

Largest Halftime Deficit in a Carolina Win

10 vs. Notre Dame, 1977 East Semifinal (ND led 30-40, UNC won 79-77)

9 vs. Southern California, 2007 East Semi (USC led 33-42, UNC won 74-64)

NCAA TOURNAMENT INDIVIDUAL RECORDS

Points (30 or more points)

39 - Lennie Rosenbluth vs. Canisius, 1957 East Semifinal

39 - Al Wood vs. Virginia, 1981 NCAA Semifinal

36 - Mitch Kupchak vs. Boston College, 1975 East 3rd

35 - Charles Scott vs. Drake, 1969 NCAA 3rd Place 33 - Tyler Hansbrough vs. Michigan State, 2007 East 2nd

32 - Tyler Zeller vs. Long Island, 2011 East 2nd

32 - Shammond Williams vs. UNC Charlotte, 1998

32 - Charles Scott vs. Davidson, 1969 East Final

31 - J.R. Reid vs. Notre Dame, 1987 East Semifinal

31 - Mike O'Koren vs. UNLV, 1977 NCAA Semifinal 31 - Bob Lewis vs. Boston College, 1967 East Final

31 - George Glamack vs. Dartmouth, 1941 East

Consolation

30 - Robert McAdoo vs. Louisville, 1972 NCAA 3rd Place

Field Goals Made

16 - Charles Scott vs. Drake, 1969 NCAA 3rd Place (16 of 26)

15 - J.R. Reid vs. Notre Dame, 1987 East Semifinal (15 of 18)

15 - Lennie Rosenbluth vs. Canisius, 1957 East 1st (15 of 30)

14 on four occasions, most recently by Al Wood vs. Virginia, 1981 NCAA Semifinal (14 of 19)

Field Goal Attempts

42 - Lennie Rosenbluth vs. Michigan State, 1957 NCAA Semifinal

30 - Lennie Rosenbluth vs. Canisius, 1957 East 1st 26 - Charles Scott vs. Drake, 1969 NCAA 3rd Place 23 on four occasions, most recently by Rashad Mc-Cants vs. Texas, 2004 South 2nd

Three-Point Field Goals Made

6 - Shammond Williams vs. UNC Charlotte, 1998 East

5 on 12 occasions, most recently by P.J. Hairston vs. Villanova, 2013 South 2nd (5 of 8)

Three-Point Field Goal Attempts

12 - Rashad McCants vs. Texas, 2004 South 2nd

12 - Ademola Okulaja vs. Weber State, 1999 West 1st

12 - Donald Williams vs. Arkansas, 1995 NCAA Semifinal

11 – Kenny Smith vs. Syracuse, 1987 East Final 10 on five occasions, most recently by Reggie Bullock vs. Ohio, 2012 Midwest Semifinal (5 of 10)

Highest Three-Point Percentage (min. 5 made)

1.000 - Hubert Davis vs. Eastern Michigan, 1991 East Semifinal (5 of 5)

71.4 - on four occasions, most recently by Wayne Ellington vs. Villanova, 2009 NCAA Semifinal (5 of 7)

Free Throws Made

15 - Ty Lawson vs. Michigan State, 2009 NCAA Final (15 of 18)

14 - Tyler Zeller vs. Long Island, 2011 East 2nd (14 of 19)

14 – Tyler Hansbrough vs. Georgetown, 2007 East Final (14 of 16)

14 - Tommy Kearns vs. Syracuse, 1957 East Final (14 of 19)

13 – John Kuester vs. Kentucky, 1977 East Final (13 of 14)

13 – Tyler Hansbrough vs. Michigan State, 2007 East 2nd (13 of 17)

Free Throw Attempts

19 - Tyler Zeller vs. Long Island, 2011 East 2nd

19 - Tommy Kearns vs. Syracuse, 1957 East Final

18 – Ty Lawson vs. Michigan State, 2009 NCAA Final

17 – Ty Lawson vs. Villanova, 2009 NCAA Semifinal

17 – Tyler Hansbrough vs. Michigan State, 2007 East

Highest Free Throw Percentage (min. 10 made)

1.000 - Tyler Hansbrough vs. Radford, 2009 1st (12 of 12)

1.000 - Hubert Davis vs. Miami (Ohio), 1992 Southeast 1st (11 of 11)

1.000 - Phil Ford vs. Syracuse, 1975 East Semifinal (10 of 10)

22 - Tyler Zeller vs. Ohio, 2012 Midwest Semifinal

19 - Robert McAdoo vs. Louisville, 1972 NCAA 3rd Place

19 – Lennie Rosenbluth vs. Yale, 1957 East 1st

18 - Mike O'Koren vs. Texas A&M, 1980 Midwest 2nd

18 - Rusty Clark vs. Boston College, 1967 East

Assists

14 – Kendall Marshall vs. Washington, 2011 East 3rd 12 – Kenny Smith vs. Notre Dame, 1987 East Semifinal 11 - on four occasions, most recently by Kendall Mar-

shall vs. Creighton, 2012 Midwest 3rd

Turnovers

11 – Eddie Fogler vs. Drake, 1969 NCAA 3rd Place 9 – Phil Ford vs. UNLV, 1977 NCAA Semifinal

7 - on 10 occasions, most recently by Ed Cota vs. Tulsa 2000 South Final

Blocked Shots

6 - John Henson vs. Long Island, 2011 East 2nd

6 - Rasheed Wallace vs. Georgetown, 1995 Southeast Semifinal

6 - Warren Martin vs. Middle Tennessee State, 1985 Southeast 1st

5 – John Henson vs. Marquette, 2011 East Semifinal

5 - Brandan Wright vs. Eastern Kentucky, 2007 East 1st

4 - on 15 occasoins, most recently by Tyler Zeller vs. Kansas, 2012 Midwest Final

Steals

8 – Ty Lawson vs. Michigan State, 2009 NCAA Final

6 - George Lynch vs. Cincinnati, 1993 East Final

5 - Marcus Paige vs. Kansas, 2013 South 3rd 5 - Dave Hanners vs. Alabama, 1976 Mideast 1st

4 - on 16 occasions, most recently by James Michael McAdoo vs. Kansas, 2013 South 3rd

Double-Doubles, Points/Rebounds (Career)

8 – Antawn Jamison

6 - Rusty Clark, Tyler Hansbrough, Sam Perkins

5 - Brad Daugherty, John Henson, George Lynch

4 - Pete Brennan, Larry Miller, Rasheed Wallace

3 - Sean May, Robert McAdoo, Eric Montross, Mike O'Koren, J.R. Reid, Joe Wolf, Tyler Zeller

Double-Doubles, Points/Rebounds (One Tournament)

5 – Antawn Jamison (1998 vs. Navy, UNC Charlotte, Michigan State, Connecticut and Utah)

4 – Pete Brennan (1957 vs. Yale, Canisius, Michigan State and Kansas)

4 - George Lynch (1993 vs. Arkansas, Cincinnati, Kansas and Michigan)

Double-Doubles. Points and Assists (Career)

3 - Kendall Marshall (one in 2011, in consecutive games in 2012)

2 – Steve Bucknall (in consecutive games vs. Southern and UCLA, 1989)

1 – Phil Ford

1 – Jimmy Black

1 - Kenny Smith

1 - Ed Cota



Kenny Smith posted two of the top three assist games in UNC's NCAA history.



Tyler Zeller scored 32 points and sank 14 free throws versus Long Island in the 2011 second round.



Ty Lawson had eight steals in the 2009 NCAA title game win over Michigan State.

✓ North Carolina has won 17 Atlantic Coast Conference Tournament championships and played in the championship game a record 32

✓ The Tar Heels have a 90-42 record and are second among ACC schools in most wins and titles in ACC Tournament history.

✓ Dean Smith won 13 Tournament titles, which ties Duke's Mike Krzyewski for the most titles. Smith's teams were 58-23 and played in the championship game 21 times.

✓ The Tar Heels have been the No. 1 seed 24 times.

✓ Carolina is one of only two schools that have won three consecutive ACC regular-season titles and ACC Tournament championships. UNC accomplished that feat in 1967-68-69.

✓ Roy Williams is one of eight coaches to win back-to-back ACC Tournament titles (with Everett Case, Bones McKinney, Vic Bubas, Dean Smith, Norm Sloan, Dave Odom and Mike Krzyzewski).

✓ A Tar Heel has won the Most Valuable Player award 18 times. The MVPs include: Lennie Rosenbluth (1957), Larry Miller (1967, 1968), Charles Scott (1969), Lee

Dedmon (1971), Robert McAdoo (1972), Phil Ford (1975), John Kuester (1977), Dudley Bradley (1979), Sam Perkins (1981), James Worthy (1982), J.R. Reid (1989), Rick Fox (1991), Jerry Stackhouse (1994), Shammond Williams (1997), Antawn Jamison (1998), Brandan Wright (2007) and Tyler Hansbrough (2008).

✓ Tyler Hansbrough earned first-team All-Tournament honors in 2009, making him the first Tar Heel and 13th player overall to earn first-team All-Tournament accolades in three seasons.

1957

Frank McGuire's eventual national champions ran the table in the regular season, winning all 14 games. That year marked the first time UNC reached the conference tournament final since the 1947 Southern Conference Tournament. The Tar Heels held off Wake Forest, 61-59, in the semifinal and defeated South Carolina by 20 to earn their first ACC championship. In the semifinal, Wake Forest took a one-point lead with less than a minute to play, but National Player of the Year Lennie Rosenbluth hit a hook shot from the circle and a free throw for a threepoint play and the win.

Rosenbluth made 8 of 11 shots from the floor in the championship, scored 38 points and was named MVP.

CAROLINA'S ACC TOURNAMENT LEDGER

Record in:

First Round:	0-1
Quarterfinals:	41-12
Semifinals:	32-14
Championship:	17-15

Record as a:

#1 seed:	47-14
#2 seed:	24-8
#3 seed:	13-8
#4 seed:	4-5
#5 seed:	1-4
#7 seed:	1-2
#10 seed:	0-1

Record vs:

#1 seeds:	2-8
#2 seeds:	10-6
#3 seeds:	10-5
#4 seeds:	14-8
#5 seeds:	10-6
#6 seeds:	9-5
#7 seeds:	12-4
#8 seeds:	17-0
#9 seeds:	5-0
#10 seeds:	1-0

Record at:	
Atlanta:	11-5
Charlotte:	21-7
Greensboro:	36-16
Landover:	6-2
Raleigh:	12-11
Tampa:	3-0
Washington, D.C.	1-1
Overall Record:	90-42

Carolina won the 1982 ACC title over Ralph Sampson and Virginia.

1967

The Tournament moved to the Greensboro Coliseum for the first time and was the site of Dean Smith's first title. Fittingly, Carolina won the title by sweeping its in-state rivals, beating NC State by three points, Wake Forest by 10 and Duke by nine in the title match. Larry Miller was selected MVP after scoring 25.7 points and grabbing 8.3 rebounds per game. Bob

Lewis (18.0 points, 5.0 rebounds) joined Miller on the first-team All-Tournament squad.

1968

The Tournament moved again in 1968 for the first year of a three-year stay in Charlotte. UNC's semifinal game against South Carolina was a fierce battle. The Gamecocks sent the game into overtime with an 18-4 run to tie the score at 74. The Tar Heels came from behind in overtime and won on baskets by Dick Grubar and Gerald Tuttle.

In the championship, Carolina led NC State

by only five at the half, but the final tally was a lopsided 87-50 victory. Miller (25.3 points, 8.7 rebounds) became the second player ever (Len Chappell of Wake Forest) to repeat as MVP. Grubar (13.3 points, 4.7 rebounds) was also a first-team selection.


The 37-point margin of victory is the largest in championship game history.

1969

Carolina entered as the No. 1 seed for the third year in a row. Carolina's Charles Scott battled Wake's Charlie Davis in the semifinals. Davis won the first half, as the Deacons led 37-29 at intermission. Scott took over in the second stanza, enabling UNC to win, 80-72. Scott and Grubar led the Tar Heels with 23 points apiece.

Carolina and Duke squared off in the championship game. The Blue Devils led by nine at halftime and the Tar Heels lost Grubar to a firsthalf knee injury. The second half featured one of the most memorable performances in ACC history as Scott scored 25 of his game-high 40 points on 12 of 13 shooting. Carolina won its third straight ACC title, 85-74, and Scott earned MVP honors.

	CAROLINA'S 17 ACC	TOURNAMENT CHAMPIONSHIPS
Year	Tournament Site	Championship Game Result
1957	Raleigh, N.C.	North Carolina 95, South Carolina 75
1967	Greensboro, N.C.	North Carolina 82, Duke 73
1968	Charlotte, N.C.	North Carolina 87, N.C. State 50
1969	Charlotte, N.C.	North Carolina 85, Duke 74
1972	Greensboro, N.C.	North Carolina 73, Maryland 64
1975	Greensboro, N.C.	North Carolina 70, N.C. State 66
1977	Greensboro, N.C.	North Carolina 75, Virginia 69
1979	Greensboro, N.C.	North Carolina 71, Duke 63
1981	Landover, Md.	North Carolina 61, Maryland 60
1982	Greensboro, N.C.	North Carolina 47, Virginia 45
1989	Atlanta, Ga.	North Carolina 77, Duke 74
1991	Charlotte, N.C.	North Carolina 96, Duke 74
1994	Charlotte, N.C.	North Carolina 73, Virginia 66
1997	Greensboro, N.C.	North Carolina 64, N.C. State 54
1998	Greensboro, N.C.	North Carolina 83, Duke 68
2007	Tampa, Fla.	North Carolina 89, NC State 80
2008	Charlotte, N.C.	North Carolina 86, Clemson 81



Jimmy Black and the Tar Heels won back-toback ACC titles in 1981 and '82. 1972

South Carolina's departure from the ACC left only seven teams, and Carolina received a bye into the semifinal against Duke. Four Tar Heels scored in double figures, led by Bobby Jones, who carded a double-double (14 points, 11 rebounds) as the Tar Heels won, 63-48.

Carolina was in the championship game for the fifth time in six years. Maryland was in the finals for the first time since 1958. Robert McAdoo (15 points, 7.5 rebounds per game) became the fifth Tar Heel in six years to earn the MVP award as Carolina held on for a 73-64 win. Dennis Wuycik (17.5 points, 5 rebounds) and George Karl (13 points, 2.5 rebounds) joined McAdoo on the All-Tournament first team.

1975

The Tar Heels trailed Wake Forest in the quarterfinal by eight points with 50 seconds left. Freshman point guard Phil Ford (44 seconds to play), Mitch Kupchak (36 seconds), Walter Davis (30 seconds) and Brad Hoffman (two seconds) hit jump shots and the Deacs missed a pair of free throws to force overtime. In the extra session with the game tied at 96 Carolina took possession with 58 seconds to play. UNC went

Four Corners and drew a technical against Wake Forest with 29 seconds to play for not forcing UNC to take action. Ford hit the free throw and another free throw six seconds later as Carolina triumphed, 101-100. Davis (31 points, 12 rebounds), Kupchak (16 points, 14 rebounds) and Ford (25 points) led the Tar Heels.

Clemson came back from 11 down at the half to force overtime in the semifinals. A tip-in by Kupchak gave Carolina an overtime lead it would not relinquish. Ford led UNC with 29, making 15 of 18 from the free throw line.

Ford was outstanding in the championship game against defending NCAA champion NC State. Carolina took the lead, 56-55, on a jumper by Davis with nine minutes left and then went into its

delay offense. Ford hit two baskets in the next two and one-half minutes, and NC State did not score during a 5:18 stretch, leading to a 70-66 Tar Heel victory. Ford (26 points per game) was the MVP and was joined on the first-team by Kupchak (13.7 points, 13.7 rebounds). Davis netted 19 points and grabbed 7.7 rebounds over the three games.

1977


No. 1 seed Carolina met No. 7 Virginia in the finals in a re-

match of the 1976 final won by the Cavaliers. Ford scored 19 points in the first half, but the Cavaliers led by one at the break. Virginia led 64-56 with 7:08 remaining, but over the next 5:03 the Tar Heels outscored the Wahoos, 15-1. Freshman Mike O'Koren and John Kuester led the final charge after Ford fouled out with 5:45 to play and Virginia still holding a 64-61 advantage. A layup by Bruce Buckley with 3:37 to play broke a 67-all tie and gave UNC the lead for good. Kuester's take-charge attitude and perfect free throw shooting earned him MVP honors after the Tar Heel title.

1979

Duke defeated UNC in the final game of the regular season to share the regular-season title, but the Tar Heels won the draw for the tournament's top seed and first-round bye. Carolina defeated Maryland, 102-79, in the semifinals, as five Tar Heels scored in double figures. Al Wood led with 19 points on 8 of 10 shooting.

Carolina beat Duke in the finals, 71-63. Dudley Bradley scored 16 points with seven steals and four assists and earned MVP honors. O'Koren had 18 points and eight rebounds and was 10 for 11 from the free throw line. The Tar Heels turned the ball over just seven times and forced 14 Duke miscues. O'Koren and Dave Colescott, who averaged 15 and 12.5 points



Freshman and ACC Tournament MVP Phil Ford cuts the nets in Greensboro in 1975.

ACC TOURNAMENT SERIES RECORDS

SERIES REC	UKDS
Boston College	1-1
Clemson	15-1
Duke	8-12
Florida State	5-2
Georgia Tech	4-5
Maryland	14-3
Miami	1-1
NC State	12-4
South Carolina	4-2
/irginia	11-3
/irginia Tech	2-0
Vake Forest	13-8
Γotal	90-42

per game in the tournament, respectively, also were first-team selections.

1981

UNC beat Wake Forest, 58-57, in one semifinal as Mike Pepper nailed a 16-foot jumper with eight seconds to play. Sam Perkins scored 18 points and pulled down 15 rebounds and James Worthy added 12 points and 11 rebounds. The Deacons led 53-46 but Pepper and Perkins each hit two baskets. The

second basket by Perkins gave UNC a 56-55 lead with 4:12 to play. Alvis Rogers hit an 11-foot jumper to give Wake the lead back with 1:30 to play, but Pepper hit the game-winner with eight seconds to go.

Carolina and Maryland met in the final in the Capital Centre in Landover, Md. The game was tied seven times in the second half, but the Tar Heels went ahead for good with 2:53 to play on a Jimmy Black steal and lay-up. Wood scored twice in the final two minutes to secure a 61-60 triumph.

Perkins (17.7 points, 8.3 rebounds) became just the second freshman ever, and first since Ford, to be named MVP. Worthy (13 points, 7.7 rebounds) joined Perkins as a first-team All-Tournament selection.

1982

No. 1-ranked Carolina led No. 2 Virginia, 34-31, at halftime behind Worthy's 16 points. Michael Jordan scored four of the Tar Heels' first five field goals in the second half. His fourth straight field goal, with 8:44 to play, was Carolina's last of the game. Leading 44-43 with 7:34 remaining, Carolina spread the floor and held the ball. Virginia fouled six times over the next 7:06, finally putting Matt Doherty on the foul line for 1-and-1 with 28 seconds left. Doherty hit the first for a two-point edge. Virginia turned

the ball over with three seconds to play. Doherty hit two free throws and Ralph Sampson had an uncontested dunk with one second left as Carolina prevailed, 47-45. The field goal by Sampson was the first by the Cavaliers since the 7:34 mark.

Worthy (13.3 points, 8 rebounds), Perkins (9.7 points, 7.3 rebounds) and Jordan (11.7 points, 3 rebounds) were named to the first-team All-Tournament team, and Worthy was named MVP.

1989

Carolina breezed to the championship game, recording a 15-point win over Georgia Tech and a 30-point rout of eighthseeded Maryland, which had knocked off No. 1 seed NC State.

The 1989 ACC championship game was one of the most memorable and intense

Date	Site	Seeds (UNC-Opp.)	Opponent	W/L	Score	Round	3/11/1988 3/12/1988	GBO GBO
3/4/1954	RAL	5-4	NC State	L	51-52	Quarterfinals	3/13/1988	GBO
3/3/1955	RAL	5-4	Wake Forest	L	82-95	Quarterfinals	3/10/1989	ATL
3/1/1956	RAL	2-7	Virginia	W	81-77	Quarterfinals	3/11/1989	ATL
3/2/1956	RAL	2-3	Wake Forest	L	56-77	Semifinals	3/12/1989	ATL
3/7/1957	RAL	1-8	Clemson	W	81-61	Quarterfinals	3/9/1990	CHAR
3/8/1957	RAL	1-4	Wake Forest	W	61-59	Semifinals	3/8/1991	CHAR
3/9/1957	RAL	1-6	South Carolina	W	95-75	Championship	3/9/1991	CHAR
3/6/1958	RAL	3-6	Clemson	W	63-51	Quarterfinals	3/10/1991	CHAR
3/7/1958 3/8/1958	RAL RAL	3-2 3-4	NC State Maryland	L	64-58 74-86	Semifinals Championship	3/13/1992	CHAR
3/5/1959	RAL	2-7	Clemson	W	93-69	Quarterfinals	3/14/1992	CHAR
3/6/1959	RAL	2-3	Duke	W	74-71	Semifinals	3/15/1992	CHAR
3/7/1959	RAL	2-1	NC State	Ľ	56-80	Championship	3/12/1993	CHAR
3/3/1960	RAL	1-8	Virginia	W	84-63	Quarterfinals	3/13/1993	CHAR
3/4/1960	RAL	1-4	Duke	Ĺ	69-71	Semifinals	3/14/1993	CHAR
3/1/1962	RAL	4-5	South Carolina	L	55-57	Quarterfinals	3/11/1994	CHAR
2/28/1963	RAL	3-6	South Carolina	W	93-76	Quarterfinals	3/12/1994	CHAR
3/1/1963	RAL	3-2	Wake Forest	L	55-56	Semifinals	3/13/1994 3/10/1995	CHAR GBO
3/5/1964	RAL	5-4	South Carolina	W	80-63	Quarterfinals	3/10/1995	GBO
3/6/1964	RAL	5-1	Duke	L	49-65	Semifinals	3/11/1995	GBO
3/4/1965	RAL	4-5	Wake Forest	L	76-92	Quarterfinals	3/8/1996	GBO
3/3/1966	RAL	4-5	Maryland	W	77-70	Quarterfinals	3/7/1997	GBO
3/4/1966	RAL	4-1	Duke	L	20-21	Semifinals	3/8/1997	GBO
3/9/1967	GBO	1-8	NC State	W	56-53	Quarterfinals	3/9/1997	GBO
3/10/1967	GBO	1-5	Wake Forest	W	89-79	Semifinals	3/6/1998	GBO
3/11/1967	GBO	1-2	Duke	W	82-73	Championship	3/7/1998	GBO
3/7/1968	CHAR	1-8	Wake Forest	W	83-70	Quarterfinals	3/8/1998	GBO
3/8/1968 3/9/1968	CHAR	1-4 1-3	South Carolina NC State	W	82-79 (OT)	Semifinals	3/5/1999	CHAR
3/6/1969	CHAR CHAR	1-8	Clemson	W	87-50 94-70	Championship Quarterfinals	3/6/1999	CHAR
3/7/1969	CHAR	1-5	Wake Forest	W	80-72	Semifinals	3/7/1999	CHAR
3/8/1969	CHAR	1-3	Duke	W	85-74	Championship	3/10/2000	CHAR
3/5/1970	CHAR	2-7	Virginia	L	93-95	Quarterfinals	3/9/2001	ATL
3/11/1971	GBO	1-8	Clemson	W	76-41	Quarterfinals	3/10/2001	ATL
3/12/1971	GBO	1-5	Virginia	W	78-68	Semifinals	3/11/2001	ATL
3/13/1971	GBO	1-2	South Carolina	Ľ	51-52	Championship	3/8/2002	CHAR
3/10/1972	GBO	1-4	Duke	W	63-48	Semifinals	3/14/2003	GBO
3/11/1972	GBO	1-2	Maryland	W	73-64	Championship	3/15/2003	GBO
3/8/1973	GBO	2-7	Wake Forest	L	52-54 (OT)	Quarterfinals	3/12/2004	GBO DC
3/7/1974	GBO	3-6	Wake Forest	W	76-62	Quarterfinals	3/11/2005 3/12/2005	DC
3/8/1974	GBO	3-2	Maryland	L	85-105	Semifinals	3/10/2006	GBO
3/6/1975	GBO	2-7	Wake Forest	W	101-100 (OT)	Quarterfinals	3/11/2006	GBO
3/7/1975	GBO	2-3	Clemson	W	76-71 (OT)	Semifinals	3/9/2007	TAM
3/8/1975	GBO	2-4	NC State	W	70-66	Championship	3/10/2007	TAM
3/5/1976	CC	1-4	Clemson	W	82-74	Semifinals	3/11/2007	TAM
3/6/1976	CC	1-6	Virginia	L	62-67	Championship	3/14/2008	CHAR
3/4/1977	GBO	1-5	NC State	W	70-56	Semifinals	3/15/2008	CHAR
3/5/1977	GBO GBO	1-7 1-5	Virginia Wake Forest		75-69 77-82	Championship Semifinals	3/16/2008	CHAR
3/2/1978 3/2/1979	GBO	1-5	Maryland	W	102-79	Semifinals	3/13/2009	ATL
3/3/1979	GBO	1-2	Duke	w	71-63	Championship	3/14/2009	ATL
2/28/1980	GBO	2-7	Wake Forest	W	75-62	Quarterfinals	3/11/2010	GBO
2/29/1980	GBO	2-6	Duke	Ľ	61-75	Semifinals	3/11/2011	GBO
3/5/1981	CC	2-7	NC State	W	69-54	Quarterfinals	3/12/2011	GBO
3/6/1981	CC	2-3	Wake Forest	W	58-57	Semifinals	3/13/2011	GBO
3/7/1981	CC	2-4	Maryland	w	61-60	Championship	3/9/2012	ATL
3/5/1982	GBO	1-8	Georgia Tech	W	55-39	Quarterfinals	3/10/2012	ATL
3/6/1982	GBO	1-4	NC State	W	58-46	Semifinals	3/11/2012	ATL
3/7/1982	GBO	1-2	Virginia	w	47-45	Championship	3/15/2013	GBO
3/11/1983	ATL	1-8	Clemson	W	105-79	Quarterfinals	3/16/2013	GBO
3/12/1983	ATL	1-4	NC State	L	84-91 (OT)	Semifinals	3/17/2013	GBO
3/9/1984	GBO	1-8	Clemson	W	78-66	Quarterfinals	*UNC did no	ot compo
3/10/1984	GBO	1-4	Duke	L	75-77	Semifinals	*UNC did fit	
3/8/1985	ATL	2-7	Wake Forest	W	72-61 (OT)	Quarterfinals	UNC recen	veu Quan
3/9/1985	ATL	2-3	NC State	W	57-51	Semifinals	Key to Site	s: ATI=
3/10/1985	ATL	2-1	Georgia Tech	L	54-57	Championship	(2012), Atla	
3/7/1986	GBO	3-6	Maryland	L	75-85	Quarterfinals	2002)/Charl	
	CC	1-8	Maryland	W	82-63	Quarterfinals	GBO=Gree	
3/6/1987								
3/6/1987 3/7/1987 3/8/1987	CC	1-4 1-6	Virginia NC State	W L	84-82 (2OT) 67-68	Semifinals Championship	TAM=St. Pe	

3/11/1988	GBO	1-8	Wake Forest	W	83-62	Quarterfinals
3/12/1988	GBO	1-5	Maryland	W	74-64	Semifinals
3/13/1988	GBO	1-3	Duke	L	61-65	Championship
3/10/1989	ATL	4-5	Georgia Tech	W	77-62	Quarterfinals
3/11/1989	ATL	4-8	Maryland	W	88-58	Semifinals
3/12/1989	ATL	4-2	Duke	W	77-74	Championship
3/9/1990	CHAR	4-5	Virginia	L	85-92 (OT)	Quarterfinals
3/8/1991	CHAR	2-7	Clemson	W	67-59	Quarterfinals
3/9/1991	CHAR	2-6	Virginia	W	76-71	Semifinals
3/10/1991	CHAR	2-1	Duke	W	96-74	Championship
3/13/1992	CHAR	3-6	Wake Forest	W	80-65	Quarterfinals
3/14/1992	CHAR	3-2	Florida State	W	80-76	Semifinals
3/15/1992	CHAR	3-1	Duke	L	74-94	Championship
3/12/1993	CHAR	1-8	Maryland	W	102-66	Quarterfinals
3/13/1993	CHAR	1-5	Virginia	W	74-56	Semifinals
3/14/1993	CHAR	1-6	Georgia Tech	L	75-77	Championship
3/11/1994	CHAR	2-7	Florida State	W	83-69	Quarterfinals
3/12/1994	CHAR	2-3	Wake Forest	W	86-84 (OT)	Semifinals
3/13/1994	CHAR	2-4	Virginia	W	73-66	Championship
3/10/1995	GBO	2-7	Clemson	W	78-62	Quarterfinals
3/11/1995	GBO	2-3	Maryland	W	97-92 (OT)	Semifinals
3/12/1995	GBO	2-1	Wake Forest	L	80-82 (OT)	Championship
3/8/1996	GBO	3-6	Clemson	L	73-75	Quarterfinals
3/7/1997	GBO	3-6	Virginia	W	78-68	Quarterfinals
3/8/1997	GBO	3-2	Wake Forest	W	86-73	Semifinals
3/9/1997	GBO	3-8	NC State	w	64-54	Championship
3/6/1998	GBO	2-8	NC State	W	73-46	Quarterfinals
3/7/1998	GBO	2-3	Maryland	W	83-73 (OT)	Semifinals
3/8/1998	GBO	2-1	Duke	w	83-68	Championship
3/5/1999	CHAR	3-6	Georgia Tech	W	78-49	Quarterfinals
3/6/1999	CHAR	3-2	Maryland	W	86-79	Semifinals
3/7/1999	CHAR	3-1	Duke	L	73-96	Championship
3/10/2000	CHAR	4-5	Wake Forest	L	52-58	Quarterfinals
					00.04	O
3/9/2001	ATL	1-9	Clemson	W	99-81	Quarterfinals
3/9/2001 3/10/2001	ATL ATL	1-9 1-5	Clemson Georgia Tech	W	99-81 70-63	Quarternnais Semifinals
3/10/2001	ATL	1-5	Georgia Tech	W	70-63	Semifinals
3/10/2001 3/11/2001	ATL ATL	1-5 1-2	Georgia Tech Duke	W L	70-63 53-79	Semifinals Championship
3/10/2001 3/11/2001 3/8/2002	ATL ATL CHAR	1-5 1-2 7-2	Georgia Tech Duke Duke	W L L	70-63 53-79 48-60	Semifinals Championship Quarterfinals
3/10/2001 3/11/2001 3/8/2002 3/14/2003	ATL ATL CHAR GBO	1-5 1-2 7-2 7-2	Georgia Tech Duke Duke Maryland	W L L	70-63 53-79 48-60 84-72	Semifinals Championship Quarterfinals Quarterfinals
3/10/2001 3/11/2001 3/8/2002 3/14/2003 3/15/2003	ATL ATL CHAR GBO GBO	1-5 1-2 7-2 7-2 7-3	Georgia Tech Duke Duke Maryland Duke	W L L W L	70-63 53-79 48-60 84-72 63-75	Semifinals Championship Quarterfinals Quarterfinals Semifinals
3/10/2001 3/11/2001 3/8/2002 3/14/2003 3/15/2003 3/12/2004	ATL ATL CHAR GBO GBO GBO	1-5 1-2 7-2 7-2 7-3 5-4	Georgia Tech Duke Duke Maryland Duke Georgia Tech	W L W L	70-63 53-79 48-60 84-72 63-75 82-83	Semifinals Championship Quarterfinals Quarterfinals Semifinals Quarterfinals
3/10/2001 3/11/2001 3/8/2002 3/14/2003 3/15/2003 3/12/2004 3/11/2005	ATL ATL CHAR GBO GBO GBO DC	1-5 1-2 7-2 7-2 7-3 5-4 1-9	Georgia Tech Duke Duke Maryland Duke Georgia Tech Clemson	W L L W L	70-63 53-79 48-60 84-72 63-75 82-83 88-81	Semifinals Championship Quarterfinals Quarterfinals Semifinals Quarterfinals Quarterfinals
3/10/2001 3/11/2001 3/8/2002 3/14/2003 3/15/2003 3/12/2004 3/11/2005 3/12/2005	ATL ATL CHAR GBO GBO GBO DC DC	1-5 1-2 7-2 7-2 7-3 5-4 1-9 1-5	Georgia Tech Duke Duke Maryland Duke Georgia Tech Clemson Georgia Tech	W L W L L	70-63 53-79 48-60 84-72 63-75 82-83 88-81 75-78	Semifinals Championship Quarterfinals Quarterfinals Semifinals Quarterfinals Quarterfinals Quarterfinals Semifinals
3/10/2001 3/11/2001 3/8/2002 3/14/2003 3/15/2003 3/12/2004 3/11/2005 3/12/2005 3/10/2006	ATL ATL CHAR GBO GBO DC DC GBO	1-5 1-2 7-2 7-2 7-3 5-4 1-9 1-5 2-7	Georgia Tech Duke Duke Maryland Duke Georgia Tech Clemson Georgia Tech Virginia	W L L W L W L W W L W	70-63 53-79 48-60 84-72 63-75 82-83 88-81 75-78 79-67	Semifinals Championship Quarterfinals Quarterfinals Semifinals Quarterfinals Quarterfinals Quarterfinals Quarterfinals Quarterfinals
3/10/2001 3/11/2001 3/8/2002 3/14/2003 3/15/2003 3/12/2004 3/11/2005 3/12/2005 3/10/2006 3/11/2006	ATL ATL CHAR GBO GBO DC DC GBO GBO GBO	1-5 1-2 7-2 7-2 7-3 5-4 1-9 1-5 2-7 2-3	Georgia Tech Duke Duke Maryland Duke Georgia Tech Clemson Georgia Tech Virginia Boston College	W L L W L W L	70-63 53-79 48-60 84-72 63-75 82-83 88-81 75-78 79-67 82-85	Semifinals Championship Quarterfinals Quarterfinals Semifinals Quarterfinals Quarterfinals Quarterfinals Semifinals Semifinals Quarterfinals Semifinals
3/10/2001 3/11/2001 3/8/2002 3/14/2003 3/15/2003 3/15/2004 3/11/2005 3/10/2006 3/11/2006 3/9/2007	ATL ATL CHAR GBO GBO DC DC GBO GBO GBO TAM	1-5 1-2 7-2 7-2 7-3 5-4 1-9 1-5 2-7 2-3 1-9	Georgia Tech Duke Duke Maryland Duke Georgia Tech Clemson Georgia Tech Virginia Boston College Florida State	W L L W L W L W W L W	70-63 53-79 48-60 84-72 63-75 82-83 88-81 75-78 79-67 82-85 73-58	Semifinals Championship Quarterfinals Quarterfinals Semifinals Quarterfinals Quarterfinals Quarterfinals Semifinals Quarterfinals Quarterfinals Quarterfinals Quarterfinals Quarterfinals
3/10/2001 3/11/2001 3/8/2002 3/14/2003 3/15/2003 3/15/2004 3/11/2005 3/10/2006 3/11/2006 3/9/2007 3/10/2007	ATL ATL CHAR GBO GBO DC DC GBO GBO TAM TAM	1-5 1-2 7-2 7-2 7-3 5-4 1-9 1-5 2-7 2-3 1-9 1-4	Georgia Tech Duke Duke Maryland Duke Georgia Tech Clemson Georgia Tech Virginia Boston College Florida State Boston College	W L L W L W L W W W	70-63 53-79 48-60 84-72 63-75 82-83 88-81 75-78 79-67 82-85 73-58 71-56	Semifinals Championship Quarterfinals Quarterfinals Semifinals Quarterfinals Quarterfinals Quarterfinals Semifinals Quarterfinals Semifinals Quarterfinals Semifinals Semifinals Quarterfinals
3/10/2001 3/11/2001 3/8/2002 3/14/2003 3/15/2003 3/15/2004 3/11/2005 3/10/2006 3/11/2006 3/9/2007 3/10/2007 3/11/2007	ATL ATL CHAR GBO GBO DC DC GBO GBO TAM TAM	1-5 1-2 7-2 7-3 5-4 1-9 1-5 2-7 2-3 1-9 1-4 1-10	Georgia Tech Duke Duke Maryland Duke Georgia Tech Clemson Georgia Tech Virginia Boston College Florida State Boston College NC State	W L L W L W L W W W W	70-63 53-79 48-60 84-72 63-75 82-83 88-81 75-78 79-67 82-85 73-58 71-56 89-80	Semifinals Championship Quarterfinals Quarterfinals Semifinals Quarterfinals Quarterfinals Semifinals Quarterfinals Semifinals Quarterfinals Semifinals Semifinals Championship
3/10/2001 3/11/2001 3/8/2002 3/14/2003 3/15/2003 3/15/2003 3/12/2004 3/11/2005 3/10/2006 3/10/2006 3/9/2007 3/10/2007 3/11/2007 3/14/2008	ATL ATL CHAR GBO GBO DC DC GBO GBO GBO TAM TAM CHAR	1-5 1-2 7-2 7-3 5-4 1-9 1-5 2-7 2-3 1-9 1-4 1-10	Georgia Tech Duke Duke Maryland Duke Georgia Tech Clemson Georgia Tech Virginia Boston College Florida State Boston College RC State Florida State	W L L W L W W W W	70-63 53-79 48-60 84-72 63-75 82-83 88-81 75-78 79-67 82-85 73-58 71-56 89-80 82-70	Semifinals Championship Quarterfinals Quarterfinals Semifinals Quarterfinals Semifinals Quarterfinals Semifinals Quarterfinals Semifinals Quarterfinals Semifinals Quarterfinals Championship Quarterfinals
3/10/2001 3/11/2001 3/8/2002 3/14/2003 3/15/2003 3/15/2005 3/11/2005 3/11/2006 3/11/2006 3/9/2007 3/10/2007 3/10/2007 3/11/2007 3/14/2008 3/15/2008	ATL ATL CHAR GBO GBO DC DC GBO GBO TAM TAM TAM CHAR CHAR	1-5 1-2 7-2 7-2 7-3 5-4 1-9 1-5 2-7 2-3 1-9 1-4 1-10 1-9	Georgia Tech Duke Duke Maryland Duke Georgia Tech Clemson Georgia Tech Virginia Boston College Florida State Boston College NC State Florida State Virginia Tech	W L L W L W L W W W W W	70-63 53-79 48-60 84-72 63-75 82-83 88-81 75-78 79-67 82-85 73-58 71-56 89-80 82-70 68-66	Semifinals Championship Quarterfinals Quarterfinals Semifinals Quarterfinals Semifinals Quarterfinals Semifinals Quarterfinals Semifinals Championship Quarterfinals Semifinals Championship Quarterfinals Semifinals
3/10/2001 3/11/2001 3/8/2002 3/14/2003 3/15/2003 3/15/2004 3/11/2005 3/11/2006 3/11/2007 3/10/2007 3/10/2007 3/14/2008 3/15/2008	ATL ATL CHAR GBO GBO DC DC GBO TAM TAM TAM TAM CHAR CHAR	1-5 1-2 7-2 7-3 5-4 1-9 1-5 2-7 1-9 1-4 1-10 1-9 1-4 1-3	Georgia Tech Duke Duke Maryland Duke Georgia Tech Clemson Georgia Tech Virginia Boston College Florida State Boston College NC State Florida State Virginia Tech Clemson	W L L W L W L W W W W W W	70-63 53-79 48-60 84-72 63-75 82-83 88-81 75-78 79-67 82-85 73-58 71-56 89-80 82-70 68-66 86-81	Semifinals Championship Quarterfinals Quarterfinals Semifinals Quarterfinals Quarterfinals Quarterfinals Semifinals Quarterfinals Semifinals Quarterfinals Semifinals Quarterfinals Semifinals Championship Quarterfinals Semifinals Championship
3/10/2001 3/11/2001 3/8/2002 3/14/2003 3/15/2003 3/15/2004 3/11/2005 3/10/2006 3/11/2006 3/9/2007 3/10/2007 3/14/2008 3/15/2008 3/15/2008 3/15/2008 3/13/2009	ATL ATL CHAR GBO GBO GBO DC DC GBO GBO TAM TAM CHAR CHAR ATL	1-5 1-2 7-2 7-2 7-3 5-4 1-9 1-5 2-7 2-3 1-9 1-4 1-10 1-9 1-4 1-3 1-8	Georgia Tech Duke Duke Maryland Duke Georgia Tech Clemson Georgia Tech Virginia Boston College Florida State Boston College NC State Florida State Virginia Tech Clemson Virginia Tech	W L L W L W W W W W W L L L L L L L L L	70-63 53-79 48-60 84-72 63-75 82-83 88-81 75-78 79-67 82-85 71-56 89-80 82-70 68-68 86-81 79-76	Semifinals Championship Quarterfinals Quarterfinals Quarterfinals Quarterfinals Quarterfinals Quarterfinals Semifinals Quarterfinals Semifinals Quarterfinals Semifinals Quarterfinals Semifinals Championship Quarterfinals Semifinals
3/10/2001 3/11/2001 3/8/2002 3/14/2003 3/15/2003 3/15/2003 3/12/2004 3/11/2005 3/10/2006 3/10/2006 3/10/2007 3/11/2007 3/14/2008 3/15/2008 3/15/2008 3/13/2009 3/14/2009	ATL ATL CHAR GBO GBO GBO DC DC GBO GBO TAM TAM CHAR CHAR CHAR ATL ATL	1-5 1-2 7-2 7-2 7-3 5-4 1-9 1-5 2-7 2-3 1-9 1-4 1-10 1-9 1-4 1-3 1-8 1-4	Georgia Tech Duke Duke Maryland Duke Georgia Tech Clemson Georgia Tech Virginia Boston College Florida State Boston College RC State Florida State Virginia Tech Clemson Virginia Tech Clemson Virginia Tech Florida State	W L L W L W W W W W L L W L L W W L L W W W W W W W L L W W L L W W W W W W W W L L W W W L W W W W L W W W W L W	70-63 53-79 48-60 84-72 63-75 82-83 88-81 75-78 79-67 82-85 73-58 71-56 89-80 82-70 68-66 86-81 79-76 70-73	Semifinals Championship Quarterfinals Quarterfinals Semifinals Quarterfinals Semifinals Quarterfinals Semifinals Quarterfinals Semifinals Quarterfinals Semifinals Quarterfinals Semifinals Championship Quarterfinals Semifinals Semifinals Semifinals Semifinals Semifinals Semifinals Semifinals Semifinals Semifinals
3/10/2001 3/11/2001 3/8/2002 3/14/2003 3/15/2003 3/15/2005 3/11/2006 3/11/2006 3/11/2007 3/10/2007 3/10/2007 3/14/2008 3/15/2008 3/15/2008 3/13/2009 3/14/2009 3/14/2009	ATL ATL CHAR GBO GBO GBO DC DC GBO TAM TAM TAM TAM CHAR CHAR ATL ATL GBO	1-5 1-2 7-2 7-2 7-3 5-4 1-9 1-5 2-7 2-3 1-9 1-4 1-10 1-9 1-4 1-3 1-8 1-4 10-7	Georgia Tech Duke Duke Maryland Duke Georgia Tech Clemson Georgia Tech Virginia Boston College Florida State Boston College NC State Florida State Virginia Tech Clemson Virginia Tech Clemson Virginia Tech Florida State Georgia Tech	W L L W L W W W W W W L L L L L L L L L	70-63 53-79 48-60 84-72 63-75 82-83 88-81 75-78 79-67 82-85 73-58 71-56 89-80 82-70 68-66 86-81 79-76 70-73 58-62	Semifinals Championship Quarterfinals Quarterfinals Semifinals Quarterfinals Semifinals Quarterfinals Semifinals Quarterfinals Semifinals Quarterfinals Semifinals Championship Quarterfinals Semifinals Championship Quarterfinals Semifinals Championship Quarterfinals Semifinals Championship Quarterfinals Semifinals First Round
3/10/2001 3/11/2001 3/8/2002 3/14/2003 3/15/2003 3/15/2005 3/11/2005 3/11/2006 3/11/2006 3/9/2007 3/10/2007 3/10/2007 3/11/2008 3/15/2008 3/15/2008 3/13/2009 3/11/2010 3/11/2011 3/11/2011	ATL ATL CHAR GBO GBO GBO DC DC GBO GBO TAM TAM TAM TAM CHAR CHAR CHAR GBO GBO GBO GBO GBO	1-5 1-2 7-2 7-2 7-3 5-4 1-9 1-5 2-7 2-3 1-9 1-4 1-10 1-9 1-4 1-3 1-8 1-4 1-10-7 1-9	Georgia Tech Duke Duke Maryland Duke Georgia Tech Clemson Georgia Tech Virginia Boston College Florida State Boston College NC State Florida State Virginia Tech Clemson Virginia Tech Clemson Virginia Tech Florida State Georgia Tech Miami Clemson Duke	W L L W W W W W L L L W W L L L W W L L L W W W W L L L W	70-63 53-79 48-60 84-72 63-75 82-83 88-81 75-78 79-67 82-85 71-56 89-80 82-70 68-66 86-81 79-76 70-73 58-62 61-59	Semifinals Championship Quarterfinals Quarterfinals Semifinals Quarterfinals Semifinals Quarterfinals Semifinals Quarterfinals Semifinals Quarterfinals Semifinals Championship Quarterfinals Semifinals Championship Quarterfinals Semifinals Championship Quarterfinals Semifinals Semifinals First Round Quarterfinals Semifinals Championship Championship
3/10/2001 3/11/2001 3/8/2002 3/14/2003 3/15/2003 3/15/2004 3/11/2005 3/10/2006 3/11/2006 3/9/2007 3/10/2007 3/14/2008 3/15/2008 3/15/2008 3/13/2009 3/14/2009 3/11/2011	ATL ATL CHAR GBO GBO GBO DC DC DC GBO TAM TAM TAM CHAR CHAR ATL	1-5 1-2 7-2 7-2 7-3 5-4 1-9 1-5 2-7 2-3 1-9 1-4 1-10 1-9 1-4 1-3 1-8 1-4 10-7 1-9	Georgia Tech Duke Duke Maryland Duke Georgia Tech Clemson Georgia Tech Virginia Boston College Florida State Boston College NC State Florida State Virginia Tech Clemson Virginia Tech Florida State Georgia Tech Florida State Georgia Tech Florida State Georgia Tech Florida State	W L L W L L W W W W W W W W W W L L L W	70-63 53-79 48-60 84-72 63-75 82-83 88-81 75-78 79-67 82-85 71-56 89-80 82-70 68-68 86-81 79-76 70-73 58-62 61-59 92-87 (OT)	Semifinals Championship Quarterfinals Quarterfinals Quarterfinals Quarterfinals Quarterfinals Quarterfinals Semifinals Quarterfinals Semifinals Quarterfinals Semifinals Quarterfinals Semifinals Championship Quarterfinals Semifinals First Round Quarterfinals Semifinals
3/10/2001 3/11/2001 3/8/2002 3/14/2003 3/15/2003 3/15/2004 3/11/2005 3/10/2006 3/11/2005 3/10/2007 3/10/2007 3/10/2007 3/14/2008 3/15/2008 3/15/2008 3/15/2008 3/15/2011 3/11/2011 3/11/2011 3/11/2011 3/11/2011 3/19/2012 3/10/2012	ATL ATL CHAR GBO GBO DC DC GBO GBO TAM TAM TAM CHAR CHAR ATL ATL GBO GBO GBO GBO ATL ATL ATL	1-5 1-2 7-2 7-3 5-4 1-9 1-4 1-10 1-9 1-4 1-3 1-8 1-4 10-7 1-9 1-4 1-10-7 1-9 1-4 1-5 1-7 1-9 1-4 1-5 1-5 1-8 1-5 1-7 1-9 1-8 1-9 1-9 1-1 1-9 1-1 1-9 1-1 1-9 1-9	Georgia Tech Duke Duke Maryland Duke Georgia Tech Clemson Georgia Tech Virginia Boston College Florida State Boston College NC State Florida State Virginia Tech Clemson Virginia Tech Georgia Tech Miami Clemson Duke Maryland NC State	W L L W W W W W L L L W W L L L W W L L L W W W W L L L W	70-63 53-79 48-60 84-72 63-75 82-83 88-81 75-78 79-67 82-85 73-56 89-80 82-70 68-66 86-81 79-76 70-73 58-62 61-59 92-87 (OT) 58-75 85-69 69-67	Semifinals Championship Quarterfinals Quarterfinals Semifinals Quarterfinals Quarterfinals Quarterfinals Semifinals Quarterfinals Semifinals Quarterfinals Semifinals Championship Quarterfinals Semifinals Championship Quarterfinals Semifinals Championship Quarterfinals Semifinals First Round Quarterfinals Semifinals Championship Quarterfinals Semifinals Championship Quarterfinals Semifinals Championship Quarterfinals Semifinals
3/10/2001 3/11/2001 3/8/2002 3/14/2003 3/15/2003 3/15/2004 3/11/2005 3/10/2006 3/11/2006 3/11/2007 3/10/2007 3/11/2007 3/14/2008 3/15/2008 3/15/2008 3/13/2009 3/14/2009 3/11/2011 3/12/2011 3/13/2011 3/12/2011 3/11/2012 3/11/2012 3/11/2012 3/11/2012	ATL ATL CHAR GBO GBO DC GBO GBO TAM TAM TAM CHAR ATL ATL GBO GBO GBO GBO ATL ATL ATL	1-5 1-2 7-2 7-2 7-3 5-4 1-9 1-5 2-7 2-3 1-9 1-4 1-10 1-9 1-4 1-3 1-8 1-4 10-7 1-9 1-4 10-7 1-9 1-4 10-7 1-9 1-4 10-7 1-9 1-4 10-7 1-9 1-1 1-9 1-1 1-9 1-1 1-9 1-1 1-9 1-9	Georgia Tech Duke Duke Maryland Duke Georgia Tech Clemson Georgia Tech Virginia Boston College Florida State Boston College NC State Florida State Virginia Tech Clemson Virginia Tech Florida State Georgia Tech Miami Clemson Duke Maryland NC State Florida State	W L L W L L W W W W W W W L L W W L L W W L L W W L L W W W L L W W W W L L W W W L L W W W L L W W W L L W W W L L W W W L L W W W L L W W W L L W W W L L W W W L L W W W L L W W W L L W W W W L L W W W W L L W W W L L W W W L L W W W L L W W W W L L W W W W L L W W W W L L W W W W L L W W W W L L W W W W L L W W W W L L W W W W L L W W W W L L W W W W L L W W W W L L W W W W L L W W W W W W W W L L W	70-63 53-79 48-60 84-72 63-75 82-83 88-81 75-78 79-67 82-85 71-56 89-80 82-70 68-68 86-81 79-76 70-73 58-62 61-59 92-87 (OT) 58-75 85-69 69-67 82-85	Semifinals Championship Quarterfinals Quarterfinals Quarterfinals Quarterfinals Quarterfinals Quarterfinals Semifinals Quarterfinals Semifinals Quarterfinals Semifinals Quarterfinals Semifinals Championship Quarterfinals Semifinals Championship Quarterfinals Semifinals First Round Quarterfinals Semifinals Championship Quarterfinals Semifinals Championship Quarterfinals Semifinals Championship
3/10/2001 3/11/2001 3/8/2002 3/14/2003 3/15/2003 3/15/2005 3/10/2006 3/11/2006 3/11/2006 3/11/2007 3/10/2007 3/10/2007 3/10/2007 3/11/2008 3/15/2008 3/15/2008 3/15/2008 3/11/2011 3/11/2011 3/11/2011 3/12/2011 3/12/2011 3/15/2012 3/15/2013	ATL ATL CHAR GBO GBO GBO DC DC GBO GBO TAM TAM TAM CHAR CHAR GBO	1-5 1-2 7-2 7-2 7-3 5-4 1-9 1-5 2-7 2-3 1-9 1-4 1-10 1-9 1-4 1-3 1-8 1-4 10-7 1-9 1-4 10-7 1-9 1-4 10-7 1-9 1-5 1-5 1-9 1-1 1-7 1-9 1-1 1-7 1-9 1-9 1-1 1-9 1-9 1-1 1-9 1-9 1-9 1-9	Georgia Tech Duke Duke Maryland Duke Georgia Tech Clemson Georgia Tech Virginia Boston College Florida State Boston College NC State Florida State Virginia Tech Clemson Virginia Tech Clemson Virginia Tech Georgia Tech Miami Clemson Duke Maryland NC State Florida State	W L L W L L W W W W W W W W L L L W	70-63 53-79 48-60 84-72 63-75 82-83 88-81 75-78 79-67 82-85 73-58 71-56 89-80 82-70 68-66 86-81 79-76 70-73 58-62 61-59 92-87 (OT) 58-75 85-69 69-67 82-85 83-62	Semifinals Championship Quarterfinals Quarterfinals Semifinals Quarterfinals Semifinals Quarterfinals Semifinals Quarterfinals Semifinals Quarterfinals Semifinals Championship Quarterfinals Semifinals Championship Quarterfinals Semifinals Championship Quarterfinals Semifinals First Round Quarterfinals Semifinals Championship Quarterfinals Semifinals Championship Quarterfinals Semifinals Quarterfinals Quarterfinals Quarterfinals Quarterfinals Quarterfinals Quarterfinals
3/10/2001 3/11/2001 3/8/2002 3/14/2003 3/15/2003 3/15/2004 3/11/2005 3/10/2006 3/11/2006 3/11/2007 3/10/2007 3/11/2007 3/14/2008 3/15/2008 3/15/2008 3/13/2009 3/14/2009 3/11/2011 3/12/2011 3/13/2011 3/12/2011 3/11/2012 3/11/2012 3/11/2012 3/11/2012	ATL ATL CHAR GBO GBO DC GBO GBO TAM TAM TAM CHAR ATL ATL GBO GBO GBO GBO ATL ATL ATL	1-5 1-2 7-2 7-2 7-3 5-4 1-9 1-5 2-7 2-3 1-9 1-4 1-10 1-9 1-4 1-3 1-8 1-4 10-7 1-9 1-4 10-7 1-9 1-4 10-7 1-9 1-4 10-7 1-9 1-4 10-7 1-9 1-1 1-9 1-1 1-9 1-1 1-9 1-1 1-9 1-9	Georgia Tech Duke Duke Maryland Duke Georgia Tech Clemson Georgia Tech Virginia Boston College Florida State Boston College NC State Florida State Virginia Tech Clemson Virginia Tech Florida State Georgia Tech Miami Clemson Duke Maryland NC State Florida State	W L L W L L W W W W W W W L L W W L L W W L L W W L L W W W L L W W W W L L W W W L L W W W L L W W W L L W W W L L W W W L L W W W L L W W W L L W W W L L W W W L L W W W L L W W W L L W W W W L L W W W W L L W W W L L W W W L L W W W L L W W W W L L W W W W L L W W W W L L W W W W L L W W W W L L W W W W L L W W W W L L W W W W L L W W W W L L W W W W L L W W W W L L W W W W L L W W W W W W W W L L W	70-63 53-79 48-60 84-72 63-75 82-83 88-81 75-78 79-67 82-85 71-56 89-80 82-70 68-68 86-81 79-76 70-73 58-62 61-59 92-87 (OT) 58-75 85-69 69-67 82-85	Semifinals Championship Quarterfinals Quarterfinals Quarterfinals Quarterfinals Quarterfinals Quarterfinals Semifinals Quarterfinals Semifinals Quarterfinals Semifinals Quarterfinals Semifinals Championship Quarterfinals Semifinals Championship Quarterfinals Semifinals First Round Quarterfinals Semifinals Championship Quarterfinals Semifinals Championship Quarterfinals Semifinals Championship

Wake Forest

Ouarterfinals

*UNC did not compete in the ACC Tournament in 1961
*UNC received Quarterfinal byes in 1972, '76, '77, '78, '79

Key to Sites: ATL=Omni (1983, 1985, 1989)/Georgia Dome (2001, 2009)/Philips Arena (2012), Atlanta, Ga.; CC= Capital Centre, Landover, Md.; CHAR=Charlotte Coliseums (1968-2002)/Charlotte Bobcats Arena (2008), Charlotte, N.C.; DC=MCI Center, Washington, D.C.; GBO=Greensboro Coliseum, Greensboro, N.C.; RAL=Reynolds Coliseum, Raleigh, N.C.; TAM=St. Pete Times Forum, Tampa, Fla.

meetings ever between Carolina and Duke. Both teams had won regular-season games on the other's home floor.

Stifling defense by both teams led to 44 turnovers, 26 of which the Tar Heels committed. J.R. Reid had 14 points and nine rebounds and Steve Bucknall had 10 points and five assists to lead UNC. The game was tied five times in the second half and Duke led just once, with 5:28 to play. Bucknall hit a driving basket and free throw with 1:46 remaining to break a 66-all tie. Bucknall and King Rice both went 4 for 4 from the line to clinch the win.

Reid (16.0 points, 8.0 rebounds per game) won MVP honors. Senior point guard Jeff Lebo (10.7 points, 3.0 assists) joined him on the first-team.

1991

After hard-fought victories over Clemson and Virginia, the Tar Heels met a Duke team in the championship game that had swept the regular-season series from UNC. Carolina raced out to a 15-4 lead and thrashed Duke, 96-74. Fox made 10 of 16 field goal attempts for 25 points and Hubert Davis netted 17. Rice had 12 points and

seven assists and did not commit a turnover. Fox averaged 17.3 points and 9 rebounds over the three games and was named MVP. Davis averaged 13.7 points and hit nearly 64 percent from three-point range in the Tournament.

The win was the largest in the finals since Carolina beat NC State, 87-50, in 1968.

1994

Carolina faced Wake Forest in the semifinal in what proved to be one of the most exciting games in ACC Tournament history. Wake Forest led, 76-70, with 2:15 to play, but Derrick

Phelps helped cut the deficit to three with 11 seconds left. Phelps then made the first of two free throws and rebounded his own miss on the second. He fed Dante Calabria who drove the lane and hit a twisting bank shot with three seconds remaining for a tie at 81.

Carolina led 84-81 in overtime, but a three-pointer by Rusty LaRue tied the game with 39 seconds left. UNC freshman Jerry Stackhouse, the Tournament's MVP, hit the game-winner on a baseline drive with five seconds to play. Wake Forest guard Randolph Childress, who scored 31 points, just missed a long three-pointer as the clock expired.

Stackhouse had 14 points and seven rebounds and Eric Montross added 12 points and nine rebounds to lead Carolina past Virginia, 73-66, in the title game.

1997

The Tar Heels lost their first three ACC regular-season games, but rallied to go 8-0 in the second half to finish tied for second place. Carolina then swept past Virginia, Wake Forest and NC State to claim its 14th Tournament title. Junior guard Shammond Williams earned MVP honors, averaging 20.0 points and 5.0 assists.

Antawn Jamison scored 24 points and grabbed 10 rebounds and point guard Ed Cota had 11 points and 10 assists in the 78-68 quarterfinal win over Virginia. Williams made eight of 11 shots, including four of seven three-pointers, in an 86-73 triumph over the Tim Duncan-led Demon Deacons in the semifinals.

In the championship game, Williams again led Carolina with 23 points, nine of which came on a trio of three-point baskets in a 2:02 span midway through the second half. Jamison added 17 points and a game-high 11 rebounds. Carolina shot 59.0 percent from the floor.

1998

Carolina repeated as Tournament champions for the first time since 1981-82 with victories over NC State, Maryland and Duke. Those wins avenged regular-season losses against the same three opponents. Jamison injured a muscle in the overtime win over the Terrapins in the semifinal and was questionable for Sunday's championship game. However, Jamison was relentless against the Blue Devils, sparking UNC to a 15-point win over the nation's top-ranked team with a 22-point, 18-rebound effort that ranks as one of the finest in championship game history.

Jamison had 25 points in the opening round win over the Wolfpack. The Tar Heels trailed throughout much of the second half against Maryland, but rallied behind Shammond Williams to force overtime. Williams added 10 points in the extra stanza to lead Carolina to an 83-73 triumph.

Carolina's win over Duke in the championship game was UNC's sixth in title game matchups against the Blue Devils. The game was tied at 57 with less than 11 minutes to play, but the Tar

CAROLINA'S ACC TOURNAMENT MATRIX												
Opp. Seed		#1	#2	#3	#4	#5	#6	#7	#8	#9	#10	Total
	#1	_	4-3	3-2	10-4	8-2	1-3	1-0	14-0	5-0	1-0	47-14
UNC's	#2	2-3	_	7-2	3-0	0-0	1-1	10-2	1-0	0-0	0-0	24-8
Seed	#3	0-3	4-2	_	0-1	0-0	6-1	0-1	1-0	0-0	0-0	13-8
-	#4	0-1	1-0	0-0	_	2-4	0-0	0-0	1-0	0-0	0-0	4-5
	#5	0-1	0-0	0-0	1-3	_	0-0	0-0	0-0	0-0	0-0	1-4
	#7	0-0	1-1	0-1	0-0	0-0	0-0	_	0-0	0-0	0-0	1-2
	#10	0-0	0-0	0-0	0-0	0-0	0-0	0-1	0-0	0-0	_	0-1
									Overa	90-42		

Heels reeled off the next 13 points. Carolina finished the game shooting 54.4 percent from the floor, while Duke hit on just 32.8 percent of its field goal attempts. Williams and Vince Carter had 19 and 16 points, respectively.

2007

Carolina won its 16th ACC Tournament in 2007 in Tampa, Fla., with wins over Florida State, Boston College and NC State. Prior to 2007, the last time UNC had won both a share of the ACC regular season title and the ACC Tournament in the same season was 1982.

As the Tournament's top seed, Carolina beat No. 9 seed Florida State in the quarterfinals. Wayne Ellington scored 18 points to lead four double-figure scorers in the win over the Seminoles. Brandan Wright scored 20 points to lead the top-seeded Tar Heels to a 71-56 win over No. 4 seed Boston College in the semifinals.

All five Tar Heel starters scored in double figures as Carolina beat NC State, 89-80, in the final. Reyshawn Terry scored eight consecutive points in a late-game stretch to capture the win.

Wright was named MVP, becoming the fifth freshman and fourth Tar Heel freshman to do so. Wright joined UNC's Phil Ford (1978), Sam Perkins (1981) and Jerry Stackhouse (1994) and Duke's Jason Williams (2000) as those to accomplish the feat. Wright, Ellington and Ty Lawson made the All-ACC Tournament team, the first time three freshmen from the same team ever earned that honor.


2008

Carolina beat Florida State, Virginia Tech and Clemson to win the 2008 ACC title, its second in a row and an ACC-record 17th overall. The Tar Heels have won back-to-back ACC Tournament titles five times — 1967-68, 1968-69, 1981-82, 1997-98 and 2007-08.

Tyler Hansbrough, Wayne Ellington and Marcus Ginyard were named to the ACC All-Tournament First Team.

Virginia Tech led most of the game in the semifinals. Ellington hit a pair of three-pointers late to tie the game before Hansbrough hit a baseline jump shot with 0.8 seconds left for a 68-66 win. Ellington made 10 of 13 shots from the floor and had 24 points in the championship game win over Clemson.

Hansbrough had 26 points and nine rebounds against the Hokies and 18 points and 11 rebounds in the finals to earn MVP honors.



Vince Carter and Carolina won their second consecutive ACC title in 1998.



MVP Tyler Hansbrough celebrates his 2008 game-winner vs. Virginia Tech.

1957 Season

The Tar Heels had to pull out numerous close games to preserve their perfect 32-0 record and NCAA title. Win No. 17 was a 65-61 triumph over Maryland in double overtime. Tommy Kearns' free throws provided the winning margin in the 18th consecutive win, 75-73, over Duke. The Tar Heels beat Wake Forest for the fourth time in that one year in the ACC Tournament semifinals. Carolina trailed with less than a minute left, but squeaked out a 61-59 win.

Those close games were nothing compared to the drama that unfolded in the Final Four in Kansas City. The Tar Heels won back-to-back triple overtime games against Michigan State and Kansas to capture UNC's first NCAA championship. Pete Brennan's jumper against Michigan State was a key play that extended the game into the second overtime. Joe Quigg's two free throws with six seconds remaining in the third overtime gave Carolina a 54-53 win over Kansas and Wilt Chamberlain in the final. In 1999, Sports Illustrated selected the 1957 NCAA title game as its second-favorite game of all-time.

UNC 87, Davidson 85 March 15, 1969

Charles Scott almost single-handedly carried the Tar Heels to victory in the NCAA East Regional final in College Park, Md. Scott connected on 10 of 14 field goal attempts in the second half. Davidson had the ball with 1:05 remaining and the score tied, 85-85, but Gerald Tuttle drew a charge for the Tar Heels. Scott hit a 20-footer with three seconds left and Carolina advanced to its third consecutive Final Four.

UNC 73, Duke 71 January 19, 1974

The Tar Heels defeated the Blue Devils on a last-second shot at Cameron Indoor Stadium. The Tar Heels rallied to tie the score and Duke had the ball at half-court with four seconds left. Bobby Jones stole the inbounds pass and hit an off-balance lay-up with one second left to give Carolina a 73-71 win.

UNC 96, Duke 92 (OT) March 2, 1974

In one of the most famous comebacks in college basketball, the Tar Heels rallied from eight points down with 17 seconds remaining against Duke to force overtime. Trailing 86-78, Bobby Jones made both ends of a one-and-one with just 17 seconds left. John Kuester cut the deficit to four with 13 seconds to play with a lay-up after Duke threw away the inbounds pass. The Blue Devils again lost the inbounds pass and Jones cut the deficit to two on a put-back off an Ed Stahl miss. Six seconds remained. The Tar Heels fouled Pete Kramer with four seconds left, and he missed the front end of the one-and-one. Stahl grabbed the rebound and called a timeout with three ticks left. Mitch Kupchak inbounded the ball to Walter Davis, who launched a 25-foot shot as time expired. The shot banked off the glass to tie the score at 86-86. Carmichael Auditorium erupted and Carolina went on to win 96-92 in overtime.



The UNC bench jumps for joy as Charles Scott hits the game-winner as time expires, giving the Tar Heels an 87-85 win over Davidson in the 1969 NCAA East Regional Final.

UNC 101, Wake Forest 100 (OT) March 6, 1975


Carolina trailed Wake Forest, 90-82, with 50 seconds remaining in the ACC quarterfinals. Phil Ford hit a 20-footer with 43 ticks left and Mitch Kupchak followed a Deacon turnover with a driving layup with 34 seconds to play. Wake Forest's inbounds pass grazed the scoreboard, turning the ball back to Carolina. Walter Davis scored to make it 90-88 with 29 seconds left. The Deacons failed to convert two one-and-one opportunities before Brad Hoffman drove the baseline and nailed a 12-footer to tie the game with two seconds left. The Tar Heels pulled out the 101-100 win in overtime and went on to capture the ACC title two days later.

UNC 70, NC State 69 January 17, 1979

Carolina charged out to a 40-19 halftime lead and led by 17 with 10:30 to play, but the Wolfpack got hot. Kenny Matthews hit a jumper with 32 seconds left that gave State a 69-68 lead. Dudley Bradley missed a jumper for the Tar Heels and State grabbed the rebound with 16 seconds left. Reynolds Coliseum celebrated. But Bradley stole the ball from Clyde Austin at mid-court and drove in for the game-winning dunk and a 70-69 triumph.

UNC 63, Georgetown 62 March 29, 1982

Michael Jordan hit a jumper from the left wing with 17 seconds to play to give Dean Smith his first national championship. Final Four MVP James Worthy had 28 points, but it was the freshman Jordan who took a pass from Jimmy Black and made the game-winning shot. Worthy stole an errant pass from Hoya forward



Dudley Bradley's steal and dunk in the final seconds gave the Tar Heels a 70-69 win at NC State on January 17, 1979.

GoHeels.com ◆ Page 138 ◆ @UNC_Basketball

Fred Brown in the final seconds to clinch the title.

UNC 70, Tulane 68 (3 OT) November 30, 1982

John Williams made two free throws with eight seconds to play to give Tulane a 53-51 edge. Michael Jordan was whistled for an offensive foul with four seconds remaining, and it appeared the Tar Heels would start a season with three successive losses for the first time since 1928-29. However, Jordan stole the inbounds pass and hit a 24-foot prayer at the buzzer to tie the game. Carolina prevailed, 70-68, in triple overtime.

UNC 64, Virginia 63 February 10, 1983

Carolina trailed second-ranked Virginia by 16 points in the second half and was down 63-53 with 4:12 remaining. Jimmy Braddock hit a three-pointer and Matt Doherty and Sam Perkins each converted one-and-ones to close the gap to 63-60 with 2:54 remaining. Virginia held the ball and Perkins was forced to foul Ralph Sampson with 1:20 left. The All-America center missed the front end of his one-and-one. Braddock missed

a three-pointer, but Michael Jordan was there to put in the rebound. As Rick Carlisle dribbled up-court, Jordan stole the ball and slammed it home for a 64-63 Tar Heel lead. Carlisle missed a last-second shot, and Jordan grabbed the rebound in front of a delirious Carmichael crowd.

UNC 75, Maryland 74 January 9, 1985

Lefty Driesell's Maryland Terrapins seemed poised to knock off Carolina at Carmichael Auditorium. The Terps led 72-69 with 23 seconds left and Keith Gatlin on the line for a one-andone. The 83 percent foul shooter missed the front end and UNC's Kenny Smith sank a jump shot with 16 seconds left. Adrian Branch, a 78 percent free-throw shooter, also missed. Dave Popson provided the winning points with a high-arcing jumper with nine seconds to play. Curtis Hunter's steal and free throws secured the win.

UNC 60, Notre Dame 58 March 16, 1985

In the second round of the NCAA Tournament, the higher-seeded Tar Heels had to play at Notre Dame. Tied at 58 with 1:38 left, the Irish held for the last shot. Irish point guard David Rivers lost control of the ball, enabling Curtis Hunter to scoop it up and make a lead pass to Kenny Smith. Smith slammed it home, then stole the inbounds pass to seal the win.



Walter Davis (No. 24) capped a furious, eight-point comeback in the final 17 seconds of regulation with this 25-foot shot at the buzzer on March 2, 1974. Carolina went on to defeat Duke, 96-92, in overtime.

UNC 96, Syracuse 93 (OT) November 21, 1987

Undermanned Carolina faced top-ranked Syracuse in the Hall of Fame Tip-Off Classic and the Orange led by 14 with 15:39 to play. Carolina stormed back and sent the game into overtime when freshman Pete Chilcutt hit a turnaround jumper at the horn to tie the game at 85.

UNC 80, James Madison 79 November 24, 1989

The Tar Heels trailed Lefty Driesell's Dukes, 79-70, with less than a minute to play in the Maui Classic. An offensive rebound basket by Rick Fox and a steal and three-pointer by Hubert Davis cut the deficit to four with 48 seconds to play. Pete Chilcutt hit a three to pull within one with 10 ticks remaining. The Tar Heels had one last chance after a JMU player stepped out of bounds and King Rice tossed an off-balance runner from the top of the key that banked in at the buzzer.

UNC 79, Oklahoma 77 March 17, 1990

The Tar Heels trailed No. 1 ranked Oklahoma, 74-73, with 55 seconds to play when Rick Fox nailed a three-pointer from 25 feet away. The Sooners answered with a conventional three-point play and led, 77-76, but King Rice was fouled with 10 seconds left. Rice hit the first shot, but missed the second. The rebound went out-of-bounds to Carolina with eight seconds to play. Fox hit a driving bank shot off the glass as time expired that gave the Tar Heels a 79-77 win and a 10th consecutive trip to the Sweet 16.

UNC 80, Wake Forest 78 February 8, 1992

Just three days after knocking off No. 1 Duke, Carolina rallied from 22 points behind to defeat Wake Forest, 80-78, on Brian Reese's jumper at the buzzer. The comeback was the largest in Tar Heel history. UNC trailed by 20 with 14:49 to play and by 11 with 6:17 to go before a 10-0 run cut the Deacs lead to 75-74. Pat Sullivan tied the game at 78 with a pair of free throws with 38 seconds left. Reese set up the final possession with a steal with 16 seconds to go. He drove the lane and missed, but grabbed his own rebound and launched a 12-footer at the buzzer for the win.

UNC 82, Florida State 77 January 27, 1993

The Seminoles jumped out to a 45-28 advantage at the half and later extended the lead to as many as 21 points. Carolina trailed 73-54 with less than nine minutes to play. The Tar Heels, keyed by a pair of three-pointers by Henrik Rodl, then ran off 15 straight points and Eric Montross hit a jump hook with 1:59 left to cut the FSU lead to 77-76. George Lynch stole a

crosscourt pass by Charlie Ward and slammed the ball home to give Carolina a 78-77 lead. Clutch foul shooting by Donald Williams sealed the 82-77 victory. The Tar Heels outscored the Seminoles 28-4 over the last nine minutes.

1993 NCAA Tournament

In the run to the national championship, the Tar Heels had to overcome double-digit deficits on three different occasions. Carolina trailed Arkansas, 25-14, more than 10 minutes into the first half of the East Regional semifinal. Sparked by George Lynch and Donald Williams, the Tar Heels went on a 14-3 run to tie the game at 28. Carolina fell behind 38-31 before knotting the score at 45 at halftime and eventually prevailing 80-74.

The Tar Heels trailed Cincinnati 29-14 in the regional final with less than seven minutes remaining in the first half. The Bearcats' Nick Van Exel hit his sixth three-pointer of the half with 4:50 remaining to chalk up his 21st point and a 33-20 lead. Led by Derrick Phelps' defense, Carolina cut the deficit to one by halftime, held Van Exel to only two points in the final 20 minutes and pulled out a 75-68 overtime win.

The Tar Heels fell behind Michigan, 23-13, in the national championship game. Carolina went on a 12-2 run to tie the game, capped off by a three-pointer by Donald Williams. Carolina took a 42-36 halftime lead and went on to win the title, 77-71. Williams finished with 25 points and hit four free throws in the final minutes to secure the win.

UNC 86, Wake Forest 84 (OT) March 12, 1994

The Tar Heels erased a five-point deficit in the final 1:15 of regulation to down the Demon Deacons, 86-84, in overtime in the ACC semifinals. Leading 81-78, Wake Forest chose to foul Derrick Phelps with 11.8 seconds left. Phelps made the first free throw and missed the second, but grabbed the rebound. He found Dante Calabria, whose baseline drive and basket with 3.8 ticks left tied the score at 81. Freshman Jerry Stackhouse took a pass from Phelps and hit a driving shot to win the game, 86-84. Carolina went on to win its 13th ACC title the next day with a 73-66 victory over Virginia.

UNC 62, Wake Forest 61 January 28, 1995

Winston-Salem was the stage for a battle between sophomore centers Rasheed Wallace and Tim Duncan. Duncan had 18 points, 17 rebounds and seven blocks, and Wallace countered with 17 points, 10 rebounds and three blocks. Carolina trailed Wake Forest 53-43 with 6:39 left. Strong inside play from Wallace and the three-point shooting of Jeff McInnis and Donald Williams brought UNC to within one at 61-60. Williams then hit a running one-hander from the right side of the lane with 5.5 seconds remaining for a 62-61 win.

UNC 102, Duke 100 (2 OT) February 2, 1995

The Tar Heels jumped out to a 26-9 lead on a spectacular reverse dunk by Jerry Stackhouse over two Blue Devils. Duke pulled within five at halftime and led by as many as 12 in the second half. UNC battled back from a nine-point deficit with 6:18 remaining to force overtime. The Tar Heels led by nine, but Duke made three threepointers, including a 30-footer from Jeff Capel at the buzzer, to knot the score at 95 and force a second overtime. Donald Williams hit a pair of 12-footers in the second OT and Jeff McInnis had a steal and lay-up with under a minute to play to give Carolina a 102-100 win. Stackhouse and Rasheed Wallace each had 25 points and Williams added 24 in one of the greatest college basketball games ever played.

UNC 73, Duke 72 January 31, 1996

The Blue Devils' lead was three when Ademola Okulaja grabbed an offensive rebound and scored to make it 69-68 with 1:55 to go. Steve Wojciechowski hit a three-pointer for a 72-68 Duke lead with 1:13 to play, but Shammond Williams countered with a three of his own 15 seconds later. Duke turned the ball over and the Tar Heels nearly returned the favor, but Williams forced a jump ball after a scramble. Possession favored UNC and Jeff McInnis drove into the lane and fed Serge Zwikker, whose shot was blocked by Greg Newton. Dante Calabria tipped the loose ball in for a 73-72 lead. Duke had one final chance to win, but Ricky Price's baseline jumper at the buzzer hit the front of the rim.



Jerry Stackhouse scored 25 points in the 102-100, double-overtime win at Duke in 1995.

UNC 59, NC State 56 January 15, 1997

The Tar Heels began ACC play with three straight losses for the first time in history. Carolina led 36-28 at halftime, but did not score a field goal in the second half until the 8:09 mark and had just two baskets in the first 18 minutes of the second stanza. The Wolfpack led 56-47 with 2:00 to play, but the Tar Heels went on a 12-0 run to finish the game. Antawn Jamison began the rally by forcing a steal and Shammond Williams hit a lay-up to pull within seven. Williams hit a three-pointer and Jamison added a lay-up to pull within two points with 50 seconds to play. Trailing by one with 28 seconds left, Carolina fouled and State missed the front end of a one-and-one. The Tar Heels went ahead for good with 12 seconds to play as Ademola Okulaja fed Jamison on the low block for a lay-up. Vince Carter stole the inbounds pass after the go-ahead score to secure the win.

UNC 45, NC State 44 February 12, 1997

This was the lowest scoring output in a win during Dean Smith's 36 years as head coach. The Tar Heels trailed 28-19 at the half, but pulled within 42-41 with 7:25 to play. Neither team scored until a Damon Thornton basket with 2:03 left gave State a 44-41 advantage. Serge Zwikker scored for UNC to make it 44-43. With 12.3 seconds to play, Antawn Jamison forced a turnover and freshman point guard Ed Cota drove to the left baseline and lofted a floater which found the net with 4.5 seconds remaining. Vince Carter blocked State's last shot at the buzzer to clinch the victory.

UNC 107, Ga. Tech 100 (2 OT) February 8, 1998

The Tar Heels let a seven-point lead slip away in the final minute of regulation, but Shammond Williams put on an awesome three-point shooting display as Carolina prevailed, 107-100, in double-overtime in Atlanta. Williams forced a second overtime with a pair of free throws with six seconds left in the first extra period. In the second OT, Williams scored 12 of his careerhigh 42 points, including two three-pointers.

UNC 74, Tennessee 69 March 24, 2000

Carolina was unranked for the first time in 10 years and entered the NCAA Tournament as the No. 8 seed. The Tar Heels trailed 10th-ranked Tennessee, 39-36, at halftime of the regional semifinal. The Vols led by two when UNC center Brendan Haywood fouled out with 8:03 left and led, 64-57, with 4:48 to play. But freshman Joseph Forte hit a three-pointer and Jason Capel had a steal and lay-up to make it 64-62 with 3:41 left. Ed Cota tied the game on a driving lay-up and followed with a jumper to give UNC the lead with 1:59 left. Forte, Julius Peppers and Cota each hit two free throws in the final 0:34 to cap a 15-3 Tar Heel run and a 74-69 win.

UNC 70, Wake Forest 69 January 6, 2001

Brendan Haywood grabbed a loose ball in the lane and scored with 3.3 seconds to play to give the Tar Heels the win over No. 4-ranked and previously undefeated Wake Forest. Haywood finished with 24 points and 10 rebounds. His basket marked the fourth lead change in the final 1:22.

UNC 85, Duke 83 February 1, 2001

Joseph Forte had 24 points, 16 rebounds (a UNC record for guards), six assists and three steals. The Tar Heels blistered the Cameron Indoor Stadium nets by shooting 51.5 percent from the floor. Carolina led by as many as 13 in the first half, but Duke took the lead midway through the second half. Ronald Curry scored six straight points in 48 seconds to give the Tar Heels a 63-59 lead. UNC later built a seven-point lead, but the Blue Devils tied the score with three seconds left. On the ensuing inbounds play, Shane Battier fouled Brendan Haywood and the UNC seven-footer hit both free throws with one second left for the win.

UNC 86, Connecticut 83 January 17, 2004

Rashad McCants scored 27 points against the Huskies for the second straight year and for the second year in a row the Tar Heels upset Connecticut in the Smith Center. McCants scored the last 10 points of the game for Carolina, including a three-pointer with just over six seconds to play. The Huskies would go on to win the national championship. It was Roy Williams' first win as UNC's head coach over a No. 1 ranked team.

UNC 75, Duke 73 March 6, 2005

Carolina trailed, 73-64, after Blue Devil forward Lee Melchionni hit a three with 3:03 to play. But the Tar Heels outscored Duke, 11-0, the rest of the way to clinch the regular-season ACC title. Trailing by two with less than 30 seconds to play, David Noel stripped Daniel Ewing of the ball and Raymond Felton grabbed the loose ball and called timeout. On the ensuing possession, Felton hit the first of two free throws, Marvin Williams rebounded his missed second free throw and scored the go-ahead basket with 17 seconds to play. Sean May led UNC with 26 points and 24 rebounds.

UNC 75, Illinois 70 April 4, 2005

Final Four MVP Sean May led UNC with 26 points and 10 rebounds, while Raymond Felton's and Marvin Williams' late heroics gave Roy Williams his first NCAA title. Marvin Williams broke a 70-all tie with a tip-in basket with 1:27 to play. Leading 72-70, Felton, who earlier hit a three-pointer to break a 65-65 tie, stole an Illini pass with 31 seconds to play and hit three of four free throws to cap the win.

UNC vs. Clemson 2007-08 Regular Season

Carolina beat Clemson in a pair of close games during the 2007-08 regular season. In the first meeting on Jan. 6, 2008, in Clemson, Wayne Ellington hit a three-pointer with 0.4 seconds remaining in overtime to give UNC a 90-88 win. Ellington scored a career-high 36 points in the game, connecting on five three-pointers. The final shot by Ellington marked UNC's first late game-winner since David Noel rattled in a three-pointer with 1.8 seconds left on Nov. 19, 2005, to beat Gardner-Webb in the Smith Center and marked Carolina's first overtime win under head coach Roy Williams.

In the return matchup in Chapel Hill on Feb.



Marvin Williams' three-point play clinched the 2005 win over Duke.

10, Tyler Hansbrough scored 13 of his 39 points in the two overtime periods as Carolina rallied from 15 points down to beat the Tigers, 103-93, in double overtime. The Tar Heels trailed by 11 points with 3:12 left to play in regulation beforing scoring nine straight points to cut the lead to 79-77. Quentin Thomas hit a driving layup to force the first overtime and UNC eventually won in the second extra stanza.

UNC 80, Florida State 77 Jan. 28, 2009

Ty Lawson sank a game-winning three-pointer as time expired to beat Florida State, 80-77, in Tallahassee in a game in which UNC led by 11 at the half, but trailed by as many as five with less than seven minutes to play. Danny Green's steal and three-point play tied the game at 77 with 1:12 to play, then Tyler Hansbrough forced a turnover by Toney Douglas with 3.2 seconds remaining. Hansbrough inbounded the

ball to Lawson, who raced from his own free throw line to just outside the top of the key before launching a floater that found the bottom of the net as the buzzer rang.

2011 ACC Tournament

The Tar Heels trailed by 19 points against Miami in the quarterfinals but rallied for a 61-59 win on a buzzer-beating layup by Tyler Zeller after a drive and pass from freshman point guard Kendall Marshall. It was the largest comeback by UNC in ACC Tournament history. The Hurricanes led, 53-34, with 9:51 to play but Carolina scored 27 of the final 33 points.

The next day, fourth-seeded Clemson led the No. 1-seeded Tar Heels, 38-28, at the half before UNC rallied again for a 92-87 win in overtime. The 10-point halftime deficit is the largest Carolina has ever overcome to win at the ACC Tournament. Harrison Barnes scored 40 points, including 14 in overtime, to tie the ACC freshman scoring record and set a record for freshman scoring in an ACC Tournament game.




Ty Lawson sank this running three-pointer as time expired and the Tar Heels beat Florida State, 80-77, on Jan. 28, 2009.

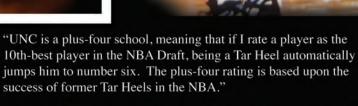
NBA LEGACY

A 2012 report from *The Wall Street*Journal found that since 1985, NBA-bound players from Carolina have earned over \$853 million, more than basketball alumni from any other university. "It's absolutely fair to say that the Tar Heels are the first college team – possibly in any sport – whose former athletes have earned more than \$1 billion in salary playing that sport professionally. If you factor in endorsement income, [Michael] Jordan alone might make the Tar Heels' lead insurmountable."

16 NBA Players (prior to 2013-14 season) Harrison Barnes, Golden State Reggie Bullock, L.A. Clippers Vince Carter, Dallas Ed Davis, Memphis Wayne Ellington, Dallas Raymond Felton, New York Danny Green, San Antonio Tyler Hansbrough, Toronto Brendan Haywood, Charlotte John Henson, Milwaukee Antawn Jamison, L.A. Clippers Ty Lawson, Denver Kendall Marshall, Phoenix Marvin Williams, Utah Brandan Wright, Dallas Tyler Zeller, Cleveland

Professional Players
Overseas
Marcus Ginyard, Ukraine
Justin Knox, Turkey
Kris Lang, Venezuela
Sean May, France
David Noel, France
Reyshawn Terry, Lebanon
Deon Thompson, Germany
Jawad Williams, France







ESPN ranked UNC the No. 1 school in the nation in producing the best pros in the modern NBA Draft era (since 1989) based on the quality of the former players' pro careers.



NBA Coaches/Administrators
Michael Jordan, Charlotte owner
John Kuester, L.A. Lakers advance scout
Mitch Kupchak, L.A. Lakers g.m.
Bob McAdoo, Miami assistant coach
Dave Hanners, Charlotte assistant coach
Pat Sullivan, Washington assistant coach
Rasheed Wallace, Detroit assistant coach
Donnie Walsh, Indiana president
Scott Williams, Milwaukee assistant coach






Carolina has had 106 players drafted by NBA teams and 45 first-round picks, most in the ACC by a wide margin. Seventeen of those draftees have played for Roy Williams in the last 10 seasons.

























TAR HEELS in the NBA

- Head coach Roy Williams has coached 17 former Tar Heels who have been selected in the NBA Draft, including 14 in the first round.
- Carolina has produced 45 NBA first-round draft picks, including 34 since 1980 to lead the nation.






Reggie Bullock Los Angeles Clippers



Vince Carter Dallas Mavericks



Ed Davis Memphis Grizzlies



Wayne Ellington Dallas Mavericks



Raymond Felton
New York Knicks



Danny Green San Antonio Spurs



Tyler Hansbrough Toronto Raptors



Brendan Haywood Charlotte Bobcats

"When it comes to impact on the NBA, one program clearly stands apart from the rest. Two schools, North Carolina and UCLA, have developed the most quality NBA talent over the span of the last 60 years of league history, and over the last 25 years the Tar Heels have left the Bruins far behind. Carolina has had more first round draft picks than any other program. Those draft picks have gone on to consistently meet or beat expectations for their performance in the NBA. As icing on the cake, Carolina has also had more former players develop into winning NBA coaches than any other college program, and in this regard there is not even a close second."


— DraftExpress.com



Ty Lawson

Nuggets

John Henson Milwaukee Bucks



Antawn Jamison Los Angeles Clippers



Kendall Marshall Phoenix Suns




Marvin Williams Utah Jazz




Brandan Wright
Dallas Mavericks





Tyler Zeller Cleveland Cavaliers

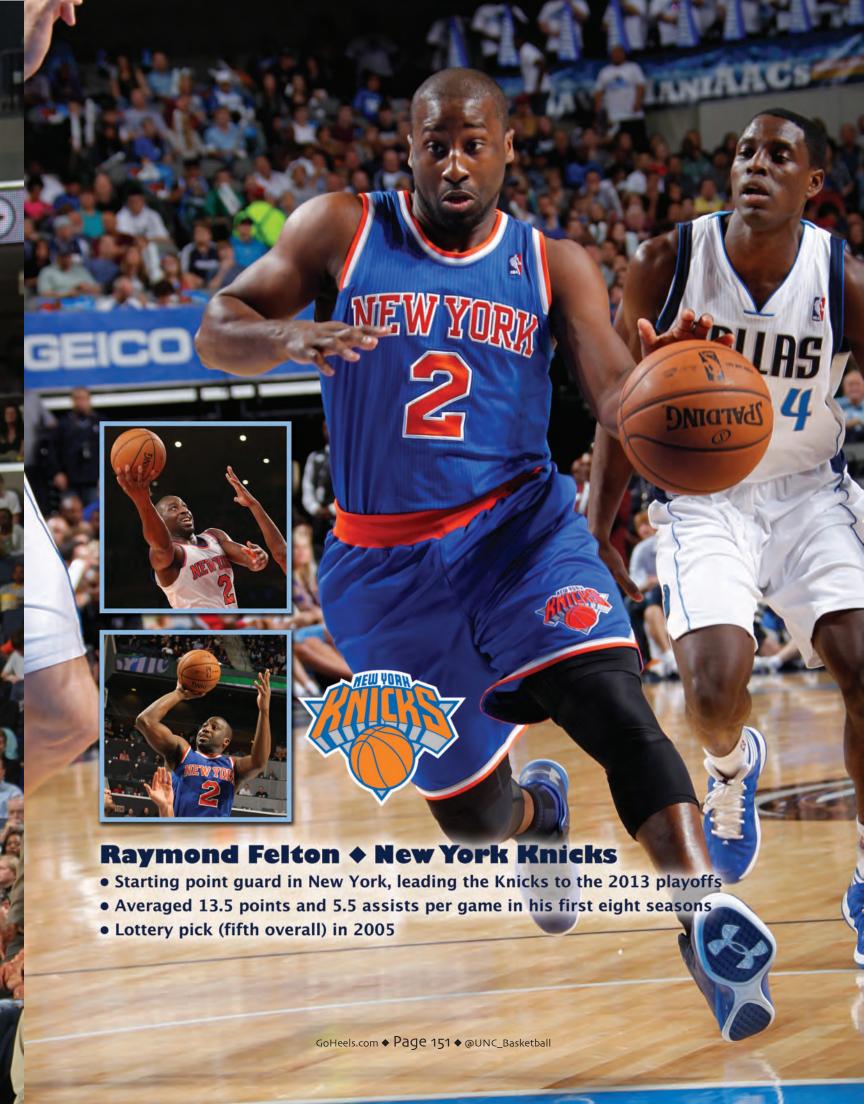





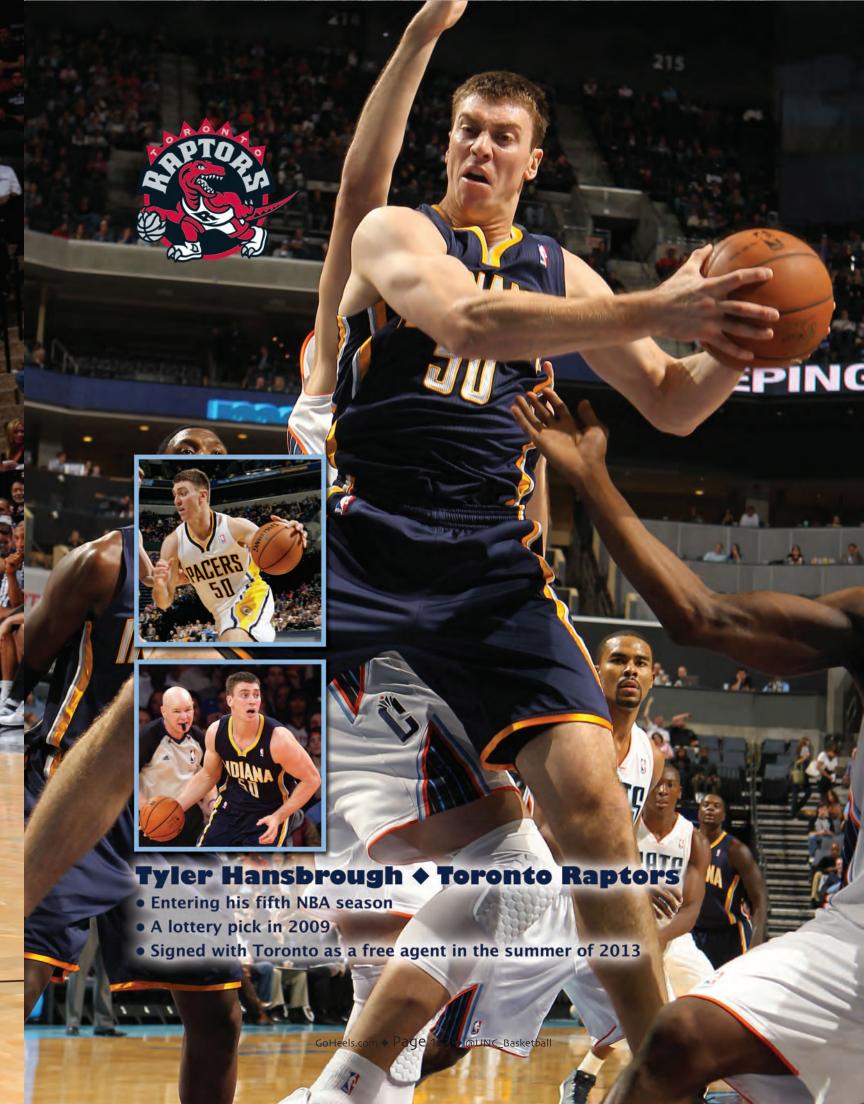





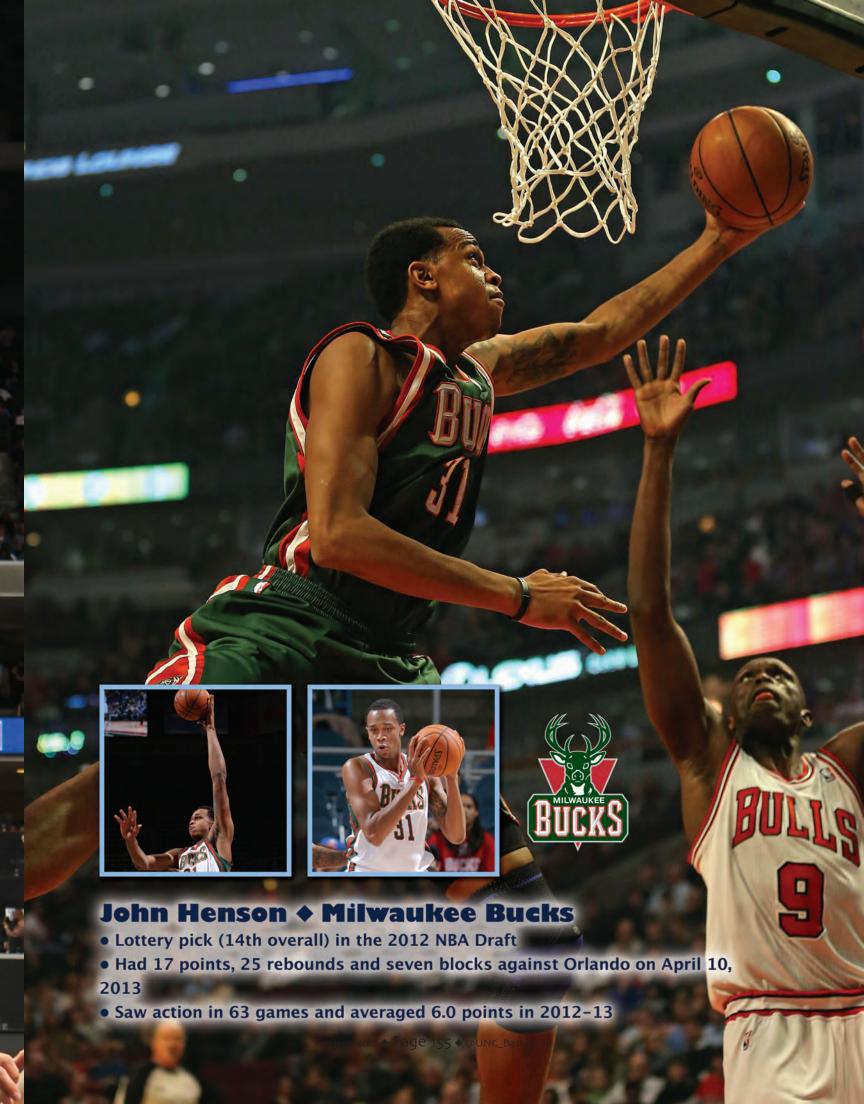


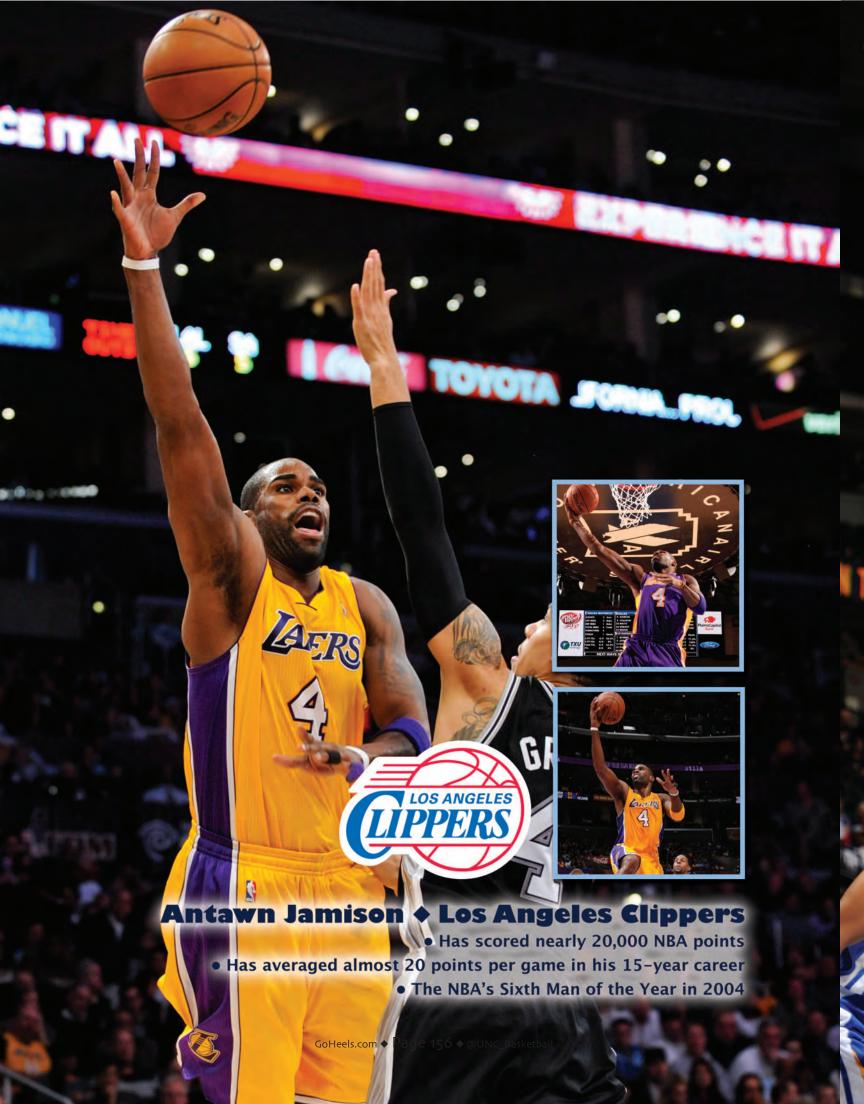






















NBA DRAFT POWERHOUSE

S THERE	DRAILIONER				- C
Year	Player	NBA Team	Round	# Pick	# Overall
1947 1948	Fritz Nagy* Hook Dillon	Pittsburgh Ironmen Chicago Stags	n/a n/a	n/a n/a	n/a n/a
1948	Norman Kohler	Indianapolis Olympians	n/a	n/a	n/a
1948	Bob Paxton	Indianapolis Olympians	n/a	n/a	n/a
1957	Lennie Rosenbluth	Philadelphia Warriors	1st	6	6
1958	Pete Brennan	New York Knicks	1st	4	4
1958	Joe Quigg	New York Knicks	2nd	4	12
1958	Tommy Kearns	Syracuse Nationals	4th	6	29
1960 1960	Lee Shaffer Doug Moe	Syracuse Nationals Detroit Pistons	1st 7th	5 4	5 52
1961	York Larese	Chicago Packers	2nd	11	20
1961	Doug Moe	Chicago Packers	2nd	13	22
1961	Dick Kepley	St. Louis Hawks	11th	7	98
1962	Jim Hudock	Philadelphia Warriors	6th	7	50
1962	Ken McComb	Philadelphia Warriors	10th	6	84
1962	Donnie Walsh	Philadelphia Warriors	11th	5	89
1963	Larry Brown	Baltimore Bullets	7th	2	55
1965 1966	Billy Cunningham Bob Bennett	Philadelphia 76ers New York Knicks	1st 13th	<u>4</u> 1	101
1967	Bob Lewis	San Francisco Warriors	4th	8	39
1967	Mark Mirken	New York Knicks	11th	4	117
1968	Larry Miller	Philadelphia 76ers	5th	12	62
1969	Bill Bunting	New York Knicks	2nd	11	26
1969	Dick Grubar	Los Angeles Lakers	6th	12	83
1969	Rusty Clark	Detroit Pistons	11th	4	145
1970	Charles Scott	Boston Celtics	7th	4	106
1971	Lee Dedmon	Los Angeles Lakers	5th	13	81
1972	Robert McAdoo	Buffalo Braves	1st	2	2
1972 1972	Dennis Wuycik Bill Chamberlain	Boston Celtics Golden State Warriors	2nd 3rd	14 13	27 43
1972	Steve Previs	Boston Celtics	7th	14	43 111
1972	Kim Huband	Buffalo Braves	13th	2	176
1972	Craig Corson	Buffalo Braves	14th	2	182
1973	George Karl	New York Knicks	4th	14	66
1973	Donn Johnston	Buffalo Braves	18th	1	207
1974	Bobby Jones	Houston Rockets	1st	5	5
1974	Darrell Elston	Atlanta Hawks	3rd	7	43
1974	John O'Donnell	New York Knicks	10th	14	174
1975	Donald Washington	New York Knicks	5th	8	80
1975 1976	Ed Stahl Mitch Kupchak	Kansas City-Omaha Kings Washington Bullets	5th 1st	13 13	85 13
1977	Walter Davis	Phoenix Suns	1st	5	5
1977	Tommy LaGarde	Denver Nuggets	1st	9	9
1977	John Kuester	Kansas City Kings	3rd	9	53
1977	Bruce Buckley	San Antonio Spurs	6th	15	125
1978	Phil Ford	Kansas City Kings	1st	2	2
1978	Geff Crompton	Kansas City Kings	4th	4	70
1978	Tom Zaliagiris	Milwaukee Bucks	8th	12	164
1979	Dudley Bradley	Indiana Pacers	1st	13	13
1980	Mike O'Koren	New Jersey Nets	1st	6	6 49
1980 1980	John Virgil Rich Yonakor	Golden State Warriors San Antonio Spurs	3rd 3rd	3 15	61
1980	Jeff Wolf	Milwaukee Bucks	4th	17	86
1980	Dave Colescott	Utah Jazz	7th	2	140
1981	Al Wood	Atlanta Hawks	1st	4	4
1981	Pete Budko	Dallas Mavericks	5th	1	93
1981	Mike Pepper	San Diego Clippers	6th	8	123
1982	James Worthy	Los Angeles Lakers	1st	1	1
1982	Jimmy Black	New Jersey Nets	3rd	13	59
1982	Chris Brust	Denver Nuggets	6th	16	131
1982	Jeb Barlow	Denver Nuggets	7th	15	153
1983 1984	Jimmy Braddock Michael Jordan	Denver Nuggets Chicago Bulls	5th 1st	3	107 3
1984	Sam Perkins	Dallas Mavericks	1st	4	4
1984	Matt Doherty	Cleveland Cavaliers	6th	8	119
1984	Cecil Exum	Denver Nuggets	9th	10	194
1985	Buzz Peterson	Cleveland Cavaliers	7th	8	147
1986	Brad Daugherty	Cleveland Cavaliers	1st	1	1
1986	Warren Martin	Cleveland Cavaliers	4th	3	73
1986	Steve Hale	New Jersey Nets	4th	11	81
1987	Kenny Smith	Sacramento Kings	1st	6	6
1987	Joe Wolf	Los Angeles Clippers	1st	13	13
1987 1987	Dave Popson Curtis Hunter	Detroit Pistons Denver Nuggets	4th 7th	19 18	88 156
1907	Out to Tiuriter	Denver Huggets	7 (11	10	100



NBA DRAFT POWERHOUSE

1989	J.R. Reid	Charlotte Hornets	1st	5	5	
1991	Rick Fox	Boston Celtics	1st	24	24	167
1991	Pete Chilcutt	Sacramento Kings	1st	27	27	
1992	Hubert Davis	New York Knicks	1st	20	20	
1993	George Lynch	Los Angeles Lakers	1st	12	12	1113/6
1994	Eric Montross	Boston Celtics	1st	9	9	
1994	Clifford Rozier**	Golden State Warriors	1st	16	16	
1995	Jerry Stackhouse	Philadelphia 76ers	1st	3	3	
1995	Rasheed Wallace	Washington Bullets	1st	4	4	
1996	Jeff McInnis	Denver Nuggets	2nd	8	37	
1997	Serge Zwikker	Houston Rockets	2nd	1	29	
1998	Antawn Jamison	Toronto Raptors	1st	4	4	
1998	Vince Carter	Golden State Warriors	1st	5	5	
1998	Shammond Williams	Chicago Bulls	2nd	5	34	
2001	Brendan Haywood	Cleveland Cavaliers	1st	20	20	
2001	Joseph Forte	Boston Celtics	1st	21	21	
2005	Marvin Williams	Atlanta Hawks	1st	2	2	
2005	Raymond Felton	Charlotte Bobcats	1st	5	5	
2005	Sean May	Charlotte Bobcats	1st	13	13	
2005	Rashad McCants	Minnesota Timberwolves	1st	14	14	
2006	David Noel	Milwaukee Bucks	2nd	9	39	
2007	Brandan Wright	Charlotte Bobcats	1st	8	8	
2007	Reyshawn Terry	Orlando Magic	2nd	14	44	
2009	Tyler Hansbrough	Indiana Pacers	1st	13	13	
2009	Ty Lawson	Minnesota Timberwolves	1st	18	18	
2009	Wayne Ellington	Minnesota Timberwolves	1st	28	28	
2009	Danny Green	Cleveland Cavaliers	2nd	16	46	
2010	Ed Davis	Toronto Raptors	1st	13	13	
2012	Harrison Barnes	Golden State Warriors	1st	7	7	
2012	Kendall Marshall	Phoenix Suns	1st	13	13	
2012	John Henson	Milwaukee Bucks	1st	14	14	
2012	Tyler Zeller	Dallas Mavericks	1st	17	17	
2013	Reggie Bullock	Los Angeles Clippers	1st	25	25	

Carolina has produced 22 top-10 NBA Draft picks since 1966 and 34 first-round picks since 1980, both of which lead the nation.



- * Nagy played one season at UNC before World War II then finished his career at Akron ** Rozier played one season at UNC and transferred to Louisville



NBA AWARD WINNERS

		PLAYER

		INIONE II I INI
1974-75	Bob McAdoo	Buffalo Braves
1987-88	Michael Jordan	Chicago Bulls
1990-91	Michael Jordan	Chicago Bulls
1991-92	Michael Jordan	Chicago Bulls
1995-96	Michael Jordan	Chicago Bulls
1997-98	Michael Jordan	Chicago Bulls

NBA COACH OF THE YEAR

1987-88	Doug Moe	Denver Nuggets	
2000-01	Larry Brown	Philadelphia 76ers	
2012-13	George Karl	Denver Nuggets	

NBA ROOKIE OF THE YEAR

1972-73	Bob McAdoo	Buffalo Braves
1977-78	Walter Davis	Phoenix Suns
1978-79	Phil Ford	Kansas City Kings
1984-85	Michael Jordan	Chicago Bulls
1998-99	Vince Carter	Toronto Raptors

NBA DEFENSIVE PLAYER OF THE YEAR

1987-88 Michael Jordan Chicago Bulls

NBA SIXTH MAN AWARD

1982-83	Bobby Jones	Philadelphia 76ers
2003-04	Antawn Jamison	Dallas Mavericks

NBA FINALS MOST VALUABLE PLAYER

1988	James Worthy	Los Angeles Lakers	
1991	Michael Jordan	Chicago Bulls	
1992	Michael Jordan	Chicago Bulls	
1993	Michael Jordan	Chicago Bulls	
1996	Michael Jordan	Chicago Bulls	
1997	Michael Jordan	Chicago Bulls	
1998	Michael Jordan	Chicago Bulls	

ALL-NBA TEAM SELECTIONS

1968-69	Billy Cunningham	Philadelphia 76ers	First-team
1969-70	Billy Cunningham	Philadelphia 76ers	First-team
1970-71	Billy Cunningham	Philadelphia 76ers	First-team
1971-72	Billy Cunningham	Philadelphia 76ers	Second-team
1973-74	Bob McAdoo	Buffalo Braves	Second-team
1974-75	Bob McAdoo	Buffalo Braves	First-team
1977-78	Walter Davis	Phoenix Suns	Second-team
1978-79	Walter Davis	Phoenix Suns	Second-team
	Phil Ford	Kansas City Kings	Second-team
1984-85	Michael Jordan	Chicago Bulls	Second-team
1986-87	Michael Jordan	Chicago Bulls	First-team
1987-88	Michael Jordan	Chicago Bulls	First-team
1988-89	Michael Jordan	Chicago Bulls	First-team
1989-90	Michael Jordan	Chicago Bulls	First-team
	James Worthy	Los Angeles Lakers	Third-team
1990-91	Michael Jordan	Chicago Bulls	First-team
	James Worthy	Los Angeles Lakers	Third-team
1991-92	Michael Jordan	Chicago Bulls	First-team
	Brad Daugherty	Cleveland Cavaliers	Third-team
1992-93	Michael Jordan	Chicago Bulls	First-team
1995-96	Michael Jordan	Chicago Bulls	First-team
1996-97	Michael Jordan	Chicago Bulls	First-team
1997-98	Michael Jordan	Chicago Bulls	First-team
1999-00	Vince Carter	Toronto Raptors	Third-team
2000-01	Vince Carter	Toronto Raptors	Second-team

Totals: 25 All-NBA Team Selections (14 first-team, seven second-team, four third-team)

NBA ALL-ROOKIE TEAM SELECTIONS

	INDA ALL-INOUI	VIL I LAW SELECTIV	J113	
1972-73	Bob McAdoo	Buffalo Braves	First-team	
1976-77	Mitch Kupchak	Washington Bullets	First-team	
1977-78	Walter Davis	Phoenix Suns	First-team	
1978-79	Phil Ford	Kansas City Kings	First-team	
1982-83	James Worthy	Los Angeles Lakers	First-team	
1984-85	Michael Jordan	Chicago Bulls	First-team	
	Sam Perkins	Dallas Mavericks	First-team	



Michael Jordan — Six-time NBA Finals MVP and five-time NBA MVP



NBA All-Stars Antawn Jamison and Vince Carter

NBA AWARD WINNERS



Seven-time All-Star & Hall of Famer James Worthy

1986-87	Brad Daugherty	Cleveland Cavaliers	First-team
1987-88	Kenny Smith	Sacramento Kings	First-team
1989-90	J.R. Reid	Charlotte Hornets	Second-team
1991-92	Rick Fox	Boston Celtics	Second-team
1994-95	Eric Montross	Boston Celtics	Second-team
1995-96	Jerry Stackhouse	Philadelphia 76ers	First-team
	Rasheed Wallace	Washington Bullets	Second-team
1998-99	Vince Carter	Toronto Raptors	First-team
	Antawn Jamison	Golden State Warriors	Second-team
2005-06	Raymond Felton	Charlotte Bobcats	Second-team
	Marvin Williams	Atlanta Hawks	Second-team
2012-13	Harrison Barnes	Golden State Warriors	First-team
	Tyler Zeller	Cleveland Cavaliers	Second-team
T	D 1: T 0 1		(0 11

Totals: 20 All-Rookie Team Selections (12 1st-team, eight 2nd-team)

NBA ALL-DEFENSIVE TEAM SELECTIONS

1976-77	Bobby Jones	Denver Nuggets	First-team
1977-78	Bobby Jones	Denver Nuggets	First-team
1978-79	Bobby Jones	Philadelphia 76ers	First-team
1979-80	Bobby Jones	Philadelphia 76ers	First-team
1980-81	Bobby Jones	Philadelphia 76ers	First-team
	Dudley Bradley	Indiana Pacers	Second-team
1981-82	Bobby Jones	Philadelphia 76ers	First-team
1982-83	Bobby Jones	Philadelphia 76ers	First-team
1983-84	Bobby Jones	Philadelphia 76ers	First-team
1984-85	Bobby Jones	Philadelphia 76ers	Second-team
1987-88	Michael Jordan	Chicago Bulls	First-team
1988-89	Michael Jordan	Chicago Bulls	First-team
1989-90	Michael Jordan	Chicago Bulls	First-team
1990-91	Michael Jordan	Chicago Bulls	First-team
1991-92	Michael Jordan	Chicago Bulls	First-team
1992-93	Michael Jordan	Chicago Bulls	First-team
1995-96	Michael Jordan	Chicago Bulls	First-team
1996-97	Michael Jordan	Chicago Bulls	First-team
1997-98	Michael Jordan	Chicago Bulls	First-team

Totals: 19 All-Defensive Team Selections (17 first-team, two second-team)

ABA MOST VALUABLE PLAYER

1972-73 Billy Cunningham Carolina Cougars

TAR HEEL ALL-STAR GAME APPEARANCES

	NBA All-Star Game Selections
Player	Number (Years)
Vince Carter	8 (2000, 2001, 2002, 2003, 2004, 2005, 2006, 2007)
Billy Cunningham	4 (1969, 1970, 1971, 1972)
Brad Daugherty	5 (1988, 1989, 1991, 1992, 1993)
Walter Davis	6 (1978, 1979, 1980, 1981, 1984, 1987)
Antawn Jamison	2 (2005, 2008)
Bobby Jones	4 (1977, 1978, 1981, 1982)
Michael Jordan	14 (1985, 1986, 1987, 1988*, 1989,
	1990, 1991, 1992, 1993, 1996*, 1997, 1998*, 2002, 2003)
Bob McAdoo	5 (1974, 1975, 1976, 1977, 1978)
Charlie Scott	3 (1973, 1974, 1975)
Lee Shaffer	1 (1963)
Jerry Stackhouse	2 (2000, 2001)
Rasheed Wallace	4 (2000, 2001, 2006, 2008)
James Worthy	7 (1986, 1987, 1988, 1989, 1990, 1991, 1992)
*Indicates NBA A	II-Star Game MVP
	ABA All-Star Game Selections

Player	Number (Years)
Larry Brown	3 (1968*, 1969, 1970)
Billy Cunningham	1 (1973)
Bobby Jones	1 (1976)
Doug Moe	3 (1968, 1969, 1970)
Charlie Scott	2 (1971, 1972)
*Indicates ABA All-Star Game MVP	

*Indicates ABA All-Star Game MVP

(source: NBA)

ABA ROOKIE OF THE YEAR

1970-71 Charles Scott Virginia Squires

ABA COACH OF THE YEAR

1972-73	Larry Brown	Carolina Cougars	
1974-75	Larry Brown	Denver Nuggets	
1975-76	Larry Brown	Denver Nuggets	

ALL-ABA TEAM SELECTIONS

Larry Brown (2nd team)
Billy Cunningham (1st team)
Bobby Jones (2nd team)
Doug Moe (1st team, 2nd team)
Charlie Scott (1st team, 2nd team)



NBA All-Rookie Team member Harrison Barnes (left), Roy Williams and Kendall Marshall in Nov. 2012.

TAR HEEL NBA RETIRI	ED JERSEYS
Player	Team
Billy Cunningham (player and coach)	Philadelphia 76ers
Brad Daugherty	Cleveland Cavaliers
Walter Davis	Phoenix Suns
Bobby Jones	Philadelphia 76ers
Michael Jordan	Chicago Bulls
Doug Moe (coach)	Denver Nuggets
James Worthy	Los Angeles Lakers

ALL-TIME PRO ROSTER

The following is a list of coaches, administrators or players who played at least one regular-season game in either the NBA (1947-present), the ABA (1968-76) the Basketball Association of America (1947-49) or the National Basketball League (1938-49). (*Indicates active player/coach/administrator)

PLAYERS

*Barnes, Harrison — Golden State, 2012-

Bradley, Dudley — Indiana, 1979-81; Phoenix, 1981-82; Chicago, 1982-83; Washington, 1984-86; Milwaukee, 1986-88; New Jersey, 1987-88; Atlanta, 1988-89

Brennan, Pete - New York, 1958-59

Brown, Larry — New Orleans (ABA), 1967-68; Oakland (ABA), 1968-69; Washington Capitals (ABA), 1969-70; Virginia Squires (ABA), 1970-71; Virginia (ABA), 1970-71; Denver (ABA), 1970-72

Bucknall, Steve — Los Angeles Lakers, 1989-90

Bunting, Bill — Carolina (ABA), 1969-70; New Jersey (ABA), 1969-70; Virginia (ABA), 1969-71

*Carter, Vince — Toronto, 1998-2005; New Jersey, 2005-09; Orlando, 2009-11; Phoenix, 2010-11; Dallas, 2011-

Chamberlain, Bill — Kentucky (ABA), 1972-73; Memphis (ABA), 1972-73; Phoenix, 1973-74

Chilcutt, Pete — Sacramento, 1991-94; Detroit, 1993-94; Houston, 1994-96; Vancouver, 1996-99; Utah, 1999-2000; Cleveland, 1999-2000; Los Angeles Clippers, 2000; Atlanta Hawks, 2000-01

Crompton, Geff — Denver, 1978-79; Portland, 1980-81; Milwaukee, 1981-82; San Antonio, 1982-83; Cleveland, 1983-84

Cunningham, Billy — Philadelphia, 1965-72; Carolina (ABA), 1972-74; Philadelphia, 1974-76

Daugherty, Brad — Cleveland, 1986-96

*Davis, Ed — Toronto, 2010-13, Memphis 2013-

Davis, Hubert — New York, 1992-96; Toronto, 1996-97; Dallas, 1997-2001; Washington, 2001-02; Detroit, 2002-03; New Jersey, 2003-04

Davis, Walter — Phoenix, 1977-1988; Denver, 1988-1991; Portland, 1990-91; Denver, 1991-92

Dillon, John — Washington, 1949-50

*Ellington, Wayne — Minnesota, 2009-12; Memphis 2012-13; Cleveland 2013; Dallas, 2013-

Elston, Darrell — Virginia (ABA), 1974-75; Indiana, 1976-77

*Felton, Raymond — Charlotte, 2005-2010; New York, 2010-11; Denver 2011; Portland 2011-12; New York, 2012-

Ford, Phil — Kansas City, 1978-1982; New Jersey, 1982-83; Milwaukee, 1982-83; Houston, 1983-85

Forte, Joseph — Boston, 2001-02; Seattle, 2002-2003

Fox, Rick — Boston, 1991-97; Los Angeles Lakers, 1997-2004

Glamack, George — Akron, 1941-42 (NBL); Rochester, 1945-47 (NBL); Indianapolis Kautskys, 1947-48 (NBL); Hammond 1948-49 (NBL); Indianapolis Jets, 1948-49 (NBL)

*Green, Danny — Cleveland, 2009-10; San Antonio, 2010-

Grubar, Dick - Indiana (ABA), 1969-70

*Hansbrough, Tyler — Indiana, 2009-13; Toronto, 2013-

*Haywood Brendan — Washington, 2001-2010; Dallas, 2010-12; Charlotte, 2012-

*Henson, John — Milwaukee, 2012-

*Jamison, Antawn — Golden State, 1998-2003; Dallas, 2003-04; Washington, 2004-2010; Cleveland, 2010-12; L.A. Lakers, 2012-13; L.A. Clippers, 2013-

Jones, Bobby — Denver (ABA), 1974-76; Denver (NBA), 1976-78; Philadelphia, 1978-86

Jordan, Michael — Chicago, 1984-93; 1995-98; Washington, 2001-03

Karl, George — San Antonio (ABA), 1973-76; San Antonio (NBA), 1976-78

Kearns, Tommy — Syracuse, 1958-59

Kuester, John — Kansas City, 1977-78; Denver, 1978-79; Indiana, 1979-80

Kupchak, Mitch — Washington, 1976-1981; L.A. Lakers, 1981-86 **LaGarde, Tommy** — Denver, 1977-78; Seattle, 1978-80; Dallas, 1980-82; New Jersey, 1984-85

Larese, York — Chicago Packers, 1961-62; Philadelphia Warriors, 1961-62

*Lawson, Ty — Denver, 2009-

Lebo, Jeff — San Antonio, 1989-90

TAR HEELS WITH NBA CHAMPIONSHIP RINGS

Name	Affiliation	Season	Team
Billy Cunningham	Player	1966-67	Philadelphia 76ers
Charles Scott	Player	1975-76	Boston Celtics
Mitch Kupchak	Player	1977-78	Washington Bullets
Tommy LaGarde	Player	1978-79	Seattle SuperSonics
Mitch Kupchak	Player	1981-82	Los Angeles Lakers
Bob McAdoo	Player	1981-82	Los Angeles Lakers
Billy Cunningham	Head Coach	1982-83	Philadelphia 76ers
Bobby Jones	Player	1982-83	Philadelphia 76ers
Mitch Kupchak	Player	1984-85	Los Angeles Lakers
Bob McAdoo	Player	1984-85	Los Angeles Lakers
James Worthy	Player	1984-85	Los Angeles Lakers
Mitch Kupchak	Asst. GM	1986-87	Los Angeles Lakers
James Worthy	Player	1986-87	Los Angeles Lakers
Mitch Kupchak	Asst. GM	1987-88	Los Angeles Lakers
James Worthy	Player	1987-88	Los Angeles Lakers
Michael Jordan	Player	1990-91	Chicago Bulls
Scott Williams	Player	1990-91	Chicago Bulls
Michael Jordan	Player	1991-92	Chicago Bulls
Scott Williams	Player	1991-92	Chicago Bulls
Michael Jordan	Player	1992-93	Chicago Bulls
Scott Williams	Player	1992-93	Chicago Bulls
Kenny Smith	Player	1993-94	Houston Rockets
Pete Chilcutt	Player	1994-95	Houston Rockets
Kenny Smith	Player	1994-95	Houston Rockets
Michael Jordan	Player	1995-96	Chicago Bulls
Michael Jordan	Player	1996-97	Chicago Bulls
Michael Jordan	Player	1997-98	Chicago Bulls
Rick Fox	Player	1999-00	Los Angeles Lakers
Mitch Kupchak	General Manager	1999-00	Los Angeles Lakers
Rick Fox	Player	2000-01	Los Angeles Lakers
Mitch Kupchak	General Manager	2000-01	Los Angeles Lakers
Rick Fox	Player	2000-01	Los Angeles Lakers
Mitch Kupchak	General Manager	2001-02	Los Angeles Lakers
Larry Brown	Head Coach	2003-04	Detroit Pistons
Dave Hanners	Assistant Coach	2003-04	Detroit Pistons
John Kuester	Assistant Coach	2003-04	Detroit Pistons
Pat Sullivan	Video Coordinator	2003-04	Detroit Pistons
Rasheed Wallace		2003-04	Detroit Pistons Detroit Pistons
	Player		
Bob McAdoo	Assistant Coach	2005-06	Miami Heat
Mitch Kupchak	General Manager		Los Angeles Lakers
Mitch Kupchak	General Manager	2009-10	Los Angeles Lakers
Brendan Haywood	Player	2010-11	Dallas Mavericks
Bob McAdoo	Assistant Coach	2011-12	Miami Heat
Bob McAdoo	Assistant Coach	2012-13	Miami Heat
44 members of the	iast 47 NBA champi	ons have b	een Carolina alumni.



Tar Heel NBA All-Stars (I-r): James Worthy, Michael Jordan and Walter Davis

Robert

ALL-TIME PRO ROSTER



Former Tar Heel George Karl was named the NBA Coach of the Year in 2013.

Wenstrom, Matt - Boston, 1993-94

*Williams, Marvin — Atlanta, 2005-2012; Utah, 2012-

Williams, Scott - Chicago, 1990-94; Philadelphia, 1994-99; Milwaukee, 1999-2001; Denver, 2001-02; Phoenix, 2002-04; Dallas, 2004; Phoenix, 2004; Cleveland, 2004-05

Williams, Shammond — Atlanta, 1998-99; Seattle, 1999-2002; Boston, 2002-03; Denver, 2003; New Orleans, 2004, L.A. Lakers, 2006-07

Wolf, Joe - Los Angeles Clippers, 1987-90; Denver, 1990-92; Boston, 1992-93; Portland, 1992-93; Charlotte, 1994-96; Orlando, 1995-96; Milwaukee, 1996-97; Denver, 1997-98; Charlotte, 1998-99

Wood, Al — Atlanta, 1981-82; San Diego, 1981-83; Seattle, 1983-86; Dallas, 1986-87

Worthy, James - Los Angeles Lakers, 1982-94

*Wright, Brandan — Golden State Warriors, 2007-11; New Jersey, 2011; Dallas, 2011-

Wuycik, Dennis — Carolina (ABA), 1972-74; St. Louis (ABA), 1974-75

Yonakor, Rich — San Antonio, 1981-82

*Zeller, Tyler — Cleveland, 2012-

Lewis, Bob — San Francisco, 1967-70; Cleveland, 1970-71

Lynch, George — Los Angeles Lakers, 1993-96; Vancouver, 1996-98; Philadelphia 1998-2001; Charlotte/New Orleans, 2001-05

*Marshall, Kendall — Phoenix, 2012-

May, Sean — Charlotte, 2005-09; Sacramento, 2009-10

McAdoo, Bob — Buffalo, 1972-1977; New York, 1977-78; Boston, 1978-79; Detroit, 1979-81; New Jersey, 1980-81; Los Angeles Lakers, 1981-1985; Philadelphia, 1985-86

McInnis, Jeff — Denver, 1996-97; Washington, 1998-99; Los Angeles Clippers, 2000-2002; Portland, 2002-2004; Cleveland, 2004-2005; New Jersey, 2005-07; Charlotte, 2007-08

McKinney, Horace (Bones) — Washington, 1946-51 Miller, Bill — Chicago, 1948-49; St. Louis, 1948-49

Miller, Larry — Los Angeles Stars (ABA), 1968-70; Carolina (ABA), 1969-72; San Diego (ABA), 1972-74; Virginia (ABA), 1973-74; Utah (ABA),

Moe, Doug — New Orleans (ABA), 1967-68; Oakland (ABA), 1968-69; Carolina (ABA), 1969-70; Virginia (ABA), 1970-72

Montross, Eric - Boston, 1994-96; Dallas, 1996-97; New Jersey, 1996-97; Philadelphia, 1997-98; Detroit, 1998-2001; Toronto, 2001-2003

Nagy, Fred (Fritz) — Indianapolis, 1948-49

Noel, David — Milwaukee, 2006-08

O'Koren, Mike - New Jersey, 1980-86, Washington, 1986-87; New Jersey, 1987-88

Perkins, Sam — Dallas, 1984-90; Los Angeles Lakers, 1990-93; Seattle, 1993-98; Indiana, 1998-2001

Phelps, Derrick — Sacramento, 1994-95
Popson, Dave — Los Angeles Clippers, 1988-89; Miami, 1988-89; Boston, 1990-91; Milwaukee, 1991-92

Previs, Steve - Carolina (ABA), 1972-73

Reid, J.R. — Charlotte, 1989-93; San Antonio, 1992-96; New York, 1995-96; Charlotte, 1997-99; Los Angeles Lakers, 1999; Milwaukee, 1999-2000; Cleveland, 2000-01

Rosenbluth, Lennie — Philadelphia Warriors, 1957-59

Rozier, Clifford — Golden State, 1994-96; Orlando, 1996-97; Toronto, 1996-97; Minnesota, 1997-98

Salvadori, Kevin — Sacramento, 1996-98

Scott, Charles — Virginia (ABA), 1970-72; Phoenix, 1971-75; Boston, 1975-78; Los Angeles Lakers, 1977-78; Denver, 1978-80

Shaffer, Lee - Syracuse, 1961-63; Philadelphia, 1963-64

Smith, Kenny — Sacramento, 1987-90; Atlanta, 1989-90; Houston, 1990-96; Denver, 1996-97; Detroit, 1996-97

Stackhouse, Jerry — Philadelphia, 1995-98; Detroit, 1998-2002; Washington, 2002-04; Dallas, 2004-09; Milwaukee, 2009-10; Miami, 2010-11; Atlanta, 2011-12; Brooklyn, 2012-13

Wallace, Rasheed — Washington, 1995-96; Portland, 1996-2003; Atlanta, 2004; Detroit, 2004-09; Boston, 2009-10; New York, 2012-13

Washington, Donald - Denver (ABA), 1974-75; Utah (ABA), 1975-76

NBA ADMINISTRATION, COACHES

Brown, Larry: Head Coach: Denver (ABA), 1974-76; Denver (NBA), 1976-79; New Jersey, 1981-83; San Antonio, 1988-1992; Los Angeles Clippers, 1992-93; Indiana, 1993-97; Philadelphia, 1997-2003; Detroit, 2003-2005; New York, 2005-06; Charlotte, 2008-11

Cunningham, Billy: Head Coach: Philadelphia, 1977-1985; Part-Owner: Miami, 1988-95

Davis, Walter: Advance Scout: Washington, 2000-04

Ford, Phil: Assistant Coach: Detroit, 2004-2005; New York, 2005-07; Charlotte, 2007-11

*Hanners, Dave: Advance Scout/Assistant Coach: Philadelphia, 2000-03; Assistant Coach: Detroit, 2003-2005; New York, 2005-08; Charlotte, 2008-11; New Orleans, 2011-

*Jordan, Michael: Part Owner & President: Washington Wizards, 2000-03; Managing Member of Basketball Operations: Charlotte Bobcats, 2006-10; Owner: Charlotte Bobcats, 2010-

Karl, George: Assistant Coach: San Antonio, 1978-80; Director of Player Acquisition: Cleveland, 1983-84; Head Coach: Cleveland, 1984-86; Golden State, 1986-88; Seattle, 1991-98; Milwaukee, 1998-2003; Denver, 2005-13

*Kuester, John: Assistant Coach: Boston, 1996-97; Philadelphia, 1997-2003; Detroit, 2003-04; New Jersey, 2004-06; Orlando, 2006-07; Cleveland, 2007-09; Head Coach: Detroit, 2009-11; Assistant Coach: Los Angeles Lakers, 2011-12; Advance Scout, 2012-

Kupchak, Mitch: Assistant General Manager: Los Angeles Lakers, 1986-92; General Manager: Los Angeles Lakers, 1992-

Larese, York: Head Coach: New York Nets (ABA), 1969-70

*McAdoo, Bob: Assistant Coach: Miami, 1995-

McGuire, Frank: Head Coach: Philadelphia Warriors, 1961-62

McKinney, Bones: Head Coach: Washington, 1950-51; Boston, 1950-

Moe, Doug: Assistant Coach: Carolina (ABA), 1972-74; Denver (ABA), 1974-76, 1979-80; Head Coach: San Antonio, 1976-80; Denver, 1980-90; Philadelphia, 1992-93; Assistant Coach: Denver, 2005-09

O'Koren, Mike: Assistant Coach: New Jersey, 1999-2003; Washington, 2003-09; Philadelphia, 2009-10

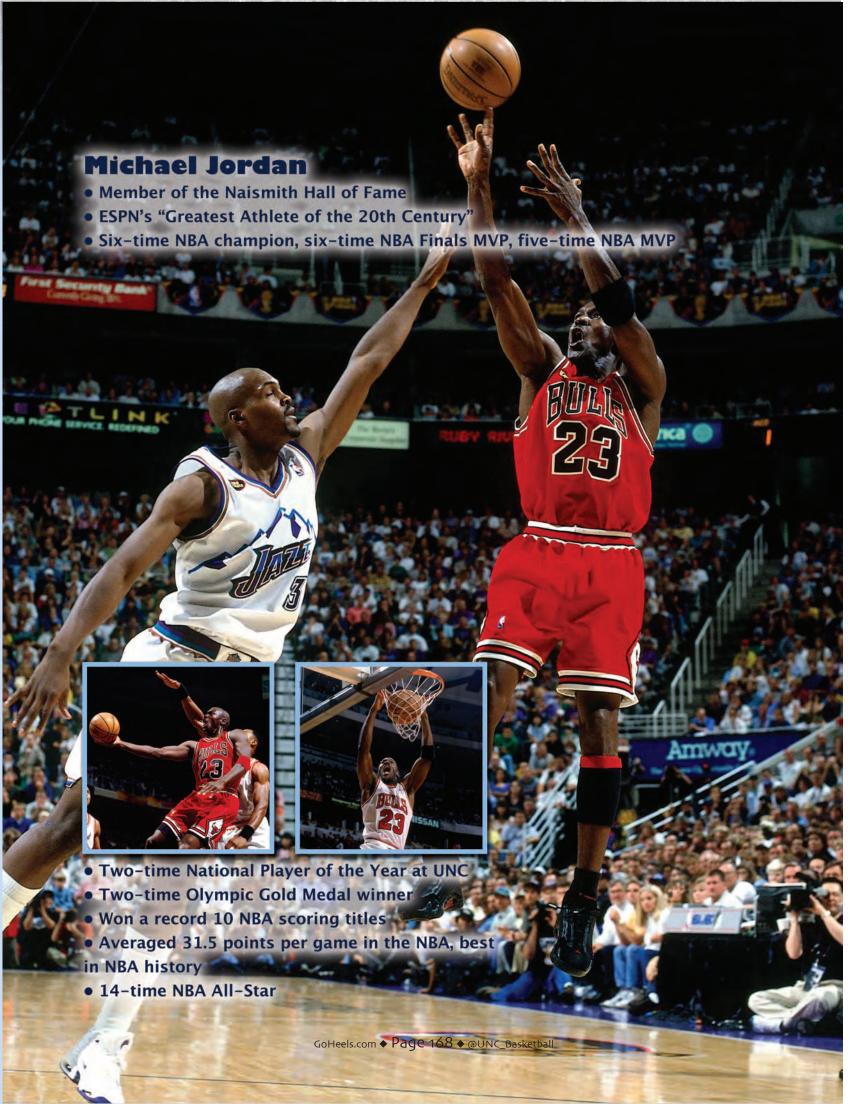
Perkins, Sam: Vice President of Player Relations: Indiana, 2008-10 Peterson, Buzz: Director of Player Personnel, Charlotte, 2007-09

*Sullivan, Pat: Video Coordinator: Detroit, 2003-04; Assistant Coach: Detroit, 2004-05; New Jersey, 2005-08; Detroit, 2008-11; Washington, 2013-

*Wallace, Rasheed: Assistant Coach: Detroit, 2013-

*Walsh, Donnie: Assistant Coach: Denver, 1978-81; Indiana, 1984-86; General Manager: Indiana, 1985-88; President: Indiana, 1988-2003; CEO, 2003-08; President: New York, 2008-11; President: Indiana, 2012-

* Williams, Scott: Assistant Coach: Milwaukee, 2013-



TEAM RECORDS: SEASON

MOST	CAL	MEC	DI	AVED

39 in 2007-08 (36-3)
38 in 2011-12 (32-6)
38 in 2008-09 (34-4)
38 in 2006-07 (31-8)
38 in 1997-98 (34-4)
38 in 1992-93 (34-4)
37 in 2010-11 (29-8)
37 in 2009-10 (20-17)
37 in 2004-05 (33-4)
37 in 1988-89 (29-8)
37 in 1980-81 (29-8)

MOST WINS (30 or more)

36 in 2007-08 (36-3)
34 in 2008-09 (34-4)
34 in 1997-98 (34-4)
34 in 1992-93 (34-4)
33 in 2004-05 (33-4)
32 in 2011-12 (32-6)
32 in 1986-87 (32-4)
32 in 1981-82 (32-2)
32 in 1956-57 (32-0)
31 in 2006-07 (31-7)
30 in 1945-46 (30-5)

MOST WINS WITHOUT A LOSS IN A SEASON

32 in 1956-57

(Ties NCAA Record with Indiana, 1975-76)

MOST CONSECUTIVE WINS

37 (32 games in 1956-57 and five games in 1957-58))
(ACC Record)	

,	34	(1923-25)	
2	21	(1985-86)	
1	21	(1983-84)	
-	20	(1967-68)	

MOST LOSSES

20 in 2001-02 (8-20)
17 in 2009-10 (20-17)
16 in 2002-03 (19-16)
15 in 1951-52 (12-15)
15 in 1950-51 (12-15)
14 in 1999-00 (22-14)

MOST POINTS SCORED

MOST FORTIS SCORED
3,454 in 2007-08
3,413 in 2008-09
3,331 in 1988-89
3,285 in 1986-87
3.272 in 1992-93

HIGHEST SCORING AVERAGE

monzor oconmo avenace	
91.3 in 1986-87 (3,285 points in 36 games)	
90.0 in 1988-89 (3,331 points in 37 games)	
89.9 in 2008-09 (3,413 points in 38 games)	
89.1 in 1971-72 (2,762 points in 31 games)	
88.9 in 1969-70 (2,399 points in 27 games)	
88.9 in 1968-69 (2,844 points in 32 games)	

MOST FORM S ALLOWED
2,949 in 1988-89
2,828 in 2007-08
2,735 in 2008-09
2,695 in 1986-87
2 661 in 2009-10

HIGHEST SCOKING AVERAGE ALLOWED
79.7 in 1988-89 (2,949 points in 37 games)
78.9 in 2001-02 (2,208 points in 28 games)
78.8 in 1969-70 (2,128 points in 27 games)
78.0 in 1974-75 (2,417 points in 31 games)
77 9 in 1989-90 (2.650 points in 34 games)

MOST FIELD GOALS MADE

1,250 in	2007-08	(ACC record)	100
1,238 in	1986-87		
1,228 in	1988-89		* 21/20
1,219 in	1992-93	There is	五级一门数少位
1,205 in	2008-09		

MOST FIELD GOALS ATTEMPTED
2,564 in 2007-08
2,509 in 2008-09
2,473 in 2011-12
2,407 in 1992-93
2,379 in 2006-07

HIGHEST FIELD GOAL PERCENTAGE

.559 in 1985-86 (1,197 of 2,140) (ACC Record)
.543 in 1983-84 (966 of 1,779)
.540 in 1984-85 (1,039 of 1,925)
.537 in 1986-87 (1,238 of 2,304)
.537 in 1976-77 (1,054 of 1,961)

MOST FREE THROWS MADE

moor river rimono mass
817 in 1956-57
739 in 2008-09
738 in 2007-08
724 in 2004-05
700 in 1971-72

MOST EDEE THROWS ATTEMPTED

MOOT TILL THROWS ATTEMITIES
1,167 in 1956-57 (ACC Record)
1,108 in 1993-94
998 in 2004-05
983 in 2008-09
975 in 2007-08

HIGHEST FREE THROW PERCENTAGE
.783 in 1983-84 (551 of 704)
.761 in 1984-85 (569 of 748)
.758 in 1959-60 (542 of 715)
.757 in 2007-08 (738 of 975)
.752 in 2008-09 (739 of 983)

MOST THREE-POINT FIELD GOALS MADE

290 in 2002-03	
277 in 2004-05	
272 in 2012-13	
266 in 1994-95	
264 in 2008-09	

MOST THREE-DOINT ATTEMPTS

111001	THINEL-I OHTH ALLEMI IO
822 in 2002-03	
723 in 2012-13	
687 in 2004-05	
682 in 2008-09	
648 in 1994-95	

півпезі	I HKEE-PUIN I	PERCENTAGE
.437 in 1982-83	(132 of 302)	
.436 in 1986-87	(213 of 488)	
.430 in 1987-88	(169 of 393)	
.410 in 1994-95	(266 of 648)	
.403 in 2004-05	(277 of 687)	

MOST REBOUNDS

	MOST REDOUNDS
	1,711 in 2011-12
	1,695 in 2007-08
	1,597 in 2008-09
	1,578 in 2010-11
	1.561 in 1992-93

HIGHEST REBOUNDING AVERAGE

INCHEST REDUCTIONS AVERAGE
49.9 in 1960-61 (1,148 rebounds, 23 games)
48.8 in 1963-64 (1,171 rebounds, 24 games)
48.1 in 1955-56 (1,106 rebounds, 23 games)
47.2 in 1967-68 (1,511 rebounds, 32 games)
47.0 in 1966-67 (1,505 rebounds, 32 games)

MO21 4221212
855 in 1972-73 (ACC Record)
800 in 1985-86
788 in 1988-89
782 in 1986-87
706 in 2004 05



John Henson helped Carolina to three of its top four all-time blocked shot seasons in 2009-10, 2010-11 and 2011-12.

HIGHEST ASSIST AVERAGE	
25.9 in 1972-73 (855 assists, 33 games) (ACC Record)	
24.2 in 1973-74 (677 assists, 28 games)	
23.5 in 1985-86 (800 assists, 34 games)	
22.0 in 1971-72 (683 assists, 31 games)	
21.7 in 1986-87 (782 assists, 36 games)	

MOST BLOCKED SHOTS
221 in 2011-12
219 in 1993-94
209 in 2009-10
204 in 2010-11
196 in 2008-09

MOST STEALS

362 in 2004-05	
357 in 1992-93	
356 in 1976-77	
325 in 2008-09	
319 in 1986-87	

MOST PERSONAL FOULS

moor i andonaa i ooad
699 in 1974-75
684 in 1976-77
675 in 1972-73
673 in 1982-83
662 in 1986-87
662 in 2004-05

TEAM RECORDS: SINGLE-GAME



Ed Cota scored the winner in the 45-44 win at NC State in 1997, UNC's fewest points in the shot clock era.

MOST POINTS SCORED

129 vs. VMI, Dec. 17, 1994 (129-89) 129 vs. Manhattan, Dec. 27, 1985 (129-45) in Miami, Fla. 128 vs. Dartmouth, Dec. 5, 1972 (128-86) in Greensboro 127 vs. Richmond, Dec. 8, 1965 (127-76) 127 vs. Rice, Dec. 2, 1971 (127-69)

MOST POINTS SCORED IN A HALF

77 vs. VMI, Dec. 17, 1994 (1st half: 77-42)

FEWEST POINTS SCORED IN A HALF

0 at Duke, Feb. 24, 1979 (1st half: 0-7)

LARGEST HALFTIME LEAD

47 vs. Florida Atlantic, Dec. 19, 2006 (65-18)

LARGEST MARGIN OF VICTORY

84 vs. Manhattan, Dec. 27, 1985 (129-45) in Miami, Fla. (ACC Record)

69 vs. Davidson, Feb. 7, 1945 (89-20)

68 vs. UNC Asheville, Nov. 30, 2008 (116-48)

68 vs. The Citadel, Feb. 18, 1991 (118-50)

65 vs. Florida Southern, Dec. 1, 1969 (112-47)

MOST POINTS SCORED IN A LOSS

114 vs. Wake Forest, Dec. 20, 2003 (114-119, 3 OT) 97 vs. lowa, Jan. 7, 1989 (97-98)

97 vs. West Virginia, Dec. 31, 1965 (97-102) in Raleigh

96 at Florida State, Feb. 27, 1992 (96-110) 96 vs. Wake Forest, Nov. 27, 1976 (96-97) in

Greensboro

96 vs. Duke, Jan. 3, 1975 (96-99) in Greensboro

LARGEST MARGIN OF DEFEAT

43 at Lynchburg Elks, Feb. 20, 1915 (20-63) 42 at Kentucky, Jan. 9, 1950 (44-86)

40 at Maryland, Feb. 22, 2003 (56-96)

40 vs. NC State, Feb. 19, 1949 (39-79)

40 vs. Virginia, Feb. 9, 1914 (27-67) in Raleigh

FEWEST POINTS SCORED

8 at NC State, Feb. 18, 1926 (8-17) 13 at Roanoke, Feb. 9, 1916 (13-45)

14 vs. Duke, Feb. 1, 1930 (14-36)

14 at Virginia Tech, Feb. 19, 1919 (14-37)

15 on several occasions

FEWEST POINTS SCORED IN SHOT CLOCK ERA

(1985-86 to present) 45 at NC State, Feb. 12, 1997 (45-44) 48 vs. Boston College, Feb. 19, 2011 (48-46) 48 vs. Duke, March 8, 2002 (48-60) in Charlotte

50 at Duke, March 6, 2010 (50-82) 50 vs. Princeton, Dec. 13, 1997 (50-42)

* 45-second clock from 1985-86 through 1992-93

** 35-second clock from 1993-94 through present

FEWEST POINTS SCORED IN ACC ERA

(1953-54 to present) 20 vs. Duke, March 4, 1966 (20-21) in

Raleigh

39 at NC State, Dec. 28, 1957 (39-30) 40 at Duke, Feb. 24, 1979 (40-47) 44 vs. Villanova, March 24, 1985 (44-56) in Birmingham, Ala.

44 vs. Wake Forest, Jan. 8, 1958 (44-34)

44 at NC State, Dec. 28, 1954 (44-47)

MOST POINTS, BOTH TEAMS

233 vs. Wake Forest, Dec. 20, 2003

(114-119, 3OT)

231 vs. Kentucky, Dec. 27, 1989 (121-

110) in Louisville, Ky. 220 vs. Loyola Marymount, March 19, 1988 (123-97) in Salt Lake City, Utah

219 at Tulane, Feb. 14, 1976 (113-106) 218 vs. VMI, Dec. 17, 1994 (129-89)

FEWEST POINTS, BOTH TEAMS

24 vs. Elon, Jan. 11, 1915 (15-9) 25 at NC State, Feb. 18, 1926 (8-17)

29 vs. Davidson, Feb. 24, 1930 (19-10)

32 vs. Durham YMCA, Dec. 15, 1915 (18-14) 32 at NC State, Feb. 12, 1927 (19-13)

FEWEST POINTS, BOTH TEAMS IN SHOT CLOCK ERA

89 at NC State, Feb. 12, 1997 (45-44)

92 vs. Wake Forest, Jan. 23, 1999 (52-40)

92 vs. Princeton, Dec. 13, 1997 (50-42)

94 vs. Boston College, Feb. 19, 2011 (48-46)

101 vs. Purdue, Nov. 25, 1998 (54-47) in New York, N.Y. 101 at Clemson, Feb. 14, 1996 (53-48)

* 45-second clock from 1985-86 through 1992-93

** 35-second clock from 1993-94 through present

MOST FIELD GOALS MADE

57 vs. Manhattan, Dec. 27, 1985 (57 of 78) in Miami, Fla.

56 vs. Dartmouth, Dec. 5, 1972 (56 of 93) in Greensboro

53 vs. VMI, Dec. 17, 1994 (53 of 80) 52 vs. Rice, Dec. 12, 1971 (52 of 76)

52 vs. Richmond, Dec. 8, 1965 (52 of 83)

FEWEST FIELD GOALS MADE (SINCE 1954)

7 vs. Duke, March 4, 1966 (7 of 15) in Raleigh

10 at NC State, Dec. 28, 1957 (10 of 22)

12 at Georgia Tech, Feb. 11, 1980 (12 of 32) 15 vs. Duke, March 8, 2002 (15 of 29) in Charlotte

15 at South Carolina, Feb. 20, 1971 (15 of 41)

MOST FIELD GOAL ATTEMPTS

102 vs. Clemson, Dec. 4, 1954 (38 of 102)

99 vs. Virginia, Feb. 6, 1968 (51 of 99) 97 at South Carolina, Feb. 1, 1958 (44 of 97)

95 at Tulane, Feb. 14, 1976 (43 of 95)

94 vs. Georgia Tech, Feb. 9, 1973 (46 of 94) in Charlotte

94 vs. Georgia, Dec. 18, 1963 (41 of 94)

HIGHEST FIELD GOAL PERCENTAGE

.790 vs. Loyola Marymount, March 19, 1988 (49 of 62)

in Salt Lake City, Utah .767 at Virginia, Jan. 7, 1978 (33 of 43)

.754 vs. Old Dominion, Dec. 1, 1992 (43 of 57) .750 vs. Dartmouth, Dec. 21, 1983 (45 of 60)

.736 vs. Wake Forest, Feb. 8 1986 (39 of 53)

BEST FIELD GOAL PERCENTAGE IN A HALF

.941 at Virginia, Jan. 7, 1978 (16 of 17, 2nd half) (NCAA Record)

LOWEST FIELD GOAL PERCENTAGE

(UNDER 30 PERCENT) .253 vs. Wake Forest, March 2, 1956 (19 of 75) in Raleigh

.253 at Alabama, Jan. 4, 1955 (19 of 75) .257 at NC State, Dec. 31, 1955 (19 of 74)

.276 at Georgia Tech, Jan. 16, 2011 (16 of 58)

.282 vs. Houston, March 25, 1967 (24 of 85) in Louisville, Ky.

.290 vs. Maryland, Dec. 18, 1954 (18 of 62) .291 vs. Duke, Feb. 4, 1955 (16 of 55)

.292 vs. Duke, March 11, 2001 (19 of 65) in Atlanta, Ga.

.295 at NC State, Feb. 22, 1964 (18 of 61)

.296 at Florida, Dec. 21, 1964 (21 of 71)

.297 at Duke, Feb. 28, 1958 (19 of 64)

MOST FREE THROWS MADE

43 at NC State, Jan. 15, 1957 (43 of 51)

43 vs. South Carolina, Dec. 5, 1959 (43 of 53)

41 vs. Clemson, Jan. 28, 1998 (41 of 59) 37 vs. Clemson, March 11, 2005 (37 of 47)

in Washington, D.C.

37 vs. Louisville, Dec. 17, 1998 (37 of 54)

37 at Nevada, Dec. 30, 1987 (37 of 47)

37 vs. Syracuse, Jan. 8, 1983 (37 of 48) in Charlotte

37 at NC State, Feb. 24, 1976 (37 of 46)

37 at NC State, Feb. 18, 1958 (37 of 46)

MOST FREE THROW ATTEMPTS

59 at Clemson, Jan. 14, 1956 (33 of 59)

59 vs. Clemson, Jan. 28, 1998 (41 of 59)

54 vs. Louisville, Dec. 17, 1998 (37 of 54)

54 at Duke, March 1, 1957 (36 of 54) 53 vs. South Carolina, Dec. 5, 1959 (43 of 53)

FEWEST FREE THROWS MADE

2 vs. Clemson, March 2, 2004 (2 of 4)

2 at Wake Forest, Jan. 23, 1999 (2 of 6) 2 vs. Utah, March 28, 1998 (2 of 7) in San Antonio, Texas

2 vs. Duke, Jan. 17, 1990 (2 of 12) 2 vs. NC State, March 8, 1987 (2 of 4) in Landover, Md.

FEWEST FREE THROW ATTEMPTS

4 vs. George Mason, March 19, 2006 (4 of 4)

in Dayton, Ohio 4 vs. Clemson, March 2, 2004 (2 of 4)

4 vs. NC State, March 8, 1987 (2 of 4) in Landover, Md.

5 at Maryland, Jan. 14, 1986 (5 of 5) 5 at Virginia, Feb. 3, 1982 (4 of 5)

HIGHEST FREE THROW PERCENTAGE

(95 PERCENT OR BETTER, MIN. 10 ATT.)

1.000 at Duke, March 5, 1994 (16 of 16) 1.000 at LSU, Feb. 10, 1985 (13 of 13)

1.000 at Georgia Tech, Jan. 29, 2000 (12 of 12)

1.000 vs. Wake Forest, Feb. 24, 1998 (12 of 12) 1.000 at Georgia Tech, March 10, 1985 (12 of 12)

1.000 vs. Maryland, Feb. 19, 1984 (12 of 12) 1.000 vs. Rutgers, Dec. 22, 1980 (11 of 11) in Charlotte

.964 vs. Niagara, Dec. 30, 1978 (27 of 28)

in Rochester, NY. .958 vs. NC State, March 11, 2007 (23 of 24)

in Tampa, Fla.

.950 vs. Maryland, Feb. 10, 2001 (19 of 20)

.950 vs. Florida State, Feb. 17, 1973 (19 of 20) in New York, N.Y.

LOWEST FREE THROW PERCENTAGE (MIN. 10 ATTEMPTS)

.167 vs. Duke, Jan. 17, 1990 (2 of 12) .300 vs. South Florida, Dec. 3, 1979 (3 of 10)

in St. Petersburg, Fla.

.316 at Virginia, Feb. 24, 1964 (6 of 19) .364 at Virginia, Feb. 25, 2001 (4 of 11)

.364 vs. Duke, Dec. 2, 1978 (4 of 11) in Greensboro

THREE-POINT FIELD GOALS

1982-83 distance 17 feet, 9 inches 1986-87 through 2007-08 distance 19 feet, 9 inches 2008-09 to present distance 20 feet, 9 inches

MOST THREE-POINT FIELD GOALS MADE


17 vs. Florida State, Jan. 25, 1995 (17 of 25)

16 at Maryland, Feb. 3, 2009 (16 of 25)

16 vs. North Carolina A & T, Dec. 27, 2001 (16 of 33)

15 vs. Mississippi State, Nov. 19, 2012 (15 of 32) in Maui 14 on seven occasions, most recently vs. UNC Asheville, Nov. 30, 2008 (14 of 27)

TEAM RECORDS: SINGLE-GAME



Rasheed Wallace (right) and UNC scored a school-record 129 points vs. VMI on December 17, 1994.



Danny Green helped UNC block 15 shots in a win at Duke on March 8, 2008.

FEWEST THREE-POINT FIELD GOALS MADE

0 vs. Princeton, Dec. 13, 1997 (0 for 4) 0 vs. Alabama, March 21, 1992 (0 for 6) in Cincinnati, Ohio 0 at Duke, Jan. 18, 1989 (0 for 2) 0 at NC State, Jan. 24, 1988 (0 for 2) 0 vs. Fordham, Jan. 6, 1988 (0 for 1) in Greensboro 1 on numerous occasions (most attempts with one made three-pointer is 16 vs. LSU on Dec. 18, 1996, in Greenboro)

MOST THREE-POINT ATTEMPTS

35 vs. Davidson, Jan. 8, 2003 (13 of 35) 34 at Clemson, Feb. 15, 2003 (12 of 34) 34 vs. Wake Forest, Feb. 2, 2003 (10 of 34) 34 vs. Hampton, Nov. 16, 2001 (6 of 34) 33 vs. N.C. A&T, Dec. 27, 2001 (16 of 33)

FEWEST THREE-POINT ATTEMPTS

1 vs. Fordham, Jan. 6, 1988 (0 for 1) in Greensboro 2 at Duke, Jan. 18, 1989 (0 for 2) 2 at NC State, Jan. 24, 1988 (0 for 2) 3 vs. Duke, Feb. 5, 1998 (2 for 3) 3 at Duke, March 4, 1990 (1 for 3) 4 on seven occasions

HIGHEST THREE-POINT PERCENTAGE (min. 5 three-pointers made)

.889 vs. Stetson, Dec. 3, 1986 (8 of 9) .875 vs. Texas, Dec. 5, 1992 (7 of 8) in Charlotte .857 at Virginia, Jan. 14, 1987 (6 of 7) .833 vs. NC State, Jan. 5, 1994 (5 of 6) .800 at Duke, March 5, 1983 (12 of 15)

HIGHEST THREE-POINT PERCENTAGE (min. 10 three-pointers made)

.706 vs. Hofstra, Nov. 18, 2010 (12 of 17) in San Juan, P.R. .688 at Appalachian State, Nov. 17, 2000 (11 of 16) .680 vs. Florida State, Jan. 25, 1995 (17 of 25) .667 at Old Dominion, Dec. 29, 1994 (10 of 15) .667 vs. Clemson, Feb. 21, 1987 (12 of 18)

HIGHEST THREE-POINT PERCENTAGE (min. 10 three-point attempts) .800 at Duke, March 5, 1983 (12 of 15)

.706 vs. Hofstra, Nov. 18, 2010 (12 of 17) in San Juan, P.R. .700 vs. Maryland, Feb. 10, 2001 (7 of 10) .700 vs. Oklahoma, March 17, 1990 (7 of 10) in Austin, Texas .692 at Alabama, Nov. 30, 1989 (9 of 13)

HIGHEST THREE-POINT PERCENTAGE (min. 20 three-point attempts)

.680 vs. Florida State, Jan. 25, 1995 (17 of 25) .640 vs. Maryland, Feb. 3, 2009 (16 of 25) .619 at Florida State, Jan. 22, 2006 (13 of 21) .609 at Virginia, Jan. 29, 2005 (14 of 23) .585 vs. Clemson, March 11, 1983 (14 of 24) in Atlanta, Ga.

LOWEST THREE-POINT PERCENTAGE (min. 10 three-point attempts)

.063 vs. LSU, Dec. 18, 1996 (1 for 16) in Greensbord .071 vs. Duke, March 9, 2013 (1 for 14) .083 vs. Gardner-Webb, Nov. 9, 2012 (1 for 12) .083 vs. Wake Forest, March 10, 2000 (1 for 12) in Charlotte

.091 vs. Kentucky, Dec. 4, 2010 (1 for 11) .091 vs. Duke, March 6, 2005 (1 for 11) .091 vs. Notre Dame, Feb. 23, 1993 (1 for 11)

MOST REBOUNDS

78 vs. Furman, Dec. 4, 1956 72 vs. Nicholls, Dec. 19, 2011 72 vs. Clemson, Dec. 4, 1954 69 vs. Tulane, Dec. 9, 1966 68 at VMI, Dec. 15, 1996 68 vs. LSU, Jan. 3, 1956 68 vs. Georgia Tech, Dec. 9, 1955 in Charlotte

MOST OFFENSIVE REBOUNDS (STATISTIC FIRST KEPT IN 1986-87)

32 at Pittsburgh, Dec. 20, 1993 31 vs. Nicholls, Dec. 19, 2011 30 vs. Mississippi Valley State, Nov. 20, 2011 28 vs. Boston College, Jan. 4, 2009 28 vs. LSU, Dec. 19, 1996 in Greensboro

MOST DEFENSIVE REBOUNDS (STATISTIC FIRST KEPT IN 1986-87)

47 vs. Loyola Marymount, March 19, 1988 in Salt Lake City, Utah 42 vs. Long Island, March 25, 2011 in Newark, N.J. 42 vs. Oregon, Nov. 25, 2008 in Maui 42 vs. Navy, March 15, 1998 in Hartford, Conn 42 at VMI, Dec. 15, 1996

MOST ASSISTS

41 vs. Manhattan, Dec. 27, 1985 in Miami, Fla. (Tied NCAA Record) 41 vs. Rice, Dec. 2, 1971 40 at East Tennessee State, Dec. 20, 1975 40 vs. Dartmouth, Dec. 5, 1972 in Greensboro 39 vs. Howard, Nov. 29, 1975

MOST TURNOVERS

36 vs. Drake, March 22, 1969, in Louisville, Ky. 34 at NC State, Feb. 15, 1966 29 vs. Miami, Dec. 4, 2000 29 vs. Temple, Feb. 21, 1988 28 vs. Kentucky, Dec. 10, 1990 28 vs. Connecticut, Dec. 6, 1990 28 vs. South Carolina, Nov. 30, 1990 in Charlotte 28 at Hawaii-Loa, Nov. 29, 1986

FEWEST TURNOVERS

2 vs. Fairfield, March 13, 1997 in Winston-Salem 3 vs. Virginia, March 7, 1982 in Greensboro 5 vs. Wake Forest, Jan. 30, 1994 5 vs. NC State, March 12, 1983

MOST BLOCKED SHOTS

18 vs. Stanford, Dec. 20, 1985 (ACC Record) 15 at Duke, March 8, 2008 14 vs. VMI, Dec. 17, 1994 14 vs. Virginia, Feb. 19, 1994 14 vs. NC State, Jan. 5, 1994

MOST STEALS

23 at Tulane, Feb. 14, 1976 21 vs. The Citadel, Nov. 24, 1991 21 vs. Clemson, Jan. 5, 1977 in Greensboro 20 vs. UNC Asheville, Dec. 28, 2005 20 vs. Marshall, Jan. 2, 1994 20 vs. Manhattan, Dec. 27, 1985 in Miami, Fla. 20 vs. Dartmouth, Dec. 21, 1983 20 vs. Oregon State, Nov. 28, 1971 in Charlotte

MOST PERSONAL FOULS

38 vs. NC State, Jan. 19, 1954 36 vs. Texas A&M, March 9, 1980 in Denton, Texas 34 at Maryland, Feb. 17, 1971 33 vs. Maryland, March 8, 1958 in Raleigh 32 at Hawaii. Nov. 28, 1986

FEWEST PERSONAL FOULS

5 vs. Princeton, Dec. 22, 1996 6 vs. UNC Asheville, Dec. 28, 1995 6 vs. NC State, Jan. 4, 1974 in Greensboro 7 vs. Kent State, Jan. 2, 2008 7 at Virginia, Feb. 11, 1998 7 vs. Stetson, Dec. 3, 1987 7 vs. Manhattan, Dec. 27, 1985 in Miami, Fla.

MOST OVERTIMES 4 at Tulane, Feb. 14, 1976 (W, 113-106) ties ACC record 3 vs. Wake Forest, Dec. 20, 2003 (L, 114-119) 3 vs. Tulane, Nov. 30, 1982 (W, 70-68) 3 at Duke, March 2, 1968 (L, 86-87) 3 vs. Kansas, March 23, 1957 (W, 54-53) in Kansas City, Mo. 3 vs. Michigan State, March 22, 1957 (W, 74-70) in Kansas City. Mo



Lennie Rosenbluth (center) tallied five 40-point scoring games in his



	MOST 40-POINT GAMES, CAREER
5	Lennie Rosenbluth
3	Charles Scott
2	Bob Lewis
2	Billy Cunningham
1	Harrison Barnes, Tyler Hansbough, Shammond Williams,
	Kenny Smith, George Glamack

MOST CONSECUTIVE 40-POINT GAMES

Lennie Rosenbluth (40 at Duke, March 1, 1957; 45 vs. Clemson, March 7, 1957 in Raleigh)

> York Larese in 1960-61 Lennie Rosenbluth, 1956 -57

	MOST CONSECUTIVE 30-POINT GAMES
5	Bob Lewis (34 vs. William and Mary, Dec. 4, 1965; 30 at Ohio State, Dec.
	6, 1965; 43 vs. Richmond, Dec. 8, 1965; 33 at Vanderbilt, Dec. 11, 1965; 49
	vs. Florida State, Dec. 16, 1965)
4	Charles Scott, 1969-70
3	Lennie Rosenbluth, 1956-57 (twice)
2	Antawn Jamison, 1997-98
2	Hubert Davis, 1991-92
4 3 2 2 2 2 2 2 2 2 2	Brad Daugherty, 1985-86
2	Phil Ford, 1977-78
2	Dennis Wuycik, 1970-71
2	Charles Scott, 1969-70
2	Larry Miller, 1966-67 (twice)
2	Bob Lewis, 1965-66 (twice)
2	Billy Cunningham in 1964-65 (twice)



Michael Jordan scored 721 points during the 1982-83 season.

TWO TAR HEELS SCORING 30 POINTS IN SAME GAME

Feb. 8, 1998 at Georgia Tech (Shammond Williams 42, Antawn Jamison 31)
Dec. 8, 1965 vs. Richmond (Bob Lewis 43, Larry Miller 32)
Dec. 6, 1965 at Ohio State (Larry Miller 33, Bob Lewis 30)
Feb. 9, 1965 vs. Wake Forest (Billy Cunningham 35, Bob Lewis 35)
Jan. 16, 1965 at Virginia (Bob Lewis 35, Billy Cunningham 33)
Dec. 14, 1964 vs. Vanderbilt in Greensboro (Bob Lewis 31, Billy Cunningham 30)
Jan. 11, 1955 vs. Virginia (Lennie Rosenbluth 32, Tony Radovich 30)

MOST 20-POINT GAMES, CAREER

78	Tyler Hansbrough, 2005-09 (ACC record)
63	Lennie Rosenbluth, 1954-57
60	Larry Miller, 1965-68
57	Phil Ford, 1974-78
50	Charles Scott, 1967-70
50	Billy Cunningham 1962-65

	MUST CONSECUTIVE 20-POINT GAMES
20	Lennie Rosenbluth in 1956-57
13	Charles Scott in 1969-70
13	Lennie Rosenbluth in 1955-56
12	Bob Lewis in 1965-66
10	Larry Miller in 1966-67

MOST POINTS SCORED — ACC REGULAR-SEASON GAME

45 Lennie Rosenbluth at Clemson, Jan. 14, 1956

${\color{red}{\mathsf{MOST}}}\ {\color{blue}{\mathsf{POINTS}}}\ {\color{blue}{\mathsf{SCORED}}}\ -\ {\color{blue}{\mathsf{ACC}}}\ {\color{blue}{\mathsf{TOURNAMENT}}}\ {\color{blue}{\mathsf{GAME}}}$

Lennie Rosenbluth vs. Clemson, quarterfinal, March 7, 1957, in Raleigh (ACC Record)

${\color{red}{\mathsf{MOST}}}\ {\color{blue}{\mathsf{POINTS}}}\ {\color{blue}{\mathsf{SCORED}}}\ -\ {\color{blue}{\mathsf{ACC}}}\ {\color{blue}{\mathsf{CHAMPIONSHIP}}}\ {\color{blue}{\mathsf{GAME}}}$

40 Charles Scott vs. Duke, March 8, 1969, in Charlotte (ACC Record)

${f MOST}$ POINTS SCORED — NCAA TOURNAMENT CAREER

325 Tyler Hansbrough, 2005-09 (17 games)

MOST POINTS SCORED — NCAA TOURNAMENT

39	Al Wood vs. Vilginia, March 26, 1961, NCAA semilina
	in Philadelphia
39	Lennie Rosenbluth vs. Canisius, March 15, 1957,
	East Regional semifinal in Philadelphia

MOST POINTS SCORED — NCAA CHAMPIONSHIP GAME

28 James Worthy vs. Georgetown, March 29, 1982, in New Orleans

MOST POINTS SCORED — SMITH CENTER GAME

40 Tyler Hansbrough vs. Georgia Tech, Feb. 15, 2006

MOST POINTS SCORED — BY A FRESHMAN

40^	Harrison Barnes vs. Clemson, March 12, 2011 in Greensboro
40^	Tyler Hansbrough vs. Georgia Tech, Feb. 15, 2006
31	Antawn Jamison at Maryland, Jan. 6, 1996
31	J.R. Reid vs. Notre Dame, March 19, 1987, in East Rutherford, N.J.
31	J.R. Reid vs. NC State, Jan. 18, 1987
31	Mike O'Koren vs. UNLV, March 26, 1977, in Atlanta, Ga.
31	Walter Davis vs. Duke March 2, 1974

[^] denotes ACC freshman record

45

23.1 22.7 22.6 22.4

22.3

22.2

21.9 21.4

21.3 21.0 20.9

20.9

20.8

20.7

20.6

Billy Cunningham, 1962-63 Tyler Hansbrough, 2007-08 Larry Miller, 1967-68

Charles Scott, 1968-69 Antawn Jamison, 1997-98

Larry Miller, 1966-67

Hubert Davis, 1991-92

Pete Brennan, 1957-58 Bob Lewis, 1964-65

Joseph Forte, 2000-01

Tyler Hansbrough, 2008-09

George Glamack, 1940-41

Larry Miller, 1965-66

Phil Ford, 1977-78



Tyler Hansbrough is the leading scorer in Carolina and ACC history and led Carolina to the 2009 NCAA championship.



The 2011-12 Tar Heels featured 1,000-point scorers Tyler Zeller, Harrison Barnes and John Henson.

and led Carolina to the 2009 NCAA championship.		
	SEASON	ı
	MOST POINTS SCORED – SEA	SON (600 OR MORE)
895	Lennie Rosenbluth, 1956-57	
882	Tyler Hansbrough, 2007-08	1 A A A A
822	Antawn Jamison, 1997-98	The XX
740	Bob Lewis, 1965-66	R 808
731	Charles Scott, 1969-70	M W
721	Michael Jordan, 1982-83	MAX.
717	Larry Miller, 1967-68	
714	Charles Scott, 1968-69	
707	Hubert Davis, 1991-92	
704	Tyler Hansbrough, 2008-09	
700	Larry Miller, 1966-67	Minn
699	Tyler Hansbrough, 2006-07	33
690	Joseph Forte, 2000-01	CAROLU
687	Brad Daugherty, 1985-86	
669	Al Wood, 1980-81	
668	Antawn Jamison, 1996-97	
652	Jerry Stackhouse, 1994-95	
648	Harrison Barnes, 2011-12	S A PRO
647	Sean May, 2004-05	E S
647	Wayne Ellington, 2007-08	
637	Shammond Williams, 1997-98	Antawn Jamison, 1995-98
625	Phil Ford, 1977-78	
623	Brad Daugherty, 1984-85	
623	Billy Cunningham, 1963-64	
621	Tyler Zeller, 2011-12 Phil Ford, 1976-77	
617 614	Lennie Rosenbluth, 1955-56	
609		
607	Billy Cunningham, 1964-65 Michael Jordan, 1983-84	
604	Robert McAdoo, 1971-72	
602	Wayne Ellington, 2008-09	
600	Joseph Forte, 1999-00	
600	Eric Montross, 1992-93	
000	Enc Work 033, 1332 30	
	HIGHEST SCORING AVERAGE	(20.0 points or more)
28.0	Lennie Rosenbluth, 1956-57	(Lete period of mere)
27.4	Bob Lewis, 1965-66	
27.1	Charles Scott, 1969-70	
26.7	Lennie Rosenbluth, 1955-56	
26.0	Billy Cunningham, 1963-64	
25.5	Lennie Rosenbluth, 1954-55	
25.4	Billy Cunningham, 1964-65	
23.1	York Larese, 1960-61	
22.7	Pilly Cuppingham, 1062-62	

Harris	on Barnes and John Henson.
20.4	Doug Moe, 1960-61
20.2	Brad Daugherty, 1985-86
20.0	Rashad McCants, 2003-04
20.0	Michael Jordan, 1982-83
	MOST POINTS IN A SEASON (by class)
Senior	895 by Lennie Rosenbluth, 1956-57
Junior	882 by Tyler Hansbrough, 2007-08
Sophor	nore 721 by Michael Jordan, 1982-83
Freshm	600 by Joseph Forte, 1999-00
	HIGHEST SCORING AVERAGE IN A SEASON (by class)
Senior	28.0 by Lennie Rosenbluth, 1956-57
Junior	27.4 by Bob Lewis, 1965-66
Sophor	
Freshm	nan 18.9 by Tyler Hansbrough, 2005-06
	MOST POINTS BY TWO PLAYERS (same season)
1,529	Tyler Hansbrough (882) and Wayne Ellington (647), 2007-08
1,459	Antawn Jamison (822) and Shammond Williams (637), 1997-98
1,414	Antawn Jamison (822) and Vince Carter (592), 1997-98
1,366	Lennie Rosenbluth (895) and Pete Brennan (471), 1956-57
1,314	Michael Jordan (721) and Sam Perkins (593), 1982-83
	MOST POINTS BY THREE PLAYERS (same season)
2,051	Antawn Jamison (822), Shammond Williams (637) and Vince
2,001	Carter (592), 1997-98
1,976	Tyler Hansbrough (882), Wayne Ellington (647) and Danny Green
1,970	(447), 2007-08
1,887	Tyler Hansbrough (704), Wayne Ellington (602), Ty Lawson (581),
1,007	2008-09
1.777	Lennie Rosenbluth (895), Pete Brennan (471) and Tommy Kearns
1,777	(411), 1956-57
1,768	Larry Miller (717), Charles Scott (562) and Rusty Clark (489),
1,700	1967-68
	1907-00
	HIGHEST AVERAGE BY TWO PLAYERS (same season)
48.3	Bob Lewis (27.4) and Larry Miller (20.9), 1965-66
46.4	Billy Cunningham (25.4) and Bob Lewis (21.0), 1964-65
43.5	York Larese (23.1) and Doug Moe (20.4), 1960-61
42.7	Lennie Rosenbluth (28.0) and Pete Brennan (14.7), 1956-57
41.1	Charles Scott (27.1) and Dennis Wuycik (14.0), 1969-70
41.1	Chanes Scott (27.1) and Dennis Wuydik (14.0), 1909-70
F0.4	HIGHEST AVERAGE BY THREE PLAYERS (same season)
58.1	Bob Lewis (27.4), Larry Miller (20.9), Tom Gauntlett (9.8), 1965-66
55.8	Larry Miller (22.4), Charles Scott (17.6), Rusty Clark (15.8), 1967-68
55.5	Lennie Rosenbluth (28.0), Pete Brennan (14.7), Tommy Kearns
	(12.8) 1956-57

Billy Cunningham (25.4), Bob Lewis (21.0), Ray Respess (8.7), 1964-65

York Larese (23.1), Doug Moe (20.4), Jim Hudock (11.6), 1960-61

SIX PLAYERS IN DOUBLE FIGURES (same season)

55.1



Billy Cunningham (left, 1,709 career points) and Bobby Lewis (1,836) outside Carmichael Auditorium during the arena's construction.

1994-95	Jerry Stackhouse (19.2), Rasheed Wallace (16.6), Donald Williams (15.5), Jeff McInnis (12.4) and Dante Calabria (10.5)
1986-87	Kenny Smith (16.9), Joe Wolf (15.2), J.R. Reid (14.7), Jeff Lebo
	(13.5) and Dave Popson (10.0)
1971-72	Robert McAdoo (19.5), Dennis Wuycik (18.0), George Karl
	(11.0), Bill Chamberlain (10.9) and Bobby Jones (10.2)
1958-59	York Larese (15.1), Lee Shaffer (13.2), Doug Moe (12.6),
	Harvey Salz (11.9) and Dick Kepley (10.6)

CAREER

MOST POINTS SCORED (1,000 points or more)

	MOST POINTS SCORED (1,000 points or more)
	Name, Years
2,872	Tyler Hansbrough, 2005-09 (ACC record)
2,290	Phil Ford, 1974-78
2,145	Sam Perkins, 1980-84
2,045	Lennie Rosenbluth, 1954-57
2,015	Al Wood, 1977-81
2,007	Charles Scott, 1967-70
1,982	Larry Miller, 1965-68
1,974	Antawn Jamison, 1995-98
1,912	Brad Daugherty, 1982-86
1,863	Walter Davis, 1973-77
1,836	Bob Lewis, 1964-67
1,788	Michael Jordan, 1981-84
1,765	Mike O'Koren, 1976-80
1,747	George Lynch, 1989-93
1,721	Rashad McCants, 2002-05
1,709	Billy Cunningham, 1962-65
1,703	Rick Fox, 1987-91
1,694	Wayne Ellington, 2006-09
1,636	Kenny Smith, 1983-87
1,627	Eric Montross, 1990-94
1,626	Jawad Williams, 2001-05
1,615	Hubert Davis, 1988-92
1,611	Mitch Kupchak, 1972-76
1,567	Jeff Lebo, 1985-89
1,552	J.R. Reid, 1986-89
1,508	Scott Williams, 1986-90
1,501	Tyler Zeller, 2008-12
1,492	Donald Williams, 1991-95
1,469	Dennis Wuycik, 1969-72
1,447	Jason Capel, 1998-2002
1,445	Shammond Williams, 1994-98
1,414	Deon Thompson, 2006-10
1,411	Brendan Haywood, 1998-2001
1,392	Kris Lang, 1998-2002
1,375	Ty Lawson, 2006-09
1,368	Danny Green, 2005-09
1,339	Rusty Clark, 1966-69
1,334	Pete Brennan, 1955-58
1,322	Al Lifson, 1952-55
1,296	Kevin Madden, 1985-90
1,293	George Karl, 1970-73
1,290	Joseph Forte, 1999-01
1,287	York Larese, 1958-61
1,267	Vince Carter, 1995-98
1,264	Bobby Jones, 1971-74

1,261	Ed Cota, 1996-2000
1,260	Raymond Felton, 2002-05
1,254	Ademola Okulaja, 1995-99
1,231	Joe Wolf, 1983-87
1,228	Harrison Barnes, 2010-12
1,219	James Worthy, 1979-82
1,213	Sean May, 2002-05
1,191	George Glamack, 1938-41
1,187	Jerry Vayda, 1952-56
1,165	Matt Doherty, 1980-84
1,150	Pete Chilcutt, 1987-91
1,128	Jeff McInnis, 1993-96
1,124	John Henson, 2009-12
1,113	Brian Reese, 1990-94
1,098	Dante Calabria, 1992-96
1,080	Jerry Stackhouse, 1993-95
1,069	Bill Bunting, 1966-69
1,053	Lee Shaffer, 1957-60
1,024	Cartwright Carmichael, 1920-24
1,019	Lee Dedmon, 1968-71
1,018	Vince Grimaldi, 1950-53
1,018	John "Hook" Dillon, 1944-48
1,007	Tommy LaGarde, 1973-77

MOST POINTS SCORED BY YEARS PLAYED

Four-year career: 2,872 by Tyler Hansbrough, 2005-09
Three-year career: 2,045 by Lennie Rosenbluth, 1954-57
Two-year career: 1,290 by Joseph Forte, 1999-2001

HIGHEST SCORING AVERAGE, CAREER (15.0 or higher)

26.9	Lennie Rosenbluth, 1954-57
24.8	Billy Cunningham, 1962-65
22.1	Charles Scott, 1967-70
22.1	Bob Lewis, 1964-67
21.8	Larry Miller, 1965-68
20.2	Tyler Hansbrough, 2005-09
19.5	Robert McAdoo, 1971-72
19.0	Antawn Jamison, 1995-98
18.7	Phil Ford, 1974-78
18.6	Joseph Forte, 1999-2001
17.9	York Larese, 1958-61
17.7	Michael Jordan, 1981-84
17.6	Rashad McCants, 2002-05
16.9	Dennis Wuycik, 1969-72
16.8	George Glamack, 1938-41
16.5	Doug Moe, 1958-61
16.4	Pete Brennan, 1955-58
16.4	Harrison Barnes, 2010-12
16.2	J.R. Reid, 1986-89
16.0	Al Wood, 1977-81
15.9	Sam Perkins, 1980-84
15.8	Sean May, 2002-05
15.7	Walter Davis, 1973-77
15.7	Jerry Stackhouse, 1993-95
15.1	Mike O'Koren, 1976-80

HIGHEST SCORING AVERAGE BY YEARS PLAYED

Four-year career: 20.2 by Tyler Hansbrough, 2005-09
Three-year career: 26.9 by Lennie Rosenbluth, 1954-57
Two-year career: 18.6 by Joseph Forte, 1999-2001
One-year career: 19.5 by Robert McAdoo, 1971-72

MISCELLANEOUS

	MOST GAMES SCORING IN DOUBLE FIGURES (in a season)
39	Tyler Hansbrough, 2007-08
	,
36	Antawn Jamison, 1997-98
36	Eric Montross, 1992-93
30	
30	
30	MOST GAMES SCORING IN DOUBLE FIGURES (in a career)
133	
	MOST GAMES SCORING IN DOUBLE FIGURES (in a career)
133	MOST GAMES SCORING IN DOUBLE FIGURES (in a career) Tyler Hansbrough, 2005-09 (ACC record)
133 118	MOST GAMES SCORING IN DOUBLE FIGURES (in a career) Tyler Hansbrough, 2005-09 (ACC record) Sam Perkins, 1980-84
133 118 112	MOST GAMES SCORING IN DOUBLE FIGURES (in a career) Tyler Hansbrough, 2005-09 (ACC record) Sam Perkins, 1980-84 Phil Ford, 1974-78

	MOST CONSECUTIVE GAMES IN DOUBLE FIGURES
64	Larry Miller (all 32 games in both 1966-67 and 1967-68)
55 52 43 40 40	Tyler Hansbrough
52	Charles Scott
43	Al Wood
40	Bob Lewis
40	Billy Cunningham

MOST POINTS IN A SEASON BY A FRESHMAN

600	Joseph Forte, 1999-2000
594	Rashad McCants, 2002-03
587	Tyler Hansbrough, 2005-06
580	Harrison Barnes, 2010-11
550	Sam Perkins, 1980-81

HIGHEST SCORING AVERAGE AS A FRESHMAN

	IIIOIIIOI OOOMINO ATEMAGE AG ATMEGIMIAN
18.9	Tyler Hansbrough, 2005-06
17.0	Rashad McCants, 2002-03
16.7	Joseph Forte, 1999-2000
16.4	Phil Ford, 1974-75
15.7	Harrison Barnes, 2010-11

MOST POINTS IN FIRST GAME AS A FRESHMAN

28 Rashad McCants vs. Penn State in Preseason NIT, Nov. 18, 2002, in Chapel Hill

MOST DOUBLE-FIGURE GAMES TO START A FRESHMAN SEASON

Rashad McCants, 2002-03

Mitch Kupchak, 1974-75 Billy Cunningham, 1962-63 Doug Moe, 1960-61

DOUBLE-DOUBLES

	MOST DOUBLE-DOUBLES, POINTS & REBOUNDS, CAREER
60	Billy Cunningham, 1962-65
51	Antawn Jamison, 1995-98
47	Tyler Hansbrough, 2005-09
47	Sam Perkins, 1980-84
44	Mitch Kupchak, 1972-76
	MOST DOUBLE-DOUBLES, POINTS & REBOUNDS, SEASON
22	Billy Cunningham, 1963-64
21	John Henson, 2010-11
21	Antawn Jamison, 1997-98
20	Mitch Kupchak, 1974-75

MOST CONSECUTIVE DOUBLE-DOUBLES,

POINTS & REBOUNDS	
40	Billy Cunningham, last 20 games in 1962-63
	and first 20 games in 1963-64 (NCAA record)
11	Doug Moe, 1960-61
11	Doug Moe, last two games in 1959-60, first nine games in 1960-61
10	Billy Cunningham, 1964-65
9	John Henson, 2010-11


MOST DOUBLE-DOUBLES, POINTS & ASSISTS, CAREER

15	Phil Ford, 1974-78
13	Ed Cota, 1996-2000
11	Raymond Felton, 2002-05
8	Kendall Marshall, 2010-12
8	Kenny Smith, 1983-87

	MOST DOUBLE-DOUBLES, POINTS & ASSISTS, SEASON
9	Phil Ford, 1975-76
6	Kendall Marshall, 2011-12
5	Raymond Felton, 2004-05
4	Raymond Felton, 2002-03
4	Ed Cota, 1999-2000
4	Jeff McInnis, 1995-96
4	Kenny Smith, 1986-87
4	Phil Ford, 1976-77

MOST CONSECUTIVE DOUBLE-DOUBLES, POINTS & ASSISTS

	I CINTIO & ACCIOTO
3	Kendall Marshall, 2011-12
2	Ty Lawson, 2007-08
2	Raymond Felton (twice in 2002-03, once in 2004-05)
2	Ed Cota, 1996-97
2	Jeff McInnis, 1995-96
2	Steve Bucknall, 1988-89
2	Phil Ford (three times in 1975-76)



POINT GUARD GREATS — Raymond Felton (left) and Phil Ford totaled 26 double-doubles (points & assists) between them.

AVERAGED A DOUBLE-DOUBLE - SINGLE-SEASON

John Henson	11.7 points & 10.1 rebounds, 2010-11
Tyler Hansbrough	22.6 points & 10.2 rebounds, 2007-08
Sean May	17.5 points & 10.7 rebounds, 2004-05
Antawn Jamison	22.2 points & 10.5 rebounds, 1997-98
Mitch Kupchak	17.6 points & 11.3 rebounds, 1975-76
Mitch Kupchak	18.5 points & 10.8 rebounds, 1974-75
Bobby Jones	15.0 points & 10.5 rebounds, 1972-73
Robert McAdoo	19.5 points & 10.1 rebounds, 1971-72
Rusty Clark	15.8 points & 11.0 rebounds, 1967-68
Rusty Clark	13.9 points & 10.3 rebounds, 1966-67
Larry Miller	20.9 points & 10.3 rebounds, 1965-66
Billy Cunningham	25.4 points & 14.3 rebounds, 1964-65
Billy Cunningham	26.0 points & 15.8 rebounds, 1963-64
Billy Cunningham	22.7 points & 16.1 rebounds, 1962-63
Jim Hudock	14.9 points & 10.1 rebounds, 1961-62
Doug Moe	20.4 points & 14.0 rebounds, 1960-61
Lee Shaffer	18.2 points & 11.2 rebounds, 1959-60
Doug Moe	16.8 points & 11.3 rebounds, 1959-60
Pete Brennan	21.3 points & 11.7 rebounds, 1957-58
Pete Brennan	14.7 points & 10.4 rebounds, 1956-57
Lennie Rosenbluth	26.7 points & 11.5 rebounds, 1955-56
Lennie Rosenbluth	25.5 points & 11.7 rebounds, 1954-55

AVERAGED A DOUBLE-DOUBLE - CAREER

	Sean May	15.8 points & 10.0 rebounds, 2002-05
	Robert McAdoo	19.5 points & 10.1 rebounds, 1971-72
	Rusty Clark	14.7 points & 10.2 rebounds, 1966-69
	Billy Cunningham	24.8 points & 15.4 rebounds, 1962-65
	Doug Moe	16.5 points & 10.6 rebounds, 1958-61
	Pete Brennan	16.4 points & 10.5 rebounds, 1955-58
	Lennie Rosenbluth	26.9 points & 10.4 rebounds, 1954-57



Mitch Kupchak had 20 double-doubles as a junior in 1974-75 and 44 in his career.

FIELD GOAL RECORDS

FIELD GOALS MADE

MOST FIELD GOALS MADE — GAME

- 21 Billy Cunningham vs. Tulane, Dec. 10, 1964
- 20 Lennie Rosenbluth vs. Furman, Dec. 4, 1956

MOST FIELD GOALS MADE $\,-\,$ ACC TOURNAMENT

19 Lennie Rosenbluth vs. Clemson, quarterfinal, March 7, 1957, in Raleigh (ACC Record)

MOST FIELD GOALS MADE $\,-\,$ NCAA TOURNAMENT

16 Charles Scott vs. Drake, NCAA 3rd place, March 22, 1969, in Louisville, Ky.

MOST FIELD GOALS MADE — SMITH CENTER GAME

16 Antawn Jamison vs. Maryland, Feb. 14, 1998

MOST FIELD GOALS MADE — SEASON

- 316 Antawn Jamison, 1997-98 305 Lennie Rosenbluth, 1956-57
- 290 Charles Scott, 1968-69
- 289 Tyler Hansbrough, 2007-08
- 284 Brad Daugherty, 1985-86
- 282 Michael Jordan, 1982-83281 Charles Scott, 1969-70
- 278 Larry Miller, 1966-67
- 274 Al Wood, 1980-81
- 270 Antawn Jamison, 1996-97

MOST FIELD GOALS MADE — CAREER

	MOST FIELD GOALS MADE — CAREER
939	Tyler Hansbrough, 2005-2009
865	Phil Ford, 1974-78
825	Al Wood, 1977-81
805	Charles Scott, 1967-70
787	Antawn Jamison, 1995-98
786	Sam Perkins, 1980-84
765	Larry Miller, 1965-68
760	Brad Daugherty, 1982-86
754	Walter Davis, 1973-77
721	Lennie Rosenbluth, 1954-57

MOST CONSECUTIVE FIELD GOALS MADE

16 Brad Daugherty (first 16 att. in 1985–86 vs. UCLA and Iona)

MOST CONSECUTIVE FIELD GOALS MADE — GAME

- 13 Brad Daugherty vs. UCLA, Nov. 24, 1985
- 12 Scott Williams vs. Virginia, Jan. 13, 1990

FIELD GOALS ATTEMPTED

	MOST FIELD GOALS ATTEMPTED — SEASON
631	Lennie Rosenbluth, 1956-57
611	Charles Scott, 1969-70
577	Charles Scott, 1968-69
558	Joseph Forte, 2000-01
553	Larry Miller, 1966-67
546	Antawn Jamison, 1997-98
545	Larry Miller, 1967-68
535	Tyler Hansbrough, 2007-08
527	Michael Jordan, 1982-83
526	Billy Cunningham, 1963-64
	MOST FIELD GOALS ATTEMPTED CAPEED
	MOST FIELD GOALS ATTEMPTED — CAREER

	MOST FIELD GOALS ATTEMPTED — CAREER
1,752	Tyler Hansbrough, 2005-09
1,678	Charles Scott, 1967-70
1,640	Phil Ford, 1974-78
1,571	Lennie Rosenbluth, 1954-57
1,498	Larry Miller, 1965-68
1,474	Al Wood, 1977-81
1,420	Walter Davis, 1973-77
1,387	Billy Cunningham, 1962-65
1,369	George Lynch, 1989-93
1,364	Antawn Jamison, 1995-98
1.364	Sam Perkins, 1980-84



Charles Scott made 805 field goals in just three seasons.

FIELD GOAL PERCENTAGE

HIGHEST FIELD GOAL PERCENTAGE — GAME

*1.000	Brad Daugherty vs. UCLA, Nov. 24, 1985 (13 of 13)	
1.000	Scott Williams vs. Virginia, Jan. 13, 1990 (12 of 12)	
1.000	Jeff McInnis vs. Cincinnati, Dec. 3, 1994, in Charlotte (10 of 10)	
*ACC Re	cord, Most FGs Made in a Perfect Game	

HIGHEST FIELD GOAL PERCENTAGE — SEASON

.697	Brendan Haywood, 1999-2000 (191 of 274) (ACC record)
.668	Bobby Jones, 1971-72 (127 of 190)
.654	Rasheed Wallace, 1994-95 (238 of 364)
.648	Brendan Haywood, 1998-99 (160 of 247)
.648	Brad Daugherty, 1985-86 (284 of 438)
.646	Brandan Wright, 2006-07 (228 of 353) (ACC freshman record)
.643	Mike O'Koren, 1977-78 (173 of 269)
.626	Sam Perkins, 1980-81 (199 of 318)
.625	Brad Daugherty, 1984-85 (238 of 381)
.624	Antawn Jamison, 1995-96 (201 of 322)

HIGHEST FIELD GOAL PERCENTAGE — CAREER (min. 100 made and two seasons played)

(IIIIII: 100 Illaue allu two seasolis playeu)			
Name (Years Played)	Made	Att.	Pct.
Brendan Haywood (1997-01)	541	849	.637*
Rasheed Wallace (1993-95)	377	594	.635
Brad Daugherty (1982-86)	760	1,226	.620
Bobby Jones (1971-74)	522	859	.608
J.R. Reid (1986-89)	584	972	.601
Warren Martin (1981-86)	256	431	.594
Dennis Wuycik (1969-72)	519	880	.590
Mitch Kupchak (1972-76)	651	1,110	.589
Eric Montross (1990-94)	626	1,070	.585
Tommy LaGarde (1973-77)	367	630	.583
Kevin Madden (1985-90)	519	893	.581
Antawn Jamison (1995-98)	787	1,364	.577
Sam Perkins (1980-84)	786	1,364	.576
Mike O'Koren (1976-80)	643	1,124	.572
Dave Chadwick (1968-71)	179	315	.568
Curtis Hunter (1982-87)	201	357	.563
Al Wood (1977-81)	825	1,474	.560
John Virgil (1976-80)	233	419	.556
Scott Williams (1986-90)	595	1,080	.551
Joe Wolf (1983-87)	511	928	.551
Ed Davis (2008-10)	210	383	.548
Vince Carter (1995-98)	481	880	.547
Charlie Shaffer (1961-64)	221	406	.544
Tyler Zeller (2008-12)	547	1010	.542
James Worthy (1979-82)	485	896	.541

THREE-POINT FIELD GOAL RECORDS

THREE-POINT FIELD GOALS MADE

	The state of the s
	MOST THREE-POINTERS — GAME
8	Rashad McCants vs. Clemson, March 2, 2004
8	Raymond Felton at NC State, Jan. 26, 2003
8	Shammond Williams at Georgia Tech, Feb. 8, 1998
8	Jeff McInnis at Clemson, Feb. 14, 1996
8 8 8	Dante Calabria vs. Florida State, Jan. 25, 1995
8	Hubert Davis at Florida State, Feb. 27, 1992
7	Will Graves vs. Dayton, April 1, 2010, in New York, N.Y.
7	Wayne Ellington vs. Maryland, Feb. 3, 2009
7	Wayne Ellington vs. Miami, Jan. 17, 2009
7	Hubert Davis vs. Florida State, Dec. 15, 1991
7	Jeff Lebo at Richmond, Nov. 28, 1987

MOST THREE-POINTERS — HALF

7	Wayne Ellington vs. Miami, Jan. 17, 2009 (2nd half)	
6	Danny Green vs. UNC Asheville, Nov. 30, 2008 (2nd half)	
6	Hubert Davis at Florida State, Feb. 27, 1992 (2nd half)	

MOST THREE-POINTERS — ACC REGULAR SEASON GAME

- 8	Rashad McCants vs. Clemson, March 2, 2004
8	Raymond Felton at NC State, Jan. 26, 2003
8	Shammond Williams at Georgia Tech, Feb. 8, 1998
8	Jeff McInnis at Clemson, Feb. 14, 1996
8	Dante Calabria vs. Florida State, Jan. 25, 1995
8	Hubert Davis at Florida State, Feb. 27, 1992

MOST THREE-POINTERS — ACC TOURNAMENT GAME

6	P.J. Hairston vs. Miami, final, March 17, 2013, in Greensboro
6	Harrison Barnes vs. Clemson, semifinal, March 12, 2011, in Greensboro
6	Jason Capel vs. Clemson, quarterfinal, March 9, 2001, in Atlanta

MOST THREE-POINTERS — **NCAA TOURNAMENT GAME** Shammond Williams vs. UNC Charlotte, East Regional 6 2nd round, March 14, 1998, in Hartford, Conn.

MOST THREE-POINTERS — NCAA CHAMPIONSHIP GAME Donald Williams vs. Michigan, April 5, 1993, in New Orleans, La.

${\bf MOST\ THREE-POINTERS\ -SMITH\ CENTER}$

8	Rashad McCants vs. Clemson, March 2, 2004
8	Dante Calabria vs. Florida State, Jan. 25, 1995

MOST CONSECUTIVE GAMES WITH A THE

	WOST CONSECUTIVE GAMES WITH A THREE-POINTER
34	Rashad McCants (last 19 games in 2003-04, first 15 in 2004-05)
34	Shammond Williams (last 27 in 1996-97, first seven in 1997-98)
34	Hubert Davis (last 21 games in 1990-91, first 13 in 1991-92)
33	P.J. Hairston (last 33 games in 2012-13)
28	Kenny Smith (first 28 games in 1986-87)

MOST CONSECUTIVE THREE-POINTERS MADE

Raymond Felton, 2004-05 (ACC Record) 12


MOST THREE-DOINTERS __ SEASON

	moor rinker-rount rike	CLACCIA
95	Shammond Williams, 1996-97	
89	P.J. Hairston, 2012-13	
88	Reggie Bullock, 2012-13	
87	Donald Williams, 1994-95	
87	Kenny Smith, 1986-87	
86	Shammond Williams, 1997-98	
85	Wayne Ellington, 2008-09	
85	Hubert Davis 1991-92	
83	Donald Williams, 1992-93	
78	Wayne Ellington, 2007-08	
78	Rashad McCants, 2003-04	
78	Jeff Lebo, 1987-88	
	MOST TUDES DOINTEDS	CADEED

	MOST THREE-POINTERS — CAREER
233	Shammond Williams, 1994-98
229	Wayne Ellington, 2006-09
221	Rashad McCants, 2002-05
221	Donald Williams, 1991-95
211	Jeff Lebo, 1985-89
197	Hubert Davis, 1988-92
193	Dante Calabria, 1992-96
188	Reggie Bullock, 2010-13
184	Danny Green, 2005-09
183	Melvin Scott, 2001-05

THREE-POINT FIELD GOALS ATTEMPTED

	MOST THREE-POINT ATTEMPTS — GAME
14	Rashad McCants at Florida State, Jan. 22, 2004
14	Shammond Williams vs. Maryland, Jan. 8, 1997
14	Rick Fox vs. NC State, Feb. 6, 1991



Hubert Davis is Carolina's career three-point field goal percentage leader at .435.

- 1		
	14	Jeff Lebo vs. Iowa, Jan. 7, 1989
	14	Jeff Lebo vs. Temple, Feb. 21, 1988
	14	Kenny Smith vs. SMU, Dec. 30, 1986
		MOST THREE-POINT ATTEMPTS — SEASON
	227	Shammond Williams, 1996-97
	225	P.J. Hairston, 2012-13
	218	Donald Williams, 1994-95
	215	Shammond Williams, 1997-98
	213	Kenny Smith, 1986-87
	204	Wayne Ellington, 2008-09
	202	Reggie Bullock, 2012-13
	199	Donald Williams, 1992-93
	198	Hubert Davis, 1991-92
	197	Will Graves, 2009-10
		MOST THREE-POINT ATTEMPTS — CAREER
	578	Shammond Williams, 1994-98
	577	Wayne Ellington, 2006-09
	572	Donald Wiilliams, 1991-95
	533	Rashad McCants, 2002-05
	498	Melvin Scott, 2001-05
	493	Jeff Lebo, 1985-89
	491	Danny Green, 2005-09
	486	Reggie Bullock, 2010-2013
	469	Dante Calabria, 1992-96
	464	Raymond Felton, 2002-05

THREE-POINT FIELD GOAL PERCENTAGE

	Indited Timel-Folki Foli — Same (IIIII. 5 IIIaue)
1.000	Jason Capel vs. Clemson, March 9, 2001 (6 of 6), in Atlanta, Ga.
	(ACC record)
1.000	Hubert Davis vs. Eastern Michigan, March 22, 1991, in East
	Rutherford, N.J. (5 of 5)
1.000	Hubert Davis at Alabama, Nov. 30, 1989 (5 of 5)
.857	Dante Calabria vs. VMI, Dec. 17, 1994 (6 of 7)
.857	Michael Jordan vs. Georgia Tech, Jan. 29, 1983 (6 of 7), in
	Greensboro
.857	Jim Braddock vs. Rutgers, Jan. 5, 1983 (6 of 7), in Greensboro

	HIGHEST THREE-POINT PCT. — SEASON (MIN. 50 made)
.496	Dante Calabria, 1994–95 (66 of 133)
.489	Hubert Davis, 1990–91 (64 of 131)
.472	Ty Lawson, 2008-09 (51 of 108)
.464	Jeff Lebo, 1987-88 (78 of 168)
.462	Jim Braddock, 1982-83 (43 of 93)
.450	Jeff Lebo, 1986-87 (67 of 149)
.447	Michael Jordan, 1982-83 (34 of 76)
.441	Wes Miller, 2005-06 (64 of 145)
.440	Raymond Felton, 2004-05 (70 of 159)
.438	Rick Fox, 1989-90 (70 of 160)

HIGHEST THREE-POINT PCT - CARFER (min. 100 made)

	nighest three-point pct. — career (min. 100 made)
.435	Hubert Davis, 1988-92 (197 of 453)
.428	Jeff Lebo, 1985-89 (211 of 493)
.419	Reyshawn Terry, 2003-07 (103 of 246)
.415	Rashad McCants, 2002-05 (221 of 533)
.412	Dante Calabria, 1992-96 (193 of 469)
.403	Shammond Williams, 1994-98 (233 of 578)
.403	Ty Lawson, 2006-09 (112 of 278)
.397	Wayne Ellington, 2006-09 (229 of 577)
.397	Jeff McInnis, 1993-96 (138 of 348)
.388	Rick Fox, 1987-91 (153 of 394)

FREE THROW RECORDS



Tyler Hansbrough made 982 free throws in his career, more than any player in NCAA history.

FREE THROWS MADE

MOST FREE THROWS MADE — GAME

- 21 York Larese vs. Duke, Dec. 29, 1959, in Raleigh (Ties ACC Record)
 20 Tyler Zeller vs. Maryland, Feb. 29, 2012
- Lennie Rosenbluth vs. Clemson, Jan. 14, 1956

MOST FREE THROWS MADE $\,-\,$ ACC TOURNAMENT GAME

Charles Scott vs. Virginia, quarterfinal, March 5, 1970, in Charlotte (ACC Record)

MOST FREE THROWS MADE — NCAA TOURNAMENT GAME

Ty Lawson vs. Michigan State, April 6, 2009, in Detroit, Mich. (national championship game)

MOST FREE THROWS MADE $\,-\,$ SMITH CENTER

- Tyler Zeller vs. Maryland, Feb. 29, 2012
- Tyler Hansbrough vs. Clemson, Feb. 10, 2008 Tyler Hansbrough vs. Virginia Tech, Feb. 13, 2007
- 14 Tyler Hansbrough vs. Georgia Tech, Jan. 20, 2007
- Tyler Hansbrough vs. Georgia Tech, Feb. 15, 2006 Tyler Hansbrough vs. NC State, Jan. 7, 2006

MOST CONSECUTIVE FREE THROWS MADE

41 Jeff Lebo (from Jan. 3 to March 12, 1989)

MOST FREE THROWS MADE — SEASON

304	Tyler Hansbrough, 2007-08 (ACC record)
285	Lennie Rosenbluth, 1956-57
249	Tyler Hansbrough, 2008-09
242	Tyler Hansbrough, 2006-07
222	Bob Lewis, 1965-66
214	Pete Brennan, 1957-58
191	Sean May, 2004-05
189	Lennie Rosenbluth, 1954-55
187	Tyler Hansbrough, 2005-06
185	Pete Brennan, 1956-57
185	Jerry Stackhouse, 1994-95

	MOST FREE THROWS MADE — CAREER
982	Tyler Hansbrough, 2005-2009 (NCAA record)
603	Lennie Rosenbluth, 1954-57
561	Sam Perkins, 1980-84
560	Phil Ford, 1974-78
512	Bob Lewis, 1964-67
506	Pete Brennan, 1955-58
479	Mike O'Koren, 1976-80
452	Larry Miller, 1965-68
431	Dennis Wuycik, 1969-72
407	Tyler Zeller, 2008-12

FREE THROWS ATTEMPTED

MOST FREE THROWS ATTEMPTED — GAME

- 24 Billy Cunningham vs. Maryland, Jan. 13, 1964 Lennie Rosenbluth at Clemson, Jan. 14, 1956
- Tyler Zeller vs. Maryland, Feb. 29, 2012

MOST FREE THROWS ATTEMPTED — ACC TOURNAMENT GAME

21 Charles Scott vs. Virginia (made 17), quarterfinal, March 5, 1970, in Charlotte

MOST FREE THROWS ATTEMPTED — NCAA TOURNAMENT GAME

- 19 Tyler Zeller vs. Long Island, East Regional 2nd round, March 25, 2011, in Charlotte
- 19 Tommy Kearns vs. Syracuse, East Regional final, March 16, 1957, in Philadelphia, Pa.

MOST FREE THROWS ATTEMPTED — SEASON

377	Tyler Hansbrough, 2007-08 (ACC record)
376	Lennie Rosenbluth, 1956-57
315	Tyler Hansbrough, 2006-07
296	Tyler Hansbrough, 2008-09
291	Pete Brennan, 1957-58
276	Antawn Jamison, 1997-98
274	Bob Lewis, 1965-66
262	Pete Brennan, 1956-57
260	Jerry Stackhouse, 1994-95
256	Larry Miller, 1967-68

MOST FREE THROWS ATTEMPTED — CAREER

	MOOT TILL TIMONO ATTEMITIED — CARLER			
1,241	Tyler Hansbrough, 2005-09 (ACC record)			
815	Lennie Rosenbluth, 1954-57			
715	Pete Brennan, 1955-58			
705	Sam Perkins, 1980-84			
693	Phil Ford, 1974-78			
661	Larry Miller, 1965-68			
660	Mike O'Koren, 1976-80			
660	Bob Lewis, 1964-67			
635	Antawn Jamison, 1995-98			
633	Billy Cunningham, 1962-65			

FREE THROW PERCENTAGE

HIGHEST FT PERCENTAGE — GAME (min. 15 made)

1.000 York Larese vs. Duke, Dec. 29, 1959 (21 of 21). 1.000 Phil Ford at NC State, Feb. 24, 1976 (16 of 16) York Larese vs. Duke, Dec. 29, 1959 (21 of 21), in Raleigh

HIGHEST FT PCT. — NCAA TOURNAMENT GAME (min. 10 made)

1.000 Tyler Hansbrough vs. Radford, March 19, 2009 (12 of 12), in Greensboro, N.C.

HIGHEST FT PERCENTAGE — SEASON (min. 75 made)

ı	.911	Shammond Williams, 1997-98 (133 of 146)
l	.878	Jeff Lebo, 1987-88 (86 of 98)
l	.876	Steve Hale, 1984-85 (85 of 97)
l	.871	Darrell Elston, 1973-74 (81 of 93)
l	.868	York Larese, 1959-60 (131 of 151)
l	.860	Kenny Smith, 1984-85 (98 of 114)
l	.858	Dennis Wuycik, 1970-71 (169 of 197)
l	.856	Sam Perkins, 1983-84 (155 of 181)
l	.854	Jason Capel, 1998-99 (76 of 89)
l	.853	Joseph Forte, 2000-01 (133 of 156)
1	853	Phil Ford 1976-77 (157 of 184)

HIGHEST FT PERCENTAGE — CAREER (MIN. 100 MADE)

Name (Years Played)	Made	Att.	Pct.	
Shammond Williams (1994-98)	292	344	.849	
Marvin Williams (2004-05)	138	163	.847	
Danny Green (2005-09)	202	239	.845	
Jeff Lebo (1985-89)	308	367	.839	
Jim Braddock (1979-83)	106	127	.835	
Dennis Wuycik (1969-72)	431	517	.834	
Darrell Elston (1971-74)	125	150	.833	
Ed Stahl (1972-75)	124	149	.832	
Ranzino Smith (1984-88)	136	165	.824	
Jason Capel (1998-02)	377	458	.823	
Kenny Smith (1983-87)	293	356	.823	
Hubert Davis (1989-92)	304	371	.819	
Steve Hale (1982-86)	230	283	.813	
Joseph Forte (1999-01)	221	273	.810	
Wayne Ellington (2006-09)	233	288	.809	
Phil Ford (1974-78)	560	693	.808	
P.J. Hairston (2011-active)	140	175	.800	
Sam Perkins (1980-84)	561	705	.796	
York Larese (1958-61)	351	441	.796	
Tyler Hansbrough (2005-09)	982	1241	.791	
Larry Brown (1960-63)	221	282	.784	
Tony Radovich (1952-56)	216	276	.783	
Ty Lawson (2006-09)	337	432	.780	
George Karl (1970-73)	305	391	.780	
Ray Respess (1962-65)	110	141	.780	

REBOUNDING RECORDS

SINGLE-GAME MOST REBOUNDS — GAME 30 Rusty Clark vs. Maryland, Feb. 21, 1968 28 Billy Cunningham vs. Maryland, Jan. 13, 1964 27 Billy Cunningham vs. Clemson, Feb. 16, 1963 25 Billy Cunningham vs. Tulane, Dec. 10, 1964 25 Lennie Rosenbluth vs. Virginia, Jan. 11, 1955 25 Lennie Rosenbluth vs. South Carolina, Dec. 9, 1954

MOST REBOUNDS — ACC REGULAR SEASON GAME

30 Rusty Clark vs. Maryland, Feb. 21, 1968

MOST REBOUNDS — ACC TOURNAMENT GAME

21 Lee Shaffer vs. Clemson, quarterfinal, March 5, 1959, in Raleigh

MOST REBOUNDS — ACC CHAMPIONSHIP GAME

19 Pete Brennan vs. South Carolina, March 9, 1957, in Raleigh

MOST REBOUNDS — NCAA TOURNAMENT GAME

22 Tyler Zeller vs. Ohio, March 23, 2012, in St. Louis

MOST rebounds — **GAME** (by a freshman)

20 Antawn Jamison at Virginia, Jan. 17, 1996

MOST REBOUNDS — GAME (by a guard)

16 Joseph Forte at Duke, Feb. 1, 2001

MOST REBOUNDS — SMITH CENTER

24	Sean May vs. Duke, March 6, 2005	
21	Sean May vs. Akron, Dec. 14, 2003	
21	Sean May vs. Duke, Feb. 5, 2004	
19	Sean May vs. Kentucky, Dec. 4, 2004	
18	Tyler Hansbrough vs. Duke, Feb. 6, 2008	

SEASON

MOST REBOUNDS — SEASON (300 or more)

399	Tyler Hansbrough, 2007-08
397	Sean May, 2004-05
389	Antawn Jamison, 1997-98
379	Billy Cunningham, 1963-64
374	John Henson, 2010-11
365	Tyler Zeller, 2011-12
365	George Lynch, 1992-93
349	Brad Daugherty, 1984-85
348	John Henson, 2011-12
348	Bobby Jones, 1972-73
344	Billy Cunningham, 1964-65
341	Rusty Clark, 1967-68
339	Billy Cunningham, 1962-63
334	Mitch Kupchak, 1974-75
332	Pete Brennan, 1956-57
330	Sam Perkins, 1982-83
330	Rusty Clark, 1966-67
329	Antawn Jamison, 1996-97
321	Doug Moe, 1960-61
316	Mitch Kupchak, 1975-76
312	Robert McAdoo, 1971-72
309	Antawn Jamison, 1995-96
306	Brad Daugherty, 1985-86
303	Pete Brennan, 1957-58
301	Tyler Hansbrough, 2006-07
301	James Worthy, 1980-81
	HIGHEST DEPOLINDING AVEDAGE SEASON

	HIGHEST REBOUNDING AVERAGE — SEASON
16.1	Billy Cunningham, 1962-63 (339 reb. in 21 games)
15.8	Billy Cunningham, 1963-64
14.3	Billy Cunningham, 1964-65
14.0	Doug Moe, 1960-61
11.7	Pete Brennan, 1957-58
11.7	Lennie Rosenbluth, 1954-55
11.6	Bud Maddie, 1952-53
11.5	Lennie Rosenbluth, 1955-56
11.3	Mitch Kupchak, 1975-76
11.3	Doug Moe. 1959-60



Tyler Zeller grabbed a UNC NCAA Tournament record 22 rebounds against Ohio in the 2012 Sweet 16.

CAREER

	MOST REBOUNDS — CAREER (700 or more)
1,219	Tyler Hansbrough, 2005-09
1,167	Sam Perkins, 1980-84
1,097	George Lynch, 1989-93
1,062	Billy Cunningham, 1962-65
1,027	Antawn Jamison, 1995-98
1,006	Mitch Kupchak, 1972-76
1,003	Brad Daugherty, 1982-86
941	Eric Montross, 1990-94
929	Rusty Clark, 1966-69
890	Ademola Okulaja, 1995-99
885	John Henson, 2009-12
861	Scott Williams, 1986-90
854	Pete Brennan, 1955-58
839	Brendan Haywood, 1997-2001
834	Larry Miller, 1965-68
817	Bobby Jones, 1971-74
815	Mike O'Koren, 1976-80
807	Jason Capel, 1998-02
790	Lennie Rosenbluth, 1954-57
788	Tyler Zeller, 2011-12
771	Sean May, 2002-05
766	Pete Chilcutt, 1987-91
743	Deon Thompson, 2006-10
731	J.R. Reid, 1986-89
729	Lee Dedmon, 1968-71

MOST REBOUNDS BY YEARS PLAYED

Four-year career: 1,219 by Tyler Hansbrough, 2005-09
Three-year career: 1,062 by Billy Cunningham, 1962-65
Two-year career: 511 by Rasheed Wallace, 1993-95

HIGHEST REBOUNDING AVERAGE - CAREER

15.4	Billy Cunningham, 1962-65 (1,062 in 69 games)
10.6	Doug Moe, 1958-61
10.5	Pete Brennan, 1955-58
10.4	Lennie Rosenbluth, 1954-57
10.2	Rusty Clark, 1966-69
10.0	Sean May, 2002-05
10.0	Bud Maddie, 1953-54
9.9	Antawn Jamison, 1995-98
9.2	Larry Miller, 1965-68
8.9	Bobby Jones, 1971-74

DOUBLE-DIGIT REBOUNDING GAMES

${\bf MOST~GAMES~IN~DOUBLE-FIGURE~REBOUNDS-SEASON}$

Billy Cunningham, 1963–64
Billy Cunningham, 1962-63
John Henson, 2010-11
Antawn Jamison, 1997-98

MOST GAMES IN DOUBLE-FIGURE REBOUNDS — CAREER

61 Billy Cunningham, 1962–65

CONSECUTIVE GAMES IN DOUBLE-FIGURE REBOUNDS

40 Billy Cunningham (last 20 games in 1962–63 and first 20 games in 1963–64)

236

ASSIST RECORDS



Kendall Marshall averaged 9.75 assists per game in 2011-12.

SI					

	MOST ASSISTS — SINGLE GAME
18	Raymond Felton vs. George Mason, Dec. 7, 2003
17	Ed Cota vs. UNLV, Dec. 4, 1999, in Charlotte
17 16	Jeff Lebo vs. UT Chattanooga, Nov. 18, 1988
16	Kendall Marshall at Maryland, Feb. 4, 2012
16	Kendall Marshall vs. Long Beach State, Dec. 10, 2011
16 15 15	Kendall Marshall vs. Florida State, Feb. 6, 2011
15	Kendall Marshall vs. Tennessee State, Nov. 22, 2011
15	Kendall Marshall at UNC Asheville, Nov. 13, 2011
14	eight times, most recently by Kendall Marshall vs. South Carolina, Nov. 25,
	2011, in Las Vegas

MOST ASSISTS — ACC REGULAR-SEASON GAME

16	Kendali Marshali at l	waryiand, Feb. 4, 2	2012
16	Kandall Marahall va	Florida Ctata Fab	6 204

Kendall Marshall vs. Florida State, Feb. 6, 2011

 ${f MOST}$ ASSISTS — ACC TOURNAMENT GAME Larry Brown vs. South Carolina, quarterfinal, Feb. 28, 1963, in Raleigh 13

MOST ASSISTS — NCAA TOURNAMENT GAME

14	Kendall Marshall vs. Long Island, East 2nd round, March 18,
	2011 in Charlotte

Kenny Smith vs. Notre Dame, 1987 East Regional semifinal, March 19, 1987, in East Rutherford, N.J.

${\bf MOST\ ASSISTS-SMITH\ CENTER\ GAME}$

Raymond Felton vs. George Mason, Dec. 7, 2003 Jeff Lebo vs. UT Chattanooga, Preseason NIT 1st round, Nov. 18, 1988

MOST ASSISTS BY A FRESHMAN — GAME

Kendall Marshall vs. Florida State, Feb. 6, 2011 Raymond Felton vs. Wyoming, March 24, 2003, NIT

MOST ASSISTS IN FIRST GAME AS A FRESHMAN

10 Raymond Felton vs. Penn State, Nov. 18, 2002, Preseason NIT (ties ACC record)

MOST ASSISTS IN TWO CONSECUTIVE GAMES

29 Kendall Marshall vs. Tennessee State (15) & South Carolina (14); vs. Long Beach State (16) & Appalachian State (13), 2011

MOST ASSISTS IN THREE CONSECUTIVE GAMES

41 Ed Cota vs. Appalachian State (14), at NC State (13) and vs. Florida State (14), 1997-98

MOST ASSISTS IN FOUR CONSECUTIVE GAMES Kendall Marshall vs. UNC Asheville (15), Mississippi Valley State (8), Tennessee State (15) & South Carolina (14), Nov. 2011 52

MOST ASSISTS IN FIVE CONSECUTIVE GAMES

Kendall Marshall vs. UNC Asheville (15), Mississippi Valley State (8), Tennessee State (15), South Carolina (14) and UNLV (8), Nov. 2011

SEASON

MOST ASSISTS — SINGLE SEASON

351	Kendall Marshall, 2011-12 (ACC record, 4th-best NCAA history)
284	Ed Cota, 1999-2000
274	Ed Cota, 1997-98
249	Raymond Felton, 2004-05
238	Ed Cota, 1998-99
236	Raymond Felton, 2002-03
235	Kenny Smith, 1984-85

ı	234	Ed Cota, 1996-97
	230	Kendall Marshall, 2010-11
	230	Ty Lawson, 2008-09
		HIGHEST ASSIST AVERAGE — SINGLE SEASON
	9.75	Kendall Marshall, 2011-12 (351 assists in 36 games) ACC record
	8.11	Ed Cota, 1999-2000 (284 assists in 35 games)
	7.44	Ed Cota, 1998-99
	7.41	Ed Cota, 1997-98
	7.1	Raymond Felton, 2003-04

MOST ASSISTS — BY A FRESMAN Raymond Felton, 2002-03

_00		,,,,,,,,,,,,,,,,,,,,,,,,,,,,,,,,,,,,,,,		٠,	-00-	00	
234	Ed	Cota,	1996-	97	'		

230 Kendall Marshall, 2010-11

HIGHEST ASSIST AVERAGE — BY A FRESHMAN

6.88	Ed Cota,	1996-97	(234 assist	s in 34 games)

Raymond Felton, 2002-03

Kendall Marshall, 2010-11

CAREER

MOST	ASSISTS	— CAREER	(500 or	more)
4000 00		10 A A 1.1.1	-	-

	MOST ASSISTS — CAREER (500 or more)
1,030	Ed Cota, 1996-2000 (3rd in NCAA history)
768	Kenny Smith, 1983-87
753	Phil Ford, 1974-78
698	Raymond Felton, 2002-05
637	Derrick Phelps, 1990-94
629	King Rice, 1987-91
608	Ty Lawson, 2006-09
581	Kendall Marshall, 2010-12
580	Jeff Lebo, 1985-89
525	Jimmy Black, 1978-82
503	Steve Hale, 1982-86

	HIGHEST ASSIST AVERAGE — CAREER
7.96	Kendall Marshall, 2010-12 (581 assists in 73 games) 2nd in ACC history
7.46	Ed Cota, 1996-2000 (1,030 assists in 138 games)
6.9	Raymond Felton, 2002-05
6.1	Kenny Smith, 1983-87
6.1	Phil Ford, 1974-78
5.8	Ty Lawson, 2006-09
5.2	Larry Brown, 1960-63
4.8	Derrick Phelps, 1990-94
4.5	King Rice, 1987-91
4.4	Jeff McInnis, 1993-96
4.4	Jeff Lebo, 1985-89

MOST ASSISTS BY YEARS PLAYED

Four-year career: 1,030 by Ed Cota, 1996-2000 Three-year career: 698 by Raymond Felton, 2002-05 Two-year career: 581 by Kendall Marshall, 2010-12

10 OR MORE, ASSIST/TURNOVER RATIO

MOST GAMES WITH 10 OR MORE ASSISTS — SEASON

17	Kendall Marshall, 2011-12	(ACC record)
12	Ed Cota, 1999-2000	

9 Phil Ford, 1975-76

	MOST GAMES WITH 10 OR MORE ASSISTS — CAREER
32	Ed Cota, 1996-00
23 18 16	Kendall Marshall, 2010-12
18	Raymond Felton, 2002-05
16	Phil Ford, 1974-78
13	Kenny Smith, 1983-87


HIG	HIGHEST ASSIST-TURNOVER RATIO — SEASON (min. 200 assists)			
3.489	Ty Lawson, 2008-09 (230 assists, 66 turnovers) ACC record			
3.475	Kendall Marshall, 2011-12 (351 assists, 101 turnovers)			
2.72	King Rice, 1990-91 (207 assists, 76 turnovers)			
2.57	Ty Lawson, 2006-07 (213 assists, 83 turnovers)			
2.50	Kendall Marshall. 2010-11 (230 assists, 92 turnovers)			

H	IGHEST ASSIST-TURNOVER RATIO — CAREER (min. 300 assists)
3.01	Kendall Marshall, 2010-12 (581 assists, 193 turnovers) ACC record
2.78	B Ty Lawson, 2006-09 (608 assists, 219 turnovers)
2.21	Jeff Lebo, 1985-89 (580 assists, 263 turnovers)
2.19	9 King Rice, 1987-91 (629 assists, 287 turnovers)
2.19	9 Ed Cota, 1996-2000 (1,030 assists, 470 turnovers)

STEAL RECORDS



The defense of Derrick Phelps was a key factor in the run to the 1993 NCAA title. Phelps tallied a UNC-record 247 steals from 1990-94.



George Lynch ranks second in Carolina history in steals.

SINGLE-GAME

	MOST STEALS — SINGLE GAME	
9	Derrick Phelps at Georgia Tech, Feb. 2, 1992	
9 8 8 8 8	Ty Lawson vs. Michigan State, April 6, 2009, in Detroit, Mich.	
8	Tyler Hansbrough vs. UNC Asheville, Dec. 28, 2005	
8	Derrick Phelps vs. Central Florida, Dec. 7, 1991	
8	Dudley Bradley vs. Oregon State, Nov. 30, 1977	
7	Ty Lawson vs. Michigan State, Dec. 3, 2008, in Detroit, Mich.	
7	Derrick Phelps vs. Maryland, Feb. 10, 1994	
7	George Lynch vs. Florida State, Jan. 27, 1993	
7	Derrick Phelps vs. Cornell, Jan. 4, 1993	
7	Derrick Phelps vs. Houston, Dec. 13, 1992	
7	Jimmy Black vs. Tulsa, Dec. 3, 1981	
7	Dudley Bradley vs. Duke, March 3, 1979, in Greensboro	
7	Dudley Bradley vs. Wake Forest, Dec. 1, 1978, in Greenshoro	

MOST STEALS — ACC REGULAR SEASON GAME

9 Derrick Phelps at Georgia Tech, Feb. 2, 1992

MOST STEALS — ACC TOURNAMENT GAME

7 Dudley Bradley vs. Duke, championship, March 3, 1979, in Greensboro

MOST STEALS — NCAA TOURNAMENT GAME

8 Ty Lawson vs. Michigan State, April 6, 2009, in Detroit, Mich. (national championship game)

MOST STEALS — SMITH CENTER GAME

8 Tyler Hansbrough vs. UNC Asheville, Dec. 28, 2005

Derrick Phelps vs. Central Florida, Dec. 7, 1991

MOST STEALS BY A FRESHMAN

Tyler Hansbrough vs. UNC Asheville, Dec. 28, 2005 (ACC freshman record)

SEASON

	MOST STEALS — SEASON
97	Dudley Bradley, 1978-79
89	George Lynch, 1992-93
82	Derrick Phelps, 1992-93
78	Derrick Phelps, 1991-92
78	Michael Jordan, 1982-83
78	Walter Davis, 1976-77
75	Ty Lawson, 2008-09
72	Raymond Felton, 2004-05
71	Walter Davis, 1975-76
70	Rick Fox, 1990-91

CAREER

	MOST STEALS — CAREER
247	Derrick Phelps, 1990-94
241	George Lynch, 1989-93
197	Rick Fox, 1987-91
195	Kenny Smith, 1983-87
192	Ed Cota, 1997-2000
191	Raymond Felton, 2002-05
190	Dudley Bradley, 1975-79
184	Ty Lawson, 2006-09
183	Mike O'Koren, 1976-80
180	Tyler Hansbrough, 2005-09

MOST STEALS BY YEARS PLAYED

Four-year career: 247 by Derrick Phelps, 1990-94 Three-year career: 191 by Raymond Felton, 2002-05

BLOCKED SHOT RECORDS

	SINGLE-GAME
	MOST BLOCKED SHOTS — SINGLE GAME
10	Brendan Haywood vs. Miami (Fla.), Dec. 4, 2000
9	John Henson vs. Michigan State, Nov. 11, 2011,
	in San Diego, Calif. (on USS Carl Vinson)
9	Warren Martin vs. Stanford, Dec. 20, 1985

MOST BLOCKED SHOTS — ACC REGULAR-SEASON GAME

Warren Martin vs. NC State, Jan. 16, 1985

8

MOST BLOCKED SHOTS — ACC TOURNAMENT GAME

6 Eric Montross vs. Florida State, quarterfinal, March 11, 1994, in Charlotte

MOST BLOCKED SHOTS - NCAA TOURNAMENT GAME

- John Henson vs. Long Island, March 18, 2011, East 2nd round, in Charlotte
- 6 Rasheed Wallace vs. Georgetown, Southeast Regional semifinal, March 23, 1995, in Birmingham, Ala.
- 6 Warren Martin vs. Middle Tennessee State, Southeast Regional 1st round, March 14, 1985, South Bend, Ind.

MOST BLOCKED SHOTS — SMITH CENTER GAME

10 Brendan Haywood vs. Miami (Fla.), Dec. 4, 2000

SEASON

	MOST BLOCKED SHOTS — SEASON
120	Brendan Haywood, 2000-01
118	John Henson, 2010-11
101	John Henson, 2011-12
93	Rasheed Wallace, 1994-95
91	Brendan Haywood, 1999-2000
81	Warren Martin, 1985-86
81	Warren Martin, 1984-85
67	Sam Perkins, 1980-81
65	Ed Davis, 2008-09
65	Brandan Wright, 2006-07
65	Sam Perkins, 1982-83

MOST BLOCKED SHOTS PER GAME — SEASON

3.64	Brendan Haywood, 2000-01 (120 blocks in 33 games)
3.19	John Henson, 2010-11 (118 blocks in 37 games)
2.89	John Henson, 2011-12 (101 blocks in 35 games)
2.79	Warren Martin, 1985-86 (81 blocks in 29 games)
2.70	Ed Davis, 2000 10 (64 blocks in 22 games)

CAREER

MOSI	REOCKED	SHUIS	— CAR	EEK
hoowve	1997-2001			

304	Brendan Haywood, 1997-2001
279	John Henson, 2009-12
245	Sam Perkins, 1980-84
190	Warren Martin, 1981-86
174	Kevin Salvadori, 1990-94
169	Eric Montross, 1990-94
161	Scott Williams, 1986-90
156	Rasheed Wallace, 1993-95
155	Danny Green, 2005-2009
146	Brad Daugherty, 1982-86

MOST BLOCKED SHOTS BY YEARS PLAYED

Four-year career: 304 by Brendan Haywood, 1997-2001
Three-year career: 279 by John Henson, 2009-12
Two-year career: 156 by Rasheed Wallace, 1993-95

MOST BLOCKED SHOTS PER GAME — CAREER

	MOST BLOCKED SHOTS FER GAME — CARLER
2.56	John Henson, 2009-12 (279 blocks in 109 games)
2.26	Rasheed Wallace, 1993-95 (156 blocks in 69 games)
2.13	Brendan Haywood, 1997-2001 (304 blocks in 141 games)
2.11	Ed Davis, 2009-11 (129 blocks in 61 games)
1.81	Sam Perkins, 1980-84 (245 blocks in 135 games)



John Henson's 2.56 blocks per game in his career helped him to second place in UNC history in total blocks with 279.



Brendan Haywood holds UNC records for blocks in a game, a season and a career.

MISCELLANEOUS RECORDS



The 2009 senior class won 124 games, the most in Carolina history.



Deon Thompson played in an NCAA-record 152 games from 2006-10.

MOST GAMES PLAYED — SEASON

39	Tyler Hansbrough, Wayne Ellington, Danny Green, Deon Thompson, Marcus Ginyard in 2007-08
38	Ed Davis, Larry Drew II, Wayne Ellington, Bobby Frasor, Danny Green, Deon Thompson in 2008-09
38	Wayne Ellington, Tyler Hansbrough, Ty Lawson, Wes Miller, Alex Stepheson, Reyshawn Terry, Deon
	Thompson in 2006-07
38	Vince Carter, Brendan Haywood, Makhtar Ndiaye, Ademola Okulaia, Shammond Williams in 1997-98

Vince Carter, Brendan Haywood, Makhtar Ndiaye, Ademola Okulaja, Shammond Williams in 1997-9
 George Lynch, Eric Montross, Henrik Rodl, Kevin Salvadori, Pat Sullivan in 1992–93
 Harrison Barnes, Reggie Bullock, James Michael McAdoo, Justin Watts, Tyler Zeller in 2011-12

MOOT CAME DI AVED

	MOST GAMES PLAYED — CAREER		
152	Deon Thompson, 2006-10 (NCAA record)		
145	Danny Green, 2005-09		
143	Marcus Ginyard, 2005-10		
142	Tyler Hansbrough, 2005-09		
141	Brendan Haywood, 1997-2001		
140	Data Chilavitt 1007 01		

 140
 Pete Chilcutt, 1987–91

 140
 Rick Fox, 1987–91

 140
 King Rice, 1987–91

140 George Lynch, 1989–93 140 Henrik Rodl, 1989–93

MOST CAROLINA WINS PLAYED — SEASON

	MOO! CARCULAR WING! LAILD CLASCIC
36	Tyler Hansbrough, Wayne Ellington, Danny Green, Deon Thompson, Marcus Ginyard in 2007-08
34	George Lynch, Eric Montross, Henrik Rodl, Kevin Salvadori and Pat Sullivan in 1992–93
34	Vince Carter, Brendan Haywood, Makhtar Ndiaye, Ademola Okulaja, Shammond Williams in 1997–98
34	Ed Davis, Larry Drew II, Wayne Ellington, Bobby Frasor, Danny Green, Deon Thompson in 2008-09

MOST CAROLINA WINS PLAYED — CAREER

123	Danny Green, 2005-09 (23 in 2005-06, 30 in 2006-07, 36 in 2007-08, 34 in 2008-09)
121	Deon Thompson, 2006-10 (30 in 2006-07, 36 in 2007-08, 34 in 2008-09, 20 in 2009-10)
120	Tyler Hansbrough, 2005-09 (23 in 2005-06, 31 in 2006-07, 36 in 2007-08, 30 in 2008-09)
115	Sam Perkins, 1980-84 (29 in 1980-81, 31 in 1981-82, 27 in 1982-83, 28 in 1983-84)

MOST ACC WINS PLAYED — CAREER (includes ACC Tournament games)

		(morades Add Tournament games)
	58	Danny Green, 2005-09
į	58	Tyler Hansbrough, 2005-09
,	57	Quentin Thomas, 2004-08
	56	Sam Perkins, 1980-84
ī	5/1	Fric Montross 1990-94

TRIPLE-DOUBLE

(10 or More Points, Rebounds and Blocked Shots in Same Game)

Brendan Haywood vs. Miami (Fla.), Dec. 4, 2000 (18 points, 14 rebounds, 10 blocks)

TRIPLE-DOUBLE

(10 or More Points, Rebounds and Assists in Same Game)

Jason Capel vs. Buffalo, Dec. 17, 2000 (16 points, 11 rebounds, 10 assists)

(*Note: *The Charlotte Observer* reported that Billy Cunningham had 33 points, 16 rebounds and 11 assists vs. Virginia on Jan. 16, 1965. However, assists were not an official statistic at that point.)

ONLY PLAYER IN NCAA HISTORY WITH 1,000 POINTS, 1,000 ASSISTS AND 500 REBOUNDS

Ed Cota (1,261 points, 1,030 assists and 517 rebounds)

MOST WINS BY A CLASS (Four-year span)

124	2008-09	
123	2007-08	
121	2006-10	
117	1983-84	
116	1988-89	

MOST PERSONAL FOULS

443 Scott Williams (1986-90) (ACC record)

MOST GAMES PLAYED WITHOUT FOULING OUT

138 Ed Cota (1996-2000) (NCAA record)


TAR HEEL SINGLE-GAME BESTS

	TOP 25 TAR HEEL SCORING GAMES				
Pts.		Opponent	Date and Site		
49	Bob Lewis	Florida State	Dec. 16, 1965, in Chapel Hill		
48	Billy Cunningham	Tulane	Dec. 10, 1964, in Chapel Hill		
47	Lennie Rosenbluth	Furman	Dec. 4, 1956, in Chapel Hill		
45*	Lennie Rosenbluth	Clemson	Mar. 7, 1957, at Raleigh, N.C.		
45	Lennie Rosenbluth	William & Mary	Feb. 7, 1956, in Chapel Hill		
45	Lennie Rosenbluth	Clemson	Jan. 14, 1956, at Clemson, S.C.		
45	George Glamack	Clemson	Feb. 10, 1941, in Chapel Hill		
43	Charles Scott	Wake Forest	Jan. 17, 1970, in Chapel Hill		
43	Bob Lewis	Richmond	Dec. 8, 1965, in Chapel Hill		
42	Shammond Williams	Georgia Tech	Feb. 8, 1998, at Atlanta, Ga.		
41	Kenny Smith	Clemson	Jan. 28, 1987, at Clemson, S.C.		
41*	Charles Scott	Virginia	Mar. 5, 1970, at Charlotte, N.C.		
40*	Harrison Barnes	Clemson	Mar. 12, 2011, in Greensboro, N.C.		
40	Tyler Hansbrough	Georgia Tech	Feb. 15, 2006, in Chapel Hill		
40*	Charles Scott	Duke	Mar. 8, 1969, at Charlotte, N.C.		
40	Billy Cunningham	Maryland	Jan. 13, 1964, in Chapel Hill		
40	Lennie Rosenbluth	Duke	Mar. 1, 1957, at Durham, N.C.		
39	Tyler Hansbrough	Clemson	Feb. 10, 2008, in Chapel Hill		
39	Michael Jordan	Georgia Tech	Jan. 29, 1983, at Greensboro, N.C.		
39^	Al Wood	Virginia	Mar. 28, 1981, at Philadelphia, Pa.		
39	Dennis Wuycik	Creighton	Dec. 12, 1970, at Charlotte, N.C.		
39^	Lennie Rosenbluth	Canisius	Mar. 15, 1957, at Philadelphia, Pa.		
39	Lennie Rosenbluth	William & Mary	Dec. 11, 1954, at Williamsburg, Va.		
38	Joseph Forte	Tulsa	Nov. 11, 2000, in Chapel Hill		
38	Larry Miller	Virginia	Jan. 28, 1967, in Chapel Hill		
38	Billy Cunningham	Virginia	Feb. 23, 1965, in Chapel Hill		
38*	Lennie Rosenbluth	South Carolina	Mar. 9, 1957, at Raleigh, N.C.		

TOP 25 TAR HEEL REBOUNDING GAMES

Reb.	Player	Opponent	Date and Site
30	Rusty Clark	Maryland	Feb. 21, 1968, in Chapel Hill
28	Billy Cunningham	Maryland	Jan. 13, 1964, in Chapel Hill
27	Billy Cunningham	Clemson	Feb. 16, 1963, at Charlotte, N.C.
25	Billy Cunningham	Tulane	Dec. 10, 1964, in Chapel Hill
25	Billy Cunningham	South Carolina	Feb. 15, 1964, at Charlotte, N.C.
25	Billy Cunningham	Virginia Tech	Jan. 18, 1964, in Chapel Hill
25	Lennie Rosenbluth	Virginia	Jan. 11, 1955, in Chapel Hill
25	Lennie Rosenbluth	South Carolina	Dec. 9, 1954, in Chapel Hill
24	Sean May	Duke	Mar. 6, 2005, in Chapel Hill
24	Billy Cunningham	Georgia	Dec. 3, 1964, at Athens, Ga.
23	Billy Cunningham	Virginia	Feb. 20, 1963, in Chapel Hill
23	Paul Likins	Clemson	Dec. 4, 1955, in Chapel Hill
23	Lennie Rosenbluth	Clemson	Dec. 4, 1955, in Chapel Hill
22^	Tyler Zeller	Ohio	Mar. 23, 2012, in St. Louis, Mo.
22	Billy Cunningham	Maryland	Feb. 18, 1964, at College Park, Md.
22	Pete Brennan	Wake Forest	Jan. 4, 1958, in Chapel Hill
22	Lennie Rosenbluth	William & Mary	Feb. 7, 1956, in Chapel Hill
21	Sean May	Duke	Feb. 5, 2004, in Chapel Hill
21	Sean May	Akron	Dec. 14, 2003, in Chapel Hill
21	Mitch Kupchak	Tulane	Feb. 14, 1976, at New Orleans, La.
21	Bobby Jones	Duke	Jan. 20, 1973, in Chapel Hill
21	Billy Cunningham	South Carolina	Feb. 19, 1965, at Charlotte, N.C.
21	Billy Cunningham	South Carolina	Feb. 15, 1963, at Charlotte, N.C.
21	Doug Moe	Virginia	Jan. 14, 1961, at Charlottesville, Va.
21*	Lee Shaffer	Clemson	Mar. 5, 1959, at Raleigh, N.C.
21	Lennie Rosenbluth	Virginia	Jan. 10, 1956, in Chapel Hill









Harrison Barnes scored 40 points in the 2011 ACC Tournament semifinal vs. Clemson.



Sean May had a career-high 24 rebounds in the win over Duke in 2005 in Chapel Hill.

Key to symbols: *ACC Tournament game ^NCAA Tournament game (Bold indicates active player)


#Dixie Classic game ~NIT game

TOP 25 TAR HEEL ASSIST GAMES

As.	Player	Opponent	Date and Site
18	Raymond Felton	George Mason	Dec. 7, 2003, in Chapel Hill
17	Ed Cota	UNLV	Dec. 4, 1999, at Charlotte, N.C.
17	Jeff Lebo	Chattanooga	Nov. 18, 1988, in Chapel Hill
16	Kendall Marshall	Maryland	Feb. 4, 2012, in College Park, Md.
16	Kendall Marshall	Long Beach State	Dec. 10, 2011, in Chapel Hill
16	Kendall Marshall	Florida State	Feb. 6, 2011, in Chapel Hill
15	Kendall Marshall	Tennessee State	Nov. 22, 2011, in Chapel Hill
15	Kendall Marshall	UNC Asheville	Nov. 13, 2011, in Asheville, N.C.
14	Kendall Marshall	South Carolina	Nov. 25, 2011, in Las Vegas, Nev.
14^	Kendall Marshall	Washington	Mar. 20, 2011, in Charlotte, N.C.
14~	Raymond Felton	Wyoming	Mar. 24, 2003, in Chapel Hill
14	Ed Cota	Florida State	Jan. 24, 1998, in Chapel Hill
14	Ed Cota	Appalachian State	Jan. 17, 1998, in Chapel Hill
14	Phil Ford	NC State	Feb. 23, 1977, in Chapel Hill
14	Phil Ford	Brigham Young	Dec. 20, 1976, in Chapel Hill
14	Phil Ford	Howard	Nov. 29, 1975, in Chapel Hill
13	Kendall Marshall	NC State	Feb. 22, 2012, in Raleigh, N.C.
13	Kendall Marshall	Clemson	Feb. 18, 2012, in Chapel Hill
13	Kendall Marshall	Appalachian State	Dec. 17, 2011, in Chapel Hill
13	Ed Cota	Duke	Mar. 4, 2000, at Durham, N.C.
13	Ed Cota	Wake Forest	Feb. 12, 2000, in Chapel Hill
13	Ed Cota	Hampton	Nov. 23, 1998, at Hampton, Va.
13	Ed Cota	Georgia Tech	Feb. 8, 1998, at Atlanta, Ga.
13	Ed Cota	NC State	Jan. 21, 1998, at Raleigh, N.C.
13	Shammond Williams	Richmond	Nov. 19, 1997, at Richmond, Va.
13	Jeff McInnis	Florida State	Jan. 25, 1995, in Chapel Hill
13	King Rice	Kentucky	Dec. 27, 1989, at Louisville, Ky.
13	Kenny Smith	Miami (Fla.)	Dec. 6, 1986, in Chapel Hill
13	Jeff Lebo	Manhattan	Dec. 27, 1985, at Miami, Fla.
13	Kenny Smith	UCLA	Nov. 24, 1985, in Chapel Hill
13	Steve Hale	Clemson	Feb. 23, 1985, in Chapel Hill
13	Kenny Smith	The Citadel	Feb. 1, 1985, at Charlotte, N.C.
13	Kenny Smith	SMU	Jan. 13, 1985, at Greensboro, N.C.
13	Kenny Smith	Oral Roberts	Dec. 8, 1984, in Chapel Hill
13	Steve Hale	Duke	Mar. 3, 1984, in Chapel Hill
13*	Larry Brown	South Carolina	Feb. 28, 1963, at Raleigh, N.C.
dono	too ACC Tournament	nama	

13* Larry Brown South Carolina denotes ACC Tournament game ^ denotes NCAA Tournament game

~ denotes NIT game



YEARLY LEADERS

FIEL	_D	GOAL	PERCE	NTAGE
(MIN	25	FIELD	GOAL	S MADE)

(MIN. 85 FIELD GOALS MADE)				
Year		FGM	FGA	Pct.
1951-52	Al Lifson	163	401	.406
1952-53	Jerry Vayda	111	266	.417
1953-54	Jerry Vayda	123	298	.413
1954-55	Tony Radovich	85	194	.438
1955-56	Lennie Rosenbluth	227	496	.456
1956-57	Lennie Rosenbluth	305	631	.483
1957-58	Pete Brennan	170	388	.438
1958-59	Lee Shaffer	128	273	.468
1959-60	Lee Shaffer	169	388	.436
1960-61	Jim Hudock	94	188	.500
1961-62	Donnie Walsh*	85	152	.559
1962-63	Billy Cunningham	186	380	.487
1963-64	Charlie Shaffer	117	221	.525
1964-65	Billy Cunningham	237	481	.491
1965-66	Larry Miller	219	400	.548
1966z-67	Rusty Clark*	181	328	.552
1967-68	Charles Szcott	234	470	.498
1968-69	Bill Bunting*	217	363	.598
1969-70	Dennis Wuycik	148	270	.548
1970-71	Dennis Wuycik*	182	300	.607
1971-72	Bobby Jones*	127	190	.668
1972-73	Mitch Kupchak	99	164	.604
1973-74	Bobby Jones*	189	326	.580
1974-75	Mitch Kupchak	239	397	.602
1975-76	Tommy LaGarde*	156	255	.612
1976-77	Tommy LaGarde	108	182	.593
1977-78	Mike O'Koren*	173	269	.643
1978-79	Al Wood*	210	367	.572
1979-80	Al Wood	216	378	.571
1980-81	Sam Perkins	199	318	.626
1981-82	Sam Perkins	174	301	.578
1982-83	Brad Daugherty	110	197	.558
1983-84	Brad Daugherty	128	210	.610
1984-85	Brad Daugherty	238	381	.625
1985-86	Brad Daugherty*#	284	438	.648
1986-87	J.R. Reid	198	339	.584
1987-88	J.R. Reid	222	366	.607
1988-89	J.R. Reid	164	267	.614
1989-90	Kevin Madden	120	211	.569
1990-91	Pete Chilcutt	175	325	.538
1991-92	Eric Montross	140	244	.574
1992-93	Eric Montross	222	361	.615
1993-94	Rasheed Wallace	139	230	.604
1994-95	Rasheed Wallace*	238	364	.654
1995-96	Antawn Jamison*	201	322	.624
1996-97	Antawn Jamison	270	496	.544
1997-98	Vince Carter*	224	379	.591
1998-99	Brendan Haywood	160	247	.648
1999-00	Brendan Haywood*#	191	274	.697
2000-01	Brendan Haywood	155	262	.592
2001-02	Jawad Williams	104	202	.515
2002-03	Rashad McCants	215	438	.491
2003-04	Rashad McCants	216	451	.479
2004-05	Sean May	228	402	.567
2005-06	Tyler Hansbrough	199	349	.570
2005-00	Brandan Wright*	228	353	.646
2007-08	Tyler Hansbrough	289	535	.540
2007-00	Ty Lawson	182	342	.532
2009-10	Ed Davis	111	192	.578
2010-11	Tyler Zeller*	210	384	.547
2010-11	Tyler Zeller	220	398	.553
2012-13	Brice Johnson	90	176	.511
2012-10	Direct delitioni	30	170	.011

FREE THROW PERCENTAGE (MIN. 50 FREE THROWS MADE)

`			′	
Year	Player	FTM	FTA	Pct.
1951-52	Al Lifson	99	140	.707
1952-53	Al Lifson	100	142	.704
1953-54	Al Lifson	74	97	.763
1954-55	Tony Radovich	60	80	.750
1955-56	Tony Radovich	63	76	.829
1956-57	Lennie Rosenbluth	285	376	.758
1957-58	Harvey Salz	64	84	.761
1958-59	Lee Shaffer	74	96	.770
1959-60	York Larese*	131	151	.868
1960-61	York Larese	124	158	.785
1961-62	Larry Brown	101	127	.795
1962-63	Larry Brown	95	122	.779
1963-64	Ray Respess	52	66	.788
1964-65	Bob Lewis	123	175	.703
1965-66	Bob Lewis	222	274	.810
1966-67	Bob Lewis	167	211	.791
1967-68	Dick Grubar	64	90	.711
1968-69	Bill Bunting	143	173	.827



Tyler Hansbrough led UNC in scoring and rebounding for four seasons in a row.

robound	9 .000. 000.00	· ·		
1969-70	Charles Scott	169	215	.786
1970-71	Dennis Wuycik	169	197	.858
1971-72	Kim Huband	53	57	.930
1972-73	Ed Stahl	73	88	.830
1973-74	Darrell Elston	81	93	.871
1974-75	Phil Ford	126	161	.783
1975-76	Tommy LaGarde	106	131	.809
1976-77	Phil Ford*	157	184	.853
1977-78	Phil Ford	149	184	.810
1978-79	Mike O'Koren	144	188	.766
1979-80	Al Wood	118	154	.766
1980-81	Jimmy Black	93	118	.788
1981-82	Matt Doherty	71	92	.772
1982-83	Jim Braddock	67	81	.827
1983-84	Sam Perkins*	155	181	.856
1984-85	Steve Hale*	85	97	.876
1985-86	Steve Hale	85	103	.825
1986-87	Jeff Lebo*	79	93	.849
1987-88	Ranzino Smith	52	58	.897
1988-89	Jeff Lebo	89	103	.864
1989-90	Hubert Davis	59	74	.797
1990-91	Hubert Davis	81	97	.835
1991-92	Hubert Davis*	140	169	.828
1992-93	Donald Williams*	97	117	.829
1993-94	Donald Williams	77	100	.770
1994-95	Jerry Stackhouse	185	260	.712
1995-96	Jeff McInnis	88	110	.800
1996-97	Shammond Williams	88	108	.815
1997-98	Shammond Williams*	133	146	.911
1998-99	Jason Capel	76	89	.854
1999-00	Jason Capel	116	140	.829
2000-01	Joseph Forte	133	156	.853
2001-02	Jason Capel	112	136	.824
2002-03	Jawad Williams	97	129	.752
2003-04	Raymond Felton	85	105	.810
2004-05	Marvin Williams	138	163	847
2005-06	Reyshawn Terry	108	135	.800
2006-07	Wayne Ellington	51	61	.836
2007-08	Danny Green	69	79	.873
2008-09	Danny Green	52	61	.852
2009-10	Will Graves	50	62	.806
2010-11	Tyler Zeller	161	211	.763
2011-12	P.J. Hairston	52	62	.839
2012-13	Marcus Paige	51	61	.836

THREE-POINT FIELD GOAL PERCENTAGE (MIN. 25 FIELD GOALS MADE)

(MIN. 25 FIELD GOALS MADE)					
Year	Player	Made	Att	Pct.	
1982-83	Jim Braddock	43	93	.462	
1986-87	Jeff Lebo	67	149	.450	
1987-88	Jeff Lebo	78	168	.464	
1988-89	Steve Bucknall	62	148	.419	
1989-90	Rick Fox	70	160	.438	
1990-91	Hubert Davis*	64	131	.489	
1991-92	Hubert Davis	85	198	.429	
1992-93	Donald Williams	83	199	.417	
1993-94	Jeff McInnis	27	65	.415	
1994-95	Dante Calabria*	66	133	.496	
1995-96	Shammond Williams	3 46	116	.397	
1996-97	Shammond Williams	95	227	.419	
1997-98	Vince Carter	44	107	.411	
1998-99	Ademola Okulaia	59	137	.431	

1999-00	Jason Capel	46	121	.380
2000-01	Jason Capel	56	134	.418
2001-02	Adam Boone	34	79	.430
2002-03	Rashad McCants	72	174	.414
2003-04	Rashad McCants	78	191	.408
2004-05	Raymond Felton*	70	159	.440
2005-06	Wes Miller	64	145	.441
2006-07	Reyshawn Terry	45	103	.437
2007-08	Wayne Ellington	78	195	.400
2008-09	Ty Lawson	51	108	.472
2009-10	Will Graves	73	197	.371
2010-11	Leslie McDonald	51	134	.381
2011-12	Reggie Bullock	71	186	.382
2012-13	Reggie Bullock	88	202	.436


SCORING AVERAGE

SCORING AVERAGE				
Year	Player	PPG		
1910-11	Marvin Ritch	9.5		
1911-12	Junius Smith	12.0		
1912-13	Meb Long	10.1		
1913-14	Meb Long	12.7		
1914-15	Meb Long	11.1		
1915-16 1916-17	Meb Long Mac McDuffie	14.7 11.1		
1917-18	Peter Lynch	13.1		
1918-19	Peter Lynch	11.8		
1919-20	Billy Carmichael	10.8		
1920-21	Cartwright Carmichael	15.1		
1921-22	Cartwright Carmichael	12.6		
1922-23	Cartwright Carmichael	14.9		
1923-24	Jack Cobb	13.6		
1924-25	Jack Cobb	9.5		
1925-26	Jack Cobb	11.9		
1926-27	Bill Vanstory	8.1		
1927-28	Rufus Hackney	7.8		
1928-29	Henry Satterfield	7.3		
1929-30	Dave Neiman	6.7		
1930-31	Sandy Dameron	7.3		
1931-32 1932-33	Wilmer Hines Wilmer Hines	8.9 10.1		
1932-33	Virgil Weathers	7.8		
1933-34	Mel Nelson	9.6		
1935-36	Andy Bershak	6.8		
1936-37	Pete Mullis	8.3		
1937-38	Andy Bershak	7.5		
1938-39	George Glamack	9.1		
1939-40	George Glamack	17.6		
1940-41	George Glamack	20.6		
1941-42	Bob Rose	11.5		
1942-43	Fritz Nagy	10.4		
1943-44	Bernie Mock	9.1		
1944-45	Jim Jordan	11.2		
1945-46	John "Hook" Dillon	13.9		
1946-47	Jim Hamilton	11.4		
1947-48 1948-49	Bob Paxton	12.2		
1940-49	Coy Carson Nemo Nearman	15.3 13.2		
1950-51	Jack Wallace	13.9		
1951-52	Al Lifson	15.8		
1952-53	Al Lifson	14.7		
1953-54	Jerry Vayda	17.0		
1954-55	Lennie Rosenbluth	25.5		
1955-56	Lennie Rosenbluth*	26.7		
1956-57	Lennie Rosenbluth	28.0		
1957-58	Pete Brennan*	21.3		
1958-59	York Larese	15.1		
1959-60	Lee Shaffer*	18.2		
1960-61	York Larese	23.1		
1961-62	Larry Brown	16.5		
1962-63 1963-64	Billy Cunningham	22.7		
1963-64	Billy Cunningham* Billy Cunningham*	26.0 25.4		
1965-66	Bob Lewis*	27.4		
1966-67	Larry Miller	21.9		
1967-68	Larry Miller	22.4		
1968-69	Charles Scott	22.3		
1969-70	Charles Scott*	27.1		
1970-71	Dennis Wuycik	18.4		
1971-72	Robert McAdoo	19.5		
1972-73	George Karl	17.0		
1973-74	Bobby Jones	16.1		
1974-75	Mitch Kupchak	18.5		
1975-76	Phil Ford	18.6		
1976-77	Phil Ford	18.7		
1977-78	Phil Ford	20.8		
1978-79	Al Wood	17.8		
1979-80	Al Wood	19.0		

YEARLY LEADERS

1980-81	Al Wood	18.1
1981-82	James Worthy	15.6
1982-83	Michael Jordan	20.0
1983-84	Michael Jordan*	19.6
1984-85	Brad Daugherty	17.3
1985-86	Brad Daugherty	20.2
1986-87	Kenny Smith	16.9
1987-88	J.R. Reid	18.0
1988-89	J.R. Reid	15.9
1989-90	Rick Fox	16.2
1990-91	Rick Fox	16.9
1991-92	Hubert Davis	21.4
1992-93	Eric Montross	15.8
1993-94	Donald Williams	14.3
1994-95	Jerry Stackhouse	19.2
1995-96	Jeff McInnis	16.5
1996-97	Antawn Jamison	19.1
1997-98	Antawn Jamison*	22.2
1998-99	Ademola Okulaja	13.9
1999-00	Joseph Forte	16.7
2000-01	Joseph Forte	20.9
2001-02	Jason Capel	15.6
2002-03	Rashad McCants	17.0
2003-04	Rashad McCants*	20.0
2004-05	Sean May	17.5
2005-06	Tyler Hansbrough	18.9
2006-07	Tyler Hansbrough	18.4
2007-08	Tyler Hansbrough*	22.6
2008-09	Tyler Hansbrough	20.7
2009-10	Deon Thompson	13.7
2010-11	Tyler Zeller	15.7
	Harrison Barnes	15.7
2011-12	Harrison Barnes	17.1
2012-13	P.J. Hairston	14.6

	REBOUNDING AVERAGE	
Year	Player	RPG
1951-52	Howard Deasy	10.7
1952-53	Bud Maddie	11.6
1953-54	Paul Likins	10.9
1954-55	Lennie Rosenbluth	11.7
1955-56	Lennie Rosenbluth	11.5
1956-57	Pete Brennan	10.4
1957-58	Pete Brennan*	11.7
1958-59	Dick Kepley	7.3
1959-60	Doug Moe	11.3
1960-61	Doug Moe	14.0
1961-62	Jim Hudock	10.1
1962-63	Billy Cunningham*	16.1
1963-64	Billy Cunningham*	15.8
1964-65	Billy Cunningham*	14.3
1965-66	Larry Miller	10.3
1966-67	Rusty Clark	10.3
1967-68	Rusty Clark	11.0
1968-69	Rusty Clark	9.2
1969-70	Lee Dedmon	9.4
1970-71	Lee Dedmon	8.5
1971-72	Robert McAdoo	10.1
1972-73	Bobby Jones	10.5
1973-74	Bobby Jones	9.8
1974-75	Mitch Kupchak	10.8
1975-76	Mitch Kupchak*	11.3
1976-77	Tommy LaGarde	7.4
1977-78	Mike O'Koren	6.7
1978-79	Mike O'Koren	7.2
1979-80	Mike O'Koren	7.4
1980-81	James Worthy	8.4
1981-82	Sam Perkins	7.8
1982-83	Sam Perkins	9.4
1983-84	Sam Perkins	9.6
1984-85	Brad Daugherty*	9.7
1985-86	Brad Daugherty	9.0
1986-87	J.R. Reid	7.4
1987-88	J.R. Reid	8.9
1988-89	Scott Williams	7.3
1989-90	Scott Williams	7.3
1990-91	George Lynch	7.4
1991-92	George Lynch	8.8
1992-93	George Lynch	9.6
1993-94	Eric Montross	8.1
1994-95	Jerry Stackhouse	8.2
1995-96	Antawn Jamison	9.7
1996-97	Antawn Jamison	9.4
1997-98	Antawn Jamison*	10.5
1998-99	Ademola Okulaja	8.4
1999-00	Brendan Haywood	7.5
2000-01	Jason Capel	7.3
	•	



Ed Cota led the ACC in assists four years in a row, tallying over 1,000 in his career.

	Brendan Haywood	7.3
2001-02	Jason Capel	8.6
2002-03	Jawad Williams	5.6
2003-04	Sean May*	9.8
2004-05	Sean May	10.7
2005-06	Tyler Hansbrough	7.8
2006-07	Tyler Hansbrough	7.9
2007-08	Tyler Hansbrough*	10.2
2008-09	Tyler Hansbrough	8.1
2009-10	Ed Davis	9.2
2010-11	John Henson	10.1
2011-12	John Henson*	9.9
2012-13	James Michael McAdoo	7.3

ASSISTS

rear	Player	ASSISIS
1968-69	Charles Scott	108
1969-70	Eddie Fogler	92
1970-71	Steve Previs	90
1971-72	Steve Previs	151
1972-73	George Karl	192
1973-74	Darrell Elston	158
1974-75	Phil Ford	161
1975-76	Phil Ford*	203
1976-77	Phil Ford*	217
1977-78	Phil Ford*	172
1978-79	Mike O'Koren	99
1979-80	Mike O'Koren	104
1980-81	Jimmy Black	188
1981-82	Jimmy Black*	213
1982-83	Matt Doherty	150
1983-84	Matt Doherty	124
1984-85	Kenny Smith	235
1985-86	Kenny Smith	210
1986-87	Kenny Smith	209
1987-88	Jeff Lebo	159
1988-89	Steve Bucknall	196
1989-90	King Rice	217
1990-91	King Rice	207
1991-92	Derrick Phelps	207
1992-93	Derrick Phelps	196
1993-94	Derrick Phelps	176
1994-95	Jeff McInnis	180
1995-96	Jeff McInnis	170
1996-97	Ed Cota*	234
1997-98	Ed Cota*	274
1998-99	Ed Cota*	238
1999-00	Ed Cota*	284
2000-01	Ronald Curry	119
2001-02	Adam Boone	89
2002-03	Raymond Felton	236
2003-04	Raymond Felton*	213
2004-05	Raymond Felton*	248
2005-06	Bobby Frasor	136
2006-07	Ty Lawson	213
2007-08	Ty Lawson	165
2008-09	Ty Lawson*	230
2009-10	Larry Drew II	222
2010-11	Kendall Marshall*	230
2011-12	Kendall Marshall*#	351
2012-13	Marcus Paige	161
	3	

	BLOCKED SHOTS	
Year	Player	Blocks
1975-76	Mitch Kupchak	32
1976-77	Tommy LaGarde	31
1977-78	Jeff Wolf	23
1978-79	Pete Budko	27
1979-80	Jeff Wolf	28
1980-81	Sam Perkins	67
1981-82	Sam Perkins	53
1982-83	Sam Perkins	65
1983-84	Sam Perkins	60
1984-85	Warren Martin	81
1985-86	Warren Martin	81
1986-87	Dave Popson	27
	J.R. Reid	27
	Scott Williams	27
1987-88	Scott Williams	43
1988-89	Scott Williams	50
1989-90	Scott Williams	41
1990-91	Pete Chilcutt	35
1991-92	Kevin Salvadori	63
1992-93	Eric Montross	47
1993-94	Rasheed Wallace	63
1994-95	Rasheed Wallace	93
1995-96	Serge Zwikker	49
1996-97	Serge Zwikker	61
1997-98	Makhtar Ndiaye	54
1998-99	Brendan Haywood	60
1999-00	Brendan Haywood	91
2000-01	Brendan Haywood*	120
2001-02	Kris Lang	33
2002-03	Jawad Williams	37
2003-04	Sean May	37
2004-05	Sean May	38
2005-06	Danny Green	32
2006-07	Brandan Wright	65
2007-08	Deon Thompson	51
2008-09	Ed Davis	65
2009-10	Ed Davis	64
2010-11	John Henson*	118
2011-12	John Henson*	101
2012-13	Desmond Hubert	30

STEALS

Year	Player	Steals
1975-76	Walter Davis	71
1976-77	Walter Davis	78
1977-78	Dudley Bradley	61
1978-79	Dudley Bradley*	97
1979-80	Mike O'Koren	43
1980-81	Jimmy Black	64
1981-82	Jimmy Black	58
1982-83	Michael Jordan	78
1983-84	Michael Jordan	50
1984-85	Kenny Smith	64
1985-86	Steve Hale	55
1986-87	Kenny Smith	51
1987-88	Scott Williams	45
1988-89	Rick Fox	47
1989-90	Rick Fox	54
	King Rice	54
1990-91	Rick Fox	70
1991-92	Derrick Phelps	78
1992-93	George Lynch	89
1993-94	Derrick Phelps	60
1994-95	Jerry Stackhouse	50
1995-96	Jeff McInnis	38
1996-97	Ed Cota	57
1997-98	Ed Cota	58
1998-99	Ademola Okulaja	46
1999-00	Joseph Forte	54
2000-01	Joseph Forte	67
2001-02	Jason Capel	29
2002-03	Raymond Felton	56
2003-04	Raymond Felton	63
2004-05	Raymond Felton	72
2005-06	Tyler Hansbrough	38
2006-07	Ty Lawson	58
2007-08	Tyler Hansbrough	59
2008-09	Ty Lawson*	75
2009-10	Marcus Ginyard	44
2010-11	Dexter Strickland	46
2011-12	Kendall Marshall	43
2012-13	James Michael McAdoo	54

*Denotes ACC leader #Denotes NCAA leader

ANNUAL UNC TEAM STATISTICS

Year 1946-47	GP	Field Goals Made-Att.	Pct.	3Pt. Field Made-Att.		Free Thro Made-Att.		Rebounds Off-Def	Tot-Avg.	A	то	BLK	STL	PF-D	Points-Avg. 1433-53.1
1947-48	1	1 1 2	11 1	T. MINTER	14/16	- NO 1 00	int			6140110		VOVO	10 65		1452-53.8
1948-49		. 3 95	76	p To Park	The	0-1-1		Mark.	A Park	1 147	1118		MA	BULL !	1486-59.4
949-50	25	614				416								526	1652-57.0
950-51	27	682-2025	.336			402-709	.668							020	1767-65.1
951-52	27														1741-64.5
952-53	27	659				423									2014-74.6
953-54	21	499-1322	.377			441-701	.629		859-40.9					478	1439-68.5
954-55	21	549-1386 623-1515	.396			494-722	.684		794-37.8					396-21	1592-75.8
9 <u>55-56</u> 956-57	23 32	860-1996	.411 .431			593-862 817-1165	.688		1106-48.1 1495-46.7					417 586	1839-80.0 2537-79.3
957-58	26	642-1621	.396			583-840	.694		1157-44.5					493	1867-71.8
958-59	25	648-1509	.429			501-742	.691		1132-45.3					444	1797-71.9
959-60	24	606-1467	.413			542-715	.758		1101-45.9					563	1754-73.1
960-61	23	664-1497	.444			437-651	.671		1148-49.9					429	1765-76.7
961-62	17	450-959	.469			330-495	.667		708-41.6					374	1230-72.4
962-63	21	628-1368	.459			352-520	.676		918-43.7					390	1608-76.6
963-64 964-65	24 24	731-1625 757-1600	.450 .473			399-607 400-605	.657 .661		1171-48.8 1092-45.5					477 438	1861-77.6 1914-79.8
965-66	27	838-1620	.517			508-693	.783		1092-45.5					453	2184-80.9
966-67	32	1016-2154	.472			598-894	.669		1505-47.0					598	2630-82.2
967-68	32	1028-2261	.455			624-916	.681		1511-47.2					570	2680-83.8
968-69	32	1094-2228	.491			656-912	.717		1468-45.9	485				584	2844-88.9
969-70	27	931-1936	.481			537-747	.719		1236-45.8	403				530	2399-88.9
970-71	32	1010-1935	.522			686-923	.743		1382-43.2	586				654	2706-84.6
971-72	31	1031-1954	.528			700-942	.743		1378-44.5	683				641	2762-89.1
972-73 973-74	33 28	1150-2181 1015-1952	.527 .520			496-703 407-577	.706 .705		1405-42.6 1144-40.9	855 677				675 574	2796-84.7 2437-87.0
973-74 974-75	31	1015-1952	.536			549-556	.701		1090-35.2	391				699	2417-78.0
975-76	29	966-1838	.526			537-715	.751		1086-37.4	598		74	279	567	2469-85.1
976-77	33	1054-1961	.537			651-873	.746		1124-34.1	656		93	356	684	2759-83.6
977-78	31	1008-1895	.532			497-756	.657		1111-35.8	595		93	294	633-18	2513-81.1
978-79	29	861-1614	.533			496-688	.721		936-32.3	428		112	278	533-8	2218-76.5
979-80	29	838-1603	.523			448-669	.670		994-32.6	462		110	225	559-18	2124-73.2
980-81	37	1028-1969	.522			604-826	.731		1264-34.2	545		146	272	636-17	2660-71.9
981-82	34	895-1668	.537			477-689	.692		999-29.4	583	438	110	239	471-6	2269-66.7
982-83	36	1072-2082	.515	132-302	.437	629-849	.741		1268-35.2	597	509	173	248	673-19	2905-80.7
983-84 984-85	31 36	966-1779 1039-1925	.543 .540			551-704 569-748	.783 .761		1073-34.6 1215-33.8	605 702	476 556	157 159	221	499-10 604-24	2483-80.1 2647-73.5
985-86	34	1197-2140	.559			551-747	.738		1272-37.4	800	522	152	271	642-20	2945-86.6
986-87	36	1238-2304	.537	213-488	.436	596-826	.722		1329-36.9	782	567	103	319	662-15	3285-91.3
987-88	34	1013-1892	.535	169-393	.430	596-820	.727		1175-34.6	618	581	105	252	574-15	2791-82.1
988-89	37	1228-2328	.527	186-478	.389	689-950	.725		1418-38.3	788	634	122	285	645-17	3331-90.0
989-90	34	1044-2098	.498	206-565	.365	525-765	.686		1281-37.7	594	584	114	309	607-21	2808-82.6
990-91	35	1134-2257	.502	192-483	.398	607-866	.701		1455-41.6	699	566	148	315	574-6	3067-87.6
991-92	33	1039-2080	.500	232-599 168-452	.387		.716		1264-38.3	616	538	142	283	598-15	2756-83.5
992-93 993-94	38 35	1219-2407 1091-2188	.506 .499	144-437	.372 .330	666-943 670-1008	.706 .665		1561-41.1 1531-43.7	698 649	581 532	145 219	357 285	602-10 579-11	3272-86.1 2996-85.6
994-95	34	1044-2055	.508	266-648	.410	517-763	.678		1290-37.9	576	437	177	211	476-5	2871-84.4
995-96	32	919-1869	.492	235-593	.396	411-613	.670	420-823	1243-38.8	559	429	110	172	471-6	2484-77.6
996-97	35	1018-2124	.479	188-506	.372	485-713	.680	530-925	1455-41.6	632	495	142	261	547-10	2709-77.4
997-98	38 34	1131-2184 868-1841	.518 .471	185-511 175-460	.362	666-937 517-720	.711 .718	490-1022 435-923	1512-39.8 1358-39.9	699 541	493 530	188 134	259 192	533-13 505-8	3113-81.9 2428-71.4
999-00 000-01	36 33	1014-2066 945-1972	.491 .479	169-492 189-519	.343	518-740 532-794	.700 .670	438-956 411-952	1394-38.7 1363-41.3	609 576	536 518	178 184	210 244	580-11 576-8	2715-75.4 2611-79.1
001-02	28	707-1612	.439	212-606	.350	396-534	.690	305-666	971-34.7	477	461	99	167	508-14	2022-72.2
002-03	35	900-2062	.436	290-822	.353	434-655	.663	400-796	1196-34.2	555	522	163	293	601-8	2524-72.1
003-04	30	877-1913	.458	195-555	.351	515-749	.688	460-731	1191-39.7	540	462	120	285	554-11	2464-82.1
004-05	37	1128-2260	.499	277-687	.403	724-998	.725	502-997	1499-40.5	706	594	142	362	662-9	3257-88.0
005-06	31	863-1809	.477	215-573	.375	519-733	.708	432-805	1237-39.9	552	512	127	242	531-6	2460-79.4
006-07	38	1187-2379	.499	215-600	.358	669-940	.712	522-1029	1551-40.8	696	524	173	309	647-7	3258-85.7
007-08 008-09	39 38	1250-2564 1205-2509	.488	216-580 264-682	.372	738-975 739-983	.757 .752	605-1090 556-1041	1695-43.5 1597-42.0	656 685	560 472	174 196	318 325	658-9 609-6	3454-88.6 3413-89.8
008-09	37	1012-2294	.441	176-535	.329	558-854	.653	558-995	1553-42.0	576	562	209	250	564-4	2758-74.5
010-11	37	1044-2318	.450	190-580	.328	590-878	.672	525-1053	1578-42.6	573	493	204	232	597-5	2868-77.5
)11-12	38	1134-2473	.459	194-579	.335	629-922	.682	589-1122	1711-45.0	659	454	221	259	551-3	3091-81.3
012-13	36	1023-2321	.441	272-723	.376	442-655	.675	488-899	1387-38.5	616	442	117	303	538-5	2762-76.7

ANNUAL OPPONENT TEAM STATISTICS

	Field	d Goals		3Pt. Field	Goals	Free Thre	OWC.	Rebounds							
Year	GP	Made-Att.	Pct.	Made-Att.		Made-Att		Off-Def	Tot-Avg.	Α	то	BLK	STL	PF-D	Points-Avg.
1953-54	21	422-1320	.320	Muuc-Att.	101.	491-725	.677	OII-DCI	797-37.9				0.1	452	1335-63.6
1954-55	21	563-1542	.365	MI-Cleo/E		471-625	.754		993-47.3	- Alcold				422-20	1599-76.1
1955-56	23	569-1636	.348	III COM		495-747	.663	2	991-43.1			7.787	21 / 1	487	1633-71.0
1956-57	32	720-2043	.352			658-956	.688		1151-35.9					761	2098-65.5
1957-58	26	605-1563	.387			475-602	.789		106140.8					565	1688-64.9
1958-59	25	627-1606	.390			375-598	.627		1113-44.5					500	1629-65.2
1959-60	24	531-1415	.375			432-634	.681		1019-42.5					471	1494-62.3
960-61	23	549-1381	.398			414-605	.684		922-40.1					450	1512-65.7
961-62	17	472-1042	.453			291-475	.613		720-42.4					381	1235-72.6
962-63	21	576-1316	.438			335-483	.694		878-41.8					404	1487-70.8
963-64	24	723-1657	.436			413-602	.686		1054-44.0					477	1859-77.5
964-65	24	752-1681	.447			359-531	.676		1057-44.0					463	1863-77.6
965-66	27	818-1709	.479			369-551	.669		1035-39.0					533	2005-75.3
966-67	32	873-1854	.471			531-772	.688		1392-43.5					701	2277-71.2
967-68	32	912-2052	.444			492-708	.695		1370-42.8					684	2316-72.4
968-69	32	937-2076	.451			547-781	.700		1295-40.5	319				672	2421-75.7
969-70	27	798-1810	.441			532-742	.717		1201-44.5	255				567	2128-78.8
970-71	16	437-1020	.428			248-378	.656		611-38.2					322	1122-70.1
971-72	31	808-1918	.421			597-853	.700		1153-37.2	368				695	2213-71.4
972-73	33	967-2161	.447			469-679	.691		1237-37.5	419				725	2403-72.8
973-74	28	870-1895	.459			368-521	.706		1049-37.5	354				594	2108-75.3
974-75	31	1014-2154	.471			389-556	.700		1090-35.2	391				699	2417-78.0
975-76	29	886-1886	.470			382-541	.706		1010-34.8	403			170	699	2154-74.3
976-77	33	978-2050	.477			440-626	.703		1078-32.7	417			218	762	2396-72.6
977-78	31	875-1769	.495			442-618	.715		935-30.2	453			216	710-40	2192-70.7
978-79	29	761-1620	.470			376-508	.740		847-29.2	336			171	619-27	1898-65.4
979-80	29	798-1610	.496			375-542	.692		861-29.7	401			182	584-29	1971-68.0
980-81	37	975-2128	.458			394-579	.680		1065-28.8	467	302		302	752-30	2344-63.4
981-82	34	811-1742	.466			263-407	.646		873-25.7	418	493		188	641-22	1885-55.4
982-83	36	945-2130	.444	103-260	.396	476-701	.679		1151-32.0	489	569		233	779-33	2469-68.6
983-84	31	851-1892	.450			308-476	.647		940-30.3	455	524		203	631-28	2010-64.8
984-85	36	989-2197	.450			398-600	.663		1085-30.1	534	453		285	607-23	2376-66.0
985-86	34	942-2163	.436	100.010	000	462-672	.688		1108-32.6	523	561		255	697-25	2346-69.0
986-87	36	1043-2210	.472	130-342	.380	479-689	.695		1125-31.3	589	660		236	742-31	2695-74.9
987-88	34 37	939-2063	.455	195-519	.376	417-605	.689		1043-30.7	490	536		260	687-21	2490-73.2
988-89	37	1147-2530	.453	216-637	.339	439-648	.677		1338-36.2	603	654		343	808-21	2949-79.7
989-90	34	996-2168	.459	206-565	.365	452-652	.693		1281-35.1	555	581		293	697-18	2650-77.9
990-91	35	974-2329	.418	197-622	.317	362-568	.637		1225-35.0	519	635		270	708-21	2507-71.6
991-92	33	909-2093	.434	232-599	.387	444-630	.705		1119-33.9	526	566	118	252	614-19	2494-75.6
992-93	38	978-2370	.431	235-716	.328	405-603	.672		1222-32.2	536	581	138	273	750-20	2596-68.3
993-94	35	923-2336	.395	273-802	.340	414-636	.651		1234-35.3	498	549	134	261	791-34	2533-72.4
994-95	34	960-2326	.413	299-879	.340	297-423	.702		1230-36.2	503	434	95	226	652-22	2516-74.0
995-96	32	826-2004	.412	308-857	.359	313-469	.667	401-642	1043-32.6	462	369	80	224	603-9	2273-71.0
996-97	35	867-2154	.403	275-849	.324	325-523	.621	447-680	1127-32.2	453	479	98	256	644-19	2334-66.7
997-98 998-99	38 34	923-2403 822-2091	.384	282-879 246-752	.321	366-542 316-480	.675 .658	525-703 426-628	1228-32.3 1054-31.0	472 434	503 378	81 121	230 267	758-26 615-13	2494-65.6 2206-64.9
999-00	36	953-2338	.408	229-744	.308	393-569	.691	510-735	1245-34.6	516	419	117	298	662-12	2528-70.2
000-01	33	859-2196	.391	243-749	.324	380-578	.657	469-758	1227-37.2	461	447	108	298	669-16	2341-70.9
001-02	28	803-1776	.452	216-596	.362	386-546	.707	362-685	1047-37.4	394	357	99	259	534-13	2208-78.9
002-03	35	920-2103	.437	225-651	.346	427-618	.691	472-877	1349-38.5	489	581	153	288	637-15	2492-71.2
003-04	30	799-1798	.444	229-650	.352	416-597	.697	364-697	1061-35.4	452	541	125	247	625-22	2243-74.8
004-05	37	913-2274	.401	284-834	.341	490-689	.711	452-770	1222-33.0	500	658	173	328	808-30	2600-70.3
005-06	31	779-1894	.411	200-605	.331	370-522	.708	377-609	986-31.8	406	465	114	282	639-10	2128-68.6
006-07	38	962-2311	.416	254-751	.338	430-646	.666	425-802	1227-32.3	509	613	152	284	792-29	2608-68.6
007-08	39	1061-2490	.426	278-852	.326	428-641	.668	446-820	1266-32.5	534	628	195	309	807-25	2828-72.5
008-09	38	1013-2468	.410	274-814	.337	435-627	.694	494-863	1357-35.7	518	605	167	266	785-28	2735-72.0
009-10	37	984-2389	.412	284-829	.343	409-585	.699	484-870	1354-36.6	536	508	168	318	713-21	2661-71.9
					004	000 500	050	454 000	4040 00 0	474	F00	444	070	744.00	0545.00.0
	37	948-2339	.405	267-806	.331	382-580	.659	454-889	1343-36.3	474	528	114	278	744-23	2545-68.8
2010-11 2011-12 2012-13	37 38 36	948-2339 957-2431 918-2170	.405 .394 .423	267-806 275-862 248-717	.331	382-580 360-529 408-581	.659 .681 .702	454-889 425-888 417-911	1343-36.3 1313-34.6 1328-36.9	445	528 507 558	114 129 134	278 238 244	744-23 784-30 599-12	2545-68.8 2549-67.1 2492-69.2



Roy Williams, Ty Lawson and Michael Jordan after Lawson won the Cousy Award and Jordan was announced as a member of the Naismith Hall of Fame Class of 2009.

NAISMITH MEMORIAL BASKETBALL HALL OF FAME

Bernard Carnevale: Coach, 1970 Frank McGuire: Coach, 1977 Dean Smith: Coach, 1983 Billy Cunningham: Player, 1986 Bob McAdoo: Player, 2000 Larry Brown: Coach, 2002 James Worthy: Player, 2003 Roy Williams: Coach, 2007 Michael Jordan: Player, 2009

NABC COLLEGIATE BASKETBALL HALL OF FAME

Bernard Carnevale: Coach, 1970 Frank McGuire: Coach, 1977 Dean Smith: Coach, 1983 Billy Cunningham: Player, 1986 Bob McAdoo: Player, 2000 Larry Brown: Coach, 2002 James Worthy: Player, 2003 Roy Williams: Coach, 2007 Phil Ford: Player, 2012

CONSENSUS FIRST-TEAM ALL-AMERICAS

Cartwright Carmichael: 1923, 1924 Jack Cobb: 1924, 1925, 1926 George Glamack: 1940, 1941 Lennie Rosenbluth: 1957 Larry Miller: 1968 Robert McAdoo: 1972 Phil Ford: 1977, 1978 James Worthy: 1982 Michael Jordan: 1983, 1984 Sam Perkins: 1983, 1984 Kenny Smith: 1987 J.R. Reid: 1988 Jerry Stackhouse: 1995 Antawn Jamison: 1998 Joseph Forte: 2001 Tyler Hansbrough: 2007, 2008, 2009

• 16 Tar Heels have earned consensus All-America honors on 25 occasions. UNC is second in NCAA history with 25 selections (Kansas has 28) and is tied for third with Purdue with 16 players (Kansas has 21 players and Kentucky 19).

ALL-AMERICAS

(First-team selections unless noted)

Cartwright Carmichael: 1923, 1924 Jack Cobb: 1924, 1925, 1926 George Glamack: 1940, 1941

Jim Jordan: Helms Foundation, 1945 (2nd), 1946 John "Hook" Dillon: The Sporting News, 1946; Maxwell, 1946; Converse,1946 (2nd); Helms Foundation, 1946 (3rd)

Lennie Rosenbluth: Associated Press, 1956 (2nd), 1957; United Press International, 1956 (2nd), 1957; Helms Foundation, 1956, 1957; NEA, 1956 (3rd), 1957; Colliers, 1956 (3rd), 1957; Converse, 1956 (2nd), 1957; USBWA, 1957

Tommy Kearns: Converse, 1957 (2nd); Associated Press, 1958 (3rd)

Pete Brennan: Associated Press, 1958; The Sporting News, 1958; USBWA, 1958; Converse, 1958; United Press International, 1958 (2nd), Helms Foundation, 1958 (2nd)

Lee Shaffer: American Weekly, 1959 (3rd); USBWA, 1960

York Larese: Associated Press, 1959 (3rd); Coaches, 1960 (3rd), 1961 (2nd); The Sporting News, 1961 (2nd); NEA, 1961 (2nd); United Press International, 1961 (3rd); Converse,

1961 (2nd)

Doug Moe: The Sporting News, 1959 (2nd); USBWA, 1961, The Sporting News, 1961 (2nd)

Billy Cunningham: USBWA, 1964, 1965; Helms Foundation, 1965; The Sporting News, 1965 (2nd) **Bob Lewis:** Helms Foundation, 1966, 1967; Associ-

ated Press, 1966 (2nd)

Larry Miller: USBWA, 1967, 1968; Helms Foundation, 1967, 1968; Converse, 1967, 1968; Associated Press, 1968; United Press International, 1968; Coaches, 1968

Charles Scott: USBWA, 1969, 1970; Coaches, 1969, 1970; Helms Foundation, 1969, 1970; Converse, 1969, 1970; Basketball Weekly, 1969, 1970; NBA Coaches, 1970; Associated Press, 1970 (2nd); United Press International, 1970 (2nd); NEA, 1970

Bill Chamberlain: NBA Coaches, 1972 (2nd)
Robert McAdoo: NBA Coaches, 1972; Helms Foundation, 1972; NEA, 1972; The Sporting News, 1972; Associated Press, 1972 (2nd) Dennis Wuycik: Helms Foundation, 1972; Basketball

Weekly, 1972

Bobby Jones: USBWA, 1974; Coaches, 1974 (2nd); Associated Press, 1974 (2nd); United Press International, 1974 (2nd)

Mitch Kupchak: Citizen Savings Helms Foundation 1975, 1976; USBWA, 1976; Coaches, 1976; Converse, 1976; Associated Press, 1976 (2nd); United Press International, 1976 (2nd); Basketball Weekly, 1976 (3rd)

Phil Ford: Basketball Weekly, 1976, 1977, 1978; Coaches, 1976, 1977, 1978; Associated Press, 1976 (2nd), 1977, 1978; United Press International, 1976 (2nd), 1977 (2nd), 1978; Citizen Savings (Helms

11 NATIONAL PLAYERS OF THE YEAR

CONSENSUS NATIONAL PLAYERS OF THE YEAR

Phil Ford: 1978 (co-consensus with Butch Lee, Marquette)

Michael Jordan: 1984 Antawn Jamison: 1998 Tyler Hansbrough: 2008

BY PLAYER

Jack Cobb: 1926 (Helms Foundation)

George Glamack: 1940 (Helms Foundation), 1941 (Helms Foundation)
Lennie Rosenbluth: 1957 (Helms Foundation)
Phil Ford: 1978 (USBWA, NABC, Sporting News, John Wooden Award)

James Worthy: 1982 (Helms Foundation)

Michael Jordan: 1983 (Sporting News), 1984 (Sporting News, Associated Press, United Press International, USBWA, NABC, Basketball Weekly, John Wooden Award, Naismith Award, Rupp Trophy)

Kenny Smith: 1987 (Basketball Times)

Jerry Stackhouse: 1995 (Sports Illustrated)

Antawn Jamison: 1998 (Associated Press, John Wooden Award, Naismith Award, NABC, USBWA, Sporting News, CBS/Chevrolet, Basketball America, Basketball Times, Basketball News, Rupp Trophy)

Sean May: 2005 (Sports Illustrated) Tyler Hansbrough: 2008 (Associated Press, USBWA, NABC, John Wooden Award, Naismith Award, Sports Illustrated, Sporting News, ESPN.com, Rupp Trophy, CBS/Chevrolet, Basketball Times)

BY AWARD

Associated Press: Jordan (1984), Jamison (1998), Hansbrough (2008) Wooden: Ford (1978), Jordan (1984), Jamison (1998), Hansbrough

Jordan (1984), Jamison (1998), Hansbrough (2008) Sporting News: Ford (1978), Jordan (1983, 1984), Jamison (1998),

Hansbrough (2008)

NABC: Ford (1978), Jordan (1984), Jamison (1998), Hansbrough (2008) USBWA: Ford (1978), Jordan (1984), Jamison (1998), Hansbrough (2008)

Helms Foundation: Cobb (1926), Glamack (1940, 1941), Rosenbluth (1957), Worthy (1982)

Rupp Trophy: Jordan (1984), Jamison (1998), Hansbrough (2008) Sports Illustrated: Stackhouse (1995), May (2005), Hansbrough (2008)
Basketball Times: Smith (1987), Jamison (1998), Hansbrough (2008)
ESPN.com: Hansbrough (2008)

CBS/Chevrolet: Jamison (1998), Hansbrough (2008)

UPI: Jordan (1984)

Basketball Weekly: Jordan (1984) Basketball America: Jamison (1998)

Basketball News: Jamison (1998)

Foundation), 1976, 1977, 1978; Sporting News, 1976, 1977 (2nd), 1978; USBWA, 1977, 1978

Tommy LaGarde: The Sporting News, 1977 (2nd)

Mike O'Koren: Citizen Savings Helms Foundation 1978, 1979, 1980; Converse, 1978, 1979, 1980; Basketball Weekly, 1978 (2nd), 1979, 1980 (2nd); USBWA, 1979, 1980; The Sporting News, 1979, 1980; Coaches, 1979 (2nd), 1980 (2nd); United Press International, 1979 (2nd), 1980 (3rd)

Al Wood: Converse, 1980, 1981; USBWA, 1981; Citizen Savings Helms Foundation 1981; Associated Press, 1981 (2nd); NABC, 1981 (2nd)

James Worthy: USBWA, 1981, 1982; United Press International, 1982; NABC, 1982; The Sporting News, 1982; Basketball Weekly, 1982; Naismith, 1982; NBA Coaches, 1982; Converse, 1982; First Interstate Bank Helms Foundation 1982; Associated Press, 1982 (2nd)

Sam Perkins: USBWA, 1982, 1983, 1984; Converse, 1982, 1983, 1984; First Interstate Bank Helms Foundation 1982, 1983, 1984; United Press International, 1982 (2nd), 1983, 1984; Naismith, 1982 (2nd), 1983, 1984; The Sporting News, 1982 (2nd), 1983 (2nd), 1984; Basketball Weekly, 1982 (2nd), 1983 (2nd), 1984; NABC, 1982 (2nd), 1983 (2nd), 1984 (2nd); ESPN, 1983, 1984; ABAUSA, 1983, 1984; Associated Press, 1983 (3rd), 1984; Basketball Times, 1983 (3rd), 1984; NBA Coaches, 1984

Michael Jordan: Associated Press, 1983, 1984; United Press International, 1983, 1984; The Sporting News, 1983, 1984; USBWA, 1983, 1984; NABC, 1983, 1984; Naismith, 1983, 1984; NBA Coaches, 1983, 1984; Basketball Weekly, 1983, 1984; ESPN, 1983, 1984; ABAUSA, 1983, 1984; Basketball

Times, 1983, 1984; First Interstate Bank Helms Foundation 1983, 1984; Converse, 1983, 1984

Brad Daugherty: USBWA, 1986; Basketball Weekly, 1986; Associated Press, 1986 (2nd); United Press International, 1986 (2nd); NABC, 1986 (2nd); The Sporting News, 1986 (2nd)

Kenny Smith: Associated Press, 1987; United Press International, 1987; USBWA, 1987; NABC, 1987; Basketball Times, 1987; Basketball Weekly, 1987; The Sporting News, 1987; Naismith Board, 1987; First Interstate Bank Helms Foundation 1987; Converse, 1987

J.R. Reid: Associated Press, 1988; Basketball Weekly, 1988; USBWA, 1988; United Press International, 1988 (2nd); The Sporting News, 1988 (2nd); Basketball Times, 1988, 1989 (3rd); NABC, 1988, 1989 (3rd)



Phil Ford (center) won the Wooden Award and was the consensus National Player of the Year as a senior in 1978.

Rick Fox: Sporting News, 1991 (3rd)

Eric Montross: Naismith, 1994; Classic Games John
R. Wooden All-America Team, 1993, 1994; Associated Press, 1993 (2nd), 1994 (2nd); NABC, 1993 (2nd), 1994; The Sporting News, 1993 (2nd), 1994 (2nd); Basketball Weekly, 1993 (2nd), 1994; United Press International, 1993 (3rd); Basketball Times, 1993 (3rd), 1994

Jerry Stackhouse: Associated Press, 1995; United Press International, 1995; USBWA, 1995; NABC, 1995; John Wooden Team, 1995; The Sporting News, 1995 (2nd); Basketball Times, 1995 (2nd)

Rasheed Wallace: The Sporting News, 1995; Basketball Times, 1995; John Wooden Team, 1995; Associated Press, 1995 (2nd); United Press International, 1995 (2nd); USBWA, 1995 (2nd); NABC, 1995 (2nd) **Antawn Jamison:** John Wooden Team, 1997, 1998;

Associated Press, 1997 (2nd), 1998; NABC, 1997 (2nd), 1998; The Sporting News, 1997 (2nd), 1998; Basketball Weekly, 1997 (2nd), 1998; Basketball Times, 1997 (3rd), 1998; USBWA, 1998; Basketball America, 1998; Basketball News, 1998

Vince Carter: John Wooden Team, 1998; Associated Press, 1998 (2nd); The Sporting News, 1998 (2nd); Basketball Times, 1998 (2nd); Basketball Weekly, 1998 (3rd); Basketball News, 1998 (2nd); USBWA,

1998 (2nd)
Shammond Williams: Basketball News, 1998 (3rd)
Brendan Haywood: The Sporting News, 2001 (2nd); NABC (3rd)

Joseph Forte: Associated Press, 2001; NABC, 2001; USBWA, 2001; The Sporting News, 2001; Basket-ball Times, 2001; CBS Sportsline, 2001; ESPN,

2001, John Wooden Team, 2001

Sean May: ESPN, 2004 (3rd); John Wooden Team, 2005; ESPN, 2005; Rupp, 2005; Associated Press, 2005 (2nd); Sports Illustrated, 2005 (2nd); USBWA, 2005 (2nd); The Sporting News (2nd); Basketball Times (2nd)

Rashad McCants: Associated Press, 2004 (3rd); Basketball Times, 2004 (2nd); CBS, 2004 (2nd); Sports Illustrated, 2004 (2nd); NABC, 2005 (3rd)

Raymond Felton: Associated Press, 2005 (3rd) Tyler Hansbrough: The Sporting News, 2006, 2007, 2008, 2009; USBWA, 2007, 2008, 2009; Rupp Award, 2006, 2007, 2008, 2009; Associated Press, 2006 (3rd), 2007, 2008, 2009; NABC 2006 (3rd), 2007, 2008, 2009; Basketball Times 2006 (3rd), 2007 (2nd), 2008, 2009 (2nd); John Wooden Team, 2007, 2008, 2009; Sports Illustrated, 2007 (2nd), 2008, 2009; Fox, 2008, 2009 (2nd)

Ty Lawson: Associated Press, 2009 (2nd); NABC, 2009; Wooden, 2009; Sports Illustrated, 2009; CBS Sportsline, 2009; Basketball Times, 2009; The Sporting News, 2009 (2nd); Rupp, 2009 (2nd); Fox,

2009 (3rd)

Tyler Zeller: Sporting News, 2011 (2nd); Wooden, 2012; Associated Press, 2012 (2nd); NABC, 2012 (2nd); USBWA, 2012 (2nd); The Sporting News, 2012 (2nd); Basketball Times, 2012 (2nd); CBSSports.com, 2012 (3rd)

Harrison Barnes: Sporting News, 2011 (3rd); NABC,

Kendall Marshall: CBSSports.com, 2012 (1st); Associated Press, 2012 (3rd)

MULTI-YEAR FIRST-TEAM ALL-AMERICA SELECTIONS

FOUR TIMES

Tyler Hansbrough: 2006, 2007, 2008, 2009

THREE TIMES

Jack Cobb: 1924, 1925, 1926 Phil Ford: 1976, 1977, 1978 Mike O'Koren: 1978, 1979, 1980 Sam Perkins: 1982, 1983, 1984

TWO TIMES

Cartwright Carmichael: 1923, 1924 George Glamack: 1940, 1941 Lennie Rosenbluth: 1956, 1957

Billy Cunningham: 1964, 1965 Bob Lewis: 1966, 1967

Larry Miller: 1967, 1968 Charles Scott: 1969, 1970 Mitch Kupchak: 1975, 1976 Al Wood: 1980, 1981

James Worthy: 1981, 1982 Michael Jordan: 1983, 1984 Eric Montross: 1993, 1994 Antawn Jamison: 1997, 1998

· Hansbrough is the only four-time first-team All-America in ACC history and one of only two in NCAA history. · Hansbrough, Cobb, Ford, O'Koren and Perkins are among the seven players in ACC history to earn first-team All-America honors at least three times (with NC State's David Thompson and Virginia's Ralph Sampson)

WAYMAN TISDALE AWARD

USBWA National Freshman of the Year

Marvin Williams: 2005 Tyler Hansbrough: 2006

FRESHMAN ALL-AMERICAS

Phil Ford: Basketball Weekly, 1975

Michael Jordan: Basketball Weekly, 1982; NBC,

Brad Daugherty: Basketball Weekly, 1983 (2nd) J.R. Reid: Basketball Times, 1987; Basketball Weekly,

Jerry Stackhouse: Basketball Weekly, 1994; Basket-

ball Times, 1994

Rasheed Wallace: Basketball Weekly, 1994 (4th) Antawn Jamison: Basketball Weekly, 1996 (2nd); Basketball Times, 1996 (2nd)

Ed Cota: Basketball Weekly, 1997; Basketball Times, 1997 (2nd) Kris Lang: College Hoops Insider,

Joseph Forte: The Sporting News, 2000; Basketball Times, 2000 (2nd) Marvin Williams: Basketball Times, 2005; The Sporting News, 2005 Tyler Hansbrough: The Sporting News, 2006; Basketball Times, 2006 Brandan Wright: The Sporting News, 2007; Basketball Times, 2007 Harrison Barnes: USBWA, 2011;

FoxSports.com, 2011 Kendall Marshall: The Sporting News, 2011; USBWA, 2011 (2nd)

Marcus Paige: Kyle Macy, 2013

NATIONAL **COACHES OF THE YEAR**

Frank McGuire: United Press International, 1957

Dean Smith: National Association of Basketball Coaches, 1977; U.S. Basketball Writers Association, Basketball Weekly, 1979; Medalist, 1982; Naismith, 1993

Bill Guthridge: National Association of Basketball Coaches, Naismith Award,

The Sporting News, CBS/Chevrolet, 1998 Matt Doherty: Associated Press, 2001

Roy Williams: New York Athletic Club, 2005, 2009; Associated Press, USBWA, Rupp Award, Sports Illustrated, 2006

ACC 50TH ANNIVERSARY TEAM

Lennie Rosenbluth: 1955-57 Billy Cunningham: 1963-65 Larry Miller: 1966-68 Charles Scott: 1968-70 Bobby Jones: 1972-74 Walter Davis: 1974-77 Phil Ford: 1974-78 James Worthy: 1980-82 Sam Perkins: 1981-84 Michael Jordan: 1982-84 Brad Daugherty: 1983-86 Antawn Jamison: 1996-98

• Carolina had 12 players on the ACC's 50th Anniversary Team selected in 2003, more than any other school. Michael Jordan was selected the No. 1 male athlete in ACC history

ACC PLAYERS OF THE YEAR

Lennie Rosenbluth: 1957 Pete Brennan: 1958 Lee Shaffer: 1960 Billy Cunningham: 1965 Larry Miller: 1967, 1968 Mitch Kupchak: 1976 Phil Ford: 1978 Michael Jordan: 1984 Antawn Jamison: 1998 Joseph Forte: 2001 (co-winner) Tyler Hansbrough: 2008 Ty Lawson: 2009 Tyler Zeller: 2012

ACC COACHES OF THE YEAR

Frank McGuire: 1957

Dean Smith: 1967, 1968, 1971, 1976, 1977, 1979. 1988, 1993

Bill Guthridge: 1998 Roy Williams: 2006, 2011

ACC ATHLETES OF THE YEAR

Lennie Rosenbluth: 1957 Larry Miller: 1967 Charles Scott: 1970 (co-winner) Phil Ford: 1977, 1978 James Worthy: 1982 Michael Jordan: 1984 Antawn Jamison: 1998 Sean May: 2005 Tyler Hansbrough: 2008



Tyler Hansbrough was a three-time consensus first-team All-America and the 2008 National Player of the Year.

ACC TOURNAMENT MVPs Lennie Rosenbluth: 1957 Larry Miller: 1967, 1968 Charles Scott: 1969 Lee Dedmon: 1971 (co-Winner) Robert McAdoo: 1972 Phil Ford: 1975
John Kuester: 1977 **Dudley Bradley: 1979** Sam Perkins: 1981 James Worthy: 1982 J.R. Reid: 1989 **Rick Fox:** 1991 Jerry Stackhouse: 1994 Shammond Williams: 1997 Antawn Jamison: 1998 Brandan Wright: 2007 Tyler Hansbrough: 2008

- Larry Miller is one of nine players to win ACC Player of the Year honors at least two times. Miller, Wake Forest's Len Chappell and Duke's J.J.Redick are the only three players to win ACC Player of the Year and ACC Tournament MVP honors in the same season on two occasions.
- · Four of the five freshmen to win ACC Tournament MVP honors are Tar Heels - Phil Ford, Sam Perkins, Jerry Stackhouse and Brandan Wright

ALL-ACC TEAMS
Jerry Vayda: 1954 (2nd)
Lennie Rosenbluth: 1955, 1956, 1957
Tommy Kearns: 1957, 1958
Pete Brennan: 1957 (2nd), 1958
Doug Moe: 1959, 1961 Lee Shaffer: 1959 (2nd), 1960 York Larese: 1959, 1960, 1961 Larry Brown: 1962 (2nd), 1963 Jim Hudock: 1962 (2nd) Billy Cunningham: 1963, 1964, 1965 Bob Lewis: 1965 (2nd), 1966, 1967 Larry Miller: 1966 (2nd), 1967, 1968 Rusty Clark: 1968 (2nd) Charles Scott: 1968, 1969, 1970 Bill Bunting: 1969
Dick Grubar: 1969 (2nd)
Dennis Wuycik: 1971, 1972
George Karl: 1971 (2nd), 1972 (2nd), 1973 Robert McAdoo: 1972 Bill Chamberlain: 1972 (2nd) Bobby Jones: 1973 (2nd), 1974 Darrell Elston: 1974 (2nd)



Harrison Barnes was a second-team All-America and first-team All-ACC pick in 2012.

Mitch Kupchak: 1975, 1976 Walter Davis: 1976 (2nd), 1977 Phil Ford: 1976, 1977, 1978 Tommy LaGarde: 1977 (2nd) Mike O'Koren: 1978, 1979 (2nd), 1980 Al Wood: 1979, 1980 (2nd), 1981 James Worthy: 1981 (2nd), 1982 Sam Perkins: 1982, 1983, 1984 Michael Jordan: 1983, 1984 Brad Daugherty: 1985, 1986 Kenny Smith: 1985 (2nd), 1986 (2nd), 1987 Steve Hale: 1986 (2nd) Joe Wolf: 1987 J.R. Reid: 1987 (2nd), 1988 Jeff Lebo: 1988 (2nd) Steve Bucknall: 1989 (2nd) Kevin Madden: 1989 (2nd) Rick Fox: 1990 (3rd), 1991 Pete Chilcutt: 1991 (3rd) Hubert Davis: 1992 (2nd) George Lynch: 1992 (3rd), 1993 Eric Montross: 1993, 1994 (2nd) Derrick Phelps: 1994 (2nd)

Rasheed Wallace: 1995 Jerry Stackhouse: 1995

Dante Calabria: 1996 (3rd)

Jeff McInnis: 1995 (3rd), 1996 (2nd)

Antawn Jamison: 1996, 1997, 1998 Serge Zwikker: 1997 (3rd) Vince Carter: 1997 (3rd), 1998 **Shammond Williams:**1997 (3rd), 1998 (2nd) **Ed Cota:**1998 (2nd), 1999 (2nd), 2000 (2nd) Ademola Okulaja: 1999 Brendan Haywood: 2000 (3rd), 2001 (2nd) Joseph Forte: 2000 (2nd), 2001 Jason Capel: 2001 (3rd), 2002 (3rd) Raymond Felton: 2003 (3rd), 2004 (3rd), 2005 Sean May: 2004 (2nd), 2005 Rashad McCants: 2004, 2005 (3rd) Jawad Williams: 2005 (3rd) David Noel: 2006 (2nd) Reyshawn Terry: 2006 (3rd) Tyler Hansbrough: 2006, 2007, 2008, 2009 Brandan Wright: 2007 (2nd) Wayne Ellington: 2008 (2nd) Ty Lawson: 2009 Danny Green: 2009 (3rd) Harrison Barnes: 2011 (2nd), 2012 John Henson: 2011 (2nd), 2012 Tyler Zeller: 2011 (2nd), 2012 Kendall Marshall: 2011 (3rd), 2012 (2nd) Reggie Bullock: 2013 (2nd)

James Michael McAdoo: 2013 (2nd)

MULTI-YEAR FIRST-TEAM ALL-ACC CHOICES

FOUR TIMES

Tyler Hansbrough: 2006, 2007, 2008, 2009

THREE TIMES

Lennie Rosenbluth: 1955, 1956, 1957
York Larese: 1959, 1960, 1961
Billy Cunningham: 1963, 1964, 1965
Charles Scott: 1968, 1969, 1970
Phil Ford: 1976, 1977, 1978
Sam Perkins: 1982, 1983, 1984 Antawn Jamison: 1996, 1997, 1998

TWO TIMES

Tommy Kearns: 1957, 1958 Doug Moe: 1959, 1961 Bob Lewis: 1966, 1967 Larry Miller: 1967, 1968 Dennis Wuycik: 1971, 1972 Mitch Kupchak: 1975, 1976 Mike O'Koren: 1978, 1980 Al Wood: 1979, 1981 Michael Jordan: 1983, 1984 Brad Daugherty: 1985, 1986

• Carolina placed three players on the first team in 2012 for the first time in school history and the second time in ACC history (with Duke in 2002)...Carolina has placed four players on the first two teams three times 1972, 1998 and 2012...Carolina has placed multiple players on the first team 23 times.

ALL-ACC TOURNAMENT TEAMS

Skippy Winstead: 1954 Lennie Rosenbluth: 1956, 1957 Tommy Kearns: 1957 (2nd), 1958 Joe Quigg: 1957 (2nd) Bob Cunningham: 1957 (2nd) Pete Brennan: 1957, 1958 Ray Stanley: 1958 (2nd) Lee Shaffer: 1959, 1960 **Doug Moe:** 1959 (2nd) York Larese: 1959 (2nd), 1960 Larry Brown: 1963 (2nd) Billy Cunningham: 1963, 1964 Bob Lewis: 1966 (2nd), 1967
Larry Miller: 1966 (2nd), 1967
Rusty Clark: 1967 (2nd), 1968 (2nd)
Dick Grubar: 1967 (2nd), 1968, 1969 (2nd)
Charles Scott: 1968, 1969, 1970 (2nd) Bill Bunting: 1969 (2nd) Lee Dedmon: 1971 George Karl: 1971 (2nd), 1972 Robert McAdoo: 1972 Steve Previs: 1972 (2nd) Dennis Wuycik: 1972 Mitch Kupchak: 1975, 1976
Walter Davis: 1975 (2nd), 1976 (2nd), 1977 (2nd)
Phil Ford: 1975, 1977, 1978 (2nd)
John Kuester: 1977 Mike O'Koren: 1977, 1979 **Dudley Bradley: 1979** Dave Colescott: 1979 Al Wood: 1979 (2nd), 1980, 1981 (2nd) Jimmy Black: 1981 (2nd) James Worthy: 1981 (2nd)
James Worthy: 1981, 1982
Sam Perkins: 1981, 1982, 1983 (2nd)
Michael Jordan: 1982, 1983 (2nd), 1984 (2nd)
Matt Doherty: 1982 (2nd), 1983 (2nd), 1984
Brad Daugherty: 1985
Kenny Smith: 1985, 1987 (2nd) Joe Wolf: 1987 Jeff Lebo: 1987, 1988 (2nd), 1989 J.R. Reid: 1987 (2nd), 1988, 1989 Scott Williams: 1988 **Steve Bucknall:** 1989 (2nd) **Rick Fox:** 1989 (2nd), 1991 **Hubert Davis:** 1991, 1992 Pete Chilcutt: 1991 (2nd) King Rice: 1991 (2nd) George Lynch: 1992, 1993 (2nd) Eric Montross: 1993, 1994 (2nd) Brian Reese: 1993 Donald Williams: 1993 (2nd), 1995 (2nd) Derrick Phelps: 1994

Jerry Stackhouse: 1994, 1995 Rasheed Wallace: 1994 (2nd), 1995 Dante Calabria: 1995 (2nd) Jeff McInnis: 1995 (2nd) Antawn Jamison: 1997, 1998
Shammond Williams: 1997, 1998
Ed Cota: 1997 (2nd), 1998 (2nd), 1999 (2nd)
Serge Zwikker: 1997 (2nd)

Vince Carter: 1998 (2nd) Ademola Okulaja: 1998 (2nd), 1999 Kris Lang: 1999 (2nd)

Max Owens: 1999 Joseph Forte: 2001

Jason Capel: 2001 (2nd)
Raymond Felton: 2003, 2005
Jawad Williams: 2003 (2nd) Reyshawn Terry: 2006 (2nd)

Tyler Hansbrough: 2006, 2008, 2009 Wayne Ellington: 2007, 2008, 2009 (2nd)

Ty Lawson: 2007 Brandan Wright: 2007 Marcus Ginyard: 2008

Harrison Barnes: 2011, 2012 (2nd)
Tyler Zeller: 2011, 2012
John Henson: 2011 (2nd)

Kendall Marshall: 2011 (2nd), 2012

Reggie Bullock: 2013 P.J. Hairston: 2013 Marcus Paige: 2013 (2nd)

• Tyler Hansbrough is the only Tar Heel to be a first-team All-ACC Tournament selection three

ACC ROOKIES OF THE YEAR

Sam Perkins: 1981 Michael Jordan: 1982 J.R. Reid: 1987 Ed Cota: 1997 Joseph Forte: 2000 Marvin Williams: 2005 Tyler Hansbrough: 2006 Brandan Wright: 2007 Harrison Barnes: 2011

ALL-ACC FRESHMAN TEAMS

Dante Calabria: 1993 (2nd) Jerry Stackhouse: 1994 Rasheed Wallace: 1994 Jeff McInnis: 1994 (Honorable Mention) Antawn Jamison: 1996 Ed Cota: 1997 Kris Lang: 1999
Joseph Forte: 2000
Jawad Williams: 2002
Raymond Felton: 2003 Rashad McCants: 2003 Marvin Williams: 2005 Tyler Hansbrough: 2006 Bobby Frasor: 2006 Ty Lawson: 2007 Brandan Wright: 2007 Ed Davis: 2009 Harrison Barnes: 2011 Kendall Marshall: 2011 Marcus Paige: 2013

ACC DEFENSIVE PLAYER OF THE YEAR

John Henson: 2011, 2012

ALL-ACC DEFENSIVE TEAMS

Brendan Haywood: 2001 Jackie Manuel: 2004, 2005 Marcus Ginyard: 2008 Danny Green: 2009 John Henson: 2011, 2012

ACC PLAYERS OF THE WEEK

(three or more selections) Antawn Jamison: 12 (1 in 1996, 4 in 1997, 7 in 1998) Tyler Hansbrough: 10 (1 in 2006, 8 in 2008, 1 in

Phil Ford: 6 (1 in 1976, 2 in 1977, 3 in 1978)

Michael Jordan: 5 (3 in 1983, 2 in 1984)

Mike O'Koren: 5 (2 in 1978, 2 in 1979, 1 in 1980)

Joseph Forte: 4 (4 in 2001)



Kendall Marshall 2012 Bob Cousy Award winner

Sam Perkins: 4 (2 in 1982, 2 in 1984) Brad Daugherty: 3 (1 in 1985, 2 in 1986) Hubert Davis: 3 (3 in 1992) John Henson: 3 (3 in 2012) Bobby Jones: 3 (1 in 1973, 2 in 1974) Mitch Kupchak: 3 (1 in 1975, 2 in 1976) Sean May: 3 (2 in 2004, 1 in 2005) Robert McAdoo: 3 (3 in 1972)

• Jamison shares the ACC career record with 12 selections with Duke's J.J. Redick

 Hansbrough set the single-season record with eight selections in 2007-08

USBWA DISTRICT COACH OF THE YEAR

Dean Smith: 1993 Matt Doherty: 2001 Roy Williams: 2006, 2011

JOE LAPCHICK TROPHY

(Top senior college basketball player)

Sam Perkins: 1984

BOB COUSY AWARD

(Top college point guard)

Raymond Felton: 2005 Ty Lawson: 2009 Kendall Marshall: 2012

ALL-SOUTHERN CONFERENCE

Cartwright Carmichael: 1922, 1923, 1924 Monk McDonald: 1922, 1924 Jack Cobb: 1924, 1925, 1926 Bill Dodderer: 1924, 1925, 1926 Artie Newcombe: 1926 Tom Alexander: 1932 Virgil Weathers: 1932 Jim McCachren: 1934, 1935, 1936

Stewart "Snooks" Aitken: 1935 Ivan "Jack" Glace: 1935 Earl Ruth: 1937 Paul Severin: 1940

George Glamack: 1940, 1941 Bob Rose: 1941, 1942 Boyce Box: 1944 Bernie Mock: 1944

Manny Alvarez: 1945 Jim Jordan: 1945 John "Hook" Dillon: 1946 Jim White: 1947 **Bob Paxton:** 1947, 1948

Cov Carson: 1949 Hugo Kappler: 1949

ALL-SOUTHERN CONFERENCE TOURNAMENT TEAMS

Cartwright Carmichael: 1924 Monk McDonald: 1924

Jack Cobb: 1925, 1926 Bunn Hackney: 1926, 1927 (2nd) Artie Newcombe: 1926 Bill Dodderer: 1926 (2nd) John Purser: 1927 (2nd)

Tom Alexander: 1932 Virgil Weathers: 1932, 1933 (2nd), 1934 Wilmer Hines: 1932 (2nd), 1933 (2nd) Stewart "Snooks" Aitken: 1934, 1935

Ivan "Jack" Glace: 1934, 1935 Jim McCachren: 1934, 1935, 1936 Melvin Nelson: 1935 (2nd)

Andy Bershak: 1936 (2nd), 1937 (2nd) Earl Ruth: 1936 (2nd), 1937, 1938 (2nd)

Ramsay Potts: 1937 (2nd) George Glamack: 1940, 1941 (2nd)

Jimmy Howard: 1940 (2nd) **Bob Rose: 1941** Bernie Mock: 1944 Boyce Box: 1944 John Dewell: 1944 (2nd) Jack Fitch: 1944 (2nd) Manny Alvarez: 1945

Jim Jordan: 1945, 1946 (2nd) John Dillon: 1945 (2nd), 1946 (2nd) Bob Paxton: 1945 (2nd), 1947, 1948 Horace "Bones" McKinney: 1946 (2nd)

Jim White: 1947 Jim Hamilton: 1947 (2nd)

Sam Perkins: 1982, 1983, 1984 Michael Jordan: 1983, 1984

Brad Daugherty: 1985, 1986

USBWA ALL-DISTRICT TEAMS

Lennie Rosenbluth: 1956, 1957 Pete Brennan: 1958 Lee Shaffer: 1960 York Larese: 1961 Doug Moe: 1961 Billy Cunningham: 1963, 1964, 1965 Bob Lewis: 1966 Larry Miller: 1967, 1968 Charles Scott: 1969, 1970 Dennis Wuycik: 1971, 1972 Robert McAdoo: 1972 George Karl: 1973 Bobby Jones: 1974 Mitch Kupchak: 1976 Phil Ford: 1976, 1977, 1978 Mike O'Koren: 1979, 1980 Al Wood: 1979, 1981 James Worthy: 1981, 1982



John Henson, 2011 & 2012 ACC **Defensive Player of the Year**

Kenny Smith: 1985, 1986, 1987 Steve Hale: 1986 Joe Wolf: 1987 J.R. Reid: 1987, 1988, 1989 Jeff Lebo: 1988 Rick Fox: 1990, 1991 Hubert Davis: 1992 George Lynch: 1993 Eric Montross: 1993, 1994 Derrick Phelps: 1994 Jerry Stackhouse: 1995 Rasheed Wallace: 1995 **Antawn Jamison:** 1996, 1997, 1998 Jeff McInnis: 1996 Vince Carter: 1998 Ed Cota: 1998, 1999, 2000 (2nd) Ademola Okulaja: 1999 Brendan Haywood: 2001 Joseph Forte: 2001

Sean May: 2004 (2nd), 2005 Rashad McCants: 2004, 2005 Raymond Felton: 2005 David Noel: 2006 Tyler Hansbrough: 2006, 2007, 2008,

Wayne Ellington: 2008 Ty Lawson: 2009 Harrison Barnes: 2011, 2012 John Henson: 2011, 2012 Tyler Zeller: 2011, 2012 Kendall Marshall: 2012 Reggie Bullock: 2013 James Michael McAdoo: 2013

NABC ALL-DISTRICT TEAMS

Al Wood: 1981 James Worthy: 1981 (2nd), 1982 Sam Perkins: 1982, 1983, 1984 Michael Jordan: 1983, 1984 Eric Montross: 1993, 1994 George Lynch: 1993 Derrick Phelps: 1994 (2nd) Jerry Stackhouse: 1995 Rasheed Wallace: 1995 Jeff McInnis: 1996 Dante Calabria: 1996 (2nd) Antawn Jamison: 1996 (2nd), 1997,

Vince Carter: 1998 Shammond Williams: 1998 (2nd) Brendan Haywood: 2001 Joseph Forte: 2001 Rashad McCants: 2003 (2nd); 2004 (2nd), 2005 Raymond Felton: 2004, 2005 Sean May: 2004 (2nd), 2005 (2nd) Tyler Hansbrough: 2006, 2007, 2008,

Brandan Wright: 2007 Ty Lawson: 2008, 2009

Harrison Barnes: 2011, 2012 **Tyler Zeller:** 2011, 2012 **John Henson:** 2012 (2nd) Kendall Marshall: 2012 (2nd) James Michael McAdoo: 2013 (2nd)

MVPS OF POSTSEASON TOURNAMENTS

Lennie Rosenbluth: NCAA East Regional, 1957

Bob Lewis: NCAA East Regional, 1967 Rusty Clark: NCAA East Regional, 1968

Charles Scott: NCAA East Regional, 1969

Bill Chamberlain: NIT, 1971 Dennis Wuycik: NCAA East Regional,

John Kuester: NCAA East Regional,

Al Wood: NCAA West Regional, 1981 James Worthy: NCAA East Regional,

1982; NCAA Final Four, 1982 Brad Daugherty: NCAA Southeast Regional, 1985

George Lynch: NCAA East Regional,



2012 Academic All-America of the Year Tyler Zeller

Donald Williams: NCAA Final Four,

Jerry Stackhouse: NCAA Southeast

Regional, 1995
Shammond Williams: NCAA East Regional, 1997

Antawn Jamison: NCAA East Regional, 1998

Joseph Forte: NCAA South Regional,

Sean May: NCAA East Regional, 2005;

NCAA Final Four, 2005 Tyler Hansbrough: NCAA East Regional, 2008

Ty Lawson: NCAA South Regional, 2009

Wayne Ellington: NCAA Final Four, 2009

POSTSEASON ALL-TOURNAMENT TEAMS

Lennie Rosenbluth: NCAA Final Four, 1957

Pete Brennan: NCAA Final Four, 1957 Bob Lewis: NCAA East Regional, 1967 Rusty Clark: NCAA East Regional, 1967, 1968; NCAA Final Four, 1967 (2nd)

Larry Miller: NCAA East Regional, 1967, 1968; NCAA Final Four, 1968 Charles Scott: NCAA East Regional, 1968, 1969; NCAA Final Four, 1968

(2nd) Bill Bunting: NCAA East Regional,

Bill Chamberlain: NIT, 1971

Dennis Wuycik: NCAA East Regional,

Robert McAdoo: NCAA East Regional, 1972; NCAA Final Four, 1972

George Karl: NCAA East Regional, 1972; NIT, 1973

Bobby Jones: NIT, 1973 Brad Hoffman: NCAA East Regional,

Mitch Kupchak: NCAA East Regional,

Phil Ford: NCAA East Regional, 1975 (2nd)

Walter Davis: NCAA East Regional, 1977

John Kuester: NCAA East Regional,

Mike O'Koren: NCAA Final Four, 1977 Al Wood: NCAA West Regional, 1981;

NCAA Final Four, 1981

James Worthy: NCAA West Regional, 1981; NCAA East Regional, 1982;

NCAA Final Four, 1982
Sam Perkins: NCAA West Regional, 1981; NCAA East Regional, 1982;



All-America Vince Carter

NCAA Final Four, 1982 Jimmy Black: NCAA East Regional, 1982

Michael Jordan: NCAA Final Four, 1982; NCAA East Regional, 1983 Brad Daugherty: NCAA Southeast Sub-Regional, 1985; NCAA Southeast Regional, 1985; NCAA West

Regional, 1986 Kenny Smith: NCAA Southeast Sub-Regional, 1985; NCAA Southeast Regional, 1985

J.R. Reid: NCAA East Regional, 1987; NCAA West Regional, 1988; NCAA Southeast Regional, 1989

Rick Fox: NCAA East Regional, 1991 Hubert Davis: NCAA East Regional, 1991

Eric Montross: NCAA Southeast Regional, 1992; NCAA East Regional, 1993; NCAA Final Four, 1993

George Lynch: NCAA East Regional, 1993; NCAA Final Four, 1993

Donald Williams: NCAA East Regional, 1993; NCAA Final Four, 1993; NCAA

Southeast Regional, 1995

Jerry Stackhouse: NCAA Southeast

Regional, 1995
Rasheed Wallace: NCAA Southeast

Regional, 1995

Shammond Williams: NCAA East Regional, 1997; NCAA East Regional,

Antawn Jamison: NCAA East Regional, 1997; NCAA East Regional, 1998

Vince Carter: NCAA East Regional, 1997; NCAA East Regional, 1998 Ed Cota: NCAA East Regional,

1997; NCAA East Regional, 1998; NCAA South Regional, 2000 Jason Capel: NCAA South Regional,

2000 Joseph Forte: NCAA South Regional,

2000

Sean May: NCAA East Regional, 2005; NCAA Final Four, 2005 Rashad McCants: NCAA East Re-

gional, 2005; NCAA Final Four, 2005 Raymond Felton: NCAA Final Four,

Tyler Hansbrough: NCAA East Regional, 2007, 2008; NCAA South Regional, 2009; NCAA Final Four,

Brandan Wright: NCAA East Regional, 2007

Wayne Ellington: NCAA East Regional, 2008; NCAA Final Four, 2009

Ty Lawson: NCAA East Regional 2008; NCAA South Regional, 2009;

NCAA Final Four, 2009 Danny Green: NCAA South Regional,

Will Graves: NIT, 2010
Deon Thompson: NIT, 2010
Harrison Barnes: NCAA East Regional, 2011

Tyler Zeller: NCAA East Regional, 2011; NCAA Midwest Regional, 2012

J.R. Reid (1987-89), Ed Cota (1997-98, 2000) and Tyler Hansbrough (2007-09) are the only Tar Heels to earn All-NCAA Regional honors in three seasons

CoSIDA ACADEMIC ALL-AMERICA TEAMS

Billy Cunningham: 1965 Charles Scott: 1970 Steve Previs: 1972 Dennis Wuycik: 1972 Kim Huband: 1972 (3rd) Brad Hoffman: 1975 (2nd) Ed Stahl: 1975 (2nd) Tommy LaGarde: 1975 (2nd), 1976 Bruce Buckley: 1976 (2nd) Steve Hale: 1986 Henrik Rodl: 1993 (3rd) Eric Montross: 1994 Tyler Zeller: 2011, 2012

ACADEMIC ALL-AMERICA **OF THE YEAR**

Tyler Zeller: 2012

NCAA POST-GRADUATE SCHOLARSHIP WINNERS

Bob Bennett: 1966 John O'Donnell: 1974 Bruce Buckley: 1977 Steve Hale: 1986 Pearce Landry: 1995

ACADEMIC ALL-ACC TEAM

Charlie Shaffer: 1963, 1964 Billy Cunningham: 1965 Tom Gauntlett: 1967 Charles Scott: 1970 Dave Chadwick: 1971 Kim Huband: 1972 Steve Previs: 1972 Dennis Wuycik: 1972 John O'Donnell: 1973, 1974 Brad Hoffman: 1975 Ed Stahl: 1975 Tommy LaGarde: 1975, 1976, 1977 **Bruce Buckley: 1976, 1977** Eric Kenny: 1981 Matt Doherty: 1984 **Steve Hale:** 1984, 1985, 1986 James Daye: 1986 Jeff Lebo: 1988 David May: 1988, 1989 Henrik Rodl: 1990, 1991, 1992, 1993 Jason Burgess: 1992 Eric Montross: 1993, 1994 Matt Wenstrom: 1993 **Pearce Landry: 1994, 1995** Pat Sullivan: 1995 Will Johnson: 2001, 2003 Jason Capel: 2002 Kris Lang: 2002 Byron Sanders: 2004, 2006 Melvin Scott: 2005 Tyler Zeller: 2009, 2010, 2011, 2012 Marcus Paige: 2013

- Four-time recipients: Henrik Rodl,
- Three-time recipients: Tommy La-Garde, Steve Hale
- Two-time recipients: Charlie Shaffer, John O'Donnell, Bruce Buckley, David May, Eric Montross, Pearce Landry, Will Johnson, Byron Sanders

STATS FOR 1,000-POINT SCORERS

Voor	Nama	G	FG	FGA	PCT	3РТ	204	РСТ	СТ	ΕΤΛ	РСТ	OR	TR AVC	AST	то	PF	STL	BLK	DTC	AVG
Year 05-09	Name Hansbrough, Tyler	142	939	1752	.536	12	38	.316	FT 982	1241		482	TR AVG 1219 8.6	154	297	348	180	65	2872	20.2
74-78	Ford, Phil	123	865	1640	.527	0	0		560	693	.808	0	261 2.1	753	0	228	163	5	2290	18.6
80-84	Perkins, Sam	135	786	1364	.576	12	28	.429	561	705	.796	0	1167 8.6	160	185	350	125	245	2145	15.9
54-57	Rosenbluth, Lennie	76	721	1571	.459	0	0	(603	815	.740	0	790 10.4		0	210	0	0	2045	26.9
77-81	Wood, Al	126	825	1474	.560	0	0	_	365	478	.764	0	624 5.0	171	0	328	126	64	2015	16.0
67-70	Scott, Charles	91	805	1678	.480	0	0	_	397	547	.726	0	649 7.1	193	0	217	0	0	2007	22.1
65-68	Miller, Larry	91	765	1498	.511	0	0	_	452	661	.684	0	834 9.2	0	0	224	0	0	1982	21.8
95-98	Jamison, Antawn	104	787	1364	.577	8	27	.296	392	635	.617	376	1027 9.9	93	183	256	93	85	1974	19.0
82-86	Daugherty, Brad	135	760	1226	.620	0	1	_	392	560	.700	0	1003 7.4	214	295	402	92	146	1912	14.2
73-77	Davis, Walter	119	754	1420	.531	0	0		355	459	.773	0	670 5.6	409	0	247	149	38	1863	15.7
64-67	Lewis, Bob	83	662	1352	.490	0	0	_	512	660	.776	0	510 6.1	0	0	194	0	0	1836	22.1
81-84	Jordan, Michael	101	720	1333	.540	34	76	.447	314	420	.748	0	509 5.0	181	200	271	169	71	1788	17.7
76-80	O'Koren, Mike	117	643	1124	.572	0	0		479	660	.726	0	815 7.0	348	0	327	183	37	1765	15.1
89-93	Lynch, George	140	711	1369	.519	11	32	.344	314	482	.651	431	1097 7.8	233	318	386	241	60	1747	12.5
02-05	McCants, Rashad	98	614	1263	.486	221	553	.415	272	377	.721	147	397 4.1	204	221	237	145	61	1721	17.6
62-65	Cunningham, Billy	69	656	1387	.473	0	0		397	633	.627	0	1062 15.4		0	262	0	0	1709	24.8
87-91 06-09	Fox, Rick	140 115	633 616	1221 1331	.518	153 229	394 577	.388	284 233	375 288	.757 .809	0 126	594 4.2 469 4.1	323 258	339 175	405 168	197 109	44 14	1703 1694	12.2 14.7
83-87	Ellington, Wayne Smith, Kenny	127	628	1226	.463 .512	87	213	.408	293	356	.823	0	283 2.2	768	373	185	195	6	1636	12.9
90-94	Montross, Eric	139	626	1070	.585	0	0	.400	375	601	.624	381	941 6.8	86	211	408	63	169	1627	11.7
01-05	Williams, Jawad	128	591	1214	.487	124	355	.349	320	442	.724	231	615 4.8	192	288	225	90	86	1626	12.7
88-92	Davis, Hubert	137	557	1118	.498	197	453	.435	304	371	.819	98	248 1.8	179	135	129	108	23	1615	11.8
72-76	Kupchak, Mitch	119	651	1110	.586	0	0	_	309	465	.665	0	1006 8.5	160	0	214	15	32	1611	13.5
85-89	Lebo, Jeff	133	524	1095	.479	211	493	.428	308	367	.839	0	327 2.5	580	263	284	159	7	1567	11.8
86-89	Reid, J.R.	96	584	972	.601	0	0	_	384	575	.668	0	731 7.6	159	292	304	109	86	1552	16.2
86-90	Williams, Scott	138	595	1080	.551	4	17	.235	314	496	.633	0	861 6.2	124	266	443	140	161	1508	10.9
08-12	Zeller, Tyler	117	547	1010	.542	0	2	.000	407	524	.777	316	788 6.7	69	165	271	78	130	1501	12.8
91-95	Williams, Donald	126	516	1192	.433	221	572	.386	239	321	.745	62	252 2.0	202	132	130	93	6	1492	11.8
69-72	Wuycik, Dennis	87	519	880	.590	0	0		431	517	.834	0	556 6.4	193	0	266	0	0	1469	16.9
98-02	Capel, Jason	120	453	1022	.443	164	437	.375	377	458	.823	214	807 6.7	329	257	302	123	23	1447	12.1
94-98	Williams, Shammond	134	460	1012	.455	233	578	.403	292	344	.849	55	332 2.5	399	271	164	92	2	1445	10.8
06-10	Thompson, Deon	152	579	1171	.494	0	2	.000	256	390	.656	290	743 4.9	114	202	323	118	141	1414	9.3
97-01	Haywood, Brendan	141	541	849	.637	0	0		329	554	.592	323	839 6.0	118	223	345	47	304	1411	10.0
98-02	Lang, Kris	128	576	1078	.534	0	1	.000	240	387	.620	219	678 5.3	74	155		81	81	1392	10.9
06-09	Lawson, Ty	105	463	896	.517	112	278	.403	337	432	.780	65	303 2.9	608	219	205	184	10	1375	13.1
05-09	Green, Danny	145	491 513	1079	.455	184	491	.375	202	239	.845	204	590 4.1	256	209 0	277	160	155	1368	9.4
66-69 55-58	Clark, Rusty	91 81	413	1003 991	.511 .417	0	0	_	313 506	448 715	.699 .708	0	929 10.2 854 10.5		0	282 248	0	0	1339 1332	14.7
51-55	Brennan, Pete Lifson, Al	90	477	1211	.394	0	0	_	368	581	.633	0	154 3.9	0	0	0	0	0	1322	14.7
85-90	Madden, Kevin	134	519	893	.581	29	84	.345	229	346	.662	0	475 3.5	217	210	199	100	35	1296	9.7
70-73	Karl, George	94	494	964	.512	0	0	.040	305	391	.780	0	279 3.0	394	0	278	0	0	1293	13.8
99-01	Forte, Joseph	69	479	1055	.454	111	302	.368	221	273	.810	99	399 5.8	210	169	138	121	12	1290	18.7
58-61	Larese, York	72	468	1057	.443	0	0		351	441	.796	0	407 5.7	73	0	206	0	0	1287	17.9
95-98	Carter, Vince	103	481	880	.547	99	269	.368	206	292	.705	183	466 4.5	197	123	190	114	80	1267	12.3
71-74	Jones, Bobby	92	522	859	.608	0	0	_	220	343	.641	0	817 8.9	285	0	239	0	0	1264	13.7
96-00	Cota, Ed	138	438	969	.452	93	250	.372	292	398	.734	106	517 3.7	1030	470	176	192	25	1261	9.1
02-05	Felton, Raymond	101	414	978	.423	174	464	.375	258	353	.731	69	417 4.1	698	233	233	192	27	1260	12.5
95-99	Okulaja, Ademola	139	424	967	.438	143	382	.374	263	387	.680	310	890 6.4	327	256	273		33	1254	9.0
83-87	Wolf, Joe	128	511	928	.551	23	40	.575	186	243	.765	0	707 5.5	243	207	279		39	1231	9.6
10-12	Barnes, Harrison	75	439	1018	.431	116	332	.349	234	319	.734	149	414 5.5	96	146	140	68	29	1228	16.4
79-82	Worthy, James	84	485	896	.541	0	0		249	382	.652	0	620 7.4	208	94	211	117	94	1219	14.5
02-05	May, Sean	77	442	862	.513	0	11	.000	329	459	.717	267	771 10.0	113	183	188	100	94	1213	15.8
38-41	Glamack, George	70	479	004	400				263	504	070		007 7.5			405	07		1191	17.0
53-56	Vayda, Jerry	92	398	981	.406	0	0	400	391	584	.670	0	687 7.5	116	107	185		4	1187	12.9
80-84	Doherty, Matt	129	418	876	.477	20	49	.408	309	406	.761	0	446 3.5	446	197	230		30	1165	9.0
87-91 93-96	Chilcutt, Pete McInnis, Jeff	140 100	483 403	904 878	.534 .459	20 138	58 348	.345	164 184	231 256	.710 .719	63	766 5.5 277 2.8	188 435	226	155 177	108	83 0	1150 1128	8.2 11.3
09-12	Henson, John	100	475	955	.459	5	24	.208	169	350	.483	269	885 8.1	108	166	159	68	279	1124	10.3
90-94	Reese, Brian	134	435	869	.501	47	148	.318	196	305	.643	185	436 3.3	266	260	140	70	17	1113	8.3
92-96	Calabria, Dante	135	373	825	.452	193	469	.412	159	221	.719	115	426 3.2	336	195		115	8	1098	8.1
93-95	Stackhouse, Jerry	69	353	712	.496	39	110	.355	335	465	.720	171	456 6.6	162	198	129		76	1080	15.7
66-69	Bunting, Bill	95	398	774	.514	0	0	_	273	369	.740	0	612 6.4	42	0	264		0	1069	11.3
57-60	Shaffer, Lee	75	400	901	.444	0	0	_	253	330	.767	0	606 8.1	30	0	199		0	1053	14.0
20-24	Carmichael, Cartwright		290						444										1024	12.9
68-71	Dedmon, Lee	89	378	786	.481	0	0	_	263	388	.678	0	729 8.2	180	0	303	0	0	1019	11.4
44-48	Dillon, John		380			0	0	_	258										1018	
50-53	Grimaldi, Vince	81	424	1261	.336	0	0	_	170	310	54.8								1018	12.6
73-77	LaGarde, Tommy	102	367	630	.583	0	0	_	273	358	76.3	0	545 5.3	82	0	191	44	46	1007	9.9

Note: Complete statistics are not available for players prior to the formation of the Atlantic Coast Conference in 1953-54.

COACHING HISTORY

FRANK McGUIRE



EDUCATION

√ St. John's '36

different schools

NCAA championship

Conference finals.

coach of the year.

Hall of Fame

UNC COACHING RECORD

COACHING HIGHLIGHTS

Is the only coach in history to

win ACC championships at two

✓ Is a member of the Naismith

✓ Coached Carolina to the 1957

✓ Was a three-time national

Frank McGuire came to Chapel Hill prior to the 1952-53 season after five seasons at St. John's. His 1952 team had reached the NCAA championship game before losing to Kansas.

His nine-year record was 164-58. Carolina finished first or tied for first place in the Atlantic Coast Conference standings five times in this period.

With his many contacts among New York high school coaches, he developed a pipeline of top talent for Carolina. This "underground railroad" brought players like Lennie Rosenbluth, Tommy Kearns, Pete Brennan, Joe Quigg and Bob Cunningham to Chapel Hill. They were the starters on McGuire's greatest team — the 1957 squad that went 32-0 and swept the NCAA title.

McGuire also brought New York-area stars like York Larese, Doug Moe, Donnie Walsh, Larry Brown and Billy Cunningham to Carolina.

The highlight of McGuire's Tar Heel career was the 1957 season. Rosenbluth was one of the national scoring leaders, averaging 28.0 points a game. Of Carolina's 32 victories, 13 were by 10 points or less.

The 1957 Final Four in Kansas City is regarded as one of the most exciting ever played. Carolina topped Michigan State, 74-40, in a triple-overtime semifinal game. The next game the Tar Heels had to go three overtimes again before outlasting Kansas, featuring Wilt Chamberlain, 54-53

McGuire hired Dean Smith to be his top assistant prior to the 1958-59 season. Smith replaced McGuire when he

moved to the NBA in 1961.

As coach of the Philadelphia Warriors, he led his team to a 49-31 record. The Warriors—with Hall of Famers Paul Arizin, Tom Gola and Chamberlain—lost to the Boston Celtics in the Eastern

McGuire returned to the college ranks for the 1964-65 season at South Carolina. He compiled a 283-142 record in 16 seasons with the Gamecocks. That gave him a career record of 549-236 in 30 years. He led South Carolina to its only ACC regular-season title in 1970 and only ACC Tournament championship in 1971.

McGuire, a member of the Naismith Hall of Fame, was the first coach in history to win 100 games at three schools and also to take two schools to the NCAA championship game. He remains the only man in history to win ACC titles at two schools.

He was named national coach of the year three times—in 1952 at St. John's, 1957 at Carolina and 1970 at South Carolina.



McGuire led the Tar Heels to the 1957 NCAA title.

CAROLINA BASKETBALL HEAD COACHING RECORDS Seasons Pct. Name No. of Years W-L 1911-14 Nat Cartmell 25-24 .510 1915-16 Charles Doak 18-16 .529 1917-19 Howell Peacock 23-14 .622 1920-21 Fred Bove 19-17 .528 No Coach 1922-23 Norman Shepard 26-0 1.000 1925 Monk McDonald 20-5 .800 Harlan Sanborn 20-5 .800 1927-31 James Ashmore 80-37 684 1932-35 George Shepard 69-16 .812 1936-39 Walter Skidmore 65-25 .675 Bill Lange 1940-44 85-41 52-11 .825 1945-46 Ben Carnevale 1947-52 100-65 .606 Tom Scott 1953-61 Frank McGuire 164-58 1962-97 Dean Smith 879-254 776 1997-2000 Bill Guthridge 80-28 2000-03 Matt Doherty 53-43 552 2003-present Roy Williams 10 282-79 Totals 103 2,090-745

BILL GUTHRIDGE



Bill Guthridge led the Tar Heels to two Final Fours in three years as head coach and was consensus National Coach of the Year in 1998. He won more games than any college head coach in history after two seasons and tied Everett Case for most coaching victories after three years. He played or coached in 14 Final Fours, more than any person in NCAA history. That includes

HEAD COACHING RECORD

80-28, three seasons

EDUCATION

✓ B.S., Mathematics Kansas State '60 ✓ M.A., Education Kansas State '63

COACHING HIGHLIGHTS

✓ Won more games (58) in his first two years than any coach in NCAA history and shares the NCAA record for most wins by a three-year coach (80).

✓ Was just the second coach in history to lead teams to two Final Fours in his first three seasons as a head coach.


✓ Was the consensus national coach of the year in 1997-98. ✓ Was a part of 14 Final Fours, including one as a player, 11 as an assistant coach and two as a head coach. two as a head coach at Carolina, 10 as a Tar Heel assistant coach, and one each as a player and assistant coach at his alma mater, Kansas State.

Guthridge was Dean Smith's assistant for 30 years. He joined the UNC staff in 1967 after five years as assistant to Tex Winter at Kansas State. In his 33 seasons at Carolina, the Tar Heels won two NCAA championships (1982 and 1993), played in 12 Final Fours, won the ACC Tournament championship 13 times and played in the ACC Tournament championship game a total of 22 times.

He was a part of 867 wins in 33 seasons at Carolina and 960 college coaching victories overall, including 93 wins while on the staff at Kansas State.

The Parsons, Kan., native posted an 80-28

record in three seasons as Carolina's head coach. Guthridge led the 1998 and 2000 UNC teams to the Final Four. He joined Ohio State's Fred Taylor as just the second man in history to lead teams to two Final Fours in his



first three seasons as a head coach. He was named National Coach of the Year in 1997-98. That season, UNC went 34-4 and Guthridge set the NCAA record for wins by a first-year head coach with 34. He directed UNC to the 1998 Atlantic Coast Conference Tournament championship and was named the ACC Coach of the Year.

He coached 1998 National Player of the Year Antawn Jamison and 1999 NBA Rookie of the Year Vince Carter, both of whom entered the NBA Draft after their junior seasons. In his tenure at UNC, he coached five National Players of the Year, six ACC Players of the Year, five ACC Rookies of the Year and 28 first-team All-ACC players. He also coached 66 players who were selected in the NBA and/or ABA Drafts.

Guthridge was an assistant coach along with Hall of Famer John Thompson under Dean Smith in 1976 when the United States won the Olympic gold medal in Montreal.

In 2013, he was inducted into the N.C. Sports Hall of Fame.

ALL-TIME ROSTER

May 34 16 February	
Name	Years Played
Aitken, Stuart "Snooks"	1932-35
Akins, Bill	1988-89
Alexander, Tom	1929-32
Allen, Bill	1944-45
Altemose, Bob	1942-44
Alvarez, Manny	1944-45
Ambler, John	1921-22
Anderson, Don	1943-46
Andrews, Ezra	1913-16
Anisko, Paul	1952-53
Antolini, Ed	1940-42
Asch, Roy	1939-40
Austin, John	1970-71
Baggett, Robert	1926-27
Bailey, Edgar "Junie"	1946-47
Barber, Howard "Red"	1924-26
Barber, Milton	1930-33
Barlow, Jeb	1980-82
Barnes, Harrison	2010-12
Barnes, Octavus	1994-95
Bauer, Fred	1944-45
Beach, Tom	1943-44
Beale, Earle	1930-31, 32-34
Bell, Mickey	1972-75
Bennett, Benton	1948-50
Bennett, Bob	1963-66
Bershak, Andy	1935-38
Bersticker, Brian	1997-2002
Black, Jimmy	1978-82
Black, Kenny	1943-44
Blood, Ben	1933-35
Bohlander, Justin	2003-04
Bolick, Daniel	2010-11
Boone, Adam	2000-02
Boone, Pete	1936-38
Bostick, Jim	1966-67
Bowden, Hal	1952-53
Bowers, Bruce	1962-63
Bowman, Dave	1937-40
Box, Boyce	1943-44
Braddock, Jim	1979-83
Bradley, Dudley	1975-79
Brandt, George	1931-33
Branson, Les	1938-40
Brennan, Pete	1955-58
Brooker Lofton	1929-32
Brooker, Lofton Brooker, Michael	1997-2001
Brown, Bill	1962-65
Brown, Billy	
Brown, Joe	1927-30 1966-69
Brown Lorry	
Brown, Larry	1960-63
Brown, Lou	1958-61
Brown, Sanford	1918-20, 21-22
Brownlee, John	1981-83
Brust, Chris	1978-82
Brust, Matt	1984-85
Buckley, Bruce	1973-77
Bucknall, Steve	1985-89
Budko, Pete	1977-81
Bullock, Reggie	2010-13
Bunting, Bill	1966-69
Burgess, Jason	1991-92
Burke, Dewey	2005-07
Burns, Charlie Byerly, Guy	1961-63
Byerly, Guy	1940-42
Byrd, Tom	1943-44
Calabria, Dante	1992-96
Calhoun, Jesse "Ikie"	1925-27
Callahan, Peppy	1960-63
Callahan, Peppy Campbell, Greg	1965-66
Campbell, Marc	2007-10
Capel, Jason	1998-2002
Carmichael, Billy	1917-20, 21-22
Carmichael, Cartwright	1920-24
Carr Albert	1920-24
Carr, Albert Carr, Watts	1937-38 1937-39
Carrington Coarse	1010 12
Carrington, George	1910-13
Carson, Coy	1946-49
Carter, Jippy	1950-53
Carter, Vince	1995-98
Cathey, George	1926-29
Cernugle, Tony	1937-38, 39-40
Chadwick, Dave	1968-71
Chamberlain, Bill	1969-72

	A
Chambers Bill B	1972-76
Chambers, Bill B. Chambers, Bill L.	1969-72
Chambers, Lenoir	1911-14
Chandler, Stuart Cherry, Scott	1931-33 1989-93
Chilcutt, Pete	1987-91
Choate, Page	1928-31
Clark, Franklin "Rusty" Clarke, Buddy	1966-69 1954-55
Cleland, Tom	1928-31
Cobb, Jack	1923-26
Cohen, Raymond Cole, Mervin	1930-31 1946-48
Colescott, Dave	1976-80
Coley, Woody	1974-77
Collett, Noah	1931-32 1960-61
Conlon, Marty Connor, Henry	1930-32
Cooke, Mike	1961-64
Cooner, Randy	1934-35
Cooper, Stewart Copeland, Mike	2010-12
Corson, Craig	1969-72
Cota, Ed	1996-00
Cowan, James "Zeke" Cox, John	1915-16 1970-71
Craig, Tom	1928-29
Creticos, Soc	1943-44
Crompton, Geff 1973-74, 75 Crotty, John	5-76, 77-78 1957-60
Crouch, Patrick	2010-12
Crouch, Walter	1929-30
Cuneo, Frank	1937-40
Cunningham, Billy Cunningham, Bob	1962-65 1955-58
Curry, Ronald 1998-9	
Cuthbertson, Reynolds	1916-19
Dameron, Emerson "Sandy"	1928-31
Daugherty, Brad	1982-86
Davis, Ed	2008-10
Davis, Hubert Davis, Larry	1988-92 1992-94
Davis, Luke	2012-
Davis, Robert	1913-16
Davis, Robert Davis, Walter	1925-27 1973-77
Daye, James	1984-86
Deasy, Howard	1948-52
Dedmon, Lee DeLancy, Bill	1968-71 1925-26
Delany, Jim	1967-70
DeLorenzo, Vincent	1945-46
Denny, Jeff Devin, Billy	1986-90 1923-26
Dewell, John	1943-44
Dillon, John "Hook"	1944-48
Dilworth, Ben Dittmar, John	1937-40 1951-52
Dodderer, Bill 1923	3-26, 27-28
Doherty, Matt	1980-84
Donnan, Dick Donohue, Jim 1958	1942-44 8-60, 61-62
Douglass, Jay	1919-20
Doughton, Ged	1975-79
Dowd, Carey Dowd, James	1913-14 1918-19
Dowd, William	1943-44
Drew II, Larry	2008-11
Duls, Ferdinand	1910-11 2010-12
Dupont, David Durham, Archie	1930-31
Earey, Mike Eaton, George	1969-70 1920-21
Edwards, Ben	1913-14
Edwards, Paul	1929-32
Eggleston, Don	1968-71
Ellington, Bill Ellington, Wayne	1950-51 2006-09
Elston, Darrell	1971-74
Elstun, Doug	1987-88
Erwin, Roy Erwin, Jesse	1911-12 1919-21
Evans, Emanuel	1926-27
Everett, Charlie	2004-05
Everett, Jim	1999-2001

Everett, Joe	2001-02
Evtimov, Vasco	1996-97, 98-99
Exum, Cecil	1980-84
Farleigh, Stuart	1928-30
Fearrington, James	1917-18
Feimster, Hank	1940-41
Feldman, Larry	1943-44
Ferraro, Hal	1948-51
Felton, Raymond	2002-05
Fenner, Julian	1927-28
Fields, John	1945-46
Fingleton, Neil	2001-02
Fisher, Michael	1945-46
Fitch, Jack	1943-44, 46-47
Fitzsimmons, Owen	1915-16
Fleming, Charles Fletcher, Ralph	1913-14
Fletcher, Ralph	1965-68
Fogler, Eddie	1967-70
Ford, Phil	1974-78
Forte, Joseph	1999-2001
Foster, Brooks	2004-05
Fox, Rick	1987-91
Fragorick Brod	2005-09
Frederick, Brad	1996-99 1941-43
Freedman, Ellis	1965-68
Frye, Jim Fuller, Walter	1914-15
i diloi, vvaltoi	1314-13
Gaines, Tom	1950-52
Galantai, Bill	1962-64
Gallagher, James	2009-10
Garvin, Dick	1944-45
Gauntlett, Tom	1964-67
Gersten, Bobby	1939-42
Geth, Ed	1992-93, 94-96
Ginyard, Marcus	2005-10
Gipple, Dale	1968-71
Glace, Ivan "Jack"	1932-35
Glamack, George	1938-41
Glancy, Gene	1952-54
Godwin, Marion	1949-50
Goodson, Robert	1913-14
Goodwin, Frank Graham, Tom	1954-55
Graham, Iom	1921-23
Grandin, Elliot	1916-17
Grant, Damion	2002-05
Graves, Will	2007-10 2005-09
Green, Danny	1929-30
Green, Johnny Green, Winton	1921-24
Greene, Hilliard	1954-56
Greene, John	1988-90
Gribble, Dickson	1965-66
Griffith, Robert	1918-20
Grimaldi, Vince	1950-53
Groll, Stan	1956-57
Grubar, Dick	1966-69
Grubb, Foy	1935-38
Gurganus, Ransom	1927-28
Guyes, Leonard	1949-50
Gwynn, John	1916-18
Hadran D.	4004.07
Hackney, Bunn	1924-27
Hackney, Rufus	1926-29
Hairston, P.J.	2011- 1982-86
Hale, Steve	
Hamilton, Jim	1946-47 1920-21
Hanby, Howard Hanes, John	1910-11
Hanners, Dave	1973-76
Hansbrough, Tyler	2005-09
Harnden, Chuck	1939-41
Harper, Lacy "Puny"	1927-30
Harpold, Wayne	1950-51
Harrell, Beemer	1916-17
Harris, Kenny	1989-91
Harris, Bucky	1930-35
Harrison, Ray	1972-74
Harrison, Billy	1934-35
Harrison, William Jr.	1963-64
Harry, Eric	1974-76
Hartley, Dick	1942-43, 46-48
Harvell, Billy	1924-26
Hassell, Charles "Pud"	1963-65
Hatchell Van	1963-66. 2010-11
Hatchell, Van	2010-11

	Hathaway Rill	1956-57
-	Hathaway, Bill	1930-31
-	Hayes, Bill Hayes, Robert	1927-28
	Haywood, Brendan	1997-2001
	Haywood, Brendan	1942-43, 45-47
-		1941-44
-	Hayworth, Lewis Henderson, Willis	1954-55
-		1930-31
-	Hendlin, Harry	1916-17
	Hendrick, Frank	
-	Henry, David	1930-33 1986-87, 88-89
-		
-	Henson, John	2009-12
	Hines, Wilmer	1930-33
-	Hirsch, Sid	1930-31 1971-74
	Hite, Ray	1916-19
-	Hodges, Luther	
-	Hoffman, Brad	1972-75 1925-26
-	Holding Clom	1914-16
-	Holding, Clem	1956-59
-	Holland, Gehrmann	1938-39
	Holland, Woody Holley, Jesse	2003-05
-		1999-2003
-	Holmes, Jonathan	1948-49
)	Holmes, Terry Homewood, Roy	1912-16
	Hooker, C.J.	2003-05
-	Howard Jimmy	
-	Howard, Jimmy	1938-41 1924-25
'	Howell, Harry	
,	Howell, Lee	1930-31 1969-72
	Hubert Desmond	
	Hudock lim	2011- 1959-62
	Hudock, Jim Hughes, Lester "Red"	1945-46
-	Hunter, Curtis	1982-83, 84-87
-		
	Hussey, Jack	1942-43 1934-35
)	Hutchins, Jim Hutchinson, Joel (Jenks)	1929-30
-		1986-88
-	Hyatt, Rodney	1900-00
_	lannarella, Mike	1963-64
- 1	iailiaiella, iviike	1303-04
-	James, Joel	2012-
-	James, Larry	1942-43
	Jamison, Antawn	1995-98
	Jamison, Roger	1971-72
,	Jenkins, Joe	1987-88
-	Johnson, Brice	2012-
-	Johnson, Earl	1963-64
-	Johnson, John	1913-16
)	Johnson, Troy	1923-24
	Johnson, Will	1999-2003
5	Johnston, Donn	1970-73
)	Johnston, D.J.	2010-11
5	Jones, Bobby	1971-74
)	Jones, Dan	1931-33
3	Jones, Harry	1960-62
	Jordan, Jim	1944-46
)	Jordan, Michael	1981-84
3		
3	Kappler, Hugo	1948-51
9 8 8 8 8 8 8 8 8 8	Karl, George	1970-73
3	Katz, Art	1961-64
	Kaveny, Paul	1933-36
	Kearns, Tommy	1955-58
)	Keesler, Ed	1914-15
_	Kendall, F. Bloomfield	1930-31
5_	Kendrick, Frank	1915-16
	Kenny, Eric	1978-81
	Kepley, Dick	1957-59, 60-61
	King, Clyde	1944-45
<u> </u>	Kittrell, Tom	1919-20
)	Knox, Justin	2010-11
	Kocornik, Dick	1953-54
)	Kohler, Norm	1946-48
	Koonce, Donald	1923-24
	Kornegay, Bob	1940-41
	Krafcisin, Steve	1976-77
, , , , , , , , , , , , , , , , , , ,	Krause, Dieter	1960-63
	Kuester, John	1973-77
_	Kupchak, Mitch	1972-76
	Landamic C. Mart	4000 0000
_	Laczkowski, Matt	1999-2000
5_	LaGarde, Tommy	1973-77
_	Landry, Pearce	1993-95
5	Lang, Kris	1998-2002
-	Larese, York	1958-61
	Lawson, Ty	2006-09

ALL-TIME ROSTER

The State of the S	
Lebed, Hank	1948-49
Lebo, Jeff	1985-89
Lee, P.A.	1941-42
Leonard, Clyde	1930-31
Lewis, Bob	1964-67
Lewis, Wray	1940-42
Lifson, Al	1951-55
Likins, Paul	1951-55
Lineberger, Henry	1921-24
Lineberger, Joe	1930-33
Lipfert, Bailey	1917-21
Little, Bryce	1916-17
Little, Crowell	1936-37
Little, Greg	2007-08
Long, Albert	1952-55
	-12, 13-14
Long, Cyrus 1910- Long, Meb	1912-16
	1932-34
Long, Morris	
	-30, 31-32
Loock, Bill	1940-41
Lotz, Danny	1956-59
Lougee, Edgar	1942-43
Loughran, George	1914-15
Lutz, Loren	1975-76
Lynch, George	1989-93
Lynch, Peter	<u> 1916-19</u>
Lynn, Clyde	1994-96
Madden, Kevin 1985	-86, 87-90
Maddie, Bud	1950-54
Mahler, Carl	1921-23
Makkonen, Timo	1981-84
Manor, James	2012-
Manuel, Jackie	2001-05
Markham, Bill	1930-33
Markin, Walter	1944-45
Marks, Dan	1941-43
Marpet, Artie	1928-31
	2010-12
Marshall, Kendall	
	-83, 84-86
Massey, Moulton	1915-16
Mathes, Albert	1937-40
May, David	1987-89
May, Sean	2002-05
McAdoo, Robert	1971-72
McAdoo, Robert McAdoo, James Michael	1971-72 2011-
McAdoo, Robert McAdoo, James Michael McCabe, Gerry	1971-72 2011- 1952-56
McAdoo, Robert McAdoo, James Michael McCabe, Gerry McCachren, Dave	1971-72 2011- 1952-56 1931-34
McAdoo, Robert McAdoo, James Michael McCabe, Gerry McCachren, Dave McCachren, George "Toad"	1971-72 2011- 1952-56 1931-34 1940-43
McAdoo, Robert McAdoo, James Michael McCabe, Gerry McCachren, Dave McCachren, George "Toad" McCachren, Jim	1971-72 2011- 1952-56 1931-34 1940-43 1933-36
McAdoo, Robert McAdoo, James Michael McCabe, Gerry McCachren, Dave McCachren, George "Toad" McCachren, Jim McCachren, William 1936	1971-72 2011- 1952-56 1931-34 1940-43 1933-36 -37, 38-39
McAdoo, Robert McAdoo, James Michael McCabe, Gerry McCachren, Dave McCachren, George "Toad" McCachren, Jim McCachren, William 1936 McCants, Rashad	1971-72 2011- 1952-56 1931-34 1940-43 1933-36 -37, 38-39 2002-05
McAdoo, Robert McAdoo, James Michael McCabe, Gerry McCachren, Dave McCachren, George "Toad" McCachren, Jim McCachren, William McCachs, Rashad McComb, Ken	1971-72 2011- 1952-56 1931-34 1940-43 1933-36 -37, 38-39 2002-05 1960-61
McAdoo, Robert McAdoo, James Michael McCabe, Gerry McCachren, Dave McCachren, George "Toad" McCachren, Jim McCachren, William 1936- McCants, Rashad McComb, Ken McDonald, Leslie	1971-72 2011- 1952-56 1931-34 1940-43 1933-36 -37, 38-39 2002-05 1960-61 2009-
McAdoo, Robert McAdoo, James Michael McCabe, Gerry McCachren, Dave McCachren, George "Toad" McCachren, Jim McCachren, William 1936 McCants, Rashad McComb, Ken McDonald, Leslie McDonald, Monk	1971-72 2011- 1952-56 1931-34 1940-43 1933-36 -37, 38-39 2002-05 1960-61 2009- 1920-24
McAdoo, Robert McAdoo, James Michael McCache, Gerry McCachren, Dave McCachren, George "Toad" McCachren, Jim McCachren, William 1936- McCants, Rashad McComb, Ken McDonald, Leslie McDonald, Monk McDonald, Sam	1971-72 2011- 1952-56 1931-34 1940-43 1933-36 -37, 38-39 2002-05 1960-61 2009-
McAdoo, Robert McAdoo, James Michael McCache, Gerry McCachren, Dave McCachren, George "Toad" McCachren, Jim McCachren, William 1936- McCants, Rashad McComb, Ken McDonald, Leslie McDonald, Monk McDonald, Sam	1971-72 2011- 1952-56 1931-34 1940-43 1933-36 -37, 38-39 2002-05 1960-61 2009- 1920-24
McAdoo, Robert McAdoo, James Michael McCabe, Gerry McCachren, Dave McCachren, George "Toad" McCachren, Jim McCachren, William 1936- McCants, Rashad McComb, Ken McDonald, Leslie McDonald, Monk McDonald, Sam McDonfie, Lewis "Mac" McInnis, Jeff	1971-72 2011- 1952-56 1931-34 1940-43 1933-36 -37, 38-39 2002-05 1960-61 2009- 1920-24 1922-25 1916-17 1993-96
McAdoo, Robert McAdoo, James Michael McCabe, Gerry McCachren, Dave McCachren, George "Toad" McCachren, Jim McCachren, William 1936- McCants, Rashad McComb, Ken McDonald, Leslie McDonald, Monk McDonald, Sam McDuffie, Lewis "Mac" McInnis, Jeff McKinney, Horace "Bones"	1971-72 2011- 1952-56 1931-34 1940-43 1933-36 -37, 38-39 2002-05 1960-61 2009- 1920-24 1922-25 1916-17 1993-96
McAdoo, Robert McAdoo, James Michael McCabe, Gerry McCachren, Dave McCachren, George "Toad" McCachren, Jim McCachren, William 1936- McCants, Rashad McComb, Ken McDonald, Leslie McDonald, Monk McDonald, Sam McDuffie, Lewis "Mac" McInnis, Jeff McKinney, Horace "Bones"	1971-72 2011- 1952-56 1931-34 1940-43 1933-36 -37, 38-39 2002-05 1960-61 2009- 1920-24 1922-25 1916-17 1993-96 1945-46 1910-12
McAdoo, Robert McAdoo, James Michael McCabe, Gerry McCachren, Dave McCachren, George "Toad" McCachren, Jim McCachren, William 1936- McCants, Rashad McComb, Ken McDonald, Leslie McDonald, Sam McDorflie, Lewis "Mac" McInnis, Jeff McKinney, Horace "Bones" McKnight, Roy McLamb, Phillip	1971-72 2011- 1952-56 1931-34 1940-43 1933-36 -37, 38-39 2002-05 1960-61 2009- 1920-24 1922-25 1916-17 1993-96 1945-46 1945-46 1910-12 2001-04
McAdoo, Robert McAdoo, James Michael McCabe, Gerry McCachren, Dave McCachren, George "Toad" McCachren, Jim McCachren, William 1936- McCants, Rashad McComb, Ken McDonald, Leslie McDonald, Sam McDorflie, Lewis "Mac" McInnis, Jeff McKinney, Horace "Bones" McKnight, Roy McLamb, Phillip	1971-72 2011- 1952-56 1931-34 1940-43 1933-36 -37, 38-39 2002-05 1960-61 2009- 1920-24 1922-25 1916-17 1993-96 1945-46 1945-46 1910-12 2001-04
McAdoo, Robert McAdoo, James Michael McCabe, Gerry McCachren, Dave McCachren, George "Toad" McCachren, William 1936- McCants, Rashad McComb, Ken McDonald, Leslie McDonald, Sam McDonald, Sam McDuffie, Lewis "Mac" McInis, Jeff McKinney, Horace "Bones" McKnight, Roy McLamb, Phillip McNairy, Charlie McSweeney, Bryan	1971-72 2011- 1952-56 1931-34 1940-43 1933-36 -37, 38-39 2002-05 1960-61 2009- 1920-24 1922-25 1916-17 1993-96 1945-46 1910-12
McAdoo, Robert McAdoo, James Michael McCabe, Gerry McCachren, Dave McCachren, George "Toad" McCachren, William 1936- McCants, Rashad McComb, Ken McDonald, Leslie McDonald, Sam McDonald, Sam McDuffie, Lewis "Mac" McInis, Jeff McKinney, Horace "Bones" McKnight, Roy McLamb, Phillip McNairy, Charlie McSweeney, Bryan	1971-72 2011- 1952-56 1931-34 1940-43 1933-36 -37, 38-39 2002-05 1960-61 2009- 1920-24 1922-25 1916-17 1993-96 1945-46 1910-12 2001-04 1994-97 1961-64 1997-02
McAdoo, Robert McAdoo, James Michael McCabe, Gerry McCachren, Dave McCachren, George "Toad" McCachren, Jim McCachren, William 1936- McCants, Rashad McComb, Ken McDonald, Leslie McDonald, Jeslie McDonald, Sam McDuffie, Lewis "Mac" McInnis, Jeff McKinney, Horace "Bones" McKnight, Roy McLamb, Phillip McNairy, Charlie McSweeney, Bryan Melendez, Orlando Mendler, John	1971-72 2011- 1952-56 1931-34 1940-43 1933-36 -37, 38-39 2002-05 1960-61 2009- 1920-24 1922-25 1916-17 1993-96 1945-46 1910-12 2001-04 1994-97 1961-64 1997-02
McAdoo, Robert McAdoo, James Michael McCabe, Gerry McCachren, Dave McCachren, George "Toad" McCachren, Jim McCachren, William 1936- McCants, Rashad McComb, Ken McDonald, Leslie McDonald, Sam McDonald, Sam McDuffie, Lewis "Mac" McInnis, Jeff McKinney, Horace "Bones" McKnight, Roy McLamb, Phillip McNairy, Charlie McSweeney, Bryan Melendez, Orlando Mendler, John	1971-72 2011- 1952-56 1931-34 1940-43 1933-36 -37, 38-39 2002-05 1960-61 2009- 1920-24 1922-25 1916-17 1993-96 1910-12 2001-04 1994-97 1961-64 1997-02 1944-45
McAdoo, Robert McAdoo, James Michael McCabe, Gerry McCachren, Dave McCachren, George "Toad" McCachren, Jim McCachren, William 1936- McCants, Rashad McComb, Ken McDonald, Leslie McDonald, Jeslie McDonald, Sam McDuffie, Lewis "Mac" McInnis, Jeff McKinney, Horace "Bones" McKnight, Roy McLamb, Phillip McNairy, Charlie McSweeney, Bryan Melendez, Orlando Mendler, John Meroney, Dave "Red"	1971-72 2011- 1952-56 1931-34 1940-43 1933-36 -37, 38-39 2002-05 1960-61 2009- 1920-22-5 1916-17 1993-96 1945-46 1910-12 2001-04 1994-97 1961-64 1997-02 1944-45 1936-37
McAdoo, Robert McAdoo, James Michael McCabe, Gerry McCachren, Dave McCachren, George "Toad" McCachren, Jim McCachren, William 1936- McCants, Rashad McComb, Ken McDonald, Leslie McDonald, Sam McDonald, Sam McDuffie, Lewis "Mac" McInnis, Jeff McKinney, Horace "Bones" McKnight, Roy McLamb, Phillip McNairy, Charlie McSweeney, Bryan Melendez, Orlando Mendler, John Meroney, Dave "Red" Miles, Hall	1971-72 2011- 1952-56 1931-34 1940-43 1933-36 -37, 38-39 2002-05 1960-61 2009- 1920-24 1922-25 1916-17 1993-96 1945-46 1910-12 2001-04 1994-97 1961-64 1997-02 1944-45 1936-37 1945-47
McAdoo, Robert McAdoo, James Michael McCabe, Gerry McCachren, Dave McCachren, George "Toad" McCachren, Jim McCachren, William 1936- McCants, Rashad McComb, Ken McDonald, Leslie McDonald, Sam McDonald, Sam McDonald, Sam McDiffie, Lewis "Mac" McInnis, Jeff McKinney, Horace "Bones" McKnight, Roy McLamb, Phillip McNairy, Charlie McSweeney, Bryan Melendez, Orlando Mendler, John Meroney, Dave "Red" Miles, Hall Miller, Bill	1971-72 2011- 1952-56 1931-34 1940-43 1933-36 -37, 38-39 2002-05 1960-61 2009- 1920-24 1922-25 1916-17 1993-96 1945-46 1910-12 2001-04 1994-97 1961-64 1997-02 1944-45 1936-37 1945-47
McAdoo, Robert McAdoo, James Michael McCache, Gerry McCachren, Dave McCachren, George "Toad" McCachren, Jim McCachren, William 1936- McCants, Rashad McComb, Ken McDonald, Leslie McDonald, Monk McDonald, Sam McDuffie, Lewis "Mac" McInnis, Jeff McKinney, Horace "Bones" McKnight, Roy McLamb, Phillip McNairy, Charlie McSweeney, Bryan Melendez, Orlando Mendler, John Meroney, Dave "Red" Miller, Bill Miller, Bill Miller, Jonathan	1971-72 2011- 1952-56 1931-34 1940-43 1933-36 -37, 38-39 2002-05 1960-61 2009- 1920-24 1922-25 1916-17 1993-96 1945-46 1910-12 2001-04 1994-97 1961-64 1997-02 1944-45 1936-37 1945-47 1947-48 2002-04
McAdoo, Robert McAdoo, James Michael McCache, Gerry McCachren, Dave McCachren, George "Toad" McCachren, Jim McCachren, William 1936- McCants, Rashad McComb, Ken McDonald, Leslie McDonald, Monk McDonald, Sam McDuffie, Lewis "Mac" McInnis, Jeff McKinney, Horace "Bones" McKnight, Roy McLamb, Phillip McNairy, Charlie McSweeney, Bryan Melendez, Orlando Mendler, John Meroney, Dave "Red" Miller, Bill Miller, Bill Miller, Jonathan	1971-72 2011- 1952-56 1931-34 1940-43 1933-36 -37, 38-39 2002-05 1960-61 2009- 1920-22-5 1916-17 1993-96 1945-46 1910-12 2001-04 1994-97 1961-64 1997-02 1944-45 1936-37 1945-47 1947-48 2002-04 1965-68
McAdoo, Robert McAdoo, James Michael McCache, Gerry McCachren, Dave McCachren, George "Toad" McCachren, Jim McCachren, William 1936- McCants, Rashad McComb, Ken McDonald, Leslie McDonald, Monk McDonald, Sam McDuffie, Lewis "Mac" McInnis, Jeff McKinney, Horace "Bones" McKnight, Roy McLamb, Phillip McNairy, Charlie McSweeney, Bryan Melendez, Orlando Mendler, John Meroney, Dave "Red" Miller, Bill Miller, Bill Miller, Jonathan	1971-72 2011- 1952-56 1931-34 1940-43 1933-36 -37, 38-39 2002-05 1960-61 2009- 1920-24 1922-25 1916-17 1993-96 1945-46 1910-12 2001-04 1994-97 1961-64 1997-02 1944-45 1936-37 1945-47 1947-48 2002-04 1965-68 2004-07
McAdoo, Robert McAdoo, James Michael McCabe, Gerry McCachren, Dave McCachren, George "Toad" McCachren, Jim McCachren, William 1936- McCants, Rashad McComb, Ken McDonald, Leslie McDonald, Sam McDonald, Sam McDonald, Sam McDiffie, Lewis "Mac" McInnis, Jeff McKinney, Horace "Bones" McKnight, Roy McLamb, Phillip McNairy, Charlie McSweeney, Bryan Melendez, Orlando Mendler, John Meroney, Dave "Red" Miller, Bill Miller, Bill Miller, Jonathan Miller, Lerry Miller, Wes Minor, William "Ike" 1931-	1971-72 2011- 1952-56 1931-34 1940-43 1933-36 -37, 38-39 2002-05 1960-61 2009- 1920-24 1922-25 1916-17 1993-96 1945-46 1910-12 2001-04 1994-97 1961-64 1997-02 1944-45 1936-37 1945-47 1947-48 2002-04 1965-68 2004-07 -33, 34-35
McAdoo, Robert McAdoo, James Michael McCache, Gerry McCachren, Dave McCachren, George "Toad" McCachren, Jim McCachren, William 1936- McCants, Rashad McComb, Ken McDonald, Leslie McDonald, Monk McDonald, Sam McDuffie, Lewis "Mac" McInnis, Jeff McKinney, Horace "Bones" McKnight, Roy McLamb, Phillip McNairy, Charlie McSweeney, Bryan Melendez, Orlando Mendler, John Meroney, Dave "Red" Miller, Bill Miller, Bill Miller, Jonathan Miller, Larry Miller, Wes Minor, William "Ike" 1931- Mirken, Mark	1971-72 2011- 1952-56 1931-34 1940-43 1933-36 -37, 38-39 2002-05 1960-61 2009- 1920-24 1922-25 1916-17 1993-96 1945-46 1910-12 2001-04 1994-97 1961-64 1997-02 1944-45 1936-37 1945-47 1947-48 2002-04 1965-68 2004-07 -33, 34-35 1964-67
McAdoo, Robert McAdoo, James Michael McCache, Gerry McCachren, Dave McCachren, George "Toad" McCachren, Jim McCachren, William 1936- McCants, Rashad McComb, Ken McDonald, Leslie McDonald, Monk McDonald, Sam McDuffie, Lewis "Mac" McInnis, Jeff McKinney, Horace "Bones" McKnight, Roy McLamb, Phillip McNairy, Charlie McSweeney, Bryan Melendez, Orlando Mendler, John Meroney, Dave "Red" Miller, Bill Miller, Jonathan Miller, Jonathan Miller, Jarry Miller, Wes Minor, William "Ike" 1931- Mirken, Mark Mitchell, Norm	1971-72 2011- 1952-56 1931-34 1940-43 1933-36 -37, 38-39 2002-05 1960-61 2009- 1920-24 1922-25 1916-17 1993-96 1945-46 1910-12 2001-04 1994-97 1961-64 1997-02 1944-45 1936-37 1945-47 1947-48 2002-04 1965-68 2004-07 -33, 34-35 1964-67
McAdoo, Robert McAdoo, James Michael McCabe, Gerry McCachren, Dave McCachren, George "Toad" McCachren, Jim McCachren, William 1936- McCants, Rashad McComb, Ken McDonald, Leslie McDonald, Leslie McDonald, Sam McDuffie, Lewis "Mac" McInnis, Jeff McKinney, Horace "Bones" McKnight, Roy McLamb, Phillip McNairy, Charlie McSweeney, Bryan Melendez, Orlando Mendler, John Meroney, Dave "Red" Miller, Bill Miller, Janthan Miller, Larry Miller, Wes Minor, William "Ike" 1931- Mirken, Mark Mitchell, Norm Mock, Bernie	1971-72 2011- 1952-56 1931-34 1940-43 1933-36 -37, 38-39 2002-05 1960-61 2009- 1920-24 1922-25 1916-17 1993-96 1945-46 1910-12 2001-04 1994-97 1961-64 1997-02 1944-45 1936-37 1945-47 1947-48 2002-04 1965-68 2004-07 -33, 34-35 1964-67 1947-49 1943-44
McAdoo, Robert McAdoo, James Michael McCabe, Gerry McCachren, Dave McCachren, George "Toad" McCachren, Jim McCachren, William 1936- McCants, Rashad McComb, Ken McDonald, Leslie McDonald, Leslie McDonald, Sam McDuffie, Lewis "Mac" McInnis, Jeff McKinney, Horace "Bones" McKnight, Roy McLamb, Phillip McNairy, Charlie McSweeney, Bryan Melendez, Orlando Mendler, John Meroney, Dave "Red" Miller, Bill Miller, Janthan Miller, Larry Miller, Wes Minor, William "Ike" 1931- Mirken, Mark Mitchell, Norm Mock, Bernie	1971-72 2011- 1952-56 1931-34 1940-43 1933-36 -37, 38-39 2002-05 1960-61 2009- 1920-24 1922-25 1916-17 1993-96 1945-46 1910-12 2001-04 1994-97 1961-64 1997-02 1944-45 1936-37 1945-47 1947-48 2002-04 1965-68 2004-07 -33, 34-35 1964-67 1947-49 1943-44 1958-61
McAdoo, Robert McAdoo, James Michael McCache, Gerry McCachren, Dave McCachren, George "Toad" McCachren, William 1936- McCants, Rashad McComb, Ken McDonald, Leslie McDonald, Sam McDonald, Sam McLinnis, Jeff McKinney, Horace "Bones" McKnight, Roy McLamb, Phillip McNairy, Charlie McSweeney, Bryan Melendez, Orlando Mendler, John Meroney, Dave "Red" Miller, Bill Miller, Bill Miller, Hall Miller, Wes Minor, William "Ike" 1931- Mirken, Mark Mitchell, Norm Mock, Bernie Moe, Doug Moe, Dounie	1971-72 2011- 1952-56 1931-34 1940-43 1933-36 -37, 38-39 2002-05 1960-61 2009- 1920-24 1922-25 1916-17 1993-96 1945-46 1910-12 2001-04 1994-97 1961-64 1997-02 1944-45 1936-37 1945-47 1947-48 2002-04 1965-68 2004-07 -33, 34-35 1964-67 1947-49 1943-44 1958-61 1965-67
McAdoo, Robert McAdoo, James Michael McCache, Gerry McCachren, Dave McCachren, George "Toad" McCachren, Jim McCachren, William 1936- McCants, Rashad McComb, Ken McDonald, Leslie McDonald, Monk McDonald, Sam McDuffie, Lewis "Mac" McInnis, Jeff McKinney, Horace "Bones" McKnight, Roy McLamb, Phillip McNairy, Charlie McSweeney, Bryan Melendez, Orlando Mendler, John Meroney, Dave "Red" Miller, Bill Miller, Jonathan Miller, Jonathan Miller, Jonathan Miller, Jonathan Miller, Wes Minor, William "Ike" 1931- Mirken, Mark Mitchell, Norm Mock, Bernie Moe, Donnie Montross, Eric	1971-72 2011- 1952-56 1931-34 1940-43 1933-36 -37, 38-39 2002-05 1960-61 2009- 1920-24 1922-25 1916-17 1993-96 1945-46 1910-12 2001-04 1994-97 1961-64 1997-02 1944-45 1936-37 1945-47 1947-48 2002-04 1965-68 2004-07 -33, 34-35 1964-67 1947-49 1943-44 1958-61 1965-67 1990-94
McAdoo, Robert McAdoo, James Michael McCabe, Gerry McCachren, Dave McCachren, George "Toad" McCachren, Jim McCachren, William 1936- McCants, Rashad McComb, Ken McDonald, Leslie McDonald, Leslie McDonald, Sam McDuffie, Lewis "Mac" McInnis, Jeff McKinney, Horace "Bones" McKinght, Roy McLamb, Phillip McNairy, Charlie McSweeney, Bryan Melendez, Orlando Mendler, John Meroney, Dave "Red" Miller, Bill Miller, Bill Miller, Jonathan Miller, Larry Miller, Wes Minor, William "Ike" 1931- Mirken, Mark Mitchell, Norm Mock, Bernie Moe, Doug Moe, Donnie Montross, Eric Moody, Patrick	1971-72 2011- 1952-56 1931-34 1940-43 1933-36 -37, 38-39 2002-05 1960-61 2009- 1920-22-5 1916-17 1993-96 1945-46 1910-12 2001-04 1994-97 1961-64 1997-02 1944-45 1936-37 1945-47 1947-48 2002-04 1965-68 2004-07 -33, 34-35 1964-67 1947-49 1943-44 1958-61 1965-67 1990-94 2007-09
McAdoo, Robert McAdoo, James Michael McCache, Gerry McCachren, Dave McCachren, George "Toad" McCachren, William 1936- McCants, Rashad McComb, Ken McDonald, Leslie McDonald, Sam McDuffie, Lewis "Mac" McInnis, Jeff McKinney, Horace "Bones" McKinght, Roy McLamb, Phillip McNairy, Charlie McSweeney, Bryan Melendez, Orlando Mendler, John Meroney, Dave "Red" Miller, Bill Miller, Larry Miller, Wes Minor, William "Ike" 1931- Mirken, Mark Mitchell, Norm Mock, Bernie Moe, Doug Moe, Donnie Montross, Eric Moody, Wade	1971-72 2011- 1952-56 1931-34 1940-43 1933-36 -37, 38-39 2002-05 1960-61 2009- 1920-24 1922-25 1916-17 1993-96 1945-46 1910-12 2001-04 1994-97 1961-64 1997-02 1944-45 1936-37 1945-47 1947-48 2002-04 1965-68 2004-07 -33, 34-35 1964-67 1947-49 1943-44 1958-61 1965-67 1990-94 2007-09 2012-
McAdoo, Robert McAdoo, James Michael McCache, Gerry McCachren, Dave McCachren, George "Toad" McCachren, Jim McCachren, William 1936 McCants, Rashad McComb, Ken McDonald, Leslie McDonald, Monk McDonald, Sam McDuffie, Lewis "Mac" McInnis, Jeff McKinney, Horace "Bones" McKnight, Roy McLamb, Phillip McNairy, Charlie McSweeney, Bryan Melendez, Orlando Mendler, John Meroney, Dave "Red" Milles, Hall Miller, Bill Miller, Bill Miller, Bill Miller, Wes Minor, William "Ike" 1931 Mirken, Mark Mitchell, Norm Mock, Bernie Moe, Doug Moe, Donnie Montross, Eric Moody, Wade Moore, James	1971-72 2011- 1952-56 1931-34 1940-43 1933-36 -37, 38-39 2002-05 1960-61 2009- 1920-24 1922-25 1916-17 1993-96 1945-46 1910-12 2001-04 1994-97 1961-64 1997-02 1944-45 1936-37 1945-47 1947-48 2002-04 1965-68 2004-07 -33, 34-35 1964-67 1947-49 1947-49 1948-61 1965-67 1990-94 2007-09 2012- 1929-31
McAdoo, Robert McAdoo, James Michael McCache, Gerry McCachren, Dave McCachren, George "Toad" McCachren, Jim McCachren, William 1936- McCants, Rashad McComb, Ken McDonald, Leslie McDonald, Monk McDonald, Sam McDuffie, Lewis "Mac" McInnis, Jeff McKinney, Horace "Bones" McKnight, Roy McLamb, Phillip McNairy, Charlie McSweeney, Bryan Melendez, Orlando Mendler, John Meroney, Dave "Red" Miller, Bill Miller, Jonathan Miller, Jonathan Miller, Jonathan Miller, Jonathan Miller, Mork Micken, Mark Mitchell, Norm Mock, Bernie Moe, Doung Moe, Donnie Montross, Eric Moody, Wade Moore, James Moore, James Moore, Jim Mosc, Jim Mosc, Jim Mosc, James Moore, Jim Moore, Jim Moore, James Moore, Jim Moore, Ji	1971-72 2011- 1952-56 1931-34 1940-43 1933-36 -37, 38-39 2002-05 1960-61 2009- 1920-24 1922-25 1916-17 1993-96 1945-46 1910-12 2001-04 1994-97 1961-64 1997-02 1944-45 1936-37 1945-47 1947-48 2002-04 1965-68 2004-07 -33, 34-35 1964-67 1947-49 1943-44 1958-61 1965-67 1990-94 2007-09 2012- 1929-31 -64, 65-66
McAdoo, Robert McAdoo, James Michael McCache, Gerry McCachren, Dave McCachren, George "Toad" McCachren, Jim McCachren, William 1936- McCants, Rashad McComb, Ken McDonald, Leslie McDonald, Monk McDonald, Sam McDuffie, Lewis "Mac" McInnis, Jeff McKinney, Horace "Bones" McKnight, Roy McLamb, Phillip McNairy, Charlie McSweeney, Bryan Melendez, Orlando Mendler, John Meroney, Dave "Red" Miller, Bill Miller, Bill Miller, Jonathan Miller, Jonathan Miller, Jonathan Miller, Mork Micken, Mark Mitchell, Norm Mock, Bernie Moe, Doung Moe, Donnie Montross, Eric Moody, Wade Moore, James Moore, Jim 1963- Morris, Cliff	1971-72 2011- 1952-56 1931-34 1940-43 1933-36 -37, 38-39 2002-05 1960-61 2009- 1920-22-55 1916-17 1993-96 1945-46 1910-12 2001-04 1994-97 1961-64 1997-02 1944-45 1936-37 1945-47 1947-48 2002-04 1965-68 2004-07 -33, 34-35 1964-67 1947-49 1943-44 1958-61 1965-67 1990-94 2007-09 2012- 1929-31 -64, 65-66 1983-85
McAdoo, Robert McAdoo, James Michael McCabe, Gerry McCachren, Dave McCachren, George "Toad" McCachren, Jim McCachren, William McCachren, William McCants, Rashad McComb, Ken McDonald, Leslie McDonald, Sam McDuffie, Lewis "Mac" McInnis, Jeff McKinney, Horace "Bones" McKinght, Roy McLamb, Phillip McNairy, Charlie McSweeney, Bryan Melendez, Orlando Mendler, John Meroney, Dave "Red" Miller, Hall Miller, Jany Miller, Harry Miller, Wes Minor, William "Ike" Mock, Bernie Moe, Doug Moe, Donnie Montross, Eric Moody, Wade Moore, James Moore, James Moore, Jim Mornis, Oliff Morris, John 1963- Morris, Cliff Morris, John	1971-72 2011- 1952-56 1931-34 1940-43 1933-36 -37, 38-39 2002-05 1960-61 2009- 1920-24 1922-25 1916-17 1993-96 1945-46 1910-12 2001-04 1994-97 1961-64 1997-02 1944-45 1936-37 1945-47 1947-48 2002-04 1965-68 2004-07 -33, 34-35 1964-67 1947-49 1943-44 1958-61 1965-67 1947-49 1943-44 1958-61 1965-67 1990-94 2007-09 2012- 1929-31 -64, 65-66 1983-85 1917-21
McAdoo, Robert McAdoo, James Michael McCabe, Gerry McCachren, Dave McCachren, George "Toad" McCachren, Jim McCachren, William McCachren, William McCachren, William McCachren, William McComb, Ken McDonald, Leslie McDonald, Leslie McDonald, Sam McDuffie, Lewis "Mac" McInnis, Jeff McKinney, Horace "Bones" McKinight, Roy McLamb, Phillip McNairy, Charlie McSweeney, Bryan Melendez, Orlando Mendler, John Meroney, Dave "Red" Miller, Bill Miller, Janthan Miller, Larry Miller, Wes Minor, William "Ike" Most, Bernie Moe, Doug Moe, Donnie Montross, Eric Moody, Wade Moore, Jim Morris, John Morris, John Morris, John Morris, John Morris, John Morris, Worth	1971-72 2011- 1952-56 1931-34 1940-43 1933-36 -37, 38-39 2002-05 1960-61 2009- 1920-24 1922-25 1916-17 1993-96 1945-46 1910-12 2001-04 1994-97 1961-64 1997-02 1944-45 1936-37 1945-47 1947-48 2002-04 1965-68 2004-07 -33, 34-35 1964-67 1947-49 1947-49 1956-68 1983-85 1965-67 1990-94 2007-09 2012- 1929-31 -64, 65-66 1983-85 1917-21 1925-28
McAdoo, Robert McAdoo, James Michael McCache, Gerry McCachren, Dave McCachren, George "Toad" McCachren, Jim McCachren, William 1936- McCants, Rashad McComb, Ken McDonald, Leslie McDonald, Monk McDonald, Sam McDuffie, Lewis "Mac" McInnis, Jeff McKinney, Horace "Bones" McKnight, Roy McLamb, Phillip McNairy, Charlie McSweeney, Bryan Melendez, Orlando Mendler, John Meroney, Dave "Red" Miller, Bill Miller, Bill Miller, Bill Miller, Jonathan Miller, Larry Miller, Wes Minor, William "Ike" 1931- Mirken, Mark Mitchell, Norm Mock, Bernie Moe, Doug Moe, Donnie Montross, Eric Moody, Wade Moore, James Moore, James Moore, Jim 1963- Morris, Cliff Morris, Worth Morrison, Brian	1971-72 2011- 1952-56 1931-34 1940-43 1933-36 -37, 38-39 2002-05 1960-61 2009- 1920-24 1922-25 1916-17 1993-96 1945-46 1910-12 2001-04 1994-97 1961-64 1997-02 1944-45 1936-37 1945-47 1947-48 2002-04 1965-68 2004-07 -33, 34-35 1964-67 1947-49 1943-44 1958-61 1965-67 1947-49 1943-44 1958-61 1965-67 1990-94 2007-09 2012- 1929-31 -64, 65-66 1983-85 1917-21
McAdoo, Robert McAdoo, James Michael McCabe, Gerry McCachren, Dave McCachren, George "Toad" McCachren, Jim McCachren, William McCachren, William McCants, Rashad McComb, Ken McDonald, Leslie McDonald, Sam McDuffie, Lewis "Mac" McInnis, Jeff McKinney, Horace "Bones" McKinght, Roy McLamb, Phillip McNairy, Charlie McSweeney, Bryan Melendez, Orlando Mendler, John Meroney, Dave "Red" Miller, Hall Miller, Jany Miller, Harry Miller, Wes Minor, William "Ike" Mock, Bernie Moe, Doug Moe, Donnie Montross, Eric Moody, Wade Moore, James Moore, James Moore, Jim Mornis, Oliff Morris, John 1963- Morris, Cliff Morris, John	1971-72 2011- 1952-56 1931-34 1940-43 1933-36 -37, 38-39 2002-05 1960-61 2009- 1920-24 1922-25 1916-17 1993-96 1945-46 1910-12 2001-04 1994-97 1961-64 1997-02 1944-45 1936-37 1945-47 1947-48 2002-04 1965-68 2004-07 -33, 34-35 1964-67 1947-49 1947-49 1956-68 1983-85 1965-67 1990-94 2007-09 2012- 1929-31 -64, 65-66 1983-85 1917-21 1925-28

1948-49	Mullis, Clyde "Pete"	1935-38	Ronner, Terry
1985-89	Murray, Robert	1920-21	Roper, Gary
1941-42	Myers, Bill	1931-32	Rose, Bob
1930-31		Section 1988	Rosemond, Ken
1964-67	Nagy, Fritz	1942-43	Rosenbluth, Len
1940-42	Nalle, Brodie	1931-33	Rourke, Bill
1951-55		945-46, 47-48	Rozier, Clifford
1951-55	Ndiaye, Makhtar	1996-98	Ruth, Earl
1921-24	Neal, David	1994-96	Ryan, Fred "Rip"
1930-33	Nearman, Sherman "Nemo		0.1
1917-21		921-23, 25-26	Salvadori, Kevin
1916-17	Neiman, David	1928-30	Salz, Harvey
1936-37 2007-08	Nelson, Joe Nelson, Melvin	1940-41 1933-36	Sanders, Byron Satterfield, Henr
1952-55	Newby, Terrence	1996-2000	Sawyer, Holmes
12, 13-14	Newcombe, Arthur "Artie"	1925-26	Scholbe, Roger
1912-16	Noel, David	2002-06	Schwarz, Ernie
1932-34	Norfolk, Ira	1944-46	Scott, Charles
30, 31-32	Norwood, Michael	1985-87	Scott, Melvin
1940-41	Nyimicz, Dan	1946-49	Scruggs, Boyce
1956-59	. 1,	101010	Searcy, Roy
1942-43	O'Donnell, John	1971-74	Seixas, Vic
1914-15	O'Koren, Mike	1976-80	Severin, Paul
1975-76	Okulaja, Ademola	1995-99	Shaffer, Charlie
1989-93	Owens, Max	1997-2001	Shaffer, Dean
1916-19	, -		Shaffer, Lee
1994-96	Paige, Marcus	2012-	Sharpe, Bill
	Paine, George	1940-43	Shaver, Tony
86, 87-90	Parker, John	1912-13	Shepard, Carlyle
1950-54	Patterson, Fred	1915-16	Sher, Phil
1921-23	Patterson, Richard	1949-51	Shook, Bud
1981-84	Paxton, Bob	1944-48	Shores, Tommy
2012-	Penton, Dan	1922-24	Shytle, Ed
2001-05	Pepper, Mike	<u> 1977-81</u>	Sides, Bob
1930-33	Peppers, Julius	1999-2001	Simmons, Jack
1944-45	Perkins, Aubrey	1925-28	Slater, John
1941-43	Perkins, Sam	1980-84	Smith, Bill
1928-31	Perry, Gales	1939-40	Smith, James
2010-12		916-18, 21-22	Smith, Julian
83, 84-86	Pessar, Hank	1938-41	Smith, Junius
1915-16 1937-40	Petree, Terrence Peters, Pete	2009-10	Smith, Kenny
1987-89	Peterson, Buzz	1946-47 1981-85	Smith, Larry
2002-05		1990-94	Smith, Mike Smith, Ranzino
1971-72	Phelps, Derrick Phillips, Bob	1950-53	Smith, Winslow
2011-	Phipps, John	1931-32	Smithwick, Jim
1952-56	Poole, Barney	1943-44	Snyder, Roy
1931-34	Poole, Jim	1943-44	Sprague, Pete
1940-43	Poole, Jimmy	1922-25	Spurlock, Harolo
1933-36	Poole, Grey	1957-60	Stackhouse, Jer
37, 38-39	Popson, Dave	1983-87	Stahl, Ed
2002-05		959-61, 62-63	Stallard, Sam
1960-61	Potts, Ramsey	1935-37	Stanley, Ray
2009-	Pou, James	1913-14	Stein, Lewis
1920-24	Powell, Jack	1952-53	Stephenson, Gle
1922-25	Prevatte, Dick	1928-29	Stephenson, Tra
1916-17	Previs, Steve	1969-72	Stepheson, Alex
1993-96	Price, Damien	2001-04	Stevenson, Bust
1945-46	Price, Henry "Red"	1926-29	Stirnweiss, Geor
1910-12	Propst, Floyd	1951-52	Stoopack, Ches
2001-04	Purser, Carr	1925-28	Strickland, Dext
1994-97	Purser, John	1921-25	Suggs, Reid
1961-64	Ouiga los	10EE E7	Sullivan, Pat
1997-02 1944-45	Quigg, Joe	1955-57	Sullivan, Ryan Sutton, Ed
1936-37	Race, George 1	927-28, 29-30	Swartzberg, Fre
1945-47	Radovich, Tony	1952-57	Owartzberg, 116
1947-48	Ragan, Bill	1925-26	Tandy, George "
2002-04	Rainey, John	1935-36	Tanner, J.B.
1965-68	Ramsey, Frank	1934-35	Tanner, Frank
2004-07	Ranson, Lucius	1912-13	Taylor, Bill
33, 34-35	Ravenel, Sam	1917-18	Taylor, Cooper
1964-67	Redding, Frank	1949-52	Teague, Ed
1947-49	Redmon, Herman	1912-13	Tennent, Charle
1943-44	Reese, Brian	1990-94	Tennent, George
1958-61	Reid, Garrison	1929-30	Terrell, Simon
1965-67	Reid, J.R.	1986-89	Terry, Reyshawr
1990-94	Respess, Ray	1962-65	Thomas, Gene
2007-09	Rice, King	1987-91	Thomas, Quenti
2012-	Ritch, Marvin "Philly"	1910-11	Thompson, Clive
1929-31	Robbins, Austin	1939-40	Thompson, Deo
64, 65-66	Roberson, Foy	1937-40	Thorne, Charlie
1983-85	Robinson, Denzel	2012-	Thorne, Taylor
1917-21	Robinson, Lynwood	1981-83	Thornton, Thom
1925-28	Robinson, Will	2005-06	Tillett, Bill
2000-02	Rodl, Henrik	1989-93	Tokoto, J.P.
1964-65	Rodman, Cam 1	941-43, 46-47	Tsantes, John

Ronner, Terry	1000.01
	1963-64
Roper, Gary	1984-85
Rose, Bob	1939-42
Rosemond, Ken	1955-57 1954-57
Rosenbluth, Lennie Rourke, Bill	1918-21
Pozier Clifford	1990-91
Rozier, Clifford Ruth, Earl	1935-38
Ryan, Fred "Rip"	1946-49
rtyan, ried rtip	19-0
Salvadori, Kevin	1990-94
Salz, Harvey	1957-60
Sanders, Byron	2002-06
Satterfield, Henry	1927-29
Sawyer, Holmes	1918-19
Scholbe, Roger	1945-48
Schwarz, Ernie	1950-53
Scott, Charles	1967-70
Scott, Melvin	2001-05
Scruggs, Boyce	1915-16
Searcy, Roy	1955-58
Seixas, Vic	1942-43, 46-47
Severin, Paul	1938-41
Shaffer, Charlie	1961-64
Shaffer, Dean	1980-81
Shaffer, Lee	1957-60
Sharpe, Bill	1926-27
Shaver, Tony	1973-74
Shepard, Carlyle	1915-17, 19-21
Sher, Phil	1929-30
Shook, Bud	1941-42
Shores, Tommy	1953-54
Shytle, Ed	1940-42
Sides, Bob	1924-27
Simmons, Jackson	2011-
Slater, John	1929-31
Smith, Bill	1951-52
Smith, James	1973-74 1939-42
Smith, Julian	
Smith, Junius	1910-12 1983-87
Smith, Kenny Smith, Larry	1991-92
Smith, Mike	1964-66
Smith, Ranzino	1984-88
Smith, Winslow	1927-29, 30-31
Smithwick, Jim	1963-66
Snyder, Roy	1940-41
Sprague, Pete	1953-54
Spurlock, Harold	1944-46
Stackhouse, Jerry	1993-95
Stahl, Ed	1972-75
	1972-75 1943-44
Stahl, Ed	1943-44 1957-60
Stahl, Ed Stallard, Sam Stanley, Ray Stein, Lewis	1943-44 1957-60 1911-12
Stahl, Ed Stallard, Sam Stanley, Ray Stein, Lewis Stephenson, Glen	1943-44 1957-60
Stahl, Ed Stallard, Sam Stanley, Ray Stein, Lewis	1943-44 1957-60 1911-12 1952-53 1991-93
Stahl, Ed Stallard, Sam Stanley, Ray Stein, Lewis Stephenson, Glen Stephenson, Travis Stepheson, Alex	1943-44 1957-60 1911-12 1952-53 1991-93 2006-08
Stahl, Ed Stallard, Sam Stanley, Ray Stein, Lewis Stephenson, Glen Stephenson, Travis Stephenson, Alex Stevenson, Buster	1943-44 1957-60 1911-12 1952-53 1991-93 2006-08 1943-44, 45-46
Stahl, Ed Stallard, Sam Stanley, Ray Stein, Lewis Stephenson, Glen Stephenson, Travis Stepheson, Alex Stevenson, Buster Stirnweiss. George "Snut	1943-44 1957-60 1911-12 1952-53 1991-93 2006-08 1943-44, 45-46 ffy" 1937-38
Stahl, Ed Stallard, Sam Stanley, Ray Stein, Lewis Stephenson, Glen Stephenson, Travis Stepheson, Alex Stevenson, Buster Stirnweiss, George "Snut Stoopack, Chester "Red"	1943-44 1957-60 1911-12 1952-53 1991-93 2006-08 1943-44, 45-46 ffy" 1937-38 1936-38
Stahl, Ed Stallard, Sam Stanley, Ray Stein, Lewis Stephenson, Glen Stephenson, Travis Stepheson, Alex Stevenson, Buster Stirnweiss, George "Snut Stoopack, Chester "Red" Strickland, Dexter	1943-44 1957-60 1911-12 1952-53 1991-93 2006-08 1943-44, 45-46 ffy" 1937-38 1936-38 2009-13
Stahl, Ed Stallard, Sam Stanley, Ray Stein, Lewis Stephenson, Glen Stephenson, Travis Stepheson, Alex Stevenson, Buster Stirnweiss, George "Snut Stoopack, Chester "Red" Strickland, Dexter Suggs, Reid	1943-44 1957-60 1911-12 1952-53 1991-93 2006-08 1943-44, 45-46 ffy" 1937-38 1936-38 2009-13 1940-42
Stahl, Ed Stallard, Sam Stanley, Ray Stein, Lewis Stephenson, Glen Stephenson, Travis Stepheson, Alex Stevenson, Buster Stirnweiss, George "Snut Stoopack, Chester "Red" Strickland, Dexter Suggs, Reid Sullivan, Pat	1943-44 1957-60 1911-12 1952-53 1991-93 2006-08 1943-44, 45-46 ffy" 1937-38 1936-38 2009-13 1940-42 1990-93, 94-95
Stahl, Ed Stallard, Sam Stanley, Ray Stein, Lewis Stephenson, Glen Stephenson, Travis Stepheson, Alex Stevenson, Buster Stirnweiss, George "Snul Stoopack, Chester "Red" Strickland, Dexter Suggs, Reid Sullivan, Pat Sullivan, Ryan	1943-44 1957-60 1911-12 1952-53 1991-93 2006-08 1943-44, 45-46 ffy" 1937-38 1936-38 2009-13 1940-42 1990-93, 94-95
Stahl, Ed Stallard, Sam Stanley, Ray Stein, Lewis Stephenson, Glen Stephenson, Travis Stepheson, Alex Stevenson, Buster Stirnweiss, George "Snut Stoopack, Chester "Red" Strickland, Dexter Suggs, Reid Sullivan, Pat Sullivan, Ryan Sutton, Ed	1943-44 1957-60 1911-12 1952-53 1991-93 2006-08 1943-44, 45-46 ffy" 1937-38 1936-38 2009-13 1940-42 1990-93, 94-95 1995-97
Stahl, Ed Stallard, Sam Stanley, Ray Stein, Lewis Stephenson, Glen Stephenson, Travis Stepheson, Alex Stevenson, Buster Stirnweiss, George "Snul Stoopack, Chester "Red" Strickland, Dexter Suggs, Reid Sullivan, Pat Sullivan, Ryan	1943-44 1957-60 1911-12 1952-53 1991-93 2006-08 1943-44, 45-46 ffy" 1937-38 1936-38 2009-13 1940-42 1990-93, 94-95
Stahl, Ed Stallard, Sam Stanley, Ray Stein, Lewis Stephenson, Glen Stephenson, Travis Stepheson, Alex Stevenson, Buster Stirnweiss, George "Snut Stoopack, Chester "Red" Strickland, Dexter Suggs, Reid Sullivan, Pat Sullivan, Ryan Sutton, Ed Swartzberg, Fred	1943-44 1957-60 1911-12 1952-53 1991-93 2006-08 1943-44, 45-46 ffy" 1937-38 1936-38 2009-13 1940-42 1990-93, 94-95 1995-97 1954-55 1946-48
Stahl, Ed Stallard, Sam Stanley, Ray Stein, Lewis Stephenson, Glen Stephenson, Travis Stephenson, Alex Stevenson, Buster Stirnweiss, George "Snul Stoopack, Chester "Red" Strickland, Dexter Suggs, Reid Sullivan, Pat Sullivan, Ryan Sutton, Ed Swartzberg, Fred Tandy, George "Yank"	1943-44 1957-60 1911-12 1952-53 1991-93 2006-08 1943-44, 45-46 ffy" 1937-38 1936-38 2009-13 1940-42 1990-93, 94-95 1995-97 1954-55 1946-48
Stahl, Ed Stallard, Sam Stanley, Ray Stein, Lewis Stephenson, Glen Stephenson, Travis Stepheson, Alex Stevenson, Buster Stirnweiss, George "Snut Stoopack, Chester "Red" Strickland, Dexter Suggs, Reid Sullivan, Pat Sullivan, Ryan Sutton, Ed Swartzberg, Fred Tandy, George "Yank" Tanner, J.B.	1943-44 1957-60 1911-12 1952-53 1991-93 2006-08 1943-44, 45-46 ffy" 1937-38 2009-13 1940-42 1990-93, 94-95 1995-97 1954-55 1946-48
Stahl, Ed Stallard, Sam Stanley, Ray Stein, Lewis Stephenson, Glen Stephenson, Travis Stepheson, Alex Stevenson, Buster Stirnweiss, George "Snuf Stoopack, Chester "Red" Strickland, Dexter Suggs, Reid Sullivan, Pat Sullivan, Ryan Sutton, Ed Swartzberg, Fred Tandy, George "Yank" Tanner, J.B. Tanner, Frank	1943-44 1957-60 1911-12 1952-53 1991-93 2006-08 1943-44, 45-46 ffy" 1937-38 2009-13 1940-42 1990-93, 94-95 1995-97 1954-55 1946-48
Stahl, Ed Stallard, Sam Stanley, Ray Stein, Lewis Stephenson, Glen Stephenson, Travis Stepheson, Alex Stevenson, Buster Stirnweiss, George "Snut Stoopack, Chester "Red" Strickland, Dexter Suggs, Reid Sullivan, Pat Sullivan, Ryan Sutton, Ed Swartzberg, Fred Tanner, J.B. Tanner, Frank Taylor, Bill	1943-44 1957-60 1911-12 1952-53 1991-93 2006-08 1943-44, 45-46 ffy" 1937-38 1936-38 2009-13 1940-42 1990-93, 94-95 1995-97 1954-55 1946-48 1913-16 2007-09 2012-13 1962-63
Stahl, Ed Stallard, Sam Stanley, Ray Stein, Lewis Stephenson, Glen Stephenson, Travis Stephenson, Alex Stevenson, Buster Stirnweiss, George "Snuf Stoopack, Chester "Red" Strickland, Dexter Suggs, Reid Sullivan, Pat Sullivan, Ryan Sutton, Ed Swartzberg, Fred Tandy, George "Yank" Tanner, J.B. Tanner, Frank Taylor, Bill Taylor, Cooper	1943-44 1957-60 1911-12 1952-53 1991-93 2006-08 1943-44, 45-46 ffy" 1937-38 1936-38 2009-13 1940-42 1990-93, 94-95 1995-97 1954-55 1946-48 1913-16 2007-09 2012-13 1962-63 1951-52, 53-54
Stahl, Ed Stallard, Sam Stanley, Ray Stein, Lewis Stephenson, Glen Stephenson, Travis Stepheson, Alex Stevenson, Buster Stirnweiss, George "Snut Stoopack, Chester "Red" Strickland, Dexter Suggs, Reid Sullivan, Pat Sullivan, Ryan Sutton, Ed Swartzberg, Fred Tandy, George "Yank" Tanner, J.B. Tanner, Frank Taylor, Bill Taylor, Cooper Teague, Ed Tennent, Charles "Buzz"	1943-44 1957-60 1911-12 1952-53 1991-93 2006-08 1943-44, 45-46 ffy" 1937-38 1936-38 2009-13 1940-42 1990-93, 94-95 1995-97 1954-55 1946-48 1913-16 2007-09 2012-13 1962-63
Stahl, Ed Stallard, Sam Stanley, Ray Stein, Lewis Stephenson, Glen Stephenson, Travis Stepheson, Alex Stevenson, Buster Stirnweiss, George "Snut Stoopack, Chester "Red" Strickland, Dexter Suggs, Reid Sullivan, Pat Sullivan, Ryan Sutton, Ed Swartzberg, Fred Tandy, George "Yank" Tanner, J.B. Tanner, Frank Taylor, Bill Taylor, Cooper Teague, Ed Tennent, Charles "Buzz"	1943-44 1957-60 1911-12 1952-53 1991-93 2006-08 1943-44, 45-46 ffy" 1937-38 2009-13 1940-42 1990-93, 94-95 1995-97 1954-55 1946-48 1913-16 2007-09 2012-13 1962-63 1951-52, 53-54
Stahl, Ed Stallard, Sam Stanley, Ray Stein, Lewis Stephenson, Glen Stephenson, Travis Stepheson, Alex Stevenson, Buster Stirnweiss, George "Snut Stoopack, Chester "Red" Strickland, Dexter Suggs, Reid Sullivan, Pat Sullivan, Ryan Sutton, Ed Swartzberg, Fred Tandy, George "Yank" Tanner, J.B. Tanner, Frank Taylor, Bill Taylor, Cooper Teague, Ed Tennent, Charles "Buzz" Tennent, George "Raby"	1943-44 1957-60 1911-12 1952-53 1991-93 2006-08 1943-44, 45-46 ffy" 1937-38 2009-13 1940-42 1990-93, 94-95 1995-97 1954-55 1946-48 1913-16 2007-09 2012-13 1962-63 1951-52, 53-54 1943-44 1916-18
Stahl, Ed Stallard, Sam Stanley, Ray Stein, Lewis Stephenson, Glen Stephenson, Travis Stepheson, Alex Stevenson, Buster Stirnweiss, George "Snul Stoopack, Chester "Red" Strickland, Dexter Suggs, Reid Sullivan, Pat Sullivan, Ryan Sutton, Ed Swartzberg, Fred Tandy, George "Yank" Tanner, J.B. Tanner, Frank Taylor, Bill Taylor, Cooper Teague, Ed Tennent, Charles "Buzz" Tennent, George "Raby" Terrell, Simon Terry, Reyshawn	1943-44 1957-60 1911-12 1952-53 1991-93 2006-08 1943-44, 45-46 ffy" 1937-38 2009-13 1940-42 1990-93, 94-95 1995-97 1954-55 1946-48 1913-16 2007-09 2012-13 1962-63 1951-52, 53-54 1943-44 1916-18
Stahl, Ed Stallard, Sam Stanley, Ray Stein, Lewis Stephenson, Glen Stephenson, Travis Stephenson, Alex Stevenson, Buster Stirnweiss, George "Snut Stoopack, Chester "Red" Strickland, Dexter Suggs, Reid Sullivan, Pat Sullivan, Ryan Sutton, Ed Swartzberg, Fred Tandy, George "Yank" Tanner, J.B. Tanner, Frank Taylor, Bill Taylor, Cooper Teague, Ed Tennent, Charles "Buzz" Tennent, George "Raby" Terrell, Simon Terry, Reyshawn Thomas, Gene	1943-44 1957-60 1911-12 1952-53 1991-93 2006-08 1943-44, 45-46 ffy" 1937-38 2009-13 1940-42 1990-93, 94-95 1995-97 1954-55 1946-48 1913-16 2007-09 2012-13 1962-63 1951-52, 53-54 1946-48 1916-18 1913-17 1948-50 2003-07
Stahl, Ed Stallard, Sam Stanley, Ray Stein, Lewis Stephenson, Glen Stephenson, Travis Stepheson, Alex Stevenson, Buster Stirnweiss, George "Snut Stoopack, Chester "Red" Strickland, Dexter Suggs, Reid Sullivan, Pat Sullivan, Ryan Sutton, Ed Swartzberg, Fred Tandy, George "Yank" Tanner, J.B. Tanner, Frank Taylor, Bill Taylor, Cooper Teague, Ed Tennent, Charles "Buzz" Tennent, George "Raby" Terrell, Simon Terry, Reyshawn Thomas, Gene Thomas, Gene	1943-44 1957-60 1911-12 1952-53 1991-93 2006-08 1943-44, 45-46 ffy" 1937-38 2009-13 1940-42 1990-93, 94-95 1995-97 1954-55 1946-48 1913-16 2007-09 2012-13 1962-63 1951-52, 53-54 1943-44 1916-18 1913-17 1948-50 2003-07
Stahl, Ed Stallard, Sam Stanley, Ray Stein, Lewis Stephenson, Glen Stephenson, Travis Stephenson, Alex Stevenson, Buster Stirnweiss, George "Snuf Stoopack, Chester "Red" Strickland, Dexter Suggs, Reid Sullivan, Pat Sullivan, Ryan Sutton, Ed Swartzberg, Fred Tandy, George "Yank" Tanner, J.B. Tanner, Frank Taylor, Bill Taylor, Cooper Teague, Ed Tennent, Charles "Buzz" Tennent, George "Raby" Terrell, Simon Terry, Reyshawn Thomas, Guentin Thompson, Clive	1943-44 1957-60 1911-12 1952-53 1991-93 2006-08 1943-44, 45-46 ffy" 1937-38 2009-13 1940-42 1990-93, 94-95 1995-97 1954-55 1946-48 1913-16 2007-09 2012-13 1962-63 1951-52, 53-54 1943-44 1916-18 1913-17 1948-50 2003-07 1946-47 2004-08
Stahl, Ed Stallard, Sam Stanley, Ray Stein, Lewis Stephenson, Glen Stephenson, Travis Stepheson, Alex Stevenson, Buster Stirnweiss, George "Snut Stoopack, Chester "Red" Strickland, Dexter Suggs, Reid Sullivan, Pat Sullivan, Ryan Sutton, Ed Swartzberg, Fred Tandy, George "Yank" Tanner, J.B. Tanner, Frank Taylor, Bill Taylor, Cooper Teague, Ed Tennent, Charles "Buzz" Tennent, George "Raby" Terrell, Simon Terry, Reyshawn Thomas, Gene Thompson, Clive Thompson, Deon	1943-44 1957-60 1911-12 1952-53 1991-93 2006-08 1943-44, 45-46 ffy" 1937-38 2009-13 1940-42 1990-93, 94-95 1995-97 1954-55 1946-48 1913-16 2007-09 2012-13 1962-63 1951-52, 53-54 1943-44 1916-18 1913-17 1948-50 2003-07 1946-47 2004-08 1944-45
Stahl, Ed Stallard, Sam Stanley, Ray Stein, Lewis Stephenson, Glen Stephenson, Travis Stepheson, Alex Stevenson, Buster Stirnweiss, George "Snut Stoopack, Chester "Red" Strickland, Dexter Suggs, Reid Sullivan, Pat Sullivan, Ryan Sutton, Ed Swartzberg, Fred Tandy, George "Yank" Tanner, J.B. Tanner, Frank Taylor, Bill Taylor, Cooper Teague, Ed Tennent, Charles "Buzz" Tennent, George "Raby" Terrell, Simon Terry, Reyshawn Thomas, Gene Thompson, Clive Thompson, Deon	1943-44 1957-60 1911-12 1952-53 1991-93 2006-08 1943-44, 45-46 ffy" 1937-38 2009-13 1940-42 1990-93, 94-95 1995-97 1954-55 1946-48 1913-16 2007-09 2012-13 1962-63 1951-52, 53-54 1916-18 1913-17 1948-50 2003-07 1946-47 2004-08 1944-45 2006-10 1948-51
Stahl, Ed Stallard, Sam Stanley, Ray Stein, Lewis Stephenson, Glen Stephenson, Alex Stevenson, Buster Stirnweiss, George "Snul Stoopack, Chester "Red" Strickland, Dexter Suggs, Reid Sullivan, Pat Sullivan, Ryan Sutton, Ed Swartzberg, Fred Tandy, George "Yank" Tanner, J.B. Tanner, Frank Taylor, Bill Taylor, Cooper Teague, Ed Tennent, Charles "Buzz" Ternent, George "Raby" Terrell, Simon Terry, Reyshawn Thomas, Gene Thompson, Clive Thompson, Deon Thorne, Charlie Thorne, Taylor	1943-44 1957-60 1911-12 1952-53 1991-93 2006-08 1943-44, 45-46 ffy" 1937-38 2009-13 1940-42 1990-93, 94-95 1995-97 1954-55 1946-48 1913-16 2007-09 2012-13 1962-63 1951-52, 53-54 1913-17 1948-50 2003-07 1946-47 2004-08 1944-45 2006-10 1948-51
Stahl, Ed Stallard, Sam Stanley, Ray Stein, Lewis Stephenson, Glen Stephenson, Travis Stephenson, Alex Stevenson, Buster Stirnweiss, George "Snut Stoopack, Chester "Red" Strickland, Dexter Suggs, Reid Sullivan, Pat Sullivan, Pat Sullivan, Ryan Sutton, Ed Swartzberg, Fred Tandy, George "Yank" Tanner, J.B. Tanner, J.B. Tanner, Frank Taylor, Bill Taylor, Cooper Teague, Ed Tennent, Charles "Buzz" Tennent, George "Raby" Terrell, Simon Terry, Reyshawn Thomas, Gene Thomas, Quentin Thompson, Clive Thompson, Deon Thorne, Taylor Thornton, Thomas	1943-44 1957-60 1911-12 1952-53 1991-93 2006-08 1943-44, 45-46 ffy" 1937-38 2009-13 1940-42 1990-93, 94-95 1995-97 1954-55 1946-48 1913-16 2007-09 2012-13 1962-63 1951-52, 53-54 1943-44 1916-18 1913-17 1948-50 2003-07 1946-47 2004-08 1944-45 2006-10 1948-51 1942-43, 45-48
Stahl, Ed Stallard, Sam Stanley, Ray Stein, Lewis Stephenson, Glen Stephenson, Travis Stephenson, Travis Stephenson, Alex Stevenson, Buster Stirnweiss, George "Snuf Stoopack, Chester "Red" Strickland, Dexter Suggs, Reid Sullivan, Pat Sullivan, Ryan Sutton, Ed Swartzberg, Fred Tandy, George "Yank" Tanner, J.B. Tanner, J.B. Tanner, Frank Taylor, Bill Taylor, Cooper Teague, Ed Tennent, Charles "Buzz" Tennent, George "Raby" Terrell, Simon Terry, Reyshawn Thomas, Gene Thomas, Quentin Thompson, Clive Thorne, Charlie Thorne, Taylor Thornton, Thomas Tillett, Bill	1943-44 1957-60 1911-12 1952-53 1991-93 2006-08 1943-44, 45-46 ffy" 1937-38 2009-13 1940-42 1990-93, 94-95 1995-97 1954-55 1946-48 1913-16 2007-09 2012-13 1962-63 1951-52, 53-54 1943-44 1916-18 1913-17 1948-50 2003-07 1946-47 2004-08 1944-45 2006-10 1948-51 1942-43, 45-48 2009-10
Stahl, Ed Stallard, Sam Stanley, Ray Stein, Lewis Stephenson, Glen Stephenson, Travis Stephenson, Alex Stevenson, Buster Stirnweiss, George "Snut Stoopack, Chester "Red" Strickland, Dexter Suggs, Reid Sullivan, Pat Sullivan, Pat Sullivan, Ryan Sutton, Ed Swartzberg, Fred Tandy, George "Yank" Tanner, J.B. Tanner, J.B. Tanner, Frank Taylor, Bill Taylor, Cooper Teague, Ed Tennent, Charles "Buzz" Tennent, George "Raby" Terrell, Simon Terry, Reyshawn Thomas, Gene Thomas, Quentin Thompson, Clive Thompson, Deon Thorne, Taylor Thornton, Thomas	1943-44 1957-60 1911-12 1952-53 1991-93 2006-08 1943-44, 45-46 ffy" 1937-38 2009-13 1940-42 1990-93, 94-95 1995-97 1954-55 1946-48 1913-16 2007-09 2012-13 1962-63 1951-52, 53-54 1943-44 1916-18 1913-17 1948-50 2003-07 1946-47 2004-08 1944-45 2006-10 1948-51 1942-43, 45-48

Turk, Irving	1949-50
Turnor Dill	
Turner, Bill	1927-28
Tuttle, Gerald	1966-69
Tuttle, Richard	1968-71
Tyndall, Webb	1995-97
Harten and English	4005.00
Underwood, Emmett	1925-26
Valentine Keith	1075.76
Valentine, Keith	1975-76
Vanstory, Bill	1925-28
Vayda, Jerry	1952-56
Vinroot, Richard	1961-63
	1976-80
Virgil, John	
Voris, Bill	1944-45
,	
Waddell, Charles	1972-74
	1946-48
Wagner, Edwin	
Wakeley, William	1910-11
Walker, Cliff	1953-54
valker, Cilli	
Wallace, Jack	1951-53
Wallace, Rasheed	1993-95
Walsh, Donnie	1959-62
Walters, John	1930-31
Ward, Dick	1954-55
Washington, Donald	1972-73
Watkins, John	1926-27
Watson, Bill	1938-40
Watt, Lawrence	1924-25
Watts, Justin	2008-12
Wear David	
Wear, David	2009-10
Wear, Travis	2009-10
Weathers, Virgil	1931-34
Webb, Ricky	1967-69
Webster, Latch	1934-36
Weinstein, Harvey	1946-48
Wells, Darius	1948-51
Wenstrom, Matt	1989-93
White, Bill	
	1948-51
	41-43, 45-47
White, Jim 19	41-43, 45-47
White, Jim 19 White, Kenny	1999-2000
White, Jim 19 White, Kenny	
White, Jim 19 White, Kenny White, Stilman	1999-2000 2011-12
White, Jim 19 White, Kenny White, Stilman Whitehead, Gra	1999-2000 2011-12 1967-68
White, Jim 19 White, Kenny White, Stilman	1999-2000 2011-12 1967-68 1942-44
White, Jim 19 White, Kenny White, Stilman Whitehead, Gra Wideman, Frank	1999-2000 2011-12 1967-68 1942-44
White, Jim 19 White, Kenny White, Stilman Whitehead, Gra Wideman, Frank Wiel, Randy	1999-2000 2011-12 1967-68 1942-44 1975-79
White, Jim 19 White, Kenny White, Stilman Whitehead, Gra Wideman, Frank	1999-2000 2011-12 1967-68 1942-44
White, Jim 19 White, Kenny White, Stilman Whitehead, Gra Wideman, Frank Wiel, Randy Wiley, John	1999-2000 2011-12 1967-68 1942-44 1975-79 1927-28
White, Jim 19 White, Kenny White, Stilman Whitehead, Gra Wideman, Frank Wiel, Randy Wiley, John Wilkins, Thomas	1999-2000 2011-12 1967-68 1942-44 1975-79 1927-28 2005-06
White, Jim 19 White, Kenny White, Stilman Whitehead, Gra Wideman, Frank Wiel, Randy Wiley, John Wilkins, Thomas Williams, Donald	1999-2000 2011-12 1967-68 1942-44 1975-79 1927-28
White, Jim 19 White, Kenny White, Stilman Whitehead, Gra Wideman, Frank Wiel, Randy Wiley, John Wilkins, Thomas Williams, Donald	1999-2000 2011-12 1967-68 1942-44 1975-79 1927-28 2005-06 1991-95
White, Jim 19 White, Kenny White, Stilman White, Stilman Whitehead, Gra Wideman, Frank Wiel, Randy Wiley, John Wilkins, Thomas Williams, Donald Williams, Jawad	1999-2000 2011-12 1967-68 1942-44 1975-79 1927-28 2005-06 1991-95 2001-05
White, Jim 19 White, Kenny White, Stilman Whitehead, Gra Wideman, Frank Wiel, Randy Wiley, John Wilkins, Thomas Williams, Donald Williams, Jawad Williams, Lloyd	1999-2000 2011-12 1967-68 1942-44 1975-79 1927-28 2005-06 1991-95 2001-05 1920-22
White, Jim 19 White, Kenny White, Stilman Whitehead, Gra Wideman, Frank Wiel, Randy Wiley, John Wilkins, Thomas Williams, Donald Williams, Jawad Williams, Lloyd	1999-2000 2011-12 1967-68 1942-44 1975-79 1927-28 2005-06 1991-95 2001-05 1920-22
White, Jim 19 White, Kenny White, Kilman Whitehead, Gra Wideman, Frank Wiel, Randy Wiley, John Wilkins, Thomas Williams, Donald Williams, Jawad Williams, Lloyd Williams, Marvin	1999-2000 2011-12 1967-68 1942-44 1975-79 1927-28 2005-06 1991-95 2001-05 1920-22 2004-05
White, Jim 19 White, Kenny White, Stilman Whitehead, Gra Wideman, Frank Wiel, Randy Wiley, John Wilkins, Thomas Williams, Donald Williams, Jawad Williams, Jawad Williams, Marvin Williams, Scott Christopher	1999-2000 2011-12 1967-68 1942-44 1975-79 1927-28 2005-06 1991-95 2001-05 1920-22 2004-05 1986-90
White, Jim 19 White, Kenny White, Stilman Whitehead, Gra Wideman, Frank Wiel, Randy Wiley, John Wilkins, Thomas Williams, Donald Williams, Jawad Williams, Jawad Williams, Marvin Williams, Scott Christopher	1999-2000 2011-12 1967-68 1942-44 1975-79 1927-28 2005-06 1991-95 2001-05 1920-22 2004-05
White, Jim 19 White, Kenny White, Stilman White, Stilman Whitehead, Gra Wideman, Frank Wiel, Randy Wiley, John Wilkins, Thomas Williams, Donald Williams, Jawad Williams, Jawad Williams, Marvin Williams, Scott Christopher Williams, Scott Carmichael	1999-2000 2011-12 1967-68 1942-44 1975-79 1927-28 2005-06 1991-95 2001-05 1920-22 2004-05 1986-90
White, Jim 19 White, Kenny White, Stilman White, Stilman Whitehead, Gra Wideman, Frank Wiel, Randy Wiley, John Wilkins, Thomas Williams, Donald Williams, Jawad Williams, Lloyd Williams, Marvin Williams, Scott Christopher Williams, Scott Carmichael Williams, Shammond	1999-2000 2011-12 1967-68 1942-44 1975-79 1927-28 2005-06 1991-95 2001-05 1920-22 2004-05 1986-90 1997-99 1994-98
White, Jim 19 White, Kenny White, Stilman White, Stilman Whitehead, Gra Wideman, Frank Wiel, Randy Wiley, John Wilkins, Thomas Williams, Donald Williams, Jawad Williams, Lloyd Williams, Marvin Williams, Scott Christopher Williams, Scott Carmichael Williams, Shammond Wilson, Don	1999-2000 2011-12 1967-68 1942-44 1975-79 1927-28 2005-06 1991-95 2001-05 1920-22 2004-05 1986-90 1997-99 1994-98 1941-42
White, Jim 19 White, Kenny White, Stilman White, Stilman Whitehead, Gra Wideman, Frank Wiel, Randy Wiley, John Wilkins, Thomas Williams, Donald Williams, Jawad Williams, Lloyd Williams, Marvin Williams, Scott Christopher Williams, Scott Carmichael Williams, Shammond Wilson, Don	1999-2000 2011-12 1967-68 1942-44 1975-79 1927-28 2005-06 1991-95 2001-05 1920-22 2004-05 1986-90 1997-99 1994-98 1941-42
White, Jim 19 White, Kenny White, Stilman White, Stilman Whitehead, Gra Wideman, Frank Wiel, Randy Wiley, John Wilkins, Thomas Williams, Donald Williams, Jawad Williams, Lloyd Williams, Lloyd Williams, Scott Christopher Williams, Scott Carmichael Williams, Sond Williams, Don Wilson, Don Wilson, Glenn	1999-2000 2011-12 1967-68 1942-44 1975-79 1927-28 2005-06 1991-95 2001-05 1920-22 2004-05 1986-90 1997-99 1994-98 1941-42 1925-26
White, Jim 19 White, Kenny White, Stilman White, Stilman Whitehead, Gra Wideman, Frank Wiel, Randy Wiley, John Wilkins, Thomas Williams, Donald Williams, Jawad Williams, Jawad Williams, Marvin Williams, Scott Christopher Williams, Scott Carmichael Williams, Shammond Wilson, Don Wilson, Glenn Winstead, Skippy	1999-2000 2011-12 1967-68 1942-44 1975-79 1927-28 2005-06 1991-95 2001-05 1920-22 2004-05 1986-90 1997-99 1994-98 1941-42 1925-26 1951-54
White, Jim 19 White, Kenny White, Stilman White, Stilman Whitehead, Gra Wideman, Frank Wiel, Randy Wiley, John Wilkins, Thomas Williams, Donald Williams, Jawad Williams, Jawad Williams, Marvin Williams, Scott Christopher Williams, Scott Carmichael Williams, Shammond Wilson, Don Wilson, Glenn Winstead, Skippy	1999-2000 2011-12 1967-68 1942-44 1975-79 1927-28 2005-06 1991-95 2001-05 1920-22 2004-05 1986-90 1997-99 1994-98 1941-42 1925-26 1951-54
White, Jim 19 White, Kenny White, Stilman White, Stilman Whitehead, Gra Wideman, Frank Wiel, Randy Wiley, John Wilkins, Thomas Williams, Donald Williams, Jawad Williams, Jawad Williams, Scott Christopher Williams, Scott Carmichael Williams, Scott Carmichael Williams, Shammond Wilson, Don Wilson, Glenn Winstead, Skippy Wolf, Jeff	1999-2000 2011-12 1967-68 1942-44 1975-79 1927-28 2005-06 1991-95 2001-05 1920-22 2004-05 1986-90 1997-99 1994-98 1941-42 1925-26 1951-54 1976-80
White, Jim 19 White, Kenny White, Kenny White, Stilman Whitehead, Gra Wideman, Frank Wiel, Randy Wiley, John Wilkins, Thomas Williams, Donald Williams, Jawad Williams, Lloyd Williams, Marvin Williams, Scott Christopher Williams, Scott Carmichael Williams, Shammond Wilson, Don Wison, Don Wison, Glenn Winstead, Skippy Wolf, Jeff Wolf, Joe	1999-2000 2011-12 1967-68 1942-44 1975-79 1927-28 2005-06 1991-95 2001-05 1920-22 2004-05 1986-90 1997-99 1994-98 1941-42 1925-26 1951-54 1976-80 1983-87
White, Jim 19 White, Kenny White, Kenny White, Stilman Whitehead, Gra Wideman, Frank Wiel, Randy Wiley, John Wilkins, Thomas Williams, Donald Williams, Jawad Williams, Lloyd Williams, Marvin Williams, Scott Christopher Williams, Scott Carmichael Williams, Shammond Wilson, Don Wison, Don Wison, Glenn Winstead, Skippy Wolf, Jeff Wolf, Joe	1999-2000 2011-12 1967-68 1942-44 1975-79 1927-28 2005-06 1991-95 2001-05 1920-22 2004-05 1986-90 1997-99 1994-98 1941-42 1925-26 1951-54 1976-80 1983-87
White, Jim 19 White, Kenny White, Kenny White, Stilman Whitehead, Gra Wideman, Frank Wiel, Randy Wiley, John Wilkins, Thomas Williams, Donald Williams, Jawad Williams, Lloyd Williams, Marvin Williams, Scott Christopher Williams, Scott Carmichael Williams, Shammond Wilson, Don Wison, Glenn Winstead, Skippy Wolf, Jeff Wolf, Joe Wood, Al	1999-2000 2011-12 1967-68 1942-44 1975-79 1927-28 2005-06 1991-95 2001-05 1920-22 2004-05 1986-90 1997-99 1994-98 1941-42 1925-26 1951-54 1976-80 1983-87 1977-81
White, Jim 19 White, Kenny White, Stilman White, Stilman Whitehead, Gra Wideman, Frank Wiel, Randy Wiley, John Wilkins, Thomas Williams, Donald Williams, Jawad Williams, Jawad Williams, Scott Christopher Williams, Scott Carmichael Williams, Scott Carmichael Williams, Shammond Wilson, Don Wison, Glenn Winstead, Skippy Wolf, Jeff Wolf, Joe Wood, Al	1999-2000 2011-12 1967-68 1942-44 1975-79 1927-28 2005-06 1991-95 2001-05 1920-22 2004-05 1986-90 1997-99 1994-98 1941-42 1925-26 1951-54 1976-80 1983-87 1977-81 1942-43
White, Jim 19 White, Kenny White, Stilman White, Stilman Whitehead, Gra Wideman, Frank Wiel, Randy Wiley, John Wilkins, Thomas Williams, Donald Williams, Jawad Williams, Jawad Williams, Scott Christopher Williams, Scott Carmichael Williams, Scott Carmichael Williams, Shammond Wilson, Don Wison, Glenn Winstead, Skippy Wolf, Jeff Wolf, Joe Wood, Al	1999-2000 2011-12 1967-68 1942-44 1975-79 1927-28 2005-06 1991-95 2001-05 1920-22 2004-05 1986-90 1997-99 1994-98 1941-42 1925-26 1951-54 1976-80 1983-87 1977-81
White, Jim 19 White, Kenny White, Stilman White, Stilman Whitehead, Gra Wideman, Frank Wiel, Randy Wiley, John Wilkins, Thomas Williams, Donald Williams, Jawad Williams, Jawad Williams, Scott Christopher Williams, Scott Carmichael Williams, Scott Carmichael Williams, Shammond Wilson, Don Wilson, Glenn Winstead, Skippy Wolf, Jeff Wolf, Joe Wood, Al Wood, Billy Wood, Surry	1999-2000 2011-12 1967-68 1942-44 1975-79 1927-28 2005-06 1991-95 2001-05 1920-22 2004-05 1986-90 1997-99 1994-98 1941-42 1925-26 1951-54 1976-80 1983-87 1977-81 1942-43 2005-08
White, Jim 19 White, Kenny White, Stilman White, Stilman Whitehead, Gra Wideman, Frank Wiel, Randy Wiley, John Wilkins, Thomas Williams, Donald Williams, Jawad Williams, Jawad Williams, Scott Christopher Williams, Scott Christopher Williams, Scott Carmichael Williams, Scott Carmichael Williams, Shammond Wilson, Don Wilson, Glenn Winstead, Skippy Wolf, Jeff Wolf, Joe Wood, Al Wood, Billy Wood, Surry Woodall, Ches	1999-2000 2011-12 1967-68 1942-44 1975-79 1927-28 2005-06 1991-95 2001-05 1920-22 2004-05 1986-90 1997-99 1994-98 1941-42 1925-26 1951-54 1976-80 1983-87 1977-81 1942-43 2005-08 1919-21
White, Jim 19 White, Kenny White, Stilman White, Stilman Whitehead, Gra Wideman, Frank Wiel, Randy Wiley, John Wilkins, Thomas Williams, Donald Williams, Jawad Williams, Jawad Williams, Scott Christopher Williams, Scott Christopher Williams, Scott Carmichael Williams, Scott Carmichael Williams, Shammond Wilson, Don Wilson, Glenn Winstead, Skippy Wolf, Jeff Wolf, Joe Wood, Al Wood, Billy Wood, Surry Woodall, Ches	1999-2000 2011-12 1967-68 1942-44 1975-79 1927-28 2005-06 1991-95 2001-05 1920-22 2004-05 1986-90 1997-99 1994-98 1941-42 1925-26 1951-54 1976-80 1983-87 1977-81 1942-43 2005-08
White, Jim 19 White, Kenny White, Kenny White, Stilman Whitehead, Gra Wideman, Frank Wiel, Randy Wiley, John Wilkins, Thomas Williams, Donald Williams, Jawad Williams, Lloyd Williams, Scott Christopher Williams, Scott Carmichael Williams, Scott Carmichael Williams, Scott Carmichael Williams, Shammond Wilson, Don Wilson, Don Wilson, Glenn Winstead, Skippy Wolf, Jeff Wolf, Joe Wood, Al Wood, Billy Wood, Surry Woodell, Ches Wooten, Jack	1999-2000 2011-12 1967-68 1942-44 1975-79 1927-28 2005-06 1991-95 2001-05 1920-22 2004-05 1986-90 1997-99 1994-98 1941-42 1925-26 1951-54 1976-80 1983-87 1977-81 1942-43 2005-08 1919-21 2007-09
White, Jim 19 White, Kenny White, Stilman White, Stilman Whitehead, Gra Wideman, Frank Wiel, Randy Wiley, John Wilkins, Thomas Williams, Donald Williams, Jawad Williams, Jawad Williams, Scott Christopher Williams, Scott Carmichael Williams, Scott Carmichael Williams, Scott Carmichael Williams, Shammond Wilson, Don Wison, Glenn Winstead, Skippy Wolf, Jeff Wolf, Joe Wood, Al Wood, Billy Wood, Surry Woodall, Ches Wooten, Jack Worley, Dick	1999-2000 2011-12 1967-68 1942-44 1975-79 1927-28 2005-06 1991-95 2001-05 1920-22 2004-05 1986-90 1997-99 1994-98 1941-42 1925-26 1951-54 1976-80 1983-87 1977-81 1942-43 2005-08 1919-21 2007-09 1937-39
White, Jim 19 White, Kenny White, Stilman White, Stilman Whitehead, Gra Wideman, Frank Wiel, Randy Wiley, John Wilkins, Thomas Williams, Donald Williams, Jawad Williams, Jawad Williams, Scott Christopher Williams, Scott Carmichael Williams, Scott Carmichael Williams, Scott Carmichael Williams, Shammond Wilson, Don Wison, Glenn Winstead, Skippy Wolf, Jeff Wolf, Joe Wood, Al Wood, Billy Wood, Surry Woodall, Ches Wooten, Jack Worley, Dick	1999-2000 2011-12 1967-68 1942-44 1975-79 1927-28 2005-06 1991-95 2001-05 1920-22 2004-05 1986-90 1997-99 1994-98 1941-42 1925-26 1951-54 1976-80 1983-87 1977-81 1942-43 2005-08 1919-21 2007-09
White, Jim 19 White, Kenny White, Stilman White, Stilman Whitehead, Gra Wideman, Frank Wiel, Randy Wiley, John Wilkins, Thomas Williams, Donald Williams, Jawad Williams, Jawad Williams, Scott Christopher Williams, Scott Carmichael Williams, Scott Carmichael Williams, Scott Carmichael Williams, Shammond Wilson, Don Wilson, Glenn Winstead, Skippy Wolf, Jeff Wolf, Joe Wood, Al Wood, Al Wood, Billy Wood, Surry Woodall, Ches Wooten, Jack Worthy, James	1999-2000 2011-12 1967-68 1942-44 1975-79 1927-28 2005-06 1991-95 2001-05 1920-22 2004-05 1986-90 1997-99 1994-98 1941-42 1925-26 1951-54 1976-80 1997-91 1942-43 2005-08 1919-21 2007-09 1937-39 1937-39
White, Jim 19 White, Kenny White, Stilman White, Stilman Whitehead, Gra Wideman, Frank Wiel, Randy Wiley, John Wilkins, Thomas Williams, Donald Williams, Jawad Williams, Jawad Williams, Scott Christopher Williams, Scott Carmichael Williams, Scott Carmichael Williams, Shammond Wilson, Don Wilson, Glenn Winstead, Skippy Wolf, Jeff Wolf, Joe Wood, Al Wood, Billy Wood, Billy Wood, Surry Woodall, Ches Wooten, Jack Worley, Dick Worthy, James Wright, Brandan	1999-2000 2011-12 1967-68 1942-44 1975-79 1927-28 2005-06 1991-95 2001-05 1920-22 2004-05 1986-90 1997-99 1994-98 1941-42 1925-26 1951-54 1976-80 1983-87 1977-81 1942-43 2005-08 1919-21 2007-09 1937-39 1937-39 2006-07
White, Jim 19 White, Kenny White, Kenny White, Stilman White, Stilman Whitehead, Gra Wideman, Frank Wiel, Randy Wiley, John Wilkins, Thomas Williams, Donald Williams, Jawad Williams, Jawad Williams, Scott Christopher Williams, Scott Christopher Williams, Scott Christopher Williams, Scott Carmichael Williams, Shammond Wilson, Don Wilson, Glenn Winstead, Skippy Wolf, Jeff Wolf, Joe Wood, Al Wood, Billy Wood, Billy Wood, Surry Woodall, Ches Wooten, Jack Worley, Dick Worthy, James Wright, Brandan Wright, Hank	1999-2000 2011-12 1967-68 1942-44 1975-79 1927-28 2005-06 1991-95 2001-05 1920-22 2004-05 1986-90 1997-99 1994-98 1941-42 1925-26 1951-54 1976-80 1983-87 1977-81 1942-43 2005-08 1919-21 2007-09 1937-39 1979-82 2006-07
White, Jim 19 White, Kenny White, Kenny White, Stilman White, Stilman Whitehead, Gra Wideman, Frank Wiel, Randy Wiley, John Wilkins, Thomas Williams, Donald Williams, Jawad Williams, Jawad Williams, Scott Christopher Williams, Scott Christopher Williams, Scott Christopher Williams, Scott Carmichael Williams, Shammond Wilson, Don Wilson, Glenn Winstead, Skippy Wolf, Jeff Wolf, Joe Wood, Al Wood, Billy Wood, Billy Wood, Surry Woodall, Ches Wooten, Jack Worley, Dick Worthy, James Wright, Brandan Wright, Hank	1999-2000 2011-12 1967-68 1942-44 1975-79 1927-28 2005-06 1991-95 2001-05 1920-22 2004-05 1986-90 1997-99 1994-98 1941-42 1925-26 1951-54 1976-80 1983-87 1977-81 1942-43 2005-08 1919-21 2007-09 1937-39 1979-82 2006-07
White, Jim 19 White, Kenny White, Stilman White, Stilman Whitehead, Gra Wideman, Frank Wiel, Randy Wiley, John Wilkins, Thomas Williams, Donald Williams, Jawad Williams, Lloyd Williams, Scott Christopher Williams, Scott Carmichael Williams, Scott Carmichael Williams, Scott Carmichael Williams, Shammond Wilson, Don Wilson, Glenn Winstead, Skippy Wolf, Jeff Wolf, Joe Wood, Al Wood, Billy Wood, Surry Woodall, Ches Wooten, Jack Worley, Dick Worthy, James Wright, Brandan Wright, Hank Wright, T.B.	1999-2000 2011-12 1967-68 1942-44 1975-79 1927-28 2005-06 1991-95 2001-05 1920-22 2004-05 1986-90 1997-99 1994-98 1941-42 1925-26 1951-54 1976-80 1983-87 1977-81 1942-43 2005-08 1919-21 2007-09 1937-39 1979-82 2006-07 1935-37 1921-22
White, Jim 19 White, Kenny White, Kenny White, Stilman White, Stilman Whitehead, Gra Wideman, Frank Wiel, Randy Wiley, John Wilkins, Thomas Williams, Donald Williams, Jawad Williams, Jawad Williams, Scott Christopher Williams, Scott Christopher Williams, Scott Christopher Williams, Scott Carmichael Williams, Shammond Wilson, Don Wilson, Glenn Winstead, Skippy Wolf, Jeff Wolf, Joe Wood, Al Wood, Billy Wood, Billy Wood, Surry Woodall, Ches Wooten, Jack Worley, Dick Worthy, James Wright, Brandan Wright, Hank	1999-2000 2011-12 1967-68 1942-44 1975-79 1927-28 2005-06 1991-95 2001-05 1920-22 2004-05 1986-90 1997-99 1994-98 1941-42 1925-26 1951-54 1976-80 1983-87 1977-81 1942-43 2005-08 1919-21 2007-09 1937-39 1979-82 2006-07
White, Jim 19 White, Kenny White, Stilman White, Stilman Whitehead, Gra Wideman, Frank Wiel, Randy Wiley, John Wilkins, Thomas Williams, Donald Williams, Jawad Williams, Lloyd Williams, Scott Christopher Williams, Scott Carmichael Williams, Scott Carmichael Williams, Scott Carmichael Williams, Shammond Wilson, Don Wilson, Glenn Winstead, Skippy Wolf, Jeff Wolf, Joe Wood, Al Wood, Billy Wood, Surry Woodall, Ches Wooten, Jack Worley, Dick Worthy, James Wright, Brandan Wright, Hank Wright, T.B.	1999-2000 2011-12 1967-68 1942-44 1975-79 1927-28 2005-06 1991-95 2001-05 1920-22 2004-05 1986-90 1997-99 1994-98 1941-42 1925-26 1951-54 1976-80 1983-87 1977-81 1942-43 2005-08 1919-21 2007-09 1937-39 1979-82 2006-07 1935-37 1921-22
White, Jim 19 White, Kenny White, Stilman White, Stilman Whitehead, Gra Wideman, Frank Wiel, Randy Wiley, John Wilkins, Thomas Williams, Donald Williams, Jawad Williams, Jawad Williams, Scott Christopher Williams, Scott Carmichael Williams, Scott Carmichael Williams, Scott Carmichael Williams, Shammond Wilson, Don Wilson, Don Winstead, Skippy Wolf, Jeff Wolf, Joe Wood, Al Wood, Billy Wood, Surry Woodall, Ches Wooten, Jack Wortey, Dick Worthy, James Wright, Hank Wright, T.B. Wuycik, Dennis	1999-2000 2011-12 1967-68 1942-44 1975-79 1927-28 2005-06 1991-95 2001-05 1920-22 2004-05 1986-90 1997-99 1994-98 1941-42 1925-26 1951-54 1977-81 1942-43 2005-08 1919-21 2007-09 1937-39 1979-82 2006-07 1935-37 1921-22 1969-72
White, Jim 19 White, Kenny White, Stilman White, Stilman Whitehead, Gra Wideman, Frank Wiel, Randy Wiley, John Wilkins, Thomas Williams, Donald Williams, Jawad Williams, Jawad Williams, Scott Christopher Williams, Scott Carmichael Williams, Scott Carmichael Williams, Scott Carmichael Williams, Shammond Wilson, Don Wilson, Glenn Winstead, Skippy Wolf, Jeff Wolf, Joe Wood, Al Wood, Billy Wood, Billy Wood, Surry Woodall, Ches Wooten, Jack Worley, Dick Worthy, James Wright, Brandan Wright, T.B. Wuycik, Dennis	1999-2000 2011-12 1967-68 1942-44 1975-79 1927-28 2005-06 1991-95 2001-05 1986-90 1997-99 1994-98 1941-42 1925-26 1951-54 1976-80 1983-87 1977-81 1942-43 2005-08 1919-21 2007-09 1937-39 1949-82 2006-07 1937-39 1941-82 1951-84 1942-43 1
White, Jim 19 White, Kenny White, Stilman White, Stilman Whitehead, Gra Wideman, Frank Wiel, Randy Wiley, John Wilkins, Thomas Williams, Donald Williams, Jawad Williams, Jawad Williams, Scott Christopher Williams, Scott Carmichael Williams, Scott Carmichael Williams, Scott Carmichael Williams, Shammond Wilson, Don Wilson, Glenn Winstead, Skippy Wolf, Jeff Wolf, Joe Wood, Al Wood, Billy Wood, Billy Wood, Surry Woodall, Ches Wooten, Jack Worley, Dick Worthy, James Wright, Brandan Wright, T.B. Wuycik, Dennis	1999-2000 2011-12 1967-68 1942-44 1975-79 1927-28 2005-06 1991-95 2001-05 1920-22 2004-05 1986-90 1997-99 1994-98 1941-42 1925-26 1951-54 1977-81 1942-43 2005-08 1919-21 2007-09 1937-39 1979-82 2006-07 1935-37 1921-22 1969-72
White, Jim 19 White, Kenny White, Stilman White, Stilman Whitehead, Gra Wideman, Frank Wiel, Randy Wiley, John Wilkins, Thomas Williams, Donald Williams, Jawad Williams, Lloyd Williams, Scott Christopher Williams, Scott Carmichael Williams, Scott Carmichael Williams, Scott Carmichael Williams, Shammond Wilson, Don Wilson, Glenn Winstead, Skippy Wolf, Jeff Wolf, Joe Wood, Al Wood, Billy Wood, Surry Woodall, Ches Wooten, Jack Worley, Dick Worthy, James Wright, Brandan Wright, Hank Wright, T.B. Wuycik, Dennis Yokley, John Yonakor, Rich	1999-2000 2011-12 1967-68 1942-44 1975-79 1927-28 2005-06 1991-95 2001-05 1920-22 2004-05 1986-90 1997-99 1994-98 1941-42 1925-26 1951-54 1976-80 1983-87 1977-81 1942-43 2005-08 1919-21 2007-09 1937-39 1979-82 2006-07 1935-37 1921-22 1969-72
White, Jim 19 White, Kenny White, Stilman White, Stilman Whitehead, Gra Wideman, Frank Wiel, Randy Wiley, John Wilkins, Thomas Williams, Donald Williams, Jawad Williams, Jawad Williams, Scott Christopher Williams, Scott Carmichael Williams, Scott Carmichael Williams, Scott Carmichael Williams, Shammond Wilson, Don Wilson, Glenn Winstead, Skippy Wolf, Jeff Wolf, Joe Wood, Al Wood, Billy Wood, Billy Wood, Surry Woodall, Ches Wooten, Jack Worley, Dick Worthy, James Wright, Brandan Wright, T.B. Wuycik, Dennis	1999-2000 2011-12 1967-68 1942-44 1975-79 1927-28 2005-06 1991-95 2001-05 1986-90 1997-99 1994-98 1941-42 1925-26 1951-54 1976-80 1983-87 1977-81 1942-43 2005-08 1919-21 2007-09 1937-39 1949-82 2006-07 1937-39 1941-82 1951-84 1942-43 1
White, Jim 19 White, Kenny White, Stilman White, Stilman Whitehead, Gra Wideman, Frank Wiel, Randy Wiley, John Wilkins, Thomas Williams, Donald Williams, Jawad Williams, Lloyd Williams, Scott Christopher Williams, Scott Carmichael Williams, Scott Carmichael Williams, Scott Carmichael Williams, Shammond Wilson, Don Wilson, Glenn Winstead, Skippy Wolf, Jeff Wolf, Joe Wood, Al Wood, Billy Wood, Surry Woodall, Ches Wooten, Jack Worley, Dick Worthy, James Wright, Brandan Wright, Hank Wright, T.B. Wuycik, Dennis Yokley, John Yonakor, Rich	1999-2000 2011-12 1967-68 1942-44 1975-79 1927-28 2005-06 1991-95 2001-05 1920-22 2004-05 1986-90 1997-99 1994-98 1941-42 1925-26 1951-54 1976-80 1983-87 1977-81 1942-43 2005-08 1919-21 2007-09 1937-39 1979-82 2006-07 1935-37 1921-22 1969-72
White, Jim 19 White, Kenny White, Stilman White, Stilman Whitehead, Gra Wideman, Frank Wiel, Randy Wiley, John Wilkins, Thomas Williams, Donald Williams, Jawad Williams, Jawad Williams, Marvin Williams, Scott Christopher Williams, Scott Carmichael Williams, Scott Carmichael Williams, Shammond Wilson, Don Wison, Glenn Winstead, Skippy Wolf, Jeff Wolf, Joe Wood, Al Wood, Billy Wood, Surry Woodall, Ches Wooten, Jack Worley, Dick Worthy, James Wright, Hank Wright, T.B. Wuycik, Dennis Yokley, John Yonakor, Rich Young, Bob	1999-2000 2011-12 1967-68 1942-44 1975-79 1927-28 2005-06 1991-95 2001-05 1920-22 2004-05 1986-90 1997-99 1994-98 1941-42 1925-26 1951-54 1976-80 1983-87 1977-81 1942-43 2005-08 1919-21 2007-09 1937-39 1979-82 2006-07 1935-37 1921-22 1969-72
White, Jim 19 White, Kenny White, Stilman White, Stilman Whitehead, Gra Wideman, Frank Wiel, Randy Wiley, John Wilkins, Thomas Williams, Donald Williams, Jawad Williams, Lloyd Williams, Scott Christopher Williams, Scott Carmichael Williams, Scott Carmichael Williams, Scott Carmichael Williams, Shammond Wilson, Don Wilson, Glenn Winstead, Skippy Wolf, Jeff Wolf, Joe Wood, Al Wood, Billy Wood, Surry Woodall, Ches Wooten, Jack Worthy, James Wright, Hank Wright, T.B. Wuycik, Dennis Yokley, John Yonakor, Rich Young, Bob Zaiser, Eugene	1999-2000 2011-12 1967-68 1942-44 1975-79 1927-28 2005-06 1991-95 2001-05 1986-90 1997-99 1994-98 1941-42 1925-26 1951-54 1976-80 1983-87 1977-81 1994-98 1941-42 2007-09 1937-39 1979-92 2006-07 1937-39 1979-82 2006-07 1935-37 1921-22 1969-72
White, Jim 19 White, Kenny White, Stilman White, Stilman Whitehead, Gra Wideman, Frank Wiel, Randy Wiley, John Wilkins, Thomas Williams, Donald Williams, Jawad Williams, Lloyd Williams, Scott Carmichael Williams, Scott Carmichael Williams, Scott Carmichael Williams, Shammond Williams, Scott Carmichael Williams, Shammond Wilson, Don Wilson, Glenn Winstead, Skippy Wolf, Joe Wood, Al Wood, Billy Wood, Surry Woodall, Ches Wooten, Jack Worley, Dick Worthy, James Wright, Brandan Wright, Hank Wright, T.B. Wuycik, Dennis Yokley, John Yonakor, Rich Young, Bob Zaiser, Eugene Zaliagiris, Tom	1999-2000 2011-12 1967-68 1942-44 1975-79 1927-28 2005-06 1991-95 2001-05 1920-22 2004-05 1986-90 1997-99 1994-98 1941-42 1925-26 1951-54 1976-80 1983-87 1977-81 1942-43 2005-08 1919-21 2007-09 1937-39 1979-82 2006-07 1935-37 1921-22 1969-72
White, Jim 19 White, Kenny White, Stilman White, Stilman Whitehead, Gra Wideman, Frank Wiel, Randy Wiley, John Wilkins, Thomas Williams, Donald Williams, Jawad Williams, Lloyd Williams, Scott Carmichael Williams, Scott Carmichael Williams, Scott Carmichael Williams, Shammond Williams, Scott Carmichael Williams, Shammond Wilson, Don Wilson, Glenn Winstead, Skippy Wolf, Joe Wood, Al Wood, Billy Wood, Surry Woodall, Ches Wooten, Jack Worley, Dick Worthy, James Wright, Brandan Wright, Hank Wright, T.B. Wuycik, Dennis Yokley, John Yonakor, Rich Young, Bob Zaiser, Eugene Zaliagiris, Tom	1999-2000 2011-12 1967-68 1942-44 1975-79 1927-28 2005-06 1991-95 2001-05 1920-22 2004-05 1986-90 1997-99 1994-98 1941-42 1925-26 1951-54 1976-80 1983-87 1977-81 1942-43 2005-08 1919-21 2007-09 1937-39 1979-82 2006-07 1937-39 1921-22 1969-72 1963-66 1976-80 1954-57
White, Jim 19 White, Kenny White, Stilman White, Stilman White, Randy Wiel, Randy Wiley, John Wilkins, Thomas Williams, Donald Williams, Jawad Williams, Jawad Williams, Scott Christopher Williams, Scott Carmichael Williams, Scott Carmichael Williams, Shammond Wilson, Don Wison, Glenn Winstead, Skippy Wolf, Jeff Wood, Jeff Wood, Jeff Wood, Surry Woodall, Ches Wooten, Jack Worley, Dick Worthy, James Wright, Hank Wright, T.B. Wuycik, Dennis Yokley, John Yonakor, Rich Young, Bob Zaiser, Eugene Zaliagiris, Tom Zeller, Tyler	1999-2000 2011-12 1967-68 1942-44 1975-79 1927-28 2005-06 1991-95 2001-05 1920-22 2004-05 1986-90 1997-99 1994-98 1941-42 1925-26 1951-54 1976-80 1983-87 1977-81 1942-43 2005-08 1919-21 2007-09 1937-39 1979-82 2006-07 1935-37 1921-22 1969-72
White, Jim 19 White, Kenny White, Stilman White, Stilman Whitehead, Gra Wideman, Frank Wiel, Randy Wiley, John Wilkins, Thomas Williams, Donald Williams, Jawad Williams, Lloyd Williams, Scott Carmichael Williams, Scott Carmichael Williams, Scott Carmichael Williams, Shammond Williams, Scott Carmichael Williams, Shammond Wilson, Don Wilson, Glenn Winstead, Skippy Wolf, Joe Wood, Al Wood, Billy Wood, Surry Woodall, Ches Wooten, Jack Worley, Dick Worthy, James Wright, Brandan Wright, Hank Wright, T.B. Wuycik, Dennis Yokley, John Yonakor, Rich Young, Bob Zaiser, Eugene Zaliagiris, Tom	1999-2000 2011-12 1967-68 1942-44 1975-79 1927-28 2005-06 1991-95 2001-05 1920-22 2004-05 1986-90 1997-99 1994-98 1941-42 1925-26 1951-54 1976-80 1983-87 1977-81 1942-43 2005-08 1919-21 2007-09 1937-39 1979-82 2006-07 1937-39 1921-22 1969-72 1963-66 1976-80 1954-57

The all-time roster includes any player who appeared in at least one game for the Tar Heels.

YEAR-BY-YEAR RECORDS

Veal			Southern						
1911-12 4-5		Overall	Conference	SC Tournament			Postseason		
1911-12 4-5 Nat Cartmell Junius Smith 1912-13 4-7 Nat Cartmell Ben Edwards 1913-14 10-8 Nat Cartmell Meb Long 1914-15 6-10 Charles Doak Meb Long 1914-16 Charles Doak Meb Long 1915-16 Charles Doak Meb Long 1915-16 Charles Doak John Johnson 1916-17 5-4 Howell Peacock George Tennent 1917-18 9-3 Howell Peacock George Tennent 1918-19 9-7 Howell Peacock Reynolds Cuthberson 1918-19 9-7 Howell Peacock Reynolds Cuthberson 1919-20 7-9 Fred Boye Billy Carmichael 1920-21 12-8 Fred Boye Billy Carmichael 1922-23 15-1 5-0, Tied 1st Champion No Coach Cartwright Carmichael 1922-23 15-1 5-0, Tied 1st Champion No Coach Monk McDonald 1923-24 26-0 7-0, Tied 1st Champion Norman Shepard Winton Green 1924-25 20-5 8-0, 1st Champion Monk McDonald Jack Cobb 1925-26 20-5 7-0, Tied 1st Champion Monk McDonald Jack Cobb 1926-27 17-7 7-3, 8th Semifinalist James Ashmore Bill Dodderer 1926-27 17-7 17-3, 8th Semifinalist James Ashmore Bill Dodderer 1928-29 17-8 12-2, 2nd Quarterfinalist James Ashmore Bill Monis Rufus Hackney, Nap Lufty 1929-30 14-11 4-7, 16th Round of 16 James Ashmore Brunk Hackney Names Ashmore Arrie Marpet 1932-33 12-5 6-3, Tied 5th Semifinalist George Shepard Tom Alexander 1932-33 12-5 6-3, Tied 5th Semifinalist George Shepard Tom Alexander 1933-33 14-5 6-6 Green 1934-35 13-3, 2nd Champion Walter Skidmore Earl Ruth 1937-38 16-5 14-3, 2nd Finalist George Shepard Dave McCachren 1934-34 13-4	Year	W-L	W-L	Finish	Poll	Poll	Results	Head Coach	Captains
1912-13 4-7	1910–11		3 12 11 12 50	11年では、一度くと、色で	H-Street			Nat Cartmell	Marvin Ritch
1913-14 10-8	1911–12		2 76 6 12	me to the Date		hast .	4.00	Nat Cartmell	Junius Smith
1914-15 6-10 Charles Doak Meb Long 1916-16 12-6 Charles Doak John Johnson 1916-17 5-4 Howell Peacock George Tennent 1917-18 9-3 Howell Peacock George Tennent 1917-18 9-3 Howell Peacock George Tennent 1918-19 9-7 Howell Peacock George Tennent 1921-22 12-8 Howell Peacock George Tennent 1921-22 12-8 Howell Peacock George Tennent 1922-23 15-1 5-0, Tied 1st Second Round No Coach Cartwight Camichael 1922-24 26-0 7-0, Tied 1st Second Round No Coach Monk McDonald 1922-24 26-0 7-0, Tied 1st Champion Monk McDonald Winton Green 1922-25 20-5 8-0, 1st Champion Monk McDonald Winton Green 1922-26 20-5 7-0, Tied 1st Champion Monk McDonald Monk McDonald 1922-27 17-7 7-3, 8th Semifinalist James Ashmore Bill Dodderer 1922-28 17-2 8-1, Tied 3rd Round of 16 James Ashmore Billy Morris 1922-30 17-8 12-2, 2nd Quarterfinalist James Ashmore Rufus Hackney, Nap Luffy 1923-31 15-9 6-6, Tied 9th Quarterfinalist James Ashmore Artie Marpet 1930-31 15-9 6-6, Tied 5th Finalist George Shepard Tom Alexander 1932-32 12-1, 1st Champion George Shepard Dave McCachren 1933-34 18-4 12-2, Tied 2nd Semifinalist George Shepard Dave McCachren 1933-35 23-2 12-1, 1st Champion Walter Skidmore Earl Ruth 1933-39 10-11 8-7, 7th First Roun		4–7	F. F. H. J. J.					Nat Cartmell	Ben Edwards
1916-17 5-4	1913–14	10–8						Nat Cartmell	Meb Long
1916-17 5-4 Howell Peacock George Tennent 1917-18 9-3 Howell Peacock George Tennent 1918-19 9-7 Howell Peacock George Tennent 1918-19 9-7 Howell Peacock George Tennent 1918-19 9-7 Howell Peacock Reynolds Cuthberson 1919-20 7-9 Fred Boye Billy Carmichael 1920-21 12-8 Fred Boye Cartyle Shepard 1921-22 15-6 3-3, Tied 7th Champion No Coach Cartwright Carmichael 1922-23 15-1 5-0, Tied 1st Second Round No Coach Monk McDonald 1923-24 26-0 7-0, Tied 1st Champion Norman Shepard Winton Green 1924-25 20-5 8-0, 1st Champion Monk McDonald Jack Cobb 1925-26 20-5 7-0, Tied 1st Champion Harlan Sanborn Bill Dodderer 1926-27 17-7 7-3, 8th Semifinalist James Ashmore Bill Dodderer 1927-28 17-2 8-1, Tied 3rd Round of 16 James Ashmore Billy Morris 1928-29 17-8 12-2, 2nd Quarterfinalist James Ashmore Billy Morris 1928-30 14-11 4-7, 16th Round of 16 James Ashmore Rufus Hackney, Nap Lufty 1931-32 16-5 6-3, Tied 5th Finalist George Shepard Wilmer Hinees 1932-33 12-5 6-3, Tied 5th Semifinalist George Shepard Wilmer Hinees 1933-34 18-4 12-2, Tied 2nd Semifinalist George Shepard Wilmer Hinees 1933-34 18-4 12-2, Tied 2nd Semifinalist George Shepard Wilmer Hinees 1933-36 21-4 13-3, 2nd Champion Walter Skidmore Earl Ruth 1936-37 18-5 14-3, 2nd Champion Harlan Skidmore Earl Ruth 1937-38 10-11 8-7, 7th First Round Walter Skidmore Bill Lange Beorge Board George Payne 1942-44 14-9 9-5, 7th Quarterfinalist Bill Lange George Payne 1942-44 17-10 9-1, 1st Finalist Bill Lange George Payne 1943-44 17-10 9-1, 1st Finalist Bill Lange George Payne 1943-44 17-10 9-1, 1st Finalist Bill Lange George Payne 1943-44 17-10 9-1, 1st Finalist Bill Lange George Payne 1943-44 17-10 9-1, 1st Finalist Bill Lange George McCachren, George Payne 1942-		6–10						Charles Doak	Meb Long
1917-18 9-3 Howell Peacock George Tennent 1918-19 9-7 Howell Peacock Reynolds Cuthberson 1919-20 Fred Boye Billy Carmichael 1920-21 12-8 Fred Boye Carlyle Shepard 1921-22 15-6 3-3, Tied 7th Champion No Coach Cartwright Carmichael 1922-23 15-1 5-0, Tied 1st Second Round No Coach Mork McDonald 1923-24 26-0 7-0, Tied 1st Champion Norman Shepard Winton Green 1924-25 20-5 8-0, 1st Champion Mork McDonald Mork McDonald 1925-26 20-5 8-0, 1st Champion Mork McDonald Mork McDonald 1926-26 20-5 7-0, Tied 1st Champion Mork McDonald Mork McDonald 1926-26 20-5 7-0, Tied 1st Champion Mork McDonald Mork McDonald 1926-26 20-5 7-0, Tied 1st Champion Mork McDonald Mork McDonald 1926-27 17-7 7-3, 8th Semifinalist James Ashmore Bunn Hackney 1927-28 17-2 8-1, Tied 3rd Round of 16 James Ashmore Bully Morris 1928-29 17-8 12-2, 2nd Quarterfinalist James Ashmore Rufus Hackney, Nap Lufty 1929-30 14-11 4-7, 16th Round of 16 James Ashmore Puny Harper 1930-31 15-9 6-6, Tied 9th Quarterfinalist James Ashmore Puny Harper 1931-32 16-5 6-3, Tied 5th Finalist George Shepard Tom Alexander 1932-33 12-5 5-3, Tied 5th Semifinalist George Shepard Tom Alexander 1934-35 23-2 12-1, 1st Champion George Shepard Dave McCachren 1934-35 23-2 12-1, 1st Champion Walter Skidmore Earl Ruth 1936-37 18-5 14-3, 2nd Champion Malter Skidmore Earl Ruth 1937-38 16-5 13-3, 1st Quarterfinalist Walter Skidmore Earl Ruth 1939-40 23-3 11-2, 2nd Champion Malter Skidmore Earl Ruth 1940-41 19-9 14-1, 1st Quarterfinalist NCAA Final 8 Bill Lange George Gamack, Jim Howard 1941-42 14-9 9-5, 7th Quarterfinalist Bill Lange George Gamack, Jim Howard 1941-42 14-9 9-5, 7th Quarterfinalist Bill Lange George McCachren, George Payne 1943-44 17-10 9-1, 1st Finalist Bill Lange	1915–16	12–6						Charles Doak	John Johnson
1918-19 9-7 Howell Peacock Reynolds Cuthberson 1919-20 7-9 Fred Boye Billy Carmichael 1920-21 12-8 Fred Boye Carlyle Shepard 1921-22 15-6 3-3, Tied 7th Champion No Coach Cartwright Carmichael 1922-23 15-1 5-0, Tied 1st Second Round No Coach Monk McDonald Monk McDonald								Howell Peacock	
1919-20 7-9 Fred Boye Billy Carmichael 1920-21 12-8 Fred Boye Carlyle Shepard 1921-22 15-6 3-3, Tied 7th Champion No Coach No Coach Cartwright Carmichael 1922-23 15-1 5-0, Tied 1st Second Round No Coach Monk McDonald 1923-24 26-0 7-0, Tied 1st Champion Monk McDonald Jack Cobb 1924-25 20-5 8-0, 1st Champion Monk McDonald Jack Cobb 1925-26 20-5 7-0, Tied 1st Champion Monk McDonald Jack Cobb 1925-26 20-5 7-0, Tied 1st Champion Monk McDonald Jack Cobb 1925-26 20-5 7-0, Tied 1st Champion Harlan Sanborn Bill Dodderer 1926-27 17-7 7-3, 8th Semifinalist James Ashmore Bunn Hackney 1927-28 17-2 8-1, Tied 3rd Round of 16 James Ashmore Bunn Hackney 1928-29 17-8 12-2, 2nd Quarterfinalist James Ashmore Rufus Hackney, Nap Lufty 1929-30 14-11 4-7, 16th Round of 16 James Ashmore Puny Harper 1930-31 15-9 6-6, Tied 9th Quarterfinalist James Ashmore Arite Marpet 1931-32 16-5 6-3, Tied 5th Semifinalist George Shepard Tom Alexander 1932-33 12-5 5-3, Tied 5th Semifinalist George Shepard Dave McCachren 1934-35 23-2 12-1, 1st Champion George Shepard Dave McCachren 1936-36 21-4 13-3, 2nd Champion Walter Skidmore Earl Ruth 1937-38 18-5 14-3, 2nd Finalist Walter Skidmore Earl Ruth 1938-39 10-11 8-7, 7th First Round Walter Skidmore Earl Ruth 1939-40 23-3 11-2, 2nd Champion Bill Lange Ben Dilworth 1940-41 19-9 9-5, 7th Quarterfinalist NCAA Final 8 Bill Lange George Gorge Payne 1943-44 17-10 9-1, 1st Finalist Bill Lange George McCachren, George Payne 1943-44 17-10 9-1, 1st Finalist Bill Lange George McCachren, George Payne 1943-44 17-10 9-1, 1st Finalist Bill Lange George McCachren, George Payne 1943-44 17-10 9-1, 1st Finalist Bill Lange George McCachren, George Payne 1943-44 17-10 9-1, 1st Finalist Bill Lange George McCachren,	1917–18	9–3						Howell Peacock	George Tennent
1920-21 12-8		9–7						Howell Peacock	Reynolds Cuthberson
1921–22 15–6 3–3, Tied 7th Champion No Coach Cartwright Carmichael 1922–23 15–1 5–0, Tied 1st Second Round No Coach Monk McDonald 1923–24 26–0 7–0, Tied 1st Champion Norman Shepard Winton Green 1924–25 20–5 8–0, 1st Champion Monk McDonald Jack Cobb 1925–26 20–5 7–0, Tied 1st Champion Harlan Sanborn Bill Dodderer 1926–27 17–7 7–3, 8th Semifinalist James Ashmore Bunn Hackney 1927–28 17–2 8–1, Tied 3rd Round of 16 James Ashmore Bunn Hackney 1928–29 17–8 12–2, 2nd Quarterfinalist James Ashmore Rufus Hackney, Nap Lufty 1928–30 14–11 4–7, 16th Round of 16 James Ashmore Puny Harper 1930–31 15–9 6–6, Tied 9th Quarterfinalist James Ashmore Artie Marpet 1932–33 12–5 5–3, Tied 5th Semifinalist George Shepard Om Alexander		7–9							
1922-23 15-1 5-0, Tied 1st Second Round No Coach Monk McDonald 1923-24 26-0 7-0, Tied 1st Champion Norman Shepard Winton Green 1924-25 20-5 8-0, 1st Champion Monk McDonald Jack Cobb 1925-26 20-5 7-0, Tied 1st Champion Harlan Sanborn Bill Dodderer 1926-27 17-7 7-3, 8th Semifinalist James Ashmore Bunn Hackney 1927-28 17-2 8-1, Tied 3rd Round of 16 James Ashmore Billy Morris 1928-29 17-8 18-2, 2nd Quarterfinalist James Ashmore Rufus Hackney, Nap Lufty 1929-30 14-11 4-7, 16th Round of 16 James Ashmore Puny Harper 1930-31 15-9 6-6, Tied 9th Quarterfinalist James Ashmore Artie Marpet 1931-32 16-5 6-3, Tied 5th Finalist George Shepard Wilmer Hinees 1933-34 18-4 12-2, Tied 2nd Semifinalist George Shepard Dave McCachren	1920–21	12–8						Fred Boye	Carlyle Shepard
1923-24 26-0 7-0, Tied 1st Champion Norman Shepard Winton Green 1924-25 20-5 8-0, 1st Champion Monk McDonald Jack Cobb 1925-26 20-5 7-0, Tied 1st Champion Harlan Sanborn Bill Dodderer 1926-27 17-7 7-3, 8th Semifinalist James Ashmore Bunn Hackney 1927-28 17-2 8-1, Tied 3rd Round of 16 James Ashmore Billy Morris 1928-29 17-8 12-2, 2nd Quarterfinalist James Ashmore Pury Harper 1930-31 15-9 6-6, Tied 9th Quarterfinalist James Ashmore Prun Harper 1931-32 16-5 6-3, Tied 5th Finalist George Shepard Tom Alexander 1932-33 12-5 5-3, Tied 5th Semifinalist George Shepard Wilmer Hinees 1934-35 23-2 12-1, 1st Champion George Shepard Dave McCachren 1935-36 21-4 13-3, 2nd Champion Walter Skidmore Earl Ruth	1921–22	15–6	3–3, Tied 7th	Champion				No Coach	Cartwright Carmichael
1924-25 20-5 8-0, 1st Champion Monk McDonald Jack Cobb 1925-26 20-5 7-0, Tied 1st Champion Harlan Sanborn Bill Dodderer 1926-27 17-7 7-3, 8th Semifinalist James Ashmore Bunn Hackney 1927-28 17-2 8-1, Tied 3rd Round of 16 James Ashmore Billy Morris 1928-29 17-8 12-2, 2nd Quarterfinalist James Ashmore Rufus Hackney, Nap Luffy 1929-30 14-11 4-7, 16th Round of 16 James Ashmore Puny Harper 1930-31 15-9 6-6, Tied 9th Quarterfinalist James Ashmore Artie Marpet 1931-32 16-5 6-3, Tied 5th Finalist George Shepard Tom Alexander 1932-33 12-5 5-3, Tied 5th Semifinalist George Shepard Dave McCachren 1933-34 18-4 12-2, Tied 2nd Semifinalist George Shepard Dave McCachren 1934-35 23-2 12-1, 1st Champion Walter Skidmore Jim McCachren <td>1922–23</td> <td>15–1</td> <td>5–0, Tied 1st</td> <td>Second Round</td> <td></td> <td></td> <td></td> <td>No Coach</td> <td>Monk McDonald</td>	1922–23	15–1	5–0, Tied 1st	Second Round				No Coach	Monk McDonald
1925-26 20-5 7-0, Tied 1st Champion Harlan Sanborn Bill Dodderer 1926-27 17-7 7-3, 8th Semifinalist James Ashmore Bunn Hackney 1927-28 17-2 8-1, Tied 3rd Round of 16 James Ashmore Bill Morris 1928-29 17-8 12-2, 2nd Quarterfinalist James Ashmore Rufus Hackney, Nap Lufty 1929-30 14-11 4-7, 16th Round of 16 James Ashmore Puny Harper 1930-31 15-9 6-6, Tied 9th Quarterfinalist James Ashmore Artie Marpet 1931-32 16-5 6-3, Tied 5th Finalist George Shepard Tom Alexander 1932-33 12-5 5-3, Tied 5th Semifinalist George Shepard Wilmer Hinees 1933-34 18-4 12-2, Tied 2nd Semifinalist George Shepard Dave McCachren 1934-35 23-2 12-1, 1st Champion George Shepard Stewart Aiken 1935-36 21-4 13-3, 2nd Champion Walter Skidmore Jim McCachre	1923-24	26–0	7–0, Tied 1st	Champion				Norman Shepard	Winton Green
1926–27 17–7 7–3, 8th Semifinalist James Ashmore Bunn Hackney 1927–28 17–2 8–1, Tied 3rd Round of 16 James Ashmore Billy Morris 1928–29 17–8 12–2, 2nd Quarterfinalist James Ashmore Rufus Hackney, Nap Lufty 1929–30 14–11 4–7, 16th Round of 16 James Ashmore Puny Harper 1930–31 15–9 6–6, Tied 9th Quarterfinalist James Ashmore Artie Marpet 1931–32 16–5 6–3, Tied 5th Finalist George Shepard Tom Alexander 1932–33 12–5 5–3, Tied 5th Semifinalist George Shepard Wilmer Hinees 1933–34 18–4 12–2, Tied 2nd Semifinalist George Shepard Dave McCachren 1935–36 21–4 13–3, 2nd Champion Walter Skidmore Jim McCachren 1936–37 18–5 14–3, 2nd Finalist Walter Skidmore Earl Ruth 1937–38 16–5 13–3, 1st Quarterfinalist Walter Skidmore Earl Ruth<	1924-25	20–5	8–0, 1st	Champion				Monk McDonald	Jack Cobb
1927–28 17–2 8–1, Tied 3rd Round of 16 James Ashmore Billy Morris 1928–29 17–8 12–2, 2nd Quarterfinalist James Ashmore Rufus Hackney, Nap Lufty 1929–30 14–11 4–7, 16th Round of 16 James Ashmore Puny Harper 1930–31 15–9 6–6, Tied 9th Quarterfinalist James Ashmore Artie Marpet 1931–32 16–5 6–3, Tied 5th Finalist George Shepard Wilmer Hinees 1932–33 12–5 5–3, Tied 5th Semifinalist George Shepard Wilmer Hinees 1933–34 18–4 12–2, Tied 2nd Semifinalist George Shepard Dave McCachren 1934–35 23–2 12–1, 1st Champion George Shepard Stewart Aiken 1935–36 21–4 13–3, 2nd Champion Walter Skidmore Earl Ruth 1937–38 16–5 13–3, 1st Quarterfinalist Walter Skidmore Earl Ruth 1938–39 10–11 8–7, 7th First Round Walter Skidmore Bill Lange </td <td>1925-26</td> <td>20–5</td> <td>7–0, Tied 1st</td> <td>Champion</td> <td></td> <td></td> <td></td> <td>Harlan Sanborn</td> <td>Bill Dodderer</td>	1925-26	20–5	7–0, Tied 1st	Champion				Harlan Sanborn	Bill Dodderer
1928–29 17–8 12–2, 2nd Quarterfinalist James Ashmore Rufus Hackney, Nap Lufty 1929–30 14–11 4–7, 16th Round of 16 James Ashmore Puny Harper 1930–31 15–9 6–6, Tied 9th Quarterfinalist James Ashmore Artie Marpet 1931–32 16–5 6–3, Tied 5th Finalist George Shepard Tom Alexander 1932–33 12–5 5–3, Tied 5th Semifinalist George Shepard Wilner Hinees 1933–34 18–4 12–2, Tied 2nd Semifinalist George Shepard Dave McCachren 1934–35 23–2 12–1, 1st Champion George Shepard Stewart Aiken 1935–36 21–4 13–3, 2nd Champion Walter Skidmore Jim McCachren 1936–37 18–5 14–3, 2nd Finalist Walter Skidmore Earl Ruth 1937–38 16–5 13–3, 1st Quarterfinalist Walter Skidmore Bill McCachren 1939–40 23–3 11–2, 2nd Champion Bill Lange Ben Dilworth	1926-27	17–7	7–3, 8th	Semifinalist				James Ashmore	Bunn Hackney
1929-30 14-11 4-7, 16th Round of 16 James Ashmore Puny Harper 1930-31 15-9 6-6, Tied 9th Quarterfinalist James Ashmore Artie Marpet 1931-32 16-5 6-3, Tied 5th Finalist George Shepard Tom Alexander 1932-33 12-5 5-3, Tied 5th Semifinalist George Shepard Wilmer Hinees 1933-34 18-4 12-2, Tied 2nd Semifinalist George Shepard Dave McCachren 1934-35 23-2 12-1, 1st Champion George Shepard Stewart Aiken 1935-36 21-4 13-3, 2nd Champion Walter Skidmore Jim McCachren 1937-38 16-5 13-3, 1st Quarterfinalist Walter Skidmore Earl Ruth 1938-39 10-11 8-7, 7th First Round Walter Skidmore Bill McCachren 1939-40 23-3 11-2, 2nd Champion Bill Lange Ben Dilworth 1940-41 19-9 14-1, 1st Quarterfinalist NCAA Final 8 Bill Lange B	1927–28	17–2	8-1, Tied 3rd	Round of 16				James Ashmore	Billy Morris
1930-31 15-9 6-6, Tied 9th Quarterfinalist James Ashmore Artie Marpet 1931-32 16-5 6-3, Tied 5th Finalist George Shepard Tom Alexander 1932-33 12-5 5-3, Tied 5th Semifinalist George Shepard Wilmer Hinees 1933-34 18-4 12-2, Tied 2nd Semifinalist George Shepard Dave McCachren 1934-35 23-2 12-1, 1st Champion George Shepard Stewart Aiken 1935-36 21-4 13-3, 2nd Champion Walter Skidmore Jim McCachren 1937-38 16-5 14-3, 2nd Finalist Walter Skidmore Earl Ruth 1938-39 10-11 8-7, 7th First Round Walter Skidmore Bill McCachren 1939-40 23-3 11-2, 2nd Champion Bill Lange Ben Dilworth 1940-41 19-9 14-1, 1st Quarterfinalist NCAA Final 8 Bill Lange Bob Rose 1942-43 12-10 8-9, 11th Did Not Compete Bill Lange George McC	1928–29	17–8	12-2, 2nd	Quarterfinalist				James Ashmore	Rufus Hackney, Nap Lufty
1931–32 16–5 6–3, Tied 5th Finalist George Shepard Tom Alexander 1932–33 12–5 5–3, Tied 5th Semifinalist George Shepard Wilmer Hinees 1933–34 18–4 12–2, Tied 2nd Semifinalist George Shepard Dave McCachren 1934–35 23–2 12–1, 1st Champion George Shepard Stewart Aiken 1935–36 21–4 13–3, 2nd Champion Walter Skidmore Jim McCachren 1937–38 16–5 14–3, 2nd Finalist Walter Skidmore Earl Ruth 1938–39 10–11 8–7, 7th First Round Walter Skidmore Bill McCachren 1939–40 23–3 11–2, 2nd Champion Bill Lange Ben Dilworth 1940–41 19–9 14–1, 1st Quarterfinalist NCAA Final 8 Bill Lange George Glamack, Jim Howard 1942–43 12–10 8–9, 11th Did Not Compete Bill Lange George McCachren, George Payne 1943–44 17–10 9–1, 1st Finalist Bill Lange	1929-30	14–11	4-7, 16th	Round of 16				James Ashmore	Puny Harper
1932-33 12-5 5-3, Tied 5th Semifinalist George Shepard Wilmer Hinees 1933-34 18-4 12-2, Tied 2nd Semifinalist George Shepard Dave McCachren 1934-35 23-2 12-1, 1st Champion George Shepard Stewart Aiken 1935-36 21-4 13-3, 2nd Champion Walter Skidmore Jim McCachren 1936-37 18-5 14-3, 2nd Finalist Walter Skidmore Earl Ruth 1937-38 16-5 13-3, 1st Quarterfinalist Walter Skidmore Earl Ruth 1938-39 10-11 8-7, 7th First Round Walter Skidmore Bill McCachren 1939-40 23-3 11-2, 2nd Champion Bill Lange Ben Dilworth 1940-41 19-9 14-1, 1st Quarterfinalist NCAA Final 8 Bill Lange George Glamack, Jim Howard 1942-43 12-10 8-9, 11th Did Not Compete Bill Lange George McCachren, George Payne 1943-44 17-10 9-1, 1st Finalist Bill Lange	1930-31	15–9	6-6, Tied 9th	Quarterfinalist				James Ashmore	Artie Marpet
1933-34 18-4 12-2, Tied 2nd Semifinalist George Shepard Dave McCachren 1934-35 23-2 12-1, 1st Champion George Shepard Stewart Aiken 1935-36 21-4 13-3, 2nd Champion Walter Skidmore Jim McCachren 1936-37 18-5 14-3, 2nd Finalist Walter Skidmore Earl Ruth 1937-38 16-5 13-3, 1st Quarterfinalist Walter Skidmore Earl Ruth 1938-39 10-11 8-7, 7th First Round Walter Skidmore Bill McCachren 1939-40 23-3 11-2, 2nd Champion Bill Lange Ben Dilworth 1940-41 19-9 14-1, 1st Quarterfinalist NCAA Final 8 Bill Lange George Glamack, Jim Howard 1941-42 14-9 9-5, 7th Quarterfinalist Bill Lange Bob Rose 1942-43 12-10 8-9, 11th Did Not Compete Bill Lange George McCachren, George Payne 1943-44 17-10 9-1, 1st Finalist Bill Lange <td< td=""><td>1931–32</td><td>16–5</td><td>6-3, Tied 5th</td><td>Finalist</td><td></td><td></td><td></td><td>George Shepard</td><td>Tom Alexander</td></td<>	1931–32	16–5	6-3, Tied 5th	Finalist				George Shepard	Tom Alexander
1934–35 23–2 12–1, 1st Champion George Shepard Stewart Aiken 1935–36 21–4 13–3, 2nd Champion Walter Skidmore Jim McCachren 1936–37 18–5 14–3, 2nd Finalist Walter Skidmore Earl Ruth 1937–38 16–5 13–3, 1st Quarterfinalist Walter Skidmore Earl Ruth 1938–39 10–11 8–7, 7th First Round Walter Skidmore Bill McCachren 1939–40 23–3 11–2, 2nd Champion Bill Lange Ben Dilworth 1940–41 19–9 14–1, 1st Quarterfinalist NCAA Final 8 Bill Lange George Glamack, Jim Howard 1941–42 14–9 9–5, 7th Quarterfinalist Bill Lange Bob Rose 1942–43 12–10 8–9, 11th Did Not Compete Bill Lange George McCachren, George Payne 1943–44 17–10 9–1, 1st Finalist Bill Lange Game Captains	1932–33	12–5	5-3, Tied 5th	Semifinalist				George Shepard	Wilmer Hinees
1935–36 21–4 13–3, 2nd Champion Walter Skidmore Jim McCachren 1936–37 18–5 14–3, 2nd Finalist Walter Skidmore Earl Ruth 1937–38 16–5 13–3, 1st Quarterfinalist Walter Skidmore Earl Ruth 1938–39 10–11 8–7, 7th First Round Walter Skidmore Bill McCachren 1939–40 23–3 11–2, 2nd Champion Bill Lange Ben Dilworth 1940–41 19–9 14–1, 1st Quarterfinalist NCAA Final 8 Bill Lange George Glamack, Jim Howard 1941–42 14–9 9–5, 7th Quarterfinalist Bill Lange Bob Rose 1942–43 12–10 8–9, 11th Did Not Compete Bill Lange George McCachren, George Payne 1943–44 17–10 9–1, 1st Finalist Bill Lange Game Captains	1933-34	18–4	12-2, Tied 2nd	Semifinalist				George Shepard	Dave McCachren
1936-37 18-5 14-3, 2nd Finalist Walter Skidmore Earl Ruth 1937-38 16-5 13-3, 1st Quarterfinalist Walter Skidmore Earl Ruth 1938-39 10-11 8-7, 7th First Round Walter Skidmore Bill McCachren 1939-40 23-3 11-2, 2nd Champion Bill Lange Ben Dilworth 1940-41 19-9 14-1, 1st Quarterfinalist NCAA Final 8 Bill Lange George Glamack, Jim Howard 1941-42 14-9 9-5, 7th Quarterfinalist Bill Lange Bob Rose 1942-43 12-10 8-9, 11th Did Not Compete Bill Lange George McCachren, George Payne 1943-44 17-10 9-1, 1st Finalist Bill Lange Game Captains	1934–35	23–2	12-1, 1st	Champion				George Shepard	Stewart Aiken
1937–38 16–5 13–3, 1st Quarterfinalist Walter Skidmore Earl Ruth 1938–39 10–11 8–7, 7th First Round Walter Skidmore Bill McCachren 1939–40 23–3 11–2, 2nd Champion Bill Lange Ben Dilworth 1940–41 19–9 14–1, 1st Quarterfinalist NCAA Final 8 Bill Lange George Glamack, Jim Howard 1941–42 14–9 9–5, 7th Quarterfinalist Bill Lange Bob Rose 1942–43 12–10 8–9, 11th Did Not Compete Bill Lange George McCachren, George Payne 1943–44 17–10 9–1, 1st Finalist Bill Lange Game Captains	1935–36	21–4	13-3, 2nd	Champion				Walter Skidmore	Jim McCachren
1938–39 10–11 8–7, 7th First Round Walter Skidmore Bill McCachren 1939–40 23–3 11–2, 2nd Champion Bill Lange Ben Dilworth 1940–41 19–9 14–1, 1st Quarterfinalist NCAA Final 8 Bill Lange George Glamack, Jim Howard 1941–42 14–9 9–5, 7th Quarterfinalist Bill Lange Bob Rose 1942–43 12–10 8–9, 11th Did Not Compete Bill Lange George McCachren, George Payne 1943–44 17–10 9–1, 1st Finalist Bill Lange Game Captains	1936-37	18–5	14-3, 2nd	Finalist				Walter Skidmore	Earl Ruth
1939-40 23-3 11-2, 2nd Champion Bill Lange Ben Dilworth 1940-41 19-9 14-1, 1st Quarterfinalist NCAA Final 8 Bill Lange George Glamack, Jim Howard 1941-42 14-9 9-5, 7th Quarterfinalist Bill Lange Bob Rose 1942-43 12-10 8-9, 11th Did Not Compete Bill Lange George McCachren, George Payne 1943-44 17-10 9-1, 1st Finalist Bill Lange Game Captains	1937–38	16–5	13–3, 1st	Quarterfinalist				Walter Skidmore	Earl Ruth
1940-41 19-9 14-1, 1st Quarterfinalist NCAA Final 8 Bill Lange George Glamack, Jim Howard 1941-42 14-9 9-5, 7th Quarterfinalist Bill Lange Bob Rose 1942-43 12-10 8-9, 11th Did Not Compete Bill Lange George McCachren, George Payne 1943-44 17-10 9-1, 1st Finalist Bill Lange Game Captains	1938–39	10–11	8–7, 7th	First Round				Walter Skidmore	Bill McCachren
1941–42 14–9 9–5, 7th Quarterfinalist Bill Lange Bob Rose 1942–43 12–10 8–9, 11th Did Not Compete Bill Lange George McCachren, George Payne 1943–44 17–10 9–1, 1st Finalist Bill Lange Game Captains	1939-40	23–3	11-2, 2nd	Champion				Bill Lange	Ben Dilworth
1942-43 12-10 8-9, 11th Did Not Compete Bill Lange George McCachren, George Payne 1943-44 17-10 9-1, 1st Finalist Bill Lange Game Captains	1940-41	19–9	14-1, 1st	Quarterfinalist			NCAA Final 8	Bill Lange	George Glamack, Jim Howard
1943–44 17–10 9–1, 1st Finalist Bill Lange Game Captains	1941–42	14–9	9–5, 7th	Quarterfinalist				Bill Lange	Bob Rose
,	1942-43	12–10	8–9, 11th	Did Not Compete				Bill Lange	George McCachren, George Payne
1944–45 22–6 11–3 4th Champion Ben Carnevale Game Cantains	1943-44	17–10	9–1, 1st	Finalist				Bill Lange	Game Captains
To the second control of the second control	1944–45	22–6	11–3, 4th	Champion				Ben Carnevale	Game Captains
1945–46 30–5 13–1, 1st Semifinalist NCAA Finalist Ben Carnevale Lew Hayworth	1945-46	30–5	13–1, 1st	Semifinalist			NCAA Finalist	Ben Carnevale	Lew Hayworth
1946–47 19–8 10–2, 2nd Finalist Tom Scott Jim Hamilton, Jim White	1946-47	19–8	10–2, 2nd	Finalist				Tom Scott	Jim Hamilton, Jim White
1947–48 20–7 11–4, 3rd Semifinalist Tom Scott Bob Paxton									
1948–49 20–8 13–5, 3rd Semifinalist Tom Scott Dan Nymicz		20–8							
1949–50 17–12 13–6, 5th Quarterfinalist Tom Scott Nemo Nearman									
1950–51 12–15 9–8, 9th Did Not Compete Tom Scott Hugo Kappler, Charlie Thorn									
1951–52 12–15 8–11, 11th Did Not Compete Tom Scott Howard Deasy									
1952–53 17–10 15–6, 8th Quarterfinalist Frank McGuire Vince Grimaldi, Jack Wallace									,

SOUTHERN CONFERENCE TOTALS:

43 seasons 304–111 (73.3) 9 Regular-Season Titles, 8 Tournament Championships

1 Helms Foundation national championship (1923-24)

	Overall	ACC	ACC Tournament	Writers	Coaches	Postseason		
Year	W-L	W-L	Finish	Poll	Poll	Results	Head Coach	Captains
1953-54	11–10	5-6, 5th	Quarterfinalist				Frank McGuire	Game Captains
1954–55	10–11	8-6, Tied 4th	Quarterfinalist				Frank McGuire	Al Lifson, Paul Likens
1955–56	18–5	11-3, Tied 1st	Semifinalist	13th	11th		Frank McGuire	Jerry Vayda
1956–57	32-0	14–0, 1st	Champion	1st	1st	NCAA Champs	Frank McGuire	Lennie Rosenbluth
1957–58	19–7	10-4, Tied 2nd	Finalist	13th	12th		Frank McGuire	Pete Brennan
1958–59	20–5	12-2, Tied 1st	Finalist	9th	6th	NCAA 1st Round	Frank McGuire	Danny Lotz
1959-60	18–6	12-2, Tied 1st	Semifinalist		14th		Frank McGuire	Harvey Salz
1960–61	19–4	12–2, 1st	Did Not Compete	5th	6th		Frank McGuire	Doug Moe, York Larese, Dick Kepley
1961–62	8–9	7-7, Tied 4th	Quarterfinalist				Dean Smith	Jim Hudock
1962-63	15–6	10-4, 3rd	Semifinalist				Dean Smith	Larry Brown, Yogi Poteet
1963-64	12-12	6-8, 5th	Semifinalist				Dean Smith	Mike Cooke, Charlie Shaffer
1964–65	15–9	10-4, Tied 2nd	Quarterfinalist				Dean Smith	Billy Cunningham
1965–66	16–11	8-6, Tied 3rd	Semifinalist				Dean Smith	Bob Bennett, John Yokley
1966–67	26–6	12-2, 1st	Champion	4th	3rd	NCAA 4th Place	Dean Smith	Tom Gauntlett, Bob Lewis
1967–68	28–4	12-2, 1st	Champion	4th	4th	NCAA Finalist	Dean Smith	Larry Miller
1968–69	27–5	12-2, 1st	Champion	4th	2nd	NCAA 4th Place	Dean Smith	Joe Brown, Bill Bunting,
								Rusty Clark, Dick Grubar, Gerald Tuttle
1969-70	18–9	9-5, Tied 2nd	Quarterfinalist			NIT First Round	Dean Smith	Jim Delany, Eddie Fogler, Charles Scott
1970-71	26–6	11–3, 1st	Finalist	13th	13th	NIT Champion	Dean Smith	Lee Dedmon, Dale Gipple
1971–72	26–5	9–3, 1st	Champion	2nd	2nd	NCAA 3rd Place	Dean Smith	Steve Previs, Dennis Wuycik
1972-73	25–8	8-4, 2nd	First Round	11th	12th	NIT 3rd Place	Dean Smith	Donn Johnston, George Karl
1973-74	22–6	9-3, Tied 2nd	Semifinalist	12th	8th	NIT First Round	Dean Smith	Darrell Elston, Bobby Jones

YEAR-BY-YEAR RECORDS

v.	Overall	ACC	ACC Tournament					
Year	W-L 23-8	W-L	Finish	Poll 9th	Poll	Results NCAA Final 16	Head Coach	Captains Miskey Ball Brad Hoffman Ed Stahl
1974–75 1975–76	25–6	8–4, Tied 2nd 11–1, 1st	Champion Finalist	8th	10th 6th	NCAA FINAI 16	Dean Smith Dean Smith	Mickey Bell, Brad Hoffman, Ed Stahl Bill Chambers, Dave Hanners,
1975-76	25-4	11–1, 15t	FilidiiSt	oui	Olli	NCAA ISI Ku.	Dean Silliui	Mitch Kupchak
1976–77	28–5	9–3, 1st	Champion	5th	3rd	NCAA Finalist	Dean Smith	Bruce Buckley, Woody
1370-77	20-0	5–5, TSL	Champion	Jui	Jiu	NOAAT IIIdiist	Dean Smith	Coley, Walter Davis, John
								Kuester, Tommy LaGarde
1977–78	23–8	9–3, 1st	Semifinalist	16th	10th	NCAA 1st Rd.	Dean Smith	Phil Ford, Tom Zaliagiris
1978–79	23–6	9–3, Tied 1st	Champion	9th	3rd	NCAA 2nd Rd.	Dean Smith	Dudley Bradley, Ged Doughton
1979–80	21–8	9–5, Tied 2nd	Semifinalist	15th	15th	NCAA 2nd Rd.	Dean Smith	Dave Colescott, Mike O'Koren,
								John Virgil, Jeff Wolf, Rich Yonakor
1980–81	29–8	10-4, 2nd	Champion	6th	6th	NCAA Finalist	Dean Smith	Pete Budko, Eric Kenny,
								Mike Pepper, Al Wood
1981–82	32–2	12–2, Tied 1st	Champion	1st	1st	NCAA Champion	Dean Smith	Jeb Barlow, Jimmy Black, Chris Brust
1982–83	28–8	12–2, Tied 1st	Semifinalist	8th	8th	NCAA Final 8	Dean Smith	Jim Braddock
1983-84	28–3	14–0, 1st	Semifinalist	1st	1st	NCAA Final 16	Dean Smith	Matt Doherty, Cecil Exum, Sam Perkins
1984–85	27–9	9–5, Tied 1st	Finalist	7th	7th	NCAA Final 8	Dean Smith	Buzz Peterson
1985–86	28–6	10–4, 3rd	Quarterfinalist	8th	8th	NCAA Final 16	Dean Smith	Brad Daugherty, Steve Hale
1986–87	32–4	14–0, 1st	Finalist	2nd	3rd	NCAA Final 8	Dean Smith	Kenny Smith, Joe Wolf
1987–88	27–7	11–3, 1st	Finalist	7th	8th	NCAA Final 8	Dean Smith	Joe Jenkins, Ranzino Smith
1988–89	29–8	9–5, Tied 2nd	Champion	5th	4th	NCAA Final 16	Dean Smith	Steve Bucknall, Jeff Lebo
1989–90	21–13	8–6, Tied 3rd	Quarterfinalist			NCAA Final 16	Dean Smith	Kevin Madden, Scott Williams
1990–91	29–6	10–4, 2nd	Champion	4th	4th	NCAA Final 4	Dean Smith	Pete Chilcutt, Rick Fox, King Rice
1991–92	23–10	9–7, 3rd	Finalist	18th	12th	NCAA Final 16	Dean Smith	Hubert Davis
1992–93	34–4	14–2, 1st	Finalist	4th	1st	NCAA Champion	Dean Smith	George Lynch, Henrik Rodl
1993–94	28-7	11-5, 2nd	Champion	1st	9th	NCAA 2nd Rd.	Dean Smith	Eric Montross, Derrick Phelps
1994–95	28-6	12-4, Tied 1st	Finalist	4th	3rd	NCAA Final 4	Dean Smith	Pearce Landry, Pat Sullivan, Donald Williams
1995-96	21-11	10-6, 3rd	Quarterfinalist	25th	24th	NCAA 2nd Rd.	Dean Smith	Dante Calabria
1996-97	28-7	11-5, Tied 2nd	Champion	4th	4th	NCAA Final 4	Dean Smith	Serge Zwikker, Shammond Williams
1997-98	34-4	13-3, 2nd	Champion	1st	3rd	NCAA Final 4	Bill Guthridge	Shammond Williams, Makhtar Ndiaye
1998-99	24-10	10-6, 3rd	Finalist	13th	18th	NCAA 1st Rd.	Bill Guthridge	Ademola Okulaja
1999-00	22-14	9-7, Tied 3rd	Quarterfinalist		11th	NCAA Final 4	Bill Guthridge	Ed Cota
2000-01	26-7	13-3, Tied 1st	Finalist	6th	10th	NCAA 2nd Rd.	Matt Doherty	Brendan Haywood
2001-02	8-20	4-12, Tied 7th	Quarterfinalist				Matt Doherty	Jason Capel, Kris Lang
2002-03	19-16	6-10, Tied 6th	Semifinalist			NIT Quarterfinalist	Matt Doherty	Jonathan Holmes, Will Johnson
2003-04	19-11	8-8, 5th	Quarterfinalist	18th	22nd	NCAA 2nd Rd.	Roy Williams	(no captains selected)
2004-05	33-4	14-2, 1st	Semifinalist	2nd	1st	NCAA Champion	Roy Williams	Jackie Manuel, Melvin Scott, Jawad Williams
2005-06	23-8	12-4, 2nd	Semifinalist	10th	14th	NCAA 2nd Rd.	Roy Williams	David Noel, Byron Sanders
2006-07	31-7	11-5, Tied 1st	Champion	4th	Tied 5th	NCAA Final 8	Roy Williams	Wes Miller, Reyshawn Terry
2007-08	36-3	14-2, 1st	Champion	1st	Tied 3rd	NCAA Final 4	Roy Williams	Quentin Thomas, Marcus Ginyard
2008-09	34-4	13-3, 1st	Semifinalist	2nd	1st	NCAA Champion	Roy Williams	Bobby Frasor, Danny Green,
								Tyler Hansbrough
2009-10	20-17	5-11, Tied 9th	First Round			NIT Finalist	Roy Williams	Marcus Ginyard, Deon Thompson
2010-11	29-8	14-2, 1st	Finalist	7th	8th	NCAA Final 8	Roy Williams	Justin Knox, Justin Watts, Tyler Zeller
2011-12	32-6	14-2, 1st	Finalist	4th	6th	NCAA Final 8	Roy Williams	Justin Watts, Tyler Zeller
2012-13	25-11	12-6, 3rd	Finalist			NCAA 3rd Rd.	Roy Williams	Dexter Strickland, Reggie Bullock, James Michael McAdoo

OVERALL & ACC TOTALS

2,090-745 620-247 seasons (73.7) (71.5)

29 ACC Regular- 45 Top-25 Season Titles

Media Poll Finishes

47 Top-25 Coaches Poll Finishes

44 NCAA, 6 NIT Appearances

17 ACC Tournament Championships

Five NCAA Championships 18 NCAA Final Fours



A photo from the pro alumni game played during the celebration of the 100th year of Carolina basketball in September 2009.

RESULTS IN THE ROY WILLIAMS ERA

(Note: Scores from previous years are available at TarHeelBlue.com)

- *Indicates overtime game
- **Indicates double-overtime game
 ***Indicates triple-overtime game

2003-04 Record: 19-11; H: 12-2; A: 4-7; N: 3-2 ACC 8-8, 5th Place NCAA Second Round Coach: Roy Williams

N22	Old Dominion (9/-)	Н	W	90-64
N24	at Davidson (9/-)	CHAR	W	91-68
N29	at Cleveland St. (9/-)	Α	W	82-76
ACC	-Big Ten Challenge			
D2	Illinois (10/11)	GBO	W	88-81
D7	George Mason (10/-)	Н	W	115-81
D14	Akron (7/-)	Н	W	64-53
D20	Wake Forest (4/14)	Н	_	114-119
D28	UNC Wilmington (9/-)	MYR	W	71-54
D30	Coastal Carolina (9/-)	Н	W	105-72
J3	at Kentucky (9/8)	Α	L	56-61
J7	Miami (12/-)	Н	W	89-64
J11	Georgia Tech (12/8)	Н	W	103-88
J14	at Maryland (9/-)	Α	L	84-90
J17	Connecticut (9/1)	Н	W	86-83
J22	at Florida State (7/-)	Α	L*	81-90
J24	Virginia (7/-)	Н	W	96-77
J28	NC State (12/-)	Н	W	68-66
J31	at Clemson (12/-)	Α	L	72-81
F5	Duke (17/1)	H	L*	81-83
F7	at Wake Forest (17/16)	Α	W	79-73
F10	at Ga. Tech (14/15)	Α	L	77-88
F15	Maryland (14/-)	Н	W	97-86
F21	Florida State (16/-)	H	W	78-71
F24	at Virginia (12/-)	Α	L	72-74
F29	at NC State (12/14)	A	W	71-64
M2	Clemson (14/-)	Н	W	69-53
M6	at Duke (14/3)	Α	L	65-70
	Tournament			
	Georgia Tech (16/14)	GBO	L	82-83
	A South Regional	DEN.	101	00.50
	Air Force (18/-)	DEN	W	63-52
M20	Texas (18/12)	DEN	L	75-78

Monogram Winners: Justin Bohlander, Raymond Felton, Damion Grant, Jesse Holley, C.J. Hooker, Jackie Manuel, Sean May, Rashad Mc-Cants, Phillip McLamb, Jonathan Miller, David Noel, Damien Price, Byron Sanders, Melvin Scott, Reyshawn Terry, Jawad Williams

2004-05 Record: 33-4; H: 15-0 A: 8-2 N: 10-2 ACC 14-2, 1st Place NCAA Champion Coach: Roy Williams

N19 Santa Clara (4/-)	OAK	L	66-77
Maui Invitational			
N22 BYU (11/-)	MAU	l W	86-50
N23 Tennessee (11/-)	MAU	l W	94-81
N24 Iowa (11/-)	MAU	l W	106-92
N28 S. California (11/-)	Н	W	97-65
ACC-Big Ten Challenge			
D1 Indiana (9/-)	Α	W	70-63
D4 Kentucky (9/8)	Н	W	91-78
D12 Loyola (8/-)	Н	W	109-60

D19	Virginia Tech (5/-)	Α	W	85-51
D21	Vermont (4/-)	H	W	93-65
D28	UNC Wilmington (9/-)	Н	W	96-75
D30	Cleveland State (4/-)	Н	W	107-64
J2	Wm. & Mary (4/-)	Н	W	105-66
J8	Maryland (3/22)	H	W	109-75
J12	Georgia Tech (3/8)	Н	W	91-69
J15	Wake Forest (3/4)	Α	L	82-95
J19	Clemson (6/-)	Α	W	77-58
J22	Miami (6/-)	Н	W	87-67
J29	Virginia (3/-)	Α	W	110-76
F3	NC State (2/-)	Н	W	95-71
F6	Florida State (2/-)	Α	W	81-60
F9	Duke (2/7)	Α	L	70-71
F13	Connecticut (2/19)	HTF	W	77-70
F16	Virginia (4/-)	Н	W	85-61
F19	Clemson (4/-)	Н	W	88-56
F22	NC State (2/-)	Α	W	81-71
F27	Maryland (2/-)	Α	W	85-83
M3	Florida State (2/-)	Н	W	91-76
M6	Duke (2/6)	Н	W	75-73
	Tournament			
M11	Clemson (2/-)	DC	W	88-81
M12		DC	L	75-78
	A East Regional			
M18	Oakland (2/-)	CHAR		96-68
M20	Iowa State (2/-)	CHAR		92-65
M25	Villanova (2/19)	SYR	W	67-66
M27	Wisconsin (2/20)	SYR	W	88-82
NCA	A Final Four			
A2	Michigan St. (2/15)	STL	W	87-71
A4	Illinois (2/1)	STL	W	75-70

Monogram Winners: Charlie Everett, Raymond Felton, Brooks Foster, Damion Grant, Jesse Holley, C.J. Hooker, Jackie Manuel, Sean May, Rashad McCants, Wes Miller, David Noel, Byron Sanders, Melvin Scott, Reyshawn Terry, Quentin Thomas, Jawad Williams, Marvin Williams

2005-06 Record: 23-8; H: 13-4 A: 8-2 N: 2-2 ACC 12-4, 2nd Place NCAA Second Round Coach: Roy Williams

N19	Gardner-Webb	Н	W	83-80
N22	Cleveland State	Н	W	112-55
N25	UC Santa Barbara	Н	W	83-66
N29	Illinois (-/12)	Н	L	64-68
D3	Kentucky (-/10)	Α	W	83-79
D7	Saint Louis (23/-)	Н	W	75-63
D17	Santa Clara (19/-)	Н	W	76-58
D21	S. California (17/-)	Α	L	59-74
D28	UNC Asheville (23/-)	Н	W	89-47
J3	Davidson (25/-)	Н	W	82-58
J7	NC State (25/13)	Н	W	82-69
J10	Virginia Tech (20/-)	Α	W	64-61
J14	Miami (20/-)	Н	L	70-81
J19	Virginia (24/-)	Α	L	68-72
J22	Florida State (24/-)	Α	W	81-80
J25	Boston College (-/20)	Н	L	74-81
J28	Arizona	Н	W	86-69
F2	Maryland	Α	W	77-62
F4	Clemson	Н	W	76-61
F7	Duke (23/2)	Н	L	83-87
F12	Miami (23/-)	Α	W	80-70
F15	Georgia Tech (23/-)	Н	W	82-75
F19	Wake Forest (23/-)	Α	W	83-72



Raymond Felton celebrates the 2005 home win over Duke that brought Roy Williams his first ACC regular season championship.

Bob Donnan



Seniors Melvin Scott, Jawad Williams & Jackie Manuel won the 2005 NCAA title.

F22	NC State (21/15)	Α	W	95-71
F26	Maryland (21/-)	Н	W	81-57
M1	Virginia (13/-)	Н	W	99-54
M4	Duke (13/1)	Α	W	83-76
ACC	Tournament			
M10	Virginia (10/-)	GBO	W	79-67
M11	Boston College (10/11)	GBO	L	82-85
NCA	A East Regional			
M17	Murray State (10/-)	DAY	W	69-65
M19	George Mason (10/-)	DAY	L	60-65

Monogram Winners: Dewey Burke, Mike Copeland, Bobby Frasor, Marcus Ginyard, Danny Green, Tyler Hansbrough, Wes Miller, David Noel, Will Robinson, Byron Sanders, Reyshawn Terry, Quentin Thomas, Thomas Wilkins, Surry Wood

2006-07 Record: 31-7; H: 16-1 A: 6-4 N: 9-2 ACC 11-5, Tied 1st Place NCAA Final Eight Coach: Roy Williams

Preseason NIT Tipoff

N14	Sacred Heart (2/-)	CHAR	W	103-81
N15	Winthrop 2/-)	CHAR	W	73-66
N19	Gardner-Webb 2/-)	Н	W	103-50
Pres	eason NIT Tipoff			
N22	Gonzaga (2/-)	NYC	L	74-82
N24	Tennessee (2-22)	NYC	W	101-87
ACC.	-Big Ten Challenge			
N29	Ohio State (7/3)	Н	W	98-89
D2	Kentucky (7/-)	Н	W	75-63
D9	High Point (3/-)	Н	W	94-69
D16	UNC Asheville (3/-)	Н	W	93-62
D19	Florida Atlantic (2/-)	Н	W	105-52
D22	Saint Louis (2/-)	Α	W	69-48
D28	Rutgers (2/-)	Н	W	87-48
D31	Dayton (2/-)	Н	W	81-51
J2	Penn (2/-)	Н	W	102-64
J7	Florida State (2/-)	Н	W	84-58
J10	Virginia (1/-)	Н	W	79-69
J13	Virginia Tech (1/-)	Α	L	88-94
J17	Clemson (4/19)	Α	W	77-55
J20	Georgia Tech (4/-)	Н	W	77-61
J24	Wake Forest (4/-)	Α	W	88-60
J27	Arizona (4/17)	Α	W	92-64
J31	Miami (3/-)	Н	W	105-64
F2	NC State (3/-)	Α	L	79-83
F7	Duke (5/16)	Α	W	79-73
F10	Wake Forest (5/-)	Н	W	104-67
F13	Virginia Tech (4/-)	Н	L*	80-81
F17	Boston College (4/-)	Α	W	77-72
F21	NC State (5/-)	Н	W	83-64
F25	Maryland (5/-)	Α	L	87-89
M1	Georgia Tech (8/-)	Α	L	77-84
M4	Duke (8/14)	Н	W	86-72
ACC	Tournament			
M9	Florida State (8/-)	SPF	W	73-58
M10	Boston College (8/-)	SPF	W	71-56
M11	NC State (8/-)	SPF	W	89-80
NCA	A East Regional			
M15			W	86-65
	Michigan State (4/-)	W-S	W	81-67
M23		ERNJ	W	74-64
M25	Georgetown (4/8)	ERNJ	L*	84-96

Monogram Winners: Dewey Burke, Mike Copeland, Wayne Ellington, Bobby Frasor, Marcus Ginyard, Danny Green, Tyler Hansbrough, Ty Lawson, Wes Miller, Alex Stepheson, Reyshawn Terry, Quentin Thomas, Deon Thompson, Surry Wood, Brandan Wright

2007-08 Record: 36-3; H: 14-2 A: 13-0 N: 9-1 ACC 14-2, 1st Place NCAA Final Four Coach: Roy Williams

N14	Davidson (1/-)	Α	W	72-68
Las \	/egas Invitational			
N18	lona (1/-)	Н	W	107-72
N20	SC State (1/-)	Н	W	110-64
N23	Old Dominion (1-)	LV	W	99-82
N24	BYU (1/-)	LV	W	73-63
ACC	Big Ten Challenge			
N28	Ohio State (1/-)	Α	W	66-55
D1	Kentucky (1/-)	Α	W	86-77
D4	Penn (1/-)	Α	W	106-71
D16	Rutgers (1/-)	Α	W	93-71
D19	Nicholls (1/-)	Н	W	88-78
D22	UC Santa Barbara (1/-)	Н	W	105-70
D27	Nevada (1/-)	Н	W	106-70
D30	Valparaiso (1/-)	Н	W	90-58
J2	Kent State (1/-)	Н	W	90-61
J6	Clemson (1/19)	Α	W*	90-88
J9	UNC Asheville (1/-)	Н	W	93-81
J12	NC State (1/-)	Н	W	93-62
J16	Georgia Tech (1/-)	Α	W	83-82
J19	Maryland (1/-)	Н	L	80-82
J23	Miami (5/-)	Α	W	98-82
J31	Boston College (4/-)	Н	W	91-69
F3	Florida State (4/-)	Α	W*	84-73
F6	Duke (3/2)	Н	L	78-89
F10	Clemson (3/-)	Н	W**	103-93
F12	Virginia (5/-)	Α	W	75-74
F16	Virginia Tech (5/-)	Н	W	92-53
F20	NC State (3/-)	Α	W	84-70
F24	Wake Forest (3/-)	Н	W	89-73
M1	Boston College (3/-)	Α	W	90-80
M4	Florida State (1/-)	Н	W	90-77
M8	Duke (1/6)	Α	W	76-68
ACC	Tournament			
M14	Florida State (1/-)	CHAR	W	82-70
M15	Virginia Tech (1/-)	CHAR	W	68-66
M16	Clemson (1/22)	CHAR	W	86-81
NCA	A East Regional			
M21	Mt. St. Mary's (1/-)	RAL	W	113-74
M23	Arkansas (1/-)	RAL	W	108-77
M27	Washington St (1/21)	CHAR	W	68-47
M29	Louisville (1/13)	CHAR	W	83-73
NCA	A Final Four			
A5	Kansas (1/4)	SA	L	66-84

Monogram Winners: Marc Campbell, Mike Copeland, Wayne Ellington, Bobby Frasor, Marcus Ginyard, Will Graves, Danny Green, Tyler Hansbrough, Ty Lawson, Greg Little, Patrick Moody, Alex Stepheson, J.B. Tanner, Quentin Thomas, Deon Thompson, Surry Wood, Jack Wooten

2008-09 Record: 34-4; H: 14-1 A: 8-2 N: 12-1 ACC 13-3, 1st Place NCAA Champion Coach: Roy Williams

N15	Penn (1/-)	Н	W	86-71
N18	Kentucky (1/-)	Н	W	77-58
N21	UC Santa Barbara (1/-)	Α	W	84-67
EA S	ports Maui Invitationa	al		
N24	Chaminade (1/-)	MAUI	W	115-70
N25	Oregon (1/-)	MAUI	W	98-69
N26	Notre Dame (1/8)	MAUI	W	102-87
N30	UNC Asheville (1/-)	Н	W	116-48
ACC	/Big Ten Challenge			
D3	Michigan State (1/13)	DET	W	98-63
D13	Oral Roberts (1/-)	Н	W	100-84
D18	Evansville (1/-)	Н	W	91-73
D20	Valparaiso (1/-)	CHI	W	85-63
D28	Rutgers (1/-)	Н	W	97-75
D31	Nevada (1/-)	Α	W	84-61
J4	Boston College (1/-)	Н	L	78-85
J7	Coll of Charleston (1/-))H	W	108-70
J11	Wake Forest (3/4)	Α	L	89-92
J15	Virginia (5/-)	Α	W	83-61
J17	Miami (5/-)	Н	W	82-65
J21	Clemson (5/10)	Н	W	94-70
J28	Florida State (5/-)	Α	W	80-77
J31	NC State (5/-)	Α	W	93-76
F3	Maryland (3/-)	Н	W	108-91
	N18 N21 EA S N24 N25 N30 ACC D3 D13 D18 D20 D28 D31 J4 J7 J11 J15 J17 J21 J28 J31	N18 Kentucky (1/-) N21 UC Santa Barbara (1/-) EA Sports Maui Invitationa N24 Chaminade (1/-) N25 Oregon (1/-) N26 Notre Dame (1/8) N30 UNC Asheville (1/-) ACC/Big Ten Challenge D3 Michigan State (1/13) D13 Oral Roberts (1/-) D14 Evansville (1/-) D20 Valparaiso (1/-) D28 Rutgers (1/-) D31 Nevada (1/-) J4 Boston College (1/-) J7 Coll of Charleston (1/-) J10 Wake Forest (3/4) J11 Virginia (5/-) J21 Clemson (5/10) J28 Florida State (5/-) J31 NC State (5/-)	N18 Kentucky (1/-) H N21 UC Santa Barbara (1/-) A EAS Sports Maui Invitational N24 Chaminade (1/-) MAUI N25 Oregon (1/-) MAUI N26 Notre Dame (1/8) MAUI N30 UNC Asheville (1/-) H ACC/Big Ten Challenge D3 Michigan State (1/13) DET D13 Oral Roberts (1/-) H D20 Valparaiso (1/-) CHI D28 Rutgers (1/-) H D20 Rutgers (1/-) H D31 Nevada (1/-) A J4 Boston College (1/-) H Coll of Charleston (1/-) H J11 Wake Forest (3/4) A J15 Virginia (5/-) A J17 Miami (5/-) H J21 Clemson (5/10) H J21 Clemson (5/10) H J22 Florida State (5/-) A J31 NC State (5/-) A	N18 Kentucky (1/-) H W N21 UC Santa Barbara (1/-) A W EA Sports Maul Invitational N24 Chaminade (1/-) MAUI W N25 Oregon (1/-) MAUI W N26 Notre Dame (1/8) MAUI W N27 May W W N26 Notre Dame (1/-) H W N30 UNC Asheville (1/-) H W ACC/Big Ten Challenge D3 Michigan State (1/-1) H W D13 Oral Roberts (1/-) H W D20 Valparaiso (1/-) H W D28 Rutgers (1/-) H W J4 Boston College (1/-) H L J7 Coll of Charleston (1/-) H W J11 Wake Forest (3/4) A L J15 Virginia (5/-) A W J17 Miami (5/-) H W J21 Clemson

RESULTS IN THE ROY WILLIAMS ERA

F7	Virginia (3/-)	Н	W	76-61
F11	Duke (3/6)	Α	W	101-87
F15	Miami (3/-)	Α	W	69-65
F18	NC State (3/-)	Н	W	89-80
F21	Maryland (3/-)	Α	L*	85-88
F28	Georgia Tech (4/-)	Н	W	104-74
M4	Virginia Tech (2/-)	Α	W	86-78
M8	Duke (2/7)	Н	W	79-71
ACC	Tournament			
M13	Virginia Tech (1/-)	ATL	W	79-76
M14	Florida State (1/22)	ATL	L	70-73
NCA	A South Regional			
M19	Radford (2/-)	GBO	W	101-58
M21	LSU (2/21)	GBO	W	84-70
M27	Gonzaga (2/10)	MEM	W	98-77
M29	Oklahoma (2/8)	MEM	W	72-60
NCA	A Final Four			
A4	Villanova (2/11)	DET	W	83-69
A6	Michigan State (2/7)	DET	W	89-72

Monogram Winners: Marc Campbell, Mike Copeland, Ed Davis, Larry Drew II, Wayne Ellington, Bobby Frasor, Marcus Ginyard, Will Graves, Danny Green, Tyler Hansbrough, Ty Lawson, Patrick Moody, J.B. Tanner, Deon Thompson, Justin Watts, Jack Wooten, Tyler Zeller

2009-10 Record: 20-17; H: 14-5 A: 4-8 N: 2-4 ACC 5-11, Tied 10th Place NIT Finalist Coach: Roy Williams

Coad	ches vs. Cancer			
N9	FIU (6/-)	Н	W	88-72
N11	NC Central (6/-)	Н	W	89-42
N15	Valparaiso (6/-)	Н	W	88-77
Coad	ches vs. Cancer			
N19	Ohio State (6/15)	NYC	W	77-73
N20	Syracuse (6/-)	NYC	L	71-87
N23	Gardner-Webb (11/-)	Н	W	93-72
N29		Н	W	80-73
	/Big Ten Challenge			
D1	Michigan State (10/9)	Н	W	89-82
D5	Kentucky (10/5)	Α	L	66-68
D12	Presbyterian (11/-)	Н	W	103-64
D19	Texas (10/2)	ARL	L	90-103
D22	Marshall (10/-)	Н	W	98-61
D28	Rutgers (9/-)	Н	W	81-67
D30	Albany (9/-)	Н	W	87-70
J4	Coll. of Charleston (9/-)	Α	L*	79-82
J10	Virginia Tech (9/-)	Н	W	78-64
J13	Clemson (12/24)	Α	L	64-83
J16	Georgia Tech (12/20)	Н	L	71-73
J20	Wake Forest (12/-)	Н	L	69-82
J26	NC State (-/-)	Α	W	77-63
J31	Virginia (-/-)	Н	L	60-75
F4	Virginia Tech (-/-)	Α	L	70-74
F7	Maryland (-/-)	Α	L	71-92
F10	Duke (-/8)	Н	L	54-64
F13	NC State (-/-)	Н	W	74-61
F16	Georgia Tech (-/-)	Α	L	51-68
F20	Boston College (-/-)	Α	L	67-71
F24	Florida State (-/-)	Н	L	67-77
F27	Wake Forest (-/-)	Α	W	77-68
M2	Miami (-/-)	Н	W	69-62



Ty Lawson helped lead the Tar Heels to the 2009 NCAA title.

	/			
ACC	Tournament			
M11	Georgia Tech (-/-)	GBO	L	58-62
	• • • •			
NIT				
1411				
M16	William and Mary (-/-)	H^	W	80-72
				70 74
M20	Mississippi State (-/-)	Α	W	76-74
M23	UAB (-/-)	Α	W	60-55
IVIZJ	UAD (-/-)	^	vv	00-33
M30	Rhode Island (-/-)	NYC	W*	68-67
A1	Dayton (-/-)	NYC	L	68-79
" der	notes home game plave	an ()	armicl	naei

Arena

Monogram Winners: Marc Campbell, Ed Davis, Larry Drew II, James Gallagher, Marcus Ginyard, Will Graves, John Henson, Leslie McDonald, Terrence Petree, Dexter Strickland, Deon Thompson, Thomas Thornton, Justin Watts, David Wear, Travis Wear, Tyler Zeller

2010-11 Record: 29-8; H: 15-0; A: 7-3; N: 7-5 ACC 14-2, 1st Place NCAA East Final Eight Coach: Roy Williams

N12	Lipscomb (8/-)	Н	W	80-66
EA S	ports Puerto Rico Tip	-Off		
N18	Hofstra (8/-)	PR	W	107-63
N19	Minnesota (8/-)	PR	L	67-72
N21	Vanderbilt (8/-)	PR	L	65-72
N23	UNC Asheville (25/-)	Н	W	80-69
N28	Coll. of Charleston (25/-)	Н	W	74-69
ACC	/Big Ten Challenge			
N30	Illinois (-/20)	Α	L	67-79
D4	Kentucky (-/10)	Н	W	75-73
D8	Evansville (-/-)	Α	W	76-49
D11	Long Beach State (-/-)	Н	W	96-91



Tyler Hansbrough swept every major National Player of the Year

D18	Texas (-/22)	GBO	L	76-78
D21	William and Mary (-/-)	Н	W	85-60
D28	Rutgers (-/-)	NYC	W	78-55
J2	St. Francis (Pa.) (-/-)	Н	W	103-54
J8	Virginia (-/-)	Α	W	62-56
J13	Virginia Tech (-/-)	Н	W	64-61
J16	Georgia Tech (-/-)	Α	L	58-78
J18	Clemson (-/-)	Н	W	75-65
J26	Miami (-/-)	Α	W	74-71
J29	NC State (-/-)	Н	W	84-64
F1	Boston College (23/-)	Α	W	106-74
F6	Florida State (23/-)	Н	W	89-69
F9	Duke (20/5)	Α	L	73-79
F12	Clemson (20/-)	Α	W	64-62
F15	Wake Forest (19/-)	Н	W	78-64
F19	Boston College (19/-)	Н	W	48-46
F23	NC State (19/-)	Α	W	75-63
F27	Maryland (19/-)	Н	W	87-76
M2	Florida State (13/-)	Α	W	72-70
M5	Duke (13/4)	Н	W	81-67
ACC	Tournament			
M11	Miami (6/-)	GBO	W	61-59
M12	Clemson (6/-)	GBO	W*	92-87
M13	Duke (6/5)	GBO	L	58-75
	A East Regional			
	Long Island (7/-)	CHAR		102-87
M20	Washington (7/23)	CHAR		86-83
M25	Marquette (7/-)	NWK		81-63
M27	Kentucky (7/11)	NWK	L	69-76

Monogram Winners: Harrison Barnes, Daniel Bolick, Reggie Bullock, Stewart Cooper, Patrick Crouch, Larry Drew II, David Dupont, Van Hatchell, John Henson, D.J. Johnston, Justin Knox, Kendall Marshall, Leslie McDonald, Dexter Strickland, Justin Watts, Tyler Zeller

2011-12 Record: 32-6; H: 17-1; A: 8-2; N: 7-3 ACC 14-2, 1st Place NCAA Midwest Final Eight Coach: Roy Williams

		0.0		07.55
N11	Michigan State (1/-)	SD	W	67-55
N13	UNC Asheville (1/-)	Α	W	91-75
	Vegas Invitational		14/	404.75
N20 N22	Miss. Valley St (1/-) Tennessee State (1/-)	H H	W	101-75 102-69
		LV	W	87-62
N25 N26	South Carolina (1/-)	LV		87-62 80-90
	UNLV (1/-) -Big Ten Challenge	LV	L	60-90
N30	Wisconsin (5/9)		W	60-57
D3	Kentucky (5/1)	H A	L	72-73
D3	Evansville (4/-)	H	W	97-48
D10	Long Beach State (4/-)		W	84-78
D10	Appalachian St. (5/-)	Н	W	97-82
D17	Nicholls (5/-)	Н	W	99-49
D19	Texas (5/-)	Н	W	82-63
D21	Elon (5/-)	Н	W	100-62
J1	Monmouth (5/-)	H	W	100-02
J7	Boston College (3/-)	Н	W	83-60
J10	Miami (3/-)	H	W	73-56
J14	Florida State (3/-)	A	L	57-90
J19	Virginia Tech (8/-)	A	W	82-68
J26	NC State (8/-)	Ĥ	W	74-55
J29	Georgia Tech (8/-)	H	W	93-81
J31	Wake Forest (5/-)	A	W	68-53
F4	Maryland (5/-)	A	W	83-74
F8	Duke (5/10)	Н	Ĺ	84-85
F11	Virginia (5/19)	Н	W	70-52
F15	Miami (8/-)	A	W	73-64
F18	Clemson (8/-)	H	W	74-52
F22	NC State (7/-)	Α	W	86-74
F25	Virginia (7/25)	Α	W	54-51
F29	Maryland (6/-)	Н	W	88-64
M3	Duke (6/4)	Α	W	88-70
ACC	Tournament			
M9	Maryland (4/-)	ATL	W	85-69
M10	NC State (4/-)	ATL	W	69-67
M11	Florida State (4/17)	ATL	L	82-85
NCA	A Tournament			
	Vermont (4/-)	GBO	W	77-58
M18	Creighton (4/19)	GBO	W	87-73
NCA	A Midwest Regional			
M23	Ohio (4/-)	STL	W*	73-65
M25	Kansas (4/5)	STL	L	67-80

Monogram Winners: Harrison Barnes, Reggie Bullock, Stewart Cooper, Patrick Crouch, David Dupont, P.J. Hairston, John Henson, Desmond Hubert, Kendall Marshall, James Michael McAdoo, Leslie McDonald, Jackson Simmons, Dexter Strickland, Justin Watts, Stilman White, Tyler Zeller

2012-13 Record: 25-11; H: 14-2; A: 6-6; N: 5-3 ACC 12-6, 3rd Place NCAA South Third Round Coach: Roy Williams

N9	Gardner-Webb (11/-)	Н	W	76-59
N11	Florida Atlantic (11/-)	Н	W	80-56
N16	Long Beach St. (11/-)	Α	W	78-63
EA S	ports Maui Invitationa	al		
N19	Mississippi State (11/-	MAUI)	W	95-49
N20	Butler (9/-)	MAUI	L	71-82
N21	Chaminade (9/-)	MAUI	W	112-70
ACC	/Big Ten Challenge			
N27	Indiana (13/1)	Α	L	59-83
D1	UAB (13/-)	Н	W	102-84
D8	E. Tenn. State (20/-)	Н	W	78-55
D15	East Carolina (21/-)	Н	W	93-87
D19	Texas (23/-)	Α	L	67-85
D22	McNeese State (23/-)	Н	W	97-63
D29	UNLV (-/20)	Н	W	79-73
J6	Virginia	Α	L	52-61
J10	Miami	Н	L	59-68
J12	Florida State	Α	W	77-72
J19	Maryland	Н	W	62-52
J23	Georgia Tech	Н	W	79-63
J26	NC State (-/18)	Α	L	83-91
J29	Boston College	Α	W	82-70
F2	Virginia Tech	Н	W*	72-60
F5	Wake Forest	Н	W	87-62
F9	Miami (-/8)	Α	L	61-87
F13	Duke (-/2)	Α	L	68-73
F16	Virginia	Н	W	93-81
F19	Georgia Tech	Α	W	70-58
F23	NC State	Н	W	76-65
F28	Clemson	Α	W	68-59
МЗ	Florida State	Н	W	79-58
M6	Maryland	Α	W	79-68
M9	Duke (-/3)	Н	L	53-69
ACC	Tournament			
M15	Florida State	GBO	W	83-62
M16	Maryland	GBO	W	79-76
M17		GBO	Ĺ	77-87
	A South Regional			
M22	Villanova	KC	W	78-71
M24	Kansas (-/3)	KC	L	58-70
	,			

Monogram Winners: Reggie Bullock, Luke Davis, P.J. Hairston, Desmond Hubert, Joel James, Brice Johnson, James Manor, James Michael McAdoo, Leslie McDonald, Wade Moody, Marcus Paige, Denzel Robinson, Jackson Simmons, Dexter Strickland, Frank Tanner, J.P. Tokoto

LEGEND FOR NEUTRAL SITES

ARL-Arlington, Texas (Cowboys Stadium) ATL-Atlanta, Ga. (Omni, 1977-89; Georgia Dome, 2001-2009) CHAR- Charlotte, N.C.

CHAR- Charlotte, N.C.
CHI- Chicago, III. (Chicago Stadium, 1958;

United Center 1998, 2000, 2009)
DAY– Dayton, Ohio (Dayton Arena)
DC– Washington, D.C. (MCI Center)
DEN– Denver, Colo. (McNichol Arena/Pepsi

Center)
DET- Detroit, Mich. (Ford Field)
ERNJ- East Rutherford, N.J.

(Meadowlands)
GBO- Greensboro, N.C. (Greensboro Coliseum)

HTF– Hartford, Conn. (Hartford Civic Center)

KC- Kansas City, Mo. (Sprint Center)
LV- Las Vegas, Nev. (Orleans Center)
MAUI- Maui, Hawaii (Lahaina Civic Center)
MEM- Memphis, Tenn., (FedExForum)
MYR- Myrtle Beach, S.C.

NWK- Newark, N.J. (Prudential Center) NYC- New York, N.Y. (Madison Square Garden) OAK- Oakland, Calif. (The Arena)

OAK- Oakland, Calif. (The Arena)
PR- San Juan, Puerto Rico (Coliseo de

RAL- Raleigh, N.C. (Memorial Auditorium through 1946; Reynolds Coliseum through 1999; RBC Center since 2000)

SA- San Antonio, Texas (Alamodome) SD- USS Carl Vinson, San Diego, Calif. SPF- Tampa, Fla. (St. Pete Times Forum) STL- St. Louis, Mo. (Checkerdome, 1983; Edward Jones Dome, 2005) SYR- Syracuse, N.Y. (Carrier Dome)

SYR- Syracuse, N.Y. (Carrier Dome) W-S- Winston-Salem, N.C. (Lawrence Joel Coliseum)

CAROLINA IN THE AP POLL



The 1981-82 team spent 11 weeks at No. 1, topping the preseason and final polls and winning the NCAA championship.



The 2011-12 Tar Heels topped the preseason AP poll, becoming the seventh UNC team to do so.

CAROLINA AND THE AP POLL

- ◆ Since the inception of the Associated Press poll prior to the 1948-49 season, Carolina basketball has been ranked in the AP poll 808 times, more than any school in the nation.
 - ◆ Carolina has been ranked in the top 10 of the AP poll for 621 weeks, most in ACC history.
- ◆ The Tar Heels have achieved a top-10 ranking in the AP poll for at least one week in 51 of the poll's 65 seasons, including 45 of the last 47.
 - ♦ Carolina has finished in the top 10 of the AP poll 34 times, including 23 of the last 33 years.

THE TAR HEELS AND THE NO. 1 RANKING IN THE AP POLL

- ◆ The Tar Heels have been ranked No. 1 in the AP poll 108 times. That is third-best in NCAA history.
 - ◆ Carolina is 185-31 as the No. 1 team in the AP poll.
- ♦ UNC became the first-ever unanimous preseason No. 1 in the AP poll in 2008-09. The Tar Heels also were ranked No. 1 in the preseason in 2007-08. UNLV (1989-90 and 1990-91) is the only other school to be ranked preseason No. 1 in back-to-back seasons.
- ◆ Carolina has been ranked No. 1 in the final AP poll six times in 1956-57, 1981-82, 1983-84, 1993-94, 1997-98 and 2007-08.
- ◆ The 2011-12 preseason AP poll marked Carolina's seventh time atop the preseason rankings, more than any school. Duke is second with five pre-season No. 1s. UNC was No. 1 in the pre-season AP poll in 1981-82, 1983-84, 1986-87, 1993-94, 2007-08, 2008-09 and 2011-12.
- ♦ The No. 1 ranking in 2011-12 marked the 19th season in which the Tar Heels have reached the No. 1 spot in at least one AP poll. Carolina has been ranked No. 1 by the AP in the following seasons: 1956-57, 1957-58, 1958-59, 1977-78, 1981-82, 1982-83, 1983-84, 1985-86, 1986-87, 1987-88, 1992-93, 1993-94, 1994-95, 1997-98, 2000-01, 2006-07, 2007-08, 2008-09 and 2011-
- ◆ Roy Williams has a 47-6 record as head coach at Carolina in 27 weeks as the No. 1 team in the AP poll.
 - ◆ Carolina has defeated the No. 1 team in the AP poll 12 times, most in NCAA history.

POLL
808
621
172
56
51
34

CAROLINA AT NO. 1 IN THE ASSOCIATED PRESS POLL

IN	THE ASSOCIATE	D PKE33 PULL
Season	Weeks as No. 1	Record as No. 1
1956-57	8	17-0
1957-58	2	5-1
1958-59	1	1-1
1977-78	1	1-0
1981-82	11	22-1
1982-83	2	4-1
1983-84	16	26-3
1985-86	13	24-3
1986-87	3	5-2
1987-88	1	1-1
1992-93	2	4-1
1993-94	5	6-4
1994-95	6	7-2
1997-98	8	13-3
2000-01	2	2-1
2006-07	1	1-1
2007-08	14	27-2
2008-09	9	14-2
2011-12	3	5-1
Total:	108	185-30

Record as No. 1: 185-30 Record as No. 1 vs.: 1950s: 23-2 Boston College: 0-2 1960s: 0-0 Clemson: 13-1 1970s: 1-0 **Duke: 8-1** 1980s: 82-11 Florida State: 3-1 1990s: 30-10 Georgia Tech: 9-3 2000s: 44-6 Maryland: 9-5 2010s: 5-1 Miami: 1-0 NC State: 7-3 Home: 67-7 Virginia: 10-1 Virginia Tech: 2-1 Away: 47-12 Neutral: 71-11 Wake Forest: 9-1

ACC Tournament: 13-3 NCAA Tournament: 20-5

Most Consecutive Weeks at No. 1

15 (in 1983-84)

NO. 1 VS. NO. 2

Carolina has played in seven games involving the No. 1 vs. the No. 2 teams in the AP poll, going 7-0 in those

games	
Date	Result
3/23/57	No. 1 UNC 54, No. 2 Kansas 53 (3 OT)
12/26/81	No. 1 UNC 82, No. 2 Kentucky 69
1/9/82	No. 1 UNC 65, No. 2 Virginia 60
2/4/86	No. 1 UNC 78, No. 2 Georgia Tech 77 (OT)
2/3/94	No. 2 UNC 89, No. 1 Duke 78
2/5/98	No. 2 UNC 97, No. 1 Duke, 73
4/4/05	No. 2 UNC 75, No. 1 Illinois 70

ALL-TIME AP POLL RANKINGS

	L STORY						95. r.	m All								10 TO					THE SHALL ASSESSED	
Year	Preseason		2	3	4	5	6	7	8	9	10	11	12	13	14	15	16	17	18 1		oll Dates	
1948-49	-Not Ranked		17 N				2/11/2	4.4.7	A Second	100					251	18/10	Ass	62	STATE		/20-3/8	B
1949-50	-Not Ranked	<u>- t</u>		<u> </u>				9/1/10			La fi	1				7 = by /6				1.	/5-3/7	= / 1
1950-51	-Not Ranked	d -																		1.	2/19-3/7	
1951-52	-Not Ranked	<u>-</u>																		1	2/11-3/4	
1952-53		-	-	-	-	-	-	18	12	-	-	-	-	-						1.	2/16-3/10	
1953-54	-Not Ranked	-t																		1	2/8-3/23	
1954-55	-Not Ranked	<u>-</u>																		1.	2/7-3/8	
1955-56		_	16	6	4	5	9	9	8	9	12	10	9	8	15					1	2/6-3/6	
1956-57		6	3	2	2	2	2	1	1	1	1	1	1	1	1						2/11-3/12	
1957-58		1	1	4	4	3	6	8	7	7	11	16	9	13	13						2/10-3/11	
1958-59		13	10	3	4	3	3	2	2	2	2	1	3	5	9						2/9-3/9	_
1959-60		-		19	16	12	12	17	13	19	-	16	-								2/22-3/8	
1960-61		5	10	11	6	7	6	4	5	6	7	7	5	5							2/13-3/7	
1961-62	-Not Ranked		10																		2/19-3/13	—
1962-63	-NOL Manket	<u></u>					10														2/4-3/12	—
	Not Donko				-	-	10	-	-	-	-	-										—
1963-64	-Not Ranked	1-																			2/10-3/10	—
1964-65	13	-	-	-	-	-	-	-	-	-	-	-	-	-	-						2/8-3/9	_
1965-66	-Not Ranked																				2/7-3/8	
<u>1966-67</u>	9	8	6	3	3	3	5	4	2	2	2	4	5	3	4						2/6-3/7	
<u>1967-68</u>	4	5	7	4	5	3	3	3	3	3	3	3	3	3		4					2/5-3/12	
1968-69	2	2	2	2	2	4	2	2	2	2	2	2	3	2	4					1.	2/3-3/4	
1969-70	7	5	7	4	4	4	7	9	9	7	10	13	19	-	-					1	2/9-3/10	
1970-71	-	-	20	17	-	20	15	20	20	16	11	8	13	12	13	13				1.	2/8-3/16	
1971-72	2	3	4	4	4	3	3	3	3	4	3	3	5	3	3	2				1	2/7-3/14	
1972-73	_	13	11	13	11	9	7	4	3	8	6	6	6	7	8	11					2/5-3/13	
1973-74	5	5	5	4	4	4	5	5	4	4	4	4	6	4			10	12			2/4-3/27	
1974-75	11	9	8	10	8	8	15	14	14	10	12	11	13	14	12		6	9	9		2/3-4/2	
1975-76	5	4	4	4	3	3	6	7	5	4	4	3	3	4			8				2/2-3/16	_
1976-77	3	9	12	11	10	9	6	5	4	4	13	14	13	9			<u>5</u> 5				1/30-3/15	—
1977-78	 1	2	2	5	3	2	2	2	5	3	6	7	11	8	10		<u>.</u> 16				1/29-3/13	_
	16	14	14	13	6	5	3	3	2	2	4	6	4	4			9					
1978-79																3	9				1/28-3/13	
1979-80	6	8	8	8	6	6	15	9	13	11	11	11	8	10	15						2/4-3/4	—
1980-81	13	10	10	8	6	6	16	17	17	12	11	10	13	11	12						2/2-3/10	_
1981-82	1	1	1	1	1	1	1	1	1	2	2	2	2	2		1					2/1-3/9	
1982-83	3	15	17	17	-	-	18	11	3	3	1	1	3	11			88				1/30-3/15	
1983-84	1	2	1	1	1	1	1	1	1	1	1	1	1	1			1				1/29-3/13	
1984-85	-	19	16	13	10	7	9	5	6	8	11	15	13	13	8	6	7			1	1/27-3/12	
1985-86	2	1	1	1	1	1	1	1	1	1	1	1	1	1	3	4	88			1	1/26-3/11	
1986-87	1	1	5	4	4	4	3	3	2	1	3	3	3	2	2	2				1.	2/2-3/10	
1987-88	3	1	5	4	4	4	4	2	2	3	8	6	5	9	6	9	7			1.	2/1-3/15	
1988-89	6	5	10	8	8	8	7	6	8	13	7	3	6	8	5	5	9	5		1	1/22-3/14	
1989-90	7	12	17	-	-	24	-	-	-	-	25	-	-	-	-	_	_			1	1/27-3/13	
1990-91	5	4	10	9	8	7	7	5	5	7	9	9	8	6	4	7	4				1/27-3/12	
1991-92	8	6	5	5	9	8	8	8	14	10	11	9	6	4	10		20	18			1/25-3/16	
1992-93	7	8	7	5	5	5	5	6	5	3	3	6	6	3			1	4			1/23-3/15	
1993-94	1	1	4	2	2	2	2	2	1	4	4	2	1	2			4	1			1/22-3/14	—
1994-95	2	2	2	1	1	1	1	1	4	3	3	2	1	2			4	4			1/21-3/13	—
1995-96	20	20	17	13	10	11	11	16	10	10	11	8	12	17	17		7 20	25			1/20-3/11	—
1996-97	8	7	14	14	11	12	11	11	13	22	19	19	20	16	12		<u>20 </u>	4			1/19-3/10	—
																						_
1997-98	4	4	4	3	2	1	1	1	1	1	2	2	2	1			4	1			1/16-3/8	—
1998-99	11	10	9	3	7	7	7	9	11	9	10	10	12	12	14	14	15	13			1/15-3/8	—
1999-00	6	5	4	2	7	7	6	13	14	13	21		-	-	-				-		1/15-3/13	—
2000-01	6	7	7	6	14	15	15	14	13	9	6	5	4	1			4	6	6		1/13-3/12	
2001-02	19	-	-	-	-	-	-	-	-	-	-	-	-	-	-	-	-	-	-		1/12-3/11	
2002-03	-	-	12	22	23	22	-	-	-	-	-	-	-	-				-	-	1	1/25-3/17	
2003-04	9	9	9	10	7	4	9	9	12	9	7	12	17	14	16	12	14	16	18		1/17-3/15	
2004-05	4	4	11	9	8	5	4	4	3	3	6	3	2	2	4	2	2	2	2	1	1/22-3/15	
2005-06	-	-	-	-	23	19	17	23	25	20	24	-	-	23	23	21	13	10	10	1	1/14-3/13	
2006-07	2	2	2	7	3	3	2	2	2	1	4	4	3	5			8	8	4	1	1/14-3/12	
2007-08	1	1	1	1	1	1	1	1	1	1	1	5	4	3			3	1	1 1	1	1/12-3/17	
2008-09	1	1	1	1	1	1	1	1	3	5	5	5	3	3			2	1	2		1/17-3/16	
2009-10	6	6	11	10	11	10	10	9	9	12	24	-	-				-	-	-		1/16-3/15	
2010-11	8	8	25	-	-	-	-	-	-	-	-	_	23	20			13	6	7		1/15-3/14	
2011-12	1	1	1	5	4	5	5	5	3	3	8	7	5	5			6	4	4		1/14-3/12	
2012-13	11	11	9	14	20	21	23		-	-	-	_	-	-	-		-				1/12-3/18	
2012-10		1.1	0	1-7	20	41	20														17 12 07 10	

2012-13 RESULTS & STATISTICS





Overall Record: 25-11 • ACC: 12-6 Home: 14-2 • Away: 6-6 • Neutral: 5-3 ACC Tournament Finalist • NCAA Tournament third round

DATE	OPPONENT	SITE	RESULT	UNC POINTS	UNC REBOUNDS	UNC ASSISTS
11/9	Gardner-Webb	Home	W, 76-59	McAdoo 26	McAdoo 14	Bullock, Strickland 3
11/11	Florida Atlantic	Home-1	W, 80-56	McAdoo 19	McAdoo 11	Paige 6
11/16	at Long Beach St.	Away	W, 78-63	McAdoo 18	James, McAdoo 9	Strickland 6
11/19	vs. Mississippi St.	Maui-2	W, 95-49	McDonald 21	Johnson 8	Strickland 5
11/20	vs. Butler	Maui-2	L, 71-82	Hairston 15	Hairston 7	Paige 5
11/21	Chaminade	Maui-2	W, 112-70	McAdoo 18	McAdoo 10	Davis 7
11/27	at Indiana	Away	L, 59-83	Strickland 14	Bullock, McAdoo 9	Paige, Strickland 3
12/1	UAB	Home	W, 102-84	McDonald 24	McAdoo 12	Strickland 9
12/8	East Tennessee St.	Home	W, 78-55	McDonald 14	Johnson 8	Paige, Strickland 7
12/15	East Carolina	Home	W, 93-87	McAdoo 19	Bullock, McAdoo 7	Strickland 10
12/19	at Texas	Away	L, 67-85	Bullock 18	Bullock 13	Paige 5
12/22	McNeese State	Home	W, 97-63	Hairston 20	Hairston 8	Paige 9
12/29	UNLV	Home	W, 79-73	Strickland 16	McAdoo 9	Paige 4
1/6	at Virginia	Away	L, 52-61	Bullock 22	McAdoo 7	Strickland 3
1/10	Miami	Home	L, 59-68	McAdoo 14	Bullock, McAdoo 6	Bullock, Paige 5
1/12	at Florida State	Away	W, 77-72	Hairston 23	Bullock, McAdoo 8	Bullock, Paige 4
1/19	Maryland	Home	W, 62-52	Bullock 24	McAdoo 11	Paige 6
1/23	Georgia Tech	Home	W, 79-63	Bullock 17	McAdoo 9	Paige, Strickland 6
1/26	at NC State	Away	L, 83-91	Hairston 19	McAdoo 11	Strickland 6
1/29	at Boston College	Away	W, 82-70	McAdoo 17	McAdoo 10	Paige 6
2/2	Virginia Tech	Home	W, 72-60 (ot)	McAdoo 22	McAdoo 10	Bullock, Paige 5
2/5	Wake Forest	Home	W, 87-62	Bullock 23	Paige 6	Strickland 5
2/9	at Miami	Away	L, 61-87	Bullock 14	Bullock 7	Paige 4
2/13	at Duke	Away	L, 68-73	Hairston 23	Bullock, Hairston, McAdoo 8	Hairston 3
2/16	Virginia	Home	W, 93-81	Hairston 29	McAdoo 10	Strickland 6
2/19	at Georgia Tech	Away	W, 70-58	McAdoo 22	McAdoo 11	Strickland 7
2/23	NC State	Home	W, 76-65	Bullock 22	Bullock 13	Paige 8
2/28	at Clemson	Away	W, 68-59	Strickland 16	Bullock 9	Bullock 6
3/3	Florida State	Home	W, 79-58	McAdoo 21	Bullock 10	Paige 9
3/6	at Maryland	Away	W, 79-68	Hairston 22	Bullock 12	Strickland 6
3/9	Duke	Home	L, 53-69	McAdoo 15	Bullock, Hairston 6	Paige 6
3/5	vs. Florida State (ACC)	Greensboro-3	W, 83-62	Hairston 21	Bullock 9	Paige 10
3/16	vs. Maryland (ACC)	Greensboro-3	W, 79-76	Bullock, Strickland 15	Bullock 9	Bullock, Strickland 4
3/17	vs. Miami (ACC)	Greensboro-3	L, 77-87	Hairston 28	Bullock 7	Strickland 8
3/22	vs. Villanova (NCAA)	KC-4	W, 78-71	Hairston 23	Hairston 5	Bullock, Paige 4
3/24	vs. Kansas (NCAA)	KC-4	L, 58-70	Hairtson 15	Hairston 9	Strickland 4

1-Maui Invitational, Chapel Hill 3-ACC Tournament, Greensboro, N.C. 2-Maui Invitational, Lahaina, Maui, Hawaii 4-NCAA Tournament, Kansas City, Mo.

2012-13 STATISTICS

Individual Statistics

Player	GP-GS	MIN	AVG	FG	FG%	3FG 3FG%	FT	FT%	OFF	DEF	REB	AVG	PF	Α	то	BL	ST	PTS	AVG
Hairston	34-14	804	23.6	159-369	.431	89-225 .396	88-113	.779	65	82	147	4.3	64	46	39	14	43	495	14.6
McAdoo	36-36	1076	29.9	209-470	.445	0-2 .000	100-173	.578	89	174	263	7.3	84	41	96	14	54	518	14.4
Bullock	35-35	1100	31.4	172-356	.483	88-202 .436	56-73	.767	71	155	226	6.5	50	101	43	10	44	488	13.9
Paige	35-34	1021	29.2	95-267	.356	45-131 .344	51-61	.836	8	86	94	2.7	61	161	86	5	48	286	8.2
Strickland	36-36	1005	27.9	105-241	.436	4-23 .174	68-98	.694	20	67	87	2.4	56	150	47	3	42	282	7.8
McDonald	30-1	530	17.7	71-199	.357	42-117 .359	31-39	.795	21	41	62	2.1	42	36	20	3	16	215	7.2
Johnson	36-2	380	10.6	90-176	.511	0-0 —	15-26	.577	33	82	115	3.2	56	10	19	19	17	195	5.4
Tokoto	35-0	302	8.6	40-82	.488	1-11 .091	10-26	.385	27	32	59	1.7	27	26	31	5	17	91	2.6
James	30-3	281	9.4	30-58	.517	0-0 —	9-16	.563	27	45	72	2.4	35	6	20	10	7	69	2.3
Simmons	32-0	234	7.3	25-38	.658	0-0 —	9-14	.643	28	27	55	1.7	25	8	6	4	2	59	1.8
Hubert	36-18	338	9.4	19-35	.543	0-0 —	3-14	.214	26	34	60	1.7	27	4	13	30	8	41	1.1
Davis	20-0	82	4.1	2-2	1.000	2-2 1.000	2-2	1.000	0	4	4	0.2	6	24	7	0	3	8	0.4
Moody	13-0	18	1.4	2-7	.286	1-3 .333	0-0	_	1	0	1	0.1	2	2	4	0	1	5	0.4
Manor	12-0	17	1.4	2-11	.182	0-4 .000	0-0	_	2	1	3	0.3	1	0	0	0	1	4	0.3
Robinson	12-0	17	1.4	1-2	.500	0-0 —	0-0	_	2	2	4	0.3	0	0	1	0	0	2	0.2
Tanner	13-1	20	1.5	1-8	.125	0-3 .000	0-0	_	2	0	2	0.2	2	1	3	0	0	2	0.2
Team									66	67	133				7			2	
UNC	36	7225		1023-2321	.441	272-723 .376	442-655	.675	488	899	1387	38.5	538	616	442	117	303	2762	76.7
Opponents	36	7225		918-2170	.423	248-717 .346	408-581	.702	417	911	1328	36.9	599	439	558	134	244	2492	69.2

2012-13 TEAM STATISTICS (GAME-BY-GAME)

	PTS	FG	FG%	1st	2nd	3FG	3FG%	FT	FT%	O-D-REB	PF	A	то	В	ST	
Carolina, W	76	33-71	.465	.531	.410	1-12	.083	9-19	.474	22-26-48	11	14	18	2	12	
Gardner-Webb	59	22-55	.400	.345	.462	6-22	.273	9-14	.643	9-23-32	19	11	22	5	11	A 11 -2
Carolina, W	80	31-71	.437	.342	.545	6-15	.400	12-27	.444	24-32-56	19	23	17	5	7	
Florida Atlantic	56	17-61	.279	.250	.303	9-29	.310	13-21	.619	13-23-36	20	11	17	4	5	
Carolina, W	78	30-75	.400	.317	.500	10-26	.385	8-11	.727	23-32-55	12	17	13	7	10	
at Long Beach Carolina, W	63	25-69	.362	.364	.361	5-25 15-32	.200	8-12 6-9	.667	12-27-39 17-30-47	9	10 22	14 12	<u>5</u> 	<u>5</u> 14	
vs. Mississippi State	95 49	37-78 17-60	.474 .283	.543 .200	.419 .400	2-17	.469 .118	13-19	.667 .684	17-30-47	16 11	6	21	5	4	
Carolina, L	71	27-63	.429	.320	.500	7-22	.318	10-12	.833	10-19-29	20	13	15	0	9	
vs. Butler	82	25-53	.472	.387	.591	12-25	.480	20-25	.800	12-27-39	20	12	18	1	8	
Carolina, W	112	43-69	.623	.686	.559	13-27	.481	13-21	.619	14-27-41	13	26	9	5	15	
vs. Chaminade	70	25-65	.385	.387	.382	13-34	.382	7-10	.700	15-17-32	20	16	19	0	6	
Carolina, L	59	26-69	.377	.485	.278	1-8	.125	6-14	.429	14-28-42	12	8	12	4	6	
at Indiana	83	33-74	.446	.463	.424	8-20	.400	9-12	.750	15-34-49	16	21	10	6	6	
Carolina, W UAB	102 84	37-70 32-76	.529 .421	.368 .344	.719 .477	10-23 12-27	.435 .444	18-21 8-11	.857 .727	12-30-42 12-21-33	12 20	28 17	20 18	4 0	5 12	
Carolina, W	78	31-73	.425	.3 44 .486	.368	11-31	.355	5-7	.714	13-32-45	12	30	14	3	13	
East Tennessee State	55	21-62	.339	.192	.444	7-24	.292	6-12	.500	11-30-41	10	8	22	3	9	
Carolina, W	93	34-67	.507	.552	.474	6-14	.429	19-24	.792	10-30-40	19	20	12	2	6	
East Carolina	87	28-67	.418	.303	.529	10-27	.370	21-27	.778	10-26-36	20	15	10	5	8	
Carolina, L	67	21-67	.313	.300	.324	3-19	.158	22-32	.688	20-27-47	22	11	18	4	10	
at Texas	85	30-74	.405	.413	.393	6-17	.353	19-26	.731	18-28-46	21	12	13	2	12	
Carolina, W	97	35-74	.473	.541	.405	13-28	.464	14-22	.636	22-35-57	17	29	14	3	5	
McNeese State	63	26-73 28-55	.356	.357	.356	3-17	.176 .300	8-19	.421	16-21-37 11-22-33	20	12 12	10 12	<u>5</u> 3	<u>8</u> 12	
Carolina, W UNLV	79 73	26-55	.509 .458	.531 .379	.478 .533	3-10 8-17	.300	20-33 11-21	.606 .524	14-24-38	20 25	15	17	2	7	
Carolina, L	52	19-51	.373	.320	.423	5-17	.294	9-17	.529	8-27-35	18	9	12	2	4	
at Virginia	61	22-49	.449	.375	.520	8-14	.571	9-18	.500	5-27-32	14	14	11	6	6	
Carolina, L	59	24-60	.400	.481	.333	6-15	.400	5-8	.625	12-21-33	11	15	11	3	9	
Miami	68	25-53	.472	.462	.481	9-26	.346	9-13	.692	8-26-34	11	10	12	8	7	
Carolina, W	77	29-60	.483	.433	.533	8-20	.400	11-16	.688	19-22-41	13	16	14	2	5	
at Florida State	72	24-50	.480	.478	.481	11-22	.500	13-17	.765	6-13-19	15	17	10	4	8	
Carolina, W	62	23-65	.354	.484	.235	5-17	.294	11-18	.611	15-24-39	12	14	12	5 4	11	
Maryland Carolina, W	52 79	21-53 30-70	.396 .429	.333 .421	.462 .438	1-12 6-17	.083	9-14 13-22	.643 .591	10-31-41 13-32-45	<u>17</u> 8	<u>5</u> 19	21 14	10	<u>7</u> 9	
Georgia Tech	63	27-75	.360	.333	.389	4-15	.267	5-6	.833	17-33-50	23	8	19	3	8	
Carolina, L	83	33-71	.465	.303	.605	8-22	.364	9-10	.900	9-23-32	16	21	14	4	6	
at NC State	91	32-65	.492	.457	.533	7-13	.538	20-23	.870	12-30-42	9	22	16	3	9	
Carolina, W	82	30-62	.484	.529	.429	7-13	.538	15-20	.750	13-24-37	18	20	9	1	2	
at Boston College	70	25-56	.446	.480	.419	7-20	.350	13-17	.765	7-19-26	21	12	10	5	4	
Carolina, W (ot)	72	24-64	.375	.310	.345	5-24	.208	19-27	.704	19-28-47	14	16	12	3	6	
Virginia Tech	60	24-62	.387	.467	.320	4-13	.308	8-10	.800	10-24-34	20	10	14	5	8	
Carolina, W Wake Forest	87 62	32-62 24-55	.516 .436	.621 .391	.424 .469	9-15 2-18	.600 .111	14-25 12-17	.560 .706	9-29-38 6-27-33	18 19	20 14	14 21	0 2	7 6	
Carolina, L	61	25-65	.385	.367	.400	6-20	.300	5-6	.833	11-18-29	15	10	11	3	3	
at Miami	87	31-57	.544	.567	.519	15-26	.577	10-12	.833	9-29-38	7	17	13	6	3	
Carolina, L	68	25-66	.379	.419	.343	5-18	.278	13-23	.565	20-18-38	18	8	13	3	8	
at Duke	73	25-56	.446	.387	.520	6-16	.375	17-20	.850	12-27-39	22	10	17	2	6	
Carolina, W	93	29-59	.492	.433	.552	13-28	.464	22-30	.733	11-22-33	11	18	7	2	11	
Virginia	81	31-53	.585	.625	.552	12-21	.571	7-11	.636	3-21-24	21	12	14	2	7	
Carolina, W	70	25-66	.379	.378	.379	6-20	.300	14-17	.824	11-27-38	12	19	9	2	14	
at Georgia Tech Carolina, W	<u>58</u> 76	23-58 28-64	.397 .438	.438 .429	.346 .448	8-21 9-21	.381 .429	4-11 11-16	.364 .688	12-31-43 10-24-34	13 12	<u>11</u> 19	19 10		<u>5</u> 9	
NC State	65	27-61	.443	.429	.484	5-16	.312	6-13	.462	14-29-43	17	16	17	6	4	
Carolina, W	68	26-55	.473	.469	.478	8-22	.364	8-15	.533	8-22-30	12	19	9	3	7	
at Clemson	59	23-58	.397	.345	.448	4-17	.235	9-11	.818	14-25-39	14	12	15	0	6	
Carolina, W	79	31-56	.554	.581	.520	9-15	.600	6-10	.600	7-24-31	13	20	11	3	6	
Florida State	58	23-62	.371	.344	.400	4-18	.222	8-8	1.000	12-19-31	12	10	15	7	7	
Carolina, W	79	25-55	.455	.448	.462	10-24	.417	19-24	.792	10-23-33	14	13	12	4	11	
at Maryland Carolina. L	68	27-63	.429	.375	.484	3-23	.130	11-15	.733	13-21-34	18	9	14	4	<u>7</u>	
Duke	53 66	21-62 27-49	.339 .551	.273 .692	.414 .391	1-14 5-15	.071 .333	10-13 10-12	.769 .833	18-13-31 9-23-32	13 14	10 12	11 15	2 1	5	
Carolina, W	83	31-63	.492	.375	.613	10-22	.333 .455	11-12	.917	12-21-33	15	20	7	3	8	
vs. Florida State (ACC)	62	23-51	.451	.370	.542	3-12	.250	13-18	.722	9-21-30	17	8	18	6	4	
Carolina, W	79	27-61	.443	.429	.462	7-21	.333	18-26	.692	9-27-36	19	12	7	3	6	
vs. Maryland (ACC)	76	25-61	.410	.345	.469	8-21	.381	18-26	.692	13-27-40	20	14	10	0	4	
Carolina, L	77	27-60	.450	.438	.464	13-29	.448	10-11	.909	10-18-28	18	17	9	0	6	
vs. Miami (ACC)	87	30-59	.508	.545	.462	12-22	.545	15-20	.750	12-24-36	10	13	8	3	6	
Carolina, W	78 71	24-49	.490	.500	.480	11-21	.524	19-27	.704	6-22-28	14	18	17 16	2	10	
vs. Villanova (NCAA) Carolina, L	71 58	27-61 22-73	.443 .301	.500 .262	.405 .355	4-21 6-21	.190 .286	13-19 8-10	.684 .800	15-22-37 16-20-36	22 19	<u>6</u> 10	<u>16</u> 11	<u>2</u> 1	<u>9</u> 15	
vs. Kansas (NCAA)	70	24-55	.436	.250	.630	5-14	.357	17-21	.810	15-35-50	12	11	22	5	7	

2012-13 HIGHS & LOWS

CAROLINA	High	Low
Field Goals	43 vs. Chaminade	19 at Virginia
Field Goal Attempts	78 vs. Mississippi State	49 vs. Villanova
FG Percentage	.623 vs. Chaminade (43x69)	.301 (22x73) vs. Kansas
FG Percentage in a Half	.719, 2nd vs. UAB (23x32)	.235, 2nd vs. Maryland (h), 8x34
3-Point Field Goals	15 vs. Mississippi State	1 vs. Gardner-Webb, at Indiana, vs. Duke
3-Point Attempts	32 vs. Mississippi State	8 at Indiana
3-Point Percentage (min. 10 att.)	.600 vs. Wake Forest (9x15); .600 vs. Florida State (h) (9x15)	.071 vs. Duke (h) (1x14)
Free Throws Made	22 at Texas, vs. Virginia (h)	5 vs. East Tennessee State, Miami (h), at Miami
Free Throw Attempts	33 vs. UNLV	6 at Miami
FT Pct. (min. 10 att.)	.917 vs. Florida State (ACC) (11x12)	.429 at Indiana (6x14)
Offensive Rebounds	24 vs. Florida Atlantic	6 vs. Villanova
Defensive Rebounds	35 vs. McNeese State	13 vs. Duke (h)
Total Rebounds	57 vs. McNeese State	28 vs. Miami (ACC), vs. Villanova
Rebound Margin	+22 at Florida State (41-19)	-14 vs. Kansas (36-50)
Assists	30 vs. East Tennessee State	8 at Indiana, at Duke
Turnovers	20 vs. UAB	7 vs. Virginia (h), Florida State (ACC), Maryland (ACC)
Blocked Shots	10 vs. Georgia Tech (h)	0 vs. Butler, Wake Forest, Miami (ACC)
Steals	15 vs. Chaminade	2 at Boston College
Points	112 vs. Chaminade, vs. Kansas	52 at Virginia
Points in a Half	67, 2nd vs. UAB	18, 1st vs. Butler
Scoring Margin	+46 vs. Mississippi State (95-49)	-26 at Miami (61-87)

OPPONENTS	High	Low
Field Goals	33 at Indiana	17 by Florida Atlantic, by Mississippi State
Field Goal Attempts	76 by UAB	49 at Virginia, by Duke (h)
FG Percentage	.585 by Virginia (h) (31x53)	.279 by Florida Atlantic (17x61)
FG Percentage in a Half	.692, 1st by Duke (h) (18x26)	.192, 1st by East Tennessee State (5x26)
3-Point Field Goals	15 at Miami	1 by Maryland (h)
3-Point Attempts	34 by Chaminade	12 by Marland (h), vs. Florida State (ACC)
3-Point Percentage (min. 10 att.)	.577 at Miami (15x26)	.083 by Maryland (h)
Free Throws Made	21 by East Carolina	4 at Georgia Tech
Free Throw Attempts	27 by East Carolina	6 by Georgia Tech (h)
FT Pct. (min. 10 att.)	.870 at NC State (20x23)	.364 at Georgia Tech (4x11)
Offensive Rebounds	18 at Texas	3 by Virginia (h)
Defensive Rebounds	35 by Kansas	13 at Florida State
Total Rebounds	50 by Georgia Tech (h), by Kansas	19 at Florida State
Assists	22 at NC State	5 by Maryland (h)
Turnovers	22 by Gardner-Webb, East Tennessee State, Kansas	8 by Miami (ACC)
Blocked Shots	8 by Miami (h)	0 by Chaminade, UAB, at Clemson, Maryland (ACC)
Steals	12 by UAB, at Texas	3 at Miami
Points	91 at NC State	49 by Mississippi State
Points in a Half	61, 2nd by East Carolina	12, 1st by East Tennessee State

INDIVIDUAL BESTS	NORTH CAROLINA	OPPONENTS
Points	29 by P.J. Hairston vs. Virginia (h)	27 by Joe Harris, Virginia (h)
Field Goals	10 by James Michael McAdoo vs. Gardner-Webb;	10 by Joe Harris, Virginia (h);
	by James Michael McAdoo vs. Florida State (h)	by Mason Plumlee, Duke (h)
Field Goal Attempts	20 by James Michael McAdoo vs. Gardner-Webb;	21 by Mike Caffey at Long Beach;
	by James Michael McAdoo at Boston College	by Erick Green, Virginia Tech
Field Goal Percentage (min. 10 att.)	.727 by Reggie Bullock vs. Florida State (h) (8x11)	.769 by Joe Harris, Virginia (h) (10x13)
3-Point Field Goals	6 by Leslie McDonald vs. Mississippi State;	6 by Trey McKinney-Jones, Miami (ACC)
	by P.J. Hairston vs. Virginia (h);	
	by P.J. Hairston vs. Miami (ACC)	
3-Field Goal Attempts	13 by P.J. Hairston vs. Miami (ACC)	13 by Lester Wilson, ETSU
3-Point Field Goal Pct (min. 5 made)	.833 by P.J. Hairston vs. Florida State (ACC) (5x6)	1.000 by Jordan Swing, UAB (5x5)
Free Throws Made	9 by James Michael McAdoo vs. East Carolina	10 by Sheldon McClellan, Texas;
		by Alex Len, Maryland (ACC)
Free Throw Attempts	11 by James Michael McAdoo vs. Gardner-Webb;	13 by Sheldon McClellan, Texas
	by James Michael McAdoo vs.Wake Forest	
Free Throw Percentage (min. 5 made)	1.000 by Marcus Paige at Georgia Tech (8x8)	1.000 by Shane Larkin, Miami (ACC) (8x8)
Offensive Rebounds	8 by James Michael McAdoo vs. Gardner-Webb	6 by Kammeon Hosley, Georgia Tech (h);
		by Richard Howell at NC State;
		by Devin Booker at Clemson
Defensive Rebounds	9 by James Michael McAdoo vs. Florida Atlantic; at NC State;	12 by Maurice Kemp, East Carolina;
	by Reggie Bullock vs. NC State (h)	by Richard Howell, NC State (h);
		by Jeff Withey, Kansas
Total Rebounds	14 by James Michael McAdoo vs. Gardner-Webb	17 by Richard Howell, NC State (h)
Assists	10 by Dexter Strickland vs. East Carolina;	12 by Lorenzo Brown, NC State (h)
	by Marcus Paige vs. Florida State (ACC)	
Turnovers	8 by Marcus Paige at Maryland	7 by Donta Harper, Gardner-Webb;
		Mario Stramaglia, ETSU; Pe'Shon Howard, Maryland (h);
		C.J. Leslie at NC State
Blocked Shots	5 by Desmond Hubert vs. Georgia Tech (h)	5 by Jeff Withey, Kansas
Steals	6 by Dexter Strickland vs. Mississippi State;	4 by Paris Roberts-Campbell, East Carolina;
	6 by James Michael McAdoo at Texas	by Quinn Cook at Duke
Minutes Played	41 by Reggie Bullock vs. Virginia Tech	43 by Erick Green, Virginia Tech

MISCELLANEOUS 2012-13 STATISTICS

MISCELLANEOUS STATS

Games as Leading Scorer	Season/Career
James Michael McAdoo	11/14
P.J. Hairston	11/12
Reggie Bullock	8/11
Dexter Strickland	4/10
Leslie McDonald	3/5

Games as Leading Rebounder	Season/Career
James Michael McAdoo	19/21
Reggie Bullock	15/15
P.J. Hairston	6/6
Dexter Strickland	0/3
Brice Johnson	2/2
Joel James	1/1
Marcus Paige	1/1

Games as Leading in Assists	Season/Career
Dexter Strickland	16/21
Marcus Paige	20/20
Reggie Bullock	6/6
Luke Davis	1/1
P.J. Hairston	1/1

Double-Doubles	Season/Career
James Michael McAdoo	9/9
Reggie Bullock	4/6
Dexter Strickland	1/1

Double-Figure Scoring Games	Season/Career	
Reggie Bullock	28/54	
James Michael McAdoo	32/38	
Dexter Strickland	12/34	
P.J. Hairston	27/34	
Leslie McDonald	7/19	
Marcus Paige	11/11	
Brice Johnson	9/9	
J.P. Tokoto	2/2	
Joel James	1/1	

20-Point Games	Season/Career
P.J. Hairston	8/8
Reggie Bullock	5/6
James Michael McAdoo	5/5
Leslie McDonald	2/2

10-Rebound Games	Season/Career
James Michael McAdoo	10/10
Reggie Bullock	4/6

10-Assist Games	Season/Career
Dexter Strickland	1/1
Marcus Paige	1/1

Carolina's Largest Lead in a Win: 49 vs. Mississippi State

Carolina's Largest Lead in a Loss: 10 at Duke (led 28-18, lost 68-73)

Carolina's Largest Deficit Overcome to Win: 12 vs. Virginia Tech (trailed 0-12, won 72-60 in overtime)

Carolina's Largest Deficit: 32 at Indiana (trailed 51-83, lost 59-83)

Carolina's Largest Halftime Lead: 32 vs. Mississippi State (led 49-17, won 95-49)

Carolina's Largest Halftime Deficit: 19 at NC State (trailed 26-45, lost 83-91)

Carolina's Largest Halftime Deficit Overcome to Win: 6 vs. Virginia Tech (trailed 26-32, won 72-60 in overtime)

Carolina's Largest Halftime Lead in a Loss: 9 vs. Kansas (led 30-21, lost 58-70)

CAROLINA'S RECORD WHEN ...

Home	14-2
Away	6-6
Neutral Site	5-3
UNC Leads at the Half	23-4
UNC Trails at the Half	1-7
Tied at the Half	1-0
Overtime	
UNC Shoots 50 Percent or Better from the Floor	6-0
UNC Shoots 40-49.9 Percent from the Floor	16-4
UNC Shoots Less Than 40 Percent from the Floor	3-7
Opponents Shoots 50 Percent or Better from the Floor	1-3
Opponents Shoots 40-49.9 Percent from the Floor	12-8
Opponents Shoots Less Than 40 Percent from the Floor	12-0
UNC Has More Rebounds	15-4
Opponents Have More Rebounds	9-7
UNC Has More Offensive Rebounds	12-7
Opponents Have More Offensive Rebounds	10-4
UNC Commits More Turnovers	6-4
Opponents Commit More Turnovers	18-7
UNC Scores 80 or More Points	10-1
UNC Scores Less Than 80 Points	15-10
Opponent Scores 80 or More Points	3-6
Opponent Scores Less Than 80 Points	22-5

2ND-CHANCE, POINTS OFF TURNOVERS

2nd Chance Points UNC OPP		ts	Points Off Turnovers UNC OPP	
27	10	Gardner-Webb	23	19
16	13	Florida Atlantic	18	7
21	11	at Long Beach	9	14
24	6	vs. Mississippi State	34	13
7	18	vs. Butler	21	23
17	14	vs. Chaminade	33	5
10	19	at Indiana	6	19
14	2	UAB	18	16
9	11	East Tennessee State	28	9
14	14	East Carolina	15	16
9	18	at Texas	10	16
21	12	McNeese State	17	11
14	10	UNLV	18	8
10	6	at Virginia	17	11
14	11	Miami	6	14
19	11	at Florida State	9	8
17	16	Maryland	14	8
10	10	Georgia Tech	15	6
12	12	at NC State	18	16
20	10	at Boston College	13	8
20	11	Virginia Tech	17	17
13	2	Wake Forest	26	12
13	12	at Miami	9	16
21	12	at Duke	16	12
13	2	Virginia	16	6
9	12	at Georgia Tech	21	12
15	7	NC State	24	8
8	12	at Clemson	13	2
14	7	Florida State	23	12
11	20	at Maryland	13	19
12	7	Duke	11	15
13	7	vs. Florida State (ACC)	27	7
4	24	vs. Maryland	16	8
7	13	vs. Miami	13	16
6	17	vs. Villanova (NCAA)	24	16
11	12	vs. Kansas	23	9
495	401	TOTALS	634	434
13.8	11.1	AVE	17.6	12.1

MEDIA INFORMATION

ATHLETIC COMMUNICATIONS



Steve Kirschner
Sr. Associate Athletic Director
for Communications
(Basketball Contact Roy Williams/Credentials)

Office: (919) 962-2123 Direct: (919) 962-7258 Home: (919) 968-1531 Mobile: (919) 475-2695 stevekirschner@unc.edu



Matt Bowers
Associate Director of
Athletic Communications
(Basketball Contact Players)

Office: (919) 962-2123 Direct: (919) 962-7259 Home: (919) 929-7814 Mobile: (919) 619-7021 mattbowers@unc.edu

CREDENTIALS

Please send credential requests to Steve Kirschner. Mailing address is University of North Carolina, P.O. Box 2126, Chapel Hill, NC 27515-2126. E-mail requests to stevekirschner@unc.edu.

Credentials will be mailed or held at media will call located in the athletic communications office, which is at the front of Koury Natatorium, adjacent to the Smith Center.

Media with season credentials must contact Kirschner in advance to guarantee a press row seat or photo spot for each individual game.

INTERVIEWS & PRACTICE

Interview requests must be made through the athletic communications office. Contact Kirschner with interview requests for Roy Williams or to attend practice. Throughout the season Williams and select players will be available at press conferences at the Smith Center. These typically begin at 2 p.m. and parking is located in the Manning Lot off Tar Heel Boulevard. Out-of-town media may watch press conferences live on GoHeels.com and ask questions by contacting Kirschner in advance.

Due to contractual obligations, Williams is unable to participate in live radio call-in shows.

Media should make player interview requests to Matt Bowers. Player interviews typically occur before practice. Freshmen are available for interviews once they've played in a regularseason game.

Players are not available for interviews on game day or on non-practice days. Players will not participate in radio call-in shows, but are available to tape radio interviews.

POSTGAME PRESS CONFERENCES

Williams holds his postgame press conference in the media room. Players are available in the lounge adjacent to the lockerroom for 20 minutes following each home game.

ACC TELECONFERENCE

When ACC play begins, Roy Williams is available on most Mondays for 10 minutes on the ACC teleconference. Coaches do not participate on the Monday call if their teams play that evening (Jan. 20, Feb. 17 and March 3 for UNC). Coach Williams is scheduled for the following times for the ACC call – 11:50 a.m. on Jan. 13 and Feb. 10, Noon on Jan. 27 and Feb. 3 and 12:10 p.m. on Jan. 6, Feb. 24 and March 10. Please call Kirschner or Brian Morrison at the ACC at (336) 851-6062 for the number.

PHOTO COMPOUND


Photographers work in the "Orange" locker room. Jeffrey Camarati, director of athletic photography, coordinates the photo compound. Wireless internet, 24 ethernet lines and an analog phone line are available. Statistics are brought to the photo compound at halftime and after the game.

PHOTO SPOTS

Shooting locations around the court are assigned at most games. Specific requests for locations and special camera placements should be made in advance to Kirschner or Camarati. For safety reasons, cameras are not permitted on the blue padding on the basket supports. Floor remotes must be removable. They may not be fixed to the floor and will only be allowed if a photographer is seated with the camera.

WiFi

High-speed, wireless Internet access is available in the arena, media room and photo compound. In-game statistics are available online (see Kirschner or Bowers for the address).



GoHeels.com ◆ Page 208 ◆ @UNC_Basketball

PARKING, SMITH CENTER ENTRANCE

Media parking for games is in the Bowles Lot on Skipper Bowles Drive, adjacent to the Kenan-Flagler Business School. Spaces are not reserved.

Directions: NC Hwy 15-101 to Manning Drive, turn onto Bowles Drive and the Bowles Lot will be on your right at the bottom of the hill. The media entrance to the Smith Center is located at Entrance B, up the stairs from the Bowles parking lot.

All briefcases, computer bags and photo equipment are subject to search for security purposes.



GoHeels.com/TWITTER

Carolina's official website is GoHeels.com, which features the team yearbook, statistics, game notes, roster, schedule, past season archives and other information. Video feeds of the weekly and postgame press conferences are posted to the site.

Follow the Tar Heels on Twitter: **@UNC Basketball**

TAR HEEL SPORTS PROPERTIES

Learfield Communications is the rights-holder for game broadcasts, Coach Williams' weekly live call-in show and TV show.

Jones Angell and former Tar Heel All-America center Eric Montross form the Tar Heel Sports Network broadcast team.

Angell is in his 13th year with the Tar Heel Sports Network, his ninth on the men's basketball broadcasts and his third doing playby-play. Montross earned All-America honors at Carolina in 1993 and 1994 and was the starting center on the '93 NCAA champions. He is in his ninth season providing analysis.

Check GoHeels.com for more information.

VISITING RADIO

Radio network rights-holders for opposing teams are provided four seats on the scorer's table adjacent to the visitors' bench. A stat monitor is available and printed stats are provided at each media timeout. UNC provides two ISDN lines and two analog lines at no charge.

NBA SCOUTS

There are no scouting seats on press row. Seats for scouts in the stands are available by contacting Nadia Lynch in the men's basketball office at (919) 962-1154 or by e-mail at nlynch@ uncaa.unc.edu. Due to limited space, scouts are not permitted in the media room. Pregame notes, rosters and statistics will be provided at the arena entrance for scouts.



